

# KENTUCKY

2019-20 MEN'S BASKETBALL

8 NATIONAL CHAMPIONSHIPS | MOST WINS IN COLLEGE BASKETBALL | 49 SEC TITLES | 31 SEC TOURNAMENT CHAMPIONSHIPS | 55 ALL-AMERICANS | 129 NBA DRAFT PICKS



## #8/7 KENTUCKY WILDCATS (25-6, 15-3)



@UKMBBStatsInfo



#### THE BASICS



#### Season Breakdown Overall - 25-6, 15-3 SEC SEC Regular-Season Champions

Longest Winning Streak: 8 Record vs. AP Top 25 Teams: 4-2 Record vs. Quadrant 1: 9-3

#### John Calipari

Overall Record: 775-217\* Record at UK: 330-77

> Overall Seasons: 28 Seasons at UK: 11

> > on-court record



#### BY THE NUMBERS

2.318

All-time wins, NCAA leader

49

SEC regular-season titles in program history

79.7

Free-throw %. a new school record

8

Number of SEC weekly awards the Cats won

#### TALE OF THE TAPE

UK	STAT	OPP.
74.4	Points PG	66.0
36.6	Rebounds PG	32.4
13.4	Assists PG	10.7
4.9	Blocks PG	3.2
5.2	Steals PG	5.0
12.5	Turnovers PG	11.9
.461	FG Pct.	.394
.343	3-Pt FG Pct.	.307
.797	FT Pct.	.688
1.1	Assist-to-TO Ratio	0.9

#### **UK LEADERS**

STAT	PLAYER	#
Points*	Immanuel Quickley	16.1
Rebounds*	Nick Richards	7.8
Off. Rebs.*	Nick Richards	2.6
Def. Rebs.*	Nick Richards	5.2
Assists*	Ashton Hagans	6.4
Blocks*	Nick Richards	2.1
Steals*	Ashton Hagans	1.9
Minutes*	Tyrese Maxey	34.5
3-Pointers	Immanuel Quickley	62
FG Pct.	Nick Richards	.644
3FG Pct.	Immanuel Quickley	.428
FT Pct.	Immanuel Quickley	.923
		*ner aame

#### MOST USED STARTING LINEUP



#### ASHTON HAGANS

6-3 • 198 • GUARD • SOPHOMORE CARTERSVILLE, GA. | NEWTON HIGH SCHOOL

Naismith National Defensive Player of the Year finalist | Averaged 11.5 points and team highs in assists (6.4) and steals (1.9) per game | 16th nationally in assists per game | At least three assists in every game this season



#### TYRESE MAXEY

6-3 • 198 • GUARD • FRESHMAN GARLAND, TEXAS | SOUTH GARLAND HIGH SCHOOL

All-SEC Second Team (coaches) | All-SEC Freshman Team (coaches) | Three-time SEC Freshman of the Week | Three games of 25 points or more | Averaged 19.0 points vs. AP ranked foes | Averaged 15.5 points over the final 12 games





#### NICK RICHARDS

6-11 • 247 • FOWARD • JUNIOR KINGSTON, JAMAICA | THE PATRICK SCHOOL

All-SEC First Team (coaches/AP) | SEC All-Defensvie Team (coaches) | 14.0 points per game and team highs in rebounds (7.8 pg) and blocks (2.1 pg) | 64.4 FG%, fourth nationally | 10 double-doubles | Six games with 20 or more points





#### IMMANUEL QUICKLEY

6-3 • 188 • GUARD • SOPHOMORE HAVRE DE GRACE, MD. | THE JOHN CARROLL SCHOOL

All-America Third Team (CBS, the Athletic, Bleacher Report) | SEC Player of the Year (coaches) | Averaged team-high 16.1 points with team-high 62 3s | 20 straight games in double-digit scoring | 92.3% FT shooter, third nationally



#### **EJ MONTGOMERY** 6-10 • 228 • FORWARD • SOPHOMORE

FORT PIERCE, FLA. | WHEELER HIGH SCHOOL

Averaged 6.1 points and 5.4 rebounds per game | Career-high 25 points and nine rebounds vs. Fairleigh Dickinson | Shot 51.8% | Five or more rebounds in 15 games this season | Game-winning tip-in with 11 seconds to go at Florida

#### **SEASON IN REVIEW**

Kentucky won its 49th SEC regular-season crown in 2020, UK's 49 titles are 38 more than the next-closest school and nearly as many as the rest of the SEC combined (53)

The Wildcats' SEC title was their sixth regular-season championship in 11 seasons under John Calipari, who has won 16 regular-season conference titles in his career

UK finished the season No. 8 in the AP Top 25 and No. 7 in the USA Today Coaches Poll

Kentucky ended the season at No. 21 in the NCAA Evaluation Tool rankings with a 9-3 record vs. quadrant one teams and a 14-5 mark vs. quadrant one and quadrant two teams

The Wildcats were 8-2 in true road games this season. The only teams with a better winning percentage finished 1-5 in the final NET

UK headlined the league's annual awards (as awarded by the coaches) with Immanuel Quickley winning SEC Player of the Year and Calipari capturing SEC Coach of the Year. Nick Richards was also named to the All-SEC First Team, Tyrese Maxey was tabbed All-SEC Second Team and SEC All-Freshman Team, and Ashton Hagans made the SEC All-Defensive Team

Quickley was tabbed All-America Third Team by The Athletic, CBS Sports and **Bleacher Report** 

Kentucky held opponents to 39.4% from the floor this season, ranked 20th in the country. In 18 of 31 games. UK limited the opposition to 40% or less, including eight of the final 12

Led by Quickley's 92.3% mark, the Wildcats shot 79.7% at the free-throw line this season, a school record that ranked second nationally. UK shot 75% or better in all of the final 14 games



HOME GAMES IN CAPS

\*SEC conference game

^Exhibition

<sup>1</sup>State Farm Champions Classic

(New York | Madison Square Garden)

<sup>2</sup>BBN Showcase

(Rupp Arena | Lexington, Ky.)

<sup>3</sup>Neon Hoops Showcase

(T-Mobile Arena | Las Vegas)

<sup>4</sup>CBS Sports Classic

(T-Mobile Arena | Las Vegas)

<sup>5</sup>Big 12/SEC Challenge

(United Supermarkets Arena | Lubbock, Texas)



## TV CHART



HAGANS Sophomore | Guard 6-3 | 198 Cartersville, Ga. Newton **y** @H23Ash @@ashton.hagans



SESTINA Graduate | Forward 6-9 | 234 Emporium, Pa. **Bucknell University** @NateSestina23 @ @natesestina4



MAXEY Freshman | Guard 6-3 | 198 Garland, Texas South Garland @TyreseMaxey @ @tyresemaxey



RICHARDS Junior | Forward 6-11 | 247 Kingston, Jamaica The Patrick School @iamnickrichards @ mickrichards\_ @nicholas.p.richards



QUICKLEY Sophomore | Guard 6-3 | 188 Havre de Grace, Md. The John Carroll School @@immanuelquickley\_ f@immanuelquickley5



JUZANG Freshman | Guard 6-6 | 214 Los Angeles Harvard-Westlake @JohnnyJuzang @ @jsilky5



ALLEN Freshman | Guard 6-6 | 200 Falmouth, Ky. Pendleton County @dontaieallen11 @dontaieallen11 f @tay.allen3139



BROOKS JR. Freshman | Forward 6-7 | 205 Fort Wayne, Ind. La Lumiere School @KeionB 12 o @klbj.xii



WELCH Junior | Guard 6-0 | 185 Littleton, Colo. College of the Desert @Riley\_Welch @ @riley welch @Riley.Welch.UK



CANADA Freshman | Forward 6-6 | 198 Mount Sterling, Ky. George Rogers Clark @brennanc14



PAYNE R-Freshman | G/F 6-4 | 235 Lexington, Ky. Lexington Catholic @young\_payne2321 @alexander.payne23



Sophomore | Forward 6-10 | 228 Fort Pierce, Fla. Wheeler @ejmontgomery23 @ mont23

**MONTGOMERY** 



**JORDAN** Sophomore | Forward 6-9 | 250 Olive Hill, Ky. West Carter y @ben3jordan @ben3jordan3



**Head Coach** 11th Season @UKCoachCalipari @ UKCoachCalipari @UKCoachCalipari



Assoc. Head Coach 10th season at UK Sixth season as associate HC



**Assistant Coach** Sixth season at UK Fifth season as assistant @CoachTonyBarbee

**TONY BARBEE** 



**Assistant Coach** Sixth season at UK Fourth season as assistant @UKCoachJustus

@UKCoachJustus



**Special Assistant** 11th season at UK Fourth season as special asst.

## **Pronunciation Guide**

**DONTAIE** Allen (DON-tay) KEION Brooks Jr. (KEY-on) (cal-uh-PEAR-ee) John CALIPARI Ashton HAGANS (HAY-gens) Johnny JUZANG (JEW-zang) Nate SESTINA (ses-TINA)

#### Alphahetical Roster

	Alphabetical Nostel									
No.	NAME	Pos.	Нт.	WT.	CL.	HOMETOWN (PREVIOUS SCHOOL)				
11	Dontaie Allen	G	6-6	200	Fr.	Falmouth, Ky. (Pendleton County)				
12	Keion Brooks Jr.	F	6-7	205	Fr.	Fort Wayne, Ind. (La Lumiere)				
14	Brennan Canada	F	6-6	198	Fr.	Mount Sterling, Ky. (George Rogers Clark)				
0	Ashton Hagans	G	6-3	198	So.	Cartersville, Ga. (Newton)				
33	Ben Jordan	F	6-9	250	R-So.	Olive Hilly, Ky. (West Carter)				
10	Johnny Juzang	G	6-6	214	Fr.	Los Angeles (Harvard-Westlake)				
3	Tyrese Maxey	G	6-3	198	Fr.	Garland, Texas (South Garland)				
23	EJ Montgomery	F	6-10	228	So.	Fort Pierce, Fla. (Wheeler)				
21	Zan Payne	G/F	6-4	235	R-Fr.	Lexington, Ky. (Lexington Catholic)				
5	Immanuel Quickley	G	6-3	188	So.	Havre de Grace, Md. (The John Carroll School)				
4	Nick Richards	F	6-11	247	Jr.	Kingston, Jamaica (The Patrick School)				
1	Nate Sestina	F	6-9	234	Gr.	Emporium, Pa. (Bucknell University)				
13	Riley Welch	G	6-0	185	Jr.	Littleton, Colo. (College of the Desert)				

#### On the Bench

Head Coach: John Calipari (Clarion, 1982) Associate Head Coach: Kenny Payne (Louisville, 2003) Assistant Coaches: Tony Barbee (UMass, 1993) Joel Justus (UNC Wilmington, 2004)

Special Asst. to the Head Coach: John Robic (Denison, 1986) Assoc. AD/Basketball Operations: Chris Woolard (UCLA, 1997) Director of Basketball Admin.: Will Barton (Kentucky, 2013) Strength Coach: Robert Harris (Kentucky State, 2009) Athletic Trainer: Geoffrey Staton (North Carolina, 2007) Equipment Manager: Mark Evans (Kentucky, 2013)

Recruiting Analyst: Brady Kennedy (Kentucky, 2016)

# **POLLS, STATS, MEDIA INFO**

#### **Media Information**

#### CREDENTIAL REQUESTS

Requests for single-game credentials should be made as far in advance as possible and no later than five days prior to game day online at sportssystems.com/Kentucky.

#### CREDENTIAL CRITERIA

The University of Kentucky's decision to issue credentials to a media outlet for the purposes of covering a UK basketball home or away event is determined by a variety of factors. They include the following:

- Amount of coverage given to Kentucky throughout the season
- Intention/ability to cover all 22 sports at Kentucky
- Distribution/size of publication: free, subscription, sale on newsstands, website traffic, etc.
- Radio or TV station program format and size of audience
- Length of existence of the publication, amount of original copy generated, number of full-time employees of the publication and the journalistic experience of the reporter(s)
- Attendance at Kentucky media sessions, including Olympic sport opportunities
- Space availability
- Professionalism, which includes but is not limited to conduct at games, press conferences, practices, on social media, etc.

The University of Kentucky has the right to revoke credentials under its own discretion.

#### INTERVIEW POLICIES-GENERAL

All interviews with University of Kentucky basketball players or staff members must be arranged through the Communications and public relations office. Media should never contact a player or coach directly.

The Wildcat Coal Lodge, dormitories, team locker rooms and other team quarters are private team areas. Media members are not permitted in these areas unless accompanied by appropriate university personnel.

#### PRACTICE/PRESS CONFERENCES

Other than announced exceptions, UK basketball practices are closed to the media. UK will accept requests to attend practice. All requests must be made by 10 a.m. the day before the practice. In cases in which practices are open to the media, no cell phones are allowed in the practice facility.

Player interviews are conducted prior to practices the day before a game and will be available to all UK media in the Joe Craft Center lower-level lobby. UK will accept requests for player interviews, but they must be submitted 24 hours prior to the scheduled availability.

Coach John Calipari or an assistant coach will meet with members of the media immediately following player interviews in the lower level lobby of the Joe Craft Center.

Gameday shoot-arounds are closed to the media.

#### TELEPHONE PLAYER INTERVIEWS

Telephone interviews are available to the media on a call-back basis. Individual player and coach telephone numbers will not be given to members of the media.

Players are instructed not to conduct interviews when contacted directly by telephone. The communications and public relations office will arrange for telephone interviews at a time most convenient for the student-athlete.

Other special requests are handled on a case-by-case basis.

#### POSTGAME INTERVIEWS

Following each game, there is a cooling-off period, during which time the players shower and dress. Approximately 10 minutes after the game ends, Coach Calipari conducts his postgame press conference while a player is taken to the UK Sports Network.

Following Coach Calipari's press conference and the cooling-off period, selected UK players are brought to the media interview room.

#### The Polls

## Associated Press Top 25 Final

- 1. Kansas (63)
- 2. Gonzaga (1)
- 3. Dayton (1)
- 4. Florida State
- 5. Baylor
- 6. San Diego State
- 7. Creighton
- 8. Kentucky
- 9. Michigan State
- 10. Villanova
- 11. Duke
- 12. Maryland
- 13. Oregon
- 14. Louisville
- 15. Seton Hall
- 16. Virginia
- 17. Wisconsin
- 18. BYU
- 19. Ohio State
- 20. Auburn
- 21. Illinois
- 22. Houston
- 23. Butler
- 24. West Virginia 25. Iowa

Receiving Votes: Stephen F. Austin, East Tennessee State, Providence, Michigan, Utah State, Saint Mary's, Penn State, Arizona, Rutgers, Richmond, New Mexico State, Southern Cal, Texas Tech, UCLA, Vermont, Utah, Purdue, Belmont, Liberty

#### 25 USA Today Coaches Poll Final

- 1. Kansas (29)
- 2. Gonzaga (3)
- 3. Dayton
- 4. Baylor
- 5. Florida State
- 6. San Diego State
- 7. Kentucky
- 8. Duke
- Creighton Villanova
- 11. Maryland
- 12. Michigan State
- 13. Louisville
- 14. Oregon
- 15. Seton Hall
- 16. BYU
- 17. Virginia
- 18. Ohio State
- 19. Wisconsin
- 20. Auburn
- 21. Butler
- 22. Illinois
- 23. Houston
- 24. West Virginia
- 25. lowa

Receiving Votes: East Tennessee State, Penn State, Michigan, Arizona, Stephen F. Austin, Texas Tech, Liberty, LSU, Utah State, Southern Cal, Northern Iowa, Providence, Saint Mary's, Colorado, UCLA, Rutgers

#### SEC Standings

Team	SEC Record	Overall Record	Games Back
Kentucky^	15-3 (.833)	25-6 (.807)	-
Auburn	12-6 (.667)	25-6 (.807)	3.0
LSU	12-6 (.667)	21-10 (.677)	3.0
Mississippi State	11-7 (.611)	20-11 (.645)	4.0
Florida	11-7 (.611)	19-12 (.613)	4.0
South Carolina	10-8 (.556)	18-13 (.581)	5.0
Texas A&M	10-8 (.556)	16-14 (.533)	5.0
Tennessee	9-9 (.500)	17-14 (.548)	6.0
Alabama	8-10 (.444)	16-15 (.516)	7.0
Missouri	7-11 (.389)	15-16 (.484)	8.0
Arkansas	7-11 (.389)	20-12 (.625)	8.0
Ole Miss	6-12 (.333)	15-17 (.469)	9.0
Georgia	5-13 (.278)	16-16 (.500)	10.0
Vanderbilt	3-15 (.167)	11-21 (.344)	12.0

#### **Communications & PR Staff**



## Eric Lindsey

Director Office - 859.257.8429 Cell - 859.619.0944 eric.lindsey@uky.edu



#### **Deb Moore**

Associate Director Office - 859.559.5781 Cell - 859.559.5781 deb.moore@uky.edu

## UK Rankings by the Week

Week	AP Top 25	Coaches Po
Oct. 21	2	2
Nov. 11	1	2
Nov. 18	9	10
Nov. 25	9	11
Dec. 2	8	10
Dec. 9	8	9
Dec. 16	6	6
Dec. 23	19	19
Dec. 30	17	14
Jan. 6	14	13
Jan. 13	10	12
Jan. 20	15	14
Jan. 27	13	13
Feb. 3	15	16
Feb. 10	12	12
Feb. 17	10	10
Feb. 24	8	9
March 2	6	6
March 9	8	7
March 18	8	7

#### **UK in the Rankings**

#### Team Rankings

Category	Stat	SEC [NCAA]
Scoring	74.4	6th [91st]
Scoring Defense	66.1	5th [80th]
Scoring Margin	+8.3	1st [40th]
Free-Throw %	.797	1st [2nd]
Field-Goal %	.461	3rd [50th]
Field-Goal % Def.	.394	2nd [20th]
3-Point FG %	.343	3rd [122nd]
3-Point FG % Def.	.307	5th [58th]
Rebounds Per Game	36.6	7th [109th]
Opponent Rebs. Per Game	32.5	3rd
Rebounding Margin	+4.2	4th [58th]
Blocks Per Game	4.9	3rd [17th]
Assists Per Game	13.4	5th [151st]
Steals Per Game	5.2	14th [292nd]
Turnover Margin	-0.5	8th [227th]
Assist-to-TO Ratio	1.1	2nd [109th]
Off. Rebs. Per Game	9.7	11th [201st]
Def. Rebs. Per Game	27.0	4th [77th]
Def. Rebound %	.715	6th
Off. Rebound %	.308	9th
3-Point FG Per Game	5.1	14th [336th]

#### **Individual Rankings**

Category/Player	Stat	SEC [NCAA]
Assists Per Game/Hagans	6.4	1st [16th]
Assist-to-TO Ratio/Hagans	1.9	3rd [108th]
Assist-to-TO Ratio/Maxey	1.5	8th [211th]
Blocks Per Game/Richards	2.1	2nd [31st]
Blocks Per Game/Montgomery	1.1	11th [175th]
Def. Rebs. Per Game/Richards	5.2	6th [177th]
Double-Doubles/Richards	10	3rd [73rd]
Field-Goal %/Richards	.644	1st [4th]
Free-Throw %/Quickley	.923	1st [3rd]
Free-Throw %/Maxey	.833	6th [83rd]
Free-Throw %/Hagans	.810	11th [144th]
Minutes Per Game/Maxey	34.5	5th [129th]
Minutes Per Game/Hagans	33.2	14th
Minutes Per Game/Quickley	32.9	18th
Off. Rebs. Per Game/Richards	2.6	4th [115th]
Points Per Game/Quickley	16.1	10th [172nd]
Points Per Game/Richards	14.0	T13th
Points Per Game/Maxey	14.0	16th
Rebounds Per Game/Richards	7.8	3rd [122nd]
Steals Per Game/Hagans	1.9	2nd [39th]
3-Point FGs Per Game/Quickley	2.1	T8th [208th]



#### Honoring the Cats

#### **Ashton Hagans**

- Naismith Defensive Player of the Year Finalist
- SEC All-Defensive Team (Coaches)
- Bob Cousy Award Midseason Finalist
- Naismith Defensive Player of the Year Midseason Watch List
- Wooden Midseason Top 25
- Lute Olson Award Watch List

#### **Tyrese Maxey**

- All-SEC Second Team (Coaches)
- SEC All-Freshman Team (Coaches)
- Jerry West Award Midseason Finalist
- SEC Freshman of the Week (Jan. 13)
- Wooden Midseason Top 25
- Bilastrator National Freshman of the Week (Dec. 31)
- USBWA Wayman Tisdale National Freshman of the Week (Dec. 31)
- NCAA March Madness National Player of the Week (Dec. 30)
- SEC Freshman of the Week (Dec. 30)
- Bluegrass Sports Commission MVP of the Kentucky-Louisville Game
- SEC Freshman of the Week (Nov. 11)

#### **Immanuel Quickley**

- Associated Press All-America Honorable Mention
- NABC All-District 20 Second Team
- CBS Sports All-America Third Team
- Bleacher Report All-America Third Team
- The Athletic All-America Third Team
- SEC Player of the Year (Coaches)
- All-SEC First Team (Coaches/AP)
- USBWA District IV Player of the Year
- USBWA All-District IV Team
- $\bullet$  SEC Co-Player of the Week (March 2)
- ullet SEC Player of the Week (Feb. 24)
- SEC Player of the Week (Jan. 13)

#### **Nick Richards**

- NABC All-District 20 First Team
- All-SEC First Team (Coaches/AP)
- SEC All-Defensive Team (Coaches)
- USBWA All-District IV Team
- Citizen Naismith Trophy Midseason 30
- SEC Co-Player of the Week (Jan. 27)
- NCAA March Madness National Player of the Week (Jan. 27)
- Bilastrator National Co-Player of the Week (Jan. 27)
- USBWA Oscar Robertson National Player of the Week (Dec. 31)
- SEC Co-Player of the Week (Dec. 30)

#### Nate Sestina

- SEC Community Service Team
- Senior CLASS Award Candidate

#### Wildcats Won 49th SEC Regular-Season Crown in 2019-20

Kentucky won the 2020 Southeastern Conference regular-season championship in 2019-20, the 49th in school history and the sixth in 11 seasons under head coach John Calipari.

The Wildcats wrapped up the title on Feb. 29 with a victory over Auburn and with three games to spare. With a season-ending victory at Florida, UK finished the season three games ahead of second place.

Kentucky's 49 SEC titles are 38 more than the next-closest school (LSU with 11) and nearly as many as the rest of the league has combined (53). It's worth noting UK would have 50 titles had the 1988 championship not been vacated by the league due to violations.

Although it was UK's sixth in 11 seasons under Calipari, it did snap a minor two-season drought. The last regular-season SEC title was in 2017. The championship marked Calipari's 16th all-time regular-season conference crown, including his time at Memphis and UMass. Including his 15 league tournament titles, Calipari has 31 combined conference championships in his career. That trails only Mark Few of Gonzaga (35 titles) among all active coaches. All-time, only the great Adolph Rupp (41) and Few have more.

#### Kentucky Was Primed for Postseason Run

Had there been an NCAA Tournament this season, Kentucky would have surely made its 59th all-time appearance and done so as one of the tournament favorites. The Wildcats were one of the hottest teams in the country down the stretch, winning the Southeastern Conference regular season by three games. Although no one will ever know what the bracket would have looked like on Selection Sunday, there's a good chance UK would have been a four seed are better.

Kentucky finished at No. 21 in the NCAA Evaluation Tool's final rankings, but the Wildcats had an impressive 9-3 record vs. quadrant one teams, including solid wins vs. Michigan State at a neutral site, Louisville and Auburn at home, and Texas Tech and Florida on the road. UK's 14-5 record vs. both quadrant one and two teams was among the best winning percentages in the country. Kentucky was also 4-2 vs. Associated Press Top 25 teams at the time of the game.

The Wildcats were in every game in 2019-20, something few other teams can say. UK lost its six games by a combined 32 points, an average margin of 5.3 points. Of UK's six losses, five were to teams in the top two quadrants.

What could have ultimately separated UK from its competition was its impressive play on the road. Kentucky finished the season 8-2 in true road games, including 3-1 during a gauntlet that included four straight Saturday road games vs. Arkansas, Texas Tech, Auburn and Tennessee and an 18-point comeback victory at Florida. UK's .800 winning percentage on the road ranked as the sixth-best mark in the country. The only five teams with better winning percentages were ranked 1-5 in the final NET.

Although the NCAA doesn't use the a team's recent record as a measuring tool when evaluating teams, Kentucky was 8-2 over the last 10 games and 17-3 over the last 20.

The way the Wildcats played late in the season, especially after an emphatic 18-point come-from-behind victory at Florida, convinced head coach John Calipari he had the team to beat in postseason.

"I felt this was a vibe that my best teams have had," Calipari said. "Things that happened down the end of the stretch, fate intervenes sometimes. Sometimes good, sometimes bad. How do you respond to it? This team and individuals on the team responded so positively that it was crazy. Our energy, our vibe, their togetherness. I looked at my staff and said, 'Guys, we could be winning this whole thing.' "

#### Quickley Wins SEC Player of Year, Cal Coach of the Year

Kentucky headlined the league's end-of-the-season awards with Immanuel Quickley winning SEC Player of the Year and John Calipari earning SEC Coach of the Year distinction, as picked by the league's coaches.

Four Kentucky players and Calipari were decorated with SEC honors following a 25-6 regular season that included a 15-3 league record, an 8-2 record on the road and a top-10 national ranking.

Quickley was joined on the All-SEC First Team by Nick Richards (coaches and Associated Press) while freshman guard Tyrese Maxey made the All-SEC Second Team (coaches). Maxey was also tabbed to the SEC All-Freshman Team (coaches).

Ashton Hagans, the 2019 SEC Co-Defensive Player of the Year, made the SEC All-Defensive Team (coaches) for a second consecutive season. Richards joined him on the five-man team.

With four players and a coach totaling eight SEC honors from the league's coaches, UK won more league awards than any other school. All 14 conference head coaches voted on the league's All-SEC squads. Ties were not broken.

Quickley is the ninth player in school history to win the coaches' SEC Player of the Year award and the fourth in 11 seasons under Calipari (five counting Malik Monk's AP honor in 2017), who captured his fourth SEC Coach of the Year award at Kentucky. It's Calipari's 10th season in 28 years as a college head coach he's won conference coach of the year honors.

With three Wildcats on the coaches' All-SEC teams, Calipari has coached 28 players (29 total honors) who have earned All-SEC first- or second-team accolades. At least one player has been named to the All-SEC Freshman Team in each of Calipari's 11 seasons, including 27 total.

Nine players have earned 11 SEC All-Defensive honors under Calipari's watch.

Nate Sestina was named to the SEC Community Service Team for his exemplary service in the community.

#### Wildcats Haul in a Number of Other Postseason Awards

In addition to the league's postseason awards, the Wildcats collected a number of other postseason awards, highlighted by Immanuel Quickley's All-America honors.

- Immanuel Quickley All-America Third Team (CBS Sports, The Athletic and Bleacher Report) | ESPN "Breakout Star" of the year | U.S. Basketball Writers Association District IV Player of the Year | National Association of Basketball Coaches All-District 20 Second Team
- Nick Richards NABC All-District 20 First Team | USBWA District IV Team
- John Calipari NABC District 20 Coach of the Year | USBWA District IV Coach of the Year
- Ashton Hagans Naismith National Defensive Player of the Year Finalist

#### Nick and Quick at the Heart of Season-Ending Run

Beginning with the Louisville game, Kentucky won 17 of its final 20 games to close the season and played like one of the best teams in the country. The Wildcats accumulated wins over ranked opponents, in hostile environments and won the Southeastern Conference. It was a team effort, but two players in particular stood out as the Wildcats re-emerged on the national scene: Nick Richards and Immanuel Quickley.

Player	Stats Breakdown (per game, excluding FG%)
Richards' first 11	11.9 points, 6.9 rebounds, 2.3 blocks, 68.8 FG%
Richards' last 20	15.2 points, 8.3 rebounds, 2.1 blocks, 62.5 FG%
Richards on the road	14.4 points, 7.7 rebounds, 2.2 blocks, 62.8 FG%
Quickley's first 10*	11.1 points, 3.5 rebounds, 1.2 3-pointers, 30.8 3FG%
Quickley's last 20	18.6 points, 4.6 rebounds, 2.5 3-pointers, 47.2 3FG%
Quickley on the road	19.1 points, 4.8 rebounds, 2.9 3-pointers

\*missed one of the first 11 games



#### 2019-20 Lead-Deficit Comparison

Opponent	Biggest Lead	Biggest Deficit	Biggest Run	Changes	Ties	Led	Trailed	Result
GC (Exh)	29 (2nd)	N/A	12-0	0	0	38:27	0:00	W, 80-53
KSU (Exh)	33 (2nd)	N/A	10-0	0	1	37:33	0:00	W, 83-51
vs. Michigan St.	13 (2nd)	2 (1st)	9-0	3	4	36:55	0:38	W, 69-62
EKU	44 (2nd)	N/A	14-0	0	0	38:49	0:00	W, 91-49
EVANSVILLE	3 (1st)	8 (1st)	7-0	7	5	5:44	29:34	L, 67-64
UTAH VALLEY	16 (2nd)	2 (1st)	7-0	5	5	34:36	1:23	W, 82-74
MOUNT ST. MARY	'S 25 (2nd)	3 (1st)	10-0	4	1	37:51	1:58	W, 82-62
LAMAR	27 (2nd)	N/A	20-0	0	1	38:32	0:00	W, 81-56
UAB	20 (2nd)	3 (1st)	9-0	2	1	35:44	2:21	W, 69-58
FDU	34 (2nd)	2 (1st)	17-0	1	2	37:44	1:01	W, 83-52
GEORGIA TECH	16 (2nd)	5 (1st)	10-0	4	3	31:03	6:56	W, 67-53
vs. Utah	2 (1st)	17 (2nd)	8-0	1	2	0:08	37:42	L, 69-66
vs. Ohio State	4 (1st)	8 (2nd)	5-0	4	5	3:29	33:23	L, 71-65
LOUISVILLE	12 (2nd)	4 (1st)	8-0	13	10	28:38	10:43	W, 78-70 <sup>OT</sup>
MISSOURI	16 (2nd)	8 (1st)	12-0	1	0	28:14	11:02	W, 71-59
at Georgia	11 (2nd)	9 (1st)	10-0	7	5	13:35	22:49	W, 78-69
ALABAMA	15 (2nd)	2 (1st)	8-0	2	2	37:34	0:20	W, 76-67
at S. Carolina	14 (1st)	6 (2nd)	8-0	1	2	35:12	3:41	L, 81-78
at Arkansas	12 (2nd)	4 (1st)	15-0	4	4	31:24	5:28	W, 73-66
GEORGIA	16 (2nd)	1 (1st)	8-0	2	0	39:08	0:24	W, 89-79
at Texas Tech	10 (2nd)	4 (1st)	7-0	8	8	32:52	4:37	W, 78-76 <sup>ot</sup>
VANDERBILT	11 (2nd)	10 (2nd)	7-0	6	5	19:57	17:37	W, 71-62
at Auburn	7 (1st)	9 (2nd)	9-0	17	5	25:14	12:54	L, 75-66
MISSISSIPPI ST.	14 (2nd)	N/A	7-0	0	1	38:43	0:00	W, 80-72
at Tennessee	13 (2nd)	2 (1st)	8-0	2	1	37:59	0:21	W, 77-64
at Vanderbilt	15 (2nd)	14 (1st)	11-0	1	1	11:16	27:04	W, 78-64
OLE MISS	5 (2nd)	7 (2nd)	7-0	14	9	17:20	19:16	W, 67-62
at LSU	15 (2nd)	4 (1st)	8-0	12	6	27:18	10:34	W, 79-76
FLORIDA	8 (2nd)	7 (1st)	11-0	11	10	25:39	8:23	W, 65-59
at Texas A&M	14 (2nd)	4 (1st)	8-0	1	1	37:36	2:03	W, 69-60
AUBURN	9 (1st)	9 (1st)	12-0	3	2	28:01	10:40	W, 73-66
TENNESSEE	17 (2nd)	9 (2nd)	10-0	3	3	30:08	7:03	L, 81-73
at Florida	1 (2nd)	18 (2nd)	7-0	1	0	0:12	39:28	W, 71-70
BIGGEST/MOST	44	18	20-0	17	10	39:08	39:28	
TOTALS						846:35	329:23	

#### Quickley Emerged as UK's Go-To Option in 2019-20

John Calipari called Immanuel Quickley the most improved player on the 2018-19 team, but his development during his sophomore season was on another level

Quickley played in all 37 games during the 2019 Elite Eight season, but he did so primarily from a reserve role. After starting seven of the first eight games of the season, Quickley came off the bench the rest of the season and averaged 5.2 points per game with 30 3-pointers in 18.5 minutes per game.

One of four key returners on the 2019-20 squad, Quickley was expected to play a much larger role this season, but no one predicted he would transform into one of the best guards in the country. He wasn't picked for any preseason all-conference teams or player of the year watch lists.

Quickley's steady approach and belief in what coaches call "the process" proved everybody wrong. By season's end, Quickley had won Southeastern Conference Player of the Year honors (as awarded by the league's coaches), earned All-America Third Team status from CBS Sports, The Athletic and Bleacher Report, and was named the U.S. Basketball Writers Association District IV Player of the Year.

The Maryland native vaulted himself into the national conversation with a dominant last two-and-a-half months. He finished the season on a career-best 20-game double-figure scoring streak — the best run since Malik Monk scored in double figures in 30 straight games during the 2016-17 season — scoring 20 or more points eight times with three or more 3-pointers seven times during the stretch.

Overall, Quickley averaged a team-high 16.1 points per game and proved to be Kentucky's best scorer and go-to option late in games. He made a team-high 62 3-pointers -- including making a 3 in 28 of 30 games played and 11 straight to finish the season -- and shot a team-high 42.8% from behind the arc.

Quickley won SEC Player of the Week in back-to-back weeks in late February/early March, becoming the first Wildcat in school history to win SEC Player of the Week consecutively (dating back to the 1984-85 season). He won three times total this season.

During the 20-game double-figure scoring stretch, Quickley averaged 18.6 points to go along with 4.6 rebounds per game and 50 3-pointers while shooting 47.2% from long range. He poured in a career-high 30 points at Texas A&M and sunk a career-best eight 3-pointers to become the first UK player with 30 or more points since Shai Gilgeous-Alexander scored 30 on Jan. 30, 2018, vs. Vanderbilt. He was also the first player with back-to-back 25-plus-point games since Monk from Feb. 25-28, 2017. The eight 3s tied Monk, Jamal Murray and Eric Bledsoe for the most 3-pointers in a game during the Calipari era.

What those stats don't fully reveal was just how clutch Quickley was. He became Kentucky's best option late in games, breaking the will of more than a handful of opponents with shots from beyond the arc and clutch free throws.

Two of the best examples were at LSU and at home vs. Florida. He scored 14 of his team-high 21 points in the second half in Baton Rouge, Louisiana, which included making all five field-goal attempts and dishing a pair of assists. At home vs. Florida, he scored 22 points in the second half, including 20 of Kentucky's 28 points when the Wildcats fell behind 40-33. He finished with a game-high 26 points vs. the Gators.

ESPN's Jay Bilas said during the LSU game: "That young man has got ice water in his veins." Karl Ravech added: "On a team that has (Tyrese) Maxey and (Nick) Richards and (Ashton) Hagans, Quickley has become the go-to guy."

Over the course of UK's eight-game winning streak in February, in the second half alone, Quickley averaged 14.9 points, shot 56.4% from the field, 57.7% from 3-point range and 93.3% from the charity stripe.

"The kid lives in the gym," Calipari said. "He's kind of like Tyler (Herro). He's like Shai (Gilgeous-)Alexander, those guys. He's just like them."

After Herro set a new school record at the free-throw line last season, Quickley nearly broke it. He finished at 92.3% at the line, just behind Herro's 93.5%, ranking first in the league and third in the nation. He enjoyed four different stretches of 17 or more consecutive makes (with a high of 24 straight) and missed more than one free throw in a game just once this season.

Further illustrating his cool, calm, clutch demeanor, Quickly was 30 of 31 at the free-throw line this season when it was a two-possession game at any point with 3:00 or less to go or the game is in overtime. Against Mississippi State, Quickley made all 14 of his free-throw attempts, tying a school record for makes without a miss. He made eight of them in the final minute as Mississippi State tried to extend the game.

Quickley's emergence began in the rivalry game vs. Louisville. After scoring 16 points in three previous games for his career high, Quickley set a new mark with 18 points in the win over No. 3/4 Louisville. He made two key 3-pointers and was 8 of 8 from the free-throw line, including two in the final seconds of overtime to seal the outcome.

The 6-foot-3 guard earned the opportunity for a career game offensively because of a stellar day defensively. Calipari told his team that whoever could guard Louisville's leading scorer, Jordan Nwora, would get significant playing



time. Quickley answered the call and took on the majority of the assignment. Nwora, who entered the game averaging 21.2 points, was held to eight points on 2-of-10 shooting.

Mirroring his even-keel approach, Quickley was Kentucky's most consistent performer in hostile territory. He averaged a team-best 19.1 points in addition to 4.8 rebounds and 29 3-pointers (on 59.2% shooting) in UK's 10 true road games.

#### Richards Writes His 'Own (Dominant) Story'

Every player is on their own timetable, John Calipari has repeated throughout his time at Kentucky. For some that means breaking through after their freshman season. For others it may mean two, three or four years of development. Maybe no player was a better example of that than Nick Richards this season.

The junior not only enjoyed the most productive season of his career, he produced one of college basketball's best stories of the season. After averaging 4.5 points, 3.9 rebounds and 1.1 blocks over 13.4 minutes a game in the first two seasons of his career, Richards turned into an All-Southeastern Conference First Team player in 2019-20.

Richards led the team in rebounding (7.8 per game), blocks (2.1 per game) and double-doubles (10) to go along with a conference-high .644 field-goal percentage and 14.0 points per game. His field-goal percentage ranked fourth in the nation.

The centerpiece of a frontline that entered the season with questions about its depth and talent after losing PJ Washington and Reid Travis to the pros, Richards squashed any and all concerns about his ability to produce.

"How many guys have 7-footers that can do what that kid does?" John Calipari said after the Texas Tech game. "Not many."

Case in point: Richards was one of four players in the country to average at least 13.5 points per game, at least 7.5 rebounds and at least 2.0 blocks while shooting at least 60.0% from the floor. He was in the 98th percentile of offensive efficiency in the Synergy national rankings and in the 88th percentile on defense.

In a program headlined by one-and-done success stories, Richards stuck to his own timetable. He didn't start playing basketball until midway through his teenage years, so not only was he behind the traditional development curve, he also lacked the demonstrated performance of his peers. Once he built his own confidence, he played like one of the best players in the country -- and was awarded as such. He was an All-SEC First Team selection by the league's coaches, was named to the National Association of Basketball Coaches All-District 20 First Team, won two national player of the week honors in 2019-20 and was a two-time SEC Player

"Everybody has their own story," Richards said after the Texas Tech game. "Just because I go to a school that's known for one-and-done doesn't mean I have to be one-and-done. It took me time to develop over the past three years. I've had the best time of my life. Meeting incredible people, having the best coaching staff in the world training me to be the player I am right now and to be a better player for times to come.'

Richards played well early in the season, but his meteoric rise began vs. Louisville and continued into the conference season. Despite impressive early numbers, Richards had yet to fully break through vs. consistent, upper-level competition. Against Louisville's frontline, one of the best in the country, Richards delivered. The 6-foot-11 big man secured a double-double with 13 points and 10 rebounds, but it was how he did it that impressed the most.

Playing the final 8:53 of regulation and all five minutes of overtime with four fouls, Richards took two momentum-changing charges and scored seven straight points in overtime with the game on the line. With Louisville leading 68-65 with 2:21 to go in overtime, Richards snared an offensive rebound (one of six in the game) and converted the traditional three-point play to even the score once again. His free throws with 27 seconds remaining gave the Wildcats a 72-70 lead they would not relinquish. Richards also drew a game-high 11 fouls to get Kentucky to the free-throw line, a key difference in the outcome. His defense was a difference maker.

The double-double was Richards' first against a ranked opponent in his three seasons. In 20 games prior vs. ranked foes, Richards averaged 3.8 points and 3.9 rebounds per game. He had never recorded double-digit scoring or rebounding numbers against a ranked opponent. Richards did it again vs. nationally ranked Texas Tech with a monster 25-point, 14-rebound, four-block performance.

In the game in Lubbock, Texas, Richards became just the second Wildcat in the Calipari era to post at least 25 points, 14 rebounds and four blocks in a game. National Player of the Year Anthony Davis did it in 2012.

Richards was dominant from start to finish vs. the Red Raiders. After setting the tone early in the game with a thunderous dunk and a handful of intimidating swats, he took over in overtime with seven points, including the game-winning free throws with 10 seconds left and nearly 15,000 hostile fans screaming at him to miss.

Other noteworthy performances included a 27-point, 11-rebound game vs. Mississippi State, featuring 25 points in the second half.

Richards also led the Wildcats with 66 blocks, including 18 games with multiple rejections. He blocked seven shots vs. Lamar, the first Wildcat with seven or more swats since Karl-Anthony Towns in 2014-15, and blocked six at LSU.

As Richards went in 2019-20, so did UK. Kentucky was 22-2 when he scored in double figures, 10-0 when he grabbed double-digit rebounds and 7-1 when he blocked at least four

#### Maxey at his Best Against the Best

Expectations for Tyrese Maxey escalated after he shot the roof off Madison Square Garden in his college debut in early November.

After scoring 26 points in front of a national audience vs. the No. 1 team in the country at the time, Michigan State, many expected him to do that on a nightly basis. It was a high bar for a freshman who would have to endure the same ups and downs just about every freshman has to that puts on a Kentucky uniform.

What everyone has discovered by the end of the season is that Maxey plays his best when the stakes are at their highest.

Highlighted by a career-high 27-point performance in the victory over No. 3/4 Louisville, Maxey averaged a team-high 19.0 points to go along with 5.3 rebounds in UK's six games vs. Associated Press Top 25 foes.

In true road games, Maxey ranked second on the team with an average of 14.4 points. He also added 4.4 rebounds, 3.3 assists and 1.0 blocks per game in hostile territory.

Maxey's 26 points in the 1-2 matchup vs. Michigan State topped Terrence Jones' 25 points against East Tennessee State in 2010 for the most points by a freshman Wildcat in their debut. In that game, Maxey's first points didn't come until just after the midway point of the first half, but he scored seven straight points to help Kentucky earn an 11-point halftime lead. From the 10:03 mark of the second half until a pair of Ashton Hagans' free throws with 37 seconds to play, Maxey scored or assisted on 14 straight UK points to hold off the Michigan State rally.

There was no bigger shot that night though than his final 3-pointer with a minute to play. Michigan State had cut the lead to just two and momentum seemed to be swinging to the veteran-laden Spartans. In front of two former UK stars, John Wall and Jones, as well as NBA champion Kevin Durant, Maxey took 6-foot-6 Aaron Henry off the dribble and launched a shot four feet behind the 3-point line. With one swish of the net, Maxey etched his name into Kentucky record books and introduced himself to the nation.

Against Louisville, he made a career-high nine field goals (on 14 shots), sunk a career-best four 3-pointers and tied a career high with seven rebounds. His 27 points were the most by a UK freshman vs. Louisville and the most by a Wildcat in the rivalry since Jodie Meeks score 28

Highlighted by six 20-point performances, Maxey averaged 14.0 points per game. He scored in double figures in 22 games and added 4.3 rebounds and 3.2 assists per game. He was named to the All-Southeastern Conference Second Team, the SEC All-Freshman Team and won SEC Freshman of the Week three times in 2019-20.

The Texas native played particularly well late in the season. He averaged 15.5 points per

#### Measurables

#### Wing Span

1. Nick Richards - 7'5" 2. Dontaie Allen - 7'2.50" 3. Nate Sestina - 7'2'

T4. Keion Brooks Jr. - 7'1" T4. Johnny Juzang - 7'1"

#### **Maximum Vertinal**

T1. Keion Brooks Jr. - 37 T1. Immanuel Quickley - 37" T3 Nick Richards - 36 50"

T3. Ashton Hagans - 36.50' 5. Tyrese Maxey - 35.50"

#### **Hand Width**

1. Dontaie Allen - 11.5" 2. Nate Sestina - 11"

3. Johnny Juzang - 10.75' T5. Nick Richards - 10.5" T5. Keion Brooks Jr. - 10.5"

# 5. Johnny Juzang - 3.32 secs.

#### 3/4-Court Sprint

1. Ashton Hagans - 3.11 secs. T2. Tyrese Maxey - 3.21 secs.

T2. Immanuel Quickley - 3.21 secs. 4. Brennan Canada - 3.31 secs.

**Body Fat** 1. Immanuel Quickley - 6.51% 2. Ashton Hagans - 7.00%

3. Tyrese Maxey - 7.21%

4. Nate Sestina - 7.31% 5. EJ Montgomery - 7.70%

#### **185-Pound Bench Press**

1. Nick Richards - 18 reps

2. El Montgomery - 9 reps

3. Johnny Juzang - 8 reps

T4. Ashton Hagans - 6 reps T4. Riley Welch - 6 reps

#### Miscellaneous Stats

#### **Charges Drawn**

Nick Richards - 10 Immanuel Quickley - 2

Nate Sestina - 2 Keion Brooks Jr. - 1

Tyrese Maxey - 1

#### First Sub

Nate Sestina - 12

Keion Brooks Jr. - 11

Kahlil Whitney - 5

Johnny Juzang - 4

Tyrese Maxey - 2

EJ Montgomery - 2

Immanuel Quickley - 2 Ashton Hagans - 1

Nick Richards - 1

#### 5-Second Violations

Forced by Kentucky - 2 Forced by Opponent - 0

## 10-Second Violations

Forced by Kentucky - 0

Forced by Opponent - 1 **Shot-Clock Violations** 

#### Forced by Kentucky - 21

Forced by Opponent - 18 Tip-offs (including OT)

#### Won by Kentucky - 21

Won by Opponent - 12

3-Point Plays

Nick Richards - 13 Tyrese Maxey - 11

Immanuel Quickley - 11 Ashton Hagans - 11

Nate Sestina - 4

EJ Montgomery - 3

Keion Brooks Jr. - 1

#### 4-Point Plays



game on 42.9% shooting over the last 12 games, scoring in double figures in 10 of those.

Included in that stretch, Maxey had 10 second-half points to lead a double-digit comeback effort at home against Vanderbilt. It was Maxey once again to help lead the charge in another double-digit deficit against the Commodores on the road on Feb. 11. He led the Wildcats with 25 points, 15 coming in the second half as UK rebounded from a 14-point first-half hole for a 78-64 win. Maxey posted 17 points vs. 15th-ranked Auburn to help the Wildcats to the SEC regular-season title.

#### Hagans One of the Best Point Guards in the Country

Ashton Hagans certainly had the confidence of his head coach in year two as Kentucky's starting point guard.

"We could say there are better point guards in the country, but you got to tell me who you're talking about," John Calipari said.

Hagans was the consummate point guard in his sophomore season, doing a little bit of everything to affect the game. He averaged 11.5 points, 6.4 assists, 3.9 rebounds and 1.9 steals per game while grabbing the leadership reins of a talented but once again young team.

The second-year guard boasted double-figure scoring in 20 games, including a career-high 26-point performance in the win over Utah Valley. He dished out three or more assists in every game he played and recorded five or more in 22 outings, including a career-high-tying 12 vs. UAB. His streak of 10 games with six or more assists midway through the season was the best run by a Wildcat since Roger Harden dished six or more in 12 straight in 1986.

With 351 career dimes, Hagans ranks 12th in program history in assists. His 5.24 career assist average ranks fourth in school history. Hagans' assist average this season ranked 16th in the country and tops in the league.

The 2019 Southeastern Conference Co-Defensive Player of the Year was once again UK's best on-ball defender with a team-high 58 steals and even those numbers didn't do him justice. His ability to disrupt an opposing team's offense was on display in the win at Texas Tech.

Hagans posted three steals vs. the Red Raiders, but it was the plays that didn't show up as steals that helped preserve the win. Down the stretch, he forced three key turnovers, including knocking the ball off a defender's foot on the sideline, running the length of the floor to tip away what would have been a transition alley-oop dunk, and swatting away the potential game-tying shot in the closing seconds of overtime.

It was plays like those that underscored why Hagans was a Naismith National Defensive Player of the Year finalist. He made the SEC All-Defensive Team for a second straight season in 2019-20.

"You're not going to find a player that is better on the defensive end on and off the ball than Ashton Hagans," ESPN analyst Jay Bilas said.

Said national writer Jeff Goodman: "Lots of great defensive players out there, but I'll take Ashton Hagans over all of them."

With 119 swipes in 67 career games, Hagans is averaging 1.776 steals per game for his career. That ranks third in program history, trailing only Rajon Rondo and Derek Anderson.

Hagans did all that while fighting through nagging injuries this season. He battled lower leg pain for the first handful of games to start the season, played through a left ankle sprain early in the SEC play and suffered a left thigh contusion late in the season that limited him.

#### **Balanced Attack**

Part of what made this Kentucky team dangerous was the balance.

Six different players led the Wildcats in scoring. Immanuel Quickley led the team in scoring 11 times and Tyrese Maxey and Nick Richards led in eight games.

Five players scored at least 25 points a total of nine times this season, but ironically the last one to do it was the Wildcats' leading scorer, Quickley, who averaged 16.1 points per game. He joined the 25-point club with 26 points at home vs. Florida, making this the first UK team with five players to score 25 points or more since the 2015-16 squad. He then became the first UK player since Malik Monk in 2016-17 with back-to-back games of 25 or more points with a career-high 30 at Texas A&M.

This group was the first Kentucky team with three players to average 14.0 points or more since John Wall, DeMarcus Cousins and Patrick Patterson in 2009-10.

#### Sestina Joins 1,000-Point Club

Kentucky's most veteran player, Nate Sestina, topped 1,000 career points (including at Bucknell) this season.

Sestina, considered one of UK's team leaders for his floor presence and energy, averaged 5.8 points and 3.8 rebounds per game for the Wildcats. He scored in double figures four times with a double-double vs. Eastern Kentucky and really came on late in the season as Kentucky played its best basketball.

He scored nine or more points in three of the last six games, beginning with a breakthrough at LSU when he recorded 11 points and added eight rebounds. He also scored 11 in the conference championship-clinching win vs. Auburn on Feb. 29 and provided 26 important minutes in the 18-point comeback win at Florida with nine points and six boards to close the season.

There have been 60 1,000-point scorers in school history but not one since Terrence Jones, Doron Lamb and Darius Miller all eclipsed the mark in 2011-12. Sestina does not make it into the school's official 1,000-point club because of his split career.

#### Juzang Enters NCAA Transfer Portal

Johnny Juzang has entered his name in the NCAA transfer portal and will have the ability to transfer to any school without any restrictions, per NCAA rules.

"This last year at Kentucky was one of the best experiences of my life," Juzang said. "I grew so much not only as a player, but as a young man as well. I'd like to thank all my coaches, my brothers, the trainers, the staff, BBN and everyone who made this year so special. From the bottom of my heart I'm going to miss this place. With lots of thought and consideration, I've decided to put my name into the transfer portal."

Juzang appeared in 28 games with two starts in 2019-20. He scored 82 points, grabbed 54

		U	K's	Re	cor	d vs	. AF	P Ra	ınke	ed O	ppo	one	nts	and	d as	an a	AP	Rai	nke	d O	ppo	ner	nt U	nde	r C	al		
	Т													Op	pone	nt Ra	nk											
Kentucky (RK)	1	2	3	4	5	6	7	8	9	10	11	12	13	14	15	16	17	18	19	20	21	22	23	24	25	RV	NR	TOTAL
1	-	0-1	0-1	1-0	2-0	2-0	-	2-0	1-0	-	0-1	-	-	-	-	2-0	1-0	1-0	-	1-0	3-0	1-0	-	-	-	6-2	46-3	69-8
2	1-0	-	-	0-1	1-0	0-1	-	-	-	-	-	1-0	1-0	-	1-0	-	1-0	-	0-1	-	-	-	-	-	-	4-0	24-0	34-3
3	-	-	-	1-0	-	-	-	-	0-1	-	-	1-0	-	-	-	-	-	-	-	0-1	-	-	-	-	-	1-0	17-0	20-2
ı	-	0-1	-	-	-	-	0-1	0-1	-	-	-	-	-	1-0	-	-	-	-	-	-	-	-	-	-	1-0	2-0	9-2	13-5
;	1-0	-	-	-	-	0-1	-	-	-	1-0	-	-	-	-	-	-	-	-	0-1	-	-	-	-	1-0	-	1-0	9-0	13-2
i	-	-	-	-	0-1	-	1-0	1-0	-	0-1	-	-	-	-	-	-	-	-	1-0	-	-	-	-	-	-	1-0	9-2	13-4
,	-	-	-	0-1	-	-	-	-	-	-	1-0	-	-	0-1	-	-	-	-	1-0	-	-	-	-	-	-	-	5-1	7-3
3	-	-	-	-	-	-	-	-	1-0	-	-	-	1-0	-	1-0	-	-	-	-	-	-	1-0	-	0-1	-	2-3	13-0	19-4
)	-	-	-	-	-	-	-	-	-	-	-	-	-	-	-	-	-	-	-	-	-	-	-	-	-	-	8-2	8-2
LO	-	-	-	-	-	-	-	-	-	-	-	-	-	0-1	-	-	-	-	-	-	-	-	-	-	-	3-3	10-2	13-6
11	1-0	-	-	-	-	-	1-0	-	0-1	-	-	-	1-0	-	-	-	-	0-1	-	-	-	2-0	-	-	-	-	6-1	11-3
.2	-	-	-	-	-	-	-	-	-	-	-	-	-	1-0	-	1-0	-	-	-	-	-	-	-	-	-	1-0	4-1	7-1
.3	-	-	-	-	-	-	-	-	-	-	-	-	-	-	-	-	0-1	-	-	-	-	-	-	-	-	-	7-2	7-3
4	-	-	0-1	-	-	-	-	-	-	-	-	-	-	-	-	-	-	-	-	-	-	-	-	-	-	1-1	9-1	10-3
.5	-	-	-	-	-	-	-	-	-	-	-	1-0	-	-	-	-	-	1-0	-	-	-	-	-	-	-	1-0	6-0	9-0
.6	-	-	-	-	-	-	-	-	-	-	-	-	-	-	-	-	1-0	-	-	-	-	-	-	-	-	2-0	4-1	7-1
.7	-	-	-	-	-	-	-	-	-	-	-	-	-	-	-	-	-	-	-	-	-	-	1-1	-	-	-	4-2	5-3
.8	-	-	-	-	-	-	-	-	-	-	-	-	-	-	-	-	-	-	-	-	-	-	0-1	-	-	3-2	6-1	9-4
L <b>9</b>	-	-	1-0	1-0	-	-	-	-	1-0	-	-	-	-	-	-	-	-	-	-	-	-	-	-	-	-	-	2-0	5-0
20	-	-	-	0-1	-	-	-	-	-	-	-	-	-	-	-	-	-	-	-	-	1-0	-	-	-	-	-	3-1	4-2
21	-	-	-	-	-	-	-	-	-	-	-	-	-	-	-	-	-	-	-	-	-	-	-	-	-	1-0	2-1	3-1
22	-	-	-	-	-	-	-	-	-	-	-	-	1-0	-	-	-	-	-	-	-	-	-	-	-	-	1-0	5-1	7-1
23	-	-	-	-	-	-	-	-	-	-	-	-	-	-	-	-	-	-	-	-	-	-	-	-	-	0-1	3-0	3-1
24	-	-	-	-	-	-	-	-	-	-	-	-	-	-	0-1	-	-	-	-	-	-	-	-	-	-	-	0-1	0-2
25	0-1	-	-	-	-	-	0-1	-	-	-	-	-	-	-	-	-	-	-	-	-	-	-	-	-	-	-	1-1	1-3
RV	0-1	1-0	-	-	1-0	-	2-0	-	-	0-1	-	1-0	1-0	-	-	-	-	0-1	-	-	-	-	-	-	-			
NR	-	-	-	0-1	-	-	-	-	-	-	1-0	-	-	-	-	1-0	-	-	-	-	-	-	-	-	-			
TOTAL	3-2	1-2	1-2	3-4	4-1	2-2	4-2	3-1	3-2	1-2	2-1	4-0	5-0	2-2	2-1	4-0	3-1	2-2	2-2	1-1	4-0	4-0	1-2	1-1	1-0		Total Total	297-67 63-33

#### Points Per Possession

Game	Off. PPP	Def. PPP					
vs. Michigan State	0.96	0.86					
EASTERN KENTUCKY	1.07	0.58					
EVANSVILLE	0.91	0.96					
UTAH VALLEY	1.12	1.01					
MOUNT ST. MARY'S	1.17	0.89					
LAMAR	1.21	0.84					
UAB	1.08	0.91					
FAIRLEIGH DICKINSON	1.24	0.78					
GEORGIA TECH	1.00	0.79					
vs. Utah	0.99	1.03					
vs. Ohio State	0.98	1.08					
LOUISVILLE	1.11	1.00					
MISSOURI	1.08	0.89					
at Georgia	1.07	0.95					
ALABAMA	1.03	0.91					
at South Carolina	1.03	1.07					
at Arkansas	1.00	0.90					
GEORGIA	1.22	1.08					
at Texas Tech	0.99	0.96					
VANDERBILT	1.08	0.94					
at Auburn	1.03	1.17					
MISSISSIPPI STATE	1.13	1.01					
at Tennessee	1.20	1.00					
at Vanderbilt	1.18	0.97					
OLE MISS	0.97	0.90					
at LSU	1.18	1.13					
FLORIDA	1.00	0.91					
at Texas A&M	1.11	0.97					
AUBURN	1.06	0.96					
TENNESSEE	1.07	1.19					
at Florida	1.20	1.19					

#### **Overall**

UK offensive high - 1.24 vs. FAIRLEIGH DICKINSON UK offensive low - 0.91 vs. EVANSVILLE Kentucky SEC offensive high - 1.22 vs. GEORGIA Kentucky SEC offensive low - 0.97, vs. OLE MISS

Opponent offensive high - 1.19, 2x (last at Florida)
Opponent offensive low - 0.58, EASTERN KENTUCKY
Opponent SEC offensive high - 1.19, 2x (last at Florida)
Opponent SEC offensive low - 0.89, MISSOURI

#### **Clutch Free Throws**

Free throws during a two-possession game (six points or less) at any point with 3:00 or less to play or overtime:

Player	FTs	Pct.
Johnny Juzang	2-2	1.000
Immanuel Quickley	30-31	.968
Ashton Hagans	21-24	.875
Nick Richards	28-32	.875
Tyrese Maxey	11-13	.846
Keion Brooks Jr.	5-6	.750
Nate Sestina	2-3	.667
EJ Montgomery	0-2	.000
Kahlil Whitney	0-1	.000
Kentucky	99-114	.868

rebounds, and shot 37.7% from the field and 32.6% from 3-point range.

The Los Angeles native played well late in the season, scoring in double figures twice over the final nine games, including 10 points and two 3-pointers in the 18-point comeback win at Florida. He made 10 of his last 20 3-point shots to end the season. Juzang also scored a season-high 13 points with three 3-pointers in the win at Tennessee.

"I talked to Johnny ... along with his family and let him know if he wants to come back here that this option is always open to him," UK John Calipari said. "Johnny had a great year and really got better as the season went on. I always enjoyed coaching him, and if there's an opportunity to continue to do so, I would welcome it with open arms because Johnny is a great kid and a skilled basketball player with a bright future.

"When we spoke ... his family talked about Johnny going back to the West Coast, which I understand. If this is what he ultimately decides to do, we wish him all the best. He has our full support."

Juzang was a late add to the 2019 signing class after reclassifying. Ranked the No. 34 prospect by the Recruiting Services Consensus Index, Juzang averaged 23.0 points, 8.5 rebounds and 3.4 assists per game during his final season at the Harvard-Westlake School.

The 6-foot-6 guard was an All-California Interscholastic Federation First Team pick in his final season in high school. Juzang led Harvard-Westlake to the CIF championship and the Mission League Championship for the first time since 2011 last year.

#### **UK Continued SEC Awards Dominance in 2020**

Kentucky has dominated the weekly Southeastern Conference awards under John Calipari. UK has won more SEC honors (108) than any school during the Calipari era, including 83 SEC Freshman of the Week honors and 25 SEC Player of the Week awards.

Kentucky won eight total SEC honors this season with five SEC Player of the Week awards and three SEC Freshman of the Week honors. When Immanuel Quickley won on March 2, he became the first Wildcat in school history to win consecutive SEC Player of the Week honors (dating back to the 1984-85 season).

Quickley won three total SEC Player of the Week honors (Jan. 13, Feb. 24, March 2) this season and Nick Richards was a two-time SEC Player of the Week winner (Dec. 30, Jan. 27). Tyrese Maxey won SEC Freshman of the Week three times (Nov. 11, Dec. 30, Jan. 13).

The Wildcats won four national honors this season. Richards was named the U.S. Basketball Writers Association Oscar Robertson Trophy National Player of the Week after the win over Louisville and the NCAA March Madness National Player of the Week after back-to-back wins vs. Georgia and at Texas Tech. Maxey took home both NCAA March Madness National Player of the Week and USBWA Wayman Tisdale National Freshman of the Week honors following the U of L game.

#### Cats in a Close One

Kentucky fans may want to schedule an appointment with a cardiologist after this season. The Wildcats' penchant for playing in close games surely had an effect on the collective blood pressure of Big Blue Nation.

Although UK sported an impressive 25-6 record, 15 of those wins were by single digits. Six of the double-figure victory margins took place in the first nine games.

Put another way, in 24 of 31 games this season, the margin was seven or fewer points in the last seven minutes. Of those, 17 games were within one possession in the final six minutes.

Overall, UK was 4-3 in games decided by five points or less and 2-0 in overtime games.

The flip side of the close margins is that they likely had an impact on Kentucky's NCAA Evaluation Tool ranking, which, had the NCAA Tournament taken place, could have hurt UK's seed. Despite an impressive profile, the Wildcats were ranked No. 21 in the final NET. The NET factors in margin of victory.

Further illustrating just how close most of Kentucky's games were in 2019-20, UK's six losses were by a combined 32 points.

#### Taking Advantage of Free Points

One of Kentucky's strengths this season was its success at the free-throw line, which was one for the record books.

The Wildcats shot 79.7% at the charity stripe this season, crushing the previous school record of 77.6% in 1978-79. The mark also

ranked second in the country.

UK earned 24.3% of its points at the free-throw line, had a free-throw rate of 40.8% and connected at 79.7%. All were among the national leaders.

Kentucky's free-throw distribution percentage of 24.3% ranked third nationally and its free-throw rate of 40.8% rated 18th, according to KenPom.com. Five players made 75% or better (with a minimum of 30 attempts), led by Immanuel Quickley's 92.3% (144 of 156). The Wildcats concluded the season by making at least 75% in 14 straight games.

Kentucky's strong performance at the line wasn't relegated to its success rate of makes, but also the frequency in which the Wildcats got to the line and the number of makes per game. UK took an average of 22.7 free throws a game and made an average of 18.1. The opposition averaged 12.9 makes on an average of 18.8 attempts a game. Opponents shot only 23 more free throws than the Wildcats made

UK made its free throws when they mattered the most. The Wildcats were 99 of 114 (86.8%) at the line when it was a two-possession game (six points or less) or less with three minutes or less to play (including overtime). Quickley was 30 of 31 (96.8%) on the season.

#### S-E-C! S-E-C! S-E-C!

Kentucky is the Southeastern Conference's gold standard. Since the SEC's inception in 1932-33, the Wildcats are the most dominant team in the league, recording a 1,012-284 mark (.781) in regular-season conference play. Only two other teams have won more than 750 regular-season SEC games (Alabama and Tennessee), and no other team owns a better winning percentage.

- Kentucky has averaged 11.6 wins and only 3.3 losses per season in 87 seasons in the SEC
- UK has won 49 SEC regular-season titles and 31 SEC Tournament championships
- The Wildcats have won 16 of the last 28 SEC Tournaments
- Kentucky has captured at least a share of six of the last 11 SEC regular-season championships under John Calipari
- UK has played in the championship game of the SEC Tournament in eight of Calipari's 11 seasons, winning six times (the 2020 tournament was not played due to the COVID-19 pandemic)
- Kentucky won its 1,000th game in SEC regular-season action vs. Alabama on Jan. 11. Kansas has won 1,000 conference games when combining its records in the Big 6, Big 7, Big 8 and Big 12, but no other team in the country had won 1,000 or more regular-season league games in one conference alone
- Seven teams made the 2019 NCAA Tournament field, tied for the second most of any league in the country
- The SEC had two teams in the Elite Eight, one in the Final Four and went 12-7 in NCAA Tournament games in 2019
- The SEC has held its own in the annual Big 12/SEC Challenge. The conferences are 20-20 over the last four seasons in the yearly January showdown
- Twelve SEC schools ranked in the top 100 and six in the top 50 in the final NCAA' Net Evaluation Tool rankings

#### Kentucky's Schedule Packed a Punch

Kentucky's schedule is always among the toughest in the country. This season was no different.

UK's nonconference slate saw the Wildcats defeat Michigan State in the Champions Classic in New York, endure a tough trip to Las Vegas vs. Utah and Ohio State, included the annual rivalry vs. Louisville in Rupp Arena, and took the Wildcats to Texas Tech.

Seven of UK's 13 nonconference opponents made a postseason tournament in 2019, five of which made the NCAA Tournament. Michigan State (1), Louisville (3) and Ohio State (5) were all ranked in the top five of the Associated Press Top 25 at the time of the meeting. It's the first time UK played three AP top-five opponents before January since the 1979-80 season. The Wildcats went 2-1 vs. those three opponents.

That nonconference schedule gave way to one of the toughest league schedules in the country. UK played its permanent homeand-away opponents of Florida, Tennessee and Vanderbilt twice, plus hosted and visited both Auburn and Georgia. The SEC's 15 NCAA Tournament selections over the last previous years are second most in the nation.



Fifteen of Kentucky's 26 opponents played in the postseason in 2018-19, including 11 in the NCAA Tournament, five in the Sweet 16 and three in the Final Four.

Four Kentucky opponents ranked in the final Associated Press Top 25, including three non-conference foes in Michigan State (9), Louisville (14) and Ohio State (19). SEC foe Auburn (20) also ranked among the AP Top 25.

#### **Cats Deliver the Knockout Punch**

Kentucky is 281-8 (.972) in the John Calipari era when leading by at least 10 points at any time in the contest.

Ironically, two of the last four instances UK has let a double-digit lead slip away came on the road at South Carolina. The Wildcats led by as many as 14 in Columbia, South Carolina, on Jan. 15, but the Gamecocks rallied behind a buzzer-beating 3-pointer for the 81-78 win. It was the first time UK let a double-digit lead slip away since Auburn rallied for an overtime win in the 2019 Elite Eight. Prior to that, UK's last loss was another 14-point advantage at South Carolina during the 2017-18 season.

Seven of the eight losses are to conference opponents.

Perhaps most impressive of all is that 71.0% of games Calipari has coached in at Kentucky have produced 10-point leads at some point during the game for UK. The Wildcats have led by 10 points or more in a whopping 85.2% of Calipari's 330 career wins at Kentucky.

#### Cats Don't Count on the Long Ball

New rules that moved the 3-point line to the international basketball distance of 22 feet, 1.75 inches had an impact on college basketball this season. The Wildcats were not immune.

Kentucky shot 34.3% from behind the arc, ranked 122nd in the country. Those numbers were a stark improvement from the first half of the season when UK ranked in the bottom third of the country.

The Wildcats ranked near the bottom nationally in both 3-point field goals per game (ranked 336th with 5.1 per game) and 3-point scoring distribution (only 20.4% of UK's points came from 3s, which was 349th out of 353 teams) and took 236 fewer 3-pointers than the opposition. Additionally, the Wildcats made four or fewer 3-pointers in 12 games.

But, if you've followed John Calipari's teams over the years, Kentucky has never relied on the 3-point shot. While teams nationally are taking more 3-point shots than ever before, UK has bucked the trend and played to the style that's best suited for that particular group.

The highest percentage of 3-point shots taken under Calipari was the 2010-11 Final Four team that lofted 32.4% of its shots from beyond the arc. No surprise, that team consisted of Brandon Knight and Doron Lamb on the perimeter is also Calipari's top 3-point shooting team at Kentucky

Calipari typically likes his teams to take between 20 to 24 3-point attempts per game but believed this team was better suited to take closer to 15 to 20. UK averaged 14.8 attempts from long distance per game.

Not relying on the 3 certainly didn't hurt the Wildcats. UK is 10-1 all-time under Calipari when making one or fewer from long range, including 3-0 this season. Extended to three or fewer 3-pointers. Kentucky was 8-1 this season.

UK's 3-point numbers were on the rise late in the season. The Wildcats shot 37.3% from behind the arc in regular-season conference games, which ranked second in the SEC. For all the attention on this group's 3-point woes, this team ended up making a better percentage than the 2013-14 and 2009-10 teams.

Oddly enough, Kentucky shot the ball from deep considerably better in hostile territory. The Wildcats made 47.2% from long range in true road games but only 28.9% at home and 25.9% in their three neutral-site games.

Year	% of Attempts from 3	3-Point FG%
2009-10:	.313	.331 (lowest)
2010-11:	.324 (highest)	.397 (highest)
2011-12:	.265	.378
2012-13:	.293	.346
2013-14:	.276	.332
2014-15:	.271	.349
2015-16:	.310	.366
2016-17:	.316	.353
2017-18:	.258 (lowest)	.357

2018-19:	.296	.354
2019-20	.266	.343

#### **Forever Young**

With a combined 50 starts, 27.2% of the scoring, 30.5% of the rebounding and four key players (Ashton Hagans, Immanuel Quickley, Nick Richards and EJ Montgomery) back from the 2018-19 Elite Eight team -- plus a graduate transfer in Nate Sestina -- this Kentucky team entered the season as one of the most experienced groups of the John Calipari era.

The key words being the Calipari era.

In comparison to the rest of the country, it was still inexperienced. According to Ken Pomeroy's experience rankings, UK finished the season 335th in the country out of 353 teams with an average of 0.99 years of experience. Only four other Power 5 teams had less experience in the KenPom.com rankings.

UK began the season with nine newcomers on its roster, so growing pains were expected. Having said all that, it did rank as one of Calipari's most experienced teams at Kentucky, which likely would have been important in the postseason had the NCAA Tournament not been canceled due to the COVID-19 pandemic. Calipari's best teams have combined young talent with a few returning pieces.

The 2009-10 squad with John Wall and DeMarcus Cousins featured veteran Patrick Patterson. The 2010-11 Final Four team had DeAndre Liggins and Josh Harrellson. The 2011-12 national championship team boasted three key returners in Terrence Jones, Doron Lamb and Darius Miller. The 2013-14 national runner-up squad featured Alex Poythress and Willie Cauley-Stein. And the 2014-15 team that nearly ran the table had both Poythress and Cauley-Stein back in addition to Andrew and Aaron Harrison and Dakari Johnson.

#### **Defense the Difference Again**

Long. Athletic. Interchangeable parts. Like so many of his past teams, this Kentucky squad was a menace defensively.

Opponents made just 39.4% from the floor vs. UK in 2019-20, ranked 20th in the country. And unlike last season when it seemed like every opponent early in the schedule caught fire from outside, the opposition only made 30.7% from behind the arc this season.

Kentucky held 18 opponents to 40% or less from the field, including eight of the final 12. UK was 15-3 in those games. Of the six Associated Press Top 25 opponents Kentucky played at the time, the Wildcats held three of them to less than 40% from the floor.

Sophomore Ashton Hagans, the 2019 Southeastern Conference Co-Defensive Player of the Year, was one of the best defenders in the country again and averaged 1.9 steals per game. He was a Naismith National Defensive Player of the Year finalist. Immanuel Quickley evolved into a defensive stopper as well, ranking in the 85th percentile in the Synergy Sports defensive rankings.

When opponents were able to get by the likes of Hagans and Quickley, Nick Richards was there as a rim protector. The junior posted a career-best 2.1 blocks per game with eight games of four or more rejections, including seven swats vs. Lamar, the most blocks by a Wildcat since Karl-Anthony Towns denied seven shots on Jan. 20, 2015. Richards ranked in the 88th percentile in Synergy.

#### Hold Them to 55 Points, 40%

Defense has always been a recipe for success for the Wildcats under John Calipari. The special ingredient: 55 points. UK is a perfect 77-0 under Calipari when holding the opponent to 55 points or fewer, including 3-0 this season.

The Wildcats are 185-7 (96.4%) under Calipari when limiting the opponent to 63 points or less. UK was 12-0 this season in the category. Kentucky's 61-59 loss to Tennessee in 2017-18 snapped a 60-game winning streak when holding the opponent to 63 or less.

Kentucky also fares well when it keeps the competition to 40% or less from the floor. UK is 202-19 (91.4%) vs. opponents under Calipari when its field-goal percent is 40% or less. The Wildcats were 15-3 this season. UK held eight of the last 12 opponents to 40% or less.

#### Big-Game Cal, Cats

John Calipari's teams aren't just good against the best teams in the country, they're great. Not only does Kentucky own a 63-33 record (.655) vs. Associated Press Top 25 teams under John Calipari, UK is 7-4 when both teams are ranked in the AP top five.

All-time, Calipari is 13-8 when both teams are ranked in the AP top five. When both teams

Lineup Comparison								
Total Minutes	Points For	Points Against	+/-	+/- per 40 min.				
248:26	503	409	+94	+15.13				
109:08	222	192	+30	+11.00				
83:56	141	130	+11	+5.24				
61:42	123	91	+32	+20.75				
41:49	67	81	-14	-13.39				
40:13	68	69	-1	-0.99				
35:53	79	50	+29	+32.33				
31:38	50	41	+9	+11.38				
29:15	50	44	+6	+8.21				
27:05	42	48	-6	-8.86				
	Total Minutes 248:26 109:08 83:56 61:42 41:49 40:13 35:53 31:38 29:15	Total Minutes         Points For           248:26         503           109:08         222           83:56         141           61:42         123           41:49         67           40:13         68           35:53         79           31:38         50           29:15         50	Total Minutes         Points For         Points Against           248:26         503         409           109:08         222         192           83:56         141         130           61:42         123         91           41:49         67         81           40:13         68         69           35:53         79         50           31:38         50         41           29:15         50         44	Total Minutes         Points For         Points Against         +/-           248:26         503         409         +94           109:08         222         192         +30           83:56         141         130         +11           61:42         123         91         +32           41:49         67         81         -14           40:13         68         69         -1           35:53         79         50         +29           31:38         50         41         +9           29:15         50         44         +6				



are ranked in the AP Top 25, Calipari's all-time record is 86-56, including a 55-29 mark at Kentucky. When both are ranked in the top 10 he has a 27-19 record, including 16-12 at UK.

Kentucky answered the bell of big-time showdowns again this season. UK was 4-2 vs. AP Top 25 teams, including 2-1 vs. top-five teams at the time.

By defeating top-ranked Michigan State to start the season, UK knocked off the No. 1 team in consecutive seasons for the first time in school history. Last season, Kentucky downed Tennessee on Feb. 19, 2019. With the win over MSU, the Wildcats now have nine victories over the No. 1 team in 25 tries in program history.

Calipari improved to 6-4 vs. the No. 1 team in his career with the win vs. Michigan State, including 3-2 at Kentucky. According to ESPN, Calipari is the only coach with a winning (.600) percentage against No. 1 ranked teams with a minimum of 10 games faced against the No. 1.

#### **Taking Care of Business**

Kentucky's 63-33 record vs. opponents ranked in the Associated Press Top 25 in John Calipari's tenure is impressive, but the Wildcats' ability to beat all-comers can't be overlooked. Under Calipari, UK is 267-44 vs. unranked competition, an .859 winning percentage.

#### Always Efficient

According to Ken Pomeroy's calculations on kenpom.com, UK's teams under John Calipari have consistently ranked among the most efficient teams in the country per possession.

Year	Offense (Rank)	Defense (Rank)	Overall
2020	112.7 (24)	95.1 (52)	29th
2019	117.6 (14)	90.1 (8)	8th
2018	115.8 (24)	95.4 (22)	17th
2017	119.1 (12)	91.4 (7)	4th
2016	120.4 (5)	98.0 (53)	6th
2015	119.3 (5)	86.5 (2)	1st
2014	117.6 (10)	96.9 (41)	11th
2013	108.8 (42)	99.1 (129)	42nd
2012	122.9 (2)	88.2 (9)	1st
2011	118.1 (7)	90.4 (15)	6th
2010	116.1 (15)	86.2 (6)	3rd

#### **Bounce Back**

Kentucky doesn't lose often during the John Calipari era, but when the Wildcats do, they almost always bounce back, and it's extremely rare for the Wildcats to drop more than one in a row. UK is 55-13 under Calipari following a loss (record does not count end-of-season losses).

The Wildcats did it once this season, lost two straight in Las Vegans, but UK bounced back in a big way by closing the regular season with wins in 17 of its final 20 games, including the Southeastern Conference regular-season championship.

Kentucky has only lost more than two games once under Calipari losing four straight during the 2017-18 season. Previously, the last time UK lost four games in a row was in February 2009, when the Wildcats dropped four straight games to end the regular season. It was the first time Calipari had lost four straight since the end of the 2004-05 season at Memphis.

UK has never lost back-to-back home games under Calipari.

#### Jordan First Two-Sport Star Since Braddy

Even with key returners, a deep and talented recruiting class, and the addition of graduate transfer Nate Sestina, Kentucky suffered major losses from last season.

From a numbers standpoint, UK needed more depth. When John Calipari heard there was a 6-foot-9, 250-pound pitcher on the baseball team with considerable basketball talent, he called UK baseball head coach Nick Mingione.

Enter Ben Jordan.

Jordan joined the team just before the Blue-White Game and served an important role early in the season when injuries mounted.

Jordan became the first multi-sport basketball player since Nehemiah "Junior" Braddy, who played four seasons with the basketball team (1990-93) and one with the baseball team (1991). It's worth noting that while former UK basketball player E.J. Floreal played both basketball (2014-16) and track at UK, he didn't begin his track career until after leaving basketball.

Although Jordan is a highly regarded baseball prospect with a lively arm, he's also a talented basketball player. He played at West Carter High School in Olive Hill, Kentucky, where he was the all-time leading rebounder and shot blocker and the eighth all-time leading scorer.

 $\label{local-continuous} Jordan \ won \ Eastern \ Kentucky \ Conference \ Defensive \ Player \ of \ the \ Year \ in \ his \ senior \ season \ in \ addition \ to \ EKC \ First \ Team \ honors. \ He \ averaged \ 12.2 \ rebounds \ a \ contest \ in \ his \ final \ year.$ 

Jordan was expected to be a major part of the UK baseball team in the spring but the COVID-19 pandemic forced cancellation of most of the season. A 2016 Under Armour All-American in high school, he appeared in 10 games last season after redshirting in 2018 with an injury. Over the summer, playing for the Gaithersburg Giants of the Cal Ripken College

Baseball League, Jordan appeared in seven games with six starts. He went 1-1 with a 2.70 ERA in 26.2 innings, allowing just 14 hits while striking out 36 en route to First Team All-Cal Ripken League honors.

#### Nation-Best 29 Wildcats on NBA Opening-Day Rosters

As the 2019-20 NBA season began, 29 players on NBA opening-day rosters (including two-way and inactive lists) played and finished their college basketball careers at Kentucky.

Underscoring the fact that no other school in the country can match UK's ability to develop players and put them in the NBA, UK's 29 players were again the most of any college basketball program, beating the next-closest school (Duke) by five players.

Of the 496 players in the NBA to start the 2019-20 season, 5.8% played and finished their college basketball careers at UK. There were actually fewer teams without a Wildcat (12) than there are NBA teams featuring Wildcats (18).

Of the 29 Wildcats on an opening-day NBA roster, John Calipari coached 28 of them. With Derrick Rose (Detroit Pistons), who played for Calipari during the 2006-07 season at Memphis, Calipari coached 29 players on 2019-20 opening-day rosters.

Kentucky has enjoyed unprecedented success at putting players in the NBA under Calipari. In the 10 seasons of the Calipari era, 38 players have been selected in the NBA Draft, more than any other school. Included in the recent run are 29 first-round picks, three No. 1 overall selections (Davis, Karl-Anthony Towns and John Wall) and 21 lottery selections.

Calipari's players are not only reaching the next level, they are succeeding when they do. His players have garnered 23 All-Star selections, with Anthony Davis winning the game's MVP honor in 2017. Rose was named the league's MVP in 2011. Five of his players have been tabbed All-NBA (Rose, Wall, Davis, DeMarcus Cousins and Towns), three have been named NBA Rookie of the Year (Rose, Tyreke Evans and Towns), and 12 players from Calipari's first nine teams at Kentucky have made the NBA All-Rookie teams.

Using figures compiled by basketball-reference.com and spotrac.com, Calipari-coached players only (which includes Rose but not Rondo) have amassed more than \$2.26 billion in career NBA contracts. In the 10 seasons Calipari has been the head coach at Kentucky, his players have totaled nearly \$1.9 billion in NBA contracts.

In just the 2019-20 season alone, UK players will make more than \$255 million. Calipari-coached players only (includes Rose but not Rondo) will make more than \$260 million.

A full breakdown of the current Wildcats in the NBA can be found later in the notes.

#### Wildcats Shine at NBA All-Star Weekend

It wasn't just the number of former Kentucky men's basketball players -- six in all -- at NBA All-Star weekend that made it an impressive weekend, it was also how they performed.

The Wildcats had their fingerprints all over Chicago, highlighted by Anthony Davis making the game-winning free throw in the All-Star Game and Bam Adebayo winning the Skills Challenge.

Davis (Los Angeles Lakers) made the deciding free throw in the new format of the All-Star Game. With the first team to 157 points (24 more points than the leading team heading into the fourth quarter, a tribute to the late Kobe Bryant), Davis stepped to the line needing to make one of two to end the game. He missed long on the first, but in front of his hometown crowd, Davis calmly sunk the second. He scored 20 points to go along with nine rebounds and three blocks in the Team LeBron win.

Davis was making his seventh All-Star Game appearance and was joined by two other Wildcats in the game, Adebayo and Devin Booker, who made their NBA All-Star debuts. Adebayo (Miami Heat) scored eight points and Booker (Phoenix Suns) totaled six. UK's three representatives were more than any other school.

A night earlier, Adebayo dominated all three rounds of the NBA Skills Challenge to become the second Wildcat to win the competition. Karl-Anthony Towns won it in 2016.

Not long after, Booker nearly made it 2-for-2 for the Kentucky Wildcats at the NBA All-Star Saturday Night in the 3-Point Contest. The 2018 champion scored 27 in the first round and 26 in the championship round but was edged by Buddy Hield on the final shot by a point.

A former Kentucky player has won a major award in five straight NBA All-Star weekends. Towns won the Skills Challenge in 2016, Davis captured MVP honors in the All-Star Game and Jamal Murray won MVP in the Rising Stars Challenge in 2017, Booker took home 3-Point Contest honors in 2018, Hamidou Diallo won the Slam Dunk Contest last season, and Adebayo was crowned the Skills Challenge champion this year.

Three Wildcats played in the Rising Stars Challenge. Shai Gilgeous-Alexander (Oklahoma City Thunder) scored 16 points and PJ Washington (Charlotte Hornets) recorded eights points and five rebounds. Tyler Herro (Miami Heat) was also selected for the game but sat out due to injury.

#### Kentucky at No. 1

For the seventh season in the 11-year John Calipari era, the Kentucky men's basketball team earned a No. 1 ranking in the Associated Press Top 25 on Nov. 11.

After defeating Michigan State, the previous No. 1 team, in the State Farm Champions

Wins vs. Losses in 2019-20												
Result	Result FG% Opp. FG% 3-Pt. FG% Opp 3-Pt. FG% FT% RPG APG TOPG BPG SPG PPG Opp PPG											
Wins	.472	.384	.356	.297	.805	38.0	14.0	12.4	5.2	5.2	75.8	64.1
Losses	.417	.443	.297	.355	.761	31.0	10.7	12.8	4.0	5.2	68.7	74.0



Classic and then following it up with a dominating 42-point victory vs. Eastern Kentucky the Wildcats were named the NCAA March Madness Team of the Week and moved atop the AP Top 25 for the first time since December 2016.

No other school has reached No. 1 in seven of the last 11 seasons while Calipari has been at Kentucky. According to STATS, only three other programs (Duke, North Carolina and UCLA) have ever been ranked No. 1 in seven different seasons during an 11-year span.

The Wildcats' stay at No. 1 was brief after a shocking loss to Evansville. It marked just the third loss ever by Kentucky in 57 games in Rupp Arena as the No. 1 team in the country. UK fell to 69-8 as the AP top-ranked team under Calipari.

The Wildcats own an all-time record of 220-31 (.876) at No. 1 in the AP Top 25. UK has appeared at the top of the AP poll 24 different seasons in school history, and the latest stay marked the program's 125th week at No. 1, third most in college basketball (Duke has 145 and UCLA, thanks in large part to its dynasty in the 1960s and 1970s, has 134).

Calipari, one of only two coaches (Frank McGuire) to lead three programs to a No. 1 ranking, is no stranger to the top spot. Dating back to his time at Memphis, Calipari-coached teams have reached No. 1 in eight of the last 13 seasons. Including his tenure at UMass, his teams have ranked No. 1 in 10 different seasons.

#### 2012 Title Team Voted Team of the Decade

Kentucky led college basketball in the 2010s in NCAA Tournament wins, Final Four appearances and NBA Draft picks. According to the Associated Press, the Wildcats also featured the best team of the decade

The AP Top 25 panel tabbed the 2011-12 championship squad the best college basketball team of the decade. The 26-member panel voted UK ahead of the 2017-18 Villanova title team.

The 2012 national championship team was dominant in every sense of the word. En route to a 38-2 season, the Wildcats captivated the nation with a smothering defense, unselfish play, depth, balance and talent. Led by freshman Anthony Davis, the 2012 team snapped a 14-year title drought with the program's eighth national championship.

Davis, who won all but one of the major national player of the year awards, was the most dominant player in the country, not because of his offense – which was still superb – but because of his defensive abilities and rebounding prowess. The 6-foot-10 forward set a school record for blocked shots with 186, in addition to averaging a team-best 14.2 points and 10.4 rebounds per game.

The national championship game by Davis underscored the story of the 2012 Wildcats. Although Davis was 1 for 10 from the floor, he was named the Final Four Most Outstanding Player after taking over the title game vs. Kansas with 16 rebounds, six blocks and three steals.

Of course, Davis had plenty of help. Five other players on the team were selected in the NBA Draft just a few months later, including Michael Kidd-Gilchrist — arguably the emotional heartbeat of the team — who would later make history with Davis by becoming the first college teammates to go 1-2 in the draft.

Senior Darius Miller, sophomores Terrence Jones and Doron Lamb, and freshman Marquis Teague provided an unstoppable cast that lost its two games by a combined eight points, one of which was on a buzzer beater.

Memorable victories included a December showdown with preseason national title favorite North Carolina, avenging the first loss of the season with a victory over Indiana in the Sweet 16 and defeating archrival Louisville in the Final Four.

The championship marked John Calipari's first and was a part of four Final Four appearances in five seasons, one of just three schools to accomplish that feat.

Kentucky's 38 wins in 2011-12 is still tied for the most in NCAA Division I history, as are the six NBA Draft picks. Both marks were later tied by the 2014-15 UK team.

The Sporting News also voted John Calipari its College Basketball Coach of the Decade. More on that in the Calipari section below.

#### Payne Tabbed to A STEP UP Hall of Fame 2002 Class

Associate head coach Kenny Payne has been named to the A STEP UP Assistant Coaches Hall of Fame Class of 2020.

A STEP UP, Inc., was founded by Johnny and Felicia Allen and provides professional development designed to help coaches discover new coaching insights and develop strategies, techniques and tactics to help them reach their full coaching potential.

Payne is joined in the 2020 class by Bill Brock (Baylor), Al Brown (Duke), Bill Guthridge (North Carolina), Karl Hobbs (Rutgers), Jolette Law (South Carolina), Tommy Lloyd (Gonzaga) and Bob Starkey (Texas A&M).

The Class of 2020 was set be inducted into the Hall of Fame on May 5 in Charlotte, North Carolina, during the Symposium's Hall of Fame Induction breakfast. However, the event has been postponed due to the COVID-19 pandemic.

The A STEP UP Assistant Coaches Hall of Fame Committee received recommendations from individuals, coaches, the media and other professionals across the nation. Voting was based on the candidates track record of success, outstanding and significant contributions to the game as well as high character, integrity and respect among colleagues. A STEP UP, Inc., became the first to exclusively recognize NCAA men and women's assistant college coaches with the distinction of Hall of Fame honor.

UK's associate head coach is certainly worthy of this honor. Having just completed his 10th season with the Wildcats, Payne has helped the Cats to four Final Fours. This season, Kentucky went 25-6 and won the regular-season Southeastern Conference title.

Payne is well known in the basketball community and among current and former players

as a players-first coach. His relationships with players, his straightforward and direct approach with the kids, and his legendary workouts have helped build Final Four contenders at Kentucky and mold countless NBA Draft selections.

#### UK-Michigan Ink Three-Year Series Starting in London

Kentucky has signed a three-year deal with Michigan that will take the Wildcats to London next season and add a marquee home-and-home series for the following two years.

Beginning with a trip to The O2 Arena in London on Dec. 6, the Wildcats and Wolverines will play three consecutive seasons. UK will travel to Ann Arbor, Michigan, for the Dec. 4, 2021 game, and Kentucky will host Michigan in Rupp Arena on Dec. 3, 2022.

The neutral-site game between the two schools -- the Basketball Hall of Fame Showcase -- will be hosted by the Naismith Memorial Basketball Hall of Fame and serve as a fund raiser for the Hall. The UK-Michigan and Marist-UMBC games – taking place prior to the Kentucky game – will be the first NCAA Division I college basketball games in The O2 Arena.

Kentucky has played internationally on a number of occasions for foreign exhibition tours, but the London trip will mark UK's third regular-season game outside the U.S. and first in Europe.

London played host to the 1948 U.S. Olympic team that consisted of a handful of Wildcats. After winning the 1948 national championship — UK's first NCAA title — five Wildcats represented the U.S. in the 1948 Olympics in London. The Kentucky-led team won all eight of its games to win the gold medal.

UK leads the all-time series with Michigan 5-2. The most memorable matchup of the bunch – at least in the eyes of Big Blue Nation – was the most recent in March 2014 in Indianapolis. The Wildcats edged the Wolverines 75-72 in a classic in the Elite Eight. Aaron Harrison hit the second of three straight game-winning 3-pointers to advance UK to the Final Four. Howard's Wolverines knocked off Kentucky 81-78 in overtime in the 1993 Final Four to advance to the national championship game.

The on-campus visits in 2021 and 2022 will mark the first in the series since UK's 1970 trip to Ann Arbor and the 1968 UK Invitational Tournament in Memorial Coliseum. The series is tied 1-1 in Lexington, but the Wildcats lead Michigan 2-0 in Ann Arbor and 2-1 at neutral sites.

#### Best in the Bluegrass

Kentucky defeated both of its in-state foes in 2019-20 (Eastern Kentucky and Louisville), continuing its domination of teams in state under John Calipari. Kentucky is now 19-2 against in-state foes with Calipari at the helm.

The overall mark also includes an 11-2 record vs. Louisville. Two of the victories over the Cardinals were in postseason play. UK's four-game winning streak was snapped in 2016-17 but the Wildcats have won all six meetings played in Rupp Arena, including a 29-point blowout in 2017-18, the third-biggest margin of victory in the history of the series. Louisville's two wins are by a combined six points.

Here's a list of the meetings between the state's two premier programs since Calipari took

- Jan. 2, 2010 UK won 71-62 at Rupp Arena
- Dec. 31, 2010 UK won 78-63 at the KFC Yum! Center
- Dec. 31, 2011 UK won 69-62 at Rupp Arena
- March 31, 2012 UK won 69-61 at the Superdome (NCAA Final Four in New Orleans)
- Dec. 29, 2012 Louisville won 80-77 at the KFC Yum! Center
- Dec. 28, 2013 UK won 73-66 at Rupp Arena
- March 28, 2014 UK won 74-69 at Lucas Oil Stadium (NCAA Sweet 16 in Indianapolis)
- Dec. 27, 2014 UK won 58-50 at the KFC Yum! Center
- Dec. 26, 2015 UK won 75-73 at Rupp Arena
- Dec. 21, 2016 Louisville won 73-70 at the KFC Yum! Center
- Dec. 29, 2017 UK won 90-61 at Rupp Arena
- Dec. 29, 2018 UK won 71-58 at the KFC Yum! Center
- Dec. 28, 2019 UK won 78-70 (OT) at Rupp Arena

#### Wildcats Sign Six in Fall Period

Upon accepting the position of head coach of the Kentucky men's basketball program 10 years ago, John Calipari said one of the reasons he was chosen for the job was because he could recruit the best of the best.

It was a promise kept and a promise on which he continues to deliver. As he begins what he's calling his "second tour" at UK, he hasn't lost his touch.

Calipari and the Wildcats made an emphatic statement during the fall signing period with the additions of six highly skilled, athletic players to the program. UK signed decorated prospects Devin Askew, BJ Boston, Terrence Clarke, Cam'Ron Fletcher, Isaiah Jackson and Lance Ware to national letters of intent.

"I'm really excited about this group of young men," Calipari said. "They recruited us as much as we recruited them. They wanted this culture. They wanted to be with other good players. They didn't need crazy promises. They wanted this. In the past, when we've had groups like that, it's led to success both individually and as a team. When you're building a great team, not only do you need to be talented, you need to have high-character individuals, which we have with this group. These are great kids from good families."

All six players are consensus four- or five-star prospects and all are ranked in the top 60 by the major national recruiting services. Five of the six were on the preseason watch list for the Naismith High School Trophy (Askew was excluded because of his recent reclassification).



With the spring signing class still to go (begins April 15), UK is expected to have one of the nation's top classes yet again. In every season in the Calipari era, the Wildcats have signed a top-three recruiting class according to the Recruiting Services Consensus Index, which tallies major recruiting rankings and plugs them into a formula to calculate a consensus ranking.

Kentucky has now signed 59 top-50 recruits, 46 top-25 players and 25 top-10 players (according to Rivals) in what will now be Calipari's 12 recruiting classes at Kentucky.

UK can only comment on prospective student-athletes who have signed official paperwork to play at Kentucky

- Askew Guard | 6-foot-3, 195 pounds | Sacramento, Calif. | Naismith High School Trophy midseason watch list | Selected for Jordan Brand Classic | Trinity League MVP (California) | Averaged 14.0 points, 6.8 assists and 3.5 rebounds while leading his team as a sophomore to the California Interscholastic Federation Open Division Southern California Regional championship | Averaged 11.6 points, 5.1 assists and 4.8 rebounds while shooting 41.4% from 3 on the Nike EYBL circuit last summer | Ranked No. 25 overall player in the 2020 class by ESPN | Five-star prospect | No. 1 point guard in the class of 2021 before reclassification | College-ready frame | Winner with a team-first mentality
- Boston Guard | 6-7, 185 pounds | Norcross, Ga. | Naismith High School Trophy finalist | Naismith High School All-America First Team | McDonald's All American | Selected for Jordan Brand Classic | Iverson Roundball Classic selection | Consensus five-star prospect | Averaged 22.8 points, 8.1 rebounds, 3.2 assists and 1.9 steals in the 2018 Nike EYBL circuit | Ranked as high as No. 4 overall by Rivals | Top shooting guard in the Rivals rankings | 2018 19 MaxPreps Boys Basketball Junior All-American Team Honorable Mention | Averaged 18.4 points, 5.4 rebounds 1.9 steals while leading his previous high school to the Georgia state semifinals last season | Long and athletic | One of the top scorers in the class of 2020
- Clarke Guard | 6-7, 185 pounds | Boston | Naismith High School Trophy semifinalist | Naismith High School All-America Honorable Mention and Senior First Team | McDonald's All American | Selected for Jordan Brand Classic | Iverson Roundball Classic selection | New England Preparatory School Athletic Council AAA Player of the Year | Consensus five-star prospect | Averaged 16.2 points, 5.1 rebounds and 3.7 assists in the Nike EYBL circuit last summer | Consensus top-10 player in the 2020 class | 247Sports ranks him the No. 4 overall player in the class | No. 1 ranked shooting guard in 2020 class by 247Sports | Long, athletic, scoring guard | Tools to be a shutdown defender
- Fletcher Guard | 6-6, 195 pounds | St. Louis | Missouri Basketball Coaches Association Class 4 Player of the Year | Consensus four-star prospect | Averaged 11.8 points, 6.5 rebounds and 1.4 assists in the Nike EYBL last summer | Checks in as high No. 42 overall by Rivals | One of the top wings in the class | Athletic, versatile player with high upside | Length and tools to be an elite two-way player
- Jackson Forward | 6-9, 200 pounds | Waterford, Mich. | Rivals tabs him a five-star prospect | Selected for Jordan Brand Classic | Averaged 10.9 points, 6.0 rebounds and 2.3 blocks at this past summer's Nike EYBL | Ranked as high as No. 27 in Rivals' class of 2020 rankings | No. 3 power forward in the country in the Rivals rankings | Elite defender and rim protector | Explosive athlete with length and underrated strength
- Ware Forward | 6-9, 215 pounds | Camden, N.J. | Iverson Roundball Classic selection | NJ.com Player of the Year | Rivals ranks him a five-star prospect | Averaged 11.4 points, 6.0 rebounds and 1.3 blocks during Nike EYBL play over the summer | Increased averages to 14.4 points, 6.4 rebounds and 2.4 blocks at the Nike Peach Jam | Rose to No. 32 overall in the Rivals rankings and the No. 3 power forward | Skilled big man who finishes well 15 feet and in | High shooting, passing and dribbling marks for his position

#### Leach, Ledford Honored by NSMA

It's only fitting that "The Greatest Tradition in the History of College Basketball" has some of the greatest broadcasters calling the action for Big Blue Nation.

Tom Leach, the current "Voice of the Wildcats" and Cawood Ledford, one of Leach's predecessors, were honored this season by the National Sports Media Association. Ledford, the 39-year voice of Wildcats football and men's basketball, was named to the NSMA Hall of Fame while Leach was chosen as the Kentucky Sportscaster of the Year. They will be recognized at the annual NSMA Awards Banquet, slated for June 29 in Winston-Salem, North Carolina.

Ledford called UK games from 1953 until his retirement in 1992. His work with the Wildcats were more than enough to gain national fame, but his impact was felt far beyond the Commonwealth. He handled the radio call of the NCAA Final Four for 18 years and was four times named the top college basketball announcer in the nation. Ledford also was prominent in horse racing, handling 22 Kentucky Derby broadcasts, and winning numerous awards for his coverage of that sport. He was the Kentucky Sportscaster of the Year by the NSMA 22 times. He is a member of the UK Athletics Hall of Fame and the Kentucky Athletics Hall of Fame.

Leach has been a member of the UK Athletics broadcast team since 1989 and has been the play-by-play voice of Wildcats football since 1997 and men's basketball since 2001. This is the sixth time he has been named the Kentucky Sportscaster of the Year. Like Ledford, he is known for his expertise in horse racing and has won two Eclipse Awards for his coverage. He received the 2019 Tom Hammond Media Award from the Bluegrass Sports Commission and was named a distinguished alumnus of the University of Kentucky School of Journalism and Media.

#### LCC Announces Naming Rights Agreement with Central Bank

Lexington Center Corporation announced a landmark naming rights agreement with Central Bank, rebranding Lexington-Central Kentucky's premier convention, meeting, sports and entertainment complex as Central Bank Center. The iconic Rupp Arena will be Rupp Arena at

Central Bank Center

The agreement is between Central Bank and JMI Sports, and UK/LCC's multimedia rights partner. This agreement bolsters Central Bank's existing relationship with JMI Sports and UK to an annual average investment of \$4.1 million with a term of 14 years, expiring in 2033. Upon completion of the renovation, the portion of this investment associated with naming rights will be \$1.5 million. The opportunity to sell naming rights with other media rights is part of LCC's and the university's Right of Use Agreement executed in February 2018 and transferred media rights ownership to UK.

A key part of the agreement is the naming rights to the Lexington Convention Center complex, which is currently undergoing a major expansion. To preserve and honor the history and tradition of the legendary basketball program led by Adolph Rupp, the arena will be known as Rupp Arena at Central Bank Center. The Central Bank Center brand will be on interior, exterior and directional signage, as well as collateral materials related to the Convention Center and Rupp Arena. New graphics are being designed which will be fully integrated into the expansion project and other areas of the facility.

#### Cousins Inducted into UK Athletics Hall of Fame

DeMarcus Cousins was inducted into the UK Athletics Hall of Fame as a member of the 2019 class in September.

Cousins was one of the key players on the 2009-10 Kentucky team that went to the Elite Eight in John Calipari's first season at UK. Cousins was named an NCAA Consensus Second Team All-American, including first-team recognition from the Associated Press, the 2010 Southeastern Conference Freshman of the Year by the league's coaches, and an All-SEC First Team (AP and coaches) selection.

While at UK, Cousins led the Wildcats to a No. 1 national ranking, an SEC regular-season championship and an SEC Tournament championship. He averaged 15.1 points and 9.9 rebounds and concluded freshman season with eighth-most rebounds in a single season in UK history with 375.

Following his one season in Lexington, Cousins was selected by the Sacramento Kings with the fifth overall pick in the 2010 NBA Draft. He's since gone on to a highly successful NBA career. He is a four-time NBA All-Star, was named to All-NBA Second Team in 2015 and 2016, and averaged double figures in all of his nine seasons in the league.

#### Success Rate

The Wildcats received an NCAA award in the spring of 2019 for placing in the top 10% of all men's basketball teams in the country in the NCAA's annual Academic Progress Rate. UK scored a perfect 1,000. It's the fifth straight year the men's basketball team received the award and the sixth time since 2009.

The APR provides a real-time look at a team's academic success by the progress of each student-athlete on scholarship. The APR measures academic eligibility, retention and graduation. The scores are a four-year composite, covering the 2014-15 through 2017-18 school years.

Every Division I sports team across the nation calculates its APR each academic year, similar to a report card. Scholarship student-athletes each semester earn one point for remaining eligible and one point for staying in school or graduating.

UK has received a perfect 1,000 mark in each of the last six single-year APR rates.

The NCAA cut score to compete in the 2019-20 postseason is a 930 four-year APR. Teams scoring below 930 can face consequences intended to direct additional focus on academics. Those penalties can include practice restrictions and playing-season reductions.

#### **Whitney Leaves Program**

Freshman forward Kahlil Whitney left the program on Jan. 24 to pursue other options.

"I can't express enough the respect I have for Coach Calipari," Whitney said. "I've learned a lot from him in my short time at UK and will take much of his wisdom with me as I continue on my journey. I am forever thankful for my time at Kentucky and for all the people I've met along the way. I thank the coaches, my teammates, tutors, training staff, advisers and professors for working with and believing in me. I wish Big Blue Nation all the best! I've heard your voices and positive messages, and I thank you for your continued love and support. I will always be cheering for UK's success and for all my brothers on the court."

Whitney played in 18 games with eight starts. He averaged 3.3 points and 1.7 rebounds in 12.8 minutes of action in 2019-20. The 6-foot-6 forward scored a season-high 11 points vs. Eastern Kentucky and nine points vs. Mount St. Mary's.

"First and foremost, Kahlil is a great kid," UK head coach John Calipari said. "This is tough for me because Kahlil is a tremendous person who is going to do great things. I certainly don't want to see him go because I wanted to continue to coach him, but I understand his decision and, as we always do here, will support him in whatever way we can. As I told Kahlil ... I hope he goes on and does his thing and makes us all proud. I know he will stay in touch with us and I know our fans will continue to support him as he takes this next step."

Whitney signed with Kentucky as a McDonald's All American and the No. 11 overall player in the class of 2019 by the Recruiting Services Consensus Index. He scored more than 2,000 points in his high school career at Roselle Catholic (New Jersey) and helped lead his team to a title at the New Jersey Tournament of Champions in his junior season.

The Chicago native was also a Jordan Brand All-American and was named co-MVP of the Allen Iverson Roundball Classic. Whitney was named to the Naismith High School Boys' All-America Third Team after his junior season.



# **KENTUCKY BY THE NUMBERS**

Date	Opponent	Result	Points	Rebounds	Blocks	Steals	Assists
O. 27	GEORGETOWN COLLEGE (Exh.,	<b>)</b> W, 80-53	Quickley - 16	Sestina - 10	Montgomery - 3^	Hagans - 4^	Hagans - 10^
N. 1	KENTUCKY STATE (Exh.)	W, 83-51	Two tied - 15^	Brooks Jr 9^	Whitney - 3^	Three tied - 3^	Hagans - 9^
N.5	#1/1 Michigan State <sup>1</sup>	W, 69-62	Maxey - 26^	Sestina - 6	Montgomery - 2^	Quickley - 2^	Hagans - 3
N.8	EASTERN KENTUCKY	W, 91-49	Richards - 21^	Sestina - 11^	Richards - 4^	Hagans - 3 <sup>^</sup>	Two tied - 5^
N.12	EVANSVILLE	L, 67-64	Quickley - 16	Quickley - 9^	Two tied - 1^	Three tied - 2^	Hagans - 3 <sup>^</sup>
N.18	UTAH VALLEY <sup>2</sup>	W, 82-74	Hagans - 26 <sup>^</sup>	Sestina - 12^	Two tied - 1	Two tied - 1	Hagans - 6 <sup>^</sup>
N.22	MOUNT ST. MARY'S <sup>2</sup>	W, 82-62	Richards - 19^	Hagans - 7 <sup>^</sup>	Richards - 3^	Whitney - 2^	Hagans - 7 <sup>^</sup>
N.24	LAMAR <sup>2</sup>	W, 81-56	Maxey - 21 <sup>^</sup>	Richards - 13^	Richards -7^	Two tied - 2	Hagans - 9^
N.29	UAB <sup>2</sup>	W, 69-58	Two tied - 16	Richards - 9^	Montgomery - 2^	Hagans - 2 <sup>^</sup>	Hagans - 12^
D.7	FAIRLEIGH DICKINSON	W, 83-52	Montgomery - 25^	Richards - 10^	Richards - 2	Two tied - 2^	Hagans - 11^
D. 14	GEORGIA TECH	W, 67-53	Hagans - 21 <sup>^</sup>	Two tied - 7	Richards - 4^	Three tied - 2^	Hagans - 7 <sup>^</sup>
D.18	Utah³	L, 69-66	Maxey - 18	Montgomery - 10 <sup>^</sup>	Richards - 2^	Hagans - 4 <sup>^</sup>	Hagans - 8 <sup>^</sup>
D.21	#5/4 Ohio State <sup>4</sup>	L, 71-65	Sestina - 17^	Maxey - 6	Brooks - 2^	Hagans - 3 <sup>^</sup>	Hagans - 9^
D.28	#3/4 LOUISVILLE	W, 78-70 <sup>ot</sup>	Maxey - 27^	Richards - 10^	Montgomery - 2^	Hagans - 2 <sup>^</sup>	Hagans - 8 <sup>^</sup>
J. 4	MISSOURI*	W, 71-59	Quickley - 23^	Richards - 12^	Richards - 4 <sup>^</sup>	Three tied - 1	Hagans - 7 <sup>^</sup>
J. 7	at NR/RV Georgia*	W, 78-69	Two tied - 17	Four tied - 7^	Maxey - 4^	Hagans - 4 <sup>^</sup>	Maxey - 8^
J. 11	ALABAMA*	W, 76-67	Quickley - 19^	Richards - 11^	Richards - 5^	Hagans - 3 <sup>^</sup>	Hagans - 9^
J. 15	at South Carolina*	L, 81-78	Quickley - 20	Two tied - 7^	Richards - 4 <sup>^</sup>	Brooks Jr 2^	Hagans - 7 <sup>^</sup>
J. 18	at RV/RV Arkansas*	W, 73-68	Richards - 17	Quickley - 10^	Richards - 2 <sup>^</sup>	Maxey - 2	Hagans - 6 <sup>^</sup>
J. 21	GEORGIA	W, 89-79	Hagans - 23 <sup>^</sup>	Richards - 8^	Richards - 3 <sup>^</sup>	Hagans - 4 <sup>^</sup>	Hagans - 9^
J. 25	at #18/18 Texas Tech⁵	W, 78-76 <sup>ot</sup>	Richards - 25^	Richards - 14^	Richards - 4 <sup>^</sup>	Hagans - 3 <sup>^</sup>	Hagans - 7 <sup>^</sup>
J. 29	VANDERBILT*	W, 71-62	Maxey - 17	Richards - 11 <sup>^</sup>	Three tied - 1	Hagans - 2 <sup>^</sup>	Hagans - 6 <sup>^</sup>
F. 1	at #17/16 Auburn*	L, 75-66	Quickley - 23^	Richards - 7	Montgomery - 3^	N/A	Hagans - 3
F. 4	MISSISSIPPI STATE*	W, 80-72	Richards - 27 <sup>^</sup>	Richards - 11 <sup>^</sup>	Two tied - 1	Montgomery - 3^	Hagans - 6 <sup>^</sup>
F. 8	at Tennessee*	W, 77-64	Quickley - 18^	Brooks Jr 9^	Montgomery - 3	Two tied - 2^	Maxey - 4 <sup>^</sup>
F. 11	at Vanderbilt*	W, 78-64	Maxey - 25 <sup>^</sup>	Hagans - 10^	Three tied - 3^	Two tied - 2^	Hagans - 8 <sup>^</sup>
F. 15	OLE MISS*	W, 67-62	Quickley - 17	Montgomery - 8^	Richards - 2^	Three tied - 1	Two tied - 3^
F. 18	at RV/RV LSU*	W, 79-76	Quickley -21^	Sestina - 8	Richards - 6 <sup>^</sup>	Quickley - 3^	Quickley - 5
F. 22	RV/RV FLORIDA*	W, 65-59	Quickley -26^	Maxey -7	Montgomery - 2^	Two tied - 3^	Maxey - 7 <sup>^</sup>
F. 25	at Texas A&M*	W, 69-60	Quickley - 30^	Montgomery - 10^	Richards - 2^	Montgomery - 2 <sup>^</sup>	Hagans - 7 <sup>^</sup>
F. 29	#15/15 AUBURN*	W, 73-66	Quickley - 18^	Quickley - 12^	Richards - 2^	Hagans - 3 <sup>^</sup>	Hagans - 5^
M. 3	TENNESSEE*	L, 81-73	Maxey - 21	Richards - 9^	Richards - 2^	Quickley - 3^	Hagans - 4
M. 7	at Florida*	W, 71-70	Richards - 19^	Richards - 7^	N/A	Brooks Jr 2^	Maxey - 7
M. 13	Alabama/Tennessee <sup>6</sup>						
	e games in <b>BOLD CAPS</b> ; ExhibitionS in <b>B</b>	OLD ITALICS	Times Led	Times Led	Times Led	Times Led	Times Led
1 - Chan 2 - BBN 3 - (T-M 4 - CBS S 5 - BIG S	me, ^ game high npions Classic (Madison Square Garden   Showcase (Rupp Arena) obile Arena   Las Vegas) Sports Classic (T-Mobile Arena   Las Veg 12/SEC Challenge (Rupp Arena)	as)	Quickley - 11 Maxey - 8 Richards - 8 Hagans - 3 Montgomery - 2 Sestina - 1	Richards - 15 Sestina - 5 Maxey - 4 Montgomery - 4 Hagans - 3 Quickley - 3	Richards - 19 Montgomery - 8 Sestina - 4 Brooks Jr 2 Maxey - 2 Hagans - 1 Juzang - 1	Hagans - 20 Quickley - 7 Maxey - 6 Montgomery - 4 Brooks Jr 2 Juzang - 2 Whitney - 2	Hagans - 26 Maxey - 5 Quickely - 2
6 - SEC	Tournament (Bridgestone Arena   Nash	/ille, Tenn.)	l	Brooks Jr 2	l ĭ	Sestina - 1	l

	Comparing the Calipari Era											
A look at t	A look at the statistics throughout the John Calipari era at the conclusion of the season											
Year	FG%	Opp. FG%	3-Pt. FG%	FT%	RPG	Assists	TOs.	Blocks	Steals	Points	PPG	Record
2019-20	.461	.394	.343	.797	36.6	415	387	153	162	2,307	74.4	25-6
2018-19	.477	.400	.354	.739	38.5	501	466	176	220	2,806	75.8	30-7
2017-18	.472	.404	.357	.698	38.6	489	481	176	208	2,840	76.8	26-11
2016-17	.473	.424	.353	.703	39.8	585	443	201	229	3,225	84.9	32-6
2015-16	.478	.397	.366	.690	38.8	512	402	209	206	2,861	79.5	27-9
2014-15	.468	.354	.349	.726	38.0	553	408	268	253	2,900	74.4	38-1
2013-14	.453	.411	.332	.682	40.2	446	481	236	189	2,992	74.8	29-11
2012-13	.475	.392	.346	.642	37.8	441	430	217	185	2,396	72.6	21-12
2011-12	.488	.374	.378	.723	38.9	531	453	344	242	3,095	77.4	38-2
2010-11	.459	.394	.397	.710	37.4	482	406	239	211	2,845	74.9	29-9
2009-10	.478	.378	.331	.668	41.7	573	547	273	279	3,012	79.3	35-3



# **MISCELLANEOUS STATS**

	Team Leaders													
	GAME LEADERS GAMES WITH													
No.	Name	PTS.	REBS.	BLKS.	Assts.	STLS.	10+ PTS	20+ PTS	10+REBS	3+Assts	3+BLKS	3+STLS	3+3s	DOUBLE-DOUBLE
0	Ashton Hagans	3 (5)	3 (4)	1(2)	26 (52)	20 (37)	20 (33)	3 (4)	1 (1)	30 (59)	-	9 (19)	1 (1)	2 (3)
1	Nate Sestina*	1 (10)	5 (32)	4 (36)	-	1 (13)	4 (44)	- (10)	2 (14)	1 (10)	1 (6)	-	2 (6)	1 (12)
2	Kahlil Whitney	-	-	-	-	2 (2)	1(1)	-	-	- '	-	-	-	- '
3	Tyrese Maxey	8 (8)	4 (4)	2 (2)	5 (5)	6 (6)	22 (22)	6 (6)	-	20 (20)	1(1)	-	4 (4)	-
4	Nick Richards	8 (9)	15 (27)	19 (47)	-	-	24 (33)	6 (7)	10 (13)	-	11 (23)	-	-	10 (11)
5	Immanuel Quickley	11 (12)	3 (3)	-	2 (3)	7 (9)	26 (32)	8 (8)	2 (2)	7 (10)	-	3 (4)	8 (10)	2 (2)
10	Johnny Juzang	- '	-	1(1)	-	2 (2)	2 (2)	-	-	- '	-	-	1(1)	-
11	Dontaie Allen	-	-	- ` ′	-	- ` ′	- ` ´	-	-	-	-	-	- ` `	-
12	Keion Brooks Jr.	-	2 (2)	2 (2)	-	2 (2)	5 (5)	-	-	-	-	-	-	-
13	Riley Welch^	-	-	-	- (1)	- '	- ' '	-	-	- (2)	-	-	-	-
14	Brennan Canada	-	-	-	- ` ´	-	-	-	-	- ' '	-	-	-	-
21	Zan Payne	-	-	-	-	-	-	-	-	-	-	-	-	-
23	EJ Montgomery	2 (2)	4 (7)	8 (22)	-	4 (10)	4 (6)	1(1)	2 (4)	1(1)	4 (7)	1(2)	-	- (1)
33	Ben Jordan	- ` ′	-	- ` ´	-	- ` ′	- ' '	- ` ′	- ` ´	- ' '	- ' '	- ` ′	-	- ` ´

Career total in (parentheses); \*includes Bucknell career; ^includes UC Irvine career

	Starting Lineups									
Guard Hagans Hagans Hagans Hagans Hagans Hagans Hagans Maxey Maxey Hagans	Guard Maxey Maxey Maxey Quickley Maxey Maxey Quickley Juzang Quickley Maxey	G/F Quickley Brooks Jr. Whitney Whitney Juzang Whitney Quickley Brooks Jr. Quickley	Forward Montgomery Montgomery Sestina Sestina Montgomery Montgomery Sestina Montgomery Montgomery Sestina	Forward Richards Richards Richards Richards Richards Richards Richards Montomgery Richards Richards Richards Richards	Games 14 5 3 2 2 1 1 1 1	W-L 12-2 4-1 3-0 1-1 1-1 1-0 1-0 1-0 1-0				
Starter Richards Hagans Maxey Montgom Quickley Whitney Sestina Brooks Jr. Juzang	ery	Games 30 29 28 25 20 8 7 6	Started	Wins 24 23 23 21 16 6 5 5	Losses 6 6 5 4 4 2 2 1 0					

Brooks Jr. Juzang	6 2		5 2	1 0	
5	treaks		Win	-Loss M	argins
Overall		Won 1	Margin	Games Won	Games Lost
Unranked AP teams a	nvwhere	Won 1	_		
Ranked AP teams any		Won 1	1	1	
Home		Lost 1			
Home AP ranked tean	ns	Won 3	2	1	
Home AP unranked te	ams	Lost 1			
Home SEC		Lost 1	3	1	3
Home nonconference		Won 7			
Home AP ranked SEC		Won 2	4		
Home AP unranked SE		Lost 1			
Home AP ranked none		Won 2	5	1	
Home AP unranked no	onconference	Won 6			
Road		Won 5	6	1	1
Road AP ranked team		Lost 1		_	
Road AP unranked tea	ams	Won 6	7	3	
Road SEC		Won 5			
Road nonconference		Won 3	8	3	1
Road AP ranked SEC		Lost 2		_	
Road AP unranked SEG		Won 6	9	4	1
Road AP ranked nonce		Won 2			
Road AP unranked no	nconference	Won 1	10	1	
Neutral		Lost 2			
Neutral AP ranked tea		Lost 1	11	1	
Neutral AP unranked	teams	Lost 1			
Neutral SEC		Lost 2	12	1	
Neutral nonconference		Lost 2			
Neutral AP ranked SEC		Lost 2	13	1	
Neutral AP unranked :		Won 12		_	
Neutral AP ranked no		Lost 1	14	2	
Neutral AP unranked	nonconference	Lost 1			
			15		
Active Consecutive M	lade Starts				
Nick Richards		30	16		
Tyrese Maxey		28			
Immanuel Quickley		15	17		
Keion Brooks Jr.		1	- 10		
EJ Montgomery		1	18		
Active Consecutive M	lade Free Throws		19		
Immanuel Quickley		20			
Tyrese Maxey		9	20	1	
Johnny Juzang		4			
Keion Brooks Jr.		2	21		
EJ Montgomery		2	-		
Nate Sestina		2	22		
Active Consecutive G	ames with a 3-Poin		23		
Immanuel Quickley		11	-   24		
Johnny Juzang		2	24		
Tyrese Maxey		2	25.	2	
Keion Brooks Jr.		1	25+	3	
Nate Sestina		1	_		

Dunk Tracker							
Player	Dunks in 2019-20	Dunks in Career					
Nick Richards	67	119					
EJ Montgomery	17	35					
Ashton Hagans	12	15					
Keion Brooks Jr.	9	9					
Tyrese Maxey	7	7					
Kahlil Whitney	6	6					
Nate Sestina	5	5 (UK career only)					
Immanuel Quickley	1	2					

	Kentuc	ky's F
KENTUCKY RECORD	ALL	SEC
Leading at halftime:	19-3	9-3
Tied at the half:	1-0	1-0
Trailing at halftime:	5-3	5-0
Shoot 50% or better:	8-0	4-0
Shoot less than 50%:	17-6	11-3
Shoot higher % than opp.:	22-2	13-2
Shoot lower % than opp.:	3-4	2-1
Opp. shoot worse than 50%:	24-3	14-2
Opp. shoot 50% or higher:	1-3	1-1
Score less than 60 points:	0-0	0-0
Score 60-69 points:	6-4	3-1
Score 70-79 points:	12-2	10-2
Score 80-89 points:	6-0	2-0
Score 90-99 points:	1-0	0-0
Score 100+ points:	0-0	0-0
Opp. score less than 60 pts.:	7-0	2-0
Opp. score 60-69 pts.:	11-2	9-0
Opp. score 70-79 pts.:	7-2	4-1
Opp. score 80-89 points:	0-2	0-2
Opp. score 90-99 points:	0-0	0-0
Opp. score 100+ points:	0-0	0-0
Outrebounded opponent:	19-0	10-0
Outrebounded by opponent:	3-5	3-3
Equal number of rebounds:	3-1	2-0
Fewer turnovers than opp.:	12-4	8-1
Same turnovers as opp.:	3-0	1-0
More turnovers than opp.:	10-2	6-2
Make 8 or more 3-pointers:	5-0	4-0
Make 7 or fewer 3-pointers:	20-6	11-3
Games decided by 5 or fewer:	4-3	3-1
Overtime games:	2-0	0-0

cord When		
KENTUCKY RECORD	ALL	SEC
On CBS:	4-1	3-0
On TBS:	0-0	0-0
On ESPN/ESPN2/ESPNU:	14-3	10-2
On FOX:	0-0	0-0
On SEC Network/(+):	7-2	2-1
vs. SEC at home:	8-1	8-1
vs. SEC on road:	7-2	7-2
Games vs. AP ranked opp.:	4-2	1-1
Games following a loss:	5-1	3-0
Games following a win:	19-5	12-3
More points in the paint:	18-2	12-0
Fewer/Same points in the paint:	7-4	3-3
More bench points than opp.:	13-4	7-2
Fewer or same bench pts.:	12-2	8-1
More 2nd-chance points:	15-4	8-1
Fewer or same 2nd-chance pts.:	10-2	7-2
More or same points off TOs:	19-2	11-1
Fewer points off TOs:	6-4	4-2
On Monday:	1-0	0-0
On Tuesday:	7-2	6-1
On Wednesday	1-2	1-1
On Thursday:	0-0	0-0
On Friday:	3-0	0-0
On Saturday:	12-2	8-1
On Sunday:	1-0	0-0
In November	6-1	0-0
In December	3-2	0-0
In January	7-1	6-1
In February	8-1	8-1
In March	1-1	1-1
In April	0-0	0-0

# Jumpers total points - 526 3-pointers total points - 471 Free throws total points - 560 32.51% Dunks/layups total points - 750 5.00% 10.00% 15.00% 20.00% 25.00% 30.00% 35.00%

How the Cats are Scoring

■ Percentage of Point Distribution

Fast Fa	ıcts
Shooting Percentage	.461
Avg. Assists Per Game	13.4
Points Off Turnovers	13.7
Second-Chance Points	10.2
Points in the Paint	32.1
Fast Break Points	13.5
Bench Points	17.8
Points Per Possession	108.0
Avg. Time of Possession	17.6

0.00%

First Points of the Game				
Player	Dunk/Layup	Jumper	3PT	FT
Brooks		1		
Hagans	1	2	1	1
Juzang	1			
Maxey	3	3	2	
Montgomery	1	1		1
Quickley	1		2	1
Richards	5	2		
Sestina			1	
Whitney	1			



# THE LAST TIME UK ...

#### **INDIVIDUALS**

#### **SCORING**

- Scored 25 points: Immanuel Quickley (30) at Texas A&M, 2/25/20
- Scored 30 points: Immanuel Quickley (30) at Texas A&M, 2/25/20
- Scored 35 Points: De'Aaron Fox (39) vs. UCLA, 3/24/17 Scored 40 points: Malik Monk (47) vs. North Carolina, 12/17/16
- Scored 45 points: Malik Monk (47) vs. North Carolina, 12/17/16
- Scored 50 points: Jodie Meeks (54) at Tennessee, 1/13/09 Scored 55 points: Never
- Two players had 20 points: Nick Richards (27) and Immanuel Quickley (21) vs. Mississippi State, 2/4/20
- Three players had 20 points: DeMarcus Cousins (27), John Wall (21), Patrick Patterson (20) vs. Sam Houston State, 11/19/09
- Two players had 30 points: Patrick Patterson (33) and Jodie Meeks (32) vs. Tennessee State, 12/22/08
- Scored 20 points in two straight games: Immanuel Quickley (3) 2/18/20 2/25/20
- Scored 20 points in three straight games: Immanuel Quickley (3) 2/18/20 2/25/20
- Scored 20 points in four straight games: PJ Washington (4) 2/5/19 2/16/19
- Scored 20 points in five straight games: Jamal Murray (12) 2/2/16 3/12/16
- Scored 20 points in six straight games: Jamal Murray (12) 2/2/16 3/12/16
- Scored 20 points in seven straight games: Jamal Murray (12) 2/2/16 3/12/16
- Scored 20 points in eight straight games: Jamal Murray (12)
- 2/2/16 3/12/16

  Scored 20 points in nine straight games: Jamal Murray (12)
- 2/2/16 3/12/16
  Scored 20 points in 10 straight games: Jamal Murray (12)
- 2/2/16 3/12/16 Scored 20 points in 11 straight games: Jamal Murray (12)
- 2/2/16 3/12/16 Scored 20 points in 12 straight games: Jamal Murray (12)
- 2/2/16 3/12/16 Scored 20 points in 15 straight games: Dan Issel (18) 12/1/69
- **Scored 20 points in 15 straight games:** Dan Issel (18) 12/1/69 2/7/70
- Scored 25 points in two straight games: Immanuel Quickley (2) 2/22/20-2/25/20
- Scored 25 points in three straight games: Tayshaun Prince (3) 3/11/01-3/17/01
- Scored 30 points in two straight games: Jodie Meeks vs. Appalachian State (46) 12/20/08; vs. Tennessee State (32) 12/22/08
- Scored 30 points in three straight games: Dan Issel (6) 2/14/70 3/2/70
- Scored in double figures in 10 straight games: Immanuel Quickley (20) 12/28/19-3/7/20
- Scored in double figures in 15 straight games: Immanuel Quickley (20) 12/28/19-3/7/20
- Scored in double figures in 20 straight games: Immanuel Quickley (20) 12/28/19-3/7/20 Scored in double figures in 25 straight games: Malik Monk
- (30) 11/11/16-2/28/17

  Scored in double figures in 30 straight games: Malik Monk
- (30) 11/11/16-2/28/17 Scored in double figures in 33 straight games: Jamal Murray
- (34) 11/17/15 3/19/16

  Scored in double figures in 34 straight games: Jamal Murray
  (34) 11/17/15 3/19/16
- Scored in double figures in 35 straight games: Kenny Walker (36) 11/14/85 3/22/86
- Five players scored in double figures: Immanuel Quickley (21), Tyrese Maxey (14), Nick Richards (13), Nate Sestina (11), Ashton Hagans (11) at LSU, 2/18/20
- Six players scored in double figures: Nick Richards (21), Immanuel Quickley (16), Nate Sestina (12), Keion Brooks Jr. (11), Ashton Hagans (11), Kahlil Whitney (11) vs. Eastern Kentucky, 11/8/19
- Seven players scored in double figures: Randolph Morris (17), Kelenna Azubuike (15), Patrick Sparks (14), Chuck Hayes (12), Rajon Rondo (11), Ravi Moss (10) and Ramel Bradley (10) vs. Mississippi State 2/19/05,
- Four players with 15 or more points: Kevin Knox (22), Quade Green (18), Shai Gilgeous-Alexander (17), Wenyen Gabriel (15) vs. Ole Miss, 2/28/18

#### **DOUBLE-DOUBLES**

**Double-double:** Immanuel Quickley (18 points, 12 rebounds) vs. Auburn, 2/29/20

- **Triple-double:** Isaiah Briscoe (19 points, 11 rebounds, 10 assists) at Ole Miss, 12/29/16
- 20-10 (rebs) game: Nick Richards (27 points, 11 rebounds) vs. Mississippi State, 2/4/20
- 20-10 (assts) game: De'Aaron Fox (24 points, 10 assists) vs. North Carolina, 12/17/16
- **20-15 game:** Nick Richards (25 points, 15 rebounds) vs. Fort Wayne, 11/22/17
- **30-10 game:** Tayshaun Prince (33 points, 11 rebounds) vs. Tennessee State, 12/22/98
- Back-to-back 20-10 games: PJ Washington (20 p, 13 r) vs. Kansas, 1/26/19; (26 p, 12 r) at Vanderbilt, 1/29/19
- Three straight 20-10 games: Julius Randle (3) 11/8/13 11/12/13
- **Double-double in points and rebs.:** Immanuel Quickley (18 points, 12 rebounds) vs. Auburn, 2/29/20
- **Double-double in points and assists:** Ashton Hagans (11 points, 11 assists) vs. Fairleigh Dickinson, 12/7/19
- Double-double in points and blocks: Never Double-double in points and steals: Never
- **Double-double in two consecutive games:** Nick Richards (25 p, 14 r) at Texas Tech, 1/25/20; (15 p, 11 r) vs. Vanderbilt,
- 1/29/20 **Double-double in three consecutive games:** PJ Washington (20 p, 13 r) vs. Kansas, 1/26/19; (26 p, 12 r) at Vanderbilt, 1/29/19; (15 p, 12 r) at Florida, 2/2/19
- Double-double in four consecutive games: Julius Randle (19 p, 15 r) vs. Kansas State, 3/21/14; (13 p, 10 r), vs. Wichita State, 3/23/14; (15 p, 12 r), vs. Louisville, 3/28/14; (16 p, 11 r), vs. Michigan, 3/30/14
- Double-double in five consecutive games: Julius Randle (14 p, 10 r) at Arkansas, (2/27/14); (10 p, 15 r) at South Carolina (3/1/14); (12 p, 11 r) vs. Alabama, (3/4/14); (16 p, 10 r) at Florida, (3/8/14); (17 p, 16 r) vs. LSU, (3/14/14); (12 p, 11 r) vs. Georgia, (3/15/14)
- Double-double in six consecutive games: Julius Randle (14 p, 10 r) at Arkansas, (2/27/14); (10 p, 15 r) at South Carolina (3/1/14); (12 p, 11 r) vs. Alabama, (3/4/14); (16 p, 10 r) at Florida, (3/8/14); (17 p, 16 r) vs. LSU, (3/14/14); (12 p, 11 r) vs. Georgia, (3/15/14)
- Double-double in seven consecutive games: Julius Randle (7) 11/18/13-11/27/13
- **Double-double in 10 consecutive games:** Jim Andrews, 1972-73 season
- Two players record double-doubles: Nick Richards (12 points, 10 rebounds), Ashton Hagans (11 points, 11 assists) vs. Fairleigh Dickinson, 12/7/19
- Three players record double-doubles: PJ Washington (20 points, 13 rebounds), Reid Travis (18 points, 12 rebounds), Keldon Johnson (15 points, 10 rebounds) vs. Kansas, 1/26/19
- Four players record double-doubles: Jack Givens (30 pts, 13 rebs), Kyle Macy (16 pts, 10 assts), Mike Phillips (22 pts, 18 rebs), Rick Robey (23 pts, 13 rebs) vs. Southern Methodist, 11/26/77
- Five players record double-doubles: Never

#### **FIELD GOALS**

- Made 12 FG in a game: EJ Montgomery (12) vs. Fairleigh Dickinson, 12/7/18
- Made 15 FG in a game: Malik Monk (18) vs. North Carolina, 12/17/16
- Made 16 FG in a game: Malik Monk (18) vs. North Carolina, 12/17/16
- Made 17 FG in a game: Malik Monk (18) vs. North Carolina, 12/17/16
- Made 18 FG in a game: Malik Monk (18) vs. North Carolina, 12/17/16
- Made 19 FG in a game: Dan Issel (19) vs. Alabama, 2/23/70 Made 20 FG in a game: Dan Issel (23) vs. Ole Miss, 2/7/70
- Made 21 FG in a game: Dan Issel (23) vs. Ole Miss, 2/7/70 Made 22 FG in a game: Dan Issel (23) vs. Ole Miss, 2/7/70
- Made 23 FG in a game: Dan Issel (23) vs. Ole Miss, 2/7/70 Made 24 FG in a game: Never
- Attempted 17 FG in a game: Nick Richards (18) at Florida, 3/7/20
- Attempted 18 FG in a game: Nick Richards (18) at Florida, 3/7/20
- Attempted 19 FG in a game: Immanuel Quickley (19) at Texas A&M, 2/25/20
- Attempted 20 FG in a game: De'Aaron Fox (20) vs. UCLA, 3/24/17
- Attempted 25 FG in a game: Malik Monk (28) vs. North Carolina, 12/17/16

#### **3-POINTERS**

Made 5 3-pointers in a game: Immanuel Quickley (8) at Texas A&M, 2/25/20

- Made 6 3-pointers in a game: Immanuel Quickley (8) at Texas A&M, 2/25/20
- Made 7 3-pointers in a game: Immanuel Quickley (8) at Texas A&M, 2/25/20
- Made 8 3-pointers in a game: Immanuel Quickley (8) at Texas A&M, 2/25/20
- A&M, 2/25/20 Made 9 3-pointers in a game: Jodie Meeks (10) at Tennessee,
- 1/13/09

  Made 10 3-pointers in a game: Jodie Meeks (10) at Tennessee, 1/13/09
- Made 11 3-pointers in a game: Never
- Attempted 10 3-pointers in a game: Immanuel Quickley (12) at Texas A&M, 2/25/20
- Attempted 15 3-pointers in a game: Jodie Meeks (15) at Tennessee, 1/13/09
- Attempted 16 3-pointers in a game: Derrick Miller (16) vs. LSU 2/15/90
- Attempted 17 3-pointers in a game: Derrick Miller (19) vs. Kansas 12/6/89
- Attempted 18 3-pointers in a game: Derrick Miller (19) vs.
  Kansas 12/6/89
- Attempted 19 3-pointers in a game: Derrick Miller (19) vs. Kansas 12/6/89
- Attempted 20 3-pointers in a game: Never
- Made a 3-pointer in 10 straight games: Immanuel Quickley (11), 2/1/20-3/7/20
- Made a 3-pointer in 15 straight games: Jamal Murray (36), 11/13/15 - 3/19/16, Derek Willis (17), 1/12/16 - 3/17/16 Made a 3-pointer in 20 straight games: Jamal Murray (36),
- 11/13/15 3/19/16

  Made a 3-pointer in 30 straight games: Jamal Murray (36), 11/13/15 3/19/16
- Made two 3-pointers in 10 straight games: Kevin Knox (11), 2/10/16 3/11/18
- 2/10/16 3/11/16 Made three 3-pointers in 10 straight games: Gerald Fitch (20) 1/14/03 - 3/23/03
- Made three 3-pointers in 15 straight games: Gerald Fitch (20) 1/14/03 3/23/03
- 1/14/03 3/23/03 Made three 3-pointers in 20 straight games: Gerald Fitch (20) 1/14/03 - 3/23/03
- Made three 3-pointers in 25 straight games: Keith Bogans (29) 3/14/02 2/26/03

#### **FREE THROWS**

- Made 8 FT in a game: Nick Richards (8) vs. Tennessee, 3/3/20 Made 9 FT in a game: Immanuel Quickley (11) vs. Auburn,
- Made 10 FT in a game: Immanuel Quickley (11) vs. Auburn, 2/29/20
- Made 11 FT in a game: Immanuel Quickley (11) vs. Auburn, 2/29/20
- Made 12 FT in a game: Immanuel Quickley (14), Nick Richards (13) vs. Mississippi State, 2/4/20
  Made 13 FT in a game: Immanuel Quickley (14), Nick Richards
- (13) vs. Mississippi State, 2/4/20

  Made 14 FT in a game: Immanuel Quickley (14) vs. Mississippi State. 2/4/20
- Made 15 FT in a game: Rodrick Rhodes (16) vs. Ole Miss, 1/18/95
- Made 16 FT in a game: Rodrick Rhodes (16) vs. Ole Miss, 1/18/95
- Made 17 FT in a game: Dwight Anderson (18) vs. Mississippi State. 2/12/79
- Made 18 FT in a game: Dwight Anderson (18) vs. Mississippi State, 2/12/79
- Made 18 FT in a game: Never
- Attempted 10 FT in a game: Nick Richards (10) vs. Tennessee, 3/3/20
- Attempted 15 FT in a game: Nick Richards (15) vs. Mississippi State, 2/4/20
  Attempted 20 FT in a game: PI Washington (20) vs. Kansas
- Attempted 20 FT in a game: PJ Washington (20) vs. Kansas State, 3/22/18
- Attempted 25 FT in a game: Never
- Made 20 Straight FT: Immanuel Quickley (20), 2/22/20-3/3/20 Made 30 Straight FT: Tyler Herro (38), 2/16/19 - 3/29/19

#### **REBOUNDS**

- 15 Rebs: Nick Richards (15) vs. Arkansas, 2/26/19
- 16 Rebs: Keldon Johnson (17) vs. Auburn, 2/23/19
- **17 Rebs:** Keldon Johnson (17) vs. Auburn, 2/23/19
- **18 Rebs:** PJ Washington (18) vs. VMI, 11/18/18
- 19 Rebs: Nick Richards (19) vs. Southern Illinois, 11/9/18
- 20 Rebs: Jared Prickett (20) vs. Arkansas, 2/9/94
- 25 Rebs: Mike Phillips (28) vs. Tennessee,k 1/10/76 30 Rebs: Cotton Nash (30) vs. Ole Miss, 2/8/64
- **34 Rebs:** Bob Burrow (34) vs. Temple, 12/10/55
- **35 Rebs:** Never
- 10+ Rebs in three consecutive games: PJ Washington (3),

# THE LAST TIME UK ...

10+ Rebs in four consecutive games: Julius Randle (4), 3/21/14 - 3/30/14

10+ Rebs in five consecutive games: Julius Randle (10), 2/12/14 - 3/15/14

10+ Rebs in six consecutive games: Julius Randle (10), 2/12/14 - 3/15/14

10+ Rebs in seven consecutive games: Julius Randle (10), 2/12/14 - 3/15/14

10+ rebs in eight consecutive games: Julius Randle (10), 2/12/14 - 3/15/14

10+ rebs in nine consecutive games: Julius Randle (10), 2/12/14 - 3/15/14

10+ rebs in 10 consecutive games: Julius Randle (10), 2/12/14 - 3/15/14

Two players had 10 rebounds: Nate Sestina (12), Nick Richards (10) vs. Utah Valley, 11/18/19

Three players had 10 rebounds: PJ Washington (13), Reid Tra-

vis (12), Keldon Johnson (10) vs. Kansas, 1/26/19

#### **ASSISTS**

6 assists: Tyrese Maxey (7) at Florida, 3/7/20 7 assists: Tyrese Maxey (7) at Florida, 3/7/20 8 assists: Ashton Hagans (8) at Vanderbilt, 2/11/20

9 assists: Ashton Hagans (9) vs. Georgia, 1/21/20 10 assists: Ashton Hagans (11) vs. Fairleigh Dickinson, 12/7/19

11 assists: Ashton Hagans (11) vs. Fairleigh Dickinson, 12/7/19

12 assists: Ashton Hagans (12) vs. UAB, 11/29/19

13 assists: Tyler Ulis (14) vs. LSU, 3/5/16 14 assists: Tyler Ulis (14) vs. LSU, 3/5/16

15 assists: John Wall (16) vs. Hartford, 12/29/09

**16 assists:** John Wall (16) vs. Hartford, 12/29/09

17 assists: Never

5+ assists in four consecutive games: Ashton Hagans (17), 11/18/19 - 1/29/20

8+ assists in two consecutive games: Ashton Hagans (3), 12/18/19 - 12/28/19

#### **BLOCKS**

4 blocks: Nick Richards (6) at LSU, 2/18/20 5 blocks: Nick Richards (6) at LSU, 2/18/20 6 blocks: Nick Richards (6) at LSU, 2/18/20 7 blocks: Nick Richards (7) vs. Lamar, 11/24/19 8 blocks: Willie Cauley-Stein (9) vs. Boise State, 12/10/13 9 blocks: Willie Cauley-Stein (9) vs. Boise State, 12/10/13 10 blocks: Nerlens Noel (12) at Ole Miss, 1/29/13

**11 blocks:** Nerlens Noel (12) at Ole Miss, 1/29/13 **12 blocks:** Nerlens Noel (12) at Ole Miss, 1/29/13

13 blocks: Never

#### **STEALS**

4 steals: Ashton Hagans (4) vs. Georgia, 1/21/20 5 steals: Ashton Hagans (5) vs. Texas A&M, 1/8/19 6 steals: Ashton Hagans (8) vs. North Carolina, 12/22/18 7 steals: Ashton Hagans (8) vs. North Carolina, 12/22/18 8 steals: Ashton Hagans (8) vs. North Carolina, 12/22/18 9 steals: Never

3+ steals in five consecutive games: Ashton Hagans (7) 12/22/18 - 1/19/19

3+ steals in 10 consecutive games: Never

#### **MINUTES**

Played every minute: Immanuel Quickley (40) at Arkansas, 1/18/20

Played 40+ minutes: Immanuel Quickley (42), Ashton Hagans (42) at Texas Tech, 1/25/20

Played more than 50 minutes: Patrick Patterson (50) vs. Vanderbilt, 1/12/08

#### **FOULS**

Fouled out: Immanuel Quickley at Florida, 3/7/20 Two players fouled out: Ashton Hagans, EJ Montgomery vs. Ole Miss, 2/5/20

Three players fouled out: Hamidou Diallo, Wenyen Gabriel, Nick Richards at South Carolina, 1/16/18
Four players fouled out: Skal Labissiere, Marcus Lee, Alex Poy-

thress, Derek Willis at Kansas, 1/30/16 **Technical foul:** John Calipari at Florida, 3/7/20

#### **TEAM**

#### WINS/LOSSES

Won 10 straight games: 10, 1/8/19 - 2/9/19 Won 20 straight games: 38, 11/14/14 - 3/28/15 Won 30 straight games: 38, 11/14/14 - 3/28/15 Won 40 straight games: Never Lost consecutive games: 2, 12/18/19 - 12/21/19 Lost three straight games: 4, 2/3/18 - 2/14/18 Lost four straight games: 4, 2/3/18 - 2/14/18 Lost five straight games: 5, 12/23/89 - 1/6/90 Lost 10 straight games: Never

#### **STARTS**

Started four freshmen: EJ Montgomery, Keldon Johnson, Ashton Hagans, Tyler Herro vs. Auburn, 3/31/19

Started five freshmen: Hamidou Diallo, Shai Gilgeous-Alexander, Kevin Knox, Nick Richards, PJ Washington vs. Kansas State, 3/22/18

#### **SCORING**

Scored 90 or more points: 91 vs. Eastern Kentucky, 11/8/19 (W. 91-49)

Scored 90 or more points (SEC game): 96 vs. Ole Miss, 2/28/18 (W, 96-78)

Scored 100 or more points: 107 vs. UIC, 11/26/17 (W, 107-73) Scored 100 or more points (SEC game): 100 vs. Texas A&M, 1/3/17 (W, 100-58)

Scored 110 or more points: 115 vs. Arizona State, 11/28/16 (W, 115-69)

Scored 110 or more points (SEC game): 110 vs. Auburn, 2/21/15 (W, 110-75)

Scored 120 or more points: 120 vs. Vanderbilt, 2/7/96 (W, 120-81)

Scored 120 or more points (SEC game): 120 vs. Vanderbilt, 2/7/96 (W, 120-81)

Scored 130 or more points: 143 vs. Georgia, 2/27/56 (W, 143-66)

Scored 140 or more points: 143 vs. Georgia, 2/27/56 (W, 143-66)

Scored 150 or more points: Never

Scored less than 50 points: 48 vs. Vanderbilt, 3/15/13 (L,

Scored 100 points in two consecutive games: vs. Cleveland State (11/23/16), vs. UT Martin (11/25/16), vs. Arizona State (11/28/16)

Scored 100 Points in three consecutive games: vs. Cleveland State (11/23/16), vs. UT Martin (11/25/16), vs. Arizona State (11/28/16)

Scored 100 points in consecutive SEC games: 2/27/56-3/3/56

#### SHOOTING PERCENTAGES

Shot 70% from the field: .722 vs. Mississippi State, 2/15/86 Shot 65% from the field: .667 vs. UIC, 11/26/17

Shot 30% or less from the field: .281 at Texas A&M (1/10/15) Allowed 50% shooting: .521 at Florida, 3/7/20 Allowed 60% shooting: .640 by Florida, 3/4/07

Allowed 30% or less shooting: .250 by Eastern Kentucky, 11/8/19 (16-64)

Allowed 20% or less shooting: .197 by Montana State, 11/23/14 (12-61)

#### **FREE THROWS**

Shot 90% or better from FT line: 10-11 (.909) at Texas A&M, 2/25/20

**Shot 100% from FT Line:** 10-10 vs. Florida, 2/22/20 Shot 50% or less from FT line: .500 (10-20) at Georgia, 1/7/20 Attempted 40 FT: vs. Tennessee State (41), 11/23/18 Attempted five or less FT: vs. South Carolina (4) 1/21/06 Made 30 FT: 31 vs. Mississippi State, 2/4/30 (31-36)

#### **3-POINTERS**

Hit 0 3-pointers: 0 vs. Davidson, 3/15/18 (0-6) Hit 10 3-pointers: 11 at Texas A&M, 2/25/20 (11-22)

Hit 11 3-pointers: 11 at Texas A&M, 2/25/20 (11-22) Hit 12 3-pointers: 12 vs. Utah, 12/15/18 (12-21)

Hit 13 3-pointers: 13 vs. Texas A&M, 1/3/17 (13-25) Hit 14 3-pointers: 15 vs. Georgia, 3/1/12 (15-27)

Hit 15 3-pointers: 15 vs. Georgia, 3/1/12 (15-27) Hit 16 3-pointers: 16 vs. UNC-Asheville, 12/23/96 (16-33) Hit 17 3-pointers: 20 vs. LSU, 3/4/95 (20-35)

Hit 18 3-pointers: 20 vs. LSU, 3/4/95 (20-35)

Hit 19 3-pointers: 20 vs. LSU, 3/4/95 (20-35) Hit 20 3-pointers: 20 vs. LSU, 3/4/95 (20-35)

Hit 21 3-pointers: 21 vs. North Carolina, 12/27/89 (21-48) Hit 22 3-pointers: Never

#### **SCORING MARGINS**

Won game by 50 points or more: 58 vs. Montana State (W, 86-28) 11/23/14

Won game by 60 points or more: 62 vs. Vanderbilt (W, 106-44) 3/5/03

Won game by 70 points or more: 74 vs. Tennessee-Martin (W, 124-50) 11/26/94

Lost game by 30 points or more: 34 vs. Duke (L, 118-84) 11/6/18

Lost game by 40 points or more: 41 at Vanderbilt (L. 93-52) 2/12/08

Lost game by 50 points or more: 55 at Kansas (L, 150-95) 12/9/89

Lost game by 60 points or more: 70 vs. Central (L, 87-17) 1/28/1910

Lost game by 70 points or more: 70 vs. Central (L, 87-17) 1/28/1910

Game decided by one point: at Florida, 3/7/20 (W, 71-70) Game decided by two points: at Texas Tech, 1/25/20 (W, 78-76 OT)

Game decided by three points: at LSU, 2/18/20 (W, 79-76) Two consecutive games decided by one point: vs. North Carolina (W, 73-72) 12/3/11 and at Indiana (L, 73-72) 12/10/11 Three consecutive games decided by one point: Never

Two consecutive games decided by two points: at Ole Miss (L, 71-69) 2/1/11 and Florida (L, 70-68) 2/5/11

Came back from 10-point deficit for win: W, 71-70 at Florida (3/7/20); Trailed by 18 at 59-41 (11:48 in 2nd)

Came back from 11-point deficit for win: W, 71-70 at Florida (3/7/20); Trailed by 18 at 59-41 (11:48 in 2nd)

Came back from 12-point deficit for win: W, 71-70 at Florida (3/7/20); Trailed by 18 at 59-41 (11:48 in 2nd)

Came back from 13-point deficit for win: W, 71-70 at Florida (3/7/20); Trailed by 18 at 59-41 (11:48 in 2nd)

Came back from 14-point deficit for win: W, 71-70 at Florida (3/7/20); Trailed by 18 at 59-41 (11:48 in 2nd)

Came back from 15-point deficit for win: W, 71-70 at Florida (3/7/20); Trailed by 18 at 59-41 (11:48 in 2nd)

Came back from 16-point deficit for win: W, 71-70 at Florida (3/7/20); Trailed by 18 at 59-41 (11:48 in 2nd)

Came back from 17-point deficit for win: W, 71-70 at Florida (3/7/20); Trailed by 18 at 59-41 (11:48 in 2nd)

Came back from 18-point deficit for win: W, 71-70 at Florida (3/7/20); Trailed by 18 at 59-41 (11:48 in 2nd)

Came back from 19-point deficit for win: W, 73-67 vs. Vanderbilt (2/28/17); Trailed by 19 at 25-6 (8:03 in 1st)

Came back from 20-point deficit for win: W, 82-79 at Vanderbilt (2/22/97); Trailed by 22 at 40-18 (3:51 in 1st)

Came back from 30-point deficit for win: W, 99-95 at LSU (2/15/94); Trailed by 31 at 68-37 (15:34 in 2nd)

Came back from 31-point deficit for win: W, 99-95 at LSU (2/15/94); Trailed by 31 at 68-37 (15:34 in 2nd)

#### **REBOUNDS**

Pulled down 50 rebounds: 54 (12-42) vs. Eastern Kentucky, 11/8/19

Pulled down 55 rebounds: 59 (20-39) vs. Arizona State, 11/28/16

Pulled down 60 rebounds: 62 (19-43) vs. Morehead State, 12/16/96

#### OVERTIME GAMES

Played an overtime game: at Texas Tech, 1/25/20 (W, 76-74

Won an overtime game: at Texas Tech, 1/25/20 (W, 76-74 OT) Lost an overtime game: vs. Auburn, 3/31/19 (L, 77-71 OT) Played an SEC overtime game: vs. Vanderbilt, 1/30/18 (W, 83-81 OT)

Won an SEC overtime game: vs. Vanderbilt, 1/30/18 (W, 83-81 OT)

Lost an SEC overtime game: at Texas A&M, 2/20/16 (L, 79-77

Played an overtime game in SEC Tournament: vs. Texas A&M, 3/13/16 (W, 82-77 OT)

Won an overtime game in SEC Tournament: vs. Texas A&M, 3/13/16 (W, 82-77 OT)

Played an overtime game in NCAA Tournament: vs. Auburn, 3/31/19 (L, 77-71 OT)

Won an overtime game in NCAA Tournament: vs. St. Bonaventure, 3/16/00 (W, 85-80 2OT)

Lost an overtime game in NCAA Tournament: vs. Auburn, 3/31/19 (L, 77-71 OT)

Played two overtimes: at Texas A&M, 1/10/15 (W, 70-64 2ot) Played three overtimes: vs. Temple 12/7/57 (W, 85-83) Played four overtimes: Never played four overtime game

Played consecutive games that went to overtime: 1/6/15 vs. Ole Miss (W, 89-86) and 1/10/15 at Texas A&M (70-64)



# THE LAST TIME A UK OPPONENT ...

#### **INDIVIDUALS**

#### **SCORING**

Scored 25 points: John Fulkerson (27), Tennessee, 3/3/20 Scored 30 points: Bubba Parham (35), VMI, 11/21/18 Scored 35 Points: Bubba Parham (35), VMI, 11/21/18 Scored 40 points: Elston Turner (40), Texas A&M, 1/12/13 Scored 45 points: David Robinson (45), Navy, 1/25/87 Scored 50 points: Austin Carr (50), Notre Dame, 12/29/79 Scored 60 points: Pete Maravich (64), LSU, 2/21/70 Scored 65 points: Never

Two players had 20 points: Jared Harper (26), Bryce Brown (24), Auburn, 3/31/19

Three players had 20 points: R.J. Barrett, Zion Williamson, Cam Reddish, Duke, 11/6/18

Two players had 30 points: Ronnie Henderson (36) and Claren Ceasar (32), LSU, 2/15/94

Five players scored in double figures: LSU, 2/18/20

#### **FIELD GOALS**

Made 15 FG in a game: David Robinson (17), Navy, 1/25/87 Made 16 FG in a game: David Robinson (17), Navy, 1/25/87 Made 17 FG in a game: David Robinson (17), Navy, 1/25/87 Made 18 FG in a game: Steve Downing (19), Indiana, 12/11/71 Made 19 FG in a game: Steve Downing (19), Indiana, 12/11/71 Made 20 FG in a game: Johnny Neumann (20), Ole Miss,

Made 21 FG in a game: Austin Carr (21), Notre Dame, 12/29/70

Made 22 FG in a game: Austin Carr (22). Notre Dame, 3/12/70 Made 23 FG in a game: Pete Maravich (23), LSU, 2/21/70 Made 24 FG in a game: Never

Attempted 17 FG in a game: Jermaine Couisnard (22), South Carolina, 1/15/20

Attempted 18 FG in a game: Jermaine Couisnard (22), South Carolina, 1/15/20

Attempted 19 FG in a game: Jermaine Couisnard (22), South Carolina, 1/15/20

Attempted 20 FG in a game: Jermaine Couisnard (22), South Carolina, 1/15/20

Attempted 25 FG in a game: R.J. Barrett (26), Duke, 11/6/18 Attempted 30 FG in a game: Freeman Williams (40), Portland State, 12/16/17

Attempted 35 FG in a game: Freeman Williams (40), Portland State, 12/16/17

Attempted 40 FG in a game: Freeman Williams (40), Portland State, 12/16/17

Attempted 45 FG in a game: Johnny Neumann (50), Ole Miss,

Attempted 50 FG in a game: Johnny Neumann (50), Ole Miss, 1/2/71

Attempted 53 FG in a game: Pete Maravich (53), LSU, 2/22/69 Attempted 54 FG in a game: Never

#### **3-POINTERS**

Made 5 3-pointers in a game: Savion Flagg (5), Texas A&M,

Made 6 3-pointers in a game: Armoni Brooks (6), Houston,

Made 7 3-pointers in a game: Bubba Parham (10), VMI, 11/18/18

Made 8 3-pointers in a game: Bubba Parham (10), VMI, 11/18/18

Made 9 3-pointers in a game: Bubba Parham (10), VMI, 11/18/18

Made 10 3-pointers in a game: Bubba Parham (10), VMI, 11/18/18

Made 11 3-pointers in a game: Corey Allmond (11), Sam Houston State, 11/19/2009

Made 12 3-pointers in a game: Never

Attempted 10 3-pointers in a game: Santiago Vescovi (11), Tennessee, 2/8/20

Attempted 15 3-pointers in a game: Bubba Parham (16), VMI,

Attempted 16 3-pointers in a game: Bubba Parham (16), VMI,

Attempted 17 3-pointers in a game: Chris Jackson (17), LSU, 2/15/90

Attempted 18 3-pointers in a game: Jeff Boschee (18), Kansas,

Attempted 19 3-pointers in a game: Never

#### FREE THROWS

Made 10 FT in a game: John Fulkerson (10), Tennessee, 2/8/20

Made 11 FT in a game: Samir Doughty (14), Auburn, 2/1/20 Made 12 FT in a game: Samir Doughty (14), Auburn, 2/1/20 Made 13 FT in a game: Samir Doughty (14), Auburn, 2/1/20

Made 14 FT in a game: Samir Doughty (14), Auburn, 2/1/20 Made 15 FT in a game: Brenton Williams (15), South Carolina,

Made 16 FT in a game: Dan Cross (16), Florida, 2/18/95 Made 17 FT in a game: John Mengelt (17), Auburn, 3/2/70 Made 18 FT in a game: Pete Maravich (18), LSU, 2/21/70

Made 19 FT in a game: Never Attempted 15 FT in a game: Samir Doughty (15), Auburn, 2/1/20

Attempted 20 FT in a game: Harding McCaleb (25), Louisville, 2/22/16

Attempted 25 FT in a game: Harding McCaleb (25), Louisville, 2/22/16

Attempted 26 FT in a game: Never

#### REBOUNDS

15 Rebs: Dedric Lawson (15), Kansas, 1/26/19 16 Rebs: Kennedy Meeks (17), North Carolina, 3/26/17 17 Rebs: Kennedy Meeks (17), North Carolina, 3/26/17 18 Rebs: Sean May (19), North Carolina, 12/4/04 19 Rebs: Sean May (19), North Carolina, 12/4/04 20 Rebs: Andrew DeClercq (20), Florida, 1/18/94 25 Rebs: Leon Douglas (25), Alabama, 1/20/75 30 Rebs: Kenneth Stanley (30), USC, 12/4/61 31 Rebs: Never

Two players had 10 rebounds: Desean Murray (11) and Anfernee McLemore (11), Auburn, 2/4/18

Three players had 10 rebounds: Craig Victor II (12), Tim Quarterman (10), Ben Simmons (10), LSU, 1/5/16

#### **ASSISTS**

10 assists: Tonny Trocha-Morelos (10), Texas A&M, 3/4/2017 11 assists: Dwyane Wade (11), Marquette, 3/29/03 12 assists: Edgar Padilla (12), UMass, 3/30/96 13 assists: Billy McCaffrey (14), Vanderbilt, 1/13/93 14 assists: Billy McCaffrey (14), Vanderbilt, 1/13/93 15 assists: Eric Richardson (15), Alabama, 2/4/84 16 assists: Never

#### **BLOCKS**

5 blocks: Dylan Disu (5), Vanderbilt, 1/29/20 6 blocks: Sagaba Konate (7), West Virginia, 1/27/18 7 blocks: Sagaba Konate (7), West Virginia, 1/27/18 8 blocks: Jarvis Varnado (10), Mississippi State, 1/15/08 9 blocks: Jarvis Varnado (10), Mississippi State, 1/15/08 10 blocks: Jarvis Varnado (10), Mississippi State, 1/15/08 11 blocks: Samaki Walker (11), Louisville, 1/1/95 12 blocks: Never

#### **STEALS**

5 steals: Ben Simmons (7), LSU, 3/5/16 6 steals: Ben Simmons (7), LSU, 3/5/16 7 steals: Ben Simmons (7), LSU, 3/5/16 8 steals: Never

## TEAM

#### **SCORING**

Scored 90 or more points: 118, Duke, 11/6/18 (L, 118-84) Scored 90 or more points (SEC game): 90, Georgia, 3/4/09

Scored 100 or more points: 118, Duke, 11/6/18 (L, 118-84) Scored 100 or more points (SEC game): 101, Arakansas, 2/10/93 (L, 101-94)

Scored 110 or more points: 118, Duke, 11/6/18 (L, 118-84) Scored 110 or more points (SEC game): 110, Vanderbilt, 3/4/67 (L, 110-94)

Scored 120 or more points: 121, North Carolina, 12/27/89 (L, 121-110)

Scored 120 or more points (SEC game): Never

Scored 130 or more points: 150, Kansas, 12/9/89 (L, 150-95) Scored 140 or more points: 150, Kansas, 12/9/89 (L, 150-95) Scored 150 or more points: 150, Kansas, 12/9/89 (L, 150-95) Scored 160 or more points: Never

Scored less than 50 points: 49, Eastern Kentucky, 11/8/19

Scored less than 50 points (SEC game): 48, South Carolina, 2/5/19 (W, 76-48)

Scored less than 40 points: 39, West Virginia, 3/26/15 (W, 78-39)

Scored less than 40 points (SEC game): 37, Missouri, 1/13/15 (W, 86-37) Scored less than 30 points: 28, Montana State, 11/23/14 (W,

86-28) Scored less than 30 points (SEC game): 26, Georgia Tech,

1/28/46 (W 86-37)

Scored less than 20 points: 18, Western Ontario, 12/10/49

Scored less than 20 points (SEC game): 18, Alabama, 2/10/40 (W. 46-18)

Scored less than 10 points: 9, Tulane, 12/21/34 (W, 39-9) Scored less than 10 points (SEC game): Never

#### Scored less than 5 points: Never **SHOOTING PERCENTAGES**

Shot 70% from the field: Never Shot 60% from the field: .640, Florida, 3/4/07 Shot 50% from the field: .521, Florida, 3/7/20 Shot 30% or less from the field: .250, Eastern Kentucky, 11/8/19 (16-64)

Shot 20% or less from the field: .197, Montana State, 11/23/14 (12-61)

Shot 10% or less from the field: Never (shooting percentages not recorded prior to 1947)

#### **3-Pointers**

Made 10 or more 3-pointer: 10, Texas A&M, 2/25/20 Made 15 or more 3-pointers: 19, VMI, 11/18/18 Made 20 or more 3-pointers: Never Made zero 3-pointers: 0, Auburn, 1/19/13 (0-15) Attempted 30 or more 3-pointers: 31, Utah Valley, 11/18/19

#### FREE THROWS

Shot 90% or better from FT line: 92.3 (12-13), Evansville, 11/12/19 Shot 100% from FT Line: 5-5, VMI, 11/18/18

Shot 50% or less from FT line: .450 (9-20), Louisville, 12/28/19 Attempted 40 FT: 44, Auburn, 2/1/20 (33-44)

Attempted five or less FT: 5, UAB, 11/29/19 (2-5) Made 30 FT: 33, Auburn, 2/1/20 (33-44)

#### **REBOUNDS**

Pulled down 50 rebounds: 54 (17-37), Florida, 2/4/17 Pulled down 20 offensive rebounds: 23, LSU, 2/18/20



# **RUPP ARENA AT CENTRAL BANK CENTER**

#### **Year-by-Year Records** Season W-L Percetange 2019-20 16-2 .889 2018-19 17-1 944 2017-18 16-2 .889 2016-17 15-2 .882 2015-16 17-0 1.000 2014-15 19-0 1.000 2013-14 16-2 .889 2012-13 16-2 .889 2011-12 18-0 1.000 2010-11 15-0 1.000 2009-10 18-0 1.000 2008-09 12-6 667 2007-08 .778 14-4 2006-07 14-2 .875 2005-06 10-5 .667 2004-05 14-1 .933 2003-04 11-2 .846 2002-03 12-1 .923 2001-02 12-3 .800 2000-01 11-1 .917 1999-2000 14-0 1.000 1998-99 12-1 923 1997-98 9-3 .750 1996-97 12-1 .923 1995-96 13-0 1.000 1994-95 12-1 .923 1993-94 13-1 .929 1.000 1992-93 16-0 15-2 1991-92 .882 1990-91 13-0 1.000 1989-90 13-2 .867 1988-89 8-6 .571 1987-88 14-2 .875 13-2 1986-87 .867 1985-86 18-0 1.000 1984-85 11-3 .786 1983-84 16-0 1.000 1982-83 14-1 .933 1981-82 15-1 .938 1980-81 15-0 1.000 1979-80 12-3 .800 1978-79 11-4 .733 16-0 1.000 1977-78 1976-77 12-2 .857 Total 610-71 .896

#### Top 10 Attendances of 19-20

No.	Att.	Орр.	Date	Result
1.	20,638	Auburn	2/29/20	W, 73-66
2.	20,489	Florida	2/22/20	W, 65-59
3.	20,437	Louisville	12/28/19	W, 78-70
4.	20,417	Ole Miss	2/15/20	W, 67-62
5.	20,413	Tennessee	3/3/20	L, 81-73
6.	20,407	Alabama	1/11/20	W, 76-67
7.	20,401	UAB	11/29/19	W, 69-58
8.	20,396	Missouri	1/4/20	W, 71-59
9.	20,351	MSM	11/22/19	W, 82-62
10.	20,311	Vanderbilt	1/29/20	W, 71-62

#### Rupp Arena Quick Facts

Year Opened:	1976
First Game:	Nov. 27, 1976
All-Time Record:	610-71 (89.6)
Record Under Calipari:	183-11 (94.3)
Capacity:	20,500
Record Crowd:	24,479 (1/20/10)
Longest Win Streak:	54 (11/9/10-12/1/12)
Current Win Streak:	0

The Wildcats are 610-71 (.896) in Rupp Arena. Among the most notable marks of dominance as the nation's toughest venue to play include:

- School record 54-game winning streak to begin the John Calipari era
- UK is 329-42 (.887) in regular-season SEC games in the building
- Kentucky set a new program home record of 19 wins in 2014-15
- UK has gone undefeated at home in five of Calipari's 11 seasons
- The Wildcats have a perfect mark in 13 of Rupp Arena's 44 seasons

#### UK Reaches 600 Wins at Rupp in Record Time

With a victory over Fairleigh Dickinson on Dec. 7, 2019 Kentucky reached the 600-win mark at Rupp Arena faster than any other program in NCAA Division I level history. UK needed just 670 games to reach win

It took UCLA, which previously owned the fastest pace to 600 wins, 689 games in Pauley Pavilion. Only one other team, Kansas, achieved win No. 600 in fewer than 700 games at its home venue. The Jayhawks reached the significant win in their 699th game.

#### Cal Owns Longest Win Streaks in Rupp

With UK's 2011-12 season-opening victory over Marist, UK head coach John Calipari recorded his 34th consecutive win in Rupp Arena as UK's head coach. It broke former UK head coach Rick Pitino's longest streak of 33 games in the venue.

The winning streak reached as long as 54 games. Calipari didn't suffer his first loss in Rupp Arena until losing to Baylor in his fourth season. The 54-game run, however, was his longest career winning streak. He also had the second-longest streak in the arena as the Cats won 42 straight from March 4, 2014 to Nov. 25, 2016.

#### New Chairbacks, Fewer Seats

After receiving a \$16 million upgrade over the 2014-15 and 2015-16 seasons that enhanced the fan experience with the likes of a new Daktronics center-hung scoreboard, ribbons boards, new corner video boards and a new audio system, Rupp Arena is undergoing an additional transformation as a part of UK's new leasing agreement with the Lexington Center.

Chair-back seating in the upper-level sideline was installed in sections 211-217 and 228-234 for the 2019-20 season. Club areas will be available to season ticket holders starting with the 2020-21 season.

The new seating reduced Rupp Arena's capacity to 20,500.

#### Pack the House

Until reducing capacity for the 2019-20 season, Kentucky had led the nation in average home attendance in 20 of 24 seasons. That number included a Rupp Arena record of 24,110 in John Calipari's first season (2009-

Kentucky averaged 20,160 fans during the 2019-20 season, the first season with a reduced capacity at 20,500. UK averaged 23,000-plus fans in seven of Calipari's first 10 seasons

#### The Top-Ranked Team at Home

Kentucky has lost just four times at home as the Associated Press topranked team in the history of the program and just three times in Rupp Arena. Prior to the losses to Evansville (Nov. 12) and UCLA (Dec. 3, 2016), both by three, the other two losses came by just one point.

The Wildcats are 54-3 all-time as the AP No. 1 team in Rupp Arena since its opening in 1976. The first loss was to Auburn, 53-52, on Jan. 9, 1988.

#### Coach Cal in Rupp Arena

It's been downright difficult to beat the Wildcats in Rupp Arena during the John Calipari era. UK is 183-11 (.943) in Rupp Arena under Calipari.

- UK is 22-5 (.815) vs. AP Top 25 opponents in Rupp in the Calipari era
- The Wildcats are 161-6 (.964) vs. unranked teams in Rupp under Cal
- UK is 94-4 (.960) at home vs. nonconference foes under Calipari
- Calipari notched his 100th career win in Rupp Arena as UK's coach with the Wildcats' 110-75 rout of Auburn on Feb. 21, 2014. It took Calipari just 104 games to reach the century mark at home, the fastest of any UK coach

#### Cal Passes Hall for Rupp Record

With a 101-70 victory over Cleveland State on Nov. 23, 2016, John Calipari passed former UK head coach Joe B. Hall for wins in Rupp Arena. Calipari currently has 183 wins inside the historic venue. Hall won 122.

#### 2019-20 Opponent Breakdown

#### Eastern Kentucky (Nov. 8)

All-time games in Rupp Arena: 11 UK record in Rupp vs. EKU: 11-0 Last time in Rupp Arena: UK, 91-49 (11/8/19)

#### Evansville (Nov. 12)

All-time games in Rupp Arena: 1 UK record in Rupp vs. UE: 0-1 Last time in Rupp Arena: UE, 67-64 (11/12/19)

#### Utah Valley (Nov. 18)

All-time games in Rupp Arena: 2 UK record in Rupp vs. UV: 2-0 Last time in Rupp Arena: UK, 82-74 (11/18/19)

#### Mount St. Mary's (Nov. 22)

All-time games in Rupp Arena: 1 UK record in Rupp vs. MSM: 1-0 Last time in Rupp Arena: UK, 82-62 (11/22/19)

#### Lamar (Nov. 24)

All-time games in Rupp Arena: 4 UK record in Rupp vs. LU: 4-0 Last time in Rupp Arena: UK, 81-56 (11/24/19)

#### UAB (Nov. 29)

All-time games in Rupp Arena: 2 UK record in Rupp vs. UAB: 2-0 Last time in Rupp Arena: UK, 69-58 (11/29/19)

#### Fairleigh Dickinson (Dec. 7)

All-time games in Rupp Arena: 1 UK record in Rupp vs. FDU: 1-0 Last time in Rupp Arena: UK, 83-52 (12/7/19)

**Georgia Tech (Dec. 14)** All-time games in Rupp Arena: 4 UK record in Rupp vs. GT: 4-0 Last time in Rupp Arena: UK, 67-53 (12/14/19)

#### Louisville (Dec. 28)

All-time games in Rupp Arena: 20 UK record in Rupp vs. UofL: 16-4 Last time in Rupp Arena: UK, 78-70° (12/28/19)

#### Missouri (Jan. 4)

All-time games in Rupp Arena: 5 UK record in Rupp vs. MU: 5-0 Last time in Rupp Arena: UK, 71-59 (1/4/20)

#### Alabama (Jan. 11)

All-time games in Rupp Arena: 32 UK record in Rupp vs. UA: 27-5 Last time in Rupp Arena: UK, 76-67 (1/11/20)

#### Georgia (Jan. 21)

All-time games in Rupp Arena: 41 UK record in Rupp vs. UGA: 37-4 Last time in Rupp Arena: UK, 89-79 (1/21/20)

#### Vanderbilt (Jan. 29)

All-time games in Rupp Arena: 42 UK record in Rupp vs. VU: 40-2 Last time in Rupp Arena: UK, 71-62 (1/29/20)

#### Mississippi State (Feb. 4)

All-time games in Rupp Arena: 31 UK record in Rupp vs. MSU: 29-2 Last time in Rupp Arena: UK, 80-72 (2/4/20)

#### Ole Miss (Feb. 15)

All-time games in Rupp Arena: 32 UK record in Rupp vs. OM: 31-1 Last time in Rupp Arena: UK, 67-62 (2/15/20)

#### Florida (Feb. 22)

All-time games in Rupp Arena: 44 UK record in Rupp vs. UF: 36-8 Last time in Rupp Arena: UK, 65-59 (2/22/20)

#### Auburn (Feb. 29)

All-time games in Rupp Arena: 31 UK record in Rupp vs. AU: 29-2 Last time in Rupp Arena: UK, 73-66 (2/29/20)

#### Tennessee (March 3)

All-time games in Rupp Arena: 44 UK record in Rupp vs. UT: 38-6 Last time in Rupp Arena: UT, 81-73 (3/3/20)



#### Pecord: 63-33 ( 656)

Record: 63-33 (.656)				
vs. No. 15 Auburn	Feb. 29, 2020	W, 73-66		
at No. 17 Auburn	Feb. 1, 2020	L, 75-66		
at No. 18 Texas Tech vs. No. 3 Louisville	Jan. 25, 2020 Dec. 28, 2019	W, 78-76 <sup>ot</sup> W, 78-70 <sup>ot</sup>		
vs. No. 5 Ohio State (Las Vegas)	Dec. 21, 2019 Nov. 5, 2019	L, 71-65		
vs. No. 1 Michigan State (New York) vs. No. 14 Auburn (NCAAT)	Nov. 5, 2019 March 31, 2019	W, 69-62 L,77-71° <sup>t</sup>		
vs. No. 11 Houston (NCAAT)	March 29, 2019			
vs. No. 19 Wofford (NCAAT)	March 23, 2019	W, 62-58 W, 62-56		
vs. No. 8 Tennessee (SECT) at No. 7 Tennessee	March 16, 2019 March 2, 2019	L, 82-78 L, 71-52		
vs. No. 1 Tennessee	March 2, 2019 Feb. 16, 2019	W, 86-69		
vs. No. 19 LSU vs. No. 9 Kansas	Feb. 13, 2019 Jan. 26, 2019	L, 73-71 W, 71-63		
vs. No. 22 Mississippi State	Jan. 22, 2019	W, 76-55 W, 82-80		
at No. 14 Auburn vs. No. 9 North Carolina (Chicago)	Jan. 19, 2019	W, 82-80 W, 80-72		
vs. No. 4 Duke (Indianapolis)	Dec. 22, 2018 Nov. 6, 2018	L, 118-84		
vs. No. 13 Tennessee (SECT)	March 11, 2018	W, 77-72		
at No. 10 Auburn vs. No. 15 Tennessee	Feb. 14, 2018 Feb. 6, 2018	L, 76-66 L, 61-59		
at No. 7 West Virginia	Jan. 27, 2018	W, 83-76		
at No. 23 Tennessee vs. No. 4 Kansas (Chicago)	Jan. 6, 2018 Nov. 14, 2017	L, 76-65 L, 65-61		
vs. No. 6 North Carolina (NCAAT)	March 26, 2017	L, 75-73		
vs. No. 8 UCLA (NCAA) vs. No. 19 Wichita State (NCAAT)	March 24, 2017 March 19, 2017	W, 86-75 W, 65-62		
vs. No. 13 Florida	Feb. 25, 2017	W, 76-66		
at No. 24 Florida	Feb. 4, 2017	L, 88-66		
vs. No. 2 Kansas vs. No. 24 South Carolina	Jan. 28, 2017 Jan. 21, 2017	L, 79-73 W, 85-69		
at No. 10 Louisville	Jan. 21, 2017 Dec. 21, 2016	L, 73-70		
vs. No. 7 North Carolina (Las Vegas) vs. No. 11 UCLA	Dec. 17, 2016 Dec. 3, 2016	W, 103-100 L, 97-92		
vs. No. 13 Michigan State (New York)	Nov. 15, 2016	W, 69-48		
vs. No. 14 Indiana (NCAAT) vs. No. 17 Texas A&M (SECT)	March 19, 2016 March 13, 2016	L, 73-67 W, 82-77		
at No. 4 Kansas	Jan. 30, 2016	L, 90-84		
vs. No. 16 Louisville	Dec. 27, 2015	W, 75-73		
vs. No. 5 Duke (Chicago) vs. No. 3 Wisconsin (NCAAT)	Nov. 17, 2015 April 4, 2015	W, 74-63 L, 71-64		
vs. No. 8 Notre Dame (NCAAT)	March 28, 2015	W, 68-66		
vs. No. 20 West Virginia (NCAAT) vs. No. 21 Arkansas (SECT)	March 26, 2015 March 15, 2015	W, 78-39 W, 78-63		
vs. No. 18 Arkansas	Feb. 28, 2015	W, 84-67		
at No. 4 Louisville vs. No. 21 North Carolina	Dec. 27, 2014 Dec. 13, 2014	W, 58-50 W, 84-70		
vs. No. 6 Texas	Dec. 5, 2014	W, 63-51		
vs. No. 5 Kansas (Indianapolis)	Dec. 5, 2014 Nov. 18, 2014	W, 72-40		
vs. No. 18 UConn (NCAAT) vs. No. 12 Wisconsin (NCAAT)	April 7, 2014 April 5, 2014 March 30, 3014	L, 60-54 W, 74-73		
vs. No. 12 Wisconsin (NCAAT) vs. No. 7 Michigan (NCAAT)	March 30, 3014	W, 74-73 W, 75-72		
vs. No. 5 Louisville (NCAAT) vs. No. 2 Wichita State (NCAAT)	March 28, 2014 March 23, 2014	W, 74-69 W, 78-76		
vs. No. 1 Florida (SECT)	March 16, 2014	L, 61-60		
at No. 1 Florida vs. No. 3 Florida	March 8, 2014 Feb. 15, 2014	L, 84-65 L, 69-59		
vs. No. 4 Louisville	Dec. 28, 2013	W, 73-66		
at No. 18 North Carolina	Dec. 14, 2013	L, 82-77 L, 67-62		
vs. No. 20 Baylor (Dallas) vs. No. 2 Michigan St. (Chicago)	Dec. 6, 2013 Nov. 12, 2013	L, 78-74		
vs. No. 11 Florida	March 9, 2013	W, 61-57		
at No. 7 Florida at No. 16 Ole Miss	Feb. 12, 2013 Jan. 29, 2013	L, 69-52 W, 87-74		
at No. 4 Louisville	Dec. 29, 2012	L, 80-77		
vs. No. 9 Duke (Atlanta) vs. No. 6 Kansas (NCAAT)	Nov. 13, 2012 April 2, 2012	L, 75-68 W, 67-59		
vs. No. 17 Louisville (NCAAT)	March 31, 2012	W, 69-61		
vs. No. 9 Baylor (NCAAT)	March 25, 2012 March 23, 2012	W, 82-70 W, 87-71		
vs. No. 16 Indiana (NCAAT) vs. No. 22 Florida (SECT)	March 10, 2012			
at No. 16 Florida	March 4, 2012	W, 74-71 W, 74-59		
vs. No. 8 Florida vs. No. 4 Louisville	Feb. 7, 2012 Dec. 31, 2011	W, 78-58 W, 69-62		
vs. No. 5 North Carolina	Dec. 3, 2011	W, 73-72		
vs. No. 12 Kansas (New York) vs. No. 9 UConn (NCAAT)	Nov. 15, 2011 April 2, 2011	W, 75-65 L, 56-55		
vs. No. 7 North Carolina (NCAAT)	March 27, 2011	W, 76-69		
vs. No. 1 Ohio State (NCAAT)	March 25, 2011	W, 62-60		
vs. No. 22 West Virginia (NCAAT) vs. No. 12 Florida (SECT)	March 19, 2011 March 13, 2011	W, 71-63 W, 70-54		
vs. No. 21 Vanderbilt	March 1, 2011	W, 68-66		
vs. No. 13 Florida at No. 21 Vanderbilt	Feb. 26, 2011 Feb. 12, 2011	W, 76-68 L, 81-77		
at No. 22 Louisville	Dec. 31, 2010	W, 78-63 W, 72-58		
vs. No. 23 Notre Dame (Louisville) vs. No. 13 Washington (Maui)	Dec. 8, 2010 Nov. 23, 2010	W, 72-58 W, 74-67		
vs. No. 6 West Virginia (NCAAT)	March 27, 2010 March 13, 2010	L, 73-66		
vs. No. 15 Tennessee (SECT)	March 13, 2010	W, 74-45		
at No. 19 Tennessee at No. 17 Vanderbilt	Feb. 20, 2010	L, 74-65 W, 58-56		
vs. No. 12 Tennessee	Feb. 27, 2010 Feb. 20, 2010 Feb. 13, 2010 Feb. 2, 2010	W, 73-62		
vs. No. 25 Ole Miss vs. No. 21 Vanderbilt	Feb. 2, 2010 Jan. 30, 2010	W, 58-56 W, 73-62 W, 85-75 W, 85-72		
vs. No. 14 UConn (New York)	Dec. 9, 2009	W, 64-61		
vs. No. 10 North Carolina	Dec. 5, 2009	W, 68-66		

#### Calipari's Record at Kentucky ...

-		_	
vs. No. 1	3-2	vs. Top 25	63-33
vs. Top 3	5-6	Home	22-5
vs. Top 5	12-11	Away	8-13
vs. Top 10	25-20	Neutral	33-15
vs. Top 15	40-24	SEC Tourney	5-2
vs Ton 20	52-30	NCAA Tourney	17-7

#### UK vs. AP Ranked Foes Under Cal Calipari Named SEC, USBWA District IV, NABC District 20 Coach of the Year

Unflinching to early growing pains when his team stumbled out of the gate and resolute in his belief in his players and the annual process of preparing young teams for March, John Calipari was recognized for another stellar coaching job in 2019-20 by winning Southeastern Conference Coach of the Year, U.S. Basketball Writers Association District IV Coach of the Year and National Association of Basketball Coaches District 20 Coach of the Year honors.

It's Calipari's fourth SEC Coach of the Year award at Kentucky and his 10th conference coach of the year honors in 28 seasons as a college head coach.

Calipari was also a semifinalist for the Naismith Coach of the Year for a second consecutive season. He is one of just two coaches to win the Naismith Coach of the Year three times (Duke's Mike Krzyzewski is the other).

Calipari guided the Wildcats to a 25-6 regular season that included a 15-3 league record, an SEC regular-season championship, an 8-2 record on the road and a top-10 national ranking.

#### Calipari Ahead of the Pack at Kentucky

Through 11 years at Kentucky, John Calipari's time in Lexington has been every bit as successful -- and more -- as fans hoped when he agreed to become the head coach at Kentucky back in the spring of 2009.

By just about every measure, he's the most successful coach in college basketball during the last decade. Among schools who have been to at least two Elite Eights and a Final Four since 2009-10, Calipari ranks:

- First in NCAA Tournament wins (31)
- First in Final Four appearances (four)
- First in Elite Eight appearances (seven)
- First in Sweet 16 appearances (eight)
- Second in league tournament titles (six)
- Third in wins (330)
- Third in regular-season conference titles (six)
- Fourth in NCAA titles (one)

#### Calipari Named Coach of the Decade

Underscored by more victories than any other coach or program over the last 10 seasons, more Final Four appearances, a record number of NBA Draft picks, and the 2012 national championship, John Calipari was named the College Basketball Coach of the Decade by Sporting News in January.

In a piece penned by national writer Mike DeCourcy, Sporting News credits Calipari for changing the college basketball landscape. Detailing Calipari's success - what DeCourcy described as a "college basketball revolution" - DeCourcy wrote that "no one defined the 2010s in the same way as Calipari ... nor achieved the same degree of consistent success."

In an era where kids can enter the NBA Draft at 19 years old, Calipari masterfully balanced the priority of players' long-term professional dreams with individual and team development, leading to on-court success that no other team has matched the last decade.

"I knew we were going to make the program — and I said it at the press conference — it was going to be a players-first program," Calipari told Sporting News. "We were going to make decisions based on them and their needs. And it's not just about the name on the front. It'll be about the name on the back. That's how we're going to do this."

#### First-Ballot Hall of Famer

Kentucky men's basketball coach John Calipari joined basketball's fraternity of legends in September 2015 after being elected to the Naismith Memorial Basketball Hall of Fame on the first ballot.

Calipari joined an elite group of basketball players and coaches in the Naismith Hall of Fame, considered to be one of the ultimate honors in the sport. The Class of 2015 included Calipari, Dick Bevetta, Wildcat Louie Dampier, Lindsay Gaze, Tom Heinsohn, John Isaacs, Spencer Haywood, Lisa Leslie, Dikembe Mutombo, George Raveling and JoJo White.

#### Moving Up the Kentucky Career Wins, Games Coached List

With an 80-53 victory vs. Auburn on Feb. 23, 2019, John Calipari moved past Joe B. Hall for the second-most wins in program history. Calipari trails only the legendary Adolph Rupp (876 wins) for the most wins at UK and earned win No. 300 at Ole Miss on March 5, 2019. When Calipari tied Hall with his 297th win at Missouri on Feb. 19, 2019, he did so 32 games faster than Hall and just two games slower than Rupp.

Although he's still climbing the charts, he's doing it nearly as fast as anyone else in NCAA history. With the win over Ole Miss, Calipari became the fourth-fastest coach to 300 wins (369 games) at one program in NCAA history. Only Bill Self (358 games at Kansas), Claire Bee (359 games at Long Island) and Rupp (366 at UK) got there faster.

Calipari recently passed Hall for the second-most coached games at UK. Hall's 13-year career with the Wildcats ended with his 397th game. Calipari and Kentucky's win over Mississippi State on Feb. 4 marked his 398th career game at the UK helm. Rupp is obviously first in games coached with a 41-season tenure spanning 1,066 career games.

#### 700 Victories and Counting

With Kentucky's win over UIC on Nov. 26, 2017, John Calipari reached 700 on-court wins. At the time he was one of just 41 coaches, regardless of NCAA level of classification, to reach that barrier. Only 29 coaches have done it with at least 10 seasons at the Division Llevel

Calipari became the fourth-fastest coach to 700 on-court wins ever. Only Adolph Rupp (836 games), Jerry Tarkanian (876 games) and Roy Williams (879 games) did it faster.

Calipari is currently the only coach in NCAA history with at least 189 victories at three different schools.

#### ON PACE WITH THE BARON OF THE BLUEGRASS

Legendary coach Adolph Rupp won 876 career games while he was the coach of UK. He also led Kentucky to four NCAA titles during his 41-year tenure. John Calipari is just behind pace with Rupp to begin his career at UK in total victories. Calipari (.811) is slightly behind Rupp (.822) in total UK career winning percentage.

Coach	Games	Record	Next Game (408th Game)
Adolph Rupp	407	337-70	def. Washington, St. Louis, 69-39 (Feb. 7, 1948)
John Calipari	407	330-77	2020-21 season opener



#### UK vs. AP Ranked Foes Under Cal

#### Record as AP Top-Ranked Coach Since 2009-10

Coach	Schools	Records
1. John Calipari	Kentucky	69-8
2. Mike Krzyzewski	Duke	53-11
3. Bill Self	Kansas	46-9
4. Jay Wright	Villanova	28-6
5. Mark Few	Gonzaga	23-4
6. Jim Boeheim	Syracuse	15-4
7. Tom Crean	Indiana	14-3
8. Thad Matta	Ohio State	13-2
9. Sean Miller	Arizona	12-1
10. Tom Izzo	Michigan State	12-4

#### Record as AP Top-Ranked Coach Active

Coach	Schools	Records
1. Mike Krzyzewski	Duke	219-35
2. John Calipari	UK, Memphis, UMass	110-13
3. Roy Williams	UNC, Kansas	95-18
4. Bill Self	Kansas	48-10
5. Bruce Weber	Illinois	30-2
6. Jay Wright	Villanova	28-6
7. Jim Boeheim	Syracuse	24-5
8. Mark Few	Gonzaga	23-4
9. Bob Huggins	Cincinnati	20-4
10. Tom Izzo	Indiana	15-5

through 2019-20 season

#### All-Time Calipari Draft Picks

Time damp		
Player (School)	Round	Year (Overall)
Bam Adebayo (UK)	First	2017 (14)
Eric Bledsoe (UK)	First	2010 (18)
Devin Booker (UK)	First	2015 (13)
Antonio Burks (MEM)	Second	2004 (36)
Marcus Camby (UMASS)	First	1996 (2)
Rodney Carney (MEM)	First	2006 (16)
DeMarcus Cousins (UK)	First	2010 (5)
Willie Cauley-Stein (UK)	First	2015 (6)
Anthony Davis (UK)	First	2012 (1)
Hamidou Diallo (UK)	Second	2018 (45)
Joey Dorsey (MEM)	Second	2008 (33)
C. Douglas-Roberts (MEM)	Second	2008 (40)
Robert Dozier (MEM)	Second	2009 (60)
Tyreke Evans (MEM)	First	2009 (4)
De'Aaron Fox (UK)	First	2017 (5)
S. Gilgeous-Alexander (UK)	First	2018 (11)
Archie Goodwin (UK)	First	2013 (29)
Josh Harrellson (UK)	Second	2011 (45)
Andrew Harrison (UK)	Second	2015 (44)
Tyler Herro (UK)	First	2019 (13)
Dakari Johnson (UK)	Second	2015 (48)
Keldon Johnson (UK)	First	2019 (29)
Terrence Jones (UK)	First	2012 (18)
Enes Kanter (UK)	First	2012 (10)
Michael Kidd-Gilchrist (UK)	First	2012 (2)
Brandon Knight (UK)	First	2011 (8)
Kevin Knox (UK)	First	2018 (9)
Skal Labissière (UK)	First	2016 (28)
Doron Lamb (UK)	Second	2012 (42)
DeAndre Liggins (UK)	Second	2011 (53)
Trey Lyles (UK)	First	2015 (12)
Darius Miller (UK)	Second	2012 (46)
Malik Monk (UK)	First	2017 (11)
Jamal Murray (UK)	First	2016 (7)
Nerlens Noel (UK)	First	2013 (6)
Daniel Orton (UK)	First	2010 (29)
Patrick Patterson (UK)	First	2010 (23)
Julius Randle (UK)	First	2014 (7)
Lou Roe (UMass)	Second	1995 (30)
Derrick Rose (MEM)	First	2008 (1)
Marquis Teague (UK)	First	2012 (29)
Karl-Anthony Towns (UK)	First	2012 (29)
Tyler Ulis (UK)	Second	2015 (1)
Jarred Vanderbilt (UK)	Second	2018 (41)
Dajuan Wagner (MEM)	First	2018 (41)
John Wall (UK)	First	
		2010 (1)
PJ Washington (UK)	First	2019 (12)
Shawne Williams (MEM)	First	2006 (17)
James Young (UK)	First	2014 (17)

#### **Calipari Unrivaled in Conference**

John Calipari has won 16 league regular-season championships (including six Southeastern Conference titles) eight more than the next-closest coach in the SEC (Bruce Pearl has eight). Calipari has won six SEC Tournament championships at Kentucky and owns 15 conference tournament titles in his career, 11 more than his closest competitors (Ben Howland, Kermit Davis).

Calipari has tallied a 359-107 (.770) all-time record within conference play as a head coach and owns a 151-41 (.786) record since joining the SEC. In his 11 seasons at UK, his 151 total conference wins are tied for the most among Division I coaches since 1996-97 over their first 11 seasons with a program, while his winning percentage ranks third. Only Adolph Rupp (.847) had a better winning percentage through his first 11 seasons in league play in Kentucky's history.

Although he's been publicly outspoken against conference tournaments -- only because he doesn't favor playing three or more games on consecutive days to win the tournament -- his teams have gotten up for them. Calipari's teams at UMass, Memphis and Kentucky have been to 19 conference championship games in his 28-year career, winning a remarkable 15 of them. Calipari is 57-12 (.826) all-time in conference tournaments, including 23-4 (.852) at UK. Calipari ranks fourth in SEC Tournament wins.

#### Calipari in Elite Company with Conference Championships

Kentucky men's basketball coach John Calipari added another first to his Hall of Fame career in 2017.

When Kentucky clinched at least a share of the 2017 Southeastern Conference championship by beating Vanderbilt on Feb. 28, 2017, he made history as a head coach. Calipari became the first NCAA Division I coach to lead three different programs (UMass, Memphis, Kentucky) to five on-court regular-season league titles five different times. He won the Atlantic 10 at the helm of UMass in 1992, 93, 94, 95 and 96. Memphis claimed the Conference USA crown in 2004, 06, 07, 08 and 09. Kentucky has captured the SEC five times in 2010, 12, 15, 16 and 17.

Perhaps more impressive is that Calipari has 31 combined regular-season and tournament championships after clinching the SEC regular-season crown in 2020. That trails only Mark Few of Gonzaga (35 titles) among all active coaches. All-time, Calipari trails only the great Adolph Rupp (41) and Few.

#### 30 is the new 20

After defeating Ole Miss 67-62 on Feb. 15, John Calipari secured his 26th consecutive on-court 20-win season. He leads all active coaches with that streak, ahead of Mike Krzyzewski (24), Bill Self (22) and Mark Few (21) who all hit the plateau this season as well.

#### **UK Collegiate Awards Under Calipari**

	J., J.,		as onae. ea.		
All-America Honors (No	CAA Recognized)	AII-SEC		De'Aaron Fox	2017
DeMarcus Cousins (201		DeMarcus Cousins (2010)	1st (Coaches/AP)	Bam Adebayo	2017
AP (1), NABC (2), USBWA	(2), SN (2)	Patrick Patterson (2010)	1st (Coaches)/2nd (AP)	Kevin Knox	2018
	. , , ,	John Wall (2010)	1st (Coaches/AP)	Shai Gilgeous-Alexander	2018
John Wall (2010)		Terrence Jones (2011)	1st (Coaches/AP)	Tyler Herro	2019
AP (1), NABC (2), USBWA	(2), SN (2)	Brandon Knight (2011)	1st (Coaches)/2nd (AP)	Keldon Johnson	2019
( ),	1 // - 1 /	Anthony Davis (2012)	1st (Coaches/AP)	Tyrese Maxey	2020
Anthony Davis (2012)		Mike Kidd-Gilchrist (2012)	1st (Coaches/AP)	, ,	
AP (1), NABC (2), USBWA	(2), SN (2)	Terrence Jones (2012)	2nd (Coaches/AP)	NCAA Final Four Team	
(=), (=),	. (-)/ (-/	Doron Lamb (2012)	2nd (Coaches)	Anthony Davis (MVP)	2012
Michael Kidd-Gilchrist (2)	012) AP (3), USBWA (2).	Nerlens Noel (2013)	1st (Coaches/AP)	Michael Kidd-Gilchrist	2012
NABC (3), SN (2)	, (-), (-),	Julius Randle (2014)	1st (Coaches/AP)	Doron Lamb	2012
10 150 (5), 5.1 (2)		James Young (2014)	2nd (Coaches)	Julius Randle	2014
Julius Randle (2014)		Devin Booker (2015)	2nd (Coaches)	James Young	2014
NABC (3)		Willie Cauley-Stein (2015)	1st (Coaches/AP)	Junes roung	2014
141BC (3)		Aaron Harrison (2015)	2nd (Coaches/AP)	NCAA All-Regional	
Willie Cauley-Stein (2015	il .	Karl Towns (2015)	1st (Coaches/AP)	DeMarcus Cousins	2010
NABC (1), USBWA (1), SN		Tyler Ulis (2016)	1st (Coaches/AP)	John Wall	2010
NADC (1), 03DWA (1), 3N	(1)	Jamal Murray (2016)	1st (Coaches/AP)	Josh Harrellson	2011
Karl-Anthony Towns (20)	15) SN /3)	Malik Monk (2017)	1st (Coaches/AP)	Brandon Knight (MVP)	2011
Mail Alterony Towns (20.	15) 514 (5)	De'Aaron Fox (2017)	1st (Coaches/AP)	DeAndre Liggins	2011
Tylor Ulic (2016)					2012
Tyler Ulis (2016) AP (1), SN (1), USBWA (2)	) NAPC (2)	Bam Adebayo (2017) Kevin Knox (2018)	2nd (Coaches/AP) 1st (Coaches)	M. Kidd-Gilchrist (MVP) Anthony Davis	2012
AF (1), SN (1), USBNVA (2)	), IVADC (2)				
Malik Mant (2017)		Shai GAlexander (2018)	2nd (Coaches)	Doron Lamb	2012
Malik Monk (2017)	7(2) 40 (2)	PJ Washington (2019)	1st (Coaches/AP)	Aaron Harrison	2014
SN (2), USBWA (2), NABC	. (2), AP (2)	Tyler Herro (2019)	2nd (Coaches)	Marcus Lee	2014
BULL 1: 1 (2010)		Keldon Johnson (2019)	2nd (Coaches)	Julius Randle (MVP)	2014
PJ Washington (2019)	(0) 40 (0)	Immanuel Quickley (2020)		Willie Cauley-Stein	2015
SN (3), USBWA (3), NABO	C(3), AP (3)	Nick Richards (2020)	1st (Coaches/AP)	Andrew Harrison	2015
		Tyrese Maxey (2020)	2nd (Coaches)	Karl Towns (MVP)	2015
SEC Player of the Year				De'Aaron Fox	2017
John Wall	2010 (Coaches/AP)	SEC All-Defensive Team		Isaac Humphries	2017
Anthony Davis	2012 (Coaches/AP)	Patrick Patterson	2010	Tyler Herro	2019
Tyler Ulis	2016 (Coaches/AP)	DeAndre Liggins	2011	PJ Washington	2019
Malik Monk	2017 (AP)	Anthony Davis	2012		
Immanuel Quickley	2020 (Coaches)	Michael Kidd-Gilchrist	2012	SEC All-Tournament Tea	
		Nerlens Noel	2013	John Wall	2010
SEC Defensive Player o		Willie Cauley-Stein	2013	Eric Bledsoe	2010
Anthony Davis	2012 (Coaches)	Willie Cauley-Stein	2015	DeMarcus Cousins	2010
Nerlens Noel	2013 (Coaches)	Tyler Ulis	2016	Darius Miller	2011
Willie Cauley-Stein	2015 (Coaches)	Ashton Hagans	2019	Brandon Knight	2011
Tyler Ulis	2016 (Coaches)	Ashton Hagans	2020	Josh Harrellson	2011
Ashton Hagans (shared	) 2019 (Coaches)	Nick Richards	2020	Anthony Davis	2012
				Terrence Jones	2012
SEC Freshman(Coaches	s)/Newcomer (AP) of	Coaches' SEC All-Freshma		Aaron Harrison	2014
the Year		Eric Bledsoe	2010	Julius Randle	2014
DeMarcus Cousins	2010 (Coaches)	DeMarcus Cousins	2010	Willie Cauley-Stein	2015
John Wall	2010 (AP)	John Wall	2010	Aaron Harrison	2015
Terrence Jones	2011 (Coaches/AP)	Brandon Knight	2011	Andrew Harrison	2015
Anthony Davis	2012 (Coaches/AP)	Terrence Jones	2011	Jamal Murray	2016
Nerlens Noel	2013 (Coaches/AP)	Doron Lamb	2011	Tyler Ulis	2016
Julius Randle	2014 (Coaches/AP)	Anthony Davis	2012	Bam Adebayo	2017
Karl-Anthony Towns	2015 (Coaches/AP)	Michael Kidd-Gilchrist	2012	De'Aaron Fox	2017
Malik Monk	2017 (Coaches/AP)	Willie Cauley-Stein	2013	Dominique Hawkins	2017
Kevin Knox	2018 (Coaches)	Archie Goodwin	2013	Wenyen Gabriel	2018
Keldon Johnson	2019 (Coaches)	Nerlens Noel	2013	Shai Gilgeous-Alexander	
Tyler Herro	2019 (AP)	Alex Poythress	2013	Kevin Knox	2018
,		Julius Randle	2014		
SEC Sixth Man of the Y	ear	James Young	2014	SEC Tournament MVP	
Darius Miller	2012 (Coaches)	Devin Booker	2015	John Wall	2010
Kyle Wiltjer	2012 (Coaches)	Trey Lyles	2015	Darius Miller	2011
Devin Booker	2015 (Coaches)	Karl-Anthony Towns	2015	Willie Cauley-Stein	2015
	(000000)	Tyler Ulis	2015	Tyler Ulis	2016
CoSIDA Academic All-A	merica	Jamal Murray	2016	De'Aaron Fox	2017
Alex Poythress (2nd)	2016	Malik Monk	2017	Shai Gilgeous-Alexander	
ruex royeniess (znu)	2020	THO IN THO IN	201.	ona. ongcous Aickander	



With a Sweet 16 win over Houston in the 2019 NCAA Tournament, Calipari and the Cats clinched a 30-win season for the fifth time as UK's head coach. Calipari has 11 seasons with 30 or more on-court wins. Only Krzyzewski (15) and Roy Williams (12) have more 30-win seasons as an active head coach. Calipari is the first coach in NCAA Division I history to record five straight on-court 30-win seasons, notching 30 wins in consecutive seasons from 2005-06 to 2009-10.

#### There's No Place Like Home

Since his 1991-92 season at UMass, John Calipari-coached teams have posted a 392-33 (.922) record at home. At UK, Coach Cal is 183-11 (.943) in Rupp Arena.

In five of Calipari's 11 seasons at Kentucky, the Wildcats have posted an undefeated record at home, including a school-record 19-0 mark during the 2014-15 season.

Calipari owns both of UK's longest winning streaks in the arena. He began his career at UK with a 54-game winning streak at Rupp Arena. It was the longest winning streak since the arena opened in 1976. With a win over Georgia on Feb. 9, 2016, he secured the second-longest streak in the storied building at 34 games (which ended at 42).

	Coach	Streak (Yrs)
1.	John Calipari	54 (2010-13)
2.	John Calipari	42 (2014-17)
3.	Rick Pitino	33 (1992-94)
4.	Joe B. Hall	30 (1981-82)
5.	Rick Pitino	27 (1995-97)

#### Life Away From Home Isn't So Bad Either

As good as John Calipari's team's have been at home, they're pretty good in hostile environments on the road. Dating back to the 2005-06 season, Calipari has recorded a 108-47 (.697) record on the road. At neutral-site venues, Kentucky is 78-23 (.772) under Calipari.

#### Calipari at No. 1

John Calipari is one of just two coaches (Frank McGuire) to lead three programs to a No. 1 ranking.

Calipari has led seven of his 11 UK teams to the No. 1 ranking and eight of his last 13 teams to the top (he's done it 10 times overall). When Coach Cal's teams are at the top, they're difficult to knock off:

- Calipari is 110-13 (.894) as the top-ranked Associated Press Top 25 coach in the country
- He's 69-8 (.896) when his team is atop the AP Top 25 as UK's head coach
- Calipari tallied a 32-4 mark at UMass at No. 1 and he was 9-1 at Memphis
- He (110) trails only Duke's Mike Krzyzewski (219) in active coaches with victories at No. 1
- Calipari has coached 123 career games as a No. 1 team, fourth most in NCAA history, trailing Krzyzewski (254), John Wooden (228) and Adolph Rupp (127)
- Among coaches who have owned a No. 1 ranking in at least 119 games, Calipari's winning percentage of .894 trails only Wooden (.952) and is ahead of active coach Krzyzewski (.862)
- Calipari is 6-4 vs. the AP top-ranked team in the land, including 3-2 at Kentucky after defeating Michigan State on Nov. 5
- According to ESPN, his .600 winning percentage against the No. 1 ranked team is the best for any head coach

#### The Success Rate

John Calipari has graduated 100% of the players (20 of 20) who have been eligible to receive their diploma by the end of their senior years and exhausted their athletic eligibility. Of that group, Brad Calipari, Patrick Patterson, Jarrod Polson and Alex Povthress completed their degrees in three years.

In the NCAA's Academic Progress Rate, which measures eligibility, retention and graduation, Kentucky has posted a single-year Academic Progress Rate of 977 or higher in every season under Calipari, including a perfect 1,000 in the last six single-year reports. UK's four-year composite score in the most recent report, which was released in May 2019, was a 1,000, earning the team an NCAA academic award for the fifth year in a row for finishing in the top 10% of Division I men's basketball programs.

#### **Dream Maker**

As someone who prides himself on helping young men reach their dreams, John Calipari has helped 49 players earn selection in the NBA Draft during his college coaching career, including 38 in his first 10 seasons at Kentucky, more than any other coach.

- Four No. 1 overall selections (Derrick Rose, John Wall, Anthony Davis and Karl-Anthony Towns) during the nine drafts from 2008 to 2016. No other coach has more than three No. 1 picks
- In 2010, five of his UK players were selected in the first round for the first time in NBA history
- His six players in the 2012 and 2015 NBA drafts are the most in the two-round era
- Churned out 38 NBA Draft picks, 29 first-rounders, three No. 1 selections, seven top-five picks and 21 lottery picks at Kentucky
- Of the 60 players who have finished their college careers at Kentucky under Calipari (through the 2018-19 season), 38 have been selected in the NBA Draft, a 63.3% success rate. Another six of those made the NBA, and the majority of the rest were walk-ons
- Of the 27 players at UK who have declared for the NBA Draft after their freshman seasons, 25 have been first-round picks. All 27 have played a game in the NBA. He is 29 for 31 in that regard when including his players from Memphis
- Only coach to produce the top two picks in the same draft (2012 Anthony Davis and Michael Kidd-Gilchrist)
- Produced a top-10 pick in 12 straight drafts since 2008, the only school to do so during that time period
- Seven of his former players have been named NBA All-Stars (23 total), five have been tabbed All-NBA, three have been named NBA Rookie of the Year, and 12 players from Calipari's first nine teams at Kentucky have made the NBA All-Rookie teams. Derrick Rose was named NBA MVP in 2011 and Anthony Davis won NBA All-Star MVP honors in 2017

#### **Developing Talent**

John Calipari hasn't just signed the best talent in the country while he's been at Kentucky; he's been the best at developing that talent and getting it ready for the next level.

Of the 35 top-25 Rivals.com players Kentucky has signed and have completed their college eligibility at UK, 30 were drafted and 24 were selected in the first round. But that's only half the story. Calipari's players don't just make it to the pros; they're better prepared than anyone else. The proof is in the numbers.

Over the course of his career, Calipari's 50-plus NBA pros have amassed more than \$2.26 billion in NBA contracts, which

#### **Recruiting Trail**

The Wildcats have signed more top-25 players under John Calipari's leadership than any other school. Nearly a quarter of all Rivals' top-10 prospects nationally over the past 11 classes have signed with Coach Cal and the Cats. The following list does not include transfers (freshman signees only).

McDonald's All-Americans Jordan Brand Classic All-Americans				37	44
Top-10 Players Top-25 Players Top-50 Players	45 55	46	46 57		
Top-10 Players	23		23		
Daniel Orton ('09) John Wall ('09)	13 5	22 1	17* 2*		Y Y
Jon Hood ('09)	92	40	46*		٧,
Eric Bledsoe ('09) DeMarcus Cousins ('09)	NR 4	23 2	37* 3*	Υ	Υ
Stacey Poole, Jr. ('10)	51	33	67*		
Doron Lamb ('10) Jarrod Polson ('10)	29 NR@	21 NR@	28* NR*@	Υ	Υ
Brandon Knight ('10)	4	6	6* 20*	Y	Y
Terrence Jones ('10) Enes Kanter ('10)	9 25	3	8* 3*	Y	ť
Kyle Wiltjer ('11)	19 9	22 13	21 8*	Y Y	Y Y
Marquis Teague ('11)	8	5	6	Υ	Υ
Sam Malone ('11) Brian Long ('11)	NR@ NR@	NR@ NR@	NR@ NR@		
Michael Kidd-Gilchrist ('11)	4	3	2	Υ	Υ
Alex Poythress ('12) Anthony Davis ('11)	13	8 2	1	Y	Y
Nerlens Noel ('12)	1 13	2	1 7	Υ	Y Y
Willie Cauley-Stein ('12)	40	40	47	•	
James Young ('13) Archie Goodwin ('12)	8 15	11 14	10 18	Y Y	Y Y
Derek Willis ('13)	NR	115	58	.,	
Julius Randle (*13)	3	2	2	Y	Ϋ́
Dakari Johnson ('13) Marcus Lee ('13)	7 25	9 19	8 14	Y Y	Y Y
Dominique Hawkins ('13)	NR	NR	151		
Aaron Harrison ('13) Andrew Harrison ('13)	9 5	7 5	5 3	Y Y	Y Y
EJ Floreal ('13)	NR@	NR@	NR@		
Karl-Anthony Towns ('14) Tyler Ulis ('14)	9 25	5 21	2 20	Y Y	Y Y
Trey Lyles ('14)	6 9	13	17	Y	Y
Devin Booker ('14)	18	29	22	Υ	Υ
Charles Matthews ('15) Jamal Murray ('15)	42 NA^	48 9	74 10		Υ
Skal Labissière ('15)	2	1	2		Y
Isaac Humphries ('15)	49	NR^	62		
Isaiah Briscoe ('15) Jonny David ('15)	13 NR@	10 NR@	16 NR@	Υ	Υ
Tai Wynyard ('16)	NR	NR	NR	.,	.,
Malik Monk ('16)	9	9	10	Y	Υ
Wenyen Gabriel ('16) Sacha Killeya-Jones ('16)	14 24	13 24	14 25	Υ	Υ
De'Aaron Fox ('16)	6	6	6	Υ	Υ
Bam Adebayo ('16) Brad Calipari ('16)	NR	/ NR	NR	Ť	r
PJ Washington ('17) Bam Adehayo ('16)	12 5	15 7	9 12	Y Y	Y Y
Jarred Vanderbilt ('17)	19	14	12	Υ	Υ
Kevin Knox (17) Nick Richards ('17)	10 17	10 17	18 15	Y Y	Y Y
Quade Green ('17)	24	22	33	Y	Υ
Hamidou Diallo ('17) Shai Gilgeous-Alexander ('17)	11~ 35	10~ 34	11 20		
Jemarl Baker Jr. ('17)	66	82	90		
Zan Payne ('18) Immanuel Quickley ('18)	25	22	19	Υ	
EJ Montgomery ('18)	14 NR	11 NR	6 NR	Υ	
Keldon Johnson ('18)	7	15	18	Υ	Y
Ashton Hagans ('18) Tyler Herro ('18)	20 30	13 36	12 38		Υ
Kahlil Whitney ('19)	12	14	11	Υ	Υ
Johnny Juzang ('19) Tyrese Maxey ('19)	30 13	10	10	Υ	Υ
Brennan Canada (*19)	NR@	NR@ 34	NR@ 31		
Keion Brooks Jr. ('19)	36	29	14		Υ
Lance Ware ('20) Dontaie Allen ('19)	40 NR	32 68	35 98		
Isaiah Jackson ('20)	30	27	32		Υ
Terrence Clarke ('20) Cam'Ron Fletcher ('20)	8 58	5 42	4 46	Ť	r
BJ Boston ('20)	6 8	4 5	16 4	Y Y	Y Y
Devin Askew ('20)	25	26	27		Υ
PLAYER (YEAR)	ESPN	RIVALS	247	MCD	JB

\* Scout.com ranking |  $^{\sim}$  final ranking in the 2017 class before early enrollment |  $^{\wedge}$  reclassified after final rankings were released @ originally joined team as walk-on



doesn't include endorsement deals and overseas contracts. Of his UK players in the NBA, they've earned just shy of \$1.9 billion in guaranteed contracts.

There's more: Of UK's 21 lottery picks in the Calipari era, 14 have earned second contracts in the NBA with seven of them cashing in on max contracts. Of the seven who haven't earned contracts, all have been drafted in the last three years and are still on their rookie deal. Over the last 10 years, there have been 22 lottery picks who earned max contracts in the NBA. Seven of them attended Kentucky.

#### **Double-Digit Win Streaks**

John Calipari's teams have posted 19 streaks of 10 or more wins at Kentucky, Memphis and UMass, including seven at UK. They have won 15 or more straight games nine times, 20 or more six times, 25 or more five times, and 30 or more one time. Of course, the most famous streak was the 38-0 start during the 2014-15 season.

1. 38 Kentucky, 2014-15	6. 24 Kentucky, 2011-12	T10. 14 UMass, 1991-92	T16. 10 Kentucky, 2018-19
2. 27 Memphis, 2008-09	7. 19 Kentucky, 2009-10	T12. 12 Memphis, 2007-08	T16. 10 Kentucky, 2010-11
T3. 26 Memphis, 2007-08	8. 16 UMass, 1994-95	T12. 12 Memphis, 2002-03	T16. 10 Memphis, 2001-02
T3. 26 UMass, 1995-96	9. 15 Memphis, 2005-06	T12. 12 UMass, 1992-93	T16. 10 UMass, 1993-94
5. 25 Memphis, 2006-07	T10. 14 Kentucky, 2016-17	15. 11 Memphis, 2003-04	

#### Calipari Knows Defense

Defense has always been a staple of John Calipari-coached teams. Dating back to complete NCAA records beginning in 2001-02, Calipari's teams have been among national leaders in several critical defensive categories.

Year	FG% Def.	3PT FG% Def.	Rebound Margin	Scoring Margin	Blocks
2001-02 (UM)	13th (39.5)	N/A (29.3)	11th (+6.6)	15th (+11.2)	54th (4.4)
2002-03 (UM)	28th (40.6)	N/A (29.3)	44th (+4.1)	32nd (+8.0)	26th (5.1)
2003-04 (UM)	34th (40.5)	N/A (35.8)	58th (+3.4)	48th (+7.1)	20th (5.0)
2004-05 (UM)	4th (38.4)	N/A (32.7)	75th (+2.9)	62nd (+5.9)	13th (5.4)
2005-06 (UM)	2nd (38.0)	N/A (30.3)	9th (+6.7)	5th (+14.6)	8th (6.4)
2006-07 (UM)	12th (39.0)	N/A (31.3)	28th (+5.3)	5th (+5.8)	12th (5.9)
2007-08 (UM)	12th (39.1)	N/A (30.2)	16th (+6.2)	2nd (+18.0)	8th (6.1)
2008-09 (UM)	1st (37.1)	10th (30.0)	19th (+6.1)	2nd (+16.3)	7th (6.0)
2009-10 (UK)	3rd (37.8)	47th (31.3)	4th (+8.1)	6th (+14.3)	4th (7.2)
2010-11 (UK)	15th (39.4)	59th (32.4)	60th (+3.6)	13th (+11.4)	3rd (6.3)
2011-12 (UK)	1st (37.4)	67th (31.8)	12th (+6.8)	1st (+16.8)	1st (8.6)
2012-13 (UK)	30th (39.2)	104th (32.4)	48th (+4.3)	48th (+8.2)	3rd (6.6)
2013-14 (UK)	59th (41.1)	67th (32.2)	2nd (+9.4)	43rd (+8.2)	13th (5.9)
2014-15 (UK)	1st (35.4)	3rd (27.1)	15th (+6.8)	1st (+20.1)	2nd (6.9)
2015-16 (UK)	24th (39.7)	75th (32.6)	39th (+5.2)	17th (+11.4)	6th (5.8)
2016-17 (UK)	98th (42.4)	12th (30.6)	39th (+4.7)	9th (+13.4)	15th (5.3)
2017-18 (UK)	14th (40.4)	4th (30.1)	40th (+5.1)	68th (+6.5)	31st (4.8)
2018-19 (UK)	19th (40.0)	189th (34.3)	4th (+9.4)	21st (+11.1)	21st (4.8)
2019-20 (UK)	20th (39.4)	58th (30.7)	58th (+4.2)	40th (+8.3)	17th (4.9)

#### Calipari Perfect vs. Former Assistants

John Calipari has made it known that he doesn't enjoy coaching against friends. That hasn't stopped him from winning anyway. Calipari is 17-0 all-time when coaching against former assistants.

Orlando Antigua - 1-0
Tony Barbee - 8-0
Bruiser Flint - 2-0
Derek Kellogg - 1-0
Chuck Martin - 2-0
Josh Pastner - 1-0
Steve Roccaforte - 2-0

#LaFamilia NBA Awards							
NBA Player of the Year Derrick Rose	2011	All-NBA Rookie Team Shai Gilgeous-Alexander (2nd)	2019	Marcus Camby (2nd) Marcus Camby (2nd)	2006 2005	Derrick Rose Derrick Rose	2011 2010
AIDA Deelde efabe Veen		Jamal Murray (2nd)	2017	* * *		All Stan Carra MOVD	
NBA Rookie of the Year		Karl-Anthony Towns (1st)	2016	NBA All-Star Team		All-Star Game MVP	
Karl-Anthony Towns	2016	Devin Booker (1st)	2016	Bam Adebayo	2020	Anthony Davis	2017
Tyreke Evans	2010	Willie Cauley-Stein (2nd)	2016	Devin Booker	2020		
Derrick Rose	2009	Nerlens Noel (1st)	2015	Anthony Davis	2020	Rising Stars Challenge MVP	2047
		Anthony Davis (1st)	2013	Anthony Davis	2019	Jamal Murray	2017
NBA Defensive Player of the Year		Michael Kidd-Gilchrist (2nd)	2013	Karl-Anthony Towns	2019	John Wall	2011
Marcus Camby	2007	Brandon Knight (1st)	2012	DeMarcus Cousins	2018	Tyreke Evans	2010
		DeMarcus Cousins (1st)	2011	Anthony Davis	2018		
NBA Cares Community Assist Awar		John Wall (1st)	2011	Karl-Anthony Towns	2018	Slam Dunk Contest Winner	
DeMarcus Cousins	2017	Eric Bledsoe (2nd)	2011	John Wall	2018	Hamidou Diallo	2019
John Wall	2016	Tyreke Evans (1st)	2010	DeMarcus Cousins	2017	John Wall	2014
		Derrick Rose (1st)	2010	Anthony Davis	2017		
All-NBA Team		Marcus Camby (1st)	1997	John Wall	2017	3-Point Contest Winner	
Anthony Davis (1st)	2018			DeMarcus Cousins	2016	Devin Booker	2018
Karl-Anthony Towns (3rd)	2018	All-NBA Defensive Team		Anthony Davis	2016		
Anthony Davis (1st)	2017	Eric Bledsoe (1st)	2019	John Wall	2016	Skills Challenge Winner	
John Wall (3rd)	2017	Anthony Davis (1st)	2018	DeMarcus Cousins	2015	Bam Adebayo	2020
DeMarcus Cousins (2nd)	2016	Anthony Davis (2nd)	2017	Anthony Davis	2015	Karl-Antony Towns	2016
Anthony Davis (1st)	2015	Anthony Davis (2nd)	2015	John Wall	2015		
DeMarcus Cousins (2nd)	2015	John Wall (2nd)	2015	Anthony Davis	2014		
Derrick Rose (1st)	2012	Marcus Camby (1st)	2008	John Wall	2014		
Derrick Rose (1st)	2011	Marcus Camby (1st)	2007	Derrick Rose	2012		



A "players-first" coach with a penchant for helping people reach their dreams, John Calipari, a Naismith Memorial Basketball Hall of Famer, has guided six teams to the Final Four, led one to a national championship and helped 49 players earn selection in the NBA Draft during his 28-year college coaching career.

Calipari guided Kentucky to its eighth national championship and his first national title in 2012. In becoming only the second coach in NCAA history to lead three different schools to the Final Four, he has racked up nearly 800 on-court victories, 20 NCAA Tournament on-court appearances, six Final Fours and numerous national coach of the year honors.

From UMass to Memphis and now Kentucky, Calipari's career has been successful throughout, but his most recent run in Lexington has been the best stretch of his career. During Calipari's first 11 seasons at UK, he's led all coaches in NCAA Tournament wins (31), Final Fours (four), Elite Eights (seven) and Sweet 16s (eight). He's in the top three in total wins (330) in that time span.

In 2015, Coach Cal led college basketball's first ever 38-0 team, and became one of just three coaches to make four Final Fours in a five-year span. At the end of the season, Calipari became the 96th coach to join the Naismith Memorial Basketball Hall of Fame.

While building a program out of obscurity at Massachusetts, laying the foundation at Memphis and restoring luster at the sport's greatest program at Kentucky, he totaled the second-most wins in NCAA history in the first 20 years of a college coaching career.

Quite honestly, though, Calipari's on-court success overshadows a much more significant picture. In his goal to lead a players-first program, he has helped more than 50 young men realize their dreams and reach the NBA level with 49 players earning NBA Draft selections, including a record five first-round draft picks in 2010. Two years later, six Wildcats heard their names called at the 2012 draft, the most in the two-round draft era. UK, with Calipari's help, would tie those six picks again in 2015, including a record-tying four lottery selections. His four No. 1 overall picks are more than any other coach, and he's had 38 players drafted during his first 10 years at Kentucky, including 29 first-round picks.

Calipari's players have entered the league NBA-ready. His players have garnered 23 All-Star selections, with Anthony Davis winning the game's MVP honor in 2017. Derrick Rose was named NBA MVP in 2011. Five of his players have been tabbed All-NBA, three have been named NBA Rookie of the Year, and 12 players from Calipari's first nine teams at Kentucky have made the NBA All-Rookie teams.

Much like he did at UMass, where his players graduated at nearly 80%, Calipari has stressed academics. Fifteen of his last 18 seniors at Memphis earned their bachelor's degrees, and all 18 players at UK who were eligible to graduate by the end of their senior years walked away with a diploma in hand, including four players who earned their degree in just three years. Calipari's teams routinely have posted a combined team grade-point average of 3.0 or better.

Calipari has raised millions of dollars to help the lives of those in need in the Commonwealth and beyond. He has had a particular passion to assist those impacted by natural disasters. For instance, in 2010, he used a telethon to raise more than \$1 million for victims of the devastating earthquake in Haiti. He followed that up with telethons in 2012, raising \$1 million for victims of Superstorm Sandy, and in 2017, for victims of Hurricane Harvey.

Calipari launched his foundation in 2012, and since then the foundation has worked with several key partners and donated more than \$1.5 million, a figure that does not include matching funds that have been contributed from individuals and corporations. In 2013, Calipari initiated hosting an annual alumni weekend around his basketball fantasy experience with the intent to raise money for charity. After generating \$350,000 for selected organizations and charities during the inaugural game, the weekend has generated millions of dollars for charity since its inception.

In 2017, Coach Cal was named the head coach of the 2017 USA Basketball Men's U19 World Cup Team, which finished third at the 2017 FIBA U19 World Cup in Cairo.

Author of five books, including the New York Times Best Seller "Players First: Coaching from the Inside Out," Calipari is a master of communication and maximizing talent. He lives by the motto that "it's never a matter of how far you have fallen, but instead it's about how high you bounce back."



#### **BIOGRAPHICAL INFORMATION**

Date of Birth: Feb. 10, 1959 | Wife: Ellen

Children: Erin, Megan, Brad

#### Education

Clarion State (1982)

#### **Head Coaching Experience**

University of Massachusetts (1989-96) New Jersey Nets (NBA) (1997-99) University of Memphis (2001-09) University of Kentucky (2010-present)

#### **COACHING AWARDS**

- NABC District 20 Coach of the Year
- USBWA District IV Coach of the Year
- 2020 SEC Coach of the Year (Coaches)
- 2019 The Sporting News Coach of the Decade
- 2018 Naismith Hall of Fame 'Service Above Self' Honoree
- 2018 NABC Metropolitan Award
- 2015 Naismith Memorial Basketball Hall of Fame Inductee
- 2015 AP National Coach of the Year
- 2015 Naismith National Coach of the Year
- 2015 NABC National Coach of the Year
- 2015 The Sporting News National Coach of the Year
- 2015 Adolph Rupp National Coach of the Year
- 2015 SEC Coach of the Year (AP/Coaches)
- 2015 USBWA District IV Coach of the Year
- 2012 Nell & John Wooden Coach of the Year Leadership Award
- 2012 Naismith National Coach of the Year Finalist
- 2012 SEC Coach of the Year (AP/Coaches)
- 2010 Adolph Rupp National Coach of the Year
- 2010 Naismith National Coach of the Year Finalist
- 2010 SEC Coach of the Year (AP)
- 2010 Sporting News SEC Coach of the Year
- 2010 Yahoo! Sports SEC Coach of the Year
- 2010 USBWA District IV Coach of the Year
- 2009 NABC National Co-Coach of the Year
- 2009 Sports Illustrated National Coach of the Year
- 2009 Phelan National Coach of the Year
- 2009 Iba National Coach of the Year Finalist
- 2009 C-USA Coach of the Year
- 2008 Naismith National Coach of the Year
- 2008 C-USA Coach of the Year
- 2008 Iba National Coach of the Year Finalist
- 2008 Phelan National Coach of the Year Finalist
- 2007 Phelan National Coach of the Year Finalist
- 2007 USBWA District IV Coach of the Year
- 2007 Basketball Times South Region Coach of the Year
- 2006 C-USA Coach of the Year
- 2004 NABC District 7 Coach of the Year
- 1996 Naismith National Coach of the Year
- 1996 NABC National Coach of the Year
- 1996 The Sporting News National Coach of the Year
- 1996 Atlantic 10 Coach of the Year
- 1995 Naismith National Coach of the Year Finalist
- 1994 Naismith National Coach of the Year Finalist
- 1994 Atlantic 10 Coach of the Year
- 1993 USBWA District I Coach of the Year
- 1993 Atlantic 10 Coach of the Year
- 1992 Eastern Basketball Coach of the Year



## NCAA DIVISION I ACTIVE WINNINGEST COACHES

(On-court by percentage - min. 10 yrs. at Division I level)

NO.	COACH/TEAM	YRS.	PCT.
1.	Mark Few/Gonzaga	21	.828
2.	John Calipari/Kentucky	28	.781
3.	Roy Williams/UNC	32	.778
4.	Mike Krzyzewski/Duke	45	.768
	Bill Self/Kansas	27	.768

\*numbers at the conclusion of the 2019-20 season

#### **SINCE 2005-06 ...**

Since the 2005-06 season, John Calipari's on-court record ranks him as the winningest coach. Totals through 2019-20 season.

	СОАСН	RECORD
1.	John Calipari	467-91
2.	Bill Self	454-93
3.	Mark Few	440-87
4.	Mike Krzyzewski	436-104
5.	Roy Williams	415-136

# MISCELLANEOUS ON-COURT RECORDS

Overall On-Court Record:	775-217 (.781)
March/April Record:	164-48 (.774)
NCAA Record:	56-19 (.747)
Record in Conference Games:	359-107 (.770)
<b>Record in Conference Tournament:</b>	57-12 (.826)

- Calipari owns the NCAA's most single-season wins with 38, tying his own record (Memphis in '08 and UK in '12) in 2015 with 38 wins. He owns the most single-season wins at UMass. Memphis and UK
- Calipari is the winningest coach in NCAA Division I history for a five-year span with 173 victories (2008-12)
- Calipari is the first coach in NCAA Division I history to record five straight on-court 30-win seasons. Memphis hit the 30-win plateau from 2006-09
- Calipari is one of only two coaches (Rick Pitino) to lead three different schools to a Final Four
- Calipari is one of only three coaches (John Wooden, Mike Kzryzewski) to go to four Final Fours in five seasons
- Calipari has advanced to the Sweet 16 in 12 of the last 14
   NCAA Tournaments and the Elite Eight in 10 of the last 14
- Calipari started with a 54-0 record in Rupp Arena as head coach of the Wildcats
- Calipari has helped 38 players earn selection in the NBA
   Draft (29 first-round picks) over the last 10 seasons
- Calipari has more wins (327) in a 10-year period (2006-15) than any other coach in college basketball history
- Calipari is the fourth-fastest NCAA Division I men's basketball coach to reach 300 victories at a single school
- Calipari's 31 combined regular season and tournament league titles trail only Mark Few (35) of Gonzaga for the most among active coaches
- Calipari became the fourth-fastest coach to 700 on-court wins, behind Adolph Rupp, Jerry Tarkanian and Roy Williams
- Calipari has the second-most wins in school history, behind only Adolph Rupp
- Calipari's 31 NCAA Tournament wins are the most in school history. Rupp had 30

## **CAL IN CONFERENCE**

	CONFERENCE	Tournament	Conference
SEC COACHES	CHAMPIONSHIPS	Championships	Coach of the Year
Nate Oats, Alabama	2	3	2
Eric Musselman, Arkansas	3	1	1
Bruce Pearl, Auburn	8	3	7
Michael White, Florida	3	0	3
Tom Crean, Georgia	3	0	3
John Calipari, Kentucky	16	15	10
Will Wade, LSU	1	0	1
Cuonzo Martin, Missouri	1	0	1
Kermit Davis, Ole Miss	7	4	4
Ben Howland, Mississippi State	7	4	3
Frank Martin, South Carolina	0	0	1
Rick Barnes, Tennessee	4	1	6
Buzz Williams, Texas A&M	1	0	0
Jerry Stackhouse, Vanderbilt	0	0	0
TOTALS	56	31	42

#### **CALIPARI VS. ALL OPPONENTS**

Abilene Christian1-0
Alabama17-4
Albany1-0
Arizona1-1
Arizona State2-1
Arkansas13-6
Arkansas-Little Rock3-0
Arkansas-Pine Bluff1-0
Arkansas State4-0
Auburn12-4
Austin Peay6-1
Baylor1-2
Belmont2-0
Boise State1-0
Boston7-1
Boston College2-0
Bradley1-0
Bucknell 1-0
Buffalo3-0
BYU1-0
Cal State Northridge 1-0
Canisius1-0
Central Conn. St2-0
Charlotte2-3
Chattanooga2-0
Christian Brothers2-0
Cincinnati6-7
Cleveland State4-0
Coastal Carolina1-0
Colorado1-1
Colorado State0-1
Columbia1-0
Connecticut2-5
Coppin State 1-0
Cornell1-0
Dartmouth1-0
Davidson1-0
Dayton 1-0
DePaul4-2
Detroit 1-0
Drexel2-0
Duke1-3
Duquesne12-4
East Carolina7-0
East Tennessee State4-0
Eastern Kentucky4-0
Eastern Michigan2-0
Evansville0-1
Fairfield1-0
Fairleigh Dickinson1-0
Florida19-8
Florida State1-1
Florida Tech0-1
Fordham5-0

Fort Wayne ......

Furman1-0
George Mason1-0
George Washington8-9
Georgetown2-1
Georgia19-2
Georgia Tech2-1
Gonzaga4-0
Grand Canyon1-0
Hampton1-0
Hartford2-0
Harvard2-0
Hofstra1-0
Holy Cross4-1
Houston17-3
Howard1-0
Illinois1-1
Illinois State1-0
Indiana3-2
lowa0-1
Iowa State2-0
Jackson State2-0
Kansas4-6
Kansas State2-1
Keene State1-0
Kentucky2-4
La Salle3-0
Lafayette (Pa.)1-0
Lamar5-0
LIU-Brooklyn1-0
Lipscomb1-0
Long Beach State1-0
Louisiana Tech1-1
Louisville17-7
Loyola1-0
Lowell2-1
LSU12-3
Manhattan2-0
Marist2-0
Marquette3-1
Marshall6-0
Maryland5-3
Massachusetts1-0
Memphis1-0
Miami (Fla.)0-1
Miami (Ohio)2-0
Michigan1-0
Michigan State3-1
Middle Tennessee3-0
Milwaukee1-0
Mississippi State15-0
Mississippi State13-0
Missouri10-3
Monmouth2-0
Montana State1-0
Morehead State2-0
ivioreneau state2-0

Mount St. Mary's	.1-0
Murray State	
Nevada	. 1-0
New Hampshire	.5-0
New Mexico	.1-0
New Orleans	.1-0
NJIT	. 1-0
North Carolina	.7-3
North Carolina State	
North Dakota	
North Texas	
Northeastern	
Northern Kentucky	
Northwestern State	
Notre Dame	
Oakland	. 1-0
Ohio State	
Oklahoma	. 5-1
Oklahoma State	
Old Dominion	
Ole Miss	
Oral Roberts	
Oregon State	
Pennsylvania	.3-0
Penn State	. 4-4
Pepperdine	.1-0
Pittsburgh	. 2-1
Portland	.3-0
Princeton	
Providence	.3-1
Purdue	. 2-1
Radford	
Rhode Island	
Rice	
Richmond	. 1-0
Rider	
Robert Morris	. 1-1
Rutgers	11-4
Saint Louis	.4-3
Sam Houston State	.1-0
Samford	
Santa Clara	. 1-0
Savannah State	.1-0
Seton Hall	
Siena	.4-0
SMU	.7-0
South Carolina	14-4
Southern Cal	.2-0
South Connecticut	.1-0
Southeastern Louisiana	.3-0
Southern Illinois	
Southern Miss	15-4
Southwest Texas St	.1-0
St. Bonaventure	17-1
St. John's	. 1-0

St. Joseph's15-5
St. Mary's1-0
St. Peter's1-0
Stanford3-2
Stephen F. Austin1-0
Stony Brook1-0
Syracuse3-2
TCU7-1
Temple13-11
Tennessee17-12
Tennessee State1-0
Tennessee Tech1-0
Texas 2-2
Texas A&M10-3
Texas Tech1-0
Towson State1-0
Troy1-0
Tulane 16-0
Tulsa11-1
UAB15-3
UCF5-0
UCLA4-4
UIC1-0
UNC Asheville2-0
UNC Greensboro2-0
UNC Wilmington1-0
USF10-1
Utah2-2
Utah Valley2-0
UTEP5-0
UT Arlington3-0
UT Martin5-0
Valparaiso1-0
Vanderbilt19-4
Vermont3-0
Villanova2-0
Virginia0-1 Virginia Tech3-0
VMI1-0
Wake Forest2-1
Washington 1-0
West Virginia13-7
Western Kentucky2-0
Wichita State2-0
Winthrop3-0
Wisconsin1-1
Wofford2-0
Wright State1-0
Xavier2-2
Yale1-0



# AL GAME RECORDS CAL ERA

	INDIVI	DU
MOST		
Pts.	Player vs. Opponent	Date
47	Malik Monk vs. North Carolina	12/17/16
39	De'Aaron Fox vs. UCLA	3/24/17
37	Malik Monk vs. GEORGIA	1/31/17
35	Jamal Murray vs. FLORIDA	2/6/16
35	Terrence Jones vs. AUBURN	1/11/11
34	Kevin Knox at West Virginia	1/27/17
34	Malik Monk at Ole Miss	12/29/16
33	Malik Monk vs. FLORIDA	2/25/17
33	Jamal Murray at Vanderbilt	2/27/16
33	Jamal Murray vs. Ohio State	12/19/15
32	Doron Lamb vs. WINTHROP	12/22/10
30	Immanuel Quickley at Texas A&M	2/25/20
30	Shai Gilgeous-Alexander vs. VANDERBILT	1/30/18
30	Tyler Ulis vs. Texas A&M	3/13/16
30	Brandon Knight vs. West Virginia	3/19/11
Postsea SEC Tou NCAA T Rupp A On the Neutral SEC Roa Ranked Freshm Sophon Junior: Senior: Opener SEC Op	Malik Monk vs. GEORGIA, 1/31/17 son: 39, De'Aaron Fox vs. UCLA, 3/24/17 riney: 30, Tyler Ulis vs. Texas A&M, 3/13/16 ourney: 39, De'Aaron Fox vs. UCLA, 3/24/17 rena: 37, Malik Monk vs. GEORGIA, 1/31/17 Road: 34, Kevin Knox at West Virginia, 1/27/1: 47, Malik Monk vs. North Carolina, 12/17/1id: 34, Malik Monk vs. North Carolina, 12/17/1or. 34, Malik Monk vs. North Carolina, 12/17/10-37, Malik Monk vs. North Carolina, 12/17/10-37, Malik Monk vs. North Carolina, 12/17, nore: 30, Immanuel Quickley at Texas A&M, 27, Nick Richards vs. MISSISSIPPI STATE, 2/4/25, Alex Poythress at Alabama, 1/19/16: 26, Tyrese Maxey vs. Michigan State, 11/5/1e me cases, the most recent occurrence is listed me cases, the most recent occurrence is listed	6 /17/16 /16 /25/20 20

MOST POINTS IN	AN SEC GAME
----------------	-------------

Pts.	Player vs. Opponent	Date
37	Malik Monk vs. GEORGIA	1/31/17
35	Jamal Murray vs. FLORIDA	2/6/16
35	Terrence Jones vs. AUBURN	1/11/11
34	Malik Monk at Ole Miss	12/29/16
33	Malik Monk vs. FLORIDA	2/25/17
33	Jamal Murray at Vanderbilt	2/27/16
30	Immanuel Quickley at Texas A&M	2/25/20
30	Shai Gilgeous-Alexander vs. VANDERBILT	1/30/18
29	Tyler Herro vs. ARKANSAS	2/26/19
28	Jamal Murray vs. TENNESSEE	2/18/16
28	Anthony Davis vs. VANDERBILT	2/25/12

#### MOST POINTS IN A HALF

Pts.	Player vs. Opponent	Date
30	Malik Monk <sup>2</sup> vs. FLORIDA	2/25/17
27	Malik Monk <sup>1</sup> vs. North Carolina	12/17/16
27	Jamal Murray <sup>2</sup> vs. Ohio State	12/19/15
25	Nick Richards <sup>2</sup> vs. MISSISSIPPI STATE	2/4/20
24	De'Aaron Fox <sup>2</sup> vs. UCLA	3/24/17
24	Malik Monk <sup>1</sup> at Ole Miss	12/29/16
23	Malik Monk <sup>2</sup> vs. GEORGIA	1/31/17
23	Julius Randle <sup>2</sup> vs. Michigan State	11/12/13
22	Immanuel Quickley <sup>2</sup> vs. FLORIDA	2/22/20
22	Terrence Jones <sup>2</sup> vs. AUBURN	1/11/11
22	Eric Bledsoe <sup>2</sup> vs. MOREHEAD STATE 1 / First Half; 2 / Second Half	11/13/09

#### MOST POINTS OFF THE BENCH Player vs. Opponent

35	Terrence Jones vs. AUBURN	1/11/11
32	Doron Lamb vs. WINTHROP	12/22/10
28	PJ Washington vs. Auburn	3/31/19
27	Malik Monk vs. VANDERBILT	2/28/17
26	Tyrese Maxey vs. Michigan State	11/5/19
26	Kyle Wiltjer at Ole Miss	1/29/13
24	Shai Gilgeous-Alexander vs. LOUISVILLE	12/29/17
24	Kyle Wiltjer vs. LOYOLA	12/22/11
24	Doron Lamb at North Carolina	12/4/10
23	Immanuel Quickley vs. MISSOURI	1/4/20
23	Wenyen Gabriel vs. Alabama	3/10/18
23	Kyle Wiltjer vs. LIPSCOMB	12/15/12
MOST 3-POINTERS MADE		

Player vs. Opponent

8	Immanuel Quickley at Texas A&M	2/25/20
8	Malik Monk vs. North Carolina	12/17/16
8	Jamal Murray vs. FLORIDA	2/6/16
8	Eric Bledsoe vs. ETSU	3/18/10
MOST ERFE THROWS		

FIS	Player vs. Opponent	Date
14	Immanuel Quickley vs. MISSISSIPPI STATE	2/4/20
14	Tyler Ulis at Arkansas	1/21/16
13	Nick Richards vs. MISSISSIPPI STATE	2/4/20
13	Keldon Johnson vs. TENNESSEE STATE	11/23/18
13	De'Aaron Fox vs. UCLA	3/24/17
13	Julius Randle at Ole Miss	2/18/14
13	Julius Randle vs. BELMONT	12/21/13

Rebs	Player vs. Opponent	Date
19	Nick Richards vs. SOUTHERN ILLINOIS	11/9/18
19	Michael Kidd-Gilchrist vs. LOUISVILLE	12/31/11
18	PJ Washington vs. VMI	11/18/18
18	Bam Adebayo vs. Northern Kentucky	3/17/17
18	Anthony Davis vs. CHATTANOOGA	12/17/11
18	DeMarcus Cousins vs. LOUISVILLE	1/2/10
18	Patrick Patterson vs. RIDER	11/21/09
18	DeMarcus Cousins vs. SAM HOUSTON STATE	11/19/09
17	Keldon Johnson vs. AUBURN	2/23/19
17	Terrence Jones vs. Notre Dame	12/8/10
17	Terrence Jones at Washington	11/23/10
16	Wenyen Gabriel vs. AUBURN	1/14/17
16	Julius Randle vs. LSU	3/14/14
16	Julius Randle vs. UNC ASHEVILLE	11/8/13
16	Nerlens Noel vs. BAYLOR	12/1/12
16	Anthony Davis vs. Kansas	4/2/12
16	Anthony Davis vs. LITTLE ROCK	1/3/12

SEC Tourney: 16, Julius Randle vs. LSU, 3/14/14 NCAA Tourney: 18, Bam Adebayo, vs. NKU, 3/17/17 Rupp Arena: 19, Nick Richards vs. SOUTHERN ILLINOIS, 11/9/18 On the Road: 17, Terrence Jones at Washington, 11/23/10 SEC Road: 15, Bam Adebayo at Missouri, 2/21/17 Ranked Opp.: 19, Michael Kidd-Gilchrist vs. LOUISVILLE, 12/31/11 Freshman: 19, Michael Kidd-Gilchrist vs. LOUISVILLE, 12/31/11 Sophomore: 19, Nick Richards vs. SOUTHERN ILLINOIS, 11/9/18 Junior: 18, Patrick Patterson vs. RIDER, 11/21/09 Senior: 14, Josh Harrellson at Arkansas, 2/23/11 Opener: 16, Julius Randle vs. UNC ASHEVILLE, 11/8/13 SEC Opener: 12, Nick Richards vs. MISSOURI, 1/4/20

\*\*In some cases, the most recent occurrence is listed

SEC: 17, Keldon Johnson vs. AUBURN, 2/23/19 Postseason: 18, Bam Adebayo vs. NKU, 3/17/17

#### MOST OFFENSIVE REBOUNDS

Rebs	Player vs. Opponent	Date
9	Nick Richards vs. SOUTHERN ILLINOIS	11/9/18
9	Willie Cauley-Stein vs. ARKANSAS	2/27/14
9	DeMarcus Cousins vs. OLE MISS	2/2/10
9	Patrick Patterson vs. RIDER	11/21/09
8	Bam Adebayo vs. UT MARTIN	11/25/16
8	Dakari Johnson vs. GRAND CANYON	11/14/14
8	DeMarcus Cousins vs. VANDERBILT	1/30/10
8	Patrick Patterson at Indiana	12/12/09
8	DeMarcus Cousins vs. SAM HOUSTON STATE	11/19/09

#### MOST DEFENSIVE REPOLINDS

MICOT DELENSIVE REDUCINDS		
Rebs	Player vs. Opponent	Date
15	Terrence Jones vs. Notre Dame	12/8/10
14	Keldon Johnson vs. AUBURN	2/23/19
14	DeMarcus Cousins vs. LOUISVILLE	1/2/10
13	Anthony Davis vs. LSU	3/9/12
13	Michael Kidd-Gilchrist vs. LOUISVILLE	12/31/11
13	Anthony Davis vs. CHATTANOOGA	12/17/11
13	Terrence Jones vs. Washington	11/23/10
12	Immanuel Quickley vs. AUBURN	2/29/20
12	Jarred Vanderbilt vs. MISSOURI	2/24/18
12	Bam Adebayo vs. Northern Kentucky	3/17/17
12	Karl-Anthony Towns vs. GEORGIA	2/3/15
12	Julius Randle vs. Kansas State	3/21/14
12	Anthony Davis vs. Kansas	4/2/12
12	Anthony Davis vs. Louisville	3/31/12
12	Anthony Davis vs. LITTLE ROCK	1/3/12

#### MOST ASSISTS

Assts.	Player vs. Opponent	Date
16	John Wall vs. HARTFORD	12/29/09
14	Tyler Ulis vs. LSU	3/5/16
14	John Wall vs. UNC Asheville	11/30/09
12	Ashton Hagans vs. UAB	11/29/19
12	Ashton Hagans vs. Tennessee	3/16/19
12	De'Aaron Fox vs. STEPHEN F. AUSTIN	11/11/16
12	Tyler Ulis at South Carolina	2/13/16
11	Ashton Hagans vs. FAIRLEIGH DICKINSON	12/7/19
11	Isaiah Briscoe at Ole Miss	12/29/16
11	De'Aaron Fox vs. CLEVELAND STATE	11/23/16
11	Tyler Ulis at Florida	3/1/16
11	Tyler Ulis at Texas A&M	2/20/16
11	Tyler Ulis vs. FLORIDA	2/6/16
11	John Wall vs. East Tennessee State	3/18/10
11	John Wall vs. RIDER	11/21/09

SEC: 14, Tyler Ulis vs. LSU, 3/5/16 Postseason: 12, Ashton Hagans vs. Tennessee, 3/16/19 SEC Tourney: 12, Ashton Hagans vs. Tennessee, 3/16/19 NCAA Tourney: 12, John Wall vs. ETSU, 3/18/10 Rupp Arena: 16, John Wall vs. HARTFORD, 12/29/09 On the Road: 12, Tyler Ulis, at South Carolina, 2/13/16 SEC Road: 12, Tyler Ulis, at South Carolina, 2/13/16 Ranked Opp.: 12, Ashton Hagans vs. Tennessee, 3/16/19 Freshman: 16, John Wall vs. HARTFORD, 12/29/09 Sophomore: 14, Tyler Ulis vs. LSU, 3/5/16 Junior: 9, DeAndre Liggins vs. WINTHROP, 12/22/10

Senior: 10, Julius Mays vs. LAFAYETTE, 11/16/12 Opener: 12, De'Aaron Fox vs. SFA, 11/11/16 SEC Opener: 11, Isaiah Briscoe at Ole Miss, 12/29/16

иosт	POINTS/	'REBOUN	DS/	ASSISTS

P/R/A	Player vs. Opponent	Date
49 (47/0/2)	Malik Monk vs. UNC	12/17/16
47 (27/17/3)	Terrence Jones vs. Notre Dame	12/8/10
46 (29/13/4)	PJ Washington vs. Seton Hall	12/8/18
46 (39/3/4)	De'Aaron Fox vs. UCLA	3/24/17
45 (29/13/3)	Terrence Jones vs. Oklahoma	11/22/10
45 (27/18/0)	DeMarcus Cousins vs. SAM HOUSTON STAT	E 11/19/09
44 (24/19/1)	Michael Kidd-Gilchrist vs. LOUISVILLE	12/31/11
43 (33/9/2)	Jamal Murray at Vanderbilt	2/27/16
43 (35/8/0)	Terrence Jones vs. AUBURN	1/11/11
42 (33/4/5)	Malik Monk vs. FLORIDA	2/25/17
42 (23/11/8)	Isaiah Briscoe vs. GEORGIA	1/31/17
42 (35/6/1)	Jamal Murray vs. FLORIDA	2/6/16

#### MOST MINUTES WITHOUT A TURNOVER

Mins.	Player vs. Opponent	Date
44	Reid Travis vs. Auburn	3/3/19
44	Darius Miller at Arkansas	2/23/11
41	Aaron Harrison vs. LSU	2/22/14
40	Tyler Ulis vs. Duke	11/17/15
40	Aaron Harrison vs. OLE MISS	1/6/15
40	Alex Poythress vs. MISSOURI	2/23/13
39	Nick Richards at Texas Tech	1/25/20
39	Nerlens Noel vs. TEXAS A&M	1/12/13
39	Ryan Harrow at Louisville	12/29/12
39	Anthony Davis vs. ALABAMA	1/21/12
39	Michael Kidd-Gilchrist vs. LOUISVILLE	12/31/11

#### MOST BLOCKED SHOTS

Blks.	Player vs. Opponent	Date
12	Nerlens Noel at Ole Miss	1/29/13
9	Willie Cauley-Stein vs. BOISE STATE	12/10/13
9	Willie Cauley-Stein vs. Providence	12/1/13
8	Nerlens Noel at Alabama	1/22/13
8	Anthony Davis at South Carolina	2/4/12
8	Anthony Davis vs. ST. JOHN'S	12/1/11
7	Nick Richards vs. LAMAR	11/24/19
7	Karl-Anthony Towns vs. VANDERBILT	1/20/15
7	Willie Cauley-Stein vs. EAST MICHIGAN	11/27/13
7	Willie Cauley-Stein vs. MISSOURI	2/23/13
7	Nerlens Noel at Auburn	1/19/13
7	Nerlens Noel vs. TEXAS A&M	1/12/13
7	Nerlens Noel vs. LIPSCOMB	12/15/12
7	Nerlens Noel vs. PORTLAND	12/8/12
7	Anthony Davis vs. Western Kentucky	3/15/12
7	Anthony Davis at Vanderbilt	2/11/12
7	Anthony Davis vs. TENNESSEE	1/31/12
7	Anthony Davis vs. ARKANSAS	1/17/12
7	Anthony Davis vs. SOUTH CAROLINA	1/7/12
7	Anthony Davis vs. Kansas	11/15/11

SEC: 12. Nerlens Noel at Ole Miss. 1/29/13 Postseason: 7, A. Davis vs. Western Kentucky, 3/15/12 SEC Tourney: 6, Anthony Davis vs. LSU, 3/11/12
NCAA Tourney: 7, A. Davis vs. Western Kentucky, 3/15/12 Rupp Arena: 9, Willie Cauley-Stein vs. BOISE STATE, 12/10/13 On the Road: 12, Nerlens Noel at Ole Miss, 1/29/13 SEC Road: 12, Nerlens Noel at Ole Miss, 1/29/13 Ranked Opp.: 12, Nerlens Noel at Ole Miss, 1/29/13 Freshman: 12, Nerlens Noel at Ole Miss, 1/29/13 Sophomore: 9, Willie Cauley-Stein vs. BOISE STATE, 12/10/13 Junior: 7, Nick Richards vs. LAMAR, 11/24/19 Senior: 6, Josh Harrellson vs. PENN, 1/3/11 Opener: 5, Anthony Davis vs. MARIST, 11/11/11 SEC Opener: 7, Anthony Davis vs. SOUTH CAROLINA, 1/7/12 \*In some cases, the most recent occurrence is listed

#### MOST STEALS

Player vs. Opponent	Date
Ashton Hagans vs. North Carolina	12/22/18
Tyler Ulis vs. OLE MISS	1/2/16
Willie Cauley-Stein vs. GEORGIA	1/25/14
Nerlens Noel vs. BAYLOR	12/1/12
John Wall vs. UConn	12/9/09
John Wall vs. UNC Asheville	11/30/09
Ashton Hagans vs. TEXAS A&M	1/8/19
Tyler Herro vs. MONMOUTH	11/28/18
Tyler Herro vs. NORTH DAKOTA	11/14/18
Shai Gilgeous-Alexander vs. Davidson	3/15/18
Malik Monk vs. UCLA	12/3/16
Aaron Harrison vs. ARKANSAS	2/28/15
Willie Cauley-Stein vs. Texas	12/5/14
DeAndre Liggins vs. TENNESSEE	2/8/11
Darius Miller at Portland	11/19/10
	Ashton Hagans vs. North Carolina Tyler Ulis vs. OLE MISS Willie Cauley-Stein vs. GEORGIA Nerlens Noel vs. BAYLOR John Wall vs. UConn John Wall vs. UCOnn John Wall vs. UNC Asheville Ashton Hagans vs. TEXAS A&M Tyler Herro vs. MONMOUTH Tyler Herro vs. NORTH DAKOTA Shai Gilgeous-Alexander vs. Davidson Malik Monk vs. UCLA Aaron Harrison vs. ARKANSAS Willie Cauley-Stein vs. Texas DeAndre Liggins vs. TENNESSEE

SEC: 6, Tyler Ulis vs. OLE MISS, 1/2/16

Postseason: 5, Shai Gilgeous-Alexander vs. Davidson, 3/15/18 SEC Tourney: 5, John Wall vs. Mississippi State, 3/14/10 NCAA Tourney: 5, Shai Gilgeous-Alexander vs. Davidson, 3/15/18 Rupp Arena: 6, Tyler Ulis vs. OLE MISS, 1/2/16 On the Road: 5, Darius Miller at Portland, 11/19/10

SEC Road: 4, Ashton Hagans at Georgia, 1/7/20 Ranked Opp.: 8, Ashton Hagans vs. North Carolina, 12/22/18

Freshman: 8, Ashton Hagans vs. North Carolina, 12/22/18 Sophomore: 6, Tyler Ulis vs. OLE MISS, 1/2/16

Junior: 5, Willie Cauley-Stein vs. TEXAS, 12/5/14 Senior: 4, Dominique Hawkins vs. Arkansas, 3/12/17 Opener: 4, Knox/Gilgeous-Alexander vs.UTAH VALLEY, 11/10/17

SEC Opener: 6, Tyler Ulis vs. OLE MISS, 1/2/16



Date

# **TEAM GAME RECORDS CAL ERA**

MOST FIELD GOALS			
FGs.	Opponent	Date	
46	MARIST	11/11/11	
44	vs. Arizona State	11/28/16	
44	AUBURN	2/21/15	
42	UIC	11/26/17	
42	LIU BROOKLYN	11/23/12	
41	UT MARTIN	11/25/16	
41	HARTFORD	12/29/09	
40	vs. North Carolina	12/17/16	
40	LAFAYETTE	11/16/12	
38	CLEVELAND STATE	11/23/16	
38	LSU	3/5/16	

#### **FEWEST FIELD GOALS**

vs. Wake Forest

3/20/10

FGs.	Opponent	Date
14	at Tennessee	3/2/19
14	at South Carolina	3/1/14
16	vs. Kansas State	3/22/18
16	ALABAMA	3/4/14
17	GEORGIA	12/31/17
17	LOUISVILLE	12/31/11
17	at Auburn	2/12/14
18	vs. LSU	3/9/12
18	vs. Vanderbilt	3/15/13
18	vs. Florida	3/16/14
18	vs. UConn	4/7/14
18	at Texas A&M	1/10/15
18	at South Carolina	1/24/15

#### **MOST FIELD-GOAL ATTEMPTS**

FGs.	Opponent	Date
84	vs. Arizona State	11/28/16
80	UCLA	12/3/16
77	ARKANSAS	1/23/10
76	ARKANSAS	2/27/14
75	MARIST	11/11/11
74	at Ole Miss	12/29/16
74	vs. North Carolina	12/17/16
74	UT MARTIN	11/25/16

#### **FEWEST FIELD-GOAL ATTEMPTS**

FGs.	Opponent	Date
39	at South Carolina	1/24/15
40	at Robert Morris	3/19/13
41	ALABAMA	1/31/15
41	TENNESSEE	1/31/12
42	ARKANSAS	2/26/19
42	at Missouri	2/19/19
42	vs. Kansas State	3/22/18
42	vs. Alabama	3/10/18
42	FLORIDA	2/15/14
42	vs. Providence	12/1/13
42	vs. LSU	3/9/12
42	vs. Cleveland State	11/24/09

#### **MOST FREE THROWS**

FTs.	Opponent	Date
35	vs. Indiana	3/23/12
33	at South Carolina	3/1/14
32	LOUISVILLE	12/31/11
31	MISSISSIPPI STATE	2/4/20
31	UTAH VALLEY	11/18/19
31	MOREHEAD STATE	11/21/12
31	INDIANA	12/11/10
30	vs. Auburn	3/14/15
30	UNC ASHEVILLE	11/8/13
30	vs. Baylor	3/25/12

#### **FEWEST FREE THROWS**

FTs.	Opponent	Date
3	ETSU	11/17/17
4	vs. UConn	4/2/11
4	VANDERBILT	1/23/16
5	vs. Georgia	3/9/18
6	vs. Michigan	3/30/14
6	at Florida	2/12/13

6	at Alabama	1/22/13
6	vs. Princeton	3/17/11

#### MOST FREE-THROW ATTEMPTS

MOST TREE THROW ATTEMPTS		
FTs.	Opponent	Date
48	UNC ASHEVILLE	11/8/13
46	ILLINOIS STATE	11/30/15
44	vs. Baylor	3/25/12
44	INDIANA	12/11/10
43	at North Carolina	12/14/13
43	LOUISVILLE	12/31/11
42	at South Carolina	3/1/14
41	vs. TENNESSEE STATE	11/23/18
41	vs. LSU	3/14/14
41	MOREHEAD STATE	11/21/12

#### FEWEST FREE-THROW ATTEMPTS

FEWEST	FREE-THROW A	ATTEMPTS
FTs.	Opponent	Date
6	VANDERBILT	1/23/16
10	FLORIDA	2/22/20
10	vs. Georgia	3/9/18
10	vs. Wisconsin	4/4/15
11	at Florida	3/7/20
11	at Texas A&M	2/25/20
11	at Georgia	1/15/19
11	at Louisville	12/29/18
11	at LSU	2/10/15
11	vs. Michigan	3/30/14
11	MISSISSIPPI STATE	2/27/13
11	at Florida	2/12/13
11	at Alabama	1/22/13
11	at Florida	3/4/12
11	GEORGIA	3/1/12
11	FLORIDA	2/7/12
11	vs. Princeton	3/17/11

#### **MOST 3-POINTERS**

3s.	Opponent	Date
15	GEORGIA	3/1/12
15	vs. ETSU	3/18/10
14	HARTFORD	12/29/09
13	TEXAS A&M	1/3/17
13	vs. Alabama	3/11/16
13	ETSU	11/12/10
12	UTAH	12/15/18
12	FLORIDA	2/6/16
12	vs. UCLA	12/20/14
12	CHATTANOOGA	12/17/11
12	vs. North Carolina	3/27/11
12	WINTHROP	12/22/10
12	VANDERBILT	1/30/10

#### **FEWEST 3-POINTERS**

3s.	Opponent	Date
0	vs. Davidson	3/15/18
1	MISSISSIPPI STATE	2/4/20
1	GEORGIA	1/21/20
1	UTAH VALLEY	11/18/19
1	at South Carolina	1/16/18
1	at Vanderbilt	1/10/17
1	Texas	12/5/14
1	LSU	2/22/14
1	vs. LSU	3/9/12
1	Tennessee	1/31/12
1	vs. Alabama	3/12/10

#### MOST 3-POINT ATTEMPTS

3s.	Opponent	Date
33	CHATTANOOGA	12/17/11
33	vs. ETSU	3/18/10
33	ARKANSAS	1/23/10
32	vs. West Virginia	3/27/10
28	vs. Arizona State	11/28/16
28	at Texas A&M	1/10/15
28	ALABAMA	3/4/14
28	vs. Vanderbilt	3/11/12
28	HARTFORD	12/29/09
27	GEORGIA	3/1/12

## FEWEST 3-POINT ATTEMPTS

TEWEST STORY ATTEMENTS		
3s.	Opponent	Date
5	vs. Wisconsin	4/4/15
5	vs. Wisconsin	4/5/14
5	at Tennessee	1/14/12
6	vs. Davidson	3/15/18
6	FLORIDA	3/7/15
6	Vanderbilt	1/20/15
7	FLORIDA	3/10/19
7	at Missouri	1/29/15
7	PROVIDENCE	11/30/14
7	vs. Louisville	3/31/12
7	at Indiana	12/10/11

#### MOST REBOUNDS

Rebs.	Opponent	Date
59	vs. Arizona State	11/28/16
59	ARKANSAS	1/23/10
57	LOUISVILLE	12/31/11
56	ROBERT MORRIS	11/17/13
54	EASTERN KENTUCKY	11/8/19
54	NJIT	11/14/15

#### FEWEST REBOLINDS

FEWEST	KEROONDS	
Rebs.	Opponent	Date
21	ALABAMA	1/31/15
21	at Tennessee	2/16/13
22	vs. Wisconsin	4/4/15
23	UTAH	12/15/18
24	GEORGIA	2/3/15
24	NORTH CAROLINA	12/13/14
24	TENNESSEE	1/18/14
25	vs. Ohio State	12/21/19
25	vs. Baylor	12/6/13
25	at Robert Morris	3/19/13

#### **MOST OFFENSIVE REBOUNDS**

Rebs.	Opponent	Date
26	ARKANSAS	2/27/14
24	<b>GRAND CANYON</b>	11/14/14
24	vs. West Virginia	3/27/10
22	NJIT	11/14/15
22	at Auburn	2/2/14
22	ARKANSAS	1/23/10
21	SOUTH CAROLINA	2/5/19
21	at West Virginia	1/27/18
21	VALPARAISO	12/7/16
21	COLUMBIA	12/10/14
21	at South Carolina	3/1/14
21	BAYLOR	12/1/12
21	at Indiana	12/12/09

#### FEWEST OFFENSIVE REBOUNDS

FEVVESI	SI OFFENSIVE REDUCINDS		
Rebs.	Opponent	Date	
1	vs. Alabama	3/10/18	
3	at South Carolina	1/24/14	
4	at Ole Miss	3/5/19	
5	vs. Michigan State	11/5/19	
5	GEORGIA	2/3/15	
5	ALABAMA	1/31/15	
5	MISSISSIPPI STATE	2/15/11	
5	GEORGIA	1/29/11	

#### MOST DEFENSIVE REBOUNDS

Rebs.	Opponent	Date
42	EASTERN KENTUCKY	11/8/19
39	vs. Arizona State	11/28/16
39	ROBERT MORRIS	11/17/13
39	EASTERN MICHIGAN	1/2/13
38	TROY	11/20/17
38	vs. Hampton	3/19/15
38	EASTERN KENTUCKY	12/7/14
38	vs. Cleveland State	11/24/09
37	at Texas A&M	1/10/15
37	LOUISVILLE	12/31/11
37	ARKANSAS	1/23/10

#### **FEWEST DEFENSIVE REBOUNDS**

Rebs.	Opponent	Date
9	at Tennessee	2/16/13
13	NORTH CAROLINA	12/13/14
15	vs. Baylor	12/6/13
15	at Alabama	1/18/11
16	at Florida	3/7/20
16	TENNESSEE	3/3/20
16	vs. Ohio State	12/21/19
16	UTAH	12/15/18
16	vs. Wisconsin	4/4/15
16	ALABAMA	1/31/15
16	TEXAS A&M	1/12/13
16	at Auburn	1/11/12
16	vs. UConn	11/24/10

#### MOST ASSISTS

Assts.	Opponent	Date		
33	vs. Arizona State	11/28/16		
30	HARTFORD	12/29/09		
28	LIU BROOKLYN	11/23/12		
28	vs. UNC Asheville	11/30/09		
25	CLEVELAND STATE	11/23/16		
25	AUBURN	2/21/15		
25	vs. UCLA	12/20/14		
24	vs. North Carolina	12/22/18		
24	at Ole Miss	12/29/16		
24	UT MARTIN	11/25/16		
24	BOSTON	11/21/14		
24	MARIST	11/11/11		
24	vs. ETSU	3/18/10		

#### **FEWEST ASSISTS**

	Onnonent	Data
ssts.	Opponent	Date
	LSU	2/22/14
	EVANSVILLE	11/12/19
	vs. Kansas State	3/22/18
	at Florida	3/3/18
	VANDERBILT	3/1/11

#### **MOST TURNOVERS**

TOs.	Opponent	Date
24	MOREHEAD STATE	11/13/09
23	SAM HOUSTON STATE	11/19/09
22	ETSU	11/17/17
21	LOUISVILLE	12/31/11
21	vs. Old Dominion	11/20/11
21	NORTH CAROLINA	12/5/09
20	at Texas Tech	1/25/20
20	EASTERN MICHIGAN	11/27/13
20	ALBANY	11/13/15
20	vs. Cleveland State	11/24/09

#### **FEWEST TURNOVERS**

TOs.	Opponent	Date
3	at Georgia	3/3/15
3	at South Carolina	2/4/12
4	ALABAMA	2/23/16
4	COLUMBIA	12/10/14
4	vs. Wisconsin	4/5/14
4	PORTLAND	11/26/11
5	vs. Georgia	3/9/18
5	vs. Georgia	3/12/16
5	at Vanderbilt	2/27/16
5	ALABAMA	1/31/15

#### MOST BLOCKS

Blks.	Opponent	Date
18	ST. JOHN'S	12/1/11
15	vs. Stony Brook	3/17/16
14	at Georgia	3/3/10
13	vs. LAMAR	11/24/19
13	vs. UCLA	12/20/14
13	at Ole Miss	1/29/13
13	ARKANSAS	1/17/12
13	vs. Kansas	11/15/11
13	MARIST	11/11/11



# **EAM GAME RECORDS CAL ERA**

HIGHEST REBOUND MARGIN

FEWEST BLOCKS			
Blks.	Opponent	Date	
0	at Florida	3/7/20	
1	vs. Wofford	3/23/19	
1	vs. Abilene Christian	3/21/19	
1	LSU	2/12/19	
1	SOUTH CAROLINA	2/5/19	
1	at Alabama	1/5/19	
1	vs. Georgia	3/9/18	
1	at Vanderbilt	1/10/17	
1	vs. Alabama	3/11/16	
1	at LSU	1/5/16	
1	WRIGHT STATE	11/20/15	
1	ALABAMA	1/31/15	
1	at Missouri	1/29/15	
1	vs. Wisconsin	4/5/14	
1	at Florida	3/8/14	

.613	MARIST	11/11/2
.603	vs. Wake Forest	3/20/1
.603	HARTFORD	12/29/0

SOUTH CAROLINA

1/11	M
0/10	+3
9/09	+3
	+3
	+2
D-4-	

Date

2/22/20

2/7/12

12/19/09

1/18/14

2/7/15

3/23/12

2/25/15

1/8/19 11/18/19

2/25/20

Margin	Opponent	Date
+31	NJIT	11/14/15
+30	NORTH DAKOTA	11/14/18
+30	GRAND CANYON	11/14/14
+29	EASTERN KENTUCKY	11/8/19
+29	SOUTHERN ILLINOIS	11/9/18
+28	NKU	11/10/13
+27	vs. Abilene Christian	3/21/19
+27	vs. Little Rock	1/3/12
+26	vs. Arizona State	11/28/16

+24 (74-50)	at LSU	1/28/12
+23 (99-76)	at Ole Miss	12/29/16
+22 (70-48)	at Alabama	1/17/15
+22 (75-53)	at Auburn	1/19/13
+20 (69-49)	at Georgia	1/15/19

#### LOWEST FIELD-GOAL %

Pct.	Opponent	Date
.269	at South Carolina	3/1/14
.281	at Texas A&M	1/10/15
.296	BAYLOR	12/1/12
.298	LOUISVILLE	12/31/11
.309	at Auburn	2/12/14
.313	at Missouri	2/3/18
.318	at Tennessee	3/2/19
.315	GEORGIA	12/31/17
.327	ALABAMA	3/4/14
.339	vs. UConn	4/2/11

# **VICTORY MARGIN AT A NEUTRAL** SITE

12/31/11

Date

11/16/12

11/11/11

1/13/15

11/25/14

11/23/11

11/28/18

11/28/16

MONTANA STATE 11/13/14

#### LOUISVILLE LOWEST REPOLIND MARGIN

LOWESI	KEDOOND MAKE	
Margin	Opponent	Date
-25	at Florida	2/4/17
-18	at Tennessee	2/16/13
-16	vs. Baylor	12/6/13
-16	vs. Maryland	11/9/12
-15	TENNESSEE	1/18/14
-14	at Auburn	2/1/20
-14	at LSU	1/5/16
-12	at LSU	2/18/20
-12	vs. Wisconsin	4/4/15
-12	GEORGIA	2/3/15
-12	at South Carolina	1/24/14
-12	vs. Alabama	3/12/10

JIIL		
Margin (Score)	Opponent	Date
+46 (115-69)	vs. Arizona State	11/28/16
+39 (78-39)	vs. West Virginia	3/26/15
+39 (83-44)	vs. UCLA	12/20/14
+38 (85-47)	vs. Penn State	11/19/11
+35 (79-44)	vs. Abilene Christian	3/21/19
+32 (72-40)	vs. Kansas	11/18/14
+30 (90-60)	vs. Wake Forest	3/20/10
+29 (100-71)	vs. ETSU	3/18/10
+29 (74-45)	vs. Tennessee	3/13/10
+28 (85-57)	vs. Stony Brook	3/17/16
+26 (85-59)	vs. Alabama	3/11/16

#### **MOST STEALS**

Stls.	Opponent	Date
15	LAFAYETTE	11/16/12
13	OLE MISS	1/2/16
13	vs. UConn	12/9/09
12	vs. North Carolina	12/22/18
12	NORTH DAKOTA	11/14/18
12	STEPHEN F. AUSTIN	11/11/16
12	BOSTON	11/24/15
12	NORTH CAROLINA	12/13/14
12	PROVIDENCE	11/30/14
12	LIPSCOMB	12/15/12
12	PORTLAND	11/26/11
12	vs. Cornell	3/25/10
12	GEORGIA	1/9/10
12	vs. UNC Asheville	11/30/09

Margin (Sco	re) Opponent
VICTORY	MARGINS
-12	vs. Alabama
-12	at South Carolin
-12	GEORGIA
-12	vs. Wisconsin
-12	at LSU
-14	at LSU
-14	at Auburn
-15	TENNESSEE
-16	vs. Maryland
-16	vs. Baylor
-18	at Tennessee
23	at i ioi iaa

+58 (86-28)

+52 (101-49)

+50 (108-58)

+49 (86-37)

+48 (92-44)

+48 (88-40)

+46 (90-44)

+46 (115-69)

#### **VICTORY MARGIN ON THE ROAD** IN THE SEC

Margin (Score)	Opponent	Date
+35 (87-52)	at Vanderbilt	1/29/19
+34 (86-52)	at South Carolina	2/4/12
+27 (89-62)	at South Carolina	2/13/16
+26 (81-55)	at LSU	2/6/10
+24 (74-50)	at LSU	1/28/12
+23 )99-76)	at Ole Miss	12/29/16
+22 (70-48)	at Alabama	1/17/15
+22 (75-53)	at Auburn	1/19/13
+20 (69-49)	at Georgia	1/15/19
+18 (74-56)	at Mississippi State	2/25/15
+18 (66-48)	at Tennessee	2/17/15

FEWEST STEALS			
Stls.	Opponent	Date	
0	at Auburn	2/1/20	
0	vs. Baylor	12/6/13	
1	vs. Duke	11/7/18	
1	at West Virginia	1/27/18	
1	vs. Michigan State	11/12/13	
1	at Robert Morris	3/19/13	
1	vs. West Virginia	3/19/11	
1	FLORIDA	2/26/11	

#### **LOWEST FREE-THROW %**

**HIGHEST FREE-THROW %** 

Opponent

FLORIDA

FLORIDA

**AUSTIN PEAY** 

TENNESSEE

at Florida

vs. Indiana

TEXAS A&M

UTAH VALLEY

at Texas A&M

at Mississippi State

1.000

1.000

1.000

.958

.955

.946

.923

.913

.912

.909

min 10 attempts

Pct.	Opponent	Date
.200	ETSU	11/17/17
.333	vs. UConn	4/2/11
.391	ETSU	11/12/10
.412	vs. Wake Forest	3/20/10
.435	at Vanderbilt	2/27/16
.471	at Texas A&M	2/10/18
.471	PROVIDENCE	11/30/14
.478	at Louisville	12/29/12
min 10 att	tempts	

#### DREXEL 12/21/09 +44 (88-44) +43 (104-61) HARTFORD 12/29/09 **VICTORY MARGIN IN RUPP ARENA**

LAFAYETTE

MARIST

MISSOUI

RADFORD

MONMOUTH

UT ARLINGTON

vs. Arizona State

Margin (Score)	Opponent	Date
-58 (86-28)	MONTANA STATE	11/13/14
-52 (101-49)	LAFAYETTE	11/16/12
-50 (108-58)	MARIST	11/11/11
·49 (86-37)	MISSOURI	1/13/15
·48 (92-44)	UT ARLINGTON	11/25/14
·48 (88-40)	RADFORD	11/23/11
·46 (90-44)	MONMOUTH	11/28/18
·44 (88-44)	DREXEL	12/21/09
43 (104-61)	HARTFORD	12/29/09
·42 (91-49)	EASTERN KENTUCKY	11/8/19
42 (100-58)	TEXAS A&M	1/3/17

VICTORY MARGIN	IN	THE	SEC
TOURNAMENT			

Margin (Score)	Opponent	Date
+29 (74-45)	vs. Tennessee	3/13/10
+26 (85-59)	vs. Alabama	3/11/16
+24 (91-67)	vs. Auburn	3/14/15
+23 (86-63)	vs. Alabama	3/10/18
+18 (73-55)	vs. Alabama	3/15/19
+18 (85-67)	vs. LSU	3/14/14
+17 (82-65)	vs. Arkansas	3/12/17
+16 (70-54)	vs. Florida	3/13/11
+15 (78-63)	vs. Arkansas	3/15/15
+15 (64-49)	vs. Florida	3/13/15

#### **MOST PERSONAL FOULS**

Fls.	Opponent	Date
33	at Kansas	1/30/16
32	at South Carolina	1/16/18
31	at Arkansas	1/14/14
31	at North Carolina	12/14/13
29	at Auburn	2/1/20
29	at Missouri	2/3/18
29	at South Carolina	3/1/14
28	VANDERBILT	1/30/10

## **HIGHEST 3-POINT %**

Pct.	Opponent	Date
.700	at Florida	3/1/16
.692	DREXEL	12/21/09
.667	vs. Alabama	3/10/18
.667	AUSTIN PEAY	12/19/09
.636	vs. Michigan	3/30/14
.625	MISSOURI	2/24/18
.625	BOSTON	11/30/10
.615	at Florida	3/7/20
.600	ALABAMA	1/11/20
.600	FLORIDA	2/6/16
.600	FLORIDA	2/7/12
min 10 a	ttempts	

#### **VICTORY MARGIN IN SEC PLAY**

Margin (Score)	Opponent	Date
+49 (86-37)	MISSOURI	1/13/15
+42 (100-58)	TEXAS A&M	1/3/17
+38 (82-44)	LSU	1/15/11
+35 (87-52)	at Vanderbilt	1/29/19
+35 (110-75)	AUBURN	2/21/15
+34 (82-48)	GEORGIA	2/9/16
+34 (88-54)	MISSOURI	1/27/16
+34 (77-43)	SOUTH CAROLINA	2/14/15
+34 (86-52)	at South Carolina	2/4/12
+31 (90-59)	SOUTH CAROLINA	2/19/11
+31 (101-70)	ARKANSAS	1/23/10

VICTORY M TOURNAM	IARGIN IN THE ENT	NCAA
Margin (Score)	Opponent	Dat
+39 (78-39)	vs West Virginia	3/26/1

Margin (Score)	Opponent	Date
+39 (78-39)	vs. West Virginia	3/26/15
+35 (79-44)	vs. Abilene Christian	3/21/19
+30 (90-60)	vs. Wake Forest	3/20/10
+29 (100-71)	vs. ETSU	3/18/10
+28 (85-57)	vs. Stony Brook	3/17/16
+23 (79-56)	vs. Hampton	3/19/15
+20 (95-75)	vs. Buffalo	3/17/18
+17 (62-45)	vs. Cornell	3/25/10
+16 (87-71)	vs. Iowa State	3/17/12
+15 (81-66)	VS. Western Kentucky	3/15/12
+13 (64-51)	vs. Cincinnati	3/21/15

#### **FEWEST PERSONAL FOULS**

**HIGHEST FIELD-GOAL %** 

**AUBURN** 

LAFAYETTE

vs. Alabama

vs. Providence

UIC

Opponent

LIU BROOKLYN

Pct.

.677

.667

.647

.645 .643

.643

Fls.	Opponent	Date
7	HARTFORD	12/29/09
8	MONTANA STATE	11/23/14
8	LAFAYETTE	11/16/12
8	vs. Florida	3/10/12
8	vs. Princeton	3/17/11
8	WINTHROP	12/22/10
8	DREXEL	12/21/09
8	vs. UNC Asheville	11/30/09

## **LOWEST 3-POINT %**

Pct.	Opponent	Date
.000	vs. Davidson	3/15/18
.077	vs. Alabama	3/12/10
.083	UTAH VALLEY	11/18/19
.083	TEXAS	12/5/14
.091	OLE MISS	2/15/20
.091	at South Carolina	1/16/18
.091	at Tennessee	2/27/10
.100	MISSISSIPPI STATE	2/4/20
.100	at Missouri	2/3/18
.100	TENNESSEE	1/31/12
min 10 a	ttemnts	

#### VICTORY MARGIN ON THE ROAD

Margin (Score)	Opponent	Date
+35 (87-52)	at Vanderbilt	1/29/19
+34 (86-52)	at South Carolina	2/4/12
+31 (79-48)	at Portland	11/19/10
+27 (89-62)	at South Carolina	2/13/16
+26 (81-55)	at LSU	2/6/10

Date

11/23/12 11/26/17

2/21/15

11/16/12

3/10/18

12/1/13





## Sophomore | Guard | 6-3 | 198 lbs | Cartersville, Ga. | Newton

#### @H23Ash

## @ @ashton.hagans

#### 2019-20 SEASON/CAREER HIGHS

**Points** 

26. vs. UTAH VALLEY (11/18/19) Season Career 26, vs. UTAH VALLEY (11/18/19)

Rebounds

Season 10. at Vanderbilt (2/11/20) Career 10, at Vanderbilt (2/11/20)

Field Goals

Season 8, 2x, last vs. GEORGIA (1/21/20) 9, at Georgia (1/15/19) Career

Field Goals Attempted

Season 17, vs. GEORGIA (1/21/20) 18, at Georgia (1/15/19) Career

3-Point Field Goals

3, vs. LAMAR (11/24/19) Season Career 3, vs. LAMAR (11/24/19)

3-Point Field Goals Attempted

5. vs. OLE MISS (2/15/20) Season Career 5, vs. OLE MISS (2/15/20)

Free Throws

Season 12, vs. UTAH VALLEY (11/18/19) 12, vs. UTAH VALLEY (11/18/19) Career

Free Throws Attempted

Season 12, vs. UTAH VALLEY (11/18/19) 12, vs. UTAH VALLEY (11/18/19) Career

Assists

12, vs. UAB (11/29/19) Season Career 12, 2x, last vs. UAB (11/29/19)

Steals

4, 3x, last vs. GEORGIA (1/21/20) Season 8, vs. North Carolina (12/22/18) Career

Blocks

Season 1, 6x, last at OLE MISS (2/18/20) Career 2, vs. VMI (11/18/18)

Minutes

43, 2x, last at Texas Tech (1/25/20) Season 43, 2x, last at Texas Tech (1/25/20) Career

MISCELLANEOUS	2019-20	CAREER
Dunks	12	15
Double-Figure		
Scoring Games	20	33
Double-Figure		
Rebounding Games	1	1
Games With		
Double-Double	2	3
Games Led UK		
in Scoring	3	5
Games Led UK		
in Rebounding	3	4
Games Led UK		
in Assists	26	52
Games Led UK		
in Steals	20	37
Games Led UK		
in Blocks	1	2
Games With		
3+ Assists	30	59
Games With		
3+ Blocks	0	0
Games With		
3+ Steals	9	19
Games With		
3+ 3-Pointers	1	1

• Named to the 2020 SEC All-Defensive Team

Two-time Naismith National Defensive Player of the Year semifinalist and finalist for this season

- ESPN's Jay Bilas: "You're not going to find a player that is better on the defensive end both on and off the ball than Ashton Hagans'
- His 6.37 assist average ranks fourth in single-season school history
- Finished the season ranked 16th nationally in assists per game (6.4), first in the SEC and third in SEC in assist-to-turnover ratio (1.85)
- Posted at least three assists in every game played and five or more in all but seven games played
- Led the team with 191 assists and led the Wildcats in assists in all but five games
- Led the Wildcats with 58 steals
- Ranks 12th in school history with 351 career assists
- His 1.776 career steals per game average ranks third in school history
- Flirted with a triple-double at Vanderbilt with 11 points, 10 rebounds and eight assists
- Played a career-high-tying 43 minutes at Texas Tech and came up with crucial defensive plays down the stretch, including swatting away the potential game-tying shot in the closing seconds
- Dominated Georgia on Jan. 21 with a game-high 23 points, nine assists, five rebounds and four steals
- Calipari's assessment of Hagans: "We could say there are better point guards in the country, but you got to tell me who you're talking about"
- Posted a career-high-tying 12 assists against UAB
- Coming off a lower-leg injury, scored a career-high 26 points vs. Utah Valley, including a 12-for-12 performance at the free-throw line
- SEC Co-Defensive Player of the Year and SEC All-Defensive Team in 2018-19
- Led UK with 61 steals in 2019-20, tied for third most among all freshmen in school history
- · First player in program history with at least three steals in seven straight
- Steals streak was the longest by a major-conference freshman since Chris Paul had a stretch of 10 straight games with three or more steals in 2003-04
- Tied Rajon Rondo and Wayne Turner's school record with eight steals vs. North Carolina in 2018



Birthday: July 8

Parents: Monica Wheeler and Marvin Hagans

Major: Community and leadership development

Off the court he likes ...

Going to the studio and rapping for the fun of it

Did you know?

He chose to wear No. O this season because it was also his high school

Opponent	Date	GS	Min	FG-A	Pct.	3FG-A	Pct.	FT-A	Pct.	Off-Def-Tot	PF	Ast	то	Blk	Stl	Pts
vs. Michigan St.	11/5/19	*	29	3-9	.333	0-1	.000	5-5	1.000	1-1-2	1	3	3	0	1	11
EKU	11/8/19	*	23	5-9	.556	0-3	.000	1-3	.333	1-6-7	2	5	3	0	3	11
EVANSVILLE	11/12/19	*	24	1-8	.125	0-3	.000	1-2	.500	0-2-2	4	3	4	0	2	3
UTAH VALLEY	11/18/19	*	37	7-14	.500	0-2	.000	12-12	1.000	0-5-5	0	6	6	1	1	26
MT. ST. MARY'S	11/22/19	*	29	5-8	.625	0-0	.000	6-6	1.000	0-7-7	2	7	2	0	1	16
LAMAR	11/24/19	*	32	4-6	.667	3-4	.750	4-4	1.000	0-3-3	2	9	4	0	2	15
UAB	11/29/19	*	35	2-6	.333	1-3	.333	4-6	.667	1-2-3	3	12	2	0	2	9
FDU	12/7/19	*	30	2-4	.500	0-0	.000	7-7	1.000	0-2-2	3	11	2	0	2	11
GEORGIA TECH	12/14/19	*	35	8-10	.800	2-3	.667	3-4	.750	0-7-7	3	7	6	0	2	21
vs. Utah	12/18/19	*	37	5-14	.357	1-4	.250	5-6	.833	1-2-3	1	8	2	0	4	16
vs. Ohio State	12/21/19	*	37	5-10	.500	0-2	.000	4-6	.667	0-1-1	2	9	2	0	3	14
LOUISVILLE	12/28/19	*	43	3-8	.375	1-1	1.000	1-2	.500	0-5-5	1	8	2	1	2	8
MISSOURI	1/4/20	*	35	0-3	.000	0-0	.000	7-8	.875	0-5-5	3	7	5	0	1	7
at Georgia	1/7/20	*	36	4-12	.333	1-4	.250	4-6	.667	0-2-2	3	5	2	1	4	13
ALABAMA	1/11/20	*	36	4-10	.400	1-2	.500	6-9	.667	0-9-9	2	9	4	0	3	15
at South Carolina	1/15/20	*	32	2-10	.200	0-2	.000	9-11	.818	0-4-4	5	7	5	0	1	13
at Arkansas	1/18/20	*	34	4-11	. 364	2-4	. 500	3-5	. 600	0-6-6	5	6	1	0	1	13
GEORGIA	1/21/20	*	36	8-17	.471	0-1	.000	7-8	.875	1-4-5	3	9	3	1	4	23
at Texas Tech	1/25/20	*	43	2-6	.333	0-0	.000	2-2	1.000	0-3-3	3	7	4	0	3	6
VANDERBILT	1/29/20	*	33	4-6	.667	0-0	.000	4-5	.800	0-4-4	4	6	5	0	2	12
at Aurburn	2/1/20	*	20	2-5	.400	1-2	.500	0-0	.000	0-0-0	5	3	6	0	0	5
MISSISSIPPI ST.	2/4/20	*	35	2-7	.286	0-1	.000	2-2	1.000	0-2-2	2	6	2	0	2	6
at Tennessee	2/8/20	*	36	2-8	.250	0-1	.000	6-6	1.000	0-4-4	1	3	5	0	1	10
at Vanderbilt	2/11/20	*	32	4-10	.400	0-1	.000	3-6	.500	0-10-10	3	8	1	0	2	11
OLE MISS	2/15/20	*	31	3-11	.273	0-5	.000	0-0	.000	0-3-3	5	3	4	1	1	6
at LSU	2/18/20	*	32	4-8	.500	2-4	.500	1-2	.500	0-3-3	0	4	3	1	0	11
FLORIDA	2/22/20		34	3-7	.429	1-4	.250	0-0	.000	0-2-2	1	4	6	0	3	7
at Texas A&M	2/25/20	*	39	3-5	.600	0-0	.000	5-5	1.000	1-3-4	3	7	5	0	1	11
AUBURN	2/29/20	*	34	2-13	.154	0-3	.000	0-0	.000	0-3-3	3	5	1	0	3	4
TENNESSEE	3/3/20	*	26	4-10	.400	0-2	.000	3-4	.750	1-0-1	3	4	3	0	1	11
at Florida	3/7/20		DNP	- Persor	nal reas	ons										

	Career Statistics															
Year	GP-GS	Min-Avg	FG-FGA	Pct	3FG-FGA	Pct	FT-FTA	Pct	Off-Def-Tot-Avg	PF-FO	Ast	то	Blk	Stl	Pts	Avg
2018-19	37-30	1054-28.5	100-214	.467	14-51	.275	70-92	.761	22-74-96-2.6	73-0	160	94	4	61	284	7.7
2019-20	30-29	995-33.2	107-265	.404	16-62	.258	115-142	.810	7-110-117-3.9	78-4	191	103	6	58	345	11.5
TOTAL	67-59	2049-30.6	207-479	.432	30-113	.265	185-234	.791	29-184-213-3.2	151-4	351	197	10	119	629	9.4



## Graduate Student | Forward | 6-9 | 234 lbs | Emporium, Pa. | Bucknell

## 🄰 @NateSestina23 | 🎯 @natesestina4

#### 2019-20 SEASON/CAREER HIGHS

Points

Season 17, vs. Ohio State (12/21/19)

Career 32, vs. HOLY CROSS (1/14/19)

Rebounds

Season 12, vs. UTAH VALLEY (11/18/19)

Career 17, vs. ARMY (3/2/19)

Field Goals

Season 6, vs. Ohio State (12/21/19) Career 11, vs. HOLY CROSS (1/14/19)

Field Goals Attempted

Season 11, vs. Ohio State (12/21/19) Career 17, vs. ARMY (3/2/19)

3-Point Field Goals

 Season
 5, vs. Ohio State (12/21/19)

 Career
 5, 2x, last vs. Ohio State (12/21/19)

**3-Point Field Goals Attempted** Season 8, vs. Ohio State (1:

 Season
 8, vs. Ohio State (12/21/19)

 Career
 8, 2x, last vs. Ohio State (12/21/19)

Free Throws

Season 5, 2x, last vs. EVANSVILLE (11/12/19)
Career 9, vs. HOLY CROSS (1/14/19)

Free Throws Attempted

Season 7, vs. EKU (11/8/19)

Career 10, vs. HOLY CROSS (1/14/19)

Assists

Season 4, vs. MT. ST. MARY'S (11/22/19)
Career 5, vs. BOSTON UNIVERSITY (3/4/18)

Steals

Season 2, vs. EKU (11/8/19) Career 2, 5x, last vs. EKU (11/8/19)

Blocks

Season 3, at Vanderbilt (2/11/20) Career 4, 2x, last vs. ARMY (3/2/19)

Minutes

Season 34, vs. UTAH VALLEY (11/18/19) Career 39, at St. Bonaventure (11/7/18)

MISCELLANEOUS	2019-20	CAREER*
Dunks	5	5^
Double-Figure		
Scoring Games	4	44
Double-Figure		
Rebounding Games	2	14
Games With		
Double-Double	1	12
Games Led UK		
in Scoring	1	10
Games Led UK		
in Rebounding	5	32
Games Led UK		
in Assists	0	0
Games Led UK		
in Steals	1	13
Games Led UK		
in Blocks	4	36
Games With		
3+ Assists	1	10
Games With		
3+ Blocks	1	6
Games With		
3+ Steals	0	0
Games With		
3+ 3-Pointers	2	6

\*includes Bucknell statistics ^only includes UK career Named to the 2020 SEC Community Service Team

• Played his best basketball late in the season, scoring nine or more points in three of the last six games

• Instrumental in the 18-point comeback at Florida with nine points and six boards

• With 11 points, including three 3-pointers at LSU, topped 1,000 points in his career

• Blocked three shots, a season high, at Vanderbilt to spark the 14-point comeback

Provided solid minutes down the stretch at Texas Tech and finished with eight points, including a key
 3-pointer in overtime

• Drained five 3-pointers en route to a season-high 17 points against Ohio State

 Five 3s tied his career high, previously set vs. Boston University on Jan. 5, 2019, as a player for Bucknell

 $\bullet \ \, \text{Missed three games after undergoing surgery in November to repair fractured bone in his left wrist}$ 

 $\bullet$  Posted a double-double vs. Eastern Kentucky with 12 points and 11 rebounds

 Made his Kentucky debut in the win vs. No. 1/1 Michigan State, recording seven points and six rebounds with a key 3-pointer in the second half to push UK's lead to 13

• Graduate transfer who concluded his career at Bucknell as an All-Patriot League Second Team member

 Ranked second on the team and sixth in the Patriot League in points per game (15.8) and led the team and league in rebounds per game (8.5) as a senior

• Shot 53.6% from the field, 38% from 3-point range and 80.8% from the free-throw line

• Scored in double figures in 27 games in 2018-19

 Calipari has called him a bigger, stronger Derek Willis because of his ability to stretch the floor and hit shots: "He's way better than I thought he was," Calipari said

 Tallied career-high 32 points and broke school record for most field goals without a miss (11 of 11) against Holy Cross

 First player from Cameron County to become a Division I athlete since the 1970s Birthday: May 12

Parents: Donald and Rachelle Sesting

**Grad program:** Kinesiology and health promotion

Off the court he likes to ... Go fishing with his dad and two brothers

Did you know?

His nickname is "Sesti," and he has at least one cup of coffee every day

# sey RENTUCKY and

Opponent	Date	GS	Min	FG-A	Pct.	3FG-A	Pct.	FT-A	Pct.	Off-Def-Tot	PF	Ast	то	Blk	Stl	Pts
vs. Michigan St.	11/5/19	*	31	3-4	.750	1-2	.500	0-0	.000	0-6-6	3	2	0	1	0	7
EKU	11/8/19	*	30	3-6	.500	1-3	.333	5-7	.714	3-8-11	2	2	1	2	2	12
EVANSVILLE	11/12/19	*	30	2-4	.500	0-1	.000	5-5	1.000	1-4-5	3	0	2	1	0	9
UTAH VALLEY	11/18/19	*	34	2-8	.250	0-3	.000	4-4	1.000	3-9-12	4	1	3	0	0	8
MT. ST. MARY'S	11/22/19	*	25	1-3	.333	0-2	.000	3-3	1.000	1-3-4	1	4	0	0	0	5
LAMAR	11/24/19	*	17	1-2	.500	1-2	.500	0-0	.000	1-4-5	2	2	1	0	0	3
UAB	11/29/19		DNP	- Fractu	red left	wrist										
FDU	12/7/19		DNP	- Fractu	red left	wrist										
GEORGIA TECH	12/14/19		DNP	- Fractu	red left	wrist										
vs. Utah	12/18/19		10	0-1	.000	0-0	.000	0-0	.000	1-0-1	1	0	1	1	0	0
vs. Ohio State	12/21/19		32	6-11	.545	5-8	.625	0-0	.000	3-1-4	4	1	0	0	0	17
LOUISVILLE	12/28/19		16	3-6	.500	0-1	.000	0-0	.000	2-1-3	5	1	0	0	1	6
MISSOURI	1/4/20		27	1-4	.250	0-1	.000	4-4	1.000	1-5-6	3	1	0	2	1	6
at Georgia	1/7/20		20	3-7	.429	1-2	.500	1-3	.333	3-4-7	3	1	0	0	0	8
ALABAMA	1/11/20		18	2-4	.500	2-3	.667	0-0	.000	2-2-4	3	0	1	2	1	6
at South Carolina	1/15/20		21	3-6	.500	1-3	.333	0-1	.000	2-2-4	1	0	2	0	1	7
at Arkansas	1/18/20		21	1-4	.250	1-2	.500	0-0	.000	2-1-3	4	1	1	0	1	3
GEORGIA	1/21/20		6	1-2	.500	0-0	.000	0-0	.000	0-2-2	2	0	0	0	0	2
at Texas Tech	1/25/20		21	3-6	.500	2-4	.500	0-0	.000	1-2-3	5	0	2	0	1	8
VANDERBILT	1/29/20		21	2-5	.400	1-2	.500	0-0	.000	0-0-0	1	2	1	1	1	5
at Auburn	2/1/20		18	0-3	.000	0-3	.000	0-0	.000	0-1-1	1	0	0	1	0	0
MISSISSIPPI ST.	2/4/20		15	3-5	.600	0-1	.000	0-0	.000	1-2-3	3	1	0	1	0	6
at Tennessee	2/8/20		8	0-0	.000	0-0	.000	0-0	.000	0-1-1	4	0	1	0	0	0
at Vanderbilt	2/11/20		8	0-1	.000	0-0	.000	0-0	.000	0-0-0	0	1	0	3	0	0
OLE MISS	2/15/20		13	2-4	.500	0-0	.000	1-3	.333	1-2-3	0	0	1	0	0	5
at LSU	2/18/20		27	4-8	.500	3-4	.750	0-0	.000	4-4-8	3	1	3	1	1	11
FLORIDA	2/22/20		11	1-4	.250	0-2	.000	0-0	.000	0-1-1	4	0	0	0	0	2
at Texas A&M	2/25/20		13	1-1	1.000	1-1	1.000	0-0	.000	0-0-0	3	1	0	0	0	3
AUBURN	2/29/20		19	4-6	.667	1-2	.500	2-4	.500	2-0-2	3	0	0	0	0	11
TENNESSEE	3/3/20	*	15	1-1	1.000	0-0	.000	0-0	.000	1-0-1	3	1	0	0	1	2
at Florida	3/7/20		26	3-5	.600	1-2	.500	2-2	1.000	5-1-6	2	0	0	0	1	9

	Career Statistics															
Year	GP-GS	Min-Avg	FG-FGA	Pct	3FG-FGA	Pct	FT-FTA	Pct	Off-Def-Tot-Avg	PF-FO	Ast	то	Blk	Stl	Pts	Avg
2015-16	4-0	32-8.0	6-11	.545	2-3	.667	1-1	1.000	1-4-5-1.3	7-0	3	4	0	2	15	3.8
2016-17	31-0	371-12.0	63-124	.508	7-24	.292	16-23	.696	35-79-114-3.7	57-0	12	27	17	7	149	4.8
2017-18	34-0	508-14.9	89-159	.560	14-41	.341	29-39	.744	37-97-134-3.9	71-0	31	35	20	11	221	6.5
2018-19	31-31	858-27.7	185-345	.536	41-108	.380	80-99	.808	61-201-262-8.5	89-3	37	66	33	11	491	15.8
2019-20	28-7	553-19.8	56-121	.463	22-54	.407	27-36	.750	40-66-106-3.8	73-2	23	20	16	12	161	5.8
TOTAL	128-38	2322-18.1	399-760	.525	86-230	.374	153-198	.773	174-447-621-4.9	297-5	106	152	86	43	1037	8.1





## Freshman | Guard | 6-3 | 198 lbs | Garland, Texas | South Garland

#### @TyreseMaxey

#### 

#### 2019-20 SEASON/CAREER HIGHS

Points

Season 27, vs. LOUISVILLE (12/28/19) Career 27, vs. LOUISVILLE (12/28/19)

Rebounds

Season 7, 5x, last vs. AUBURN (2/29/20) Career 7, 5x, last vs. AUBURN (2/29/20)

**Field Goals** 

Season 10, at Vanderbilt (2/11/20) Career 10, at Vanderbilt (2/11/20)

Field Goals Attempted

Season 17, 2x, last at Vanderbilt (2/11/20) Career 17, 2x, last at Vanderbilt (2/11/20)

3-Point Field Goals

Season 4, 2x, last vs. LOUISVILLE (12/28/19)
Career 4, 2x, last vs. LOUISVILLE (12/28/19)

3-Point Field Goals Attempted

Season 7, vs. Michigan State (11/5/19) Career 7, vs. Michigan State (11/5/19)

Free Throws

Season 10, at Auburn (2/1/20) Career 10, at Auburn (2/1/20)

Free Throws Attempted

Season 12, at Auburn (2/1/20) Career 12, at Auburn (2/1/20)

Assists

Season 8, at Georgia (1/7/20) Career 8, at Georgia (1/7/20)

Steals

Season 2, 8x, last vs. AUBURN (2/29/20) Career 2, 8x, last vs. AUBURN (2/29/20)

Blocks

Season 4, at Georgia (1/7/20) Career 4, at Georgia (1/7/20)

Minutes

Season 41, vs. LOUISVILLE (12/28/19) Career 41, vs. LOUISVILLE (12/28/19)

MISCELLANEOUS	2019-20	CAREER
Dunks	7	7
Double-Figure		
Scoring Games	22	22
Double-Figure		
Rebounding Games	0	0
Games With		
Double-Double	0	0
Games Led UK		
in Scoring	8	8
Games Led UK		
in Rebounding	4	4
Games Led UK		
in Assists	5	5
Games Led UK		
in Steals	6	6
Games Led UK		
in Blocks	2	2
Games With		
3+ Assists	20	20
Games With		
3+ Blocks	1	1
Games With		
3+ Steals	0	0
Games With		
3+ 3-Pointers	4	4

• Selected for the 2020 All-SEC Second Team (coaches) and SEC All-Freshman Team (coaches)

• Averaged 14.0 points, a team-high 34.5 minutes and dished out 98 assists in his freshman season

- Posted 22 games in double figures with a team-high three games with 25 or more points
- Averaged team-high 19.0 points to go along with 5.3 rebounds while shooting 43.4% from the field, 37.0% from 3 and 84.4% from the free-throw line in UK's six games vs.

• Averaged 14.4 points per game in true road games

- Named NCAA March Madness National Player of the Week and USBWA Wayman Tisdale National Freshman of Week for the week of Dec. 30
- Three-time SEC Freshman of the Week

AP Top 25 foes

- UK was 11-0 this season when he recorded at least four assists
- Without starting point guard Ashton Hagans at Florida, played 39 minutes with seven assists
- Recorded 17 points, a career-high tying seven rebounds and four assists in the win vs. No. 15/15 Auburn to clinch the SEC championship
- Led 10-point second-half comeback in the home win vs. Vanderbilt with a team-high 17 points
- Shared team-high honors with 17 points and seven rebounds at Georgia while adding career highs with eight assists and four blocked shots
- Named Bluegrass Sports Commission MVP against Louisville after scoring a career-high 27 points
  - Most points by a UK player vs. Louisville since Jodie Meeks had 28 on Jan. 5, 2009 and the
    most ever by a freshman in the rivalry
- Sensational debut on a national stage in Madison Square Garden with 26 points on 7-of-12
- shooting, including a long 3-pointer with just over a minute left, to beat No. 1/1 Michigan State
   26 points are the most by a UK freshman in a debut in school history. Only Mike Casey, who scored 28 as a sophomore on Dec. 2, 1967, debuted with more to start a UK career
- Named Texas Mr. Basketball and the Dallas-Fort Worth Area Player of the Year
- 2018 USA Today All-Texas First Team, 2018 Texas Association of Basketball Coaches All-State
  First Team and crowned 2018 Dallas Morning News Sports Day Player of the Year as a junior
- Won a gold medal as a part of the U18 Team USA squad

Birthday: Nov. 4

Parents: Denyse and Tyrone Maxey

**Major:** Undeclared/exploratory studies in agriculture

Off the court he likes to ...

Watch Marvel movies and he's seen every one since 2008

Did vou know?

He graduated in the top 5% of his graduating class

Opponent	Date	GS	Min	FG-A	Pct.	3FG-A	Pct.	FT-A	Pct.	Off-Def-Tot	PF	Ast	то	Blk	Stl	Pts
vs. Michigan St.	11/5/19		32	7-12	.583	3-7	.429	9-10	.900	0-5-5	3	1	1	0	1	26
EKU	11/8/19		26	2-6	.333	0-2	.000	5-5	1.000	0-3-3	0	3	4	0	1	9
EVANSVILLE	11/12/19		33	5-12	.417	1-4	.250	4-5	.800	0-3-3	4	0	2	1	2	15
UTAH VALLEY	11/18/19	*	37	4-14	.286	1-5	.200	5-7	.714	1-4-5	3	3	2	0	0	14
MT. ST. MARY'S	11/22/19	*	33	4-7	.571	1-4	.250	2-2	1.000	0-1-1	1	6	3	0	0	11
LAMAR	11/24/19	*	31	8-11	.727	4-6	.667	1-1	1.000	0-5-5	3	3	1	1	1	21
UAB	11/29/19	*	33	3-9	.333	1-4	.250	0-0	.000	0-3-3	1	4	0	0	0	7
FDU	12/7/19	*	27	1-8	.125	0-3	.000	0-0	.000	1-5-6	2	4	1	0	0	2
GEORGIA TECH	12/14/19	*	38	0-9	.000	0-3	.000	6-6	1.000	1-6-7	1	6	3	0	2	6
vs. Utah	12/18/19	*	29	7-13	.538	0-4	.000	4-6	.667	0-1-1	4	1	3	0	0	18
vs. Ohio State	12/21/19	*	34	5-13	.385	1-6	.167	4-6	.667	0-6-6	5	3	3	0	1	15
LOUISVILLE	12/28/19	*	41	9-14	.643	4-5	.800	5-6	.833	0-7-7	4	2	3	0	1	27
MISSOURI	1/4/20	*	34	3-10	.300	0-5	.000	2-2	1.000	0-1-1	3	3	1	0	0	8
at Georgia	1/7/20	*	39	7-15	.467	1-3	.333	2-5	.400	0-7-7	2	8	2	4	1	17
ALABAMA	1/11/20	*	36	6-17	.353	1-3	.333	0-0	.000	1-3-4	2	1	4	0	0	13
at South Carolina	1/15/20	*	32	5-7	.714	2-2	1.000	1-2	.500	0-1-1	2	1	0	0	0	13
at Arkansas	1/18/20	*	25	5-7	.714	0-1	.000	1-1	1.000	1-5-6	3	2	2	1	2	11
GEORGIA	1/21/20	*	31	1-3	.333	0-1	.000	5-5	1.000	0-5-5	2	3	3	0	1	7
at Texas Tech	1/25/20	*	39	2-10	.200	0-1	.000	3-3	1.000	1-2-3	4	3	5	1	0	7
VANDERBILT	1/29/20	*	35	5-10	.500	2-3	.667	5-6	.833	1-3-4	2	2	3	0	1	17
at Auburn	2/1/20	*	38	5-14	.357	2-5	.400	10-12	.833	0-4-4	3	2	2	0	0	22
MISSISSIPPI ST.	2/4/20	*	37	4-9	.444	0-2	.000	0-0	.000	0-4-4	0	5	2	0	2	8
at Tennessee	2/8/20	*	30	6-13	.462	0-3	.000	3-4	.750	0-5-5	3	4	2	0	2	15
at Vanderbilt	2/11/20	*	38	10-17	.588	3-4	.750	2-2	1.000	0-4-4	2	0	2	2	2	25
OLE MISS	2/15/20	*	34	7-13	.538	0-5	.000	0-0	.000	0-5-5	3	3	2	0	1	14
at LSU	2/18/20	*	37	5-15	.333	1-4	.250	3-4	.750	1-3-4	2	4	3	1	0	14
FLORIDA	2/22/20	*	38	5-11	.455	0-2	.000	3-3	1.000	1-6-7	3	7	2	0	2	13
at Texas A&M	2/25/20	*	38	5-13	.385	2-6	.333	1-2	.500	0-5-5	0	3	2	1	1	13
AUBURN	2/29/20	*	37	5-13	.385	0-3	.000	7-8	.875	2-5-7	3	4	1	0	2	17
TENNESSEE	3/3/20	*	37	8-15	.533	2-4	.500	3-3	1.000	0-0-0	3	1	2	0	0	21
at Florida	3/7/20	*	39	1-11	.091	1-3	.333	4-4	1.000	1-4-5	1	7	1	0	1	7

							Career	Stati	stics							
Year	GP-GS	Min-Avg	FG-FGA	Pct	3FG-FGA	Pct	FT-FTA	Pct	Off-Def-Tot-Avg	PF-FO	Ast	то	Blk	Stl	Pts	Avg
2019-20	31-28	1069-34.5	150-351	.427	33-113	.292	100-120	.833	12-121-133-4.3	74-1	98	67	12	27	433	14.0
TOTAL	31-28	1069-34.5	150-351	.427	33-113	.292	100-120	.833	12-121-133-4.3	74-1	98	67	12	27	433	14.0





## Junior | Forward | 6-11 | 240 lbs | Kingston, Jamaica | Patrick School

#### 2019-20 SEASON/CAREER HIGHS

**Points** 

27, vs. MISSISSIPPI STATE (2/4/20) Season Career 27, vs. MISSISSIPPI STATE (2/4/20)

Rebounds

Season 14, at Texas Tech (1/25/20)

Career 19, vs. SOUTHERN ILLINOIS (11/9/18)

**Field Goals** 

Season 10, vs. EKU (11/8/19) 10, vs. EKU (11/8/19) Career

Field Goals Attempted

Season 18, at Florida (3/7/20) 18, at Florida (3/7/20) Career

3-Point Field Goals Season

3-Point Field Goals Attempted

Season Career

Career

Free Throws

13, vs. MISSISSIPPI STATE (2/4/20) Season Career 13, vs. MISSISSIPPI STATE (2/4/20)

Free Throws Attempted

15, vs. MISSISSIPPI STATE (2/4/20) 15, vs. MISSISSIPPI STATE (2/4/20) Career

Assists

1, 7x, last vs. ALABAMA (1/11/20) Season Career 2, 2x, last at Alabama (1/5/19)

Steals

2, vs. Ohio State (12/21/19) Season Career 2, vs. Ohio State (12/21/19)

Blocks

7, vs. LAMAR (11/24/19) Season Career 7, vs. LAMAR (11/24/19)

Minutes

39, at Texas Tech (1/25/20) Season 39, at Texas Tech (1/25/20) Career

MISCELLANEOUS	2019-20	CAREER	
Dunks	67	119	
Double-Figure			Ī
Scoring Games	24	33	
Double-Figure			
Rebounding Games	10	13	
Games With			
Double-Double	10	11	
Games Led UK			
in Scoring	8	9	
Games Led UK			
in Rebounding	15	27	
Games Led UK			
in Assists	0	0	
Games Led UK			
in Steals	0	0	
Games Led UK			
in Blocks	19	47	
Games With			
3+ Assists	0	0	
Games With			
3+ Blocks	11	23	
Games With			
3+ Steals	0	0	
Games With			
3+ 3-Pointers	0	0	



## @iamnickrichards @ @nickrichards | f @nicholas.p.richards

• Selected to the 2020 All-SEC First Team (coaches and AP) and SEC All-Defensive Team (coaches)

• Tabbed to the NABC All-District 20 First Team and the USBWA All-District IV Team

- Enjoyed career bests in a number of major categories, including points per game (14.0), rebounds per game (7.8), blocks per game (2.1) and field-goal percentage (.644), the latter three of which were team highs
- Entered the season with career averages of 4.5 points, 3.9 rebounds and 1.1 blocks per game
- Averaged 14.8 points, 7.8 rebounds and 2.0 blocks in SEC play
- Finished the season first in the SEC and fourth nationally in field-goal percentage (.644)
- Richards on his breakout season: "Everybody has their own story. Just because I go to a school that's known for one-and-done doesn't mean I have to be one-and-done. It took me time to develop over the past three years. I've had the best time of my life"
- Two-time national player of the week and two-time SEC Player of the Week this season
- USBWA Oscar Robertson National Player of the Week and SEC Co-Player of the Week for Dec. 30 and NCAA March Madness National Player of the Week and SEC Co-Player of the Week for Jan. 27
- UK was 22-2 this season when he scored in double figures, 10-0 when he grabbed double-digit boards
- Posted 10 double-double this season after recording one in his
- Played a central role in the 18-point comeback at Florida with 17 second-half points
- Recorded a double-double, his 10th of the season, with a career-high 27 points and 11 rebounds vs. Mississippi State, including a career-best 13-of-15 performance at the free-throw line
- 25 of his 27 points came in the second half, fourth most in a half by a player in the John Calipari era
- Dominant in the win at Texas Tech with 25 points to go along with 14 rebounds and four blocks, only the second player in the Calipari era (Anthony Davis) with such a stat line
- Tallied 13 points and 10 rebounds against Louisville
- · Scored seven straight points in overtime and took two key charges late -- all with four fouls

Birthday: Nov. 29

Mother: Marion Tenn

Major: Community leadership and development

Off the court he likes to ... Watch anime and his favorite show

Did vou know?

He loves dogs and has a german shepard named Luna

Opponent	Date	GS	Min	FG-A	Pct.	3FG-A	Pct.	FT-A	Pct.	Off-Def-Tot	PF	Ast	TO	Blk	Stl	Pts
vs. Michigan St.	11/5/19		25	2-7	.286	0-0	.000	3-4	.750	2-2-4	5	0	1	0	0	7
EKU	11/8/19	*	32	10-11	.909	0-0	.000	1-2	.500	1-9-10	2	1	2	4	0	21
EVANSVILLE	11/12/19	*	23	2-6	.333	0-0	.000	2-2	1.000	2-4-6	2	1	1	0	0	6
UTAH VALLEY	11/18/19	*	35	8-11	.727	0-0	.000	5-5	1.000	4-6-10	2	0	0	1	0	21
MT. ST. MARY'S	11/22/19	*	32	7-10	.700	0-0	.000	5-6	.833	4-2-6	1	1	3	3	0	19
LAMAR	11/24/19	*	35	5-9	.556	0-0	.000	0-2	.000	5-8-13	3	1	0	7	0	10
UAB	11/29/19	*	28	7-7	1.000	0-0	.000	2-4	.500	2-7-9	4	0	4	1	0	16
FDU	12/7/19	*	30	5-6	.833	0-0	.000	2-2	1.000	1-9-10	2	0	2	2	0	12
GEORGIA TECH	12/14/19	*	34	5-6	.833	0-0	.000	2-4	.500	1-3-4	4	0	1	4	1	12
vs. Utah	12/18/19	*	26	1-3	.333	0-0	.000	3-3	1.000	1-3-4	4	1	1	2	0	5
vs. Ohio State	12/21/19	*	12	1-1	1.000	0-0	.000	0-0	.000	0-0-0	4	0	2	1	2	2
LOUISVILLE	12/28/19	*	34	4-6	.667	0-0	.000	5-7	.714	6-4-10	4	0	1	1	0	13
MISSOURI	1/4/20	*	29	9-13	.692	0-0	.000	3-4	.750	3-9-12	5	1	2	4	0	21
at Georgia	1/7/20		25	8-11	.727	0-0	.000	1-2	.500	3-4-7	4	0	4	0	0	17
ALABAMA	1/11/20	*	32	5-11	.455	0-0	.000	3-6	.500	4-7-11	1	1	1	5	0	13
at South Carolina	1/15/20	*	24	5-6	.833	0-0	.000	5-8	.625	4-3-7	3	0	4	4	0	15
at Arkansas	1/18/20	*	28	6-8	.750	0-0	.000	5-6	.833	3-6-9	2	0	3	2	0	17
GEORGIA	1/21/20	*	36	7-12	.583	0-0	.000	6-6	1.000	3-5-8	2	0	0	3	0	20
at Texas Tech	1/25/20	*	39	7-10	.700	0-0	.000	11-14	.786	4-10-14	3	0	0	4	0	25
VANDERBILT	1/29/20	*	22	7-11	.636	0-0	.000	1-2	.500	3-8-11	4	0	0	0	0	15
at Auburn	2/1/20	*	38	3-8	.375	0-0	.000	1-2	.500	4-3-7	4	0	0	1	0	7
MISSISSIPPI ST.	2/4/20	*	33	7-10	.700	0-0	.000	13-15	.867	3-8-11	3	0	2	0	0	27
at Tennessee	2/8/20	*	32	5-5	1.000	0-0	.000	5-6	.833	1-6-7	3	0	0	0	0	15
at Vanderbilt	2/11/20	*	33	6-11	.545	0-0	.000	0-0	.000	2-5-7	5	0	2	3	0	12
OLE MISS	2/15/20	*	35	6-10	.600	0-0	.000	4-5	.800	2-5-7	1	0	1	2	0	16
at LSU	2/18/20	*	31	5-8	.625	0-0	.000	3-4	.750	4-2-6	4	0	1	6	0	13
FLORIDA	2/22/20	*	29	4-7	.571	0-0	.000	1-1	1.000	3-3-6	3	0	2	0	0	9
at Texas A&M	2/25/20	*	27	1-1	1.000	0-0	.000	2-2	1.000	0-6-6	4	0	1	2	0	4
AUBURN	2/29/20	*	18	5-5	1.000	0-0	.000	4-6	.667	1-2-3	4	0	2	2	0	14
TENNESSEE	3/3/20	*	30	2-5	.400	0-0	.000	8-10	.800	1-8-9	3	0	3	2	0	12
at Florida	3/7/20	*	30	8-18	.444	0-0	.000	3-5	.600	4-3-7	3	0	3	0	0	19

							Career	Stati	istics							
Year	GP-GS	Min-Avg	FG-FGA	Pct	3FG-FGA	Pct	FT-FTA	Pct	Off-Def-Tot-Avg	PF-FO	Ast	то	Blk	Stl	Pts	Avg
2017-18	37-37	543-14.7	69-112	.616	0-0	.000	51-71	.718	55-108-163-4.4	76-1	9	26	33	3	189	5.1
2018-19	37-3	446-12.1	49-82	.598	0-0	.000	49-71	.690	57-66-123-3.3	76-2	7	26	47	4	147	4.0
2019-20	31-30	918-29.6	163-253	.644	0-0	.000	109-145	.752	81-160-241-7.8	98-3	7	49	66	3	435	14.0
TOTAL	105-70	1907-18.2	281-447	.629	0-0	.000	209-287	.728	193-334-527-5.0	250-6	23	101	146	10	771	7.3



## IMMANUEL QUICKLEY

Sophomore | Guard | 6-3 | 188 lbs | Havre de Grace, Md. | John Carroll School

## 2019-20 SEASON/CAREER HIGHS

Points

Season 30. at Texas A&M (2/25/20) 30, at Texas A&M (2/25/20)

Career Rebounds

12. vs. AUBURN (2/29/20) Season Career 12, vs. AUBURN (2/29/20)

Field Goals

Season 11, at Texas A&M (2/25/20) 11, at Texas A&M (2/25/20) Career

Field Goals Attempted

Season 19, at Texas A&M (2/25/20) 19, at Texas A&M (2/25/20) Career

3-Point Field Goals

8, at Texas A&M (2/25/20) Season Career 8, at Texas A&M (2/25/20)

3-Point Field Goals Attempted

12 at Texas A&M (2/25/20) Season Career 12, at Texas A&M (2/25/20)

Free Throws

Season 14, vs. MISSISSIPPI STATE (2/4/20) 14, vs. MISSISSIPPI STATE (2/4/20) Career

Free Throws Attempted

Season 14, vs. MISSISSIPPI STATE (2/4/20) 14, vs. MISSISSIPPI STATE (2/4/20) Career

Assists

Season 5, 2x, last at LSU (2/18/20) Career 5, 2x, last at LSU (2/18/20)

Steals

3. 3x. last vs. TENNESSEE (3/3/20) Season 3, 4x, last vs. TENNESSEE (3/3/20) Career

Blocks

Season 1, 4x, last at Texas Tech (1/25/20) Career 1, 5x, last at Texas Tech (1/25/20)

Minutes

42, at Texas Tech (1/25/20) Season 42, at Texas Tech (1/25/20) Career

#### MISCELLANEOUS 2019-20 CAREER Dunks Double-Figure Scoring Games 32 26 Double-Figure **Rebounding Games** Games With Double-Double Games Led UK in Scoring 11 12 Games Led UK in Rebounding Games Led UK in Assists 2 Games Led UK in Steals Games Led UK in Blocks 0 Games With 3+ Assists 10 Games With 3+ Blocks 0 Games With 3+ Steals 4 Games With 3+ 3-Pointers

#### ♥ @IQ GodSon



- Named the 2020 SEC Player of the Year (coaches) and to the All-SEC First Team (coaches and AP)
- Tabbed the USBWA District IV Player of the Year and to the USBWA All-District IV Team and the NABC All-District 20 Second Team
- CBS Sports, The Athletic and Bleacher Reporter awarded him with All-America Third Team honors · All-America honorable mention from the AP
- Led UK in scoring (16.1 points per game), 3-pointers (62) and 3-point shooting (42.8%) this season
- Three-time SEC Player of the Week and first Wildcat in school history to win in back-to-back weeks
- Became UK's go-to player with countless key 3-pointers and free throws late in games • ESPN's Dick Vitale: "The kid likes the pressure. He enjoys the moment"
- Scored in double figures in 20 straight to end the season, the best stretch by a Wildcat since Malik Monk's 30 games in 2016-17, totaling 20 or more points in six of the last 13 games
- Averaged 18.6 points with 50 3-pointers on 47.2% shooting from 3 during the run
- Averaged 19.1 points, 4.8 boards per game with 29 3-pointers (on 59.2% shooting) in road games
- Calipari on Quickley's breakthrough season: "The kid lives in the gym. He's kind of like Tyler (Herro). He's like Shai (Gilgeous-)Alexander, those guys. He's just like them"
- Shot 92.3% from the free-throw line, second in school history and third nationally
- Made 30 of 31 at the line when it was a two-possession game with three minutes or less
- Career-high 30 points at Texas A&M, the first Wildcat with 30 points since Gilgeous-Alexander scored 30 vs. Vanderbilt on Jan. 30, 2018
- Made a career-high eight 3-pointers -- two off the school record -- and 11 of 19 shots overall
- First UK player with back-to-back games of 25 points or more since Monk in 2016-17
- Scored 22 points in the second half with four 3-pointers en-route to 26 points vs. Florida • With UK trailing 40-33, scored 20 of the Wildcats' next 28 points
- Made 14 of 14 free throws vs. Mississippi State, tying the school record for most free throws without a miss (first time since Jodie Meeks on Jan. 13, 2009 at Tennessee)
- Lived up to his big-shot billing with 21 points at Texas Tech
- Recorded 18 points, including 14 in the second half and overtime, with two 3-pointers in the win over No. 3/4 Louisville
- Held Jordan Nwora, who entered averaging 21.2 points, to eight points on 2-of-10 shooting

Birthday: June 17

Parents: Nitrease and Marcellous Quickely

Major: Undeclared/exploratory studies in agriculture

#### Two things to know

The best movie he saw this summer was Avenaers: Endaame and his favorite restaurant in Lexington is Indi's

#### Did vou know?

Favorite class is communications but he also excels musically and can play the saxaphone, the piano and the

Opponent	Date	GS	Min	FG-A	Pct.	3FG-A	Pct.	FT-A	Pct.	Off-Def-Tot	PF	Ast	то	Blk	Stl	Pts
vs. Michigan St.	11/5/19	*	30	1-6	.167	1-4	.250	7-8	.875	0-5-5	2	2	1	0	2	10
EKU	11/8/19	*	28	4-10	.400	1-3	.333	7-7	1.000	1-2-3	2	5	1	0	0	16
EVANSVILLE	11/12/19	*	35	5-12	.417	1-4	.250	5-5	1.000	2-7-9	2	1	3	0	0	16
UTAH VALLEY	11/18/19		DNP -	- Chest	contusio	on										
MT. ST. MARY'S	11/22/19		21	5-8	.625	3-4	.750	0-0	.000	0-2-2	2	0	1	0	0	13
LAMAR	11/24/19		19	3-7	.429	1-4	.250	4-5	.800	0-1-1	3	3	2	0	2	11
UAB	11/29/19		20	3-6	.500	1-2	.500	2-2	1.000	1-3-4	0	0	2	0	0	9
FDU	12/7/19		21	2-8	.250	1-3	.333	2-2	1.000	0-1-1	0	3	1	0	0	7
GEORGIA TECH	12/14/19	*	36	6-12	.500	2-6	.333	2-2	1.000	1-2-3	2	2	3	0	2	16
vs. Utah	12/18/19	*	32	2-10	.200	0-4	.000	0-0	.000	1-3-4	3	2	0	0	2	4
vs. Ohio State	12/21/19		30	4-11	.364	1-5	.200	0-0	.000	1-2-3	3	2	1	0	1	9
LOUISVILLE	12/28/19		37	4-11	.364	2-6	.333	8-8	1.000	0-3-3	2	1	1	0	0	18
MISSOURI	1/4/20		33	5-9	.556	4-8	.500	9-9	1.000	0-3-3	1	1	2	1	1	23
at Georgia	1/7/20		34	5-10	.500	3-3	1.000	2-3	.667	2-3-5	2	2	0	0	2	15
ALABAMA	1/11/20		34	6-10	.600	5-6	.833	2-2	1.000	0-5-5	1	3	1	0	1	19
at South Carolina	1/15/20		34	6-9	.667	2-4	.500	6-7	.857	0-6-6	4	2	2	0	1	20
at Arkansas	1/18/20	*	40	3-14	.214	1-5	.200	6-7	.857	4-6-10	2	2	2	0	0	13
GEORGIA	1/21/20	*	36	3-7	.429	1-5	.200	5-6	.833	0-4-4	5	2	1	1	0	12
at Texas Tech	1/25/20	*	42	7-17	.412	4-8	.500	3-4	.750	1-5-6	2	1	6	1	1	21
VANDERBILT	1/29/20	*	37	3-13	.231	0-2	.000	5-5	1.000	1-3-4	3	2	0	0	0	11
at Auburn	2/1/20	*	32	6-13	.462	2-4	.500	9-10	.900	0-5-5	5	2	0	0	0	23
MISSISSIPPI ST.	2/4/20	*	38	3-11	.273	1-6	.167	14-14	1.000	0-4-4	0	1	1	0	0	21
at Tennessee	2/8/20	*	29	5-9	.556	2-3	.667	6-7	.857	0-0-0	2	0	1	0	0	18
at Vanderbilt	2/11/20	*	37	4-12	.333	3-4	.750	7-7	1.000	0-5-5	3	3	2	0	1	18
OLE MISS	2/15/20	*	39	4-15	.267	1-8	.125	8-10	.800	0-3-3	0	2	1	0	0	17
at LSU	2/18/20	*	37	7-12	.583	2-4	.500	5-6	.833	0-4-4	3	5	1	0	3	21
FLORIDA	2/22/20	*	38	8-17	.471	4-6	.667	6-6	1.000	0-2-2	1	0	1	0	3	26
at Texas A&M	2/25/20	*	37	11-19	.579	8-12	.667	0-0	.000	0-5-5	3	2	3	1	1	30
AUBURN	2/29/20	*	<40	3-10	.300	1-5	.200	11-11	1.000	0-12-12	4	2	1	0	1	18
TENNESSEE	3/3/20	*	39	5-16	.313	2-5	.400	3-3	1.000	0-3-3	3	3	4	0	3	15
at Florida	3/7/20	*	21	5-8	.625	2-2	1.000	0-0	.000	1-1-2	5	0	3	0	0	12

							Caree	r Sta	tistics							
Year	GP-GS	Min-Avg	FG-FGA	Pct	3FG-FGA	Pct	FT-FTA	Pct	Off-Def-Tot-Avg	PF-FO	Ast	то	Blk	Stl	Pts	Avg
2018-19	37-7	684-18.5	55-148	.372	30-87	.345	53-64	.828	2-63-65-1.8	44-0	44	33	1	16	193	5.2
2019-20	30-20	987-32.9	138-332	.416	62-145	.428	144-156	.923	16-110-126-4.2	70-3	56	48	4	27	482	16.1
TOTAL	67-27	1671-24.9	193-480	.402	92-232	.397	197-220	.895	18-173-191-2.9	114-3	100	81	5	43	675	10.1

## **JOHNNY JUZANG**



## Freshman | Guard | 6-6 | 214 lbs | Los Angeles | Harvard-Westlake

## 💆 @JohnnyJuzang \mid 🎯 @jsilky5

#### 2019-20 SEASON/CAREER HIGHS

Points

13. at Tennessee (2/8/20) Season Career 13, at Tennessee (2/8/20)

Rebounds

Season 7, vs. EKU (11/8/19) Career 7, vs. EKU (11/8/19)

Field Goals

Season 4, 2x, last at Florida (3/7/20) 4, 2x, last at Florida (3/7/20) Career

Field Goals Attempted

Season 6, at Florida (3/7/20) Career 6, at Florida (3/7/20)

3-Point Field Goals

3. at Tennessee (2/8/20) Season 3, at Tennessee (2/8/20) Career 3-Point Field Goals Attempted

Season

4, 2x, last at Florida (3/7/20) Career 4, 2x, last at Florida (3/7/20)

Free Throws

4, vs. UTAH VALLEY (11/18/19) Season 4, vs. UTAH VALLEY (11/18/19) Career

Free Throws Attempted

4, vs. UTAH VALLEY (11/18/19) Season 4, vs. UTAH VALLEY (11/18/19) Career

Assists

Season 2. at Florida (3/7/20) Career 2, at Florida (3/7/20)

Steals

2. vs. FDU (12/7/19) Season Career 2, vs. FDU (12/7/19)

**Blocks** 

Season 1, 2x, last vs. TENNESSEE (3/3/20) 1, 2x, last vs. TENNESSEE (3/3/20) Career

Minutes

Season 33, at Florida (3/7/20) 33, at Florida (3/7/20) Career

MISCELLANEOUS	2019-20	CAREER
Dunks	0	0
Double-Figure		
Scoring Games	2	2
Double-Figure		
Rebounding Games	0	0
Games With		
Double-Double	0	0
Games Led UK		
in Scoring	0	0
Games Led UK		
in Rebounding	0	0
Games Led UK		
in Assists	0	0
Games Led UK		
in Steals	2	2
Games Led UK		
in Blocks	1	1
Games With		
3+ Assists	0	0
Games With		
3+ Blocks	0	0
Games With		
3+ Steals	0	0
Games With		
3+ 3-Pointers	1	1

• Entered the NCAA transfer portal on March 27

• Appeared in 28 games with two starts in his freshman season

• Played a career-high 33 minutes and notched his second double-figure scoring game with 10 points and two 3-pointers in the 18-point comeback at Florida

• Career day at Tennessee, posting career highs with 13 points, four field goals made and three 3-pointers in 24 minutes

• Grabbed a key offensive rebound -- what John Calipari called the most important rebound of the game -- and made the putback in the second half

 $\bullet$  Juzang on the persistence that led to his breakthrough game: "If you have a clear vision and goal in mind of what you want to do, you're going to keep pushing"

• Made 10 of his final 20 3-point shots to end the season

• After earning more minutes with a strong five-rebound performance at South Carolina, played 17 big minutes in the win at Arkansas, tying his then-career high of five points, including a 3-pointer

• Followed vs. Georgia with career highs in points (six) and field goals (three)

• On his midseason emergence, Calipari said, "He just has a nose for the ball. He makes the plays'

• Recorded his first career start against Fairleigh Dickinson and played 22 minutes

• Grabbed seven rebounds in 20 minutes vs. Eastern Kentucky

• Late add to the 2019 class after reclassifying

• Ranked No. 34 prospect by the Recruiting Services Consensus Index

• Averaged 23.0 points, 8.5 rebounds and 3.4 assists per game during his junior season

• Named Mission League MVP

• All-California Interscholastic Federation First Team pick

 Harvard-Westlake claimed the CIF championship and the Mission League Championship for the first time since 2011 during his junior season

Finalist for the U17 Team USA squadsaid

Birthday: March 17

Parents: Hanh and Maxie Juzana

Major: Marketing

Most prized possession is ... Reading journal and books

Did you know?

He was an honor roll student in high school and his brother, Christian, plays basketball at Harvard

					Gam	e-By-	Gam	e 5t -	atisti	ics						
Opponent	Date	GS	Min	FG-A	Pct.	3FG-A	Pct.	FT-A	Pct.	Off-Def-Tot	PF	Ast	то	Blk	Stl	Pts
vs. Michigan St.	11/5/19		2	0-0	.000	0-0	.000	0-0	.000	0-0-0	1	0	0	0	0	0
EKU	11/8/19		20	0-4	.000	0-2	.000	0-0	.000	1-6-7	1	1	1	0	0	0
EVANSVILLE	11/12/19		12	1-1	1.000	1-1	1.000	0-0	.000	0-2-2	0	0	0	0	0	3
UTAH VALLEY	11/18/19		18	0-2	.000	0-2	.000	4-4	1.000	1-1-2	3	1	1	0	1	4
MT. ST. MARY'S	11/22/19		9	0-4	.000	0-2	.000	0-0	.000	0-3-3	0	0	0	0	0	0
LAMAR	11/24/19		14	1-3	.333	0-2	.000	0-0	.000	0-1-1	1	0	0	0	0	2
UAB	11/29/19		13	2-4	.500	1-2	.500	0-0	.000	2-0-2	1	0	0	0	0	5
FDU	12/7/19	*	22	1-5	.200	0-2	.000	2-2	1.000	1-2-3	0	1	0	0	2	4
GEORGIA TECH	12/14/19		4	0-1	.000	0-0	.000	0-0	.000	0-0-0	0	0	1	0	0	0
vs. Utah	12/18/19		3	0-0	.000	0-0	.000	0-0	.000	0-0-0	0	0	2	0	0	0
vs. Ohio State	12/21/19		8	1-3	.333	0-1	.000	0-0	.000	0-3-3	3	0	0	0	0	2
LOUISVILLE	12/28/19		2	0-0	.000	0-0	.000	0-0	.000	0-1-1	0	0	0	0	0	0
MISSOURI	1/4/20		DNP	- Illness	;											
at Georgia	1/7/20		DNP	- Illness	;											
ALABAMA	1/11/20		DNP	- Coach	's decisi	on										
at South Carolina	1/15/20		8	1-4	.250	0-1	.000	0-0	.000	1-4-5	1	0	0	0	0	2
at Arkansas	1/18/20		17	2-5	.400	1-2	.500	0-0	.000	0-1-1	1	0	0	0	0	5
GEORGIA	1/21/20		18	3-5	.600	0-2	.000	0-2	.000	2-1-3	0	1	0	0	0	6
at Texas Tech	1/25/20		9	2-3	.667	1-2	.500	0-0	.000	0-1-1	3	0	1	0	1	5
VANDERBILT	1/29/20		15	1-4	.250	0-2	.000	0-0	.000	0-3-3	0	0	0	1	0	2
at Auburn	2/1/20		15	1-3	.333	1-2	.500	0-0	.000	0-2-2	3	0	2	0	0	3
MISSISSIPPI ST.	2/4/20		5	0-0	.000	0-0	.000	0-0	.000	0-1-1	0	0	0	0	0	0
at Tennessee	2/8/20		24	4-4	1.000	3-3	1.000	2-2	1.000	1-0-1	2	1	1	0	1	13
at Vanderbilt	2/11/20		10	1-2	.500	0-0	.000	0-0	.000	1-1-2	2	0	0	0	0	2
OLE MISS	2/15/20		16	1-4	.250	1-4	.250	2-2	1.000	1-1-2	0	0	1	0	0	5
at LSU	2/18/20		9	1-4	.250	1-2	.500	0-0	.000	0-0-0	1	1	0	0	0	3
FLORIDA	2/22/20	*	10	0-1	.000	0-1	.000	0-0	.000	1-2-3	0	0	1	0	0	0
at Texas A&M	2/25/20		6	0-2	.000	0-2	.000	0-0	.000	0-1-1	1	1	1	0	0	0
AUBURN	2/29/20		9	0-0	.000	0-0	.000	0-0	.000	0-0-0	2	0	1	0	0	0
TENNESSEE	3/3/20		16	2-3	.667	2-2	1.000	0-0	.000	0-3-3	1	0	1	1	0	6
at Florida	3/7/20		33	4-6	.667	2-4	.500	0-0	.000	1-1-2	1	2	1	0	0	10

						I	Career	Statis	tics							
Year	GP-GS	Min-Avg	FG-FGA	Pct	3FG-FGA	Pct	FT-FTA	Pct	Off-Def-Tot-Avg	PF-FO	Ast	то	Blk	Stl	Pts	Avg
2019-20	28-2	348-12.4	29-77	.377	14-43	.326	10-12	.833	13-41-54-1.9	28-0	9	15	2	5	82	2.9
TOTAL	28-2	348-12.4	29-77	.377	14-43	.326	10-12	.833	13-41-54-1.9	28-0	9	15	2	5	82	2.9

## **DONTAIE ALLEN**



Freshman | Guard | 6-6 | 200 lbs | Falmouth, Ky. | Pendleton County

## 2019-20 SEASON/CAREER HIGHS

 Points

 Season

 Career

 Rebounds

Career -Field Goals Season -

Career -Field Goals Attempted

**3-Point Field Goals**Season Career -

3-Point Field Goals Attempted

Career Free Throws

Season

Season -Career -

Free Throws Attempted Season -

Career -Assists Season -

Career Steals
Season Career -

Blocks
Season Career Minutes

Season -Career -

MISCELLANEOUS	2019-20	CAREER	
Dunks	0	0	
Double-Figure			Ī
Scoring Games	0	0	
Double-Figure			
Rebounding Games	0	0	
Games With			
Double-Double	0	0	
Games Led UK			
in Scoring	0	0	
Games Led UK			
in Rebounding	0	0	
Games Led UK			
in Assists	0	0	
Games Led UK			
in Steals	0	0	
Games Led UK			
in Blocks	0	0	
Games With			
3+ Assists	0	0	
Games With			
3+ Blocks	0	0	
Games With			
3+ Steals	0	0	
Games With			
3+ 3-Pointers	0	0	

#### @dontaieallen11



atay.allen.3139

 Suffered a torn ACL in his left knee during his senior high school season, limiting his final year to just 13 games

 Made his debut in practice in at the beginning of January but did not play this season

- Top-100 prospect by Recruiting Services Consensus Index
- Became the first in-state signee for Kentucky since 2013
- 18th player in program history to earn Kentucky Mr. Basketball honors
- All-State First Team selection
- Concluded high school career with 3,255 points, 11th all-time in state history
- Also snared 1,228 career rebounds, the 22nd-best mark in state history
- Great size and frame, including a team-high-tying hand width of 11.5 inches
- Averaged 42.9 points and 14.2 boards per game during his senior season
- Dropped 50 or more points in six of his first 12 games
- Averaged 31.8 points and 11.4 rebounds per game during his junior season
- Shot 59.1% from the floor and 39.6% from 3-point range



Birthday: Nov. 5

Parents: April and Tony Thomas

**Major:** Undeclared/exploratory studies in agriculture

Things to know

Nickname is "D-Tay" and he chose his number because it's his favorite number (1), twice

Did vou know?

His cousin is NFL quarterback, Russell Wilson

Opponent	Date	GS	Min	FG-A	Pct.	3FG-A	Pct.	FT-A	Pct.	0	ff-Def-T	ot P	F	Ast	то	Blk	Stl	Pts
vs. Michigan St.	11/5/19			- Left kr														
EKU	11/8/19		DNP	- Left kr	nee													
EVANSVILLE	11/12/19		DNP	- Left kr	nee													
UTAH VALLEY	11/18/19			- Left kr														
MT. ST. MARY'S	11/22/19		DNP	- Left kr	nee													
LAMAR	11/24/19		DNP	- Left kı	nee													
UAB	11/29/19		DNP	- Left kı	nee													
FDU	12/7/19		DNP	- Left kr	nee													
GEORGIA TECH	12/14/19		DNP	- Left kr	nee													
vs. Utah	12/18/19		DNP	- Left kr	nee													
vs. Ohio State	12/21/19		DNP	- Left kr	nee													
LOUISVILLE	12/28/19		DNP	- Left kr	nee													
MISSOURI	1/4/20		DNP	- Left kr	nee													
at Georgia	1/7/20		DNP	- Left kr	nee													
ALABAMA	1/11/20		DNP	- Left kr	nee													
at South Carolina	1/15/20		DNP	- Left kr	nee													
at Arkansas	1/18/20		DNP	- Left kr	nee													
GEORGIA	1/21/20		DNP	- Left kr	nee													
at Texas Tech	1/25/20		DNP	- Left kr	nee													
VANDERBILT	1/29/20		DNP	- Left kr	nee													
at Auburn	2/1/20		DNP	- Left kr	nee													
MISSISSIPPI ST.	2/4/20		DNP	- Left kr	nee													
at Tennessee	2/8/20		DNP	- Left kr	nee													
at Vanderbilt	2/11/20		DNP	- Left kr	nee													
OLE MISS	2/15/20		DNP	- Left kr	nee													
at LSU	2/18/20		DNP	- Left kr	nee													
FLORIDA	2/22/20			- Left kr														
at Texas A&M	2/25/20		DNP	- Left kr	nee													
AUBURN	2/29/20			- Left kr														
TENNESSEE	3/3/20		DNP	- Left kr	nee													
at Florida	3/7/20		DNP	- Left kr	nee													

	Career Statistics														
Year	GP-GS	Min-Avg	FG-FGA	Pct	3FG-FGA Pct	FT-FTA	Pct	Off-Def-Tot-Avg	PF-FO	Ast	то	Blk	Stl	Pts	Avg
2019-20	)														
TOTAL															





## Freshman | Forward | 6-7 | 205 lbs | Fort Wayne, Ind. | La Lumiere School

#### @KeionB 12



@klbj.xii

#### 2019-20 SEASON/CAREER HIGHS

**Points** 

Season 15, vs. FDU (12/7/19) Career 15, vs. FDU (12/7/19)

Rebounds

Season 9, vs. Tennessee (2/8/20) Career 9, vs. Tennessee (2/8/20)

**Field Goals** 

6. vs. FDU (12/7/19) Season Career 6, vs. FDU (12/7/19)

**Field Goals Attempted** 

11. vs. FDU (12/7/19) Season 11, vs. FDU (12/7/19) Career

3-Point Field Goals

Season 2, at Florida (3/7/20) 2, at Florida (3/7/20) Career

3-Point Field Goals Attempted

2, 7x, last at Florida (3/7/20) Season 2, 7x, last at Florida (3/7/20) Career

Free Throws

4, vs. Arkansas (1/18/20) Season Career 4, vs. Arkansas (1/18/20)

Free Throws Attempted

6. 2x. vs. Arkansas (1/18/20) Season Career 6, 2x, vs. Arkansas (1/18/20)

Assists

Season 1, 6x, last vs. Ohio State (12/21/19) Career 1, 6x, last vs. Ohio State (12/21/19)

Steals

Season 2, 2x, last at Florida (3/7/20) 2, 2x, last at Florida (3/7/20) Career

**Blocks** Season

2, vs. Ohio State (12/21/19) Career 2, vs. Ohio State (12/21/19)

Minutes

27. at Florida (3/7/20) Season Career 27, at Florida (3/7/20)

MISCELLANEOUS	2019-20	CAREER
Dunks	9	9
Double-Figure		
Scoring Games	5	5
Double-Figure		
Rebounding Games	0	0
Games With		
Double-Double	0	0
Games Led UK		
in Scoring	0	0
Games Led UK		
in Rebounding	2	2
Games Led UK		
in Assists	0	0
Games Led UK		
in Steals	2	2
Games Led UK		
in Blocks	2	2
Games With		
3+ Assists	0	0
Games With		
3+ Blocks	0	0
Games With		
3+ Steals	0	0
Games With		
3+ 3-Pointers	0	0

- Played in all 31 games with six starts and five double-figure scoring games in his freshman
- Played a career-high 27 minutes in the 18-point comeback at Florida, posting his fifth double-figure scoring game of the season with 10 points, including a career-high two 3-pointers
- After coming up with a key defensive rebound, hit the game-clinching free throws in the final seconds vs. Ole Miss
- Grabbed a career-high nine rebounds in 26 minutes at Tennessee
- Emerged as a spark in the games at Arkansas and vs. Georgia, posting 10 points and seven rebounds vs. the Razorbacks and eight points and five rebounds vs. the Bulldogs, igniting game-changing runs in both games
  - Associate head coach Kenny Payne on Brooks' late contributions at Arkansas: "I'm so proud of him. ... He stood up and he came through for us. Really big. Big day for him"
- Scored a career-high 15 points to go along with five rebounds vs. Fairleigh Dickinson on 6-of-11 shooting in an efficient 16 minutes of action
- · Posted his first double-figure scoring game as a Wildcat against Eastern Kentucky with 11 points
- · Ranked the No. 24 overall player by the Recruiting Services Consensus Index
- Averaged 20.1 points and 7.5 rebounds per game for La Lumiere School, which appeared in the GEICO High School Nationals
- In the semifinals of that tournament scored a team-high 20 points
- USA Today All-USA Boys Basketball Honorable Mention
- . Underrated athlete who is considered to be one of the best dunkers on the team with a 37-inch vertical
- Tabbed the Wayne Area Player of the Year and Fort Wayne News Player of the Year

Birthday: Aug. 7

Parents: Keion Sr. and Sarit Brooks

Major: Undeclared/exploratory studies in agriculture

Chose his number because .. It's the same number his dad wore in high school

Did you know?

He was an honor roll student in high school and his grandparents have been his life's greatest influences

Game-By-Game	<b>Statistics</b>
--------------	-------------------

Opponent	Date	GS	Min	FG-A	Pct.	3FG-A	Pct.	FT-A	Pct.	Off-Def-Tot	PF	Ast	то	Blk	Stl	Pts
vs. Michigan St.	11/5/19		15	0-3	.000	0-2	.000	0-0	.000	0-2-2	2	0	1	0	0	0
EKU	11/8/19		20	5-7	.714	0-0	.000	1-6	.167	4-4-8	1	0	3	0	0	11
EVANSVILLE	11/12/19		21	3-8	.375	0-1	.000	0-0	.000	2-2-4	1	1	0	0	0	6
UTAH VALLEY	11/18/19		14	2-3	.667	0-0	.000	1-2	.500	0-4-4	1	0	0	0	0	5
MT. ST. MARY'S	11/22/19		18	1-3	.333	0-1	.000	0-1	.000	0-3-3	1	1	0	0	1	2
LAMAR	11/24/19		15	3-6	.500	1-2	.500	2-2	1.000	1-2-3	0	0	1	0	0	9
UAB	11/29/19		21	2-5	.400	1-1	1.000	0-0	.000	0-4-4	0	1	1	0	0	5
FDU	12/7/19		16	6-11	.545	1-2	.500	2-2	1.000	2-3-5	3	1	2	1	1	15
GEORGIA TECH	12/14/19		26	4-7	.571	0-0	.000	2-2	1.000	1-3-4	1	1	0	1	1	10
vs. Utah	12/18/19		18	4-8	.500	0-2	.000	0-0	.000	2-1-3	2	0	1	0	0	8
vs. Ohio State	12/21/19		9	0-3	.000	0-0	.000	0-0	.000	1-0-1	0	1	1	2	0	0
LOUISVILLE	12/28/19	*	25	0-4	.000	0-2	.000	2-2	1.000	1-0-1	2	0	2	1	1	2
MISSOURI	1/4/20	*	11	1-3	.333	0-1	.000	1-1	1.000	0-1-1	1	0	1	0	0	3
at Georgia	1/7/20	*	14	3-4	.750	0-0	.000	0-0	.000	1-0-1	1	0	2	0	0	6
ALABAMA	1/11/20	*	10	1-2	.500	0-0	.000	0-0	.000	0-0-0	2	0	1	0	0	2
at South Carolina	1/15/20	*	13	0-5	.000	0-2	.000	0-0	.000	3-4-7	3	0	1	1	2	0
at Arkansas	1/18/20		17	3-4	.750	0-0	.000	4-6	.667	1-6-7	2	0	3	1	1	10
GEORGIA	1/21/20		16	4-7	.571	0-0	.000	0-1	.000	3-2-5	2	0	1	1	0	8
at Texas Tech	1/25/20		7	0-0	.000	0-0	.000	0-0	.000	0-0-0	0	0	1	0	0	0
VANDERBILT	1/29/20		11	0-2	.000	0-1	.000	0-0	.000	0-2-2	0	0	0	1	0	0
at Auburn	2/1/20		22	2-2	1.000	0-0	.000	0-0	.000	0-2-2	4	0	0	1	0	4
MISSISSIPPI ST.	2/4/20		5	0-1	.000	0-0	.000	0-0	.000	1-0-1	2	0	0	0	0	0
at Tennessee	2/8/20		26	2-5	.400	0-0	.000	0-0	.000	3-6-9	4	0	1	0	0	4
at Vanderbilt	2/11/20		13	2-3	.667	0-0	.000	0-0	.000	1-2-3	1	0	0	1	0	4
OLE MISS	2/15/20		11	0-2	.000	0-0	.000	2-2	1.000	1-5-6	2	0	1	1	0	2
at LSU	2/18/20		15	1-3	.333	0-0	.000	0-0	.000	1-2-3	1	0	0	0	1	2
FLORIDA	2/22/20		10	1-2	.500	0-0	.000	0-0	.000	0-3-3	0	0	0	0	0	2
at Texas A&M	2/25/20		2	0-0	.000	0-0	.000	0-0	.000	0-0-0	2	0	0	0	0	0
AUBURN	2/29/20		12	2-3	.667	0-0	.000	0-0	.000	1-2-3	2	0	1	0	1	4
TENNESSEE	3/3/20		10	2-2	1.000	0-0	.000	0-0	.000	1-0-1	0	0	0	1	0	4
at Florida	3/7/20	*	27	4-5	.800	2-2	1.000	0-0	.000	0-3-3	3	0	0	0	2	10

	Career Statistics															
Year	GP-GS	Min-Avg	FG-FGA	Pct	3FG-FGA	Pct	FT-FTA	Pct	Off-Def-Tot-Avg	PF-FO	Ast	TO	Blk	Stl	Pts	Avg
2019-20	31-6	470-15.2	58-123	.472	5-19	.263	17-27	.630	31-68-99-3.2	46-0	6	25	13	11	138	4.5
TOTAL	31-6	470-15.2	58-123	.472	5-19	.263	17-27	.630	31-68-99-3.2	46-0	6	25	13	11	138	4.5





## Junior | Guard | 6-0 | 185 lbs | Littleton, Colo. | Chatfield

#### 2019-20 SEASON/CAREER HIGHS

Points Season

Career 5, at Denver (11/12/17)

Rebounds Season

Career 4, vs. UC RIVERSIDE (1/24/18)

Field Goals

Season

Career 1, 4x, last at Hawaii (2/24/18)

Field Goals Attempted

Season 1, vs. MT. ST. MARY'S (11/22/19) Career 3, at Hawaii (2/24/18)

3-Point Field Goals

Season

Career 1, 2x, last vs. CHAPMAN (11/14/17)

3-Point Field Goals Attempted

Season

Career 1, 8x, last at Hawaii (2/24/18)

Free Throws

Season -

Career 2, 2x, last vs. UC RIVERSIDE (1/24/18)

Free Throws Attempted

Season -

Career 2, 2x, last vs. UC RIVERSIDE (1/24/18)

**Assists** Season

Career 4, vs. CHAPMAN (11/14/17)

Steals

Season 1, 2x, last vs. LAMAR (11/24/19) Career 1, 4x, last vs. LAMAR (11/24/19)

Blocks Season Career

Minutes

Season 1, 3x, last vs. FDU (12/7/19)
Career 14, vs. UC RIVERSIDE (1/24/18)

MISCELLANEOUS	2019-20	CAREER*
Dunks	0	0
Double-Figure		
Scoring Games	0	0
Double-Figure		
Rebounding Games	0	0
Games With		
Double-Double	0	0
Games Led UK		
in Scoring	0	0
Games Led UK		
in Rebounding	0	0
Games Led UK		
in Assists	0	2
Games Led UK		
in Steals	0	0
Games Led UK		
in Blocks	0	0
Games With		
3+ Assists	0	2
Games With		
3+ Blocks	0	0
Games With		
3+ Steals	0	0
Games With		
3+ 3-Pointers	0	0
*includes UC Irvine/Division I	statistics	

#### @Riley\_Welch

@ @riley\_welch

h | 🖪 @Riley.Welch.UK

• Made four appearances with two steals in 2019-20

 Made first appearance as a Wildcat in regular-season action vs. Eastern Kentucky and recorded a steal

- Saw action in 27 games a season ago at the College of the Desert
- Averaged 8.2 points, 5.0 assists and 3.5 rebounds per game
- Dished out a team-high 134 assists and sunk 31 shots from beyond the arc
- Scored a career-high 29 points vs. San Jacinto on 9-of-11 shooting and 10 of 11 from the free-throw line
- Played at UC Irvine his freshman season, appearing in 27 games
- Saw double-digit minutes four times
- Scored five points in his collegiate debut at Denver
- Played for Chatfield High School to conclude his prep career

• Won a league or county championship during all four years of his high school career

- 2016 Chauncey Billups regional champion
- School reached the Colorado High School Activities Association Final Four in 2016
- Two-time All-Conference performer
- Academic All-State

Birthday: Sept. 26

Parents: John and Jean Welch

Major: Liberal studies

#### Of note

His dad, John, is an assistant with the Los Angeles Clippers and has coached in the NBA for more than 15 years. He also played for UNLV

#### Did vou know?

He is a vegetarian and enjoys relaxing at the beach in his free time

Opponent	Date G	S Min	FG-A	Pct.	3FG-A	Pct.	FT-A	Pct.	Off-Def-Tot	PF	Ast	TO	Blk	Stl	Pts
vs. Michigan St.	11/5/19	DNP	- Coach	's Decis	ion										
EKU	11/8/19	>0	0-0	.000	0-0	.000	0-0	.000	0-0-0	0	0	0	0	1	0
EVANSVILLE	11/12/19	DNP	- Coach	's decis	ion										
UTAH VALLEY	11/18/19	DNP	- Coach	's decis	ion										
MT. ST. MARY'S	11/22/19	1	0-1	.000	0-0	.000	0-0	.000	0-0-0	0	0	0	0	0	0
LAMAR	11/24/19	1	0-0	.000	0-0	.000	0-0	.000	0-0-0	0	0	0	0	1	0
UAB	11/29/19	DNP	- Coach	's decis	ion										
FDU	12/7/19	1	0-0	.000	0-0	.000	0-0	.000	0-0-0	0	0	0	0	0	0
GEORGIA TECH	12/14/19	DNP	- Coach	's decis	ion										
vs. Utah	12/18/19	DNP	- Coach	's decis	ion										
vs. Ohio State	12/21/19	DNP	- Coach	's decis	ion										
LOUISVILLE	12/28/19	DNP	- Coach	's decis	ion										
MISSOURI	1/4/20	DNP	- Coach	's decis	ion										
at Georgia	1/7/20	DNP	- Coach	's decis	ion										
ALABAMA	1/11/20	DNP	- Coach	's decis	ion										
at South Carolina	1/15/20	DNP	- Coach	's decis	ion										
at Arkansas	1/18/20	DNP	- Coach	's decis	ion										
GEORGIA	1/21/20	DNP	- Coach	's decis	ion										
at Texas Tech	1/25/20	DNP	- Coach	's decis	ion										
VANDERBILT	1/29/20	DNP	- Coach	's decis	ion										
at Auburn	2/1/20	DNP	- Coach	's decis	ion										
MISSISSIPPI ST.	2/4/20	DNP	- Coach	's decis	ion										
at Tennessee	2/8/20	DNP	- Coach	's decis	ion										
at Vanderbilt	2/11/20	DNP	- Coach	's decis	ion										
OLE MISS	2/15/20	DNP	- Coach	's decis	ion										
at LSU	2/18/20	DNP	- Coach	's decis	ion										
FLORIDA	2/22/20	DNP	- Coach	's decis	ion										
at Texas A&M	2/25/20	DNP	- Coach	's decis	ion										
AUBURN	2/29/20	DNP	- Coach	's decis	ion										
TENNESSEE	3/3/20	DNP	- Coach	's decis	ion										
at Florida	3/7/20	DNP	- Coach	's decis	ion										

	Career Statistics															
Year	GP-GS	Min-Avg	FG-FGA	Pct	3FG-FGA	Pct	FT-FTA	Pct	Off-Def-Tot-Avg	PF-FO	Ast	то	Blk	Stl	Pts	Avg
2017-18	27-0	143-5.3	4-13	.308	2-8	.250	4-5	.800	2-12-14-0.5	22-0	15	7	0	2	14	0.5
2019-20	4-0	3-0.8	0-1	.000	0-0	.000	0-0	.000	0-0-0-0.0	0-0	0	0	0	2	0	0.0
TOTAL	31-0	146-4.7	4-14	.286	2-8	.250	4-5	.800	2-12-14-0.5	22-0	15	7	0	4	14	0.5

# 14

### BRENNAN CANADA

Freshman | Forward | 6-6 | 198 lbs | Mount Sterling, Ky. | George Rogers Clark

#### @brennanc14

#### @brennanc14

KENTUCKY

#### 2019-20 SEASON/CAREER HIGHS

**Points**Season Career -

Rebounds Season Career

Field Goals Season Career

Field Goals Attempted

Season -Career -

**3-Point Field Goals**Season Career -

3-Point Field Goals Attempted

Career Free Throws
Season Career -

Season

Free Throws Attempted

Season Career Assists
Season -

Career -Steals Season -

Career

Minutes

Blocks Season -Career -

Season 1, 3x, last vs. FDU (12/7/19) Career 1, 3x, last vs. FDU (12/7/19)

MISCELLANEOUS	2019-20	CAREER
Dunks	0	0
Double-Figure		
Scoring Games	0	0
Double-Figure		
Rebounding Games	0	0
Games With		
Double-Double	0	0
Games Led UK		
in Scoring	0	0
Games Led UK		
in Rebounding	0	0
Games Led UK		
in Assists	0	0
Games Led UK		
in Steals	0	0
Games Led UK		
in Blocks	0	0
Games With		
3+ Assists	0	0
Games With		
3+ Blocks	0	0
Games With		
3+ Steals	0	0
Games With		
3+ 3-Pointers	0	0

Made four appearances

 Made first appearance as a Wildcat in regular-season action vs. Eastern Kentucky

• Walk-on who is one of the best prospects from the state of Kentucky

- Capped his high school career with 1,371 career points and 776 rebounds
- Two-year captain
- Named an All-10th Region First Team selection
- Averaged 15.0 points and 9.5 rebounds per game as a senior
- Had 13 double-doubles
- Double-digit scorer over his final three seasons
- Three-time All-District Team selection and a three-time All-District Tournament Team pick
- Team claimed two District 40 titles
  - 10th Region runners-up in 2019



Parents: Lynn and Melissa Canada

Major: Marketing

Proudest basketball moment is ... Winning back-to-back district titles

Did you know?

He and UK teammate Dontaie Allen were AAU teammates and have been friends since seventh grade

#### Off-Def-Tot PF Ast TO Blk Date GS Min FG-A Pct. 3FG-A Pct. FT-A Pct. Stl Pts Opponent vs. Michigan St. 11/5/19 DNP - Coach's Decision EKU 11/8/19 >0 0-0 .000 0-0 .000 0-0 .000 0-0-0 0 0 0 0 0 **FVANSVILLE** 11/12/19 DNP - Coach's decision UTAH VALLEY 11/18/19 DNP - Coach's decision MT. ST. MARY'S 0-0 0-0 .000 0-0-0 0 0 0 0 0 11/22/19 .000 0-0 .000 0 LAMAR 11/24/19 0-0 .000 0-0 .000 0-0 .000 0-0-0 0 0 0 0 0 0 UAB 11/29/19 DNP - Coach's decision FDU 12/7/19 0-0 000 0-0 000 0-0 000 0 - 0 - 0Ω 0 Ω 0 0 0 **GEORGIA TECH** 12/14/19 DNP - Coach's decision 12/18/19 vs. Utah DNP - Coach's decision vs. Ohio State 12/21/19 DNP - Coach's decision LOUISVILLE 12/28/19 DNP - Coach's decision MISSOURI 1/4/20 DNP - Coach's decision at Georgia 1/7/20 DNP - Coach's decision 1/11/20 DNP - Coach's decision ALABAMA at South Carolina 1/15/20 DNP - Coach's decision at Arkansas 1/18/20 DNP - Coach's decision **GEORGIA** 1/21/20 DNP - Coach's decision at Texas Tech 1/25/20 DNP - Coach's decision VANDERBILT 1/29/20 DNP - Coach's decision at Auburn 2/1/20 DNP - Coach's decision MISSISSIPPI ST. 2/4/20 DNP - Coach's decision at Tennessee 2/8/20 DNP - Coach's decision at Vanderbilt 2/11/20 DNP - Coach's decision OLE MISS 2/15/20 DNP - Coach's decision at LSU 2/18/20 DNP - Coach's decision FLORIDA DNP - Coach's decision 2/22/20 at Texas A&M 2/25/20 DNP - Coach's decision AUBURN 2/29/20 DNP - Coach's decision TENNESSEE 3/3/20 DNP - Coach's decision at Florida 3/7/20 DNP - Coach's decision

							Career	Stati	stics							
Year	GP-GS	Min-Avg	FG-FGA	Pct	3FG-FGA	Pct	FT-FTA	Pct	Off-Def-Tot-Avg	PF-FO	Ast	то	Blk	Stl	Pts	Avg
2019-20	4-0	3-0.8	0-0	.000	0-0	.000	0-0	.000	0-0-0-0.0	0-0	0	1	0	0	0	0.0
TOTAL	4-0	3-0.8	0-0	.000	0-0	.000	0-0	.000	0-0-0-0.0	0-0	0	1	0	0	0	0.0



KENTUCKY



R-Freshman | Guard/Forward | 6-4 | 240 lbs | Lexington, Ky. | Lexington Catholic

@young\_payne2321 © @alexander.payne23

2019-20 SEASON/CAREER HIGHS Points

Season Career Rebounds

Season Career Field Goals

Season Career

Field Goals Attempted Season

Career 3-Point Field Goals Career

3-Point Field Goals Attempted Season

Career Free Throws Season

Career Free Throws Attempted

Season Career Assists Season

Career Steals Season

Career Blocks Season Career Minutes

Season

3+ 3-Pointers

Career MISCELLANEOUS 2019-20 CAREER Dunks Double-Figure Scoring Games Double-Figure **Rebounding Games** 0 Games With 0 Double-Double Games Led UK in Scoring 0 0 Games Led UK in Rebounding 0 Games Led UK 0 in Assists Games Led UK in Steals 0 Games Led UK in Blocks 0 0 Games With 0 0 3+ Assists Games With 0 3+ Blocks Games With 3+ Steals 0 0 Games With

0

0

• Spent his first two seasons as Wildcat rehabbing his knee after suffering an injury during his senior season in high school. Took a medical redshirt in his first season

• Began practicing in early January for the first time in his college career

• A highly-productive player out of Lexington Catholic. Scored 1,282 career points, which ranks 14th all-time in program history

• Also collected 934 career rebounds, which ranks fourth all-time in school history

• Three-year starter in high school

• Averaged 19.3 points and 8.7 rebounds a game as a senior at Lexington Catholic

Birthday: March 23

Major: Undeclared/exploratory studies in agriculture

Did you know?

The best movie he saw this summer was Tov Story 4 and his favorite restaurant in Lexington is Tekka

	•		
_			

Parents:	Kenny	and	Michelle	Payne

His favorite TV show is ... Power

Opponent	Date	GS	Min	FG-A	Pct.	3FG-A	Pct.	FT-A	Pct.	c	Off-Def-Tot	PF	Ast	то	Blk	Stl	Pts
vs. Michigan St.	11/5/19		DNP	- Right	knee												
EKU	11/8/19		DNP	- Right	knee												
EVANSVILLE	11/12/19		DNP	- Right	knee												
UTAH VALLEY	11/18/19		DNP	- Right	knee												
MT. ST. MARY'S	11/22/19		DNP	- Right	knee												
LAMAR	11/24/19		DNP	- Right	knee												
UAB	11/29/19		DNP	- Right	knee												
FDU	12/7/19		DNP	- Right	knee												
GEORGIA TECH	12/14/19		DNP	- Right	knee												
vs. Utah	12/18/19		DNP	- Right	knee												
vs. Ohio State	12/21/19		DNP	- Right	knee												
LOUISVILLE	12/28/19		DNP	- Right	knee												
MISSOURI	1/4/20		DNP	- Right	knee												
at Georgia	1/7/20		DNP	- Right	knee												
ALABAMA	1/11/20		DNP	- Right	knee												
at South Carolina	1/15/20		DNP	- Right	knee												
at Arkansas	1/18/20		DNP	- Right	knee												
GEORGIA	1/21/20		DNP	- Right	knee												
at Texas Tech	1/25/20		DNP	- Right	knee												
VANDERBILT	1/29/20		DNP	- Right	knee												
at Auburn	2/1/20		DNP	- Right	knee												
MISSISSIPPI ST.	2/4/20		DNP	- Right	knee												
at Tennessee	2/8/20		DNP	- Right	knee												
at Vanderbilt	2/11/20		DNP	- Right	knee												
OLE MISS	2/15/20		DNP	- Right	knee												
at LSU	2/18/20		DNP	- Right	knee												
FLORIDA	2/22/20		DNP	- Right	knee												
at Texas A&M	2/25/20		DNP	- Right	knee												
AUBURN	2/29/20		DNP	- Right	knee												
TENNESSEE	3/3/20		DNP	- Right	knee												
at Florida	3/7/20		DNP	- Right	knee												

	Career Statistics														
Year	GP-GS	Min-Avg	FG-FGA	Pct	3FG-FGA Pct	FT-FTA	Pct	Off-Def-Tot-Avg	PF-FO	Ast	то	Blk	Stl	Pts	Avg
2018-19															
2019-20															
TOTAL															





#### Sophomore | Forward | 6-10 | 228 lbs | Fort Pierce, Fla. | Wheeler

#### **■ @EJMontgomery23**

0

#### @ mont23

#### 2019-20 SEASON/CAREER HIGHS

Points

Season 25, vs. FDU (12/7/19) Career 25, vs. FDU (12/7/19)

Rebounds

Season 10. 2x. last at Texas A&M (2/25/20) 13, vs. SOUTH CAROLINA (2/5/19) Career

Field Goals

Season 12, vs. FDU (12/7/19) Career 12, vs. FDU (12/7/19)

**Field Goals Attempted** 

16, vs. FDU (12/7/19) 16, vs. FDU (12/7/19) Career

3-Point Field Goals

1, vs. MT. ST. MARY'S (11/22/19) Season 1, 3x, last vs. MT. ST. MARY'S (11/22/19) Career

3-Point Field Goals Attempted

Season 2, vs. LAMAR (11/24/19) 2, 2x, last vs. LAMAR (11/24/19) Career

Free Throws

Season 4, 2x, last at Vanderbilt (2/11/20) Career 4, 2x, last at Vanderbilt (2/11/20)

Free Throws Attempted

5. 2x. last vs. MISSISSIPPI ST. (2/4/20) Season Career 5, 2x, last vs. MISSISSIPPI ST. (2/4/20)

Assists

Season 3, at Texas A&M (2/25/20) Career 3, at Texas A&M (2/25/20)

Steals

Season 3, vs. MISSISSIPPI STATE (2/4/20) 3, 2x, last vs. MISSISSIPPI ST. (2/4/20) Career

Blocks

3. 4x. last at Vanderbilt (2/11/20) Season 4, at Ole Miss (3/5/19) Career

Minutes

Season 38, at Texas A&M (2/25/20) Career 38, at Texas A&M (2/25/20)

MISCELLANEOUS	2010 20	CAREER
Dunks	17	35
Double-Figure		_
Scoring Games	4	6
Double-Figure		
Rebounding Games	2	4
Games With		
Double-Double	0	1
Games Led UK		
in Scoring	2	2
Games Led UK		
in Rebounding	4	7
Games Led UK		
in Assists	0	0
Games Led UK		
in Steals	4	10
Games Led UK		
in Blocks	8	22
Games With		
3+ Assists	1	1
Games With		
3+ Blocks	4	7
Games With		
3+ Steals	1	2
Games With		
3+ 3-Pointers	0	0

Started 25 of 28 games played in 2019-20

- Averaged a career-high 6.1 points and 5.4 rebounds per game
- Had the game-winning tip-in with 11 seconds left in the 18-point comeback win at Florida
- Posted 10 rebounds against Texas A&M, his second double-figure rebounding game of the season, to go along with eight points
- Led the team in blocks in five of the last 10 games
- Provided a big lift vs. Mississippi State with 12 points, eight rebounds and a career-high-tying three steals in a career-high 32 minutes
- His points were his most since scoring a career-high 25 vs. Fairleigh Dickinson
- John Calipari on Montgomery's performance: "EJ was ridiculous. That's my vision of him. That's what I think he is"
- · Posted 10 points and six rebounds in the home game vs. Georgia
- · Contributed 24 productive minutes vs. Alabama with eight points (4-of-6 shooting) and six
- Pitched in with eight points and a game-high 10 rebounds against Utah
- Set a career-high scoring mark for the second straight game with 25 points against Fairleigh Dickinson to go along with nine rebounds
- Became the first Wildcat with at least 12 makes since Shai Gilgeous-Alexander made 12 vs. Vanderbilt on Jan. 30, 2018
- Averaged 13.8 points, 6.8 rebounds and 64.1% shooting in the first four games after returning from a right ankle sprain
- Declared for the NBA Draft but elected to return for his sophomore season
- Started nine of final 11 games last season. UK was 8-1 in those games and 9-1 when he started
- Finished third on the team with 38 blocks, including a career-high four at Ole Miss
- Grabbed 11 rebounds in his NCAA Tournament debut against Abilene Christian
- Had his best game as a freshman vs. South Carolina, notching his first career double-double with 11 points and 13 rebounds, both career highs
- Averaged 25.6 points, 13.6 rebounds and 4.3 assists per game as a senior at Wheeler High School
- McDonald's All American, five-star recruit and ranked as high as No. 6 overall by 247 Sports out of high school

Birthday: Sept. 12

Parents: Efrem and Glenda Montgomery

Major: Community and leadership development

He's currently watching ... Money Heist on Netflix

Did you know?

Favorite restaurant in Lexington is The Local Taco

Opponent	Date	GS	Min	FG-A	Pct.	3FG-A	Pct.	FT-A	Pct.	Off-Def-Tot	PF	Ast	TO	Blk	Stl	Pts
vs. Michigan St.	11/5/19	*	14	2-6	.333	0-0	.000	0-2	.000	0-2-2	1	0	1	2	0	4
EKU	11/8/19		DNP -	- Right a	nkle sp	rain										
EVANSVILLE	11/12/19		DNP -	- Right a	nkle sp	rain										
UTAH VALLEY	11/18/19		DNP -	- Right a	nkle sp	rain										
MT. ST. MARY'S	11/22/19		15	3-4	.750	1-1	1.000	0-0	.000	1-5-6	4	1	1	0	0	7
LAMAR	11/24/19		22	3-6	.500	0-2	.000	1-3	.333	1-3-4	0	0	2	3	0	7
UAB	11/29/19	*	31	7-13	.538	0-1	.000	2-2	1.000	2-6-8	3	0	1	2	0	16
FDU	12/7/19	*	27	12-16	.750	0-1	.000	1-2	.500	4-5-9	2	0	1	1	1	25
GEORGIA TECH	12/14/19	*	20	0-4	.000	0-0	.000	0-0	.000	1-2-3	2	1	0	0	0	0
vs. Utah	12/18/19	*	29	4-8	.500	0-0	.000	0-0	.000	4-6-10	2	1	1	0	1	8
vs. Ohio State	12/21/19	*	28	2-4	.500	0-0	.000	0-0	.000	2-3-5	3	1	0	0	0	4
LOUISVILLE	12/28/19	*	25	2-5	.400	0-0	.000	0-0	.000	0-5-5	4	1	1	2	0	4
MISSOURI	1/4/20	*	23	1-4	.250	0-0	.000	1-2	.500	2-2-4	3	0	2	1	0	3
at Georgia	1/7/20	*	21	1-3	.333	0-0	.000	0-1	.000	2-5-7	2	2	2	0	0	2
ALABAMA	1/11/20	*	25	4-6	.667	0-0	.000	0-0	.000	0-6-6	1	0	1	1	0	8
at South Carolina	1/15/20	*	26	1-4	.250	0-0	.000	4-5	.800	0-5-5	5	0	1	1	0	6
at Arkansas	1/18/20	*	17	0-1	.000	0-0	.000	1-2	.500	0-2-2	5	1	3	1	0	1
GEORGIA	1/21/20	*	19	4-6	.667	0-0	.000	2-3	.667	3-3-6	3	0	2	2	1	10
at Texas Tech	1/25/20	*	25	1-3	.333	0-0	.000	2-2	1.000	2-3-5	3	1	0	0	0	4
VANDERBILT	1/29/20	*	26	4-5	.800	0-0	.000	1-1	1.000	2-2-4	2	1	2	0	0	9
at Auburn	2/1/20	*	17	1-1	1.000	0-0	.000	0-0	.000	1-3-4	4	1	0	3	0	2
MISSISSIPPI ST.	2/4/20	*	32	5-11	.455	0-0	.000	2-5	.400	2-6-8	4	1	0	1	3	12
at Tennessee	2/8/20	*	15	1-2	.500	0-0	.000	0-0	.000	0-3-3	2	2	1	3	2	2
at Vanderbilt	2/11/20	*	29	1-3	.333	0-0	.000	4-4	1.000	4-5-9	3	0	1	3	0	6
OLE MISS	2/15/20	*	21	0-0	.000	0-0	.000	2-2	1.000	4-4-8	5	0	0	0	1	2
at LSU	2/18/20	*	12	2-3	.667	0-0	.000	0-0	.000	1-1-2	3	0	0	2	0	4
FLORIDA	2/22/20	*	30	3-4	.750	0-0	.000	0-0	.000	0-2-2	3	0	1	2	0	6
at Texas A&M	2/25/20	*	38	3-5	.600	0-1	.000	2-2	1.000	5-5-10	2	3	3	1	2	8
AUBURN	2/29/20	*	31	1-2	.500	0-0	.000	3-4	.750	1-5-6	2	0	0	0	0	5
TENNESSEE	3/3/20		27	1-4	.250	0-0	.000	0-0	.000	4-2-6	4	0	1	0	1	2
at Florida	3/7/20	*	24	2-4	.500	0-0	.000	0-0	.000	1-1-2	1	0	1	0	0	4

							Caree	r Stati	stics							
Year	GP-GS	Min-Avg	FG-FGA	Pct	3FG-FGA	Pct	FT-FTA	Pct	Off-Def-Tot-Avg	PF-FO	Ast	TO	Blk	Stl	Pts	Avg
2018-19	37-10	558-15.1	60-125	.480	2-10	.200	17-30	.567	62-88-150-4.1	79-0	15	29	38	16	139	3.8
2019-20	28-25	672-24.0	71-137	.518	1-6	.167	28-42	.667	49-102-151-5.4	78-3	17	29	31	12	171	6.1
TOTAL	65-35	1230-18.9	131-262	.500	3-16	.188	45-72	.625	111-190-301-4.6	157-3	32	58	69	28	310	4.8





#### R-Sophomore | Forward | 6-9 | 250 lbs | Olive Hill, Ky. | West Carter

#### @BenJordan3

#### @ @ben3jordan3

#### 2019-20 SEASON/CAREER HIGHS

**Points** Season Career

Rebounds

Season Career

**Field Goals** Season

Career

Field Goals Attempted

Season 1, vs. EKU (11/8/19) 1, vs. EKU (11/8/19) Career

3-Point Field Goals

Season Career

3-Point Field Goals Attempted

Season Career

Free Throws

Season Career

Free Throws Attempted Season

Career

Assists Season

Career Steals Season

Career Blocks

Season Career

Minutes

Season 1, vs. MT. ST. MARY'S (11/22/19) 1, vs. MT. ST. MARY'S (11/22/19) Career

MISCELLANEOUS	2019-20	CAREER
Dunks	0	0
Double-Figure		
Scoring Games	0	0
Double-Figure		
Rebounding Games	0	0
Games With		
Double-Double	0	0
Games Led UK		
in Scoring	0	0
Games Led UK		
in Rebounding	0	0
Games Led UK		
in Assists	0	0
Games Led UK		
in Steals	0	0
Games Led UK		
in Blocks	0	0
Games With		
3+ Assists	0	0
Games With		
3+ Blocks	0	0
Games With		
3+ Steals	0	0
Games With		
3+ 3-Pointers	0	0

• Two-sport athlete who is also a right-handed pitcher on the UK baseball team

- Joined the squad in mid-October
- Tasked with guarding Nick Richards in practice every day and helped with the big man's national emergence
- Made two appearances in his first season on the team
- Made first appearance as a Wildcat in regular-season action vs. Eastern Kentucky and got off a shot attempt
- Finished his high school basketball career as West Carter's all-time leading rebounder and shot-blocker
- Also the school's eighth all-time leading scorer
- Won the Eastern Kentucky Conference Defensive Player of the Year in his senior season in addition to EKC First Team honors
- Averaged 12.2 rebounds a contest in his final year
- On the diamond, was a 2016 Under Armour All-American in
- Appeared in 10 games last season after redshirting in 2018 with an injury
- Over the summer, playing for the Gaithersburg Giants of the Cal Ripken College Baseball League, appeared in seven games with six starts
- Went 1-1 with a 2.70 ERA in 26.2 innings, allowing just 14 hits while striking out 36 en route to First Team All-Cal Ripken League honors

Birthday: June 2

Parents: Kevin and Stephanie

Jordan

Brains and brawn

A four-year distinguished scholar at West Carter High School

Did you know?

Major: Biology

His father, Kevin, also attended

Opponent	Date	GS	Min	FG-A	Pct.	3FG-A	Pct.	FT-A	Pct.	Off-Def-Tot	PF	Ast	то	Blk	Stl	Pts
vs. Michigan St.	11/5/19		DNP -	- Coach	's decis	ion										
EKU	11/8/19		>0	0-1	.000	0-0	.000	0-0	.000	0-0-0	0	0	0	0	0	0
EVANSVILLE	11/12/19		DNP -	- Coach	's decis	ion										
UTAH VALLEY	11/18/19		DNP -	- Coach	's decis	ion										
MT. ST. MARY'S	11/22/19		1	0-0	.000	0-0	.000	0-0	.000	0-0-0	0	0	0	0	0	0
LAMAR	11/24/19		DNP -	- Coach	's decis	ion										
UAB	11/29/19		DNP -	- Coach	's decis	ion										
FDU	12/7/19		DNP -	- Head i	injury											
GEORGIA TECH	12/14/19		DNP -	- Coach	's decis	ion										
vs. Utah	12/18/19		DNP	- Coach	's decis	ion										
vs. Ohio State	12/21/19		DNP	- Coach	's decis	ion										
LOUISVILLE	12/28/19		DNP -	- Coach	's decis	ion										
MISSOURI	1/4/20		DNP -	- Coach	's decis	ion										
at Georgia	1/7/20		DNP -	- Coach	's decis	ion										
ALABAMA	1/11/20		DNP -	- Coach	's decis	ion										
at South Carolina	1/15/20		DNP -	- Coach	's decis	ion										
at Arkansas	1/18/20		DNP -	- Coach	's decis	ion										
GEORGIA	1/21/20		DNP -	- Coach	's decis	ion										
at Texas Tech	1/25/20		DNP -	- Coach	's decis	ion										
VANDERBILT	1/29/20		DNP -	- Coach	's decis	ion										
at Auburn	2/1/20		DNP -	- Coach	's decis	ion										
MISSISSIPPI ST.	2/4/20		DNP -	- Coach	's decis	ion										
at Tennessee	2/8/20		DNP -	- Coach	's decis	ion										
at Vanderbilt	2/11/20		DNP -	- Coach	's decis	ion										
OLE MISS	2/15/20		DNP	- Coach	's decis	ion										
at LSU	2/18/20		DNP	- Coach	's decis	ion										
FLORIDA	2/22/20		DNP	- Coach	's decis	ion										
at Texas A&M	2/25/20		DNP	- Coach	's decis	ion										
AUBURN	2/29/20		DNP	- Coach	's decis	ion										
TENNESSEE	3/3/20		DNP	- Coach	's decis	ion										
at Florida	3/7/20		DNP	- Coach	's decis	ion										

							Career	Stati	stics							
Year	GP-GS	Min-Avg	FG-FGA	Pct	3FG-FGA	Pct	FT-FTA	Pct	Off-Def-Tot-Avg	PF-FO	Ast	то	Blk	Stl	Pts	Avg
2019-20	2-0	1-0.5	0-1	.000	0-0	.000	0-0	.000	0-0-0-0.0	0-0	0	0	0	0	0	0.0
TOTAL	2-0	1-0.5	0-1	.000	0-0	.000	0-0	.000	0-0-0-0.0	0-0	0	0	0	0	0	0.0

#### GAME 1 #2/2 KENTUCKY 69, #1/1 MICHIGAN STATE 62



			FG	3P	FT	Re	bou	nds	Fo	uls	3	•		~	Blo	icks			Shooti	ng By Pi	eriod
Name		Min	M-A	M-A	M-A	OR	DR	TOT	PF	FD	IP	AS	10	51	88	BA	+/-	122	FG%	8-25	32.09
Nate Sestina	F	31:27	3-4	1-2	0-0	0	6	6	3	2	7	2	0	0	1	0	6	1	3PT%	2.9	22.29
Kahlil Whitney	F	21:58	1-3	1-2	1-3	2	2	4	2	2	4	1	2	0	0	0	5		FT%	16-20	809
			2-6	0-0	0-2	0	2	2	1	1	4	0	1	0	2	1	1	2 <sup>n</sup>	FG%	11-25	44.09
Ashton Hagans	G	28:53	3-9	0-1	5-5	1	1	2	1	4	11	3	3	1	0	0	-6		3PT%	4.9	44.43
	G		1-6	1-4	7-8	0	5	5	2	3	10	2	1	2	0	0	10		FT%	9-12	759
Nick Richards		24:52	2-7	0-0	3-4	2	2	4	5	5	7	0	1	0	0	0	4	GA	I FG%	19-50	38.01
Tyrese Maxey		31:25	7-12	3-7	9-10	0	5	5	3	5	26	1	1	1	0	0	3	П	3PT%	6-18	33.39
Keion Brooks Jr.		14:55	0-3	0-2	0-0	0	2	2	2	0	0	0	1	0	0	1	5	1	FT%	25-32	78.19
Johnny Juzang		02:06	0-0	0-0	0-0	0	0	0	1	0	0	0	0	0	0	0	7	_	Dead	Ball Rebo	ounds: 4,
1						0	0	0			0		0								
s			19-50	6-18	25-32	5	25	30	20	22	69	9	10	4	3	2	7				
						_			_			Te	chn	leni	Eoul	e-M	ONE				
	Name Nate Sestina Kahli Whitney EJ Montgomery Ashion Hagans Immanuel Quickley Nick Richards Tyrese Maxey Keion Brooks Jr. Johnny Juzang	Nate Sestina F Kahili Whitney F EJ Montgomery F Ashtion Hagans G Immanuel Quickley G Nick Richards Tyrese Maxey Keion Brooks Jr. Johnny Juzang	Nate Sestina         F         31:27           Kashil Whitney         F         21:58           EJ Montgomery         F         14:59           Ashton Hagans         G         28:53           Immanued Guückley         G         28:53           Nick Richards         24:52         71:26           Yyrese Maxey         31:25         Keion Brooks Jr.           Johnny Juzang         02:06         3	Name         Min         8-A           Nate Sestina         F         19.7         21.9         1.3           Kashil Winley         F         12.58         1.3         1.3         1.3         1.3         1.4         2.5         3.9         1.0	Name         Min         IAA         IBA           Nate Sestina         F         9127         34         1-2           Kashil Wininey         F         9158         1-3         1-2         6-2           LEJ Montgomery         F         14:39         2-6         0-2         0-2         3-9         0-1           Immanuel Guizkley         G         28:53         3-9         0-1         1-4         2-4         2-2         7-2         0-0         0-1         1-4         3-1         2-4         2-7         1-0         1-4         1-4         3-1         2-4         2-7         1-0         1-4         3-1         2-4         2-7         1-0         3-2         2-7         1-0         3-1         2-4         2-7         1-0         3-2         3-1         3-7	Name	Name	Name	Name         Min         s.a.         ja.a.         ja.	Name         Min         Ja.         Ba.         Ba.         Date on tory for Manager           Mass Sestina         13 127         34 1         12         0         0         6         6         7           Kefall Withing         F 2158         13         12         13         12         0         0         0         0         2         4         2           Lothotipomery         14         14         14         9         9         1         5         1         2         1         2         1	Name	Name         Main         LA         EA         LA         Control of the Principle         Image: Principle         Princip	Name	Name	Mane   Main   Main	Name   Main   Sea   Main   Mai	Name   Main   Mar   Mar	Name	Name   Main   Max   Max	Name   Man   Mar   Mar	Mane   Man   A   Man   Man

												Te	chr	nical	Foul	:::N	ON
	MSU	KEN		Point	ts from	_	MSU	IKE	IN.						Scorin	-	
Biggest lead	2 (1 <sup>st</sup> 19:49)	an infid as				_	moc			PE	PLIOC	ю	Per	log s			
riggest redu	2 (1 19:49)	13 (2 1)	J:UU)	Turn	overs		6	2	1			1:	t i	2nd	TO	Г	
Best Scoring Run	7(1519:44)	9(15 0:2	23)	Paint			32	2	0	Н	_	+	-	_		H	
ead Changes		3		Seco	nd Cha	ince	6	0	)	١,	ISU	2	1	38	62		
imes Tied		3		Fast	Breaks		15	2	0	Ι.	ŒN	3		35	69	_	
ime with Lead	00:38	37:22	2	Benc	h		18	3	3	15	LEN	3	٠.	35	69		
									_	_							

#### GAME 2 **#2/2 KENTUCKY 91, EASTERN KENTUCKY 49**

aste	rn Kv 49		Bec	cord: 1-													om	ciala: Ki	ith Kimb	ole, Brisn	Shey, Ge	ald Willian
				FG	3P	FT			nds			тр	AS	TO	ет		cks	4/-			ng By Po	riod
NO.	Name		Min	M-A	M-A	M-A	OR	DR	TOT	PF	FD		~		٠.	85	BA	***	1 <sup>st</sup> F	G%	9-33	27.39
5	Darius Hicks		26:51	1-7	0-0	2-3	0	1	1	4	3	4	0	5	1	0	2	-34	3	PT%	4-16	25.09
11	Jomaru Brown	G	16:57	2-9	1-3	0-0	0	2	2	2	1	5	0	9	0	0	1	-32	F	T%	3-4	759
14	Houston King	G	18:36	0-6	0-4	0-0	0	0	0	1	0	0	0	0	2	0	0	-30	2nd F	FG%	7-31	22.69
2	Tre King		22:15	3-9	0-1	0-0	2	1	3	4	3	6	0	0	1	0	3	-29	3	BPT%	4-17	23.59
12	Ty TAYLOR		27:20	2-6	2-5	3-3	0	2	2	1	1	9	0	1	1	0	0	-39	F	FT%	6-7	85.79
00	Russhar CRUICKSHANK		29:43	2-8	1-6	0-1	0	1	1	4	2	5	2	1	2	0	0	-22	GM F	FG%	16-64	25.09
21	Lachlan Anderson		13:33	0-2	0-2	0-0	0	1	1	2	1	0	0	2	1	0	0	0	3	BPT%	8-33	24.29
1	Jacquess Hobbs		21:43	2-7	0-2	2-2	0	7	7	2	1	6	5	2	2	0	0	-5	F	FT%	9-11	81.89
24	Michael MORENO	T	20:03	4-9	4-9	2-2	1	4	5	1	1	14	0	1	0	0	0	-17	_	Dead	Ball Rebo	unds: 2
23	Cameron Carmical		02:52	0-1	0-1	0-0	0	0	0	0	0	0	0	0	0	0	0	-2				
25	Mason Cooper	T	00:07	0-0	0-0	0-0	0	0	0	0	0	0	0	0	0	0	0	0				
Fear	n						1	2	3			0		0								
Fota	is			16-64	8-33	9-11	4	21	25	21	13	40	7	21	10	0	6	-42				

| F29:31 3-6 1-3 5-7 3 8 11 2 4 12 2 1 2 2 0 49

													Te	chn	leni	Eoul	e-M	ONE
Tota	ls			34-62	2-14	21-32	12	42	54	13	21	91	17			6		42
Fear							0	3	3			0		0				
33	Ben Jordan		00:24	0-1	0-0	0-0	0	0	0	0	0	0	0	0	0	0	0	0
14	Brennan Canada		00:24		0-0	0-0	0	0	0	0	0	0	0	1	0	0	0	0
13	Riley Welch		00:24		0-0	0-0	0	0	0	0	0	0	0	0	1	0	0	0
10	Johnny Juzang		20:15	0-4	0-2	0-0	1	6	7	1	0	0	1	1	0	0	0	7
12	Keion Brooks Jr.		20:31	5-7	0-0	1-6	4	4	8	1	3	11	0	3	0	0	0	14
3	Tyrese Maxey		25:44	2-6	0-2	5-5	0	3	3	0	3	9	3	4	1	0	0	10
5	Immanuel Quickley	G	27:54	4-10	1-3	7-7	1	2	3	2	4	16	5	1	0	0	0	39
0	Ashton Hagans	G	23:33	5-9	0-3	1-3	1	6	7	2	3	11	5	3	3	0	0	39
4	Nick Richards	F	30:58	10-11	0-0	1-2	1	9	10	2	3	21	1	2	0	4	0	35
	Kahlil Whitney		20:22	5-8	0-1	1-2			2								0	17

							Te	chnica	l Fouls:	
	EKU	UKY	Points from	EKII	UKY	Desile d	D		Scorina	
Biggest lead	0 (1 <sup>st</sup> 20:00)	44 (2 <sup>nd</sup> 1:45)	Turnovers	18	28	Period	1st		TOT	
Best Scoring Run	8(1 <sup>st</sup> 2:38)	14(1 <sup>st</sup> 13:42)	Paint	12	54	_				
Lead Changes		0	Second Chance	0	9	EKU	25	24	49	
Times Tied		0	Fast Breaks	8	30	UKY	46	45	91	
Time with Lead	00:00	38:49	Bench	25	20	UKT	46	45	91	

#### GAME 3 **EVANSVILLE 67, #1/2 KENTUCKY 64**

	ZAA,						Ev:	ans	ville : upp Ar -20 Me	at F	Cent	uck pton, h	у		c	Micial	s: Do	ıg Shi	ners, C	Owen Short	Game Tim Game Du Attends	iration: ince: 19
	wille - 67		Re	FG	3P	FT	Re	bou	ınds	Fo	uls	TD	AP	TO	ет	Blo	cks	41-	ıг	Shooti	ng By Pi	eriod
NO.	Name		Min	M-A	M-A	M-A	on	DR	TOT	PF	FD		МЭ	10	31	85	BA	*/*	Н	st FG%	12-31	38.7
13	DeAndre Williams	F	25:18	4-9	0-4	1-1	1	3	4	3	3	9	3	1	2	0	0	5	Ш	3PT%	4-16	25.0
35	John Hall	F	21:45	1-5	1-4	0-0	1	1	2	4	0	3	0	1	0	0	0	-7	Ш	FT%	6-7	85.7
3	Jawaun Newton	G	15:36	1-2	1-1	0-0	0	1	1	0	1	3	0	1	0	0	0	2	1 2	nd FG%	11-29	37.9
30	Noah Frederking	G	27:34	3-9	2-7	0-0	1	3	4	1	1	8	1	0	0	0	0	1	Ш	3PT%	5-14	35.7
33	K.J. Riley	G	28:20		2-2	8-8	1	3	4	4	7	18	1	1	0	0	1	0	Ш	FT%	6-6	100
5	Shamar Givance		26:01	1-2	1-1	0-0	1	5	6	2	1	3	3	0	0	0	0	3	G	M FG%	23-60	38.3
10	Evan Kuhlman		07:43		0-0	0-0	1	1	2	1	1	0	0	1	0	0	1	7	Ш	3PT%	9-30	30.0
2	Artur Labinowicz		18:28	3-9	0-4	0-0	1	2	3	0	1	6	2	0	0	0	0	-1	Ш	FT%	12-13	92.3
20	Sam Cunliffe		28:49		2-7	3-4	2	4	6	3	3	17	0	6	0	0	0	8	١-	Dead	Ball Reb	ounds: 0
1	Marcus Henderson		00:13	0-0	0-0	0-0	0	0	0	0	0	0	0	0	0	0	0	-1				
4	Devan Straub		00:13	0-0	0-0	0-0	0	0	0	0	0	0	0	0	0	0	0	-2				
Tear	n						2	4	6			0		3								
Tota	ls			23-60	9-30	12-13	11	27	38	18	18	67	10	14	2	0	2	3				

ntı	acky - 64		Re	cord: 2-	1																
				FG	3P	FT	Re	bou	inds	Fo	uls	TD	AS	TΩ	ет	Blo	cks	+/-	Shoot	ing By Pi	eriod
Ю.	Name		Min	M-A	M-A	M-A	OR	DR	TOT	PF	FD		МЭ	10	31	85	BA	+/*	1st FG%	9-26	34.6%
1	Nate Sestina	F	29:17	2-4	0-1	5-5	1	4	5	3	4	9	0	2	0	1	0	-7	3PT%	2-7	28.69
2	Kahlil Whitney	F	23:03	1-3	1-3	3-6	1	2	3	2	3	6	0	1	2	0	0	0	FT%	10-12	83.39
4	Nick Richards	F	22:21	2-6	0-0	2-2	2	4	6	2	3	6	1	1	0	0	0	8	2 <sup>nd</sup> FG%	11-28	39.39
0	Ashton Hagans	G	24:14	1-8	0-3	1-2	0	2	2	4	1	3	3	4	2	0	0	0	3PT%	2-10	20.09
5	Immanuel Quickley	G	34:39	5-12	1-4	5-5	2	7	9	2	3	16	1	3	0	0	0	-3	FT%	10-13	76.99
3	Tyrese Maxey		33:31	5-12	1-4	4-5	0	3	3	4	4	15	0	2	2	1	0	-4	GM FG%	20-54	37.09
12	Keion Brooks Jr.		20:28	3-8	0-1	0-0	2	2	4	1	0	6	1	0	0	0	0	-9	3PT%	4-17	23.59
10	Johnny Juzang		12:27	1-1	1-1	0-0	0	2	2	0	0	3	0	0	0	0	0	0	FT%	20-25	80.09
ear	n						0	1	1			0		0					Dead	Ball Rebo	ounds: 4,
ota	ils			20-54	4-17	20-25	8	27	35	18	18	64	6	13	6	2	0	-3			

							- 1	echnic	al Foul
	UEV	UKY	Points from	UEV	UKY	Period	hy D	arind S	coring
		3 (1 <sup>st</sup> 19:07)		14	10	1 01100	1st		TOT
Best Scoring Run	9(1 <sup>st</sup> 6:13)	7(2 <sup>nd</sup> 11:17)	Paint	28	30				
Lead Changes		7	Second Chance	11	12	UEV	34	33	67
Times Tied		5	Fast Breaks	10	16	UKY	30	34	64
Time with Lead	29:34	05:44	Bench	26	24	UKI	30	\$	04

#### **GAME 4 #9/10 KENTUCKY 82, UTAH VALLEY 74**



ent	icky - 82		Re	cord: 3-		_	_	_			_	_	_	_				_	_		
				FG	3P	FT	Re	bou	ınds	Fo	uls	тр	AS	т .	от	Blo	cks	+/-	Shoot	ing By Pi	ariod
NO.	Name		Min	M-A	M-A	M-A	OR	DR	TOT	PF	FD		МЭ	10	31	BS	BA	***	1st FG%	10-30	33.3
1	Nate Sestina	F	34:10	2-8	0-3	4-4	3	9	12	4	5	8	1	3	0	0	-1	7	3PT%	1-8	12.5
2	Kahlil Whitney	F	25:38	2-5	0-0	0-0	1	4	5	0	0	4	0	2	0	0	0	3	FT%	14-15	93.3
4	Nick Richards	F	34:53	8-11	0-0	5-5	4	6	10	2	3	21	0	0	0	1	0	10	2 <sup>nd</sup> FG%	15-27	55.6
0	Ashton Hagans	G	36:37	7-14	0-2	12-12	0	5	5	0	6	26	6	6	1	1	1	12	3PT%	0.4	0.0
3	Tyrese Maxey	G	37:19	4-14	1-5	5-7	1	4	5	3	6	14	3	2	0	0	3	9	FT%	17-19	89.5
10	Johnny Juzang		17:26	0-2	0-2	4-4	1	1	2	3	2	4	1	1	1	0	0	8	GM FG%	25-57	43.9
12	Keion Brooks Jr.		13:57	2-3	0-0	1-2	0	4	4	1	1	5	0	0	0	0	0	-9	3PT%	1-12	8.3
Tear	n					•	2	1	3			0		0					FT%	31-34	91.2
Tota	ils			25-57	1-12	31-34	12	34	46	13	23	82	11	14	2	2	5	8	Dead	Ball Rebo	ounds: 4

							reci	nnicai	rouis:
	UTV	UKY	Points from	UTV	UKY	Period	hu De	wind 0	aarina
Biggest lead		16 (2 <sup>nd</sup> 17:00)	Turnovers	11	8	Period	1st	2nd	TOT
Best Scoring Run	7(2 <sup>rtd</sup> 9:55)	7(2 <sup>rtd</sup> 18:41)	Paint	26	38	UTV	27	47	74
Lead Changes		5	Second Chance	7	16	UIV	2/	4/	/4
Times Tied		5	Fast Breaks	11	25	UKY	35	47	82
Time with Lead	01:23	34:36	Bench	22	9	UKI	30	47	02

#### **GAME 5 #9/10 KENTUCKY 82, MOUNT ST. MARY'S 62**

	AA 15t Marys - 62			cont: 1			11/23	9195	Mar tupp Ar 1-20 Me	ena,	Lexin	gton, I		,			Off	licials:	Mike Nance, V		ince: 20,2 lobert Fel
oun	t 51. Mary 5 - 62		ne	FG. I-	3P	FT	D,	hoi	ınds	Eo	uls					Blo	cke		Choo	tina By Pr	niod
NO.	Name		Min	M-A	M-A	M-A				PF		TP	AS	то	ST	BS	BA	+/-	1 <sup>st</sup> FG%	10-29	34.59
21	Chidozie Collin Nnamene	F	16:20	2-6	1-4	2-2	1	1	2	5	1	7	0	0	0	0	0	-12	3PT%	3-11	27.39
22	Nana Opoku	F	31:58	1-3	1-3	2-4	0	5	5	1	2	5	0	1	2	1	0	-19	FT%	11-14	78.69
42	Malik Jefferson	F	25:38	5-7	0-0	0-2	3	2	5	3	1	10	1	1	1	0	0	-14	2nd FG%	12-32	37.59
2	Jalen Gibbs	G	31:52	3-14	1-3	0-0	1	1	2	2	0	7	1	2	1	0	2	-14	3PT%	2-13	15.49
15	Damian Chong Qui	G	32:33	3-9	1-4	4-4	0	1	1	3	4	11	3	4	0	0	1	-31	FT%	2-4	509
13	Omar Habwe		25:36	4-9	1-5	1-2	3	4	7	2	2	10	2	0	1	0	0	-20	GM FG%	22-61	36.19
11	Naim Miller		10:35	0-2	0-2	0-0	0	1	1	1	0	0	0	1	0	0	0	-5	3PT%	5-24	20.89
1	Dee Barnes		07:49	0-2	0-2	0-0	0	1	1	1	1	0	0	0	0	0	0	3	FT%	13-18	72.29
23	Brandon Leftwich		09:48	3-6	0-1	4-4	1	3	4	0	3	10	1	0	0	1	0	4	Dea	d Ball Rebo	ounds: 3.
34	Jalen Jefferson		04:30	0-0	0-0	0-0	0	1	1	0	0	0	0	0	0	0	0	4			
5	Ayan Teel		02:31	1-3	0-0	0-0	0	1	1	0	0	2	0	0	0	0	0	2			
12	Odri Dedolli		00:50	0-0	0-0	0-0	0	0	0	0	0	0	0	0	0	0	0	2			
ear	n						1	0	1	L		0		1							
ota	is			22-61	5-24	13-18	10	21	31	18	14	62	8	10	5	2	3	-20			

				FG	3P	FT	n.	har	ınds	E	ula					Die	cks	
NO.	Name		Min	M-A	M-A	M-A		DR		PF		TP	AS	то	ST	BS	BA	+/-
1	Nate Sestina	F	24:58	1-3	0-2	3-3	1	3	4	1	2	5	4	0	0	0	0	21
2	Kahlil Whitney	F	14:13	4-7	1-1	0-0	0	1	1	2	0	9	1	2	2	0	0	13
4	Nick Richards	F	32:45	7-10	0-0	5-6	4	2	6	1	7	19	1	3	0	3	0	3
0	Ashton Hagans	G	28:42	5-8	0-0	6-6	0	7	7	2	5	16	7	2	1	0	1	25
3	Tyrese Maxey	G	33:00	4-7	1-4	2-2	0	1	1	1	1	11	6	3	0	0	0	10
23	EJ Montgomery		15:26	3-4	1-1	0-0	1	5	6	4	0	7	1	1	0	0	0	29
5	Immanuel Quickley		21:47	5-8	3-4	0-0	0	2	2	2	0	13	0	1	0	0	1	14
10	Johnny Juzang		08:32	0-4	0-2	0-0	0	3	3	0	0	0	0	0	0	0	0	-5
12	Keion Brooks Jr.		18:07	1-3	0-1	0-1	0	3	3	1	3	2	1	0	1	0	0	-4
13	Riley Welch		00:50	0-1	0-0	0-0	0	0	0	0	0	0	0	0	0	0	0	-2
14	Brennan Canada		00:50	0-0	0-0	0-0	0	0	0	0	0	0	0	0	0	0	0	-2
33	Ben Jordan		00:50	0-0	0-0	0-0	0	0	0	0	0	0	0	0	0	0	0	-2
ear	n						0	2	2			0		0				
Tota	ıls			30-55	6-15	16-18	6	29	35	14	18	82	21	12	4	3	2	20

							Tec	hnical	Fouls:
	MSM	UKY	Points from	MSM	UKY	Period	hy Dr	wind S	Corina
		25 (2 <sup>nd</sup> 10:24)		6	10	· criou		2nd	TOT
Best Scoring Run	7(1st 10:13)	10(2 <sup>nd</sup> 13:16)	Paint	26	40				
Lead Changes		4	Second Chance	11	6	MSM	34	28	62
Times Tied		1	Fast Breaks	8	15	UKY	39	43	82
Time with Lead	01:58	37:51	Bench	22	22	UKT	39	43	82

#### **GAME 6** LAMAR at #9/10 KENTUCKY

	r University - 56		Do.	cord: 4	,	L		14/19	Nupp A 9-20 Me	rena,	Lesis	ngton.		у		Offic	cials:	Anthony	y Jordan, Keith P	Attenda	ance: 20,0
	Name		Min	FG M-A	3P M-A	FT M-A			inds TOT	Fo PF		ΤP	AS	то	ST	Blo	cks BA	4/-	Shooti 1*1 FG%	ng By Pi 9-31	eriod 29.0%
0	David Muoka	С	06:47	0-1	0-0	0-0	0	0	0	1	0	0	0	0	0	0	0	-12	3PT%	3-6	50.09
5	Avery Sullivan	C	38:44	4-12	0-0	3-4	5	8	13	4	5	11	1	1	1	0	3	-24	FT%	0-2	09
12	V.J. Holmes	G	35:06	4-6	0-0	0-4	1	1	2	2	3	8	4	2	0	0	2	-26	2nd FG%	12-33	36.49
13	Davion Buster	G	30:54	6-15	5-11	2-3	0	3	3	4	2	19	0	2	3	0	0	-13	3PT%	4-11	36.45
15	T.J. Atwood	G	34:08	4-16	0-1	2-4	3	1	4	2	2	10	0	2	2	1	5	-28	FT%	7-13	53.89
3	Ellis Jefferson		19:38	0-4	0-1	0-0	2	1	3	0	1	0	3	1	0	0	1	-6	GM FG%	21-64	32.89
2	Carey Nickerson		15:43	0.2	0-0	0-0	0	4	4	1	0	0	0	1	0	1	1	-11	3PT%	7-17	41.29
21	Ayaan Sohail		16:07	3-8	2-4	0-0	0	2	2	2	1	8	0	0	0	0	1	-5	FT%	7-15	46.79
10	Dylan Morrison		02:53	0-0	0-0	0-0	0	0	0	0	0	0	0	0	0	0	0	0	Dead	Ball Reb	ounds: 5,
Tear	n		•	•		•	3	0	3			0		1					1		
Take	14			21 64	7.17	7.15	44	20	24	10	14	50	0	10	0	2	12	26			

Centu	icky - 81		Re	cord: 5		_					_	_	_	_	_	_		_			
				FG	3P	FT	Re	bou	ınds			TD	AS	TO	ет	Blo	icks	+/-		ng By Pi	
NO.	Name		Min	M-A	M-A	M-A	OR	DR	TOT	PF	FD		~~		١٠.	85	BA	40-	1st FG%	16-33	48.59
1	Nate Sestina	т	17:42	1-2	1-2	0-0	1	4	5	2	0	3	2	1	0	0	0	13	3PT%	7-16	43.89
2	Kahlil Whitney	F	12:29	1-7	0-0	1-2	0	2	2	0	1	3	1	0	0	2	2	11	FT%	2.2	1009
4	Nick Richards	F	35:13	5-9	0-0	0-2	5	8	13	3	2	10	1	0	0	7	0	26	2 <sup>nd</sup> FG%	13-24	54.29
0	Ashton Hagans	G	32:13	4-6	3-4	4-4	0	3	3	2	4	15	9	4	2	0	0	27	3PT%	3.6	50.09
3	Tyrese Maxey	G	31:04	8-11	4-6	1-1	0	5	5	3	2	21	3	1	1	1	0	33	FT%	11-17	64.79
12	Keion Brooks Jr.		15:09	3-6	1-2	2-2	1	2	3	0	1	9	0	1	0	0	0	16	GM FG%	29-57	50.99
5	Immanuel Quickley		18:39	3-7	1-4	4-5	0	1	1	3	3	11	3	2	2	0	0	-5	3PT%	10-22	45.59
23	EJ Montgomery		22:31	3-6	0-2	1-3	1	3	4	0	2	7	0	2	0	3	0	-2	FT%	13-19	68.49
10	Johnny Juzang		13:36	1-3	0-2	0-0	0	1	1	1	1	2	0	0	0	0	0	6	Dead	Ball Rebo	ounds: 3.
13	Riley Welch		00:42	0-0	0-0	0-0	0	0	0	0	0	0	0	0	1	0	0	0			
14	Brennan Canada		00:42	0-0	0-0	0-0	0	0	0	0	0	0	0	0	0	0	0	0			
Tear	n				•	•	2	2	4			0		0							
Tota	is			29-57	10-22	13-19	10	31	41	14	16	81	19	11	6	13	2	25			
					•	•							Te	chn	leoi	Eoul	e-M	ONE			

						100			
	LAMAR	UKY	Points from	LAMAR	IIIV		_		
Biggest lead	0 (1st 20:00)	27 (2 <sup>nd</sup> 1:25)	Turnovers	LAMAN	14	Period by			
Best Scoring Run			Paint	- 11	28		1st	2nd	TOT
	10(1" 12:47)	20(1**2:34)		22		LAMAR	21	35	56
Lead Changes	-	D	Second Chance	3	8		-		
Times Tied		1	Fast Breaks	11	17	UKY	41	40	81
Time with Lead	00:00	38:32	Bench	8	29				

#### **GAME 7** #9/11 KENTUCKY 69, UAB 58

NC				nord: 4.5			-	U/	AB at Rupp . 19-20 N	Ke	ntu	cky					Ot	ficials: 1		Game Du Attenda	e: 12:00 AM ration: 1:53 moe: 20,401 Jason Baker
UAD -	30		Digit	FG. +2	3P	FT	Re	bou	inds	Fo	uls	_				Blo	cks		Shooti	ng By Pi	riod
NO.	Name		Min	M-A	M-A	M-A	OR	DR	тот	PF	FD	TP	AS	то	ST	BS	BA	+/-	1 <sup>st</sup> FG%	11-30	36.7%
2	Tamell Pearson	F	20:04	3-7	0-1	0-0	0	4	4	3	1	6	2	2	0	0	0	0	3PT%	3-6	50.0%
5	Makhtar Gueye	F	25:15	1-10	0-3	0-0	2	3	5	2	3	2	0	2	0	0	2	4	FT%	0-1	0%
00	Tyreek Scott-Grayson	G	32:53	8-12	3-4	0-0	0	2	2	1	0	19	4	2	1	2	0	-2	2 <sup>nd</sup> FG%	13-28	46.4%
3	Tavin Lovan	G	20:00	1-6	0-0	0-0	1	1	2	1	0	2	0	1	0	0	1	-16	3PT%	5-10	50.0%
13	Jalen Benjamin	G	36:28	7-11	4-5	1-1	1	1	2	3	4	19	0	4	1	0	0	-8	FT%	2-4	50%
11	Kassim Nicholson		17:03	1-4	1-2	0-0	0	3	3	5	0	3	0	0	0	0	0	-15	GM FG%	24-58	41,4%
12	Will Butler		18:21	1-2	0-0	0-1	2	0	2	2	2	2	0	1	0	1	0	-18	3PT%	8-16	50.0%
23	Jordan Brinson		16:25	2-5	0-1	0-1	0	1	1	1	2	4	3	0	1	0	0	-3	FT%	2-5	40.0%
10	Luis Hurtado		03:32	0-0	0-0	1-2	0	0	0	0	1	1	0	0	0	0	0	-3	Dead	Ball Rebo	unds: 1, 0
25	Antonio Ralat		05:28	0-0	0-0	0-0	0	2	2	0	0	0	2	0	0	0	0	-2			
34	Jude Akabueze		04:31	0-1	0-0	0-0	0	1	1	0	0	0	0	0	0	0	0	8			
Tear	n				_	•	2	0	2			0		0		_					
Tota	ls			24-58	8-16	2.5	8	18	26	18	13	58	11	12	3	3	3	-11			

														ciiii	icai	rou	15	ONE			
	icky - 69			FG	3P	FT	Re	bou	ınds	Fo	uls	тр	AS	то	ет	Blo	ocks	+/-		ng By Pi	
NO.	Name		Min	M-A	M-A	M-A	OR	DR	TOT	PF	FD		~~		١٠.	85	BA	***	1 <sup>st</sup> FG%	15-30	50.09
2	Kahlil Whitney	F	18:40	0-5	0.2	2-2	2	0	2	1	1	2	2	1	0	0	1	-7	3PT%	5-11	45.59
4	Nick Richards	F	27:47	7-7	0-0	2-4	2	7	9	4	6	16	0	4	0	1	0	-3	FT%	3-4	759
23	EJ Montgomery	F	31:09	7-13	0-1	2-2	2	6	8	3	1	16	0	1	0	2	- 1	11	2 <sup>nd</sup> FG%	11-25	44.09
0	Ashton Hagans	G	34:34	2-6	1-3	4-6	1	2	3	3	5	9	12	2	2	0	0	6	3PT%	0.4	0.09
3	Tyrese Maxey	G	33:03	3-9	1-4	0-0	0	3	3	1	2	7	4	0	0	0	0	12	FT%	9-12	759
12	Keion Brooks Jr.		21:04	2-5	1-1	0-0	0	4	4	0	1	5	1	1	0	0	0	14	GM FG%	26-55	47.39
5	Immanuel Quickley		21:00	3-6	1-2	2-2	1	3	4	0	1	9	0	2	0	0	0	15	3PT%	5-15	33.39
10	Johnny Juzang		12:43	2-4	1-2	0-0	2	0	2	1	1	5	0	0	0	0	1	7	FT%	12-16	75.09
Tear	n			•	•	•	1	3	4			0		1		•			Dead	Ball Rebo	ounds: 4,
Tota	is			26-55	5-15	12-16	11	28	39	13	18	69	19	12	2	3	3	11			
-							_			_		_	Te	chn	ical	Foul	ls::N	ONE			

В								
	UKY	Points from	IIΔR	UKY	D 1 - 4	h D.		
5:14)	20 (2 <sup>nd</sup> 4:31)	Turnovers	13	14	Period			TOT
5:14)	9(1 <sup>st</sup> 11:48)	Paint	28	30				
	2	Second Chance	10	13	UAB	25	33	58
	1	Fast Breaks	2	11	IIVV	20	21	69
21	35:44	Bench	10	19	OKT	38	31	- 69
		5:14) 9(1 <sup>st</sup> 11:48) 2 1	5:14   20 (2 <sup>nd</sup> 4:31)   Turnovers   5:14   9(1 <sup>st</sup> 11:48)   Paint   Second Chance   Fast Breaks	5:14   20 (2 <sup>nd</sup> 4:31)   Turnovers   13   5:14   9(1 <sup>st</sup> 11:48)   Paint   28   Second Chance   10   Fast Breaks   2	5:14   20 (2 <sup>rid</sup> 4:31)   Turnovers   13   14   Paint   28   30     2	5:14  20 (2 <sup>rd</sup> 4:31)   Turnovers   13   14   Paint   28   30   2   Second Chance   10   13   14   Paint   28   20   UAB   1   Fast Breaks   2   11   UKV	5:14  20 (2 <sup>nd</sup> 4:31)   Turnovers   13   14   Faint   28   30   2   2   5   5   6   6   7   7   7   7   7   7   7   7	5:14  20 (2 <sup>rd</sup> 4.31)   Turnovers   13   14   Faint   28   30   2   2   Second Chance   10   13   14   UAB   25   33   1   Fast Breaks   2   11   UKY   29   31

#### GAME 8 #8/10 KENTUCKY 83, FAIRLEIGH DICKINSON 52

	744					Fa	irlei	gh I	Dicki Rupp - 9-20 to	nsc	n a	t Ke	ntuc	ky			Offi	ciats: T	odd Austin, Jaso	Game Du Attenda	me: 9:00 f instion: 1: ince: 20,0 lobert Felo
	igh Dickinson - 52		Min	FG M-A	3P M-A	FT M-A			nds тот		uls	ΤP	AS	то	ST	Blo	cks BA	4/-	Shooti	ng By Pi	ariod 30.0%
	Kaleb Bishop		31:11	6-16	0-5	0-0	4	4	8	4	0	12	2	2	0	2	1	-21	3PT%	3-16	18.89
	Elyjah Williams	F	33:40	4-7	0-1	0-0		4	4	3	1	8	1	3	0	3	0	-26	FT%	2-2	1009
2	Brandon Rush		26:19	3-8	2-5	3-4	0	1	1	2	3	11	0	0	0	0	1	-23	2 <sup>nd</sup> FG%	12-35	34.39
3	Jahli Jenkins		31:26	3-14		0-0		0	0	1	2	8	3	1	1	0	0	-29	3PT%	2-8	25.09
5	Xzavier Malone-Key		28:15	2-9	0-3	2-2	1	4	5	1	5	6	1	2	0	0	1	-15	FT%	3-4	75
25	Daniel Rodriguez		05:01	0-1	0-0	0-0	2	0	2	0	0	0	0	0	0	0	0	-6	GM FG%	21-65	32.3
4	Brandon Powell		07:55	1-2	0-1	0-0	1	0	1	0	0	2	1	0	0	0	0	-4	3PT%	5-24	20.8
11	Callum Baker		09:01	1-1	1-1	0-0	0	0	0	1	2	3	0	1	0	0	0	-5	FT%	5-6	83.3
1	Bassel Saliba Jr.		14:25	1-4	0-0	0-0	2	1	3	1	0	2	0	2	0	0	1	-13	Dead	Ball Reb	unds: 1
15	Oscar Okeke		07:57	0-2	0-1	0-0	0	0	0	1	0	0	0	0	0	0	0	-7			
24	Marc Dadika		04:50	0-1	0-1	0-0	0	0	0	1	1	0	0	0	1	2	0	-6			
Tean	n					_	4	5	9			0		2							
Total	le			21-65	5-24	5-6	14	19	33	15	14	52	8	13	2	7	4	-31			

				FG	3P	FT	Re	hou	nds	Fo	ule					Rio	icks	
NO.	Name		Min	M-A	M-A	M-A			тот			TP	AS	то	ST	BS		+/-
4	Nick Richards	F	31:11	5-6	0-0	2-2	1	9	10	2	2	12	0	2	0	2	1	33
23	EJ Montgomery	F	29:48	12-16	0-1	1-2	4	5	9	2	2	25	0	1	1	1	1	17
0	Ashton Hagans	G	30:58	2-4	0-0	7-7	0	2	2	3	3	11	11	2	2	0	1	27
3	Tyrese Maxey	G	26:57	1-8	0-3	0-0	1	5	6	2	2	2	4	1	0	0	1	17
10	Johnny Juzang	G	23:27	1-5	0-2	2-2	1	2	3	0	1	4	1	0	2	0	0	18
2	Kahlil Whitney		18:25	3-4	0-0	1-2	1	2	3	2	1	7	0	0	0	0	1	5
5	Immanuel Quickley		21:59	2-8	1-3	2-2	0	1	1	0	3	7	3	1	0	0	1	24
12	Keion Brooks Jr.		16:03	6-11	1-2	2-2	2	3	5	3	1	15	1	2	1	1	1	14
13	Riley Welch		00:36	0-0	0-0	0-0	0	0	0	0	0	0	0	0	0	0	0	0
14	Brennan Canada		00:36	0-0	0-0	0-0	0	0	0	0	0	0	0	0	0	0	0	0
Tear	n		•	•			2	1	3			0		0		•		
Tota	ıls			32-62	2-11	17-19	12	30	42	14	15	83	20	9	6	4	7	31
				•									Te	chn	ical	Foul	s::N0	ONE

							Te	chnica	Fouls
	FLD	UKY	Points from	FLD	UKY	Period	L D		
Biggest lead	2 (1 <sup>st</sup> 19:11)	34 (2 <sup>nd</sup> 2:30)	Turnovers	8	18	Period	1st		TOT
Best Scoring Run	6(1st 4:01)	17(1 <sup>st</sup> 5:41)	Paint	30	46				
Lead Changes		1	Second Chance	9	20	FLD	23	29	52
Times Tied		2	Fast Breaks	6	18	UKY	49	40	83
Time with Lead	01:02	37:44	Bench	7	29	UKT	43	40	83

#### GAME 9 #8/9 KENTUCKY 67, GEORGIA TECH 53

NO. Name   Min   Max   Max   Max   Green from   Fr   Fr   ST   OT   ST   ST   ST   Moses Widght   Fr   St   St   ST   ST   ST   ST   ST   ST	3PT% 4-7	riod 50.0
5 Mores Wight F 9820 6-11 1-2 0-01 2 8 10 3 2 13 0 4 10 0 1 1-12 [Valid More F 33.27] 48 1-3 1-2 1 2 0 2 2 5 2 6 1 3 2 2 0 1 1-12 [1 2 3 0 4 10 3 2 2 2 0 1 1-12] 1 James Barks III C 2448 3-3 0-0 0-2 0 2 2 5 2 6 1 3 1 3 1 3 2 1-7 get 1 1 Bubba Parham G 373-2 2-11 0-5 1-2 0 2 2 3 3 5 4 0 0 0 1 1-15 [1 3 0 4 1 3 1 1 3 2 1-7] get 1 Bubba Parham G 373-5 4 7 2 4 0-0 0 2 2 3 2 10 1 0 1 0 1 1 0 1 1 0 0 1-14	3PT% 4-7	
1 James Banks III C 24:48 3-8 0-0 0-2 0 2 2 5 2 6 1 3 1 3 2 17 2nd 0 Michael Devoe G 33:29 2-11 0-5 1-2 0 2 2 3 3 5 4 0 0 0 1 1 0 0 1 1-4 2nd 1 Bubba Parham G 37:45 4-7 2-4 0-0 0 2 2 3 2 10 1 0 0 1 1 0 0 1 1 0 0 1-14		57.1
0 Michael Devoe G 33:29 2:11 0:5 1:2 0 2 2 3 3 5 4 4 0 0 0 1 1:16 11 Bubba Parham G 37:45 4-7 2:4 0:0 0 2 2 3 2 10 1 0 1 0 0 1-14	FT% 2-5	40
11 Bubba Parham G 37:45 4-7 2-4 0-0 0 2 2 3 2 10 1 0 1 0 0 -14	FG% 11-29	37.9
	3PT% 1-10	10.0
	FT% 0-1	0
3 Evan Cole 09:46 2-2 1-1 0-0 0 2 2 4 0 5 0 0 0 1 0 -5 gm	FG% 23-53	43.4
	3PT% 5-17	29.4
2 Shembari Philips 02:46 0-1 0-0 0-0 0 0 0 0 0 1 0 0 0 0 0	FT% 2-6	33.3
Team 3 0 3 0 2	Dead Ball Rebout	unds:2
Totals 23-53 5-17 2-6 6 19 25 18 13 53 11 17 5 4 5 -14		

				FG	3P	FT	Re	bou	ınds	Fo	uls	TD	AS	TO	ет	Blo	cks	+/-	Shoot	ing By Pi	riod
NO.	Name		Min	M-A	M-A	M-A	on	DR	TOT	PF	FD		мо	10	31	85	BA	+/*	1st FG%	15-29	51.79
4	Nick Richards	F	33:36	5-6	0-0	2-4	1	3	4	4	2	12	0	1	1	4	0	7	3PT%	2.5	40.09
23	EJ Montgomery	F	20:22	0-4	0-0	0-0	1	2	3	2	1	0	1	0	0	0	0	10	FT%	4-4	1009
0	Ashton Hagans	G	34:37	8-10	2-3	3-4	0	7	7	3	3	21	7	6	2	0	1	17	2 <sup>nd</sup> FG%	9-22	40.99
3	Tyrese Maxey	G	38:00	0-9	0-3	6-6	1	6	7	1	4	6	6	3	2	0	2	11	3PT%	2-7	28.61
5	Immanuel Quickley	G	36:25	6-12	2-6	2-2	1	2	3	2	3	16	2	3	2	0	0	16	FT%	11-14	78.69
12	Keion Brooks Jr.		26:02	4-7	0-0	2-2	1	3	4	1	3	10	1	0	1	1	1	11	GM FG%	24-51	47.19
2	Kahlil Whitney		06:54	1-2	0-0	0-0	2	1	3	0	2	2	1	2	0	0	0	-1	3PT%	4-12	33.39
10	Johnny Juzang		04:04	0-1	0-0	0-0	0	0	0	0	0	0	0	1	0	0	0	-1	FT%	15-18	83.39
Tear	n		•	•	•		1	2	3			0		0					Dead	Ball Rebo	ounds: 2,
Tota	ls			24-51	4-12	15-18	8	26	34	13	18	67	18	16	8	5	4	14			
				•	•								Te	chn	ical	Foul	s::N	ONE			
	GaT	т	UKY	٦.			_		_												
_		+-	•	— IP	oints	from	- 10	GaT	UKY	YII	Dari	nd h	or Dr	riod	Sec	ring	7				

	Gai	UKI	Points from	GaT	VAIL				_
Biggest lead	C 4451 7 000	16 (2 <sup>nd</sup> 1:38)		Gai		Period	by Po	eriod S	coring
			Turnovers	14	16		1st	2nd	TOT
Best Scoring Run	7(1st 8:18)	10(1st 2:42)	Paint	32	26	0.7	30	23	53
Lead Changes		4	Second Chance	5	11	GaT	30	23	53
Times Tied		3	Fast Breaks	6	10	UKY	36	31	67
Time with Lead	06:56	31:03	Bench	9	12	UKI	30	31	67



#### **GAME 10 UTAH 69, #6/6 KENTUCKY 66**



				FG	3P	FT	D	hou	inds	Ec	ade					Blo	cke		Chooti	ng By Po	riod
NO.	Name		Min	M-A	M-A						FD	TP	AS	то	ST		BA	+/-	1 <sup>st</sup> FG%	13-31	41.9
4	Nick Richards	F	26:08	1-3	0-0	3-3	1	3	4	4	5	5	1	1	0	2	0	1	3PT%	0-7	0.0
23	EJ Montgomery	F	29:18	4-8	0-0	0-0	4	6	10	2	1	8	1	1	1	0	0	3	FT%	5-6	83.3
0	Ashton Hagans	G	36:16	5-14	1-4	5-6	1	2	3	1	5	16	8	2	4	0	1	-4	and FG%	13-32	40.6
3	Tyrese Maxey	G	29:16	7-13	0-4	4-6	0	1	1	4	5	18	1	3	0	0	0	-2	3PT%	2-10	20.0
5	Immanuel Quickley	G	31:48	2-10	0-4	0-0	1	3	4	3	0	4	2	0	2	0	0	4	FT%	7-10	70
1	Nate Sestina		09:29	0-1	0-0	0-0	1	0	1	1	0	0	0	1	0	1	0	-3	GM FG%	26-63	41.3
2	Kahlil Whitney		16:15	3-6	1-3	0-1	2	0	2	5	3	7	1	1	0	0	0	-12	3PT%	2-17	11.8
12	Keion Brooks Jr.		18:11	4-8	0.2	0-0	2	1	3	2	0	8	0	1	0	0	0	0	FT%	12-16	75.0
10	Johnny Juzang		03:19	0-0	0-0	0-0	0	0	0	0	0	0	0	2	0	0	0	-2	Dead	Ball Rebo	unds: 0
Tean	1			•		•	2	1	3			0		0							
Tota	ls			26-63	2-17	12-16	14	17	31	22	19	66	14	12	7	3	1	-3			
					_		_			_		_	Tr	echr	ical	Fou	le::N	ONE	1		

#### **GAME 11** #5/4 OHIO STATE 71, #6/6 KENTUCKY 65

	St - 71		-	cont: 11																
JIIIO	SL - /1		ne	FG.	3P	FT	R	ehoi	ınds	For	le l	_			Ric	icks		Shooti	na By Po	eriod
NO.	. Name		Min	M-A	M-A	M-A	оя	DR	тот	PF		P AS	то	ST	BS	BA	+/-	1 <sup>st</sup> FG%	12-23	52.29
24	Andre Wesson	F	29:58	1-4	1-2	0-1	1	1	2	4	4 3	3	3	0	2	0	5	3PT%	3-13	23.19
25	Kyle Young	F	32:10	3-4	0-1	4-4	1	5	6	1	2 1	1	1	1	1	0	11	FT%	10-12	83.39
34	Kaleb Wesson	F	23:25	2-6	1-2	5-7	2	6	8	5	8 1		2	0	1	1	3	2nd FG%	10-21	47.6%
1	Luther Muhammad		27:10	3-6	1-4	0-0	0	1	1	1	2 7	2	2	2	0	0	1	3PT%	3-6	50.09
	CJ Walker	G	28:13	3-4	1-2	2-4	1	1	2	2	3 9		2	1	0	0	8	FT%	11-15	73.3%
32	E.J. Liddell		16:46	3-7	0-1	3-3	1	4	5	1	2 9	0	1	0	0	2	-3	GM FG%	22-44	50.0%
3	D.J. Carton		28:20	5-6	1-2	4-4	0	5	5	1	2 1		1	1	2	0	1	3PT%	6-19	31.6%
4	Duane Washington	Jr.	13:58	2-7	1-5	3-4	0	- 1	1	1	2 8	0	2	0	1	0	4	FT%	21-27	77.8%
Fear	m						1	2	3				0		•			Dead	Ball Rebo	tunds: 3,
Tota			Re	22-44 cord: 8-		21-27		26	33	16	25 7	1 15		5 ical	7 Foul	3 ls::N	6 ONE	Dead	Ball Rebo	ounds:3,
Tota	nis		Re			21-27 FT	7		33	16 Fou	25 7	1 15 T	14 echn	ical		ls::N	ONE		Ball Rebo	
Fota	nis		Re	cord: 8-	3		7	26 bour	33		25 7	1 15 T	14	ical	Foul	ls::N				eriod
Tota	ucky - 65  Name Kahli Whitney	F	Min 10:40	FG M-A	3P M-A 0-1	FT M-A 0-1	Re on	bour on	33 nds TOT	Fou PF I	25 7	1 15 T AS	14 echn	ST 0	Foul	cks BA	+/- -4	Shooti	ng By Po	
Fota entu	ucky - 65	F	Min 10:40	FG M-A	3P M-A	FT M-A	7 Re	26 bour	33 nds тот	Fou PF I	25 7	1 15	14 echn	ST	Foul Blo	cks	e/-	Shooti	ing By Po	eriod 50.0% 23.1%
Tota Centu	ucky - 65  Name  Kahli Whitney Nick Richards EJ Montgomery	F	Min 10:40 12:02 27:25	FG M-A 1-3 1-1 2-4	3P M-A 0-1 0-0 0-0	FT M-A 0-1 0-0 0-0	7 Re on 1 0 2	bour on 0 0	33 nds ror 1 0 5	Fou pr 1 1 4 3	25 7	1 15 T AS 0 0	TO 1 2 0	ST 0 2 0	Blo BS 0 1	cks BA 1 0	4/- -4 -1 -11	Shooti 1 <sup>st</sup> FG% 3PT%	ing By Po 15-30 3-13	eriod 50.0%
NO.	Is ucky - 65  Name  Kahil Whitney Nick Richards EJ Montgomery Ashton Hagans	F	Min 10:40 12:02 27:25 36:53	FG M-A 1-3 1-1 2-4 5-10	3P M-A 0-1 0-0 0-0 0-2	FT M-A 0-1 0-0 0-0 4-6	7 Re on 1 0 2 0	26 bour on 0 0 3 1	33 nds TOT 1 0 5	Fou pr i 1 4 3	5 TF 1 2 2 2 2 0 4 4 5 14	1 15 T AS 0 0 1 9	TO 1 2 0 2	ST 0 2	Blo BS 0 1 0 0	cks BA 1 0 0	+/- -4 -1 -11 -9	Shooti 1 <sup>st</sup> FG% 3PT% FT%	ing By Pe 15-30 3-13 3-4	eriod 50.0% 23.1% 75%
NO.	Name Kahil Whitney Nick Richards EJ Montgomery Ashton Hagans Tyrese Maxey	F	Min 10:40 12:02 27:25 36:53 34:21	FG M-A 1-3 1-1 2-4 5-10 5-13	3P M-A 0-1 0-0 0-0 0-2 1-6	FT M-A 0-1 0-0 0-0 4-6 4-6	7 Re on 1 0 2 0 0	26 bour 0 0 3 1 6	33 nds TOT 1 0 5 1 6	Fou 1 4 3 2 5	s TF b TF 1 2 2 2 2 4 4 15 14	AS 0 0 1 9 3	14 echn 1 2 0 2 3	ST 0 2 0 3	Blo BS 0 1 0 0	cks BA 1 0 0 1	4/- 4 -1 -11 -9	Shooti 1 <sup>st</sup> FG% 3PT% FT% 2 <sup>nd</sup> FG%	ng By Po 15-30 3-13 3-4 10-29	50.0% 23.1% 75% 34.5% 40.0%
NO. 2 4 23 0 3 1	Name Kahil Whitney Nick Richards EJ Montgomery Ashton Hagans Tyrese Maxey Nate Sestina	F G	Min 10:40 12:02 27:25 36:53 34:21 31:39	FG M-A 1-3 1-1 2-4 5-10 5-13 6-11	3P M-A 0-1 0-0 0-0 0-2 1-6 5-8	FT M-A 0-1 0-0 0-0 4-6 4-6 0-0	7 Re on 1 0 2 0 0 3	26 bour on 0 0 3 1 6	33 nds TOT 1 0 5 1 6 4	Fou pr 1 4 3 2 5 4	25 7 5 TF 1 2 2 2 2 4 5 14 1 15 2 17	0 0 1 9 3 1	14 echm 1 2 0 2 3 0	ST 0 2 0 3 1 0	Blo BS 0 1 0 0 0	0 0 1 1 2	++ -1 -11 -9 -9	Shooti 1 <sup>st</sup> FG% 3PT% FT% 2 <sup>nd</sup> FG% 3PT%	ing By Pe 15-30 3-13 3-4 10-29 4-10	50.0% 23.1% 75% 34.5% 40.0%
NO. 2 4 23 0 3 1 5	Name Kahil Whitney Nick Richards EJ Montgomery Ashton Hagans Tyrese Maxey Nate Sestina Immanuel Quickley	F G	Min 10:40 12:02 27:25 36:53 34:21 31:39 30:18	FG M-A 1-3 1-1 2-4 5-10 5-13 6-11 4-11	3P M-A 0-1 0-0 0-0 0-2 1-6 5-8 1-5	FT M-A 0-1 0-0 0-0 4-6 4-6 0-0 0-0	7 Re on 1 0 2 0 0 3 1	26 bour 0 0 3 1 6 1 2	33 TOT 1 0 5 1 6 4 3	Fou pr 1 1 4 3 2 5 4 3	25 7 5 TF 1 2 2 2 2 4 4 5 14 1 15 2 17 1 9	0 0 1 9 3 1 2	14 echn 1 2 0 2 3	ST 0 2 0 3 1 0 1	Blo 85 0 1 0 0 0 0 0 0 0	0 0 1 1 2 2	+/- -4 -1 -11 -9 -9	Shooti 1 <sup>st</sup> FG% 3PT% FT% 2 <sup>nd</sup> FG% 3PT% FT%	ng By Pe 15-30 3-13 3-4 10-29 4-10 5-9	50.09 23.19 759 34.59 40.09 55.69
NO. 2 4 23 0 3 1 5	Name Kahil Whitney Nick Richards EJ Montgomery Ashton Hagans Tyrese Maxey Nate Sestina Immanuel Quickley Keion Brooks Jr.	F G	Min 10:40 12:02 27:25 36:53 34:21 31:39 30:18 08:54	FG M-A 1-3 1-1 2-4 5-10 5-13 6-11 4-11 0-3	3P M-A 0-1 0-0 0-0 0-2 1-6 5-8 1-5 0-0	FT M-A 0-1 0-0 0-0 4-6 4-6 0-0 0-0 0-0	7 Re on 1 0 2 0 0 3 1 1	26 bour 0 0 0 3 1 6 1 2 0	33 nds TOT 1 0 5 1 6 4 3 1	Fou 1 4 3 2 5 4 3 0	25 7 5 TF 0 2 2 2 2 4 5 14 1 15 1 7 1 9 0 0	1 15 T AS 0 0 1 9 3 1 2 1	14 echn 1 2 0 2 3 0 1 1	ST 0 2 0 3 1 0 1 0	Bio 85 0 1 0 0 0 0 0 2	0 0 1 1 2 2 0	+/- -1 -11 -9 -9 0 2	Shooti 1 <sup>st</sup> FG% 3PT% FT% 2 <sup>nd</sup> FG% 3PT% FT% GM FG%	ng By Po 15:30 3:13 3:4 10:29 4:10 5:9 25:59	50.0% 23.1% 75% 34.5% 40.0% 55.6% 42.4% 30.4%
NO. 2 4 23 0 3 1 5 12 10	ls sucky - 65  Name  Kahli Whitney Nick Richards EJ Montgomery Ashton Hagans Tyrese Maxey Nate Sestina Immanuel Quickley Keion Brooks Jr. Johnny Juzang	F G	Min 10:40 12:02 27:25 36:53 34:21 31:39 30:18	FG M-A 1-3 1-1 2-4 5-10 5-13 6-11 4-11	3P M-A 0-1 0-0 0-0 0-2 1-6 5-8 1-5	FT M-A 0-1 0-0 0-0 4-6 4-6 0-0 0-0	7 Re on 1 0 2 0 0 3 1 1 0	26 bour 0 0 0 3 1 6 1 2 0 3	33 TOT 1 0 5 1 6 4 3	Fou pr 1 1 4 3 2 5 4 3	25 7 5 TF 0 TF 1 2 2 2 2 4 5 14 1 15 2 17 1 9 0 0 1 2	0 0 1 9 3 1 2	14 echm 1 2 0 2 3 0	ST 0 2 0 3 1 0 1	Blo 85 0 1 0 0 0 0 0 0 0	0 0 1 1 2 2	+/- -4 -1 -11 -9 -9	Shooti 1 <sup>st</sup> FG% 3PT% FT% 2 <sup>nd</sup> FG% 3PT% FT% GM FG% 3PT% FT%	15:30 3:13 3:4 10:29 4:10 5:9 25:59 7:23	eriod 50.0% 23.1% 75% 34.5% 40.0% 55.6% 42.4% 30.4% 61.5%
NO. 2 4 23 0 3 1 5	sis sucky - 65  Name  Kahili Whitney Nick Richards E J Montgomery Ashton Hagans Tyrese Maxey Nate Sestina Immanued Cuickley Keion Brooks Jr. Johnny Juzang	F G	Min 10:40 12:02 27:25 36:53 34:21 31:39 30:18 08:54	FG M-A 1-3 1-1 2-4 5-10 5-13 6-11 4-11 0-3	3P M-A 0-1 0-0 0-0 0-2 1-6 5-8 1-5 0-0 0-1	FT M-A 0-1 0-0 4-6 4-6 0-0 0-0 0-0 0-0	7 Re on 1 0 2 0 0 3 1 1 0 1	26 bour 0 0 0 3 1 6 1 2 0	33 nds tot 1 0 5 1 6 4 3 1 3	Fou 1 4 3 2 5 4 3 0	s TF 1 2 2 2 2 1 1 1 1 1 1 1 1 1 1 1 1 1 1 1	AS 0 0 0 1 9 3 1 2 1 0	14 echn 1 2 0 2 3 0 1 1	ST 0 2 0 3 1 0 1 0	Bio 85 0 1 0 0 0 0 0 2	0 0 1 1 2 2 0	+/- -1 -11 -9 -9 0 2	Shooti 1 <sup>st</sup> FG% 3PT% FT% 2 <sup>nd</sup> FG% 3PT% FT% GM FG% 3PT% FT%	15:30 3:13 3:4 10:29 4:10 5:9 25:59 7:23 8:13	eriod 50.0% 23.1% 75% 34.5% 40.0% 55.6% 42.4% 30.4% 61.5%

#### **GAME 12** #19/19 KENTUCKY 78, #3/4 LOUISVILLE 70 (OT)

ouisv	ville - 70		Re	cord: 11	1-2												•	7111C1#1	a: Don Dalley,	rai Auaii
NO.	Name		Min	FG M-A	3P M-A	FT M-A			unds TOT			TP	AS	то	ST	Blo	ocks BA	+/-	Short 1st FG%	oting By
24	Dwayne Sutton	F	42:49	5-11	1-5	3-5	4	6	10	2	4	14	1	1	1	0	0	-10	3PT9	% 1-11
	Jordan Nwora	F	38:44	2-10	1-6	3-6	3	1	4	3	5	8	0	3	0	0	1	-18	FT%	1-1
	Steven Enoch	C	25:35	8-17	1-4	1-1	1	4	5	4	5	18	0	3	0	0	1	1	2 <sup>nd</sup> FG%	13-2
	Ryan McMahon	G	27:39	1-7	1-5	1-2	0	1	1	3	4	4	4	2	1	0	0	-1	3PT9	% 5-12
	Darius Perry		33:08	2-4	1-2	0-0	1	2	3	3	0	5	3	0	0	0	1	1	FT%	6-14
	Malik Williams		19:25	4-9	0-2	1-4	4	3	7	4	2	9	0	1	1	0	1	-9	:OTFG%	
	Lamarr Kimble		28:46	5-9	2-3	0-2	0	0	0	3	2	12	4	0	2	0	1	-13	3PT9	
	Samuell Williamson		08:27	0-0	0-0	0-0	0	0	0	3	0	0	0	1	0	0	0	12	FT%	
	David Johnson		00:27	0-0	0-0	0-0	0	0	0	0	0	0	0	0	0	0	0	-3	GM FG%	
Team							3	1	4			0		0					3PT	
Total	ls			27-67	7-27	9-20	16	- 18	34	25	22	70	12	11	5	0	5	-8	FT%	
													T	echi	nical	Fou	ds::N	ONE	Des	ad Ball R

Totals			25-54	7-15	21-25	9	26	35	22	25	78	12	11	5	5 0	8 1
											Tecl	hnic	al Fo	uls:1	Feam 2	nd4:23
	LOU	UKY		Poin	its from		lιο	ulu	JKY	1 15	- ala	d boo	Davi	ad 0	coring	1
Biggest lead	4 (1st 18:30)	12 (2 <sup>nd</sup> 1			novers		15		17	۱P					TOT	1
Best Scoring Run	5(2 <sup>nd</sup> 14:31)	8(1 <sup>st OT</sup> )	0:04)	Pain	t		36	1	22	11:						1
Lead Changes		13		Seco	and Cha	ino	14	1	8	114	οu	24	37	9	70	1
Times Tied		10		Fast	Breaks	1	4		20	١.,	ΙΚΥ	22	29	17	78	1
Time with I and	10-43	20.20	0	Don	ale.		21		24	יו ר	IL T	32	29	17	78	1

#### **GAME 13** #17/14 KENTUCKY 71, MISSOURI 59



Bigg	est lead 8	1st 10:22) 1	16 (2 <sup>nd</sup> )	9:04)	Turne		_	0	11					CIIO								
_		MiZ	UKY		Point:	from		MiZ	luk	Y	Da	riod	by E	Perio	48	orin						
											Te	chni	cal F	ouls	:Ric	hard	s 2 <sup>nc</sup>	<sup>1</sup> 7:46				
Tota	ıls			20-48	4-16	27-30	9	27	36	19	26	71	13	13	3	8	4	12				
ea							3	1	4			0		0					_	Dead	Ball Reb	ounds: 3
5	Immanuel Quick	ley	33:01	5-9	4-8	9-9	0	3	3	1	4	23	1	2	1	1	0	21	Ш	FT%	27-30	90.0
2	Kahlil Whitney		08:20	0-2	0-1	0-0	0	0	0	0	0	0	0	0	0	0	1	-3	П	3PT%	4-16	25.0
1	Nate Sestina		26:34	1-4	0-1	4-4	1	5	6	3	2	6	1	0	1	2	0	-1	G	M FG%	20-48	41.7
3	Tyrese Maxey	G	34:04	3-10	0-5	2-2	0	1	1	3	3	8	3	1	0	0	0	-1	Ш	FT%	18-20	90
0	Ashton Hagans	G	35:11	0-3	0-0	7-8	0	5	5	3	8	7	7	5	1	0	0	11	Ш	3PT%	2.7	28.6
23	EJ Montgomery	F	23:52	1-4	0-0	1-2	2	2	4	3	1	3	0	2	0	1	0	15	2	nd FG%	10-25	40.0

Xavier Pinson		10:54		1-2	0-0	0	0	0	3	1	5	1	2	0	0	1	-12	Dead	Ball Rebo	ounds: 4,
Mario McKinn	ey	10:06	0-3	0-0	3-4	2	1	3	0	3	3	0	1	0	0	2	0			
				0-0	0-0	0	0	0	0	0	0	0	0	0	0	0	-4			
Parker Braun		03:19	0-0	0-0	0-0	0	0	0	0	0	0	0	0	0	0	0	0			
n		•	•		•	5	2	7			0		0							
ıls			21-58	6-18	11-17	12	19	31	28	18	59	7	11	8	4	8	-12			
							Tech	nica	ıl Fo	ouls	Pic	kett 2	nd 14	:09	Filmo	n 2 <sup>ft</sup>	<sup>1</sup> 7:46			
icky - 71		R				_			_		_	_	_	_						
											TP	AS	то	ST			4/-			
												L.		Ĭ.						43.59
							9		5	7										22.2%
							1		1	1				0	0					
														U						40.09
							5							1						28.6%
						0	-					3		0						90%
						1								1						41.7%
	nklev					0			1			1		1	1					25.0% 90.0%
						3	1	4	Ė	÷		Ė		Ė	-	_				
			20-45	4-16	27-30		27	36	19	26		13		3	8	4	12	Deau	Dan riso.	ourse. u.
			,					-												
	MiZ	UK	Υ	Point	e from		MiZ	Ппк	(V	п.		h 6		-10		-				
jest lead	8 (1 <sup>st</sup> 10:22)	16 (2 <sup>nd</sup>	9:04)							Pe	noa									
Scoring Run	5(1#10:22)	12(1 <sup>st</sup>	7:38)	Paint		_	28			$\vdash$						-				
		1		Seco	nd Cha	nce	14			N	lίΖ	26	3	3	59					
es Tied		0	$\neg$	Fast I	Breaks		3	1:	3	١			۲.			1				
with Lead	11:02	28:1	4	Bend	h		26	21	9	U	KY	31	4	0	71					
	Mario McKinn Axel Okongo Parker Braun In Is	Mario McGirney Asset Chorago Parker Braun  n  te  te  Name Nor Roberto Nor Rob	Mario McGrimey   1000	Mario McGimery	Mario McKrimey   1006   003   00   006   007	Mario McKrimey   1006   03   04   04   04   05   05   05   05   05	Mario McKrimmy   1006   03   04   04   14   14   14   14   14   14	Mario McKrimery   1006   00   00   04   2   1   1   1   1   1   1   1   1   1	Mario McGrimery   1006   03   06   34   2   1   3   Ascel Chorgo   059   070   0   0   0   0   0   0   0   0	Mario McKrieney   1006   03   04   2   1   3   0   Acc (Snorp of Control of	Mario McGrimery   1006   03   03   04   2   1   3   0   0   0   0   0   0   0   0   0	Mario McKrimey   1006   00   00   04   2   1   3   0   3   3   Acc   Chorago   0059   00   00   00   00   00   00	Mario McKinney   1006   03   04   24   1   3   0   3   0   0   0   0   0   0   0	Mario McKinformy   1006   03   06   34   2   1   3   0   3   8   0   1	Mario McKrimery   1006   03   04   24   1   3   0   3   0   1   0   0   0   0   0   0   0   0	Mario McGrimmy   1008   03   03   34   2   1   3   0   3   0   1   1   0   0	Mario McKrimey   1006   03   04   2   1   3   0   3   3   3   0   1   0   0   0   0   0   0   0   0	Mario McGrimery   1006   03   00   34   2   1   3   0   3   1   0   0   0   0   0   0   0   0   0	Mario McGricory   1006   03   04   2   1   3   0   3   3   0   1   0   0   2   0   0   0   0   0   0   0	Mario McKrieny   1006   03   04   21   3   0   3   3   3   0   1   0   0   0   0   0   0   0   0

#### **GAME 14 #14/13 KENTUCKY 78, NR/RV GEORGIA 69**

Micial Basketball Box Score - Fin Kentucky at Georgia

Jenu	ucky - 78		ne	cord: 11	3P	FT	De	hor	ınds	Fo	nle	_				Blo	ocks		Shor	ting By P	oriod
NO	Name		Min	M-A	M-A	M-A			TOT			TP	AS	то	ST	BS	BA	+/-	at FG%	14-33	42.4%
4	Nick Richards	F	24:50	8-11	0-0	1-2	3	4	7	4	3	17	0	4	0	0	0	14	3PT9		33.3%
12	Keion Brooks Jr.		14:07	3-4	0-0	0-0	1	0	1	1	0	6	0	2	0	0	0	2	FT%	1-3	33.3%
23	EJ Montgomery	F	21:00	1-3	0-0	0-1	2	5	7	2	2	2	2	2	0	0	1	-4	and FG%	17-29	58.6%
0	Ashton Hagans	G	36:22	4-12	1-4	4-6	0	2	2	3	4	13	5	2	4	1	0	10	3PT9	6 4-6	66.7%
3	Tyrese Maxey	G	39:00	7-15	1-3	2-5	0	7	7	2	4	17	8	2	1	4	1	13	FT%	9-17	52.9%
1	Nate Sestina		20:09	3-7	1-2	1-3	3	4	7	3	4	8	1	0	0	0	0	14	GM FG%	31-62	50.0%
2	Kahlil Whitney		10:27	0-0	0-0	0-0	0	1	1	2	0	0	0	0	0	1	0	-8	3PT9	6-12	50.09
5	Immanuel Quickley		34:05	5-10	3-3	2-3	2	3	5	2	4	15	2	0	2	0	0	4	FT%	10-20	50.09
car	m		•		•	•	1	3	4			n		0			_	_	0	d Ball Reb	ounds: 2
Fota			Re	31-62 cord: 10	1-4 (0-1	10-20						78	18 Te		7 ical	6 Foul	2 ls::N	9 ONE	Des	o dai riedi	
ota	als gia - 69			oord: 10	1-4 (0-1 3P	) FT	Rei	bou	ınds	Fo	uls		Te	chn		Foul	ls::Ni	ONE	Shoo	ting By P	
Fota leon	als gia - 69 . Name		Min	FG M-A	3P M-A	FT M-A	Rei	bou		Fo	uls FD	ΤP		chn		Foul	ls::N	ev-			eriod
NO.	gia - 69 . Name Rayshaun Hammonds	F	Min 24:27	FG M-A 2-9	3P M-A	FT M-A 4-5	Rei	bou pa	nds TOT	Fo pr	uls FD	<b>TP</b>	Te	TO 1		Foul	cks BA	+/- -10	Shoo	ting By P	eriod 43.39
Fota leon	gia - 69  Name Rayshaun Hammonds Donnell Gresham Jr.	G	Min 24:27 26:23	FG M-A 2-9 0-1	3P M-A	FT M-A 4-5 0-0	Re	bou pa 3 2	inds TOT	Fo pr 5	uls FD 6	<b>TP</b> 9	AS	TO 1 3	ST 0	Blo 85	cks BA	+/- -10 -14	Shoo 1** FG%	ting By P	eriod 43.39 27.39
NO. 20 00 4	gia - 69  Name Rayshaun Hammonds Donnell Gresham Jr. Tyree Crump	G	Min 24:27 26:23 17:42	FG M-A 2-9 0-1 2-8	3P M-A 1-5 0-0 1-6	FT M-A 4-5 0-0 0-0	Rei on 1 1	bou on 3 2 4	nds TOT 4 3	Fo pr 5 2 2	uls FD 6 0	<b>TP</b> 9 0 5	AS 0 1 0	TO 1 3 0	ST 0 0 0	Blo es 0 0	cks BA 0 1	+/- -10 -14 -10	Shoo 1st FG% 3PT9	ting By Pi 13-30 6 3-11	eriod 43.39 27.39 57.19
NO. 20 00 4 5	nis  Name  Rayshaun Hammonds Donnell Gresham Jr. Tyree Crump Anthony Edwards	G	Min 24:27 26:23 17:42 31:40	FG M-A 2-9 0-1 2-8 8-17	3P M-A 1-5 0-0 1-6 3-9	FT M-A 4-5 0-0 0-0 4-5	Rei on 1 1 0	3 2 4 4	101 4 3 4 5	Fo pr 5 2 2 2	uls 6 0 5	9 0 5 23	0 1 0 2	TO 1 3 0 2	ST 0 0 0 0 0	Blo es 0	cks BA 0 1 1	+/- -10 -14 -10 -6	Shoo 1 <sup>st</sup> FG% 3PT'9 FT% 2 <sup>nd</sup> FG% 3PT'9	13-30 6 3-11 8-14 11-27 6 2-12	eriod 43.39 27.39 57.19 40.79 16.79
NO. 20 00 4 5	gla - 69  Name Rayshaun Hammonds Donnell Gresham Jr. Tyree Crump Anthony Edwards Toumani Camara	G	Min 24:27 26:23 17:42 31:40 31:32	2-9 0-1 2-8 8-17 2-4	1-5 0-0 1-6 3-9 0-1	FT M-A 4-5 0-0 0-0 4-5 1-4	Rei on 1 1 0 1 0	3 2 4 4 6	101 4 3 4 5 6	Fo pr 5 2 2	0 0 5 3	9 0 5 23 5	AS 0 1 0 2 0	TO 1 3 0 2	ST 0 0 0 0 0 0	Blo es 0 0 0 1	0 1 1 0 0	+/- -10 -14 -10 -6 -7	Shoo 1** FG% 3PT'9 FT% 2**d FG% 3PT'9 FT%	13-30 6 3-11 8-14 11-27 6 2-12 8-9	eriod 43.39 27.39 57.19 40.79 16.79 88.99
NO. 20 00 4 5 10 15	ogia - 69  Name Rayshaun Hammonds Donnell Gresham Jr. Tyree Crump Anthony Edwards Toumari Camara Sahvir Wheeler	G	Min 24:27 26:23 17:42 31:40 31:32 22:41	FG M-A 2-9 0-1 2-8 8-17 2-4 1-5	3P M-A 1-5 0-0 1-6 3-9 0-1 0-1	FT M-A 4-5 0-0 0-0 4-5 1-4 6-7	Rei on 1 1 0 1 0 1	3 2 4 4 6 0	101 4 3 4 5 6	Fo pr 5 2 2 2 3 1	6 0 0 5 3 3	TP 9 0 5 23 5 8	AS 0 1 0 2 0 3	TO 1 3 0 2 0 4	ST 0 0 0 0 0 3	Blo es 0 0 0 1	0 1 1 0 0 2	+/- -10 -14 -10 -6 -7 -5	Shoo 1st FG% 3PT9 FT% 2nd FG% 3PT9 FT% GM FG%	13-30 6 3-11 8-14 11-27 6 2-12 8-9 24-57	eriod 43.39 27.39 57.19 40.79 16.79 88.99 42.19
20 00 4 5 10 15 3	gia - 69  Name Rayshaun Hammonds Donnell Gresham dr. Tyree Crump Anthony Edwards Toumari Camara Sahvis Wheeler Christian Brown	G	Min 24:27 26:23 17:42 31:40 31:32 22:41 11:41	FG M-A 2-9 0-1 2-8 8-17 2-4 1-5 2-3	3P M-A 1-5 0-0 1-6 3-9 0-1 0-1 0-1	FT M-A 4-5 0-0 0-0 4-5 1-4 6-7 0-1	Rei on 1 1 0 1 0 1	3 2 4 4 6 0	1 1 1	Fo pr 5 2 2 2 3 1 2	6 0 0 5 3 3 1	9 0 5 23 5 8	AS 0 1 0 2 0 3 0	TO 1 3 0 2 0 4 1	ST 0 0 0 0 0 3 1	Blo es 0 0 0 1	0 1 1 0 0 2 0	+/- -10 -14 -10 -6 -7 -5	Shoot 1** FG% 3PT'9 FT% 2**d FG% 3PT'9 FT% GM FG% 3PT'9	13-30 6 3-11 8-14 11-27 6 2-12 8-9 24-57 6 5-23	eriod 43.39 27.39 57.19 40.79 16.79 88.99 42.19 21.79
NO. 20 00 4 5 10 15 3 2	gla - 69  Rayshaun Hammonds Donnell Gresham Jr. Tyree Crump Anthony Edwards Toumari Camara Sahvir Wheeler Christian Brown Jordan Harris	G	Min 24:27 26:23 17:42 31:40 31:32 22:41 11:41 19:33	PG M-A 2-9 0-1 2-8 8-17 2-4 1-5 2-3 5-7	3P M-A 1-5 0-0 1-6 3-9 0-1 0-1 0-1 0-0	FT M-A 4-5 0-0 0-0 4-5 1-4 6-7 0-1 0-0	Re on 1 1 0 1 0 1 0 1 1	3 2 4 4 6 0	1 1 5	Fo pr 5 2 2 2 3 1 2 2	6 0 0 5 3 3	TP 9 0 5 23 5 8 4	AS 0 1 0 2 0 3	TO 1 3 0 2 0 4	ST 0 0 0 0 0 3	Blo 85 0 0 0 0 1 0 0 1 1	0 1 1 0 0 2 0 2	-10 -14 -10 -6 -7 -5 0	Shoo 1 <sup>st</sup> FG% 3PT'9 17% 2 <sup>nd</sup> FG% 3PT'9 GM FG% 3PT'9 FT%	13-30 6 3-11 8-14 11-27 6 2-12 8-9 24-57 6 5-23 16-23	eriod 43.3% 27.3% 57.1% 40.7% 16.7% 88.9% 42.1% 69.6%
NO. 20 00 4 5 10 15 3 2 14	gla - 69  Name Rayshaun Hammonds Donnell Gresham Jr. Tyree Crump Anthony Edwards Toumari Camara Sahvir Wheeler Christian Brown Jordan Harris Tye Fagan	G	Min 24:27 26:23 17:42 31:40 31:32 22:41 11:41 19:33 07:40	FG M-A 2-9 0-1 2-8 8-17 2-4 1-5 2-3 5-7 2-3	1-5 0-0 1-6 3-9 0-1 0-1 0-1 0-0 0-0	FT M-A 4-5 0-0 0-0 4-5 1-4 6-7 0-1 0-0 1-1	Rei on 1 1 0 1 0 1	3 2 4 4 6 0	1 1 5 1	Fo pr 5 2 2 2 3 1 2 2 2	6 0 5 3 1 0	9 0 5 23 5 8 4 10 5	AS 0 1 0 2 0 3 0	TO 1 3 0 2 0 4 1 2 1	0 0 0 0 0 3 1 3	Bio 85 0 0 0 0 1 0 0 1	0 1 1 0 0 2 0 2 0 0	+/- -10 -14 -10 -6 -7 -5 0 4	Shoo 1 <sup>st</sup> FG% 3PT'9 17% 2 <sup>nd</sup> FG% 3PT'9 GM FG% 3PT'9 FT%	13-30 6 3-11 8-14 11-27 6 2-12 8-9 24-57 6 5-23	eriod 43.39 27.39 57.19 40.79 16.79 88.99 42.19 21.79 69.69
NO. 20 00 4 5 10 15 3 2	gia - 69  Name Rayshaun Hammonds Donnell Gresham Jr. Tyree Crumy Anthony Edwards Toumari Camara Sahvir Wheeler Christian Brown Jordan Harris Tye Fagan Rodney Howard	G	Min 24:27 26:23 17:42 31:40 31:32 22:41 11:41 19:33	PG M-A 2-9 0-1 2-8 8-17 2-4 1-5 2-3 5-7	3P M-A 1-5 0-0 1-6 3-9 0-1 0-1 0-1 0-0	FT M-A 4-5 0-0 0-0 4-5 1-4 6-7 0-1 0-0	Re on 1 1 0 1 0 1 0 1 1	3 2 4 4 6 0	1 1 5	Fo pr 5 2 2 2 3 1 2 2	6 0 0 5 3 3 1	TP 9 0 5 23 5 8 4	AS 0 1 0 2 0 3 0	TO 1 3 0 2 0 4 1	ST 0 0 0 0 0 3 1	Blo 85 0 0 0 0 1 0 0 1 1	0 1 1 0 0 2 0 2	-10 -14 -10 -6 -7 -5 0	Shoo 1 <sup>st</sup> FG% 3PT'9 17% 2 <sup>nd</sup> FG% 3PT'9 GM FG% 3PT'9 FT%	sting By P 13-30 6 3-11 8-14 11-27 6 2-12 8-9 24-57 6 5-23 16-23	eriod 43.39 27.39 57.19 40.79 16.79 88.99 42.19 21.79 69.69

							Te	chnic	l Fouls
	UK	UGA	Points from	UK	UGA	Period	hu D	aniani C	· a a via a
Biggest lead	11 (2 <sup>nd</sup> 0:32)			21	11	renou	1st	2nd	TOT
Best Scoring Run	10(1 <sup>st</sup> 14:26)	9(1 <sup>st</sup> 11:18)	Paint	48	34				
Lead Changes	7		Second Chance	6	4	UK	31	47	78
Times Tied	5		Fast Breaks	13	11	UGA	37	32	69
Time with Lead	13:35	22:49	Bench	23	27	UGA	3/	32	69

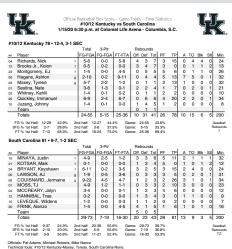
#### **GAME 15** #14/13 KENTUCKY 76, ALABAMA 67

	<b>74.7</b> ma - 67		Re	cord: 8-	7 (1-2)		A	laba	sketba ema Rupp A 2-20 M	at K	ent	uck	y					Micials	:: Don Daily, Jas	Game Do Attendo	ance: 20,4
NO	Name		Min	FG MA	3P M-A	FT			nds		uls	TP	AS	то	ST	Blo	cks BA	<b>4/•</b>	Shooti	ng By Pi	eriod 31.8%
	Alex Reese	F	22:49	2-5	0.2	2-2	2	3	5	1	1	6	2	2	0	0	1	-12	3PT%	3.13	23 19
30	Galin Smith	F	14:34	2-5	0-0	0-0	1	0	1	3	0	4	0	0	0	0	1	-12	FT%	4-5	809
1	Herbert Jones	G	34:29	8-20	0-2	2-5	5	2	7	3	5	18	4	1	1	0	3	-3	2nd FG%	14-32	43.89
2	Kira Lewis Jr.	G	37:09	4-11	0-1	2-3	1	7	8	2	5	10	4	2	0	1	0	-5	3PT%	1-8	12.59
23	John Petty Jr.	G	35:41	6-15	3-8	1-2	2	5	7	2	1	16	1	2	0	4	1	-15	FT%	3-7	42.99
0	Javian Davis		15:19	2-4	0-0	0-0	1	2	3	2	0	4	0	1	1	1	0	4	GM FG%	28-76	36.89
	Jaden Shackelford		18:54	1-4	0-1	0-0	1	3	4	0	0	2	0	0	0	0	2	-3	3PT%	4-21	19.09
11	James Bolden		18:01	2-11	0-6	0-0	0	1	1	1	0	4	3	0	1	0	0	0	FT%	7-12	58.39
12	Jaylen Forbes		03:04	1-1	1-1	0-0	0	0	0	0	1	3	0	0	0	0	0	1	Dead	Ball Reb	ounds: 3,
Tean	n						3	5	8			0		0							
Tota	ls			28-76	4-21	7-12	16	28	44	14	13	67	14	8	3	6	8	-9			
			_										Т	echr	ical	Fou	ls::N	ONE			
centu	icky - 76			cord: 12			_			_			_			_		_			

	ску - /6		Hecord:																	
			FG	3P	FT	Re	bou	ınds	Fo	uls	TD	AS	т0	ет	Blo	ocks	4/-	Shor	ding By F	eriod
NO.	Name	Mi	in M-A	M-A	M-A	OR	DR	TOT	PF	FD		МЭ	10	31	85	BA	+/*	1st FG%	18-32	56.3%
4	Nick Richards	F 32:	11 5-1	0-0	3-6	4	7	11	1	5	13	1	1	0	5	1	1	3PT	6 5-7	71.4%
12		F 10:			0-0	0	0	0	2	0	2	0	1	0	0	0	8	FT%	4-6	66.7%
23	EJ Montgomery	F 24:	39 4-€	0-0	0-0	0	6	6	1	0	8	0	1	0	1	0	19	2 <sup>nd</sup> FG%	10-31	32.3%
0	Ashton Hagans	G 36:	17 4-1	1-2	6-9	0	9	9	2	7	15	9	4	3	0	2	7	3PT	6 48	50.0%
3	Tyrese Maxey	G 35:	29 6-1	1-3	0-0	1	3	4	2	0	13	1	4	0	0	2	16	FT%	7-11	63.6%
2	Kahlil Whitney	08:	22 0-3	0-1	0-0	1	0	1	1	0	0	1	1	0	0	0	-8	GM FG%	28-63	44,4%
1	Nate Sestina	18:	11 2-4		0-0	2	2	4	3	0	6	0	1	1	2	0	-9	3PT	6 9-15	60.0%
5	Immanuel Quickley	34:	08 6-1	5-6	2-2	0	5	5	1	2	19	3	1	1	0	1	11	FT%	11-17	64.7%
Tear	n		•			2	2	4			0		0					Des	d Ball Reb	ounds: 3, 0
Tota	ls		28-€	3 9-15	11-17	10	34	44	13	14	76	15	14	5	8	6	9			

Totals		28-€	3 9-15	11-17	10	34	44	13	14	76	5	14	5	8	6
											Te	chr	ical	Fouls	::N0
	ALA	UKY	Poin	ts from	_	ΔΙ	۵lı	UKY	In.	- de	d box	n	ad C	corin	_
Biggest lead	2 (1 <sup>st</sup> 14:12)	15 (2 <sup>nd</sup> 17:12	Turr	overs	_	17	+	7	М	erio		t :		TOT	9
Best Scoring Run	6(1st 14:12)	8(1st 12:21)	Pain	ıt		44	Ť	20	H		-	+	_	_	+
Lead Changes		2		and Ch		17	T	17	1	ALA	35	1	32	67	
Times Tied		2		Breaks		16		10	Ι.	JKY	45		31	76	7
Time with Lead	00:20	37:34	Ben	ch		13	Т	25	1,	,,,,	140	1	31	76	

#### **GAME 16** SOUTH CAROLINA 81, #10/12 KENTUCKY 78



#### **GAME 17** #10/12 KENTUCKY 73, RV/RV ARKANSAS 66

NC	744						Ke s20	ntu	ketbal cky a laton A karea	at A	rka	nsa	S In, Ark				Micia	la: Anti	nony Jordan, F	Game D Attend	ime: 9:02 uration: 1 ance: 19 s, Brian 5
	ncky - 73		Re	FG	3P	FT			inds		uls	ΤP	AS	то	ST	Blo	cks	4/-	Shoo	ting By P	eriod
4	Nick Richards	F	28:32	6-8	0-0	5-6	3	6	9	2	3	17	0	3	0	2	1	7	3PT9		57.
23	EJ Montgomery	F	16:45	0-1	0-0	1-2	0	2	2	5	1	1	1	3	0	1	0	-6	FT%	4-7	57.
0	Ashton Hagans	G	33:23	4-11	2-4	3-5	0	6	6	5	5	13	6	1	1	0	2	14	2 <sup>nd</sup> FG%	10-22	45.
3	Tyrese Maxey	G	25:41	5-7	0-1	1-1	1	5	6	3	3	11	2	2	2	1	0	7	3PT9	1.7	14.
5	Immanuel Quickley	G	40:00	3-14	1-5	6-7	4	6	10	2	5	13	2	2	0	0	2	7	FT%	16-20	8
1	Nate Sestina		21:07	1-4	1-2	0-0	2	1	3	4	1	3	1	1	1	0	0	2	GM FG%	24-54	44.
10	Johnny Juzang		17:02	2-5	1-2	0-0	0	1	1	1	1	5	0	0	0	0	0	-5	3PT%	5-14	35.
12	Keion Brooks Jr.		16:51	3-4	0-0	4-6	1	6	7	2	3	10	0	3	1	1	0	7	FT%	20-27	74.
2	Kahlil Whitney		00:39	0-0	0-0	0-0	0	0	0	0	0	0	0	0	0	0	0	2	Dea	d Ball Reb	ounds
Tear	n					•	1	2	3			0		1		•					
Tota	ils			24-54	5-14	20-27	12	35	47	26	22	73	12	16	5	5	5	7			
Arkar	nsas - 66		Re	cord: 1	1-3 (3-2	)		Te	chni	cal	Foul	s:C	oach	2 <sup>nd</sup> 8	:190	Coac	h 2 <sup>nc</sup>	<sup>1</sup> 8:19			
				FG	3P	FT			nds			ΤP	24	то	ет	Blo		46	Shoo	ting By P	eriod
NO.	Name		Min	M-A	M-A	M-A	OR	DR		PF	FD						BA		1 <sup>st</sup> FG%	9-23	39
2	Adrio Bailey	F	23:47	2-5	1-3	1-6	1	4	5	3	4	6	2	0	3	2	0	-6	3PT%		60.
1	Isaiah Joe	G	37:27	4-14	3-11	2-2	2	3	5	2	3	13	0	1	1	0	0	-11	FT%	3-8	37

33 Jimmy Whitt	Jr. G	35:26	3-9	0-0	8-8	1	4	5	2	6	14	2	2	1	2	0	-5	FT%	17-22
5 Jalen Harris		27:37	2-6	2-4	0-0	0	2	2	3	2	6	1	2	0	0	1	-9	GM FG%	19-57
35 Reggie Chane	ey .	14:52	2-2	0-0	0-0	1	2	3	2	1	4	0	1	1	1	0	4	3PT%	8-26
eam						1	0	1			0		0					FT%	20-30
otals			19-57	8-26	20-30	8	21	29	22	24	66	8	11	8	5	5	-7	Dead	Ball Ret
												Te	chn	ical	Fou	ls::N	ONE		
	UK	ARI	(	Daint	s from		ш	Al	N/	_		_	_		_	_			
iggest lead	12 (2 <sup>nd</sup> 2:42)	4 (15 16				_				Pe	riod	by F							
				Turno	vers		8	1				1st	2r	ıd	TO	Г			
est Scoring Run	15/2 <sup>nd</sup> 2:42\	7/2 <sup>nd</sup> 8	19)	Paint			30	1 2	2				_	_					

			FG	3P	FT	Re	bou	ınds	Fo	uls	TD	AS	TO	ет	Blo	cks	+/-	lΓ	Shooti	ng By Po	riod
		Min	M-A	M-A	M-A	OR	DR	TOT	PF	FD	11	мо	10	31	88	BA	+/*	13	t FG%	9-23	39.1
Bailey	F	23:47	2-5	1-3	1-6	1	4	5	3	4	6	2	0	3	2	0	-6	Ш	3PT%	6-10	60.0
Joe	G	37:27	4-14	3-11	2-2	2	3	5	2	3	13	0	1	1	0	0	-11	Ш	FT%	3-8	37.5
ills	G	26:07	1-6	1-3	1-2	1	1	2	5	2	4	1	1	0	0	2	6	21	nd FG%	10-34	29.4
Jones	G	34:44	5-15	1-5	8-12	1	5	6	5	6	19	2	4	2	0	2	-14	Ш	3PT%	2-16	12.5
Whitt Jr.	G	35:26	3-9	0-0	8-8	1	4	5	2	6	14	2	2	1	2	0	-5	Ш	FT%	17-22	77.3
Harris		27:37	2-6	2-4	0-0	0	2	2	3	2	6	1	2	0	0	1	-9	G	M FG%	19-57	33.5
Chaney		14:52	2-2	0-0	0-0	1	2	3	2	1	4	0	1	1	1	0	4	Ш	3PT%	8-26	30.8
						1	0	1			0		0					Ш	FT%	20-30	66.7
			19-57	8-26	20-30	8	21	29	22	24	66	8	11	8	5	5	-7	Т	Dead	Ball Rebo	unds:

	UK	ARK							
E			Points from	UK	ARK	Period	by P	eriod S	corina
	12 (2 <sup>nd</sup> 2:42)		Turnovers	8	11		1st	2nd	TOT
Best Scoring Run	15(2 <sup>nd</sup> 2:42)	7(2 <sup>nd</sup> 8:19)	Paint	32	22				
Lead Changes	4		Second Chance	14	9	UK	36	37	73
Times Tied	4		Fast Breaks	12	10	ARK	27	39	66
Time with Lead	31:24	05:28	Bench	18	10	AHK	2/	39	66

#### GAME 18 #15/14 KENTUCKY 89, GEORGIA 79

ame Duration: Attendance: 21 ssell, K.B. Burde		Gree	lac Tony	Official	0				,	cky	entu	t Ke	gia a lupp Ar -20 Me	eor	G 01/22							'AA	NC
		_																ord: 11	Re			gia - 79	3eorg
By Period			+/-		Bloc	ST	ro s	ŀ	ΔS	TΡ		Fo	ınds			FT	3P	FG					
12-35 34.3	FG%	121		BA	-	•	-	T.			FD		TOT			M-A	M-A	M-A	Min			Name	
3-15 20.0	3PT%		-10	2	1	0			2	16	5	3	8	4	4	4-5	2-6	5-15	35:27			Rayshaun Ha	
8-10 80	FT%		-5	0	0	1			2	8	2	2	5	4	1	3-4	1-5	2-6	27:27	G		Donnell Grest	
15-27 55.6	FG%	200	-10	1	0	1			3	16	4	5	1	1	0	1-1	1-3	7-13	33:12			Anthony Edw	5
3-10 30.0	3PT%		-12	1	0	0			0	10	2	3	3	0	3	2-3	0-3	4-8	30:07			Toumani Can	
11-13 84.6	FT%		-14	2	0	0			1	0	0	4	2	2	0	0-0	0-0	0-3	17:06			Sahvir Wheel	
27-62 43.5	FG%	GN	-10	1	0	0			0	4	2	0	1	0	1	2-3	0-3	1-5	10:28			Christian Brov	3
6-25 24.0	3PT%		4	0	0	1			2	2	0	3	4	3	1	0-0	0-1	1-2	12:22			Jordan Harris	2
19-23 82.6	FT%		1	1	0	1			2	7	2	2	3	3	0	4-4	1-3	1-4	16:13			Tyree Crump	
all Rebounds:	Dead	_	4	0	0	1	1	ŀ	0	14	1	1	1	0	1	1-1	1-1	6-6	15:08			Tye Fagan	
			2	0	0	0	0	1	0	2	1	1	0	0	0	2-2	0-0	0-0	02:30		ard	Rodney Howa	24
							0	Т		0			3	2	1							n	Tear
			-10	8	1	5	12	1	12	79	19	24	31	19	12	19-23	6-25	27-62				ils	Tota
By Period	Shootii	_		ocks	Blo	_	1.				uls	Fo	nds	bou	Re	FT	4 (5-	FG	Res			icky - 89	Centu
12-24 50.0	FG%	121	+/-	BA	BS	ST	го	ľ	AS	TP	FD	PF	тот	DR	on	M-A	M-A	M-A	Min			Name	NO.
1-7 14.3	3PT%		5	0	3	0	0	1	0	20	5	2	8	5	3	6-6	0-0	7-12	36:10	F	5	Nick Richards	4
16-18 88.9	FT%	ı	8	0	2	1	2	1:	0	10	2	3	6	3	3	2-3	0-0	4-6	18:50	F	ery	EJ Montgome	23
19-35 54.3	FG%	200	5	0	1	4	3	1:	9	23	5	3	5	4	1	7-8	0-1	8-17	35:22	G	ns	Ashton Hagar	0
0.2 0.0	3PT%	Г	2	0	0	1	3	1	3	7	3	2	5	5	0	5-5	0-1	1-3	31:25	G	y	Tyrese Maxe	3
	FT%		19	0	1	0	1	ŀ	2	12	3	5	4	4	0	5-6	1-5	3-7	35:48	G	uickley	Immanuel Qu	5
10-15 66.7	FG%	GN	9	1	1	0	1	ŀ	0	8	2	2	5	2	3	0-1	0-0	4-7	15:45		Jr.	Keion Brooks	12
10-15 66.7 31-59 52.5	3PT%	ı	4	0	0	0	0	П	1	6	1	0	3	1	2	0-2	0-2	3-5	18:04		ng	Johnny Juzar	10
			-4	0	0	0	0	ь	0	2	2	2	2	2	0	0-0	0-0	1-2	06:04		-	Nate Sestina	1
31-59 52.5	3P1% FT%			0	0	0	0	П	0	1	1	0	0	0	0	1-2	0-0	0-0	02:32		y	Kahlil Whitney	2
31-59 52.5 1-9 11.1	FT%	_	2					٠.		c			0	0	0							n	Tear
31-59 52.5 1-9 11.1 26-33 78.8	FT%	_	2	_			1																
31-59 52.5 1-9 11.1 26-33 78.8	FT%		10	1	8	6	11	1	15	89	24	19	38	26		26-33	1-9	31-59					Tota
31-5 1-9 26-3	FT%	٢	2																			n	



#### **GAME 19** #15/16 KENTUCKY 78, #18/18 TEXAS TECH 76 (OT)



								recii	illicai	rouis
	KEN	TTU	Points from	KEN	TTIL	_		_		
Biggest lead	40 (000) 40 470	4 (45) 0 07	Turnovers	KER		Perio				
				9	25		1st	2nd	OT1	TOT
Best Scoring Run	7(1 <sup>st</sup> 6:38)	8(1st 9:07)	Paint	20	34					
Lead Changes	8	•	Second Chance	14	13	KEN	36	28	12	76
Times Tied	8		Fast Breaks	9	8	TTU	24	20	10	74
Time with Lead	32:52	04:37	Bench	13	18	110	34	30	10	/4

#### GAME 20 #13/13 KENTUCKY 71, VANDERBILT 62

	YAA			cord: 8-	40.00.7		Var	nde	ketbal rbilt : upp An 20 Mei	at K	ent	uck	y				ОНІ	clate: C	Don Daily	r, Jason	Game Du Attenda Baker, K.E	nce: 20,
rano	erbiit - 62		ne	FG	3P	FT	Re	bou	inds	For	uls	TP		то		Blo	cks	+/-	5	Shootii	ng By Po	riod
NO.	Name		Min	M-A	M-A	M-A	on	DR	TOT	PF	FD	IP	AS	10	51	BS	BA	+/-	1st F	FG%	14-27	51.9
1	Dylan Disu	F	32:56	5-12	3-8	0-0	2	9	11	4	1	13	1	1	1	5	1	-4	3	BPT%	5-12	41.7
50	Ejike Obinna	С	26:46	0.2	0-0	2-4	1	3	4	4	1	2	0	3	0	0	1	-3	F	FT%	2-4	50
00	Saben Lee	G	33:21	8-13	1-3	4-4	0	2	2	2	5	21	4	2	1	0	0	-6	2 <sup>nd</sup> F	FG%	7-27	25.9
2	Scotty Pippen Jr.	G	37:06	4-11	2-5	2-2	1	4	5	2	3	12	3	3	0	0	0	-13	3	BPT%	4-14	28.6
3	Maxwell Evans	G	35:25	3-5	2-4	2-4	0	1	1	3	4	10	0	0	1	0	0	-11	F	FT%	9-12	79
13	Matthew Moyer		12:05	0-5	0-1	1-2	2	2	4	2	1	1	0	0	1	0	1	-10	GM F	FG%	21-54	38.9
11	Braelee Albert		13:18	1-4	1-3	0-0	2	0	2	1	1	3	0	1	0	0	0	1	3	BPT%	9-26	34.6
14	Isaiah Rice		04:11	0-1	0-1	0-0	0	0	0	0	0	0	0	1	1	0	0	1	F	FT%	11-16	68.8
55	Oton Jankovic		03:05	0-1	0-1	0-0	0	0	0	1	0	0	0	0	0	0	0	4	_	Dead	Ball Rebo	unds:3
4	Jordan Wright		01:47	0-0	0-0	0-0	0	0	0	0	0	0	0	1	0	0	0	-4				
Tear	n						0	0	0			0		0								
Tota	nls			21-54	9-26	11-16	8	21	29	19	16	62	8	12	5	5	3	-9				
	ucky - 71		Po.	cord: 16	4 (6.1	,							Te	echn	ical			ONE				
Centu	,		- 110																			
	Name			FG	3P	FT			inds		uls	TP	AS	то	ST		cks	45-			ng By Po	
NO.	Name Niek Piekerde		Min	FG M-A	3P M-A	FT M-A	OR	DR	тот	PF	FD			-	-	85	BA		1 <sup>st</sup> F	FG%	10-26	38.5
NO.	Nick Richards	F	Min 22:24	FG M-A 7-11	3P M-A 0-0	FT M-A	on 3	DR 8	тот 11	4	FD 1	15	AS 0	0	0	0	0	16	1 <sup>86</sup> F	FG% BPT%	10-26 1-6	38.5°
NO. 4 23	Nick Richards EJ Montgomery	F	Min 22:24 25:59	FG M-A 7-11 4-5	3P M-A 0-0 0-0	FT M-A 1-2 1-1	on 3 2	8 2	11 4	4 2	FD 1	15 9	0	0 2	0	0	0 1	16	1 <sup>86</sup> F	FG% SPT% FT%	10-26 1-6 7-7	38.5° 16.7° 100°
NO. 4 23 0	Nick Richards EJ Montgomery Ashton Hagans	F	Min 22:24 25:59 33:12	FG M-A 7-11 4-5 4-6	3P M-A 0-0 0-0 0-0	FT M-A 1-2 1-1 4-5	0R 3 2 0	8 2 4	11 4 4	4 2 4	1 1 9	15 9 12	0 1 6	0 2 5	0 0 2	0 0	0 1 0	16 1 8	1 <sup>st</sup> F 3 F 2 <sup>nd</sup> F	FG% SPT% FT% FG%	10-26 1-6 7-7 16-30	38.5° 16.7° 100° 53.3°
NO. 4 23 0 3	Nick Richards EJ Montgomery Ashton Hagans Tyrese Maxey	F G	Min 22:24 25:59 33:12 35:45	FG M-A 7-11 4-5 4-6 5-10	3P M-A 0-0 0-0 0-0 2-3	FT M-A 1-2 1-1 4-5 5-6	3 2 0 1	8 2 4 3	11 4 4 4	4 2 4 2	1 1 9 5	15 9 12 17	0 1 6 2	0 2 5 3	0 0 2 1	0 0 0	0 1	16 1 8 7	1 <sup>st</sup> F 2 <sup>nd</sup> F	FG% BPT% FT% FG% BPT%	10-26 1-6 7-7 16-30 2-4	38.5° 16.7° 100° 53.3° 50.0°
NO. 4 23 0 3 5	Nick Richards EJ Montgomery Ashton Hagans Tyrese Maxey Immanuel Quickley	F	Min 22:24 25:59 33:12 35:45 36:49	FG M-A 7-11 4-5 4-6 5-10 3-13	3P M-A 0-0 0-0 0-0 2-3 0-2	FT M-A 1-2 1-1 4-5 5-6 5-5	OR 3 2 0 1 1	8 2 4 3	11 4 4 4 4	4 2 4 2 3	1 1 9 5 3	15 9 12 17	0 1 6 2 2	0 2 5 3 0	0 0 2 1	0 0	0 1 0	16 1 8 7 6	1 <sup>st</sup> F 2 <sup>nd</sup> F	FG% BPT% FT% FG% BPT% FT%	10-26 1-6 7-7 16-30 2-4 9-12	38.5 16.7 100 53.3 50.0 75
NO. 4 23 0 3 5	Nick Richards EJ Montgomery Ashton Hagans Tyrese Maxey Immanuel Quickley Nate Sestina	F G	Min 22:24 25:59 33:12 35:45 36:49 20:59	FG M-A 7-11 4-5 4-6 5-10 3-13 2-5	3P M-A 0-0 0-0 0-0 2-3 0-2 1-2	FT M-A 1-2 1-1 4-5 5-6 5-5 0-0	0R 2 0 1 1	8 2 4 3 3	11 4 4 4 4 4 0	4 2 4 2 3 1	1 1 9 5 3 0	15 9 12 17 11 5	0 1 6 2 2 2	0 2 5 3 0	0 0 2 1 0	0 0 0	0 1 0	16 1 8 7 6 4	1 <sup>st</sup> F 2 <sup>nd</sup> F 3 4 5 6 6 6	FG% SPT% FT% FG% SPT% FT%	10-26 1-6 7-7 16-30 2-4 9-12 26-56	38.5° 16.7° 100° 53.3° 50.0° 75° 46.4°
NO. 4 23 0 3 5	Nick Richards EJ Montgomery Ashton Hagans Tyrese Maxey Immanuel Quickley	F G	Min 22:24 25:59 33:12 35:45 36:49	FG M-A 7-11 4-5 4-6 5-10 3-13	3P M-A 0-0 0-0 0-0 2-3 0-2	FT M-A 1-2 1-1 4-5 5-6 5-5	OR 3 2 0 1 1	8 2 4 3	11 4 4 4 4	4 2 4 2 3	1 1 9 5 3	15 9 12 17	0 1 6 2 2	0 2 5 3 0	0 0 2 1	0 0 0	0 1 0	16 1 8 7 6	1 <sup>st</sup> F 2 <sup>nd</sup> F GM F	FG% BPT% FT% FG% BPT% FT%	10-26 1-6 7-7 16-30 2-4 9-12	38.5° 16.7° 100° 53.3° 50.0° 75°

Siggest lead   10   2 <sup>2<sup>22</sup>  </sup> 18:20   11   2 <sup>2<sup>22</sup>  </sup> 10:54     Period by									
Biggest lead   10 (2 <sup>nd</sup> 18:20)   11 (2 <sup>nd</sup> 1:07)   Turnovers   8 9   Turnovers		D t.	D-1-11-	IKV	VANDV	Pointe from	UKY	VANDY	
Best Scoring Run 7(2 <sup>nd</sup> 19:10) 7(2 <sup>nd</sup> 11:54) Paint 22 30	2nd TO			9	8		11 (2 <sup>nd</sup> 1:07)	10 (2 <sup>nd</sup> 18:20)	Biggest lead
Lead Changes 6 Second Change 0 11 VANDY 35			-	30	22	Paint	7(2 <sup>nd</sup> 11:54)	7(2 <sup>nd</sup> 19:10)	Best Scoring Run
	27 62	35	VANDY	11	0	Second Chance	3		Lead Changes
Times Tied 5 Fast Breaks 10 5 UKY 28	43 71	20	IIVV	5	10	Fast Breaks	5		
Time with Lead 17:37 19:57 Bench 4 7	43 /1	20	OKI	7	4	Bench	19:57	17:37	Time with Lead

#### GAME 21 #17/16 AUBURN 75, #13/13 KENTUCKY 66

NC	zaa					C	K	entu 101/20	etbal icky Aubun 20 Mer	at A	Aub	um				Officia	da: Jo	e Linds	sy. Vi		Game De Attent	ne: 11:00 f aration: 2: dance: 9,1 Owen Sho
Kentu	icky - 66		Re	FG	3P			shou		_			_			_			_		na By P	
NO	Name		Min	FG M-A	M-A	FT M-A		DR			uls FD	TP	AS	то	ST	Blo	CKS	+/-	L	FG%	9-23	39.19
	Nick Richards	F	37:38	3-8	0-0	1-2	4	3	7	4	3	7	0	0	0	1	0	-6	1'-	3PT%	5.10	50.09
	EJ Montgomen		17:03	1-1	0-0	0-0	1	3	4	4	0	2	1	0	0	3	0	3		FT%	12.14	85.79
	Ashton Hagans		20:32	2-5	1-2	0-0	0	0	0	5	2	5	3	6	0	0	0	-11	oD.	FG%	11,26	42.39
	Tyrese Maxey	G	37:55	5-14	2-5	10-12	0	4	4	3	7	22	2	2	0	0	2	-12	۴	3PT%	1.6	16.79
5	Immanuel Quic		32:50	6-13	2-4	9-10	0	5	5	5	6	23	2	0	0	0	0	3		FT%	8.10	809
1	Nate Sestina	, -	17:53	0.3	0-3	0-0	0	1	1	1	1	0	0	0	0	1	0	-21		A FG%	20.49	40.89
10	Johnny Juzano		14:39	1-3	1-2	0-0	0	2	2	3	0	3	0	2	0	0	0	-3	Γ.	3PT%	6.16	37.59
	Keion Brooks J		21:30	2-2	0-0	0-0	0	2	2	4	0	4	0	0	0	1	0	2		FT%	20-24	83.39
Tear	n						1	2	3	_		0		2			_	_	_	Dead	Ball Reb	nunds: 2
Tota	le			20-49	6-16	20-24	6	22	28	29	19	66	8	12	0	6	2	-9				
							-	_	_	_		-					e-N	ONE				
ber	m - 75		Do.	cord: 19	2016.0												-					
				FG	3P	FT	Re	ebou	nds	Fo	uls					Blo	cks		П	Shooti	na By P	eriod
NO.	Name		Min	FG M-A				bou		Fo		ΤP	AS	то	ST	Blo	cks BA	+/-	, 10		ng By P	
NO.	Name Daniel Purifov	F	Min 26:59		3P	FT						TP	AS 2	<b>TO</b>	ST			+/- 5	125			30.89
3		F		M-A	3P M-A	FT M-A	OR	DR	тот	PF	FD				-	85	BA		121	FG%	8-26	30.89
3 23	Danjel Purifoy		26:59	M-A 4-7	3P M-A 3-6	FT M-A 0-0	OR O	DR 3	тот	pp 1	FD 0	11	2	0	1	85 1	BA 0	5	ľ	FG% 3PT%	8-26 2-12	30.81 16.71 801
3 23 50	Danjel Purifoy Isaac Okoro	F	26:59 35:15	M-A 4-7 3-11	3P M-A 3-6 2-4	FT M-A 0-0 6-12	0 1	3 2	тот 3 3	1 3	FD 0 8	11 14	2	0 2	1 2	1 0	0 0	5	ľ	FG% 3PT% FT%	8-26 2-12 16-20	30.89 16.79 809 40.09
3 23 50 5	Danjel Purifoy Isaac Okoro Austin Wiley	F C ick G	26:59 35:15 18:15	M-A 4-7 3-11 4-6	3P M-A 3-6 2-4 0-0	FT M-A 0-0 6-12 4-5	0 1 7	3 2 3	3 3 10	1 3 3	0 8 3	11 14 12	2 2 1	0 2 2	1 2 1	1 0 0	0 0 1	5 13 7	ľ	FG% 3PT% FT% FG%	8-26 2-12 16-20 10-25	30.81 16.73 809 40.09 36.49
3 23 50 5 10	Danjel Purifoy Isaac Okoro Austin Wiley J'Von McCorm	F C ick G	26:59 35:15 18:15 32:59	M-A 4-7 3-11 4-6 1-5	3P M-A 3-6 2-4 0-0 0-2	FT M-A 0-0 6-12 4-5 2-2	0 1 7	3 2 3 4	3 3 10 5	1 3 3 3	0 8 3	11 14 12 4	2 2 1 4	0 2 2 1	1 2 1 0	1 0 0 1	0 0 1 1	5 13 7 11	20	FG% 3PT% FT% FG% 3PT%	8-26 2-12 16-20 10-25 4-11	30.89 16.79 809 40.09 36.49 70.89
3 23 50 5 10 24	Danjel Purifoy Isaac Okoro Austin Wiley J'Von McCorm Samir Doughty	F C ick G emore	26:59 35:15 18:15 32:59 29:40	M-A 4-7 3-11 4-6 1-5 4-10	3P M-A 3-6 2-4 0-0 0-2 1-4	FT M-A 0-0 6-12 4-5 2-2 14-15	0 1 7 1 0	3 2 3 4 5	3 3 10 5	1 3 3 4	0 8 3 1 9	11 14 12 4 23	2 2 1 4 0	0 2 2 1	1 2 1 0 1	1 0 0 1 1	0 0 1 1 3	5 13 7 11 9 2	20	FG% 3PT% FT% FG% 3PT% FT%	8-26 2-12 16-20 10-25 4-11 17-24	30.89 16.79 809 40.09 36.49 70.89 35.39
3 23 50 5 10 24 35	Danjel Purifoy Isaac Okoro Austin Wiley J'Von McCorm Samir Doughty Anfernee McLe	ick G smore	26:59 35:15 18:15 32:59 29:40 21:45	M-A 4-7 3-11 4-6 1-5 4-10 2-5	3P M-A 3-6 2-4 0-0 0-2 1-4 0-2	FT M-A 0-0 6-12 4-5 2-2 14-15 3-5	0 1 7 1 0 3	3 2 3 4 5 2	3 3 10 5 5	1 3 3 4 2	0 8 3 1 9 4	11 14 12 4 23 7	2 2 1 4 0	0 2 2 1 1	1 2 1 0 1	1 0 0 1 0 0	0 0 1 1 3 0	5 13 7 11 9	20	FG% 3PT% FT% FG% 3PT% FT%	8-26 2-12 16-20 10-25 4-11 17-24 18-51	30.89 16.79 809 40.09 36.49 70.89 35.39 26.19
3 23 50 5 10 24 35 1	Danjel Purifoy Isaac Okoro Austin Wiley J'Von McCorm Samir Doughty Anfernee McLe Devan Cambric	ick G smore	26:59 35:15 18:15 32:59 29:40 21:45 08:50	M-A 4-7 3-11 4-6 1-5 4-10 2-5 0-2	3P M-A 3-6 2-4 0-0 0-2 1-4 0-2 0-1	FT M-A 0-0 6-12 4-5 2-2 14-15 3-5 0-0	0 1 7 1 0 3 2	3 2 3 4 5 2	3 3 10 5 5 5	1 3 3 3 4 2 0	0 8 3 1 9 4	11 14 12 4 23 7 0	2 2 1 4 0 0	0 2 2 1 1 0 0	1 2 1 0 1 1	1 0 0 1 0 0 0	0 0 1 1 3 0	5 13 7 11 9 2	20	FG% 3PT% FT% FG% 3PT% FT% AFG% 3PT% FT%	8-26 2-12 16-20 10-25 4-11 17-24 18-51 6-23	30.81 16.79 809 40.01 36.49 70.81 35.31 26.19 75.09
3 23 50 5 10 24 35 1 22	Danjel Purifoy Isaac Okoro Austin Wiley J'Von McCorm Samir Doughty Anfernee McLe Devan Cambrid Jamal Johnson Allen Flanigan	ick G smore	26:59 35:15 18:15 32:59 29:40 21:45 08:50 17:21	M-A 4-7 3-11 4-6 1-5 4-10 2-5 0-2 0-3	3P M-A 3-6 2-4 0-0 0-2 1-4 0-2 0-1 0-3	FT M-A 0-0 6-12 4-5 2-2 14-15 3-5 0-0 4-5	OR 0 1 7 1 0 3 2 2	3 2 3 4 5 2 3	3 3 10 5 5 5 5	1 3 3 3 4 2 0 1	0 8 3 1 9 4 0 3	11 14 12 4 23 7 0 4	2 2 1 4 0 0 0	0 2 2 1 1 0 0	1 2 1 0 1 1 0	1 0 0 1 0 0 0 0	0 0 1 1 3 0 0	5 13 7 11 9 2 3	20	FG% 3PT% FT% FG% 3PT% FT% AFG% 3PT% FT%	8-26 2-12 16-20 10-25 4-11 17-24 18-51 6-23 33-44	30.81 16.79 809 40.01 36.49 70.81 35.31 26.19 75.09
3 23 50 5 10 24 35 1 22 Tear	Danjel Purifoy Isaac Okoro Austin Wiley J'Von McCorm Samir Doughty Anfernee McLe Devan Cambrid Jamal Johnson Allen Flanigan	ick G smore	26:59 35:15 18:15 32:59 29:40 21:45 08:50 17:21	M-A 4-7 3-11 4-6 1-5 4-10 2-5 0-2 0-3	3P M-A 3-6 2-4 0-0 0-2 1-4 0-2 0-1 0-3 0-1	FT M-A 0-0 6-12 4-5 2-2 14-15 3-5 0-0 4-5 0-0	OR 1 7 1 0 3 2 2	3 2 3 4 5 2 3 0 2	3 3 10 5 5 5 5 2 2	1 3 3 3 4 2 0 1	0 8 3 1 9 4 0 3	11 14 12 4 23 7 0 4 0	2 2 1 4 0 0 0	0 2 2 1 1 0 0 0	1 2 1 0 1 1 0	1 0 0 1 0 0 0 0	0 0 1 1 3 0 0	5 13 7 11 9 2 3	20	FG% 3PT% FT% FG% 3PT% FT% AFG% 3PT% FT%	8-26 2-12 16-20 10-25 4-11 17-24 18-51 6-23 33-44	30.81 16.79 809 40.01 36.49 70.81 35.31 26.19 75.09
3 23 50 5 10 24 35 1	Danjel Purifoy Isaac Okoro Austin Wiley J'Von McCorm Samir Doughty Anfernee McLe Devan Cambrid Jamal Johnson Allen Flanigan	ick G smore	26:59 35:15 18:15 32:59 29:40 21:45 08:50 17:21	M-A 4-7 3-11 4-6 1-5 4-10 2-5 0-2 0-3 0-2	3P M-A 3-6 2-4 0-0 0-2 1-4 0-2 0-1 0-3 0-1	FT M-A 0-0 6-12 4-5 2-2 14-15 3-5 0-0 4-5 0-0	0 1 7 1 0 3 2 2 0 1	3 2 3 4 5 2 3 0 2	3 3 10 5 5 5 5 2 2	1 3 3 3 4 2 0 1 2	0 8 3 1 9 4 0 3 1	11 14 12 4 23 7 0 4 0 75	2 2 1 4 0 0 0 0	0 2 2 1 1 0 0 0 0	1 2 1 0 1 1 0 1 0 7	1 0 0 1 0 0 0 0 0	0 0 1 1 3 0 0 1 0	5 13 7 11 9 2 3 -2 -3	20	FG% 3PT% FT% FG% 3PT% FT% AFG% 3PT% FT%	8-26 2-12 16-20 10-25 4-11 17-24 18-51 6-23 33-44	30.89 16.79 809 40.09 36.49 70.89 35.39 26.19 75.09
3 23 50 5 10 24 35 1 22 Tear	Danjel Purifoy Isaac Okoro Austin Wiley J'Von McCorm Samir Doughty Anfernee McLe Devan Cambrid Jamal Johnson Allen Flanigan	ick G smore	26:59 35:15 18:15 32:59 29:40 21:45 08:50 17:21	M-A 4-7 3-11 4-6 1-5 4-10 2-5 0-2 0-3 0-2	3P M-A 3-6 2-4 0-0 0-2 1-4 0-2 0-1 0-3 0-1 6-23	FT MA 0-0 6-12 4-5 2-2 14-15 3-5 0-0 4-5 0-0	0 1 7 1 0 3 2 2 0 1 17	3 2 3 4 5 2 3 0 2 1	3 3 10 5 5 5 5 2 2 2 42	1 3 3 3 4 2 0 1 2	0 8 3 1 9 4 0 3 1	11 14 12 4 23 7 0 4 0 0 75	2 2 1 4 0 0 0 0 0 0	0 2 2 1 1 0 0 0 0 1 7 all Fc	1 2 1 0 1 1 0 1 0 7 ouls:	0 0 0 0 0 0 Coa	8A 0 0 1 1 1 3 0 0 0 1 0 0 1 0	5 13 7 11 9 2 3 -2 -3	20	FG% 3PT% FT% FG% 3PT% FT% AFG% 3PT% FT%	8-26 2-12 16-20 10-25 4-11 17-24 18-51 6-23 33-44	30.89 16.79 809 40.09 36.49 70.89 35.39 26.19 75.09
3 23 50 5 10 24 35 1 22 Tear	Danjel Purifoy Isaac Okoro Austin Wiley J'Yon McCorm Samir Doughty Anternee McLe Devan Cambrid Jamal Johnson Allen Flanigan In	F C C C C C C C C C C C C C C C C C C C	26:59 35:15 18:15 32:59 29:40 21:45 08:50 17:21 08:56	M-A 4-7 3-11 4-6 1-5 4-10 2-5 0-2 0-3 0-2	3P M-A 3-6 2-4 0-0 0-2 1-4 0-2 0-1 0-3 0-1 6-23	FT M-A 0-0 6-12 4-5 2-2 14-15 3-5 0-0 4-5 0-0 33-44	0 1 7 1 0 3 2 2 0 1 17	3 2 3 4 5 2 3 0 2 1 25	3 3 10 5 5 5 5 2 2 2 42	1 3 3 3 4 2 0 1 2	0 8 3 1 9 4 0 3 1	11 14 12 4 23 7 0 4 0 0 75	2 2 1 4 0 0 0 0 0 0 0	0 2 2 1 1 0 0 0 0 1 7 7 all Fo	1 2 1 0 1 1 0 1 1 0 1 7 ruls:	1 0 0 1 0 0 0 0 0 Coa	8A 0 0 1 1 1 3 0 0 0 1 0 0 1 0	5 13 7 11 9 2 3 -2 -3	20	FG% 3PT% FT% FG% 3PT% FT% AFG% 3PT% FT%	8-26 2-12 16-20 10-25 4-11 17-24 18-51 6-23 33-44	30.81 16.79 809 40.09 36.49 70.81 35.39 26.19 75.09
3 23 50 5 10 24 35 1 22 Tear Tota	Danjel Purifoy Isaac Okoro Austin Wiley JYon McCorm Samir Doughty Anfernee McLe Devan Cambrid Jamal Johnson Allen Flanigan n Is	F C C C C C C C C C C C C C C C C C C C	26:59 35:15 18:15 32:59 29:40 21:45 08:50 17:21 08:56 AUB	M-A 4-7 3-11 4-6 1-5 4-10 2-5 0-2 0-3 0-2 18-51	3P M-A 3-6 2-4 0-0 0-2 1-4 0-2 0-1 0-3 0-1 6-23	FT M-A 0-0 6-12 4-5 2-2 14-15 3-5 0-0 4-5 0-0 33-44	0 1 7 1 0 3 2 2 0 1 17	3 2 3 4 5 2 3 0 2 1 1 25	3 3 10 5 5 5 5 2 2 2 42	1 3 3 3 4 2 0 1 2	0 8 3 1 9 4 0 3 1	11 14 12 4 23 7 0 4 0 0 75	2 2 1 4 0 0 0 0 0 0	0 2 2 1 1 0 0 0 0 1 7 all Fc	1 2 1 0 1 1 0 1 1 0 1 7 ruls:	0 0 0 0 0 0 Coa	8A 0 0 1 1 1 3 0 0 0 1 0 0 1 0	5 13 7 11 9 2 3 -2 -3	20	FG% 3PT% FT% FG% 3PT% FT% AFG% 3PT% FT%	8-26 2-12 16-20 10-25 4-11 17-24 18-51 6-23 33-44	30.81 16.79 809 40.09 36.49 70.81 35.39 26.19 75.09
3 23 50 5 10 24 35 1 22 Tear Tota	Danjel Puriloy Isaac Okoro Austin Wiley J'Von McCorm Samir Doughty Manfernee McLe Devan Cambric Jamal Johnson Allen Flanigan n lis Scoring Run	F C C C C C C C C C C C C C C C C C C C	26:59 35:15 18:15 32:59 29:40 21:45 08:50 17:21 08:56	MA 4-7 3-11 4-6 1-5 4-10 2-5 0-2 0-3 0-2 18-51 P	3P M-A 3-6 2-4 0-0 0-2 1-4 0-2 0-1 0-3 0-1 6-23	FT M-A 0-0 6-12 4-5 2-2 14-15 3-5 0-0 4-5 0-0 33-44 from ters	0 1 7 1 0 3 2 2 0 1 17	3 2 3 4 5 2 3 0 2 1 25	3 3 10 5 5 5 5 2 2 42 42 AUE	1 3 3 3 4 2 0 1 2	0 8 3 1 9 4 0 3 1	11 14 12 4 23 7 0 4 0 75 Tec	2 2 1 4 0 0 0 0 0 0 0	0 2 2 1 1 0 0 0 0 1 7 7 all Fo	1 2 1 0 1 1 0 1 1 0 1 7 ruls:	1 0 0 1 0 0 0 0 0 Coa	8A 0 0 1 1 1 3 0 0 0 1 0 0 1 0	5 13 7 11 9 2 3 -2 -3	20	FG% 3PT% FT% FG% 3PT% FT% AFG% 3PT% FT%	8-26 2-12 16-20 10-25 4-11 17-24 18-51 6-23 33-44	30.81 16.79 809 40.09 36.49 70.81 35.39 26.19 75.09
3 23 50 5 10 24 35 1 22 Tear Tota	Danjel Purifoy Isaac Okoro Austin Wiley JYon McCorm Samir Doughty Anfernee McLe Devan Cambrid Jamal Johnson Allen Flanigan n Is	F C C C C C C C C C C C C C C C C C C C	26:59 35:15 18:15 32:59 29:40 21:45 08:50 17:21 08:56 AUB	MA 4-7 3-11 4-6 1-5 4-10 2-5 0-2 0-3 0-2 18-51 P T P S	3P M-A 3-6 2-4 0-0 0-2 1-4 0-2 0-1 0-3 0-1 6-23	FT M-A 0-0 6-12 4-5 2-2 14-15 3-5 0-0 4-5 0-0 33-44 from	0 1 7 1 0 3 2 2 0 1 17	3 2 3 4 5 2 3 0 2 1 1 25	3 3 10 5 5 5 5 2 2 2 42	1 3 3 3 4 2 0 1 2	9 4 0 3 1 29	111 144 124 237 7 0 4 0 0 75 Tec	2 2 1 4 0 0 0 0 0 0 0 0 0 1 1 1 1 1 1 1 1 1	0 2 2 1 1 0 0 0 0 1 7 7 all Fo	1 2 1 0 1 1 0 1 1 0 1 7 ruls:	0 0 0 0 0 Coa	8A 0 0 1 1 1 3 0 0 0 1 0 0 1 0	5 13 7 11 9 2 3 -2 -3	20	FG% 3PT% FT% FG% 3PT% FT% AFG% 3PT% FT%	8-26 2-12 16-20 10-25 4-11 17-24 18-51 6-23 33-44	30.89 16.79 809 40.09 36.49 70.89 35.39 26.19 75.09

#### GAME 22 #15/16 KENTUCKY 80, MISSISSIPPI STATE 72

	ssippi St 72		Re	FG	1-8 (5-4 3P	FT	D.	har	ınds	E-	ula		_			Dia	cks		-	Shooti	na By Po	holy
NO.	Name		Min	M-A	M-A	M-A			TOT			TP	AS	то	ST	BIO		+/-	180	FG%	9-29	31.0%
1	Reggie Perry	F	35:38	4-16	0-1	6-9	2	6	8	5	6	14	2	4	0	0	1	-7	Ш	3PT%	2.7	28.6%
24	Abdul Ado	F	33:18	3-7	0-0	1-2	6	5	11	4	2	7	0	3	0	4	0	-1	Ш	FT%	3-4	75%
0	Nick Weatherspoon	G	29:31	2-11	0-0	5-5	1	3	4	4	3	9	2	2	0	0	0	-12	200	FG%	16-39	41.09
3	D.J. Stewart Jr.	G	35:31	6-10	2-3	1-1	1	0	1	5	1	15	0	0	1	0	0	-5	Ш	3PT%	3-9	33.39
12	Robert Woodard II	G	36:52	6-10	1-3	2-2	5	2	7	2	2	15	0	0	1	0	1	-7	Ш	FT%	14-17	82.49
23	Tyson Carter		24:54	4-13	2-9	2-2	0	6	6	4	0	12	1	1	0	0	0	-5	GN	IFG%	25-68	36.8%
5	Iverson Molinar		04:16	0-1	0-0	0-0	0	0	0	1	0	0	0	0	0	0	0	-3	Ш	3PT%	5-16	31.3%
ean	n		•				2	1	3			0		0					Ш	FT%	17-21	81.0%
Tota	is			25-68	5-16	17-21	17	23	40	25	14	72	5	10	2	4	2	-8	_	Dead	Ball Rebo	unds:1,
													Te	echn	ical	Fou	ls::N	ONE				
entu	icky - 80		Re	cord: 17	-5 (7-2	)																
				FG	3P	FT	Re	bou	ınds	Fc	uls	**	AS			Blo	ocks	46		Shooti	ng By Po	riod
NO.	Name		Min	M-A	M-A	M-A	on	DR	тот	PF	FD	ıР	AS	10	SI	85	BA	+/-	180	FG%	14-32	43.8%

4	Nick Richards	F	32:58	7-10	0-0	13-15	3	8	11	3	9	27	0	2	0	0	2	5	3P1	F%	1-5	20.0%
23	EJ Montgomery	F	32:12	5-11	0-0	2-5	2	6	8	4	3	12	1	0	3	1	0	0	FT	N-	2-3	66.7%
0	Ashton Hagans	G	35:15	2-7	0-1	2-2	0	2	2	2	1	6	6	2	2	0	1	5	2 <sup>nd</sup> FG	%	10-22	45.5%
3	Tyrese Maxey		36:56		0-2	0-0	0	4	4	0	1	8	5	2	2	0	1	11	3P1	T%	0-5	0.0%
5	Immanuel Quickley	G	37:40	3-11	1-6	14-14	0	4	4	0	9	21	1	1	0	0	0	4	FT	%	29-33	87.9%
12	Keion Brooks Jr.		04:55	0-1	0-0	0-0	1	0	1	2	0	0	0	0	0	0	0	-1	GM FG	%	24-54	44.4%
1	Nate Sestina		14:50	3-5	0-1	0-0	1	2	3	3	2	6	1	0	0	1	0	11	3P1	F%	1-10	10.0%
10	Johnny Juzang		05:14	0-0	0-0	0-0	0	1	1	0	0	0	0	0	0	0	0	5	FT	%	31-36	86.1%
Tea	m						2	1	3			0		1					D	ead	Ball Rebo	unds: 2, 1
Tot	als			24-54	1-10	31-36	9	28	37	14	25	80	14	8	7	2	4	8				
				•		•						Tec	hnic	al Fo	uls:	Tear	n 2 <sup>fic</sup>	1:16				

	MST	UKY							
			Points from	MST	UKY	Period	by D	arind S	corine
		14 (2 <sup>nd</sup> 10:50)	Turnovers	11	15	i criou	1st	2nd	TOT
Best Scoring Run	5(1 <sup>st</sup> 17:00)	7(1 <sup>st</sup> 17:50)	Paint	34	38				
Lead Changes		0	Second Chance	22	4	MST	23	49	72
Times Tied		1	Fast Breaks	8	25	UKY	21	49	80
Time with Lead	00:00	38:43	Bench	12	6	UKI	31	45	80

#### GAME 23 #15/16 KENTUCKY 77, TENNESSEE 64

	244		_			02:06:2	Ker	ituc	ketbal ky a on-Boli onessi	t Te	enn	esse Knom	ee ile, Te	ms.		Officia	ata: Mi	chael S	tephens, Mich	Game Do Attendo	me: 6:03 F mation: 2: ince: 21,2 Owen Sho
ventu	icky - 77		не	cord: 18	3P	FT	D.	A.a.	ınds	E	vuls					DI	ocks		Char	ting By P	
NO	Name		Min	M.A	M.A	M.A			TOT		FD	TP	AS	то	ST	BS	RA	+/-	at FR%	14-25	56.0%
	Nick Richards		31:33	5-5	0-0	5-6	1	6	7	3	6	15	0	0	0	0	0	23	3PT9		42.9%
	EJ Montgomery	F	15:20	1-2	0-0	0-0	0	3	3	2	0	2	2	1	2	3	0	-4	FT%	6.7	85.7%
	Ashton Hagans	G	36:29	2-8	0-1	6-6	0	4	4	1	3	10		5	1	0	1	9	and FG%	11,21	52.4%
	Tyrese Maxey	G	30:45	6-13	0-3	3-4	0	5	5	3	4	15	4	2	2	0	2	11	3PT9	2.3	66.7%
5	Immanuel Quickley	G		5-9	2.3	6-7	0	0	0	2	5	18	0	1	0	0	2	12	FT%	16.18	88.9%
	Nate Sestina	_	07:08	0-0	0-0	0-0	0	1	1	4	0	0	0	1	0	0	0	3	GM FG%	25.46	54 3%
12	Keion Brooks Jr.		25:59	2-5	0-0	0-0	3	6	9	4	0	4	0	1	0	0	1	4	3PT9	5-10	50.0%
10	Johnny Juzang		23:29	4-4	3-3	2-2	1	0	1	2	2	13	1	1	1	0	0	7	FT%	22-25	88.0%
Tean	n				•		2	1	3			0		2					Dea	d Ball Rebo	ounds: 0, 0
Tota	ls			25-46	5-10	22-25	7	26	33	21	20	77	10	14	6	3	6	13			
				•		•							T	echn	ical	Fou	ls::N	ONE			
enne	essee - 64		Re	cord: 13	-10 (5-	5)															
				FG	3P	FT	Re	bou	inds	Fo	uls					Blo	cks		Shoc	ting By P	eriod
NO.	Name		Min	M-A	M-A	M-A	OR	DR	тот	PF	FD	TΡ	AS	то	ST	85	BA	+/-	1 <sup>st</sup> FG%	8-25	32.0%
10	John Fulkerson	F	32:24	3-10	0-0	10-12	4	3	7	4	12	16	2	0	1	0	1	-17	3PT9	2-11	18.2%
34	Uros Plavsic	F	10:49	1-3	0-0	0-0	1	0	1	3	0	2	0	1	0	0	1	-4	FT%	12-16	75%
23	Jordan Bowden	G	38:21	5-12	1-4	5-6	2	7	9	2	5	16	2	2	0	1	1	-15	2nd FG%	11-30	36.7%
25	Santiago Vescovi	G	38:26	5-13	4-11	4-4	1	2	3	2	3	18	2	3	1	0	0	-11	3PT9	5-15	33.3%

									Tech	nical	Fouls:	N
	KEN	TENN		Points from	VEN	TENN	_		_			,
Biggest lead	13 (2 <sup>nd</sup> 0:44)	0.49147.0	000		KEN		Peri	od b	y Pe	riod S	coring	ш
Diggest icea	13 (2 " 0:44)	2 (1"17:5	rD)	Turnovers	7	6			1st	2nd	TOT	1
Best Scoring Run	8(1 <sup>st</sup> 6:23)	6(2 <sup>nd</sup> 9:16	6)	Paint	38	18			37		77	ł
Lead Changes	- :	2		Second Chance	8	19	KE	N.	37	40	77	ı
Times Tied				Fast Breaks	9	0	TEI	IM	30	34	64	1
Time with I ead	37:59	00:21	7	Rench	17	3	IE	414	30	34	04	П

#### GAME 24 #12/12 KENTUCKY 78, VANDERBILT 64

Game Time: 12:00 AM Game Duration: 2:03 Attendance: 11,595

	cky - 78		Re	cord: 19			_			_		_	_	_	_	_		_			
				FG	3P	FT		bour			uls	тр	AS	то	ST		cks	+/-		ng By P	
	Name		Min	M-A	M-A	M-A		DR		PF						BS	BA		1 <sup>st</sup> FG%	9-28	32.
	Nick Richards		33:30	6-11	0-0	0-0	2	5	7	5	4	12	0	2	0	3	0	9	3PT%	2-5	40.
	EJ Montgome		28:33	1-3	0-0	4-4	4	5	9	3	2	6	0	1	0	3	0	15	FT%	7-9	77.
	Ashton Hagar		31:49	4-10	0-1	3-6	0	10	10	3	4	11	8	1	2	0	1	11	2nd FG%	19-31	61.
	Tyrese Maxe			10-17	3-4	2-2	0	4	4	2	4	25	0	2	2	2	1	14	3PT%	4-4	100.
	Immanuel Qu		36:56	4-12	3-4	7-7	0	5	5	3	5	18	3	2	1	0	2	17	FT%	9-10	9
	Keion Brooks	Jr.	12:52	2-3	0-0	0-0	1	2	3	1	0	4	0	0	0	1	0	3	GM FG%	28-59	47.
	Nate Sestina		08:40	0-1	0-0	0-0	0	0	0	0	0	0	1	0	0	3	0	3	3PT%	6-9	66.
	Johnny Juzar	ng	10:07	1-2	0-0	0-0	1	1	2	2	0	2	0	0	0	0	0	-2	FT%	16-19	84.
Tean	1						2	1	3			0		1					Dead	Ball Reb	ounds:
Total	ls			28-59	6-9	16-19	10	33	43	19	19	78	12	9	5	12	4	14			
													Te	echn	ical	Foul	ls::N	ONE			
/ande	rbilt - 64		Be	cord: 9-	15 (1-1	0)															
_				FG	3P	FT	R	bou	nds	Fo	uls					Blo	cks		Shooti	ng By P	eriod
NO.	Name		Min	M-A	M-A	M-A	OR	DR	тот	PF	FD	TP	AS	то	ST	BS	BA	+/-	1 <sup>st</sup> FG%	13-34	38.
1	Dylan Disu	F	35:04	4-9	4-7	0.2	0	10	10	2	2	12	2	3	1	1	1	-13	3PT%	8-17	47.
50	Ejike Obinna	C	18:37	0-2	0-0	0.2	1	3	4	3	2	0	0	0	0	0	2	-9	FT%	2.3	66.
0	Saben Lee	G	38:57	5-16	2-6	8-10	2	2	4	2	7	20	3	2	0	1	3	-12	2nd FG%	9-25	
	Saben Lee Scotty Pippen		38:57 29:48	5-16 5-10	2-6 2-5	8-10 1-3	2	2	4			20 13				1		-12 -14			36.
2		ı Jr. G								2	7			2	0	1 1 0	3		2nd FG%	9-25	36. 27.
3	Scotty Pipper	ıJr. G	29:48	5-10	2-5	1-3	0	1	1	2	7	13		2	0		3	-14	2nd FG% 3PT%	9-25 3-11	36. 27. 5
2 3 13	Scotty Pipper Maxwell Evan	n Jr. G ns G er	29:48 35:12	5-10 4-11	2-5	1-3	0	1 2	1 2	4	7 6 1	13 10	5	0	000	0	3 1 2	-14 -10 -3 -7	2 <sup>nd</sup> FG% 3PT% FT%	9-25 3-11 7-14	36. 27. 5
2 3 13 4	Scotty Pipper Maxwell Evar Matthew Moy	n Jr. G ns G mer t	29:48 35:12 13:19	5-10 4-11 0-2	2-5 2-7 0-1	1-3 0-0 0-0	0 0	1 2 2	1 2 2	2 4 1	7 6 1 0	13 10 0	5	0 0	0000	0	3 1 2 0	-14 -10 -3	2 <sup>nd</sup> FG% 3PT% FT% GM FG%	9-25 3-11 7-14 22-59	36. 27. 5 37. 39.
2 3 13 4	Scotty Pipper Maxwell Evar Matthew Moy Jordan Wright Braelee Alber	n Jr. G ns G mer t	29:48 35:12 13:19 16:49	5-10 4-11 0-2 3-7	2-5 2-7 0-1 0-1	1-3 0-0 0-0 0-0	0 0 2	2 2 2	1 2 2 4	2 4 1 1 2	7 6 1 0	13 10 0 6	5	0 0	0 0 0 1	0	3 1 2 0	-14 -10 -3 -7	2nd FG% 3PT% FT% GM FG% 3PT% FT%	9-25 3-11 7-14 22-59 11-28	36. 27. 5 37. 39. 52.
2 3 13 4 11	Scotty Pipper Maxwell Evar Matthew Moy Jordan Wright Braelee Alber	n Jr. G ns G mer t	29:48 35:12 13:19 16:49	5-10 4-11 0-2 3-7	2-5 2-7 0-1 0-1 1-1	1-3 0-0 0-0 0-0 0-0	0 0 2 1	1 2 2 2	1 2 2 4 2	2 4 1 1 2 4	7 6 1 0 0	13 10 0 6 3	5 1 0 1 1	2 0 0 0 0	0 0 0 1	0	3 1 2 0 2	-14 -10 -3 -7	2nd FG% 3PT% FT% GM FG% 3PT% FT%	9-25 3-11 7-14 22-59 11-28 9-17	36.1 27.1 51 37.1 39.1 52.1
2 3 13 4 11 Tean	Scotty Pipper Maxwell Evar Matthew Moy Jordan Wright Braelee Alber	n Jr. G ns G mer t	29:48 35:12 13:19 16:49	5-10 4-11 0-2 3-7 1-2	2-5 2-7 0-1 0-1 1-1	1-3 0-0 0-0 0-0 0-0	0 0 2 1 3	1 2 2 2 1	1 2 2 4 2	2 4 1 1 2 4	7 6 1 0 0	13 10 0 6 3	5 1 0 1 1	2 0 0 0 0 1 1	0 0 0 1 1	0 0 1 0	3 1 2 0 2	-14 -10 -3 -7 -2	2nd FG% 3PT% FT% GM FG% 3PT% FT%	9-25 3-11 7-14 22-59 11-28 9-17	36. 27. 5 37. 39. 52.
2 3 13 4 11 Tean	Scotty Pipper Maxwell Evar Matthew Moy Jordan Wright Braelee Alber	n Jr. G ns G er t	29:48 35:12 13:19 16:49 12:14	5-10 4-11 0-2 3-7 1-2	2-5 2-7 0-1 0-1 1-1	1-3 0-0 0-0 0-0 0-0	0 0 2 1 3	1 2 2 2 1	1 2 2 4 2	2 4 1 1 2 4	7 6 1 0 0	13 10 0 6 3	5 1 0 1 1	2 0 0 0 0 1 1	0 0 0 1 1	0 0 1 0	3 1 2 0 2 1	-14 -10 -3 -7 -2	2nd FG% 3PT% FT% GM FG% 3PT% FT%	9-25 3-11 7-14 22-59 11-28 9-17	36. 27. 5 37. 39. 52.
2 3 13 4 11 Tean	Scotty Pipper Maxwell Evar Matthew Moy Jordan Wright Braelee Alber	n Jr. G ns G er t t	29:48 35:12 13:19 16:49 12:14	5-10 4-11 0-2 3-7 1-2 22-59	2-5 2-7 0-1 0-1 1-1	1-3 0-0 0-0 0-0 0-0	0 0 2 1 3	1 2 2 2 1	1 2 2 4 2 3 32	2 4 1 1 2 4	7 6 1 0 0 1	13 10 0 6 3 0 64	5 1 0 1 1	2 0 0 0 1 1 7	0 0 0 1 1	0 0 1 0	3 1 2 0 2 1	-14 -10 -3 -7 -2	2nd FG% 3PT% FT% GM FG% 3PT% FT%	9-25 3-11 7-14 22-59 11-28 9-17	36. 27. 5 37. 39. 52.
2 3 13 4 11 Tean Total	Scotty Pippen Maxwell Evan Matthew Moy Jordan Wright Braelee Alber 1 Is	n Jr. G ns G er t t t  ken 15 (2 <sup>nd</sup> 1:22)	29:48 35:12 13:19 16:49 12:14	5-10 4-11 0-2 3-7 1-2 22-59	2-5 2-7 0-1 0-1 1-1	1-3 0-0 0-0 0-0 0-0 0-0	0 0 2 1 3	1 2 2 2 1 0	1 2 2 4 2 3 32	2 4 1 1 2 4	7 6 1 0 0 1	13 10 0 6 3 0 64	5 1 0 1 1 13 Te	2 0 0 0 1 1 7	0 0 0 1 1 3	0 0 1 0	3 1 2 0 2 1 12 1s::N	-14 -10 -3 -7 -2	2nd FG% 3PT% FT% GM FG% 3PT% FT%	9-25 3-11 7-14 22-59 11-28 9-17	36. 27. 5 37. 39. 52.
2 3 13 4 11 Tean Total	Scotty Pipper Maxwell Evar Matthew Moy Jordan Wright Braelee Alber	n Jr. G ns G er t t t  ken 15 (2 <sup>nd</sup> 1:22)	29:48 35:12 13:19 16:49 12:14 van	5-10 4-11 0-2 3-7 1-2 22-59	2-5 2-7 0-1 0-1 1-1	1-3 0-0 0-0 0-0 0-0 0-0	0 0 2 1 3	1 2 2 2 1 0 23	1 2 2 4 2 3 32	2 4 1 1 2 4	7 6 1 0 0 1	13 10 0 6 3 0 64	5 1 0 1 1 13 To	2 0 0 0 1 1 7 echn	0 0 0 0 1 1 3 ical	0 0 1 0 Foul	3 1 2 0 2 1 12 1s::N	-14 -10 -3 -7 -2	2nd FG% 3PT% FT% GM FG% 3PT% FT%	9-25 3-11 7-14 22-59 11-28 9-17	36. 27. 5 37. 39. 52.
2 3 13 4 11 Tean Tota Bigg	Scotty Pippen Maxwell Evan Matthew Moy Jordan Wright Braelee Alber 1 Is	n Jr. G ns G er t t t ken 15 (2 <sup>nd</sup> 1:22)	29:48 35:12 13:19 16:49 12:14 van	5-10 4-11 0-2 3-7 1-2 22-59 4:43)	2-5 2-7 0-1 0-1 1-1 11-2 Point Turno	1-3 0-0 0-0 0-0 0-0 0-0	0 0 0 2 1 3 9	1 2 2 2 1 0 23	1 2 2 4 2 3 32 32 1 V	2 4 1 1 2 4 19	7 6 1 0 0 1	13 10 0 6 3 0 64	5 1 0 1 1 13 Te	2 0 0 0 1 1 7	0 0 0 0 1 1 3 ical	0 0 1 0 4 Foul	3 1 2 0 2 1 12 1s::N	-14 -10 -3 -7 -2	2nd FG% 3PT% FT% GM FG% 3PT% FT%	9-25 3-11 7-14 22-59 11-28 9-17	36. 27. 5 37. 39. 52.
2 3 13 4 11 Tean Tota Bigg Best Lead	Scotty Pippen Maxwell Evan Matthew Moy Jarthaw Wight Braelee Alber Is Is	n Jr. G ns G er t t t ken 15 (2 <sup>nd</sup> 1:22)	29:48 35:12 13:19 16:49 12:14 van	5-10 4-11 0-2 3-7 1-2 22-59 4:43)	2-5 2-7 0-1 0-1 1-1 11-2 Point Turno Paint Secon	1-3 0-0 0-0 0-0 0-0 0-0 8 9-17	0 0 0 2 1 3 9	1 2 2 2 1 0 23 <b>ker</b> 9	1 2 2 4 2 3 32 32 1	2 4 1 1 2 4 19	7 6 1 0 0 1 19	13 10 0 6 3 0 64	5 1 0 1 1 13 To	2 0 0 0 1 1 7 echn	0 0 0 0 1 1 3 ical	0 0 1 0 Foul	3 1 2 0 2 1 12 1s::N	-14 -10 -3 -7 -2	2nd FG% 3PT% FT% GM FG% 3PT% FT%	9-25 3-11 7-14 22-59 11-28 9-17	36.1 27.1 51 37.1 39.1 52.1

### **GAME 25** #12/12 KENTUCKY 67, OLE MISS 62

NK	244						0	le N	skerbei liss a tupp Ar I-20 Me	t K	entu	icky	,			Off	icials:	Steven	Ande	erson, Tod	Game Du Attenda	me: 7:00 P ration: 2:1 moe: 20,41 osue Nieve
Ne N	liss - 62		Re	cord: 13			_			_	_	_	_	_	_	_		_	_			
				FG	3P	FT					uls	то	AS	то	ет		cks	46			ng By Po	
NO.	. Name		Min	M-A	M-A	M-A	OR	DR	TOT	PF	FD		но	10	31	85	BA	4.7*	181	FG%	11-30	36.7%
3	Khadim Sy	F	25:12	1-6	0-0	0-0	1	5	6	5	0	2	0	4	1	1	1	-3	ı	3PT%	3-7	42.9%
5	KJ Buffen	F	34:38	6-13	0-1	1-2	2	2	4	4	4	13	1	0	2	2	1	-1		FT%	2-3	66.7%
00	Blake Hinson	G	37:15	5-9	2-5	1-1	3	3	6	3	3	13	2	0	0	1	0	-4	200	d FG%	13-30	43.3%
2	Devontae Shuler	G	38:19	5-13	1-5	0-0	0	4	4	3	1	11	0	2	3	0	0	-6	Г	3PT%	3.10	30.0%
4	Breein Tyree	G	37:06	6-16	3-6	4-6	1	4	5	3	4	19	0	3	1	0	2	-4		FT%	6-8	75%
14	Antavion Collum		21:42	1-3	0-0	2-2	1	6	7	1	3	4	0	1	1	0	0	-5	GN	IFG%	24-60	40.0%
1	Austin Crowley		01:13	0-0	0-0	0-0	0	0	0	0	0	0	0	1	0	0	0	-2	П	3PT%	6-17	35.3%
13	Bryce Williams		04:35	0-0	0-0	0-0	0	0	0	0	1	0	0	0	1	0	0	0		FT%	8-11	72.7%
Tear	n			•	•	•	0	1	1			0		1		•			_	Dead	Ball Rebo	runds: 1. 2
Tota	ıls			24-60	6-17	8-11	8	25	33	20	16	62	3	12	9	4	4	-5				
							_				Т	echi	nical	Fou	ls:B	ench	2 <sup>nd</sup> 1	3:36				
Cent	icky - 67		Re	cord: 20	-5 (10-	2)																
				FG	3P	FT	B	ebo	unds	Fc	uls	<b>TO</b>		то		Blo	ocks	+/-	Г	Shooti	ng By Po	riod
NO.	Name		Min	M-A	M-A	M-A	Off	DR	TOT	PF	FD	IP	AS	10	51	85	BA	+/-	181	FG%	9-30	30.0%
4	Nick Richards	F	35:08	6-10	0-0	4-5	2	5	- 7	1	7	16	0	1	0	2	1	9	1	3PT%	1-13	7.7%
23	EJ Montgomery	F	20:51	0-0	0-0	2-2	4	4	8	5	1	2	0	0	1	0	0	10	ı	FT%	6-10	60%

NO.	Name	Min	M-A	M-A	M-A	OR	DR	TOT	PF	FD				-	85	BA		1st FG%	9-30	30.0%
4	Nick Richards	F 35:08	6-10	0-0	4-5	2	5	7	1	7	16	0	1	0	2	1	9	3PT%	1-13	7.7%
23		F 20:51		0-0	2-2	4	4	8	5	1	2	0	0	1	0	0	10	FT%	6-10	60%
0	Ashton Hagans (	30:59	3-11	0-5	0-0	0	3	3	5	1	6	3	4	1	1	1	3	2 <sup>nd</sup> FG%	14-29	48.3%
3		33:56	7-13	0-5	0-0	0	5	5	3	1	14	3	2	1	0	0	10	3PT%	1-9	11.1%
5	Immanuel Quickley 6	39:04	4-15	1-8	8-10	0	3	3	0	5	17	2	1	0	0	1	3	FT%	13-14	92.9%
1	Nate Sestina	13:04	2-4	0-0	1-3	1	2	3	0	2	5	0	1	0	0	1	1	GM FG%	23-59	39.0%
12	Keion Brooks Jr.	11:01	0-2	0-0	2-2	1	5	6	2	1	2	0	1	0	1	0	-8	3PT%	2.22	9.1%
10	Johnny Juzang	15:57	1-4	1-4	2-2	1	1	2	0	1	5	0	1	0	0	0	-3	FT%	19-24	79.2%
Tear	n					2	2	4			0		0					Dead	Ball Rebo	unds: 3, 0
Tota	ls		23-59	2-22	19-24	11	30	41	16	19	67	8	11	3	4	4	5			
												Te	chn	ical	Foul	s::N	ONE			

	OM	UKY	Points from	ΔИ	UKY	Period			
Biggest lead	7 (2 <sup>nd</sup> 11:39)	5 (2 <sup>nd</sup> 0:01)	Turnovers	10	4	Period	1st		TOT
Best Scoring Run	8(2 <sup>nd</sup> 11:39)	7(2 <sup>nd</sup> 13:36)		20	32	-			
Lead Changes	1	4	Second Chance	12	16	OM	27	35	62
Times Tied	9	9	Fast Breaks	5	8	UKY	25	42	67
Time with Lead	19:16	17:20	Bench	4	12	UKT	25	42	67

#### **GAME 26** #10/10 KENTUCKY 79, RV/RV LSU 76

NCAA					02/19/20	Mars	Ker	ketbal tuck kasemi 20 Mer	y a	t LS	Baton	-	p, LA		Offi	ciata:	Doug Si	rmons, Jeffrey i	Game Du Attenda	ne: 2:00 Af ration: 2:0 noe: 13,26 Owen Shor
Centucky - 79		Re	FG	1-5 (11-	2) FT	D.	hav	inds	Ea	ule					Blo	alra		Chart	na By Pe	ala d
NO. Name		Min	M-A	M-A	M-A			TOT			TP	AS	то	ST	BS	BA	+/-	1 <sup>st</sup> FG%	12-38	31.6%
4 Nick Richards	F	31:06	5-8	0-0	3-4	4	2	6	4	4	13	0	1	0	6	0	-1	3PT%	2-10	20.0%
23 EJ Montgomery	F	12:25	2-3	0-0	0-0	1	1	2	3	1	4	0	0	0	2	0	-7	FT%	3-3	100%
0 Ashton Hagans	G	31:22	4-8	2-4	1-2	0	3	3	0	2	11	4	3	0	1	1	7	2nd FG%	17-23	73.9%
3 Tyrese Maxey	G	36:57	5-15	1-4	3-4	1	3	4	2	3	14	4	3	0	1	0	5	3PT%	7-8	87.5%
5 Immanuel Quickley	G	37:04	7-12	2-4	5-6	0	4	4	3	4	21	5	1	3	0	0	9	FT%	9-13	69.2%
1 Nate Sestina		26:54	4-8	3-4	0-0	4	4	8	3	2	11	1	3	1	1	0	15	GM FG%	29-61	47.5%
12 Keion Brooks Jr.		15:13	1-3	0-0	0-0	1	2	3	1	0	2	0	0	1	0	1	0	3PT%	9-18	50.0%
10 Johnny Juzang		08:59	1-4	1-2	0-0	0	0	0	1	0	3	1	0	0	0	1	-13	FT%	12-16	75.0%
Team						2	1	3			0		1					Dead	Ball Rebo	unds: 1, 0
Totals			20.01	0.10	12-16	10	20	33	17	10	70	16	10	E	11	3	2			

				FG	3P	FT	Re	bou	inds	Fc	uls	TO		то	от	Blo	cks	+/-	Ш	St	hoo
NO.	Name		Min	M-A	M-A	M-A	OR	DR	TOT	PF	FD		ж	10	31	85	BA	4/*	Н	at FC	3%
0	Darius Days	F	27:09	5-14	1-3	2-2	8	3	11	3	3	13	0	3	2	0	2	-5	ш	3P	21%
2	Trendon Watford	F	29:39	3-13	1-4	3-4	2	3	5	1	4	10	0	1	2	1	1	-14	ш	FT	1%
5	Emmitt Williams	F	27:27	1-6	0-0	3-6	3	2	5	3	3	5	1	2	1	1	3	-1	2	nd FC	3%
1	Javonte Smart	G	36:26	3-10	0-3	1-2	2	5	7	1	1	7	7	2	1	0	3	-5	ш	3P	21%
4	Skylar Mays	G	35:13	7-12	1-4	2-2	0	4	4	3	1	17	1	3	0	0	1	-2	ш	FT	1%
14	Marlon Taylor		26:46	3-6	1-3	6-8	3	3	6	2	5	13	1	0	0	0	0	2	G	M FC	3%
11	Charles Manning, Jr.		17:20	4-5	3-3	0-0	1	1	2	3	0	11	1	1	0	1	1	10	ш	3P	21%
Tear	n	_					4	1	5			0		0					П	FT	1%
Tota	is			26-66	7-20	17-24	23	22	45	16	17	76	11	12	6	3	11	-3			Dea
					•								Т	echr	ical	Fou	ls::N	ONE			
	HIM	_	1.01	-																	

	UKY	LSU	Points from	IIKV	LSU	Period			
Biggest lead	15 (2 <sup>nd</sup> 5:14)	4 (1 <sup>st</sup> 4:03)	Turnovers	8	14	Period		2nd	TOT
Best Scoring Run	8(2 <sup>nd</sup> 18:08)	6(2 <sup>nd</sup> 1:30)		36	28	UKY	29	50	79
Lead Changes	12	2	Second Chance	12	26	UKT	29	50	79
Times Tied	6		Fast Breaks	9	3	LSU	28	48	76
Time with Lead	27:18	10:34	Bench	16	24	250	28	Ŷ	76

#### **GAME 27** #10/10 KENTUCKY 65, RV/RV FLORIDA 59

NC	уда						F	lorie	da at lupp Ar -20 Me	Ke	ntu	gton, I								Attend	turation: 1:55 tance: 20,485
Florid	ia - 59		Re	cord: 17	7-10 (9-	5)										Otti	iciats:	308 LI	ndsay, Ted Val	ensne, wiii	am Covingion
				FG	3P	FT		bou			uls	TP	AS	то	ST		cks	+/-		ting By F	
	Name		Min	M-A 8-13	M-A 0-4	M-A 3-5		DR 7	тот	PF	FD 4				;	0	BA		1 <sup>st</sup> FG%	11-24	45.8%
11	Keyontae Joh Kerry Blacksh			6-14	2-6	3-5 4-4	2	3	9	0	5	19 18	0	3	2	1	0	-6 -2	3PT% FT%	5-14 4-7	35.7% 57.1%
2	Andrew Nemi			1-6	0.2	2-2	0	6	6	1	1	4	6	4	2	0	2	-8	2nd FG%	11,27	40.7%
10	Noah Locke	onaro G		0-5	0-5	0-0	0	0	0	2	0	0	0	1	0	0	0	-8	200 FG% 3PT%		
23	Scottie Lewis			1-3	0-0	0-0	1	0	1	3	2	2	0	0	2	0	0	-6	3P1% FT%	1-9 5-7	11.1% 71.4%
1	Tre Mann	G	29:09	5-8	3-4	0-0	1	1	2	3	1	13	1	2	1	0	0	-1	GM FG%	22,51	43.1%
5	Omar Payne		06:52	0-0	0-0	0-0	0	0	0	0	0	0	0	0	0	0	0	0	GM FG%		43.1% 26.1%
0	Ques Glover		13:52	1-2	1-2	0-2	0	1	1	0	2	3	0	0	0	0	0	0	ET%	9.14	64.3%
33	Jason Jitohoh		01:05	0-0	0-0	0-0	0	0	o	1	0	0	0	0	0	0	0	1			ounds: 3.1
21	Dontay Basse		03:44	0-0	0-0	0-0	1	1	2	1	0	0	1	0	0	1	0	-4	Dea	3 Ball Het	oounds: 3, 1
		-11	00.44	0.0	00	00	1	2	3	۰	-	0	÷	1	•	_		7			
						_				_		59	10	16	8	-	-				
	ıls			22-51	6-23	9-14	9	21	30	15						2	2	-6			
Tear	ls			22-51	6-23	9-14	9	21	30	15	15	33									
Tota			Do.				9	21	30	15	15	30						ONE			
Tota	ils icky - 65		Re	22-51 cord: 22					30		1D		Te	echn	ical	Foul	ls::N		Shoo	tina By F	Period
Tota			Re	cord: 22	2-5 (12-	2)	R		ınds		ouls	TP			ical	Foul			Shoo	ting By F	Period 46.4%
Tota	icky - 65	: F		cord: 22	3P	2) FT	R	ebou	ınds	Fe	ouls		Te	echn	ical	Foul	ls::N			13-28	
Centu NO.	ncky - 65 Name		Min	FG M-A	3P M-A	2) FT M-A	R	ebou n on	ınds тот	Fe	ouls	TP	AS	TO	ST	Blo 85	ls::N cks BA	e/-	1st FG%	13-28	46.4%
Centu NO.	Name Nick Richards	ry F	Min 29:48 30:09	FG M-A 4-7	3P M-A 0-0	2) FT M-A	R on 3	ebou on 3	inds TOT	Fe pp	puls FD	TP 9	AS 0	TO 2 1 2	ST 0 0 2	Blo ss 0	s::N cks BA 0	+/- 10	1st FG% 3PT%	13-28 1-4	46.4% 25.0%
NO. 4 23	Name Nick Richards EJ Montgome	ry F	Min 29:48 30:09 38:10	FG M-A 4-7 3-4	3P M-A 0-0 0-0	2) FT M-A 1-1 0-0	R on 3 0	ebou on 3	inds TOT 6	Fe 3 3	puls FD 5	TP 9 6	AS 0 0	TO 2	ST 0 0	Blo ss 0 2	ls::N lcks BA 0 0	+/- 10 4	1# FG% 3PT% FT%	13-28 1-4 4-4 12-25	46.4% 25.0% 100%
NO. 4 23 3 5	Name Nick Richards EJ Montgome Tyrese Maxe	ry F / G ickley G	Min 29:48 30:09 38:10 37:46	FG M-A 4-7 3-4 5-11	3P M-A 0-0 0-0 0-2	2) FT M-A 1-1 0-0 3-3	8 on 3 0 1	ebou 3 2 6	nds 101 6 2 7	3 3 3	5 0 4	TP 9 6 13	AS 0 0 7	TO 2 1 2	ST 0 0 2	Blo BS 0 2 0	scks BA 0 0	+/- 10 4 8	1 <sup>st</sup> FG% 3PT% FT% 2 <sup>nd</sup> FG%	13-28 1-4 4-4 12-25	46.4% 25.0% 100% 48.0%
NO. 4 23 3 5	Name Nick Richards EJ Montgome Tyrese Maxes Immanuel Qu Johnny Juzar Ashton Hagar	ry F / G ickley G ig G	Min 29:48 30:09 38:10 37:46	FG M-A 4-7 3-4 5-11 8-17	3P M-A 0-0 0-0 0-2 4-6 0-1 1-4	2) FT M-A 1-1 0-0 3-3 6-6	8 on 3 0 1 0	3 2 6 2	nds TOT 6 2 7	3 3 3	5 0 4 5	9 6 13 26 0 7	AS 0 0 7 0 0 4	TO 2 1 2 1 1 6	ST 0 0 2 3 0 3	Blo BS 0 2 0 0 0	s:N ecks BA 0 0 0	+/- 10 4 8 10	1 <sup>st</sup> FG% 3PT% FT% 2 <sup>nd</sup> FG% 3PT%	13-28 1-4 4-4 12-25 4-11	46.4% 25.0% 100% 48.0% 36.4%
NO. 4 23 3 5 10	Name Nick Richards EJ Montgome Tyrese Maxes Immanuel Qu Johnny Juzar	ry F / G ickley G ig G	Min 29:48 30:09 38:10 37:46 10:06	FG M-A 4-7 3-4 5-11 8-17 0-1	3P M-A 0-0 0-0 0-2 4-6 0-1	2) FT M-A 1-1 0-0 3-3 6-6 0-0	8 3 0 1 0	3 2 6 2	7 2 7 2 3	3 3 3 1 0	5 0 4 5	9 6 13 26 0	AS 0 0 7 0 0	TO 2 1 2 1 1 1	ST 0 0 2 3 0	Blo BS 0 2 0 0	scks BA 0 0 0 1	+/- 10 4 8 10 -7	1 <sup>st</sup> FG% 3PT% FT% 2 <sup>nd</sup> FG% 3PT% FT%	13-28 1-4 4-4 12-25 4-11 6-6 25-53	46.4% 25.0% 100% 48.0% 36.4% 100%
NO. 4 23 3 5 10 0	Name Nick Richards EJ Montgome Tyrese Maxes Immanuel Qu Johnny Juzar Ashton Hagar	ery F Y G ickley G ig G is	Min 29:48 30:09 38:10 37:46 10:06 33:58	FG M-A 4-7 3-4 5-11 8-17 0-1 3-7	3P M-A 0-0 0-0 0-2 4-6 0-1 1-4	2) FT M-A 1-1 0-0 3-3 6-6 0-0 0-0	8 0 3 0 1 0 1 0	3 2 6 2 2	nds TOT 6 2 7 2 3 2	3 3 3 1 0	5 0 4 5 0	9 6 13 26 0 7	AS 0 0 7 0 0 4	TO 2 1 2 1 1 6	ST 0 0 2 3 0 3	Blo BS 0 2 0 0 0	0 0 0 1 0	+/- 10 4 8 10 -7 7	1 <sup>st</sup> FG% 3PT% FT% 2 <sup>nd</sup> FG% 3PT% FT% GM FG%	13-28 1-4 4-4 12-25 4-11 6-6 25-53	46.4% 25.0% 100% 48.0% 36.4% 100% 47.2%
NO. 4 23 3 5 10 0 1 12	Name Nick Richards EJ Montgome Tyrese Maxe; Immanuel Qu Johnny Juzar Ashton Hagar Nate Sestina Keion Brooks	ery F Y G ickley G ig G is	Min 29:48 30:09 38:10 37:46 10:06 33:58 10:41	FG M-A 4-7 3-4 5-11 8-17 0-1 3-7 1-4	2-5 (12- 3P M-A 0-0 0-0 0-2 4-6 0-1 1-4 0-2	FT M-A 1-1 0-0 3-3 6-6 0-0 0-0	3 0 1 0 1 0 0	3 2 6 2 2 2	7 2 3 2 1	3 3 3 1 0 1 4	5 0 4 5 0 0	9 6 13 26 0 7 2	AS 0 0 7 0 0 4 0	TO 2 1 2 1 1 6 0	ST 0 0 2 3 0 3	Blo 85 0 2 0 0 0 0	0 0 0 1 0 0	+/- 10 4 8 10 -7 7	1 <sup>st</sup> FG% 3PT% FT% 2 <sup>nd</sup> FG% 3PT% FT% GM FG% 3PT% FT%	13-28 1-4 4-4 12-25 4-11 6-6 25-53 5-15 10-10	46.4% 25.0% 100% 48.0% 36.4% 100% 47.2% 33.3%
NO. 4 23 3 5 10 0 1 12 Tear	Name Nick Richards EJ Montgome Tyrese Maxes Immanuel Qu Johnny Juzar Ashton Hagar Keion Brooks	ery F Y G ickley G ig G is	Min 29:48 30:09 38:10 37:46 10:06 33:58 10:41	FG M-A 4-7 3-4 5-11 8-17 0-1 3-7 1-4	3P M-A 0-0 0-0 0-2 4-6 0-1 1-4 0-2 0-0	2) FT M-A 1-1 0-0 3-3 6-6 0-0 0-0 0-0	R 08 3 0 1 1 0 0 0 0 0 1 1	3 2 6 2 2 2 1	7 2 3 2 1 3	3 3 3 1 0 1 4	5 0 4 5 0 0	TP 9 6 13 26 0 7 2 2	AS 0 0 7 0 0 4 0	TO 2 1 2 1 1 6 0 0	ST 0 0 2 3 0 3	Blo 85 0 2 0 0 0 0	0 0 0 1 0 0	+/- 10 4 8 10 -7 7	1 <sup>st</sup> FG% 3PT% FT% 2 <sup>nd</sup> FG% 3PT% FT% GM FG% 3PT% FT%	13-28 1-4 4-4 12-25 4-11 6-6 25-53 5-15 10-10	46.4% 25.0% 100% 48.0% 36.4% 100% 47.2% 33.3% 100.0%
NO. 4 23 3 5 10 0	Name Nick Richards EJ Montgome Tyrese Maxes Immanuel Qu Johnny Juzar Ashton Hagar Keion Brooks	ery F Y G ickley G ig G is	Min 29:48 30:09 38:10 37:46 10:06 33:58 10:41	FG M-A 4-7 3-4 5-11 8-17 0-1 3-7 1-4 1-2	3P M-A 0-0 0-0 0-2 4-6 0-1 1-4 0-2 0-0	2) FT M-A 1-1 0-0 3-3 6-6 0-0 0-0 0-0	R 08 3 0 1 1 0 0 0 0 0 1 1	3 2 6 2 2 2 1 3	7 2 3 2 1 3 1	3 3 3 1 0 1 4	5 0 4 5 0 0	TP 9 6 13 26 0 7 2 2	AS 0 0 7 0 0 4 0 0 111	TO 2 1 2 1 1 6 0 0 0 13	ST 0 0 2 3 0 0 0	Blo 85 0 2 0 0 0 0 0 0 0 0 0 0 0 0 0 0 0 0 0	0 0 0 0 1 0 0 1 2	+/- 10 4 8 10 -7 7 0	1 <sup>st</sup> FG% 3PT% FT% 2 <sup>nd</sup> FG% 3PT% FT% GM FG% 3PT% FT%	13-28 1-4 4-4 12-25 4-11 6-6 25-53 5-15 10-10	46.4% 25.0% 100% 48.0% 36.4% 100% 47.2% 33.3% 100.0%
NO. 4 23 3 5 10 0 1 12 Tear	Name Nick Richards EJ Montgome Tyrese Maxes Immanuel Qu Johnny Juzar Ashton Hagar Keion Brooks	ery F / G ickley G ig G is	Min 29:48 30:09 38:10 37:46 10:06 33:58 10:41 09:22	eord: 22 FG M-A 4-7 3-4 5-11 8-17 0-1 3-7 1-4 1-2	3P M-A 0-0 0-0 0-2 4-6 0-1 1-4 0-2 0-0	2) FT M-A 1-1 0-0 3-3 6-6 0-0 0-0 0-0	R 08 3 0 1 1 0 0 0 0 0 1 1	2 2 2 1 3 0 22	100 to 10	3 3 3 1 0 1 4 0 1 1 5	5 0 4 5 0 0	TP 9 6 13 26 0 7 2 2	AS 0 0 7 0 0 4 0 0 111	TO 2 1 2 1 1 6 0 0 0 13	ST 0 0 2 3 0 0 0	Blo 85 0 2 0 0 0 0 0 0 0 0 0 0 0 0 0 0 0 0 0	0 0 0 0 1 0 0 1 2	+/- 10 4 8 10 -7 7 0 -2	1 <sup>st</sup> FG% 3PT% FT% 2 <sup>nd</sup> FG% 3PT% FT% GM FG% 3PT% FT%	13-28 1-4 4-4 12-25 4-11 6-6 25-53 5-15 10-10	46.4% 25.0% 100% 48.0% 36.4% 100% 47.2% 33.3% 100.0%
NO. 4 23 3 5 10 0 1 12 Team	Name Nick Richards EJ Montgome Tyrese Maxes Immanuel Qu Johnny Juzar Ashton Hagar Ashton Brooks n	ery F / G ickley G g G is Jr.	Min 29:48 30:09 38:10 37:46 10:06 33:58 10:41 09:22	FG M-A 4-7 3-4 5-11 8-17 0-1 3-7 1-4 1-2 26-53	2-5 (12- 3P M-A 0-0 0-0 0-2 4-6 0-1 1-4 0-2 0-0	2) FT M-A 1-1 0-0 3-3 6-6 0-0 0-0 0-0	R on 3 0 1 0 1 0 0 0 1 1 6	2 6 2 2 1 3 0 21	101 6 2 7 2 3 2 1 3 1 27	3 3 3 1 0 1 4 0 0 15	5 0 4 5 0 0 1	TP 9 6 13 26 0 7 2 2	AS 0 0 7 0 0 4 0 0 111 Te	TO 2 1 2 1 1 6 0 0 0 13 echn	ST 0 0 2 3 0 0 0 8 ical	Blo 85 0 2 0 0 0 0 0 0 0 0 0 0 0 Foul	s::N ecks 0 0 0 0 0 1 0 0 0 1 2	+/- 10 4 8 10 -7 7 0 -2	1 <sup>st</sup> FG% 3PT% FT% 2 <sup>nd</sup> FG% 3PT% FT% GM FG% 3PT% FT%	13-28 1-4 4-4 12-25 4-11 6-6 25-53 5-15 10-10	46.4% 25.0% 100% 48.0% 36.4% 100% 47.2% 33.3% 100.0%
NO. 4 23 3 5 10 0 1 12 Team	Name Nick Richards EJ Montgome Tyrese Maxe; Immanuel Qu Johnny Juzar Ashton Hagar Nate Sestina Keion Brooks n	rry F / G ickley G g G is Jr. UFL 7 (2 <sup>nd</sup> 17:05)	Min 29:48 30:09 38:10 37:46 10:06 33:58 10:41 09:22 UK 8 (2 <sup>nd</sup> 9	FG M-A 4-7 3-4 5-11 8-17 0-1 3-7 1-4 1-2 25-53	3P MA 0-0 0-0 0-2 4-6 0-1 1-4 0-2 0-0 5-15	2) FT M-A 1-1 0-0 3-3 6-6 0-0 0-0 0-0 10-10	R on 3 0 1 0 1 0 0 0 1 1 6	2 2 2 1 3 0 21 UF	101 6 2 7 2 3 2 1 3 1 27	3 3 3 1 0 1 4 0 0 15 KY	5 0 4 5 0 0 1	TP 9 6 13 26 0 7 2 2 0 65	AS 0 0 7 0 0 4 0 0 111 Te	TO 2 1 2 1 1 1 6 0 0 0 13 echn	ST 0 0 2 3 0 0 0 8 ical	Blo 85 0 2 0 0 0 0 0 0 0 0 0 0 0 Foul	s::N ecks BA 0 0 0 0 1 0 0 1 1 2	+/- 10 4 8 10 -7 7 0 -2	1 <sup>st</sup> FG% 3PT% FT% 2 <sup>nd</sup> FG% 3PT% FT% GM FG% 3PT% FT%	13-28 1-4 4-4 12-25 4-11 6-6 25-53 5-15 10-10	46.4% 25.0% 100% 48.0% 36.4% 100% 47.2% 33.3% 100.0%
NO. 4 23 3 5 10 0 1 12 Tear Tota	Name Nick Richards EJ Montgome Tyrese Maxe; Immanuel Qu Johnny Juzar Ashton Hagar Nate Sestina Keion Brooks It Is	rry F / G ickley G ig G is Jr. UFL 7 (2 <sup>nd</sup> 17:05)	Min 29:48 30:09 38:10 37:46 10:06 33:58 10:41 09:22	FG M-A 4-7 3-4 5-11 8-17 0-1 3-7 1-4 1-2 25-53 Y 9:36) 9:36)	2-5 (12- 3P M-A 0-0 0-0 0-2 4-6 0-1 1-4 0-2 0-0 0-0 0-0 Turno	2) FT M-A 1-1 0-0 3-3 6-6 0-0 0-0 0-0 10-10 s from	8 on 3 0 1 0 0 0 0 0 1 1 6	2 2 2 1 3 0 21 UFF	101 6 2 7 2 3 2 1 3 1 27 L UI	3 3 3 1 0 1 4 0 0 15 6	5 0 4 5 0 0 0 1 1 15 Pe	TP 9 6 13 26 0 7 2 2 0 65	AS 0 0 7 0 0 4 0 0 111 To by F 1st	TO 2 1 2 1 1 6 0 0 13 echn	ST 0 0 2 3 0 3 0 0 8 ical	Blo   Blo	s::N ecks BA 0 0 0 0 1 0 0 1 1 2	+/- 10 4 8 10 -7 7 0 -2	1 <sup>st</sup> FG% 3PT% FT% 2 <sup>nd</sup> FG% 3PT% FT% GM FG% 3PT% FT%	13-28 1-4 4-4 12-25 4-11 6-6 25-53 5-15 10-10	46.4% 25.0% 100% 48.0% 36.4% 100% 47.2% 33.3% 100.0%
NO. 4 23 3 5 10 0 1 12 Tear Tota	Name Nick Richards EJ Montgome Tyrese Maxe; Immanuel Qu Johnny Juzar Ashton Hagar Nate Sestina Keion Brooks n	Fry F / G dickley G gg G ss Jr. UFL 7 (2 <sup>nd</sup> 17:05) 7(2 <sup>nd</sup> 17:05)	Min 29:48 30:09 38:10 37:46 10:06 33:58 10:41 09:22 UK 8 (2 <sup>nd</sup> s)	FG M-A 4-7 3-4 5-11 8-17 0-1 3-7 1-4 1-2 25-53 Y 9:36) 9:36)	2-5 (12- 3P M-A 0-0 0-0 0-2 4-6 0-1 1-4 0-2 0-0 0-0 0-0 Turno	2) FT M-A 1-1 0-0 3-3 6-6 0-0 0-0 0-0 10-10	8 on 3 0 1 0 0 0 0 0 1 1 6	2 2 2 1 3 0 21 12 26 12 26 12	101 0 0 0 0 0 0 0 0 0 0 0 0 0 0 0 0 0 0	3 3 3 3 1 0 1 4 0 0 1 1 5 KY 0 6 6 7	5 0 4 5 0 0 0 1 1 15 Pe	TP 9 6 13 26 0 7 2 2 0 65	AS 0 0 7 0 0 4 0 0 0 111 Te	TO 2 1 2 1 1 1 6 0 0 0 13 echn	ST 0 0 2 3 0 3 0 0 8 ical	Blo BS 0 2 0 0 0 0 0 0 0 0 Foul	s::N ecks BA 0 0 0 0 1 0 0 1 1 2	+/- 10 4 8 10 -7 7 0 -2	1 <sup>st</sup> FG% 3PT% FT% 2 <sup>nd</sup> FG% 3PT% FT% GM FG% 3PT% FT%	13-28 1-4 4-4 12-25 4-11 6-6 25-53 5-15 10-10	46.4% 25.0% 100% 48.0% 36.4% 100% 47.2% 33.3% 100.0%
NO. 4 23 3 5 10 0 1 12 Tear Tota	Name Nick Richards EJ Montgome Tyrese Maxe; Immanuel Qu Johnny Juzar Ashton Hagar Nate Sestina Keion Brooks It Is	ery F / G ickley G is is Jr. UFL 7 (2 <sup>nd</sup> 17:05) 7(2 <sup>nd</sup> 17:05)	Min 29:48 30:09 38:10 37:46 10:06 33:58 10:41 09:22 UK 8 (2 <sup>nd</sup> s)	FG M-A 4-7 3-4 5-11 8-17 0-1 3-7 1-4 1-2 25-53 Y 9-36)	2-5 (12- 3P M-A 0-0 0-2 4-6 0-1 1-4 0-2 0-0 0-0 Foints Turno Paint Secon	2) FT M-A 1-1 0-0 3-3 6-6 0-0 0-0 0-0 10-10 s from	R of 3 0 1 1 0 0 0 1 1 6	2 2 2 1 3 0 21 UFF	2 7 2 3 2 1 3 1 27 L UI	Fe PP 3 3 3 3 1 0 1 4 0 0 1 15 0 6 7 0 0	5 0 4 5 0 0 0 1 1 Fee	TP 9 6 13 26 0 7 2 2 0 65	AS 0 0 7 0 0 4 0 0 111 To by F 1st	TO 2 1 2 1 1 6 0 0 13 echn	ST 0 0 2 3 0 0 0 0 ical d Si dd Si dd Si	Blo   Blo	s::N ecks BA 0 0 0 0 1 0 0 1 1 2	+/- 10 4 8 10 -7 7 0 -2	1 <sup>st</sup> FG% 3PT% FT% 2 <sup>nd</sup> FG% 3PT% FT% GM FG% 3PT% FT%	13-28 1-4 4-4 12-25 4-11 6-6 25-53 5-15 10-10	46.4% 25.0% 100% 48.0% 36.4% 100% 47.2% 33.3% 100.0%

#### **GAME 28** #8/9 KENTUCKY 69, TEXAS A&M 60

#### **GAME 29** #8/9 KENTUCKY 73, #15/15 AUBURN 66

#### GAME 30 TENNESSEE 81, #6/6 KENTUCKY 73

NK	CAA					K	ent	tuck to Rec	etball ty at ed Aren 0 Meni	Tex	as . lege	A&I Static	М			Off	icials	Doug	Shows, T		Game Du Attend	me: 6:00 Pt ration: 1:5 lance: 8,19 en Anderso
Cent	ucky - 69		Re		3-5 (13-2	)																
				FG	3P	FT		bou		For		TP	ΔS	TC.	ST	Blo		4/-			ig By Po	
	. Name		Min	M-A	M-A	M-A			TOT		FD					BS	BA	•	1 <sup>st</sup> FC		14-28	50.0%
4	Nick Richards	F		1-1	0-0	2-2	0	6	6	4	3	4	0	1	0	2	0	8		T%	6-12	50.0%
	EJ Montgomer		38:02	3-5	0-1	2-2	5	5	10	2	1	8	3	3	2	1	0	9	FI		2-2	100%
			38:49	3-5	0-0	5-5	1	3	4	3	6	11	7	5	1	0	0	6	2 <sup>nd</sup> FC	3%	10-18	55.6%
3	Tyrese Maxey			5-13	2-6	1-2	0	5	5	0	1	13	3	2	1	1	0	8	3F	T%	5-10	50.0%
5	Immanuel Quid	ckley G	37:13	11-19	8-12	0-0	0	5	5	3	4	30	2	3	1	1	2	12	FI	%	8-9	88.9%
1	Nate Sestina		12:33	1-1	1-1	0-0	0	0	0	3	1	3	1	0	0	0	0	1	GM FC	3%	24-46	52.2%
10	Johnny Juzano	g	06:19	0-2	0-2	0-0	0	1	1	1	0	0	1	1	0	0	0	1	3F	T%	11-22	50.0%
12	Keion Brooks	Jr.	01:48	0-0	0-0	0-0	0	0	0	2	0	0	0	0	0	0	0	0	FI	%	10-11	90.9%
Fea	m		•				0	0	0			0		2					-	Dead B	Ball Rebo	unds: 0, 0
lot:	ale			24-46	11-22	10.11	6	25	31	18		69	17	17	5	5	2	9				
	s A&M - 60		Re	cord: 14	1-13 (8-7	)							_		call	Foul	s::NC		9	cotir	o Dy Da	wind
еха			Re				Re	bou		For		TP	Te				s::NC		Sit FC		1g By Po	arlod 36.0%
еха	s A&M - 60	r F	Min	cord: 14	I-13 (8-7 3P	FT	Re	bou	nds	For	ıls		_		call	Foul	s::NO		1 <sup>st</sup> FC			
exa NO.	s A&M - 60 . Name	r F	Min 21:41	FG M-A	I-13 (8-7 3P M-A	FT M-A	Re	bou	nds тот	For	als FD	ΤP	AS	то	cal	Blo Bs	s::No	e/e	1 <sup>st</sup> FC	7% T%	9-25	36.0%
exa NO.	s A&M - 60 . Name Emanuel Miller	F	Min 21:41	FG M-A	3P M-A 0-0	FT M-A	Re on	bou pr 2	nds тот	For pr	uls FD	TP 0	AS 1	<b>TO</b>	cal I	Blo Bs	cks BA	+/- -6	1 <sup>st</sup> FC	7% 7% %	9-25 5-13	36.0% 38.5%
NO. 5	s A&M - 60  Name  Emanuel Miller Josh Nebo	F	Min 21:41 32:57	FG M-A 0-4 4-8	I-13 (8-7 3P M-A 0-0 0-0	FT M-A 0-0 6-10	Re on 1	bou pn 2 3	nds TOT 3	For pr 3 4	als FD 1	TP 0 14	AS 1 2	TO 1 4	ST 1 0	Blo BS 0	cks BA 2	+/- -6 -3	1 <sup>st</sup> FC 3P FT 2 <sup>nd</sup> FC	7% 7% %	9-25 5-13 4-6	36.0% 38.5% 66.7%
NO. 5 32	s A&M - 60  Name  Emanuel Miller Josh Nebo Savion Flagg Quenton Jacks Wendell Mitche	F G son G	Min 21:41 32:57 33:43 37:25	FG M-A 0-4 4-8 5-9	I-13 (8-7 3P M-A 0-0 0-0 5-6	FT M-A 0-0 6-10 2-2	Re on 1 1 2 0	2 3 2 4 3	nds тот 3 4 4 4 3	Foi pr 3 4 2 2	1 7 2 1 3	TP 0 14 17 8 18	1 2 5 2 2	TO 1 4 3 3	ST 1 0 0 2 0	Blo BS 0 1 0 0	cks BA 2 1 0 1	+/- -6 -3 -6 -9 -6	1 <sup>st</sup> FC 3P FT 2 <sup>nd</sup> FC	7% 7% % 3%	9-25 5-13 4-6 11-23	36.0% 38.5% 66.7% 47.8%
NO. 5 32 1 3	s A&M - 60  Name  Emanuel Miller Josh Nebo Savion Flagg Quenton Jacks Wendell Mitch Jay Jay Chanc	F G son G	Min 21:41 32:57 33:43 37:25 27:49 26:11	0-4 4-8 5-9 4-8 6-11 1-5	1-13 (8-7 3P M-A 0-0 0-0 5-6 0-3 4-7 1-4	FT M-A 0-0 6-10 2-2 0-0 2-2 0-0	Re on 1 1 2 0 0	2 3 2 4 3	nds тот 3 4 4 4 4 3 1	For 3 4 2 2 3 2	1 7 2 1 3 4	TP 0 14 17 8 18 3	AS 1 2 5 2 2	1 4 3 3 1	ST 1 0 0 2 0 0	Blo 85 0 1 0 0 1 0 0	2 1 0 1 0	*/* -6-3 -6-9 -6-3	1 <sup>st</sup> FC 3P FT 2 <sup>nd</sup> FC 3F	9% T% % 9% F%	9-25 5-13 4-6 11-23 5-9	36.0% 38.5% 66.7% 47.8% 55.6%
5 32 1 3 11 0	s A&M - 60  Name  Emanuel Miller Josh Nebo Savion Flagg Quenton Jacks Wendell Mitchs Jay Jay Chang Jonathan Aku	F G son G	Min 21:41 32:57 33:43 37:25 27:49 26:11 07:03	FG M-A 0-4 4-8 5-9 4-8 6-11 1-5 0-0	1-13 (8-7 3P M-A 0-0 0-0 5-6 0-3 4-7 1-4 0-0	FT M-A 0-0 6-10 2-2 0-0 2-2 0-0 0-0	Re on 1 1 2 0 0 0 0 0	2 3 2 4 3 1	nds тот 3 4 4 4 4 3 1	Foi 97 3 4 2 2 3 2	1 7 2 1 3 4 0	TP 0 14 17 8 18 3 0	AS 1 2 5 2 0 0	TO 1 4 3 3 1 0	ST 1 0 0 2 0 0 0	Blo 88 0 1 0 0 1 0 0 0 1	cks BA 2 1 0 1 0 1	** 6369636	1 <sup>st</sup> FC 3F FT 2 <sup>nd</sup> FC 3F FT GM FC 3F	9% T% % 3% T% T%	9-25 5-13 4-6 11-23 5-9 6-8 20-48 10-22	36.0% 38.5% 66.7% 47.8% 55.6% 75% 41.7% 45.5%
NO. 5 32 1 3 11 0 15 20	s A&M - 60  Name  Emanuel Miles Josh Nebo Savion Flagg Quenton Jacks Wendell Mitchs Jay Jay Chanc Jonathan Aku Andre Gordon	F G son G ell G dier	Min 21:41 32:57 33:43 37:25 27:49 26:11 07:03 13:04	FG M-A 0-4 4-8 5-9 4-8 6-11 1-5 0-0 0-3	1-13 (8-7 3P M-A 0-0 0-0 5-6 0-3 4-7 1-4 0-0 0-2	FT M-A 0-0 6-10 2-2 0-0 2-2 0-0 0-0 0-0	Re on 1 1 2 0 0 0 0 0 0	2 3 2 4 3 1 0	nds TOT 3 4 4 4 3 1 0 1	For pr 3 4 2 2 3 2 0 0	1 7 2 1 3 4 0 0	0 14 17 8 18 3 0	1 2 5 2 0 0 1	TO 1 4 3 3 1 0 1	ST 1 0 0 2 0 0 0 0 0	Blo BS 0 1 0 0 1 0 0	2 1 0 1 0 1 0	** 63696368	1 <sup>st</sup> FC 3F FT 2 <sup>nd</sup> FC 3F FT GM FC	9% T% % 3% T% T%	9-25 5-13 4-6 11-23 5-9 6-8 20-48	36.0% 38.5% 66.7% 47.8% 55.6% 75% 41.7%
NO. 5 32 1 3 11 0 15 20 35	s A&M - 60  Name Emanuel Miller Josh Nebo Savion Flagg Quenton Jacks Wendell Mitch Jay Jay Chanc Jonathan Aku Andre Gordon Yavuz Gultekir	F G son G ell G dier	Min 21:41 32:57 33:43 37:25 27:49 26:11 07:03	FG M-A 0-4 4-8 5-9 4-8 6-11 1-5 0-0	1-13 (8-7 3P M-A 0-0 0-0 5-6 0-3 4-7 1-4 0-0	FT M-A 0-0 6-10 2-2 0-0 2-2 0-0 0-0	Re on 1 1 2 0 0 0 0 0 0 0	2 3 2 4 3 1 0	nds TOT 3 4 4 4 3 1 0 1	Foi 97 3 4 2 2 3 2	1 7 2 1 3 4 0	TP 0 14 17 8 18 3 0 0	AS 1 2 5 2 0 0	TO 1 4 3 3 1 0 1 0	ST 1 0 0 2 0 0 0	Blo 88 0 1 0 0 1 0 0 0 1	cks BA 2 1 0 1 0 1	** 6369636	1 <sup>st</sup> FC 3P FT 2 <sup>nd</sup> FC 3F FT GM FC 3F	9% T% % 9% T% 9% 9%	9-25 5-13 4-6 11-23 5-9 6-8 20-48 10-22 10-14	36.0% 38.5% 66.7% 47.8% 55.6% 75% 41.7% 45.5%
5 32 1 3 11 0 15 20 35	s A&M - 60  Name Emanuel Miler Josh Nebo Savion Flagg Quenton Jacks Wendell Mitch Jay Jay Chanc Jonathan Aku Andre Gordon Yavuz Gultekir m	F G son G ell G dier	Min 21:41 32:57 33:43 37:25 27:49 26:11 07:03 13:04	FG M-A 0-4 4-8 5-9 4-8 6-11 1-5 0-0 0-3 0-0	1-13 (8-7 3P M-A 0-0 0-0 5-6 0-3 4-7 1-4 0-0 0-2 0-0	FT M-A 0-0 6-10 2-2 0-0 2-2 0-0 0-0 0-0 0-0	Re on 1 1 2 0 0 0 0 0 0	2 3 2 4 3 1 0 1	nds тот 3 4 4 4 4 3 1 0 1 0 3	For pr 3 4 2 2 3 2 0 0 0 0	1 7 2 1 3 4 0 0 0	TP 0 14 17 8 18 3 0 0 0	AS 1 2 5 2 2 0 0 1 0	TO 1 4 3 3 1 0 1 0 0 0	ST 1 0 0 2 0 0 0 0 0 0	Blo 85 0 1 0 0 0 0 0 0 0	2 1 0 1 0 1 0 0	+/- -6 -3 -6 -9 -6 -3 -6 -8 2	1 <sup>st</sup> FC 3P FT 2 <sup>nd</sup> FC 3F FT GM FC 3F	9% T% % 9% T% 9% 9%	9-25 5-13 4-6 11-23 5-9 6-8 20-48 10-22 10-14	36.0% 38.5% 66.7% 47.8% 55.6% 75% 41.7% 45.5% 71.4%
NO. 5 32 1 3 11 0 15 20	s A&M - 60  Name Emanuel Miler Josh Nebo Savion Flagg Quenton Jacks Wendell Mitch Jay Jay Chanc Jonathan Aku Andre Gordon Yavuz Gultekir m	F G son G ell G dier	Min 21:41 32:57 33:43 37:25 27:49 26:11 07:03 13:04	FG M-A 0-4 4-8 5-9 4-8 6-11 1-5 0-0 0-3	1-13 (8-7 3P M-A 0-0 0-0 5-6 0-3 4-7 1-4 0-0 0-2	FT M-A 0-0 6-10 2-2 0-0 2-2 0-0 0-0 0-0 0-0	Re on 1 1 2 0 0 0 0 0 0 0	2 3 2 4 3 1 0	nds TOT 3 4 4 4 3 1 0 1	For pr 3 4 2 2 3 2 0 0 0 0	1 7 2 1 3 4 0 0	TP 0 14 17 8 18 3 0 0	AS 1 2 5 2 2 0 0 1 1 0	TO  1 4 3 3 1 0 1 0 0 1 1 3	ST 1 0 0 2 0 0 0 0 0 0 0 0	Blo 88 0 1 0 0 0 0 0 0 0 0 0 0	2 1 0 1 0 0 1 0 0 0	+/- -6 -3 -6 -9 -6 -3 -6 -8 2	1 <sup>st</sup> FC 3P FT 2 <sup>nd</sup> FC 3F FT GM FC 3F	9% T% % 9% T% 9% 9%	9-25 5-13 4-6 11-23 5-9 6-8 20-48 10-22 10-14	36.0% 38.5% 66.7% 47.8% 55.6% 75% 41.7% 45.5% 71.4%
NO. 5 32 1 3 11 0 15 20 35	s A&M - 60  Name Emanuel Miler Josh Nebo Savion Flagg Quenton Jacks Wendell Mitch Jay Jay Chanc Jonathan Aku Andre Gordon Yavuz Gultekir m	F G son G ell G dier	Min 21:41 32:57 33:43 37:25 27:49 26:11 07:03 13:04	FG M-A 0-4 4-8 5-9 4-8 6-11 1-5 0-0 0-3 0-0	1-13 (8-7 3P M-A 0-0 0-0 5-6 0-3 4-7 1-4 0-0 0-2 0-0	FT M-A 0-0 6-10 2-2 0-0 2-2 0-0 0-0 0-0 0-0	Re on 1 1 2 0 0 0 0 0 0	2 3 2 4 3 1 0 1	nds тот 3 4 4 4 4 3 1 0 1 0 3	For pr 3 4 2 2 3 2 0 0 0 0	1 7 2 1 3 4 0 0 0	TP 0 14 17 8 18 3 0 0 0	AS 1 2 5 2 2 0 0 1 1 0	TO  1 4 3 3 1 0 1 0 0 1 1 3	ST 1 0 0 2 0 0 0 0 0 0 0 0	Blo 88 0 1 0 0 0 0 0 0 0 0 0 0	2 1 0 1 0 1 0 0	+/- -6 -3 -6 -9 -6 -3 -6 -8 2	1 <sup>st</sup> FC 3P FT 2 <sup>nd</sup> FC 3F FT GM FC 3F	9% T% % 9% T% 9% 9%	9-25 5-13 4-6 11-23 5-9 6-8 20-48 10-22 10-14	36.0% 38.5% 66.7% 47.8% 55.6% 75% 41.7% 45.5% 71.4%
5 32 1 3 11 0 15 20 35	s A&M - 60  Name Emanuel Miler Josh Nebo Savion Flagg Quenton Jacks Wendell Mitch Jay Jay Chans Jonathan Aku Andre Gordon Yavuz Gultekin m	F G G G G G G G G G G G G G G G G G G G	Min 21:41 32:57 33:43 37:25 27:49 26:11 07:03 13:04 00:07	FG M-A 0-4 4-8 5-9 4-8 6-11 1-5 0-0 0-3 0-0	1-13 (8-7 3P M-A 0-0 0-0 5-6 0-3 4-7 1-4 0-0 0-2 0-0	FT M-A 0-0 6-10 2-2 0-0 2-2 0-0 0-0 0-0 0-0	Re on 1 1 2 0 0 0 0 0 0	2 3 2 4 3 1 0 1	nds TOT 3 4 4 4 4 3 1 0 1 0 3 23	For pr 3 4 2 2 3 2 0 0 0 0	1 7 2 1 3 4 0 0 0 18	TP 0 14 17 8 18 3 0 0 0 60	1 2 5 2 2 0 0 1 0 To	1 4 3 3 1 0 0 0 0 0 13 chni	ST 1 0 0 0 0 0 0 0 0 0 0 0 0 0 0 0 0 0 0	Blo 88 0 1 0 0 0 0 0 0 0 0 0 0 0 0 0 0 0 0	2 1 0 1 0 0 0 0 5 5 5::NO	+/- -6 -3 -6 -9 -6 -3 -6 -8 2	1 <sup>st</sup> FC 3P FT 2 <sup>nd</sup> FC 3F FT GM FC 3F	9% T% % 9% T% 9% 9%	9-25 5-13 4-6 11-23 5-9 6-8 20-48 10-22 10-14	36.0% 38.5% 66.7% 47.8% 55.6% 75% 41.7% 45.5% 71.4%
NO. 5 32 1 3 11 0 15 20 35 Tea	s A&M - 60  Name Emanuel Miles Josh Nebo Savion Flagg Quenton Jacks Wendell Mitch Jay Jay Cham Jonathan Aku Andre Gordon Yavuz Gultekim als	F G G sson G ell G diler	Min 21:41 32:57 33:43 37:25 27:49 26:11 07:03 13:04 00:07	0-4 4-8 5-9 4-8 6-11 1-5 0-0 0-3 0-0 20-48	1-13 (8-7 3P M-A 0-0 0-0 5-6 0-3 4-7 1-4 0-0 0-2 0-0	FT MA 0-0 6-10 2-2 0-0 2-2 0-0 0-0 0-0 10-14	Re on 1 1 2 0 0 0 0 0 0	DR 2 3 2 4 3 1 0 1 0 1 17	nds тот 3 4 4 4 4 3 1 0 1 0 3 23	For pr 3 4 2 2 3 2 0 0 0 0	1 7 2 1 3 4 0 0 0 18	TP 0 14 17 8 18 3 0 0 0 60	AS 1 2 5 2 2 0 0 1 1 0 Televisid by	1 4 3 3 1 0 0 0 0 0 13 chni	ST 1 0 0 0 0 0 0 0 0 0 0 0 0 0 0 0 0 0 0	Blo BS 0 1 0 0 0 0 0 0 0 0 0 0 0 0 0 0 0 0 0	2 1 0 1 0 0 0 0 5 5 5::NO	+/- -6 -3 -6 -9 -6 -3 -6 -8 2	1 <sup>st</sup> FC 3P FT 2 <sup>nd</sup> FC 3F FT GM FC 3F	9% T% % 9% T% 9% 9%	9-25 5-13 4-6 11-23 5-9 6-8 20-48 10-22 10-14	36.0% 38.5% 66.7% 47.8% 55.6% 75% 41.7% 45.5% 71.4%
NO. 5 32 1 3 11 0 15 20 35 Tea	s A&M - 60  Name Emanuel Miler Josh Nebo Savion Flagg Quenton Jacks Wendell Mitch Jay Jay Chans Jonathan Aku Andre Gordon Yavuz Gultekin m	F G G G G G G G G G G G G G G G G G G G	Min 21:41 32:57 33:43 37:25 27:49 26:11 07:03 13:04 00:07	0-4 4-8 5-9 4-8 6-11 1-5 0-0 0-3 0-0 20-48	1-13 (8-7 3P MA 0-0 0-0 5-6 0-3 4-7 1-4 0-0 0-2 0-0	FT MA 0-0 6-10 2-2 0-0 2-2 0-0 0-0 0-0 10-14	Re on 1 1 2 0 0 0 0 0 0	DR 2 3 2 4 3 1 0 1 1 7	nds тот 3 4 4 4 3 1 0 1 0 3 23	3 4 2 2 3 2 0 0 0	1 7 2 1 3 4 0 0 0 18	TP 0 14 17 8 18 3 0 0 0 60	AS 1 2 5 2 2 0 0 1 1 0 Telescore by a contract of the contract	TO  1 4 3 3 1 0 1 0 0 13 chnii	ST 1 0 0 2 0 0 0 0 0 0 0 0 0 0 0 0 0 0 0 0	Blo 85 0 1 0 0 0 0 0 0 0 0 0 0 0 0 0 0 0 0 0	2 1 0 1 0 0 0 0 5 s::NO	+/- -6 -3 -6 -9 -6 -3 -6 -8 2	1 <sup>st</sup> FC 3P FT 2 <sup>nd</sup> FC 3F FT GM FC 3F	9% T% % 9% T% 9% 9%	9-25 5-13 4-6 11-23 5-9 6-8 20-48 10-22 10-14	36.0% 38.5% 66.7% 47.8% 55.6% 75% 41.7% 45.5% 71.4%
NO. 5 32 1 3 11 0 15 20 35 Feat Fot: Bigg	s A&M - 60  Name Emanuel Milles Emanuel Milles Josh Nebo Savion Flagg Quenton Jaskow Wendel Mitch Jonathan Aku Andre Gordon Jay Jay Chan Jonathan Aku Andre Gordon  gest lead t Scoring Run d Changes	F G G G G G G G G G G G G G G G G G G G	Min 21:41 32:57 33:43 37:25 27:49 26:11 07:03 13:04 00:07 TA 8(2 <sup>nd</sup>	0-4 4-8 5-9 4-8 6-11 1-5 0-0 0-3 0-0 20-48	5-13 (8-7 3P M-A 0-0 0-0 5-6 0-3 4-7 1-4 0-0 0-2 0-0 10-22 Points Turno Paint Secon	FT M-A 0-0 6-10 2-2 0-0 0-0 0-0 0-0 10-14 s from	Re on 1 1 2 0 0 0 0 0 0 2 6	2 3 2 4 3 1 0 1 1 7	3 4 4 4 3 1 1 0 1 1 0 3 23	For pr 3 4 2 2 3 2 0 0 0 0 16 18 4 4	1 7 2 1 3 4 0 0 0 18	TP 0 14 17 8 18 3 0 0 0 60	AS 1 2 5 2 2 0 0 1 1 0 Telescore by a contract of the contract	1 4 3 3 1 0 0 1 1 0 0 0 13 chni	ST 1 0 0 2 0 0 0 0 0 0 0 0 0 0 0 0 0 0 0 0	Blo 85 0 1 0 0 0 0 0 0 0 0 0 0 0 0 0 0 0 0 0	cks BA 2 1 0 1 0 0 0 0 0 0 0 0 0 0 0 0 0	+/- -6 -3 -6 -9 -6 -3 -6 -8 2	1 <sup>st</sup> FC 3P FT 2 <sup>nd</sup> FC 3F FT GM FC 3F	9% T% % 9% T% 9% 9%	9-25 5-13 4-6 11-23 5-9 6-8 20-48 10-22 10-14	36.0% 38.5% 66.7% 47.8% 55.6% 75% 41.7% 45.5% 71.4%
8 32 1 3 11 0 15 20 35 Tesa Foto Bigg	s A&M - 60  Name Emanuel Milles Emanuel Milles Josh Nebo Savion Flagg Quenton Jacks Verdell Mkth. Jay Jay Chant. Jay Jay Chant. Jay Jay Chant. Andre Gordon Yavuz Guttekin sis gest lead t Scoring Run	F G G G G G G G G G G G G G G G G G G G	Min 21:41 32:57 33:43 37:25 27:49 26:11 07:03 13:04 00:07 TA 8(2 <sup>nd</sup>	FG MA 0-4 4-8 5-9 4-8 6-11 1-5 0-0 0-3 0-0 20-48	5-13 (8-7 3P M-A 0-0 0-0 5-6 0-3 4-7 1-4 0-0 0-2 0-0 10-22 Points Turno Paint Secon	FT MA 0-0 6-10 2-2 0-0 0-0 0-0 0-0 10-14 Breaks	Re on 1 1 2 0 0 0 0 0 0 2 6	2 3 2 4 3 1 0 1 0 1 17	nds	3 4 2 2 3 2 0 0 0 16	1 7 2 1 3 4 0 0 0 18	TP 0 14 17 8 18 3 0 0 0 60	AS 1 2 5 2 2 0 0 1 0 Te od by	TO  1 4 3 3 1 0 1 0 0 13 chnii	ST 1 0 0 2 0 0 0 0 0 0 0 0 0 0 0 0 0 0 0 0	Blo 88 0 1 0 0 0 0 0 0 0 0 0 0 0 0 0 0 0 0	2 1 0 1 0 0 0 0 5 s::NO	+/- -6 -3 -6 -9 -6 -3 -6 -8 2	1 <sup>st</sup> FC 3P FT 2 <sup>nd</sup> FC 3F FT GM FC 3F	9% T% % 9% T% 9% 9%	9-25 5-13 4-6 11-23 5-9 6-8 20-48 10-22 10-14	36.0% 38.5% 66.7% 47.8% 55.6% 75% 41.7% 45.5% 71.4%

	ида							2019	zu Me	na Be	axes	SINI!					Offic	ials: C	lon D	uly, K.B. Bu	ndett Jr., P	terick Eva
ubu	rn - 66		Re	cord: 2															_			
				FG	3P	FT		bou		Fo		TP	ΔS	то	ST	Blo		+/-	Ш		ng By P	
	Name		Min	M-A	M-A	M-A	OR		TOT		FD				ï	BS	BA		12	r FG%	13-29	44.8%
3	Danjel Purifoy	F	28:06	3-6	3-6	0-0	0	3	3	3	3	9	1	0	1	1	0	-10	ш	3PT%	7-18	38.9%
	Isaac Okoro	F		1-6	1-4	6-9	1	3	4	4	5	9	3	3	0	0	1	1	ш	FT%	4-6	66.7%
	Austin Wiley	С		5-9	0-0	0-0	4	8	12	4	2	10	0	2	1	2	0	-8	2	rd FG%	9-32	28.1%
	J'Von McCormick	G		5-14	2-7	1-5	0	2	2	3	4	13	1	2	0	0	0	-3	Ш	3PT%	2-16	12.5%
	Samir Doughty	G		2-10	1-6	3-4	1	4	5	3	3	8	5	1	0	0	1	-5	ш	FT%	9-16	56.3%
	Anfernee McLemore		18:47	2-6	0-4	2-3	1	3	4	3	5	6	0	1	1	0	0	1	G	M FG%	22-61	36.1%
	Jaylin Williams		11:54	1-4	1-3	0-0	1	0	1	0	0	3	2	1	0	0	0	3	Ш	3PT%	9-34	26.5%
	Devan Cambridge		13:09	1-3	0-2	0-0	1	1	2	1	0	2	0	0	0	0	0	2	ΙL	FT%	13-22	59.1%
22	Allen Flanigan		05:33	1-1	0-0	1-1	0	1	1	2	1	3	0	0	0	0	0	-8		Dead	Ball Rebo	ounds: 4,
1	Jamal Johnson		03:34	1-2	1-2	0-0	0	0	0	0	0	3	0	0	0	0	0	8				
Tear	n						3	1	4			0		0								
Tota	-		90				12	26	38	23	23	66	12 Te	10 echn	3 ical	3 Fou	2 ls::N	-7 ONE				
Tota	ucky - 73		Re	22-61 cord: 2-				26 bou			23 uls	_	Te	echn	ical	Fou		ONE	 	Shooti	na By Pr	eriod
Tota	-		Re	cord: 2	4-5 (14-	2)		bou			_	TP	Te			Fou	ls::N		ļ   [,		ng By Pi	arlod 48.3%
Tota centu	icky - 73	F	Min	cord: 2	4-5 (14- 3P	2) FT	Re	bou	nds	Fo	uls	_	Te	echn	ical	Fou	ls::N	ONE	ı			
Tota centu NO.	ncky - 73 Name	F	Min	FG M-A	4-5 (14- 3P M-A	2) FT M-A	Re	bou	nds тот	Fo	uls FD	TP	AS	TO	ical ST	Four Blo	ls::N	e/e	ı	f FG%	14-29	48.3%
NO. 4 23	Name Nick Richards		Min 18:32 30:58	FG M-A 5-5	4-5 (14- 3P M-A	2) FT M-A	Re on	bou pn 2	nds TOT	Fo	uls FD	TP	AS 0	TO 2	ST 0	Blo BS	ls::N	e/-	1*	FG% 3PT%	14-29	48.3% 25.0%
NO. 4 23 0	Name Nick Richards EJ Montgomery	F	Min 18:32 30:58 34:04	FG M-A 5-5 1-2	4-5 (14- 3P M-A 0-0 0-0	2) FT M-A 4-6 3-4	Re on 1	bn 2 5	nds TOT 3 6	Fo pr 4 2	uls FD 5	TP 14 5	AS 0 0	TO 2 0	ST 0 0	Bic BS 2 0	ocks BA 0	+/- 5 7	1*	FG% 3PT% FT%	14-29 1-4 11-12	48.3% 25.0% 91.7%
NO. 4 23 0	Name Nick Richards EJ Montgomery Ashton Hagans	F	Min 18:32 30:58 34:04 36:57	FG M-A 5-5 1-2 2-13	4-5 (14- 3P M-A 0-0 0-0 0-3	2) FT M-A 4-6 3-4 0-0	Re on 1 1	pn 2 5 3	nds тот 3 6 3	F0 97 4 2 3	uls FD 5 2	TP 14 5 4	AS 0 0 5	TO 2 0 1	ST 0 0 3	Bic es 2 0	scks BA 0 0	+/- 5 7 3	1*	FG% 3PT% FT% od FG%	14-29 1-4 11-12 8-23	48.3% 25.0% 91.7% 34.8%
NO. 4 23 0 3	Name Nick Richards EJ Montgomery Ashton Hagans Tyrese Maxey	G	Min 18:32 30:58 34:04 36:57	FG M-A 5-5 1-2 2-13 5-13	4-5 (14- 3P M-A 0-0 0-0 0-3 0-3	2) FT M-A 4-6 3-4 0-0 7-8	1 1 0 2	pr 2 5 3	nds тот 3 6 3 7	Fo 97 4 2 3 3	uls FD 5 2 0 5	TP 14 5 4 17	AS 0 0 5 4	TO 2 0 1 1 1	ST 0 0 3 2	Bic BS 2 0 0	BA 0 0 1 2	+/- 5 7 3 7	112	FG% 3PT% FT% d FG% 3PT%	14-29 1-4 11-12 8-23 1-9	48.3% 25.0% 91.7% 34.8% 11.1%
NO. 4 23 0 3 5	Name Nick Richards EJ Montgomery Ashton Hagans Tyrese Maxey Immanuel Quickley	G	Min 18:32 30:58 34:04 36:57 39:13	5-5 1-2 2-13 5-13 3-10	4-5 (14- 3P M-A 0-0 0-0 0-3 0-3 1-5	2) FT M-A 4-6 3-4 0-0 7-8 11-11	1 1 1 0 2	2 5 3 5	nds 101 3 6 3 7	F0 9# 4 2 3 4	5 2 0 5 8	TP 14 5 4 17 18	AS 0 0 5 4 2	TO 2 0 1 1 1 1	ST 0 0 3 2 1	Bic BS 2 0 0 0	0 0 1 2	+/- 5 7 3 7	112	FG% 3PT% FT% od FG% 3PT% FT%	14-29 1-4 11-12 8-23 1-9 16-21	48.3% 25.0% 91.7% 34.8% 11.1% 76.2%
NO. 4 23 0 3 5 1 12	Name Nick Richards EJ Montgomery Ashton Hagans Tyrese Maxey Inmanuel Quickley Nate Sestina	G	Min 18:32 30:58 34:04 36:57 39:13 19:25	FG MA 5-5 1-2 2-13 5-13 3-10 4-6	4-5 (14- 3P M-A 0-0 0-0 0-3 0-3 1-5 1-2	2) FT M-A 4-6 3-4 0-0 7-8 11-11 2-4	1 1 0 2 0 2	2 5 3 5 12	nds тот 3 6 3 7 12 2	F0 97 4 2 3 4 3	5 2 0 5 8 3	TP 14 5 4 17 18	AS 0 0 5 4 2 0	TO 2 0 1 1 1 1	ST 0 0 3 2 1	Bic 85 2 0 0 0 0 0 0	0 0 1 2 0	+/- 5 7 3 7	112	FG% 3PT% FT% id FG% 3PT% FT% M FG%	14-29 1-4 11-12 8-23 1-9 16-21 22-52	48.3% 25.0% 91.7% 34.8% 11.1% 76.2% 42.3%
NO. 4 23 0 3 5 1 12	Name Nick Richards EJ Montgomery Ashton Hagans Tyrese Maxey Immanuel Quickley Nate Sestina Keion Brooks Jr. Johnny Juzang	G	Min 18:32 30:58 34:04 36:57 39:13 19:25 12:39	FG M-A 5-5 1-2 2-13 5-13 3-10 4-6 2-3	4-5 (14- 3P M-A 0-0 0-0 0-3 0-3 1-5 1-2 0-0	2) FT M-A 4-6 3-4 0-0 7-8 11-11 2-4 0-0	Re on 1 1 0 2 0 2 1	2 5 3 5 12 0	nds 101 3 6 3 7 12 2	Fc py 4 2 3 3 4 3 2	uls 5 2 0 5 8 3 0	TP 14 5 4 17 18 11 4	AS 0 0 5 4 2 0 0	TO 2 0 1 1 1 0 1	ST 0 0 3 2 1 0	Bic 85 2 0 0 0 0 0	0 0 1 2 0 0	+/- 5 7 3 7 11 1	112	FG% 3PT% FT% od FG% 3PT% FT% M FG% 3PT% FT%	14-29 1-4 11-12 8-23 1-9 16-21 22-52 2-13	48.3% 25.0% 91.7% 34.8% 11.1% 76.2% 42.3% 15.4% 81.8%
NO. 4 23 0 3 5 1 12 10	Name Nick Richards EJ Montgomery Ashton Hagans Tyrese Maxey Immanuel Quickley Nate Sestina Keion Brooks Jr. Johnny Juzang	G	Min 18:32 30:58 34:04 36:57 39:13 19:25 12:39	FG MA 5-5 1-2 2-13 5-13 3-10 4-6 2-3 0-0	4-5 (14- 3P M-A 0-0 0-0 0-3 0-3 1-5 1-2 0-0 0-0	2) FT M-A 4-6 3-4 0-0 7-8 11-11 2-4 0-0	Re on 1 1 0 2 0 2 1 0	5 3 5 12 0 2	3 6 3 7 12 2 3 0	Fc py 4 2 3 3 4 3 2	uls 5 2 0 5 8 3 0	TP 14 5 4 17 18 11 4 0	AS 0 0 5 4 2 0 0	TO 2 0 1 1 0 1 1 1	ST 0 0 3 2 1 0	Bic 85 2 0 0 0 0 0	0 0 1 2 0 0	+/- 5 7 3 7 11 1	112	FG% 3PT% FT% od FG% 3PT% FT% M FG% 3PT% FT%	14-29 1-4 11-12 8-23 1-9 16-21 22-52 2-13 27-33	48.3% 25.0% 91.7% 34.8% 11.1% 76.2% 42.3% 15.4% 81.8%
NO. 4 23 0 3 5 1 12 10 Tear	Name Nick Richards EJ Montgomery Ashton Hagans Tyrese Maxey Immanuel Quickley Nate Sestina Keion Brooks Jr. Johnny Juzang	G	Min 18:32 30:58 34:04 36:57 39:13 19:25 12:39	FG MA 5-5 1-2 2-13 5-13 3-10 4-6 2-3 0-0	4-5 (14- 3P M-A 0-0 0-0 0-3 0-3 1-5 1-2 0-0 0-0	2) FT M-A 4-6 3-4 0-0 7-8 11-11 2-4 0-0 0-0	Re on 1 1 0 2 0 2 1 0 0	2 5 3 5 12 0 2	nds тот 3 6 3 7 12 2 3 0 2	Fc py 4 2 3 3 4 3 2 2	uls 5 2 0 5 8 3 0 0	TP 14 5 4 17 18 11 4 0	AS 0 0 0 5 4 2 0 0 0 0 11	TO 2 0 1 1 1 0 1 1 1 0 7	ST 0 0 3 2 1 0 1 0 7	Bic 85 2 0 0 0 0 0 0 0 0 0	0 0 0 0 0 0 3	+/- 5 7 3 7 11 1 3 -2	1 <sup>3</sup>	FG% 3PT% FT% od FG% 3PT% FT% M FG% 3PT% FT%	14-29 1-4 11-12 8-23 1-9 16-21 22-52 2-13 27-33	48.3% 25.0% 91.7% 34.8% 11.1% 76.2% 42.3% 15.4% 81.8%
NO. 4 23 0 3 5 1 12 10 Tear	Name Nick Richards EJ Montgomery Ashton Hagans Tyrese Maxey Immanuel Quickley Nate Sestina Keion Brooks Jr. Johnny Juzang	F G G	Min 18:32 30:58 34:04 36:57 39:13 19:25 12:39 08:12	FG MA 5-5 1-2 2-13 5-13 3-10 4-6 2-3 0-0	4-5 (14- 3P M-A 0-0 0-0 0-3 0-3 1-5 1-2 0-0 0-0	2) FT M-A 4-6 3-4 0-0 7-8 11-11 2-4 0-0 0-0 27-33	Re on 1 1 0 2 0 2 1 0 0 7	2 5 3 5 12 0 2	3 6 3 7 12 2 3 0 2	Fo pr 4 2 3 3 4 3 2 2 2 23	uls FD 5 2 0 5 8 3 0 0	TP 14 5 4 17 18 11 4 0 73	AS 0 0 5 4 2 0 0 0 0 11 Te	TO 2 0 1 1 1 0 1 1 1 0 7	ST 0 0 3 2 1 0 1 0 7	Bic 85 2 0 0 0 0 0 0 0 0 0 0 0 0 0 0 0 0 0 0	0 0 0 0 0 0 0 0 0 0 0 0 0 0 0 0 0 0 0	+/- 5 7 3 7 11 1 3 -2	1 <sup>3</sup>	FG% 3PT% FT% od FG% 3PT% FT% M FG% 3PT% FT%	14-29 1-4 11-12 8-23 1-9 16-21 22-52 2-13 27-33	48.3% 25.0% 91.7% 34.8% 11.1% 76.2% 42.3% 15.4% 81.8%

NC	ZAA									tupp Ar 1-20 Me	ena,	Lexin	gton, h								Atter	dance: 20,41
`																Offi	data: I	Doug 5	imon	s, Terry Ogle	by, Vladmi	r Voyard-Tade
enne	essee - 81		_	Re	FG	-13 (9 3P	8) FT	-		ınds	е.	nls					DI.	-t		Chri	tina By	Destad
NO	Name			Min	M-A	M-A	M-A			TOT		FD	ΤP	AS	то	ST	BIG	CKS BA	+/-	at FG%	13-23	
10	John Fulkerso	nn.	F	39-26	10-15	0-0	7-7	2	4	6	2	9	27	2	2	0	0	0	10	3PT		40.0%
5	Josiah-Jordan		G	30.23	5-9	2-4	4-5	2	5	7	3	3	16	5	1	2	1	0	19	FT%	1.2	50%
23	Jordan Bowde		G	37:59	3-8	1-4	4-6	1	3	4	3	3	11	5	0	0	0	1	6	and EGG	15.30	
25	Santiago Veso				1-7	0.3	2-2	0	4	4	3	2	4	2	3	1	0	2	3	2 PG%		50.0%
	Yves Pons	DOVI	G	38:30	6-9	3-3	0-0	3	2	5	4	0	15	0	4	0	1	0	14	FT%	16-19	
0	Dayonte Gain	ee.	~	04:29	0-0	0-0	0-0	0	1	1	0	1	0	0	1	1	0	0	-1	GM FG%	28.53	
	Uros Playsio	43		02:04	0-0	0-0	0-0	0	0	0	2	0	0	0	1	0	0	0	-8	3PT		44.4%
	Jalen Johnson			16:48	3-5	2-4	0-0	1	0	1	1	2	8	0	1	1	0	1	-3	FT%	17,21	
ear			_	10.40	00	2.4	0.	2	- 1	3	÷.	-	0	,	2	·	0	•	Ċ			bounds: 2. 1
ota				_	28-53	0.40	47.04		20	31		20	81	14		5	2	4	8	Dec	d Ball He	bounds: 2, 1
ota	115				28-53	8-18	17:21	11	20	31	18	20	81		15			e-N				
				_			_											J	OIVE			
entu	ucky - 73			Re	cord: 24			D	shou	ınde	Eo	ule					Blo		OIVE	Shor	Son Du	Darlad
					FG	3P	S) FT		bou	inds	Fo	uls	TP	AS	то	ST	Blo		4/-		ding By	
	. Name		E	Min	FG M-A	3P M-A	FT M-A	on	DR	тот	PF	FD		-			BS	cks BA	+/-	1 <sup>st</sup> FG%	16-25	55.2%
NO.	Name Nate Sestina		F	Min 15:23	FG	3P M-A 0-0	FT M-A 0-0	on 1	DR O	тот	pr 3		2	1	0	1	0	cks BA	+/-		16-25	55.2% 80.0%
1 4	Name Nate Sestina Nick Richards		F	Min 15:23 29:43	FG M-A 1-1 2-5	3P M-A 0-0 0-0	FT M-A 0-0 8-10	0R 1	0 8	1 9	3	0 10	2	1 0	0	1	0 2	cks BA	+/- -12 -6	1 <sup>81</sup> FG% 3PT <sup>6</sup> FT%	16-25 4-5 6-7	55.2% 80.0% 85.7%
1 4 0	Name Nate Sestina Nick Richards Ashton Hagar	ns	F	Min 15:23 29:43 25:36	FG M-A 1-1 2-5 4-10	3P M-A 0-0 0-0 0-2	FT M-A 0-0 8-10 3-4	1 1 1	0 8 0	1 9 1	3 3 3	0 10 2	2 12 11	1 0 4	0 3	1 0 1	0 2 0	cks BA 0 0	+/- -12 -6 -11	1 <sup>81</sup> FG% 3PT FT% 2nd FG%	16-29 4-5 6-7 9-27	55.2% 80.0% 85.7% 33.3%
1 4 0 3	Name Nate Sestina Nick Richards Ashton Hagar Tyrese Maxey	ns /	F G	Min 15:23 29:43 25:36 37:50	FG M-A 1-1 2-5 4-10 8-15	3P M-A 0-0 0-0 0-2 2-4	FT M-A 0-0 8-10 3-4 3-3	1 1 1 0	0 8 0	1 9 1 0	3 3 3 3	0 10 2	2 12 11 21	1 0 4 1	0 3 3 2	1 0 1 0	0 2 0 0	0 0 0 1	+/- -12 -6 -11 -4	1 <sup>81</sup> FG% 3PT% FT% 2nd FG% 3PT	16-25 4-5 6-7 9-27 6 2-8	55.2% 80.0% 85.7% 33.3% 25.0%
1 4 0 3 5	Name Nate Sestina Nick Richards Ashton Hagar Tyrese Maxey Immanuel Qui	ns / ickley	F	Min 15:23 29:43 25:36 37:50 38:34	FG M-A 1-1 2-5 4-10 8-15 5-16	3P M-A 0-0 0-0 0-2 2-4 2-5	FT M-A 0-0 8-10 3-4	1 1 1 0 0	0 8 0 0 3	1 9 1	3 3 3	0 10 2 4	2 12 11 21 15	1 0 4	0 3 3 2 4	1 0 1 0 3	0 2 0	0 0 1 0 1	+/- -12 -6 -11 -4 -16	1** FG% 3PT* FT% 2nd FG% 3PT* FT%	16-25 6-7 9-27 6-28 11-13	55.2% 80.0% 85.7% 33.3% 25.0% 84.6%
NO. 1 4 0 3 5	Name Nate Sestina Nick Richards Ashton Hagar Tyrese Maxey Immanuel Qui Johnny Juzan	ns / ickley	F G	Min 15:23 29:43 25:36 37:50 38:34 15:38	FG M-A 1-1 2-5 4-10 8-15 5-16 2-3	3P M-A 0-0 0-0 0-2 2-4 2-5 2-2	FT M-A 0-0 8-10 3-4 3-3 3-3 0-0	1 1 1 0 0	0 8 0 0 3 3	1 9 1 0 3 3 3	3 3 3 3 3 1	0 10 2 2 4	2 12 11 21 15 6	1 0 4 1 3 0	0 3 3 2 4 1	1 0 1 0 3	0 2 0 0 0 1	0 0 1 0 1 0	+/- -12 -6 -11 -4 -16 9	1 <sup>81</sup> FG% 3PT' FT% 2 <sup>nd</sup> FG% 3PT' FT% GM FG%	16-25 6-7 9-27 6-28 11-13 25-56	55.2% 80.0% 85.7% 33.3% 25.0% 84.6% 44.6%
1 4 0 3 5 10 23	Name Nate Sestina Nick Richards Ashton Hagar Tyrese Maxey Immanuel Qui Johnny Juzan EJ Montgome	ns / ickley rg	F G	Min 15:23 29:43 25:36 37:50 38:34 15:38 27:37	FG M-A 1-1 2-5 4-10 8-15 5-16 2-3 1-4	3P M-A 0-0 0-0 0-2 2-4 2-5 2-2 0-0	FT M-A 0-0 8-10 3-4 3-3 0-0 0-0	1 1 1 0 0	0 8 0 0 3	1 9 1 0 3	3 3 3 3 3 1 4	0 10 2 2 4 0	2 12 11 21 15 6	1 0 4 1 3	0 3 3 2 4 1	1 0 1 0 3 0	0 2 0 0 0	0 0 1 0 1	+/- -12 -6 -11 -4 -16	1** FG% 3PT* FT% 2nd FG% 3PT* FT%	16-25 6-7 9-27 6-28 11-13 25-56	55.2% 80.0% 85.7% 33.3% 25.0% 84.6% 44.6% 46.2%
1 4 0 3 5 10 23 12	Name Nate Sestina Nick Richards Ashton Hagar Tyrese Maxey Immanuel Qui Johnny Juzan EJ Montgome Keion Brooks	ns / ickley rg	F G	Min 15:23 29:43 25:36 37:50 38:34 15:38	FG M-A 1-1 2-5 4-10 8-15 5-16 2-3	3P M-A 0-0 0-0 0-2 2-4 2-5 2-2	FT M-A 0-0 8-10 3-4 3-3 3-3 0-0	1 1 1 0 0 0 4	0 8 0 0 3 3	1 9 1 0 3 3 6	3 3 3 3 3 1	0 10 2 2 4	2 12 11 21 15 6	1 0 4 1 3 0 0	0 3 3 2 4 1	1 0 1 0 3	0 2 0 0 0 1	0 0 1 0 1 0 0	+/12 -6 -11 -4 -16 9 -1	1 <sup>81</sup> FG% 3PT' FT% 2 <sup>84</sup> FG% 3PT' FT% 3PT' FT%	16-25 6-7 9-27 2-8 11-13 25-56 6-13 17-20	55.2% 80.0% 85.7% 33.3% 25.0% 84.6% 44.6% 46.2%
NO. 1 4 0 3 5 10 23 12 Fear	Name Nate Sestina Nick Richards Ashton Hagar Tyrese Maxey Immanuel Qui Johnny Juzan EJ Montgome Keion Brooks	ns / ickley rg	F G	Min 15:23 29:43 25:36 37:50 38:34 15:38 27:37	FG M-A 1-1 2-5 4-10 8-15 5-16 2-3 1-4 2-2	3P M-A 0-0 0-0 0-2 2-4 2-5 2-2 0-0 0-0	FT M-A 0-0 8-10 3-4 3-3 3-3 0-0 0-0 0-0	1 1 1 0 0 4 1	0 8 0 0 3 3 2	1 9 1 0 3 3 6 1	3 3 3 3 3 1 4 0	0 10 2 2 4 0 0	2 12 11 21 15 6 2 4	1 0 4 1 3 0 0	0 3 3 2 4 1 1	1 0 1 0 3 0	0 2 0 0 0 1	0 0 1 0 1 0 0	+/- -12 -6 -11 -4 -16 9 -1	1 <sup>81</sup> FG% 3PT' FT% 2 <sup>84</sup> FG% 3PT' FT% 3PT' FT%	16-25 6-7 9-27 2-8 11-13 25-56 6-13 17-20	55.2% 80.0% 85.7% 33.3% 25.0% 84.6% 46.2% 85.0%
NO. 1 4 0 3 5 10 23 12	Name Nate Sestina Nick Richards Ashton Hagar Tyrese Maxey Immanuel Qui Johnny Juzan EJ Montgome Keion Brooks	ns / ickley rg	F G	Min 15:23 29:43 25:36 37:50 38:34 15:38 27:37	FG M-A 1-1 2-5 4-10 8-15 5-16 2-3 1-4 2-2	3P M-A 0-0 0-0 0-2 2-4 2-5 2-2 0-0 0-0	FT M-A 0-0 8-10 3-4 3-3 0-0 0-0	1 1 1 0 0 0 4 1	0 8 0 0 3 3 2 0	1 9 1 0 3 3 6 1 2	3 3 3 3 3 1 4 0	0 10 2 2 4 0	2 12 11 21 15 6 2 4	1 0 4 1 3 0 0 0	0 3 3 2 4 1 1 0	1 0 1 0 3 0 1 0	0 2 0 0 0 1 0 1	0 0 0 1 0 1 0 0	+/12 -6 -11 -4 -16 9 -1 1	1 <sup>81</sup> FG% 3PT' FT% 2 <sup>84</sup> FG% 3PT' FT% 3PT' FT%	16-25 6-7 9-27 2-8 11-13 25-56 6-13 17-20	55.2% 80.0% 85.7% 33.3% 25.0% 84.6% 46.2% 85.0%
NO. 1 4 0 3 5 10 23 12	Name Nate Sestina Nick Richards Ashton Hagar Tyrese Maxey Immanuel Qui Johnny Juzan EJ Montgome Keion Brooks	ns / ickley ig rry Jr.	F G	Min 15:23 29:43 25:36 37:50 38:34 15:38 27:37 09:39	FG M-A 1-1 2-5 4-10 8-15 5-16 2-3 1-4 2-2 25-56	3P M-A 0-0 0-0 0-2 2-4 2-5 2-2 0-0 0-0 6-13	FT M-A 0-0 8-10 3-4 3-3 3-3 0-0 0-0 0-0	0R 1 1 1 0 0 0 4 1 2	0 8 0 0 3 3 2 0 0	1 9 1 0 3 3 6 1 2 26	3 3 3 3 3 1 4 0	0 10 2 2 4 0 0 0	2 12 11 21 15 6 2 4 0 73	1 0 4 1 3 0 0 0	0 3 3 2 4 1 1 0 0	1 0 1 0 3 0 1 0	0 2 0 0 0 1 1 0 1 4 Foul	0 0 1 0 0 0 0 0 0 0 0 0 0 0 0 0 0 0 0 0	+/12 -6 -11 -4 -16 9 -1 1	1 <sup>81</sup> FG% 3PT' FT% 2 <sup>84</sup> FG% 3PT' FT% 3PT' FT%	16-25 6-7 9-27 2-8 11-13 25-56 6-13 17-20	55.2% 80.0% 85.7% 33.3% 25.0% 84.6% 46.2% 85.0%
1 4 0 3 5 10 23 12 ear	Name Nate Sestina Nick Richards Ashton Hagar Tyrese Maxe, Immanuel Qui Johnny Juzan EJ Montgome Keion Brooks Immanuel Im	ns y ickley ig rry Jr.	F G G G	Min 15:23 29:43 25:36 37:50 38:34 15:38 27:37 09:39	FG M-A 1-1 2-5 4-10 8-15 5-16 2-3 1-4 2-2 25-56	3P M-A 0-0 0-0 0-2 2-4 2-5 2-2 0-0 0-0 6-13	FT M-A 0-0 8-10 3-4 3-3 0-0 0-0 0-0 17-20	0R 1 1 1 0 0 0 4 1 2	0 8 0 0 3 3 2 0 0	1 9 1 0 3 3 6 1 2 26	3 3 3 3 3 1 4 0	0 10 2 2 4 0 0 0	2 12 11 21 15 6 2 4 0 73	1 0 4 1 3 0 0 0	0 3 3 2 4 1 1 0 0	1 0 1 0 3 0 1 0	0 2 0 0 0 1 0 1 4	0 0 1 0 0 0 0 s::N	+/12 -6 -11 -4 -16 9 -1 1	1 <sup>81</sup> FG% 3PT' FT% 2 <sup>84</sup> FG% 3PT' FT% 3PT' FT%	16-25 6-7 9-27 2-8 11-13 25-56 6-13 17-20	55.2% 80.0% 85.7% 33.3% 25.0% 84.6% 46.2% 85.0%
NO. 1 4 0 3 5 10 23 12 Fear Fota	Name Nate Sestina Nick Richards Ashton Hagar Tyrese Maxey Immanuel Qu Johnny Juzan EJ Montgome Keion Brooks m als	ry Jr. TENN 9 (2 <sup>nd</sup> 0:22	F G G G	Min 15:23 29:43 25:36 37:50 38:34 15:38 27:37 09:39 UK 7 (2 <sup>nd</sup>	FG M-A 1-1 2-5 4-10 8-15 5-16 2-3 1-4 2-2 25-56 Y	3P M-A 0-0 0-0 0-2 2-4 2-5 2-2 0-0 0-0 6-13	FT M-A 0-0 8-10 3-4 3-3 3-3 0-0 0-0 17-20 17-20	0R 1 1 1 0 0 0 4 1 2	0 8 0 0 3 3 2 0 0 16	1 9 1 0 3 3 6 1 2 26 ENN 16	3 3 3 3 3 1 4 0	0 10 2 2 4 0 0 0	2 12 11 21 15 6 2 4 0 73	1 0 4 1 3 0 0 0 0 Te	0 3 3 2 4 1 1 0 0	1 0 1 0 3 0 1 0	0 2 0 0 0 1 0 1 4	0 0 1 0 0 0 0 0 0 0 0 0 0 0 0 0 0 0 0 0	+/12 -6 -11 -4 -16 9 -1 1	1 <sup>81</sup> FG% 3PT' FT% 2 <sup>84</sup> FG% 3PT' FT% 3PT' FT%	16-25 6-7 9-27 2-8 11-13 25-56 6-13 17-20	55.2% 80.0% 85.7% 33.3% 25.0% 84.6% 46.2% 85.0%
1 4 0 3 5 10 23 12 ear Total	Name Nate Sestina Nick Richards Ashton Hagar Tyrese Maxey Immanuel Qui Johnny Juzan EJ Montgome Keion Brooks m als gest lead t Scoring Run	ns y ickley ig rry Jr.	F G G G	Min 15:23 29:43 25:36 37:50 38:34 15:38 27:37 09:39 UK 7 (2 <sup>nd</sup>	FG M-A 1-1 2-5 4-10 8-15 5-16 2-3 1-4 2-2 25-56 Y	3P M-A 0-0 0-0 0-2 2-4 2-5 2-2 0-0 0-0 6-13	FT M-A 0-0 8-10 3-4 3-3 0-0 0-0 0-0 17-20 its from rovers t	0R 1 1 1 0 0 0 4 1 2	0 8 0 0 3 3 2 0 0 16	1 9 1 0 3 3 6 1 2 26 ENN 16 32	3 3 3 3 3 3 1 4 0	0 10 2 2 4 0 0 0	2 12 11 21 15 6 2 4 0 73	1 0 4 1 3 0 0 0 0 Te	0 3 3 2 4 1 1 0 0 14	1 0 1 0 3 0 1 0	0 2 0 0 0 1 1 0 1 1 Foul	0 0 1 0 0 0 0 s::N	+/12 -6 -11 -4 -16 9 -1 1	1 <sup>81</sup> FG% 3PT' FT% 2 <sup>84</sup> FG% 3PT' FT% 3PT' FT%	16-25 6-7 9-27 2-8 11-13 25-56 6-13 17-20	55.2% 80.0% 85.7% 33.3% 25.0% 84.6% 46.2% 85.0%
1 4 0 3 5 10 23 12 ear ota	Name Nate Sestina Nick Richards Ashton Hagar Tyrese Maxey Immanuel Qu Johnny Juzan EJ Montgome Keion Brooks m als	ry Jr. TENN 9 (2 <sup>nd</sup> 0:22	F G G G	Min 15:23 29:43 25:36 37:50 38:34 15:38 27:37 09:39 UK 7 (2 <sup>nd</sup>	FG M-A 1-1 2-5 4-10 8-15 5-16 2-3 1-4 2-2 25-56 Y	3P M-A 0-0 0-2 2-4 2-5 2-2 0-0 0-0 Foin Turn Pain Seco	FT M-A 0-0 8-10 3-4 3-3 3-3 0-0 0-0 17-20 17-20	0R 1 1 1 0 0 0 4 1 1 2 10 m	0 8 0 0 3 3 2 0 0 16	1 9 1 0 3 3 6 1 2 26 ENN 16	3 3 3 3 3 1 4 0	0 10 2 2 4 0 0 0	2 12 11 21 15 6 2 4 0 73	1 0 4 1 3 0 0 0 0 Te	0 3 3 2 4 1 1 0 0 14 echn	1 0 1 0 3 0 1 0 6 ical	0 2 0 0 0 1 1 0 1 Foul	0 0 1 0 0 0 0 s::N	+/12 -6 -11 -4 -16 9 -1 1	1 <sup>81</sup> FG% 3PT' FT% 2 <sup>84</sup> FG% 3PT' FT% 3PT' FT%	16-25 6-7 9-27 2-8 11-13 25-56 6-13 17-20	55.2% 80.0% 85.7% 33.3% 25.0% 84.6% 46.2% 85.0%

#### GAME 31 #6/6 KENTUCKY 71, FLORIDA 70

Sentuck	kv - 71		Re	cord: 25	-6 (15-	3)											Otti	clafe: 0	loug !	Shows, Too	ld Austin, E	lyron Jar
	-,		_	FG	3P	FT	Re	bour	ds	For	ıls .	ΤP	ΔS	70	ST	Blo	cks	+/-	П	Shootii	ng By Pe	eriod
NO. N	Name		Min	M-A	M-A	M-A	on	DR '	тот	PF	FD	IP	AS	10	51	85	BA	+/-	18	f FG%	11-26	42.3
4 N	Nick Richards	F	29:31	8-18	0-0	3-5	4	3	7	3	3	19	0	3	0	0	1	1	ı	3PT%	4-6	66.7
12 K	Keion Brooks	Jr. F	27:27	4-5	2-2	0-0	0	3	3	3	0	10	0	0	2	0	0	-7	ı	FT%	4.4	100
23 E	EJ Montgomer	ry F	24:03	2-4	0-0	0-0	1	1	2	1	0	4	0	1	0	0	0	1	2"	d FG%	16-31	51.6
3 T	Tyrese Maxey	G	38:37	1-11	1-3	4-4	1	4	5	1	3	7	7	1	1	0	3	6	ı	3PT%	4-7	57.1
	Immanuel Quid			5-8	2-2	0-0	1	1	2	5		12	0	3	0	0	0	-4	ı	FT%	5-7	71.4
	Johnny Juzano	9	32:58	4-6	2-4	0-0	1	1	2	1		10	2	1	0	0	0	8	GI	M FG%	27-57	47.4
	Nate Section		26:26	3-5	1-2	2-2	5	1	6	2	5	9	0	0	1	0	0	0	ı	3PT%	8-13	61.5
1 N																						
	vane Occiona						1	2	3			0		0					ч	FT%	9-11	81.8
Team Totals			Re	27-57 cord: 19	1-12 (11	1-7)	14	16 Tech	30 nical	Fo		71	9 :h 2 <sup>n</sup>	9	4 46Ci			1 2:36	L	Dead	Ball Rebo	unds: 1
Team Totals Torida	- 70			cord: 19	3P	1-7) FT	14 Re	16 Tech	30 nical	Fo	uls:(	71	ch 2 <sup>n</sup>	9	46Ci	oach	2 <sup>nd</sup>	12:36		Dead	Ball Rebo	unds: 1
Team Totals Torida	- 70 Name		Min	FG M-A	3P M-A	FT M-A	14 Re	16 Tech	30 nical nds	Fo Fo	uls ro	71 Coas	AS	9 d14:	46Ci	Blo	cks BA	+/-		Shootii	ng By Pe	eriod 55.6
Totals Totals NO. N	1 - 70 Name Keyontae John		Min 34:45	FG M-A 5-8	3P M-A	FT M-A 1-2	Re on	Tech	30 nical nds ror 3	Fo Fo PF	uls:	71 Coac	AS	9 d14:e	ST 1	Blc BS	cks BA	+/-		Shootiit FG% 3PT%	ng By Pe 15-27 5-8	sunds: 1 eriod 55.6' 62.5'
Team Totals Rorida NO. N 11 K 24 K	- 70 Name Keyontae John Kerry Blacksho	ear F	Min 34:45 11:47	FG M-A 5-8 0-4	3P M-A 1-1 0-0	FT M-A 1-2 0-0	Re on	Tech bou pr 3 4	30 nical nds ror 3	Fo pr 4 2	uls ro 4 2	71 Coac TP 12 0	AS 3 1	9 d14:-	5T 1 0	Blo BS 1 0	ocks BA 0	+/- -5 2	1*	Shootii FG% 3PT% FT%	ng By Pe 15-27 5-8 5-6	sunds: 1 sriod 55.6' 62.5' 83.3'
Totals  Rorida  NO. N  11 K  24 K  2 A	1 - 70 Name Keyontae John Kerry Blackshe Andrew Nembl	ear F hard G	Min 34:45 11:47 37:45	FG M-A 5-8 0-4 3-7	M-A 1-1 0-0 1-3	1-7) FT M-A 1-2 0-0 0-0	14 on 0 1	Tech bou pr 3 4 5	30 nical nds ror 3 5	Fo pr 4 2	uls ro 4 2	71 Coac TP 12 0 7	AS 3 1 8	9 d14:-	ST 1 0 0	Blo BS 1 0	DCKS BA 0 0	+/- -5 2 -2	1*	Shootiii FG% 3PT% FT%	ng By Pe 15-27 5-8 5-6 10-21	55.6 62.5 83.3 47.6
Team Totals NO. N 11 K 24 K 2 A 10 N	Name Keyontae John Kerry Blacksha	ear F hard G	Min 34:45 11:47 37:45 33:29	FG M-A 5-8 0-4 3-7 5-11	3P M-A 1-1 0-0 1-3 3-8	1-7) FT M-A 1-2 0-0 0-0 1-1	14 OR 0 1 0	Tech bou pn 3 4 5	30 nical nds tot 3 5 5 2	Fo pr 4 2 1	uls ro 4 2 0 2	71 Coax TP 12 0 7 14	AS 3 1 8 0	9 d14:d TO 1 1 1 2	ST 1 0 0 0	Blc ss 1 0 0	0 0 0 0	+/- -5 2 -2 -4	1*	Shootii FG% 3PT% FT% dFG% 3PT%	ng By Pe 15-27 5-8 5-6 10-21 2-6	55.6 62.5 83.3 47.6 33.3
Team Totals NO. N 11 K 24 K 2 A 10 N 23 S	Name Keyontae John Kerry Blackshir Kerry Nembi Noah Locke Scottie Lewis	ear F hard G	Min 34:45 11:47 37:45 33:29 36:23	FG M-A 5-8 0-4 3-7 5-11 5-8	1-12 (11 3P M-A 1-1 0-0 1-3 3-8 1-1	1-7) FT M-A 1-2 0-0 0-0 1-1 8-10	14 on 0 1 0 1	Tech DR 3 4 5 1	30 nical nds TOT 3 5 5 2	Fo pr 4 2 1 1	uls FD 4 2 0 2 4	71 Coac TP 12 0 7 14 19	AS 3 1 8 0 0	9 d14:d TO 1 1 1 2	1 0 0 0 2	Blo BS 1 0 0 0	0 0 0 0 0	+/- -5 2 -2 -4 2	1 <sup>8</sup>	Shootii  FG% 3PT% FT% 4FG% 3PT% FT%	ng By Pe 15-27 5-8 5-6 10-21 2-6 8-11	55.6 62.5 83.3 47.6 33.3 72.7
Team Fotals NO. N 11 K 24 K 2 A 10 N 23 S 33 J	Name Keyontae John Kerry Blackshe Andrew Nembil Noah Locke Scottie Lewis Jason Jitoboh	ear F hard G	Min 34:45 11:47 37:45 33:29 36:23 06:52	FG M-A 5-8 0-4 3-7 5-11 5-8 0-0	1-1 (11 3P M-A 1-1 0-0 1-3 3-8 1-1 0-0	1-7) FT M-A 1-2 0-0 0-0 1-1 8-10 1-2	14 OR 0 1 0 1 1 0	Tech bou pr 3 4 5 1 0	30 nical nds rot 3 5 5 2 1	Fo PF 4 2 1 1 2 0	uls ro 4 2 0 2 4	71 Coac TP 12 0 7 14 19 1	AS 3 1 8 0 0 0	9 d14:d 14:d 1 1 1 2 1 0	ST 1 0 0 0 2 0	Blc 85 1 0 0 0 0	0 0 0 0 0 0	2:36 +/- -5 2 -2 -4 2 3	1 <sup>8</sup>	Shootii  FG% SPT% FT% SPT% FT% FT% FT% MFG%	ng By Pe 15-27 5-8 5-6 10-21 2-6 8-11 25-48	55.6 62.5 83.3 47.6 33.3 72.7
Team Totals NO. N 11 K 24 K 2 A 10 N 23 S 33 J; 1 Ti	Name Keyontae John Kerry Blackshe Andrew Nembl Noah Looke Ecottie Lewis Jason Jiloboh	ear F hard G	Min 34:45 11:47 37:45 33:29 36:23 06:52 07:23	FG M-A 5-8 0-4 3-7 5-11 5-8 0-0 1-3	M-A 1-1 0-0 1-3 3-8 1-1 0-0 0-0	1-7) FT M-A 1-2 0-0 0-0 1-1 8-10 1-2 0-0	14 OR 0 1 0 1 1 0 0 0	16 Tech bou pn 3 4 5 1 0	30 nical nots 5 5 2 1 1 0	Fo pr 4 2 1 1 2 0 0	uls: FD 4 2 0 2 4 1	71 Coac TP 12 0 7 14 19 1 2	AS 3 1 8 0 0 0 0	9 d14:d 14:d 1 1 1 2 1 0 1	ST 1 0 0 0 2 0 0 0	Blc 85 1 0 0 0 0 0	0 0 0 0 0 0 0	2:36 +/- -5 2 -2 -4 2 3 -2	1 <sup>8</sup>	Shootii  FG% 3PT% FT% 3PT% FT% FT% FT% MFG% 3PT%	ng By Pe 15-27 5-8 5-6 10-21 2-6 8-11 25-48 7-14	sunds: 1 55.6 62.5 83.3 47.6 33.3 72.7 52.1 50.0
Team Totals NO. N 11 K 24 K 2 A 10 N 23 S 33 Ja 1 Tr 0 Q	Name Keyontae John Kerry Blacksha Andrew Nembi Noah Locke Scottie Lewis Jason Jitoboh Tre Mann Ques Glover	ear F hard G	Min 34:45 11:47 37:45 33:29 36:23 06:52 07:23 05:03	FG M-A 5-8 0-4 3-7 5-11 5-8 0-0 1-3 2-2	1-12 (11 3P M-A 1-1 0-0 1-3 3-8 1-1 0-0 0-0 1-1	1-7) FT M-A 1-2 0-0 0-0 1-1 8-10 1-2 0-0 0-0	14 OR 0 1 0 1 1 0 0 0 0	16 Fech DR 3 4 5 1 0 1 0	30 nical nds tot 3 5 5 2 1 1 0 0 0	Fo pr 4 2 1 1 2 0 0	uls:0 4 2 0 2 4 1 0	71 TP 12 0 7 14 19 1 2 5	AS 3 1 8 0 0 0 0 0 0	9 TO 1 1 1 2 1 0 1	ST 1 0 0 0 0 0 0 0 0 0 0	Blc BS 1 0 0 0 0 0 0	0 0 0 0 0 0 0 0	2:36 +/- -5 2 -2 -4 2 3 -2 3	1 <sup>8</sup>	Shootin  FG% 3PT% FT% 3PT% FT% 3PT% FT% SPT% FT% FF% FF%	ng By Pe 15-27 5-8 5-6 10-21 2-6 8-11 25-48 7-14 13-17	striod 55.6' 62.5' 83.3' 47.6' 33.3' 72.7' 52.1' 50.0' 76.5'
Team Totals NO. N 11 K 24 K 2 A 10 N 23 S 33 J; 1 T; 0 Q 5 O	Name Kery Blackshe Andrew Nembl Noah Locke Scottle Lewis Jason Jiloboh Fre Mann Ques Glover Omar Payne	ear F hard G G	Min 34:45 11:47 37:45 33:29 36:23 06:52 07:23 05:03 20:04	5-8 0-4 3-7 5-811 5-8 0-0 1-3 2-2 3-4	1-12 (11 3P M-A 1-1 0-0 1-3 3-8 1-1 0-0 0-0 1-1 0-0	1-7) FT M-A 1-2 0-0 0-0 1-1 8-10 1-2 0-0 0-0 0-0	14 OR 0 1 0 1 1 0 0 0 2	16 Tech DR 3 4 5 1 0 1 0 0	30 nical nds tot 3 5 5 2 1 1 0 0 3	Fo PF 4 2 1 1 2 0 0 0 1 1	uls:0 #0 4 2 0 2 4 1 0 1	71 Coac TP 12 0 7 14 19 1 2 5 6	AS 3 1 8 0 0 0 0	9 1 1 1 2 1 0 1 1	ST 1 0 0 0 2 0 0 0 0 0	Bic 85 1 0 0 0 0 0 0 0 0 3	0 0 0 0 0 0 0 0 0 0 0 0 0 0 0 0 0 0 0	2:36 +/- -5 2 -2 -4 2 3 -2 3 -2 3 -2	1 <sup>8</sup>	Shootin  FG% 3PT% FT% 3PT% FT% 3PT% FT% SPT% FT% FF% FF%	ng By Pe 15-27 5-8 5-6 10-21 2-6 8-11 25-48 7-14	striod 55.6' 62.5' 83.3' 47.6' 33.3' 72.7' 52.1' 50.0' 76.5'
Team Totals NO. N 11 K 24 K 2 A 10 N 23 S 33 J; 1 T; 0 Q 5 O	Name Keyontae John Kerry Blacksha Andrew Nembi Noah Locke Scottie Lewis Jason Jitoboh Tre Mann Ques Glover	ear F hard G G	Min 34:45 11:47 37:45 33:29 36:23 06:52 07:23 05:03	FG M-A 5-8 0-4 3-7 5-11 5-8 0-0 1-3 2-2	1-12 (11 3P M-A 1-1 0-0 1-3 3-8 1-1 0-0 0-0 1-1	1-7) FT M-A 1-2 0-0 0-0 1-1 8-10 1-2 0-0 0-0	14 OR 0 1 0 1 1 0 0 0 0	16 Fech DR 3 4 5 1 0 1 0	30 nical nds tot 3 5 5 2 1 1 0 0 0	Fo pr 4 2 1 1 2 0 0	uls:0 4 2 0 2 4 1 0	71 TP 12 0 7 14 19 1 2 5	AS 3 1 8 0 0 0 0 0 0 0 0	9 TO 1 1 1 2 1 0 1	ST 1 0 0 0 0 0 0 0 0 0 0	Blc BS 1 0 0 0 0 0 0	0 0 0 0 0 0 0 0	2:36 +/- -5 2 -2 -4 2 3 -2 3	1 <sup>8</sup>	Shootin  FG% 3PT% FT% 3PT% FT% 3PT% FT% SPT% FT% FF% FF%	ng By Pe 15-27 5-8 5-6 10-21 2-6 8-11 25-48 7-14 13-17	striod 55.6' 62.5' 83.3' 47.6' 33.3' 72.7' 52.1' 50.0' 76.5'



#### THE STAT CREW SYSTEM #6/6 Kentucky Combined Team Statistics (as of Jun 03, 2020) All games



				RECORD: OVERALL ALL GAMES 25-6			LL		HOME AWAY				NEUTRAL 1-2				_					
			_						16-2			8-2										
	CONFE			_		15-3			8-1			7-2				0-0						
	NON-C	ONFE	RENC	E		10-3			8-1			1-0			1	-2						
					Total		3-Poi	nt	F-Thro	W		Rebou	ınds									
##	Player	gp-gs	min		fg-fga	fg%	3fg-fga	3fg%	ft-fta	ft%	off	def	tot	avg	pf	dq	a		blk		pts	avg
05	Quickley, Immanuel	30-20	987	32.9	138-332	.416	62-145	.428	144-156	.923	16	110	126	4.2	70	3	56	48	4	27	482	16.1
04	Richards, Nick	31-30	918	29.6	163-253	.644	0-0	.000	109-145	.752	81	160	241	7.8	98	3	7	49	66	3	435	14.0
03	Maxey, Tyrese	31-28	1069	34.5	150-351	.427	33-113	.292	100-120	.833	12	121	133	4.3	74	1	98	67	12	27	433	14.0
00	Hagans, Ashton	30-29	995	33.2	107-265	.404	16-62	.258	115-142	.810	7	110	117	3.9	78	4	191	103	6	58	345	11.5
23	Montgomery, EJ	28-25	672	24.0	71-137	.518	1-6	.167	28-42	.667	49	102	151	5.4	78	3	17	29	31	12	171	6.1
01	Sestina, Nate	28-7	553	19.8	56-121	.463	22-54	.407	27-36	.750	40	66	106	3.8	73	2	23	20	16	12	161	5.8
12	Brooks Jr., Keion	31-6	470	15.2	58-123	.472	5-19	.263	17-27	.630	31	68	99	3.2	46	0	6	25	13	11	138	4.5
02	Whitney, Kahlil	18-8	231	12.8	23-62	.371	4-16	.250	10-23	.435	14	17	31	1.7	23	1	8	15	3	5	60	3.3
10	Juzang, Johnny	28-2	348	12.4	29-77	.377	14-43	.326	10-12	.833	13	41	54	1.9	28	0	9	15	2	5	82	2.9
33	Jordan, Ben	2-0	1	0.5	0-1	.000	0-0	.000	0-0	.000	0	0	0	0.0	0	0	0	0	0	0	0	0.0
13	Welch, Riley	4-0	3	0.8	0-1	.000	0-0	.000	0-0	.000	0	0	0	0.0	0	0	0	0	0	2	0	0.0
14	*	4-0	3		0-0	.000	0-0	.000	0-0	.000	0	0	0	0.0	0	0	0	1	0	0	0	0.0
	Team										37	41	78					15				
	Total	31	6250		795-1723	.461	157-458	.343	560-703	.797	300		1136	36.6	568	17	415	387	153	162	2307	74.4
	Opponents	31	6250		717-1819		214-697		401-583	.688	333		1006		606			371				66.1
TE	AM STATISTICS			UK	OF	P			Date	0	ppone	ent							Scor	е		Att.
	ORING			307	204			1	11/5/19	VS	#1/1	Michig	gan St	ate			W		69-6	2	19	812
	oints per game			74.4	66	.1			11/8/19				NTU				W		91-4	9		163
	coring margin			-8.3	717 10	-			11/12/19			VILLE					L		64-6			101
	ELD GOALS-ATT		795-1	723 461	717-18° 39.				11/18/19			ALLE					W		82-7			859
	ield goal pct POINT FG-ATT		157-		214-69				11/22/19 11/24/19				MARY				W		82-6 81-5			351 048
	-point FG pct			343	.30				11/24/19		aiviak AB	UNIV	ERSI	l T			W		69-5			<sup>046</sup>
	pt FG made per game			5.1		.9		2	12/7/19			IGH D	ICKIN	ISON			W		83-5			080
FR	EE THROWS-ATT		560-	703	401-58	33			12/14/19			SIA TE					W		67-5			111
	ree throw pct			797	.68			3	12/18/19		Utah						L		66-6	9	5	507
	Throws made per game			18.1	12			4	12/21/19			Ohio S					L		65-7			740
	BOUNDS			136	100				12/28/19			UISVI	LLE				Wo		78-7			437
	ebounds per game ebounding margin			36.6 -4.2	32	.5		*	1/4/20		ISSOI						W		71-5			396
	SISTS			415	33	35		*	1/7/20 1/11/20		ink/k LABAI	V Geo	nyia				W		78-6 76-6			523 407
_	ssists per game			13.4	10			*	1/11/20			n Caro	lina				L		78-8			000
TU	RNOVERŠ			387		71			1/18/20			V Arka					W		73-6			200
	urnovers per game			12.5	12	.0		*	1/21/20		EORG						W		89-7	9		135
	urnover margin			-0.5	_	-		5	1/25/20				as Te	ch			Wo		76-7			763
	ssist/turnover ratio			1.1		.9		*	1/29/20			RBILT					W		71-6			311
	EALS teals per game			162 5.2		55 .0		*	2/1/20			6 Aub		_			L		66-7			121
	OCKS			153		.0 98		*	2/4/20 2/8/20				STAT	E			W		80-7 77-6			115 232
	locks per game			4.9		.2		*	2/11/20		Vand	essee erhilt					W		77-6 78-6			232 598
	TENDANCE		362		1737			*	2/11/20		LE MI						W		67-6			417
	ome games-Avg/Game		18-20		10-1356			*	2/18/20			V LSL	J				W		79-7			260
N	eutral site-Avg/Game			-	3-1268	36		*	2/22/20			FLOR					W		65-5		20	489
_	and have David and the	-1 ^	-ı ^-					*	2/25/20			s A&N					W		69-6			190
		st 2nd			otals			*	2/29/20			AUBU					W		73-6			638
		35 1193 37 1093			2307 2049			*	3/3/20 3/7/20			SSEE					L		73-8 71-7			413 767
υþ	yonong 70	., 107	J 1					-	SITIZU	al	Floric	ıa					W		/ 1-/	U	9	101

<sup>\* =</sup> Conference game

1 = State Farm Championship Classic | Madison Squre Garden (New York)

2 = BBN Showcase | Rupp Arena (Lexington, Ky.)

3 = Neon Hoops Showcase | T-Mobile Arena (Las Vegas)

4 = CBS Sports Classic | T-Mobile Arena (Las Vegas)

5 = Big 12/SEC Challenge | United Supermarkets Arena (Lubbock, Texas)



#### THE STAT CREW SYSTEM #6/6 Kentucky Combined Team Statistics (as of Jun 03, 2020) Conference games only



RECORD:	OVERALL	HOME	AWAY	NEUTRAL
ALL GAMES	15-3	8-1	7-2	0-0
CONFERENCE	15-3	8-1	7-2	0-0
NON-CONFERENCE	0-0	0-0	0-0	0-0

					Total		3-Poi	nt	F-Thro	W		Rebou	ınds									
##	Player	gp-gs	min	avg	fg-fga	fg%	3fg-fga	3fg%	ft-fta	ft%	off	def	tot	avg	pf	dq	a	to	blk	stl	pts	avg
05	Quickley, Immanuel	18-14	635	35.3	92-214	.430	44-92	.478	104-113	.920	8	74	82	4.6	47	3	34	26	3	17	332	18.4
04	Richards, Nick	18-18	532	29.6	99-160	.619	0-0	.000	68-90	.756	48	93	141	7.8	58	2	2	31	36	0	266	14.8
03	Maxey, Tyrese	18-18	635	35.3	93-213	.437	17-59	.288	52-63	.825	8	70	78	4.3	39	0	60	36	9	18	255	14.2
00	Hagans, Ashton	17-16	561	33.0	55-153	.359	8-36	.222	60-77	.779	3	64	67	3.9	51	4	96	61	4	30	178	10.5
23	Montgomery, EJ	18-17	433	24.1	35-68	.515	0-1	.000	22-31	.710	32	62	94	5.2	54	3	11	21	21	10	92	5.1
01	Sestina, Nate	18-1	307	17.1	32-70	.457	12-28	.429	10-17	.588	24	28	52	2.9	43	0	10	10	11	8	86	4.8
10	Juzang, Johnny	15-1	211	14.1	21-47	.447	11-27	.407	4-6	.667	8	21	29	1.9	15	0	6	9	2	1	57	3.8
12	Brooks Jr., Keion	18-5	245	13.6	28-55	.509	2-6	.333	7-10	.700	17	40	57	3.2	32	0	0	12	8	7	65	3.6
02	Whitney, Kahlil	6-0	41	6.8	1-9	.111	0-3	.000	1-4	.250	1	2	3	0.5	5	0	1	1	1	0	3	0.5
	Team										25	23	48					11				
	Total	18	3600		456-989	.461	94-252	.373	328-411	.798	174	477	651	36.2	344	12	220	218	95	91	1334	74.1
	Opponents	18	3600		420-1057	.397	127-399	.318	265-380	.697	213	394	607	33.7	359	-	188	196	62	96	1232	68.4
	Opponents	10	3000		420-1057	.397	127-399	.318	200-380	.097	213	394	007	33.1	339	-	100	190	02	90	1232	08.4

TEAM STATISTICS	UK	OPP
SCORING	1334	1232
Points per game	74.1	68.4
Scoring margin	+5.7	-
FIELD GOALS-ATT	456-989	420-1057
Field goal pct	.461	.397
3 POINT FG-ATT	94-252	127-399
3-point FG pct	.373	.318
3-pt FG made per game	5.2	7.1
FREE THROWS-ATT	328-411	265-380
Free throw pct	.798	.697
F-Throws made per game	18.2	14.7
REBOUNDS	651	607
Rebounds per game	36.2	33.7
Rebounding margin	+2.4	-
ASSISTS	220	188
Assists per game	12.2	10.4
TURNOVERS	218	196
Turnovers per game	12.1	10.9
Turnover margin	-1.2	-
Assist/turnover ratio	1.0	1.0
STEALS	91	96
Steals per game	5.1	5.3
BLOCKS	95	62
Blocks per game	5.3	3.4
ATTENDANCE	183321	120891
Home games-Avg/Game	9-20369	9-13432
Neutral site-Avg/Game	-	0-0

Score by Periods	1st	2nd	Totals
#6/6 Kentucky	608	726	1334
Opponents	564	668	1232

	Date	Opponent		Score	Att.
*	1/4/20	MISSOURI	W	71-59	20396
*	1/7/20	at NR/RV Georgia	W	78-69	10523
*	1/11/20	ALABAMA	W	76-67	20407
*	1/15/20	at South Carolina	L	78-81	18000
*	1/18/20	at RV/RV Arkansas	W	73-66	19200
*	1/21/20	GEORGIA	W	89-79	20135
*	1/29/20	VANDERBILT	W	71-62	20311
*	2/1/20	at #17/16 Auburn	L	66-75	9121
*	2/4/20	MISSISSIPPI STATE	W	80-72	20115
*	2/8/20	at Tennessee	W	77-64	21232
*	2/11/20	at Vanderbilt	W	78-64	11598
*	2/15/20	OLE MISS	W	67-62	20417
*	2/18/20	at RV/RV LSU	W	79-76	13260
*	2/22/20	RV/RV FLORIDA	W	65-59	20489
*	2/25/20	at Texas A&M	W	69-60	8190
*	2/29/20	#15/15 AUBURN	W	73-66	20638
*	3/3/20	TENNESSEE	L	73-81	20413
*	3/7/20	at Florida	W	71-70	9767

<sup>\* =</sup> Conference game

1 = State Farm Championship Classic | Madison Squre Garden (New York)

2 = BBN Showcase | Rupp Arena (Lexington, Ky.)

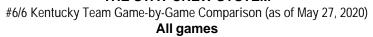
3 = Neon Hoops Showcase | T-Mobile Arena (Las Vegas)

4 = CBS Sports Classic | T-Mobile Arena (Las Vegas)

5 = Big 12/SEC Challenge | United Supermarkets Arena (Lubbock, Texas)



#### THE STAT CREW SYSTEM





Opponent	1st	2nd	Score	Mar	Total FG	FG Pct	3-Pointers	3FG Pct	Free Throws	FT Pct	Rebo	unds	Assist	T/Over	Block	Steal	Fouls
#1/1 Michigan State	34/24	35/38	69-62	+7	19-50/22-56	.380/.393	6-18/5-26	.333/.192	25-32/13-18	.781/.722	30/30	-	9/14	10/16	3/2	4/4	20/22
EASTERN KENTUCKY	46/25	45/24	91-49	+42	34-62/16-64	.548/.250	2-14/8-33	.143/.242	21-32/9-11	.656/.818	54/25	+29	17/7	18/21	6/0	8/10	13/21
EVANSVILLE	30/34	34/33	64-67	(3)	20-54/23-60	.370/.383	4-17/9-30	.235/.300	20-25/12-13	.800/.923	35/38	(3)	6/10	13/14	2/0	6/2	18/18
UTAH VALLEY	35/27	47/47	82-74	+8	25-57/26-64	.439/.406	1-12/11-31	.083/.355	31-34/11-18	.912/.611	46/27	+19	11/14	14/7	2/5	2/4	13/24
MOUNT ST. MARY'S	39/34	43/28	82-62	+20	30-55/22-61	.545/.361	6-15/5-24	.400/.208	16-18/13-18	.889/.722	35/31	+4	21/8	12/10	3/2	4/5	14/18
LAMAR UNIVERSITY	41/21	40/35	81-56	+25	29-57/21-64	.509/.328	10-22/7-17	.455/.412	13-19/7-15	.684/.467	41/34	+7	19/8	11/10	13/2	6/6	14/16
UAB	38/25	31/33	69-58	+11	26-55/24-58	.473/.414	5-15/8-16	.333/.500	12-16/2-5	.750/.400	39/26	+13	19/11	12/12	3/3	2/3	13/18
FAIRLEIGH DICKINSON	43/23	40/29	83-52	+31	32-62/21-65	.516/.323	2-11/5-24	.182/.208	17-19/5-6	.895/.833	42/33	+9	20/8	9/13	4/7	6/2	14/15
GEORGIA TECH	36/30	31/23	67-53	+14	24-51/23-53	.471/.434	4-12/5-17	.333/.294	15-18/2-6	.833/.333	34/25	+9	18/11	16/17	5/4	8/5	13/18
Utah	31/35	35/34	66-69	(3)	26-63/23-42	.413/.548	2-17/8-15	.118/.533	12-16/15-23	.750/.652	31/31	-	14/15	12/17	3/1	7/2	22/19
#5/4 Ohio State	36/37	29/34	65-71	(6)	25-59/22-44	.424/.500	7-23/6-19	.304/.316	8-13/21-27	.615/.778	25/33	(8)	17/15	11/14	3/7	7/5	25/16
#3/4 LOUISVILLE	32/24	29/37	78-70	+8	25-54/27-67	.463/.403	7-15/7-27	.467/.259	21-25/9-20	.840/.450	35/34	+1	12/12	11/11	5/0	5/5	22/25
MISSOURI	31/26	40/33	71-59	+12	20-48/21-58	.417/.362	4-16/6-18	.250/.333	27-30/11-17	.900/.647	36/31	+5	13/7	13/11	8/4	3/8	19/28
NR/RV Georgia	31/37	47/32	78-69	+9	31-62/24-57	.500/.421	6-12/5-23	.500/.217	10-20/16-23	.500/.696	41/35	+6	18/11	12/14	6/2	7/8	19/21
ALABAMA	45/35	31/32	76-67	+9	28-63/28-76	.444/.368	9-15/4-21	.600/.190	11-17/7-12	.647/.583	44/44	-	15/14	14/8	8/6	5/3	13/14
South Carolina	33/25	45/56	78-81	(3)	24-55/29-73	.436/.397	5-15/7-19	.333/.368	25-36/16-30	.694/.533	41/43	(2)	10/13	15/9	6/3	5/5	26/28
RV/RV Arkansas	36/27	37/39	73-66	+7	24-54/19-57	.444/.333	5-14/8-26	.357/.308	20-27/20-30	.741/.667	47/29	+18	12/8	16/11	5/5	5/8	24/22
GEORGIA	41/35	48/44	89-79	+10	31-59/27-62	.525/.435	1-9/6-25	.111/.240	26-33/19-23	.788/.826	38/31	+7	15/12	11/12	8/1	6/5	19/24
#18/18 Texas Tech	36/34	28/30	76-74	+2	24-55/27-64	.436/.422	7-15/3-19	.467/.158	21-25/17-23	.840/.739	38/32	+6	12/14	20/13	6/3	6/6	23/17
VANDERBILT	28/35	43/27	71-62	+9	26-56/21-54	.464/.389	3-10/9-26	.300/.346	16-19/11-16	.842/.688	37/29	+8	13/8	11/12	3/5	4/5	16/19
#17/16 Auburn	35/34	31/41	66-75	(9)	20-49/18-51	.408/.353	6-16/6-23	.375/.261	20-24/33-44	.833/.750	28/42	(14)	8/9	12/7	6/2	0/7	29/19
MISSISSIPPI STATE	31/23	49/49	80-72	+8	24-54/25-68	.444/.368	1-10/5-16	.100/.313	31-36/17-21	.861/.810	37/40	(3)	14/5	8/10	2/4	7/2	14/25
Tennessee	37/30	40/34	77-64	+13	25-46/19-55	.543/.345	5-10/7-26	.500/.269	22-25/19-24	.880/.792	33/29	+4	10/12	14/8	3/6	6/5	21/20
Vanderbilt	27/36	51/28	78-64	+14	28-59/22-59	.475/.373	6-9/11-28	.667/.393	16-19/9-17	.842/.529	43/32	+11	12/13	9/7	12/4	5/3	19/19
OLE MISS	25/27	42/35	67-62	+5	23-59/24-60	.390/.400	2-22/6-17	.091/.353	19-24/8-11	.792/.727	41/33	+8	8/3	11/11	4/4	3/9	16/19
RV/RV LSU	29/28	50/48	79-76	+3	29-61/26-66	.475/.394	9-18/7-20	.500/.350	12-16/17-24	.750/.708	33/45	(12)	15/11	12/12	11/3	5/6	17/16
RV/RV FLORIDA	31/31	34/28	65-59	+6	25-53/22-51	.472/.431	5-15/6-23	.333/.261	10-10/9-14	1000/.643	27/30	(3)	11/10	13/16	2/2	8/8	15/15
Texas A&M	36/27	33/33	69-60	+9	24-46/20-48	.522/.417	11-22/10-22	.500/.455	10-11/10-14	.909/.714	31/23	+8	17/13	17/13	5/2	5/3	18/16
#15/15 AUBURN	40/37	33/29	73-66	+7	22-52/22-61	.423/.361	2-13/9-34	.154/.265	27-33/13-22	.818/.591	38/38	-	11/12	7/10	2/3	7/3	23/23
TENNESSEE	42/31	31/50	73-81	(8)	25-56/28-53	.446/.528	6-13/8-18	.462/.444	17-20/17-21	.850/.810	26/31	(5)	9/14	14/15	4/2	6/5	20/18
Florida	30/40	41/30	71-70	+1	27-57/25-48	.474/.521	8-13/7-14	.615/.500	9-11/13-17	.818/.765	30/22	+8	9/13	9/10	0/4	4/3	16/13

Note: Game totals are displayed in the format TEAM/OPPONENT for each category



#### THE STAT CREW SYSTEM #6/6 Kentucky Player High/Low Analysis (as of Jun 03, 2020) Conference games only



### #6/6 Kentucky - INDIVIDUAL GAME HIGHS

Points	30		Quickley, Immanuel at Texas A&M (2/25/20)
	27		Richards, Nick vs Mississippi State (2/4/20)
	26		Quickley, Immanuel vs RV/RV Florida (2/22/20)
	25		Maxey, Tyrese at Vanderbilt (2/11/20)
	23		Quickley, Immanuel at #17/16 Auburn (2/1/20)
	23		Hagans, Ashton vs Georgia (1/21/20)
	23		Quickley, Immanuel vs Missouri (1/4/20)
Field Goals Made	11		Quickley, Immanuel at Texas A&M (2/25/20)
	10		Maxey, Tyrese at Vanderbilt (2/11/20)
Field Goal Att.	19		Quickley, Immanuel at Texas A&M (2/25/20)
	18		Richards, Nick at Florida (3/7/20)
FG Pct (min 5 made)	1.000	(5-5)	Richards, Nick vs #15/15 Auburn (2/29/20)
,	1.000	(5-5)	Richards, Nick at Tennessee (2/8/20)
3-Point FG Made	8	` ,	Quickley, Immanuel at Texas A&M (2/25/20)
	5		Quickley, Immanuel vs Alabama (1/11/20)
3-Point FG Att.	12		Quickley, Immanuel at Texas A&M (2/25/20)
	8		Quickley, Immanuel vs Ole Miss (2/15/20)
	8		Quickley, Immanuel vs Missouri (1/4/20)
3-Pt FG Pct (min 2 made)	1.000	(3-3)	Juzang, Johnny at Tennessee (2/8/20)
· · · · · · · · · · · · · · · · · · ·	1.000	(3-3)	Quickley, Immanuel at NR/RV Georgia (1/7/20)
	1.000	(2-2)	Brooks Jr., Keion at Florida (3/7/20)
	1.000	(2-2)	Quickley, Immanuel at Florida (3/7/20)
	1.000	(2-2)	Juzang, Johnny vs Tennessee (3/3/20)
	1.000	(2-2)	Maxey, Tyrese at South Carolina (1/15/20)
Free Throws Made	14	(= =)	Quickley, Immanuel vs Mississippi State (2/4/20)
Tree Triiewe Made	13		Richards, Nick vs Mississippi State (2/4/20)
Free Throw Att.	15		Richards, Nick vs Mississippi State (2/4/20)
1166 11116W 7 KK	14		Quickley, Immanuel vs Mississippi State (2/4/20)
FT Pct (min 3 made)	1.000	(14-14)	Quickley, Immanuel vs Mississippi State (2/4/20)
(	1.000	(11-11)	Quickley, Immanuel vs #15/15 Auburn (2/29/20)
	1.000	(9-9)	Quickley, Immanuel vs Missouri (1/4/20)
	1.000	(7-7)	Quickley, Immanuel at Vanderbilt (2/11/20)
	1.000	(6-6)	Quickley, Immanuel vs RV/RV Florida (2/22/20)
	1.000	(6-6)	Hagans, Ashton at Tennessee (2/8/20)
	1.000	(6-6)	Richards, Nick vs Georgia (1/21/20)
	1.000	(5-5)	Hagans, Ashton at Texas A&M (2/25/20)
	1.000	(5-5)	Quickley, Immanuel vs Vanderbilt (1/29/20)
	1.000	(5-5)	Maxey, Tyrese vs Georgia (1/21/20)
	1.000	(4-4)	Maxey, Tyrese at Florida (3/7/20)
	1.000	(4-4)	Montgomery, EJ at Vanderbilt (2/11/20)
	1.000	(4-4)	Sestina, Nate vs Missouri (1/4/20)
	1.000	(3-3)	Maxey, Tyrese vs Tennessee (3/3/20)
	1.000	(3-3)	Quickley, Immanuel vs Tennessee (3/3/20)
	1.000	(3-3)	Maxey, Tyrese vs RV/RV Florida (2/22/20)
Rebounds	12	(0 0)	Quickley, Immanuel vs #15/15 Auburn (2/29/20)
ressands	12		Richards, Nick vs Missouri (1/4/20)
Assists	9		Hagans, Ashton vs Georgia (1/21/20)
. 1991916	9		Hagans, Ashton vs Alabama (1/11/20)
Steals	4		Hagans, Ashton vs Georgia (1/21/20)
	4		Hagans, Ashton at NR/RV Georgia (1/7/20)
Blocked Shots	6		Richards, Nick at RV/RV LSU (2/18/20)
	5		Richards, Nick vs Alabama (1/11/20)
Turnovers	6		Hagans, Ashton vs RV/RV Florida (2/22/20)

	6	Hagans, Ashton at #17/16 Auburn (2/1/20)
Fouls	5	Quickley, Immanuel at Florida (3/7/20)
	5	Hagans, Ashton vs Ole Miss (2/15/20)
	5	Montgomery, EJ vs Ole Miss (2/15/20)
	5	Richards, Nick at Vanderbilt (2/11/20)
	5	Hagans, Ashton at #17/16 Auburn (2/1/20)
	5	Quickley, Immanuel at #17/16 Auburn (2/1/20)
	5	Quickley, Immanuel vs Georgia (1/21/20)
	5	Hagans, Ashton at RV/RV Arkansas (1/18/20)
	5	Montgomery, EJ at RV/RV Arkansas (1/18/20)
	5	Montgomery, EJ at South Carolina (1/15/20)
	5	Hagans, Ashton at South Carolina (1/15/20)
	5	Richards, Nick vs Missouri (1/4/20)
Minutes	40	Quickley, Immanuel vs #15/15 Auburn (2/29/20)
	40	Quickley, Immanuel at RV/RV Arkansas (1/18/20)
	39	Maxey, Tyrese at Florida (3/7/20)
	39	Quickley, Immanuel vs Tennessee (3/3/20)
	39	Hagans, Ashton at Texas A&M (2/25/20)
	39	Quickley, Immanuel vs Ole Miss (2/15/20)
	39	Maxey, Tyrese at NR/RV Georgia (1/7/20)



#### THE STAT CREW SYSTEM #6/6 Kentucky Opponent High/Low Analysis (as of Jun 03, 2020) Conference games only



#### **OPPONENT INDIVIDUAL GAME HIGHS**

Points	27		John Fulkerson vs Tennessee (3/3/20)
	26		COUISNARD, Jermaine at South Carolina (1/15/20)
	23		Samir Doughty at #17/16 Auburn (2/1/20)
	23		Anthony Edwards at NR/RV Georgia (1/7/20)
	21		Saben Lee vs Vanderbilt (1/29/20)
Field Goals Made	10		John Fulkerson vs Tennessee (3/3/20)
	9		COUISNARD, Jermaine at South Carolina (1/15/20)
Field Goal Att.	22		COUISNARD, Jermaine at South Carolina (1/15/20)
	20		Herbert Jones vs Alabama (1/11/20)
FG Pct (min 5 made)	1.000	(6-6)	Tye Fagan vs Georgia (1/21/20)
	.714	(5-7)	Jordan Harris at NR/RV Georgia (1/7/20)
3-Point FG Made	5		Savion Flagg at Texas A&M (2/25/20)
	4		Wendell Mitchell at Texas A&M (2/25/20)
	4		Dylan Disu at Vanderbilt (2/11/20)
	4		Santiago Vescovi at Tennessee (2/8/20)
	4		COUISNARD, Jermaine at South Carolina (1/15/20)
3-Point FG Att.	11		Santiago Vescovi at Tennessee (2/8/20)
	11		Isaiah Joe at RV/RV Arkansas (1/18/20)
3-Pt FG Pct (min 2 made)	1.000	(3-3)	Yves Pons vs Tennessee (3/3/20)
	1.000	(3-3)	Charles Manning, Jr. at RV/RV LSU (2/18/20)
Free Throws Made	14		Samir Doughty at #17/16 Auburn (2/1/20)
	10		John Fulkerson at Tennessee (2/8/20)
Free Throw Att.	15		Samir Doughty at #17/16 Auburn (2/1/20)
	12		John Fulkerson at Tennessee (2/8/20)
	12		Isaac Okoro at #17/16 Auburn (2/1/20)
	12		Mason Jones at RV/RV Arkansas (1/18/20)
FT Pct (min 3 made)	1.000	(8-8)	Jimmy Whitt Jr. at RV/RV Arkansas (1/18/20)
	1.000	(7-7)	John Fulkerson vs Tennessee (3/3/20)
	1.000	(5-5)	Nick Weatherspoon vs Mississippi State (2/4/20)
	1.000	(4-4)	Kerry Blackshear vs RV/RV Florida (2/22/20)
	1.000	(4-4)	Santiago Vescovi at Tennessee (2/8/20)
	1.000	(4-4)	Saben Lee vs Vanderbilt (1/29/20)
	1.000	(4-4)	Tyree Crump vs Georgia (1/21/20)
	1.000	(3-3)	Jeremiah Tilmon vs Missouri (1/4/20)
Rebounds	12		Austin Wiley vs #15/15 Auburn (2/29/20)
	11		Darius Days at RV/RV LSU (2/18/20)
	11		Abdul Ado vs Mississippi State (2/4/20)
	11		Dylan Disu vs Vanderbilt (1/29/20)
Assists	8		Andrew Nembhard at Florida (3/7/20)
	7		Javonte Smart at RV/RV LSU (2/18/20)
Steals	4		Dru Smith vs Missouri (1/4/20)
	3		Devontae Shuler vs Ole Miss (2/15/20)
	3		Adrio Bailey at RV/RV Arkansas (1/18/20)
	3		Sahvir Wheeler at NR/RV Georgia (1/7/20)
	3		Jordan Harris at NR/RV Georgia (1/7/20)
Blocked Shots	5		Dylan Disu vs Vanderbilt (1/29/20)
	4		Yves Pons at Tennessee (2/8/20)
	4		Abdul Ado vs Mississippi State (2/4/20)
	4		John Petty Jr. vs Alabama (1/11/20)
Turnovers	5		Kerry Blackshear vs RV/RV Florida (2/22/20)
	5		Anthony Edwards vs Georgia (1/21/20)
Fouls	5		Khadim Sy vs Ole Miss (2/15/20)
	5		Reggie Perry vs Mississippi State (2/4/20)

5	D.J. Stewart Jr. vs Mississippi State (2/4/20)
5	Anthony Edwards vs Georgia (1/21/20)
5	Mason Jones at RV/RV Arkansas (1/18/20)
5	Desi Sills at RV/RV Arkansas (1/18/20)
5	KOTSAR, Maik at South Carolina (1/15/20)
5	MINAYA, Justin at South Carolina (1/15/20)
5	Rayshaun Hammonds at NR/RV Georgia (1/7/20)
5	Mitchell Smith vs Missouri (1/4/20)



## THE STAT CREW SYSTEM #6/6 Kentucky Extended Season Box Score (as of May 27, 2020) All games



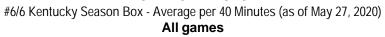
RECORD:	OVERALL	HOME	AWAY	NEUTRAL
ALL GAMES	25-6	16-2	8-2	1-2
CONFERENCE	15-3	8-1	7-2	0-0
NON-CONFERENCE	10-3	8-1	1-0	1-2

				Total		3-Poin	ıt	F-Thro	N		Rebo	unds													
## Player	gp-gs	min	avg	fg-fga	fg%	3fg-fga	3fg%	ft-fta	ft%	off	def	tot	avg	pf	dq	а	a/g	to	to/g	a/to	blk	blk/g	stl stl/g	pts	avg
05 Quickley, Immanuel	30-20	987	32.9	138-332	.416	62-145	.428	144-156	.923	16	110	126	4.2	70	3	56	1.87	48	1.60	1.17	4	0.13	27 0.90	482	16.1
04 Richards, Nick	31-30	918	29.6	163-253	.644	0-0	.000	109-145	.752	81	160	241	7.8	98	3	7	0.23	49	1.58	0.14	66	2.13	3 0.10	435	14.0
03 Maxey, Tyrese	31-28	1069	34.5	150-351	.427	33-113	.292	100-120	.833	12	121	133	4.3	74	1	98	3.16	67	2.16	1.46	12	0.39	27 0.87	433	14.0
00 Hagans, Ashton	30-29	995	33.2	107-265	.404	16-62	.258	115-142	.810	7	110	117	3.9	78	4	191	6.37	103	3.43	1.85	6	0.20	58 1.93	345	11.5
23 Montgomery, EJ	28-25	672	24.0	71-137	.518	1-6	.167	28-42	.667	49	102	151	5.4	78	3	17	0.61	29	1.04	0.59	31	1.11	12 0.43	171	6.1
01 Sestina, Nate	28-7	553	19.8	56-121	.463	22-54	.407	27-36	.750	40	66	106	3.8	73	2	23	0.82	20	0.71	1.15	16	0.57	12 0.43	161	5.8
12 Brooks Jr., Keion	31-6	470	15.2	58-123	.472	5-19	.263	17-27	.630	31	68	99	3.2	46	0	6	0.19	25	0.81	0.24	13	0.42	11 0.35	138	4.5
02 Whitney, Kahlil	18-8	231	12.8	23-62	.371	4-16	.250	10-23	.435	14	17	31	1.7	23	1	8	0.44	15	0.83	0.53	3	0.17	5 0.28	60	3.3
10 Juzang, Johnny	28-2	348	12.4	29-77	.377	14-43	.326	10-12	.833	13	41	54	1.9	28	0	9	0.32	15	0.54	0.60	2	0.07	5 0.18	82	2.9
33 Jordan, Ben	2-0	1	0.5	0-1	.000	0-0	.000	0-0	.000	0	0	0	0.0	0	0	0	0.00	0	0.00	0.00	0	0.00	0 0.00	0	0.0
13 Welch, Riley	4-0	3	8.0	0-1	.000	0-0	.000	0-0	.000	0	0	0	0.0	0	0	0	0.00	0	0.00	0.00	0	0.00	2 0.50	0	0.0
14 Canada, Brennan	4-0	3	0.8	0-0	.000	0-0	.000	0-0	.000	0	0	0	0.0	0	0	0	0.00	1	0.25	0.00	0	0.00	0 0.00	0	0.0
Total	31	6250		795-1723	.461	157-458	.343	560-703	.797	300	836	1136	36.6	568	17	415	13.39	387	12.48	1.07	153	4.94	162 5.23 2	2307	74.4
Opponents	31	6250		717-1819	.394	214-697	.307	401-583	.688	333	673	1006	32.5	606	-	335	10.81	371	11.97	0.90	98	3.16	155 5.00 2	2049	66.1

Score by Periods	1st	2nd	OT	Totals
#6/6 Kentucky	1085	1193	29	2307
Opponents	937	1093	19	2049



#### THE STAT CREW SYSTEM





##	Player	min	fgm	fga	pct	3fgm	3fga	pct	ftm	fta	pct	oreb	dreb	treb	pf	а	to	blk	stl	pts
12	Brooks Jr., Keion	40	4.9	10.5	.472	0.4	1.6	.263	1.4	2.3	.630	2.6	5.8	8.4	3.9	0.5	2.1	1.1	0.9	11.7
14	Canada, Brennan	40	0.0	0.0	.000	0.0	0.0	.000	0.0	0.0	.000	0.0	0.0	0.0	0.0	0.0	13.3	0.0	0.0	0.0
00	Hagans, Ashton	40	4.3	10.7	.404	0.6	2.5	.258	4.6	5.7	.810	0.3	4.4	4.7	3.1	7.7	4.1	0.2	2.3	13.9
33	Jordan, Ben	40	0.0	40.0	.000	0.0	0.0	.000	0.0	0.0	.000	0.0	0.0	0.0	0.0	0.0	0.0	0.0	0.0	0.0
10	Juzang, Johnny	40	3.3	8.9	.377	1.6	4.9	.326	1.1	1.4	.833	1.5	4.7	6.2	3.2	1.0	1.7	0.2	0.6	9.4
03	Maxey, Tyrese	40	5.6	13.1	.427	1.2	4.2	.292	3.7	4.5	.833	0.4	4.5	5.0	2.8	3.7	2.5	0.4	1.0	16.2
23	Montgomery, EJ	40	4.2	8.2	.518	0.1	0.4	.167	1.7	2.5	.667	2.9	6.1	9.0	4.6	1.0	1.7	1.8	0.7	10.2
05	Quickley, Immanuel	40	5.6	13.5	.416	2.5	5.9	.428	5.8	6.3	.923	0.6	4.5	5.1	2.8	2.3	1.9	0.2	1.1	19.5
04	Richards, Nick	40	7.1	11.0	.644	0.0	0.0	.000	4.7	6.3	.752	3.5	7.0	10.5	4.3	0.3	2.1	2.9	0.1	19.0
01	Sestina, Nate	40	4.1	8.8	.463	1.6	3.9	.407	2.0	2.6	.750	2.9	4.8	7.7	5.3	1.7	1.4	1.2	0.9	11.6
13	Welch, Riley	40	0.0	13.3	.000	0.0	0.0	.000	0.0	0.0	.000	0.0	0.0	0.0	0.0	0.0	0.0	0.0	26.7	0.0
02	Whitney, Kahlil	40	4.0	10.7	.371	0.7	2.8	.250	1.7	4.0	.435	2.4	2.9	5.4	4.0	1.4	2.6	0.5	0.9	10.4
	Total	40	25.4	55.1	.461	5.0	14.7	.343	17.9	22.5	.797	9.6	26.8	36.4	18.2	13.3	12.4	4.9	5.2	73.8
	Opponents	40	22.9	58.2	.394	6.8	22.3	.307	12.8	18.7	.688	10.7	21.5	32.2	19.4	10.7	11.9	3.1	5.0	65.6

Note: All statistics are pro-rated based on an average per 40-minute game.