

# KENTUCKY

2018-19 MEN'S BASKETBALL





### KENTUCKY WILDCATS (30-7, 15-3)

@KentuckyMBB 🏏 🕴 🌀



### HE BASICS



### Season Breakdown Overall - 30-7, 15-3 SEC In NCAA Tournament: Elite Eight In SEC Tournament: Semifinals Longest Winning Streak: 10

Record vs. AP Top 25 Teams: 7-5

### John Calipari

Overall Record: 750-211\* Record at UK: 305-71

Seasons at UK: 10

\*on-court record



### BY THE NUMBERS

2.293

All-time wins, NCAA leader

129

NCAA Tournament wins, most in history

+9.4

Rebound margin, which ranked fourth nationally

.935

Tyler Herro's school record free-throw pct.

### TALE OF THE TAPE

UK	STAT	OPP.
75.8	Points PG	64.7
38.5	Rebounds PG	29.2
13.5	Assists PG	11.1
4.8	Blocks PG	3.0
5.9	Steals PG	5.8
12.6	Turnovers PG	12.1
.477	FG Pct.	.400
.354	3-Pt FG Pct.	.343
.739	FT Pct.	.705
1.1	Assist-to-TO Ratio	0.9
11.6	Offensive Rebs. PG	9.2

### **UK LEADERS**

STAT	PLAYER	#
Points*	PJ Washington	15.2
Rebounds*	PJ Washington	7.5
Off. Rebs.*	Reid Travis	2.7
Def. Rebs.*	PJ Washington	5.2
Assists*	Ashton Hagans	4.3
Blocks*	Nick Richards	1.3
Steals*	Ashton Hagans	1.6
Minutes*	Tyler Herro	32.6
3-Pointers	Tyler Herro	60
FG Pct.	Nick Richards	.598
3FG Pct.	PJ Washington	.423
FT Pct.	Tyler Herro	.935
		at .

### **KENTUCKY AWARD WINNERS**



### ASHTON HAGANS

6-3 • 192 • GUARD • FRESHMAN CARTERSVILLE, GA. I NEWTON

SEC Co-Defensive Player of the Year (Coaches) | SEC All-Defensive Team | The Athletic's All-Glue Team | CollegeInsider.com Kyle Macy Freshman All-America and Lefty Driesell Defensive All-America | Two-time SEC Freshman of the Week



### KELDON JOHNSON

6-6 • 211 • GUARD • FRESHMAN SOUTH HILL, VA. | OAK HILL ACADEMY

SEC Freshman of the Year (coaches) | All-SEC Second Team (coaches) | All-SEC Freshman Team | Basketball Times All-Freshman First Team | Three-time SEC





### TYLER HERRO

6-5 • 195 • GUARD • FRESHMAN MILWAUKEE | WHITNALL HIGH SCHOOL

SEC Newcomer of the Year (AP) | All-SEC Second Team (AP/coaches) | All-SEC Freshman Team | NCAA Midwest Region All-Tournament Team | Basketball Times All-Freshman and Kyle Macy All-America | Three-time SEC FOW





### REID TRAVIS

6-8 • 238 • FORWARD • GRADUATE STUDENT MINNEAPOLIS | STANFORD

Senior CLASS Award finalist | Senior CLASS Award All-America Team | Concluded collegiate career with 1,786 career points, 987 rebounds, 83 steals and 44 blocks



### PJ WASHINGTON

6-8 • 228 • FORWARD • SOPHOMORE DALLAS | FINDLAY PREP

NCAA Consensus All-America Third Team (AP, USBWA, NABC, SN) | All-SEC First Team (AP/coaches) | Karl Malone Award finalist | Wooden Award National Ballot | NCAA Midwest Region All-Tournament Team | Two-time SEC POW

### **SEASON IN REVIEW**

Kentucky finished the season with a 30-7 record -- the fifth 30-win season under John Calipari -- and with another appearance in the Elite Eight, the seventh in Calipari's 10 seasons at UK

UK has appeared in the NCAA Tournament 58 times, the most all-time

The Wildcats own the most wins (30), Final Four appearances (four), Elite Eight appearances (seven) and Sweet 16 appearances (eight) since Calipari took over in 2009-10

With a 3-1 march through the NCAA Tournament this season, UK now owns a 129-52 all-time record in NCAA Tournament action, with its .713 winning percentage the fourth best in NCAA history. UK is 31-8 (.795) under the direction of Calipari

With 31 tournament wins as UK's head coach, Calinari moved past Adolph Rupp (30) for the most NCAA Tournament wins in school history during the 2019 NCAA Tournament run

PJ Washington raked in the awards this season, headlined by NCAA Consensus All-America Third Team honors, All-SEC First Team selection and making the John R. Wooden Award National Ballot

Keldon Johnson was tabbed SEC Freshman of the Year by the league's coaches, Tyler Herro won SEC Newcomer of the Year from the Associated Press and Ashton Hagans was tabbed SEC Co-Defensive Player of the Year by the league

Five underclassmen have declared for the 2019 NBA Draft. Washington, Herro and Johnson have announced they will forgo their remaining eligibility and remain in the draft. EJ Montgomery and Nick Richards are "testing the waters" and have the option to return

UK has added six newcomers to the 2019-20 roster to this point with five highly touted freshman and a graduate trasnfer. The spring signing period ends May 15



HOME GAMES IN CAPS

\*SEC conference game

^Fxhihition

<sup>1</sup>State Farm Champions Classic (Indianapolis | Bankers Life Fieldhouse)

<sup>2</sup>Ohio Valley Hardwood Showcase (Rupp Arena | Lexington, Ky.) <sup>3</sup>Citi Hoops Classic (Madison Square Garden | New York)

<sup>4</sup>CBS Sports Classic (United Center | Chicago)

<sup>5</sup>SEC/Big 12 Challenge (Rupp Arena | Lexington, Ky.) <sup>6</sup>SEC Tournament (Bridgestone Arena | Nashville, Tenn.) <sup>7</sup>NCAA Tournament (VyStar Veterans Memorial Arena |

Jacksonville, Fla.) 8NCAA Tournament (Sprint Center | Kansas City, Mo.)



# **TV CHART**



HAGANS Freshman | Guard 6-3 | 192 Cartersville, Ga. Newton **y** @H23Ash @@ashton.hagans



Johnson Freshman | Guard 6-6 | 211 South Hill, Va. Oak Hill Academy @keldonjohnson



RICHARDS Sophomore | Forward 6-11 | 244 Kingston, Jamaica The Patrick School @iamnickrichards @nickrichards\_ @iamnickrichards



QUICKLEY Freshman | Guard 6-3 | 185 Havre de Grace, Md. The John Carroll School @@immanuelquickley\_



DAVID Senior | Guard 6-2 | 188 Pittsburgh Mt. Lebanon @JonnyDavid @idavid010 @JonnyDavidUK10



CALIPARI Junior | Guard 6-0 | 179 Franklin Lakes, N.J. MacDuffie School @bradcalipari @brad.calipari Ä @bradcalipari



BAKER JR. R-Freshman | Guard 6-4 | 192 Menifee, Calif. Eleanor Roosevelt @jemarlbakerjr @jemarlbakerjr



HERRO Freshman | Guard 6-5 | 195 Milwaukee Whitnall @raf\_tyler @ molimitherro



ZAN PAYNE Freshman | G/F 6-4 | 240 Lexington, Ky. Lexington Catholic @youngpayne2321 @ @alexander.payne23



TRAVIS Graduate | Forward 6-8 | 238 Minneapolis Stanford University @2ReidTravis2 @ @reid\_travis\_22



MONTGOMERY Freshman | Forward 6-10 | 225 Fort Pierce, Fla. Wheeler @E\_Montomery @\_mont23



Washington Sophomore | Forward 6-8 | 228 Dallas Findlay Prep @PJWashington @pj\_washington



Head Coach 10th Season @UKCoachCalipari @ @UKCoachCalipari @UKCoachCalipari



Assoc. Head Coach Fifth season as associate HC



**Assistant Coach** Fourth season as assistant @CoachTonyBarbee



**Assistant Coach** Fifth season at UK Third season as assistant @UKCoachJustus @ @UKCoachJustus



Special Asstistant Third season as special asst.

### **Pronunciation Guide**

JEMARL Baker (Jamal) Brad/John CALIPARI (cal-uh-PEAR-ee) Ashton HAGANS (HAY-Gens)

					NUS
ALP	HABETICAL				
No.	NAME	Pos.	Нт.	WT.	CL.
13	Jemarl Baker Jr.	G	6-4	192	R-Fr.
12	Brad Calipari	G	6-0	179	Jr.
10	Jonny David	G	6-2	188	Sr.
2	Ashton Hagans	G	6-3	192	Fr.
14	Tyler Herro	G	6-5	195	Fr.
3	Keldon Johnson	G	6-6	211	Fr.
23	EJ Montgomery	F	6-10	225	Fr.
21	Zan Payne	G/F	6-4	240	Fr.
5	Immanuel Quickley	G	6-3	185	Fr.
4	Nick Richards	F	6-11	244	So.
22	Reid Travis	F	6-8	238	Gr.
25	PJ Washington	F	6-8	228	So.

Head Coach: John Calipari (Clarion, 1982) Associate Head Coach: Kenny Payne (Louisville, 2003) Assistant Coaches: Tony Barbee (UMass, 1993) Joel Justus (UNC Wilmington, 2004)

Special Asst. to the Head Coach: John Robic (Denison, 1986) Assoc. AD/Basketball Operations: Chris Woolard (UCLA, 1997)

Roster

LΡ	HABETICAL					
o.	NAME	Pos.	Нт.	WT.	CL.	HOMETOWN (PREVIOUS SCHOOL)
3	Jemarl Baker Jr.	G	6-4	192	R-Fr.	Menifee, Calif. (Eleanor Roosevelt)
2	Brad Calipari	G	6-0	179	Jr.	Franklin Lakes, N.J. (MacDuffie School)
)	Jonny David	G	6-2	188	Sr.	Pittsburgh (Mt. Lebanon)
	Ashton Hagans	G	6-3	192	Fr.	Cartersville, Ga. (Newton)
1	Tyler Herro	G	6-5	195	Fr.	Milwaukee (Whitnall)
	Keldon Johnson	G	6-6	211	Fr.	South Hill, Va. (Oak Hill Academy)
3	EJ Montgomery	F	6-10	225	Fr.	Fort Pierce, Fla. (Wheeler)
1	Zan Payne	G/F	6-4	240	Fr.	Lexington, Ky. (Lexington Catholic)
	Immanuel Quickley	G	6-3	185	Fr.	Havre de Grace, Md. (The John Carroll School)
	Nick Richards	F	6-11	244	So.	Kingston, Jamaica (The Patrick School)
2	Reid Travis	F	6-8	238	Gr.	Minneapolis (Stanford University)
5	PJ Washington	F	6-8	228	So.	Dallas (Findlay Prep)

Director of Basketball Admin.: Will Barton (Kentucky, 2013) Strength Coach: Robert Harris (Kentucky State, 2009) Athletic Trainer: Chris Simmons (Memphis, 2002) Equipment Manager: Mark Evans (Kentucky, 2013) Recruiting Analyst: Brady Kennedy (Kentucky, 2016)

# **POLLS, STATS, MEDIA INFO**

### Communications & PR Staff



### **Eric Lindsey**

Director

Cell - 859.619.0944 Email - eric.lindsey@uky.edu



### **Deb Moore**

Associate Director Cell - 859.559.5781

Email - deb.moore@uky.edu



### Jake Most

Assistant Director Cell - 516.996.3229

Email - jake.most@uky.edu

### **Media Information**

#### CREDENTIAL REQUESTS

Requests for single-game credentials should be made as far in advance as possible and no later than five days prior to game day online at sportssystems.com/Kentucky.

### **CREDENTIAL CRITERIA**

The University of Kentucky's decision to issue credentials to a media outlet for the purposes of covering a UK basketball home or away event is determined by a variety of factors. They include

- Amount of coverage given to Kentucky throughout the season
- Intention/ability to cover all 22 sports at Kentucky
- Distribution/size of publication: free, subscription, sale on newsstands, website traffic, etc.
- Radio or TV station program format and size of
- Length of existence of the publication, amount of original copy generated, number of full-time employees of the publication and the journalistic experience of the reporter(s)
  Attendance at Kentucky media sessions, including
- Olympic sport opportunities Space availability
- Professionalism, which includes but is not limited to conduct at games, press conferences, practices, on social media, etc.

The University of Kentucky has the right to revoke credentials

### INTERVIEW POLICIES-GENERAL

All interviews with University of Kentucky basketball players or staff members must be arranged through the Communications and public relations office. Media should never contact a player or coach directly

The Wildcat Coal Lodge, dormitories, team locker rooms and other team quarters are private team areas. Media members are not permitted in these areas unless accompanied by appropriate university personnel

### PRACTICE/PRESS CONFERENCES

Other than announced exceptions, UK basketball practices are closed to the media. UK will accept requests to attend practice. All requests must be made by 10 a.m. the day before the practice. In cases in which practices are open to the media, no cell phones are allowed in the practice facility.

Player interviews are conducted prior to practices the day before a game and will be available to all UK media in the Joe Craft Center lower-level lobby. UK will accept requests for player interviews, but they must be submitted 24 hours prior to the scheduled availability

Coach John Calipari or an assistant coach will meet with members of the media immediately following player interviews in the lower level lobby of the Joe Craft Center

Gameday shoot-arounds are closed to the media.

### TELEPHONE PLAYER INTERVIEWS

Telephone interviews are available to the media on a call-back basis. Individual player and coach telephone numbers will not be given to members of the media.

Players are instructed not to conduct interviews when contacted directly by telephone. The communications and public relations office will arrange for telephone interviews at a time most convenient for the student-athlete

Other special requests are handled on a case-by-case basis.

### **POSTGAME INTERVIEWS**

Following each game, there is a cooling-off period, during which time the players shower and dress. Approximately 10 minutes after the game ends. Coach Calipari conducts his postgame press conference while a player is taken to the UK Sports Network

Following Coach Calipari's press conference and the cooling-off period, selected UK players are brought to the media interview

### **Associated Press Top 25** March 18

- 1. Duke (58)
- 2. Virginia (5)
- 3. North Carolina
- 4. Gonzaga (1)
- 5. Michigan State
- 6. Tennessee
- 7. Kentucky
- 8. Michigan
- 9. Texas Tech
- 10. Florida State 11. Houston
- 12. ISU
- 13. Purdue
- 14. Auburn
- 15. Buffalo
- 16. Virginia Tech
- 17. Kansas
- 18. Kansas State
- 19. Wofford
- 20. Nevada
- 21. Wisconsin
- 22. Cincinnati
- 23. Villanova
- 24. Iowa State
- 25. Utah State

Receiving Votes: Marquette, Maryland, Mississippi State, Murray State, New Mexico State, UCF, Louisville, VCU, Seton Hall, Old Domininon, Liberty

### **USA Today Coaches Poll** April 9

- 1. Virginia (32)
- 2. Texas Tech
- 3. Michigan State
- 4. Duke
- Auburn
- 6. Gonzaga
- 7. Kentucky
- 8. Purdue
- 9. North Carolina
- 10. Tennessee
- 11. Michigan
- 12. Houston
- 13. Florida State
- 14. Virginia Tech
- 15. LSU
- 16. Kansas
- 17. Buffalo
- 18. Wofford
- 19. Kansas State
- 20. Villanova
- 21. Oregon
- 22. Maryland
- 23. Nevada
- 24. Wisconsin
- 25. Iowa State

Receiving Votes: UCF, Cincinnati, Murray State, Marquette, Washington, Baylor, Iowa, Utah State, UC Irvine, Oklahoma, Louisville, Liberty, Ohio State, Arizona State, Seton Hall, ississippi State, Florida, Minnesota, Texas

### **Team Rankings**

Category	Stat	SEC [NCAA
Scoring	75.8	5th [89th]
Scoring Defense	64.7	2nd [29th]
Scoring Margin	+11.1	2nd [21st]
Free Throw %	.739	4th [68th]
Field Goal %	.477	2nd [28th]
Field Goal % Def.	.400	1st [19th]
3-Point FG %	.354	7th [122nd]
3-Point FG % Def.	.343	9th [189th]
Rebounding Off.	38.5	2nd
Rebounding Def.	29.2	1st
Rebounding Margin	+9.4	1st [4th]
Blocks Per Game	4.8	5th [21st]
Assists Per Game	13.5	6th [164th]
Steals Per Game	5.9	10th [212th]
Turnover Margin	-0.5	9th [210th]
Assist/TO Ratio	1.1	6th [140th]
Off. Rebs. Per Game	11.6	5th [69th]
Def. Rebs. Per Game	26.9	2nd [60th]
Def. Rebound %	.745	1st
Off. Rebound %	.368	1st
3-Point FG Per Game	5.8	14th [323rd]

### **Individual Rankings**

Category/Player	Stat	SEC [NCAA]
Assists Per Game/Hagans	4.3	7th [114th]
Asst. to TO Ratio/Hagans	1.7	7th [171st]
Def. Rebs. Per Game/Washington	5.2	6th [155th]
Double-Doubles/Washington	9	5th [80th]
Field-Goal Pct./Washington	.522	3rd [71st]
Field-Goal Pct./Herro	.462	9th [193rd]
Minutes Per Game/Herro	32.6	9th
Off. Rebs. Per Game/Travis	2.7	5th [82nd]
Points Per Game/Washington	15.2	11th
Points Per Game/Herro	14.0	13th
Points Per Game/Johnson	13.5	T19th
Rebounds Per Game/Washington	7.5	6th [144th]
Rebounds Per Game/Travis	7.2	10th [192nd]
Steals Per Game/Hagans	1.6	8th [104th]

### **Key Upcoming Dates**

- May 15-19 | NBA Draft Combine | Chicago
- May 29 | NCAA deadline to return to school for players in the NBA Draft
- June 6 | Second semester of summer classes begins
- June 10 | NBA Draft early withdrawal deadline
- June 20 | NBA Draft | Barclays Center | Brooklyn, N.Y.
- Aug. 26 | First day of fall classes
- Nov. 5 | 2019-20 season opener vs. Michigan State | Madison Square Garden | New York

Team	SEC Record	Overall Record	Games Back
LSU	16-2 (.889)	28-7 (.800)	-
Kentucky	15-3 (.833)	30-7 (.811)	1.0
Tennessee	15-3 (.833)	31-6 (.838)	1.0
South Carolina	11-7 (.611)	16-16 (.500)	5.0
Auburn	11-7 (.611)	30-10 (.750)	5.0
Mississippi State	10-8 (.556)	23-11 (.677)	6.0
Ole Miss	10-8 (.556)	20-13 (.606)	6.0
Florida	9-9 (.500)	20-16 (.556)	7.0
Arkansas	8-10 (.444)	18-16 (.529)	8.0
Alabama	8-10 (.444)	18-16 (.529)	8.0
Texas A&M	6-12 (.333)	14-18 (.438)	10.0
Missouri	5-13 (.278)	15-17 (.469)	11.0
Georgia	2-16 (.111)	11-21 (.344)	14.0
Vanderbilt	0-18 (.000)	9-23 (.281)	16.0

SEC Standings

### **Summer Camps**

- 2019 John Calipari Father/Son Camps June 7-8, June 14-15, June 28-29
- 2019 John Calipari Overnight Camps June 16-19, June
- 2019 John Calipari Basketball Fantasy Experience -Oct. 18-20



### Honoring the Cats

Jonny David
• SEC Community Service Team

### **Ashton Hagans**

- CollegeInsider.com Kyle Macy Freshman All-America
- CollegeInsider.com Lefty Driesell Defensive
- All-America Team
- The Athletic All-Glue Team
  SEC Co-Defensive Player of the Year
- (Coaches)
   All-SEC Defensive Team
- Naismith National Defensive Player of the Year Semifinalist
- SEC Freshman of the Week (Jan. 14)
  SEC Freshman of the Week (Dec. 24)

### Tyler Herro

- NCAA Midwest Region All-Tournament Team
   Basketball Times All-Freshman First Team
   CollegeInsider.com Kyle Macy Freshman
- All-America Team

   USBWA All-District IV Team
- SEC Newcomer of the Year (AP)
   All-SEC Second Team (Coaches)
- All-SEC Freshman Team (Coaches)
  SEC Freshman of the Week (March 11)
- SEC Freshman of the Week (Jan. 21). USBWA Wayman Tisdale National Freshman
- of the Week (Jan. 2)
- NCAA.com National Player of the Week (Dec. 31)
- Bluegrass Sports Commission MVP of UK-Louisville Game (Dec. 29)
- SEC Freshman of the Week (Dec. 31)
   Jerry West Award Preseason Watch List

### Keldon Johnson

- Basketball Times All-Freshman First Team
   SEC Freshman of the Year (Coaches)
- All-SEC Second Team (Coaches) All-SEC Freshman Team (Coaches)
- Julius Erving Award Midseason Finalist
   SEC Freshman of the Week (Jan. 28)
- John R. Wooden Award Midseason Top 25
- SEC Freshman of the Week (Dec. 17)
   SEC Freshman of the Week (Nov. 26)
- John R. Wooden Award Preseason Top 50
   Citizen Naismith Trophy Early Season Watch
- Julius Erving Award Preseason Watch List

### **Nick Richards**

Kareem Abdul-Jabbar Award Preseason

### Reid Travis

- 3x3U National Championship Late Season Watch List
- Senior CLASS Award Finalist
- Senior CLASS Award All-America First Team
   Lute Olson Award Midseason Watch List
- John R. Wooden Award Preseason Top 50
  NABC Division I Player of the Year Watch List
- · Citizen Naismith Trophy Early Season Watch List Preseason AP All-American Honorable
- Preseason All-SEC First Team
- Karl Malone Award Preseason Watch List

### PJ Washington

- NCAA Consensus All-America Third Team
- NCAA Midwest Region All-Tournament Team
   AP All-America Third Team
- NABC All-America Third Team
   NABC All-District 21 First Team
- USBWA All-America Third Team
   USA Today All-America Second Team
- · Sports Illustrated All-America Third Team
- Basketball Times All-America Third Team
- CollegeInsider.com Lute Olson All-America
   USBWA All-District IV Team

- All-SEC First Team (Coaches/AP)
   Sporting News All-America Third Team
   John R. Wooden Award National Ballot
- Karl Malone Award Finalist
  Citizen Naismith Trophy Semifinalist
- USBWA Oscar Robertson National Player of the Week (Feb. 19)
- SEC Player of the Week (Feb. 18)
   Citizen Naismith Trophy Midseason Watch
- Karl Malone Award Midseason Watch List • SEC Co-Player of the Week (Feb. 4)
- John R. Wooden Award Preseason Top 50
   NABC Division I Player of the Year Watch List
- · Citizen Naismith Trophy Early Season Watch
- Preseason All-SEC Second Team
   NBC Sports Preseason All-America Fourth
- Karl Malone Award Preseason Watch List

### **Kentucky Makes Another Elite Eight Appearance**

Kentucky made its nation-leading 58th all-time appearance and sixth straight in the NCAA Tournament in 2019 (59 on-court appearances as the 1988 appearance was vacated) and its 34th Elite Eight since 1951 (the first year when teams had to win one game to advance to the regional finals). The 34 Elite Eight berths are more than any other school.

The Wildcats, the No. 2 seed in the Midwest, earned their way to the regional finals by defeating Abilene Christian 79-44 and Wofford 62-56 in Jacksonville, Florida, before earning a 62-58 win over Houston in Kansas City, Missouri. UK lost in overtime to Auburn to end the season.

UK has advanced to the Elite Eight in seven of Calipari's 10 seasons. No other school has as many Elite Eight appearances as the Wildcats since Calipari took the reins. Calipari is 6-6 all-time in Elite Eight games, including 4-3 as UK's coach.

Kentucky owns a 129-52 record all-time in NCAA action, with its .713 winning percentage the fourth best in NCAA history. UK is 31-8 (.795) in NCAA Tournament games under the direction of Calipari. Calipari is 56-19 (.747) as a head coach in NCAA Tournament games. With 31 tournament wins as UK's head coach, he moved past Adolph Rupp (30) for most NCAA Tournament wins in program history during the 2019 run.

Since Calipari took over the reins at UK, the Wildcats lead the country in:

- NCAA Tournament wins (31)
- Final Four appearances (four)
- Elite Eight appearances (seven)
- Sweet 16 appearances (eight)

### Five Underclassmen Declare for NBA Draft; Two Eligible to Return

Five Kentucky underclassmen -- Tyler Herro, Keldon Johnson, EJ Montgomery, Nick Richards and PJ Washington -- declared for the 2019 NBA Draft. Of the five, Herro, Johnson and Washington announced they will stay in the draft and forgo their remaining collegiate eligibility. Montgomery and Richards are testing the waters and could return to UK depending on the feedback they receive during the draft evaluation process.

Under new NCAA rules, players can sign with an NCAA-certified agent, receive feedback and still return to school. Players have until May 29 (10 days after the NBA Draft Combine) to make a final decision as to whether they wish to remain in the draft or return to school.

The five players accounted for 58.7 percent of UK's minutes in 2018-19, 65.4 percent of the scoring, 64.6 percent of the rebounding, 47.1 percent of the assists, 83.0 percent of the blocks and 53.2 percent of the steals.

Should all five stay in the NBA Draft, it would tie for the second-most underclassmen Kentucky has had eligible for one draft. The 2014-15 Wildcats had seven underclassmen enter the draft, six of who were drafted and all seven of whom have played in an NBA game. Last year, five underclassmen were in the draft pool with four earning selection and all five appearing on an NBA roster in 2018-19.

The 2019 NBA Draft will be held June 20 at the Barclays Center in Brooklyn, New York. The NBA Draft Combine is slated for May 15-19 in Chicago, although it hasn't been determined who will participate in it yet.

Since Calipari joined the UK program for the 2009-10 season, UK has produced 35 NBA Draft picks over nine seasons, nearly twice as many as the next-closest school (Duke). Included in the 35 are 26 first-rounders, three No. 1 overall picks and 19 lottery selections.

Of the 25 players at UK who have declared for the NBA Draft after their freshman seasons, 23 have been first-round draft picks. All 25 have played a game in the NBA.

### **Other Roster Moves**

Kentucky will lose two players, graduate student Reid Travis and senior walk-on Jonny David, as they've exhausted their collegiate eligibility. Redshirt freshman Jemarl Baker Jr. announced in April he will transfer from UK and has put his name in the NCAA transfer portal.

Travis played an important role at UK in his lone season in Lexington. The Stanford transfer averaged 11.2 points, 7.2 rebounds (second most on the team) and blocked 23 shots (more than his entire undergraduate career combined). He added valuable experience, leadership and a steady post presence and stepped up when the Wildcats needed him the most. He averaged 12.9 points and a team-best 8.7 rebounds in the 11 games he played in vs. Associated Press Top 25 opponents and 32.2 minutes per game, 11.0 points and 8.3 rebounds in UK's six postseason games after returning from a right knee sprain. He'll continue to pursue his graduate degree in sport leadership as he prepares for his professional basketball career. More information on Travis' season at UK is below.

David appeared in 34 career games at Kentucky and scored seven points. He made his lone start -- a memorable one -- on Senior Day this season. He's expected to receive his degree in kinesiology in May.

Baker appeared in 28 games during his redshirt freshman season with 64 points, 15 rebounds, 12 assists and 13 3-pointers. Known more for his ability to spread the floor with his outside shot, he earned his way on to the court this season and became a key reserve because of his ability to defend. The Menifee, California product made a solid impact in 2018-19 after missing the 2017-18 season with a knee injury. He missed the first eight games of the season but made his debut vs. Seton Hall and appeared in every game but one from that point forward.

### Help is on the Way with Highly Decorated Additions

Although Kentucky will have to endure significant roster losses from the 2018-19 team -- nothing the Wildcats aren't used to with their annual success in the NBA Draft -- help is on the way with another highly regarded signing class.

Kentucky will welcome one of the nation's top-ranked recruiting classes yet again. Although the signing period is not over yet and the Wildcats could still add additional players, UK currently has six newcomers in the fold (five high school signees and a graduate transfer).

Graduate transfer Nate Sestina and incoming freshmen Dontaie Allen, Keion Brooks, Brennan Canada (walk-on), Tyrese Maxey and Kahlil Whitney will all be eligible to play for Kentucky starting with the 2019-20 season. Allen, Brooks, Maxey and Whitney are among the top 100 players in the class of 2019.

In every season in the Calipari era, the Wildcats have signed a top-three recruiting class according to the Recruiting Services Consensus Index, which tallies major recruiting rankings and plugs them into a formula to calculate a consensus ranking. The 2019 team rankings have not been finalized vet.

UK can only comment on prospective student-athletes who have signed official paperwork to play at Kentucky.

- Allen 6-foot-6, 200 pounds | 2019 Kentucky Mr. Basketball | Averaged 42.9 points and 14.2 rebounds per game his senior season before a knee injury | Limited to just 13 games during his senior season after suffering a torn ACL in his left knee on Dec. 22 | Capped his high school career with 3,255 career points, which ranks 11th all-time in state history | His 1,228 career rebounds is the 22nd most in Kentucky history | Dropped 50 or more points in six of his first 12 games during his senior campaign | Averaged 31.8 points and 11.4 rebounds per game as a junior | Ranked as high as No. 55 by Rivals | First player from the state of Kentucky to sign a national letter of intent with UK since Dominique Hawkins and Derek Willis, who were both part of the class of 2013 (current freshman Zan Payne joined the team as a walk-on last spring and did not sign an NLI)
- Brooks 6-7, 200 pounds | USA Today All-USA Boys Basketball honorable mention | Recorded 15 points and six rebounds at Jordan Brand Classic | Played in the Allen Iverson Roundball Classic | Led La Lumiere School to the GEICO High School Nationals championship game | Guided La Lumiere to a 29-1 record | Averaged 20.1 points and 7.5 rebounds as a senior | Five-star prospect | Ranked as high as the No. 13 overall player in the 2019 class by 247Sports | ESPN and Rivals also consider him a top-40 prospect | Earned All-Nike League Second Team Honors after averaging 21.5 points and 7.0 rebounds last year on the EYBL circuit
- Canada 6-7, 195 pounds | Will join team as a walk-on | Averaged 15.0 points and 9.5 rebounds as a senior | Averaged double-figure scoring in each of his last three seasons | Totaled 1,371 points and 776 rebounds in his career | Two-year captain for George Rogers Clark High School | Posted 13 double-doubles as a senior | Kentucky All-10th Regional First Team selection | 10th Regional All-Tournament Team | Three-time All-District | Three-time All-District Tournament Team
- Maxey 6-4, 185 pounds | Played in McDonald's All American Game, Jordan Brand Classic and Nike Hoop Summit | Best performance was at the Jordan Brand Classic, where he posted 13 points, five rebounds and four assists | Tabbed Naismith High School Boys' All-America Second Team | Averaged 22.2 points per game, 6.3 boards, 3.6 assists and 1.7 steals per game as a senior | One of the leading scorers on the Nike summer circuit in 2018 | Ranked as high as No. 9 overall by Rivals, No. 11 by 2475ports and No. 12 by ESPN | Led USA Basketball to a gold



	50	018-19 Le	ad-Defic	it Com	par	ison		
Opponent	Biggest Lead	Biggest Deficit	Biggest Run	Changes	Ties	Led	Trailed	Result
vs. Duke	None	37 (2nd)	7-0	0	0	0:00	39:14	L, 118-84
S. ILLINOIS	12 (2nd)	8 (1st)	9-0	5	3	17:40	19:31	W, 71-59
N. DAKOTA	38 (2nd)	4 (1st)	15-0	5	2	35:45	1:32	W, 96-58
VMI	19 (2nd)	2 (1st)	12-0	8	6	31:53	2:20	W, 92-82
WINTHROP	26 (2nd)	1 (1st)	11-0	2	0	39:22	0:21	W, 87-74
TENNESSEE ST.	20 (2nd)	6 (1st)	11-0	3	2	29:28	8:45	W, 77-62
MONMOUTH	47 (2nd)	N/A	11-0	0	2	38:53	0:00	W, 90-44
UNCG	17 (2nd)	5 (1st)	10-0	5	5	16:52	19:45	W, 78-61
vs. Seton Hall	8 (1st)	4 (2nd)	8-0	13	11	24:19	7:40	L, 84-83 <sup>ot</sup>
UTAH	28 (2nd)	8 (1st)	13-0	2	2	33:21	5:06	W, 88-61
vs. N. Carolina	12 (2nd)	3 (1st)	5-0	2	4	35:33	2:53	W, 89-72
at Louisville	16 (2nd)	3 (1st)	11-0	3	3	36:24	1:09	W, 71-58
at Alabama	5 (1st)	11 (2nd)	10-0	10	9	10:10	25:49	L, 77-75
TEXAS A&M	14 (1st)	10 (1st)	13-0	1	0	30:13	8:09	W, 85-74
VANDERBILT	11 (2nd)	12 (1st)	7-0	1	2	18:48	19:52	W, 56-47
at Georgia	20 (2nd)	5 (1st)	11-0	3	3	30:52	6:14	W, 69-49
at Auburn	17 (2nd)	3 (1st)	11-0	7	7	32:25	4:17	W, 82-80
MISSISSIPPI ST.	21 (2nd)	4 (1st)	10-0	1	0	38:20	0:50	W, 76-55
KANSAS	10 (2nd)	10 (1st)	9-0	6	5	18:58	15:37	W, 71-63
at Vanderbilt	38 (2nd)	1 (1st)	14-0	4	1	37:19	1:22	W, 87-52
at Florida	11 (2nd)	11 (2nd)	14-0	7	4	7:17	31:25	W, 65-54
SOUTH CAROLIN		4 (1st)	10-0	7	5	29:53	8:01	W, 76-48
at Mississippi S		2 (1st)	9-0	5	4	32:40	3:18	W, 71-67
LSU	9 (2nd)	5 (2nd)	6-0	10	7	28:06	8:19	L, 73-71
TENNESSEE	24 (2nd)	2 (1st)	16-0	1	0	38:36	0:28	W, 86-69
at Missouri	20 (2nd)	3 (1st)	8-0	3	1	37:43	0:42	W, 66-58
AUBURN	33 (2nd)	2 (1st)	18-0	3	0	37:18	2:26	W, 80-53
ARKANSAS	6 (2nd)	15 (2nd)	12-0	2	2	12:37	24:46	W, 70-66
at Tennessee	6 (1st)	20 (2nd)	7-0	5	1	3:08	35:42	L, 71-52
	8 (1st)	6 (1st)	8-0	9	11		14:04	W, 80-76
at Ole Miss						20:12		
FLORIDA	12 (2nd)	3 (1st)	9-0	7	4	30:10	6:32	W, 66-57
vs. Alabama	18 (2nd)	2 (1st)	11-0	3	3	35:53	0:51	W, 73-55
vs. Tennessee	8 (2nd)	5 (1st)	6-0	15	9	22:46	13:52	L, 82-78
vs. ACU	36 (2nd)	0	11-0	0	0	39:20	0:00	W, 79-44
vs. Wofford	9 (2nd)	6 (1st)	8-0	3	8	16:00	18:41	W, 62-56
vs. Houston	13 (1st)	3 (1st)	7-0	11	6	28:06	6:23	W, 62-58
vs. Auburn	11 (1st)	7 (OT)	7-0	5	3	21:28	17:56	L, 77-71 <sup>ot</sup>
BIGGEST/MOST	47	37	18-0	15	11	39:22	39:14	
TOTALS						997:48	383:52	

medal at the 2018 FIBA Americas Championship

• Sestina - 6-9, 245 pounds | Graduate transfer from Bucknell | All-Patriot Second Team selection in 2019 | Averaged 15.8 points, team-high 8.5 rebounds and 1.1 blocks | Shot 53.6 percent in 2018-19 with 41 3-pointers | Made 38.0 percent of his 3-point shots | Scored in double figures in 27 of 31 games for Bucknell | Posted 11 double-doubles | Scored 20 or points in 10 games | Patriot League All-Tournament Team in 2019 | Ranked sixth in the Patriot League in scoring and second in rebounding

• Whitney - 6-7, 200 pounds | Selected for the McDonald's All American Game, Jordan Brand Classic and Allen Iverson Roundball Classic | Scored 38 points in the Iverson Classic and was named co-MVP | Tabbed Naismith High School Boys' All-America Third Team | Averaged 19.4 points and 5.7 rebounds for Roselle Catholic High School (same high school as former Wildcat Isaiah Briscoe) | Scored double figures in all 29 games his senior season with 11 games of 20 or more points | Highest-rated UK signee in 2019 class, checking in as high as No. 7 in 247Sports rankings | Rivals tabs him at No. 8 and ESPN rated him No. 11 | Averaged 21.1 points and 7.2 rebounds on last summer's Nike circuit

### **UK Played One of Nation's Best Schedules**

Kentucky's schedule, as it is every season under John Calipari, was one of the best in the country in 2018-19.

UK finished the season with the fifth-toughest schedule in the NCAA's final NET rankings with 20 games vs. quadrant one teams. Kentucky's 2018-19 schedule featured 16 games vs. opponents ranked or receiving votes in the final Associated Press Top 25.

The Wildcats answered the challenge by playing some of their best basketball against their best competition, boasting a 14-6 record vs. quadrant one teams and a 7-5 mark vs. teams that were ranked in the AP Top 25 at the time of the game.

That included the victory over top-ranked Tennessee on Feb. 16 and a three-game buzzsaw vs. then-No. 14/12 Auburn on the road, then-No. 22/22 Missis-sippi State and then-No. 9/10 Kansas at home in January that the Wildcats went 3-0 against. It marked the first time since the 2015 NCAA Tournament UK faced three consecutive foes ranked inside the AP Top 25 and the first time in the regular season since the final three games of the 2005-06 regular season.

In the nonconference portion of the schedule, Kentucky faced the likes of Duke (Nov. 6) in Indianapolis in the State Farm Champions Classic, Seton Hall (Dec. 8) in Madison Square Garden in the Citi Hoops Classic, Utah (Dec. 15) in Rupp Arena, North Carolina (Dec. 22) in Chicago in the CBS Sports Classic and concluded December with a road game at Louisville (Dec. 29). Four of UK's nonconference opponents made this season's NCAA Tournament field.

And that's just the nonconference slate. The SEC had seven teams in the NCAA Tournament and UK played three of those teams at least twice and two of them three times. Four SEC teams ranked in the final regular-season AP Top 25 poll, including three in the top 10. In mid-January, six teams were in the AP Top 25 for the first time since Jan. 21, 2003.

Three of Kentucky's four NCAA Tournament opponents were ranked in the AP Top 25.

### Hold Them to 55 Points, 40 Percent

Defense has always been a recipe for success for the Wildcats under John Calipari. The special ingredient: 55 points. UK is a perfect 74-0 under Calipari when holding the opponent to 55 points or fewer, including 10-0 this season. The Wildcats are 173-7 (.961) under Calipari when limiting the opponent to 63 points or less. Kentucky's 61-59 loss to Tennessee in 2017-18 snapped a 60-game winning streak when holding the opponent to 63 or less.

Kentucky has also fared well when it keeps its opponents to 40 percent or less from the floor. UK is 187-16 (.921) against opponents under Calipari when its field-goal percentage is 40 percent or lower, including 18-1 this season (Auburn shot 40.0 percent in the final game to hand the Wildcats their lone loss).

This UK team contributed considerably to those stingy defensive numbers (see next section) ...

### **Defense Set Kentucky Apart**

After some early-season struggles on the defensive end, especially on the perimeter, this Kentucky team found the look of John Calipari's past teams: stingy, physical and dominant.

The Wildcats' defense turned it up a notch during a 10-game winning streak in conference play. UK's field-goal defense, 3-point defense, steals per game and – the most important defensive statistic –- points allowed per game all showed significant improvement during that run, which included wins over three Associated Press Top 25 opponents, key road victories and against league foes at or near the top of the SEC standings.

Kentucky held seven of 10 opponents to less than 40-percent shooting during the stretch, which is almost always a recipe for success for Calipari's teams (see above note). Over the final five games, UK put together the longest such streak of limiting opponents to 40 percent or less since the 2017-18 team concluded the season on a stretch of six such games.

Seven of those 10 opponents were also limited to 63 points or less. The Wildcats delivered Mississippi State (in Rupp), Georgia, Vanderbilt (in Rupp), South Carolina and Auburn (in Rupp) their season-low point totals at the time. That included holding two straight opponents to 50 points or less (47 to Van-



### **CATS IN THE NBA**

At the beginning of the 2018-19 season, 31 former Wildcats were on an opening-day roster, more than any other school in the country. The following list details all 33 former Wildcats who appeared in the NBA this season and the most recent roster they were listed on.

Name	Team
Bam Adebayo	Miami Heat
Eric Bledsoe	Milwaukee Bucks
Devin Booker	Phoenix Suns
Isaiah Briscoe	Orlando Magic
Willie Cauley-Stein	Sacramento Kings
DeMarcus Cousins	Golden State Warriors
Anthony Davis	New Orleans Pelicans
Hamido Diallo	Oklahoma City Thunder
De'Aaron Fox	Sacramento Kings
Wenyen Gabriel	Sacramento Kings
Shai Gilgeous-Alexander	Los Angeles Clippers
Andrew Harrison	New Orleans Pelicans
Isaac Humphries	Atlanta Hawks
Terrence Jones	Houston Rockets
Enes Kanter	Portland Trail Blazers
Michael Kidd-Gilchrist	Charlotte Hornets
Brandon Knight	Cleveland Cavaliers
Kevin Knox	New York Knicks
Skal Labissiere	Portland Trail Blazers
Trey Lyles	Denver Nuggets
Darius Miller	New Orleans Pelicans
Jodie Meeks	Toronto Raptors
Malik Monk	Charlotte Hornets
Jamal Murray	Denver Nuggets
Nerlens Noel	Oklahoma City Thunder
Patrick Patterson	Oklahoma City Thunder
Alex Poythress	Atlanta Hawks
Julius Randle	New Orleans Pelicans
Rajon Rondo	Los Angeles Lakers
Karl-Anthony Towns	Minnesota Timberwolves
Tyler Ulis	Chicago Bulls
Jarred Vanderbilt	Denver Nuggets
John Wall	Washington Wizards

Several former Wildcats are among the NBA league leaders in the major statistical categories. Stats are through the regular season. Former UK players are in BOLD.

Points Per Game

1. James Harden (Rockets) - 36.1 17. Devin Booker (Suns) - 26.6 10. Anthony Davis (Pelicans) - 25.9

15. Karl-Anthony Towns (Timberwolves) - 24.4

**Rebounds Per Game** 

7. Karl-Anthony Towns (Pistons) - 15.6 7. Karl-Anthony Towns (Timberwolves) - 12.4 78. Anthony Davis (Pelicans) - 12.0 717. Enes Kanter (Blazers) - 9.8

Assists Per Game
1. Russell Westbrook (Thunder) - 10.7
72. John Wall (Wizards) - 8.7
8. Rajon Rondo (Lakers) - 8.0

T13. De'Aaron Fox (Kings) - 7.3 19. Devin Booker (Suns) - 6.8

**Blocks Per Game** 

J. Myles Turner (Pacers) - 2.69

3. Anthony Davis (Pelicans) - 2.41

10. Karl-Anthony Towns (Timberwolves) - 1.62

14. DeMarcus Cousins (Warriors) - 1.47

Steals Per Game
1. Paul George (Thunder) - 2.87
12. De'Aaron Fox (Kings) - 1.64
T15. Anthony Davis (Pelicans) - 1.57
18. John Wall (Wizards) - 1.53
T20. Eric Bledsoe (Bucks) - 1.49

Field-Goal Percentage

1. Rudy Gobert (Jazz) - .669 18. Willie Cauley-Stein (Kings) - .556 20. Enes Kanter (Blazers) - .549

**Double-Doubles** 

13. Andron Drummond (Pistons) - 69
17. Karl-Anthony Towns (Timberwolves) - 54
13. Anthony Davis (Pelicans) - 37
17. Enes Kanter (Blazers) - 32

Tennessee (48). Prior to the game at Mississippi State, UK had held five straight opponents to 63 or fewer, the first time that's happened since the 2014-15 team held eight straight teams to 63 or less from Jan. 13-Feb. 7, 2015. Against Kansas, the Wildcats held the Jayhawks to just 20 points in the paint, their lowest total in two seasons, according to

derbilt and 49 to Georgia), the first time that's happened since Feb. 14, 2015 vs. South Carolina (43) and Feb. 17, 2015 against

ESPN Stats & Info. Kentucky limited Vanderbilt to 17 second-half points in the teams' first meeting and then limited the Commodores to just 15 first-half points on Jan. 29 in Nashville. It was the fewest first-half points the Cats allowed since UCLA scored seven in the first 20 minutes on Dec. 20, 2014.

The Wildcats turned it up a notch again in NCAA Tournament play. UK held Abilene Christian to just 44 points in the first round, including just 13 in the opening half. It was the lowest point total Kentucky had allowed in any half in NCAA Tournament history and the lowest in any game since UCLA managed seven points in the first half in December of 2014. Abilene Christian shot 32.1 percent from the field and 21.7 percent from 3-point range.

UK was just as good against a high-powered Wofford team that came into the game with the second-most 3-pointers in the country and the NCAA's all-time 3-point leader in Fletcher Magee. The Wildcats put the clamps on the Terriers by limiting Wofford to 8 of 27 from behind the arc and Magee to 0 for 12 from 3. Wofford's 56 points were its second fewest of the season.

Houston entered the Sweet 16 matchup with the Cats averaging 75.8 points per game and a 44.7 field-goal percentage. Kentucky limited the Cougars to 58 points -- tied for its second-lowest total of the season -- and a 39.6 field-goal percentage.

Combined, UK's first three NCAA Tournament opponents averaged just 52.7 points and 36.4-percent shooting. The 100 combined points over the first two games was the fewest Kentucky had allowed in its opening two games during the shot-clock era. UK's defensive numbers serves as a snapshot of the defensive importance to success:

	Record	Opp. FG%	Opp. 3FG%	Opp. PPG	
First 13 games	10-3	42.6	38.4	70.0	
Winning streak	10-0	37.9	32.1	58.9	
Final 8 reg. season	6-2	40.0	31.9	65.4	
Postseason	4-2	37.8	32.6	62.0	

### **Big-Game Cal, Cats**

John Calipari's teams aren't just good against the best teams in the country, they're great. Not only does Kentucky have a 59-31 record (.656) vs. Associated Press Top 25 teams under Calipari, UK is 6-4 when both teams are ranked in the AP top five

All-time, Calipari is 12-8 when both teams are ranked in the AP top five. When both teams are ranked in the AP Top 25, Calipari's all-time record is 82-54, including a 51-27 mark at Kentucky. When both are ranked in the top 10 he has a 26-18 record, including 15-11 at UK.

In terms of this season alone, Kentucky answered the bell of big-time showdowns after an early season lesson vs. Duke. UK was 7-5 vs. AP Top 25 teams, including three victories over top-10 foes.

When Kentucky beat then-No. 1 Tennessee on Feb. 19, it marked UK's first win vs. the AP No. 1 team since toppling Ohio State in the 2011 NCAA Tournament. All-time it was the Wildcats' eight victory for the No. 1 team in 23 tries and its second largest

Calipari improved to 5-4 vs. the No. 1 team in his career with the win vs. Tennessee, including 2-2 at Kentucky. According to the SEC Network, there have been 87 coaches who have faced the No. 1 team in the country at least seven times but Calipari is the only coach with a winning record.

Three players in particular stepped up in the top-25 matchups:

- PJ Washington (11 games) 17.2 points per game, 6.8 rebounds per game, .548 field-goal percentage
- Keldon Johnson 14.6 ppg, 5.7 rpg, .489 FG pct, .400 3-point FG pct.
- Reid Travis (11 games) -12.9 ppg, 8.7 rpg, .543 FG pct.

### Kentucky Led League in End-of-Season Awards

Capping a strong regular season that ended with a 26-5 record and No. 4 national ranking, four Kentucky men's basketball players were honored by the Southeastern Conference with the league's end-of-the-season awards. Sophomore PJ Washington and freshmen Keldon Johnson, Tyler Herro and Ashton Hagans earned All-SEC awards, headlined by Washington making the All-SEC First Team (coaches and Associated Press), Johnson winning SEC Freshman of the Year (coaches), Herro earning SEC Newcomer of the Year (AP) and Hagans shared Defensive Player of the Year honors (coaches).

The Wildcats littered the All-SEC teams with eight coaches honors and 10 total between the coaches and AP, more than any

- Washington All-SEC First Team (coaches/AP)
- Johnson Freshman of the Year (coaches), All-SEC Second Team (coaches), All-Freshman Team (coaches)

# Measurables

### **Top Wing Span**

- 1. Nick Richards 7'5'
- 2. PJ Washington 7'3"
- 3. Reid Travis 7'0.25"
- 4. EJ Montgomery 6'11.5"
- 5. Keldon Johnson 6'8.75"

### **Top Vertical**

- 1. Immanuel Quickley 37.0"
- T2. Johnson/Richards/
- Washington 36.50"
- 5. Ashton Hagans 36.0"
- 6. Reid Travis 35.5"

### **Top Hand Width**

- 1. Nick Richards 10.5"
- 2. PJ Washington 10.25"
- 3. EJ Montgomery 10.0"
- 4. Ashton Hagans 9.75"
- 5. Jemarl Baker Jr. -9.25"



- Herro Newcomer of the Year (AP) All-SEC Second Team (coaches), All-Freshman Team (coaches)
- Hagans Co-Defensive Player of the Year (coaches), All-Defensive Team (coaches)
   All 14 conference head coaches voted on the league's All-SEC squads. Ties were not broken.

All 14 conference head coaches voted on the league's All-SEC squads. Ties were not broken A media member that covered each school made up the voting for the AP's All-SEC awards.

Johnson became the 10th Wildcat to win SEC Freshman of the Year and the ninth player in 10 seasons under John Calipari. Herro is the eighth winner – all under Calipari – to win Newcomer of the Year.

With three Wildcats on the coaches' All-SEC teams, Calipari has now coached 26 players who have earned All-SEC accolades. At least one player has been named to the All-SEC Freshman Team in each of Calipari's 10 seasons, including 26 total, and in nine of the 10 seasons multiple players have been tabbed to the squad.

Hagans, in sharing the Defensive Player of the Year award with Waters, becomes the first Wildcat to win the league's top defensive honors since Tyler Ulis in 2016 and the sixth overall. He's also the first on the All-Defensive Team since Ulis.

Off the court, Jonny David was named to the SEC Community Service Team for his exemplary servant leadership. He's spent countless hours in the community, working with such organizations as the Special Olympics, God's Pantry, Samaritan's Feet, the Salvation Army and the American Red Cross.

### **UK Also Dominated Regular-Season SEC Honors**

As John Calipari's teams have dominated the Southeastern Conference during his tenure, so too have his players.

A UK player was named one of the weekly winners a league-leading 10 times this season with PJ Washington winning SEC Player of the Week twice. Keldon Johnson and Tyler Herro each won Freshman of the Week three times while Ashton Hagans won it twice.

Kentucky has won more weekly SEC honors (10) than any other school during the Calipari era, including 80 SEC Freshman of the Week honors and 20 SEC Player of the Week awards.

When Washington won SEC Player of the Week for the second time, he became the first Wildcat to win the award twice in one season since Tyler Ulis won it two times during his 2015-16 SEC Player of the Year season. Washington is the fourth player in the Calipari era to win it multiple times in a season, joining Ulis, Julius Randle (2013-14) and Anthony Davis (2011-12).

### **Washington Named All-American**

PJ Washington's successful mission to return to school this season to be one of the best players in college basketball was underscored by earning NCAA Consensus All-America Third Team honors.

Washington is the first Wildcat to earn NCAA All-America distinction since Malik Monk was a consensus second-team choice in 2017.

The sophomore forward was named a third-team All-America selection by all four of the NCAA-recognized All-America teams: the Sporting News, the U.S. Basketball Writers Association, the National Association of Basketball Coaches and the Associated Press.

Washington is the 11th player under John Calipari to earn All-America honors by one of the four major organizations and the ninth with NCAA consensus honors. He's the 39th different

Wildcat in program history to tally consensus All-America status.

### More Hardware for the Cats

The awards don't end with just the Southeastern Conference and NCAA All-American honors. The Wildcats also earned a number of other major national honors:

- PJ Washington John R. Wooden Award national ballot, Naismith Trophy semifinalist, USBWA All-District IV Team, NABC All-America Third Team, NABC All-District 21 First Team, Basketball Times, All-America First Team, Sports Illustrated All-America Third Team, Sporting News All-America Third Team, USA Today All-America Second Team, CollegeInsider.com Lute Olson All-America Team, Karl Malone Power Forward of the Year Award finalist, NCAA Tournament All-Midwest Region Team
- Tyler Herro USBWA All-District IV Team, Basketball Times All-Freshman First Team, Collegelnsider.com Kyle Macy Freshman All-America Team, NCAA Tournament All-Midwest Region Team
- Ashton Hagans Naismith Defensive Player of the Year semifinalist, CollegeInsider. com Lefty Driesell Defensive All-America Team, CollegeInsider.com Kyle Macy Freshman All-America Team
- Keldon Johnson Basketball Times All-Freshman First Team
- Reid Travis Senior CLASS Award finalist

### **Washington Leaves Lasting Legacy at UK**

When PJ Washington decided to return to Kentucky a year ago, he cited a desire to become a more complete player and help the Wildcats compete for a championship.

Although the Wildcats fell a game short of their first Final Four since 2015, Washington fulfilled the goals he set out for in his sophomore season as he emerged as one of the best players in college basketball in helping Kentucky become a national title contender.

In his second and final season at UK (he entered the NBA Draft and will remain in it), he transformed from a talented freshman who flashed signs of potential to a consistent, dominant player by season's end.

Washington's sophomore season began to take off with a career-high 29-point, 12-rebound, four-block, four-assist game vs. Seton Hall in December. He followed that up with a near triple-double (11 points, 10 rebounds and a career-high eight assists) vs. North Carolina in the CBS Sports Classic.

"I think when he plays at a different pace, a different level of intensity, a different level of bouncing and alertness, I'm telling you, he's as good as anybody in the country," John Calipari said following Washington's 20-point, 13-rebound game performance vs. Kansas. "He is. When he doesn't, he's OK. He's just OK. So that becomes, what do you want? And then when you play that way ... that's when you become special."

Calipari's assessment became prophetic, and the challenge proved fruitful for Washington as he delivered on a nightly basis during the second half of the season.

Over a 10-game stretch from Jan. 22 to Feb. 23, he averaged 21.0 points and 7.9 rebounds while shooting 55.7 percent and 52.8 percent from long range with 19 made 3-pointers (including a career-high five vs. Auburn). The two-time SEC Player of the Week scored 20 or more points in eight of those 10 games and posted three straight double-doubles vs. Kansas, at Van-

#### UK's Record vs. AP Ranked Opponents and as an AP Ranked Opponent Under Cal Opponent Rank 2 15 16 TOTAL Kentucky (RK) 1 8 9 10 14 17 19 20 21 24 25 RV NR 1-0 2-0 2-0 0-1 0-1 2-0 1-0 \_ 0-1 2-0 1-0 1-0 \_ 1-0 3-0 1-0 6-2 46-2 69-7 0-1 1-0 0-1 1-0 1-0 1-0 0-1 4-0 23-0 32-3 1-0 3 1-0 0-1 1-0 0-1 1-0 17-0 20-2 0-1 0-1 0-1 1-0 1-0 2-0 9-2 13-5 1-0 1-0 0-1 1-0 0-1 1-0 9-0 13-2 1-0 1-0 \_ 0-1 1-0 1-0 8-0 12-1 0-1 1-0 0-11-0 5-1 7-3 1-0 1-0 1-0 2-3 11-0 16-4 3-2 3-2 0-3 10-1 10-5 0 - 11-0 0-1 1-0 0-1 2-0 6-1 11-3 1-0 12 1-0 1-0 2-1 5-1 13 6-2 6-2 1-1 7-1 0-1 8-3 15 1-0 1-0 3-0 5-0 16 1-0 2-0 4-1 7-1 17 1-1 3-2 4-3 3-2 18 0-1 6-2 9-4 19 1-0 1-0 2-0 4-0 20 0 - 11-0 3-1 4-2 1-0 2-1 3-1 21 1-0 1-0 5-1 7-1 23 0-1 3-0 3-1 24 0-1 0-1 0-2 25 0-1 0-1 1-1 1-3 RV 1-0 0 - 11-0 2-0 0 - 11-0 1-0 0 - 16-3 NR 1-0 2-1 280-65 Total TOTAL 2-2 1-2 0-2 3-4 4-1 2-1 4-2 3-1 3-2 1-2 2-1 4-0 5-0 2-2 1-1 4-0 3-0 1-2 2-2 1-1 4-0 4-0 1-2 1-1 1-0 Total 59-31

### **Points Per Possession**

Game	Off. PPP	Def. PPP
vs. Duke	1.02	1.44
SOUTHERN ILLINOIS	1.04	0.87
NORTH DAKOTA	1.35	0.82
VMI	1.31	1.17
WINTHROP	1.10	0.94
TENNESSEE STATE	1.07	0.86
MONMOUTH	1.30	0.64
UNC GREENSBORO	1.10	0.86
vs. Seton Hall	1.06	1.08
UTAH	1.40	0.97
vs. North Carolina	0.96	0.87
at Louisville	1.15	0.94
at Alabama	0.96	0.99
TEXAS A&M	1.16	1.01
VANDERBILT	1.00	0.84
at Georgia	1.06	0.75
at Auburn	1.19	1.16
MISSISSIPPI STATE	1.09	0.79
KANSAS	1.04	0.93
at Vanderbilt	1.32	0.79
at Florida	1.03	0.86
SOUTH CAROLINA	1.12	0.71
at Mississippi State	1.13	1.06
LSU	1.09	1.12
TENNESSEE	1.26	1.01
at Missouri	1.12	0.98
AUBURN	1.27	0.84
ARKANSAS	1.09	1.03
at Tennessee	0.79	1.08
at Ole Miss	1.18	1.12
FLORIDA	1.08	0.93
vs. Alabama	1.12	0.85
vs. Tennessee	1.22	1.28
vs. Abilene Christian	1.23	0.69
vs. Wofford	1.03	0.93
vs. Houston	1.07	1.00
vs. Auburn	0.96	1.04

### **Overall**

UK offensive high - 1.40 vs. UTAH
UK offensive low - 0.79 at Tennessee
Kentucky SEC offensive high - 1.32 at Vanderbilt
Kentucky SEC offensive low - 0.79 at Tennessee
Kentucky postseason high - 1.23 vs. Abilene Chris.
Kentucky postseason low - 0.96 vs. Auburn

Opponent offensive high - 1.44, Duke
Opponent offensive low - 0.64, MONMOUTH
Opponent SEC offensive high - 1.16, Auburn
Opponent SEC offensive low - 0.71, S. CAROLINA
Opponent postseason high - 1.28, Tennessee
Opponent postseason low - 0.69, Abilene Christian

### **Clutch Free Throws**

Free-throw totals during a single-digit game with 5:00 to play or OT:

Player	FTs (Pct.)
Quade Green	4-4 (1.000)
Tyler Herro	22-23 (.957)
Immanuel Quickley	17-19 (.895)
Keldon Johnson	14-18 (.778)
Ashton Hagans	20-26 (.769)
Reid Travis	10-13 (.769)
PJ Washington	21-33 (.636)
Nick Richards	2-4 (.500)
EJ Montgomery	0-2 (.000)
Kentucky	110-142 (.775

derbilt and at Florida to become the first Wildcat with three straight double-doubles since Julius Randle did it four times in March 2014.

Washington produced career highs in every major statistical category in 2018-19, including leading UK in scoring (15.2 points per game), rebounding (7.5 rpg) and double-doubles (nine). He scored in double figures in 19 of his final 20 games and 25 overall.

Perhaps his defining legacy will be his play to end his career. He suffered a sprained left foot in the second half of the Southeastern Conference Tournament semifinals and did not play in UK's opening weekend of the NCAA Tournament, but he returned to lead the Wildcats to their seventh Elite Eight appearance in 10 seasons under Calipari the following week.

Washington played 26 minutes and scored 16 points against Houston in the Sweet 16. He then gutted out 37 minutes and charted his ninth double-double of the season in an overtime loss to Auburn in the Elite Eight. Washington had 28 points, one shy of his career high, 13 boards, three assists, two blocks and two steals. He was named to the Midwest Regional All-Tournament Team for his efforts.

For the season, Washington shot 52.2 percent from the floor and 42.3 percent from 3-point range. A year after hitting just five 3s in 37 games at a 23.8-percent rate, he drained 33 this season. He was one of just four players nationally standing 6-foot-8 or taller this season to average at least 14.5 points per game, shoot at least 50 percent from the field, make at least 40 percent from 3-point range and sink at least 30 made 3-pointers.

Perhaps the truest indicator of Washington's worth was his impressive play vs. Kentucky's best competition. In the 11 games he played vs. Associated Press Top 25 teams, Washington averaged a team-high 17.2 points, 6.8 rebounds and shot 54.8 percent.

Washington was well-recognized for his accomplishments. He was tabbed a third-team All-America selection by the four NCAA-recognized All-America teams (Sporting News, U.S. Basketball Writers Association, National Association of Basketball Coaches and the AP), in addition to All-America honors from USA Today (Second Team), Sports Illustrated (Third Team) and the Basketball Times (Third Team), among others.

He was also tabbed an All-SEC First Team pick, was one of five finalists for the Karl Malone Award, presented by the Naismith Memorial Basketball Hall of Fame to the top power forward in college basketball, appeared on the John R. Wooden Award national ballot, and was a Citizen Naismith Trophy semifinalist.

### Travis, UK Benefit from Graduate Transfer

John Calipari has made it known he won't just take any graduate transfer. Among his stipulations in taking one, the move must benefit both the student-athlete and UK. He said he's not going to take a kid if he doesn't believe he's going to make a major impact.

Reid Travis, who transferred from Stanford after receiving his undergraudate degree in science, technology and society, certainly made a huge impression with the Wildcats.

The two-time First Team All-Pac 12 selection provided UK with valuable leadership, experience and, of course, production in his one season in Lexington. He averaged 11.2 points and 7.2 rebounds per game for the 30-7 Wildcats and recorded three double-doubles. Travis connected on 53.7 percent of his field goals and 73.2 percent of his free throws. He also blocked 23 shots, more than he combined for in his previous four seasons at Stanford.

Travis was at his best against the best. He averaged 12.9 points and a team-best 8.7 rebounds in the 11 games he played in vs. Associated Press Top 25 opponents.

Although his numbers were down from his previous seasons at Stanford, that was merely a product of the depth and talent of this UK roster. Travis came to Kentucky to become a more versatile player and play in the NCAA Tournament for the first time in his career, and he was able to achieve both this season.

Travis' value was best illustrated in the closing stretch of 2018-19. After missing five games with a sprained right knee, Travis came back better than ever. Over the last six games -- all in the post-season -- he averaged 32.2 minutes per game, 11.0 points and 8.3 rebounds. That included a gritty 44 minutes vs. Auburn in the Elite Eight just a month after he sprained his knee. He shot 64.1 percent and 75.0 percent from the free-throw line during that span.

Included in that all-important stretch were the two NCAA Tournament-opening games when PJ Washington was sidelined with a sprained left foot. Drawing more attention and responsibility without Washington, Travis reminded everyone he's still capable of carrying a leading load with 18 points, nine rebounds and an assist in 26 minutes vs. Abilene Christian. He was 8 of 10 from the field and corralled four offensive rebounds. Travis really shouldered a lot of weight in the close win over Wofford with 14 points and 11 rebounds for his third double-double of the season. He played 37 minutes vs. the Terriers.

Travis' impact was obvious in the three matchups vs. Tennessee. After beating the Volunteers by 17 with Travis -- a game Calipari called Travis the "difference maker" because of his ability to neutralize UT's physical game -- the Wildcats lost to the Volunteers by 19 without him in the second regular-season game. In the SEC Tournament semifinals, UK was leading by three when Travis fouled out with 2:32 left in the game. UT went on to win by four.

Travis' ability on the floor and his leadership off it was recognized by being one of 10 finalists for the Senior CLASS Award. Honoring student-athletes who excel both on and off the court, the candidates had to be NCAA Division I senios with notable achievements in four areas of excellence in community, classroom, character and competition to be eligible for the award.

### Super Herro

In terms of productivity, PJ Washington was Kentucky's best overall player this season, but Tyler Herro may have been UK's most important.

The proof: UK was 19-0 this season when Herro scored 15 or more points. The Wildcats were 11-7 when he didn't. In Kentucky's 30 wins he averaged a team-high 14.9 points, 49.5-percent shooting and 39.7 percent from 3-point range. In the seven losses, those numbers dipped to 10.1 points per game, 32.5-percent shooting and 21.1 percent from behind the arc.

In other words, as Herro went this season, so likely did the Wildcats

Herro proved to be much more than just a shooter, as many labeled him to be when he got to Kentucky. He bucked those notions by becoming a lethal scorer from anywhere on the floor (second on the team in scoring), a much-improved defender (40 steals), an underrated rebounder (4.5 boards per game) and one of the nation's best at the free-throw line (93.5 percent).

Herro ended the season by making 70 of his last 72 foul shots, propelling him to one of the best seasons in NCAA history. With a 93.5-percent rate and a minimum of 50 attempts, he not only set the single-season school record for free-throw percentage, he also set the Southeastern Conference mark (with players between 50 and 100 attempts). He also made 98.2 percent of his foul shots during SEC play, a league record. Only four players in NCAA Division I history since 1996-97 have made 98.2 percent or more of their foul shots in league play. His mark is also the best among all major conference players since 1996-97, according to STATS.

Overall, Herro averaged 14.2 points per game with a team-best 60 3-pointers and a team-high 29 games in double figures. On the road he was even better.

The freshman guard averaged 15.5 points on 50.5 percent from the field with 18 3-pointers in Kentucky's 10 true road games this season. Take away the uncharacteristic off day at Tennessee and his numbers ballooned to a team-best 16.6 points on 54.1-percent shooting and 43.9 percent from behind the arc.

Other key road performances included 15 second-half points on 5-of-7 shooting in the road win at Auburn, including the game-winning free throws, a key 3-pointer at Mississippi State to halt a furious comeback, 18 points at Missouri, and 20 points at Ole Miss including two late game-clinching free throws.

Herro's breakthrough performance came in the form of a career-high 24-point effort on the road at Louisville, which marked the second-most points ever by a UK freshman against its archrival. He was named the Bluegrass Sports Commission's MVP of the game and then went on to win the USBWA Wayman Tisdale National Freshman of the Week honor. NCAA.com named him its national player of the week, and he took home SEC Freshman of the Week accolades.

Herro scored at least 12 points in nine of the 10 away games and was one of four players nationally and the only freshman in the country to average at least 15.0 points on the road while shooting at least 50 percent from the field, at least 35 percent from 3-point range and at least 90 percent from the free-throw line.

As good as he was on the road, one could argue he had no bigger overall performance this season than the one he had in a 15-point comeback effort against Arkansas at home. He poured in a career-high 29 points highlighted by a career-high five 3-pointers. He didn't miss a shot in the second half and went 6 of 6 from the charity stripe.

Against Wofford, it was Herro's defense that made the difference. Guarding Wofford's Fletcher Magee for most of the game, Herro held the NCAA's career leader in 3-point field goals made to 0 of 12 from behind the arc.

Herro hit another "big" shot for the ages with a game-clinching 3-pointer with 25 seconds to play to down Houston in the Sweet 16. He then sunk two free throws to make it a two-possession game with 13 ticks to play. He made the NCAA Midwest Regional All-Tournament Team thanks to the clutch performance.



The Associated Press named Herro its SEC Newcomer of the Year while the league's coaches tabbed Herro to its All-SEC Freshman Team and All-SEC Second Team.

The three-time SEC Freshman of the Week was also named to the CollegeInsider.com Kyle Macy Freshman All-America Team and the Basketball Times All-Freshman First Team.

He entered his name into the 2019 NBA Draft and will forgo his remaining eligibility at Kentucky.

### **Johnson Relishes Big Stage**

If you watched Kentucky in some of its biggest games of the season, chances are you noticed Keldon Johnson making a major impact.

Whether it was scoring the ball, making a timely 3 or lifting the Wildcats with his emotion, he was usually at the center of the big stage.

Johnson averaged 14.6 points per game on 48.9-percent shooting and 40.0 percent from behind the arc, in addition to 5.7 rebounds per game, in UK's 12 matchups with Associated Press Top 25 foes. That included a 19-point outing in the win over top-ranked Tennessee on Feb. 16.

He's what they call a "gamer."

But Johnson's ability to step up when needed didn't just pertain to matchups vs. AP Top 25 opponents. Take, for instance, the first half of the season. As Kentucky searched for an identity, Johnson was UK's most consistent scorer. He scored in double figures in 12 of the Wildcats' first 13 games, including four games of 20 or more points during that stretch.

Johnson's finished the season averaging 13.5 points per game. He shot 46.1 percent and was one of Kentucky's most consistent 3-point shooters with a 38.1-percent clip. Johnson was second on the team with 45 3-pointers, and UK was 6-0 this season when he makes at least three 3-pointers in a game.

Johnson also averaged 5.9 rebounds per game, including a monster day on the boards when -- again -- Kentucky needed him most. Without forward Reid Travis down low (sprained right knee), Johnson stepped up his game on the glass with a career-high 17 boards, the most by a Wildcat in a Southeastern Conference game under John Calipari against Auburn.

It came as no surprise then that Johnson won SEC Freshman of the Year, as selected by the league's coaches, becoming the ninth player in 10 seasons with Calipari at the helm to win the honor. He was named SEC Freshman of the Week a league-high-trying three times this season and also made the Basketball Times All-Freshman First Team.

One of his signature "big" moments came in the form of a 22-point, seven-rebound effort as UK wrapped up regular-season road action at Ole Miss. With Travis out for the fourth game and Washington limited in the first half due to foul trouble, it was Johnson who carried the Cats. He had 14 first-half points and five boards as UK kept the game within reach with its star sophomore on the bench for 13 minutes in the opening stanza. He also posted 15 points and six boards vs. Tennessee in the Southeastern Conference Tournament semifinals.

In one of his final shining moments, Johnson led the Wildcats with 25 points and sunk three 3-pointers in the opening NCAA Tournament game. UK was without Washington but Johnson answered the bell once again. He also contributed six boards in the win.

### **Hagans Put Defense First**

Ultimately the game of basketball is about who can score the most points, but if John Calipari was to write down some of the most important things that affect a basketball game, scoring would not be near the top of the list.

No player had a bigger impact than Ashton Hagans doing the "other" things this season, especially defensively. Embracing his role as a defensive stopper, he emphasized the notion that there are other ways to affect the game than just scoring the ball -- a big reason why he made the Athletic's All-Glue Team.

Consider this: He averaged 7.7 points on the season, but he was one of the most important players in Kentucky's defensive surge. Take, for example, the North Carolina win. Hagans scored seven points, but his fingerprints were all over the outcome, especially on the defensive end, where he tied a school record with eight steals (previously set by Wayne Turner on Nov. 24, 1997, vs. George Washington and Rajon Rondo on Feb. 19, 2005, vs. Mississippi State).

UNC head coach and Hall of Famer Roy Williams said it best: "Ashton Hagans is 2 for 6, seven points, and I thought in some ways he was more dominating in the game than anybody."

Hagans' 1.6 steals per game ranked eighth in the Southeastern Conference and his 61 steals this season tied Shai Gilgeous-Alexander for the third most ever by a Kentucky freshman.

Prior to a two-steal night against Mississippi State at home, Hagans had corralled at least three steals in seven straight games. He's the only player in school history with such a streak

(since steals became an official NCAA statistic in 1985-86). According to STATS, he was the first major-conference freshman with three or more steals in seven or more straight games since Wake Forest's Chris Paul did it 10 straight games in the 2003-04 season.

His defensive effort did not go unnoticed. He was one of 10 semifinalists for the Naismith National Defensive Player of the Year, as awarded by the Atlanta Tipoff Club, made the CollegeInsider.com Lefty Driesell Defensive All-America Team and the CollegeInsider.com Kyle Macy Freshman All-America Team.

And it's worth noting that as Hagans' defensive stock went on the rise, his offensive numbers followed. He scored seven or more points in 20 of the last 31 games, including back-to-back-to-back career-high scoring days vs. Louisville (11), Alabama (12) and Texas A&M (18), followed by a 15-point effort vs. Vanderbilt. Hagans then topped it with a career-high 23-point effort in his homecoming on the road at Georgia. He scored in double figures in seven of the last 12 games.

In addition to his scoring output, he led the Cats with 4.3 assists per game, which ranked seventh in the SEC. His 160 tied for the fifth most in a single season by a UK freshman in program history.

Against Tennessee in the SEC Tournament semifinals, he dished out a career-high 12 assists, which also ranked as the most ever in a tournament game in program history.

### Cats Cleaned the Glass

Although this Kentucky team wasn't quite as long in the frontcourt as some of John Calipari's more recent teams, it rebounded the ball in dominating fashion this season.

UK finished the season ranked fourth in the nation in rebounding margin with a plus-9.4 mark and outrebounded its opponents in 30 of 37 games. UK was 25-5 in those games.

Kentucky averaged 11.6 offensive rebounds per game and hauled in double-digit offensive rebounds in 25 of 37 games.

That rate propelled the Wildcats to eighth in KenPom.com's rankings for offensive rebounding percentage at 36.8 percent. The advantage on the offensive glass enabled the Wildcats to average 11.6 second-chance points per game.

Prior to the Utah game, Kentucky had outrebounded eight consecutive opponents by a combined 138 rebounds, an average of plus-17.3 per game. It was the best eight-game stretch under Calipari.

Three Wildcats averaged 5.9 rebounds or more per game and two were at 7.2 or better. Sophomore PJ Washington led the way with 7.5 boards per game. He grabbed seven or more rebounds in 20 of the 35 games he played in with nine double-figure games (all resulting in double-doubles).

Washington grabbed a career-high 18 boards in the win over VMI with seven offensive boards and 11 on the defensive end. The remarkable thing is Washington's 18-rebound game isn't even the best of the season.

Against Southern Illinois, Nick Richards gobbled up a career-high 19 rebounds -- exactly what SIU totaled as a team -- to help lift Kentucky to a plus-29 margin on the boards. According to Big Blue History, a comprehensive fan website, it's the first time in school history a UK player has recorded as many rebounds as the opponent.

Richards had nine boards on the offensive end vs. SIU -- tied for the most in the Calipari era -- and 10 on the defensive end. The 19 total boards were the most by a Wildcat since Michael Kidd-Gilchrist had 19 in a win over Louisville on Dec. 31, 2011.

When Keldon Johnson grabbed 17 rebounds vs. Auburn at home, Kentucky became just the second team in college basketball this season to have three different players grab at least 17 rebounds in a game this season, according to STATS. It's happened just five times since the 1996-97 season.

Johnson's 17 rebounds were the most by a Wildcat in a Southeastern Conference game in the Calipari era.

### Cats Didn't Count on the Long Ball

Although John Calipari called this year's team one of his best 3-point shooting teams he's coached at Kentucky, the Wildcats didn't rely on the perimeter shot.

UK generated just 23.0 percent of its points from 3-pointers, ranked 342nd in the country, according to KenPom.com. UK took just 16.4 3-point attempts per game.

While the numbers are low compared to the rest of the country in today's perimenter-oriented game, they're about the norm for Calipari's past Kentucky teams. There's an old expression in basketball that you live by the 3 or die by the 3, but UK has generally done neither under Calipari.

In fact, the Wildcats' 3-point field-goal attempt percentage of 29.6 percent was about aver-

### 2018-19 Lineup Comparison

A breakdown of Kentucky's most used lineups, including a breakdown of each lineup's +/- statistics:

Most Frequent Lineups	Total Minutes	Points For	Points Against	+/-	+/- per 40 min.
Hagans, Johnson, Herro, Travis, Washington	303:58	635	548	+87	+11.45
Hagans, Johnson, Herro, Travis, Montgomery	84:18	140	148	-8	-3.80
Johnson, Herro, Travis, Washington, Quickley	84:05	154	127	+27	+12.84
Hagans, Johnson, Herro, Washington, Richards	79:08	168	131	+37	+18.70
Hagans, Johnson, Herro, Washington, Montgomery	73:02	123	109	+14	+7.67
Johnson, Herro, Washington, Richards, Quickley	43:48	86	60	+26	+23.74
Hagans, Herro, Travis, Washington, Quickley	35:38	70	55	+15	+16.84
Johnson, Herro, Travis, Quickley, Montgomery	34:58	80	48	+32	+36.12
Johnson, Herro, Washington, Quickley, Montgomery	32:27	71	49	+22	+27.12
Johnson, Herro, Travis, Richards, Quickley	29:47	56	58	-2	-2.69



age for Calipari's previous Kentucky teams, as was the make percentage of .354 (see numbers below).

Calipari likes to see his teams take between 20 to 24 3-point attempts per game, which UK did eight times this season.

Year	Pct. of Atter	npts that were 3s	3-Point FG Pct.
2009-1	.0: .313		.331 (lowest)
2010-1	.1: .324 (highes	t)	.397 (highest)
2011-1	.265		.378
2012-1	.293		.346
2013-1	.4: .276		.332
2014-1	.5: .271		.349
2015-1	.310		.366
2016-1	.316		.353
2017-1	.8: .258 (lowest	)	.357
2018-1	.9: .296		.354

### **Taking Advantage of Free Points**

One of Kentucky's strengths this season was its success at the free-throw line. UK earned 22.6 percent of its points at the charity stripe and connected at a 73.9-percent rate. Kentucky's free-throw rate ranked 14th in the country, while its make percentage was rated 68th in the nation.

The 73.9 percent was the best mark of the John Calipari era and the highest since the 2008-09 team shot at a 77.3-percent clip.

Six players made 70.5 percent or better, led by freshman Tyler Herro's 93.5 percent (Herro made 70 of his last 72 foul shots), a school and Southeastern Conference record (with players with at least 50 free-throw attempts).

Kentucky's strong performance at the line wasn't relegated to its success rate of makes, but also the frequency in which the Cats got to the line and the number of makes per game. Kentucky went to the line an average of 23.2 times a game, making an average of 17.2. The opposition averaged 10.9 makes on an average of 15.5 trips a game.

Unfortunately, the Wildcats' poorest performance of the season came in the season-finale loss when UK went 12 for 21 (57.1 percent) at the line.

### **Cats Deliver the Knockout Punch**

UK is 260-6 (.977) in the John Calipari era when leading by at least 10 points at any time in the contest.

When Kentucky couldn't put away Auburn in the 2019 Elite Eight after leading by as many as 11 points in the first half, it was the first time the Wildcats let a double-digit lead wind up in a loss since losing a 14-point lead to South Carolina in 2017-18.

Five of the six losses have been to conference opponents.

Perhaps most impressive of all is that 70.7 percent of games Calipari has coached in at Kentucky have produced 10-point leads at some point during the game for UK. The Wildcats have led by 10 points or more in a whopping 85.2 percent of Calipari's 305 career wins at Kentucky.

### **Always Efficient**

According to Ken Pomeroy's calculations on kenpom.com, UK's teams under John Calipari have consistently ranked among the most efficient teams in the country per possession.

Year	Offense (Rank)	Defense (Rank)	Overall
2019	117.6 (14)	90.1 (8)	8th
2018	115.8 (24)	95.4 (22)	17th
2017	119.1 (12)	91.4 (7)	4th
2016	120.4 (5)	98.0 (53)	6th
2015	119.3 (5)	86.5 (2)	1st
2014	117.6 (10)	96.9 (41)	11th
2013	108.8 (42)	99.1 (129)	42nd
2012	122.9 (2)	88.2 (9)	1st
2011	118.1 (7)	90.4 (15)	6th
2010	116.1 (15)	86.2 (6)	3rd

through the 2018-19 season

### Taking Care of Business

Kentucky's 59-31 record vs. opponents ranked in the Associated Press Top 25 in John Calipari's tenure is impressive, but the Wildcats' ability to beat all-comers can't be overlooked. Under Calipari, UK is 246-40 vs. unranked competition, an .860 winning percentage.

### S-E-C! S-E-C! S-E-C!

Kentucky has the unquestionable reputation as the league's gold standard. Since the SEC's inception in 1932-33, the Wildcats have been the most dominant team in the league, recording a 997-281 mark (.780) in regular-season conference play. Only two other teams have won more than 700 regular-season SEC games (Alabama and Tennessee), and no other team has a better winning percentage.

- Kentucky has averaged 11.6 wins and only 3.3 losses per season in 86 seasons in the SEC
- UK has won 48 SEC titles and 31 SEC Tournament championships
- The Wildcats have won 16 of the last 28 SEC Tournament titles
- Kentucky has won at least a share of five of the last 10 SEC regular-season championships under head coach John Calipari
- UK has played in the championship game of the SEC Tournament in eight of Calipari's 10 seasons, winning the tournament six times
- Seven teams made the 2019 NCAA Tournament field, tied for the second most of any league in the country

- The SEC had two teams in the Elite Eight, one in the Final Four and went 12-7 in NCAA Tournament games in 2019
- Four teams from the SEC made the final regular-season Associated Press Top 25 with three in the top 12 and another team receiving votes. In mid-January, the SEC had six teams in the AP Top 25, the most since the league had six on Jan. 21, 2003

#### **Bounce Back**

The Wildcats don't lose very often during the John Calipari era, but when they do, they almost always bounce back. UK is 50-12 under Calipari following a loss (record does not count end-of-season losses).

The Wildcats have only lost back-to-back games 12 times during the Calipari era with three of those losses having come during a four-game losing streak from Feb. 3-14, 2018. That was the first four-game losing streak under Calipari.

Previously, the last time UK lost four games in a row was in February 2009, when the Wildcats dropped four straight games to end the regular season. It was the first time Calipari had lost four straight since the end of the 2004-05 season at Memphis.

### Comeback Cats

Kentucky produced its biggest comeback of the season and its largest since a 17-point come-from-behind effort at West Virginia a season ago in a 15-point comeback against Arkansas to end February.

In all, UK trailed by double figures and rallied for wins in five games this season. Kentucky came back from double-digit deficits in back-to-back games against Texas A&M and Vanderbilt, trailed by 10 to Kansas, and 11 at Florida. The five wins from double-digit deficits are the most in a single season since the 2016-17 squad also rallied for five wins after trailing by double figures. It's the third time under John Calipari a team has rallied for five wins. The 2013-14 "Cardiac Cats" also achieved five comeback wins.

The common denominators among all five games: slow starts. UK fell behind 10-0 to Texas A&M, Vanderbilt 16-4 in the first of two meetings, Kansas earned an early 10-point edge in the opening half, and Florida utilized a 40-percent shooting clip from long range to build a halftime lead and an 11-point edge early in the second half. The Wildcats turned the ball over 12 times in the opening half against the Razorbacks, faced an 11-point deficit at the break and saw the disadvantage swell to 15 early in the second half.

Against Texas A&M, Kentucky led by 12 at halftime, and after allowing Vanderbilt to score 22 points in the first 8:34 of the team's first meeting, the Wildcats' defense limited the Commodores to just 25 points over the final 31:26 of game time.

Kentucky trailed by 10, 16-6, with 9:45 to play in the opening half against Kansas. UK cut the deficit to three at halftime before pulling away with a 71-63 win. The Gators held an 11-point lead with 13 minutes to play before PJ Washington sparked a 14-0 run over a five-minute span to help Kentucky eventually pull away for a nine-point lead.

Arkansas led by its largest margin with just over 18 minutes to go in the second half. Tyler Herro's perfect second half from the floor aided an 18-3 spurt and the Wildcats eventually earned a four-point win over the Hogs.

### **National Domination**

It took 117 seasons of basketball to do, but Kentucky completed the rare and impressive feat of defeating a team from all 50 states in the country in 2018-19.

North Dakota was the lone state from which the Wildcats had never played an opponent (nor, obviously, beaten one). UK finally had the opportunity in November and took care of business with a 96-58 win.

North Dakota is one of five states UK has played only once, the other four being Delaware, New Mexico, South Dakota and Vermont.

Tennessee -- not Kentucky -- is the state that UK has played more games, won more contests and dropped more matchups against than any other state because of Southeastern Conference rivals Tennessee and Vanderbilt.

### **Forever Young**

When PJ Washington, Quade Green (who transferred) and Nick Richards, three key pieces on the 2017-18 Southeastern Conference Tournament championship team, decided to return for their sophomore seasons, it marked a big boost in returning talent.

The trio accounted for 2,224 minutes, 905 points, 434 rebounds, 157 assists and 64 blocks a season ago. They combined for 80 starts in 2017-18. That's a lot by the John Calipari era

As a matter of fact, throw in the returning reserves Brad Calipari and Jonny David and UK this season returned its highest percentage of minutes (33.1 percent), points (32.0 percent) and rebounds (30.6) since the 2014-15 team that went 38-1 and advanced to the Final Four. And that's not even factoring in a graduate transfer, Reid Travis, who joined UK with more than 100 career starts.

But, to call this past team experienced would be inaccurate -- at least according to Ken Pomeroy's experience rankings. A year after checking in with the least amount of experience in the history of the KenPom.com rankings, UK was near the bottom for the season once again.

Kentucky finished the season ranked 351st out of 353 teams in terms of experience with an average age of 0.59 years. UK was considered the least experienced Power 5 team in the country, according to KenPom.

And according to one NCAA survey, UK was one of just 16 schools with one or fewer scholarship players that were seniors or graduate transfers. That same survey revealed that Kentucky was tied nationally for the second-most players who were sophomores or younger on scholarship. Furthermore, Kentucky's roster was made up of 58 percent of its players who were redshirt freshman or younger. Only South Dakota (62 percent) and Wyoming (69 percent) had more youth according to a February survey.



### Calipari, Payne Redshirted for 2018-19

Junior Brad Calipari and freshman Zan Payne redshirted for the 2018-19 season. Calipari will have two seasons of eligibility remaining and Payne will have four.

Calipari, a three-time Southeastern Conference Academic Honor Roll member, is on track to graduate in three years with a degree in communication. After that he plans to pursue graduate school.

Calipari has played in 27 career games in his first two seasons as a Wildcat and has recorded 11 points and five rebounds. He played in five of UK's six exhibition games in the preseason, totaling three points, three rebounds and two assists in 40 minutes. He played eight minutes vs. Transylvania but did not appear in the final tune-up against Indiana University of Pennsylvania.

Payne sat out this season as he recovered from a knee injury he suffered during his senior season of high school. He scored 1,287 career points and grabbed 934 career rebounds at Lexington Catholic High School, where he was a three-year starter. He averaged 19.3 points and 8.7 rebounds as a senior.

### Best in the Bluegrass

Kentucky has been dominant against teams in the state under John Calipari. Kentucky is 17-2 against in-state foes with Calipari at the helm.

The mark also includes a 10-2 mark vs. Louisville. Two of the victories over the Cardinals came in postseason play. UK had its four-game winning streak snapped in 2016-17 but has won all five meetings played in Rupp Arena, including a 29-point blowout in 2017-18, the third-biggest margin of victory in the history of the series. Louisville's two wins have come by a combined six points.

Here's a list of the meetings between the state's two premier programs since Calipari took over at UK:

- Jan. 2, 2010 UK won 71-62 at Rupp Arena
- Dec. 31, 2010 UK won 78-63 at the KFC Yum! Center
- Dec. 31, 2011 UK won 69-62 at Rupp Arena
- March 31, 2012 UK won 69-61 at the Superdome (NCAA Final Four in New Orleans)
- Dec. 29, 2012 Louisville won 80-77 at the KFC Yum! Center
- Dec. 28, 2013 UK won 73-66 at Rupp Arena
- March 28, 2014 UK won 74-69 at Lucas Oil Stadium (NCAA Sweet 16 in Indianapolis)
- Dec. 27, 2014 UK won 58-50 at the KFC Yum! Center
- Dec. 26, 2015 UK won 75-73 at Rupp Arena
- Dec. 21, 2016 Louisville won 73-70 at the KFC Yum! Center
- Dec. 29, 2017 UK won 90-61 at Rupp Arena
- Dec. 29, 2018 UK won 71-58 at the KFC Yum! Center

### **UK Continues to Set the NBA Standard**

Every year the numbers gets bigger and wilder, but the bottom line remains the same: No school can match the Kentucky men's basketball team's ability to develop players and put them in the NBA.

A whopping 31 players on NBA opening-day rosters (including two-way, inactive and suspension lists) played and finished their college basketball careers at the University of Kentucky, the nation's most prolific NBA player-producing program in the country. UK's 31 players were once again the most of any college basketball program, beating the next-closest school (Duke with 25) by six players.

Two additional players, Isaac Humphries and Terrence Jones, made a roster later in the season, plus 1978 UK national champion Dwane Casey coaches the Detroit Pistons.

There were actually fewer teams that didn't have a Wildcat (eight) appear on a roster this season than there are NBA teams featuring Wildcats (22).

John Calipari coached 31 of the 33 Wildcats that played in 2018-19. With Tyreke Evans and Derrick Rose, who played for Calipari at Memphis, Calipari coached 35 players on a 2018-19

Using figures compiled by basketball-reference.com and spotrac.com, Calipari-coached players only (which includes Rose and Evans but not Meeks or Rondo) have amassed nearly \$1.9 billion in career NBA contracts. In the 10 seasons Calipari has been the head coach at Kentucky, his players have totaled more than \$1.5 billion in NBA contracts.

In just the 2018-19 season alone, UK players were slated to make almost \$190 million. Calipari-coached players only (which includes Rose and Evans but not Meeks or Rondo) were expected to make nearly \$195 million.

Of the 33 Wildcats who played in the NBA this season, 12 made the NBA Playoffs (13 factoring in Casey).

The Wildcats were well represented at NBA All-Star weekend again this season. Anthony Davis and Karl-Anthony Towns were selected as All-Star reserves and Hamidou Diallo became the third Wildcat all-time (Kenny "Sky" Walker and John Wall) to win the Slam Dunk Contest. Devin Booker competed in the 3-Point Contest, and De'Aaron Fox, Shai Gilgeous-Alexander and Kevin Knox all played in the Mtn Dew Ice Rising Stars Game.

Among the most noteworthy performances of the season:

- Fox not only posted his first career triple-double on Nov. 1, he became the youngest player in league history to record 30 or more points, 15 or more assists, and 10 or more rebounds in a game. He joined LeBron James as the only players in NBA history to record 30-point triple-doubles before their 21st birthday
- $\bullet$  Enes Kanter became the first Knick since 1970-71 to record 20 points and 20 rebounds off

the bench with his 23-point, 24-rebound effort vs. the Bulls on Nov. 5

- Jamal Murray just missed out on becoming the eighth former Calipari player to score 50 or more points in a game with a career-high 48 points vs. the Celtics on Nov. 5
- Julius Randle recorded a triple-double vs. the San Antonio Spurs on Nov. 19. In the process, he became just the fourth player in NBA history to record a triple-double in 25 minutes or less
- Davis reached 10,000 points on Nov. 21, becoming the eighth-youngest player to do so
- Kanter recorded his fourth career 20-20 game as a Knick on Nov. 25. He's one of eight players to have done it four times with the Knicks
- Knox scored 26 points off the bench on Dec. 1 to become the youngest player in franchise history to score 20 or more points
- On Dec. 9, Knox joined LeBron James as just the second player in NBA history with at least 25 points and 15 rebounds as a teenager. He also became just the second Knicks rookie over the last 35 years with 25 points and 15 rebounds in a game
- Davis tallied his 15th career 40-point, 15-rebound effort on Dec. 10. Only Shaquille O'Neal (19) has more over the last 35 years in the NBA
- On Dec. 16, John Wall became the second player in Washington's history to have multiple career games with 40 or more points and 10 or more assists
- On Jan. 3, Knox was named the Eastern Conference Rookie of the Month for his play during the month of December. He led the conference's rookies in scoring (17.1 ppg), 3-pointers (33), was second in rebounding (6.0 rpg) and led all rookies in minutes (34.9 mpg). He's the sixth different former UK player to win a Rookie of the Month honor
- Murray scored 34 of his 36 points in the second half on Jan. 3 in a win over the Kings. It was the most points scored in a half by a Nuggets player since Carmelo Anthony had 36 in the second half vs. Minnesota on Dec. 10, 2008
- On Jan. 8, Noel charted his 20th consecutive game with at least one block, marking the longest such streak in the NBA this season
- Towns posted monster numbers on Jan. 12 vs. the Pelicans, recording 27 points, a career-high 27 rebounds and four blocks. According to the Timberwolves, he's one of just five players in NBA history to post those numbers or better
- Davis recorded his 10th 45-point, 15-rebound game on Jan. 14. He's the only player since at least 1983 to have 10 or more, according to Basketball Reference
- Knox became the sixth-youngest player in NBA history to score 30 or more points in a game on Jan. 14. Booker is among those top six
- DeMarcus Cousins made his much-anticipated return from an achilles tear a year earlier with 14 points, six rebounds and three assists in 15 minutes on Jan. 18
- With 27 points against the Blazers on Jan. 24, Booker became the fifth-youngest player to register 5,000 career points. Only LeBron James, Kevin Durant, Carmelo Anthony and Dwight Howard did it faster
- Towns missed two games on Feb. 22 and 23 after suffering a concussion in a car crash. He had started the first 303 career games of his career, the most consecutive games starting with his team's first game of his rookie season since the NBA began keeping track of starters in 1970-71
- On March 2, Eric Bledsoe agreed to a four-year, 70-million dollar contract extension with the Milwaukee Bucks
- Over a five-game span, Towns scored 182 points from Feb. 25 to March 5. It's the most points scored over a five-game stretch in Wolves' team history. He moved into fifth place on Minnesota's all-time scoring list in the span
- On March 8, Booker became the yougest player in league history to make 500 3-pointers, according to the Suns
- Randle scored a career-high 45 points to go along with 11 rebounds, six assists and three blocks vs. Portland on March 15
- Towns became the fifth-youngest player in league history to score 7,000 career points on March 21
- Booker, who scored 70 points in a game two seasons ago, netted 59 on March 25 to become the fourth-youngest player with multiple 50-point games before his 23rd birthday
   On March 27, Booker became the yougest player in NBA history to score 50 or more points in consecutive games when he netted 50 against Washington

### **All Eyes on Kentucky**

Kentucky was featured on ESPN College GameDay twice this season, when Kansas came to town Jan. 26 and Feb. 16 vs. Tennessee. It marked just the second time in College GameDay history that the popular ESPN preview show originated at a school twice in a single season (North Carolina in 2017).

When GameDay visited Memorial Coliseum for the Feb. 16 visit, UK tied North Carolina and Duke for the most GameDay appearances with 18.

### Cousins Inducted into UK Athletics Hall of Fame

DeMarcus Cousins will be inducted into the UK Athletics Hall of Fame as a member of the 2019 class in September.

Cousins was one of the key players on the 2009-10 Kentucky team that went to the Elite Eight in John Calipari's first season at UK. Cousins was named an NCAA Consensus Second Team All-American, including first-team recognition from the Associated Press, the 2010 Southeastern Conference Freshman of the Year by the league's coaches, and an All-SEC First Team (AP and coaches) selection.

#### Wins vs. Losses FG% **TOPG BPG SPG** Result Opp. FG% 3-Pt. FG% Opp 3-Pt. FG% FT% **RPG APG PPG** Opp PPG 488 38.9 12.5 5.0 6.4 Wins .385 .376 .331 .746 13.3 76.4 60.5 Losses .435 459 .272 395 .712 36.9 14.4 13.1 3.7 3.9 73.4 83.1



While at UK, Cousins led the Wildcats to a No. 1 national ranking, an SEC regular-season championship and an SEC Tournament championship. He averaged 15.1 points and 9.9 rebounds and concluded freshman season with eighth-most rebounds in a single season in UK history with 375.

Following his one season in Lexington, Cousins was selected by the Sacramento Kings with the fifth overall pick in the 2010 NBA Draft. He's since gone on to a highly successful NBA career. He's a four-time NBA All-Star, was named to All-NBA Second Team in 2015 and 2016, and averaged double figures in all of his nine seasons in the league, including 20-plus points in five of them.

### Success Rate

The Wildcats received an NCAA award in the spring of 2019 for placing in the top 10 percent of all men's basketball teams in the country in the NCAA's annual Academic Progress Rate. UK scored a perfect 1,000. It's the fifth straight year the men's basketball team received the award and the sixth time since 2009.

The APR provides a real-time look at a team's academic success by the progress of each student-athlete on scholarship. The APR measures academic eligibility, retention and graduation. The scores are a four-year composite, covering the 2014-15 through 2017-18 school years.

Every Division I sports team across the nation calculates its APR each academic year, similar to a report card. Scholarship student-athletes each semester earn one point for remaining eligible and one point for staying in school or graduating.

UK has received a perfect 1,000 mark in each of the last six single-year APR rates.

The NCAA cut score to compete in the 2019-20 postseason is a 930 four-year APR. Teams scoring below 930 can face consequences intended to direct additional focus on academics. Those penalties can include practice restrictions and playing-season reductions.

### UK to Remain in Champions Classic through '22

The State Farm Champions Classic, perhaps the signature annual event of the college basketball regular season, will continue through 2022 with Kentucky a part of it.

The Champions Classic, a neutral-site doubleheader featuring UK, Duke, Kansas and Michigan State, has added three more years to the current series, which was played in Indianapolis this season and New York next year. The additional three years will bring the event back to Chicago in 2020, New York in 2021 and Indianapolis in 2022.

UK, which played Duke this season at Bankers Life Fieldhouse in Indianapolis to tip off the season, will get Michigan State in 2019, Kansas in 2020, Duke in 2021 and Michigan State in 2022.

The event has been one of the most-watched collegiate events since its inception in 2011 with millions of fans tuning in every year. The series, which pits four programs that have a combined 18 national championships, 56 Final Four appearances and four Naismith Memorial Basketball Hall of Fame coaches, has been tightly bunched. Duke leads the pack with a 5-3 record, UK and Kansas are tied at 4-4, and Michigan State trails with a 3-5 mark

Kentucky is also still a part of the CBS Sports Classic, which is currently under contract through 2019. UK will play North Carolina on Dec. 22 in Chicago as a part of that series and Ohio State on Dec. 21, 2019, in Las Vegas.

### Tracking the Cats

### **Charges Drawn**

Quade Green - 2

Keldon Johnson - 2

Nick Richards - 2

Immanuel Quickley - 1

EJ Montgomery - 1 PJ Washington - 1

### First Sub

Immanuel Quickley - 17

Nick Richards - 17

FI Montgomery - 6

Jemarl Baker Jr. - 4

Quade Green - 4

Ashton Hagans - 4

Reid Travis - 3

Keldon Johnson - 1

PJ Washington - 1

### **Five-Second Violations**

Forced by Kentucky - 2

Forced by Opponent - 0

### 10-Second Violations

Forced by Kentucky - 0

Forced by Opponent - 1

### **Shot-Clock Violations**

Forced by Kentucky - 20

Forced by Opponent - 13

### Tipoffs (including OT)

Won by Kentucky - 14

### Won by Opponent - 25 Traditional 3-Point Plays

Reid Travis - 14

PJ Washington - 14

Keldon Johnson - 11

Ashton Hagans - 8

Immanuel Quickley - 3

Nick Richards - 3

Tyler Herro - 2

Quade Green - 1

### **Traditional 4-Point Plays**

Jemarl Baker Jr. - 1



# **KENTUCKY BY THE NUMBERS**

Date	Opponent	Result	Points	Rebounds	Blocks	Steals	Assists
N.6	#4/3 Duke <sup>1</sup>	L, 118-84	Johnson - 23	Herro - 9	Herro - 2^	Johnson - 1	Herro - 5
N.9	SOUTHERN ILLINOIS	W, 71-59	Two tied - 15	Richards - 19 <sup>^</sup>	Richards - 3 <sup>^</sup>	Quickley - 2	Two tied - 3
N.14	NORTH DAKOTA <sup>2</sup>	W, 96-59	Washington - 25^	Johnson - 10^	Two tied - 2^	Herro - 5^	Green - 5^
N.18	VMI <sup>2</sup>	W, 92-82	Travis - 22	Washington - 18^	Montgomery - 3^	Two tied - 2^	Hagans - 4 <sup>^</sup>
N.21	WINTHROP <sup>2</sup>	W, 87-74	Washington - 19 <sup>^</sup>	Washington - 11^	Two tied - 2^	Washington - 3 <sup>^</sup>	Herro - 7^
N.23	TENNESSEE STATE <sup>2</sup>	W, 77-62	Johnson - 27^	Travis - 9^	Two tied - 2^	Washington - 2 <sup>^</sup>	Green - 4^
N.28	MONMOUTH	W, 90-44	Herro - 16^	Two tied - 8^	Richards - 3 <sup>^</sup>	Herro - 5^	Two tied - 3^
D.1	UNC GREENSBORO	W, 78-61	Travis - 22^	Travis - 12^	Four tied - 1	Hagans - 3 <sup>^</sup>	Hagans - 3 <sup>^</sup>
D.8	Seton Hall <sup>3</sup>	L, 84-83 <sup>ot</sup>	Washington - 29 <sup>^</sup>	Washington - 12^	Washington - 4 <sup>^</sup>	Travis - 2	Two tied - 4
D.15	UTAH	W, 88-61	Johnson - 24^	Montgomery - 5	Washington - 3 <sup>^</sup>	Two tied - 2^	Hagans - 7 <sup>^</sup>
D.22	#9/10 North Carolina <sup>4</sup>	W, 80-72	Johnson - 21 <sup>^</sup>	Washington - 10^	Two tied - 2^	Hagans - 8 <sup>^</sup>	Washington - 8^
D.29	at rv/rv Louisville	W, 71-58	Herro - 24^	Washington - 8	Washington - 4 <sup>^</sup>	Hagans - 3 <sup>^</sup>	Two tied - 3
J. 5	at Alabama*	L, 77-75	Washington - 15	Two tied - 7	Richards - 1	Two tied - 3^	Hagans - 6 <sup>^</sup>
J. 8	TEXAS A&M*	W, 85-74	Herro - 21^	Johnson - 6	Two tied - 2^	Hagans - 5 <sup>^</sup>	Hagans - 5^
J. 12	VANDERBILT*	W, 56-47	Two tied - 15^	Travis - 12^	Travis - 2 <sup>^</sup>	Hagans - 3 <sup>^</sup>	Hagans - 4 <sup>^</sup>
J. 15	at Georgia*	W, 69-49	Hagans - 23 <sup>^</sup>	Two tied - 7	Richards - 3^	Hagans - 4 <sup>^</sup>	Two tied - 4^
J. 19	at #14/12 Auburn*	W, 80-82	Two tied - 20	Three tied - 7	Two tied - 1	Hagans - 3 <sup>^</sup>	Hagans - 6 <sup>^</sup>
J. 22	#22/22 MISSISSIPPI STATE	W, 76-55	Washington - 21 <sup>^</sup>	Travis -12	Washington - 4 <sup>^</sup>	Johnson - 3^	Hagans - 9 <sup>^</sup>
J. 26	#9/10 KANSAS <sup>5</sup>	W, 71-63	Washington - 20 <sup>^</sup>	Washington - 13	Richards - 5^	Hagans - 3 <sup>^</sup>	Hagans - 8 <sup>^</sup>
J. 29	at Vanderbilt*	W, 87-52	Washington - 26 <sup>^</sup>	Washington - 12 <sup>^</sup>	Richards - 4 <sup>^</sup>	Two tied - 3^	Hagans - 8 <sup>^</sup>
F. 2	at Florida*	W, 65-54	Herro - 19^	Washington - 12 <sup>^</sup>	Two tied - 1	Hagans - 2 <sup>^</sup>	Hagans - 4 <sup>^</sup>
F. 5	SOUTH CAROLINA*	W, 76-48	Washington - 20 <sup>^</sup>	Montgomery - 13 <sup>^</sup>	Montgomery - 1^	Two tied - 3^	Two tied - 4^
F. 9	at rv/21 Mississippi State*	W, 71-67	Washington - 23 <sup>^</sup>	Travis - 8^	Travis - 2 <sup>^</sup>	Four tied - 1	Hagans - 9 <sup>^</sup>
F. 12	#19/21 LSU*	L, 73-71	Washington - 20 <sup>^</sup>	Two tied - 9^	Herro - 1	Three tied - 1	Herro - 4
F. 16	#1/1 TENNESSEE*	W, 86-69	Washington - 23 <sup>^</sup>	Herro - 13^	Two tied - 2^	Two tied - 2^	Hagans - 7 <sup>^</sup>
F. 19	at Missouri*	W, 66-58	Two tied - 18^	Washington - 8 <sup>^</sup>	Montgomery - 2^	Three tied - 1	Washington - 3
F. 23	rv/rv AUBURN*	W, 80-53	Washington - 24 <sup>^</sup>	Johnson - 17^	Two tied - 3^	Montgomery - 2^	Two tied - 5^
F. 26	ARKANSAS*	W, 70-66	Herro - 29^	Richards - 15 <sup>^</sup>	Richards - 3 <sup>^</sup>	Two tied - 2^	Hagans - 4 <sup>^</sup>
M. 2	at #7/7 Tennessee*	L, 71-52	Washington - 13	Two tied - 7^	Richards - 3 <sup>^</sup>	Three tied - 1	Two tied - 3
M. 5	at Ole Miss*	W, 80-76	Johnson - 22	Johnson - 7	Montgomery - 4^	Herro - 3^	Washington - 4 <sup>^</sup>
M. 9	nr/rv FLORIDA*	W, 66-57	Herro - 16	Washington - 9 <sup>^</sup>	Two tied - 1	Three tied - 1 <sup>^</sup>	Johnson - 3
M. 15	vs. Alabama <sup>6</sup>	W, 73-55	Herro - 20^	Washington - 12 <sup>^</sup>	Washington - 4 <sup>^</sup>	Johnson - 3^	Hagans - 6 <sup>^</sup>
M. 16	vs. #8/8 Tennessee <sup>6</sup>	L, 82-78	Washington - 16	Two tied - 6	Two tied - 1^	Five tied - 1	Hagans - 12^
	vs. Abilene Christian <sup>7</sup>	W, 79-44	Johnson - 25 ^	Montgomery - 11 <sup>^</sup>	Richards - 1	Herro - 2^	Hagans - 4 <sup>^</sup>
M. 23	vs. #19/19 Wofford <sup>7</sup>	W, 62-56	Travis - 14	Travis - 11 <sup>^</sup>	Richards - 1 <sup>^</sup>	Montgomery - 3^	Two tied - 4
M. 27	vs. #11/9 Houston <sup>8</sup>	W, 62-58	Herro - 19	Travis - 11^	Two tied - 1	Four tied - 1	Johnson - 4
M.31	vs. #14/18 Auburn <sup>8</sup>	L, 77-71 <sup>OT</sup>	Washington - 28^	Washington - 13^	Washington - 2 <sup>^</sup>	Washington - 2	Herro - 6^
All gam	es in <b>BOLD CAPS</b> ; *SEC game, ^ game h	igh	Times Led	Times Led	Times Led	Times Led	Times Led
1 - Chai	mpions Classic (Bankers Life Fieldhouse	Indianapolis)					
2 - Ohio	Valley Hardwood Showcase (Rupp Are	na)	Washington - 16	Washington - 16	Richards - 16	Hagans - 17	Hagans - 26 Herro - 7
3 - CITI	Sports Classic (Madison Square Garden	New York)	Herro - 10	Travis - 10	Montgomery - 14	Herro - 12	Washington - 5
4 - CBS	Sports Classic (United Center   Chicago	)	Johnson - 9 Travis - 3	Johnson - 7 Herro - 4	Washington - 12 Travis - 5	Johnson - 9 Washington - 9	Green - 4
5 - SEC,	BIG 12 Challenge (Rupp Arena)		Hagans - 2	Richards - 4	Herro - 3	Montgomery - 6	Johnson - 3
6 - SEC	Tournament (Bridgestone Arena   Nash	ville, Tenn.)	Quickley - 1	Montgomery - 3	Hagans - 1	Travis - 5	Quickley - 1
7 - NCA	A Tournament (VvStar Veterans Memor	rial Arena I		Hagans - 1	Inhoson - 1	Ouickley - 2	· ·

	Comparing the Calipari Era											
A look at tl	ne statistic	s throughout	the John Calip	ari era foll	owing 37 ga	mes						
Year	FG%	Opp. FG%	3-Pt. FG%	FT%	RPG	Assists	TOs.	Blocks	Steals	Points	PPG	Recor
2018-19	.477	.400	.354	.739	38.5	501	466	176	220	2,806	75.8	30-7
2017-18	.472	.404	.357	.698	38.6	489	481	176	208	2,840	76.8	26-11
2016-17	.475	.423	.353	.705	39.9	569	434	199	222	3,152	85.2	32-5
2015-16^	.478	.397	.366	.690	38.8	512	402	209	206	2,861	79.5	27-9
2014-15	.466	.348	.344	.725	38.7	538	391	255	244	2,768	74.8	37-0
2013-14	.451	.408	.326	.686	40.8	418	453	224	177	2,789	75.4	27-10
2012-13*	.475	.392	.346	.642	37.8	441	430	217	185	2,396	72.6	21-12
2011-12	.487	.375	.377	.729	39.1	495	415	317	222	2,877	77.8	35-2
2010-11	.463	.393	.400	.716	37.4	470	396	236	200	2,790	75.4	29-8
2009-10	.483	.378	.341	.672	41.4	563	531	269	273	2,946	79.6	35-2
									*Season ende	d after 33 games	ASeason ended	after 36 game

Hagans - 1

Johnson - 1



7 - NCAA Tournament (VyStar Veterans Memorial Arena |

8 - NCAA Tournament (Sprint Center | Kansas City, Mo.)

Jacksonville, Fla.)

Quickley - 2

Baker - 1

Green - 1

# **MISCELLANEOUS STATS**

	Team Leaders													
		GAME	LEADER	RS			GAMES V	VITH						
No.	NAME	PTS.	REBS.	BLKS.	Assts.	STLS.	10+ PTS	20+ PTS	10+REBS	3+Assts	3+BLKS	3+STLS	3+3s	DOUBLE-DOUBLE
0	Quade Green	- (3)	- (1)	-	4 (11)	1 (5)	5 (22)	- (1)	-	5 (22)	-	1 (1)	2 (6)	-
2	Ashton Hagans	2(2)	1(1)	1(1)	26 (26)	17 (17)	13 (13)	1(1)	-	29 (29)	-	10 (10)	- ' '	1(1)
3	Keldon Johnson	9 (9)	7 (7)	1(1)	3 (3)	9 (9)	26 (26)	7 (7)	5 (5)	9 (9)	-	4 (4)	6 (6)	4 (4)
4	Nick Richards	- (1)	4 (12)	16 (28)	-	-	2 (9)	- (1)	2 (3)	-	8 (12)	- ' '	- ' '	- (1)
5	Immanuel Quickley	1(1)	-	-	1(1)	2 (2)	6 (6)	- '	-	3 (3)	-	1(1)	2 (2)	<u>-</u> ' '
10	Jonny David	-	-	-	-	-	- "	-	-	-	-	- ' '	- ' '	-
12	Brad Calipari	-	-	- (1)	-	-	-	-	-	-	-	-	-	-
13	Jemarl Baker Jr.	-	-	- ` ´	-	1(1)	-	-	-	1(1)	-	-	-	-
14	Tyler Herro	10 (10)	4 (4)	3 (3)	7 (7)	12 (12)	29 (29)	6 (6)	1 (1)	15 (15)	-	4 (4)	9 (9)	1 (1)
21	Zan Payne	-	-	-	-	-		-	-	-	-	- ' '	- ' '	- ' '
22	Reid Travis*	3 (39)	10 (59)	5 (16)	- (3)	5 (20)	17 (86)	4 (32)	6 (37)	1 (6)	1 (3)	1 (6)	- (1)	3 (29)
23	EJ Montgomery	- ` ′	3 (3)	14 (14)	- ` ´	6 (6)	2(2)	- ` ′	2 (2)	- ' '	3 (3)	1 (1)	- ` ′	1(1)
25	PJ Washington	16 (22)	16 (24)	12 (23)	5 (8)	9 (19)	25 (48)	11 (13)	9 (12)	9 (17)	5 (7)	2 (5)	5 (5)	9 (12)

Career total in (parentheses); \*Includes Stanford career

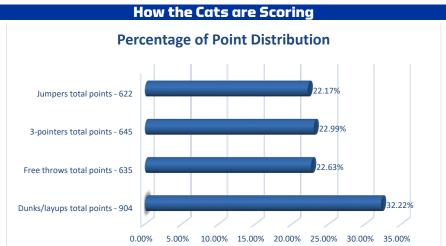
	Sta	rting Lin	eups		
Guard	G/F	Forward	Forward	Games	W-L
Herro	Johnson	Washington	Travis	20	15-5
Herro	Johnson	Washington	Montgomery	4	4-0
Herro	Johnson	Washington	Travis	4	4-0
Herro	Johnson	Montgomery	Travis	4	3-1
Herro	Johnson	Washington	Richards	2	2-0
Herro	Johnson	Washington	Montgomery	1	1-0
Herro	David	Washington	Montgomery	1	1-0
Herro	Johnson	Washington	Richards	1	0-1
	Games 1 30 37 36 10 7 3 28 33	Started	Wins 1 23 30 29 9 7 2 22 27	Losses 0 7 7 7 7 1 0 1 6 6	
	Herro Herro Herro Herro Herro Herro	Guard   G/F	Guard Herro Johnson Washington Was	Herro	Guard Herro   Johnson   Washington   Travis   20

Washington 33		27	6	
Streaks		Win-	·Loss M	argins
Overall	Lost 1	Margin	Games Won	Games Lost
Unranked AP teams anywhere	Won 14			
Ranked AP teams anywhere	Lost 1	1		1
Home	Won 4			_
Home AP ranked teams	Won 1	2	1	2
Home AP unranked teams	Won 19	3		
Home SEC	Won 4	. 3		
Home nonconference	Won 18	4	4	1
Home AP ranked SEC	Won 1	.  7	7	-
Home AP unranked SEC	Won 11	- 5		
Home AP ranked nonconference	Won 1			
Home AP unranked nonconference	Won 51	6	1	1
Road	Won 1			
Road AP ranked teams	Lost 1	. 7		
Road AP unranked teams	Won 6	-		
Road SEC	Won 1	8	3	
Road nonconference	Won 2			
Road AP ranked SEC	Lost 1	. 9	2	
Road AP unranked SEC	Won 6			
Road AP ranked nonconference	Won 1	10	1	
Road AP unranked nonconference	Won 1		_	
Neutral	Lost 1	11	2	
Neutral AP ranked teams	Lost 1			
Neutral AP unranked teams	Won 2	12	1	
Neutral SEC	Lost 2	13	2	
Neutral nonconference	Won 3	. 13	2	
Neutral AP ranked SEC	Lost 2	14		
Neutral AP unranked SEC	Won 12	. 14		
Neutral AP ranked nonconference	Won 3	15	1	
Neutral AP unranked nonconference	Won 1	. 13	•	
Active Consecutive Made Starts		16		
Tyler Herro	37			
Ashton Hagans	29	17	2	
Keldon Johnson	6	1		
Reid Travis	5	18	1	
EJ Montgomery	4	19		1
Active Consecutive Made Free Throws				
Jemarl Baker Jr.	7	20	1	
Ashton Hagans	4			
Tyler Herro	2	- 21	1	
Jonny David	2	22		
Keldon Johnson	1	22		
EJ Montgomery	1	23		
A-ti C				
Active Consecutive Games with a 3-Point		24		
Tyler Herro	3		_	
Immanuel Quickley	2	25+	7	1
Ashton Hagans	1	-		
PJ Washington	1			

Dunk Tracker								
Player	Dunks in 2018-19	Dunks in Career						
PJ Washington	33	73						
Nick Richards	24	52						
Reid Travis	20	20 (UK only)						
EJ Montgomery	18	18						
Keldon Johnson	16	16						
Tyler Herro	4	4						
Ashton Hagans	3	3						
Immanuel Quickley	1	1						

	Kent	ucky's
KENTUCKY RECORD	ALL	SEC
Leading at halftime:	23-4	10-2
Tied at the half:	0-0	0-0
Trailing at halftime:	7-3	5-1
Shoot 50% or better:	15-1	8-0
Shoot less than 50%:	15-6	7-3
Shoot higher % than opp.:	28-2	13-0
Shoot lower % than opp.:	2-5	2-3
Opp. shoot worse than 50%:	30-6	15-3
Opp. shoot 50% or higher:	0-1	0-0
Score less than 60 points:	1-1	1-1
Score 60-69 points:	6-0	4-0
Score 70-79 points:	11-4	4-2
Score 80-89 points:	9-2	6-0
Score 90-99 points:	3-0	0-0
Score 100+ points:	0-0	0-0
Opp. score less than 60 pts.:	17-0	9-0
Opp. score 60-69 pts.:	7-0	3-0
Opp. score 70-79 pts.:	4-4	2-3
Opp. score 80-89 points:	2-2	1-0
Opp. score 90-99 points:	0-0	0-0
Opp. score 100+ points:	0-1	0-0
Outrebounded opponent:	25-5	11-2
Outrebounded by opponent:	4-2	3-1
Equal number of rebounds:	1-0	1-0
Fewer turnovers than opp.:	11-2	5-1
Same turnovers as opp.:	5-0	1-0
More turnovers than opp.:	14-5	9-2
Make 8 or more 3-pointers:	6-0	3-0
Make 7 or fewer 3-pointers:	24-7	12-3
Games decided by 5 or fewer:	5-4	3-2
Overtime games:	0-2	0-0

ecord When		
KENTUCKY RECORD	ALL	SEC
On CBS:	6-2	3-1
On TBS:	1-0	0-0
On ESPN/ESPN2/ESPNU:	12-4	8-2
On FOX:	0-1	0-0
On SEC Network/(+):	11-0	4-0
vs. SEC at home:	8-1	8-1
vs. SEC on road:	7-2	7-2
Games vs. AP ranked opp.:	7-5	3-2
Games following a loss:	6-0	3-0
Games following a win:	24-6	12-3
More points in the paint:	26-5	13-2
Fewer/Same points in the paint:	4-2	2-1
More bench points than opp.:	14-3	6-1
Fewer or same bench pts.:	16-4	9-2
More 2nd-chance points:	19-4	9-3
Fewer or same 2nd chance pts.:	11-3	6-0
More or same points off TOs:	21-1	11-1
Fewer points off TOs:	9-6	4-2
On Monday:	0-0	0-0
On Tuesday:	8-2	8-1
On Wednesday	3-0	0-0
On Thursday:	1-0	0-0
On Friday:	4-0	0-0
On Saturday:	13-4	7-2
On Sunday:	1-1	0-0
In November	6-1	0-0
In December	4-1	0-0
In January	7-1	6-1
In February	7-1	7-1
In March	6-3	2-1
In April	0-0	0-0



Fast Facts						
Shooting Percentage	.477					
Avg. Assists Per Game	13.5					
Points Off Turnovers	15.6					
Second-Chance Points	11.6					
Points in the Paint	33.8					
Fast Break Points	9.2					
Bench Points	17.7					
Points Per Possession	1.122					
Avg. Time of Possession	18.1					

How UK S	cored Its	First	Poin	ts
Player	Dunk/Layup	Jumper	3PT	FT
Hagans	1	1	1	
Herro	1	4	1	
Johnson	2	5	3	
Montgomery	1	2		
Quickley				1
Travis	2	2		1
Washington	3	1	3	2



# THE LAST TIME UK ...

### **INDIVIDUALS**

### **SCORING**

Scored 25 points: PJ Washington (28) vs. Auburn, 3/31/19 Scored 30 points: Shai Gilgeous-Alexander (30) vs. Vanderbilt, 1/30/18

Scored 35 Points: De'Aaron Fox (39) vs. UCLA, 3/24/17 Scored 40 points: Malik Monk (47) vs. North Carolina, 12/17/16

Scored 45 points: Malik Monk (47) vs. North Carolina, 12/17/16

Scored 50 points: Jodie Meeks (54) at Tennessee, 1/13/09 Scored 55 points: Never

**Two players had 20 points:** Keldon Johnson (22), Tyler Herro (20), at Ole Miss, 3/5/19

Three players had 20 points: DeMarcus Cousins (27)/John Wall (21)/Patrick Patterson (20) vs. Sam Houston State, 11/19/09

Two players had 30 points: Patrick Patterson (33) and Jodie Meeks (32) vs. Tennessee State, 12/22/08

Scored 20 points in two straight games: PJ Washington (4) 2/5/19 - 2/16/19

Scored 20 points in three straight games: PJ Washington (4) 2/5/19 - 2/16/19

Scored 20 points in four straight games: PJ Washington (4) 2/5/19 - 2/16/19

Scored 20 points in five straight games: Jamal Murray (12) 2/2/16 - 3/12/16

Scored 20 points in six straight games: Jamal Murray (12) 2/2/16 - 3/12/16

Scored 20 points in seven straight games: Jamal Murray (12) 2/2/16 - 3/12/16

Scored 20 points in eight straight games: Jamal Murray (12) 2/2/16 - 3/12/16

Scored 20 points in nine straight games: Jamal Murray (12) 2/2/16 - 3/12/16

Scored 20 points in 10 straight games: Jamal Murray (12) 2/2/16 - 3/12/16

Scored 20 points in 11 straight games: Jamal Murray (12) 2/2/16 - 3/12/16

Scored 20 points in 12 straight games: Jamal Murray (12) 2/2/16 - 3/12/16

Scored 20 points in 15 straight games: Dan Issel (18) 12/1/69

Scored 25 points in three straight games: Tayshaun Prince (3) 3/11/01-3/17/01

Scored 30 points in two straight games: Jodie Meeks vs.
Appalachian State (46) 12/20/08; vs. Tennessee State (32) 12/22/08

Scored 30 points in three straight games: Dan Issel (6) 2/14/70 - 3/2/70

Scored in double figures in 10 straight games: PJ Washington (12) 1/15/19-2/23/19

Scored in double figures in 15 straight games: Malik Monk (30) 11/11/16-2/28/17

Scored in double figures in 20 straight games: Malik Monk (30) 11/11/16-2/28/17

Scored in double figures in 25 straight games: Malik Monk (30) 11/11/16-2/28/17

Scored in double figures in 30 straight games: Malik Monk (30) 11/11/16-2/28/17

Scored in double figures in 33 straight games: Jamal Murray (34) 11/17/15 - 3/19/16

Scored in double figures in 34 straight games: Jamal Murray (34) 11/17/15 - 3/19/16

Scored in double figures in 35 straight games: Kenny Walker (36) 11/14/85 - 3/22/86

Five players scored in double figures: PJ Washington (16), Keldon Johnson (15), Reid Travis (11), Tyler Herro (10), Ashton Hagans (10) vs. Tennessee, 3/16/19

Six players scored in double figures: Kevin Knox (21), Shai Gilgeous-Alexander (14), Quade Green (12), PJ Washington (12), Hamidou Diallo (11), Jarred Vanderbilt (11) vs. Missouri 2/24/18

Seven players scored in double figures: Randolph Morris (17), Kelenna Azubuike (15), Patrick Sparks (14), Chuck Hayes (12), Rajon Rondo (11), Ravi Moss (10) and Ramel Bradley (10) vs. Mississippi State 2/19/05,

Four players with 15 or more points: Kevin Knox (22), Quade Green (18), Shai Gilgeous-Alexander (17), Wenyen Gabriel (15) vs. Ole Miss, 2/28/18

### **DOUBLE-DOUBLES**

Double-double: PJ Washington (28 points, 13 rebounds), Keldon Johnson (14 points, 10 rebounds) vs. Auburn, 3/31/19 Triple-double: Isaiah Briscoe (19 points, 11 rebounds, 10 assists) at Ole Miss, 12/29/16

20-10 (rebs) game: PJ Washington (28 points, 13 rebounds)

vs. Auburn, 3/31/19

**20-10 (assts) game:** De'Aaron Fox (24 points, 10 assists) vs. North Carolina, 12/17/16

20-15 game: Nick Richards (25 points, 15 rebounds) vs. Fort Wayne, 11/22/17

30-10 game: Tayshaun Prince (33 points, 11 rebounds) vs. Tennessee State, 12/22/98

**Back-to-back 20-10 games:** PJ Washington (20 p, 13 r) vs. Kansas, 1/26/19; (26 p, 12 r) at Vanderbilt, 1/29/19

Three straight 20-10 games: Julius Randle (3) 11/8/13 - 11/12/13

Double-double in points and rebs.: PJ Washington (28 points, 13 rebounds), Keldon Johnson (14 points, 10 rebounds) vs. Auburn, 3/31/19

**Double-double in points and assists:** Ashton Hagans (10 points, 12 assists) vs. Tennessee, 3/16/19

Double-double in points and blocks: Never Double-double in points and steals: Never

Double-double in two consecutive games: PJ Washington (20 p, 13 r) vs. Kansas, 1/26/19; (26 p, 12 r) at Vanderbilt, 1/29/19; (15 p, 12 r) at Florida, 2/2/19

**Double-double in three consecutive games:** PJ Washington (20 p, 13 r) vs. Kansas, 1/26/19; (26 p, 12 r) at Vanderbilt, 1/29/19; (15 p, 12 r) at Florida, 2/2/19

Double-double in four consecutive games: Julius Randle (19 p. 15 r) vs. Kansas State, 3/21/14; (13 p. 10 r), vs. Wichita State, 3/23/14; (15 p. 12 r), vs. Louisville, 3/28/14; (16 p. 11 r), vs. Michigan, 3/30/14

Double-double in five consecutive games: Julius Randle (14 p, 10 r) at Arkansas, (2/27/14); (10 p, 15 r) at South Carolina (3/1/14); (12 p, 11 r) vs. Alabama, (3/4/14); (16 p, 10 r) at Florida, (3/8/14); (17 p, 16 r) vs. LSU, (3/14/14); (12 p, 11 r) vs. Georgia, (3/15/14)

Double-double in six consecutive games: Julius Randle (14 p, 10 r) at Arkansas, (2/27/14); (10 p, 15 r) at South Carolina (3/1/14); (12 p, 11 r) vs. Alabama, (3/4/14); (16 p, 10 r) at Florida, (3/8/14); (17 p, 16 r) vs. LSU, (3/14/14); (12 p, 11 r) vs. Georgia, (3/15/14)

**Double-double in seven consecutive games:** Julius Randle (7) 11/18/13-11/27/13

**Double-double in 10 consecutive games:** Jim Andrews, 1972-73 season

Two players record double-doubles: PJ Washington (28 points, 13 rebounds), Keldon Johnson (14 points, 10 rebounds) vs. Auburn, 3/31/19

Three players record double-doubles: PJ Washington (20 points, 13 rebounds), Reid Travis (18 points, 12 rebounds), Keldon Johnson (15 points, 10 rebounds) vs. Kansas, 1/26/19

Four players record double-doubles: Jack Givens (30 pts, 13 rebs)/Kyle Macy (16 pts, 10 assts)/Mike Phillips (22 pts, 18 rebs)/Rick Robey (23 pts, 13 rebs) vs. Southern Methodist, 11/26/77

Five players record double-doubles: Never

### FIELD GOALS

Made 12 FG in a game: Shai Gilgeous-Alexander (12) vs. Vanderbilt. 1/30/18

Made 15 FG in a game: Malik Monk (18) vs. North Carolina, 12/17/16

Made 16 FG in a game: Malik Monk (18) vs. North Carolina, 12/17/16

Made 17 FG in a game: Malik Monk (18) vs. North Carolina, 12/17/16

Made 18 FG in a game: Malik Monk (18) vs. North Carolina, 12/17/16

Made 19 FG in a game: Dan Issel (19) vs. Alabama, 2/23/70 Made 20 FG in a game: Dan Issel (23) vs. Ole Miss, 2/7/70

Made 21 FG in a game: Dan Issel (23) vs. Ole Miss, 2/7/70 Made 22 FG in a game: Dan Issel (23) vs. Ole Miss, 2/7/70

Made 23 FG in a game: Dan Issel (23) vs. Ole Miss, 2/7/70 Made 24 FG in a game: Never

Attempted 17 FG in a game: PJ Washington (18) vs. Auburn, 3/31/19

Attempted 18 FG in a game: PJ Washington (18) vs. Auburn,

3/31/19
Attempted 19 FG in a game: Shai Gilgeous-Alexander (19) vs.

Vanderbilt, 1/30/18

Attempted 20 FG in a game: De'Aaron Fox (20) vs. UCLA,

Attempted 25 FG in a game: Malik Monk (28) vs. North Carolina, 12/17/16

### **3-POINTERS**

Made 5 3-pointers in a game: Tyler Herro (5) vs. Arkansas, 2/26/19

Made 6 3-pointers in a game: Keldon Johnson (6) vs. Utah, 12/15/18

Made 7 3-pointers in a game: Wenyen Gabriel (7) vs. Alabama, 3/10/18

Made 8 3-pointers in a game: Malik Monk (8) vs. North Carolina, 12/17/16

Made 9 3-pointers in a game: Jodie Meeks (10) at Tennessee, 1/13/09

Made 10 3-pointers in a game: Jodie Meeks (10) at Tennessee, 1/13/09

Made 11 3-pointers in a game: Never

Attempted 10 3-pointers in a game: Malik Monk (11) vs. Georgia, 1/31/17

Attempted 15 3-pointers in a game: Jodie Meeks (15) at Tennessee, 1/13/09

Attempted 16 3-pointers in a game: Derrick Miller (16) vs. LSU 2/15/90

Attempted 17 3-pointers in a game: Derrick Miller (19) vs. Kansas 12/6/89

Attempted 18 3-pointers in a game: Derrick Miller (19) vs. Kansas 12/6/89

Attempted 19 3-pointers in a game: Derrick Miller (19) vs. Kansas 12/6/89

Attempted 20 3-pointers in a game: Never

Made a 3-pointer in 10 straight games: Kevin Knox (10), 2/10/18-3/11/18

Made a 3-pointer in 15 straight games: Jamal Murray (36), 11/13/15 - 3/19/16, Derek Willis (17), 1/12/16 - 3/17/16 Made a 3-pointer in 20 straight games: Jamal Murray (36),

11/13/15 - 3/19/16 Made a 3-pointer in 30 straight games: Jamal Murray (36),

11/13/15 - 3/19/16

Made two 3-pointers in 10 straight games: Kevin Knox (11), 2/10/16 - 3/11/18

Made three 3-pointers in 10 straight games: Gerald Fitch (20) 1/14/03 - 3/23/03

1/14/03 - 3/23/03 Made three 3-pointers in 15 straight games: Gerald Fitch (20) 1/14/03 - 3/23/03

Made three 3-pointers in 20 straight games: Gerald Fitch (20) 1/14/03 - 3/23/03

**Made three 3-pointers in 25 straight games:** Keith Bogans (29) 3/14/02 - 2/26/03

### **FREE THROWS**

Made 8 FT in a game: PJ Washington (9), at Tennessee, 3/2/19
Made 9 FT in a game: PJ Washington (9), at Tennessee, 3/2/19
Made 10 FT in a game: Ashton Hagans (10), vs. Texas A&M,
1/8/19

Made 11 FT in a game: PJ Washington (12), vs. Seton Hall, 12/8/18

Made 12 FT in a game: PJ Washington (12), vs. Seton Hall, 12/8/18

Made 13 FT in a game: Keldon Johnson (13), vs. Tennessee State, 11/23/18

Made 14 FT in a game: Tyler Ulis (14) at Arkansas, 1/21/16 Made 15 FT in a game: Rodrick Rhodes (16) vs. Ole Miss 1/18/95 Made 16 FT in a game: Rodrick Rhodes (16)

vs. Ole Miss 1/18/95

Made 17 FT in a game: Dwight Anderson (18) vs. Mississippi State 2/12/79

Made 18 FT in a game: Dwight Anderson (18) vs. Mississippi State 2/12/79

Made 18 FT in a game: Never

Attempted 10 FT in a game: PJ Washington (11), vs. Auburn, 3/31/19

Attempted 15 FT in a game: Keldon Johnson (18), vs. Tennessee State, 11/23/18

Attempted 20 FT in a game: PJ Washington (20) vs. Kansas State, 3/22/18

Attempted 25 FT in a game: Never

Made 20 Straight FT: Tyler Herro (38), 2/16/19 - 3/29/19 Made 30 Straight FT: Tyler Herro (38), 2/16/19 - 3/29/19

### **REBOUNDS**

15 Rebs: Nick Richards (15) vs. Arkansas, 2/26/19

**16 Rebs:** Keldon Johnson (17) vs. Auburn, 2/23/19

17 Rebs: Keldon Johnson (17) vs. Auburn, 2/23/19

**18 Rebs:** PJ Washington (18) vs. VMI, 11/18/18

19 Rebs: Nick Richards (19) vs. Southern Illinois, 11/9/18

20 Rebs: Jared Prickett (20) vs. Arkansas 2/9/94

25 Rebs: Mike Phillips (28) vs. Tennessee 1/10/76

**30 Rebs:** Cotton Nash (30) vs. Ole Miss 2/8/64

**34 Rebs:** Bob Burrow (34) vs. Temple 12/10/55

**35 Rebs:** Never

10+ Rebs in three consecutive games: PJ Washington (3) 1/26/19 - 2/2/19

10+ Rebs in four consecutive games: Julius Randle (4) 3/21/14 - 3/30/14

10+ Rebs in five consecutive games: Julius Randle (10)



# THE LAST TIME UK ...

2/12/14 - 3/15/14

10+ Rebs in six consecutive games: Julius Randle (10) 2/12/14 3/15/14

10+ Rebs in seven consecutive games: Julius Randle (10) 2/12/14 - 3/15/14

10+ rebs in eight consecutive games: Julius Randle (10) 2/12/14 - 3/15/14

10+ rebs in nine consecutive games: Julius Randle (10) 2/12/14 - 3/15/14

10+ rebs in 10 consecutive games: Julius Randle (10) 2/12/14 - 3/15/14 Two players had 10 rebounds: PJ Washington (13), Keldon

Johnson (10) vs. Auburn, 3/31/19 Three players had 10 rebounds: PJ Washington (13), Reid Tra-

vis (12), Keldon Johnson (10) vs. Kansas, 1/26/19

### **ASSISTS**

6 assists: Tyler Herro (6) vs. Auburn, 3/31/19 7 assists: Ashton Hagans (12) vs. Tennessee, 3/16/19

8 assists: Ashton Hagans (12) vs. Tennessee, 3/16/19

9 assists: Ashton Hagans (12) vs. Tennessee, 3/16/19 10 assists: Ashton Hagans (12) vs. Tennessee, 3/16/19

11 assists: Ashton Hagans (12) vs. Tennessee, 3/16/19

12 assists: Ashton Hagans (12) vs. Tennessee, 3/16/19

13 assists: Tyler Ulis (14) vs. LSU, 3/5/16

14 assists: Tyler Ulis (14) vs. LSU, 3/5/16 15 assists: John Wall (16) vs. Hartford, 12/29/09

16 assists: John Wall (16) vs. Hartford, 12/29/09

16 assists: Never

5+ assists in four consecutive games: Ashton Hagans (4) 1/19/19 - 1/29/19

8+ assists in two consecutive games: Ashton Hagans (3) 1/22/19 - 1/29/19

### **BLOCKS**

4 blocks: PJ Washington (4) vs. Alabama, 3/15/19 5 blocks: Nick Richards (5) vs. Kansas, 1/26/19

6 blocks: Skal Labissiere (6) vs. Stony Brook, 3/17/16

7 blocks: Karl-Anthony Towns (7) vs. Vanderbilt, 1/20/15

8 blocks: Willie Cauley-Stein (9) vs. Boise State, 12/10/13

9 blocks: Willie Cauley-Stein (9) vs. Boise State, 12/10/13

10 blocks: Nerlens Noel (12) at Ole Miss, 1/29/13 11 blocks: Nerlens Noel (12) at Ole Miss, 1/29/13

12 blocks: Nerlens Noel (12) at Ole Miss, 1/29/13

13 blocks: Never

### **STEALS**

4 steals: Ashton Hagans (4) at Georgia, 1/15/19

5 steals: Ashton Hagans (5) vs. Texas A&M, 1/8/19

6 steals: Ashton Hagans (8) vs. North Carolina, 12/22/18

7 steals: Ashton Hagans (8) vs. North Carolina, 12/22/18

8 steals: Ashton Hagans (8) vs. North Carolina, 12/22/18

9 steals: Never

3+ steals in five consecutive games: Ashton Hagans (7)

12/22/18 - 1/19/19

3+ steals in 10 consecutive games: Never

### **MINUTES**

Played every minute: PJ Washington (40) vs. Kansas State,

Played 40+ minutes: Reid Travis (44) vs. Auburn, 3/31/19 Played more than 50 minutes: Patrick Patterson (50) vs. Vanderbilt, 1/12/08

### **FOULS**

Fouled out: Reid Travis vs. Tennessee, 3/16/19

Two players fouled out: Jarred Vanderbilt, Wenyen Gabriel, at Texas A&M, 2/10/18

Three players fouled out: Hamidou Diallo, Wenyen Gabriel, Nick Richards at South Carolina, 1/16/18

Four players fouled out: Skal Labissiere, Marcus Lee, Alex Poythress, Derek Willis at Kansas, 1/30/16

Technical foul: Kentucky bench, vs. Tennessee, 3/16/19

### TEAM

### WINS/LOSSES

Won 10 straight games: 10, 1/8/19 - 2/9/19 Won 20 straight games: 38, 11/14/14 - 3/28/15 Won 30 straight games: 38, 11/14/14 - 3/28/15

Won 40 straight games: Never

Lost consecutive games: 4, 2/3/18 - 2/14/18 Lost three straight games: 4, 2/3/18 - 2/14/18 Lost four straight games: 4, 2/3/18 - 2/14/18 Lost five straight games: 5, 12/23/89 - 1/6/90

Lost 10 straight games: Never

### **STARTS**

Started four freshmen: EJ Montgomery, Keldon Johnson, Ashton Hagans, Tyler Herro vs. Auburn, 3/31/19

Started five freshmen: Hamidou Diallo, Shai Gilgeous-Alexander, Kevin Knox, Nick Richards, PJ Washington vs. Kansas State, 3/22/18

### **SCORING**

Scored 90 or more points: 92 vs. Monmouth, 11/28/18 (W, 90-44)

Scored 90 or more points (SEC game): 96 vs. Ole Miss, 2/28/18 (W, 96-78)

Scored 100 or more points: 107 vs. UIC, 11/26/17 (W, 107-73) Scored 100 or more points (SEC game): 100 vs. Texas A&M, 1/3/17 (W, 100-58)

Scored 110 or more points: 115 vs. Arizona State, 11/28/16 (W, 115-69)

Scored 110 or more points (SEC game): 110 vs. Auburn, 2/21/15 (W, 110-75)

Scored 120 or more points: 120 vs. Vanderbilt, 2/7/96 (W, 120-81)

Scored 120 or more points (SEC game): 120 vs. Vanderbilt, 2/7/96 (W, 120-81)

Scored 130 or more points: 143 vs. Georgia, 2/27/56 (W,

Scored 140 or more points: 143 vs. Georgia, 2/27/56 (W,

Scored 150 or more points: Never

Scored less than 50 points: 48 vs. Vanderbilt, 3/15/13 (L,

Scored 100 points in two consecutive games: vs. Cleveland State (11/23/16), vs. UT Martin (11/25/16), vs. Arizona State (11/28/16)

Scored 100 Points in three consecutive games: vs. Cleveland State (11/23/16), vs. UT Martin (11/25/16), vs. Arizona State (11/28/16)

Scored 100 points in consecutive SEC games: 2/27/56-3/3/56

### SHOOTING PERCENTAGES

Shot 70% from the field: .722 vs. Mississippi St., 2/15/86

Shot 65% from the field: .667 vs. UIC, 11/26/17 Shot 30% or less from the field: .281 at Texas A&M (1/10/15)

Allowed 50% shooting: .544 vs. Duke, 11/6/18 Allowed 60% shooting: .640 by Florida, 3/4/07

Allowed 30% or less shooting: .276 by Monmouth, 11/28/18 (16-58)

Allowed 20% or less shooting: .197 by Montana State, 11/23/14 (12-61)

### **FREE THROWS**

Shot 90% or better from FT line: 91.3 (21-23) vs. Texas A&M (1/8/19)

Shot 100% from FT Line: 11-11 vs. Florida, 2/7/12 Shot 50% or less from FT line: .471 (8-17) at Texas A&M,

Attempted 40 FT: vs. Tennessee State (41), 11/23/18 Attempted five or less FT: vs. South Carolina (4) 1/21/06 Made 30 FT: 30 vs. Auburn, 3/14/15 (30-35)

### **3-POINTERS**

Hit 0 3-pointers: 0 vs. Davidson, 3/15/18 (0-6)

Hit 10 3-pointers: 11 vs. Auburn, 2/23/19 (11-24)

Hit 11 3-pointers: 11 vs. Auburn, 2/23/19 (11-24)

Hit 12 3-pointers: 12 vs. Utah, 12/15/18 (12-21) Hit 13 3-pointers: 13 vs. Texas A&M, 1/3/17 (13-25)

Hit 14 3-pointers: 15 vs. Georgia, 3/1/12 (15-27)

**Hit 15 3-pointers:** 15 vs. Georgia, 3/1/12 (15-27)

Hit 16 3-pointers: 16 vs. UNC-Asheville, 12/23/96 (16-33) Hit 17 3-pointers: 20 vs. LSU, 3/4/95 (20-35)

Hit 18 3-pointers: 20 vs. LSU, 3/4/95 (20-35)

Hit 19 3-pointers: 20 vs. LSU, 3/4/95 (20-35)

Hit 20 3-pointers: 20 vs. LSU, 3/4/95 (20-35)

Hit 21 3-pointers: 21 vs. North Carolina, 12/27/89 (21-48)

Hit 22 3-pointers: Never

2/12/08

### **SCORING MARGINS**

Won game by 50 points or more: 58 vs. Montana State (W, 86-28) 11/23/14

Won game by 60 points or more: 62 vs. Vanderbilt (W, 106-44) 3/5/03 Won game by 70 points or more: 74 vs. Tennessee-Martin

(W, 124-50) 11/26/94 Lost game by 30 points or more: 34 vs. Duke (L, 118-84)

11/6/18 Lost game by 40 points or more: 41 at Vanderbilt (L, 93-52)

Lost game by 50 points or more: 55 at Kansas (L, 150-95)

Lost game by 60 points or more: 70 vs. Central (L, 87-17) 1/28/1910

Lost game by 70 points or more: 70 vs. Central (L, 87-17) 1/28/1910

Game decided by one point: vs. Seton Hall, 12/8/18 (L, 84-83

Game decided by two points: vs. LSU, 2/11/19 (L, 73-71) Game decided by three points: vs. Kansas State, 3/22/18 (L,

Two consecutive games decided by one point: vs. North Carolina (W, 73-72) 12/3/11 and at Indiana (L, 73-72) 12/10/11

Three consecutive games decided by one point: Never Two consecutive games decided by two points: at Ole Miss (L, 71-69) 2/1/11 and Florida (L, 70-68) 2/5/11

Came back from 10-point deficit for win: W, 70-66 vs. Arkansas (2/26/19); Trailed by 15 at 45-30 (18:22 in 2nd)

Came back from 11-point deficit for win: W, 70-66 vs. Arkan-

sas (2/26/19); Trailed by 15 at 45-30 (18:22 in 2nd)

Came back from 12-point deficit for win: W, 70-66 vs. Arkansas (2/26/19); Trailed by 15 at 45-30 (18:22 in 2nd)

Came back from 13-point deficit for win: W, 70-66 vs. Arkansas (2/26/19); Trailed by 15 at 45-30 (18:22 in 2nd)

Came back from 14-point deficit for win: W, 70-66 vs. Arkansas (2/26/19); Trailed by 15 at 45-30 (18:22 in 2nd)

Came back from 15-point deficit for win: W, 70-66 vs. Arkansas (2/26/19); Trailed by 15 at 45-30 (18:22 in 2nd)

Came back from 16-point deficit for win: W, 83-76 at West Virginia (1/27/18); Trailed by 17 at 40-23 (18:57 in 2nd)) Came back from 17-point deficit for win: W, 83-76 at West

Virginia (1/27/18); Trailed by 17 at 40-23 (18:57 in 2nd) Came back from 18-point deficit for win: W, 73-67 vs. Vanderbilt (2/28/17); Trailed by 19 at 25-6 (8:03 in 1st)

Came back from 19-point deficit for win: W, 73-67 vs. Vanderbilt (2/28/17); Trailed by 19 at 25-6 (8:03 in 1st)

Came back from 20-point deficit for win: W, 82-79 at Vanderbilt (2/22/97); Trailed by 22 at 40-18 (3:51 in 1st) Came back from 30-point deficit for win: W, 99-95 at LSU

(2/15/94); Trailed by 31 at 68-37 (15:34 in 2nd) Came back from 31-point deficit for win: W, 99-95 at LSU

(2/15/94); Trailed by 31 at 68-37 (15:34 in 2nd)

### **REBOUNDS**

Pulled down 50 rebounds: 50 (21-29) vs. South Carolina, 2/5/19

Pulled down 55 rebounds: 59 (20-39) vs. Arizona State. 11/28/16

Pulled down 60 rebounds: 62 (19-43) vs. Morehead State, 12/16/96

### OVERTIME GAMES

Played an overtime game: vs. Auburn, 3/31/19 (L, 77-71 OT) Won an overtime game: vs. Vanderbilt, 1/30/18 (W, 83-81

Lost an overtime game: vs. Auburn, 3/31/19 (L, 77-71 OT) Played an SEC overtime game: vs. Vanderbilt, 1/30/18 (W, 83-81 OT)

Won an SEC overtime game: vs. Vanderbilt, 1/30/18 (W, 83-81 OT)

Lost an SEC overtime game: at Texas A&M, 2/20/16 (L, 79-77

Played an overtime game in SEC Tournament: vs. Texas A&M, 3/13/16 (W, 82-77 OT)

Won an overtime game in SEC Tournament: vs. Texas A&M, 3/13/16 (W, 82-77 OT)

Played an overtime game in NCAA Tournament: vs. Auburn, 3/31/19 (L, 77-71 OT)

Won an overtime game in NCAA Tournament: vs. St. Bonaventure, 3/16/00 (W, 85-80 2OT)

Lost an overtime game in NCAA Tournament: vs. Auburn, 3/31/19 (L, 77-71 OT)

Played two overtimes: at Texas A&M, 1/10/15 (W, 70-64 2ot) Played three overtimes: vs. Temple 12/7/57 (W, 85-83) Played four overtimes: Never played four overtime game Played consecutive games that went to overtime: 1/6/15 vs. Ole Miss (W, 89-86) and 1/10/15 at Texas A&M (70-64)



# THE LAST TIME A UK OPPONENT ...

### **INDIVIDUALS**

### **SCORING**

Scored 25 points: Jared Harper (26), Auburn, 3/31/19 Scored 30 points: Bubba Parham (35), VMI, 11/21/18 Scored 35 Points: Bubba Parham (35), VMI, 11/21/18 Scored 40 points: Elston Turner (40), Texas A&M, 1/12/13 Scored 45 points: David Robinson (45), Navy, 1/25/87 Scored 50 points: Austin Carr (50), Notre Dame, 12/29/79 Scored 60 points: Pete Maravich (64), LSU, 2/21/70 Scored 65 points: Never

Two players had 20 points: Jared Harper (26), Bryce Brown (24), Auburn, 3/31/19

Three players had 20 points: R.J. Barrett, Zion Williamson, Cam Reddish, Duke, 11/6/18

Two players had 30 points: Ronnie Henderson (36) and Claren Ceasar (32), LSU, 2/15/94

Five players scored in double figures: Alabama, 1/5/19

### **FIELD GOALS**

Made 15 FG in a game: David Robinson (17), Navy, 1/25/87 Made 16 FG in a game: David Robinson (17), Navy, 1/25/87 Made 17 FG in a game: David Robinson (17), Navy, 1/25/87 Made 18 FG in a game: Steve Downing (19), Indiana, 12/11/71 Made 19 FG in a game: Steve Downing (19), Indiana, 12/11/71 Made 20 FG in a game: Johnny Neumann (20), Ole Miss,

Made 21 FG in a game: Austin Carr (21), Notre Dame, 12/29/70

Made 22 FG in a game: Austin Carr (22). Notre Dame, 3/12/70 Made 23 FG in a game: Pete Maravich (23), LSU, 2/21/70 Made 24 FG in a game: Never

Attempted 17 FG in a game: Jared Harper (18), Auburn, 3/31/19

Attempted 18 FG in a game: Jared Harper (18), Auburn, 3/31/19

Attempted 19 FG in a game: Bubba Parham (20), VMI, 11/28/18

Attempted 20 FG in a game: Bubba Parham (20), VMI, 11/28/18

Attempted 25 FG in a game: R.J. Barrett (26), Duke, 11/6/18 Attempted 30 FG in a game: Freeman Williams (40), Portland State, 12/16/17

Attempted 35 FG in a game: Freeman Williams (40), Portland State, 12/16/17

Attempted 40 FG in a game: Freeman Williams (40), Portland State, 12/16/17

Attempted 45 FG in a game: Johnny Neumann (50), Ole Miss,

Attempted 50 FG in a game: Johnny Neumann (50), Ole Miss, 1/2/71

Attempted 53 FG in a game: Pete Maravich (53), LSU, 2/22/69 Attempted 54 FG in a game: Never

### **3-POINTERS**

Made 5 3-pointers in a game: Armoni Brooks (6), Houston,

Made 6 3-pointers in a game: Armoni Brooks (6), Houston,

Made 7 3-pointers in a game: Bubba Parham (10), VMI, 11/18/18

Made 8 3-pointers in a game: Bubba Parham (10), VMI, 11/18/18

Made 9 3-pointers in a game: Bubba Parham (10), VMI, 11/18/18

Made 10 3-pointers in a game: Bubba Parham (10), VMI, 11/18/18

Made 11 3-pointers in a game: Corey Allmond (11), Sam Houston State, 11/19/2009

Made 12 3-pointers in a game: Never

Attempted 10 3-pointers in a game: Armoni Brooks (12), Houston, 3/29/19

Attempted 15 3-pointers in a game: Bubba Parham (16), VMI,

Attempted 16 3-pointers in a game: Bubba Parham (16), VMI,

Attempted 17 3-pointers in a game: Chris Jackson (17), LSU, 2/15/90

Attempted 18 3-pointers in a game: Jeff Boschee (18), Kansas,

Attempted 19 3-pointers in a game: Never

### **FREE THROWS**

Made 10 FT in a game: Jared Harper (11), Auburn, 3/31/19 Made 11 FT in a game: Jared Harper (11), Auburn, 3/31/19 Made 12 FT in a game: J.J. Frazier (12), Georgia, 2/18/17 Made 13 FT in a game: Sindarius Thornwell (14), South Carolina, 1/21/17

Made 14 FT in a game: Sindarius Thornwell (14), South Carolina, 1/21/17

Made 15 FT in a game: Brenton Williams (15), South Carolina, 3/1/14

Made 16 FT in a game: Dan Cross (16), Florida, 2/18/95 Made 17 FT in a game: John Mengelt (17), Auburn, 3/2/70 Made 18 FT in a game: Pete Maravich (18), LSU, 2/21/70 Made 19 FT in a game: Never

Attempted 10 FT in a game: Jared Harper (11), Auburn,

Attempted 15 FT in a game: J.J. Frazier (15), Georgia, 2/18/17 Attempted 20 FT in a game: Harding McCaleb (25), Louisville, 2/22/16

Attempted 25 FT in a game: Harding McCaleb (25), Louisville,

Attempted 26 FT in a game: Never

### REBOUNDS

15 Rebs: Dedric Lawson (15), Kansas, 1/26/19 16 Rebs: Kennedy Meeks (17), North Carolina, 3/26/17 17 Rebs: Kennedy Meeks (17), North Carolina, 3/26/17 18 Rebs: Sean May (19), North Carolina, 12/4/04 19 Rebs: Sean May (19), North Carolina, 12/4/04 20 Rebs: Andrew DeClercq (20), Florida, 1/18/94 **25 Rebs:** Leon Douglas (25), Alabama, 1/20/75 30 Rebs: Kenneth Stanley (30), USC, 12/4/61

31 Rebs: Never Two players had 10 rebounds: Desean Murray (11) and Anfernee McLemore (11), Auburn, 2/4/18

Three players had 10 rebounds: Craig Victor II (12), Tim Quarterman (10), Ben Simmons (10), LSU, 1/5/16

### **ASSISTS**

10 assists: Tonny Trocha-Morelos (10), Texas A&M, 3/4/2017 11 assists: Dwyane Wade (11), Marquette, 3/29/03 12 assists: Edgar Padilla (12), UMass, 3/30/96 13 assists: Billy McCaffrey (14), Vanderbilt, 1/13/93 14 assists: Billy McCaffrey (14), Vanderbilt, 1/13/93 15 assists: Eric Richardson (15), Alabama, 2/4/84 16 assists: Never

### **BLOCKS**

5 blocks: Akolda Manyang (5), Utah Valley, 11/10/17 6 blocks: Sagaba Konate (7), West Virginia, 1/27/18 7 blocks: Sagaba Konate (7), West Virginia, 1/27/18 8 blocks: Jarvis Varnado (10), Mississippi State, 1/15/08 9 blocks: Jarvis Varnado (10), Mississippi State, 1/15/08 10 blocks: Jarvis Varnado (10), Mississippi State, 1/15/08 11 blocks: Samaki Walker (11), Louisville, 1/1/95 12 blocks: Never

### **STEALS**

**5 steals:** Ben Simmons (7), LSU, 3/5/16 6 steals: Ben Simmons (7), LSU, 3/5/16 7 steals: Ben Simmons (7), LSU, 3/5/16 8 steals: Never

### **TEAM**

### **SCORING**

Scored 90 or more points: 118, Duke, 11/6/18 (L, 118-84) Scored 90 or more points (SEC game): 90, Georgia, 3/4/09

Scored 100 or more points: 118, Duke, 11/6/18 (L, 118-84) Scored 100 or more points (SEC game): 101, Arakansas, 2/10/93 (L, 101-94)

Scored 110 or more points: 118, Duke, 11/6/18 (L, 118-84) Scored 110 or more points (SEC game): 110, Vanderbilt,

3/4/67 (L, 110-94) Scored 120 or more points: 121, North Carolina, 12/27/89 (L, 121-110)

Scored 120 or more points (SEC game): Never

Scored 130 or more points: 150, Kansas, 12/9/89 (L, 150-95) Scored 140 or more points: 150, Kansas, 12/9/89 (L, 150-95)

Scored 150 or more points: 150, Kansas, 12/9/89 (L, 150-95) Scored 160 or more points: Never

Scored less than 50 points: 44, Abilene Christian, 3/21/19 (W, 79-44)

Scored less than 50 points (SEC game): 48, South Carolina, 2/5/19 (W, 76-48)

Scored less than 40 points: 39, West Virginia, 3/26/15 (W, 78-39)

Scored less than 40 points (SEC game): 37, Missouri, 1/13/15 (W, 86-37)

Scored less than 30 points: 28, Montana State, 11/23/14 (W,

Scored less than 30 points (SEC game): 26, Georgia Tech,

Scored less than 20 points: 18, Western Ontario, 12/10/49 (W, 90-21)

Scored less than 20 points (SEC game): 18, Alabama, 2/10/40 (W, 46-18)

Scored less than 10 points: 9, Tulane, 12/21/34 (W, 39-9)

Scored less than 10 points (SEC game): Never

### Scored less than 5 points: Never

SHOOTING PERCENTAGES Shot 70% from the field: Never

Shot 60% from the field: .640, Florida, 3/4/07 Shot 50% from the field: .544, Duke, 11/6/18

Shot 30% or less from the field: .276, Monmouth, 11/28/18

Shot 20% or less from the field: .197, Montana State, 11/23/14 (12-61)

Shot 10% or less from the field: Never (shooting percentages not recorded prior to 1947)

### **3-Pointers**

Made 10 or more 3-pointer: 10, Tennessee, 3/16/19 Made 15 or more 3-pointers: 19, VMI, 11/18/18 Made 20 or more 3-pointers: Never Made zero 3-pointers: 0, Auburn, 1/19/13 (0-15)

### **FREE THROWS**

Shot 90% or better from FT line: 90.9 (20-22), Ole Miss,

Shot 100% from FT Line: 5-5, VMI, 11/18/18

Shot 50% or less from FT line: .500 (5-10), Abilene Christian,

Attempted 40 FT: 47, Kansas, 1/30/16 (30-47) Attempted five or less FT: 5, VMI, 11/18/18 (5-5) Made 30 FT: 30, Tennessee, 2/2/16 (30-34)

### **REBOUNDS**

Pulled down 50 rebounds: 54 (17-37), Florida, 2/4/17



# **RUPP ARENA**

Year	-by-Yea	r Records
Season	W-L	Percetange
2018-19	17-1	.944
2017-18	16-2	.889
2016-17	15-2	.882
2015-16	17-0	1.000
2014-15	19-0	1.000
2013-14	16-2	.889
2012-13	16-2	.889
2011-12	18-0	1.000
2010-11	15-0	1.000
2009-10	18-0	1.000
2008-09	12-6	.667
2007-08	14-4	.778
2006-07	14-2	.875
2005-06	10-5	.667
2004-05 2003-04	14-1 11-2	.933 .846
2003-04	12-1	.923
2002-03	12-1	.923 .800
2001-02	11-1	.917
1999-2000	14-0	1.000
1998-99	12-1	.923
1997-98	9-3	.750
1996-97	12-1	.923
1995-96	13-0	1.000
1994-95	12-1	.923
1993-94	13-1	.929
1992-93	16-0	1.000
1991-92	15-2	.882
1990-91	13-0	1.000
1989-90	13-2	.867
1988-89	8-6	.571
1987-88	14-2	.875
1986-87	13-2	.867
1985-86	18-0	1.000
1984-85	11-3	.786
1983-84	16-0	1.000
1982-83	14-1	.933
1981-82	15-1	.938
1980-81	15-0	1.000
1979-80	12-3	.800
1978-79	11-4	.733
1977-78	16-0	1.000
1976-77	12-2	.857
Total	594-69	.896

### **Top 10 All-Time Attendances**

No.	Att.	Орр.	Date	Result
1.	24,479	Louisville	1/20/10	W, 71-62
2.	24,468	N. Carolina	12/5/09	W, 68-66
3.	24,467	Tennessee	2/16/19	W, 86-69
4.	24,465	Florida	2/10/07	L, 64-61
5.	24,459	Florida	2/4/03	W, 70-55
6.	24,456	Florida	3/9/19	W, 66-57
7.	24,432	Louisville	12/17/05	W, 73-61
8.	24,431	Florida	2/25/17	W, 76-66
9.	24,428	Florida	3/7/15	W, 67-50
10.	24,425	Florida	2/15/14	L, 69-59

### Top 10 Attendances of 18-19

No.	Att.	Орр.	Date	Result
1.	24,467	Tennessee	2/16/19	W, 86-69
2.	24,456	Florida	3/9/19	W, 66-57
3.	24,387	Kansas	1/26/19	W, 71-63
4.	23,490	LSU	2/12/19	L, 73-71
5.	23,427	Auburn	2/23/19	W, 80-53
6.	22,504	Vanderbilt	1/12/19	W, 56-47
7.	22,048	Texas A&M	1/8/19	W, 85-74
8.	21,998	Arkansas	2/26/19	W, 70-66
9.	21,922	Utah	12/15/18	W, 88-61
10.	21,853	UNCG	12/1/18	W, 78-61

### Cats Rock at Rupp

The Wildcats are 594-69 (.896) in Rupp Arena. Among the most notable marks of dominance as the nation's toughest venue to play include:

- A school record 54-game winning streak to begin the John Calipari era
- The Wildcats are 321-41 (.887) in regular-season SEC games in the building
- Kentucky set a new program home record of 19 wins in 2014-15
- The Wildcats have gone undefeated at home in five of John Calipari's 10 seasons
- Overall, UK has posted a perfect mark in 13 of Rupp Arena's 42 seasons

### Cal Owns Longest Win Streaks in Rupp

With UK's 2011-12 season-opening victory over Marist, UK head coach John Calipari recorded his 34th consecutive win in Rupp Arena as UK's head coach. It broke former UK head coach Rick Pitino's longest streak of 33 games in the venue.

The winning streak reached as long as 54 games. Calipari didn't suffer his first loss in Rupp Arena until losing to Baylor in his fourth season. The 54-game run, however, was his longest career winning streak. He also had the second-longest streak in the arena as the Cats won 42 straight from March 4, 2014 to Nov. 25, 2016.

### **Pack the House**

Kentucky has led the nation in average home attendance in 20 of the last 24 seasons. That number includes a Rupp Arena record of 24,110 in John Calipari's first season (2009-10) as head coach.

- Kentucky averaged 21,695 fans during the 2018-19 season
- UK has averaged 23,000 or more fans in seven of Calipari's 10 complete seasons
- The Wildcats led the nation in average attendance in 2017-18

### The Top-Ranked Team at Home

Kentucky has lost just three times at home as the Associated Press topranked team in the history of the program and just twice in Rupp Arena. Prior to the loss to UCLA by three on Dec. 3, 2016, the other two losses came by just one point.

The Wildcats are 54-2 all-time as the AP No. 1 team in Rupp Arena since its opening in 1976. The first loss was to Auburn, 53-52, on Jan. 9, 1988

### Coach Cal in Rupp Arena

It's been downright difficult to beat the Wildcats in Rupp Arena during the John Calipari era. UK is 167-9 (.949) in Rupp Arena under Calipari.

- UK is 20-5 (.800) vs. ranked opponents in Rupp in the Calipari era
- The Wildcats are 147-4 (.974) vs. unranked teams in Rupp under Cal
- UK is 86-3 (.966) at home vs. nonconference foes under Calipari
- Calipari notched his 100th career win in Rupp Arena as UK's coach with the Wildcats' 110-75 rout of Auburn on Feb. 21, 2014. It took Calipari just 104 games to reach the century mark at home, the fastest of any UK coach

### Cal Passes Hall for Rupp Record

With a 101-70 victory over Cleveland State on Nov. 23, 2016, John Calipari passed former UK head coach Joe B. Hall for wins in Rupp Arena history.

Calipari currently has 167 victories inside the historic venue. Hall won 122.

### Rupp Arena Quick Facts

Hubb Wiche	a quick i accs
Year Opened:	1976
First Game:	Nov. 27, 1976
All-Time Record:	594-69 (89.6)
Record Under Calipari:	167-9 (94.9)
Capacity:	23,000
Record Crowd:	24,479 (1/20/10)
Longest Winning Streak:	54 (11/9/10-12/1/12)
Current Winning Streak:	4

### 2018-19 Opponent Breakdown

### Southern Illinois (Nov. 9)

All-time games in Rupp Arena: One UK record in Rupp vs. SIU: 1-0 Last time in Rupp Arena: UK, 71-59 (11/9/18)

### North Dakota (Nov. 14)

All-time games in Rupp Arena: One UK record in Rupp vs. NDU: 1-0 Last time in Rupp Arena: UK, 96-58 (11/14/18)

#### VMI (Nov. 18)

All-time games in Rupp Arena: Three UK record in Rupp vs. VMI: 2-1 Last time in Rupp Arena: UK, 92-82 (11/18/18)

### Winthrop (Nov. 21)

All-time games in Rupp Arena: Three UK record in Rupp vs. WU: 3-0 Last time in Rupp Arena: UK, 87-74 (11/21/18)

### Tennessee State (Nov. 23)

All-time games in Rupp Arena: Four UK record in Rupp vs. TSU: 4-0 Last time in Rupp Arena: UK, 77-62 (11/23/18)

### Monmouth (Nov. 28)

All-time games in Rupp Arena: One UK record in Rupp vs. MU: 1-0 Last time in Rupp Arena: UK, 90-44 (11/28/18)

### UNC Greensboro (Nov. 23)

All-time games in Rupp Arena: One UK record in Rupp vs. UNCG: 1-0 Last time in Rupp Arena: UK, 78-61 (12/1/18)

### Utah (Dec. 15)

All-time games in Rupp Arena: Three UK record in Rupp vs. Utah: 2-1 Last time in Rupp Arena: UK, 88-61 (12/15/18)

### Texas A&M (Jan. 8)

All-time games in Rupp Arena: Six UK record in Rupp vs. TAMU: 4-2 Last time in Rupp Arena: UK, 85-74 (1/8/19)

### Vanderbilt (Jan. 12)

All-time games in Rupp Arena: 41 UK record in Rupp vs. VU: 39-2 Last time in Rupp Arena: UK, 56-47 (1/12/19)

### Mississippi State (Jan. 22)

All-time games in Rupp Arena: 30 UK record in Rupp vs. MSU: 28-2 Last time in Rupp Arena: UK, 76-55 (1/22/19)

### Kansas (Jan. 26)

All-time games in Rupp Arena: Seven UK record in Rupp vs. KU: 5-2 Last time in Rupp Arena: UK, 71-63 (1/29/19)

### South Carolina (Feb. 5)

UK record in Rupp Arena: 27 UK record in Rupp vs. USC: 25-2 Last time in Rupp Arena: UK, 76-48 (2/5/19)

### LSU (Feb. 12)

All-time games in Rupp Arena: 32 UK record in Rupp vs. LSU: 26-6 Last time in Rupp Arena: LSU, 73-71 (2/12/19)

### Tennessee (Feb. 16)

All-time games in Rupp Arena: 43 UK record in Rupp vs. UT: 38-5 Last time in Rupp Arena: UK, 86-69 (2/16/19)

### Auburn (Feb. 23)

All-time games in Rupp Arena: 30 UK record in Rupp vs. AU: 28-2 Last time in Rupp Arena: UK, 80-53 (2/23/19)

### Arkansas (Feb. 26)

All-time games in Rupp Arena: 16 UK record in Rupp vs. UA: 13-3 Last time in Rupp Arena: UK, 70-66 (2/26/19)

### Florida (March 9)

All-time games in Rupp Arena: 43 UK record in Rupp vs. UF: 35-8 Last time in Rupp Arena: UK, 66-57 (3/9/19)



# COACH CALIPA

### UK vs. AP Ranked Foes Under Cal Calipari in the NCAA Tournament

### In John Calipari Era (2009-Present)

59-	31	
vs. No. 14 Auburn (NCAAT)	March 31, 2019	L 77-71 <sup>ot</sup>
vs. No. 11 Houston (NCAAT)	March 29, 2019	W, 62-58
vs. No. 19 Wofford (NCAAT)	March 23, 2019	W, 62-56
vs. No. 8 Tennessee (SECT) at No. 7 Tennessee	March 16, 2019 March 2, 2019	L, 82-78 L, 71-52
vs. No. 1 Tennessee	March 2, 2019 Feb. 16, 2019	W, 86-69
vs. No. 19 LSU	Feb. 13, 2019	L, 73-71
vs. No. 9 Kansas vs. No. 22 Mississippi State	Jan. 26, 2019 Jan. 22, 2019	W, 71-63 W, 76-55
at No. 14 Auburn	Jan. 19, 2019	W, 82-80
vs. No. 9 North Carolina (Chicago)	Dec. 22, 2018	W, 80-72
vs. No. 4 Duke (Indianapolis)	Nov. 6, 2018	L, 118-84
vs. No. 13 Tennessee (SECT) at No. 10 Auburn	March 11, 2018 Feb. 14, 2018	W, 77-72 L, 76-66
vs. No. 15 Tennessee	Feb. 6, 2018	L, 61-59
at No. 7 West Virginia	Jan. 27, 2018	W, 83-76
at No. 23 Tennessee vs. No. 4 Kansas (Chicago)	Jan. 6, 2018 Nov. 14, 2017	L, 76-65 L, 65-61
vs. No. 6 North Carolina (NCAAT)	March 26, 2017	L, 75-73
vs. No. 8 UCLA (NCAA)	March 24, 2017	W, 86-75
vs. No. 19 Wichita State (NCAAT) vs. No. 13 Florida	March 19, 2017	W, 65-62 W, 76-66
at No. 24 Florida	Feb. 25, 2017 Feb. 4, 2017	L, 88-66
vs. No. 2 Kansas	Jan. 28, 2017	L, 79-73
vs. No. 24 South Carolina	Jan. 21, 2017	W, 85-69 L, 73-70
at No. 10 Louisville vs. No. 7 North Carolina (Las Vegas)	Dec. 21, 2016 Dec. 17, 2016	W, 103-10
vs. No. 11 UCLA	Dec. 3, 2016	L, 97-92
vs. No. 13 Michigan State (New York)	Nov. 15, 2016	W, 69-48
vs. No. 14 Indiana (NCAAT) vs. No. 17 Texas A&M (SECT)	March 19, 2016	L, 73-67 W, 82-77
at No. 4 Kansas	March 13, 2016 Jan. 30, 2016	L, 90-84
vs. No. 16 Louisville	Dec. 27, 2015	W, 75-73
vs. No. 5 Duke (Chicago)	Nov. 17, 2015	W, 74-63
vs. No. 3 Wisconsin (NCAAT) vs. No. 8 Notre Dame (NCAAT)	April 4, 2015 March 28, 2015	L, 71-64 W, 68-66
vs. No. 20 West Virginia (NCAAT)	March 26, 2015	W, 78-39
vs. No. 21 Arkansas (SECT)	March 15, 2015	W, 78-63
vs. No. 18 Arkansas at No. 4 Louisville	Feb. 28, 2015	W, 84-67 W, 58-50
vs. No. 21 North Carolina	Dec. 27, 2014 Dec. 13, 2014	W, 84-70
vs. No. 6 Texas	Dec. 5, 2014	W, 63-51
vs. No. 5 Kansas (Indianapolis)	Nov. 18, 2014	W, 72-40
vs. No. 18 UConn (NCAAT) vs. No. 12 Wisconsin (NCAAT)	April 7, 2014 April 5, 2014	L, 60-54 W, 74-73
vs. No. 7 Michigan (NCAAT)	April 5, 2014 March 30, 3014	W, 75-72
vs. No. 5 Louisville (NCAAT)	March 28, 2014	W, 74-69
vs. No. 2 Wichita State (NCAAT) vs. No. 1 Florida (SECT)	March 23, 2014 March 16, 2014	W, 78-76 L, 61-60
at No. 1 Florida	March 8, 2014	L, 84-65
vs. No. 3 Florida	Feb. 15, 2014	L, 69-59
vs. No. 4 Louisville at No. 18 North Carolina	Dec. 28, 2013	W, 73-66
vs. No. 20 Baylor (Dallas)	Dec. 14, 2013 Dec. 6, 2013	L, 82-77 L, 67-62
vs. No. 2 Michigan St. (Chicago)	Nov. 12, 2013	L, 78-74
vs. No. 11 Florida	March 9, 2013	W, 61-57
at No. 7 Florida at No. 16 Ole Miss	Feb. 12, 2013 Jan. 29, 2013	L, 69-52 W, 87-74
at No. 4 Louisville	Dec. 29, 2012	L, 80-77
vs. No. 9 Duke (Atlanta)	Nov. 13, 2012	L, 75-68
vs. No. 6 Kansas (NCAAT) vs. No. 17 Louisville (NCAAT)	April 2, 2012 March 31, 2012	W, 67-59 W, 69-61
vs. No. 9 Baylor (NCAAT)	March 25, 2012	W, 82-70
vs. No. 16 Indiana (NCAAT)	March 23, 2012	W, 87-71
vs. No. 22 Florida (SECT)	March 10, 2012	W, 74-71 W, 74-59
at No. 16 Florida vs. No. 8 Florida	March 4, 2012 Feb. 7, 2012	W, 74-59 W, 78-58
vs. No. 4 Louisville	Dec. 31, 2011	W, 69-62
vs. No. 5 North Carolina	Dec. 3, 2011	W, 73-72
vs. No. 12 Kansas (New York) vs. No. 9 UConn (NCAAT)	Nov. 15, 2011 April 2, 2011	W, 75-65 L, 56-55
vs. No. 7 North Carolina (NCAAT)	March 27, 2011	W, 76-69
vs. No. 1 Ohio State (NCAAT)	March 25, 2011	W, 62-60
vs. No. 22 West Virginia (NCAAT) vs. No. 12 Florida (SECT)	March 19, 2011 March 13, 2011	W, 71-63 W, 70-54
vs. No. 21 Vanderbilt	March 1, 2011	W, 68-66
vs. No. 13 Florida	Feb. 26, 2011	W, 76-68
at No. 21 Vanderbilt	Feb. 12, 2011	L, 81-77
at No. 22 Louisville vs. No. 23 Notre Dame (Louisville)	Dec. 31, 2010 Dec. 8, 2010	W, 78-63 W, 72-58
vs. No. 13 Washington (Maui)	Nov. 23, 2010	W, 74-67
vs. No. 6 West Virginia (NCAAT)	March 27, 2010	L, 73-66
vs. No. 15 Tennessee (SECT) at No. 19 Tennessee	March 13, 2010	W, 74-45 L, 74-65
at No. 17 Vanderbilt	Feb. 27, 2010 Feb. 20, 2010	L, 74-65 W, 58-56
vs. No. 12 Tennessee	Feb. 13, 2010	W, 73-62
vs. No. 25 Ole Miss	Feb. 2, 2010	W, 85-75
vs. No. 21 Vanderbilt vs. No. 14 UConn (New York)	Jan. 30, 2010 Dec. 9, 2009	W, 85-72 W, 64-61
vs. No. 10 North Carolina	Dec. 5, 2009	W, 68-66

### Calipari's Record at UK vs:

-	
vs. No. 1	2-2
vs. Top 3	3-6
vs. Top 5	10-10
vs. Top 10	23-19
vs. Top 15	37-23
vs. Top 20	48-28
vs. Top 25	59-31
Home	20-5
Away	7-12
Neutral	32-14
SEC Tourney	5-2
NCAA Tourney	17-7

John Calipari coached in his 20th NCAA Tournament in 2019 and owns a 31-8 record (.795) in tournament games at Kentucky. He owns more NCAA Tournament wins as UK's head coach than any other coach in program history. Adolph Rupp had 30 during his tenure. He is 56-19 (.747) all-time as a head coach in NCAA Tournament games.

Calipari-coached teams appeared in four of five Final Fours from 2011 to 2015, the first time that happened since Duke went to five straight Final Fours (1988, 89, 90, 91, 92). Calipari leads the country with five Final Four appearances since 2008. He has advanced teams to six Final Fours in his on-court career, which is tied for the sixth most by a coach all-time. Only three coaches all-time have appeared in four of five Final Fours (Calipari, Mike Krzyzewski and John Wooden).

UK made its seventh Elite Eight appearance in 10 seasons under Calipari in 2018-19. No other team in the country has more appearances in the Elite Eight during that time span. UK is 4-3 in the Elite Eight under Calipari. Calipari has advanced to the Elite Eight in 12 of his 20 NCAA Tournament appearances. He is 6-6 in Elite Eight games in his career.

Of Calipari's 18 eliminations in the NCAA Tournament, he has only lost twice to double-digit seeds. He's never lost to a team seeded lower than 10th.

According to STATS, Calipari had won 37 straight NCAA Tournament games when leading at halftime prior to the loss to Auburn, tied with John Wooden for the most ever by a coach

### Moving Up the Kentucky Career Wins List

With an 80-53 victory vs. Auburn on Feb. 23, 2019, John Calipari moved past Joe B. Hall for the second-most wins in program history. Calipari trails only the legendary Adolph Rupp (876 wins) for the most wins at Kentucky and earned win No. 300 at Ole Miss on March 5. When Calipari tied Hall with his 297th win at Missouri on Feb. 19, 2019, the did so 32 games faster than Hall and just two games slower

Although he's still climbing the charts, he's doing it nearly as fast as anyone else in school history. With the win over Ole Miss, Calipari became the fourth-fastest coach to 300 wins at one program in NCAA history. Only Bill Self (358 games at Kansas), Claire Bee (359 games at Long Island) and Rupp (366 at UK) got there faster.

Calipari passed Tubby Smith on Dec. 1, 2019, for the third-most coached games at UK. Smith's 10-year career with the Wildcats ended with his 346th game. Calipari and UK's win over UNC Greensboro on Dec. 1 marked the 347th career game he's been at the helm.

Rupp is obviously first in games coached with a 42-year tenure spanning 1,066 career games.

### First-Ballot Hall of Famer

Kentucky men's basketball coach John Calipari joined basketball's fraternity of legends in September 2015 after being elected to the Naismith Memorial Basketball Hall of Fame on the first ballot.

Calipari joined an elite group of basketball players and coaches in the Naismith Hall of Fame, considered to be one of the ultimate honors in the sport. The Class of 2015 included Calipari, Dick Bevetta, Wildcat Louie Dampier, Lindsay Gaze, Tom Heinsohn, John Isaacs, Spencer Haywood, Lisa Leslie, Dikembe Mutombo, George Raveling and JoJo White.

### **A Decorated Decade**

Through 10 years at Kentucky, John Calipari's time in Lexington has been every bit as successful -- and more -- as fans could have hoped when he agreed to become the head coach at UK back in the spring of 2009.

By just about every measure, he's been the most successful coach in college basketball during the last decade. Among schools who have been to at least two Elite Eights and a Final Four since 2009-10, Calipari ranks:

- First in wins (305)
- First in NCAA Tournament wins (31)
- Fourth in NCAA titles (one)
- First in Final Four appearances (four)
- First in Elite Eight appearances (seven)
- First in Sweet 16 appearances (eight)
- Third in regular-season conference titles (five)
- Second in league tournament titles (six)

### 700 Victories and Counting

With Kentucky's win over UIC on Nov. 26, 2017, John Calipari reached 700 on-court wins. At the time he was one of just 41 coaches, Calipari became the fourth-fastest coach to 700 on-court wins ever. Only Adolph Rupp (836 games), Jerry Tarkanian (876 games) and Roy Williams (879 games) did it faster.

Calipari is currently the only coach in NCAA history with at least 189 victories at three different schools.

### **Calipari Unrivaled in Conference**

John Calipari has won 15 league regular-season championships (including five Southeastern Conference titles) seven more than the next-closest coach in the SEC (Bruce Pearl has eight). Calipari has has won six SEC Tournament championships in 10 seasons at Kentucky and owns 15 conference tournament titles in his career, 11 more than his closest competitors (Ben Howland and Kermit Davis).

He's tallied a 344-104 (.768) all-time record within conference play as a head coach and owns a 136-38 (.782) record since joining the SEC. His 136 total wins are the second most among Division I coaches since 1996-97 over their first 10 seasons with a program, while his winning percentage ranks third. Only Adolph Rupp (.833) had a better winning percentage through his first 10 seasons in league play in Kentucky's history.

Although he's been publicly outspoken against conference tournaments -- only because he doesn't favor playing three or more games on consecutive days to win the tournament -- his teams have gotten up for them. Calipari's teams at UMass, Memphis and Kentucky have been to 19 conference championship games in his 27-year career, winning a remarkable 15 of them. Calipari is 57-12 (.826) all-time in conference tournaments, including 23-4 (.852) at UK.

Calipari in Elite Company with Conference Championships

Kentucky men's basketball coach John Calipari added another first to his Hall of Fame career in 2017.

When Kentucky clinched at least a share of the 2017 Southeastern Conference championship by beating Vanderbilt on Feb. 28, 2017,

he made history as a head coach. Calipari became the first NCAA Division I coach to lead three different programs (UMass, Memphis, Kentucky) to five on-court regular-season league titles five different times. He won the Atlantic 10 at the helm of UMass in 1992, 93, 94, 95 and 96. Memphis claimed the Conference USA crown in 2004, 06, 07, 08 and 09. Kentucky has captured the SEC five times in 2010, 12. 15. 16 and 17.

Perhaps more impressive is that Calipari has 30 combined regular-season and tournament championships after the 2018 SEC Tournament title. That trails only Mark Few of Gonzaga (33 titles with the West Coast Conference regular-season title in 2019) among all active coaches. All-time, Calipari trails only the great Adolph Rupp (41) and Few.

### ON PACE WITH THE BARON OF THE BLUEGRASS

- Legendary coach Adolph Rupp won 876 career games while he was the coach of UK. He also led Kentucky to five NCAA titles during his 41-year tenure.
- John Calipari is just behind pace with Rupp to begin his career at UK in total victories. Calipari (.811) is slightly behind Rupp (.822) in total UK career winning percentage.

Coach	Games	Record	Next Game (377th Game)
Adolph Rupp	376	308-67	def. Vanderbilt 84-41 (Feb. 21, 1947)
John Calipari	376	305-71	2019-20 season opener
Joe B. Hall	376	285-91	def. Vanderbilt 75-58 (Jan. 7, 1985)



# COACH CALIPARI

### UK vs. AP Ranked Foes Under Cal

### Record as AP Top-Ranked Coach Since 2009-10

Coach	Schools	Records
1. John Calipari	Kentucky	69-7
2. Mike Krzyzewski	Duke	50-10
3. Bill Self	Kansas	42-8
4. Jay Wright	Villanova	28-6
5. Mark Few	Gonzaga	16-4
6. Jim Boeheim	Syracuse	15-4
7. Tom Crean	Indiana	14-3
8. Thad Matta	Ohio State	13-2
9. Sean Miller	Arizona	12-1
10. Billy Donovan	Florida	11-1

### Record as AP Top-Ranked Coach Active

Coach	Schools	Records
1. Mike Krzyzewski	Duke	216-34
2. John Calipari	UK, Memphis, UMass	110-12
3. Roy Williams	UNC, Kansas	95-18
4. Bill Self	Kansas	44-9
5. Bruce Weber	Illinois	30-2
6. Jay Wright	Villanova	28-6
7. Jim Boeheim	Syracuse	24-5
8. Bob Huggins	Cincinnati	20-4
9. Mark Few	Gonzaga	16-4
10. Tom Crean	Indiana	14-3

through games on April 9

### **All-Time Calipari Draft Picks**

All Time compart branch lens			
Player (School)	Round	Year (Overall)	
Bam Adebayo (UK)	First	2017 (14)	
Eric Bledsoe (UK)	First	2010 (18)	
Devin Booker (UK)	First	2015 (13)	
Antonio Burks (MEM)	Second	2004 (36)	
Marcus Camby (UMASS)	First	1996 (2)	
Rodney Carney (MEM)	First	2006 (16)	
DeMarcus Cousins (UK)	First	2010 (5)	
Willie Cauley-Stein (UK)	First	2015 (6)	
Anthony Davis (UK)	First	2012 (1)	
Hamidou Diallo (UK)	Second	2018 (45)	
Joey Dorsey (MEM)	Second	2008 (33)	
C. Douglas-Roberts (MEM)	Second	2008 (40)	
Robert Dozier (MEM)	Second	2009 (60)	
Tyreke Evans (MEM)	First	2009 (4)	
De'Aaron Fox (UK)	First	2017 (5)	
S. Gilgeous-Alexander (UK)	First	2018 (11)	
Archie Goodwin (UK)	First	2013 (29)	
Josh Harrellson (UK)	Second	2011 (45)	
Andrew Harrison (UK)	Second	2015 (44)	
Dakari Johnson (UK)	Second	2015 (48)	
Terrence Jones (UK)	First	2012 (18)	
Enes Kanter (UK)	First	2011 (3)	
Michael Kidd-Gilchrist (UK)	First	2012 (2)	
Brandon Knight (UK)	First	2011 (8)	
Kevin Knox (UK)	First	2018 (9)	
Skal Labissière (UK)	First	2016 (28)	
Doron Lamb (UK)	Second	2012 (42)	
DeAndre Liggins (UK)	Second	2011 (53)	
Trey Lyles (UK)	First	2015 (12)	
Darius Miller (UK)	Second	2012 (46)	
Malik Monk (UK)	First	2017 (11	
Jamal Murray (UK)	First	2016 (7)	
Nerlens Noel (UK)	First	2013 (6)	
Daniel Orton (UK)	First	2010 (29)	
Patrick Patterson (UK)	First	2010 (23)	
Julius Randle (UK)	First	2014 (7)	
Lou Roe (UMass)	Second	1995 (30)	
Derrick Rose (MEM)	First	2008 (1)	
Marguis Teague (UK)	First	2012 (29)	
Karl-Anthony Towns (UK)	First	2012 (29)	
Tyler Ulis (UK)	Second	2015 (1)	
Jarred Vanderbilt (UK) Dajuan Wagner (MEM)	Second First	2018 (41)	
John Wall (UK)		2002 (6)	
Shawne Williams (MEM)	First	2010 (1)	
	First	2006 (17)	
James Young (UK)	First	2014 (17)	

With a 71-67 win over Mississippi State on Feb. 9, 2019, John Calipari achieved another feat in his decorated coaching career. With his 20th victory in 2019, he secured his 25th consecutive on-court 20-win season. He leads all active coaches with that streak, ahead of Mike Krzyzewski (23) and Bill Self (21).

With a Sweet 16 win over Houston in the 2019 NCAA Tournament, Calipari and the Cats clinched a 30-win season for the fifth time as UK's head coach. Calipari has 11 seasons with 30 or more on-court wins. Only Krzyzewski (15) and Roy Williams (12) have more 30-win seasons as an active head coach. Calipari is the first coach in NCAA Division I history to record five straight on-court 30-win seasons, notching 30 wins in consecutive seasons from 2005-06 to 2009-10.

### There's No Place Like Home

Since his 1991-92 season at UMass, John Calipari-coached teams have posted a 377-31 (.924) record at home. At UK, Coach Cal is 167-9 (.949) in Rupp Arena.

In five of Calipari's 10 seasons at Kentucky, the Wildcats have posted an undefeated record at home, including a school-record 19-0 mark during the 2014-15 season.

Calipari owns both of UK's longest winning streaks in the arena. He began his career at UK with a 54-game winning streak at Rupp Arena. It was the longest winning streak since the arena opened in 1976. With a win over Georgia on Feb. 9, 2016, he secured the second-longest streak in the storied building at 34 games (which ended at 42).

Coach	Streak (Yrs)
John Calipari	54 (2010-13)
John Calipari	42 (2014-17)
Rick Pitino	33 (1992-94)
Joe B. Hall	30 (1981-82)
Rick Pitino	27 (1995-97)
	John Calipari John Calipari Rick Pitino Joe B. Hall

### Life Away From Home Isn't So Bad Either

As good as John Calipari's team's have been at home, they're pretty good in hostile environments on the road. Dating back to the 2005-06 season, Calipari has recorded a 100-45 (.690) record on the road. At neutral-site venues, Kentucky is 77-21 (.786) all-time under

### Calipari at No. 1

All-America Honors DeMarcus Cousins (2010) AP (1), NABC (2), USBWA (2), SN (2)

John Wall (2010) AP (1), NABC (2), USBWA (2), SN (2)

Anthony Davis (2012) AP (1), NABC (2), USBWA (2), SN (2)

PJ Washington (2019) SN (3), USBWA (3), NABC (3), AP (3)

SEC Defensive Player of the Year
Anthony Davis
Nerlens Noel
Willie Cauley-Stein
Tyler Ulis
Ashton Hagans (shared)

2019 (Coaches)
2016 (Coaches)
2019 (Coaches)

SEC Freshman(Coaches)/Newcomer (AP) of

SEC Sixth Man of the Year
Darius Miller 2012 (Coaches)
Kyle Wiltjer 2013 (Coaches)
2015 (Coaches)

SEC Player of the Year John Wall

Anthony Davis Tyler Ulis Malik Monk

the Year DeMarcus Cousins John Wall

John Wall Terrence Jones Anthony Davis Nerlens Noel Julius Randle Karl-Anthony Towns Malik Monk

Kevin Knox Keldon Johnson Tyler Herro

Julius Randle (2014) NABC (3) Willie Cauley-Stein (2015) NABC (1), USBWA (1), SN (1) Karl-Anthony Towns (2015) SN (3) Tyler Ulis (2016) AP (1), SN (1), USBWA (2), NABC (2) Malik Monk (2017) SN (2), USBWA (2), NABC (2), AP (2)

Michael Kidd-Gilchrist (2012) AP (3), USBWA (2), NABC (3), SN (2)

John Calipari is one of just two coaches (Frank McGuire) to lead three programs to a No. 1 ranking. Calipari has led six of his 10 UK teams to the ranking and seven of his last 12 teams to the No. 1 ranking (he's done it nine times overall).

- When Coach Cal's teams have been at the top, they've been difficult to knock off:
- Calipari is 110-12 (.902) as the top-ranked Associated Press Top 25 coach in the country
   He's 69-7 (.908) when his team is at the top of the AP Top 25 as UK's head coach
- Calipari tallied a 32-4 mark at UMass at No. 1 and he was 9-1 at Memphis when he had the Tigers at the pinnacle of the rankings
- He (110) trails only Duke's Mike Krzyzewski (216) in active coaches with victories at No. 1
  Calipari has coached 122 career games as a No. 1 team, the fourth most in NCAA history, trailing Krzyzewski (250), John Wooden (228) and Adolph Rupp (131)
- Among coaches who have owned a No. 1 ranking in at least 119 games, Calipari's winning percentage of .902 trails only Wooden (.952) and is ahead of active coach Krzyzewski (.865) entering NCAA Tournament regional play

CoSIDA Academic All-America Alex Poythress (2nd) 2016

Calipari is 5-4 vs. the top-ranked team in the land, including 2-2 at Kentucky

### **UK Collegiate Awards Under Calipari**

All-SEC D. Cousins (2010) Patrick Patterson (2010) John Wall (2010) Terrence Jones (2011) Brandon Knight (2011) Anthony Davis (2012) M. Kidd-Gilchrist (2012)s Terrence Jones (2012) Doron Lamb (2012) Doron Lamb (2012) Nerlens Noel (2013) Julius Randle (2014) James Young (2014) Devin Booker (2015) Willie Cauley-Stein (2015) Karl Towns (2015) Karl Towns (2015) Jamal Murray (2016) Jamal Murray (2016) Malik Monk (2017) De'Aaron Forx (2017) Beam Adebayo (2017) Kevin Knox (2018) PJ Washington (2019) Keldon Johnson (2019)	1st (Coaches/AP) 2nd (Coaches) 1st (Coaches/AP) 2nd (Coaches) 1st (Coaches/AP) 1st (Coaches) 1st (Coaches)
All-SEC Defensive Team	

All-SEC Defensive Team					
Patrick Patterson	2010				
DeAndre Liggins	2011				
Anthony Davis	2012				
Michael Kidd-Gilchrist	2012				
Nerlens Noel	2013				
Willie Cauley-Stein	2013				
Willie Cauley-Stein	2015				
Tyler Ulis	2016				
Ashton Hagans	2019				
-					
Coaches' All-SEC Freshman Team					

Coaches' All-SEC Freshman Eric Bledsoe DeMarcus Cousins John Wall Brandon Knight Terrence Jones Doron Lamb Anthony Davis Michael Kidd-Gilchrist Willie Cauley-Stein Archie Goodwin Nerlens Noel Alex Poythress Julius Randle James Young Devin Booker Trey Lyles Karl-Anthony Towns Tyler Ulis	Team 2010 2010 2010 2011 2011 2011 2011 201
DC Adion Tox	201/

NCAA Final Four Team Anthony Davis (MVP) Michael Kidd-Gilchrist Doron Lamb Julius Randle James Young	2012 2012 2012 2012 2014 2014
NCAA All-Regional DeMarcus Cousins John Wall Josh Harrellson Brandon Knight (MVP) DeAndre Liggins M. Kidd-Gilchrist (MVP) Anthony Davis Doron Lamb Aaron Harrison Marcus Lee	2010 2010 2011 2011 2011 2012 2012 2012
Julius Randle (MVP) Willie Cauley-Stein	2014 2014 2015

Bam Adebayo Kevin Knox Shai Gilgeous-Alexander Tyler Herro Keldon Johnson

Andrew Harrison	2015
Karl Towns (MVP)	2015
De'Aaron Fox	2017
Isaac Humphries	2017
Tyler Herro	2019
PJ Washington	2019
Andrew Harrison	2010
Jamal Murray	2010
Tyler Ulis	2010
Bam Adebayo	2011
De'Aaron Fox	2011
Dominique Hawkins	2012
Wenyen Gabriel	2012
Shai Gilgeous-Alexander	2014
Kevin Knox	2014
SEC Tournament MVP	

SEC Tournament MVP	
John Wall	2010
Darius Miller	2011
Willie Cauley-Stein	2015
Tyler Ulis	2016
De'Aaron Fox	2017
Shai Gilgeous-Alexander	2018



2010 (Coaches/AP) 2012 (Coaches/AP) 2016 (Coaches/AP) 2017 (AP)

2010 (Coaches) 2010 (AP) 2011 (Coaches/AP) 2012 (Coaches/AP) 2013 (Coaches/AP) 2014 (Coaches/AP) 2015 (Coaches/AP) 2018 (Coaches) 2019 (Coaches)

2019 (Coaches) 2019 (AP)

# COACH CALIPAR

### The Success Rate

ohn Calipari has graduated 100 percent of the players (18 of 18) who have been eligible to receive their diploma by the end of their

senior years and exhausted their athletic eligibility. Of that group, Patrick Patterson, Jarrod Polson and Alex Poythress completed their degrees in three years. Jonny David and Brad Calipari are on track to graduate in May of 2019.

In the NCAA's Academic Progress Rate, which measures eligibility, retention and graduation, UK has posted a single-year Academic Progress Rate of 977 or higher in every season under Calipari, including a perfect 1,000 in the last five single-year reports. Kentucky's four-year composite score in the most recent report, which was released in May of 2018, was a 1,000, earning the team an NCAA academic award for the fourth year in a row for finishing in the top 10 percent of Division I men's basketball programs

Under Calipari, the Wildcats routinely post a 3.0 grade-point average or better.

### **Dream Maker**

As someone who prides himself on helping young men reach their dreams, Coach Cal has helped 46 players earn selection in the NBA Draft during his college coaching career, including 35 over his first nine seasons at Kentucky, which is more than any other coach.

• Four No. 1 overall selections (Derrick Rose, John Wall, Anthony Davis and Karl-Anthony Towns) during the nine drafts from 2008

- to 2016. No other coach has more than two No. 1 picks
- In 2010, five of his UK players were selected in the first round for the first time in NBA history
- His six players in the 2012 and 2015 NBA drafts are the most in the two-round era
- Churned out 35 NBA Draft picks, 26 first-rounders, three No. 1 overall selections, seven top-five picks and 19 lottery picks at Kentucky
- Of the 55 players who have finished their college careers at Kentucky under Calipari, 35 have been selected in the NBA Draft (prior to the end of 2018-19), a 63.6-percent success rate. Another five of those made the NBA, and the majority of the rest were walk-ons • Of the 25 players at UK who have declared for the NBA Draft after their freshman seasons, 23 have been first-round picks. All 25 have played a game in the NBA. He is 27 for 29 in that regard when including his players from Memphis
- Dating back to the 2008 draft, 40 players under Coach Cal have been taken in the NBA Draft, including 28 first-rounders
- Only coach to produce the top two picks in the same draft (2012 Anthony Davis and Michael Kidd-Gilchrist)
- Produced a top-10 pick in 11 straight drafts since 2008, the only school to do so during that time period

Developing Talent

John Calipari hasn't just signed the best talent in the country while he's been at Kentucky; he's been the best at developing that talent and getting it ready for the next level.

Of the 32 top-25 Rivals.com players Kentucky has signed and have completed their college eligibility at UK (and prior to the 2019 NBA Draft), 28 were drafted and 22 were selected in the first round. But that's only half the story. Calipari's players don't just make it to the pros; they're better prepared than anyone else. The proof is in the numbers.

Over the course of his career, Calipari's nearly 50 NBA pros have nearly \$1.9 billion in NBA contracts alone, which doesn't include

endorsement deals and overseas contracts. Of his UK players in the NBA, they've earned nearly \$1.5 billion in guaranteed contracts.

### **Double-Digit Win Streaks**

Kentucky's 10-game winning streak this season -- its longest since winning 14 consecutive games near the end of the 2016-17 season -- was not abnormal for John Calipari-coached teams. Calipari's teams have posted 19 streaks of 10 or more wins at Kentucky, Memphis and UMass, including seven at UK.

They've won have won 15 or more straight games nine times, 20 or more six times, 25 or more five times, and 30 or more one time. Of course, the most famous streak was the 38-0 start during the 2014-15 season.

1. 38 Kentucky, 2014-15	6. 24 Kentucky, 2011-12	T10. 14 UMass, 1991-92	T16. 10 Kentucky, 2018-19
2. 27 Memphis, 2008-09	7. 19 Kentucky, 2009-10	T12. 12 Memphis, 2007-08	T16. 10 Kentucky, 2010-11
T3. 26 Memphis, 2007-08	8. 16 UMass, 1994-95	T12. 12 Memphis, 2002-03	T16. 10 Memphis, 2001-02
T3. 26 UMass, 1995-96	9. 15 Memphis, 2005-06	T12. 12 UMass, 1992-93	T16. 10 UMass, 1993-94
5. 25 Memphis, 2006-07	T10. 14 Kentucky, 2016-17	15. 11 Memphis, 2003-04	

### Calipari Knows Defense

Defense has always been a staple of John Calipari-coached teams. Dating back to complete NCAA records beginning in 2001-02, Calipari's teams have been among national leaders in several critical defensive categories

Year	FG % Def.	3PT FG % Def.	Rebound Margin	Scoring Margin	Blocks
2001-02 (UM)	13th (39.5)	N/A (29.3)	11th (+6.6)	15th (+11.2)	54th (4.4)
2002-03 (UM)	28th (40.6)	N/A (29.3)	44th (+4.1)	32nd (+8.0)	26th (5.1)
2003-04 (UM)	34th (40.5)	N/A (35.8)	58th (+3.4)	48th (+7.1)	20th (5.0)
2004-05 (UM)	4th (38.4)	N/A (32.7)	75th (+2.9)	62nd (+5.9)	13th (5.4)
2005-06 (UM)	2nd (38.0)	N/A (30.3)	9th (+6.7)	5th (+14.6)	8th (6.4)
2006-07 (UM)	12th (39.0)	N/A (31.3)	28th (+5.3)	5th (+5.8)	12th (5.9)
2007-08 (UM)	12th (39.1)	N/A (30.2)	16th (+6.2)	2nd (+18.0)	8th (6.1)
2008-09 (UM)	1st (37.1)	10th (30.0)	19th (+6.1)	2nd (+16.3)	7th (6.0)
2009-10 (UK)	3rd (37.8)	47th (31.3)	4th (+8.1)	6th (+14.3)	4th (7.2)
2010-11 (UK)	15th (39.4)	59th (32.4)	60th (+3.6)	13th (+11.4)	3rd (6.3)
2011-12 (UK)	1st (37.4)	67th (31.8)	12th (+6.8)	1st (+16.8)	1st (8.6)
2012-13 (UK)	30th (39.2)	104th (32.4)	48th (+4.3)	48th (+8.2)	3rd (6.6)
2013-14 (UK)	59th (41.1)	67th (32.2)	2nd (+9.4)	43rd (+8.2)	13th (5.9)
2014-15 (UK)	1st (35.4)	3rd (27.1)	15th (+6.8)	1st (+20.1)	2nd (6.9)
2015-16 (UK)	24th (39.7)	75th (32.6)	39th (+5.2)	17th (+11.4)	6th (5.8)
2016-17 (UK)	98th (42.4)	12th (30.6)	39th (+4.7)	9th (+13.4)	15th (5.3)
2017-18 (UK)	14th (40.4)	4th (30.1)	40th (+5.1)	68th (+6.5)	31st (4.8)
2018-19 (UK)	19th (40.0)	189th (34.3)	4th (+9.4)	21st (+11.1)	21st (4.8)

rankings through the 2018-19 season

		Former	Players	' NBA Awar		armings timough the 2010	
NBA Player of the Yea	ır	DeMarcus Cousins (2nd	) 2015	John Wall (2nd)	2015	Derrick Rose	2012
Derrick Rose	2011	Derrick Rose (1st)	2012	Marcus Camby (1st)	2008	Derrick Rose	2011
		Derrick Rose (1st)	2011	Marcus Camby (1st)	2007	Derrick Rose	2010
NBA Rookie of the Ye	ar	` '		Marcus Camby (2nd)	2006		
Karl-Anthony Towns	2016	All-NBA Rookie Team		Marcus Camby (2nd)	2005	All-Star Game MVP	
Tyreke Evans	2010	Jamal Murray (2nd)	2017			Anthony Davis	2017
Derrick Rose	2009	Karl Towns (1st)	2016	NBA All-Star Team			
		Devin Booker (1st)	2016	Anthony Davis	2019	Rising Stars Challenge	MVP
NBA Defensive Player	of the	W.Cauley-Stein (2nd)	2016	Karl-Anthony Towns	2019	Jamal Murray	2017
Year		Nerlens Noel (1st)	2015	DeMarcus Cousins	2018	John Wall	2011
Marcus Camby	2007	Anthony Davis (1st)	2013	Anthony Davis	2018	Tyreke Evans	2010
		M. Kidd-Gilchrist (2nd)	2013	Karl-Anthony Towns	2018		
NBA Cares Communit	y Assist	Brandon Knight (1st)	2012	John Wall	2018	Slam Dunk Contest Wi	inner
Award		D. Cousins (1st)	2011	DeMarcus Cousins	2017	Hamidou Diallo	2019
DeMarcus Cousins	2017	John Wall (1st)	2011	Anthony Davis	2017	John Wall	2014
John Wall	2016	Eric Bledsoe (2nd)	2011	John Wall	2017		
		Tyreke Evans (1st)	2010	DeMarcus Cousins	2016	Three-Point Contest V	/inner
All-NBA Team		Derrick Rose (1st)	2010	Anthony Davis	2016	Devin Booker	2018
Anthony Davis (1st)	2018	Marcus Camby (1st)	1997	John Wall	2016		
Karl Towns (3rd)	2018			DeMarcus Cousins	2015	Skills Challenge Winne	er
Anthony Davis (1st)	2017	All-NBA Defensive Tea	m	Anthony Davis	2015	Karl-Antony Towns	2016
John Wall (3rd)	2017	Anthony Davis (1st)	2018	John Wall	2015		
DeMarcus Cousins (2nd	d) 2016	Anthony Davis (2nd)	2017	Anthony Davis	2014		
Anthony Davis (1st)	2015	Anthony Davis (2nd)	2015	John Wall	2014		

### **Recruiting Trail**

The Wildcats have signed more top-25 players under John Calipari's leadership than any other school. Nearly a quarter of all Rivals' top-10 prospects nationally over the past 11 classes have signed with Coach Cal and the Cats. The following list does not include transfers (freshman signees only).

Signees only).	ECDN	Divara	2/17	MCD	IP
PLAYER (YEAR)  Dontaie Allen ('19)	NR	RIVALS 55	<b>247</b> 95	MCD	JB
Keion Brooks ('19)	35	27	14		Υ
Brennan Canada ('19)	NR@	NR@	NR@		
Tyrese Maxey ('19)	13	9	12	Υ	Υ
Kahlil Whitney ('19)	12 20	8	8	Υ	Υ
Ashton Hagans ('18) Tyler Herro ('18)	20 30	13 36	12 38		Υ
Keldon Johnson ('18)	7	15	18	Υ	Ϋ́
EJ Montgomery ('18)	14	11	6	Υ	•
Zan Payne ('18)	NR	NR	NR		
Immanuel Quickley ('18)	25	22	19	Υ	
Jemarl Baker Jr. ('17)	66 11~	82 10~	90		
Hamidou Diallo ('17) Shai Gilgeous-Alexander ('17)	35	34	11 20		
Quade Green ('17)	24	22	33	Υ	Υ
Kevin Knox (17)	10	10	18	Υ	Υ
Nick Richards ('17)	17	17	15	Υ	Υ
Jarred Vanderbilt ('17)	19	14	12	Υ	Υ
PJ Washington ('17)	12	15	9	Y	Y
Bam Adebayo ('16) Brad Calipari ('16)	5 NR	7 NR	12 NR	Υ	Υ
De'Aaron Fox ('16)	6	6	6	Υ	Υ
Wenyen Gabriel ('16)	14	13	14		Υ
Sacha Killeya-Jones ('16)	24	24	25	Υ	
Malik Monk ('16)	9	9	10	Υ	Υ
Tai Wynyard ('16)	NR	NR 10	NR		.,
Isaiah Briscoe ('15) Jonny David ('15)	13 NR@	10 NR@	16 NR@	Υ	Υ
Isaac Humphries ('15)	49	NR^	62		
Skal Labissière ('15)	2	1	2		Υ
Charles Matthews ('15)	42	48	74		Υ
Jamal Murray ('15)	NA^	9	10		
Devin Booker ('14)	18	29	22	Y	Υ
Trey Lyles ('14)	6 9	13 5	17 2	Y Y	Y Y
Karl-Anthony Towns ('14) Tyler Ulis ('14)	25	21	20	Y	Y
EJ Floreal ('13)	NR@	NR@	NR@	•	•
Aaron Harrison ('13)	9	7	5	Υ	Υ
Andrew Harrison ('13)	5	5	3	Υ	Υ
Dominique Hawkins ('13)	NR	NR	151		.,
Dakari Johnson ('13) Marcus Lee ('13)	7 25	9 19	8 14	Y Y	Y Y
Julius Randle ('13)	3	2	2	Ϋ́	Ϋ́
Derek Willis ('13)	NR	115	58		
James Young ('13)	8	11	10	Υ	Υ
Archie Goodwin ('12)	15	14	18	Υ	Υ
Willie Cauley-Stein ('12)	40	40	47		.,
Nerlens Noel ('12) Alex Poythress ('12)	1 13	2 8	1 7	Υ	Y Y
Anthony Davis ('11)	1	2	1	Ϋ́	Y
Michael Kidd-Gilchrist ('11)	4	3	2	Υ	Υ
Sam Malone ('11)	NR@	NR@	NR@		
Brian Long ('11)	NR@	NR@	NR@		
Marquis Teague ('11)	8	5	6	Y	Y
Kyle Wiltjer ('11) Terrence Jones ('10)	19 9	22 13	21 8*	Y Y	Y Y
Enes Kanter ('10)	25	3	3*	•	•
Brandon Knight ('10)	4	6	6*	Υ	Υ
Doron Lamb ('10)	29	21	28*	Υ	Υ
Jarrod Polson ('10)	NR@	NR@	NR*@		
Stacey Poole, Jr. ('10)	51	33	67* 27*		
Eric Bledsoe ('09) DeMarcus Cousins ('09)	NR 4	23 2	37* 3*	Υ	Υ
Jon Hood ('09)	92	40	46*	1	ſ
Daniel Orton ('09)	13	22	17*		Υ
John Wall ('09)	5	1	2*		Υ
Top-10 Players	21		23		
Top-25 Players	42		14		
Top-50 Players	49	52 !	50		
McDonald's All-Americans				35	40

Scout.com ranking | ~ final ranking in the 2017 class before early enrollment | ^ reclassified after final rankings were released @ originally joined team as walk-on



Jordan Brand Classic All-Americans

# COACH CALIPARI

A "players-first" coach with a penchant for helping people reach their dreams, John Calipari, a Naismith Memorial Basketball Hall of Famer, has guided six teams to the Final Four, led one to a national championship and helped 46 players get selected in the NBA Draft during his 27-year college coaching career.

Calipari guided Kentucky to its eighth national championship and his first national title in 2012. In becoming only the second coach in NCAA history to lead three different schools to the Final Four, he has racked up more than 700 on-court victories, 20 NCAA Tournament appearances, six Final Fours and numerous national coach of the year honors.

In 2015, Coach Cal led college basketball's first ever 38-0 team, and became one of just three coaches to make four Final Fours in a five-year span. At the end of the season, Calipari became the 96th coach to join the Naismith Memorial Basketball Hall of Fame.

While building a program out of obscurity at Massachusetts, laying the foundation at Memphis and restoring luster at the sport's greatest program at Kentucky, he has totaled the second-most wins in NCAA history in the first 20 years of a college coaching career.

Quite honestly, though, Calipari's on-court success overshadows a much more significant picture. In his goal to lead a players-first program, he has helped 46 players realize their dreams and guided them to NBA Draft selections, including a record five first-round draft picks in 2010. Two years later, six Wildcats heard their names called at the 2012 draft, the most in the two-round draft era. UK, with Calipari's help, would tie those six picks again in 2015, including a record-tying four lottery selections. His four No. 1 overall picks are twice as many as any other coach, and he's had 35 players drafted during his first nine years at Kentucky, including 26 first-round picks.

Calipari's players have entered the league NBA-ready. His players have garnered 18 All-Star selections, with Anthony Davis winning the game's MVP honor in 2017. Rose was named MVP in 2011, five players have been tabbed All-NBA, three have been named NBA Rookie of the Year, and 11 players from Calipari's first nine teams at Kentucky have made the NBA All-Rookie teams.

Much like he did at UMass, where his players graduated at nearly 80 percent, Calipari has stressed academics. Fifteen of his last 18 seniors at Memphis earned their bachelor's degrees, and all 17 players at UK who were eligible to graduate by the end of their senior years walked away with a diploma in hand, including three players who earned their degree in just three years. Two other Wildcats, Jonny David and Brad Calipari, are set to graduate in May of 2019. Calipari's teams routinely have posted a combined team grade-point averages of 3.0 or better.

His foundation, The Calipari Foundation, has raised millions of dollars to help the lives of those in need in the Commonwealth and across the country. In 2010, he used a telethon to raise more than \$1 million for victims of the devastating earthquake in Haiti. He organized another one in 2012 for victims of Superstorm Sandy and another one in 2017 for victims of Hurricane Harvey.

In 2013, Calipari developed the idea of hosting an annual alumni weekend around his basketball fantasy experience with the intent to raise money for charity. After generating \$350,000 for selected organizations and charities during the inaugural game, the weekend (the game and the fantasy experience) has generated more than \$1 million for charity every year since, including in 2014 without the funds from an alumni game and 2016 with a celebrity softball game in place of the traditional basketball game.

In 2017, Coach Cal was named the head coach of the 2017 USA Basketball Men's U19 World Cup Team, which finished third at the 2017 FIBA U19 World Cup in Cairo.

Author of five books, including the New York Times Best Seller "Players First: Coaching from the Inside Out," Calipari is a master of communication and maximizing talent. He lives by the motto that "it's never a matter of how far you have fallen, but instead it's about how high you bounce back."

#### CHART SHOWS STATS FROM 2010-2019 ONLY SCHOOLS WITH AT LEAST TWO ELITE EIGHT APPEARANCES AND AT LEAST O<u>NE FINAL FOUR ARE LISTED</u> TEAMS WINS BUTLER 231 16 3 2 0 2 2 299 26 1 246 18 GONZAGA 304 20 9 KANSAS 304 24 9 KENTUCKY 305 31 258 3 16 247 19 0 270 21 3 277 24 251 13 0 2 3 252 TEXAS TECH 173 8 2 2 1 Ω 213 13 2 0 2 VILLANOVA 270 17 2 254 251 18

### **BIOGRAPHICAL INFORMATION**

Date of Birth: Feb. 10, 1959 | Wife: Ellen

Children: Erin, Megan, Brad

### Education

Clarion State (1982)

### **Head Coaching Experience**

University of Massachusetts (1989-96) New Jersey Nets (NBA) (1997-99) University of Memphis (2001-09) University of Kentucky (2010-present)

### **COACHING AWARDS**

- 2018 Naismith Hall of Fame 'Service Above Self' Honoree
- 2018 NABC Metropolitan Award
- 2015 Naismith Memorial Basketball Hall of Fame Inductee
- 2015 AP National Coach of the Year
- 2015 Naismith National Coach of the Year
- 2015 NABC National Coach of the Year
- 2015 The Sporting News National Coach of the Year
- 2015 Adolph Rupp National Coach of the Year
- 2015 SEC Coach of the Year (AP/Coaches)
- 2015 USBWA District IV Coach of the Year
- 2012 Nell & John Wooden Coach of the Year Leadership Award
- 2012 Naismith National Coach of the Year Finalist
- 2012 SEC Coach of the Year (AP/Coaches)
- 2010 Adolph Rupp National Coach of the Year
- · 2010 Naismith National Coach of the Year Finalist
- 2010 SEC Coach of the Year (AP)
- 2010 Sporting News SEC Coach of the Year
- 2010 Yahoo! Sports SEC Coach of the Year
- 2010 USBWA District IV Coach of the Year
- 2009 NABC National Co-Coach of the Year
- 2009 Sports Illustrated National Coach of the Year
- 2009 Phelan National Coach of the Year
- 2009 Iba National Coach of the Year Finalist
- 2009 C-USA Coach of the Year
- 2008 Naismith National Coach of the Year
- 2008 C-USA Coach of the Year
- 2008 C-OSA Coach of the Year Finalist
- 2008 Phelan National Coach of the Year Finalist
- 2007 Phelan National Coach of the Year Finalist
- 2007 USBWA District IV Coach of the Year
- 2007 Basketball Times South Region Coach of the Year
- 2006 C-USA Coach of the Year
- 2004 NABC District 7 Coach of the Year
- 1996 Naismith National Coach of the Year
- 1996 NABC National Coach of the Year
- 1996 The Sporting News National Coach of the Year
- 1996 Atlantic 10 Coach of the Year
- 1995 Naismith National Coach of the Year Finalist
- 1994 Naismith National Coach of the Year Finalist
- 1994 Atlantic 10 Coach of the Year
- 1993 USBWA District I Coach of the Year
- 1993 Atlantic 10 Coach of the Year
- 1992 Eastern Basketball Coach of the Year



# **COACH CALIPARI**

### NCAA DIVISION I **ACTIVE WINNINGEST** COACHES

(On-Court By Percentage - Min. 10 yrs. at Division I level)

COACH/TEAM	YRS.	PCT.
Mark Few/Gonzaga	20	.823
Roy Williams/UNC	31	.788
John Calipari/Kentucky	27	.780
Mike Krzyzewski/Duke	44	.767
Bill Self/Kansas	26	.763
	Mark Few/Gonzaga Roy Williams/UNC <b>John Calipari/Kentucky</b> Mike Krzyzewski/Duke	Mark Few/Gonzaga 20 Roy Williams/UNC 31 John Calipari/Kentucky 27 Mike Krzyzewski/Duke 44

\*numbers at the conclusion of the 2018-19 season

### **SINCE 2005-06 ...**

Since the 2005-06 season, John Calipari's on-court record ranks him as the winningest coach. Totals through the end of the 2018-19 season.

	СОАСН	RECORD
1.	John Calipari	442-85
2.	Bill Self	426-90
3.	Mike Krzyzewski	411-98
4.	Mark Few	409-85
5.	Roy Williams	401-118

### **MISCELLANEOUS ON-COURT RECORDS**

Overall On-Court Record:	750-211 (.780)
March/April Record:	163-47 (.776)
NCAA Record:	56-19 (.747)
Record in Conference Games:	344-104 (.768)
<b>Record in Conference Tournament:</b>	57-12 (.826)

- Calipari owns the NCAA's most single-season wins with 38, tying his own record (Memphis in '08 and UK in '12) in 2015 with 38 wins. He owns the most single-season wins at UMass. Memphis and UK
- Calipari is the winningest coach in NCAA Division I history for a five-year span with 173 victories (2008-12)
- Calipari is the first coach in NCAA Division I history to record five straight on-court 30-win seasons. Memphis hit the 30-win plateau from 2006-09
- Calipari is one of only two coaches (Rick Pitino) to lead three different schools to a Final Four
- Calipari is one of only three coaches (John Wooden, Mike Kzryzewski) to go to four Final Fours in five seasons
- Calipari has advanced to the Sweet 16 in 12 of his last 14 seasons and the Elite Eight in 10 of the last 14 seasons
- Calipari started with a 54-0 record in Rupp Arena as head coach of the Wildcats
- Calipari has 35 players who have been chosen in the NBA Draft (26 first-round picks) over the last nine seasons
- Calipari has more wins (327) in a 10-year period (2006-15) than any other coach in college basketball history
- Calipari is the fourth-fastest NCAA Division I men's basketball coach to reach 300 victories at a single school
- Calipari's 30 combined regular season and tournament league titles trail only Mark Few (33) of Gonzaga for the most among active coaches
- Calipari became the fourth-fastest coach to 700 on-court wins, behind only Adolph Rupp, Jerry Tarkanian and Roy
- Calipari has the second-most wins in school history, behind only Adolph Rupp
- Calipari's 31 NCAA Tournament wins are the most in school history. Rupp had 30

### **CAL IN CONFERENCE**

	CONFERENCE	Tournament	Conference
SEC COACHES (2018-19 SEASON)	CHAMPIONSHIPS	Championships	Coach of the Year
Avery Johnson, Alabama	0	0	0
Mike Anderson, Arkansas	1	1	1
Bruce Pearl, Auburn	8	3	7
Michael White, Florida	3	0	3
Tom Crean, Georgia	3	0	3
John Calipari, Kentucky	15	15	9
Will Wade, LSU	1	0	1
Cuonzo Martin, Missouri	1	0	1
Kermit Davis, Ole Miss	7	4	4
Ben Howland, Mississippi State	7	4	3
Frank Martin, South Carolina	0	0	1
Rick Barnes, Tennessee	4	1	6
Billy Kennedy, Texas A&M	5	2	4
Bryce Drew, Vanderbilt	4	2	3
TOTALS	59	32	46

### **CALIPARI VS. ALL OPPONENTS**

Abilene Christian 1-0
Alabama 16-4
Albany 1-0
Arizona 1-1
Arizona State 2-1
Arkansas 12-6
Arkansas-Little Rock 3-0
Arkansas-Pine Bluff 1-0
Arkansas State 4-0
Auburn 11-3
Austin Peay 6-1
Baylor 1-2
Belmont 2-0
Boise State1-0
Boston 7-1
Boston College 2-0
Bradley 1-0
Bucknell 1-0
Buffalo 3-0
BYU 1-0
Cal State Northridge 1-0
Canisius 1-0
Central Conn. St 2-0
Charlotte 2-3
Chattanooga 2-0
Christian Brothers 2-0
Cincinnati 6-7
Cleveland State 4-0
Coastal Carolina 1-0
Colorado 1-1
Colorado State 0-1
Columbia 1-0
Connecticut 2-5
Coppin State 1-0
Cornell 1-0
Dartmouth 1-0
Davidson 1-0
Dayton 1-0
DePaul 4-2
Detroit 1-0
Drexel 2-0
Duke 1-3
Duquesne 12-4
East Carolina 7-0
East Tennessee State 4-0
Eastern Kentucky 3-0
Eastern Michigan 2-0
Fairfield 1-0
Florida 17-8
Florida State 1-1
Florida State 1-1
Florida Tech 0-1

Furman 1-0	Montana State 1-0
George Mason 1-0	Morehead State 2-0
George Washington 8-9	Murray State 1-0
Georgetown 2-1	Nevada 1-0
Georgia 17-2	New Hampshire 5-0
Georgia Tech 1-1	New Mexico 1-0
Gonzaga 4-0	New Orleans 1-0
Grand Canyon1-0	NJIT 1-0
Hampton1-0	North Carolina7-3
Hartford2-0	North Carolina State 1-0
Harvard 2-0	North Dakota1-0
Hofstra1-0	North Texas 1-0
	Northeastern 3-1
Holy Cross4-1	
Houston17-3	Northern Kentucky 2-0
Howard 1-0	Northwestern State 1-0
Illinois 1-1	Notre Dame 2-1
Illinois State 1-0	Oakland 1-0
Indiana 3-2	Ohio State 1-2
lowa 0-1	Oklahoma 5-1
Iowa State 2-0	Oklahoma State 0-2
Jackson State 2-0	Old Dominion 2-0
Kansas 4-6	Ole Miss 15-4
Kansas State 2-1	Oral Roberts 1-0
Keene State 1-0	Oregon State 1-0
Kentucky 2-4	Pennsylvania 3-0
La Salle 3-0	Penn State 4-4
Lafayette (Pa.) 1-0	Pepperdine1-0
Lamar 4-0	Pittsburgh 2-1
LIU-Brooklyn1-0	Portland3-0
Lipscomb 1-0	Princeton 2-0
Long Beach State 1-0	Providence3-1
Louisiana Tech 1-1	Purdue2-1
Louisville	Radford 1-0
Loyola 1-0	Rhode Island 16-2
Lowell 2-1	Rice 4-0
LSU 11-3	Richmond 1-0
Manhattan 2-0	
	Rider 1-0 Robert Morris 1-1
Marist 2-0	
Marquette 3-1	Rutgers 11-4
Marshall 6-0	Saint Louis 4-3
Maryland 5-3	Sam Houston State 1-0
Massachusetts 1-0	Samford 3-0
Memphis 1-0	Santa Clara 1-0
Miami (Fla.) 0-1	Savannah State 1-0
Miami (Ohio) 2-0	Seton Hall 1-1
Michigan 1-0	Siena 4-0
Michigan State 2-1	SMU 7-0
Middle Tennessee 3-0	South Carolina 14-3
Milwaukee 1-0	Southern Cal 2-0
Mississippi State 14-0	South Connecticut 1-0
Mississippi Valley St 1-0	Southeastern Louisiana 3-0
Missouri 9-3	Southern Illinois 1-0
Monmouth 2-0	Southern Miss 15-4
l de la companya de	

Montana State 1-0
Morehead State 2-0
Murray State 1-0
Nevada 1-0
New Hampshire 5-0
New Mexico 1-0
New Orleans 1-0
NJIT 1-0
North Carolina 7-3
North Carolina State 1-0
North Dakota 1-0
North Texas 1-0
Northeastern 3-1
Northern Kentucky 2-0
Northwestern State 1-0
Notre Dame 2-1
Oakland 1-0
Ohio State 1-2
Oklahoma 5-1
Oklahoma State 0-2
Old Dominion 2-0
Ole Miss 15-4
Oral Roberts 1-0
Oregon State 1-0
Pennsylvania 3-0
Penn State 4-4
Pepperdine1-0
Pittsburgh 2-1
Portland 3-0
Princeton 2-0
Providence 3-1
Purdue2-1
Radford 1-0
Rhode Island 16-2
Rice 4-0
Richmond 1-0
Rider 1-0
Robert Morris 1-1
Rutgers 11-4
Saint Louis 4-3
Sam Houston State 1-0
Samford 3-0
Santa Clara1-0
Savannah State 1-0
Seton Hall 1-1
Siena 4-0
SMU 7-0
South Carolina 14-3
Southern Cal 2-0
South Connecticut 1-0
Southeastern Louisiana 3-0
Southern Illinois 1-0
Southern Miss 15-4

Southwest Texas St	1-	0
St. Bonaventure 1	.7-	1
St. John's	1-	0
St. Joseph's 1	.5-	5
St. Mary's	1-	0
St. Peter's	1-	0
Stanford	3-	2
Stephen F. Austin	1-	0
Stony Brook	1-	0
Syracuse	3-	2
TCU	7-	1
Temple13	-1	1
Tennessee 16		
Tennessee State	1-	0
Tennessee Tech	1-	0
Texas	2-	2
Texas A&M	9-	3
Towson State	1-	0
Troy	1-	0
	.6-	0
Tulsa 1	1-	1
UAB 1		
UCF	5-	0
UCLA	4-	4
UIC	1-	0
UNC Asheville	2-	
UNC Greensboro	2-	_
UNC Wilmington	1-	
USF 1		
Utah	2-	
Utah Valley	1-	
UTEP	5-	
UT Arlington	3-	
UT Martin	5-	
Valparaiso	1-	
Vanderbilt1	_	_
Vermont	. , 3-	
Villanova	2-	
Virginia	0-	_
Virginia Tech	3-	_
VMI	1-	
Wake Forest	2-	_
Washington	1-	
West Virginia 1		
Western Kentucky	.o- 2-	
Wichita State	2-	
Winthrop	3-	
	1-	
Wisconsin Wofford	2-	
Wright State	1-	
	2-	
Xavier		
Yale	1-	·U



# INDIVIDUAL GAME RECORDS CAL E

MOST POINTS			
Pts.	Player vs. Opponent	Date	
47	Malik Monk vs. North Carolina	12/17/16	
39	De'Aaron Fox vs. UCLA	3/24/17	
37	Malik Monk vs. GEORGIA	1/31/17	
35	Jamal Murray vs. FLORIDA	2/6/16	
35	Terrence Jones vs. AUBURN	1/11/11	
34	Kevin Knox at West Virginia	1/27/17	
34	Malik Monk at Ole Miss	12/29/16	
33	Malik Monk vs. FLORIDA	2/25/17	
33	Jamal Murray at Vanderbilt	2/27/16	
33	Jamal Murray vs. Ohio State	12/19/15	
32	Doron Lamb vs. WINTHROP	12/22/10	
30	Shai Gilgeous-Alexander vs. VANDERBILT	1/30/18	
30	Tyler Ulis vs. Texas A&M	3/13/16	
30	Brandon Knight vs. West Virginia	3/19/11	
29	Tyler Herro vs. ARKANSAS	2/16/19	
29	PJ Washington vs. Seton Hall	12/8/18	
29	Shai Gilgeous-Alexander vs. Tennessee	3/11/18	
29	Julius Randle vs. BELMONT	12/21/13	
29	Terrence Jones vs. Oklahoma	11/22/10	
29	Eric Bledsoe vs. East Tennessee State	3/18/10	

SEC: 37, Malik Monk vs. GEORGIA, 1/31/17 Postseason: 39, De'Aaron Fox vs. UCLA, 3/24/17 SEC Tourney: 30, Tyler Ulis vs. Texas A&M, 3/13/16 NCAA Tourney: 39, De/Aaron Fox vs. UCLA, 3/24/17 Rupp Arena: 37, Malik Monk vs. GEORGIA, 1/31/17 On the Road: 34, Kevin Knox at West Virginia, 1/27/17 Neutral: 47, Malik Monk vs. North Carolina, 1/2/17/16 SEC Road: 34, Malik Monk at Ole Miss, 12/29/16 Ranked Opp.: 47, Malik Monk vs. North Carolina, 12/17/16 Freshman: 47, Malik Monk vs. North Carolina, 12/17/16 Sophomore: 30, Tyler Ulis vs. Texas A&M, 3/13/16 Junior: 25, Derek Willis vs. TENNESSEE, 2/18/16 Senior: 25, Alex Poythress at Alabama, 1/19/16 Opener: 25, Terrence Jones vs. ETSU, 11/12/10 SEC Opener: 34, Malik Monk at Ole Mis, 12/29/16 \*\*In some cases, the most recent occurrence is listed

#### MOST POINTS IN AN SEC GAME

Pts.	Player vs. Opponent	Date
37	Malik Monk vs. GEORGIA	1/31/17
35	Jamal Murray vs. FLORIDA	2/6/16
35	Terrence Jones vs. AUBURN	1/11/11
34	Malik Monk at Ole Miss	12/29/16
33	Malik Monk vs. FLORIDA	2/25/17
33	Jamal Murray at Vanderbilt	2/27/16
30	Shai Gilgeous-Alexander vs. VANDERBILT	1/30/18
29	Tyler Herro vs. ARKANSAS	2/26/19
28	Jamal Murray vs. TENNESSEE	2/18/16
28	Anthony Davis vs. VANDERBILT	2/25/12
27	Malik Monk vs. VANDERBILT	2/28/17
27	Malik Monk vs. SOUTH CAROLINA	1/21/17
27	De'Aaron Fox vs. ARKANSAS	1/7/17
27	Tyler Ulis at South Carolina	2/13/16
27	Terrence Jones at LSU	1/28/12
27	Anthony Davis vs. ARKANSAS	1/17/12
27	DeMarcus Cousins at South Carolina	1/26/10

### MOST POINTS IN A HAIF

	i layer vs. opponent	Dute
30	Malik Monk <sup>2</sup> vs. FLORIDA	2/25/17
27	Malik Monk <sup>1</sup> vs. North Carolina	12/17/16
27	Jamal Murray <sup>2</sup> vs. Ohio State	12/19/15
24	De'Aaron Fox <sup>2</sup> vs. UCLA	3/24/17
24	Malik Monk <sup>1</sup> at Ole Miss	12/29/16
23	Malik Monk <sup>2</sup> vs. GEORGIA	1/31/17
23	Julius Randle <sup>2</sup> vs. Michigan State	11/12/13
22	Terrence Jones <sup>2</sup> vs. AUBURN	1/11/11
22	Eric Bledsoe <sup>2</sup> vs. MOREHEAD STATE	11/13/09
	1 / First Half; 2 / Second Half	

### MOST POINTS OFF THE BENCH

Pts.	Player vs. Opponent	Date
35	Terrence Jones vs. AUBURN	1/11/11
32	Doron Lamb vs. WINTHROP	12/22/10
28	PJ Washington vs. Auburn	3/31/19
27	Malik Monk vs. VANDERBILT	2/28/17
26	Kyle Wiltjer at Ole Miss	1/29/13
24	Shai Gilgeous-Alexander vs. LOUISVILLE	12/29/17
24	Kyle Wiltjer vs. LOYOLA	12/22/11
24	Doron Lamb at North Carolina	12/4/10
23	Wenyen Gabriel vs. Alabama	3/10/18
23	Kyle Wiltjer vs. LIPSCOMB	12/15/12
22	Reid Travis vs. VMI	11/18/18

### MOST 2-DOINTERS MADE

WOST S-FORM TERS WADE			
3's	Player vs. Opponent	Date	
8	Malik Monk vs. North Carolina	12/17/16	
8	Jamal Murray vs. FLORIDA	2/6/16	
8	Eric Bledsoe vs. ETSU	3/18/10	

### MOST FREE THROWS

FTs	Player vs. Opponent	Date
14	Tyler Ulis at Arkansas	1/21/16
13	Keldon Johnson vs. TENNESSEE STATE	11/23/18
13	De'Aaron Fox vs. UCLA	3/24/17
13	Julius Randle at Ole Miss	2/18/14
13	Julius Randle vs. BELMONT	12/21/13
12	PJ Washington vs. Seton Hall	12/8/18
12	Shai Gilgeous-Alexander vs. GEORGIA	12/31/17
12	Tyler Ulis at Tennessee	2/2/16
12	Dakari Johnson vs. UT ARLINGTON	11/25/14

2	Archie Goodwin at Ole Miss	1/29/13
2	Archie Goodwin vs. MOREHEAD STATE	11/21/12
.2	Anthony Davis vs. LOUISVILLE	12/31/11

MOST REBOUNDS			
Rebs	Player vs. Opponent	Date	
19	Nick Richards vs. SOUTHERN ILLINOIS	11/9/18	
19	Michael Kidd-Gilchrist vs. LOUISVILLE	12/31/11	
18	PJ Washington vs. VMI	11/18/18	
18	Bam Adebayo vs. Northern Kentucky	3/17/17	
18	Anthony Davis vs. CHATTANOOGA	12/17/11	
18	DeMarcus Cousins vs. LOUISVILLE	1/2/10	
18	Patrick Patterson vs. RIDER	11/21/09	
18	DeMarcus Cousins vs. SAM HOUSTON STATE	11/19/09	
17	Keldon Johnson vs. AUBURN	2/23/19	
17	Terrence Jones vs. Notre Dame	12/8/10	
17	Terrence Jones at Washington	11/23/10	
16	Wenyen Gabriel vs. AUBURN	1/14/17	
16	Julius Randle vs. LSU	3/14/14	
16	Julius Randle vs. UNC ASHEVILLE	11/8/13	
16	Nerlens Noel vs. BAYLOR	12/1/12	
16	Anthony Davis vs. Kansas	4/2/12	
16	Anthony Davis vs. LITTLE ROCK	1/3/12	

Postseason: 18, Bam Adebayo vs. NKU, 3/17/17
SEC Tourney: 16, Julius Randle vs. LSU, 3/14/14
NCAA Tourney: 18, Bam Adebayo, vs. NKU, 3/17/17
Rupp Arena: 19, Nick Richards vs. SOUTHERN ILLINOIS, 11/9/18
On the Road: 17, Terrence Jones at Wash., 11/23/10
SEC Road: 15, Bam Adebayo at Missouri, 2/21/17
Ranked Opp.: 19, Michael Kidd-Gilchrist vs. LOUISVILLE, 12/31/11
Freshman: 19, Michael Kidd-Gilchrist vs. LOUISVILLE, 12/31/11
Sophomore: 19, Nick Richards vs. SOUTHERN ILLINOIS, 11/9/18
Invitor 18, Patrick Patteropure, IPSEP, 11/21/21 Junior: 18, Patrick Patterson vs. RIDER, 11/21/09 Senior: 14, Josh Harrellson at Arkansas, 2/23/11 Opener: 16, Julius Randle vs. UNC ASHEVILLE, 11/8/13 SEC Opener: 12, Willie Cauley-Stein vs. OLE MISS, 1/6/15

\*\*In some cases, the most recent occurrence is listed

SEC: 17, Keldon Johnson vs. AUBURN, 2/23/19 Postseason: 18, Bam Adebayo vs. NKU, 3/17/17

#### MOST OFFENSIVE REBOUNDS

Rebs	Player vs. Opponent	Date
9	Nick Richards vs. SOUTHERN ILLINOIS	11/9/18
9	Willie Cauley-Stein vs. ARKANSAS	2/27/14
9	DeMarcus Cousins vs. OLE MISS	2/2/10
9	Patrick Patterson vs. RIDER	11/21/09
8	Bam Adebayo vs. UT MARTIN	11/25/16
8	Dakari Johnson vs. GRAND CANYON	11/14/14
8	DeMarcus Cousins vs. VANDERBILT	1/30/10
8	Patrick Patterson at Indiana	12/12/09
8	DeMarcus Cousins vs. SAM HOUSTON STATE	11/19/09

### MOST DEFENSIVE REBOUNDS

Rebs	Player vs. Opponent	Date
15	Terrence Jones vs. Notre Dame	12/8/10
14	Keldon Johnson vs. AUBURN	2/23/19
14	DeMarcus Cousins vs. LOUISVILLE	1/2/10
13	Anthony Davis vs. LSU	3/9/12
13	Michael Kidd-Gilchrist vs. LOUISVILLE	12/31/11
13	Anthony Davis vs. CHATTANOOGA	12/17/11
13	Terrence Jones vs. Washington	11/23/10
12	Jarred Vanderbilt vs. MISSOURI	2/24/18
12	Bam Adebayo vs. Northern Kentucky	3/17/17
12	Karl-Anthony Towns vs. GEORGIA	2/3/15
12	Julius Randle vs. Kansas State	3/21/14
12	Anthony Davis vs. Kansas	4/2/12
12	Anthony Davis vs. Louisville	3/31/12
12	Anthony Davis vs. LITTLE ROCK	1/3/12

### MOST ASSISTS

Assts.	Player vs. Opponent	Date
16	John Wall vs. HARTFORD	12/29/09
14	Tyler Ulis vs. LSU	3/5/16
14	John Wall vs. UNC Asheville	11/30/09
12	Ashton Hagans vs. Tennessee	3/16/19
12	De'Aaron Fox vs. STEPHEN F. AUSTIN	11/11/16
12	Tyler Ulis at South Carolina	2/13/16
11	Isaiah Briscoe at Ole Miss	12/29/16
11	De'Aaron Fox vs. CLEVELAND STATE	11/23/16
11	Tyler Ulis at Florida	3/1/16
11	Tyler Ulis at Texas A&M	2/20/16
11	Tyler Ulis vs. FLORIDA	2/6/16
11	John Wall vs. East Tennessee State	3/18/10
11	John Wall vs. RIDER	11/21/09

SEC: 14, Tyler Ulis vs. LSU, 3/5/16 SEC. 14, Tyler Olis Vs. L30, 3/3/10
Postseason: 12, Ashton Hagans vs. Tennessee, 3/16/19
SEC Tourney: 12, Ashton Hagans vs. Tennessee, 3/16/19
NCAA Tourney: 12, John Wall vs. ETSU, 3/18/10
Rupp Arena: 16, John Wall vs. HARTFORD, 12/29/09
On the Road: 12, Tyler Ulis, at South Carolina, 2/13/16
SEC Road: 12, Tyler Ulis, at South Carolina, 2/13/16 Ranked Opp.: 12, Ashton Hagans vs. Tennessee, 3/16/19 Freshman: 16, John Wall vs. HARTFORD, 12/29/09 Sophomore: 14, Tyler Ulis vs. LSU, 3/5/16 Junior: 9, DeAndre Liggins vs. WINTHROP, 12/22/10 Senior: 10, Julius Mays vs. LAFAYETTE, 11/16/12 Opener: 12, De'Aaron Fox vs. SFA, 11/11/16

SEC Opener: 11, Isaiah Briscoe at Ole Miss, 12/29/16

### MOST POINTS/REBOUNDS/ASSISTS

P/K/A	Player vs. Opponent	Date
49 (47/0/2)	Malik Monk vs. UNC	12/17/16
47 (27/17/3)	Terrence Jones vs. Notre Dame	12/8/10
46 (29/13/4)	PJ Washington vs. Seton Hall	12/8/18
46 (39/3/4)	De'Aaron Fox vs. UCLA	3/24/17
45 (29/13/3)	Terrence Jones vs. Oklahoma	11/22/10
45 (27/18/0)	DeMarcus Cousins vs. SAM HOUSTON STAT	E 11/19/09
44 (24/19/1)	Michael Kidd-Gilchrist vs. LOUISVILLE	12/31/11
43 (33/9/2)	Jamal Murray at Vanderbilt	2/27/16
43 (35/8/0)	Terrence Jones vs. AUBURN	1/11/11
42 (33/4/5)	Malik Monk vs. FLORIDA	2/25/17
42 (23/11/8)	Isaiah Briscoe vs. GEORGIA	1/31/17
42 (35/6/1)	Jamal Murray vs. FLORIDA	2/6/16

#### MOST MINUTES WITHOUT A TURNOVER

Mins.	Player vs. Opponent	Date
44	Reid Travis vs. Auburn	3/3/19
44	Darius Miller at Arkansas	2/23/11
41	Aaron Harrison vs. LSU	2/22/14
40	Tyler Ulis vs. Duke	11/17/15
40	Aaron Harrison vs. OLE MISS	1/6/15
40	Alex Poythress vs. MISSOURI	2/23/13
39	Nerlens Noel vs. TEXAS A&M	1/12/13
39	Ryan Harrow at Louisville	12/29/12
39	Anthony Davis vs. ALABAMA	1/21/12
39	Michael Kidd-Gilchrist vs. LOUISVILLE	12/31/11
38	Keldon Johnson vs. Auburn	3/31/19
38	Tyler Herro at Ole Miss	3/5/19
38	Aaron Harrison at LSU	1/28/14
38	Patrick Patterson vs. Mississippi State	3/14/10

#### MOST BLOCKED SHOTS

Blks.	Player vs. Opponent	Date
12	Nerlens Noel at Ole Miss	1/29/13
9	Willie Cauley-Stein vs. BOISE STATE	12/10/13
9	Willie Cauley-Stein vs. Providence	12/1/13
8	Nerlens Noel at Alabama	1/22/13
8	Anthony Davis at South Carolina	2/4/12
8	Anthony Davis vs. ST. JOHN'S	12/1/11
7	Karl-Anthony Towns vs. VANDERBILT	1/20/15
7	Willie Cauley-Stein vs. EAST MICHIGAN	11/27/13
7	Willie Cauley-Stein vs. MISSOURI	2/23/13
7	Nerlens Noel at Auburn	1/19/13
7	Nerlens Noel vs. TEXAS A&M	1/12/13
7	Nerlens Noel vs. LIPSCOMB	12/15/12
7	Nerlens Noel vs. PORTLAND	12/8/12
7	Anthony Davis vs. Western Kentucky	3/15/12
7	Anthony Davis at Vanderbilt	2/11/12
7	Anthony Davis vs. TENNESSEE	1/31/12
7	Anthony Davis vs. ARKANSAS	1/17/12
7	Anthony Davis vs. SOUTH CAROLINA	1/7/12
7	Anthony Davis vs. Kansas	11/15/11

SEC: 12, Nerlens Noel at Ole Miss, 1/29/13
Postseason: 7, A. Davis vs. Western Kentucky, 3/15/12
SEC Tourney: 6, Anthony Davis vs. LSU, 3/11/12
NCAA Tourney: 7, A. Davis vs. Western Kentucky, 3/15/12
Rupp Arena: 9, Willie Cauley-Stein vs. BOISE STATE, 12/10/13
On the Road: 12, Nerlens Noel at Ole Miss, 1/29/13
ESER Bend 13, Nerlens Noel at Ole Miss, 1/29/13 SEC Road: 12, Nerlens Noel at Ole Miss, 1/29/13 SEC Road: 12, Nerlens Noel at Ole Miss, 1/29/13 Ranked Opp.: 12, Nerlens Noel at Ole Miss, 1/29/13 Freshman: 12, Nerlens Noel at Ole Miss, 1/29/13 Sophomore: 9, Willie Cauley-Stein vs. BOISE STATE, 12/10/13 Junior: 4, Willie Cauley-Stein vs. ARKANSAS, 2/28/15 Senior: 6, Josh Harrellson vs. PENN, 1/3/11 Opener: 5, Anthony Davis vs. MARIST, 11/11/11 SEC Opener: 7, A. Davis vs. SOUTH CAROLINA, 1/7/12 \*In some cases, the most recent occurrence is listed

### MOST STEALS

Stls.	Player vs. Opponent	Date
8	Ashton Hagans vs. North Carolina	12/22/18
6	Tyler Ulis vs. OLE MISS	1/2/16
6	Willie Cauley-Stein vs. GEORGIA	1/25/14
6	Nerlens Noel vs. BAYLOR	12/1/12
6	John Wall vs. UConn	12/9/09
6	John Wall vs. UNC Asheville	11/30/09
5	Ashton Hagans vs. TEXAS A&M	1/8/19
5	Tyler Herro vs. MONMOUTH	11/28/18
5	Tyler Herro vs. NORTH DAKOTA	11/14/18
5	Shai Gilgeous-Alexander vs. Davidson	3/15/18
5	Malik Monk vs. UCLA	12/3/16
5	Aaron Harrison vs. ARKANSAS	2/28/15
5	Willie Cauley-Stein vs. Texas	12/5/14
5	DeAndre Liggins vs. TENNESSEE	2/8/11
5	Darius Miller at Portland	11/19/10

SEC: 6, Tyler Ulis vs. OLE MISS, 1/2/16
Postseason: 5, Shai Gilgeous-Alexander vs. Davidson, 3/15/18
SEC Tourney: 5, John Wall vs. Mississippi State, 3/14/10
NCAA Tourney: 5, Shai Gilgeous-Alexander vs. Davidson, 3/15/18
Rupp Arena: 6, Tyler Ulis vs. OLE MISS, 1/2/16
On the Road: 5, Darius Miller at Portland, 11/19/10 SEC Road: 4, Ashton Hagans at Georgia, 1/15/19 Ranked Opp.: 8, Ashton Hagans vs. North Carolina, 12/22/18

Freshman: 8, Ashton Hagans vs. North Carolina, 12/22/18 Sophomore: 6, Tyler Ulis vs. OLE MISS, 1/2/16 Junior: 5, Willie Cauley-Stein vs. TEXAS, 12/5/14 Senior: 4, Dominique Hawkins vs. Arkansas, 3/12/17 Opener: 4, Knox/Gilgeous-Alexander vs.UTAH VALLEY, 11/10/17 SEC Opener: 6, Tyler Ulis vs. OLE MISS, 1/2/16

\*In some cases, the most recent occurrence is listed



# **TEAM GAME RECORDS CAL ERA**

MOST FIELD GOALS			
FGs.	Opponent	Date	
46	MARIST	11/11/11	
44	vs. Arizona State	11/28/16	
44	AUBURN	2/21/15	
42	UIC	11/26/17	
42	LIU BROOKLYN	11/23/12	
41	UT MARTIN	11/25/16	
41	HARTFORD	12/29/09	
40	vs. North Carolina	12/17/16	
40	LAFAYETTE	11/16/12	
38	CLEVELAND STATE	11/23/16	
38	LSU	3/5/16	
38	vs. Wake Forest	3/20/10	

### **FEWEST FIELD GOALS**

FGs.	Opponent	Date
14	at Tennessee	3/2/19
14	at South Carolina	3/1/14
16	vs. Kansas State	3/22/18
16	ALABAMA	3/4/14
17	GEORGIA	12/31/17
17	LOUISVILLE	12/31/11
17	at Auburn	2/12/14
18	vs. LSU	3/9/12
18	vs. Vanderbilt	3/15/13
18	vs. Florida	3/16/14
18	vs. UConn	4/7/14
18	at Texas A&M	1/10/15
18	at South Carolina	1/24/15

### **MOST FIELD-GOAL ATTEMPTS**

FGs.	Opponent	Date
84	vs. Arizona State	11/28/16
80	UCLA	12/3/16
77	ARKANSAS	1/23/10
76	ARKANSAS	2/27/14
75	MARIST	11/11/11
74	at Ole Miss	12/29/16
74	vs. North Carolina	12/17/16
74	UT MARTIN	11/25/16

### **FEWEST FIELD-GOAL ATTEMPTS**

FGs.	Opponent	Date
39	at South Carolina	1/24/15
40	at Robert Morris	3/19/13
41	ALABAMA	1/31/15
41	TENNESSEE	1/31/12
42	ARKANSAS	2/26/19
42	at Missouri	2/19/19
42	vs. Kansas State	3/22/18
42	vs. Alabama	3/10/18
42	FLORIDA	2/15/14
42	vs. Providence	12/1/13
42	vs. LSU	3/9/12
42	vs. Cleveland State	11/24/09

### **MOST FREE THROWS**

FTs.	Opponent	Date
35	vs. Indiana	3/23/12
33	at South Carolina	3/1/14
32	LOUISVILLE	12/31/11
31	MOREHEAD STATE	11/21/12
31	INDIANA	12/11/10
30	vs. Auburn	3/14/15
30	UNC ASHEVILLE	11/8/13
30	vs. Baylor	3/25/12
29	VMI	11/18/18
29	ILLINOIS STATE	11/30/15
29	at North Carolina	12/14/13

### **FEWEST FREE THROWS**

FTs.	Opponent	Date
3	ETSU	11/17/17
4	vs. UConn	4/2/11
4	VANDERBILT	1/23/16

5	vs. Georgia	3/9/18
5	vs. Michigan	3/30/14
5	at Florida	2/12/13
5	at Alabama	1/22/13
5	vs. Princeton	3/17/11

### MOST FREE-THROW ATTEMPTS

FTs.	Opponent	Date
48	UNC ASHEVILLE	11/8/13
46	ILLINOIS STATE	11/30/15
44	vs. Baylor	3/25/12
44	INDIANA	12/11/10
43	at North Carolina	12/14/13
43	LOUISVILLE	12/31/11
42	at South Carolina	3/1/14
41	vs. TENNESSEE STATE	11/23/18
41	vs. LSU	3/14/14
41	MOREHEAD STATE	11/21/12

### FEWEST FREE-THROW ATTEMPTS

FTs.	Opponent	Date
6	VANDERBILT	1/23/16
10	vs. Georgia	3/9/18
10	vs. Wisconsin	4/4/15
11	at Georgia	1/15/19
11	at Louisville	12/29/18
11	at LSU	2/10/15
11	vs. Michigan	3/30/14
11	MISSISSIPPI STATE	2/27/13
11	at Florida	2/12/13
11	at Alabama	1/22/13
11	at Florida	3/4/12
11	GEORGIA	3/1/12
11	FLORIDA	2/7/12
11	vs. Princeton	3/17/11

### MOST 3-POINTERS

MOST 3-FOUNTERS		
3s.	Opponent	Date
15	GEORGIA	3/1/12
15	vs.ETSU	3/18/10
14	HARTFORD	12/29/09
13	TEXAS A&M	1/3/17
13	vs. Alabama	3/11/16
13	ETSU	11/12/10
12	UTAH	12/15/18
12	FLORIDA	2/6/16
12	vs. UCLA	12/20/14
12	CHATTANOOGA	12/17/11
12	vs. North Carolina	3/27/11
12	WINTHROP	12/22/10
12	VANDERBILT	1/30/10

### **FEWEST 3-POINTERS**

3s.	Opponent	Date
0	vs. Davidson	3/15/18
1	at South Carolina	1/16/18
1	at Vanderbilt	1/10/17
1	Texas	12/5/14
1	LSU	2/22/14
1	vs. LSU	3/9/12
1	Tennessee	1/31/12
1	vs. Alabama	3/12/10

### MOST 3-POINT ATTEMPTS

IVIOST STOUNT ATTEMPTS		
3s.	Opponent	Date
33	CHATTANOOGA	12/17/11
33	vs. ETSU	3/18/10
33	ARKANSAS	1/23/10
32	vs. West Virginia	3/27/10
28	vs. Arizona State	11/28/16
28	at Texas A&M	1/10/15
28	ALABAMA	3/4/14
28	vs. Vanderbilt	3/11/12
28	HARTFORD	12/29/09
27	GEORGIA	3/1/12
27	vs IIConn	1/2/11

### FEWEST 3-POINT ATTEMPTS

3s.	Opponent	Date
5	vs. Wisconsin	4/4/15
5	vs. Wisconsin	4/5/14
5	at Tennessee	1/14/12
6	vs. Davidson	3/15/18
6	FLORIDA	3/7/15
6	Vanderbilt	1/20/15
7	FLORIDA	3/10/19
7	at Missouri	1/29/15
7	PROVIDENCE	11/30/14
7	vs. Louisville	3/31/12
7	at Indiana	12/10/11

### MOST REBOUNDS

Rebs.	Opponent	Date
59	vs. Arizona State	11/28/16
59	ARKANSAS	1/23/10
57	LOUISVILLE	12/31/11
56	ROBERT MORRIS	11/17/13
54	NIIT	11/14/15

### FEWEST REBOUNDS

I L W L D I I I I L D O O I I D D		
Rebs.	Opponent	Date
21	ALABAMA	1/31/15
21	at Tennessee	2/16/13
22	vs. Wisconsin	4/4/15
23	UTAH	12/15/18
24	GEORGIA	2/3/15
24	NORTH CAROLINA	12/13/14
24	TENNESSEE	1/18/14
25	vs. Baylor	12/6/13
25	at Robert Morris	3/19/13

### **MOST OFFENSIVE REBOUNDS**

Rebs.	Opponent	Date
26	ARKANSAS	2/27/14
24	<b>GRAND CANYON</b>	11/14/14
24	vs. West Virginia	3/27/10
22	NJIT	11/14/15
22	at Auburn	2/2/14
22	ARKANSAS	1/23/10
21	SOUTH CAROLINA	2/5/19
21	at West Virginia	1/27/18
21	VALPARAISO	12/7/16
21	COLUMBIA	12/10/14
21	at South Carolina	3/1/14
21	BAYLOR	12/1/12
21	at Indiana	12/12/09

### **FEWEST OFFENSIVE REBOUNDS**

Rebs.	Opponent	Date
1	vs. Alabama	3/10/18
3	at South Carolina	1/24/14
4	at Ole Miss	3/5/19
5	GEORGIA	2/3/15
5	ALABAMA	1/31/15
5	MISSISSIPPI STATE	2/15/11
5	GEORGIA	1/29/11

### MOST DEFENSIVE REBOUNDS Opponent

11000	Opponent	Dute
39	vs. Arizona State	11/28/16
39	ROBERT MORRIS	11/17/13
39	EASTERN MICHIGAN	1/2/13
38	TROY	11/20/17
38	vs. Hampton	3/19/15
38	EASTERN KENTUCKY	12/7/14
38	vs. Cleveland State	11/24/09
37	at Texas A&M	1/10/15
37	LOUISVILLE	12/31/11
37	ARKANSAS	1/23/10

### **FEWEST DEFENSIVE REBOUNDS**

Rebs.	Opponent	Date
9	at Tennessee	2/16/13
13	NORTH CAROLINA	12/13/14
15	vs. Baylor	12/6/13
15	at Alabama	1/18/11
16	UTAH	12/15/18
16	vs. Wisconsin	4/4/15
16	ALABAMA	1/31/15
16	TEXAS A&M	1/12/13
16	at Auburn	1/11/12
16	vs. UConn	11/24/10

### **MOST ASSISTS**

Assts.	Opponent	Date
33	vs. Arizona State	11/28/16
30	HARTFORD	12/29/09
28	LIU BROOKLYN	11/23/12
28	vs. UNC Asheville	11/30/09
25	CLEVELAND STATE	11/23/16
25	AUBURN	2/21/15
25	vs. UCLA	12/20/14
24	vs. North Carolina	12/22/18
24	at Ole Miss	12/29/16
24	UT MARTIN	11/25/16
24	BOSTON	11/21/14
24	MARIST	11/11/11
24	vs. ETSU	3/18/10

### **FEWEST ASSISTS**

ssts.	Opponent	Date
	LSU	2/22/14
	vs. Kansas State	3/22/18
	at Florida	3/3/18
	VANDERBILT	3/1/11

### **MOST TURNOVERS**

TOs.	Opponent	Date
24	MOREHEAD STATE	11/13/09
23	SAM HOUSTON STATE	11/19/09
22	ETSU	11/17/17
21	LOUISVILLE	12/31/11
21	vs. Old Dominion	11/20/11
21	NORTH CAROLINA	12/5/09
20	EASTERN MICHIGAN	11/27/13
20	ALBANY	11/13/15
20	vs. Cleveland State	11/24/09

### **FEWEST TURNOVERS**

TOs.	Opponent	Date
3	at Georgia	3/3/15
3	at South Carolina	2/4/12
4	ALABAMA	2/23/16
4	COLUMBIA	12/10/14
4	vs. Wisconsin	4/5/14
4	PORTLAND	11/26/11
5	vs. Georgia	3/9/18
5	vs. Georgia	3/12/16
5	at Vanderbilt	2/27/16
5	ALABAMA	1/31/15

### Date MOST BLOCKS

Blks.	Opponent	Date
18	ST. JOHN'S	12/1/11
15	vs. Stony Brook	3/17/16
14	at Georgia	3/3/10
13	vs. UCLA	12/20/14
13	at Ole Miss	1/29/13
13	ARKANSAS	1/17/12
13	vs. Kansas	11/15/11
13	MARIST	11/11/11



# **TEAM GAME RECORDS CAL ERA**

FEWEST BLOCKS		
Blks.	Opponent	Date
1	vs. Wofford	3/23/19
1	vs. Abilene Christian	3/21/19
1	LSU	2/12/19
1	SOUTH CAROLINA	2/5/19
1	at Alabama	1/5/19
1	vs. Georgia	3/9/18
1	at Vanderbilt	1/10/17
1	vs. Alabama	3/11/16
1	at LSU	1/5/16
1	WRIGHT STATE	11/20/15
1	ALABAMA	1/31/15
1	at Missouri	1/29/15
1	vs. Wisconsin	4/5/14
1	at Florida	3/8/14

### MOST STEALS

Stls.	Opponent	Date
15	LAFAYETTE	11/16/12
13	OLE MISS	1/2/16
13	vs. UConn	12/9/09
12	vs. North Carolina	12/22/18
12	NORTH DAKOTA	11/14/18
12	STEPHEN F. AUSTIN	11/11/16
12	BOSTON	11/24/15
12	NORTH CAROLINA	12/13/14
12	PROVIDENCE	11/30/14
12	LIPSCOMB	12/15/12
12	PORTLAND	11/26/11
12	vs. Cornell	3/25/10
12	GEORGIA	1/9/10
12	vs. UNC Asheville	11/30/09

### **FEWEST STEALS**

Stis.	Opponent	Date
0	vs. Baylor	12/6/13
1	vs. Duke	11/7/18
1	at West Virginia	1/27/18
1	vs. Michigan State	11/12/13
1	at Robert Morris	3/19/13
1	vs. West Virginia	3/19/11
1	FLORIDA	2/26/11
1	FLORIDA	2/26/11

### **MOST PERSONAL FOULS**

Fls.	Opponent	Date
33	at Kansas	1/30/16
32	at South Carolina	1/16/18
31	at Arkansas	1/14/14
31	at North Carolina	12/14/13
29	at Missouri	2/3/18
29	at South Carolina	3/1/14
28	VANDERBILT	1/30/10

### **FEWEST PERSONAL FOULS**

Fls.	Opponent	Date
7	HARTFORD	12/29/09
8	MONTANA STATE	11/23/14
8	LAFAYETTE	11/16/12
8	vs. Florida	3/10/12
8	vs. Princeton	3/17/11
8	WINTHROP	12/22/10
8	DREXEL	12/21/09
8	vs TINC Asheville	11/30/09

### HIGHEST FIELD-GOAL PCT.

Pct.	Opponent	Date
.677	LIU BROOKLYN	11/23/12
.667	UIC	11/26/17
.647	AUBURN	2/21/15
.645	LAFAYETTE	11/16/12
.643	vs. Alabama	3/10/18
.643	vs. Providence	12/1/13
.614	SOUTH CAROLINA	2/5/13
.613	MARIST	11/11/11
.603	vs. Wake Forest	3/20/10

### LOWEST FIELD-GOAL PCT.

Pct.	Opponent	Date
.269	at South Carolina	3/1/14
.281	at Texas A&M	1/10/15
.296	BAYLOR	12/1/12
.298	LOUISVILLE	12/31/11
.309	at Auburn	2/12/14
.313	at Missouri	2/3/18
.318	at Tennessee	3/2/19
.315	GEORGIA	12/31/17
.327	ALABAMA	3/4/14
.339	vs. UConn	4/2/11

### HIGHEST FREE-THROW PCT.

Pct. Opponent		Date	
1.000	FLORIDA	2/7/12	
1.000	AUSTIN PEAY	12/19/09	
.958	TENNESSEE	1/18/14	
.955	at Florida	2/7/15	
.946	vs. Indiana	3/23/12	
.923	at Mississippi State	2/25/15	
.913	TEXAS A&M	1/8/19	
.900	vs. Wisconsin	4/4/15	
.900	at Ole Miss	2/18/14	
.895	DREXEL	12/21/09	
min 10 atte	mpts		

### LOWEST FREE-THROW PCT.

Pct.	Opponent	Date
.200	ETSU	11/17/17
.333	vs. UConn	4/2/11
.391	ETSU	11/12/10
.412	vs. Wake Forest	3/20/10
.435	at Vanderbilt	2/27/16
.471	at Texas A&M	2/10/18
.471	PROVIDENCE	11/30/14
.478	at Louisville	12/29/12
min 10 atte	mpts	

### **HIGHEST 3-POINT PCT.**

Pct. Opponent		Date
.700	at Florida	3/1/16
.692	DREXEL	12/21/09
.667	vs. Alabama	3/10/18
.667	AUSTIN PEAY	12/19/09
.636	vs. Michigan	3/30/14
.625	MISSOURI	2/24/18
.625	BOSTON	11/30/10
.600	FLORIDA	2/6/16
.600	FLORIDA	2/7/12
.591	vs. Alabama	3/11/16
min 10	attempts	

### **LOWEST 3-POINT PCT.**

Pct.	Opponent	Date
.000	vs. Davidson	3/15/18
.077	vs. Alabama	3/12/10
.083	TEXAS	12/5/14
.091	at South Carolina	1/16/18
.091	at Tennessee	2/27/10
.100	at Missouri	2/3/18
.100	TENNESSEE	1/31/12
.111	at Vanderbilt	1/10/17
.118	COLUMBIA	12/10/14
.125	vs. LSU	3/9/12
.125	vs. West Virginia	3/27/10
.125	vs. Cornell	3/25/10
min 10 c	ittempts	

### **HIGHEST REBOUND MARGIN**

Margin	Margin Opponent	
+31	NJIT	11/14/15
+30	NORTH DAKOTA	11/14/18
+30	GRAND CANYON	11/14/14

+29	SOUTHERN ILLINOIS	11/9/18
+28	NKU	11/10/13
+27	vs. Abilene Christian	3/21/19
+27	vs. Little Rock	1/3/12
+26	vs. Arizona State	11/28/16
+26	LOUISVILLE	12/31/11

### **LOWEST REBOUND MARGIN**

Margin Opponent		Date
-25	at Florida	2/4/1 7
-18	at Tennessee	2/16/13
-16	vs. Baylor	12/6/13
-16	vs. Maryland	11/9/12
-15	TENNESSEE	1/18/14
-14	at LSU	1/5/16
-12	vs. Wisconsin	4/4/15
-12	GEORGIA	2/3/15
-12	at South Carolina	1/24/14
-12	vs. Alabama	3/12/10
-11	at Kansas	1/30/16
-11	TEXAS	12/5/14

### **VICTORY MARGINS**

VICTORI IV		
Margin (Score)	Opponent	Date
+58 (86-28)	MONTANA STATE	11/13/14
+52 (101-49)	LAFAYETTE	11/16/12
+50 (108-58)	MARIST	11/11/11
+49 (86-37)	MISSOUI	1/13/15
+48 (92-44)	UT ARLINGTON	11/25/14
+48 (88-40)	RADFORD	11/23/11
+46 (90-44)	MONMOUTH	11/28/18
+46 (115-69)	vs. Arizona State	11/28/16
+44 (88-44)	DREXEL	12/21/09
+43 (104-61)	HARTFORD	12/29/09

### **VICTORY MARGIN IN RUPP ARENA**

Margin (Score)	Opponent	Date
+58 (86-28)	MONTANA STATE	11/13/14
+52 (101-49)	LAFAYETTE	11/16/12
+50 (108-58)	MARIST	11/11/11
+49 (86-37)	MISSOURI	1/13/15
+48 (92-44)	UT ARLINGTON	11/25/14
+48 (88-40)	RADFORD	11/23/11
+46 (90-44)	MONMOUTH	11/28/18
+44 (88-44)	DREXEL	12/21/09
+43 (104-61)	HARTFORD	12/29/09
+42 (100-58)	TEXAS A&M	1/3/17

### **VICTORY MARGIN IN SEC PLAY**

Margin (Score)	Opponent	Date
+49 (86-37)	MISSOURI	1/13/15
+42 (100-58)	TEXAS A&M	1/3/17
+38 (82-44)	LSU	1/15/11
+35 (87-52)	at Vanderbilt	1/29/19
+35 (110-75)	AUBURN	2/21/15
+34 (82-48)	GEORGIA	2/9/16
+34 (88-54)	MISSOURI	1/27/16
+34 (77-43)	SOUTH CAROLINA	2/14/15
+34 (86-52)	at South Carolina	2/4/12
+31 (90-59)	SOUTH CAROLINA	2/19/11
+31 (101-70)	ARKANSAS	1/23/10

### **VICTORY MARGIN ON THE ROAD**

Margin (Score)	Opponent	Date
+35 (87-52)	at Vanderbilt	1/29/19
+34 (86-52)	at South Carolina	2/4/12
+31 (79-48)	at Portland	11/19/10
+27 (89-62)	at South Carolina	2/13/16
+26 (81-55)	at LSU	2/6/10
+24 (74-50)	at LSU	1/28/12
+23 (99-76)	at Ole Miss	12/29/16
+22 (70-48)	at Alabama	1/17/15
+22 (75-53)	at Auburn	1/19/13
+20 (69-49)	at Georgia	1/15/19

### VICTORY MARGIN AT A NEUTRAL SITE

Margin (Score)	Opponent	Date
+46 (115-69)	vs. Arizona State	11/28/16
+39 (78-39)	vs. West Virginia	3/26/15
+39 (83-44)	vs. UCLA	12/20/14
+38 (85-47)	vs. Penn State	11/19/11
+35 (79-44)	vs. Abilene Christian	n 3/21/19
+32 (72-40)	vs. Kansas	11/18/14
+30 (90-60)	vs. Wake Forest	3/20/10
+29 (100-71)	vs. ETSU	3/18/10
+29 (74-45)	vs. Tennessee	3/13/10
+28 (85-57)	vs. Stony Brook	3/17/16
+26 (85-59)	vs. Alabama	3/11/16

### VICTORY MARGIN ON THE ROAD IN THE SEC

Margin (Score)	Opponent	Date
+35 (87-52)	at Vanderbilt	1/29/19
+34 (86-52)	at South Carolina	2/4/12
+27 (89-62)	at South Carolina	2/13/16
+26 (81-55)	at LSU	2/6/10
+24 (74-50)	at LSU	1/28/12
+23 )99-76)	at Ole Miss	12/29/16
+22 (70-48)	at Alabama	1/17/15
+22 (75-53)	at Auburn	1/19/13
+20 (69-49)	at Georgia	1/15/19
+18 (74-56)	at Mississippi State	2/25/15
+18 (66-48)	at Tennessee	2/17/15

### VICTORY MARGIN IN THE SEC

IOUKNAM	EIN I	
Margin (Score)	Opponent	Date
+29 (74-45)	vs. Tennessee	3/13/10
+26 (85-59)	vs. Alabama	3/11/16
+24 (91-67)	vs. Auburn	3/14/15
+23 (86-63)	vs. Alabama	3/10/18
+18 (73-55)	vs. Alabama	3/15/19
+18 (85-67)	vs. LSU	3/14/14
+17 (82-65)	vs. Arkansas	3/12/17
+16 (70-54)	vs. Florida	3/13/11
+15 (78-63)	vs. Arkansas	3/15/15
+15 (64-49)	vs. Florida	3/13/15

### VICTORY MARGIN IN THE NCAA TOURNAMENT

Margin (Score)	Opponent	Date
+39 (78-39)	vs. West Virginia	3/26/15
+35 (79-44)	vs. Abilene Christian	3/21/19
+30 (90-60)	vs. Wake Forest	3/20/10
+29 (100-71)	vs. ETSU	3/18/10
+28 (85-57)	vs. Stony Brook	3/17/16
+23 (79-56)	vs. Hampton	3/19/15
+20 (95-75)	vs. Buffalo	3/17/18
+17 (62-45)	vs. Cornell	3/25/10
+16 (87-71)	vs. Iowa State	3/17/12
+15 (81-66)	VS. Western Kentucky	3/15/12
+13 (64-51)	vs. Cincinnati	3/21/15



### **GAME ONE** #4/3 DUKE 118, #2/2 KENTUCKY 84

2		11	/4/18 Q-30	p.m. at Ba	inkare Life	Field	ky	a filos	diana						
			/UF TO 7.3U	p.iii. at be	IINCIS LIIC	ridui	iluusi	- (1114	ulalla	Julisj					
uk	ce 118 • 1-0														
			Total	3-Ptr FG-FGA	i		oun			TP				1	
	Player								PF			TO		Stl	
	Zion Williamson	f	11-13	1-1	5-7	3	4	7	3	28	2	1	1	1	23
	Cam Reddish	f	6-14	3-8	7-7	0	2	2	4	22	3	0	0	4	24
	R.J. Barrett	f	13-26	0-0	4-8	0	1	4	2	33 7	1	0	0	0	25
	Marques Bolden Tre Jones	c	2-7	1-1	1-3	0	4	4	4	6	7	0	0	1	31
		9													
	Javin DeLaurier		0-0	0-0	0-0	0	3	3	4	0	0	1	1	2	11
	Jordan Goldwire		0-0	0-0	0-0	0	0	0	0	0	0	0	0	0	6
	Alex O'Connell Antonio Vrankovic		3-6	0-0	0-0	0	2	3	3	9	0	0	0	0	11
	Antonio Vrankovic Jack White		4-8	1-5	0-0	6	5	11	4	9	3	0	0	2	30
							0			0				0	
	Justin Robinson Team		0-0	0-0	0-0	0	0	0	0	0	0	0	0	0	2
					00.00				-						
FG FG	Totals % 1st Half: 22-40 55.09 % 1st Half: 6-12 50.09 % 1st Half: 9-13 69.29 stucky 84 • 0-1	5 2ni	half: 6 half: 11	12-26 -39 53.8 -14 42.9 -16 68.8	9% Gar	ne: 4 ne: 1 ne: 2	2-26 0-29	46 69	.4%	118	22	4	3		200 Deadbal tebound 5,1
FG FT Ken	Totals % 1st Half: 22-40 55.0% % 1st Half: 6-12 50.0% % 1st Half: 9-13 69.2% #tucky 84 • 0-1	5 2ni	half: 21 half: 6 half: 11	-39 53.8 -14 42.9 -16 68.8 3-Ptr	8% Gar 9% Gar 8% Gar	ne: 4 ne: 1 ne: 2	3-79 2-26 0-29	54 46 69 ds	.4% i.2% i.0%					R	Deadball tebound 5,1
FG 3FG FT Ken	Totals % 1st Half: 22-40 55.09 % 1st Half: 6-12 50.09 % 1st Half: 9-13 69.29 stucky 84 • 0-1 Player	5 2ni	half: 21 half: 6 half: 11 Total FG-FGA	-39 53.8 -14 42.9 -16 68.8 3-Ptr FG-FGA	8% Gar 9% Gar 8% Gar	ne: 4 ne: 1 ne: 2 Reb	3-79 2-26 0-29 ooun Def	54 46 69 ds	.4% i.2% i.0%	TP	A	то	Blk	Sti	Deadball tebound 5,1 Min
FG 3FG FT Ken	Totals % 1st Half: 22-40 55.0% % 1st Half: 6-12 50.0% % 1st Half: 9-13 69.2% itucky 84 • 0-1 Player Travis, Reid	b 2ni b 2ni	half: 21 half: 6 half: 11 Total FG-FGA	-39 53.8 -14 42.9 -16 68.8 3-Ptr FG-FGA 1-1	8% Gar 9% Gar 8% Gar FT-FTA 9-13	ne: 4 ne: 1 ne: 2 Reb	3-79 2-26 0-29 ooun Def	54 46 69 ds Tot	.4% .2% .0%	TP 22	A 1	TO 3	Blk 1	Sti 0	Deadball tebound 5,1 Min 30
FG 3FG FT Ken	Totals % 1st Half: 22-40 55.0% % 1st Half: 6-12 50.0% % 1st Half: 9-13 69.2%  itucky 84 • 0-1  Player Travis, Reid Washington, PJ	f f	half: 21 half: 6 half: 11 Total FG-FGA 6-8 3-7	-39 53.8 -14 42.9 -16 68.8 3-Ptr FG-FGA 1-1 1-2	8% Gar 9% Gar 8% Gar FT-FTA 9-13 1-2	ne: 4 ne: 2 Reb Off 4	3-79 2-26 0-29 ooun Def 3	54 46 69 ds Tot 7	.4% .2% .0%	TP 22 8	A 1 0	TO 3 0	Blk 1 0	Sti O	Min 30
FG 3FG FT Ken	Totals % 1st Half: 22-40 \$5.09 % 1st Half: 6-12 \$6.09 % 1st Half: 9-13 69.29 stucky 84 • 0-1 Player Travis, Reid Washington, PJ Ashton Hagans	f f	half: 21 half: 6 half: 11 Total FG-FGA 6-8 3-7 1-3	-39 53.8 -14 42.9 -16 68.8 3-Ptr FG-FGA 1-1 1-2 0-1	8% Gar 9% Gar 8% Gar 1-2 0-0	Reb Off 4 1	3-79 2-26 0-29 ooun Def 3 1	54 46 69 ds Tot 7 2	.4% .2% .0% PF 2 5 4	TP 22 8 2	A 1 0 4	TO 3 0 3	Blk 1 0 0	Sti O	Min 30 17 20
FG 3FG FT Ken 22 25 22	Totals % 1st Half: 22-40 55.0% % 1st Half: 6-12 50.0% % 1st Half: 9-13 69.2% **tucky 84 • 0-1 **Player Travis, Reid Washington, PJ Ashton Hagans Keldon Johnson	f f g g	half: 21 half: 6 half: 11 Total FG-FGA 6-8 3-7 1-3 8-16	-39 53.8 -14 42.9 -16 68.8 3-Ptr FG-FGA 1-1 1-2 0-1 1-3	6% Gar 6% Gar 6% Gar 7% Gar 1-2 0-0 6-10	Reb Off 1 0 1	3-79 2-26 0-29 ooun Def 3 1 1	54 46 69 ds Tot 7 2 1	PF 2 5 4 3	TP 22 8 2 23	A 1 0 4 2	TO 3 0 3 0 0	Blk 1 0 0 1	Stl 0 0 0 1	Min 30 17 20 30
FG 3FG FT Ken 22 25 22 25 22 33	Totals % 1st Half: 22-40 \$5.0% 1st Half: 6-12 \$6.0% % 1st Half: 9-13 69.2% stucky 84 • 0-1 Player Travis, Reid Washington, PJ Ashton Hagans Keldon Johnson Herro, Tyler	f f	Total FG-FGA 6-8 3-7 1-3 8-16 4-11	3-Ptr FG-FGA 1-1 1-2 0-1 1-3 1-6	FT-FTA 9-13 1-2 0-0 5-5	Reb Off 4 1 0	3-79 2-26 0-29 0 oun Def 3 1 1 3	54 46 69 ds Tot 7 2 1 4 9	PF 2 5 4 3 1	TP 22 8 2 23 14	A 1 0 4 2 5	TO 3 0 3 0 1	Blk 1 0 0 1 1 2	Sti 0 0 0 1 0 0	Min 30 17 20 30 33
FG 3FG FT Ken	Totals % 1st Half: 22-40 55.0% % 1st Half: 6-12 50.0% % 1st Half: 9-13 69.2% % 1st Half: 9-	f f g g	Total FG-FGA 6-8 3-7 1-3 8-16 4-11 0-4	3-Ptr FG-FGA 1-1 1-2 0-1 1-3 1-6 0-2	FT-FTA 9-13 1-2 0-0 6-10 5-5 1-2	Reb Off 4 1 0 0	3-79 2-26 0-29 0oun Def 3 1 1 3 9	54 46 69 ds Tot 7 2 1 4 9	.4% .2% .0% .0%	TP 22 8 2 23 14 1	A 1 0 4 2 5 3	TO 3 0 3 0 1 1	Blk 1 0 0 1 2	Stl 0 0 0 1 0 0 0	Min 30 17 20 30 33 16
FG 3FG FT Ken	Totals % 1st Half: 22-40 55.0% % 1st Half: 6-12 50.0% % 1st Half: 9-13 69.2% #tucky 84 • 0-1 Player Travis, Reld Washington, PJ Ashton Hagans Keldon Johnson Herro, Tyler Quade Green Nick Richards	f f g g	Total FG-FGA 6-8 3-7 1-3 8-16 4-11 0-4 0-1	3-Ptr FG-FGA 1-1 1-2 0-1 1-3 1-6 0-2 0-0	FT-FTA 9-13 1-2 0-0 6-10 5-5 1-2 0-0	Reb Off 4 1 0 0 0 0	3-79 2-26 0-29 0-29 3 1 1 3 9 1 2	54 46 69 ds Tot 7 2 1 4 9 1 2	PF 2 5 4 3 1 1 3	TP 22 8 2 23 14 1	A 1 0 4 2 5 3 0	TO 3 0 3 0 1 1 3	Blk 1 0 0 1 2 0	Sti 0 0 0 1 0 0 0 0	Min 30 17 20 30 33 16 13
FG 3FG FT Ken	Totals   % 1at Half: 22-49 55.00  % 1at Half: 6-12 50.00  % 1at Half: 6-13 50.00  h 1at Half: 9-13 69.20  ttucky 84 • 0-1   Player  Travis, Reid  Washington, PJ  Ashton Hagans  Keldon Johnson  Herro, Tyler  Quade Green  Nick Richards  Immanuel Quickley	f f g g	Total FG-FGA 6-8 3-7 1-3 8-16 4-11 0-4 0-1 0-3	3-Ptr FG-FGA 1-1 1-2 0-1 1-3 1-6 0-2 0-2 0-2	FT-FTA 9-13 1-2 0-0 6-10 5-5 1-2 0-0 6-6	Reb Off 4 1 0 0 0 0	3-79 2-26 0-29 00un Def 3 1 1 3 9 1 2	54 46 69 ds Tot 7 2 1 4 9 1 2	PF 2 5 4 3 1 1 3 2	TP 22 8 2 23 14 1 0 6	A 1 0 4 2 5 3 0 1	TO 3 0 3 0 1 1 3	Bik 1 0 0 1 2 0 1	Sti 0 0 0 0 0 0 0 0 0 0 0	Min 30 17 20 30 33 16 13 19
FG 3FG FT	Totals % 1st Half: 22-40 55.0% % 1st Half: 6-12 50.0% % 1st Half: 9-13 69.2% #tucky 84 • 0-1 Player Travis, Reld Washington, PJ Ashton Hagans Keldon Johnson Herro, Tyler Quade Green Nick Richards	f f g g	Total FG-FGA 6-8 3-7 1-3 8-16 4-11 0-4 0-1	3-Ptr FG-FGA 1-1 1-2 0-1 1-3 1-6 0-2 0-0	FT-FTA 9-13 1-2 0-0 6-10 5-5 1-2 0-0	Reb Off 4 1 0 0 0 0	3-79 2-26 0-29 0-29 3 1 1 3 9 1 2	54 46 69 ds Tot 7 2 1 4 9 1 2	PF 2 5 4 3 1 1 3	TP 22 8 2 23 14 1	A 1 0 4 2 5 3 0	TO 3 0 3 0 1 1 3	Blk 1 0 0 1 2 0	Sti 0 0 0 1 0 0 0 0	Min 30 17 20 30 33 16 13

### **GAME FOUR** #10/2 KENTUCKY 92, VMI 82

U				VM	Score - Ga V vs Ker at Rupp	ituc	ky								H
VM	II 82 • 3-2		Total	3-Ptr			hour								
	Player				IFT-FTA				PF	TP	Δ	то	Blk	SH	Min
15	Lewis, Myles	f	1-4	0-0	0-0	2	1	3	4	2	1	0	0	0	14
25	Creammer, Tyler	f	4-7	3-4	2-2	1	4	5	4	13	1	1	0	0	23
02	Gilkeson, Garrett	a	5-8	3-5	0-0	2	4	6	4	13	2	2	0	1	33
03	Parham, Bubba	9	11-20	10-16	3-3	1	2	3	3	35	4	3	0	0	38
05	Parham, Greg	9	4-12	2-8	0-0	0	2	2	1	10	3	2	0	0	34
01	Fahl, Tragen		0-0	0-0	0-0	0	0	0	1	0	0	0	1	0	3
12	Bond, Ta'Vonne		0-1	0-0	0-0	0	0	0	0	0	0	2	0	0	
21	Arnold, Connor		0-0	0-0	0-0	0	0	0	0	0	0	0	0	0	3
31	Patel, Sarju		3-9	0-4	0-0	0	2	2	4	6	3	2	0	0	28
34	Stephens, Jake		1-1	1-1	0-0	0	0	0	5	3	0	1	0	1	17
	Team					0	1	1							
	Totals		29-62	19-38	5-5	6	16	22	26	82	14	13	1	2	200

			Total	3-Ptr			bour								
	Player		FG-FGA	FG-FGA	FT-FTA	Off	Def	Tot	PF	TP	Α	TO	Blk	Stl	Min
3	Montgomery, EJ	f	1-5	0-0	1-2	2	3	5	3	3	0	2	3	0	16
5	Washington, PJ	f	6-12	0-0	7-9	7	11	18	0	19	3	1	0	0	33
3	Johnson, Keldon	g	4-8	1-2	0-0	2	1	3	2	9	2	1	0	1	25
15	Quickley, Immanuel	g	0-4	0-3	6-6	0	1	1	0	6	2	1	0	1	27
4	Herro, Tyler	g	2-6	1-3	0-0	0	2	2	2	5	2	2	1	0	19
10	Green, Quade		5-10	3-5	4-4	1	2	3	1	17	2	1	0	2	27
12	Hagans, Ashton		2-3	0-0	1-2	0	1	1	1	5	4	0	2	2	21
14	Richards, Nick		3-3	0-0	0-0	1	1	2	1	6	0	0	0	0	8
2	Travis, Reid		6-8	0-1	10-12	3	3	6	2	22	0	3	0	0	24
	Team					2	0	2							
	Totals		29-59	5-14	29-35	18	25	43	12	92	15	11	6	6	200
FC	6 % 1st Half: 15-36 41.7%	2nc	half: 14	-23 60.9		ne: :	29-59	49	.2%						Deadba

3FG % 1st Half: 3-10 30.0% 2nd half: 2-4 50.0% Game: 5-14 35.7% FT % 1st Half: 15-18 83.3% 2nd half: 14-17 82.4% Game: 29-35 82.9% Officials: Anthony Jordan, Owen Shortt, Josue Nieves Technical fouls: VMI-None. Kentucky-None.

FG % 1st Half: 12-29 41.4% 2nd half: 17-33 51.5% Game: 29-62 46.8% 3FG % 1st Half: 7-16 43.8% 2nd half: 12-22 54.5% Game: 19-38 50.0% FT % 1st Half: 3-3 10.00 2nd half: 2-2 10.00 Game: 5-5 100.0

by periods	1st	2nd	Total		In	Off	2nd
	34	48	82	Points VMI	Paint 14	T/O 18	Chance
v	48	44	92	UK	42	25	23

### **GAME SEVEN #10/9 KENTUCKY 90, MONMOUTH 44**

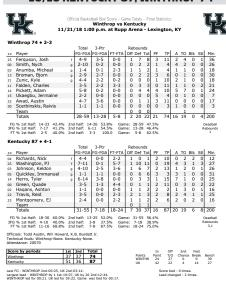
Mo	nmouth 44 • 0-8		Total	3-Ptr		Dak	nun	de							
	Player			FG-FGA	FT-FTA				PF	TP	Δ	TO	Pik	Stl	Min
04	Traore, Mustapha	f	2-4	0-0	0-0	1	0	1	- 5	4	0	1	0	0	9
00	Salnave, Ray	0	5-17	0-2	4-5	2	2	4	3	14	2	3	0	1	38
03	Hammond, Deion	9	0-5	0-4	0-0	1	0	1	2	0	1	1	0	0	18
05	Rutherford, Nick	9	0-4	0-1	0-0	1	5	6	1	0	0	4	1	2	26
13	McClary, Marcus	9	2-4	0-0	0-2	2	1	3	2	4	0	1	0	1	12
02	Martin, Melik		3-6	1-3	0-0	2	2	4	1	7	0	1	0	0	21
10	Gross Jr., Trevon		0-0	0-0	0-0	0	0	0	0	0	0	0	0	0	1
	Papas, George		1-4	0-3	0-0	0	0	0	2	2	0	0	0	1	12
	Calloway Jr., Dave		1-1	1-1	0-0	0	0	0	0	3	0	0	0	0	2
24			1-5	0-2	0-0	0	0	0	0	2	0	0	0	0	11
25	Chaput, Samuel		1-3	0-0	6-8	0	2	5	2	8	0	2	1	0	24
32	Quinn, Diago Ibiezuobe, Sam		0-2	0-0	0-8	1	0	1	2	0	0	1	0	0	12
				0-0	0-0			Ô	- 2	U	U	- 1	U	U	12
FC 3FC	Team Totals i % 1st Half: 9-27 33.3% i % 1st Half: 0-5 0.0% i % 1st Half: 4-7 57.1%	2ni	f half: 2	2-16 31 22.6 11 18.3	2% Gan	0 13 ne: 1 ne: 1	6-58 2-16	25 27 12	.6% .5%	44	4	16	2		200 Deadball sebounds 4,2
FC 3FC FT	Team Totals 5 % 1st Haif: 9-27 33.3% 5 % 1st Haif: 0-5 0.0% 5 % 1st Haif: 4-7 57.1% ntucky 90 • 6-1	2ni	t half: 7- t half: 2- t half: 6	31 22.6 11 18.3 9 66.3	5% Gan 1% Gan 1% Gan	13 ne: 1 ne: 1	12 6-58 2-16 0-16	25 27 12 62	.6% .5% .5%				_		Deadball tebounds 4,2
FC 3FC FI Ke	Team Totals 5 % 1st Half: 9-27 33.3% 5 % 1st Half: 0-5 0.0% 7 % 1st Half: 4-7 57.1% ntucky 90 • 6-1 Player	2ni 2ni	half: 7- half: 2- half: 6 Total FG-FGA	31 22.6 11 18.3 19 66.3 3-Ptr	5% Gan 5% Gan 5% Gan	13 ne: 1 ne: 1 Ret Off	12 6-58 2-16 0-16 ooun	25 12 62 ds Tot	.6% .5% .5%	TP	A	то	Bik	Sti	Deadball sebounds 4,2 Min
F0 3F0 F1 <b>Ke</b>	Team Totals 5% 1st Half: 9-27 33.3% 5% 1st Half: 0-5 0.0% 7% 1st Half: 4-7 57.1% ntucky 90 ◆ 6-1 Player Travis, Reid	2ni 2ni	hair: 7- hair: 2- hair: 6 Total FG-FGA 4-6	31 22.6 -11 18.2 -9 66.3 3-Ptr FG-FGA	5% Gan 2% Gan 2% Gan FT-FTA 4-5	ne: 1 ne: 1 ne: 1	12 6-58 2-16 0-16 0-16 Def	25 12 62 ds Tot	.6% .5% .5%	TP 13	A 1	TO 1	Bik 1	Sti	Deadball debounds 4,2 Min 27
FC 3FC FT <b>Ke</b>	Team Totals \$ 5% 1st Half: 9-27 33.3% \$ 5% 1st Half: 0-5 0.0% \$ 1st Half: 4-7 57.1%  ntucky 90 • 6-1  Player Travis, Reid Washington, PJ	2ni 2ni	half: 7- half: 2- half: 6 Total FG-FGA 4-6 3-6	31 22.6 -11 18.2 -9 66.3 3-Ptr FG-FGA 1-2 1-2	5% Gan 2% Gan 2% Gan FT-FTA 4-5 1-1	ne: 1 ne: 1 ne: 1 Ret Off 0	12 6-58 2-16 0-16 0-16 Def 6	25 12 62 ds Tot 6	.6% .5% .5%	TP 13 8	A 1 1	TO 1 1	Bik 1 0	Sti 0	Min 27
F0 3F0 F1 <b>Ke</b>	Team Totals % 1st Hair: 9-27 33.3% % 1st Hair: 0-5 0.0% % 1st Hair: 0-5 7.1% ntucky 90 ◆ 6-1  Player Travis, Reid Washington, PJ Johnson, Keldon	2ni 2ni f f	hair: 7- hair: 2- hair: 6 Total FG-FGA 4-6	31 22.6 -11 18.2 -9 66.3 3-Ptr FG-FGA	5% Gan 2% Gan 2% Gan FT-FTA 4-5	ne: 1 ne: 1 ne: 1	12 6-58 2-16 0-16 0-16 Def	25 12 62 ds Tot 6 8	.6% .5% .5%	TP 13	A 1	TO 1	Bik 1	Sti	Deadball debounds 4,2 Min 27
F0 3F0 F1 <b>Ke</b> 22 25 03	Team Totals % 1st Half: 9-27 33.3% % 1st Half: 0-5 0.0% % 1st Half: 4-7 57.1% ntucky 90 • 6-1 Player Travis, Reid Washington, PJ Johnson, Keldon Quickley, Immanuel	2ni 2ni	Total FG-FGA 4-6 3-6 5-9	31 22.6 11 18.2 19 66.3 3-Ptr FG-FGA 1-2 1-2 1-3	5% Gan 2% Gan 7% Gan FT-FTA 4-5 1-1 4-5	Ret Off 0	12 6-58 2-16 0-16 0-16 Def 6 6	25 12 62 ds Tot 6	.6% .5% .5% PF 1 5	TP 13 8 15	A 1 1 2	TO 1 1 4	Bik 1 0 0	Sti 0 0 0	Min 27 19 31
F0 3F0 F1 <b>Ke</b> 22 25 03 05	Team Totals % 1st Hair: 9-27 33.3% % 1st Hair: 0-5 0.0% % 1st Hair: 0-5 7.1% ntucky 90 ◆ 6-1  Player Travis, Reid Washington, PJ Johnson, Keldon	2ni 2ni f f	Total FG-FGA 4-6 3-6 5-9 1-3	31 22.6 11 18.2 19 66.3 3-Ptr FG-FGA 1-2 1-2 1-3 0-2	5% Gan 2% Gan 7% Gan FT-FTA 4-5 1-1 4-5 2-2	13 ne: 1 ne: 1 ne: 1 Ret Off 0 2 0 0	12 6-58 2-16 0-16 0-16 Def 6 6 3 2 7 2	25 27 12 62 ds Tot 6 8 3 2 8 2	.6% .5% .5% PF 1 5 1	TP 13 8 15 4 16	A 1 1 2 2 1 3	TO 1 1 4 2 0 3	Bik 1 0 0 0 0	Sti 0 0 0 0 0	Min 27 19 31 20 28 18
F0 3F0 F1 <b>Ke</b> 22 25 03 05 14	Team Totals  1% Let Half: 9-27 33.3%  1% Let Half: 9-5 0.0%  1% Let Half: 9-7 57.1%  1% Let Half: 9-7 1.0%  1% Let Half: 9-7 1.	2ni 2ni f f	Total FG-FGA 4-6 3-6 5-9 1-3 6-10 4-7 2-3	31 22.6 -11 18.3 -9 66.3 3-Ptr FG-FGA 1-2 1-3 0-2 2-5 4-7 1-2	FT-FTA 4-5 1-1 4-5 2-2 2-2 2-2 2-2	13 ne: 1 ne: 1 ne: 1 0	12 6-58 2-16 0-16 0-16 0-16 0-16 7 2 7 2 2	25 27 12 62 62 Tot 8 3 2 8 2 2	.6% .5% .5% .5%	TP 13 8 15 4 16 14 7	A 1 1 2 2 1 3 3 3	TO 1 4 2 0 3 2	Bik 1 0 0 0 0	Std 0 0 0 0 0 5 0 1	Min 27 19 31 20 28 18 20
FC 3FC FI Ke 22 25 03 05 14	Team Totals % 1et Natr. 9-27 31.3% % 1et Natr. 0-5 0.0% % 1et Natr. 0-5 0.0% % 1et Natr. 0-5 0.0% % 1et Natr. 0-7 57.1% mucky 90 • 6-1  Player Travis, Reid Washington, PJ Quickley, Immanuel Herro, Tyler Green, Quade Hagans, Ashton Richards, Nick	2ni 2ni f f	Total FG-FGA 4-6 3-6 5-9 1-3 6-10 4-7 2-3 2-3	3-Ptr FG-FGA 1-2 1-3 0-2 2-5 4-7 1-2 0-0	FT-FTA 4-5 1-1 4-5 2-2 2-2 2-2 2-2	13 ne: 1 ne: 1 ne: 1 0 0 1 0 0 2	12 .6-58 2-16 0-16 0-16 6 6 6 3 2 7 2 2	25 27 12 62 62 Tot 6 8 3 2 8 2 2 2	.6% .5% .5%	TP 13 8 15 4 16 14 7	A 1 1 2 2 1 3 3 3 0	TO 1 1 4 2 0 3 2 0 0	Blk 1 0 0 0 0 0 0 0 0 3	Std 0 0 0 0 5 0 1 0 0	Min 27 19 31 20 28 18 20 9
FC 3FC FI Ke 22 25 03 05 14 00 02 04 10	Team Totals  5% Let Nair. 9-27 33.3%  5% Let Nair. 0-5 0.0%  5% Let Nair. 0-5 0.0%  5% Let Nair. 0-5 0.0%  5% Let Nair. 0-7 57.1%  ntucky 90 • 6-1  Player Travis, Reid Washington, PJ Johnson, Keldon Quickley, Immanuel Herro, Tyler Green, Quade Hagans, Ashton Richards, Nick David, Jonny	2ni 2ni f f	Total FG-FGA 4-6 3-6 5-9 1-3 6-10 4-7 2-3 2-3 0-0	31 22.6 11 182. -9 66.3 3-Ptr FG-FGA 1-2 1-3 0-2 2-5 4-7 1-2 0-0 0-0	FT-FTA 4-5 1-1 4-5 2-2 2-2 2-2 2-2 2-2 2-2	13 ne: 1 ne:	12 6-58 2-16 0-16 0-16 6 6 6 3 2 7 2 2 0 0	25 27 12 62 ds Tot 8 3 2 8 2 2 2	PF 1 5 1 0 1 1 3 0	TP 13 8 15 4 16 14 7 6	A 1 1 2 2 1 3 3 0 0 0	TO 1 1 4 2 0 3 3 2 0 0 0	Blk 1 0 0 0 0 0 0 0 0 0 3 0 0	Std 0 0 0 0 5 0 1 0 0 0 0	Min 27 19 31 20 28 18 20 9 2
FIG. 3F0 FI Ke 22 25 03 05 14 00 02 04	Team Totals % 1st Nair. 9-27 31.3% % 1st Nair. 0-5 0.0% % 1st Nair. 0-5 0.0% % 1st Nair. 0-5 0.0% % 1st Nair. 0-7 57.1% mtw. 90 • 6-1 Player Travis, Reid Washington, PJ Johnson, Keldon Quickley, Immanuel Green, Quade Hagans, Ashton Richards, Nick David, Jonny Montgomery, EJ	2ni 2ni f f	Total FG-FGA 4-6 3-6 5-9 1-3 6-10 4-7 2-3 2-3	3-Ptr FG-FGA 1-2 1-3 0-2 2-5 4-7 1-2 0-0	FT-FTA 4-5 1-1 4-5 2-2 2-2 2-2 2-2	Reb Off 0 0 0 0 1 0 0 0 0 0 0 0 0 0 0 0 0 0 0 0	12 6-58 2-16 0-16 0-16 6 6 6 3 2 7 2 2 0 0 3	25 12 62 62 63 Tot 8 3 2 8 2 2 2 0 4	.6% .5% .5%	TP 13 8 15 4 16 14 7	A 1 1 2 2 1 3 3 3 0	TO 1 1 4 2 0 3 2 0 0	Blk 1 0 0 0 0 0 0 0 0 3	Std 0 0 0 0 5 0 1 0 0	Min 27 19 31 20 28 18 20 9
FC 3FC FI Ke 22 25 03 05 14 00 02 04 10	Team  Totals  % 1st Nat": 0-5 0.0%  % 1st Nat": 0-5 0.0%  Nucky 90 • 6-1  Player  Travis, Reid  Washington, PJ  Johnson, Keldon  Quickley, Immanuel  Herro, Tyler  Green, Quade  Richards, Nick  David, Jonny  Montgomery, EJ  Team	2ni 2ni f f	Total FG-FGA 4-6 3-6 5-9 1-3 6-10 4-7 2-3 2-3 0-0 3-6	3-Ptr FG-FGA 1-2 1-2 1-2 1-3 0-2 2-5 4-7 1-2 0-0 0-0	FT-FTA 4-5 1-1 4-5 1-1 4-5 2-2 2-2 2-2 2-2 1-2	Reb Off 0 2 0 0 1 1 0 0 2 0 1 3	12 6-58 2-16 0-16 0-16 6 6 3 2 7 2 2 0 0 3	25 12 62 62 63 Tot 6 8 3 2 8 2 2 2 2 0 4 3	PF 1 5 1 0 1 3 0 4	TP 13 8 15 4 16 14 7 6 0 7	A 1 1 2 2 1 3 3 0 0 2	TO 1 1 4 2 0 3 2 0 0 1	Blk 1 0 0 0 0 0 0 0 0 0 1 1	Std 0 0 0 0 5 0 1 0 0 2	Min 27 19 31 20 28 18 20 9 2 26
FC 3FC FT Ke 22 25 03 05 14 00 02 04 10 23	Team Totals % 1st Nair. 9-27 31.3% % 1st Nair. 0-5 0.0% % 1st Nair. 0-5 0.0% % 1st Nair. 0-5 0.0% % 1st Nair. 0-7 57.1% mtwy 90 • 6-1 Player Travis, Reid Washington, PJ Johnson, Keldon Quickley, Immanuel Green, Quade Hagans, Ashton Richards, Nick David, Jonny Montgomery, EJ	f f g g g	Total FG-FGA 4-6 3-6 5-9 1-3 6-10 4-7 2-3 2-3 0-0 3-6	31 22.6 -11 18.2 -9 66.3 3-Ptr FG-FGA 1-2 1-3 0-2 2-5 4-7 1-2 0-0 0-1 10-24	FT-FTA 4-5 1-1 4-5 2-2 2-2 2-2 2-2 1-2 20-23	Reb Off 0 2 0 0 1 1 0 0 2 0 1 3	12 6-58 2-16 0-16 0-16 0-16 6 6 3 2 7 2 2 2 0 0 3 0 3	25 12 62 62 63 Tot 68 3 2 8 2 2 2 2 0 4 3	PF 1 5 1 0 1 1 3 0 4 16	TP 13 8 15 4 16 14 7 6 0 7	A 1 1 2 2 1 3 3 0 0 0	TO 1 1 4 2 0 3 2 0 0 1	Blk 1 0 0 0 0 0 0 0 0 0 3 0 0	Std 0 0 0 0 5 0 1 0 0 0 0	Min 27 19 31 20 28 18 20 9 2 26

Last FG - MONMOUTH 2nd-01:04, UK 2nd-00:42. Largest lead - MONMOUTH None, UK by 47 2nd-02:40. MONMOUTH led for 00:00. UK led for 38:53. Game was tied for 01:07.

### **GAME TWO #2/2 KENTUCKY 71, SOUTHERN ILLINOIS 59**

5oı	uthern Illinois 59 • 0	-1	Total	3-Ptr		Dok	onin	do							
	Player			FG-FGA	FT-FTA		Def		PF	TP	Α	то	DIII	Stil	Min
3	Pippen, Kavion	c	7-15	0-0	2-3	3	4	7	4	16	3	1	0	2	32
13	Bartley, Marcus	9	2-4	1-3	0-0	0	1	1	4	5	4	2	0	0	36
10	Cook, Aaron	9	7-12	2-3	2-4	0	0	0	2	18	2	4	0	2	37
13	Lloyd, Sean	9	2-6	0-2	2-3	0	1	1	3	6	1	3	0	1	25
22	Fletcher, Armon	9	2-4	2-3	2-2	1	2	3	5	8	Ô	1	1	î	15
04	McGill, Eric	-	2-6	0-2	0-0	1	0	1	3	4	2	0	0	1	26
05	Beane, Darius		0-3	0-2	0-0	0	1	1	0	0	0	1	0	0	7
24	Stradnieks, Rudy		0-2	0-1	0-0	1	0	1	1	0	0	1	0	0	5
25	Gooch, Brendon		0-0	0-0	0-0	0	0	0	0	0	0	0	0	0	0+
40	Bol, Thik		1-4	0-0	0-0	0	3	3	2	2	1	0	1	0	17
	Team					1	0	1							
	Totals		23-56	5-16	8-12	7	12	19	24	59	13	13	2	7	200
BFG	% 1st Half: 12-29 41.4% % 1st Half: 4-9 44.4% % 1st Half: 0-1 0.0%	2no	i half: 11 i half: 1 i half: 8	-7 14.3	3% Gar	ne: 2 ne: !	5-16	31	.1% .3% .7%						eadball abounds 0,1
FT	% 1st Half: 4-9 44.4%	2no	i half: 1	-7 14.3	3% Gar	ne: 5	5-16	31 66	.3%						bounds
FT Ker	6 % 1st Half: 4-9 44.4% 6 1st Half: 0-1 0.0%	2no	i half: 1 i half: 8	-7 14.: -11 72.: 3-Ptr	3% Gar	Reb	5-16 8-12	31 66 ds Tot	.3% .7% PF	TP	A	TO	Blk	Stl	bounds
FT Ker	i % 1st Half: 4-9 44.4% i % 1st Half: 0-1 0.0% ntucky 71 • 1-1 Player Travis, Reid	2no	thalf: 1 half: 8- Total FG-FGA	3-Ptr FG-FGA	FT-FTA	Reb Off	5-16 8-12 cound	31 66 ds Tot	.3% .7% PF 2	6	1	0	1	Sti 0	Min 14
SFG FT Ker 22 25	96 1st Half: 4-9 44.4% 196 1st Half: 0-1 0.0% ntucky 71 ● 1-1 Player Travis, Reid Washington, PJ	2ni 2ni	Total FG-FGA 1-2 1-2	3-Ptr FG-FGA 0-0 0-0	6% Gar 6% Gar FT-FTA 4-6 1-2	Reb Off	5-16 8-12 sound Def 3 4	31 66 ds Tot 5	.3% .7% PF 2 3	6	1	0	1	Sti 0	Min 14 20
3FG FT <b>Ker</b> 22 25 23	1 % 1st Half: 4-9 44.4% 1 % 1st Half: 0-1 0.0% ntucky 71 • 1-1 Player Travis, Reid Washington, PJ Johnson, Keldon	2ni 2ni	Total FG-FGA 1-2 1-2 5-10	3-Ptr FG-FGA 0-0 0-0 0-3	FT-FTA 4-6 1-2 5-7	Reb Off	5-16 8-12 sound Def 3 4	31 66 ds Tot 5 6 4	.3% .7% PF 2 3 1	6 3 15	1 2	0 5 3	0 0	Sti 0 0 1	Min 14 20 32
3FG FT <b>Ker</b> 22 25 33	1% 1st Half: 4-9 44.4% 1% 1st Half: 0-1 0.0%  ntucky 71 • 1-1  Player  Travis, Reid  Washington, PJ Johnson, Keldon Quickley, Immanuel	2ns 2ns f f g g	Total FG-FGA 1-2 1-2 5-10 6-10	3-Ptr FG-FGA 0-0 0-0 0-3 2-4	FT-FTA 4-6 1-2 5-7 1-1	Reb Off	5-16 8-12 sound Def 3 4 4 4	31 66 ds Tot 5 6 4 4	.3% .7% PF 2 3 1 2	6 3 15 15	1 1 2 0	0 5 3 2	0 0 0	Sti 0 0 1 2	Min 14 20 32 31
3FG FT <b>Ker</b> 22 25 33 35 14	1% 1st Half: 4-9 44.4% % 1st Half: 0-1 0.0% ntucky 71 • 1-1  Player  Travis, Reid Washington, PJ Johnson, Keldon Quickley, Immanuel Herro, Tyler	2ns 2ns f f g	Total FG-FGA 1-2 1-2 5-10 6-10 0-6	3-Ptr FG-FGA 0-0 0-0 0-3 2-4 0-2	FT-FTA 4-6 1-2 5-7 1-1 0-0	Reb Off 2 2 0 0	5-16 8-12 bound Def 3 4 4 4 2	31 66 ds Tot 5 6 4 4 3	.3% .7% PF 2 3 1 2	6 3 15 15	1 2 0 0	0 5 3 2	0 0 0 0	Sti 0 0 1 2 1	Min 14 20 32 31 20
3FG FT <b>Ker</b> 22 25 03 05 14	1% 1st Half: 4-9 44.4% % 1st Half: 0-1 0.0% ntucky 71 • 1-1 Player Travis, Reid Washington, PJ Johnson, Reidon Quickley, Immanuel Herro, Tyler Green, Quade	2ns 2ns f f g g	Total FG-FGA 1-2 1-2 5-10 6-10 0-6 4-8	3-Ptr FG-FGA 0-0 0-3 2-4 0-2 2-5	FT-FTA 4-6 1-2 5-7 1-1 0-0 4-5	Reb Off 2 2 0 0 1	5-16 8-12 bound Def 3 4 4 4 2 0	31 66 ds Tot 5 6 4 4 3 0	.3% .7% PF 2 3 1 2 1 0	6 3 15 15 0 14	1 2 0 0 3	0 5 3 2 1	1 0 0 0 0	Sti 0 0 1 2 1 1 1	Min 14 20 32 31 20 26
3FG FT Ker 222 225 03 005 14 000 002	** 1st Half: 4-9 44.4% ** 1st Half: 0-1 0.0% ** 1st Half: 0-1 0.0%	2ns 2ns f f g g	Total FG-FGA 1-2 1-2 5-10 6-10 0-6 4-8 0-0	3-Ptr FG-FGA 0-0 0-3 2-4 0-2 2-5 0-0	FT-FTA 4-6 1-2 5-7 1-1 0-0 4-5 0-0	Reb Off 2 2 0 0 1 0 0	5-16 8-12 sound Def 3 4 4 4 2 0	31 66 ds Tot 5 6 4 4 3 0	2 3 1 2 1 0 3	6 3 15 15 0 14 0	1 1 2 0 0 3 3	0 5 3 2 1 2 2	1 0 0 0 0 0	Sti 0 0 1 2 1 1 0	Min 14 20 32 31 20 26 13
3FG FT Ker 22 25 03 05 14 00 02 04	1% 1st Half: 4-9 44.4% % 1st Half: 0-1 0.0% ntucky 71 • 1-1  Player  Travis, Reld  Washington, PJ  Johnson, Keldon  Quickley, Immanuel  Herro, Tyler  Green, Quade  Haqans, Ashton  Richards, Nick	2ns 2ns f f g g	Total FG-FGA 1-2 5-10 6-10 0-6 4-8 0-0 3-8	3-Ptr FG-FGA 0-0 0-3 2-4 0-2 2-5 0-0	FT-FTA 4-6 1-2 5-7 1-1 0-0 4-5 0-0 2-3	Reb Off 2 2 0 0 1 0 9	5-16 8-12 bound Def 3 4 4 4 2 0 0 10	31 66 ds Tot 5 6 4 4 3 0 0 19	PF 2 3 1 2 1 0 3 2	6 3 15 15 0 14 0 8	1 2 0 0 3 3	0 5 3 2 1 2 2 2 3	1 0 0 0 0 0 0 0 3	Sti 0 0 1 2 1 1 0 0 0	Min 14 20 32 31 20 26 13 27
FT Ker FT Ker 12 12 13 14 10 10 10 10 10 10 10 10 10 10 10 10 10	** 1st Half: 4-9 44.4% ** 1st Half: 0.0% ntucky 71 • 1-1  Player  Travis, Reid  Washington, Pl Johnson, Keldon Quickley, Immanuel Herro, Tyler Green, Quade Haqans, Ashton Richards, Nick Montgomery, EJ	2ns 2ns f f g g	Total FG-FGA 1-2 1-2 5-10 6-10 0-6 4-8 0-0	3-Ptr FG-FGA 0-0 0-3 2-4 0-2 2-5 0-0	FT-FTA 4-6 1-2 5-7 1-1 0-0 4-5 0-0	Reb Off 2 2 0 0 1 0 9 4	5-16 8-12 bound Def 3 4 4 4 2 0 0 10 3	31 66 ds Tot 5 6 4 4 3 0 0 19 7	2 3 1 2 1 0 3	6 3 15 15 0 14 0	1 1 2 0 0 3 3	0 5 3 2 1 2 2	1 0 0 0 0 0	Sti 0 0 1 2 1 1 0	Min 14 20 32 31 20 26 13
FT Ker FT Ker 12 12 13 14 10 10 10 10 10 10 10 10 10 10 10 10 10	1% 1st Half: 4-9 44.4% % 1st Half: 0-1 0.0% ntucky 71 • 1-1  Player  Travis, Reld  Washington, PJ  Johnson, Keldon  Quickley, Immanuel  Herro, Tyler  Green, Quade  Haqans, Ashton  Richards, Nick	2ns 2ns f f g g	Total FG-FGA 1-2 5-10 6-10 0-6 4-8 0-0 3-8	3-Ptr FG-FGA 0-0 0-3 2-4 0-2 2-5 0-0	FT-FTA 4-6 1-2 5-7 1-1 0-0 4-5 0-0 2-3	Reb Off 2 2 0 0 1 0 9	5-16 8-12 bound Def 3 4 4 4 2 0 0 10	31 66 ds Tot 5 6 4 4 3 0 0 19	PF 2 3 1 2 1 0 3 2	6 3 15 15 0 14 0 8	1 2 0 0 3 3	0 5 3 2 1 2 2 2 3	1 0 0 0 0 0 0 0 3	Sti 0 0 1 2 1 1 0 0 0 0	Min 14 20 32 31 20 26 13 27
3FG FT Ker 22 25 30 305 14 00 02 04 23 FG 6FD 6FD 6FD	'% 1st Half: 4-9 4.4.4% '% 1st Half: 0-1 0.0%  ntucky 71 • 1-1  Player  Travis, Reid  Washington, P  Johnson, Keldon  Quickdey, Immanuel  Herro, Tyler  Green, Quade  Hagars, Ashton  Richards, Mick  Washington, P  Johnson, Weldon  Quickdey, Immanuel  Herro, Tyler  Torean  Torean  Torean  Torean  Totals  Washington, P  Johnson, Washington, P	f f g g g g 2nc	Total FG-FGA 1-2 1-2 5-10 6-10 6-10 3-8 4-8 4-54 1 half: 14 ihalf: 3 ihalf: 14 ihalf: 3 ihalf: 3 ihalf: 3	3-Ptr FG-FGA 0-0 0-0 0-3 2-4 0-2 2-5 0-0 0-0 4-14 1-30 46.1 1-19 33.1 1-13 69.2	FT-FTA 4-6 1-2 5-7 1-1 0-0 4-5 0-0 2-3 2-3 19-27 % Gar	Reb Off 2 2 0 0 1 0 9 4	5-16 8-12 00un Def 3 4 4 4 2 0 0 10 3 3 0 3 3 3 3 4 4 4 4 4 2 0 0 1 1 1 1 1 1 1 1 1 1 1 1 1 1 1 1 1	31 66 ds Tot 5 6 4 4 3 0 0 19 7 0 48 44 28	2 3 1 2 1 0 3 2	6 3 15 15 0 14 0 8 10	1 2 0 0 3 3 1 0	0 5 3 2 1 2 2 2 3 1	1 0 0 0 0 0 0 0 3 2	Sti 0 0 0 1 2 1 1 0 0 0 0 5	Min 14 20 32 31 20 26 13 27 17
FG FT Office each attention of the state of	1% 1st latil: 4-9 4.4.4% is trials: 4-9 1.4.4% is trials: 0-1 0.0% intucky 71.9.1-1 0.0% intucky 71.9.1-1 0.0% intucky 71.9.1-1 0.0% intucky 71.9.1 0.0% intucky 71.9.	f f g g g g 2ns	Total FG-FGA 1-2 1-2 1-2 5-10 6-10 0-6 4-8 0-0 3-8 4-8 4-8 Burdett, 1 d half: 14 d half: 9 Burdett, 1 e. Kentuck	3-Ptr FG-FGA 0-0 0-3 2-4 0-2 2-5 0-0 0-0 0-0 4-14 1-30 46.1 1-9 19 33.1 19 35.2 10 cky-None.	FT-FTA 4-6 1-2 5-7 1-1 0-0 4-5 0-0 2-3 2-3 19-27 % Gar	Reb Off 2 2 0 0 1 0 0 9 4 0 18	5-16 8-12 00un Def 3 4 4 4 2 0 0 10 3 3 0 3 3 3 3 4 4 4 4 4 2 0 0 1 1 1 1 1 1 1 1 1 1 1 1 1 1 1 1 1	31 66 ds Tot 5 6 4 4 3 0 0 19 7 0 48 44 28	PF 2 3 1 2 1 1 0 3 2 1 1 1 5 .4% .6% .4%	6 3 15 15 0 14 0 8 10	1 1 2 0 0 3 3 1 0	0 5 3 2 1 2 2 2 3 1	1 0 0 0 0 0 0 0 3 2	Stil 0 0 1 2 1 1 1 0 0 0 0 5 D Ref	Min 14 20 32 31 20 26 13 27 17 200 eadball shounds
8FG FT FG FT FF	1% 1st latil: 4-9 4.4.4% is trials: 4-9 1.4.4% is trials: 0-1 0.0% intucky 71.9.1-1 0.0% intucky 71.9.1-1 0.0% intucky 71.9.1-1 0.0% intucky 71.9.1 0.0% intucky 71.9.	f f g g g g 2nc	Total FG-FGA 1-2 1-2 5-10 6-10 0-6 4-8 0-0 3-8 4-8 4-8 Burdett, I e. Kentuci	3-Ptr FG-FGA 0-0 0-0 0-3 2-4 0-2 2-5 0-0 0-0 4-14 1-30 46.1 1-19 33.1 1-13 69.2	FT-FTA 4-6 1-2 5-7 1-1 0-0 4-5 0-0 2-3 2-3 19-27 % Gar	Reb Off 2 2 0 0 1 1 0 0 9 4 0 18	5-16 8-12 00un Def 3 4 4 4 2 0 0 10 3 3 0 3 3 3 3 4 4 4 4 4 2 0 0 1 1 1 1 1 1 1 1 1 1 1 1 1 1 1 1 1	31 66 ds Tot 5 6 4 4 3 0 0 19 7 0 48 44 28 70	PF 2 3 1 2 1 0 3 2 1 15 .4% .6%	6 3 15 15 0 14 0 8 10	1 1 2 0 0 3 3 1 0	0 5 3 2 1 2 2 2 3 1	1 0 0 0 0 0 0 3 2	Stil 0 0 1 2 1 1 0 0 0 0 5 D Ref	Min 14 20 32 31 20 26 13 27 17 200 eadball shounds

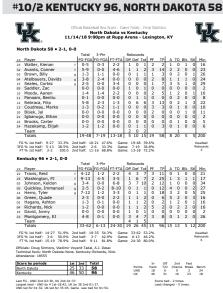
### **GAME FIVE #10/10 KENTUCKY 87, WINTHROP 74**



### **GAME EIGHT** #10/9 KENTUCKY 78. UNC GREENSBORO 61

UN	ICG 61 • 7-2														
		- 1	Total	3-Ptr FG-FGA	ı — —.		Def 1		PF	1				1	
**	Player		2-6	1-3	0-0	1	Def 6	7	PF 1	TP 5	A 0	TO 1	Blk 1	Stl 1	Min 34
14	Galloway, Kyrin	- 1	2-6	0-0	0-0	2	2	4	5	4	0	1	2	1	24
02	Dickey, James Massey, Malik	f	0-7	0-0	0-2	1	0	1	1	0	1	1	0	1	25
10	Alonso, Francis	9	6-12	5-7	5-7	2	1	3	2	22	2	4	0	0	29
11	Troy, Demetrius	9	4-13	1-3	0-0	2	1	3	2	9	2	1	0	3	30
01	Miller, Isaiah	9	6-16	0-1	0-0	1	1	2	0	12	2	2	0	2	31
04	Abdulsalam, Mohamme	.	1-2	0-1	0-0	1	2	3	1	2	0	0	0	0	6
13	Allegri, Angelo	.	0-1	0-0	0-0	0	0	0	0	0	0	0	0	0	1
35	Hamilton, Eric		3-3	0-0	1-1	1	3	4	5	7	0	1	0	0	14
44	Hunter, Kaleb		0-1	0-1	0-0	0	0	0	0	ó	0	0	0	0	6
	Team					1	2	3	-	-	-	-	-	-	-
	Totals	$\neg$	24-67	7-20	6-10	12	18	30	17	61	7	11	3	8	200
F	6 % 1st Half: 6-8 75.0% f % 1st Half: 6-8 75.0% ntucky 78 • 7-1	2nd 2nd 2nd	half: 1- half: 0	-12 8.3 1-2 0.0		ne: 6	5-10	60	.0% .0%						ebound 4
Ke	r % 1st Half: 6-8 75.0% ntucky 78 ◆ 7-1	2nd 2nd	half: 1- half: 0	-12 8.3 1-2 0.0	3% Gar 3% Gar	ne: 6	5-10 oound	60 ds	.0%	1				R	ebound 4
Ke	r % 1st Half: 6-8 75.0% ntucky 78 • 7-1  Player	2nd 2nd	half: 1- half: 0 Total FG-FGA	-12 8.3 -2 0.0 3-Ptr FG-FGA	8% Gar 9% Gar FT-FTA	Reb	6-10 oound Def	fs Tot	.0% PF	TP	A	то		Sti	ebound 4
## 22	f % 1st Half: 6-8 75.0%  ntucky 78 ◆ 7-1  Player  Travis, Reid	2nd 2nd	half: 1- half: 0 Total FG-FGA 8-16	-12 8.3 -2 0.0 3-Ptr FG-FGA 1-1	6% Gar 5% Gar FT-FTA 5-6	Reb Off	5-10 counce Def	fs Tot	0% PF 1	22	2	0	0	Sti 1	Min 37
F Ke	r % 1st Half: 6-8 75.0%  ntucky 78 • 7-1  Player  Travis, Reid  Washington, PJ	2nd 2nd	Total FG-FGA 8-16 4-9	3-Ptr FG-FGA 1-1 1-1	6% Gar 0% Gar FT-FTA 5-6 0-1	Reb Off	ooung Def	fs Tot 12 8	PF 1 4	22	2	0	0	Sti 1	Min 37 28
F Ke	r % 1st Half: 6-8 75.0%  ntucky 78 • 7-1  Player  Travis, Reid Washington, PJ Johnson, Keldon	2nd 2nd f f	Total FG-FGA 8-16 4-9 4-7	3-Ptr FG-FGA 1-1 1-1 1-1	FT-FTA 5-6 0-1 4-6	Reb Off 4 3	5-10 Def : 8 5 9	fs Tot 12 8 11	PF 1 4 1	22 9 13	2 2	0 4 2	0	Sti 1 0 1	Min 37 28 31
## 22 25 03 05	r % 1st Half: 6-8 75.0%  ntucky 78 • 7-1  Player  Travis, Reid Washington, PJ Johnson, Keldon Quickley, Immanuel	2nd 2nd f f	Total FG-FGA 8-16 4-9 4-7 0-2	3-Ptr FG-FGA 1-1 1-1 1-1 0-2	FT-FTA 5-6 0-1 4-6 1-2	Reb Off 4 3 2	5-10 Def 8 5 9	fs Tot 12 8 11 1	PF 1 4 1 1 1	22 9 13	2 2 1	0 4 2 1	0 0 0	Sti 1 0 1 0	Min 37 28 31 17
F 22 25 03 05 14	f % 1st Half: 6-8 75.0% ntucky 78 ◆ 7-1  Player  Travis, Reid Washington, PJ Johnson, Keldon Quickley, Immanuel Herro, Tyler	2nd 2nd f f	Total FG-FGA 8-16 4-9 4-7 0-2 6-12	3-Ptr FG-FGA 1-1 1-1 1-1 0-2 2-6	FT-FTA 5-6 0-1 4-6 1-2 4-6	Reb Off 4 3 2 0	5-10 Def : 8 5 9 1 4	60 fs Tot 12 8 11 1	PF 1 4 1 1 3	22 9 13 1	2 2 1 1	0 4 2 1 3	0 0 0 0	Sti 1 0 1 0 0 0	Min 37 28 31 17 35
## 22 25 03 05 14 00	r % 1st Half: 6-8 75.0%  ntucky 78 • 7-1  Player  Travis, Reid  Washington, PJ  Johnson, Keldon  Quickley, Immanuel  Herro, Tyler  Green, Quade	2nd 2nd f f	Total FG-FGA 8-16 4-9 4-7 0-2 6-12 1-3	3-Ptr FG-FGA 1-1 1-1 1-1 0-2	FT-FTA 5-6 0-1 4-6 1-2 4-6 0-0	Reb Off 4 3 2	5 9 1 4 0	fs Tot 12 8 11 1 5	PF 1 4 1 1 3 1	22 9 13 1 18 2	2 2 1 1 1	0 4 2 1 3 2	0 0 0	Stl 1 0 1 0 0 0 0	Min 37 28 31 17 35 8
F Ke 22 25 03 05 14 00 02	r % 1st Half: 6-8 75.0%  ntucky 78 • 7-1  Player  Travis, Reid Washington, PJ Johnson, Keldon Quickley, Immanuel Herro, Tyler Green, Quade Hagans, Ashton	2nd 2nd f f	Total FG-FGA 8-16 4-9 4-7 0-2 6-12	3-Ptr FG-FGA 1-1 1-1 1-1 0-2 2-6 0-1	FT-FTA 5-6 0-1 4-6 1-2 4-6	Reb Off 4 3 2 0 1	5-10 Def : 8 5 9 1 4	60 fs Tot 12 8 11 1	PF 1 4 1 1 3	22 9 13 1	2 2 1 1	0 4 2 1 3	0 0 0 0 1	Sti 1 0 1 0 0 0	Min 37 28 31 17 35
F Ke 22 25 03 05 14 00 02 04	r % 1st Half: 6-8 75.0%  ntucky 78 • 7-1  Player  Travis, Reid  Washington, PJ  Johnson, Keldon  Quickley, Immanuel  Herro, Tyler  Green, Quade	2nd 2nd f f	Total FG-FGA 8-16 4-9 4-7 0-2 6-12 1-3 1-3	3-Ptr FG-FGA 1-1 1-1 1-1 0-2 2-6 0-1 0-0	FT-FTA 5-6 0-1 4-6 1-2 4-6 0-0 3-3	Reb Off 4 3 2 0 1 0 0	5 9 1 4 0 2	fs Tot 12 8 11 1 5 0 2	PF 1 4 1 1 3 1 2	22 9 13 1 18 2 5	2 2 2 1 1 1 3	0 4 2 1 3 2 2	0 0 0 0 1 0	Sti 1 0 1 0 0 0 3	Min 37 28 31 17 35 8 28
F Ke 22 25 03 05 14 00 02 04	r% Ist Half: 6-8 75.0%  ntucky 78 • 7-1  Player  Travis, Reid Washington, PJ Johnson, Keldon Quickley, Immanuel Herro, Tyler Green, Quade Hagans, Ashton Richards, Nick	2nd 2nd f f	Total FG-FGA 8-16 4-9 4-7 0-2 6-12 1-3 1-3 0-0	3-Ptr FG-FGA 1-1 1-1 1-1 0-2 2-6 0-1 0-0 0-0	FT-FTA 5-6 0-1 4-6 1-2 4-6 0-0 3-3 0-0	Reb Off 4 3 2 0 1 0 0	5-10 Def 8 5 9 1 4 0 2	fs Tot 12 8 11 1 5 0 2	PF 1 4 1 1 3 1 2 1	22 9 13 1 18 2 5 0	2 2 2 1 1 1 3 0	0 4 2 1 3 2 2	0 0 0 0 1 0 1	Sti 1 0 0 0 0 3 0	Min 37 28 31 17 35 8 28
F Ke	r % 1st Half: 6-8 75.0%  ntucky 78 • 7-1  Player  Travis, Reid Washington, PJ Johnson, Keldon Quickley, Immanuel Herro, Tyler Green, Quade Hagans, Ashton Richards, Nick Montgomery, EJ	2nd 2nd f f	Total FG-FGA 8-16 4-9 4-7 0-2 6-12 1-3 1-3 0-0	3-Ptr FG-FGA 1-1 1-1 1-1 0-2 2-6 0-1 0-0 0-0	FT-FTA 5-6 0-1 4-6 1-2 4-6 0-0 3-3 0-0 0-0	Reb Off 4 3 2 0 1 0 0 3	5-10 Def 8 5 9 1 4 0 2 0 2	fs Fot 12 8 11 1 5 0 2 0 5	PF 1 4 1 1 3 1 2 1 1	22 9 13 1 18 2 5 0	2 2 2 1 1 1 3 0	0 4 2 1 3 2 2	0 0 0 0 1 0 1	Sti 1 0 0 0 0 3 0 0 0	Min 37 28 31 17 35 8 28
## 22 25 03 05 14 00 02 04 23 FC Office	r% ist indi: 6-8 75.0% ntucky 78 • 7-1  Player  Travis, Reid  Washington, PJ  Johnson, Keldon  Quickley, Immanuel  Herro, Tyler  Green, Quade  Hagans, Ashton  Montanmery, EJ  Team  Totals  % 1st Half: 14-30 46.7%  % 1st Half: 2-7 28.6%  % 1st Half: 2-7 28.6%	2nd 2nd f f f g g g	Total FG-FGA 8-16 4-9 4-7 0-2 1-3 1-3 0-0 4-6 28-58 half: 14 half: 3 half: 16	3-Ptr FG-FGA 1-1 1-1 1-1 0-2 2-6 0-1 0-0 0-0 5-12 1-28 50.6 1-3 1-1 1-1 1-1 1-1 1-1 1-1 1-1 1-1 1-1	FT-FTA 5-6 0-1 4-6 1-2 4-6 0-0 3-3 0-0 0-0 17-24	Reb Off 4 3 2 0 1 0 0 3 2	5-10 00unc 8 5 9 1 4 0 2 0 2 0 31 8-58 5-12	fs Tot 12 8 11 1 5 0 2 0 5 2 46	PF 1 4 1 1 3 3 1 2 1 1 1 1 5 3% 7%	22 9 13 1 18 2 5 0 8	2 2 2 1 1 1 3 0	0 4 2 1 3 2 2 1 2	0 0 0 0 1 0 1 1	Sti 1 0 0 0 0 3 0 0 0 5	Min 37 28 31 17 35 8 28 1
## 22 25 03 05 14 00 02 04 23 FC Offici Tecl	r% ist Haff: 6-8 75.0% ntucky 78 • 7-1 Player Travis, Reid Washington, Pl Johnson, Keldon Quickley, Immanuel Herro, Tyler Green, Quade Hagans, Ashton Richards, Nick Montgomery, EJ Team Totals % 1st Haff: 12-7 28.0% % 1st Haff: 13-1 61.6%	2nd 2nd f f f g g g	Total FG-FGA 8-16 4-9 4-7 0-2 1-3 1-3 0-0 4-6 28-58 half: 14 half: 3 half: 16	3-Ptr FG-FGA 1-1 1-1 1-1 0-2 2-6 0-1 0-0 0-0 5-12 1-28 50.6 1-3 1-1 1-1 1-1 1-1 1-1 1-1 1-1 1-1 1-1	FT-FTA 5-6 0-1 4-6 1-2 4-6 0-0 3-3 0-0 0-0 17-24	Reb Off 4 3 2 0 1 0 0 0 0 3 2 1 1 1 1 1 1 1 1 1 1 1 1 1	5-10 00unc 8 5 9 1 4 0 2 0 2 0 31 8-58 5-12	fs Tot 12 8 11 1 5 0 2 0 5 2 46	PF 1 4 1 1 3 3 1 2 1 1 1 1 5 3% 7%	22 9 13 1 18 2 5 0 8	2 2 2 1 1 1 3 0	0 4 2 1 3 2 2 1 2	0 0 0 0 1 0 1 1	Sti 1 0 0 0 0 3 0 0 0 5	Min 37 28 31 17 35 8 28 1 15
## 22 22 25 03 05 14 00 02 04 23 FC Offic Tect	** Is talk 6-8 7 5.0% mtucky 78 + 7-1  Player  Travis, Reid  Washington, Pi Johnson, Keldon Quickley, Immanuel Quickley, Immanuel Quickley, Immanuel Green, Quade Hagans, Ashton Richards, Nick Monttomery, E) Team  Totalis  Totalis  **Totalis**  **Is talker: 1-1 2-1 28.4%  **Is talker: 1-2 3-2 28.4%  **Is talker: 1-2 28.4%	2nd 2nd f f f g g g 2nd 2nd 2nd 2nd 1, R.B.	half: 1- half: 0 Total FG-FGA 8-16 4-9 4-7 0-2 6-12 1-3 0-0 4-6 28-58 half: 14 half: 3 half: 10 i. Clyburn Kentucky	3-Ptr FG-FGA 1-1 1-1 1-1 0-2 2-6 0-1 0-0 0-0 5-12 1-28 50.6 1-3 1-1 1-1 1-1 1-1 1-1 1-1 1-1 1-1 1-1	FT-FTA 5-6 0-1 4-6 1-2 4-6 0-0 3-3 0-0 0-0 17-24	Reb Off   4 3 2 0 1 0 0 0 3 2 15 ne: 2 1 ne: 1	5-10 00unc 8 5 9 1 4 0 2 0 2 0 31 8-58 5-12	fs fot 12 8 11 1 5 0 2 0 5 2 46 48 41 70	PF 1 4 1 1 3 3 1 2 1 1 1 1 5 3% 7%	22 9 13 1 18 2 5 0 8	2 2 2 2 1 1 1 3 0 0	0 4 2 1 3 2 2 1 2	0 0 0 0 1 1 1 1 1	Sti 1 0 1 0 0 0 3 0 0 0 5 E R	Min 37 28 31 17 35 8 28 1 15
70 Ke 22 25 03 05 14 00 02 04 23 FC FC	r% ist Haff: 6-8 75.0% ntucky 78 • 7-1 Player Travis, Reid Washington, Pl Johnson, Keldon Quickley, Immanuel Herro, Tyler Green, Quade Hagans, Ashton Richards, Nick Montgomery, EJ Team Totals % 1st Haff: 12-7 28.0% % 1st Haff: 13-1 61.6%	2nd 2nd f f f g g g	Total FG-FGA 8-16 4-9 4-7 0-2 6-12 1-3 1-3 0-0 4-6 28-58 half: 14 half: 3 half: 10	3-Ptr FG-FGA 1-1 1-1 1-1 1-1 0-2 2-6 0-1 0-0 0-0 5-12 1-28 50.6 1-3 76.5	FT-FTA 5-6 0-1 4-6 1-2 4-6 0-0 3-3 0-0 0-0 17-24	Reb Off 4 3 2 0 1 0 0 0 0 3 2 1 1 1 1 1 1 1 1 1 1 1 1 1	5-10 00unc 8 5 9 1 4 0 2 0 2 0 31 8-58 5-12	fs Tot 12 8 11 1 5 0 2 0 5 2 46	PF 1 4 1 1 3 3 1 2 1 1 1 1 5 3% 7%	22 9 13 1 18 2 5 0 8	2 2 2 1 1 1 3 0	0 4 2 1 3 2 2 1 2	0 0 0 0 1 0 1 1	0	R 0 0 0 0 0 0 0 0 0 0 0 0 0 0 0 0 0 0 0

### **GAME THREE**



### **GAME SIX #10/10 KENTUCKY 77, TENNESSEE STATE 62**

Te	nnessee State 62 • 2-4														
			Total	3-Ptr			bouni								
**	Player				FT-FTA					TP			Blk		
02		1	4-10	0-0	5-7	1	5	6	4	13	1	0	0	2	31
30		f	3-4	0-0	2-2	3	1	4	4	8	0	2	0	0	2:
00	Chaney, Armani	9	1-6	0-3	0-0	0	1	1	3	2	4	2	0	0	24
03	Fitzpatrick-Dorsey	9	8-14	2-5	0-2	1	3	4	3	18		4	0	0	3:
11	McKnight, Kamar	Q	3-10	1-3	3-6	3	6	9	3	10	2	1	0	1	32
01	Littlejohn, Michael		0-0	0-0	0-0	0	0	0	0	0	2	1	0	0	
04	Moore, Damarri	-	0-1	0-0	0-0	0	1	1	0	0	0	0	0	0	
05	Morris, Dave		0-4	0-2	2-2	0	1	1	2	2	0	1	1	1	17
10	Davis, Tripp	_	2-2	2-2	0-0					ь	0				17
22	Cummings, Daniel		1-1	1-1	0-0	0	0	0	4	3	0	2	0	0	
23	Henderson, Dajion	-	0-2	0-0	0-0	0	0	0	4	0	0	2	0	0	8
_	Team	-	00 51			2	0	2				4	_	-	
	Totals	- 1	22-54	6-16	12-19	10	18	28	29	62	11	19	1	5	200
			half: 12				22-54								Deadt
				11 36.4			6-16							R	6.2
F	F % 1st Half: 5-9 55.6% 2	2nd	half: 7-	10 70.0	1% Gan	ne: :	12-19	63	1.2%						6,2
K.	ntucky 77 • 5-1														
	,		Total	3-Ptr		Dal	houni	4e							
	Player	- 1			FT-FTA				PF	TP	l A	то	Blk	Sti	Min
04	Richards, Nick	f	1-1	0-0	0-0	0	1	1	2	2	0	0	0	0	10
25		1	1-6	0-1	4-8	2	5	7	2	6	0	1	1	2	2
03	Johnson, Keldon	0	7-15	0-2	13-18	3	4	7	4	27	0	2	0	0	35
05		21	2.6	1.2	2.2	1	0	1	0	- 0	2	1	0	0	26

			Total	3-Ptr			boun								
**	Player		FG-FGA	FG-FGA	FT-FTA	Off	Def	Tot	PF	TP	A	TO	Blk	Stl	Min
04	Richards, Nick	f	1-1	0-0	0-0	0	1	1	2	2	0	0	0	0	10
25	Washington, PJ	f	1-6	0-1	4-8	2	5	7	2	6	0	1	1	2	27
03	Johnson, Keldon	g	7-15	0-2	13-18	3	4	7	4	27	0	2	0	0	35
05	Quickley, Immanuel	9	3-6	1-2	2-2	1	0	1	0	9	2	1	0	0	26
14	Herro, Tyler	q	3-7	2-6	0-0	0	4	4	1	8	0	2	0	1	25
00	Green, Quade		2-6	1-3	0-0	1	1	2	0	5	4	4	0	1	17
02	Hagans, Ashton		1-4	0-1	0-0	0	0	0	0	2	1	1	0	0	12
22	Travis, Reid		4-4	0-0	5-9	4	5	9	4	13	1	2	2	0	24
23	Montgomery, EJ		1-3	0-0	3-4	3	3	6	1	5	0	1	2	0	24
	Team					0	0	0							
	Totals		23-52	4-15	27-41	14	23	37	14	77	8	14	5	4	200
	6 % 1st Half: 9-27 33.3%		half: 14				23-52		.2%						Deadb
	5 % 1st Half: 1-10 10.0%			-5 60.0			4-15		.7%					R	tebour 9
F	F % 1st Half: 16-20 80.0%	2no	i half: 11	-21 52.4	% Gan	ne: 2	27-41	65	.9%						9

Score by periods	1st	2nd	Total		In	orr	2nd	Fast
Tennessee State	27	35	62	Points TSU	Paint 32	T/O	Chance 12	Break
Kentucky	35	42	77	150	32	23	18	· '2

### **GAME NINE** SETON HALL 84, #9/8 KENTUCKY 83 (OT)

			Hall vs									4
<u> </u>	12/8/18 N	ioon at Ma	adison Squ	iare Gi	arden, Ne	w York						الح
Seton Hall 84 • 6-3												
	Total	3-Ptr		Reb	ounds							
ee Player	FG-FGA	FG-FGA	FT-FTA			PF	TP	Α	TO	Blk	StI	Mir
22 CALE, MYLES 1		3-10	6-6	0	4 4	2	17	0	3	0	0	44
23 MAMUKELASHVILI.S f		0-1	1-2	4	4 8	5	3	3	1	0	0	20
00 MCKNIGHT.OUINCY		1-2	4-4	0	1 1	4	15	5	6	1	4	40
01 NZEI,MICHAEL		0-0	1-2	1	3 4	5	5	0	1	3	0	20
13 POWELL, MYLES		6-11	4-8	0	1 1	1	28	4	4	0	1	43
02 NELSON, ANTHONY	1-3	0-0	1-2	0	1 1	2	3	0	0	0	0	12
14 RHODEN JARED	0-0	0-0	0-0	1	3 4	5	ő	1	0	0	1	13
15 THOMPSON, TAUREAN	5-8	1-2	2-2	1	5 6	1	13	2	1	1	2	25
35 GILL.ROMARO	0-0	0-0	0-0	ô	0 0	Ô	0	ñ	Ô	0	ñ	0+
Team	1 -0	0.0	0-0	3	3 6	,	۷	0		0	0	31
Totals	27.50	11.26	19-26			25	84	15	16	5	8	225
Totals	127-35	11-20	15-20	110	23 33	23	041	13	10	,	0	22.
	id half: 14			6-9	66.79		me:				6 [	Deadb
	nd half: 6-			2-3	66.79		me:					ebour 4
FI % 15t Hair: 8-14 57.1% Zr	id nair: 11	-12 91	7% UI:	0-0	0.04	b G	ime:	19	26 .	3.19	ь	-
Kentucky 83 • 7-2												
Remacky 05 - 7 2	Total	3-Ptr		Dala	ounds							
es Player			ET-ETA			PF	TP			Blk	StI	Min
		0-0	7-8	1	5 6	5	13	2	3		2	34
22 Travis, Reid r		1-3	12-13	4	8 12	1	29	4	2	1	0	34
25 Washington, PJ r		0-2	2-13	1	0 1	3	29	4	1	0	1	30
02 Hagans, Ashton		2-6		1	4 5	3	10	1	3		0	41
03 Johnson, Keldon			0-0			3				0	0	
14 Herro, Tyler		0-6	2-2	0		2	10	1	1	2	0	26
oo Green, Quade	1-3	0-0	0-0	2	1 1 3 5	1	2	0	0	0	0	10
04 Richards, Nick	1-2	0-0	1-2				3					
os Quickley, Immanuel	3-6	2-3	0-2	0	1 1	1	8	2	1	0	0	26
13 Baker, Jemarl	0-0	0-0	0-0	0	0 0	0	0	0	0	0	0	- 1
23 Montgomery, EJ	0-1	0-0	0-0	0	0 0	2	0	0	1	0	0	8
Team				4	1 5		_		_	_	_	
Totals	27-62	5-20	24-30	13	25 38	21	83	14	15	7	3	225
FG % 1st Half: 9-29 31.0% 2r	d half: 15	-28 53.6	5% OT:	3-5	60.09	6 G	me:	27-	62 4	13.59	6 0	dbead
3FG % 1st Half: 3-10 30.0% 2r		-7 14.3		1-3	33.39	6 G	me:	5-2	20 2	25.09	6 R	ebour
FT % 1st Half: 10-13 76.9% 2r	d half: 8	-9 88.9	9% OT:	6-8	75.09	6 G	me:	24-	30 8	30.09	ь	3
	1-H 1											
Officials: Mike Roberts, Joe Lindsay,	ntucky-Nor											
Officials: Mike Roberts, Joe Lindsay, Technical fouls: Seton Hall-None. Ke Attendance: 10244	ntucky-Nor	ie.										
Officials: Mike Roberts, Joe Lindsay, Technical fouls: Seton Hall-None. Ke Attendance: 10244	ntucky-Nor	ie.										
Officials: Mike Roberts, Joe Lindsay, Technical fouls: Seton Hall-None. Ke Attendance: 10244 2018 Citi Hoops Classic	ntucky-Nor					To.	0		2nd			
Officials: Mike Roberts, Joe Lindsay, Technical fouls: Seton Hall-None. Ke Attendance: 10244 2018 Citi Hoops Classic  Score by periods 1st	2nd OT	Total	7		Points	In Paint	OI TA	0 0		Fa e Bre		
Officials: Mike Roberts, Joe Lindsay, Technical fouls: Seton Hall-None. Ke Attendance: 10244 2018 Citl Hoops Classic Score by periods 1st Seton Hall 25	2nd OT 45 14	Total	3		HALL	Paint 30	T/	D C	hano 12	e Bre	ak	Bench 16
Officials: Mike Roberts, Joe Lindsay, Technical fouls: Seton Hall-None. Ke Attendance: 10244 2018 Citi Hoops Classic  Score by periods 1st	2nd OT	Total				Paint	T/	D C	hano	e Bre	ak	
Officials: Mike Roberts, Joe Lindsay, Technical fouls: Seton Hall-None. Ke Attendance: 10244 2018 Citl Hoops Classic Score by periods 1st Seton Hall 25	2nd OT 45 14 39 13	Total 84 83			HALL	Paint 30 42	T/	D C	12 10	e Bre	ak	16



2018-19 Kentucky Men's Baskethall

### GAME 10 #19/18 KENTUCKY 88, UTAH 61

			cial Baske 5/18 5	Utal	ı vs Ke	ntuc	ky								5	
Jt	ah 61 • 4-5															
			Total	3-Ptr		Reb	ound	is .								
	Player		FG-FGA	FG-FGA	FT-FTA	Off I	Def 1	Γot	PF	TP	Α	TO	Blk	Stl	Min	
3	Tillman, Donnie	ſ	1-6	1-3	0-0	3	2	5	1	3	3	1	1	1	25	
1	Gach, Both	f	8-10	4-6	2-2	1	2	3	2	22	1	3	0	1	26	
1	Battin, Riley	f	2-7	1-4	0-0	2	5	7	0	5	0	2	0	0	32	
4	Johnson, Jayce	c	5-6	0-0	1-1	1	1	2	3	11	0	0	1	0	23	
12	Barefield, Sedrick	g	1-7	0-3	2-3	1	3	4	1	4	5	3	0	0	30	
11	Jones, Charles		0-2	0-2	0-0	0	0	0	0	0	2	2	0	0	13	
)5	Van Dyke, Parker		2-4	1-3	0-0	0	1	1	0	5	0	0	0	0	14	
3			0-3	0-0	0-0	0	2	2	2	0	1	1	0	0	11	
0	Allen, Timmy		3-5	0-0	1-2	2	1	3	4	7	0	1	0	0	19	
15	Rydalch, Beau		0-0	0-0	0-0	0	0	0	0	0	0	0	0	0	0+	
31	Morley, Brandon		2-4	0-2	0-0	1	0	1	2	- 4	0	1	0	0	7	
	Team Totals		24-54	7-23	6-8	13	18	3 31	15		12	18	2	2	200	
F	F % 1st Half: 0-0 0.09	6 2nd		-11 36.4 i-8 75.0		ne:	7-23 6-8		.4% .0%						ebound 2	
(e	ntucky 88 • 8-2	6 2nd	Total	3-Ptr	% Gar	Reb Off I	6-8 ound	75 Is Fot	.0% PF	TP	Α.	TO		Sti	2 Min	s
Ke	Player Travis, Reid		i half: 6	-8 75.0	1% Gar	Reb	6-8 ound	75 is .	.0%	TP 16 9	A 1 1	TO 0 1	Blk 0 3		2	s
Ke	Player Travis, Reid Washington, PJ	f f	Total FG-FGA 7-10	3-Ptr FG-FGA 0-1	FT-FTA	Reb Off I	6-8 lound Def	75 fot 3 4 0	.0% PF 0	16	1	0	0	Sti 0	Min 32	
F (e	Player Travis, Reid	6 2nd	Total FG-FGA 7-10 4-8	3-Ptr FG-FGA 0-1 0-2	FT-FTA 2-4 1-2	Reb Off I	6-8 ound Def 2	75 Is Fot 3	.0% PF 0	16 9	1	0	0	Sti 0 2	Min 32 31	
F (e	Player Travis, Reid Washington, PJ Hagans, Ashton	f f g	Total FG-FGA 7-10 4-8 1-7	3-Ptr FG-FGA 0-1 0-2 0-0	FT-FTA 2-4 1-2 0-0	Reb Off I	6-8 nounce Def 2 1	75 fot 3 4 0 2	PF 0 0 1	16 9 2	1 7	0 1 2	3	Stl 0 2 1	Min 32 31 23	
F (e 12 15 12 13 14	Player Travis, Reid Washington, PJ Hagans, Ashton Johnson, Keldon	f f g g	Total FG-FGA 7-10 4-8 1-7 8-9	3-Ptr FG-FGA 0-1 0-2 0-0 6-7	FT-FTA 2-4 1-2 0-0 2-2	Reb Off 1 1 3 0	6-8 nounc Def 2 1 0	75 fot 3 4 0 2	PF 0 0 1 2	16 9 2 24	1 7 0	0 1 2 2	0 3 0 0	Stl 0 2 1 1	Min 32 31 23 33	
F (e 12 15 12 13 14 14	Player Travis, Reid Washington, PJ Hagans, Ashton Johnson, Keldon Herro, Tyler	f f g g	Total FG-FGA 7-10 4-8 1-7 8-9 7-12	3-Ptr FG-FGA 0-1 0-2 0-0 6-7 2-6	FT-FTA 2-4 1-2 0-0 2-2 1-2	0 0 0 0	6-8 nounce Def 2 1 0 2	75 fot 3 4 0 2	PF 0 0 1 2 0	16 9 2 24 17	1 7 0 1	0 1 2 2 0	0 3 0 0	Sti 0 2 1 1 2	Min 32 31 23 33 33	
F (e 12 15 12 13 14 14 15	Player Travis, Reid Washington, PJ Hagans, Ashton Johnson, Keldon Herro, Tyler Richards, Nick	f f g g	Total FG-FGA 7-10 4-8 1-7 8-9 7-12 0-0	3-Ptr FG-FGA 0-1 0-2 0-0 6-7 2-6 0-0	FT-FTA 2-4 1-2 0-0 2-2 1-2 0-0	Reb Off I 3 0 0 0	6-8 nounce Def 1 0 2 2 2	75 fot 3 4 0 2 2	PF 0 0 1 2 0 3	16 9 2 24 17 0	1 7 0 1 0	0 1 2 2 0 0	0 3 0 0 0	Stl 0 2 1 1 2 0	Min 32 31 23 33 31 12 23 1	
F (e 12 15 12 13 14 14 15 10	Player Travis, Reid Washington, PJ Hagans, Ashton Johnson, Keldon Herro, Tyler Richards, Nick Quickley, Immanuel	f f g g	Total FG-FGA 7-10 4-8 1-7 8-9 7-12 0-0 4-7	3-Ptr FG-FGA 0-1 0-2 0-0 6-7 2-6 0-0 2-3	FT-FTA  2-4  1-2  0-0  2-2  1-2  0-0  2-2	Reb Off I 3 0 0 0 0	6-8 nounce Def 2 1 0 2 2 2 2 2	75 is 10 2 2 2 2 1 0	PF 0 0 1 2 0 3 3 3	16 9 2 24 17 0 12 0 6	1 7 0 1 0 2	0 1 2 2 0 0	0 3 0 0 0 1	Stl 0 2 1 1 2 0 0 0	Min 32 31 23 33 31 12 23	
F 12 12 13 14 14 15 10 3	ntucky 88 ● 8-2  Player  Travis, Reid  Washington, PJ  Hagans, Ashton  Johnson, Keldon  Herro, Tyler  Richards, Nick  Quickley, Immanuel  David, Jonny  Baker, Jemarl	f f g g	Total FG-FGA 7-10 4-8 1-7 8-9 7-12 0-0 4-7 0-0	3-Ptr FG-FGA 0-1 0-2 0-0 6-7 2-6 0-0 2-3 0-0	FT-FTA 2-4 1-2 0-0 2-2 1-2 0-0 2-2 0-0	Reb Off I 3 0 0 0 0 0 0	6-8 pound Def 2 1 0 2 2 2 2 1 0 0 3	75 Is 10 2 2 2 1 0	PF 0 0 1 2 0 3 3 0	16 9 2 24 17 0 12 0	1 7 0 1 0 2	0 1 2 2 0 0 1	0 3 0 0 0 1	Sti 0 2 1 1 2 0 0	Min 32 31 23 33 31 12 23 1	
F 12 12 13 14 14 15 10 3	ntucky 88 • 8-2  Player Travis, Reid Washington, PJ Hagans, Ashton Johnson, Keldon Herro, Tyler Richards, Nick Quickley, Immanuel David, Jonny Baker, Jemarl Montgomery, EJ Team	f f g g	Total FG-FGA 7-10 4-8 1-7 8-9 7-12 0-0 4-7 0-0 2-2 1-3	3-Ptr FG-FGA 0-1 0-2 0-0 6-7 2-6 0-0 2-3 0-0 2-2 0-0	FT-FTA 2-4 1-2 0-0 2-2 1-2 0-0 2-2 0-0 0-0	Reb Off I 3 0 0 0 0 0 0 0 2	6-8 Def 2 1 0 2 2 2 2 1 0 0 3 3	75 is 10 2 2 2 2 1 0 0 5 4	PF 0 0 1 2 0 3 3 0 1 0	16 9 2 24 17 0 12 0 6 2	1 7 0 1 0 2 0 0	0 1 2 2 0 0 1 0	0 3 0 0 0 1 0 0	Sti 0 2 1 1 2 0 0 0 0 0	Min 32 31 23 33 31 12 23 1 2 12	
F Ke	ntucky 88 • 8-2  Player Travis, Reid Washington, PJ Hagans, Ashton Johnson, Keldon Herro, Tyler Richards, Nick Quickley, Immanuel David, Jonny Baker, Jemarl Montgomery, EJ	f f g g	Total FG-FGA 7-10 4-8 1-7 8-9 7-12 0-0 4-7 0-0 2-2	3-Ptr FG-FGA 0-1 0-2 0-0 6-7 2-6 0-0 2-3 0-0 2-2	FT-FTA 2-4 1-2 0-0 2-2 1-2 0-0 2-2 0-0 0-0	Reb Off I 3 0 0 0 0 0 0 0 2	6-8 Def 2 1 0 2 2 2 2 1 0 0 3 3	75 fis 75 75 70 70 70 70 70 70 70 70 70 70 70 70 70	PF 0 0 1 2 0 3 3 0 1	16 9 2 24 17 0 12 0 6 2	1 7 0 1 0 2 0	0 1 2 2 0 0 1 0	0 3 0 0 0 1 0 0	Sti 0 2 1 1 2 0 0 0 0 0	Min 32 31 23 33 31 12 23 1 2 12	
Ke 22 25 22 31 4 34 35 10 13 23 FO	ntucky 88 • 8-2  Player Travis, Reid Washington, PJ Hagans, Ashton Johnson, Keldon Herro, Tyler Richards, Nick	f f g g g g G G G G G G G G G G G G G G	Total FG-FGA 7-10 4-8 1-7 8-9 7-12 0-0 4-7 0-0 2-2 1-3 34-58 1 half: 17 1 half: 6 i half: 6 i half: 6 i half: 7 thuck Jone	3-Ptr FG-FGA 0-1 0-2 0-0 6-7 2-6 0-0 2-3 0-0 2-2 0-0 12-21	FT-FTA 2-4 1-2 0-0 2-2 1-2 0-0 2-2 0-0 0-0 8-12 8-12 % Gar	Reb Off I 3 0 0 0 0 0 0 0 2	00000000000000000000000000000000000000	75 is 10 2 2 2 1 0 0 5 4 2 2 2 2 3 5 5 5 5 7 5 7 7 7 8 7 8 7 8 7 8 7 8 7 8	PF 0 0 1 2 0 3 3 0 1 0 10 .6%	16 9 2 24 17 0 12 0 6 2	1 7 0 1 0 2 0 0	0 1 2 2 0 0 1 0 0	0 3 0 0 0 1 0 0	Sti 0 2 1 1 2 0 0 0 0 0 0 0 6	Min 32 31 23 33 31 12 23 1 2 12	
F (e 12 13 14 15 10 15 15 15 15 15 15 15 15 15 15 15 15 15	ntucky 88 • 8-2  Player Traves, Red Washington, P. Hagans, Ashton Johnson, Keldon Herro, Tyler Richards, Nick Quickley, Immanuel David, Johny David, Johny Team Montgomery, E) Team Totals % 12 Mart 17-72 53.19 % 15 Mart 17-72 50.09 % 15 Mart 1-72 50.09 min 15 Mart 1-72 50.09	f f f g g g g g g g g g g g g g g g g g	Total FG-FGA 7-10 4-8 1-7 8-9 7-12 0-0 4-7 0-0 2-2 1-3 34-58 4 half: 17 half: 6 1 half: 7 thuck Jone-None.	3-Ptr FG-FGA 0-1 0-2 0-0 6-7 2-6 0-0 2-3 0-0 2-2 0-0 12-21 12-21 12-21 12-26 65.4 19 66.7	FT-FTA 2-4 1-2 0-0 2-2 1-2 0-0 2-2 0-0 0-0 8-12 8-12 % Gar	Reb Off I 3 0 0 0 0 0 0 0 2 1 7	00000000000000000000000000000000000000	75 is 10 2 2 2 1 0 0 5 4 2 2 2 2 3 5 5 5 5 7 5 7 7 7 8 7 8 7 8 7 8 7 8 7 8	PF 0 0 0 1 2 0 3 3 0 1 0 10 6% 1.1% .7%	16 9 2 24 17 0 12 0 6 2	1 1 7 0 1 0 2 0 0 1	0 1 2 2 0 0 1 0 0 0	0 3 0 0 0 0 1 0 0 0 1	Stil 0 2 1 1 2 0 0 0 0 0 0 0 6 R	Min 32 31 23 33 31 12 23 1 2 12 200	
F 12 15 12 13 14 15 10 15 16 16 16 16 16 16 16 16 16 16 16 16 16	ntucky 88 • 8-2  Player Travis, Reid Washington, PJ Hagans, Ashton Johnson, Keldon Herro, Tyler Herro, Tyler Bayer, Benarl Montgomery, EJ Team Totalis Totalis 19-12-25-17-18 18-18-17-22-25-17-18 18-18-18-17-22-25-17-18 18-18-18-17-22-25-17-18 18-18-18-17-22-25-17-18 18-18-18-17-22-25-17-18 18-18-18-17-22-25-17-18 18-18-18-17-22-25-17-18 18-18-18-17-22-25-17-18 18-18-18-17-22-25-17-18 18-18-18-17-22-25-17-18 18-18-18-18-18-18-18-18-18-18-18-18-18-1	f f f g g g g g g g g g g g g g g g g g	Total FG-FGA 7-10 4-8 1-7 8-9 7-12 0-0 4-7 0-0 2-2 1-3 34-58 I half: 17 thuck Jone-None.	3-Ptr FG-FGA 0-1 0-2 0-0 6-7 2-6 0-0 2-3 0-0 2-2 0-0 12-21 1-26 65.4 9 66.5 10 70.0	FT-FTA 2-4 1-2 0-0 2-2 1-2 0-0 2-2 0-0 0-0 8-12 8-12 % Gar	Rebb Off I 1 3 0 0 0 0 0 0 0 0 0 2 1 7 7 nne: 3 nne: 5	00 00 00 00 00 00 00 00 00 00 00 00 00	75 ds 4 0 2 2 2 1 0 0 5 4 23 57 66	PF 0 0 1 2 0 3 3 3 0 1 0 10 .6% .7%	16 9 2 24 17 0 12 0 6 2	1 1 7 0 1 0 0 2 0 0 1	0 1 2 2 0 0 1 0 0 0	0 3 0 0 0 0 1 0 0 0 1 5	Sti 0 2 1 1 1 2 0 0 0 0 0 0 6 Re	Min 32 31 23 33 31 12 23 1 2 20 200 Deadbal 3,1	
F Ke 22 2 2 5 1 2 2 5 1 4 1 5 5 1 6 1 6 1 6 1 6 1 6 1 6 1 6 1 6 1	ntucky 88 • 8-2  Player Travis, Reid Washington, PJ Hagans, Ashton Johnson, Keldon Herro, Tyler Herro, Tyler Bayer, Benarl Montgomery, EJ Team Totalis Totalis 19-12-25-17-18 18-18-17-22-25-17-18 18-18-18-17-22-25-17-18 18-18-18-17-22-25-17-18 18-18-18-17-22-25-17-18 18-18-18-17-22-25-17-18 18-18-18-17-22-25-17-18 18-18-18-17-22-25-17-18 18-18-18-17-22-25-17-18 18-18-18-17-22-25-17-18 18-18-18-17-22-25-17-18 18-18-18-18-18-18-18-18-18-18-18-18-18-1	f f f g g g g g g g g g g g g g g g g g	Total FG-FGA 7-10 4-8 1-7 8-9 7-12 0-0 4-7 0-0 2-2 1-3 34-58 half: 17 half: 6 1 half: 7 half: 6 1 half: 7 half: 8 1 half: 17 1 half: 7 1 half: 8 1 half: 17 1 half: 1	3-Ptr FG-FGA 0-1 0-2 0-0 6-7 2-6 0-0 2-3 0-0 2-2 0-0 12-21 12-21 12-21 12-26 65.4 19 66.7	FT-FTA 2-4 1-2 0-0 2-2 1-2 0-0 2-2 0-0 0-0 8-12 8-12 % Gar	Rebb Off I 1 3 0 0 0 0 0 0 0 0 0 0 0 0 0 0 0 0 0 0	00000000000000000000000000000000000000	75 is Fot 3 4 0 2 2 2 1 0 0 5 4 2 2 2 2 3 5 6 6 6 6 6 6 6 6 6 6 6 6 6 6 6 6 6 6	PF 0 0 0 1 2 0 3 3 0 1 0 10 6% 1.1% .7%	16 9 2 24 17 0 12 0 6 2	1 1 7 0 1 0 2 0 0 1 1 3	0 1 2 2 0 0 1 0 0 0	0 3 0 0 0 0 1 0 0 0 1 5	Stil 0 2 1 1 2 0 0 0 0 0 0 6 R	Min 32 31 23 33 31 12 23 1 2 12 200	

### GAME 13 **ALABAMA 77, #13/14 KENTUCKY 75**

			Total	3-Ptr		Rel	bour	nds							
	Player		FG-FGA	FG-FGA	FT-FTA	Off	Def	Tot	PF	TP	A	TO	Blk	Stl	Min
22	Travis, Reid	f	6-13	0-2	0-1	1	5	6	3	12	1	5	0	0	29
25	Washington, PJ	f	4-10	0-3	7-8	1	6	7	4	15	1	1	0	1	31
02	Hagans, Ashton	g	5-10	0-0	2-2	1	2	3	2	12	6	2	0	3	33
03	Johnson, Keldon	g	5-10	1-3	2-2	1	6	7	3	13	4	1	0	3	30
14	Herro, Tyler	9	4-12	2-6	2-2	0	3	3	2	12	0	1	0	0	35
04	Richards, Nick		0-1	0-0	1-2	2	1	3	0	1	2	0	1	0	13
05	Quickley, Immanuel		3-5	2-4	0-0	0	2	2	1	8	0	1	0	0	15
13	Baker, Jemarl		0-0	0-0	0-0	0	0	0	0	0	0	0	0	0	6
23	Montgomery, EJ		1-4	0-0	0-0	0	0	0	0	2	0	0	0	0	8
	Team					0	1	1							
	Totals		28-65	5-18	14-17	6	26	32	15	75	14	11	1	7	200
3FC	% 1st Half: 2-6 33.3%	2nc	half: 3-	-35 37.1 12 25.0	1% Gan	ne:	5-18	27	1.1%						Deadball ebounds

Ala	bama 77 • 10-3, 1-0														
			Total	3-Ptr			bour								
	Player		FG-FGA	FG-FGA	FT-FTA	Off	Def	Tot	PF	TP	Α	TO	Blk	Stl	Min
00	Hall, Donta	f	5-7	0-0	1-3	2	8	10	1	11	0	1	0	0	30
34	Mack, Tevin	f	8-12	6-8	0-0	1	4	5	1	22	1	2	0	0	29
02	Lewis Jr., Kira	g	4-14	2-6	2-2	0	2	2	2	12	3	4	0	0	34
10	Jones, Herbert	9	4-4	0-0	2-2	1	7	8	4	10	6	0	0	0	23
12	Ingram, Dazon	g	2-7	1-2	6-6	1	3	4	2	11	4	5	0	0	30
01	Norris, Riley		0-2	0-2	0-0	1	1	2	0	0	0	0	0	1	14
03	Reese, Alex		2-6	1-2	0-0	1	3	4	1	5	0	1	1	0	13
05	Johnson Jr, Avery		0-1	0-0	0-0	0	1	1	1	0	0	0	0	1	4
23	Petty, John		2-5	0-3	2-4	0	1	1	2	6	0	2	2	0	16
30	Smith, Galin		0-1	0-0	0-0	0	2	2	2	0	0	1	1	0	7
	Team					0	1	1				1			
_	Totals		27-59	10-23	13-17	7	33	40	16	77	14	17	4	2	200

FG % 1st Half: 15-31 48.4% 2nd half: 12-28 42.9% Game: 27-59 45.8% 3FG % 1st Half: 7-11 63.6% 2nd half: 3-12 25.0% Game: 10-23 43.5% FF % 1st Half: 1-3 33.3% 2nd half: 12-14 85.7% Game: 13-17 76.5% Officials: Doug Shows, Chuck Jones, Brian Shey Technical fouls: Kentucky-None. Alabama-None.

e by periods	1st	2nd	Total		In	Off	21
ucky	40	35	75	Points	Paint	T/O	Chan
hama	38	39	77	UK IIA	36 32	20	10

### GAME 16 #12/14 KENTUCKY 69, GEORGIA 49

6 : 10 (0 23 4 0 2 4 (0 2 2 2 2 2 2 2 2 2 2 2 2 2 2 2 2 2 2	1 4 1 1 2 1 0 1	6 10 23 0	A 1 0 4 2	1	Blk 0	Stl 0	
6 10 23 0 12 4 0 2	1 4 1 1 2 1 0 1	6 10 23 0	1 0 4	1	0		
10 0 23 4 0 2 12 4 4 0 2 2	4 1 1 2 1 0 1	10 23 0	0	1		0	
23 4 0 2 12 4 4 0 2 2	1 2 1 0 1	23	4				22
0 1 12 4 4 0 2 2	1 0 1	0				0	30
12 4	0 1				0	4	35
4 (	1	12				1	27
2 2	1		4			1	31
			0			0	
			2			1	13
			1			1	13
6 (	3	- 6	0		1	0	14
					_	_	200
TP /	PF 1		ΙA	TO	Blk	Stl	Min
11	3 1	11	1	2	0	1	27
11 12	3 1	11	1	2	0	1 2	27 39
11 12 7	3 1 2 1 4	11 12 7	1 1 2	2 2 3	0 2 1	1 2 1	27 39 21
11 12 7	3 1 2 1 4	11 12 7 2	1 2 2	2 3 1	0 2 1 0	1 2 1 0	27 39 21 22
11 12 7 2	3 1 2 1 4 1	11 12 7 2 5	1 1 2 2 2	2 2 3 1	0 2 1 0	1 2 1 0 1	27 39 21 22 23
11 12 7 2 5 6	3 1 2 1 4 1 0	11 12 7 2 5 6	1 1 2 2 2 2	2 2 3 1 3	0 2 1 0 0	1 2 1 0 1	27 39 21 22 23 25
11 12 7 2 5 6	3 1 2 1 4 1 0 0	11 12 7 2 5 6 3	1 1 2 2 2 2 1	2 3 1 3 1 0	0 2 1 0 0 1	1 2 1 0 1 0	27 39 21 22 23 25 15
11 12 7 2 5 6 3	3 1 2 1 4 1 0 0 2 2	11 12 7 2 5 6 3	1 1 2 2 2 1 1	2 2 3 1 3 1 0	0 2 1 0 0 1 0	1 2 1 0 1 0 0	27 39 21 22 23 25 15 15
11 12 7 2 5 6 3 1	3 1 2 1 4 1 0 0 2 2 0	11 12 7 2 5 6 3 1	1 1 2 2 2 1 1 1	2 3 1 3 1 0 2	0 2 1 0 0 1 0 0	1 2 1 0 1 0 0 0	27 39 21 22 23 25 15 15
11 12 7 2 5 6 3 1	3 1 2 1 4 1 0 0 2 2	11 12 7 2 5 6 3 1	1 1 2 2 2 1 1	2 3 1 3 1 0 2	0 2 1 0 0 1 0	1 2 1 0 1 0 0	27 39 21 22 23 25 15 15
	14 6 1.8% i.4% i.8%	69	9	9 14	9 14 10	1	1

Last FG = UK 2nd-01:05, UGA 2nd-05:09. Largest lead = UK by 20 2nd-02:39, UGA by 5 1st-14:14. UK led for 30:52. UGA led for 06:14. Game was tied for 02:54.

### GAME 11 #19/18 KENTUCKY 80, #9/10 NORTH CAROLINA 72

Ke	ntucky 80 • 9-2														
	Player		Total FG-FGA	3-Ptr FG-FGA	ler era		ouni		PF	TP		то	eu.	cul	Min
22	Travis, Reid		6-15	1-4	7-11	3	4	7	2	20	3	1	1	0	38
22	Washington, PJ	f	5-9	1-4	0-0	3	7	10	2	11	8	2	2	0	30
02	Hagans, Ashton	9	2-6	0-0	3-4	1	3	4	3	7	3	ŝ	1	8	31
03	Johnson, Keldon	a	7-11	4-7	3-4	o	3	3	5	21	3	1	0	3	23
14	Herro, Tyler	9	6-17	3-8	0-1	1	3	4	2	15	5	3	0	1	36
04	Richards, Nick		1-2	0-0	0-0	1	5	6	1	2	0	0	2	0	10
05	Quickley, Immanuel		0-1	0-1	2-2	0	3	3	2	2	1	3	1	0	15
13	Baker, Jemari		0-3	0-3	0-0	0	1	1	0	0	1	1	1	0	15
23	Montgomery, EJ		1-1	0-0	0-0	1	0	1	1	2	0	1	0	0	2
	Team					2	3	5				1	_		
	Totals		28-65	9-26	15-22	12	32	44	18	80	24	18	8	12	200
#9	/10 North Carolina 7	2 •	Total	3-Ptr			oune								
	Player		FG-FGA	FG-FGA	FT-FTA	Off	Def '	Tot	PF	TP	Α	TO	Blk	Stl	Min
15	Garrison Brooks	f	3-3	0-0	1-1	2	6	8	4	7	2	3	0	1	19
32	Luke Maye	f	6-13	3-5	1-2	1	5	6	4	16	1	2	1	2	33
02	Coby White	q	3-10	1-4	1-2	0	2	2	2	8	1 2	4	0	1	30
02	Coby White Cameron Johnson	g	3-10 6-10	1-4 2-4	1-2 3-4	0	2	2	2	8 17	2 2	4 5	0	1	30 30
02 13 24	Coby White Cameron Johnson Kenny Williams	q	3-10 6-10 4-10	1-4 2-4 1-2	1-2 3-4 2-4	0 0 1	2 4 5	4	1 3	17 11	1 2 2 5	4 5 1	0	1 1 1	30 30 27
02 13 24 00	Coby White Cameron Johnson Kenny Williams Seventh Woods	g	3-10 6-10 4-10 2-4	1-4 2-4 1-2 0-0	1-2 3-4 2-4 3-3	0 0 1	2 4 5	4 6 1	2 1 3 3	17 11 7	1 2 2 5 3	4 5 1 2	0 0	1 1 1	30 30 27 15
02 13 24 00 01	Coby White Cameron Johnson Kenny Williams	g	3-10 6-10 4-10	1-4 2-4 1-2	1-2 3-4 2-4	0 0 1	2 4 5	4	1 3	17 11	1 2 2 5	4 5 1	0	1 1 1	30 30 27
02 13 24 00 01 03	Coby White Cameron Johnson Kenny Williams Seventh Woods Leaky Black	g	3-10 6-10 4-10 2-4 0-2	1-4 2-4 1-2 0-0 0-1	1-2 3-4 2-4 3-3 0-0	0 0 1 0 0	2 4 5 1 2	4 6 1 2	2 1 3 3 0	8 17 11 7 0	1 2 2 5 3	4 5 1 2 0	0 0 0	1 1 1 0	30 30 27 15
02 13 24 00 01 03 04	Coby White Cameron Johnson Kenny Williams Seventh Woods Leaky Black Andrew Platek Brandon Robinson Nassir Little	g	3-10 6-10 4-10 2-4 0-2 0-1 0-1 2-8	1-4 2-4 1-2 0-0 0-1 0-0 0-0 0-2	1-2 3-4 2-4 3-3 0-0 0-0 0-0	0 0 1 0 0 0	2 4 5 1 2 0 0	2 4 6 1 2 0 0	2 1 3 3 0 0 0	8 17 11 7 0 0 0 4	1 2 2 5 3 1 0 0 2	4 5 1 2 0 0 0	0 0 0 0 0 0 1	1 1 1 0 0 1	30 30 27 15 10 2 7
02 13 24 00 01 03 04 05	Coby White Cameron Johnson Kenny Williams Seventh Woods Leaky Black Andrew Platek Brandon Robinson Nassir Little Shea Rush	g	3-10 6-10 4-10 2-4 0-2 0-1 0-1 2-8 0-0	1-4 2-4 1-2 0-0 0-1 0-0 0-0 0-2 0-0	1-2 3-4 2-4 3-3 0-0 0-0 0-0 0-0	0 0 1 0 0 0 0 0 0 0	2 4 5 1 2 0 0 1	2 4 6 1 2 0 0 1	2 1 3 3 0 0 0 1	8 17 11 7 0 0 0 4 0	1 2 2 5 3 1 0 0 2	4 5 1 2 0 0 0 1	0 0 0 0 0 0 1 0	1 1 1 0 0 1 0	30 30 27 15 10 2 7 14 0+
02 13 24 00 01 03 04 05 11 21	Coby White Cameron Johnson Kenny Williams Seventh Woods Leaky Black Andrew Platek Brandon Robinson Nassir Little Shea Rush Sterling Manley	g	3-10 6-10 4-10 2-4 0-2 0-1 0-1 2-8 0-0 1-1	1-4 2-4 1-2 0-0 0-1 0-0 0-0 0-2 0-0	1-2 3-4 2-4 3-3 0-0 0-0 0-0 0-0 0-0	0 0 1 0 0 0 0 0	2 4 5 1 2 0 0 1 0 2	2 4 6 1 2 0 0 1 0 3	2 1 3 3 0 0 0 1	8 17 11 7 0 0 0 4 0 2	1 2 2 5 3 1 0 0 2 0	4 5 1 2 0 0 0 1 0 0	0 0 0 0 0 0 1 0 1	1 1 1 0 0 1 0 0	30 30 27 15 10 2 7 14 0+
02 13 24 00 01 03 04 05 11 21	Coby White Cameron Johnson Kenny Williams Seventh Woods Leaky Black Andrew Platek Brandon Robinson Nassir Little Shea Rush Sterling Manley Walker Miller	g	3-10 6-10 4-10 2-4 0-2 0-1 0-1 2-8 0-0 1-1 0-0	1-4 2-4 1-2 0-0 0-1 0-0 0-0 0-2 0-0 0-0	1-2 3-4 2-4 3-3 0-0 0-0 0-0 0-0 0-0 0-0	0 0 0 0 0 0 0 0 0 0 0 0 0 0 0 0 0 0 0 0	2 4 5 1 2 0 0 1 0 2 0	2 4 6 1 2 0 0 1 0 3 0	2 1 3 3 0 0 0 1 0	8 17 11 7 0 0 0 4 0 2	1 2 2 5 3 1 0 0 2 0 0	4 5 1 2 0 0 0 1 0 0	0 0 0 0 0 0 1 0 1 0	1 1 1 0 0 1 0 0 0	30 30 27 15 10 2 7 14 0+ 10 0+
02 13 24 00 01 03 04 05 11 21 22 25	Coby White Cameron Johnson Kenny Williams Seventh Woods Leaky Black Andrew Platek Brandon Robinson Nassir Little Shea Rush Sterling Manley Walker Miller Caleb Ellis	g	3-10 6-10 4-10 2-4 0-2 0-1 0-1 2-8 0-0 1-1 0-0 0-0	1-4 2-4 1-2 0-0 0-1 0-0 0-0 0-2 0-0 0-0 0-0	1-2 3-4 2-4 3-3 0-0 0-0 0-0 0-0 0-0 0-0 0-0	0 0 0 0 0 0 0 0 0 0 0 0 0 0 0 0 0 0 0 0	2 4 5 1 2 0 0 1 0 2 0 0	2 4 6 1 2 0 0 1 0 3 0 0	2 1 3 3 0 0 0 1 0 1	8 17 11 7 0 0 0 4 0 2 0	1 2 2 5 3 1 0 0 2 0 0 0	4 5 1 2 0 0 0 1 0 0 0	0 0 0 0 0 0 1 0 0 0	1 1 1 0 0 1 0 0 0 0	30 30 27 15 10 2 7 14 0+ 10 0+ 0+
02 13 24 00 01 03 04 05 11 21 22 25 30	Coby White Cameron Johnson Kenny Williams Seventh Woods Leaky Black Andrew Platek Brandon Robinson Nassir Little Shea Rush Sterling Manley Walker Miller Caleb Ellis KJ Smith	g	3-10 6-10 4-10 2-4 0-2 0-1 0-1 2-8 0-0 1-1 0-0	1-4 2-4 1-2 0-0 0-1 0-0 0-0 0-2 0-0 0-0	1-2 3-4 2-4 3-3 0-0 0-0 0-0 0-0 0-0 0-0	0 0 0 0 0 0 0 0 0 0 0 0 0 0 0 0 0 0 0 0	2 4 5 1 2 0 0 1 0 2 0	2 4 6 1 2 0 0 1 0 0 0 0 0	2 1 3 3 0 0 0 1 0	8 17 11 7 0 0 0 4 0 2	1 2 2 5 3 1 0 0 2 0 0 0 0	4 5 1 2 0 0 0 1 0 0 0 0 0	0 0 0 0 0 0 1 0 1 0	1 1 1 0 0 1 0 0 0 0 0 0	30 30 27 15 10 2 7 14 0+ 10 0+ 0+ 0+
02 13 24 00 01 03 04 05 11 21 22 25 30	Coby White Cameron Johnson Kenny Williams Seventh Woods Leaky Black Andrew Platek Brandon Robinson Nassir Little Shea Rush Sterling Manley Walker Miller Caleb Ellis KJ Smith Brandon Huffman	g	3-10 6-10 4-10 2-4 0-2 0-1 0-1 2-8 0-0 1-1 0-0 0-0	1-4 2-4 1-2 0-0 0-1 0-0 0-0 0-2 0-0 0-0 0-0 0-0	1-2 3-4 2-4 3-3 0-0 0-0 0-0 0-0 0-0 0-0 0-0 0-0	0 0 0 0 0 0 0 0 0 0 0 0 0 0 0 0 0 0 0 0	2 4 5 1 2 0 0 1 0 2 0 0 0	2 4 6 1 2 0 0 1 0 3 0 0	2 1 3 3 0 0 0 1 0 1 0 0	8 17 11 7 0 0 4 0 2 0 0	1 2 2 5 3 1 0 0 2 0 0 0	4 5 1 2 0 0 0 1 0 0 0	0 0 0 0 0 0 1 0 0 0 0	1 1 1 0 0 1 0 0 0 0	30 30 27 15 10 2 7 14 0+ 10 0+ 0+
02 13 24 00 01 03 04 05 11 21 22 25 30	Coby White Cameron Johnson Kenny Williams Seventh Woods Leaky Black Andrew Platek Brandon Robinson Nassir Little Shea Rush Sterling Manley Walker Miller Caleb Ellis KJ Smith	g	3-10 6-10 4-10 2-4 0-2 0-1 0-1 2-8 0-0 1-1 0-0 0-0	1-4 2-4 1-2 0-0 0-1 0-0 0-0 0-2 0-0 0-0 0-0 0-0	1-2 3-4 2-4 3-3 0-0 0-0 0-0 0-0 0-0 0-0 0-0 0-0	0 0 0 0 0 0 0 0 0 0 0 0 0 0 0 0 0 0 0 0	2 4 5 1 2 0 0 1 0 2 0 0 0	2 4 6 1 2 0 0 1 0 0 0 0 0	2 1 3 3 0 0 0 1 0 1 0 0	8 17 11 7 0 0 4 0 2 0 0	1 2 2 5 3 1 0 0 2 0 0 0 0 0	4 5 1 2 0 0 0 1 0 0 0 0 0	0 0 0 0 0 0 1 0 0 0 0	1 1 1 0 0 1 0 0 0 0 0 0	30 30 27 15 10 2 7 14 0+ 10 0+ 0+ 0+ 3
02 13 24 00 01 03 04 05 11 21 22 25 30 42 FF	Coby White Cameron Johnson Kenny Williams Seventh Woods Leaky Black Leaky Black Leaky Black Sterling Manley Walker Miller Walker Miller Walker Miller KJ Smith Brandon Robinson Totals % 1st Haft: 14-34 412% % 1st Haft: 14-34 412% % 1st Haft: 12-50.0%	g g g g	3-10 6-10 4-10 2-4 0-2 0-1 2-8 0-0 1-1 0-0 0-0 0-0 0-0 27-63 3 half: 13 6 half: 15 6 half: 16	1-4 2-4 1-2 0-0 0-1 0-0 0-2 0-0 0-0 0-0 0-0 0-0 0-0 7-18	1-2 3-4 2-4 3-3 0-0 0-0 0-0 0-0 0-0 0-0 0-0 0-0 0-0	0 0 0 0 0 0 0 0 0 0 0 0 0 0 0 0 0 0 0 0	2 4 5 1 2 0 0 1 0 2 0 0 0 0 0 0 2 8 7-63 7-18	2 4 6 1 2 0 0 0 1 0 0 0 0 0 0 0 0 0 0 0 0 0 0	2 1 3 3 0 0 0 1 0 1 0 0 0 1 0 0 0	8 17 11 7 0 0 4 0 2 0 0 0	1 2 2 5 3 1 0 0 2 0 0 0 0 0	4 5 1 2 0 0 0 1 0 0 0 0 0 0	0 0 0 0 0 0 0 1 0 0 0 0 0 0 0	1 1 1 1 0 0 0 0 0 0 0 0 0 0 0 0 0 0 0 0	30 30 27 15 10 2 7 14 0+ 10 0+ 0+ 0+ 3
02 13 24 00 01 03 04 05 11 21 22 25 30 42 Fr Tecc Attic 201	Coby White Common Johnson Common Johnson Seventh Woods Leaky Black. Andrew Pietkenson Nasir Little Shea Rush Black Sterling Manley Sterling Manley Sterling Manley Sterling Manley Caleb Ellis Caleb Ellis Brancon Huffman Totals 19% 1st Haif: 14-34 412-9%	2nn 2nn 2nn 2nn 2nn stattr #9/:	3-10 6-10 4-10 2-4 0-2 0-1 0-1 2-8 0-0 1-1 0-0 0-0 0-0 27-63 3 half: 13 5 half: 15 kentucky	1-4 2-4 1-2 0-0 0-1 0-0 0-0 0-0 0-0 0-0 0-0 0-0 0-0	1-2 3-4 2-4 3-3 0-0 0-0 0-0 0-0 0-0 0-0 0-0 0-0 0-0	0 0 0 0 0 0 0 0 0 0 0 0 0 0 0 0 0 0 0	2 4 5 1 2 0 0 0 1 0 2 0 0 0 0 0 0 0 0 0 2 8 17-63 17-63 17-6	2 4 6 1 2 0 0 0 1 0 0 0 0 0 0 0 0 0 0 0 0 0 0	2 1 3 3 0 0 0 0 1 1 0 0 0 0 0 1 1 9 9 9 9 8 8 8 8 8 8 8 8 8 8	8 17 11 7 0 0 0 4 0 2 0 0 0 0 0	1 2 2 5 3 1 0 0 0 0 0 0 0 0 0 0	4 5 1 2 0 0 0 0 0 0 0 0 0 0 0 0 0 0	0 0 0 0 0 0 0 0 0 0 0 0 0 0 0 0 0 0 0 0	1 1 1 1 0 0 0 0 0 0 0 0 0 0 0 0 0 0 0 0	30 30 27 15 10 2 7 14 0+ 10 0+ 0+ 0+ 3
02 13 24 00 01 03 04 05 11 21 22 25 30 42 FG 3FG F FO Offi Tec Attic 201	Coby Write Cameron Johnson Kenny Williams Kenny Williams Kenny Williams Lealy Black Andrew Patek Brandon Robinson Steel Sterling Manley Walker Miller Cache Blas Sterling Manley Walker Miller Cache Blas Brandon Huffman Totals Brandon Huffman Totals 19-34 Hz 12-35 July 18-35 Hz 12-35 Hz	2n 2	3-10 6-10 4-10 2-4 0-2 0-1 0-1 2-8 0-0 1-1 0-0 0-0 0-0 27-63 d half: 13 d half: 5 d half: 10 er, Ted Val 0 North 0 Kentucky	1-4 2-4 1-2 0-0 0-1 0-0 0-0 0-0 0-0 0-0 0-0 0-0 0-0	1-2 3-4 2-4 3-3 0-0 0-0 0-0 0-0 0-0 0-0 0-0 0-0 0-0	0 0 1 1 0 0 0 0 0 0 0 0 0 0 0 0 0 0 0 0	2 4 5 1 2 0 0 0 0 0 0 0 0 0 0 0 0 0 0 0 0 0 0	2 4 6 1 2 0 0 0 0 0 0 0 0 0 0 0 0 0 0 0 0 0 0	2 1 3 3 0 0 0 0 1 1 0 0 0 0 0 0 0 1 1 9 9%	8 17 11 7 0 0 0 4 0 2 0 0 0 0 0 7 2	1 2 2 5 3 1 0 0 0 0 0 0 0 0 0	4 5 1 2 0 0 0 0 0 0 0 0 0 0 0 0 0 0 0 0 0 0	0 0 0 0 0 0 0 0 0 0 0 0 0 0 0 0 0 0 0	1 1 1 1 0 0 0 0 0 0 0 0 0 0 0 0 8 8 8 8	30 30 27 15 10 2 7 14 0+ 0+ 0+ 3 200 ceadball
Offi Tec Atto 201	Coby Write Cameron Johnson Kenny Williams Kenny Williams Kenny Williams Lealy Black Andrew Patek Brandon Robinson Steel Sterling Manley Walker Miller Cache Blas Sterling Manley Walker Miller Cache Blas Brandon Huffman Totals Brandon Huffman Totals 19-34 Hz 12-35 July 18-35 Hz 12-35 Hz	2nn 2nn 2nn 2nn 2nn stattr #9/:	3-10 6-10 4-10 2-4 0-2 0-1 0-1 2-8 0-0 1-1 0-0 0-0 0-0 27-63 d half: 13 d half: 5 d half: 10 er, Ted Val 0 North 0 Kentucky	1-4 2-4 1-2 0-0 0-1 0-0 0-0 0-0 0-0 0-0 0-0 0-0 0-0	1-2 3-4 2-4 3-3 0-0 0-0 0-0 0-0 0-0 0-0 0-0 0-0 0-0	0 0 1 1 0 0 0 0 0 0 0 0 0 0 0 0 0 0 0 0	2 4 5 1 2 0 0 0 1 0 2 0 0 0 0 0 0 0 0 0 2 8 17-63 17-63 17-6	2 4 6 1 2 0 0 0 0 0 0 0 0 0 0 0 0 0 0 0 0 0 0	2 1 3 3 0 0 0 0 1 1 0 0 0 0 0 0 1 1 9 9 9 9 9 8 8 8 8 8 8 8 8	8 17 11 7 0 0 0 4 0 2 0 0 0 0 0	1 2 2 5 3 1 0 0 0 0 0 0 0 0 0 0	4 5 1 2 0 0 0 0 0 0 0 0 0 0 0 0 0 0	0 0 0 0 0 0 0 0 0 0 0 0 0 0 0 0 0 0 0	1 1 1 1 0 0 0 0 0 0 0 0 0 0 8	() () () () () ()

### **GAME 14** #18/18 KENTUCKY 85, TEXAS A&M 74

Ę	<b>■</b>   <b>■</b> «	01/8		Texas /	Score - G A&M vs Rupp A	Ken	tucl	cy						1	J
Tex	cas A&M 74 • 6-7, 0	-2	Total	3-Ptr		D - 1	noune								
	_				FT-FTA								Blk		
	Player	_	5-11	3-4	0-0	2	Det 7		0	TP 13	- A	4	Blk 1	Sti	Min 39
	Flagg, Savion Mekowulu, Christian	f	1-3	0-0	4-4	0	4	9	2	13	0	0	2	1	25
	Chandler, Jav Jav		7-9	0-0	4-4	0	1	1	4	18	0		0	1	28
	Starks, TJ	q	7-15	2-5	2-3	0	0	0	4	18	0	2	0	2	34
	Mitchell, Wendell	9	3-10	2-4	2-3	1	5	6	3	10	5	4	0	1	29
	Mahan, Brandon	q	1-4	1-4	0-0	Ô	1	1	2	3	0	1	0	0	16
	Walker, John		2-2	0-0	0-0	0	2	2	2	4	0	2	0	1	14
	Nebo, Josh		1-2	0-0	0-0	2	0	2	2	2	0	1	0	2	15
	Team			0.0	0.0	3	1	4	-	- 1	-	-	-	-	
_	Totals	-	27-56	8-17	12-13	8	21	29	19	74	8	19	3	8	200
3FG FT	% 1st Half: 14-27 51.99 % 1st Half: 4-8 50.09 % 1st Half: 2-2 100.	6 2nc		I-29 44.8 I-9 44.4 I-11 90.9	% Gar	ne: 2 ne: 8 ne: 1	8-17	47	2% 1% 3%						Deadboun 1,1
	ntucky 85 • 11-3, 1-	1	T-1-1	2.04											
			Total	3-Ptr	le er		ound		nr.				DIII.	CH	
	Player		FG-FGA	FG-FGA	FT-FTA	Off	Def :	Tot		TP			Blk		
##	Player Travis, Reid	f	FG-FGA 3-6	FG-FGA 0-0	0-0	Off 2	Def 2	Tot 4	2	6	1	0	1	1	30
## 22 25	Player Travis, Reid Washington, PJ	f	FG-FGA 3-6 4-8	FG-FGA 0-0 0-2	0-0 1-1	Off 2	Def 2 4	Tot 4 5	2	6	1 2	0	1	1	30 28
## 22 25 02	Player Travis, Reid	f	FG-FGA 3-6	FG-FGA 0-0	0-0	Off 2	Def 2	Tot 4	2	6	1	0	1	1	Mir 30 28 30 27

22	Travis, Reid	f	3-6	0-0	0-0	2	2	4	2	6	1	0	1	1	30
25	Washington, PJ	f	4-8	0-2	1-1	1	4	5	2	9	2	1	0	1	28
02		9	4-6	0-1	10-11	0	1	1	1	18	5	1	0	5	30
03	Johnson, Keldon	9	2-9	0-4	4-4	2	4	6	1	8	2	4	0	0	27
14	Herro, Tyler	g	7-14	3-7	4-4	2	3	5	3	21	1	4	0	0	36
04	Richards, Nick		2-2	0-0	1-1	0	1	1	2	5	0	0	2	0	11
05	Quickley, Immanuel		4-4	2-2	0-1	0	1	1	0	10	2	0	0	3	13
13	Baker, Jemarl		1-3	1-2	1-1	0	1	1	2	4	3	1	0	0	13
23	Montgomery, EJ		2-4	0-0	0-0	0	2	2	0	4	0	1	2	1	12
	Team					0	2	2							
	Totals		29-56	6-18	21-23	7	21	28	13	85	16	12	5	11	200
3FC	% 1st Half: 4-10 40.0% 2	nc		-27 55.6 -8 25.0 -7 100	1% Gar	ne: 2 ne: 1 ne: 2	5-18	33	.3%						Deadball sebounds 0

Kentucky-Washington, PJ. Attendance: 22048	cowuli	u, cnn	stian; wa						
Score by periods	1st	2nd	Total		In	Off	2nd	Fast	
Texas A&M	34	40	74	Points TAMII	Paint 32	T/O	Chance 8	Break 10	Bei
Kentucky	46	39	85	UK	42	22	6	11	2
Last FG - TAMU 2nd-00:01, UK 2nd Largest lead - TAMU by 10 1st-16: TAMU led for 08:09. UK led for 30:	25. UK	by 14	1st-06:02 is tied for				- 0 times ged - 1 ti		

### **GAME 17** #12/14 KENTUCKY 82, #14/12 AUBURN 80

			Total	3-Ptr			ooun								
**	Player				FT-FTA					TP		TO			
22	Travis, Reid	f	6-7	0-0	5-5	3	4	7	4	17	0	1	1	0	29
25	Washington, PJ	f	4-8	1-2	4-7	3	4	7	4	13	2	3	1	0	32
02	Hagans, Ashton	9	2-4	0-0	2-3	0	7	7	2	6	6	3	0	3	35
	Johnson, Keldon	9	7-11	2-5	4-7	2	1	3	1 2	20	0	1	0	0	28
	Herro, Tyler	9	6-12	3-6 0-0	5-5	0	1	1	3	20	4	0	0	1	34
04	Richards, Nick Quickley, Immanuel		0-0	0-0	1-2	0	2	2	1	1 5	1	0	0	1	10
13			0-1	0-1	0-0	0	1	1	1	0	0	1	0	0	8
23	Montgomery, EJ		0-2	0-0	0-0	0	1	1	2	0	0	1	0	1	10
23	Team		0-2	0-0	0-0	1	0	1	- 2	۰	0	-		-	10
	Totals	-	26-48	6-15	24-33	9	24	33	20	82	14	13	2	7	200
3FG FT	% 1st Half: 12-27 44.4%	2nd 2nd	half: 14 half: 3 half: 16	2	9% Gar	ne: 2 ne: 2	5-15 4-33	72	.0%						Deadball sebounds 3
3FG FT #1	% 1st Half: 12-27 44.4% % 1st Half: 3-9 33.3% % 1st Half: 8-12 66.7% 4/12 Auburn 80 • 13-	2nd 2nd	half: 14 half: 3 half: 16 2-2 SEC Total	-6 50.0 -21 76.2 3-Ptr	1% Gar 1% Gar	ne: 2	6-15 4-33 ooun	40 72 ds	.0% .7%					F	sebounds 3
3FG FT #1	% 1st Half: 12-27 44.4% % 1st Half: 3-9 33.3% % 1st Half: 8-12 66.7% 4/12 Auburn 80 • 13- Player	2nd 2nd	half: 14 half: 3 half: 16 <b>2-2 SEC</b> Total FG-FGA	-6 50.0 -21 76.2 3-Ptr FG-FGA	% Gar % Gar FT-FTA	ne: 2	6-15 4-33 ooun Def	ds Tot	.0% .7% PF	TP		то		Sti	ebounds 3
3FG FT #1	% 1st Half: 12-27 44.4% % 1st Half: 3-9 33.3% % 1st Half: 8-12 66.7% 4/12 Auburn 80 • 13- Player SPENCER, Horace	2nd 2nd	half: 14 half: 3 half: 16 <b>2-2 SEC</b> Total FG-FGA 2-3	3-Ptr FG-FGA	9% Gar 9% Gar FT-FTA 0-1	Ret	6-15 4-33 ooun Def	ds Tot	.0% .7% PF	4	2	4	2	Sti 1	Min 23
#1 #0 00	% 1st Half: 12-27 44.4% % 1st Half: 3-9 33.3% % 1st Half: 8-12 66.7% 4/12 Auburn 80 • 13- Player SPENCER, Horace HARPER, Jared	2nd 2nd	half: 14 half: 3 half: 16 <b>2-2 SEC</b> Total FG-FGA 2-3 5-13	3-Ptr FG-FGA 0-0 2-6	% Gar % Gar FT-FTA 0-1 5-7	Ret Off	6-15 4-33 ooun Def 6 0	40 72 ds Tot 8 0	.0% .7% PF 5	4 17	6	4	0	Sti 1	Min 23 34
#1 00 01	% 1st half: 12-27 44.4% % 1st half: 3-9 33.3% % 1st half: 8-12 66.7% 4/12 Auburn 80 ◆ 13- Player SPENCER, Horace HARPER, Jared BROWN, Bryce	2nd 2nd	half: 14 half: 3 half: 16 <b>2-2 SEC</b> Total FG-FGA 2-3 5-13 8-9	3-Ptr FG-FGA 0-0 2-6 6-7	P% Gar P% Gar FT-FTA 0-1 5-7 6-6	Ret Off 2 0	6-15 4-33 boun Def 6 0	40 72 ds Tot 8 0	.0% .7% PF 5 2	4 17 28	6	3	0	Sti 1 1 1 1	Min 23 34 32
#1 00 01 02 03	% 1st half: 12-27 44.4% % 1st half: 3-9 33.3% % 1st half: 8-12 66.7% 4/12 Auburn 80 • 13- Player SPENCER, Horace HARPER, Jared BROWN, Bryce PURIFOY, Danjel	2nd 2nd	half: 14 half: 3 half: 16 <b>2-2 SEC</b> Total FG-FGA 2-3 5-13 8-9 1-4	3-Ptr FG-FGA 0-0 2-6 6-7 1-3	P% Gar P% Gar PT-FTA 0-1 5-7 6-6 0-0	Ret Off 0 0	6-15 4-33 ooun Def 6 0 0	40 72 ds Tot 8 0 0	.0% .7% PF 5 2 1	4 17 28 3	2 6 3 0	4 3 3 0	0 0	Sti 1 1 1 0	Min 23 34 32 8
#1 00 01 02 03 04	% 1st half: 12-27 44.4% % 1st half: 3-9 33.3% % 1st half: 8-12 66.7% 4/12 Auburn 80 • 13- Player SPENCER, Horace HARPER, Jared BROWN, Bryce PURIFOY, Danjel DUNBAR, Malik	2nd 2nd	half: 14 half: 3 half: 16 <b>2-2 SEC</b> Total FG-FGA 2-3 5-13 8-9 1-4 4-7	3-Ptr FG-FGA 0-0 2-6 6-7 1-3 2-4	P% Gar P% Gar FT-FTA 0-1 5-7 6-6	Ret Off 2 0 0 0 2	6-15 4-33 boun Def 6 0	40 72 ds Tot 8 0 0 0 7	.0% .7% PF 5 2 1 2 4	4 17 28 3 10	2 6 3 0	3	0 0 0	Sti 1 1 1 1	Min 23 34 32
#1 00 01 02 03 04	% 1st Half: 12-27 44.4% % 1st Half: 3-9 33.3% % 1st Half: 8-12 66.7% 4/12 Auburn 80 • 13- Player SPENCER, Horace HARPER, Jared BROWN, Bryce PURIFOY, Danjel DUNBAR, Malik OKEKE, Chuma	2nd 2nd	half: 14 half: 3 half: 16 <b>2-2 SEC</b> Total FG-FGA 2-3 5-13 8-9 1-4	3-Ptr FG-FGA 0-0 2-6 6-7 1-3	9% Gar 9% Gar 0-1 5-7 6-6 0-0 0-0	Ret Off 0 0	6-15 4-33 boun Def 6 0 0 5	40 72 ds Tot 8 0 0	.0% .7% PF 5 2 1	4 17 28 3 10	2 6 3 0	4 3 3 0 0	0 0	Sti 1 1 1 0 1 1	Min 23 34 32 8 22
#1 00 01 02 03 04 05 10	% 1st half: 12-27 44.4% % 1st half: 3-9 33.3% % 1st half: 8-12 66.7% 4/12 Auburn 80 • 13- Player SPENCER, Horace HARPER, Jared BROWN, Bryce PURIFOY, Danjel DUNBAR, Malik	2nd 2nd	i half: 14 i half: 3 i half: 16 <b>2-2 SEC</b> Total FG-FGA 2-3 5-13 8-9 1-4 4-7 5-11	3-Ptr FG-FGA 0-0 2-6 6-7 1-3 2-4 1-5	9% Gar 9% Gar 0-1 5-7 6-6 0-0 0-0	Ret Off 2 0 0 0 2 2	6-15 4-33 coun Def 6 0 0 5 4	ds Tot 8 0 0 7 6	.0% .7% PF 5 2 1 2 4 3	4 17 28 3 10	2 6 3 0 0 2	4 3 0 0	0 0 0 0	Sti 1 1 1 0 1 1 1 1 1	Min 23 34 32 8 22 32
#1 00 01 02 03 04 05 10	% 1st Half: 12-27 44.4% % 1st Half: 3-9 33.3% % 1st Half: 8-12 66.7% 4/12 Auburn 80 • 13- Player SPENCER, Horace HARPER, Jared BROWN, Bryce PURIFOY, Danjel DUNBAR, Malik OKEKE, Chuma DOUGHTY, Samir	2nd 2nd	thalf: 14 half: 3 half: 16 hal	3-Ptr FG-FGA 0-0 2-6 6-7 1-3 2-4 1-5 1-3	7% Gar 2% Gar FT-FTA 0-1 5-7 6-6 0-0 0-0 0-0 2-2	Ret Off 2 0 0 0 2 2 0	6-15 4-33 00un Def 6 0 0 0 5 4 1 0	ds Tot 8 0 0 0 7 6 1 1	.0% .7% PF 5 2 1 2 4 3	4 17 28 3 10 11	2 6 3 0 0 2 3	4 3 3 0 0 0	0 0 0 0 1	Stl 1 1 1 1 1 1 1 1 1 1 1 1 1 1 1 1 1 1 1	Min 23 34 32 8 22 32 24
#1 00 01 02 03 04 05 10 12	% Isr Half: 12-27 44.4% % Isr Half: 3-9 33.76 Isr Half: 8-12 66.7% 4/12 Auburn 80 • 13- Player SPENCER, Jared BROWN, Bryce DUNBAR, Malik OKEKE, Chuma DOUGHTY, Samir DOUGHTY, Samir	2nd 2nd	H half: 14 half: 3 half: 16 half: 3 half: 16 hal	3-Ptr FG-FGA 0-0 2-6 6-7 1-3 2-4 1-5 1-3 0-0	9% Gar 9% Gar 0-1 5-7 6-6 0-0 0-0 2-2 0-0 2-4	Ret Off 2 0 0 0 2 2 0 1	6-15 4-33 boun Def 6 0 0 5 4 1	ds Tot 8 0 0 7 6 1	.0% .7% 5 2 1 2 4 3 1 2 5	4 17 28 3 10 11 5 0 2	2 6 3 0 0 2 3 1	4 3 3 0 0 0 0 1	2 0 0 0 0 1 0	Sti 1 1 1 1 1 1 1 1 1 1 1 1 1 1 1 1 1 1 1	Min 23 34 32 8 22 32 24 8

# Last FG - UK 2nd-03:47, AU 2nd-00:32. Largest lead - UK by 17 2nd-17:01, AU by 3 1st-05:36. UK led for 32:25. AU led for 04:17. Game was tied for 03:15.

		Total	3-Ptr			ound								
ee Player			FG-FGA			Def 1		PF	TP		TO		StI	N
22 Travis, Reid	f	4-8	0-1	1-2	1	3	4	3	9	0	0	2	0	
25 Washington, PJ	f	2-3	0-0	1-2	2	6	8	3	5	3	1	4	1	
02 Hagans, Ashton	q	5-11	0-1	1-2	2	0	2	3	11	3	1	0	3	
03 Johnson, Keldon	9	5-13	1-5	4-4	1	6	7	2	15	2	2	0	1	
14 Herro, Tyler	q	10-13	4-6	0-0	1	4	5	2	24	1	2	1	2	
04 Richards, Nick		0-0	0-0	0-0	2	1	3	1	0	0	0	1	0	
os Quickley, Immanuel		1-3	0-2	0-0	0	1	1	3	2	2	2	0	2	
13 Baker, Jemarl		1-4	1-4	0-0	1	0	1	1	3	0	1	0	0	
23 Montgomery, E)		1-2	0-1	0-1	0	2	2	3	2	0	0	0	0	
Team Totals	-	29-57	6-20	7-11	10	24	34	21	71	11	9	8	9	2
FG % 1st Half: 15-27 55.6% 3FG % 1st Half: 4-10 40.0% FT % 1st Half: 1-2 50.0%	2nd	half: 2-	-30 46.7 10 20.0	% Gar	ne: 2	5-20	50.5 30.6	0%						eb
Louisville 58 • 9-4		Total	3-Ptr	1		oound								
** Player		FG-FGA	FG-FGA		Off	Def T	ot	PF 2	TP		TO 1			
ee Player 24 Dwayne Sutton	f	FG-FGA 0-3	FG-FGA 0-2	2-2	Off 2	Def T	ot 3	3	2	1	1	0	0	,
ee Player 24 Dwayne Sutton 33 Jordan Nwora	f	0-3 7-17	0-2 1-5	2-2 2-3	Off 2 2	Def T	ot 3 7	3	2 17	1	1	0	0	,
ee Player 24 Dwayne Sutton 33 Jordan Nwora 23 Steven Enoch	f f c	FG-FGA 0-3	FG-FGA 0-2	2-2	Off 2	Def T	ot 3 7 9	3	2	1	1	0	0	
Player  Dwayne Sutton  Jordan Nwora  Steven Enoch  Christen Cunningham	f f c	7-17 2-6	FG-FGA 0-2 1-5 0-1	2-2 2-3 1-2	Off 2 2 2	Def 1 5 6	ot 3 7 9	3 1 3 0	2 17 5 20	0 0	1 1 1	0 0 1	0 3	,
Player  Dwayne Sutton Jordan Nwora Steven Enoch Christen Cunningham	f f c	7-17 2-6 8-14	0-2 1-5 0-1 3-5	2-2 2-3 1-2 1-2	Off 2 2 3 0	Def 1 5 6 2	ot 3 7 9	3 1 3	2 17 5	1 0 0 4	1 1 1 2	0 0 1 0	0 3 0 1	,
Player Dwayne Sutton Jordan Nwora Steven Enoch Christen Cunningham Darius Perry	f f c	FG-FGA 0-3 7-17 2-6 8-14 2-4 1-4 0-2	FG-FGA 0-2 1-5 0-1 3-5 1-2 0-1 0-1	2-2 2-3 1-2 1-2 0-0 1-2 2-4	Off 2 2 3 0 0 1 2	Def 1 5 6 2 1 0 4	ot 3 7 9 2 1 1	3 1 3 0 1 0 3	2 17 5 20 5 3	1 0 0 4 0 1	1 1 2 5	0 0 1 0 0 1 0	0 3 0 1 0 1	,
Player Dwayne Sutton Dwayne Sutton Jordan Nwora Steven Enoch Christen Cunningham Darius Perry Khwan Fore	f f c	FG-FGA 0-3 7-17 2-6 8-14 2-4 1-4	FG-FGA 0-2 1-5 0-1 3-5 1-2 0-1	2-2 2-3 1-2 1-2 0-0 1-2 2-4 2-2	Off 2 2 3 0 0 1 2	Def T 1 5 6 2 1 0 4	ot 3 7 9 2 1 1 6	3 1 3 0 1	2 17 5 20 5 3 2	1 0 0 4 0	1 1 2 5 0	0 0 1 0 0 1 0 0	0 3 0 1 0 1 0	P
Player  Vanne Sutton  Jordan Nwora  Steven Enoch  Christen Cunningham  Linder Steven  Malik Williams  Ving Nya McMahon	f f c	FG-FGA 0-3 7-17 2-6 8-14 2-4 1-4 0-2	FG-FGA 0-2 1-5 0-1 3-5 1-2 0-1 0-1	2-2 2-3 1-2 1-2 0-0 1-2 2-4	Off 2 2 3 0 0 1 2 1 0	Def 7 1 5 6 2 1 0 4 1	3 7 9 2 1 1 6 2	3 1 3 0 1 0 3	2 17 5 20 5 3	1 0 0 4 0 1	1 1 1 2 5 0	0 0 1 0 0 1 0	0 3 0 1 0 1	b
Player  24 Dwayne Sutton  33 Jordan Nwora  25 Steven Enoch  61 Christen Cunningham  20 Darius Pero  65 Malik Williams  3 VJ King  30 Ryan McMahon  Team	f f c	FG-FGA 0-3 7-17 2-6 8-14 2-4 1-4 0-2 0-3 0-2	FG-FGA 0-2 1-5 0-1 3-5 1-2 0-1 0-1 0-2 0-1	2-2 2-3 1-2 1-2 0-0 1-2 2-4 2-2 2-2	Off 2 2 3 0 0 1 2 1 0 2	Def 7 1 5 6 2 1 0 4 1 0	3 7 9 2 1 1 6 2 0	3 1 3 0 1 0 3 0 1	2 17 5 20 5 3 2 2 2	1 0 0 4 0 1 0 0	1 1 1 2 5 0 0 1 1	0 0 1 0 0 1 0 0 0	0 3 0 1 0 1 0 0	
Player  Vanne Sutton  Jordan Nwora  Steven Enoch  Christen Cunningham  Linder Steven  Malik Williams  Ving Nya McMahon	f f c	FG-FGA 0-3 7-17 2-6 8-14 2-4 1-4 0-2 0-3	FG-FGA 0-2 1-5 0-1 3-5 1-2 0-1 0-1 0-2	2-2 2-3 1-2 1-2 0-0 1-2 2-4 2-2	Off 2 2 3 0 0 1 2 1 0	Def 7 1 5 6 2 1 0 4 1 0	3 7 9 2 1 1 6 2 0	3 1 3 0 1 0 3 0	2 17 5 20 5 3 2	1 0 0 4 0 1 0 0	1 1 1 2 5 0 0	0 0 1 0 0 1 0 0	0 3 0 1 0 1 0	
Player  24 Dwayne Sutton 3 Jordan Nwora 25 Steven Enoch Christen Cunningham 20 Darius Perry Khwan Fore 55 Malik Williams 1 VJ King 20 Ryan McMahon Team Totals F % 1st Haff: 10-24 41.7%	f f c g q	FG-FGA 0-3 7-17 2-6 8-14 2-4 1-4 0-2 0-3 0-2 20-55 half: 10	FG-FGA 0-2 1-5 0-1 3-5 1-2 0-1 0-1 0-2 0-1 5-20	2-2 2-3 1-2 1-2 0-0 1-2 2-4 2-2 2-2 13-19	Off 2 2 3 0 0 1 2 1 0 2 13	Def 1 5 6 2 1 0 4 1 0 20 :0 :0-55	ot 3 7 9 2 1 1 6 2 0 2 33 36	3 1 3 0 1 0 3 0 1 1	2 17 5 20 5 3 2 2 2	1 0 0 4 0 1 0 0	1 1 1 2 5 0 0 1 1	0 0 1 0 0 1 0 0 0	0 3 0 1 0 1 0 0 0	2
Player  24 Dwayne Sutton  33 Jordan Nwora  25 Steven Erroy  60 Christen Cunningham  20 Darius Perry  64 Khwan Fore  65 Malik Williams  13 VJ King  70 Ryan McMahon  Team  Totals  FG % 1st Half: 10-24 41.7%  876 % 1st Half: 41-04 40.0%	f f c g q	FG-FGA 0-3 7-17 2-6 8-14 2-4 1-4 0-2 0-3 0-2 20-55 half: 10 half: 1:	FG-FGA 0-2 1-5 0-1 3-5 1-2 0-1 0-1 0-2 0-1 5-20	2-2 2-3 1-2 1-2 0-0 1-2 2-4 2-2 2-2 13-19	Off 2 2 3 0 0 1 2 1 0 2 13	Def 1 5 6 2 1 0 4 1 0 20 20 5 5-6 2 1 0 4 1 0 0 0	ot 3 7 9 2 1 1 6 2 0 2 33 36. 25.1	3 1 3 0 1 0 3 0 1 1 1 2 4%	2 17 5 20 5 3 2 2 2	1 0 0 4 0 1 0 0	1 1 1 2 5 0 0 1 1	0 0 1 0 0 1 0 0 0	0 3 0 1 0 1 0 0 0	2 December
## Player 24 Dwayne Sutton 24 Dwayne Sutton 23 Jordan Nwora 25 Steven Enoch 26 Christen Cunningham 26 Darlus Perry 26 Khwan Fore 26 Malik Williams 21 VJ King 27 Kyan McMahon Teatn Totals 27 Kyan Helf: 4-10 400, M	f f c g q 2 2nd 2nd 2nd	FG-FGA 0-3 7-17 2-6 8-14 2-4 1-4 0-2 0-3 0-2 20-55 half: 10 half: 1-	FG-FGA 0-2 1-5 0-1 3-5 1-2 0-1 0-1 0-2 0-1 5-20	2-2 2-3 1-2 1-2 0-0 1-2 2-4 2-2 2-2 13-19	Off 2 2 3 0 0 1 2 1 0 2 13	Def 1 5 6 2 1 0 4 1 0 20 :0 :0-55	ot 3 7 9 2 1 1 6 2 0 2 33 36. 25.1	3 1 3 0 1 0 3 0 1 1 1 2 4%	2 17 5 20 5 3 2 2 2	1 0 0 4 0 1 0 0	1 1 1 2 5 0 0 1 1	0 0 1 0 0 1 0 0 0	0 3 0 1 0 1 0 0 0	2 December
# Player 24 Dwayne Sutton 33 Jordan Nwora 25 Steven Enoch Christen Cunningham 20 Darlus Perry 46 Khwan Fore 56 Malik Williams 76 Malik Williams 77 Totals 76 % 1st Haif 10-24 41,7% 77 The Haif 10-25 41,7% 78 The Haif 10-24 41,7%	f f c g q 2nd 2nd 2nd ton Gn	FG-FGA 0-3 7-17 2-6 8-14 2-4 1-4 0-2 0-3 0-2 20-55 half: 10 half: 11	FG-FGA 0-2 1-5 0-1 3-5 1-2 0-1 0-2 0-1 5-20 5-20 -31 32.3 10 10.0 -15 66.7	2-2 2-3 1-2 1-2 0-0 1-2 2-4 2-2 2-2 13-19	Off 2 2 3 0 0 1 2 1 0 2 13	Def 1 5 6 2 1 0 4 1 0 20 20 5 5-6 2 1 0 4 1 0 0 0	ot 3 7 9 2 1 1 6 2 0 2 33 36. 25.1	3 1 3 0 1 0 3 0 1 1 1 2 4%	2 17 5 20 5 3 2 2 2	1 0 0 4 0 1 0	1 1 1 2 5 0 0 1 1	0 0 1 0 0 1 0 0 0	0 3 0 1 0 1 0 0 0	2 December
Player  24 Dwayne Sutton  25 Dwayne Sutton  20 Steven Enoch  Christen Cunningham  26 Christen Cunningham  27 Christen Cunningham  28 Christen Cunningham  29 King  20	f f c g q 2nd 2nd 2nd ton Gn	FG-FGA 0-3 7-17 2-6 8-14 2-4 1-4 0-2 0-3 0-2 20-55 half: 10 half: 11	FG-FGA 0-2 1-5 0-1 3-5 1-2 0-1 0-2 0-1 5-20 5-20 -31 32.3 10 10.0 -15 66.7	2-2 2-3 1-2 1-2 0-0 1-2 2-4 2-2 2-2 13-19	Off 2 2 3 0 0 1 2 1 0 2 13	Def 1 5 6 2 1 0 4 1 0 20 20 5 5-6 2 1 0 4 1 0 0 0	ot 3 7 9 2 1 1 6 2 0 2 33 36. 25.1	3 1 3 0 1 0 3 0 1 1 1 2 4%	2 17 5 20 5 3 2 2 2	1 0 0 4 0 1 0	1 1 1 2 5 0 0 1 1	0 0 1 0 0 1 0 0 0	0 3 0 1 0 1 0 0 0	2 December
# Player 24 Dwayne Sutton 33 Jordan Nwora 25 Steven Enoch Christen Cunningham 20 Darlus Perry 46 Khwan Fore 56 Malik Williams 76 Malik Williams 77 Totals 76 % 1st Haif 10-24 41,7% 77 The Haif 10-25 41,7% 78 The Haif 10-24 41,7%	f f c g q 2nd 2nd 2nd ton Gn	FG-FGA 0-3 7-17 2-6 8-14 2-4 1-4 0-2 0-3 0-2 20-55 half: 10 half: 11	FG-FGA 0-2 1-5 0-1 3-5 1-2 0-1 0-2 0-1 5-20 5-20 -31 32.3 10 10.0 -15 66.7	2-2 2-3 1-2 1-2 0-0 1-2 2-4 2-2 2-2 13-19	Off 2 2 3 0 0 1 2 1 0 2 13	Def 1 5 6 2 1 0 4 1 0 20 20 5 5-6 2 1 0 4 1 0 0 0	ot 3 7 9 2 1 1 6 2 0 2 33 36. 25.1	3 1 3 0 1 0 3 0 1 1 1 2 4%	2 17 5 20 5 3 2 2 2	1 0 0 4 0 1 0	1 1 1 2 5 0 0 1 1	0 0 1 0 0 1 0 0 0	0 3 0 1 0 1 0 0 0	2 Des
Player  24 Dwayne Sutton  25 Steven Enoch Christen Curningham Christen Curningham Christen Curningham Christen Curningham 32 Siteven Enoch Malik Williams 33 VJ King Totals  76 % In teld* 10-74 41.7% 18 teld* 1-10 40.7% 17 % In teld* 2-10 40.7% 17 % In teld* 2-10 40.7% 17 % In teld* 2-10 40.7% 18 teld* 2-10 41.7% 18 teld* 2-10 40.7% 18 teld* 2-1	f f c g q q q 2nd i 2nd ton Gn Louise	FG-FGA 0-3 7-17 2-6 8-14 2-4 1-4 0-2 0-3 0-2 20-55 half: 10 balf: 11 half: 10 coover wille-None	FG-FGA 0-2 1-5 0-1 3-5 1-2 0-1 0-2 0-1 5-20 -31 32.3 10 12.6 66.7	2-2 2-3 1-2 1-2 0-0 1-2 2-4 2-2 2-2 13-19	Off 2 2 3 0 0 1 2 1 0 2 13	Def 1 5 6 2 1 0 4 1 0 20 20 5 5-6 2 1 0 4 1 0 0 0	ot 3 7 9 2 1 1 6 2 0 2 33 36. 25.1	3 1 3 0 1 0 3 0 1 1 0 3 0 1 1 1 2 4%	2 17 5 20 5 3 2 2 2 2 2	1 0 0 4 0 1 0 0 1	1 1 1 2 5 0 0 1 1 1	0 0 1 0 0 1 0 0 0 0 2	0 3 0 1 0 0 0 0 0	2 December
Player  24 Dwayne Sutton  25 Dwayne Sutton  25 Steven Enoch  26 Steven Enoch  26 Steven Enoch  27 Steven Enoch  28 Steven Enoch  28 Steven Enoch  28 Steven Enoch  38 Steven  39 Steven  30	f f f c g g g g g g g g g g g g g g g g	FG-FGA 0-3 7-17 2-6 8-14 2-4 1-4 0-2 0-3 0-2 20-55 half: 10 half: 10 oover wille-None	FG-FGA 0-2 1-5 0-1 3-5 1-2 0-1 0-2 0-1 5-20 5-20 -31 32.3 10 10.0 -15 66.7	2-2 2-3 1-2 1-2 0-0 1-2 2-4 2-2 2-2 13-19	Off 2 2 3 0 0 1 2 1 0 2 13	Def 1 5 6 2 1 0 4 1 0 20 20 5 5-6 2 1 0 4 1 0 0 0	ot 3 7 9 2 1 1 6 2 0 2 2 33 36.25.1 68.2	3 1 3 0 1 0 3 0 1 1 1 2 4%	2 17 5 20 5 3 2 2 2	1 0 0 4 0 1 0 0 1 7	1 1 1 2 5 0 0 1 1	0 0 1 0 0 1 0 0 0 0 2	0 3 0 1 0 1 0 0 0 0	2

### **GAME 15 #18/18 KENTUCKY 56, VANDERBILT 47**

(E			cial Baske /19 8:3	Vande	bilt vs	Ken	tuck	cy							U
	nderbilt 47 • 9-6, 0-3								-	,	•				E
va	nderbiit 47 • 9-6, 0-3		Total	3-Ptr		Del	onine	do							
	Player				FT-FTA				nr.	TP	١.		Blk	-	lм
74	Nesmith, Aaron	f	5-11	1-6	0-0	2	3	5	3	11	1 1	1	O O	0	۳
32	Ryan, Matt	f	1-7	1-6	0-0	0	1	1	3	3	0	0	1	0	1
11	Shittu, Simisola		4-10	0-1	0-0	3	2	5	2	8	0	3	1	1	
00	Lee, Saben	o o	2-6	1-2	4-6	0	1	1	2	9	2	0	0	1	1
00	Tove, Joe	9	3-7	2-6	1-3	1	5	6	0	9	1	0	0	0	
01	Wetzell, Yanni	q	0-1	0-0	0-0	ō	0	0	1	0		1	1	0	
03	Evans, Maxwell		0-1	0-0	0-0	0	1	1	2	0	2	4	0	1	
13	Mover, Matthew		2-4	2-4	1-2	0	1	1	1	7	0	1	1	1	
15	Brown, Clevon		0-0	0-0	0-0	ő	0	0	0	ó	0	0	0	0	1
.,	Team					1	0	1			Ŭ	2	_	_	
	Totals		17-47	7-25	6-12	7	14	21	14	47	6	12	4	4	2
						٠.					-		-		
	6 % 1st Half: 11-22 50.0%			-25 24.0 -14 14 1		ne: 1			.2%		-		-	·	r Dea
3FC		2nd	half: 2		3% Gar		7-25	28						·	Dea lebo
3FC	% 1st Half: 5-11 45.5% f % 1st Half: 3-7 42.9%	2nd 2nd	half: 2	14 14.3	3% Gar	ne:	7-25	28	.0%	,				·	Dea lebo
3FC	% 1st Half: 5-11 45.5%	2nd 2nd	i half: 2 i half: 3	-14 14.3 I-5 60.0	3% Gar	ne:	7-25 6-12	50	.0%				7	·	Dea lebo
SFC FT Ke	6 % 1st Half: 5-11 45.5% 6 % 1st Half: 3-7 42.9% ntucky 56 • 12-3, 2-1	2nd 2nd	i half: 2 i half: 3 Total	-14 14.5 i-5 60.0	1% Gar 1% Gar	ne:	7-25 6-12 ooun	28 50 ds	.0%					í	Dear lebo
Ke	6 % 1st Half: 5-11 45.5% 6 % 1st Half: 3-7 42.9% ntucky 56 • 12-3, 2-1 Player	2nd 2nd	half: 2 half: 3 Total FG-FGA	3-Ptr	9% Gar 9% Gar	Ret	7-25 6-12 coun	28 50 ds Tot	.0% .0%	TP		то	Blk	StI	Dear
3F0 F1 <b>Ke</b>	% 1st Half: 5-11 45.5% % 1st Half: 3-7 42.9% ntucky 56 • 12-3, 2-1 Player Travis, Reid	2nd 2nd	half: 2 half: 3 Total FG-FGA 2-6	3-Ptr FG-FGA	P% Gar P% Gar FT-FTA 1-2	Ret Off	7-25 6-12 count Def	28 50 ds Tot	.0% .0% PF	5	1	TO 2	Blk 2	Sti 0	Dear
3F0 F1 <b>Ke</b> 22 25	5 % 1st Half: 5-11 45.5% 6 % 1st Half: 3-7 42.9% ntucky 56 • 12-3, 2-1 Player Travis, Reld Washington, PJ	2nd 2nd	Total FG-FGA 2-6 1-4	3-Ptr FG-FGA 0-0 0-1	9% Gar 9% Gar FT-FTA 1-2 1-4	Ret Off 3	7-25 6-12 50un Def 9	28 50 ds Tot 12 8	.0% .0% PF 2 3	5	1	TO 2 0	Blk 2	Sti 0	Dea
3F0 F1 <b>Ke</b> 22 25 02	9% 1st Half: 5-11 45.5% 1% 1st Half: 3-7 42.9% ntucky 56 • 12-3, 2-1 Player Travis, Reid Washington, PJ Hagans, Ashton	2nd 2nd f f	Total FG-FGA 2-6 1-4 7-9	3-Ptr FG-FGA 0-0 0-1 0-1	FT-FTA 1-2 1-4 1-2	Ret Off 3 5	7-25 6-12 Dound Def 9 3	28 50 ds Tot 12 8 4	.0% .0% PF 2 3 1	5 3 15	1 1 4	TO 2 0 5	Blk 2 1 0	Stil 0	Dear
3F0 F1 <b>Ke</b> 22 25 02 03	5% 1st Half: 5-11 45.5% f% 1st Half: 3-7 42.9% ntucky 56 • 12-3, 2-1 Player Travis, Reld Washington, PJ Hagans, Ashton Johnson, Keldon	2nd 2nd f f g	Total FG-FGA 2-6 1-4 7-9 6-8	3-Ptr FG-FGA 0-0 0-1 0-1 1-2	FT-FTA 1-2 1-4 1-2 2-2	Ret Off 3 5 1	7-25 6-12 50un Def 9 3 3	28 50 ds Tot 12 8 4	.0% .0% PF 2 3 1 5	5 3 15 15	1 1 4	TO 2 0 5 4	Blk 2 1 0 0	Sti 0 1 3 0	Dea
3F0 F1 <b>Ke</b> 22 25 02 03 14	5 % ist Haif: 5-11 45.5% 6 ist Haif: 3-7 42.9% ntucky 56 • 12-3, 2-1 Player Travis, Reid Washington, PJ Hagans, Ashton Jhagans, Ashton Jherro, Tyler	2nd 2nd f f	Total FG-FGA 2-6 1-4 7-9 6-8 1-3	3-Ptr FG-FGA 0-0 0-1 0-1 1-2 0-2	FT-FTA  1-2  1-4  1-2  2-2  2-2	Ret Off 3 5 1 0	7-25 6-12 50un Def 9 3 3 1 6	28 50 ds Tot 12 8 4 1 6	.0% .0% PF 2 3 1 5	5 3 15 15 4	1 1 4 1 3	TO 2 0 5 4 3	Blk 2 1 0 0	Sti 0 1 3 0 0	Dea
3F0 F7 <b>Ke</b> 22 25 02 03 14 04	5% ist Half: 5-11 45.5% % Ist Half: 3-7 42.9% ntucky 56 • 12-3, 2-1 Player Travis, Reid Washington, PJ Hagans, Ashton Johnson, Keldon Herro, Tyler Richards, Nick	2nd 2nd f f g	Total FG-FGA 2-6 1-4 7-9 6-8 1-3 1-2	3-Ptr FG-FGA 0-0 0-1 0-1 1-2 0-2 0-0	FT-FTA  1-2  1-4  1-2  2-2  2-2  0-0	Ret Off 3 5 1 0 0	7-25 6-12 Dound Def 9 3 3 1 6	28 50 ds Tot 12 8 4 1 6	.0% .0% PF 2 3 1 5 2	5 3 15 15 4 2	1 4 1 3 0	TO 2 0 5 4 3 0	Blk 2 1 0 0 1	Sti 0 1 3 0 0 1 1	Dea
3F0 F1 <b>Ke</b> 22 25 02 03 14 04 05	s is 1st Haif: 5-11 45.5% % is 1st Haif: 3-7 42.9%  ntucky 56 • 12-3, 2-1  Player  Travis, Reid Washington, PJ Hagans, Ashton Johnson, Keldon Herro, Tyler Richards, Nick Quickley, Immanuel	2nd 2nd f f g	Total FG-FGA 2-6 1-4 7-9 6-8 1-3 1-2 4-9	3-Ptr FG-FGA 0-0 0-1 0-1 1-2 0-2 0-0 3-7	FT-FTA 1-2 1-4 1-2 2-2 2-2 0-0 1-2	Ret Off 3 5 1 0 0 0	7-25 6-12 Dound Def 9 3 3 1 6 1	28 50 ds Tot 12 8 4 1 6	.0% .0% .0%	5 3 15 15 4 2 12	1 4 1 3 0 0	TO 2 0 5 4 3 0 0	Blk 2 1 0 0 1 0 0	Stil 0 1 3 3 0 0 1 1 0 0	Dea
3F0 F1 <b>Ke</b> 22 25 02 03 14 04 05 13	5% ist Half: 5-11 45.5%  % Ist Half: 3-7 42.9%  ntucky 56 • 12-3, 2-1  Player  Travis, Reid  Washington, PJ  Hagans, Ashton  Johnson, Keldon  Herro, Tyler  Richards, Nick  Quickley, Immanuel  Baker, Jemarl	2nd 2nd f f g	Total FG-FGA 2-6 1-4 7-9 6-8 1-3 1-2 4-9 0-3	3-Ptr FG-FGA 0-0 0-1 0-1 1-2 0-2 0-0 3-7 0-3	FT-FTA 1-2 1-4 1-2 2-2 2-2 0-0 1-2 0-0	Ret Off 3 5 1 0 0 0 0	7-25 6-12 Dound Def 9 3 3 1 6 1 0	28 50 ds Tot 12 8 4 1 6 1 0 0	.0% .0% .0%	5 3 15 15 4 2 12	1 4 1 3 0 0	TO 2 0 5 4 3 0 0 0 0	Blk 2 1 0 0 1 1 0 0 0 0 0	Stil 0 1 3 3 0 0 1 1 0 0 0	Dear
3F0 F1 <b>Ke</b> 22 25 02 03 14 04 05	s is 1st Haif: 5-11 45.5% % is 1st Haif: 3-7 42.9%  ntucky 56 • 12-3, 2-1  Player  Travis, Reid Washington, PJ Hagans, Ashton Johnson, Keldon Herro, Tyler Richards, Nick Quickley, Immanuel	2nd 2nd f f g	Total FG-FGA 2-6 1-4 7-9 6-8 1-3 1-2 4-9	3-Ptr FG-FGA 0-0 0-1 0-1 1-2 0-2 0-0 3-7	FT-FTA 1-2 1-4 1-2 2-2 2-2 0-0 1-2	Ret Off 3 5 1 0 0 0	7-25 6-12 Dound Def 9 3 3 1 6 1	28 50 ds Tot 12 8 4 1 6	.0% .0% .0%	5 3 15 15 4 2 12	1 4 1 3 0 0	TO 2 0 5 4 3 0 0	Blk 2 1 0 0 1 0 0	Stil 0 1 3 3 0 0 1 1 0 0	Deal

FG % 1st Half: 3FG % 1st Half:	12-25	48.0%		d half:	10-19	52.6%	Game:	22-44	50.0%				Deadball Rehounds
FT % 1st Half:		50.0%			6-10	60.0%	Game:						2
Technical fouls: Vi Attendance: 2250		It-None.	Ken	itucky-	None.								
Score by period	5		1st	2nd	Total	7			In	Off	2nd	Fast	
Vanderbilt			30	17	47	7		Point	s Paint	T/0	Chance	Break	Bench 7
Kentucky			28	28	56	7		UK	16 32	16	10	13	14
Last FG - VU 2nd-00 Largest lead - VU by VU led for 19:52. U	12 1st	15:12. U	K by	11 2nd was t	1-05:09. ied for 0:	1:20.					- 2 times ged - 1 ti		

### GAME 18 **#8/9 KENTUCKY 76, #22/22 MISSISSIPPI STATE 55**

Official Basketball Box Score -- Game Totals -- Final Statistics

			sippi S										V
1/22	19 7 p	.m.m a	Rupp	Arei	na -	Lex	cing	ton,	Ky.				
#22/22 Mississippi State 5	5 • 14-	4, 2-3											
	Total	3-Ptr		Rel	boun	ds							
** Player	FG-FGA	FG-FGA	FT-FTA	Off	Def	Tot	PF	TP	Α	TO	Blk	Stl	П
oo Weatherspoon, Nick	2-6	0-1	4-4	0	0	0	0	8	2	4	0	1	Г
01 Perry, Reggie	2-8	1-3	3-4	3	5	8	5	8 5	0	2	1	0	
02 Peters, Lamar	2-9	1-5	0-1	0	1	1			3	2	0	2	
11 Weatherspoon, Q	8-17	0-3	3-3	2	3	5	2	19		3	0	1	
12 Woodard, Robert	1-8	0-2	2-3	6	7	13	0	4	0	1	0	0	
23 Carter, Tyson	4-11	1-4	2-3	1	1	2	1	11	0	0	0	2	
24 Ado, Abdul	0-0	0-0	0-0	1	2	3	2	0	0	3	3	0	
35 Holman, Aric	0-2	0-2	0-0	1	1	2	5	0	0	0	2	2	
Team				1	1	2							
Totals	19-61	3-20	14-18	15	21	36	18	55	5	15	6	8	2
FG % 1st Half: 10-33 30.3% 2nd	half: 9	-28 32.1	1% Gar	ne: 1	19-61	31	.1%						Des
		12 16.7			3-20		.0%					R	teb
FT % 1st Half: 5-8 62.5% 2ni	l half: 9	-10 90.0	7% Gar	ne: 1	14-18	77	.8%						-
Kentucky 76 • 15-3, 5-1													
	Total	3-Ptr			boun	ds							
** Player	FG-FGA	FG-FGA		Off	Def	Tot	PF	TP	Α	TO	Blk	Stl	
22 Travis, Reid f	1-6	0-1	3-4	4	8	12	0	5	1	3	1	1	Г
25 Washington, PJ f	9-15	3-5	0-0	2	4	6	4	21	0	2	4	0	
02 Hagans, Ashton g	2-6	0-1	1-2	1	1	2	2	5	9	4	0	2	

			Total	3-Ptr		Del	oour	do							
									1	- 1				- 1	
**	Player	_	FG-FGA							TP	A		Blk	Stl	
22	Travis, Reid	f	1-6	0-1	3-4	4	8	12	0	5	1	3	1	1	30
25	Washington, PJ	f	9-15	3-5	0-0	2	4	6	4	21	0	2	4	0	27
02	Hagans, Ashton	9	2-6	0-1	1-2	1	1	2	2	5	9	4	0	2	33
03	Johnson, Keldon	q	4-8	0-1	1-1	0	5	5	5	9	2	2	1	3	26
14	Herro, Tyler	9	5-10	3-3	5-5	0	5	5	1	18	1	2	0	1	37
04	Richards, Nick		2-5	0-0	4-8	5	1	6	3	8	0	0	1	0	10
05	Quickley, Immanuel		1-3	1-2	2-2	0	2	2	1	5	1	1	0	0	17
10	David, Jonny		0-0	0-0	0-0	0	0	0	0	0	0	0	0	0	1
13	Baker, Jemarl		0-1	0-1	0-0	0	0	0	0	0	0	1	0	0	6
23	Montgomery, E3		2-5	1-2	0-0	2	0	2	1	5	0	1	1	1	13
	Team					1	2	3							
	Totals		26-59	8-16	16-22	15	28	43	17	76	14	16	8	8	200
3FG	6 % 1st Half: 4-9 44.4%	2nc		-28 46.4 -7 57.1 -17 70.6	% Gan	ne:	8-16 16-2	50	1.1% 1.0% 1.7%						Deadball sebounds 2,1

Officials: Jeffrey Anderson, Brian Shey, Mike Nance Technical fouls: #22/22 Mississippi State-None. Kentucky-None. Attendance: 21449

core by periods	1st	2nd	Total
22/22 Mississippi State	26	29	55
entucky	34	42	76

Last FG - MS 2nd-04:26, UK 2nd-02:49. Largest lead - MS by 4 1st-18:53, UK by 21 2nd-00:33. MS led for 00:50. UK led for 38:20. Game was tied for 00:50.

Score tied - 7 times. Lead changed - 7 times.

Score tied - 3 times. Lead changed - 3 times.

### GAME 19 #8/9 KENTUCKY 71, #9/10 KANSAS 63





00	Garrett, Marcus	1-9	0-2	2-2	1	4	5	4	4	0	3	1	2	32
01	Lawson, Dedric	7-18	2-3	4-4	4	11	15	4	20	2	1	1	1	39
05	Grimes, Quentin	5-9	3-5	0-2	0	1	1	3	13	2	1	0	0	29
11	Dotson, Devon	4-10	1-4	0-0	0	3	3	5	9	4	1	0	0	33
13	Lawson, KJ	0-1	0-0	0-0	0	0	0	1	0	0	0	0	0	3
24	Vick, Lagerald	4-9	2-5	0-0	1	5	6	3	10	1	1	0	1	35
	Aqbaji, Ochai	2-6	1-4	2-2	2	0	2	0	7	0	1	0	0	21
33	McCormack, David	0-1	0-0	0-1	1	2	3	1	0	0	0	0	0	8
	Team				0	1	1							
	Totals	23-63	9-23	8-11	9	27	36	21	63	9	8	2	4	200
3FG	% 1st Half: 3-10 30.0% 2n	d half: 10 d half: 6 d half: 4		2% Gan		9-23 8-11	39	.5% .1% .7%						Deadbai ebound 1

Ke	ntucky 71 • 16-3, 5-1														
			Total	3-Ptr			bour								
	Player		FG-FGA	FG-FGA	FT-FTA	Off	Def	Tot	PF	TP	Α	TO	Blk	Stl	Min
22	Travis, Reid	f	7-11	0-0	4-6	7	5	12	3	18	0	1	0	0	28
25	Washington, PJ	f	7-17	0-4	6-8	3	10	13	1	20	1	0	2	1	36
02	Hagans, Ashton	g	4-11	1-3	3-5	1	1	2	1	12	8	4	0	3	35
03	Johnson, Keldon	9	5-9	3-4	2-2	2	8	10	3	15	0	0	0	0	32
14	Herro, Tyler	g	2-9	0-4	2-2	0	5	5	1	6	4	3	0	0	38
04	Richards, Nick		0-1	0-0	0-0	0	1	1	1	0	1	1	5	0	9
05	Quickley, Immanuel		0-3	0-2	0-0	0	1	1	0	0	0	2	0	0	11
13	Baker, Jemarl		0-1	0-0	0-0	0	1	1	0	0	0	0	0	0	4
23	Montgomery, E3		0-2	0-1	0-0	2	0	2	3	0	0	0	1	0	7
	Team					2	0	2							
	Totals		25-64	4-18	17-23	17	32	49	13	71	14	11	8	4	200
3FG	% 1st Half: 13-39 33.3% % 1st Half: 0-8 0.0% % 1st Half: 4-6 66.7%	2nd	half: 12 half: 4- half: 13	10 40.0	1% Gan	ne: i	4-18	22	.1% .2% .9%						Deadball ebounds 1,1

Officials: Joe Lindsay, Keith Kimble, Todd Austin Technical fouls: #9/10 Kansas-None. Kentucky-None.

Score by periods	1st	2nd	Total		In
#9/10 Kansas	33	30	63	Points	Pair
Kentucky	30	41	71	KU UK	20 38

Last FG - KU 2nd-00:20, UK 2nd-03:15. Largest lead - KU by 10 1st-09:45, UK by 10 2nd-02:23. KU led for 15:37. UK led for 18:58. Game was tied for 05:25.



### GAME 22 #5/5 KENTUCKY 76, SOUTH CAROLINA 48



Official Basketball Box Score - Game Totals -- Final Statistics
South Carolina vs Kentucky
2/5/19 7 p.m. at Rupp Arena - Lexington, Ky.

		Total	3-Ptr			oour								
	Player	FG-FGA	FG-FGA	FT-FTA	Off	Def	Tot	PF	TP	Α	TO	Blk	Stl	Min
21	Kotsar, Maik r	2-4	0-0	0-2	1	2	3	3	4	2	2	0	0	27
24	Bryant, Keyshawn r	2-5	1-1	1-2	0	4	4	1	6	1	5	0	1	21
30	Silva, Chris r	1-4	0-1	2-4	1	3	4	4	4	0	2	0	1	15
00	Lawson, A.J. g	6-14	0-2	0-0	2	2	4	2	12	1	3	0	0	31
04	Campbell, Tre g	4-8	3-4	1-2	0	0	0	0	12	1	0	0	1	25
02	Gravett, Hassani	1-6	0-3	0-0	0	4	4	1	2	2	3	0	0	30
13	Haase, Felipe	2-8	1-4	1-2	3	0	3	3	6	2	3	1	0	30
20	Frink, Alanzo	1-2	0-0	0-2	1	1	2	5	2	0	0	1	2	8
23	Hinson, Evan	0-2	0-2	0-0	0	1	1	0	0	1	1	0	1	13
	Team				1	1	2							
	Totals	19-53	5-17	5-14	9	18	27	19	48	10	19	2	6	200

### FG % 1st Half: 11-24 45.8% 2nd half: 8-29 27.6% Game: 19-53 35.8% 3FG % 1st Half: 4-7 57.1% 2nd half: 1-10 10.0% Game: 5-17 29.4% ET % 1-14 Half: 2-7 29.6% 2nd half: 2-7 42.9% Game: 5-17 29.4% ET % 1-14 Half: 2-7 42.9% Game: 5-14 25.7%

Ke	ntucky 76 • 19-3, 8-1														
			Total	3-Ptr		Re	bour	ds							
	Player		FG-FGA	FG-FGA	FT-FTA	Off	Def	Tot	PF	TP	Α	TO	Blk	Stl	Min
22	Travis, Reid	f	2-7	0-1	7-8	6	3	9	3	11	0	1	0	3	22
25	Washington, PJ	f	6-16	2-4	6-7	3	2	5	1	20	1	2	0	2	28
02	Hagans, Ashton	g	1-3	0-1	0-1	0	0	0	2	2	4	6	0	3	28
03	Johnson, Keldon	9	2-9	0-3	5-6	2	4	6	0	9	0	0	0	0	31
14	Herro, Tyler	g	5-11	1-3	0-0	0	3	3	2	11	1	1	0	0	29
04	Richards, Nick		2-2	0-0	0-0	2	2	4	4	4	0	1	0	1	11
05	Quickley, Immanuel		0-3	0-1	3-4	0	3	3	0	3	4	1	0	1	19
10	David, Jonny		0-0	0-0	0-0	0	0	0	0	0	0	0	0	0	1
13	Baker, Jemarl		2-3	1-2	0-0	0	3	3	1	5	0	0	0	0	11
23	Montgomery, EJ		5-7	1-1	0-1	5	8	13	4	11	1	2	1	1	20
	Team					3	- 1	4							

Team 3 1 4 Totals 25-61 5-16 21-27 21 29 50 17 76 11 14 1 11 200 

Officials: Joe Lindsay, Pat Driscoll, Byron Jarrett Technical fouls: South Carolina-None. Kentucky-None.

re by periods	1st	2nd	Total		In	Off	2nd	Fast
th Carolina	28	20	48	Points SC	Paint 22	T/O	Chance	Break
ntucky	39	37	76	UK	30	26	18	2

Largest lead - SC by 4 1st-12:05, UK by 29 2nd-03:23.

Color for 09:01 UK led for 29:53. Game, was field for 02:06.

### **GAME 25** #5/5 KENTUCKY 86, #1/1 TENNESSEE 69





		Total	3-Ptr		Rel	bour	ds							
••	Player	FG-FGA	FG-FGA	FT-FTA	Off	Def	Tot	PF	TP	Α	TO	Blk	Stl	Min
10	Bone, Jordan	8-13	3-4	0-0	0	1	1	4	19	6	3	0	0	34
01	Turner, Lamonte	2-11	0-7	0-0	1	2	3	4	4	3	1	0	1	36
02	Williams, Grant	3-4	2-2	8-9	3	5	8	3	16	2	3	0	2	35
15	Schofield, Admiral	7-18	1-6	2-3	2	4	6	5	17	0	1	0	0	31
10	Fulkerson, John	1-1	0-0	1-2	0	2	2	1	3	0	0	1	0	9
11	Alexander, Kyle	1-3	0-0	2-2	2	1	3	5	4	0	0	0	0	18
13	Johnson, Jalen	0-1	0-1	0-0	0	0	0	0	0	0	0	0	0	2
15	Walker, Derrick	0-0	0-0	0-0	0	0	0	0	0	0	0	0	0	2
23	Bowden, Jordan	1-7	0-4	1-2	1	0	1	3	3	0	1	0	1	27
35	Pons, Yves	1-1	1-1	0-0	0	0	0	0	3	0	0	0	0	6
	Team				0	2	2							
	Totals	24-59	7-25	14-18	9	17	26	25	69	11	9	1	4	200

3F0	5 % 1st Haif: 14-30 46.7% 5 % 1st Haif: 3-11 27.3% f % 1st Haif: 0-0 0.0%	2nc	half: 4 half: 4	14 28.6	% Gan	ne: . ne:	7-25	28	1.7% 1.0% 1.8%						ebound 3,2
Ke	ntucky 86 • 21-4, 10	-2	Total	3-Ptr		Dal	hour	urle							
	Player			FG-FGA	FT-FTA				PF	TP	Α	то	Blk	Sti	Min
22	Travis, Reid	f	2-4	0-0	7-10	3	5	8	3	11	1	2	2	0	33
25	Washington, PJ	f	9-12	1-2	4-7	2	3	5	2	23	1	1	2	2	31
02	Hagans, Ashton	g	3-6	0-1	3-5	0	2	2	1	9	7	1	0	2	36
03	Johnson, Keldon	g	8-14	3-6	0-0	1	3	4	1	19	1	2	0	1	33
14	Herro, Tyler	9	3-11	1-3	8-9	2	11	13	0	15	3	1	0	1	32
04	Richards, Nick		1-1	0-0	1-2	2	0	2	4	3	0	1	1	0	6
05	Quickley, Immanuel		0-0	0-0	0-0	0	0	0	2	0	1	2	0	0	12
13	Baker, Jemarl		0-2	0-1	0-0	0	0	0	0	0	0	0	1	0	8
23	Montgomery, EJ		3-3	0-0	0-0	1	3	4	2	6	0	0	0	0	9

29-53 5-13 23-33 12 27 39 15 86 14 11 6 6 200 FG % 1st Half: 16-27 59.3% 2nd half: 13-26 50.0% Game: 29-53 54.7% Deadball 3f6 thalf: 4-9 44.4% 2nd half: 1-4 25.0% Game: 51-3 38.5% Rabounds FT % 1st Half: 1-4 25.0% 2nd half: 22-29 75.9% Game: 23-33 69.7% 3

Officials: Doug Sirmons, Lee Cassell, Ron Groover Technical fouls: #1/1 Tennessee-None. Kentucky-None.

Score by periods	1st	2nd	Tota
#1/1 Tennessee	31	38	69
Kentucky	37	49	86

| In Off 2nd Fast | Points Paint T/O Chance Break Bench | UT 20 18 14 4 69 | UK 36 11 17 6 9 Score tied - 0 times. Lead changed - 1 time.

### **GAME 20 #7/6 KENTUCKY 87, VANDERBILT 52**

Kentucky 87 • 17-3, 6-1 SEC

	Player		FG-FGA	FG-FGA	FT-FTA	Off	Def	Tot	PF	TP	A	TO	Blk	StI	Min
22	Travis, Reid	f	0-1	0-0	1-2	0	3	3	2	1	0	1	1	0	21
25	Washington, PJ	f	9-15	3-3	5-6	4	8	12	1	26	2	2	0	3	29
02	Hagans, Ashton	9	3-5	1-2	0-0	1	5	6	3	7	8	1	0	1	30
03	Johnson, Keldon	g	3-6	3-4	2-2	0	0	0	3	11	2	1	0	0	23
14	Herro, Tyler	g	6-13	0-3	0-0	0	3	3	0	12	2	1	0	3	29
04	Richards, Nick		4-5	0-0	6-10	0	1	1	3	14	0	0	4	0	19
05	Quickley, Immanuel		2-5	1-3	1-1	0	2	2	3	6	1	0	0	0	18
10	David, Jonny		0-0	0-0	0-0	0	0	0	0	0	0	0	0	0	1
13	Baker, Jemarl		2-2	2-2	0-0	0	1	1	3	6	1	0	0	0	19
23	Montgomery, E3		1-2	0-0	2-2	1	0	1	2	4	2	0	1	0	11
	Team					0	0	0				1			
	Totals		30-54	10-17	17-23	6	23	29	20	87	18	7	6	7	200
3FC	6 % 1st Half: 17-33 51.5% 6 % 1st Half: 5-10 50.0% 6 % 1st Half: 6-7 85.7%	2nc		-21 61.9 -7 71.4 -16 68.8	% Gan	ne:	30-54 10-17 17-23	7 58	.6% .8% .9%						Deadball sebounds 4,1

			Total	3-Ptr			boun	ds .							
	Player		FG-FGA	FG-FGA	FT-FTA	Off	Def	Tot	PF	TP	A	TO	Blk	Stl	Mir
01	Wetzell, Yanni	f	2-5	0-1	1-2	0	0	0	5	5	0	1	0	1	15
11	Shittu, Simisola	f	0-5	0-1	0-2	2	4	6	2	0	1	4	0	0	29
24	Nesmith, Aaron	f	5-9	4-6	0-0	0	3	3	3	14	3	3	1	0	38
32	Ryan, Matt	f	4-10	4-9	0-0	0	3	3	2	12	0	4	0	0	27
00	Lee, Saben	9	4-9	1-3	6-9	1	3	4	0	15	5	3	0	0	38
02	Toye, Joe		0-2	0-0	0-0	0	1	1	3	0	0	1	0	1	16
03	Evans, Maxwell		0-1	0-1	0-0	0	1	1	0	0	0	1	0	0	9
13	Moyer, Matthew		1-3	0-2	1-3	2	1	3	1	3	1	0	0	0	13
15	Brown, Clevon		1-2	0-1	1-2	1	3	4	3	3	0	2	2	0	15
	Team					3	1	4				1			
	Totals		17-46	9-24	9-18	9	20	29	19	52	10	20	3	2	200

FG % 1st Half: 5-20 25.0% 2nd half: 12-26 46.2% Game: 17-46 37.0% 3FG % 1st Half: 2-11 18.2% 2nd half: 7-13 53.8% Game: 9-24 37.5% FT % 1st Half: 3-5 60.0% 2nd half: 6-13 46.2% Game: 918 50.0% Officials: Michael Stephens, Tony Greene, Owen Short Technical fouls: Kentucky-None. Vanderbilt-None.

Score by periods	1st	2nd	Total
Kentucky	45	42	87
Vanderbilt	15	37	52

| In Off 2nd Fast | Points | Paint T/O Chance Break Bench UK 32 24 7 10 30 | VU 12 9 5 4 6

Last FG - UK 2nd-00:28, VU 2nd-00:36. Largest lead - UK by 38 2nd-09:11, VU by 1 1st-18:13. IIK led for 37:19. VU led for 01:22. Game was tied for 01:19.

### Score tied - 1 time. Lead changed - 4 times.

### **GAME 23** #5/5 KENTUCKY 71, RV/#21 MISSISSIPPI STATE 67



ficial Basketball Box Score -- Game Totals -- Final Statis Kentucky vs RV/#21 Mississippi State

### Kentucky 71 • 20-3 (9-1 SEC)

		lotai	3-Ptr		. ĸe	pour	ius .								
	Player	FG-FGA	FG-FGA	FT-FTA	Off	Def	Tot	PF	TP	Α	TO	Blk	StI	Min	
22	Travis, Reid f	4-9	0-1	0-0	2	6	8	4	8	1	1	2	1	33	
25	Washington, PJ r	9-13	3-3	2-4	1	2	3	5	23	1	1	1	0	24	
02	Hagans, Ashton g	2-5	1-3	3-5	2	2	4	1	8	9	3	0	1	35	
03	Johnson, Keldon g	4-10	1-3	4-4	0	7	7	3	13	0	1	0	1	28	
14	Herro, Tyler g	5-9	2-4	0-0	0	2	2	0	12	1	1	0	0	33	
04	Richards, Nick	1-3	0-0	0-0	1	0	1	2	2	0	1	1	0	7	
05	Quickley, Immanuel	0-2	0-1	0-0	0	1	1	0	0	0	0	0	0	12	
13	Baker, Jemarl	1-3	0-2	1-2	0	0	0	0	3	1	0	0	1	12	
23	Montgomery, EJ	1-3	0-1	0-2	4	3	7	3	2	0	1	0	0	16	
	Team				1	1	2								
	Totals	27-57	7-18	10-17	11	24	35	18	71	13	9	4	4	200	
3FG	6 % 1st Half: 5-11 45.5% 2n		-27 40.7 -7 28.6 -13 53.8	5% Gan	ne: i	7-18	38	.4% .9% .8%						Deadball sebounds 4,1	

RV/#21 Mississippi State 67 • 16-7 (4-6 SEC)

		Total	3-Ptr			our	ds							
**	Player	FG-FGA	FG-FGA	FT-FTA	Off	Def	Tot	PF	TP	Α	TO	Blk	StI	Min
00	Weatherspoon, Nick	4-8	0-0	1-2	0	2	2	4	9	3	1	1	0	26
01	Perry, Reggie	1-3	0-1	2-2	3	3	6	4	4	0	1	1	1	23
02	Peters, Lamar	6-13	4-6	0-0	1	2	3	3	16	2	2	0	2	34
11	Weatherspoon, Q	4-12	3-6	3-4	2	2	4	1	14	1	3	0	3	35
12	Woodard, Robert	3-6	0-1	3-4	0	5	5	2	9	1	0	2	1	24
23	Carter, Tyson	3-6	0-1	0-0	0	0	0	0	6	0	1	0	0	20
24	Ado, Abdul	1-2	0-0	4-5	1	3	4	4	6	0	1	2	0	26
35	Holman, Aric	1-3	0-1	1-1	0	3	3	1	3	0	0	0	0	12
	Team				1	0	1							
	Totals	23-53	7-16	14-18	8	20	28	19	67	- 7	9	- 6	7	200
3FC	FG % 1st Half: 11-23 47.8% 2nd half: 12-30 40.0% Game: 23-53 43.4% Deadball 3FG % 1st Half: 0-4 0.0% 2nd half: 7-12 58.3% Game: 7-16 43.8% Rebounds Ff % 1st Half: 3-4 75.0% 2nd half: 11-14 78.6% Same: 14-18 77.8% 1,2													

Officials: Don Daily, Chuck Jones, Owen Shortt Technical fouls: Kentucky-Washington, PJ. RV/#21 Mississippi State-Perry,

Score by periods	1st	2nd	Total
Kentucky	40	31	71
RV/#21 Mississippi State	25	42	67



Largest lead - UK by 18 2nd-16:34, MS by 2 1st-19:10. UK led for 32:40. MS led for 03:18. Game was tied for 04:02.

### **GAME 26** #4/4 KENTUCKY 66, MISSOURI 58



Kentucky 66 • 22-4 (11-2)

Kentucky vs Missouri 2/19/19 9 p.m. ET at Mizzou Arena

		Total	3-Ptr		Re	bour	ıds							
	Player	FG-FGA	FG-FGA	FT-FTA	Off	Def	Tot	PF	TP	A	TO	Blk	Stl	
02	Hagans, Ashton	3-5	2-4	4-4	0	0	0	2	12	2	4	0	0	33
03	Johnson, Keldon	1-6	0-2	3-3	2	4	6	2	5	1	0	0	1	35
14	Herro, Tyler	4-9	2-6	8-8	0	5	5	0	18	2	1	0	1	35
22	Travis, Reid	1-3	0-1	1-1	0	2	2	3	3	1	2	0	1	13
25	Washington, PJ		2-4	2-4	1	7	8	2	18	3	3	1	0	37
04	Richards, Nick	3-3	0-0	1-1	3	1	4	2	7	0	1	0	0	13
05	Quickley, Immanuel	1-2	1-2	0-0	0	0	0	0	3	1	0	0	0	11
13	Baker, Jemarl	0-0	0-0	0-1	0	1	1	1	0	0	1	0	0	7
23	Montgomery, EJ	0-1	0-0	0-0	0	1	1	4	0	0	0	2	0	16
	Team				0	1	1				2			
	Totals	20-42	7-19	19-22	6	22	28	16	66	10	14	3	3	200
FC	% 1st Half: 15-30 50.0% 2	d half: 5	-12 41.3	7% Gar	ne: :	20-42	2 47	.6%						Deadball

FG % 1st Half: 5-14 35.7% 2nd half: 2-5 40.0% Game: 20-42 47.6% FT % 1st Half: 6-8 75.0% 2nd half: 13-14 92.9% Game: 19-22 86.4%

		Total	3-Ptr		Rel	boun	ds .							
,	Player	FG-FGA	FG-FGA	FT-FTA	Off	Def	Tot	PF	TP	A	TO	Blk	Stl	М
0	WATSON, Torrence	2-6	2-6	0-0	0	0	0	4	6	0	0	0	0	1
	PINSON, Xavier	1-3	1-2	2-2	0	1	1	1	5	2	3	0	0	1
2	SANTOS, K.J.	0-0	0-0	0-0	0	1	1	0	0	0	0	0	0	1
	SUGGS, Ronnie	5-9	3-5	0-0	2	2	4	2	13	0	1	0	1	2
	PICKETT, Javon	4-7	1-2	0-0	1	2	3	5	9	2	2	0	1	2
	SMITH, Mitchell	1-2	0-1	0-0	0	2	2	0	2	0	0	0	0	
	SMITH, Mark	0-7	0-5	0-0	0	2	2	0	0	2	0	0	0	2
	NIKKO, Reed	1-2	0-0	0-0	0	1	1	1	2	0	1	0	0	1
	GEIST, Jordan	4-10	2-4	1-2	3	3	6	2	11	4	3	0	2	3
8	TILMON, Jeremiah	3-8	0-0	0-1	5	2	7	4	6	1	2	0	0	2
	PURYEAR, Kevin	1-5	0-2	2-2	2	0	2	2	4	0	0	0	0	1
	Team				3	2	5							
	Totals	22-59	9-27	5-7	16	18	34	21	58	11	12	0	4	20

FG % 1st Half: 8-26 30.8% 2nd half: 14-33 42.4% Game: 22-59 37.3% 3FG % 1st Half: 2-9 22.2% 2nd half: 7-18 38.9% Game: 9-27 33.3% FT % 1st Half: 5-6 83.3% 2nd half: 0-1 0.0% Game: 5-7 71.4% Officials: Michael Stephens, Don Daily, Pat Adams Technical fouls: Kentucky-None. Missouri-None. Attendance: 10703

Last FG - UK 2nd-06:57, MIZ 2nd-00:14. Largest lead - UK by 20 2nd-16:01, MIZ by 3 1st-19:31. UK led for 37:43, MIZ led for 00:42. Game, was tied for 01:35

In Off 2nd Fast
Points Paint T/O Chance Break Bench
UK 22 18 10 2 10
MIZ 20 18 15 2 58 Score tied - 1 time. Lead changed - 3 times.

### GAME 21 #7/6 KENTUCKY 65, FLORIDA 54

Official Basketball Box Score – Game Totals – Final Statistics

Kentucky vs Florida

2/2/19 4 p.m. at Exactech Arena - Gainesville, Fla.



Kentucky 65 • 18-3, 7-1 SEC Kentu...

### Player

| Travis, Reid
| Washington, Pl
| Hagns, Ashton
| Johnson, Keldon
| Herro, Tyler
| Richards, Nick
| Glaker, Jeman
| Baker, Jeman
| Montroomery, El
| "Ash Total 3-Ptr Rebunds | Total 2-Ptr | Total 2-

FG % 1st Half: 12-34 35.3% 2nd half: 11-22 50.0% Game: 23-56 41.1% 3FG % 1st Half: 3-14 21.4% 2nd half: 3-7 42.9% Game: 3-6-21 28.6% FT % 1st Half: 2-2 10.00 2 nd half: 11-14 78.6% Game: 13-16 81.3% 

22-63 5-19 5-10 12 22 34 15 54 7 9 6 7 200 FG % 1st Half: 13-30 43.3% 2nd half: 9-33 27.3% Game: 22-63 34.9% 3FG % 1st Half: 4-10 40.0% 2nd half: 1-9 11.1% Game: 5-19 26.3% FT % 1st Half: 3-5 60.0% 2nd half: 2-5 40.0% Game: 5-10 50.0%

Officials: Doug Shows, Todd Austin, Wil Howard Technical fouls: Kentucky-None. Florida-None. Attendance: 10763

Score by periods	1st	2nd	Total	
Kentucky	29	36	65	
Florida	33	21	54	

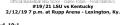
Last FG - UK 2nd-01:29, UF 2nd-00:25. Largest lead - UK by 11 2nd-00:43, UF by 11 2nd-13:59. IIK last for 07:17. UF led for 31:25. Game was tied for 01:18.

In Off 2nd Fast
Points Paint T/O Chance Break Bench
UK 26 10 10 4 9
UF 30 14 8 2 13 Score tied - 4 times. Lead changed - 7 times.

### GAME 24 #19/21 LSU 73, #5/5 KENTUCKY 71



Team



#19/21 LSU 73 • 20-4, 10-1



FG % 1st Half: 9-27 33.3% 2nd half: 15-29 51.7% Game: 24-56 42.9% 3FG % 1st Half: 5-13 38.5% 2nd half: 1-8 12.5% Game: 6-21 28.6% FT% 1st Half: 9-11 81.8% 2nd half: 10-11 90.9% Game: 19-22 86.4%

Kentucky 71 • 20-4, 9-2

Total 3-Ptr | Freehouses | Total 3-Ptr | Freehouses | Total 3-Ptr | Total 97 berton | Ptr | Ptr | A TO Bik Sel Min | Total 97 berton | Ptr | Total 97

FG % 1st Half: 14-30 46.7% 2nd half: 11-30 36.7% Game: 25-60 41.7% 3FG % 1st Half: 2-8 25.0% 2nd half: 3-11 27.3% Game: 5-19 26.3% FT % 1st Half: 10-14 71.4% 2nd half: 6-9 66.7% Game: 16-23 69.6% Officials: Joe Lindsay, Tony Greene, Patrick Evans Technical fouls: #19/21 LSU-None. Kentucky-None.

Score by periods	1st	2nd	Total
#19/21 LSU	32	41	73
Kentucky	40	31	71

In Off 2nd Fast
Points Paint T/O Chance Break Bench
LSU 30 7 12 6 73
IIK 34 6 17 4 10

### **GAME 27 #4/4 KENTUCKY 80, AUBURN 53**





Team Totals 19-58 8-27 7-11 8 16 24 12 53 8 9 1 6 200

FG % 1st Half: 12-32 37.5% 2nd half: 7-26 26.9% Game: 19-58 32.8% 3FG % 1st Half: 4-13 30.8% 2nd half: 4-14 28.6% Game: 8-27 29.6% FT% 1st Half: 3-3 10.00 2nd half: 4-8 50.0% Game: 7-11 63.6% Kentucky 80 • 23-4, 12-2

Total 3-Ptr Rebounds | Total 3-Ptr | Total 3-Ptr | Total 3-Ptr | Total 5-Ptr | Total 5 FG % 1st Half: 17-28 60.7% 2nd half: 13-27 48.1% Game: 30-55 54.5% 3FG % 1st Half: 9-17 52.9% 2nd half: 2-7 28.6% Game: 11-24 45.8% FT % 1st Half: 2-2 100.0 2nd half: 7-10 70.0% Game: 9-12 75.0%

Last FG = AU 2nd-00:13, UK 2nd-00:43. Largest lead = AU by 2 1st-19:44, UK by 33 2nd-10:52. AU led for 02:26. UK led for 37:18. Game was tied for 00:16.

| In Off 2nd Fast | Points | Paint T/O Chance Break Bench AU 22 7 6 2 53 | UK 30 13 14 10 11 Score tied - 0 times. Lead changed - 3 times.



### **GAME 28 #4/4 KENTUCKY 70, ARKANSAS 66**

# Arkansas vs Kentucky 2/26/19 9 p.m. at Rupp Arena - Lexington, Ky. Total 3-Ptr Rebounds (Fig. Fac.) 3-Ptr (Fig. Fac.) 4-Ft - 10 (Pt - 10 tr - 10 Team FG % 1st Half: 14-32 43.8% 2nd half: 9-29 31.0% Game: 23-61 37.7% 3FG % 1st Half: 5-10 50.0% 2nd half: 5-10 50.0% Game: 10-20 50.0% FT % 1st Half: 6-7 85.7% 2nd half: 4-8 50.0% Game: 10-15 66.7%

Ke	ntucky 70 • 24-4, 13-	2													
			Total	3-Ptr		Re	bour	ıds .							
	Player		FG-FGA	FG-FGA	FT-FTA	Off	Def	Tot	PF	TP	Α	TO	Blk	Stl	Min
23	Montgomery, E3	f	1-1	0-0	0-0	1	2	3	4	2	0	2	0	0	12
25	Washington, PJ	f	2-7	0-2	5-10	0	6	6	2	9	1	1	2	2	35
02	Hagans, Ashton	9	2-4	1-2	2-2	0	2	2	3	7	4	3	0	0	36
03	Johnson, Keldon	g	5-14	0-1	3-6	3	3	6	2	13	3	3	1	0	37
14	Herro, Tyler	9	9-10	5-6	6-6	0	4	4	1	29	3	1	1	2	36
04	Richards, Nick		2-4	0-0	3-4	5	10	15	4	7	0	2	3	0	25
05	Quickley, Immanuel		0-1	0-1	2-2	0	1	1	2	2	1	2	0	0	15
13	Baker, Jemarl		0-1	0-1	1-2	0	0	0	1	1	0	1	0	0	4
	Team					0	3	3							
	Totals		21-42	6-13	22-32	9	31	40	19	70	12	15	7	4	200

FG % 1st Half: 9-20 45.0% 2nd half: 12-22 54.5% Game: 21-42 50.0% 3FG % 1st Half: 3-7 42.9% 2nd half: 3-6 50.0% Game: 61-3 46.2% FT % 1st Half: 7-12 58.3% 2nd half: 15-20 75.0% Game: 22-32 68.8%

Officials: Mike Nance, Ted Valentine, Brian O'Connell Technical fouls: Arkansas-None. Kentucky-None.

Score by periods	1st	2nd	Total
Arkansas	39	27	66
Kentucky	28	42	70

Last FG - AR 2nd-00:12, UK 2nd-01:55. Largest lead - AR by 15 2nd-18:22, UK by 6 2nd-02:41. AR led for 24:46. UK led for 12:37. Game was tied for 02:16.

Points AR	In Paint 22	Off T/O 16	2nd Chance 9	Fast Break 2	Bench 17
UK	24	11	8	6	10
			- 2 times oed - 2 tir		

### GAME 31 #6/6 KENTUCKY 66, FLORIDA 57





		Lotal	3-Ptr		Rel	ooun	ıds							
	Player	FG-FGA	FG-FGA	FT-FTA	Off	Def	Tot	PF	TP	A	TO	Blk	Stl	Min
00	Okauru, Mike	2-4	1-3	1-2	0	1	1	1	6	1	0	0	1	18
01	Johnson, Chase	1-8	0-2	1-2	0	0	0	4	3	8	1	0	0	37
02	Nembhard, Andrew	6-16	0-5	1-2	2	4	6	3	13	1	1	0	1	33
03	Hudson, Jalen	1-6	1-4	0-0	0	3	3	0	3	1	2	0	1	24
05	Allen, KeVaughn	2-4	1-3	0-0	0	1	1	1	5	0	0	0	1	24
10	Locke, Noah	1-2	0-0	0-0	1	4	5	5	2	0	0	0	0	11
11	Johnson, Keyontae	8-9	0-0	3-4	2	3	5	3	19	2	0	2	0	32
13	Hayes, Kevarrius	3-5	0-1	0-1	0	1	1	2	6	1	0	0	1	13
14	Krause, Mak	0-0	0-0	0-0	0	0	0	2	0	0	1	0	0	8
	Team				0	1	1				1			
	Totals	24-54	3-18	6-11	5	18	23	21	57	14	6	2	5	200
		i half: 11 i half: 1	1-27 40.7 1-9 11.1		ne: 2	4-54 3-18		.4% .7%						Deadba eboun

Ke	ntucky 66 • 26-5, 15-	3													
			Total	3-Ptr			bour								
	Player		FG-FGA	FG-FGA	FT-FTA	Off	Def	Tot	PF	TP	Α	TO	Blk	Stl	Min
23	Montgomery, EJ	f	0-2	0-0	0-1	4	3	7	4	0	0	0	1	1	28
25	Washington, PJ	f	6-14	0-2	3-3	3	6	9	2	15	1	4	0	0	38
02	Hagans, Ashton	9	3-6	1-2	7-9	0	3		3	14	2	3	0	1	30
10	David, Jonny	g	0-0	0-0	0-0	0	0	0	0	0	0	0	0	0	1
14	Herro, Tyler	9	6-11	0-1	4-4	0	6	6	1	16	2	0	0	1	38
03	Johnson, Keldon		4-8	1-1	5-7	1	6	7	1	14	3	2	1	0	34
04	Richards, Nick		0-1	0-0	3-4	2	0	2	1	3	0	0	0	0	9
05	Quickley, Immanuel		0-3	0-0	4-4	0	3	3	3	4	1	1	0	0	20
13	Baker, Jemarl		0-1	0-1	0-0	0	0	0	2	0	0	0	0	0	2
	Team					1	1	2				1			
	Totals		19-46	2-7	26-32	11	28	39	17	66	9	11	2	3	200

FG % 1st Half: 9-22 40.9% 2nd half: 10-24 41.7% Game: 19-46 41.3% 3FG % 1st Half: 2-4 50.0% 2nd half: 0-3 0.0% Game: 2-7 28.6% FT% 1st Half: 10-13 76.9% 2nd half: 16-19 84.2% Game: 25-22 81.3% Officials: Don Daily, Mike Nance, Rob Rorke Technical fouls: NR/RV Florida-None. Kentucky-None.

Score by periods	1st	2nd	Total		In	Off	2nd
NR/RV Florida	31	26	57	Points	Paint 32	T/0	Chan
Kentucky	30	36	66	UK	22	10	11
Last FG - UF 2nd-00:09, UK Largest lead - UF by 3 1st-0 UF led for 06:32, UK led for	1:25. UK by :	12 2nd	05:47.				- 4 tim

### **GAME 34 #7/7 KENTUCKY 79, ABILENE CHRISTIAN 44**

			Abi	tball Box 5 lene Ch p.m. at Vel	ristian	vs I	Ken	tuc	ky						4
															ζ.
Ab	ilene Christian 44 • 27	7-7	Total	3-Ptr		Rel	20110	de							
	Player		FG-FGA	FG-FGA	FT-FTA	Off	Def	Tot	PF	TP	Α	то	Blk	Stl	Min
01	Jaren Lewis	f	7-12	1-2	2-4	2	3	5	1	17	3	3	2	1	35
15	Havden Farguhar	f	3-7	2-6	0-0	0	0	0	3	8	1	0	0	0	18
00	Jaylen Franklin	a	4-10	1-2	0-2	0	0	0	2	9	3	1	1	2	35
04	Damien Daniels	a	0-5	0-3	1-2	0	3	3	3	1	1	2	0	2	26
05	Payten Ricks	9	3-11	1-9	2-2	0	2	2	2	9	0	1	0	3	36
11	Tobias Cameron		0-0	0-0	0-0	0	0	0	1	0	0	0	0	0	2
14	Trey Lenox		0-2	0-1	0-0	0	1	1	1	0	0	0	0	0	20
22	Chase Cobb		0-0	0-0	0-0	0	0	0	0	0	0	0	0	0	0+
32	Joe Pleasant		0-3	0-0	0-0	0	2	2	1	0	1	2	0	0	13
33	Paul Hiepler		0-0	0-0	0-0	0	0	0	0	0	0	0	0	0	0+
34	Kolton Kohl		0-3	0-0	0-0	1	3	- 4	1	0	0	0	0	1	13
42	Clay Gayman		0-0	0-0	0-0	0	0	0	1	0	0	0	0	0	2
	Team					0	0	0				1			
	Totals		17-53	5-23	5-10	3	14	17	16	44	9	10	3	9	200
3F0	5 % 1st Half: 5-26 19.2% 5 % 1st Half: 2-11 18.2% F % 1st Half: 1-3 33.3%	2nd	half: 3	-27 44.4 -12 25.0 -7 57.1	1% Gar	ne: 1 ne: ne:	5-23	21	.1% .7% i.0%						
3F0	5 % 1st Half: 2-11 18.2%	2nd	half: 3 half: 4	-12 25.0 -7 57.1	1% Gar	ne: ne:	5-23 5-10	50	.7%						ebound
F Ke	5 % 1st Half: 2-11 18.2% F % 1st Half: 1-3 33.3%	2nd	half: 3 half: 4	12 25.0	1% Gar 1% Gar	ne: ne: Rel	5-23 5-10 soun	21 50 ds	.7%	TP	A	то	Blk		ebound
F Ke	3 % 1st Half: 2-11 18.2% 1 % 1st Half: 1-3 33.3% antucky 79 ◆ 28-6 Player  Travis, Reid	2nd	half: 3 half: 4 Total FG-FGA 8-10	12 25.0 -7 57.1 3-Ptr FG-FGA 0-1	% Gar % Gar FT-FTA 2-2	Rel Off	5-23 5-10 soun Def	ds Tot	.7% i.0%	18	1	3	0	Sti 0	Min 26
3F0 F Ke	5% 1st Half: 2-11 18.2% 1% 1st Half: 1-3 33.3% ntucky 79 • 28-6 Player Travis, Reid Montgomery, EJ	2nd 2nd	Total FG-FGA 8-10	3-Ptr FG-FGA 0-1 0-0	% Gar % Gar FT-FTA 2-2 1-3	Rel Off 4	5-23 5-10 soun Def 5	21 50 ds Tot 9	.7% 1.0% PF 3 4	18	1	3	0	Sti 0	Min 26 23
3F0 F Ke 22 23	3% Lat Halft: 2-11 18.2% 1% Lat Halft: 1-3 33.3% ntucky 79 • 28-6 Player Travis, Reid Montgomery, EJ Hagans, Ashton	2nd 2nd	Total FG-FGA 8-10 1-5 1-2	3-Ptr FG-FGA 0-1 0-0 0-0	FT-FTA 2-2 1-3 2-2	Rei Off 4 4	5-23 5-10 coun Def 5 7	21 50 ds Tot 9	.7% i.0% PF 3 4 3	18 3 4	1 4	2	0	Sti 0 1	Min 26 23 25
3F0 F Ke 22 23 02	5% Lst Halft: 2-11 18.2% r% Lst Halft: 1-3 33.3% ntucky 79 ◆ 28-6 Player  Travis, Reid  Montgomery, EJ  Hagans, Ashton  Johnson, Keldon	2nd 2nd	Total FG-FGA 8-10 1-5 1-2 10-16	3-Ptr FG-FGA 0-1 0-0 0-0 3-5	FT-FTA 2-2 1-3 2-2 2-3	Rei Off 4 4 1 2	5-23 5-10 soun Def 5 7 3	ds Tot 9 11 4	.7% i.0%	18 3 4 25	1 1 4 0	3 2 1	0 0 0	Sti 0 1 1 0	Min 26 23 25 30
3F0 F Ke 22 23 02 03	3% 1st Half: 2-11 18.2% F% 1st Half: 1-3 33.3% ntucky 79 • 28-6 Player Travis, Reid Montgomery, EJ Hagans, Ashton Johnson, Keldon Herro, Tyler	f f g	Total FG-FGA 8-10 1-5 1-2 10-16 7-12	3-Ptr FG-FGA 0-1 0-0 0-0 3-5 0-2	FT-FTA 2-2 1-3 2-2 2-3 0-0	Rei Off 4 4 1 2	5-23 5-10 coun Def 5 7 3 4 4	ds Tot 9 11 4 6	.7% i.0% PF 3 4 3 2	18 3 4 25 14	1 4 0 2	3 2 1 1	0 0 0	Stl 0 1 1 0 2	Min 26 23 25 30 32
3F0 F Ke 22 23 02 03 14 04	3% 1st Half: 2-11 18.2% 7% 1st Half: 1-3 33.3% ntucky 79 • 28-6 Player Travis, Reid Montgomery, EJ Hagans, Ashton Johnson, Keldon Herro, Tyler Richards, Nick	f f g	Total FG-FGA 8-10 1-5 1-2 10-16 7-12 2-2	3-Ptr FG-FGA 0-1 0-0 0-0 3-5 0-2 0-0	FT-FTA  2-2  1-3  2-2  2-3  0-0  4-5	Rei Off 4 4 1 2	5-23 5-10 coun Def 5 7 3 4 4 2	ds Tot 9 11 4 6 5	PF 3 4 3 2 0 3	18 3 4 25 14 8	1 4 0 2	3 2 1 1 1 2	0 0 0 0 0	Sti 0 1 1 0 2 0	Min 26 23 25 30 32 17
3F0 F Ke 22 23 02 03 14 04 05	3% ist Half: 2-11 18.2% % ist Half: 1-3 33.3% ntucky 79 ◆ 28-6 Player Travis, Reid Montgomery, EJ Hagans, Ashton Johnson, Keldon Herro, Tyler Richards, Nick Quickley, Immanuel	f f g	Total FG-FGA 8-10 1-5 1-2 10-16 7-12 2-2 0-6	3-Ptr FG-FGA 0-1 0-0 0-0 3-5 0-2 0-0 0-3	FT-FTA  2-2  1-3  2-2  2-3  0-0  4-5  0-0	Rei Off 4 4 1 2 1 2	5-23 5-10 soun Def 5 7 3 4 4 2 4	ds Tot 9 11 4 6 5 4 4	.7% i.0% PF 3 4 3 2 0 3 0	18 3 4 25 14 8 0	1 4 0 2 0	3 2 1 1 1 2 2	0 0 0 0 1 0	Stl 0 1 1 0 2 0 0 0	Min 26 23 25 30 32 17 21
3F0 F Ke 22 23 02 03 14 04 05 10	3% ist Half: 2-11 18.2% F% ist Half: 1-3 33.3%  ntucky 79 • 28-6  Player Travis, Reid Montgomery, EJ Hagans, Ashton Johnson, Keldon Herro, Tyler Richards, Nick Quickley, Immanuel David, Jonny	f f g	Total FG-FGA 8-10 1-5 1-2 10-16 7-12 2-2 0-6 0-0	3-Ptr FG-FGA 0-1 0-0 3-5 0-2 0-3 0-3 0-0	% Gar % Gar 2-2 1-3 2-2 2-3 0-0 4-5 0-0	Rei Off 4 4 1 2 1 2 0	5-23 5-10 xoun Def 5 7 3 4 4 2 4 0	ds Tot 9 11 4 6 5 4 4 0	PF 3 4 3 2 0 3 0 1	18 3 4 25 14 8 0	1 4 0 2 0 1	3 2 1 1 1 2 2	0 0 0 0 1 0 0	Sti 0 1 1 1 0 2 0 0 0 0	Min 26 23 25 30 32 17 21 2
3F0 F Ke 22 23 02 03 14 04 05 10	3% ist Half: 2-11 18.2% Ps lst Half: 1-3 33.3%  ntucky 79 • 28-6  Player Travis, Reid Montgomery, EJ Hagans, Ashton Johnson, Keldon Herro, Tyler Richards, Nick Quickley, Immanuel David, Jonny Baker, Jemarl	f f g	Total FG-FGA 8-10 1-5 1-2 10-16 7-12 2-2 0-6	3-Ptr FG-FGA 0-1 0-0 0-0 3-5 0-2 0-0 0-3	FT-FTA  2-2  1-3  2-2  2-3  0-0  4-5  0-0	Rei Off 4 4 1 2 1 2 0 0	5-23 5-10 coun Def 5 7 3 4 4 2 4 0	ds Tot 9 11 4 6 5 4 4 0 1	.7% i.0% PF 3 4 3 2 0 3 0	18 3 4 25 14 8 0	1 4 0 2 0	3 2 1 1 1 2 2	0 0 0 0 1 0	Stl 0 1 1 0 2 0 0 0	Min 26 23 25 30 32 17 21
3F0	5% 1st Haft: 2-11 18.2% Ni 1st Haft: 1-3 33.3%  ntucky 79 • 28-6  Player  Travis, Reid Montgomery, EJ Hagans, Ashton Johnson, Keldon Herro, Tyler Richards, Nick Quickley, Immanuel David, Jonny Baker, Jemarl Team	f f g	Total FG-FGA 8-10 1-5 1-2 10-16 7-12 2-2 0-6 0-0 1-3	3-Ptr FG-FGA 0-1 0-0 3-5 0-2 0-0 0-3 1-3	% Gar % Gar 2-2 1-3 2-2 2-3 0-0 4-5 0-0 4-4	Rei Off 4 4 1 2 1 2 0 0	5-23 5-10 5-10 5-7 3 4 4 2 4 0 1 0	ds Tot 9 11 4 6 5 4 4 0 1	PF 3 4 3 2 0 3 0 1 2	18 3 4 25 14 8 0 7	1 4 0 2 0 1 0	3 2 1 1 2 2 0 0	0 0 0 0 0 1 0 0	Stil 0 1 1 1 0 2 0 0 0 1 1	Min 26 23 25 30 32 17 21 2 24
3F0 F Ke 22 23 02 03 14 04 05 10	5% 1st Haft: 2-11 18.2% Ni 1st Haft: 1-3 33.3%  ntucky 79 • 28-6  Player  Travis, Reid Montgomery, EJ Hagans, Ashton Johnson, Keldon Herro, Tyler Richards, Nick Quickley, Immanuel David, Jonny Baker, Jemarl Team	f f g	Total FG-FGA 8-10 1-5 1-2 10-16 7-12 2-2 0-6 0-0 1-3	3-Ptr FG-FGA 0-1 0-0 3-5 0-2 0-0 0-3 1-3	% Gar % Gar 2-2 1-3 2-2 2-3 0-0 4-5 0-0 4-4	Rei Off 4 4 1 2 1 2 0 0	5-23 5-10 5-10 5-7 3 4 4 2 4 0 1 0	ds Tot 9 11 4 6 5 4 4 0 1	PF 3 4 3 2 0 3 0 1 2	18 3 4 25 14 8 0 7	1 4 0 2 0 1 0	3 2 1 1 2 2 0 0	0 0 0 0 0 1 0 0	Stil 0 1 1 1 0 2 0 0 0 1 1	Min 26 23 25 30 32 17 21 2 24
3F0 F Ke 22 23 02 03 14 04 05 10 13	;% ist Haff: 2-11 18.2% is Ist Haff: 2-33  ntucky 79 • 28-6  Player Travis, Reid Montgomery, EJ Hagans, Ashton Johnson, Keldon Herro, Tyler Richards, Ni Bowld, Johnson, Beldon Totals Team Totals  % ist Haff: 18-30 60.0%	f f g g q	Total FG-FGA 8-10 1-5 1-2 10-16 7-12 2-2 0-6 0-0 1-3	3-Ptr FG-FGA 0-1 0-0 0-0 3-5 0-2 0-0 0-3 1-3	FT-FTA  2-2  1-3  2-2  2-3  0-0  4-5  0-0  4-4  15-19	Rel Off 4 4 4 1 2 2 1 2 0 0 0 0 1 1 4 ne::	5-23 5-10 5-10 5-10 5-7 3 4 4 2 4 0 1 0 30 80-56	ds Tot 9 11 4 6 5 4 4 0 1 0 44	PF 3 4 3 2 0 3 0 1 2 18 4.6%	18 3 4 25 14 8 0 7	1 4 0 2 0 1	3 2 1 1 1 2 2	0 0 0 0 1 0 0	Stil 0 1 1 1 0 2 0 0 0 1 1 5	Min 26 23 25 30 32 17 21 2 24 200
3FC F 22 23 02 03 14 05 10 13 FC 3FC F	1% ist Haff: 2-11 88.2%  intucky 79 • 28-6  Player Travis, Reid Montgomery, El Hagans, Ashton Johnson, Keldon Herro, Tyler Ruckley, Immanuel David, Jonny Baker, Jemarl Totals  % ist Haff: 18-30 60.0% % ist Haff: 13-33 33.3%	f f g g g 2nd	Total FG-FGA 8-10 1-5 1-2 10-16 7-12 2-2 0-6 0-0 1-3 30-56 half: 12 half: 3 half: 13	3-Ptr FG-FGA 0-1 0-0 0-0 3-5 0-2 0-0 0-3 1-3	FT-FTA  2-2  1-3  2-2  2-3  0-0  4-4  15-19	Rei: Off 4 4 1 1 2 1 2 0 0 0 0 1 1 4	5-23 5-10 5-10 5-10 5-7 3 4 4 2 4 0 1 0 30 80-56	ds Tot 9 11 4 6 5 4 4 0 1 0 4 4 4 5 3 2 8	PF 3 4 3 2 0 3 0 1 2 18 6.6% 6.6%	18 3 4 25 14 8 0 7	1 4 0 2 0 1 0	3 2 1 1 2 2 0 0	0 0 0 0 0 1 0 0	Stil 0 1 1 1 0 2 0 0 0 1 1 5	Min 26 23 25 30 32 17 21 2 24 200
3F0 F 22 23 02 03 14 05 10 13 FC 3F0 FO Tech	1% ist Mart. 2-11 18.2%  New Year Mart. 2-13 33.3%  New Year Mart.	f f g g q 2ncc 2ncc 2ncc 2ncc 2ncc 2ncc 2ncc 2n	Total FG-FGA 8-10 1-5 1-2 10-16 7-12 2-2 0-6 0-0 1-3 30-56 I half: 12 I half: 3 aul Fala	12 25.0 7 57.1 3-Ptr FG-FGA 0-1 0-0 0-0 3-5 0-2 0-0 1-3 4-14 	FT-FTA  2-2  1-3  2-2  2-3  0-0  4-4  15-19	Rel Off 4 4 1 2 1 2 0 0 0 0 1 1 4 ne: 3 ne:	5-23 5-10 5-10 5-10 5-7 3 4 4 2 4 0 1 0 30 80-56	ds Tot 9 11 4 6 5 4 4 0 1 0 4 4 4 5 3 2 8	PF 3 4 3 2 0 3 0 1 2 18 6.6% 6.6%	18 3 4 25 14 8 0 7	1 4 0 2 0 1 0	3 2 1 1 2 2 0 0	0 0 0 0 0 1 0 0	Stil 0 1 1 1 0 2 0 0 0 1 1 5	Min 26 23 25 30 32 17 21 2 24 200 Seadbal abound
## 22 23 02 03 14 04 05 10 13 FO Tecl Attic	19 to 1 table 2-11 18 2-76, the Itability 2-15 table 2-	f f g g q 2nc	Total FG-FGA 8-10 1-5 1-2 10-16 7-12 2-2 0-6 0-0 1-3 30-56 Isalf: 13 aul Fala e. Kentuc	12 25.0 7 57.1 3-Ptr FG-FGA 0-1 0-0 0-0 3-5 0-2 0-0 1-3 4-14 	FT-FTA  2-2  1-3  2-2  2-3  0-0  4-4  15-19	Rel Off 4 4 1 2 1 2 0 0 0 0 1 1 4 ne: 3 ne:	5-23 5-10 5-10 5-10 5-7 3 4 4 2 4 0 1 0 30 80-56	ds Tot 9 11 4 6 5 4 4 0 1 0 4 4 4 5 3 2 8	PF 3 4 3 2 0 3 0 1 2 18 6.6% 6.6%	18 3 4 25 14 8 0 7	1 1 4 0 2 0 1 1 0 1	3 2 1 1 2 2 0 0	0 0 0 0 0 1 0 0	Stl 0 1 1 1 0 2 0 0 0 1 1 5 1 8	Min 26 23 25 30 32 17 21 2 24 200 Seadbal abound

Last FG - ACU 2nd-02:40, UK 2nd-03:28. Largest lead - ACU None, UK by 36 2nd-05:37. ACU led for 00:00. UK led for 39:20. Game was tied for 00:40.

### GAME 29 **#7/7 TENNESSEE 71, #4/4 KENTUCKY**

Centucky 52 • 24-5, 13-3 SEC

			Iotai	3-Ptr		Re	pour	105							
**	Player		FG-FGA	FG-FGA	FT-FTA	Off	Def	Tot	PF	TP	A	TO	Blk	Stl	
04	Richards, Nick	f	1-4	0-0	6-9	4	3	7	4	8	1	1	3	0	26
25	Washington, PJ	f	2-6	0-2	9-13	0	3	3	2	13	2	4	1	1	30
02	Hagans, Ashton	۹	2-6	1-1	0-1	1	4	5	2	5	3	2	0	1	36
03		9	2-9	1-5	2-4	2	5	7	3	7	1	3	0	0	31
14		9	2-11	0-5	2-2	0	6	6	1	6	3	5	0	0	35
05	Quickley, Immanuel		3-5	2-4	0-0	0	4	4	0	8	0	0	0	0	20
13	Baker, Jemarl		1-2	1-2	0-0	0	0	0	0	3	1	0	0	0	5
23	Montgomery, E3		1-1	0-0	0-0	0	5	5	4	2	0	1	1	1	17
	Team					2	0	2				1			
	Totals	П	14-44	5-19	19-29	9	30	39	16	52	11	17	5	3	200
3FG	% 1st Half: 2-9 22.2% 2	nd	half: 3-	-18 44.4 -10 30.0 -13 69.2	1% Gan	ne: ne: ne:	5-19	26	.8% .3% .5%						Deadball sebounds 3,1

FG	% 1st Half: 6-26 23.1% 2n	d half: 8	-18 44.4	1% Gar	ne: 14	-44 31	.8%						Deadba
			-10 30.0		ne: 5-		.3%					R	eboun
FT	% 1st Half: 10-16 62.5% 2n	d half: 9	-13 69.2	2% Gar	ne: 19	-29 65	.5%						3,1
#7	/7 Tennessee 71 • 26-3												
		Total	3-Ptr		Rebo	ounds							
••	Player	FG-FGA	FG-FGA	FT-FTA	Off D	ef Tot	PF	TP	A	TO	Blk	StI	Min
00	Bone, Jordan	11-15	5-5	0-0	0	3 3	2	27	3	0	0	2	35
01	Turner, Lamonte	2-10	0-4	0-0	0	2 2	2	4	6	1	0	2	30
02	Williams, Grant	7-13	2-4	8-11	2	5 7	3	24	2	2	0	1	32
05	Schofield, Admiral	3-13	0-6	1-2	1	6 7	3	7	1	0	2	1	35
10	Fulkerson, John	0-1	0-0	0-0	1	1 2	2	0	1	0	1	0	16
11	Alexander, Kyle	0-0	0-0	0-1	2		5	0	1	1	1	0	12
15	Walker, Derrick	0-0	0-0	0-0	0	2 2	2	0	0	0	1	0	6
23	Bowden, Jordan	4-9	1-3	0-0	0	2 2	2	9	1	1	0	2	28
35	Pons, Yves	0-1	0-0	0-0	0	3 3	1	0	0	0	0	0	6
	Team				2	0 2							
	Totals	27-62	8-22	9-14	8 2	28 36	22	71	15	5	5	8	200
3FG	% 1st Half: 4-11 36.4% 2n	half: 4	i-30 50.0 -11 36.4 i-0 0.0	1% Gar		22 36	.5% .4% .3%						Deadbo eboun 1

Officials: Don Daily, Joe Lindsay, Byron Jarrett
Technical fouls: Kentucky-TEAM. #7/7 Tennessee-None.
Attendance: 21729

Score by periods	1st	2nd	Total
Kentucky	24	28	52
#7/7 Tennessee	37	34	71

Last FG - UK 2nd-03:22, UT 2nd-00:12. Largest lead - UK by 6 1st-17:59, UT by 20 2nd-16:17. UK led for 03:08. UT led for 35:42. Game was tied for 01:08.

### | In Off 2nd Fast | Points | Paint | T/O | Chance Break | Bench | UK | 10 | 8 | 13 | 4 | 13 | UT | 28 | 18 | 11 | 7 | 71 |

### GAME 32 **#4/4 KENTUCKY 73, ALABAMA 55**



17-56 6-18 15-19 11 21 32 15 55 8 11 3 FG % 1st Half: 10-33 30.3% 2nd half: 7-23 30.4% Game: 17-56 30.4%

			Total	3-Ptr		Rel	boun	ds							
	Player		FG-FGA		FT-FTA		Def		PF	TP	Α	то	Blk	Stl	Mir
23	Montgomery, EJ	f	1-3	0-1	0-0	1	1	2	3	2	2	0	1	0	10
25	Washington, PJ	f	4-12	1-3	1-3	2	10	12	0	10	4	2	4	2	35
02	Hagans, Ashton	g	1-6	0-2	0-0	3	3	6	4	2	6	1	0	1	29
03	Johnson, Keldon	q	1-7	0-1	2-2	0	3	3	4	4	1	2	1	3	22
14	Herro, Tyler	9	8-14	2-4	2-2	0	6	6	0	20	2	3	1	2	36
04	Richards, Nick		3-4	0-0	3-4	1	2	3	1	9	0	1	1	0	1.
05	Quickley, Immanuel		4-4	3-3	1-2	0	1	1	2	12	0	1	0	0	18
10	David, Jonny		0-0	0-0	0-0	0	0	0	0	0	0	0	0	0	
13	Baker, Jemarl		2-3	1-1	1-2	0	0	0	1	6	0	0	0	0	14
22	Travis, Reid		4-6	0-0	0-0	3	4	7	4	8	0	1	3	0	23
	Team					2	0	2							
_	Totals		28-59	7-15	10-15	12	30	42	19	73	15	11	11	8	200

Score by periods	1st	2nd	Total		In	Off	2nd	Fast
Alabama	29	26	55	Points	Paint	T/O	Chance	Break
Kentucky	39	34	73	UA UK	18	12	10	10

### **GAME 35** #7/7 KENTUCKY 62, #19/19 WOFFORD 56

			Total	3-Ptr		Reb	oun	ds							
	Player		FG-FGA	FG-FGA	FT-FTA	Off	Def	Tot	PF	TP	Α	то	Blk	Stl	Min
4	Keve Aluma	f	3-5	0-0	1-2	7	4	11	4	7	0	1	1	0	36
3	Cameron Jackson	f	4-12	1-2	2-4	2	6	8	3	11	2	3	0	1	25
3	Fletcher Magee	g	4-17	0-12	0-0	0	2	2	3	8	1	0	0	0	34
5	Storm Murphy	g	2-7	2-5	0-0	0	2	2	3	6	6	0	0	0	37
0	Nathan Hoover	g	6-9	4-5	3-3	0	2	2	1	19	0	0	0	0	34
1	Chevez Goodwin		0-0	0-0	0-0	0	0	0	1	0	0	1	0	0	- 4
1	Ryan Larson		0-2	0-1	0-0	0	0	0	0	0	1	0	0	1	- 3
1	Tray Hollowell		0-1	0-1	0-0	0	1	1	0	0	0	1	0	1	6
1	Donovan Theme-Love		1-1	1-1	0-0	0	1	1	0	2	0	0	0	0	6
0	Matt Pegram		1-2	0-0	0-0	0	3	3	2	2	0	3	1	0	15
	Team					0	0	0							
	Totals		21-56	8-27	6-9	9	21	30	17	56	10	9	2	3	200

Ke	ntucky 62 • 29-6														
			Total	3-Ptr		Rel	bour	nds							
	Player		FG-FGA	FG-FGA	FT-FTA	Off	Def	Tot	PF	TP	Α	TO	Blk	Stl	Min
22	Travis, Reid	f	5-10	0-0	4-4	3	8	11	2	14	0	0	0	1	37
23	Montgomery, EJ	f	2-2	0-0	1-2	0	2	2	3	5	1	2	0	3	15
02	Hagans, Ashton	g	4-11	0-2	4-5	2	3	5	1	12	4	2	0	1	33
03	Johnson, Keldon	9	4-8	1-3	0-0	1	3	4	4	9	0	3	0	0	22
14	Herro, Tyler	g	2-11	1-6	4-4	2	4	6	1	9	4	1	0	0	38
04	Richards, Nick		1-1	0-0	1-2	0	3	3	2	3	0	0	1	0	25
05	Quickley, Immanuel		1-3	0-1	0-0	0	0	0	0		0	0	0	1	12
13	Baker, Jemarl		2-6	1-1	3-3	0	2	2	0	8	0	1	0	1	18
	Team					3	0	3							
	Totals		21-52	3-13	17-20	11	25	36	13	62	9	9	1	7	200
3F0	6 % 1st Half: 11-27 40.7% 6 % 1st Half: 0-6 0.0% F % 1st Half: 6-7 85.7%	2nc	half: 3	1-25 40.0 1-7 42.9 1-13 84.6	% Gar	ne: 2 ne: ne: 1	3-13	23	1.4% 1.1% i.0%						Deadball sebounds 2,2

Officials: Jeb Hartness, Chris Rastatter, Doug Sirmons Technical fouls: ≢19/19 Wofford-None. Kentucky-None. Attendance: 1429. 2018-19 Men's Basketball



Score tied - 8 times. Lead changed - 3 times.

### GAME 30 #6/6 KENTUCKY 80, OLE MISS 76

W. Official Basketball Box Score -- Game Totals -- Final Statistics **Kentucky vs Ole Miss** 3/5/199 p.m. ET at Oxford, Miss. (The Pavilion at Ole Miss) Total 3-Ptr | Secondary | Total 3-Ptr | Secondary | Total 4 TO Bik Sel Min | Total 7 T 7 4 200 31-56 4-9 14-20 4 25 29 18 80 14 7 FG % 1st Half: 17-31 54.8% 2nd half: 14-25 56.0% Game: 31-56 55.4% 3FG % 1st Half: 2-5 40.0% 2nd half: 2-4 50.0% Game: 4-9 44.4% FT % 1st Half: 2-5 40.0% 2nd half: 12-15 80.0% Game: 14-20 70.0% Team Totals FG % 1st Half: 12-24 50.0% 2nd half: 12-35 34.3% Game: 24-59 40.7% 3FG % 1st Half: 4-11 36.4% 2nd half: 4-14 28.6% Game: 8-25 32.0% FT % 1st Half: 11-13 84.6% 2nd half: 9-9 10.0.0 Game: 20-22 90.26 Officials: Doug Shows, Steven Anderson, Wil Howard Technical fouls: Kentucky-None. Ole Miss-None. | In Off 2nd Fast | Points | Paint T/O Chance Break Bench | UK 34 12 4 2 13 | OM 24 4 13 10 17 | Last FG - UK 2nd-03:01, OM 2nd-00:07. Largest lead - UK by 8 1st-06:05, OM by 6 1st-14:28. UK led for 20:12. OM led for 14:04. Game was tied for 05:44.

### GAME 33 **#8/8 TENNESSEE 82, #4/4 KENTUCKY 78**



			Total	3-Ptr		Rel	ooun	ds .							
••	Player		FG-FGA	FG-FGA	FT-FTA	Off	Def	Tot	PF	TP	Α	TO	Blk	Stl	M
22	Travis, Reid	f	3-6	1-2	4-6	3	3	6	5	11	0	2	0	1	
25	Washington, PJ	f	6-11	0-0	4-4	2	3	5	4	16	0	1	1	0	
02	Hagans, Ashton	q	4-9	1-2	1-2	0	1	1	3	10	12	3	0	1	:
03	Johnson, Keldon	q	6-10	1-2	2-4	1	5	6	2	15	0	2	0	1	1
14	Herro, Tyler	g	4-9	2-5	0-0	0	3	3	1	10	4	1	0	1	
04	Richards, Nick		2-2	0-0	2-2	2	2	4	1	6	0	1	0	0	
05	Quickley, Immanuel		1-4	0-0	0-0	1	2	3	1	2	1	0	0	0	
23	Montgomery, EJ		4-5	0-0	0-1	0	1	1	2	8	0	1	1	1	1
	Team					2	1	3	1						
	Totals		30-56	5-11	13-19	11	21	32	20	78	17	11	2	5	20

FG % 1st Half: 13-29 44.8% 2nd half: 17-27 63.0% Game: 30-56 53.6% 3FG % 1st Half: 4-9 44.4% 2nd half: 1-2 50.0% Game: 5-11 45.5% FT % 1st Half: 4-6 66.7% 2nd half: 9-13 69.2% Game: 13-19 68.4%

Score by periods	1st	2nd	Tota
#8/8 Tennessee	36	46	82
Kentucky	34	44	78

| In Off 2nd Fast | Points | Paint T/O Chance Break Bench UT 22 11 14 0 82 UK 44 8 14 8 16 Last FG - UT 2nd-00:30, UK 2nd-00:04. Largest lead - UT by 5 1st-04:25, UK by 8 2nd-02:58. UT led for 13:52. UK led for 22:46. Game was tied for 03:22.

### GAME 36 #7/7 KENTUCKY 62, #11/9 HOUSTON 58

			#11/9 H 9:06 p.m CT											٦
[	* - 1 = 1 = 1 = 1 = 1 = 1 = 1 = 1 = 1 = 1							,,						ď
#1	1/9 Houston 58 • 33-4													
		Tota				ound:								
**	Player		SA FG-FGA			Def T		PF	TP			Blk		Min
01	Chris Harris Jr.	0-0		0-0	2	0	2	0	0	0	1	1	0	21
	Landon Goesling	7-1		0-0	0	0	0	1	0	0		0	2	34
03				3-4		2	2	1	20	2	0	0	2	
	Corey Davis Jr. Nate Hinton	5-1		0-0	0		3	2	14	1	1	0	0	35
11		3-6				2	3	3	9			0	0	
13	DeJon Jarreau Cedrick Alley Jr.	0-0		3-4	0	0	3	0	0	0	1	0	0	12
	Breaon Brady	0-0		0-0	0	0	0	2	0	0	1	0	1	9
	Galen Robinson, Jr.	4-1		2-2	1	2	3	2	10	5	2	0	1	35
				1-2		3	4	5	3	0	0	0	0	
25	Fables White to													
35	Fabian White Jr	1-5			1									
35	Brison Gresham	0-0		0-0	1	1	2	5	0	1	0	0	0	
35 55 FC 3FC	Brison Gresham Team Totals 5 % 1st Half: 10-23 43.5% 2 5 % 1st Half: 1-6 16.7% 2	21-5	0-0 3 7-20 11-30 36.	0-0 9-12 7% Gar 9% Gar	1	1 15 2 1-53	2 2 23 39 35	23 6% 0%		1			6	200 Deadb
35 55 FC 3FC	Brison Gresham Team Totals 5 % 1st Half: 10-23 43.5% 2 5 % 1st Half: 1-6 16.7% 2	0-0	0-0 3 7-20 11-30 36. 6-14 42.	0-0 9-12 7% Gar 9% Gar	1 1 8 ne: 2 ne: 3	1 15 2 1-53	2 2 23 39 35	23 6% 0%	0	1	0	0	6	Deadb
35 55 FC 3FC	Brison Gresham Team Totals 5 % 1st Half: 10-23 43.5% 2 5 % 1st Half: 1-6 16.7% 2 6 % 1st Half: 5-6 83.3% 2	21-5 and half: and half: and half:	0-0 3 7-20 11-30 36. 6-14 42. 4-6 66.	0-0 9-12 7% Gar 9% Gar 7% Gar	1 1 8 ne: 2 ne: 3	1 15 2 1-53	2 2 39 35 75	23 6% 0%	0	11	7	1	6	200 Deadb
35 55 FC 3FC	Brison Gresham Team Totals  % 1st Half: 10-23 43.5% 2  % 1st Half: 1-6 16.7% 2 % 1st Half: 5-6 83.3% 2  ntucky 62 • 30-6	21-5 and half: and half: and half:	0-0 3 7-20 11-30 36. 6-14 42. 4-6 66.	0-0 9-12 7% Gar 9% Gar 7% Gar	1 1 8 ne: 2 ne: 3	1 15 2 1-53 7-20 9-12	2 2 23 39 35 75	23 6% 0%	0	11	7	1	6	200 Deadb
35 55 FC 3FC FI <b>Ke</b>	Brison Gresham Team Totals 5 % 1st Half: 10-23 43.5% 2 % 1st Half: 1-6 16.7% 2 % 1st Half: 5-6 83.3% 2  ntucky 62 ◆ 30-6  Player Travis, Reid	21-5 and half: and half: and half: Tota FG-Fi f 1-2	0-0 3 7-20 11-30 36: 6-14 42: 4-6 66: 3-Ptr GA FG-FGA	0-0 9-12 7% Gar 9% Gar 7% Gar	1 8 ne: 2 ne: 5 ne: 5	1 15 2 1-53 7-20 9-12 sound:	2 23 39 35 75 s	5 23 6% 0% 0%	0 58 TP 6	1 11 A 2	7 TO 4	0 1 Blk 0	0 6 Stl	200 Deadb Sebour 1
35 55 3F0 F1 <b>Ke</b>	Brison Gresham Team Totals % 1st Half: 10-23 43.5%; 5% 1st Half: 1-6 16.7%; 7% 1st Half: 5-6 83.3%; 7 ntucky 62 • 30-6 Player Travis, Reid Montgomery, EJ	0-0 21-5 and half: ind half: ind half: Tota FG-Fi f 1-2 f 1-1	0-0 3 7-20 11-30 36: 6-14 42: 4-6 66: 1 3-Ptr GA FG-FGA 0-0	0-0 9-12 7% Gar 9% Gar 7% Gar FT-FTA 4-5 0-0	Reb Off	1 15 2 1-53 1-20 9-12 ound:	2 2 3 35. 75. s ot	5 23 .6% .0% .0% .PF 3	0 58 TP 6 2	1 11 A 2 1	7 TO 4 0	0 1 Blk 0 1	0 6 8 Stl 0	200 Deadbelour 1
35 55 FC 3FC FI <b>Ke</b>	Brison Gresham Team Totals  % 1st Half: 10-23 43.5% 2 % 1st Half: 1-6 16.7% 2 % 1st Half: 5-6 83.3% 2 Mucky 62 • 30-6  Player Travis, Reld Montgomery, EJ Hagans, Ashton	0-0 21-5 ind half: ind half: Tota FG-Fi f 1-2 f 1-1 g 1-2	0-0 3 7-20 11-30 36. 6-14 42. 4-6 66. 3-Ptr GA FG-FGA 0-0 0-0	0-0 9-12 7% Gar 9% Gar 7% Gar 4-5 0-0 2-2	1 1 8 ne: 2 ne: 3 ne: 9	1 15 2 1-53 7-20 9-12 ound: Def To 7 1 2	2 2 3 39 35 75 s ot 11 5 3	5 23 6% 0% 0% PF 3 1 3	0 58 TP 6 2 4	1 11 A 2 1 1	7 TO 4 0 4	0 1 8lk 0 1	0 6 Stl 0 1	200 Deadb Sebour 1
35 55 3F0 F1 <b>Ke</b>	Brison Gresham Team Totals  \$\( \) \(\) \( \) \( \) \( \) \( \) \( \) \( \) \( \) \( \) \( \) \( \) \(	0-0 21-5 ind half: ind half: Tota FG-Fi f 1-2 f 1-1 g 1-2 g 3-1	0-0 3 7-20 11-30 36: 6-14 42: 4-6 66: 3-Ptr GA FG-FGA 0-0 0-0 0-1 2 1-5	9-12 7% Gar 9% Gar 7% Gar 7% Gar 7% Gar	1 1 8 ne: 2 ne: 5 ne: 5 1 4 3 0 2	1 15 2 1-53 1-20 0-12 sound: Def To 7 1 2 3	2 2 39 35 75 s ot 11 5 3 7	5 6% 0% 0% 1 3 1	7 TP 6 2 4 7	1 11 2 1 4	7 TO 4 0 4 0	0 1 8lk 0 1 0 0	0 6 Stl 0 1	200 Deadb Sebour 1 Mir 35 13 26 34
35 55 3F0 3F0 F1 <b>Ke</b> 22 23 02 03 14	Brison Gresham Team Totals  % 1st Half: 10-23 43.5% 2 % 1st Half: 1-6 16.7% 2 % 1st Half: 5-6 83.3% 2 ntucky 62 • 30-6 Player Travis, Reid Montgomery, EJ Hagans, Ashton Johnson, Keldon Herro, Tyler	0-0 21-5 ind half: ind half: Tota FG-Fe f 1-2 f 1-1 q 1-2 g 3-1 q 7-1	0-0 3 7-20 11-30 36. 6-14 42. 4-6 66.  1 3-Ptr GA FG-FGA 0-0 0-0 0-1 2 1-5 3 1-3	0-0 9-12 7% Gar 9% Gar 7% Gar FT-FTA 4-5 0-0 2-2 0-0 4-5	1 1 8 ne: 2 ne: 5 ne: 5 1 4 3 0 2 0 0	1 15 2 1-53 7-20 9-12 sound: Def T 7 1 2 3 5	2 2 39 35 75 s ot 11 5 3 7	5 6% 0% 0% 1 3 1 2	7P 6 2 4 7 19	1 11 A 2 1 1 4 2	7 TO 4 0 4 0 2	0 1 0 1 0 0 0	0 6 8 Sti 0 1 0 1	200 Deadb sebour 1 35 13 26 34 37
35 55 FC 3FC FI <b>Ke</b> 22 23 02 03 14 04	Brison Gresham Team Totals  No. 1et telt 10-23 42 5% 8 12 telt 10-23 42 5% 8 12 telt 10-23 42 5% 8 12 telt 10-24 16 7% 16 7% 12 telt 10-24 16 7% 1	0-0   21-5   Ind half: Ind	0-0 3 7-20 11-30 36. 6-14 42: 4-6 66. 3 3-Ptr SA FG-FGA 0-0 0-0 0-1 2 1-3 1-3	0-0 9-12 7% Gar 9% Gar 7% Gar FT-FTA 4-5 0-0 2-2 0-0 4-5 0-0	Reb Off   4 3 0 2 0 1	1 15 2 1-53 7-20 0-12 ound: Def T 7 1 2 3 5 3	2 2 3 39 35 75 s ot 11 5 3 7 3 1	5 23 6% 0% 0% PF 3 1 3 1 2 0	0 58 TP 6 2 4 7 19 2	1 11 A 2 1 1 4 2 0	7 7 7 0 4 0 4 0 2 0	0 1 0 0 0 0 0 0	0 6 8 8 9 1 0 1 1 0	200 Deadbour 1 Mir 35 13 26 34 37
35 55 FC 3FC FI <b>Ke</b> 22 23 02 03 14 04 05	Brison Gresham Team Totals  % 1ct telf: 10-23 42.5% : % 1ct telf: 10-23 42.5% : % 1ct telf: 16-76 16.7% : % 1ct telf: 56 16.7% : % 1ct telf: 56 83.3% : ntucky 62 • 30-6  Player Travis, Reid Montgomery, El Montgomery, El Johnson, Keldon Herro, Tyler Richards, Nick Quickley, Immanuel	0-0   21-5   Ind half: Ind	0-0 3 7-20 11-30 36. 6-14 46. 6-14 46. 6-16 66. 6-16 46. 6-16 66. 6-16 66. 6-17 46. 6-18 66. 6-18 66. 6-	0-0 9-12 7% Gar 7% Gar FT-FTA 4-5 0-0 2-2 0-0 4-5 0-0	1 1 8 me: 2 me: 3 me: 5 1 4 3 0 2 0 1 0 0 1	1 15 2 1-53 7-20 0-12 ound: Def T 7 1 2 3 5 3 0 2	2 2 3 39 35 75 s ot 11 5 3 7 3 1 2	5 23 6% 0% 0% 1 3 1 2 0 1	TP 6 2 4 7 19 2 6	1 11 A 2 1 1 4 2 0 0	7 TO 4 0 4 0 2 0 0	0 1 0 0 0 0 0 0 0	0 6 8 8 9 1 0 1 1 0 1	200 Deadbeachour 1 Mir 35 12 26 34 37 4
35 55 F0 3F0 F1 <b>Ke</b> 22 23 02 03 14 04 05 13	Brison Gresham Team Totals  No lat Half: 10-23 43.5%; 2  No lat Half: 1-6 16.7%; 3  No lat Half: 1-6 16.7%; 3  No lat Half: 1-6 16.7%; 3  Notation of the late of	0-0 21-5 Ind half: Ind hal	0-0 3 7-20 11-30 36. 6-14 42: 4-6 66.  3 3-Ptr SA FG-FGA 0-0 0-0 0-1 2 1-5 3 1-3 0-0	0-0 9-12 9-12 9-6 9-7 9-7 9-7 9-7 9-7 9-7 9-7 9-7	Reb Off   4 3 0 2 0 1 0 0	1 15 2 1-53 7-20 9-12 ound: Def To 7 1 2 3 5 3 0 2 0	2 2 3 39 35 75 8 ot 11 5 3 7 3 1 2 0	5 23 6% 0% 0% 1 3 1 2 0 1	TP 6 2 4 7 7 19 2 6 0	1 11 A 2 1 1 4 2 0 0 0 0	7 TO 4 0 4 0 2 0 0 0	0 1 0 0 0 0 0 0 0 0	0 8 8 8 1 0 1 1 0 1	200 Deadbear Mir 35 12 26 34 37 4
35 55 FC 3FC FI <b>Ke</b> 22 23 02 03 14 04 05	Brison Gresham Team Totals  % 1ct helf: 10-23 42.5% : % 1ct helf: 1-6 16.7% : % 1ct helf: 1-6 16.7% : % 1ct helf: 2-6 16.7% :	0-0   21-5   Ind half: Ind	0-0 3 7-20 11-30 36. 6-14 42: 4-6 66.  3 3-Ptr SA FG-FGA 0-0 0-0 0-1 2 1-5 3 1-3 0-0	0-0 9-12 7% Gar 7% Gar FT-FTA 4-5 0-0 2-2 0-0 4-5 0-0	Reb 00 1 1 0 0 0 0	1 15 2 15 2 1-53 7-20 9-12 sound: Def T 7 1 2 3 5 3 0 2	2 2 3 39 35 75 ot 11 5 3 7 3 1 2 0 2	5 23 6% 0% 0% 1 3 1 2 0 1	TP 6 2 4 7 19 2 6	1 11 A 2 1 1 4 2 0 0	7 TO 4 0 4 0 2 0 0 0 3	0 1 0 0 0 0 0 0 0	0 6 8 8 9 1 0 1 1 0 1	200 Deadbear Mir 35 12 26 34 37 4
35 55 F0 3F0 F1 <b>Ke</b> 22 23 02 03 14 04 05 13	Brison Gresham Team Totals  No 1art laft. 10-23 41.5%;  % 1art laft. 1 -6 16.7%;  % 1art laft. 1 -6 6.7%;  Nutrel of 1.0 16.7%;  Nut	0-0 21-5 ind half: ind half: ind half:  Totz FG-Fi f 1-2 g 3-1 g 7-1 1-2 2-5 0-1 6-8	0-0 3 7-20 11-30 36. 6-14 42: 4-6 66.  3 3-Ptr SA FG-FGA 0-0 0-0 0-1 2 1-5 3 1-3 0-0 0-0 0-0 0-0 0-0 0-0 0-0 0-0 0-0 0	9-12 7% Gar 9% Gar 77% Gar 77% Gar 700 0-0 0-0 0-0 0-0 4-7	Reb Off   4 3 0 2 0 0 0 0 0 1	1 15 2 1-53 7-20 0-12 0 ound: 2 3 5 3 0 2 0 2	2 2 3 39. 35. 75. s ot 11 5 3 7 3 1 2 0 2 2	5 23 6% 0% 0% PF 3 1 3 1 2 0 1 0 2	TP 6 2 4 7 19 2 6 0 16	1 11 A 2 1 1 4 2 0 0 0 0 1	7 7 4 0 4 0 2 0 0 0 3 1	Blk 0 1 1 0 0 0 0 0 0 0 1 1	5tl 0 1 1 0 1 1 0 0 0	200 Deadb Sebour 1 Mirr 35 13 26 34 37 4 17 8
35 55 F0 3F0 F1 <b>Ke</b> 22 23 02 03 14 04 05 13	Brison Gresham Team Totals  % 1ct helf: 10-23 42.5% : % 1ct helf: 1-6 16.7% : % 1ct helf: 1-6 16.7% : % 1ct helf: 2-6 16.7% :	0-0 21-5 Ind half: Ind hal	0-0 3 7-20 11-30 36. 6-14 42: 4-6 66.  3 3-Ptr SA FG-FGA 0-0 0-0 0-1 2 1-5 3 1-3 0-0 0-0 0-0 0-0 0-0 0-0 0-0 0-0 0-0 0	0-0 9-12 9-12 9-6 9-7 9-7 9-7 9-7 9-7 9-7 9-7 9-7	Reb Off   4 3 0 2 0 0 0 0 0 1	1 15 2 1-53 7-20 0-12 0 ound: 2 3 5 3 0 2 0 2	2 23 39. 35. 75. s ot 11 5 3 7 3 1 2 0 2 2	5 23 6% 0% 0% 1 3 1 2 0 1	TP 6 2 4 7 7 19 2 6 0	1 11 A 2 1 1 4 2 0 0 0 0 1	7 TO 4 0 4 0 2 0 0 0 3	0 1 0 0 0 0 0 0 0 0	0 8 8 8 1 0 1 1 0 1	200 Deadb Nin 35 13 26 34 37 4 17 8 26
35 55 FC 3FC FT <b>Ke</b> 22 23 02 03 14 04 05 13 25	Brison Gresham Team Totals We last Helf: 19-23 43.5%; 2-2 We last Helf: 19-23 43.5%; 2-2 Musch Helf: 5-6 83.3%; 2-2 Musch Helf: 1-6 83.3%; 2-2 Musch Helf: 1	0-0 21-5 ind half: ind half: ind half:  Totz FG-Fi f 1-2 g 3-1 g 7-1 1-2 2-5 0-1 6-8	0-0 3 7-20 11-30 36. 6-14 42: 4-6 66.  3 3-Ptr SA FG-FGA 0-0 0-0 0-1 2 1-5 3 1-3 0-0 0-0 0-0 0-0 0-0 0-0 0-0 0-0 0-0 0	0-0  9-12  7% Gar 9% Gar 7% Gar 7% Gar  14-19  14-19  16 Gar  16 Gar  17 Gar  17 Gar  18 Gar  18 Gar  18 Gar  18 Gar  18 Gar  19 Gar  18 Gar	Reb Off   4 3 0 2 0 0 0 0 0 1	1 15 2 1-53 7-20 1-12 1-53 7-20 1-12 0 0 0 1 2 3 5 3 0 2 0 2 1 2 1 2 3 2 3 3 5 2 3 4 3 5 3 6 3 6 3 6 3 6 3 6 3 6 3 6 3 6 3 6	2 23 39 35,75 s ot 11 5 3 7 3 1 2 0 2 2 2 36	5 23 6% 0% 0% 1 3 1 2 0 1 0 2	TP 6 2 4 7 19 2 6 0 16	1 11 A 2 1 1 4 2 0 0 0 0 1	7 7 4 0 4 0 2 0 0 0 3 1	Blk 0 1 1 0 0 0 0 0 0 0 1 1	0 6 8 Stl 0 1 0 1 1 0 0 1 1 0 0 4	200 Deadb Sebour 1 Mirr 35 13 26 34 37 4 17 8

| In Off 2nd Fast | Points | Paint T/O Chance Break Bench | UH | 22 | 12 | 11 | 10 | 58 | UK | 28 | 8 | 8 | 6 | 24 |

Last FG - UH 2nd-01:16, UK 2nd-00:25. Largest lead - UH by 3 1st-19:37, UK by 13 1st-00:05. UH led for 06:23. UK led for 28:06. Game was tied for 05:31.

### GAME 37 #14/18 AUBURN 77, #7/7 KENTUCKY 71 (OT)

			3-Ptr											
	Player	Total	3-Ptr			bound	is Tot	PF	TP	Α	то	Blk	Sti	Mi
m	SPENCER, Horace	0-3	0-2	0-0	2	Der 1	3	5	- 12	0	10	BIK 1	1	MI
	HARPER, Jared	7-18	1-6	11-11	0	4	4	0	26	5	4	2	3	3
01	BROWN, Bryce	8-12	4-7	4-5	1	1	2	1	24	0	2	0	3	3
ma.	PURIFOY, Danjel	2-8	2-6	0-0	1	6	7	3	6	2	0	0	1	3
0.4	DUNBAR, Malik	0-0	0-0	1-2	ò	2	2	4	1	0	0	1	0	1
05	OKEKE, Chuma	0-0	0-0	0-0	0	0	0	0	ò	0	0	ó	0	3
10	DOUGHTY, Samir	1-4	0-0	1-3	2	5	7	0	3	1	0	0	0	1
10	MCCORMICK, J'Von	1-4	0-0	0-0	0	1	1	1	2	0	0	1	0	3
12	COOK, Preston	0-0	0-0	0-0	0	0	ö	0	0	0	0	0	0	1
24	MCLEMORE, Anfernee	4-10	0-0	0-0	2	3	5	4	8	0	0	2	2	-
50	WILEY, Austin	3-6	0-0	1-2	2	0	2	3	7	0	2	0	0	
50	Team	3-0	0-0	1-2	2	2	4	3	- 1	0	-			
3	FG % 1st Half: 3-11 27.3% 2 FT % 1st Half: 5-8 62.5% 2	nd half: 4	0-28 35. -11 36. 3-7 85.	4% OT:	5-7 0-1 7-9	7	37 1.4% 0.0% 7.8%		77 Game: Game: Game:	7-2	3	40.05 30.45 75.05	6 1	Dead
3	FG % 1st Half: 3-11 27.3% 2	nd half: 4	-11 36.4	7% OT: 4% OT:	5-7 0-1 7-9	7	1.4% 0.0% 7.8%		Game: Game:	7-2	3	30.49	6 1	Dead
3 Ke	FG % 1st Half: 3-11 27.3% 2 FT % 1st Half: 5-8 62.5% 2	nd hait: 4 nd hait: 6	-11 36.4 3-7 85.3	7% OT: 4% OT: 7% OT:	5-7 0-1 7-9	7	1.4% 0.0% 7.8%		Game: Game:	7-2	3	30.49	6 1	Dead Nebox 2,2
Ke	FG % 1st Half: 3-11 27.3% 2 FT % 1st Half: 5-8 62.5% 2 ntucky 71 • 30-7	nd hait: 4 nd hait: 6	-11 36 3-7 85.	7% OT: 4% OT: 7% OT:	5-7 0-1 7-9 Ret Off	7 cound	1.4% 0.0% 7.8%	PF 3	Game: Game: Game:	7-2 18-	3 24 TO 0	30.45 75.05	Sti	Dead Nebou 2,3
3 Ke	FG % 1st Halt: 3-11 27.3% 2 FT % 1st Halt: 5-8 62.5% 2 ntucky 71 • 30-7	Total	-11 36 3-7 85. 3-Ptr FG-FGA	7% OT: 4% OT: 7% OT:	5-7 0-1 7-9 Rel	7 7 oound Def	1.4% 0.0% 7.8%	PF	Game: Game: Game:	7-2 18-	3 34 TO	30.45 75.05 Blk	Sti	Dead Nebor 2;
3 Ke	FG % 1st Halt: 3-11 27.3% 2 FT % 1st Halt: 5-8 62.5% 2 ntucky 71 • 30-7 Player Travis, Reid f Montgomery, EJ f Hagans, Ashton	Total FG-FGA 4-5 0-0 4-8	3-Ptr FG-FGA 0-0 0-0 1-4	7% OT: 4% OT: 7% OT: FT-FTA 1-3 0-0 1-1	5-7 0-1 7-9 Rel Off 2 0	7 7 2 2 2 2 2 2 2 2 2 2 2 2 2 2 2 2 2 2	1.4% 0.0% 7.8% Tot 6	PF 3 0 2	Game: Game: TP 9 0	7-2 18- A 1 0 3	TO 0 0 7	30.45 75.05 Blk 0 1	Stl 0 0 1	Dead Nebor 2,1
22 23	FG % 1st Half: 3-11 27.3% 2 FT % 1st Half: 5-8 62.5% 2 ntucky 71 • 30-7 Player Travis, Reid 1 Montgomery, EJ 1	Total FG-FGA 4-5 0-0 4-8 5-13	3-Ptr FG-FGA 0-0 0-0 1-4 0-2	7% OT: 4% OT: 7% OT: 1-3 0-0 1-1 4-6	5-7 0-1 7-9 Rel Off 2 0 1	7 7 7 1 2 2 2 2 2 2 2 2 2 2 2 2 2 2 2 2	1.4% 0.0% 7.8% S Tot 6 1 5	PF 3 0 2 3	Game: Game: TP 9 0 10	7-2 18-1 A 1 0 3	TO 0 7 0	30.45 75.05 Blk 0 1 0	Stl 0 0 1 1 1	Dead Nebor 2,1
3 Ke	FG % 1st Halt: 3-11 27.3% 2 FT % 1st Halt: 5-8 62.5% 2 ntucky 71 • 30-7 Player Travis, Reid 1 Montgomery, EJ Hagans, Ashton 9	Total FG-FGA 4-5 0-0 4-8 5-13 3-11	3-Ptr FG-FGA 0-0 0-0 1-4 0-2 1-5	FT-FTA 1-3 0-0 1-1 4-6 0-0	5:7 0:1 7:9 Ref Off 2 0 1 2	7 7 20 20 20 20 20 20 20 20 20 20 20 20 20	1.4% 0.0% 7.8% Tot 6 1 5	PF 3 0 2 3 3 3	Game: Game: Game: 10 14 7	7-2 18- A 1 0 3 6	TO 0 0 7 0 2	30.45 75.05 Blk 0 1 0 1	Sti 0 0 1 1 1 1	Dead Nebor 2,1
3 Ke	FG % tal Hait: 3-11 27.3% 2 FT % tal Hait: 5-8 62.5% 2 ntucky 71 - 30-7 Ptayer Travis, Reid (Montgomery, EJ Hagans, Ashton (a) Johnson, Keldon (a) Herro, Tyler Bichards, Nick	Total FG-FGA 4-5 0-0 4-8 5-13 3-11 0-0	3-Ptr FG-FGA 0-0 0-0 1-4 0-2 1-5 0-0	FT-FTA 1-3 0-0 1-1 4-6 0-0 0-0	5-7 0-1 7-9 Rel Off 2 0 1 2 1 0	7 7 7 7 7 7 7 7 7 7 7 7 7 7 7 7 7 7 7	1.4% 0.0% 7.8% S Tot 6 1 5 10 3 0	PF 3 0 2 3 3 1	Game: Game: Game: 10 10 14 7	7-2 18- A 1 0 3 3 6 0	TO 0 0 7 0 2 0	30.45 75.05 Blk 0 1 0 1 1	Stl. 0 0 1 1 1 0	Dead Nebor 2)
3 Ke	FG % staf Hait: 3-11 27.3% 2 FT % staf Hait: 5-8 62.5% 2 Intucky 71 - 30-7 Player  Travis, Reid f Montgomery, EJ r Hagans, Ashton Johnson, Keldon Herro, Tyler Richards, Nick Qulckkey, Immanuel	Total FG-FGA 4-5 0-0 4-8 5-13 3-11 0-0 1-6	3-Ptr FG-FGA 0-0 0-0 1-4 0-2 1-5 0-0 1-6	FT-FTA 1-3 0-0 1-1 4-6 0-0 0-0	5-7 0-1 7-9 Rel Off 2 0 1 2 1 0 0	7 7 7 7 7 7 7 7 7 7 7 7 7 7 7 7 7 7 7	1.4% 0.0% 7.8% S Tot 6 1 5 10 3 0	PF 3 0 2 3 3 1 2	Game: Game: Game: 10 10 14 7 0	7-2 18- 1 0 3 6 0 1	TO 0 0 7 0 2 0	30.45 75.05 Blk 0 1 0 1 1 0 0	Stl. 0 0 0 1 1 1 0 0	Dead Nation 2)
3 Ke 22 23 03 14 04 05 13	FG % std Hait: 3-11 27.3% 2 FT % std Hait: 5-8 62.5% 2 ntucky 71 - 30-7  Player  Travis, Reid Montgomery, EJ (Hagans, Ashton Johnson, Keldon Guickey, Immanuel Baker, Jemanul	Total FG-FGA 4-5 0-0 4-8 5-13 3-11 0-0 1-6 0-0	3-Ptr FG-FGA 0-0 0-0 1-4 0-2 1-5 0-0 1-6 0-0	FT-FTA  1-3  0-0  1-1  4-6  0-0  0-0  0-0	5-7 0-1 7-9 Rel Off 2 0 1 2 1 0 0 0	7 2 2 2 2 2 2 2 2 2 2 2 2 2 2 2 2 2 2 2	1.4% 0.0% 7.8% 5 10 3 0 0	PF 3 0 2 3 3 1 2 2 2	TP 9 0 10 14 7 0 3 0	7-2 18- 1 0 3 3 6 0 1 0	TO 0 0 7 0 2 0 0 0 0	Blk 0 1 0 1 0 0 0	Stil 0 0 0 1 1 1 1 0 0 0 0	Dead Nation 2)
3 Ke 22 23 02 03 14 04 05 13	FG % stat hait: 3-11 27.3% 2 FT % stathait: 5-8 62.5% 2 ntucky 71 • 30-7 Player  Travis, Ried roningomery, EJ for Monigomery, E	Total FG-FGA 4-5 0-0 4-8 5-13 3-11 0-0 1-6	3-Ptr FG-FGA 0-0 0-0 1-4 0-2 1-5 0-0 1-6	FT-FTA 1-3 0-0 1-1 4-6 0-0 0-0	5-7 0-1 7-9 Ret 0 1 2 0 1 2 1 0 0 0 5	7 2 2 2 2 2 2 2 2 2 2 2 2 2 2 2 2 2 2 2	1.4% 0.0% 7.8% 5 10 3 0 0 0 13	PF 3 0 2 3 3 1 2	Game: Game: Game: 10 10 14 7 0	7-2 18- 1 0 3 6 0 1	TO 0 0 7 0 2 0	30.45 75.05 Blk 0 1 0 1 1 0 0	Stl. 0 0 0 1 1 1 0 0	Dead Nation 2)
3	FG % stat hait: 3-11 27.3% 2 FT % sta hait: 5-8 62.5% 2 ntucky 71 - 30-7 Player Travis, Reid 1 Montgomery, EJ 1 Hagans, Ashton 9 Johnson, Keldon 9 Herro, Tyler Bichards, Nick Culickley, Immanuel Baker, Jemanl Washington, PJ Team	Total FG-FGA 4-5 0-0 4-8 5-13 3-11 0-0 10-18	3-Ptr FG-FGA 0-0 0-0 1-4 0-2 1-5 0-0 1-8 0-0 2-4	7% OT: 4% OT: 7% OT: 7% OT: 1-3 0-0 1-1 4-6 0-0 0-0 0-0 6-11	5-7 0-1 7-9 Rel 2 0 1 2 1 0 0 0 5 0	7 0 0 0 0 0 0 0 0 0 0 0 0 0 0 0 0 0 0 0	1.4% 0.0% 7.8% 5 Tot 6 1 5 10 3 0 0 0 13 3	PF 3 0 2 3 3 1 2 2 3 3	TP 9 0 10 14 7 0 3 0 28	7-4 18- 18- 1 0 3 3 6 0 1 0 0	TO 0 0 7 0 2 0 0 5 5	Blk 0 1 0 1 1 0 0 2	Stil 0 0 0 1 1 1 1 0 0 0 2	M 4 3 3 3 1 1 3
3 Ke 22 23 03 14 04 05 13	FG % stat hait: 3-11 27.3% 2 FT % stathait: 5-8 62.5% 2 ntucky 71 • 30-7 Player  Travis, Ried roningomery, EJ for Monigomery, E	Total FG-FGA 4-5 0-0 4-8 5-13 3-11 0-0 1-6 0-0	3-Ptr FG-FGA 0-0 0-0 1-4 0-2 1-5 0-0 1-6 0-0	FT-FTA  1-3  0-0  1-1  4-6  0-0  0-0  0-0	5-7 0-1 7-9 Ret 0 1 2 0 1 2 1 0 0 0 5	7 0 0 0 0 0 0 0 0 0 8 3	1.4% 0.0% 7.8% 5 10 3 0 0 0 13	PF 3 0 2 3 3 1 2 2 2	TP 9 0 10 14 7 0 3 0	7-2 18- 1 0 3 3 6 0 1 0	TO 0 0 7 0 2 0 0 0 0	Blk 0 1 0 1 0 0 0	Stil 0 0 0 1 1 1 1 0 0 0 0	Dead Nation 2)
3 Ke 22 23 02 03 14 04 05 13 25	FG % taleata 5-11 273-96 225-0 2 2 2 2 2 2 2 2 2 2 2 2 2 2 2 2 2 2 2	Total FG-FGA 4-5 0-0 4-8 5-13 3-11 0-0 10-18 27-61 and halt 12	3-Ptr FG-FGA 0-0 1-4 0-2 1-5 0-0 1-6 0-0 2-4	7% OT: 4% OT: 7% OT: 7% OT: 1-3 0-0 1-1 4-6 0-0 0-0 0-0 6-11	5-7 0-1 7-9 Rel 2 0 1 2 1 0 0 0 5 0	77 77 77 4 11 4 8 2 0 0 0 8 3 30	1.4% 0.0% 7.8% 5 Tot 6 1 5 10 3 0 0 0 13 3	PF 3 0 2 3 3 1 2 2 3 3 19	TP 9 0 10 14 7 0 3 0 28	7-2 18- 18- 1 0 3 3 6 0 1 1 0 0	TO 0 0 0 0 5 14 31	Blk 0 1 0 1 1 0 0 2	Stil 0 0 0 1 1 1 1 0 0 0 0 2 5 5 5 5 5 5 5 5 5 5 5 5 5 5 5	Marketon 2;

| In OH 2nd Fast | Points | Points | Points | TIO Chance | Break | Bench | AU 34 | 17 | 9 | 9 | 77 | UK 42 | 8 | 10 | 9 | 31 |







### Freshman | Guard | 6-3 | 192 lbs | Cartersville, Ga. | Newton

### @H23Ash

### @ @ashton.hagans

### 2018-19 SEASON/CAREER HIGHS

Points	
Season	

23, at Georgia (1/15/19)

Career 23, at Georgia (1/15/19)

#### Rebounds

Season 7, at Auburn, (1/19/19) Career 7, at Auburn, (1/19/19)

#### Field Goals

Season 9, at Georgia (1/15/19) 9, at Georgia (1/15/19) Career

### Field Goals Attempted

Season 18, at Georgia (1/15/19) 18, at Georgia (1/15/19) Career

### 3-Point Field Goals

2, 2x, last vs. AUBURN (2/23/19) Season Career 2, 2x, last vs. AUBURN (2/23/19)

### 3-Point Field Goals Attempted

4, 3x, last vs. Auburn (3/31/19) Season Career 4, 3x, last vs. Auburn (3/31/19)

#### Free Throws

Season 10, vs. TEXAS A&M (1/8/19) 10, vs. TEXAS A&M (1/8/19) Career

#### Free Throws Attempted

Season 11, vs. TEXAS A&M (1/8/19)

#### 11, vs. TEXAS A&M (1/8/19) Career

Assists Season

12. vs. Tennessee (3/16/19) Career 12, vs. Tennessee (3/16/19)

### Steals

Season 8, vs. North Carolina (12/22/18) 8, vs. North Carolina (12/22/18) Career

### Blocked Shots

Season 2, vs. VMI (11/18/18) Career 2, vs. VMI (11/18/18)

### Minutes Played

38, 2x, last vs. Auburn (3/31/19) Season 38, 2x, last vs. Auburn (3/31/19) Career

MISCELLANEOUS	2018-19	CAREER
Dunks	3	3
Double-Figure		
Scoring Games	13	13
Double-Figure		
Rebounding Games	0	0
Games With		
Double-Double	1	1
Games Led UK		
in Scoring	2	2
Games Led UK		
in Rebounding	1	1
Games Led UK		
in Assists	26	26
Games Led UK		
in Steals	17	17
Games Led UK		
in Blocks	1	1
Games With		
3+ Assists	29	29
Games With		
3+ Blocks	0	0
Games With		
3+ Steals	10	10
Games With		
3+ 3-Pointers	0	0

Pronunciation: HAY-gens

- SEC Co-Defensive Player of the Year and SEC All-Defensive Team, as voted by the league's coaches
- CollegeInsider.com Kyle Macy Freshman All-America Team
- CollegeInsider.com Lefty Drisell Defensive All-America Team
- Naismith National Defensive Player of the Year semifinalist
- Athletic All-Glue Team
- Two-time SEC Freshman of the Week winner
- Made nine 3-pointers over the last 12 games. He had made five in the prior 25 games
- Led UK with 61 steals, tied for the third most among all freshmen in school history
- First player in program history with at least three steals in seven straight, a run that ended Jan. 22 vs. Mississippi State
- · Steals streak was the longest by a major-conference freshman since Chris Paul had a stretch of 10 straight games with three or more steals in 2003-04
- . Led team with 160 total assists, which ranks as the fifth most by a freshman in school history
- · Had three or more in a team-high 29 games
- Dished a career-high 12 assists vs. Tennessee in the SEC Tournament semifinals, tied for the most in SEC Tournament
- Career game in his return home to Georgia with 23 points on nine field goals, five rebounds, four assists and four steals
- Scored in double figures in five in a row between Dec. 29-Jan. 15. averaging 15.8 points per game
- Tied Rajon Rondo and Wayne Turner's school record with eight steals against North Carolina
- Forewent his final year of high school eligibility and enrolled at UK a year early

Birthday: July 8

Parents: Monica Wheeler and

Marvin Hagans

Major: Undeclared/exploratory studies in agriculture

### Off the court he likes to ...

Chill with teammates, play NBA2K, watch highlights, go out to eat and sleep

### Did you know ...

He won a football little league state championship as a kid and is a cousin to former NFL player Ronnie Brown



				du		by-u	unie	. 200	C13 C1	LS										
				Tota	ı	3-Poin	ters	Free th	rows		Rebour	nds								
	Date	gs	min	fg-fga	pct	3fg-fga	pct	ft-fta	pct	off	def	tot	avg	pf	а		blk	stl	pts	avg
	11/6/18	*	20	1-3	.333	0-1	.000	0-0	.000	0	1	1	1.0	4	4	3	0	0	2	2.0
	11/9/18		13	0-0	.000	0-0	.000	0-0	.000	0	0	0	0.5	3	3	2	0	0	0	1.0
	11/14/18		16	1-3	.333	0-1	.000	0-0	.000	1	1	2	1.0	0	1	2	0	1	2	1.3
	11/18/18		21	2-3	.667	0-0	.000	1-2	.500	0	1	1	1.0	1	4	0	2	2	5	2.3
	11/21/18		16	1-1	1.000	0-0	.000	0-0	.000	1	1	2	1.2	2	1	3	0	1	2	2.2
	11/23/18		12	1-4	.250	0-1	.000	0-0	.000	0	0	0	1.0	0	1	1	0	0	2	2.2
MONMOUTH	11/28/18		20	2-3	.667	1-2	.500	2-2	1.000	0	2	2	1.1	1	3	2	0	1	7	2.9
	12/1/18		28	1-3	.333	0-0	.000	3-3	1.000	0	2	2	1.3	2	3	2	1	3	5	3.1
	12/8/18	*	30	3-7	.429	0-2	.000	2-3	.667	1	0	1	1.2	3	4	1	0	1	8	3.7
	12/15/18	*	23	1-7	.143	0-0	.000	0-0	.000	0	0	0	1.1	1	7	2	0	1	2	3.5
	12/22/18	*	31	2-6	.333	0-0	.000	3-4	.750	1	3	4	1.4	3	3	5	1	8	7	3.8
	12/29/18	*	24	5-11	.455	0-1	.000	1-2	.500	2	0	2	1.4	3	3	1	0	3	11	4.4
	1/5/19	*	33	5-10	.500	0-0	.000	2-2	1.000	1	2	3	1.5	2	6	2	0	3	12	5.0
	1/8/19	*	30	4-6	.667	0-1	.000	10-11	.909	0	1	1	1.5	1	5	1	0	5	18	5.9
VANDERBILT	1/12/19	*	33	7-9	.778	0-1	.000	1-2	.500	1	3	4	1.7	1	4	5	0	3	15	6.5
	1/15/19	*	35	9-18	.500	1-3	.333	4-5	.800	1	4	5	1.9	1	4	1	0	4	23	7.6
	1/19/19	*	35	2-4	.500	0-0	.000	2-3	.667	0	7	7	2.2	2	6	3	0	3	6	7.5
#22/22 MISSISSIPPI STAT	1/22/19	*	33	2-6	.333	0-1	.000	1-2	.500	1	1	2	2.2	2	9	4	0	2	5	7.3
#9/10 KANSAS	1/26/19	*	35	4-11	.364	1-3	.333	3-5	.600	1	1	2	2.2	1	8	4	0	3	12	7.6
at Vanderbilt	1/29/19	*	30	3-5	.600	1-2	.500	0-0	.000	1	5	6	2.4	3	8	1	0	1	7	7.6
	2/2/19	*	32	2-5	.400	0-2	.000	2-2	1.000	0	5	5	2.5	1	4	3	0	2	6	7.5
SOUTH CAROLINA	2/5/19	*	28	1-3	.333	0-1	.000	0-1	.000	0	0	0	2.4	2	4	6	0	3	2	7.2
at RV/#21 Mississippi State	2/9/19	*	35	2-5	.400	1-3	.333	3-5	.600	2	2	4	2.4	1	9	3	0	1	8	7.3
#19/21 LSU	2/12/19	*	21	2-5	.400	0-1	.000	0-0	.000	0	1	1	2.4	3	1	0	0	0	4	7.1
#1/1 TENNESSEE	2/16/19	*	36	3-6	.500	0-1	.000	3-5	.600	0	2	2	2.4	1	7	1	0	2	9	7.2
at Missouri	2/19/19	*	33	3-5	.600	2-4	.500	4-4	1.000	0	0	0	2.3	2	2	4	0	0	12	7.4
RV/RV AUBURN	2/23/19	*	30	6-8	.750	2-4	.500	0-0	.000	0	1	1	2.2	0	5	3	0	1	14	7.6
ARKANSAS	2/26/19	*	36	2-4	.500	1-2	.500	2-2	1.000	0	2	2	2.2	3	4	3	0	0	7	7.6
at #7/7 Tennessee	3/2/19	*	36	2-6	.333	1-1	1.000	0-1	.000	1	4	5	2.3	2	3	2	0	1	5	7.5
at Ole Miss	3/5/19	*	30	3-3	1.000	0-0	.000	4-5	.800	0	2	2	2.3	3	2	3	0	0	10	7.6
NR/RV FLORIDA	3/9/19	*	30	3-6	.500	1-2	.500	7-9	.778	0	3	3	2.3	3	2	3	0	1	14	7.8
vs Alabama	3/15/19	*	29	1-6	.167	0-2	.000	0-0	.000	3	3	6	2.4	4	6	1	0	1	2	7.6
vs #8/8 Tennessee	3/16/19	*	38	4-9	.444	1-2	.500	1-2	.500	0	1	1	2.4	3	12	3	0	1	10	7.7
vs Abilene Christian	3/21/19	*	25	1-2	.500	0-0	.000	2-2	1.000	1	3	4	2.4	3	4	1	0	1	4	7.6
	3/23/19	*	33	4-11	.364	0-2	.000	4-5	.800	2	3	5	2.5	1	4	2	0	1	12	7.7
	3/29/19	*	26	1-2	.500	0-1	.000	2-2	1.000	0	3	3	2.5	3	1	4	0	0	4	7.6
vs #14/18 Auburn	3/31/19	*	38	4-8	.500	1-4	.250	1-1	1.000	1	4	5	2.6	2	3	7	0	1	10	7.7
Totals		30	1054	100-214	.467	14-51	.275	70-92	.761	22	74	96	2.6	73	160	94	4	61	284	7.7

							Career :	Statis	itics							
Year	GP-GS	Min-Avg	FG-FGA	Pct	3FG-FGA	Pct	FT-FTA	Pct	Off-Def-Tot-Avg	PF-FO	Ast	то	Blk	Stl	Pts	Avg
2018-19	37-30	1054-28.5	100-214	.467	14-51	.275	70-92	.761	22-74-96-2.6	73-0	160	94	4	61	284	7.7
TOTAL	37-30	1054-28.5	100-214	.467	14-51	.275	70-92	.761	22-74-96-2.6	73-0	160	94	4	61	284	7.7





### Freshman | Guard | 6-6 | 211 lbs | South Hill, Va. | Oak Hill Academy

### @keldonjohnson

### **2018-19 SEASON/CAREER HIGHS**

Points

Season 27, vs. TENNESSEE STATE (11/23/18) 27, vs. TENNESSEE STATE (11/23/18) Career

Rebounds

17, vs. AUBURN (2/23/19) Season Career 17, vs. AUBURN (2/23/19)

Field Goals

10, vs. Abilene Christian (3/21/19) Season 10, vs. Abilene Christian (3/21/19) Career

Field Goals Attempted

18, at Ole Miss (3/5/19) Season 18, at Ole Miss (3/5/19) Career

3-Point Field Goals

Season 6, vs. UTAH (12/15/18) 6, vs. UTAH (12/15/18) Career

3-Point Field Goals Attempted

7, 2x last vs. North Carolina (12/22/18) Season Career 7, 2x last vs. North Carolina (12/22/18)

Free Throws

Season 13, vs. TENNESSEE STATE (11/23/18) 13, vs. TENNESSEE STATE (11/23/18) Career

Free Throws Attempted

18, vs. TENNESSEE STATE (11/23/18) Season 18, vs. TENNESSEE STATE (11/23/18) Career

Assists Season

5, vs. AUBURN (2/23/19) 5, vs. AUBURN (2/23/19) Career

Steals

3, 4x, last vs. Alabama (3/15/19) Season Career 3, 4x, last vs. Alabama (3/15/19)

**Blocked Shots** 

1. 6x. last vs. Auburn (3/31/19) Season 1, 6x, last vs. Auburn (3/31/19) Career

Minutes Played

43, vs. Seton Hall (12/8/18) Season 43, vs. Seton Hall (12/8/18) Career

MISCELLANEOUS	2018-19	CAREER
Dunks	16	16
Double-Figure		
Scoring Games	26	26
Double-Figure		
Rebounding Games	5	5
Games With		
Double-Double	4	4
Games Led UK		
in Scoring	9	9
Games Led UK		
in Rebounding	7	7
Games Led UK		
in Assists	3	3
Games Led UK		
in Steals	9	9
Games Led UK		
in Blocks	1	1
Games With		
3+ Assists	9	9
Games With		
3+ Blocks	0	0
Games With		
3+ Steals	4	4
Games With		
3+ 3-Pointers	6	6

- Declared for the 2019 NBA Draft and will forgo his remaining collegiate eligibility
- Three-time SEC Freshman of the Week selection
- SEC Freshman of the Year and SEC All-Freshman Team, as voted by the league's coaches
- All-SEC Second Team (coaches)
- Basketball Times All-Freshman First Team
- Three-time SEC Freshman of the Week
- Averaged 13.5 points and 5.9 rebounds on the season, both ranked third on the team
- Scored 25 points in the NCAA Tournament first round, the second highest of his career
- Grabbed a career-high 17 rebounds in the home win vs. Auburn and added a career-high five assists
- Scored in double figures in 26 games and 20 or more in seven games
- Averaged 14.6 points and 5.7 rebounds while shooting 48.9 percent in UK's 12 games vs. AP Top 25 opponents
- Second on the team with 45 3-pointers and shot 38.1 percent from 3
- UK was 6-0 this season when he made at least three 3s
- Four double-doubles, including 14 points and 10 rebounds in the season finale
- Posted a double-double with 15 points and 10 rebounds in the win vs. No. 9/10 Kansas. Hit three 3s after halftime
- Scored 20 points on 7-of-11 shooting with two 3-pointers in the win at No. 14/12 Auburn
- Hit a buzzer-beater half-court shot to force overtime against Seton Hall
- Posted 24 points on 8-of-9 shooting with a career-high six 3-pointers vs. Utah
- Scored a career-high 27 points vs. Tennessee State and made 13 shots from the foul line

Birthday: Oct. 11

Parents: Rochelle and Chris Major: Undeclared/exploratory studies in agriculture

### Off the court he likes to ...

Play Fortnite, hang out with friends, spend time with family, fish and go to amusement parks

#### Did you know ...

He was a member of the National Honor Society in high school and he wishes he had the talent to dance well



				Total	Ţ	3-Poin	ters	Free thr	ows		Rebou	nds	T							
Opponent	Date	gs	min	fg-fga	pct	3fg-fga	pct	ft-fta	pct	off	def	tot	avg	pf	а		blk	stl	pts	avg
vs #4/3 Duke	11/6/18	*	30	8-16	.500	1-3	.333	6-10	.600	1	3	4	4.0	3	2	0	1	1	23	23.0
SOUTHERN ILLINOIS	11/9/18	*	32	5-10	.500	0-3	.000	5-7	.714	0	4	4	4.0	1	2	3	0	1	15	19.0
NORTH DAKOTA	11/14/18	*	34	3-4	.750	0-0	.000	6-8	.750	3	7	10	6.0	2	1	0	0	0	12	16.7
VMI	11/18/18	*	25	4-8	.500	1-2	.500	0-0	.000	2	1	3	5.3	2	2	1	0	1	9	14.8
WINTHROP	11/21/18	*	26	4-10	.400	2-5	.400	3-6	.500	1	6	7	5.6	2	1	2	0	1	13	14.4
TENNESSEE STATE	11/23/18	*	35	7-15	.467	0-2	.000	13-18	.722	3	4	7	5.8	4	0	2	0	0	27	16.5
MONMOUTH	11/28/18	*	31	5-9	.556	1-3	.333	4-5	.800	0	3	3	5.4	1	2	4	0	0	15	16.3
UNCG	12/1/18	*	31	4-7	.571	1-1	1.000	4-6	.667	2	9	11	6.1	1	2	2	0	1	13	15.9
vs Seton Hall	12/8/18	*	43	4-9	.444	2-6	.333	0-0	.000	1	4	5	6.0	3	1	3	0	0	10	15.2
UTAH	12/15/18	*	33	8-9	.889	6-7	.857	2-2	1.000	0	2	2	5.6	2	0	2	0	1	24	16.1
vs #9/10 North Carolina	12/22/18	*	23	7-11	.636	4-7	.571	3-4	.750	0	3	3	5.4	5	3	1	0	3	21	16.5
at RV/RV Louisville	12/29/18	*	34	5-13	.385	1-5	.200	4-4	1.000	1	6	7	5.5	2	2	2	0	1	15	16.4
at Alabama	1/5/19	*	30	5-10	.500	1-3	.333	2-2	1.000	1	6	7	5.6	3	4	1	0	3	13	16.2
TEXAS A&M	1/8/19	*	27	2-9	.222	0-4	.000	4-4	1.000	2	4	6	5.6	1	2	4	0	0	8	15.6
VANDERBILT	1/12/19	*	24	6-8	.750	1-2	.500	2-2	1.000	0	1	1	5.3	5	1	4	0	0	15	15.5
at Georgia	1/15/19	*	27	0-6	.000	0-1	.000	0-0	.000	2	1	3	5.2	1	2	2	0	1	0	14.6
at #14/12 Auburn	1/19/19	*	28	7-11	.636	2-5	.400	4-7	.571	2	1	3	5.1	1	0	1	0	0	20	14.9
#22/22 MISSISSIPPI STAT	1/22/19	*	26	4-8	.500	0-1	.000	1-1	1.000	0	5	5	5.1	5	2	2	1	3	9	14.6
#9/10 KANSAS	1/26/19	*	32	5-9	.556	3-4	.750	2-2	1.000	2	8	10	5.3	3	0	0	0	0	15	14.6
at Vanderbilt	1/29/19	*	23	3-6	.500	3-4	.750	2-2	1.000	0	0	0	5.1	3	2	1	0	0	11	14.4
at Florida	2/2/19	*	30	4-13	.308	2-5	.400	0-0	.000	2	6	8	5.2	2	1	1	0	0	10	14.2
SOUTH CAROLINA	2/5/19	*	31	2-9	.222	0-3	.000	5-6	.833	2	4	6	5.2	0	0	0	0	0	9	14.0
at RV/#21 Mississippi State	2/9/19	*	28	4-10	.400	1-3	.333	4-4	1.000	0	7	7	5.3	3	0	1	0	1	13	13.9
#19/21 LSU	2/12/19	*	36	5-10	.500	1-2	.500	5-9	.556	0	5	5	5.3	0	3	0	0	1	16	14.0
#1/1 TENNESSEE	2/16/19	*	33	8-14	.571	3-6	.500	0-0	.000	1	3	4	5.2	1	1	2	0	1	19	14.2
at Missouri	2/19/19	*	35	1-6	.167	0-2	.000	3-3	1.000	2	4	6	5.3	2	1	0	0	1	5	13.8
RV/RV AUBURN	2/23/19	*	29	3-8	.375	0-2	.000	2-4	.500	3	14	17	5.7	2	5	2	0	0	8	13.6
ARKANSAS	2/26/19	*	37	5-14	.357	0-1	.000	3-6	.500	3	3	6	5.7	2	3	3	1	0	13	13.6
at #7/7 Tennessee	3/2/19	*	31	2-9	.222	1-5	.200	2-4	.500	2	5	7	5.8	3	1	3	0	0	7	13.4
at Ole Miss	3/5/19	*	38	9-18	.500	1-2	.500	3-7	.429	2	5	7	5.8	1	3	1	0	1	22	13.7
NR/RV FLORIDA	3/9/19		34	4-8	.500	1-1	1.000	5-7	.714	1	6	7	5.8	1	3	2	1	0	14	13.7
vs Alabama	3/15/19	*	22	1-7	.143	0-1	.000	2-2	1.000	0	3	3	5.8	4	1	2	1	3	4	13.4
vs #8/8 Tennessee	3/16/19	*	35	6-10	.600	1-2	.500	2-4	.500	1	5	6	5.8	2	0	2	0	1	15	13.4
vs Abilene Christian	3/21/19	*	30	10-16	.625	3-5	.600	2-3	.667	2	4	6	5.8	2	0	1	0	0	25	13.8
vs #19/19 Wofford	3/23/19	*	22	4-8	.500	1-3	.333	0-0	.000	1	3	4	5.7	4	0	3	0	0	9	13.6
vs #11/9 Houston	3/29/19	*	34	3-12	.250	1-5	.200	0-0	.000	2	5	7	5.8	1	4	0	0	1	7	13.4
vs #14/18 Auburn	3/31/19	*	38	5-13	.385	0-2	.000	4-6	.667	2	8	10	5.9	3	3	0	1	1	14	13.5
Totals		36	1137	172-373	.461	45-118	.381	109-155	.703	49	168	217	5.9	83	60	60	6	28	498	13.5

							Career	Stati	stics							
Year	GP-GS	Min-Avg	FG-FGA	Pct	3FG-FGA	Pct	FT-FTA	Pct	Off-Def-Tot-Avg	PF-FO	Ast	TO	Blk	Stl	Pts	Avg
2018-19	37-36	1137-30.7	172-373	.461	45-118	.381	109-155	.703	49-168-217-5.9	83-3	60	60	6	28	498	13.5
TOTAL	37-36	1137-30.7	172-373	.461	45-118	.381	109-155	.703	49-168-217-5.9	83-3	60	60	6	28	498	13.5





### Sophomore | Forward | 6-11 | 240 lbs | Kingston, Jamaica | Patrick School

### @iamnickrichards

### 

### 2018-19 SEASON/CAREER HIGHS

**Points** 

Season 14, at Vanderbilt (1/29/19) 25, vs. FORT WAYNE (11/22/17) Career

Rebounds

19, vs. SOUTHERN ILLINOIS (11/9/18) Season Career 19, vs. SOUTHERN ILLINOIS (11/9/18)

**Field Goals** 

Season 4. 2x. last at Vanderbilt (1/29/19) Career 9, vs. FORT WAYNE (11/22/17)

Field Goals Attempted

Season 8. vs. SOUTHERN ILLINOIS (11/9/18) 10, vs. FORT WAYNE (11/22/17) Career

3-Point Field Goals Season

3-Point Field Goals Attempted

Season Career Free Throws

Career

6. 2x. last at TENNESSEE (3/2/19) Season 7, vs. FORT WAYNE (11/22/17) Career

Free Throws Attempted

Season 10. at Vanderbilt (1/29/19) 10, at Vanderbilt (1/29/19) Career

Assists Season

2, at Alabama (1/5/19) 2, 2x, last at Alabama (1/5/19) Career

Steals

1, 4x, last vs. AUBURN (2/23/19) Season 1, 7x, last vs. AUBURN (2/23/19) Career

**Blocked Shots** 

5. vs. KANSAS (1/26/19) Season Career 5, vs. KANSAS (1/26/19)

**Minutes Played** 

27. vs. SOUTHERN ILLINOIS (11/9/18) Season 27, vs. SOUTHERN ILLINOIS (11/9/18) Career

MISCELLANEOUS	2018-19	CAREER
Dunks	24	52
Double-Figure		
Scoring Games	2	9
Double-Figure		
Rebounding Games	2	3
Games With		
Double-Double	0	1
Games Led UK		
in Scoring	0	1
Games Led UK		
in Rebounding	4	12
Games Led UK		
in Assists	0	0
Games Led UK		
in Steals	0	0
Games Led UK		
in Blocks	16	28
Games With		
3+ Assists	0	0
Games With		
3+ Blocks	8	12
Games With		
3+ Steals	0	0
Games With		
3+ 3-Pointers	0	0

• Declared for the NBA Draft but left open the possibility of a return to school (has until May 29 to decide)

- Led the team with 47 blocks
- Blocked three shots in three of the five games Reid Travis missed due to injury
- Blocked a combined nine shots in 23 minutes across the Kansas and Vanderbilt games to conclude January
- Posted seven points, 15 rebounds and three blocks in the win vs. Arkansas
- Scored a season-high 14 points at Vanderbilt on Jan. 30 on 4-of-5 shooting and 6 of 10 at the free-throw line
- Turned in a solid 10 minutes vs. Mississippi State on Jan. 22, totaling eight points, six rebounds and a blocked shot. His eight points were his best since scoring 10 vs. Winthrop on Nov. 21
- Grabbed six rebounds and blocked two shots in 10 minutes vs. North Carolina
- Played one of the best games of his career vs. Southern Illinois with eight points, a career-high 19 rebounds and three blocks • The 19 rebounds were the most by a UK player since Michael Kidd-Gilchrist hauled in 19 boards vs. Louisville on Dec. 31. 2011. The 19 rebounds also matched SIU's team total
- Scored in double figures seven times during his freshman season and started all 37 games
- Averaged 5.1 points, 4.4 rebounds and 0.9 blocks per game a
- Finished second on the team in blocks with 33 and fourth in total rebounds with 163
- Double-double (25 points, 15 rebounds) vs. Fort Wayne
- Became the third UK player in the Calipari era with 25 points and 15 rebounds in a game (Terrence Jones vs. Notre Dame, 12/8/10); DeMarcus Cousins vs. Sam Houston State, 11/19/09)
- Has the top wingspan on the team at 7-foot-5
- 2017 Mr. New Jersey Basketball

season ago

Birthday: Nov. 29 Mother: Marion Tenn Major: Undeclared/exploratory studies in agriculture

### Off the court he likes to ...

Play FIFA (video game), shop for sneakers, shop for clothes, watch movies, and hang out with friends and family

### Did you know ...

He's the second UK player to hail from the Patrick School, joining Michael Kidd-Gilchrist. He's also a soccer enthusiast



				Tota	al	3-Point	ers	Free th	rows		Rebou	nds								
Opponent	Date	gs	min	fg-fga	pct	3fg-fga	pct	ft-fta	pct	off	def	tot	avg	pf	а		blk	stl	pts	avg
vs #4/3 Duke	11/6/18		13	0-1	.000	0-0	.000	0-0	.000	0	2	2	2.0	3	0	3	1	0	0	0.0
SOUTHERN ILLINOIS	11/9/18		27	3-8	.375	0-0	.000	2-3	.667	9	10	19	10.5	2	1	3	3	0	8	4.0
NORTH DAKOTA	11/14/18		16	1-2	.500	0-0	.000	0-0	.000	1	1	2	7.7	5	0	2	2	0	2	3.3
VMI	11/18/18		8	3-3	1.000	0-0	.000	0-0	.000	1	1	2	6.3	1	0	0	0	0	6	4.0
WINTHROP	11/21/18	*	12	4-4	1.000	0-0	.000	2-2	1.000	1	0	1	5.2	2	0	2	2	0	10	5.2
TENNESSEE STATE	11/23/18	*	10	1-1	1.000	0-0	.000	0-0	.000	0	1	1	4.5	2	0	0	0	0	2	4.7
MONMOUTH	11/28/18		9	2-3	.667	0-0	.000	2-2	1.000	2	0	2	4.1	3	0	0	3	0	6	4.9
UNCG	12/1/18		1	0-0	.000	0-0	.000	0-0	.000	0	0	0	3.6	1	0	1	1	0	0	4.3
vs Seton Hall	12/8/18		12	1-2	.500	0-0	.000	1-2	.500	2	3	5	3.8	1	0	0	0	0	3	4.1
UTAH	12/15/18		12	0-0	.000	0-0	.000	0-0	.000	0	2	2	3.6	3	0	0	1	0	0	3.7
vs #9/10 North Carolina	12/22/18		10	1-2	.500	0-0	.000	0-0	.000	1	5	6	3.8	1	0	0	2	0	2	3.5
at RV/RV Louisville	12/29/18		7	0-0	.000	0-0	.000	0-0	.000	2	1	3	3.8	1	0	0	1	0	0	3.3
at Alabama	1/5/19		13	0-1	.000	0-0	.000	1-2	.500	2	1	3	3.7	0	2	0	1	0	1	3.1
TEXAS A&M	1/8/19		11	2-2	1.000	0-0	.000	1-1	1.000	0	1	1	3.5	2	0	0	2	0	5	3.2
VANDERBILT	1/12/19		10	1-2	.500	0-0	.000	0-0	.000	0	1	1	3.3	1	0	0	0	1	2	3.1
at Georgia	1/15/19		15	2-5	.400	0-0	.000	0-0	.000	4	3	7	3.6	1	0	0	3	0	4	3.2
at #14/12 Auburn	1/19/19		10	0-0	.000	0-0	.000	1-2	.500	0	1	1	3.4	3	1	0	0	1	1	3.1
#22/22 MISSISSIPPI STAT			10	2-5	.400	0-0	.000	4-8	.500	5	1	6	3.6	3	0	0	1	0	8	3.3
#9/10 KANSAS	1/26/19		9	0-1	.000	0-0	.000	0-0	.000	0	1	1	3.4	1	1	1	5	0	0	3.2
at Vanderbilt	1/29/19		19	4-5	.800	0-0	.000	6-10	.600	0	1	1	3.3	3	0	0	4	0	14	3.7
at Florida	2/2/19		5	0-0	.000	0-0	.000	0-0	.000	0	0	0	3.1	1	0	2	0	0	0	3.5
SOUTH CAROLINA	2/5/19		11	2-2	1.000	0-0	.000	0-0	.000	2	2	4	3.2	4	0	1	0	1	4	3.5
at RV/#21 Mississippi State			7	1-3	.333	0-0	.000	0-0	.000	1	0	1	3.1	2	0	1	1	0	2	3.5
#19/21 LSU	2/12/19		3	0-0	.000	0-0	.000	1-2	.500	0	0	0	3.0	0	0	0	0	0	1	3.4
#1/1 TENNESSEE	2/16/19		6	1-1	1.000	0-0	.000	1-2	.500	2	0	2	2.9	4	0	1	1	0	3	3.4
at Missouri	2/19/19		13	3-3	1.000	0-0	.000	1-1	1.000	3	1	4	3.0	2	0	1	0	0	7	3.5
RV/RV AUBURN	2/23/19		20	1-3	.333	0-0	.000	2-2	1.000	1	2	3	3.0	2	1	0	3	1	4	3.5
ARKANSAS	2/26/19		25	2-4	.500	0-0	.000	3-4	.750	5	10	15	3.4	4	0	2	3	0	7	3.6
at #7/7 Tennessee	3/2/19	*	26	1-4	.250	0-0	.000	6-9	.667	4	3	7	3.5	4	1	1	3	0	8	3.8
at Ole Miss	3/5/19		18	2-3	.667	0-0	.000	2-2	1.000	1	3	4	3.5	5	0	1	1	0	6	3.9
NR/RV FLORIDA	3/9/19		9	0-1	.000	0-0	.000	3-4	.750	2	0	2	3.5	1	0	0	0	0	3	3.8
vs Alabama	3/15/19		12	3-4	.750	0-0	.000	3-4	.750	1	2	3	3.5	1	0	1	1	0	9	4.0
vs #8/8 Tennessee	3/16/19		10	2-2	1.000	0-0	.000	2-2	1.000	2	2	4	3.5	1	0	1	0	0	6	4.1
vs Abilene Christian	3/21/19		17	2-2	1.000	0-0	.000	4-5	.800	2	2	4	3.5	3	0	2	1	0	8	4.2
vs #19/19 Wofford	3/23/19		25	1-1	1.000	0-0	.000	1-2	.500	0	3	3	3.5	2	0	0	1	0	3	4.1
vs #11/9 Houston	3/29/19		4	1-2	.500	0-0	.000	0-0	.000	1	0	1	3.4	0	0	0	0	0	2	4.1
vs #14/18 Auburn	3/31/19		1	0-0	.000	0-0	.000	0-0	.000	0	0	0	3.3	1	0	0	0	0	0	4.0
Totals		3	446	49-82	.598	0-0	.000	49-71	.690	57	66	123	3.3	76	7	26	47	4	147	4.0

							Career	Stati	stics							
Year	GP-GS	Min-Avg	FG-FGA	Pct	3FG-FGA	Pct	FT-FTA	Pct	Off-Def-Tot-Avg	PF-FO	Ast	то	Blk	Stl	Pts	Avg
2017-18	37-37	543-14.7	69-112	.616	0-0	.000	51-71	.718	55-108-163-4.4	76-1	9	26	33	3	189	5.1
2018-19	37-3	446-12.1	49-82	.598	0-0	.000	49-71	.690	57-66-123-3.3	76-2	7	26	47	4	147	4.0
TOTAL	74.40	090 12 /	110 10/	600	0.0	000	100 142	704	112 17/ 206 2 0	152.2	16	E2	90	7	226	4 E





### Freshman | Guard | 6-3 | 185 lbs | Havre de Grace, Md. | John Carroll School

### **■** @IQ\_GodSon

### @immanuelquickley\_

### **2018-19 SEASON/CAREER HIGHS**

**Points** Season

15, vs. SOUTHERN ILLINOIS (11/9/18)

Career 15, vs. SOUTHERN ILLINOIS (11/9/18)

Rebounds

Season 6, vs. WINTHROP (11/21/18) Career 6, vs. WINTHROP (11/21/18)

**Field Goals** 

Season 6, vs. SOUTHERN ILLINOIS (11/9/18) Career 6, vs. SOUTHERN ILLINOIS (11/9/18)

Field Goals Attempted

Season 10, vs. SOUTHERN ILLINOIS (11/9/18) Career 10, vs. SOUTHERN ILLINOIS (11/9/18)

3-Point Field Goals

Season 3, 2x, last vs. Alabama (3/15/19) Career 3, 2x, last vs. Alabama (3/15/19)

3-Point Field Goals Attempted

Season 7, vs. VANDERBILT (1/12/19)
Career 7, vs. VANDERBILT (1/12/19)

Free Throws

Season 8, vs. NORTH DAKOTA (11/14/18) Career 8, vs. NORTH DAKOTA (11/14/18)

Free Throws Attempted

Season 10, vs. NORTH DAKOTA (11/14/18) Career 10, vs. NORTH DAKOTA (11/14/18)

Assists

Season 4, 2x, last vs. S. CAROLINA (2/5/19) Career 4, 2x, last vs. S. CAROLINA (2/5/19)

Steals

Season 3, vs. TEXAS A&M (1/8/19) Career 3, vs. TEXAS A&M (1/8/19)

**Blocked Shots** 

Season 1, vs. North Carolina (12/22/18) Career 1, vs. North Carolina (12/22/18)

Minutes Played

Season 31, 2x, last vs. WINTHROP (11/21/18) Career 31, 2x, last vs. WINTHROP (11/21/18)

NAISCELL ANIEGLIS		
MISCELLANEOUS		CAREER
Dunks	1	1
Double-Figure		
Scoring Games	6	6
Double-Figure		
Rebounding Games	0	0
Games With		
Double-Double	0	0
Games Led UK		
in Scoring	1	1
Games Led UK		
in Rebounding	0	0
Games Led UK		
in Assists	1	1
Games Led UK		
in Steals	2	2
Games Led UK		
in Blocks	0	0
Games With		
3+ Assists	3	3
Games With		
3+ Blocks	0	0
Games With		
3+ Steals	1	1
Games With		
3+ 3-Pointers	2	2

- Calipari on Quickley's play at the end of the season: "Immanuel has probably improved as much as anyone on this team. He's so much better. ... He spreads the floor out."
- UK was 6-0 this season when he scored in double figures
- Made nine 3-pointers over the final nine games
- 12-point performance in the SEC Tournament quarterfinals vs. Alabama. He went 4 of 4 from the field, including making all three 3-point attempts
- Contributed six points, two rebounds and a steal in 17 minutes vs. Houston in the Sweet 16
- The six points were a career high during the NCAA Tournament and the most since he had 12 points against Alabama in the opening game of the SEC Tournament
- Included two 3s, the most since hitting three against the Tide in the SEC Tournament
- Scored eight points on 3-of-5 shooting (2 of 4 from 3-point range) at Tennessee, which at the time was his best scoring output since he scored 12 on Jan. 12 against Vanderbilt
- Scored a combined 30 points over a three-game stretch between Jan. 5-12, including at least two 3-pointers during that stretch and a career-high three vs. Vanderbilt
- 82.8 percent at the line, including two under pressure at the end of both the Arkansas and Ole Miss games to clinch victories.
- Scored 12 points in the win over Utah on 4-of-7 shooting with two 3-pointers
- Had 12 points and a season-high four assists to couple with two steals vs. North Dakota
- Scored a team-high-tying 15 points in the win vs. Southern Illinois
- Made 6 of 10 from the floor, including 2 of 4 from 3
- Two-time state champion at the John Carroll School

Birthday: June 17

Parents: Nitrease and Mar-

**Major:** Undeclared/exploratory studies in agriculture

### Off the court he likes to ...

Play the drums, watch movies, go to church, dance and play video games

### Did you know ...

An honor-roll student in high school, he also excels musically and can play the saxaphone, the piano and the drums



	·				Tota	1	3-Poin	ters	Free th	rows		Rebour	nds								
ı	Opponent	Date	gs	min	fg-fga	pct	3fg-fga	pct	ft-fta	pct	off	def	tot	avg	pf	а	t/o	blk	stl	pts	avg
ı	vs #4/3 Duke	11/6/18		19	0-3	.000	0-2	.000	6-6	1.000	0	1	1	1.0	2	1	1	0	0	6	6.0
-	SOUTHERN ILLINOIS	11/9/18	*	31	6-10	.600	2-4	.500	1-1	1.000	0	4	4	2.5	2	0	2	0	2	15	10.5
ı	NORTH DAKOTA	11/14/18	*	27	2-5	.400	0-2	.000	8-10	.800	0	1	1	2.0	0	4	0	0	2	12	11.0
١	VMI	11/18/18	*	27	0-4	.000	0-3	.000	6-6	1.000	0	1	1	1.8	0	2	1	0	1	6	9.8
١	WINTHROP	11/21/18	*	31	1-1	1.000	1-1	1.000	0-0	.000	0	6	6	2.6	3	3	1	0	0	3	8.4
1	TENNESSEE STATE	11/23/18	*	26	3-6	.500	1-2	.500	2-2	1.000	1	0	1	2.3	0	2	1	0	0	9	8.5
ı	MONMOUTH	11/28/18	*	20	1-3	.333	0-2	.000	2-2	1.000	0	2	2	2.3	0	2	2	0	0	4	7.9
ı	UNCG	12/1/18	*	17	0-2	.000	0-2	.000	1-2	.500	0	1	1	2.1	1	1	1	0	0	1	7.0
	vs Seton Hall	12/8/18		26	3-6	.500	2-3	.667	0-2	.000	0	1	1	2.0	1	2	1	0	0	8	7.1
ı	UTAH	12/15/18		23	4-7	.571	2-3	.667	2-2	1.000	0	1	1	1.9	3	2	1	0	0	12	7.6
ı	vs #9/10 North Carolina	12/22/18		15	0-1	.000	0-1	.000	2-2	1.000	0	3	3	2.0	2	1	3	1	0	2	7.1
1	at RV/RV Louisville	12/29/18		18	1-3	.333	0-2	.000	0-0	.000	0	1	1	1.9	3	2	2	0	2	2	6.7
ı	at Alabama	1/5/19		15	3-5	.600	2-4	.500	0-0	.000	0	2	2	1.9	1	0	1	0	0	8	6.8
-	TEXAS A&M	1/8/19		13	4-4	1.000	2-2	1.000	0-1	.000	0	1	1	1.9	0	2	0	0	3	10	7.0
ı	VANDERBILT	1/12/19		20	4-9	.444	3-7	.429	1-2	.500	0	0	0	1.7	0	0	0	0	0	12	7.3
ı	at Georgia	1/15/19		13	1-3	.333	0-1	.000	0-0	.000	0	0	0	1.6	2	2	0	0	1	2	7.0
1	at #14/12 Auburn	1/19/19		14	1-3	.333	0-1	.000	3-4	.750	0	2	2	1.6	1	1	0	0	1	5	6.9
ı	#22/22 MISSISSIPPI STAT	1/22/19		17	1-3	.333	1-2	.500	2-2	1.000	0	2	2	1.7	1	1	1	0	0	5	6.8
-	#9/10 KANSAS	1/26/19		11	0-3	.000	0-2	.000	0-0	.000	0	1	1	1.6	0	0	2	0	0	0	6.4
ı	at Vanderbilt	1/29/19		18	2-5	.400	1-3	.333	1-1	1.000	0	2	2	1.7	3	1	0	0	0	6	6.4
	at Florida	2/2/19		16	1-6	.167	1-5	.200	4-5	.800	0	1	1	1.6	0	1	0	0	1	7	6.4
ı	SOUTH CAROLINA	2/5/19		19	0-3	.000	0-1	.000	3-4	.750	0	3	3	1.7	0	4	1	0	1	3	6.3
ı	at RV/#21 Mississippi State	2/9/19		12	0-2	.000	0-1	.000	0-0	.000	0	1	1	1.7	0	0	0	0	0	0	6.0
1	#19/21 LSU	2/12/19		21	1-5	.200	1-4	.250	0-0	.000	0	4	4	1.8	3	1	3	0	0	3	5.9
ı	#1/1 TENNESSEE	2/16/19		12	0-0	.000	0-0	.000	0-0	.000	0	0	0	1.7	2	1	2	0	0	0	5.6
-	at Missouri	2/19/19		11	1-2	.500	1-2	.500	0-0	.000	0	0	0	1.6	0	1	0	0	0	3	5.5
ı	RV/RV AUBURN	2/23/19		22	2-3	.667	1-2	.500	0-0	.000	0	3	3	1.7	2	0	1	0	0	5	5.5
ı	ARKANSAS	2/26/19		15	0-1	.000	0-1	.000	2-2	1.000	0	1	1	1.6	2	1	2	0	0	2	5.4
1	at #7/7 Tennessee	3/2/19		20	3-5	.600	2-4	.500	0-0	.000	0	4	4	1.7	0	0	0	0	0	8	5.5
ı	at Ole Miss	3/5/19		19	1-4	.250	1-2	.500	2-2	1.000	0	2	2	1.7	1	2	0	0	0	5	5.5
-	NR/RV FLORIDA	3/9/19		20	0-3	.000	0-0	.000	4-4	1.000	0	3	3	1.8	3	1	1	0	0	4	5.4
ı	vs Alabama	3/15/19		18	4-4	1.000	3-3	1.000	1-2	.500	0	1	1	1.8	2	0	1	0	0	12	5.6
	vs #8/8 Tennessee	3/16/19		9	1-4	.250	0-0	.000	0-0	.000	1	2	3	1.8	1	1	0	0	0	2	5.5
	vs Abilene Christian	3/21/19		21	0-6	.000	0-3	.000	0-0	.000	0	4	4	1.9	0	1	2	0	0	0	5.4
	vs #19/19 Wofford	3/23/19		12	1-3	.333	0-1	.000	0-0	.000	0	0	0	1.8	0	0	0	0	1	2	5.3
-	vs #11/9 Houston	3/29/19		17	2-5	.400	2-3	.667	0-0	.000	0	2	2	1.8	1	0	0	0	1	6	5.3
	vs #14/18 Auburn	3/31/19		19	1-6	.167	1-6	.167	0-0	.000	0	0	0	1.8	2	1	0	0	0	3	5.2
	Totals		7	684	55-148	.372	30-87	.345	53-64	.828	2	63	65	1.8	44	44	33	1	16	193	5.2

							Career	Stati	stics							
Year	GP-GS	Min-Avg	FG-FGA	Pct	3FG-FGA	Pct	FT-FTA	Pct	Off-Def-Tot-Avg	PF-FO	Ast	то	Blk	Stl	Pts	Avg
2018-19	37-7	684-18.5	55-148	.372	30-87	.345	53-64	.828	2-63-65-1.8	44-0	44	33	1	16	193	5.2
ΤΟΤΔΙ	37-7	684-18 5	55-148	372	30-87	345	53-64	828	2-63-65-1 8	44-0	44	33	1	16	193	5.2







### @JonnyDavid

### @jdavidO10

### **f** @JonnyDavidUK10

### 2018-19 SEASON/CAREER HIGHS

**Points** Season

Career 5, vs. TEXAS A&M (1/3/17)

Rebounds

Season 1, vs. NORTH DAKOTA (11/14/18) Career 1, vs. NORTH DAKOTA (11/14/18)

Field Goals Season

Career 1, vs. TEXAS A&M (1/3/17)

Field Goals Attempted

Season

Career 1, 4X, last vs. TEXAS A&M (1/3/17)

3-Point Field Goals
Season -

Career 1, vs. TEXAS A&M (1/3/17)

3-Point Field Goals Attempted

Season

Career 1, 3x, last vs. TEXAS A&M (1/3/17)

Free Throws Season

Career

er 2, 2x, last vs. TEXAS A&M (1/3/17)

Free Throws Attempted

Season

Career 2, 3x, last vs. TEXAS A&M (1/3/17)

**Assists** Season

Career Steals

Career

Season Career

Blocked Shots Season -

Minutes Played

Season 2, 4x, last vs. Abilene Christian (3/21/19 Career 3, vs. CLEVELAND STATE (11/23/16)

MISCELLANEOUS	2018-19	CAREER
Dunks	0	0
Double-Figure		
Scoring Games	0	0
Double-Figure		
Rebounding Games	0	0
Games With		
Double-Double	0	0
Games Led UK		
in Scoring	0	0
Games Led UK		
in Rebounding	0	0
Games Led UK		
in Assists	0	0
Games Led UK		
in Steals	0	0
Games Led UK		
in Blocks	0	0
Games With		
3+ Assists	0	0
Games With		
3+ Blocks	0	0
Games With		
3+ Steals	0	0
Games With		
3+ 3-Pointers	0	0

• Graduated on May 5 with a degree in kinesiology

• Begins physical therapy school at the University of Pittsburgh in June

• 2019 SEC Community Service Team

 Saw action in 10 games this season, including starting the first game of his career on Senior Day vs. Florida on March 9

• Snared his first career rebound, on the offensive end, in two minutes against North Dakota

• Played two minutes vs. Auburn, Monmouth, North Dakota and Abilene Christian

 As a member of UK's Student-Athlete Advisory Committee, played a key role in UK's relationship with the Special Olympics, including helping organize fan participation in the Polar

Plunge, a fundraiser for the Special Olympics of Kentucky

• Saw action in UK's final two Bahamas exhibition games

• Scored the game's final bucket in the win over Team Toronto

• Hauled in a rebound vs. Mega Bemax

- Saw action in 34 career games and scored seven career points
- SEC Academic Honor Roll member all four seasons
- On pace to graduate in May with a degree in kinesiology
- 1,000-point scorer in high school
- His father was a letterwinner at the University of Pittsburgh while head coach John Calipari was an assistant coach

Birthday: Nov. 7

Parents: Joseph and Sandi

Major: Kinesiology

Off the court he likes to ...

Hang out with family and friends, play video games, watch Netflix/movies, go on adventures, and travel

### Did you know ...

**Game-By-Game Statistics** 

He averaged 18.5 points as a senior and knocked down the winning shot on senior night to win a sectional title



vs #4/3 Duke 11/6/18 dnp	avg							
vs #4/3 Duke 11/6/18 dnp	ava							
100000		pf	а	t/o	blk	stl	pts	avg
	-	-	-	-	-	-	-	-
SOUTHERN ILLINOIS 11/9/18 dnp	-	-	-	-	-	-	-	-
NORTH DAKOTA 11/14/18 2 0-0 .000 0-0 .000 0-0 .000 1 0 1	1.0	0	0	0	0	0	0	0.0
/21/19)   VMI	-	-	-	-	-	-	-	-
3/16) WINTHROP 11/21/18 dnp	-	-	-	-	-	-	-	-
TENNESSEE STATE 11/23/18 dnp	-	-	-	-	-	-	-	-
MONMOUTH 11/28/18 2 0-0 .000 0-0 .000 0-0 .000 0 0 0	0.5	0	0	0	0	0	0	0.0
UNCG 12/1/18 dnp	-	-	-	-	-	-	-	-
vs Seton Hall 12/8/18 dnp	-	-	-	-	-	-	-	-
UTAH 12/15/18 1 0-0 .000 0-0 .000 0-0 .000 0 0 0	0.3	0	0	0	0	0	0	0.0
vs #9/10 North Carolina 12/22/18 dnp	-	-	-	-	-	-	-	-
at RV/RV Louisville 12/29/18 dnp		-						
at Alabama 1/5/19 dnp	-	-	-	-	-	-	-	-
TEXAS A&M 1/8/19 dnp	-	-	-	-	-	-	-	-
VANDERBILT 1/12/19 dnp	-	-	-	-	-	-	-	-
at Georgia 1/15/19 dnp	-	-	-	-	-	-	-	-
at #14/12 Auburn 1/19/19 dnp	-	-	-	-	-	-	-	-
#22/22 MISSISSIPPI STAT 1/22/19 1 0-0 .000 0-0 .000 0-0 .000 0 0 0	0.3	0	0	0	0	0	0	0.0
	-	-	-	-	-	-	-	-
at Vanderbilt 1/29/19 1 0-0 .000 0-0 .000 0-0 .000 0 0	0.2	0	0	0	0	0	0	0.0
at Florida 2/2/19 dnp	-	-	-	-	-	-	-	-
SOUTH CAROLINA 2/5/19 1 0-0 .000 0-0 .000 0-0 .000 0 0	0.2	0	0	0	0	0	0	0.0
at RV/#21 Mississippi State 2/9/19 dnp	-	-	-	-	-	-	-	-
#19/21 LSU 2/12/19 dnp	-	-	-	-	-	-	-	-
#1/1 TENNESSEE 2/16/19 dnp	-	-	-	-	-	-	-	-
at Missouri 2/19/19 dnp	-	-	-	-	-	-	-	-
RV/RV AUBURN 2/23/19 2 0-0 .000 0-0 .000 0-0 .000 0 0 0	0.1	0	0	1	0	0	0	0.0
ARKANSAS 2/26/19 dnp	-	-	-	-	-	-	-	-
at #7/7 Tennessee 3/2/19 dnp	-	-	-	-	-	-	-	-
at Ole Miss 3/5/19 dnp	-	-	-	-	-	-	-	-
NR/RV FLORIDA 3/9/19 * 1 0-0 .000 0-0 .000 0-0 .000 0 0 0	0.1	0	0	0	0	0	0	0.0
vs Alabama 3/15/19 1 0-0 .000 0-0 .000 0-0 .000 0 0	0.1	0	0	0	0	0	0	0.0
vs #8/8 Tennessee 3/16/19 dnp	-	-	-	-	-	-	-	-
vs Abilene Christian 3/21/19 2 0-0 .000 0-0 .000 0-0 .000 0 0 0	0.1	1	0	0	0	0	0	0.0
vs #19/19 Wofford 3/23/19 dnp	-	-	-	-	-	-	-	-
vs #11/9 Houston 3/29/19 dnp	-	-	-	-	-	-	-	-
vs #14/18 Auburn 3/31/19 dnp	-	-	-	-	-	-	-	-
Totals 1 14 0-0 .000 0-0 .000 0-0 .000 1 0 1	0.1	1	0	1	0	0	0	0.0

Career Statistics																
Year	GP-GS	Min-Avg	FG-FGA	Pct	3FG-FGA	Pct	FT-FTA	Pct	Off-Def-Tot-Avg	PF-FO	Ast	то	Blk	Stl	Pts	Avg
2015-16	11-0	11-1.0	0-2	.00	0-2	.000	2-2	1.000	0-0-0-0.0	1-0	0	1	0	0	2	0.2
2016-17	7-0	11-1.6	1-2	.500	1-1	1.000	2-4	.500	0-0-0-0.0	0-0	0	3	0	0	5	0.7
2017-18	6-0	4-0.7	0-0	.000	0-0	.000	0-0	.000	0-0-0-0.0	1-0	0	2	0	0	0	0.0
2018-19	10-1	14-1.4	0-0	.000	0-0	.000	0-0	.000	1-0-10.1	1-0	0	1	0	0	0	0.0
TOTAL	34-1	40-1.2	1-4	.250	1-3	.333	4-6	.667	1-0-1-0.0	3-0	0	7	0	0	7	0.2





# Junior | Guard | 6-0 | 179 lbs | Franklin Lakes, N.J. | MacDuffie School

# @bradcalipari

# @ @brad.calipari

# **f** @bradcalipari

## 2018-19 SEASON/CAREER HIGHS

Points Season

Career 3, 3x, last vs. MISSOURI (2/24/18)

Rebounds Season

Career 1, 5x, last at Texas A&M (2/10/18)

Field Goals Season

Career 1, 3x, last vs. MISSOURI (2/24/18)

Field Goals Attempted

Season

Career 3, 2x, last vs. Arizona State (11/28/16)

**3-Point Field Goals** Season -

Career 1, 3x, last vs. MISSOURI (2/24/18)

3-Point Field Goals Attempted

Season -

Career 3, vs. CLEVELAND STATE (11/23/16)
Free Throws

Season - Career 2, vs. CANISIUS (11/13/16)

Free Throws Attempted

Season -

Career 3, vs. CANISIUS (11/13/16)

Assists

Season

Career 1, 2x, last vs. LOUISVILLE (12/29/17)

**Steals**Season Career -

**Blocked Shots** 

Season

Career 1, vs. CLEVELAND STATE (11/23/16)

Minutes Played

Season

Career 8, vs. CLEVELAND STATE (11/23/16)

MISCELLANEOUS	2018-19	CAREER
Dunks	0	0
Double-Figure		
Scoring Games	0	0
Double-Figure		
Rebounding Games	0	0
Games With		
Double-Double	0	0
Games Led UK		
in Scoring	0	0
Games Led UK		
in Rebounding	0	0
Games Led UK		
in Assists	0	0
Games Led UK		
in Steals	0	0
Games Led UK		
in Blocks	0	1
Games With		
3+ Assists	0	0
Games With		
3+ Blocks	0	0
Games With		
3+ Steals	0	0
Games With		
3+ 3-Pointers	0	0

• Pronunciation: cal-uh-PEAR-ee

• Graduated on May 3 in three years with a degree in communication

- Redshirted in 2018-19 and has two years of eligibility remaining
- On track to graduate this season. Plans to pursue graduate school
- Totaled eight minutes in UK's exhibition against Transylvania
- Played in all four games in the Bahamas. He drained a 3-pointer against the Bahamas National Team and had a rebound in three of the four wins
- Also dished out an assist against Team Toronto
- Has been a part of two international basketball trips with Global Sports Academy
- Averaged 14.3 points, 6.5 assists and 3.3 rebounds in four games in Croatia in 2017
- Averaged 13.2 points and 7.0 assists in four games in Europe in 2018
- Two-time SEC Academic Honor Roll member
- Played in 15 games as a freshman, scoring eight points.
   Saw action in 12 games and recorded three points and two boards as a sophomore
- Averaged 15.3 points, 3.6 assists and 2.6 rebounds per game as a senior in high school
- Finished his high school career as a 1,000-point scorer

Birthday: Nov. 11 Parents: John and Ellen Major: Communication

Off the court he likes to ... Play Fortnite, sleep, watch Spongebob Squarepants,

cook and listen to music

# Did you know ...

He earned academic honors in high schoola for art, specializing in drawing. His definition of a true hero is anyone who is a servant leader



	Career Statistics															
Year	GP-GS	Min-Avg	FG-FGA	Pct	3FG-FG/	A Pct	FT-FTA	Pct	Off-Def-Tot-Avg	PF-FO	Ast	то	Blk	Stl	Pts	Avg
2016-17	15-0	45-3.0	2-13	.154	2-12	.167	2-5	.400	1-2-3-0.2	3-0	1	2	1	0	8	0.5
2017-18	12-0	28-2.3	1-7	.143	1-7	.143	0-0	.000	0-2-2-0.2	0-0	1	2	0	0	3	0.3
2018-19	0-0	0-0.0	0-0	.000	0-0	.000	0-0	.000	0-0-0-0.0	0-0	0	0	0	0	0	0.0
ΤΩΤΔΙ	27-0	73-2 7	3-20	150	3-19	158	2-5	400	1-4-5-0 2	3-0	2	Δ	1	Ω	11	0.4

# JEMARL **BAKER JR.**



Redshirt Freshman | Guard | 6-4 | 192 lbs | Menifee, Calif. | Eleanor Roosevelt

# 💆 @jemarlbakerjr 🛮 🎯 @jemarlbakerjr\_

## 2018-19 SEASON/CAREER HIGHS

Points	
--------	--

8, vs. Wofford (3/23/19) Season 8, vs. Wofford (3/23/19) Career

#### Rebounds

Season 3, vs. SOUTH CAROLINA (2/5/19) Career 3, vs. SOUTH CAROLINA (2/5/19)

#### Field Goals

Season 2, 6x, last vs. Wofford (3/23/19) 2, 6x, last vs. Wofford (3/23/19) Career

#### Field Goals Attempted

Season 6, 2x, last vs. Wofford (3/23/19) Career 6, 2x, last vs. Wofford (3/23/19)

#### 3-Point Field Goals

2. 3x. last at Vanderbilt (1/29/19) Season 2, 3x, last at Vanderbilt (1/29/19) Career

#### 3-Point Field Goals Attempted

Season 4, 2x, last at Florida (2/2/19) Career 4, 2x, last at Florida (2/2/19)

#### Free Throws

4, vs. Abilene Christian (3/21/19) Season 4, vs. Abilene Christian (3/21/19) Career

#### Free Throws Attempted

4, vs. Abilene Christian (3/21/19) Season 4, vs. Abilene Christian (3/21/19) Career Assists

3, vs. TEXAS A&M (1/8/19) Season Career 3, vs. TEXAS A&M (1/8/19)

#### Steals

1. 4x. last. vs. Wofford (3/23/19) Season Career 1, 4x, last, vs. Wofford (3/23/19)

### **Blocked Shots**

1, 2x, last vs. TENNESSEE (2/16/19) Season 1, 2x, last vs. TENNESSEE (2/16/19) Career

#### Minutes Played

24, vs. Abilene Christian (3/21/19) Season Career 24, vs. Abilene Christian (3/21/19)

MISCELLANEOUS	2018-19	CAREER	
Dunks	0	0	
Double-Figure			
Scoring Games	0	0	
Double-Figure			
Rebounding Games	0	0	
Games With			
Double-Double	0	0	
Games Led UK			
in Scoring	0	0	
Games Led UK			
in Rebounding	0	0	
Games Led UK			
in Assists	0	0	
Games Led UK			
in Steals	1	1	
Games Led UK			
in Blocks	0	0	
Games With			
3+ Assists	1	1	
Games With			
3+ Blocks	0	0	
Games With			
3+ Steals	0	0	
Games With			
3+ 3-Pointers	0	0	

• Pronunciation: like Jamal

- Entered his name in the NCAA transfer portal after the season
- Playing his best basketball of the season with back-to-back career-high scoring outputs in the first two rounds of the NCAA Tournament
- Scored seven points vs. Abilene Christian in the first round
- Followed it up with a career-high eight points vs. Wofford, which included a key 3-pointer, an important three foul shots to slow Wofford's first-half momentum and lockdown defense
- Became a key contributor off the bench with shot-making ability and solid defense
- Went 2 for 2 from 3-point range at Georgia on Jan. 15 and at Vanderbilt on Jan. 29
- Logged 13 key minutes vs. Texas A&M that included a four-point play, a career-high three assists and solid defense
- Calipari said Baker's ability to be a "willing passer" changed "the whole complexion of the game"
- · Heeding the advice of Coach Cal to shoot the ball when he gets his opportunity, made back-to-back 3-pointers in two minutes vs. Utah for his first career shot attempts
- Made his debut against Seton Hall, entering the game in the last minute of the first half
- Redshirted his first season after knee surgery and had missed the first eight games of this season, including the Bahamas exhibitions, with lingering knee soreness
- Dean's List in fall of 2017 and an SEC First-Year Academic Honor Roll member
- Considered one of the premier shooters in the country out
- A consensus four-star prospect ranked among the top 100
- Averaged 17.1 points, 4.1 assists and 3.5 rebounds per game as a senior

Birthday: June 12

Parents: Jemarl Sr. and Portia Major: Undeclared/exploratory studies in agriculture

#### Off the court he likes to ...

Shop, play video games, eat, watch movies and listen to music

#### Did you know ...

His dad played basketball at Cal State Northridge and his sister Anyia played hoops at Grand Canyon University



at Vanderbilt 1/29/19 19 2-2 1.000 2-2 1.000 0-0 .000 0 1 1 0.6 3 1 0 0 0 6 2.1 at Florida 2/2/19 15 1-6 .167 0-4 .000 0-0 .000 0 0 0 0 0.5 0 2 0 0 0 2 2.1 SOUTH CAROLINA 2/5/19 11 2-3 .667 1-2 .500 0-0 .000 0 0 0 0 0.5 0 2 0 0 0 0 2 2.1 at Florida 2/2/19 15 1-6 .167 0-4 .000 0-0 .000 0 0 0 0 0 0 0.5 0 2 0 0 0 0 2 2.1 at Florida 2/5/19 12 1-3 .333 0-2 .000 1-2 .500 0-0 .000 0 0 0 0 0 0 0 0 0 0 0 0 0 0																					
vs #4/10 Duke 11/6/18 dnp					Tota	ıl	3-Poin	ters	Free th	rows		Rebour	nds								
SOUTHERN ILLINOIS 11/9/18 dnp			gs		fg-fga	pct	3fg-fga	pct	ft-fta	pct	off	def	tot	avg	pf	а	t/o	blk	stl	pts	avg
NORTH DAKOTA 11/14/18 dnp	vs #4/3 Duke	11/6/18		dnp	-	-	-	-	-	-	-	-	-	-	-	-	-	-	-	-	-
VMINTHROP	SOUTHERN ILLINOIS	11/9/18		dnp	-	-	-	-	-	-	-	-	-	-	-	-	-	-	-	-	-
WINTHROP	NORTH DAKOTA	11/14/18		dnp	-	-	-	-	-	-	-	-	-	-	-	-	-	-	-	-	-
TENNESSEE STATE 11/23/18 dnp	VMI	11/18/18		dnp	-	-	-	-	-	-	-	-	-	-	-	-	-	-	-	-	-
MONMOUTH  11/28/18  dnp  1 0-0 0.00  0 0-0 0.00  0 0 0 0 0 0 0 0 0 0 0 0 0 0 0 0	WINTHROP			dnp	-	-	-	-	-	-	-	-	-	-	-	-	-	-	-	-	-
UNCG	TENNESSEE STATE	11/23/18		dnp	-	-	-	-	-	-	-	-	-	-	-	-	-	-	-	-	-
VS Seton Hall  12/8/18  1 0-0 .000 0-0 .000 0-0 .000 0 0 0 0 0 0	MONMOUTH	11/28/18		dnp	-	-	-	-	-	-	-	-	-	-	-	-	-	-	-	-	-
UTAH 12/15/18 2 2-2 1.000 2-2 1.000 0-0 .000 0 0 0.0.0 1 0 0 0 0 6 3.0 vs #9/10 North Carolina 12/22/18 15 0-3 .000 0-3 .000 0-0 .000 0 1 1 1 0.3 0 1 1 1 1 0 0 2.0 at RV/RV Louisville 12/29/18 8 1-4 .250 1-4 .250 0-0 .000 1 0 1 0.5 1 0 1 0 0 0 2.3 at Alabama 1/5/19 6 0-0 .000 0-0 .000 0-0 .000 0 0 0 0.4 0 0 0 0 0 0 0 0 1.8 TEXAS A8M 1/8/19 13 1-3 .333 1-2 .500 1-1 1.000 0 1 1 1 0.5 2 3 1 0 0 4 2.2 VANDERBILT 1/12/19 7 0-3 .000 0-3 .000 0-0 .000 0 0 0 0 0.4 0 0 0 0 0 0 0 1.9 at Georgia 1/15/19 13 2-3 .667 2-2 1.000 0-0 .000 0 0 1 1 0.5 1 1 2 0 1 6 2.4 at #14/12 Aburn 1/19/19 8 0-1 .000 0-1 .000 0-0 .000 0 0 1 1 0.5 1 1 2 0 1 6 2.4 at #14/12 Aburn 1/19/19 8 0-1 .000 0-1 .000 0-0 .000 0 1 1 0.5 1 1 2 0 1 6 2.4 at #14/12 Aburn 1/19/19 8 0-1 .000 0-1 .000 0-0 .000 0 1 1 0.6 1 0 1 0 0 0 2.1 at Vanderbitt 1/29/19 4 0-1 .000 0-0 .000 0 0 1 1 0.6 1 0 1 0 0 0 1 1.7 at Vanderbitt 1/29/19 19 2-2 1.000 2-2 1.000 0-0 .000 0 1 1 0.6 3 1 0 0 0 0 2 2.1 at RV/RVALDINA 2/5/19 11 2-3 .667 1-2 .500 1-2 .500 0-0 .000 0 1 1 0.6 3 1 0 0 0 0 2 2.1 at RV/H221 Mississipsi State 2/9/19 12 1-3 .333 0-2 .000 0-2 .000 0-0 .000 0 0 0.5 0 2 0 0 0 2 2 2.1 SOUTH CAROLINA 2/5/19 11 2-3 .667 1-2 .500 0-0 .000 0 0 0 0.5 0 2 0 0 0 2 2.3 #19/21 LSU 2/12/19 3 0-2 .000 0-2 .000 0-0 .000 0 0 0 0.6 0 0 0 0 0 2 2.3 #19/21 LSU 2/12/19 3 0-2 .000 0-2 .000 0-0 .000 0 0 0 0.6 0 0 0 0 0 2 2.3 #19/21 LSU 2/12/19 3 0-2 .000 0-2 .000 0-0 .000 0 0 0 0.6 0 0 0 0 0 0 2 2.3 #19/21 LSU 2/12/19 3 0-2 .000 0-2 .000 0-0 .000 0 0 0 0.6 0 0 0 0 0 0 2 2.3 #19/21 LSU 2/12/19 3 0-2 .000 0-1 .000 0-1 .000 0-1 .000 0 0 0 0.6 0 0 0 0 0 0 0 2 2.3 #19/21 LSU 2/12/19 3 0-2 .000 0-2 .000 0-0 .000 0 0 0 0 0.6 0 0 0 0 0 0 0 2 2.3 #19/21 LSU 2/12/19 3 0-2 .000 0-0 .000 0 0 0 0 0 0 0 0 0 0 0 0 0	UNCG	12/1/18		dnp	-	-	-	-	-	-	-	-	-	-	-	-	-	-	-	-	-
vs #9/10 North Carolina 12/22/18 15 0.3 .000 0.3 .000 0.0 .000 0 1 1 0 0.3 0 1 1 1 0 0 0 2.0 at RV/RV Louisville 12/29/18 8 1.4 .250 1.4 .250 0.0 .000 0 1 0 1 0 1 0.5 1 0 1 0 0 3 2.3 at Alabama 1/5/19 6 0.0 .000 0.0 .000 0.0 0 0 0 0 0 0 0 0	vs Seton Hall	12/8/18		1	0-0	.000	0-0	.000	0-0	.000	0	0	0	0.0	0	0	0	0	0	0	0.0
at RV/RV Louisville 12/29/18 8 1-4 2.50 1-4 2.50 0-0 0.000 1 0 1 0.5 1 0 1 0 0 3 2.3 at Alabama 1/5/19 6 0-0 0.000 0-0 0.000 0-0 0.000 0 0 0 0 0	UTAH	12/15/18		2	2-2	1.000	2-2	1.000	0-0	.000	0	0	0	0.0	1	0	0	0	0	6	3.0
at Alabama 1/5/19 6 0-0 .000 0-0 .000 0-0 .000 0 0 0 0 0 0	vs #9/10 North Carolina			15		.000	0-3	.000	0-0	.000	0	1	1	0.3	0	1	1	1	0	0	
TEXAS A&M 1/8/19 13 1-3 .333 1-2 .500 1-1 1.000 0 1 1 0.5 2 3 1 0 0 4 2.2 VANDERBILT 1/12/19 7 0-3 .000 0-3 .000 0-0 .000 0 0 0 0 0 0 0 0 0 0 0 0 0	at RV/RV Louisville	12/29/18		8	1-4	.250	1-4	.250	0-0	.000	1	0	1	0.5	1	0	1	0	0	3	2.3
VANDERBILT 1/12/19 7 0-3 .000 0-3 .000 0-0 .000 0 0 0 .4 0 0 0 0 0 0 0 1.9 at Georgia 1/15/19 13 2-3 .667 2-2 1.000 0-0 .000 0 1 1 0.5 1 1 2 0 1 6 2.4 at #14/12 Auburn 1/19/19 8 0-1 .000 0-1 .000 0-0 .000 0 1 1 0.6 1 0 1 0 0 0 1.9 #22/22 MISSISSIPPI STAT 1/22/19 6 0-1 .000 0-1 .000 0-0 .000 0 0 1 1 0.6 1 0 1 0 0 0 1.9 #9/10 KANSAS 1/26/19 4 0-1 .000 0-0 .000 0-0 .000 0 1 1 0.5 0 0 0 0 0 0 1.9 #9/10 KANSAS 1/26/19 4 0-1 .000 0-0 .000 0-0 .000 0 1 1 0.6 3 1 0 0 0 0 1.7 at Vanderbilt 1/29/19 19 2-2 1.000 2-2 1.000 0-0 .000 0 0 1 1 0.6 3 1 0 0 0 6 2.1 SOUTH CAROLINA 2/5/19 11 2-3 .667 1-2 .500 0-0 .000 0 0 0 0.5 0 2 0 0 0 2 2.1 SOUTH CAROLINA 2/5/19 11 2-3 .667 1-2 .500 0-0 .000 0 3 3 0.7 1 0 0 0 0 5 2.3 at RV/#21 Mississippi State 2/9/19 12 1-3 .333 0-2 .000 1-2 .500 0 0 0 0.7 0 1 0 0 0 1 3 2.3 #19/21 LSU 2/12/19 3 0-2 .000 0-1 .000 0-0 .000 0 0 0 0.6 0 0 0 0 0 0 2.2 #1/11 TENNESSEE 2/16/19 8 0-2 .000 0-1 .000 0-0 .000 0 1 1 0.6 1 0 1 0 0 2.1 at Missouri 2/19/19 7 0-0 .000 0-1 .000 0-0 .000 0 1 1 0.6 1 0 1 0 0 1 2.3 ARKANSAS 2/26/19 4 0-1 .000 0-1 .000 0-0 .000 0 0 0 0.6 0 0 0 0 0 2.2 #1/7 Tennessee 3/21/9 5 1-2 .500 1-2 .500 0-0 .000 0 0 0 0.5 3 1 0 0 0 2 1.9 ARKANSAS 2/26/19 4 0-1 .000 0-1 .000 0-0 .000 0 0 0 0.5 1 0 0 0 2 2.0 ARKANSAS 3/5/19 5 1-1 .000 0-1 .000 0-0 .000 0 0 0 0.5 1 0 0 0 2 2.0 ARKANSAS 3/5/19 5 1-1 .000 0-1 .000 0-0 .000 0 0 0 0.5 2 0 0 0 0 0 0 0 0 0 0 0 0 0 0 0 0 0 0	at Alabama	1/5/19		6	0-0	.000	0-0	.000	0-0	.000	0	0	0	0.4	0	0	0	0	0	0	
at Georgia 1/15/19 13 2-3 .667 2-2 1.000 0-0 .000 0 1 1 0.5 1 1 2 0 1 6 2.4 at #14/12 Auburn 1/19/19 8 0-1 .000 0-1 .000 0-0 .000 0 1 1 0.5 1 1 2 0 1 6 2.4 at #14/12 Auburn 1/19/19 8 0-1 .000 0-1 .000 0-0 .000 0 1 1 0.5 1 1 0 0 0 2.1 #22/22 MISSISSIPPI STAT 1/22/19 6 0-1 .000 0-1 .000 0-0 .000 0 0 1 1 0.5 0 0 1 0 0 0 2.1 #22/22 MISSISSIPPI STAT 1/22/19 6 0-1 .000 0-0 .000 0-0 .000 0 0 0 0.5 0 0 1 0 0 0 1.9 #22/22 MISSISSIPPI STAT 1/22/19 4 0-1 .000 0-0 .000 0-0 .000 0 0 1 1 0.5 0 0 0 0 0 0 1.7 at Vanderbilt 1/29/19 19 2-2 1.000 2-2 1.000 0-0 .000 0 1 1 0.5 0 0 0 0 0 0 0 1.7 at Vanderbilt 1/29/19 15 1-6 .167 0-4 .000 0-0 .000 0 0 1 1 0.6 3 1 0 0 0 6 2.1 at Florida 2/2/19 15 1-6 .167 0-4 .000 0-0 .000 0 0 0 0 0.5 0 2 0 0 0 2 2.1 SOUTH CAROLINA 2/5/19 11 2-3 .667 1-2 .500 0-0 .000 0 3 3 0.7 1 0 0 0 0 5 2.3 at RV/#2/1 Mississippi State 2/9/19 12 1-3 .333 0-2 .000 1-2 .500 0-0 .000 0 3 3 0.7 1 0 0 0 0 5 2.3 #19/21 LSU 2/12/19 3 0-2 .000 0-2 .000 0-0 .000 0 0 0 0.7 0 1 0 0 1 3 2.3 #19/21 LSU 2/12/19 3 0-2 .000 0-2 .000 0-0 .000 0 0 0 0.6 0 0 0 0 0 0 2 2 #1/1 TENNESSEE 2/16/19 8 0-2 .000 0-1 .000 0-0 .000 0 0 0 0.6 0 0 0 0 0 0 0 2 2 #1/1 TENNESSEE 2/16/19 8 0-2 .000 0-1 .000 0-0 .000 0 0 0 0.6 0 0 0 1 0 0 0 2 1 RV/RV AUBURN 2/23/19 12 1-4 .250 0-2 .000 0-0 .000 0 1 1 0.6 1 0 1 0 0 0 1 1 RV/RV AUBURN 2/23/19 12 1-4 .250 0-2 .000 0-0 .000 0 1 1 1 0.6 1 0 0 0 0 2 2 .000 RR/RV FLORIDA 3/9/19 5 1-2 .500 1-2 .500 0-0 .000 0 0 0 0.5 3 1 0 0 0 0 2 2.00 NR/RV FLORIDA 3/9/19 2 0-1 .000 0-1 .000 0-0 .000 0 0 0 0.5 3 1 0 0 0 0 2 2.00 NR/RV FLORIDA 3/9/19 2 0-1 .000 0-1 .000 0-0 .000 0 0 0 0.5 1 0 0 0 0 0 0 0 0 0 0 0 0 0 0 0 0 0 0	TEXAS A&M	1/8/19		13	1-3	.333	1-2	.500	1-1	1.000	0	1	1	0.5	2	3	1	0	0	4	2.2
at#14/12 Auburn 1/19/19 8 0-1 0.00 0-1 0.00 0-0 0.00 0 1 1 0 0.6 1 0 1 0 0 0 2.1 #22/22 MISSISSISIPI STAT 1/22/19 6 0-1 0.00 0-1 0.00 0-0 0.00 0 0 0 0 0.5 0 0 1 0 0 0 0.19 #22/22 MISSISSISIPI STAT 1/22/19 4 0-1 0.00 0-0 0.00 0-0 0.00 0 0 1 1 0.5 0 0 0 1 0 0 0 1.9 #21/22 MISSISSISIPI STAT 1/22/19 19 2-2 1.000 0-0 0.00 0-0 0.00 0 1 1 0.5 0 0 0 0 0 0 1.7 at Vanderbit 1/29/19 19 2-2 1.000 2-2 1.000 0-0 0.000 0 1 1 0.6 3 1 0 0 0 6 2.1 at Florida 2/2/19 15 1-6 1.67 0-4 0.000 0-0 0.000 0 1 1 0.6 3 1 0 0 0 0 6 2.1 at Florida 2/2/19 11 2-3 0.667 1-2 0.000 0-0 0.000 0 0 0 0 0.5 0 2 0 0 0 0 2 2.1 SOUTH CAROLINA 2/5/19 11 2-3 0.667 1-2 0.000 0-0 0.000 0 0 0 0 0.5 0 2 0 0 0 0 2 2.3 at RV/#21 MISSISSISSISSISSISSISSISSISSISSISSISSISS	VANDERBILT	1/12/19		7	0-3	.000	0-3	.000	0-0	.000	0	0	0	0.4	0	0	0	0	0	0	1.9
#22/22 MISSISSIPPI STAT 1/22/19 6 0-1 .000 0-1 .000 0-0 .000 0 0 0 .55 0 0 1 0 0 0 1.9 #9/10 KANSAS 1/26/19 4 0-1 .000 0-0 .000 0-0 .000 0 1 1 0.55 0 0 0 0 0 0 1.7 #49/10 KANSAS 1/26/19 19 2-2 1.000 2-2 1.000 0-0 .000 0 1 1 0.6 3 1 0 0 0 0 2.1 #15 Indeptite 1/29/19 15 1-6 .167 0-4 .000 0-0 .000 0 1 1 0.6 3 1 0 0 0 0 2.1 #15 Indeptite 1/29/19 15 1-6 .167 0-4 .000 0-0 .000 0 0 0 0.5 0 2 0 0 0 2 2.1 #16 Indeptite 1/29/19 11 2-3 .667 1-2 .500 0-0 .000 0 3 3 0.7 1 0 0 0 0 5 2.3 #17 Indeptite 2/9/19 12 1-3 .333 0-2 .000 1-2 .500 0 0 0 0 0.7 0 1 0 0 1 3 2.3 #18 Indeptite 2/9/19 13 0-2 .000 0-2 .000 0-0 .000 0 0 0 0.6 0 0 0 0 0 2.2 #17 ITENNESSEE 2/16/19 8 0-2 .000 0-1 .000 0-0 .000 0 0 0 0.6 0 0 0 0 0 2.2 #17 ITENNESSEE 2/16/19 8 0-2 .000 0-1 .000 0-0 .000 0 0 0 0.6 0 0 0 0 0 0 2.1 #18 INSOURI 2/19/19 7 0-0 .000 0-0 .000 0-1 .000 0 0 1 1 0.6 1 0 1 0 0 2.1 #18 INSOURI 2/19/19 7 0-0 .000 0-1 .000 0-1 .000 0 1 1 0.6 1 0 1 0 0 0 1.9 #18 INSOURI 2/23/19 12 1-4 .250 0-2 .000 0-1 .000 0 0 0 0 0.6 0 0 0 0 0 0 2 1.9 #18 INSOURI 2/23/19 15 1-2 .500 1-2 .500 0-0 .000 0 0 0 0.6 1 0 0 0 0 2 1.9 #18 INSOURI 2/26/19 4 0-1 .000 0-1 .000 0-2 .500 0 0 0 0.6 0 0 0 0 0 0 0 0 0 0 0 0 0 0	at Georgia	1/15/19		13	2-3	.667	2-2	1.000	0-0	.000	0	1	1	0.5	1	1	2	0	1	6	2.4
#9/10 KANSAS 1/26/19 4 0-1 .000 0-0 .000 0-0 .000 0 1 1 0.5 0 0 0 0 0 0 1.7 at Vanderbitt 1/29/19 19 2-2 1.000 2-2 1.000 0-0 .000 0 1 1 0.6 3 1 0 0 0 6 2.1 at Florida 2/2/19 15 1-6 .167 0-4 .000 0-0 .000 0 1 1 0.6 3 1 0 0 0 6 2.1 at Florida 2/2/19 15 1-6 .167 0-4 .000 0-0 .000 0 0 0 0.5 0 2 0 0 0 2 2.1 SOUTH CAROLINA 2/5/19 11 2-3 .667 1-2 .500 0-0 .000 0 0 0 0.5 0 2 0 0 0 0 2 2.1 at RV/#21 Mississippi State 2/9/19 12 1-3 .333 0-2 .000 1-2 .500 0-0 .000 0 0 0 0.7 0 1 0 0 0 5 2.3 at RV/#21 LSU 2/12/19 3 0-2 .000 0-2 .000 0-2 .000 0-0 .000 0 0 0 0.6 0 0 0 0 0 0 0 2.2 #1/11 TENNESSEE 2/16/19 8 0-2 .000 0-1 .000 0-0 .000 0 0 0 0.6 0 0 0 0 0 0 0 2.2 #1/11 TENNESSEE 2/16/19 8 0-2 .000 0-1 .000 0-0 .000 0 0 0 0.6 0 0 0 0 0 0 0 0 0 2.2 #1/11 TENNESSEE 2/16/19 7 0-0 .000 0-1 .000 0-0 .000 0 1 1 0.6 1 0 1 0 0 1 9 RV/RV AUBURN 2/23/19 12 1-4 .250 0-2 .000 0-1 .000 0 0 1 1 0.6 1 0 1 0 0 0 1.9 RV/RV AUBURN 2/23/19 12 1-4 .250 0-2 .000 0-1 .000 0 0 0 0 0 0.6 1 0 1 0 0 1 1.9 ARKANSAS 2/26/19 4 0-1 .000 0-1 .000 0-1 .000 0 0 0 0 0.6 1 0 1 0 0 1 1.9 ARKANSAS 3/2/19 5 1-2 .500 1-2 .500 0-0 .000 0 0 0 0 0.5 3 1 0 0 0 0 2 2.0 RX/RV FLORIDA 3/9/19 2 0-1 .000 0-1 .000 0-0 .000 0 0 0 0.5 3 1 0 0 0 2 2.0 RX/RV FLORIDA 3/9/19 2 0-1 .000 0-1 .000 0-0 .000 0 0 0 0.5 3 1 0 0 0 0 0 0 0 0 0 0 0 0 0 0 0 0 0 0	at #14/12 Auburn	1/19/19		8	0-1	.000	0-1	.000	0-0	.000	0	1	1	0.6	1	0	1	0	0	0	2.1
at Vanderbilt 1/29/19 19 2-2 1.000 2-2 1.000 0-0 .000 0 1 1 0.6 3 1 0 0 0 6 2.1 at Florida 2/2/19 15 1-6 .167 0-4 .000 0-0 .000 0 0 0 0 0.5 0 2 0 0 0 2 2.1 st Florida 2/2/19 15 1-6 .167 0-4 .000 0-0 .000 0 0 0 0 0.5 0 2 0 0 0 0 2 2.1 at Florida 2/5/19 11 2-3 .667 1-2 .500 0-0 .000 0 0 0 0 0.5 0 2 0 0 0 0 2 2.1 at Florida 2/5/19 12 1-3 .333 0-2 .000 1-2 .500 0-0 .000 0 0 0 0.7 0 1 0 0 1 3 2.3 at RV/#21 Mississippi State 2/9/19 12 1-3 .333 0-2 .000 1-2 .500 0 0 0 0 0 0.7 0 1 0 0 1 3 2.3 #19/21 LSU 2/12/19 3 0-2 .000 0-2 .000 0-0 .000 0 0 0 0.6 0 0 0 0 0 0 0 2 2 #1/1 TENNESSEE 2/16/19 8 0-2 .000 0-1 .000 0-0 .000 0 0 0 0.6 0 0 0 1 0 0 0 2 2 #1/1 TENNESSEE 2/16/19 8 0-2 .000 0-1 .000 0-0 .000 0 0 0 0.6 0 0 0 1 0 0 0 2 1 at Missouri 2/19/19 7 0-0 .000 0-0 .000 0-1 .000 0 0 1 1 0.6 1 0 1 0 0 0 1 9 RV/RV AUBURN 2/23/19 12 1-4 .250 0-2 .000 0-0 .000 0 1 1 0.6 1 0 1 0 0 0 1 9 RV/RV AUBURN 2/23/19 4 0-1 .000 0-1 .000 0 1 1 0.00 1 1 0.6 1 0 0 0 0 2 1 9 ARKANSAS 2/26/19 4 0-1 .000 0-1 .000 0 1-2 .500 0 0 0 0 0.6 0 1 0 1 0 0 1 1 9 at #7/T Tennessee 3/2/19 5 1-2 .500 1-2 .500 0-0 .000 0 0 0 0.5 3 1 0 0 0 2 2.0 NR/RV FLORIDA 3/9/19 2 0-1 .000 0-1 .000 0-0 .000 0 0 0 0.5 3 1 0 0 0 2 2.0 NR/RV FLORIDA 3/9/19 2 0-1 .000 0-1 .000 0-0 .000 0 0 0 0.5 2 0 0 0 0 0 0 0 0 0 0 0 0 0 0 0 0 0 0	#22/22 MISSISSIPPI STAT	1/22/19		6	0-1	.000	0-1	.000	0-0	.000	0	0	0	0.5	0	0	1	0	0	0	1.9
at Florida 2/2/19 15 1-6 .167 0-4 .000 0-0 .000 0 0 0 0.5 0 2 0 0 0 0 2 2.1 SOUTH CAROLINA 2/5/19 11 2-3 .667 1-2 .500 0-0 .000 0 3 3 0.7 1 0 0 0 0 0 5 2.3 at RV/#21 Mississippi State 2/9/19 12 1-3 .333 1-2 .000 1-2 .500 0 0 0 0 0 0 0 0 0 0 0 0 0 1 0 0 0 1 3 2.3 #19/21 LSU 2/12/19 3 0-2 .000 0-2 .000 1-2 .000 0 0 0 0 0 0 0 0 0 0 0 0 0 0 0 0 0	#9/10 KANSAS	1/26/19		4	0-1	.000	0-0	.000	0-0	.000	0	1	1	0.5	0	0	0	0	0	0	1.7
SOUTH CAROLINA 2/5/19 11 2-3 .667 1-2 .500 0-0 .000 0 3 3 0.7 1 0 0 0 0 5 2.3 at RV/#21 Mississippi State 2/9/19 12 1-3 .333 0-2 .000 1-2 .500 0 0 0 0 0.7 0 1 0 0 0 1 3 2.3 at RV/#21 Mississippi State 2/9/19 3 0-2 .000 0-2 .000 0-0 .000 0 0 0 0 0 0 0 0 0 0 0 0 0	at Vanderbilt	1/29/19		19	2-2	1.000	2-2	1.000	0-0	.000	0	1	1	0.6	3	1	0	0	0	6	2.1
at RV/#21 Mississippi State 2/9/19 12 1-3 3.33 0-2 .000 1-2 .500 0 0 0 0 0.7 0 1 0 0 1 3 2.3 #19/21 LSU 2/12/19 3 0-2 .000 0-2 .000 0-0 .000 0 0 0 0 0 0 0 0 0 0 0 0 0	at Florida	2/2/19		15	1-6	.167	0-4	.000	0-0	.000	0	0	0	0.5	0	2	0	0	0	2	2.1
#19/21 LSU	SOUTH CAROLINA	2/5/19		11	2-3	.667	1-2	.500	0-0	.000	0	3	3	0.7	1	0	0	0	0	5	2.3
#1/1 TENNESSEE 2/16/19 8 0-2 .000 0-1 .000 0-0 .000 0 0 0 0 0 0 0 0 0 1 0 0 0 2.1 at Missouri 2/19/19 7 0-0 .000 0-0 .000 0-1 .000 0-1 .000 0 1 1 0 0 0 1.9 RV/RV AUBURN 2/23/19 12 1-4 .250 0-2 .000 0-0 .000 0 0 1 1 0.6 1 0 1 0 0 0 2 1.9 ARKANSAS 2/26/19 4 0-1 .000 0-1 .000 1-2 .500 0 0 0 0 0.6 1 0 1 0 0 0 1 1.9 at #7/T Tennessee 3/21/19 5 1-2 .500 1-2 .500 0-0 .000 0 0 0 0.6 1 0 1 0 0 0 1 1.9 at #7/T Tennessee 3/21/19 5 1-1 1.000 0-1 .000 0-0 .000 0 0 0 0.6 0 1 0 0 0 0 3 2.0 at Ole Miss 3/5/19 5 1-1 1.000 0-1 .000 0-0 .000 0 0 0 0.5 3 1 0 0 0 2 2.0 NR/RV FLORIDA 3/9/19 2 0-1 .000 0-1 .000 0-0 .000 0 0 0 0.5 2 0 0 0 0 0 1.9 vs Alabama 3/15/19 14 2-3 .667 1-1 1.000 1-2 .500 0 0 0 0 0 0.5 1 0 0 0 0 0 0 0 0 0 0 0 0 0 0 0 0 0 0	at RV/#21 Mississippi State	2/9/19		12	1-3	.333	0-2	.000	1-2	.500	0	0	0	0.7	0	1	0	0	1	3	2.3
at Missouri 2/19/19 7 0-0 .000 0-0 .000 0-1 .000 0 1 1 0 0.6 1 0 1 0 0 0 1.9 RV/RV AUBURN 2/23/19 12 1-4 .250 0-2 .000 0-0 .000 0 1 1 0 0.6 1 0 0 0 0 2 1.9 ARKANSAS 2/26/19 4 0-1 .000 0-1 .000 1-2 .500 0 0 0 0 0.6 1 0 1 0 0 1 1.9 ARKANSAS 3/2/19 5 1-2 .500 1-2 .500 0-0 .000 0 0 0 0.6 1 0 1 0 0 1 1.9 ARKANSAS 3/2/19 5 1-2 .500 1-2 .500 0-0 .000 0 0 0 0.6 0 1 0 0 0 3 2.0 ARKANSAS 3/5/19 5 1-1 1.000 0-0 .500 0-0 .000 0 0 0 0.6 0 1 0 0 0 3 2.0 ARKANSAS 3/5/19 5 1-1 1.000 0-0 .500 0-0 .000 0 0 0 0.5 3 1 0 0 0 2 2.0 NR/RV FLORIDA 3/9/19 2 0-1 .000 0-1 .000 0-0 .000 0 0 0 0.5 3 1 0 0 0 2 2.0 NR/RV FLORIDA 3/9/19 2 0-1 .000 0-1 .000 0-0 .000 0 0 0 0.5 2 0 0 0 0 0 1.9 VS Alabama 3/15/19 14 2-3 .667 1-1 1.000 1-2 .500 0 0 0 0 0.5 1 0 0 0 0 6 2.0 VS #8/8 Tennessee 3/16/19 dnp	#19/21 LSU			3		.000	0-2	.000	0-0	.000	0	0	0		0	0	0	0	0	0	
RV/RV AUBURN 2/23/19 12 1-4 2.50 0-2 .000 0-0 .000 0 1 1 0.6 1 0 0 0 0 2 1.9 ARKANSAS 2/26/19 4 0-1 .000 0-1 .000 1-2 .500 0 0 0 0 0.6 1 0 1 0 0 1 1.9 at #7/7 Tennessee 3/2/19 5 1-2 .500 1-2 .500 0-0 .000 0 0 0 0.6 0 1 0 0 0 3 2.0 at 70/8 Miss 3/5/19 5 1-1 1.000 0-0 .000 0-0 .000 0 0 0 0.5 3 1 0 0 0 2 2.0 NR/RV FLORIDA 3/9/19 2 0-1 .000 0-1 .000 0-0 .000 0 0 0 0.5 3 1 0 0 0 2 2.0 NR/RV FLORIDA 3/9/19 14 2-3 .667 1-1 1.000 1-2 .500 0 0 0 0 0.5 1 0 0 0 0 0 0 0 0 0.5 3 1 0 0 0 0 0 0 0 0 0 0 0 0 0 0 0 0 0 0	#1/1 TENNESSEE	2/16/19		8	0-2	.000	0-1	.000	0-0	.000	0	0	0	0.6	0	0	0	1	0	0	2.1
ARKANSAS 2/26/19 4 0-1 .000 0-1 .000 1-2 .500 0 0 0 0 0.6 1 0 1 0 0 1 1.9 at #7/T Tennessee 3/2/19 5 1-2 .500 1-2 .500 0 0 0 0 0 0 0 0 0 0 0 0 0 0 1 0 0 0 1 1.9 at #7/T Tennessee 3/2/19 5 1-1 1.000 1-2 .500 0-0 .000 0 0 0 0 0 0 0 0 0 0 0 0 0 0	at Missouri	2/19/19		7	0-0	.000	0-0	.000	0-1	.000	0	1	1	0.6	1	0	1	0	0	0	1.9
at #7/7 Tennessee 3/2/19 5 1-2 .500 1-2 .500 0-0 .000 0 0 0 0 0.6 0 1 0 0 0 3 2.0 at Ole Miss 3/5/19 5 1-1 1.000 0-0 .000 0-0 .000 0 0 0 0 0 0.5 3 1 0 0 0 2 2.0 NR/RV FLORIDA 3/9/19 2 0-1 .000 0-1 .000 0-0 .000 0 0 0 0 0.5 2 0 0 0 0 0 0 1.9 vs Alabama 3/15/19 14 2-3 .667 1-1 1.000 1-2 .500 0 0 0 0 0.5 1 0 0 0 0 0 0 0 0 0 0 0 0 0 0 0 0 0 0	RV/RV AUBURN			12	1-4	.250		.000		.000	0	1	1		1	0	0	0	0	2	
at Ole Miss 3/5/19 5 1-1 1.000 0-0 .000 0-0 .000 0 0 0 0.5 3 1 0 0 0 2 2.0 NR/RV FLORIDA 3/9/19 2 0-1 .000 0-1 .000 0-0 .000 0 0 0 0.5 2 0 0 0 0 0 1.9 vs Alabama 3/15/19 14 2-3 .667 1-1 1.000 1-2 .500 0 0 0 0.5 1 0 0 0 0 6 2.0 vs #18/8 Tennessee 3/16/19 dnp	ARKANSAS	2/26/19		4	0-1	.000	0-1	.000	1-2	.500	0	0	0	0.6	1	0	1	0	0	1	
NR/RV FLORIDA 3/9/19 2 0-1 .000 0-1 .000 0-0 .000 0 0 0.5 2 0 0 0 0 0 1.9 vs Alabama 3/15/19 14 2-3 .667 1-1 1.000 1-2 .500 0 0 0 0.5 1 0 0 0 0 6 2.0 vs #8/8 Tennessee 3/16/19 dnp	at #7/7 Tennessee	3/2/19		5	1-2	.500	1-2	.500	0-0	.000	0	0	0	0.6	0	1	0	0	0	3	2.0
vs Alabama 3/15/19 14 2-3 .667 1-1 1.000 1-2 .500 0 0 0 0.5 1 0 0 0 0 6 2.0 vs #8/8 Tennessee 3/16/19 dnp	at Ole Miss	3/5/19		5	1-1	1.000	0-0	.000	0-0	.000	0	0	0	0.5	3	1	0	0	0	2	2.0
vs #8/8 Tennessee     3/16/19     dnp     -	NR/RV FLORIDA						0-1				0	0	0		2	0	0	0	0	0	
vs Abilene Christian 3/21/19 24 1-3 .333 1-3 .333 4-4 1.000 0 1 1 0.5 2 1 0 0 1 7 2.2 vs #19/19 Wofford 3/23/19 18 2-6 .333 1-1 1.000 3-3 1.000 0 2 2 0.6 0 0 1 0 1 8 2.5	vs Alabama	3/15/19		14	2-3	.667	1-1	1.000	1-2	.500	0	0	0	0.5	1	0	0	0	0	6	2.0
vs#19/19 Wofford 3/23/19 18 2-6 .333 1-1 1.000 3-3 1.000 0 2 2 0.6 0 0 1 0 1 8 2.5	vs #8/8 Tennessee	3/16/19		dnp	-	-	-	-	-	-	-	-	-	-	-	-	-	-	-	-	-
	vs Abilene Christian	3/21/19		24	1-3	.333	1-3	.333	4-4	1.000	0	1	1	0.5	2	1	0	0	1	7	2.2
vs #11/9 Houston 3/29/19 8 0-1 .000 0-0 .000 0-0 .000 0 0 0 0.6 0 0 0 0 0 2.4	vs #19/19 Wofford	3/23/19		18	2-6	.333	1-1	1.000	3-3	1.000	0	2	2	0.6	0	0	1	0	1	8	2.5
	vs #11/9 Houston	3/29/19		8	0-1	.000	0-0	.000	0-0	.000	0	0	0	0.6	0	0	0	0	0	0	2.4
Totals 0 250 20-61 .328 13-42 .310 11-15 .733 1 14 15 0.6 21 12 10 2 4 64 2.4	Totals		0	250	20-61	.328	13-42	.310	11-15	.733	1	14	15	0.6	21	12	10	2	4	64	2.4

							Career	Statis	tics							
Year	GP-GS	Min-Avg	FG-FGA	Pct	3FG-FGA	Pct	FT-FTA	Pct	Off-Def-Tot-Avg	PF-FO	Ast	то	Blk	Stl	Pts	Avg
2018-19	28-0	254-9.1	20-61	.328	13-42	.310	11-15	.733	1-14-15-0.5	23-0	12	10	2	4	64	2.3
TOTAL	28-0	254-9.1	20-61	.328	13-42	.310	11-15	.733	1-14-15-0.5	23-0	12	10	2	4	64	2.3



# Freshman | Guard | 6-5 | 195 lbs | Milwaukee | Whitnall



# @raf\_tyler @ anolimitherro

#### 2018-19 SEASON/CAREER HIGHS

Points	
Season	

29, vs. ARKANSAS (2/26/19) 29, vs. ARKANSAS (2/26/19)

#### Career Rebounds

13, vs. TENNESSEE (2/16/19) Season Career 13, vs. TENNESSEE (2/16/19)

#### **Field Goals**

Season 10, at Louisville (12/29/18) 10, at Louisville (12/29/18) Career

#### Field Goals Attempted

Season 17, vs. North Carolina (12/22/18) 17, vs. North Carolina (12/22/18) Career

#### 3-Point Field Goals

5, vs. ARKANSAS (2/26/19) Season 5, vs. ARKANSAS (2/26/19) Career

#### 3-Point Field Goals Attempted

8. 2x. last. vs. North Carolina (12/22/18) Season Career 8, 2x, last. vs. North Carolina (12/22/18)

#### Free Throws

Season 8, 2x last at Missouri (2/19/19) 8, 2x last at Missouri (2/19/19) Career

#### Free Throws Attempted

Season 9, vs. TENNESSEE (2/16/19) 9, vs. TENNESSEE (2/16/19) Career

#### Assists

Season 7, vs. WINTHROP (11/21/18) 7, vs. WINTHROP (11/21/18) Career Steals

5, 2x, last vs. MONMOUTH (11/28/18) Season Career 5, 2x, last vs. MONMOUTH (11/28/18)

#### **Blocked Shots**

2, 2x, last vs. Seton Hall (12/8/18) Season 2, 2x, last vs. Seton Hall (12/8/18 Career

#### Minutes Played

39, vs. LSU (2/12/19) Season Career 39, vs. LSU (2/12/19)

MISCELLANEOUS Dunks	<b>2018-19</b> 4	CAREER 4
Double-Figure		
Scoring Games	29	29
Double-Figure		
Rebounding Games	1	1
Games With		
Double-Double	1	1
Games Led UK		
in Scoring	10	10
Games Led UK		
in Rebounding	4	4
Games Led UK		
in Assists	7	7
Games Led UK		
in Steals	12	12
Games Led UK		
in Blocks	3	3
Games With		
3+ Assists	15	15
Games With		
3+ Blocks	0	0
Games With		
3+ Steals	4	4
Games With		
3+ 3-Pointers	9	9

#### • Pronunciation: Hero

- Declared for the 2019 NBA Draft and will forgo his remaining collegiate eligibility
- NCAA Tournament All-Midwest Region Team
- SEC Newcomer of the Year, as voted on by the Associated Press
- All-SEC Second Team and SEC All-Freshman Team by the league's coaches
- Basketball Times All-Freshman First Team and CollegeInsider.com Kyle Macy Freshman All-America Team
- Developed into one of UK's best defenders, including a superb defensive effort vs. Wofford's Fletcher Magee, the NCAA's all-time career 3-pointers leader. Magee went 0 for 12 from 3, mainly with Herro on him
- Three-time SEC Freshman of the Week selection
- Knocked down the game-winning 3-pointer with 25 seconds to play in the Sweet 16 vs. Houston and then hit two free throws nine seconds later to cap a 19-point performance
- UK was 9-0 this season when Herro made at least three 3-pointers and 19-0 when he scored at least 15
- Scored a career-high 29 points Feb. 26 vs. Arkansas. Was 9 for 10 from the floor, 5 of 6 from behind the arc (the five 3-pointers were a career best) and 6 of 6 at the foul line
- Only freshman in the country to average at least 15.0 points on the road while shooting at least 50.0 percent, at least
- 35.0 percent from 3 and at least 90 percent from the line • Scored 20 points, including 15 in the second half with the game-winning free throws, in a win at No. 14/12 Auburn
- Led Kentucky in 3-pointers made (60) and was second on the team in steals (40)
- Reached double figures in a team-high 29 games with six games of 20 or more points
- Shot 93.5 percent from the line overall, a school record (minimum 50 attempts) and an SEC record (between 50 and 100 attempts)
- · Shot 98.3 percent in league play, an SEC record

Birthday: Jan. 20 Parents: Jen and Chris Major: Undeclared/exploratory studies in agriculture

#### Off the court he likes to ...

Play video games, eat, hang out with friends, spend time with family and ride roller coasters

#### Did you know ...

His nickname is "Boy Wonder" and he chose No. 14 because he's been wearing it since his freshman year in high school



dume-by-dume statistics																				
				Total		3-Point	ers	Free th	rows		Rebou	nds								
Opponent	Date	gs	min	fg-fga	pct	3fg-fga	pct	ft-fta	pct	off	def	tot	avg	pf	а	t/o	blk	stl	pts	avg
vs #4/3 Duke	11/6/18	*	33	4-11	.364	1-6	.167	5-5	1.000	0	9	9	9.0	1	5	1	2	0	14	14.0
SOUTHERN ILLINOIS	11/9/18	*	20	0-6	.000	0-2	.000	0-0	.000	1	2	3	6.0	1	0	1	0	1	0	7.0
NORTH DAKOTA	11/14/18	*	25	7-12	.583	1-2	.500	3-3	1.000	0	1	1	4.3	0	3	2	0	5	18	10.7
VMI	11/18/18	*	19	2-6	.333	1-3	.333	0-0	.000	0	2	2	3.8	2	2	2	1	0	5	9.3
WINTHROP	11/21/18	*	25	6-14	.429	3-8	.375	0-0	.000	0	3	3	3.6	1	7	1	0	0	15	10.4
TENNESSEE STATE	11/23/18	*	25	3-7	.429	2-6	.333	0-0	.000	0	4	4	3.7	1	0	2	0	1	8	10.0
MONMOUTH	11/28/18	*	28	6-10	.600	2-5	.400	2-2	1.000	1	7	8	4.3	1	1	0	0	5	16	10.9
UNCG	12/1/18	*	35	6-12	.500	2-6	.333	4-6	.667	1	4	5	4.4	3	1	3	1	0	18	11.8
vs Seton Hall	12/8/18	*	26	4-13	.308	0-6	.000	2-2	1.000	0	2	2	4.1	3	1	1	2	0	10	11.6
UTAH	12/15/18	*	31	7-12	.583	2-6	.333	1-2	.500	0	2	2	3.9	0	1	0	0	2	17	12.1
vs #9/10 North Carolina	12/22/18	*	36	6-17	.353	3-8	.375	0-1	.000	1	3	4	3.9	2	5	3	0	1	15	12.4
at RV/RV Louisville	12/29/18	*	36	10-13	.769	4-6	.667	0-0	.000	1	4	5	4.0	2	1	2	1	2	24	13.3
at Alabama	1/5/19	*	35	4-12	.333	2-6	.333	2-2	1.000	0	3	3	3.9	2	0	1	0	0	12	13.2
TEXAS A&M	1/8/19	*	36	7-14	.500	3-7	.429	4-4	1.000	2	3	5	4.0	3	1	4	0	0	21	13.8
VANDERBILT	1/12/19	*	36	1-3	.333	0-2	.000	2-2	1.000	0	6	6	4.1	2	3	3	1	0	4	13.1
at Georgia	1/15/19	*	31	4-10	.400	0-2	.000	4-4	1.000	1	6	7	4.3	0	4	1	0	1	12	13.1
at #14/12 Auburn	1/19/19	*	34	6-12	.500	3-6	.500	5-5	1.000	0	3	3	4.2	2	4	3	0	1	20	13.5
#22/22 MISSISSIPPI STAT	1/22/19	*	37	5-10	.500	3-3	1.000	5-5	1.000	0	5	5	4.3	1	1	2	0	1	18	13.7
#9/10 KANSAS	1/26/19	*	38	2-9	.222	0-4	.000	2-2	1.000	0	5	5	4.3	1	4	3	0	0	6	13.3
at Vanderbilt	1/29/19	*	29	6-13	.462	0-3	.000	0-0	.000	0	3	3	4.3	0	2	1	0	3	12	13.3
at Florida	2/2/19	*	30	6-8	.750	3-4	.750	4-4	1.000	1	5	6	4.3	3	2	3	0	1	19	13.5
SOUTH CAROLINA	2/5/19	*	29	5-11	.455	1-3	.333	0-0	.000	0	3	3	4.3	2	1	1	0	0	11	13.4
at RV/#21 Mississippi State	2/9/19	*	33	5-9	.556	2-4	.500	0-0	.000	0	2	2	4.2	0	1	1	0	0	12	13.3
#19/21 LSU	2/12/19	*	39	5-13	.385	2-5	.400	0-0	.000	0	1	1	4.0	3	4	1	1	1	12	13.3
#1/1 TENNESSEE	2/16/19	*	32	3-11	.273	1-3	.333	8-9	.889	2	11	13	4.4	0	3	1	0	1	15	13.4
at Missouri	2/19/19	*	35	4-9	.444	2-6	.333	8-8	1.000	0	5	5	4.4	0	2	1	0	1	18	13.5
RV/RV AUBURN	2/23/19	*	29	6-12	.500	3-6	.500	2-2	1.000	0	4	4	4.4	0	2	0	0	0	17	13.7
ARKANSAS	2/26/19	*	36	9-10	.900	5-6	.833	6-6	1.000	0	4	4	4.4	1	3	1	1	2	29	14.2
at #7/7 Tennessee	3/2/19	*	35	2-11	.182	0-5	.000	2-2	1.000	0	6	6	4.4	1	3	5	0	0	6	13.9
at Ole Miss	3/5/19	*	38	8-12	.667	2-4	.500	2-2	1.000	0	5	5	4.5	1	2	0	0	3	20	14.1
NR/RV FLORIDA	3/9/19	*	38	6-11	.545	0-1	.000	4-4	1.000	0	6	6	4.5	1	2	0	0	1	16	14.2
vs Alabama	3/15/19	*	36	8-14	.571	2-4	.500	2-2	1.000	0	6	6	4.6	0	2	3	1	2	20	14.4
vs #8/8 Tennessee	3/16/19	*	38	4-9	.444	2-5	.400	0-0	.000	0	3	3	4.5	1	4	1	0	1	10	14.2
vs Abilene Christian	3/21/19	*	32	7-12	.583	0-2	.000	0-0	.000	1	4	5	4.5	0	2	1	0	2	14	14.2
vs #19/19 Wofford	3/23/19	*	38	2-11	.182	1-6	.167	4-4	1.000	2	4	6	4.6	1	4	1	0	0	9	14.1
vs #11/9 Houston	3/29/19	*	37	7-13	.538	1-3	.333	4-5	.800	0	3	3	4.5	2	2	2	0	1	19	14.2
vs #14/18 Auburn	3/31/19	*	36	3-11	.273	1-5	.200	0-0	.000	1	2	3	4.5	3	6	2	1	1	7	14.0
Totals		37	1206	186-403	.462	60-169	.355	87-93	.935	15	151	166	4.5	47	91	60	12	40	519	14.0

							Career	Stati	stics							
Year	GP-GS	Min-Avg	FG-FGA	Pct	3FG-FGA	Pct	FT-FTA	Pct	Off-Def-Tot-Avg	PF-FO	Ast	то	Blk	Stl	Pts	Avg
2018-19	37-37	1206-32.6	186-403	.462	60-169	.355	87-93	.935	15-151-166-4.5	47-0	91	60	12	40	519	14.0
ΤΟΤΔΙ	37-37	1206-32 6	186-403	462	60-169	355	87-93	935	15-151-166-4 5	47-0	91	60	12	40	519	14.0





# Freshman | Guard/Forward | 6-4 | 240 lbs | Lexington, Ky. | Lexington Catholic

2018-19 SEASON/CAREER HIGHS **Points** Season Career Rebounds Season Career **Field Goals** Season Career Field Goals Attempted Season Career

- Career 3-Point Field Goals Attempted
- Season Career Free Throws Season

3-Point Field Goals

Season

- Career Free Throws Attempted
- Season Career Assists
- Season Career
- Steals Season Career
- **Blocked Shots** Season Career
- **Minutes Played** Season Career
- MISCELLANEOUS 2018-19 CAREER Dunks Double-Figure Scoring Games 0 Double-Figure **Rebounding Games** 0 0 Games With Double-Double 0 0 Games Led UK in Scoring 0 0 Games Led UK in Rebounding 0 Games Led UK in Assists 0 Games Led UK in Steals 0 Games Led UK Ω in Blocks 0 Games With 3+ Assists 0 0 Games With 3+ Blocks 0 Games With 3+ Steals 0 Games With 3+ 3-Pointers 0



# @young\_payne2321 | © @alexander.payne23

- Spent his first season as a Wildcat rehabbing his knee after suffering an injury during his senior season in high school. Took a medical redshirt
- A highly-productive player out of Lexington Catholic. Scored 1,282 career points, which ranks 14th all-time in program history
- · Also collected 934 career rebounds, which ranks fourth all-time in school history
- Three-year starter
- Averaged 19.3 points and 8.7 rebounds a game as a senior

Birthday: March 23 Parents: Kenny and Michelle Major: Undeclared/exploratory studies in agriculture

Off the court he likes to ... Watch movies, shop, fish, hang out with friends and watch football

Did you know ... He chose No. 21 because that's the number his father, associate head coach Kenny Payne, wore in college at

Louisville



							Career	Stati	stics							
Year	GP-GS	Min-Avg	FG-FGA	Pct	3FG-FGA	Pct	FT-FTA	Pct	Off-Def-Tot-Avg	PF-FO	Ast	TO	Blk	Stl	Pts	Avg
2018-19	0-0	0-0.0	0-0	.000	0-0	.000	0-0	.000	0-0-0-0.0	0-0	0	0	0	0	0	0.0
TOTAL	0-0	0-0.0	0-0	.000	0-0	.000	0-0	.000	0-0-0-0.0	0-0	0	0	0	0	0	0.0





# Graduate Student | Forward | 6-8 | 238 lbs | Minneapolis | Stanford

## @2ReidTravis2

@reid\_travis\_22

## 2018-19 SEASON/CAREER HIGHS

Points

Season 22, 3x, last vs. UNCG (12/1/18) Career 33, vs. WASHINGTON (2/22/18)

Rebounds

Season 12, 4x, last vs. KANSAS (1/26/19) Career 17, vs. Harvard (11/12/16)

**Field Goals** 

Season 8, 2x, last vs. Abilene Christian (3/21/19) Career 11, 4x, last vs. WASHINGTON (2/22/18)

**Field Goals Attempted** 

Season 16, vs. UNCG (12/1/18)
Career 19, 2x, last at Long Beach St. (12/3/17)

**3-Point Field Goals** 

Season 1, 7x, last vs. Tennessee (3/16/19) Career 3, vs. ARIZONA STATE (1/17/18)

3-Point Field Goals Attempted

Season 4, vs. North Carolina (12/22/18) Career 6, vs. ARIZONA STATE (1/17/18)

Free Throws

Season 10, vs. VMI (11/18/18) Career 19, at Kansas (12/3/16)

Free Throws Attempted

Season 13, vs. Duke (11/6/18) Career 22, at Kansas (12/3/16)

Assists

 Season
 3, vs. North Carolina (12/22/18)

 Career
 4, 2x, last vs. CAL POLY (11/10/17)

Steals

Season 3, vs. SOUTH CAROLINA (2/5/19)

Career 4, vs. DEPAUL (12/15/15)

**Blocked Shots** 

Season 3, vs. Alabama (3/15/19) Career 3, 3x, last vs. Alabama (3/15/19)

Minutes Played Season 44,

Season 44, vs. Auburn (3/31/19) Career 44, 2x, last vs. Auburn (3/31/19)

MISCELLANEOUS	2018-19	CAREER*
Dunks	20	-
Double-Figure		
Scoring Games	17	86
Double-Figure		
Rebounding Games	6	37
Games With		
Double-Double	3	29
Games Led UK		
in Scoring	3	39
Games Led UK		
in Rebounding	10	59
Games Led UK		
in Assists	0	3
Games Led UK		
in Steals	5	20
Games Led UK		
in Blocks	5	16
Games With		
3+ Assists	1	6
Games With		
3+ Blocks	1	3
Games With		
3+ Steals	1	6
Games With		
3+ 3-Pointers	0	1
*includes Stanford statistics		

- Eligible for the 2019 NBA Draft
- Senior CLASS Award finalist
- Finished his decorated collegiate career with 1,786 points and 987 rebounds
- Returned to the UK rotation to start the SEC Tournament after missing the last five games of the regular season with a sprained right knee
- Averaged 11.0 points, 8.3 rebounds while shooting 64.1 percent from the floor and 75.0 percent from the free-throw line after his return -- all during the postseason
- Said Calipari of Travis: "What a pleasure it's been to coach him. He is truly professional in how he deals with everything"
- Recorded a double-double (team-high 14 points and 11 rebounds) in the NCAA Tournament win over Wofford despite drawing special attention without PJ Washington in the lineup
- Notched his second double-double of the season against No. 9/10 Kansas with 18 points and 12 rebounds
- In the 11 games he played against ranked opponents, averaging 12.9 points and 8.7 rebounds
- Reached double-figure scoring in 17 games this season
- Averaged 7.2 rebounds, second best on the team, and 11.2 points
- Scored 22 points in three games this season
- Best SEC game of the season at No. 14/12 Auburn with 17 points and a team-high-tying seven rebounds
- Graduate transfer who concluded his career at Stanford as a three-time captain and two-time All-Pac-12 First Team member
- One of three Stanford players in program history to have at least 1,400 points and 700 rebounds in fewer than 100 games played

Birthday: Nov. 25
Parents: Nathaniel and
Jacqueline

**Graduate Program:** Sport Leadership

Off the court he likes to ...

Facetime with family, go to the movies, fish, watch "The Office" or "Seinfeld," and bowl

Did you know ...

He wrote poetry and participated in poetry contests while he was in middle school



				Gai	me-	By-G	ame	Sta	tisti	C5										
				Tota	1	3-Point	ters	Free thr	ows		Rebou	nds								
Opponent	Date	gs	min	fg-fga	pct	3fg-fga	pct	ft-fta	pct	off	def	tot	avg	pf	а	t/o	blk	stl	pts	avg
vs #4/3 Duke	11/6/18	*	30	6-8	.750	1-1	1.000	9-13	.692	4	3	7	7.0	2	1	3	1	0	22	22.0
SOUTHERN ILLINOIS	11/9/18	*	14	1-2	.500	0-0	.000	4-6	.667	2	3	5	6.0	2	1	0	1	0	6	14.0
NORTH DAKOTA	11/14/18	*	21	4-12	.333	1-2	.500	2-2	1.000	4	3	7	6.3	3	0	1	0	0		13.0
VMI	11/18/18		24	6-8	.750	0-1	.000	10-12	.833	3	3	6	6.3	2	0	3	0	0	22	15.3
WINTHROP	11/21/18		25	3-5	.600	0-0	.000	2-3	.667	2	1	3	5.6	2	2	4	1	1		13.8
TENNESSEE STATE	11/23/18		24	4-4	1.000	0-0	.000	5-9	.556	4	5	9	6.2	4	1	2	2	0		13.7
MONMOUTH	11/28/18	*	27	4-6	.667	1-2	.500	4-5	.800	0	6	6	6.1	1	1	1	1	0	13	13.6
UNCG	12/1/18	*	37	8-16	.500	1-1	1.000	5-6	.833	4	8	12	6.9	1	2	0	0	1	22	14.6
vs Seton Hall	12/8/18	*	34	3-6	.500	0-0	.000	7-8	.875	1	5	6	6.8	5	2	3	1	2	13	14.4
UTAH	12/15/18	*	32	7-10	.700	0-1	.000	2-4	.500	1	2	3	6.4	0	1	0	0	0	16	14.6
vs #9/10 North Carolina	12/22/18	*	38	6-15	.400	1-4	.250	7-11	.636	3	4	7	6.5	2	3	1	1	0	20	15.1
at RV/RV Louisville	12/29/18	*	30	4-8	.500	0-1	.000	1-2	.500	1	3	4	6.3	3	0	0	2	0	9	14.6
at Alabama	1/5/19	*	29	6-13	.462	0-2	.000	0-1	.000	1	5	6	6.2	3	1	5	0	0	12	14.4
TEXAS A&M	1/8/19	*	30	3-6	.500	0-0	.000	0-0	.000	2	2	4	6.1	2	1	0	1	1	6	13.8
VANDERBILT	1/12/19	*	30	2-6	.333	0-0	.000	1-2	.500	3	9	12	6.5	2	1	2	2	0	5	13.2
at Georgia	1/15/19	*	22	3-7	.429	0-1	.000	0-0	.000	0	5	5	6.4	1	1	1	0	0	6	12.8
at #14/12 Auburn	1/19/19	*	29	6-7	.857	0-0	.000	5-5	1.000	3	4	7	6.4	4	0	1	1	0	17	13.0
#22/22 MISSISSIPPI STAT	1/22/19	*	30	1-6	.167	0-1	.000	3-4	.750	4	8	12	6.7	0	1	3	1	1	5	12.6
#9/10 KANSAS	1/26/19	*	28	7-11	.636	0-0	.000	4-6	.667	7	5	12	7.0	3	0	1	0	0	18	12.8
at Vanderbilt	1/29/19	*	21	0-1	.000	0-0	.000	1-2	.500	0	3	3	6.8	2	0	1	1	0	1	12.3
at Florida	2/2/19	*	27	3-5	.600	0-0	.000	0-0	.000	3	4	7	6.8	1	1	1	0	0	6	12.0
SOUTH CAROLINA	2/5/19	*	22	2-7	.286	0-1	.000	7-8	.875	6	3	9	6.9	3	0	1	0	3	11	11.9
at RV/#21 Mississippi State	2/9/19	*	33	4-9	.444	0-1	.000	0-0	.000	2	6	8	7.0	4	1	1	2	1	8	11.7
#19/21 LSU	2/12/19	*	37	3-7	.429	1-3	.333	2-2	1.000	5	4	9	7.0	3	1	2	0	0	9	11.6
#1/1 TENNESSEE	2/16/19	*	33	2-4	.500	0-0	.000	7-10	.700	3	5	8	7.1	3	1	2	2	0	11	11.6
at Missouri	2/19/19	*	13	1-3	.333	0-1	.000	1-1	1.000	0	2	2	6.9	3	1	2	0	1	3	11.3
RV/RV AUBURN	2/23/19		dnp	-	-	-	-	-	-	-	-	-	-	-	-	-	-	-	-	-
ARKANSAS	2/26/19		dnp	-	-	-	-	-	-	-	-	-	-	-	-	-	-	-	-	-
at #7/7 Tennessee	3/2/19		dnp	-	-	-	-	-	-	-	-	-	-	-	-	-	-	-	-	-
at Ole Miss	3/5/19		dnp	-	-	-	-	-	-	-	-	-	-	-	-	-	-	-	-	-
NR/RV FLORIDA	3/9/19		dnp	-	-	-	-	-	-	-	-	-	-	-	-	-	-	-	-	-
vs Alabama	3/15/19		23	4-6	.667	0-0	.000	0-0	.000	3	4	7	6.9	4	0	1	3	0	8	11.1
vs #8/8 Tennessee	3/16/19	*	28	3-6	.500	1-2	.500	4-6	.667	3	3	6	6.9	5	0	2	0	1	11	11.1
vs Abilene Christian	3/21/19	*	26	8-10	.800	0-1	.000	2-2	1.000	4	5	9	6.9	3	1	3	0	0	18	11.4
vs #19/19 Wofford	3/23/19	*	37	5-10	.500	0-0	.000	4-4	1.000	3	8	11	7.1	2	0	0	0	1		11.5
vs #11/9 Houston	3/29/19	*	35	1-2	.500	0-0	.000	4-5	.800	4	7	11	7.2	3	2	4	0	0		11.3
vs #14/18 Auburn	3/31/19	*	44	4-5	.800	0-0	.000	1-3	.333	2	4	6	7.2	3	1	0	0	0		11.2
Totals	2.01,10	28	913	124-231	.537	7-26	.269	104-142	.732	87	142	229	7.2	81	28	51	23	13		11.2
		_													-		-			_

	Career Statistics															
Year	GP-GS	Min-Avg	FG-FGA	Pct	3FG-FGA	Pct	FT-FTA	Pct	Off-Def-Tot-Avg	PF-FO	Ast	то	Blk	Stl	Pts	Avg
2014-15	28-12	646-23.1	67-137	.489	0-0	.000	39-85	.459	62-94-156-5.6	60-0	12	27	7	24	173	6.2
2015-16	8-8	262-32.8	39-70	.557	0-0	.000	24-50	.480	26-31-57-7.1	19-1	6	17	5	6	102	12.8
2016-17	27-27	813-30.1	176-304	.579	0-1	.000	118-181	.652	93-146-239-8.9	64-1	14	56	5	14	470	17.4
2017-18	35-35	1190-34.0	250-474	.527	18-61	.295	164-243	.675	104-202-306-8.7	91-3	47	72	4	26	682	19.5
2018-19	32-28	913-28.5	124-231	.537	7-26	.269	104-142	.732	87-142-229-7.2	81-2	28	51	23	13	359	11.2
TOTAL	130-110	3824-29.4	656-1216	.539	25-88	.284	449-701	.641	372-615-987-7.6	315-7	107	223	44	83	1786	13.7





# Freshman | Forward | 6-10 | 225 lbs | Fort Pierce, Fla. | Wheeler

## @E Montomery



# 2018-19 SEASON/CAREER HIGHS

oints	
Season	

11, vs. SOUTH CAROLINA (2/5/19) 11, vs. SOUTH CAROLINA (2/5/19) Career

#### Rebounds

13, vs. SOUTH CAROLINA (2/5/19) Season Career 13, vs. SOUTH CAROLINA (2/5/19)

#### **Field Goals**

5, vs. SOUTH CAROLINA (2/5/19) Season Career 5, vs. SOUTH CAROLINA (2/5/19)

#### **Field Goals Attempted**

Season 8, 2x, last vs. N. DAKOTA (11/14/18) 8, 2x, last vs. N. DAKOTA (11/14/18) Career

#### 3-Point Field Goals

Season 1, 2x, last vs. S. CAROLINA (2/5/19) 1, 2x, last vs. S. CAROLINA (2/5/19) Career

#### 3-Point Field Goals Attempted

Season 2, vs. MISSISSIPPI STATE (1/22/19) 2, vs. MISSISSIPPI STATE (1/22/19) Career

### Free Throws

3, vs. TENNESSEE STATE (11/23/18) Season Career 3, vs. TENNESSEE STATE (11/23/18)

#### Free Throws Attempted

4, vs. TENNESSEE STATE (11/23/18) Season Career 4, vs. TENNESSEE STATE (11/23/18)

#### Assists

Season 2, 4x, last vs. Alabama (3/15/19) 2, 4x, last vs. Alabama (3/15/19) Career

#### Steals

Season 3, vs. Wofford (3/23/19) 3, vs. Wofford (3/23/19) Career

#### **Blocked Shots**

4, at Ole Miss (3/5/19) Season Career 4, at Ole Miss (3/5/19)

#### Minutes Played

28, vs. FLORIDA (3/9/19) Season 28, vs. FLORIDA (3/9/19)

MISCELLANEOUS	2018-19	CAREER
Dunks	18	18
Double-Figure		
Scoring Games	2	2
Double-Figure		
Rebounding Games	2	2
Games With		
Double-Double	1	1
Games Led UK		
in Scoring	0	0
Games Led UK		
in Rebounding	3	3
Games Led UK		
in Assists	0	0
Games Led UK		
in Steals	6	6
Games Led UK		
in Blocks	14	14
Games With		
3+ Assists	0	0
Games With		
3+ Blocks	3	3
Games With		
3+ Steals	1	1
Games With		
3+ 3-Pointers	0	0

• Declared for the NBA Draft but left open the possibility of a return to school (has until May 29 to decide)

- Started nine of the final 11 games. UK was 8-1 in those games and 9-1 with him as a starter on the year
- Finished third on the team with 38 blocks, including a career-high four at Ole Miss
- All-around contributor who averaged 3.8 points, 4.1 rebounds and 1.0 blocks in 15.1 minutes per game
- Grabbed 11 rebounds in his NCAA Tournament debut against Abilene Christian
- In the first game without Reid Travis (sprained right knee), started and played 23 minutes -- his most since Nov. 28 -- recording six points, seven rebounds, and tying his career high in blocks (three) and steals (two)
- Had his best game as a Wildcat vs. South Carolina on Feb. 5. notching his first career double-double with 11 points and 13 rebounds, both career highs
- A difference maker in the win at Florida with three rebounds, including two key ones on offense
- Solid game off the bench with six points, six rebounds and a block in 14 minutes at Georgia
- Strong showing vs. Southern Illinois with 10 points, seven boards and two swats
- Nearly matched that effort with eight points, seven boards and two blocks vs. North Dakota in 26 minutes
- Led Kentucky with 14 points on 7-of-10 shooting against Transylvania with nine rebounds and a blocked shot
- Averaged 25.6 points, 13.6 rebounds and 4.3 assists per game as a senior at Wheeler
- Scored 12 points and hauled in five rebounds in the Mc-Donald's All American Game
- Considered a five-star recruit and ranked as high as No. 6 overall by 247 Sports
- Rivals ranked him No. 11 overall, while ESPN listed him at No. 14

Birthday: Sept. 12 Parents: Efrem and Glenda Major: Undeclared/exploratory studies in agriculture

#### Off the court he likes to ...

Watch movies, hang out with friends, play video games, spend time with family and go to the beach

#### Did you know ...

Both of his parents and two older sisters played basketball in college and his favorite movies are "Love and Basketball" and "The Purge"



				- Gu		Dy G	unic	u	LISLI											
				Tota	ı	3-Poin	ters	Free th	rows		Rebou	nds								
Opponent	Date	gs	min	fg-fga	pct	3fg-fga	pct	ft-fta	pct	off	def	tot	avg	pf	а	t/o	blk	stl	pts	avg
vs #4/3 Duke	11/6/18		22	4-6	.667	0-0	.000	0-0	.000	3	3	6	6.0	4	1	3	0	0	8	8.0
SOUTHERN ILLINOIS	11/9/18		17	4-8	.500	0-0	.000	2-3	.667	4	3	7	6.5	1	0	1	2	0	10	9.0
NORTH DAKOTA	11/14/18		26	4-8	.500	0-1	.000	0-0	.000	3	4	7	6.7	3	0	1	2	0	8	8.7
VMI	11/18/18	*	16	1-5	.200	0-0	.000	1-2	.500	2	3	5	6.3	3	0	2	3	0	3	7.3
WINTHROP	11/21/18		16	2-4	.500	0-0	.000	2-2	1.000	1	1	2	5.4	2	2	0	2	0	6	7.0
TENNESSEE STATE	11/23/18		24	1-3	.333	0-0	.000	3-4	.750	3	3	6	5.5	1	0	1	2	0	5	6.7
MONMOUTH	11/28/18		26	3-6	.500	0-1	.000	1-2	.500	1	3	4	5.3	4	2	1	1	2	7	6.7
UNCG	12/1/18		15	4-6	.667	0-0	.000	0-0	.000	3	2	5	5.3	1	0	2	1	0	8	6.9
vs Seton Hall	12/8/18		8	0-1	.000	0-0	.000	0-0	.000	0	0	0	4.7	2	0	1	0	0	0	6.1
UTAH	12/15/18		12	1-3	.333	0-0	.000	0-0	.000	2	3	5	4.7	0	1	0	1	0	2	5.7
vs #9/10 North Carolina	12/22/18		2	1-1	1.000	0-0	.000	0-0	.000	1	0	1	4.4	1	0	1	0	0	2	5.4
at RV/RV Louisville	12/29/18		10	1-2	.500	0-1	.000	0-1	.000	0	2	2	4.2	3	0	0	0	0	2	5.1
at Alabama	1/5/19		8	1-4	.250	0-0	.000	0-0	.000	0	0	0	3.8	0	0	0	0	0	2	4.8
TEXAS A&M	1/8/19		12	2-4	.500	0-0	.000	0-0	.000	0	2	2	3.7	0	0	1	2	1	4	4.8
VANDERBILT	1/12/19		8	0-0	.000	0-0	.000	0-0	.000	0	3	3	3.7	0	0	0	1	0	0	4.5
at Georgia	1/15/19		14	3-6	.500	0-0	.000	0-0	.000	2	4	6	3.8	3	0	1	1	0	6	4.6
at #14/12 Auburn	1/19/19		10	0-2	.000	0-0	.000	0-0	.000	0	1	1	3.6	2	0	1	0	1	0	4.3
#22/22 MISSISSIPPI STAT	1/22/19		13	2-5	.400	1-2	.500	0-0	.000	2	0	2	3.6	1	0	1	1	1	5	4.3
#9/10 KANSAS	1/26/19		7	0-2	.000	0-1	.000	0-0	.000	2	0	2	3.5	3	0	0	1	0	0	4.1
at Vanderbilt	1/29/19		11	1-2	.500	0-0	.000	2-2	1.000	1	0	1	3.4	2	2	0	1	0	4	4.1
at Florida	2/2/19		10	0-0	.000	0-0	.000	0-0	.000	2	1	3	3.3	1	0	0	1	0	0	3.9
SOUTH CAROLINA	2/5/19		20	5-7	.714	1-1	1.000	0-1	.000	5	8	13	3.8	4	1	2	1	1	11	4.2
at RV/#21 Mississippi State			16	1-3	.333	0-1	.000	0-2	.000	4	3	7	3.9	3	0	1	0	0	2	4.1
#19/21 LSU	2/12/19		13	2-5	.400	0-0	.000	2-2	1.000	4	1	5	4.0	1	1	0	0	0	6	4.2
#1/1 TENNESSEE	2/16/19		9	3-3	1.000	0-0	.000	0-0	.000	1	3	4	4.0	2	0	0	0	0	6	4.3
at Missouri	2/19/19		16	0-1	.000	0-0	.000	0-0	.000	0	1	1	3.8	4	0	0	2	0	0	4.1
RV/RV AUBURN	2/23/19	*	23	2-4	.500	0-0	.000	2-2	1.000	2	5	7	4.0	2	0	1	3	2	6	4.2
ARKANSAS	2/26/19	*	12	1-1	1.000	0-0	.000	0-0	.000	1	2	3	3.9	4	0	2	0	0	2	4.1
at #7/7 Tennessee	3/2/19		17	1-1	1.000	0-0	.000	0-0	.000	0	5	5	4.0	4	0	1	1	1	2	4.0
at Ole Miss	3/5/19	*	26	1-4	.250	0-1	.000	0-0	.000	1	5	6	4.0	1	0	0	4	0	2	4.0
NR/RV FLORIDA	3/9/19	*	28	0-2	.000	0-0	.000	0-1	.000	4	3	7	4.1	4	0	0	1	1	0	3.8
vs Alabama	3/15/19	*	10	1-3	.333	0-1	.000	0-0	.000	1	1	2	4.1	3	2	0	1	0	2	3.8
vs #8/8 Tennessee	3/16/19		22	4-5	.800	0-0	.000	0-1	.000	0	1	1	4.0	2	0	1	1	1	8	3.9
vs Abilene Christian	3/21/19	*	23	1-5	.200	0-0	.000	1-3	.333	4	7	11	4.2	4	1	2	0	1	3	3.9
vs #19/19 Wofford	3/23/19	*	15	2-2	1.000	0-0	.000	1-2	.500	0	2	2	4.1	3	1	2	0	3	5	3.9
vs #11/9 Houston	3/29/19	*	13	1-1	1.000	0-0	.000	0-0	.000	3	2	5	4.1	1	1	0	1	1	2	3.9
vs #14/18 Auburn	3/31/19	*	8	0-0	.000	0-0	.000	0-0	.000	0	1	1	4.1	0	0	0	1	0	0	3.8
Totals		10	558	60-125	.480	2-10	.200	17-30	.567	62	88	150	4.1	79	15	29	38	16	139	3.8

	Career Statistics															
Year	GP-GS	Min-Avg	FG-FGA	Pct	3FG-FGA	Pct	FT-FTA	Pct	Off-Def-Tot-Avg	PF-FO	Ast	то	Blk	Stl	Pts	Avg
2018-19	37-10	558-15.1	60-125	.480	2-10	.200	17-30	.567	62-88-150-4.1	79-0	15	29	38	16	139	3.8
TOTAL	37-10	558-15.1	60-125	.480	2-10	.200	17-30	.567	62-88-150-4.1	79-0	15	29	38	16	139	3.8





# Sophomore | Forward | 6-8 | 228 lbs | Dallas | Findlay Prep

# @PJWashington @ apj washington

# 2018-19 SEASON/CAREER HIGHS

Points

Season 29, vs. Seton Hall (12/8/18) 29, vs. Seton Hall (12/8/18) Career

Rebounds

18, vs. VMI (11/18/18) Season 18, vs. VMI (11/18/18) Career

Field Goals

10, vs. Auburn (3/31/19) Season Career 10, vs. Auburn (3/31/19)

Field Goals Attempted

18, vs. Auburn (3/31/19) Season 18, vs. Auburn (3/31/19) Career

3-Point Field Goals

5, vs. AUBURN (2/23/19) Season 5, vs. AUBURN (2/23/19) Career 3-Point Field Goals Attempted

8, vs. AUBURN (2/23/19) Season 8, vs. AUBURN (2/23/19) Career

Free Throws

12, vs. Seton Hall (12/8/18) Season Career 12, vs. Seton Hall (12/8/18)

Free Throws Attempted

13. 2x. last at Tennessee (3/2/19) Season Career 20, vs. Kansas State (3/22/18)

Assists

Season 8, vs. North Carolina (12/22/18) 8, vs. North Carolina (12/22/18) Career

Steals

3, 2x, last at Vanderbilt (1/29/19) Season 3, 5x, last at Vanderbilt (1/29/19) Career

**Blocked Shots** 

Season 4, 4x, last vs. Alabama (3/15/19) Career 4, 6x, last vs. Alabama (3/15/19)

Minutes Played

38, vs. FLORIDA (3/9/19) Season 40, vs. Kansas State (3/22/18) Career

MISCELLANEOUS	2018-19	CAREER	
Dunks	33	73	
Double-Figure			
Scoring Games	25	48	
Double-Figure			
Rebounding Games	9	12	
Games With			
Double-Double	9	12	
Games Led UK			
in Scoring	16	22	
Games Led UK			
in Rebounding	16	24	
Games Led UK			
in Assists	5	8	
Games Led UK			
in Steals	9	19	
Games Led UK			
in Blocks	12	23	
Games With			
3+ Assists	9	17	
Games With			
3+ Blocks	5	7	
Games With			
3+ Steals	2	5	
Games With			
3+ 3-Pointers	5	5	

• Declared for the 2019 NBA Draft and will forgo his remaining collegiate eligibility

• NCAA Consensus All-America Third Team (third-team selection by Sporting News, USBWA, NABC and AP)

· Also named an All-American by USA Today (Second Team), Basketball Times (Third Team), Sports Illustrated (Third Team) and CollegeInsider.com Lute Olson

• All-SEC First Team (coaches and media)

• Wooden Award National Ballot and Naismith Trophy semifinalist

- One of five finalists for the Naismith Basketball Hall of Fame's Karl Malone Award (best power forward)
- Averaged a team-best 15.2 points and 7.5 rebounds per game
- Averaged 17.2 points, 6.8 rebounds and shot 54.8 percent in his 11 games vs. AP Top 25 opponents
- Two-time SEC Player of the Week
- Double-figure scoring in 19 of his final 20 games and 25 overall
- One of four players nationally standing 6-foot-8 or taller that averaged at least 15.0 points per game, shot at least 50 percent, at least 40 from 3 and made at least 30 trevs
- After missing the first two NCAA Tournament games with a sprained left foot, was dominant in Kansas City. Returned against Houston in the Sweet 16 with 16 points and the block that led to Tyler Herro's game-winning 3. Followed with a game-high 28 points and 13 rebounds vs. Auburn
- Named USBWA Oscar Robertson National Player of the Week after win over No. 1 Tennessee
- Posted 24 points Feb. 23 vs. Auburn, which featured a career-high five 3-pointers
- Scored 20 or more in eight of 10 games with three double-doubles from Jan. 22 to Feb. 23
- First UK player with three straight double-doubles since Julius Randle did it four times in March 2014
- · Posted a team-best nine double-doubles
- Second on the team in blocks with 43
- Led UK in rebounding in a team-high 16 games this season

Birthday: August 23 Parents: Sherry and Paul Sr. Major: Undeclared/exploratory studies in agriculture

Off the court he likes to ...

Play Fortnite, spend time with friends, talk to loved ones, shop and watch TV

Did you know ...

He befriended UK football star Josh Allen during a service trip to Marshall County this summer



				Total		3-Point	ers	Free thr	ows		Rebou	nds								
Opponent	Date	gs	min	fg-fga	pct	3fg-fga	pct	ft-fta	pct	off	def	tot	avg	pf	а	t/o	blk	stl	pts	avg
vs #4/3 Duke	11/6/18	*	17	3-7	.429	1-2	.500	1-2	.500	1	1	2	2.0	5	0	0	0	0	8	8.0
SOUTHERN ILLINOIS	11/9/18	*	20	1-2	.500	0-0	.000	1-2	.500	2	4	6	4.0	3	1	5	0	0	3	5.5
NORTH DAKOTA	11/14/18	*	17	9-13	.692	4-5	.800	3-5	.600	1	6	7	5.0	2	1	3	1	1	25	12.0
VMI	11/18/18	*	33	6-12	.500	0-0	.000	7-9	.778	7	11	18	8.3	0	3	1	0	0	19	13.8
WINTHROP	11/21/18	*	27	7-11	.636	0-1	.000	5-7	.714	1	10	11	8.8	0	4	3	1	3	19	14.8
TENNESSEE STATE	11/23/18	*	27	1-6	.167	0-1	.000	4-8	.500	2	5	7	8.5	2	0	1	1	2	6	13.3
MONMOUTH	11/28/18	*	19	3-6	.500	1-2	.500	1-1	1.000	2	6	8	8.4	5	1	1	0	0	8	12.6
UNCG	12/1/18	*	28	4-9	.444	1-1	1.000	0-1	.000	3	5	8	8.4	4	2	4	0	0	9	12.1
vs Seton Hall	12/8/18	*	35	8-15	.533	1-3	.333	12-13	.923	4	8	12	8.8	1	4	2	4	0	29	14.0
UTAH	12/15/18	*	31	4-8	.500	0-2	.000	1-2	.500	3	1	4	8.3	0	1	1	3	2	9	13.5
vs #9/10 North Carolina	12/22/18	*	30	5-9	.556	1-3	.333	0-0	.000	3	7	10	8.5	2	8	2	2	0	11	13.3
at RV/RV Louisville	12/29/18	*	33	2-3	.667	0-0	.000	1-2	.500	2	6	8	8.4	3	3	1	4	1	5	12.6
at Alabama	1/5/19	*	31	4-10	.400	0-3	.000	7-8	.875	1	6	7	8.3	4	1	1	0	1	15	12.8
TEXAS A&M	1/8/19	*	28	4-8	.500	0-2	.000	1-1	1.000	1	4	5	8.1	2	2	1	0	1	9	12.5
VANDERBILT	1/12/19	*	32	1-4	.250	0-1	.000	1-4	.250	5	3	8	8.1	3	1	0	1	1	3	11.9
at Georgia	1/15/19	*	30	4-6	.667	1-1	1.000	1-2	.500	3	3	6	7.9	4	0	1	0	0	10	11.8
at #14/12 Auburn	1/19/19	*	32	4-8	.500	1-2	.500	4-7	.571	3	4	7	7.9	4	2	3	1	0	13	11.8
#22/22 MISSISSIPPI STAT	1/22/19	*	27	9-15	.600	3-5	.600	0-0	.000	2	4	6	7.8	4	0	2	4	0	21	12.3
#9/10 KANSAS	1/26/19	*	36	7-17	.412	0-4	.000	6-8	.750	3	10	13	8.1	1	1	0	2	1	20	12.7
at Vanderbilt	1/29/19	*	29	9-15	.600	3-3	1.000	5-6	.833	4	8	12	8.3	1	2	2	0	3	26	13.4
at Florida	2/2/19	*	35	6-13	.462	0-1	.000	3-5	.600	4	8	12	8.4	3	2	2	1	0	15	13.5
SOUTH CAROLINA	2/5/19	*	28	6-16	.375	2-4	.500	6-7	.857	3	2	5	8.3	1	1	2	0	2	20	13.8
at RV/#21 Mississippi State	2/9/19	*	24	9-13	.692	3-3	1.000	2-4	.500	1	2	3	8.0	5	1	1	1	0	23	14.2
#19/21 LSU	2/12/19	*	27	7-13	.538	0-2	.000	6-8	.750	3	6	9	8.1	4	3	3	0	1	20	14.4
#1/1 TENNESSEE	2/16/19	*	31	9-12	.750	1-2	.500	4-7	.571	2	3	5	8.0	2	1	1	2	2	23	14.8
at Missouri	2/19/19	*	37	7-13	.538	2-4	.500	2-4	.500	1	7	8	8.0	2	3	3	1	0	18	14.9
RV/RV AUBURN	2/23/19	*	33	9-13	.692	5-8	.625	1-2	.500	2	4	6	7.9	1	2	2	1	1	24	15.2
ARKANSAS	2/26/19	*	35	2-7	.286	0-2	.000	5-10	.500	0	6	6	7.8	2	1	1	2	2	9	15.0
at #7/7 Tennessee	3/2/19	*	30	2-6	.333	0-2	.000	9-13	.692	0	3	3	7.7	2	2	4	1	1	13	14.9
at Ole Miss	3/5/19	*	26	6-11	.545	0-0	.000	1-2	.500	0	1	1	7.4	3	4	1	2	0	13	14.9
NR/RV FLORIDA	3/9/19	*	38	6-14	.429	0-2	.000	3-3	1.000	3	6	9	7.5	2	1	4	0	0	15	14.9
vs Alabama	3/15/19	*	35	4-12	.333	1-3	.333	1-3	.333	2	10	12	7.6	0	4	2	4	2	10	14.7
vs #8/8 Tennessee	3/16/19	*	20	6-11	.545	0-0	.000	4-4	1.000	2	3	5	7.5	4	0	1	1	0	16	14.8
vs Abilene Christian	3/21/19		dnp	-	-	-	-	-	-	-	-	-	-	-	-	-	-	-	-	-
vs #19/19 Wofford	3/23/19		dnp	-	-	-	-	-	-	-	-	-	-	-	-	-	-	-	-	-
vs #11/9 Houston	3/29/19		26	6-8	.750	0-0	.000	4-7	.571	0	2	2	7.4	2	1	3	1	0	16	14.8
vs #14/18 Auburn	3/31/19		37	10-18	.556	2-4	.500	6-11	.545	5	8	13	7.5	3	0	5	2	2	28	15.2
Totals		33	1024	190-364	.522	33-78	.423	118-178	.663	81	183	264	7.5	86	63	69	43	29	531	15.2

	Career Statistics															
Year	GP-GS	Min-Avg	FG-FGA	Pct	3FG-FGA	Pct	FT-FTA	Pct	Off-Def-Tot-Avg	PF-FO	Ast	TO	Blk	Stl	Pts	Avg
2017-18	37-30	1012-27.4	135-260	.519	5-21	.238	126-208	.606	67-144-211-5.7	100-4	57	71	31	28	401	10.8
2018-19	35-33	1024-29.3	190-364	.522	33-78	.423	118-178	.663	81-183-264-7.5	86-3	63	69	43	29	531	15.2
TOTAL	72-63	2036-28 3	325-624	521	38-00	38/	2//-386	632	1/18-327-/175-6 6	186-7	120	1/10	7/1	57	932	12 0

# KENTUCKY BASKETBALL

# KENTUCKY'S NCAA TOURNAMENT HISTORY

Dartmouth (RF)	1942	<b>New Orleans</b>	Illinois (RS)	46-44	W
Tufts (Cons.)   66-56   W			Dartmouth (RF)	28-47	L
1948   New York	1945	New York	Ohio State (RS)	37-45	L
Holy Cross (RF)   60-52   W			Tufts (Cons.)	66-56	W
Baylor (NF)   58-42   W   1949   New York   Villanova (RS)   85-72   W   Willanova (RF)   76-47   W   Seattle   Oklahoma State (NF)   46-36   W   W   Work   St. John's (RS)   59-43   W   Willinois (RF)   76-74   W   W   Willinois (RF)   57-64   L   1955   Evanston   Marquette (RS)   71-79   L   Penn State (Cons.)   84-59   W   Wayne State (RS)   84-64   W   Iowa (RF)   77-89   L   Wayne State (RS)   84-64   W   Iowa (RF)   77-89   L   Willinois (RF)   98-92   W   Willinois (RF)   98-92   W   Willinois (RF)   94-70   W   Willinois (RF)   94-70   W   Willinois (RF)   94-70   W   Willinois (RF)   84-72   W   Willinois (RF)   84-73   L   Willinois (RF)   84-74   W   Willinois (RF)   84-77   W   Willinois (RF)   W	1948	New York	Columbia (RS)	76-53	W
1949   New York			Holy Cross (RF)	60-52	W
Illinois (RF)			Baylor (NF)	58-42	W
Seattle	1949	New York	Villanova (RS)	85-72	W
1951   Raleigh			Illinois (RF)	76-47	W
New York		Seattle	Oklahoma State (NF)	46-36	W
Illinois (RF)   76-74   W   Minneapolis   Kansas State (NF)   68-58   W   1952   Raleigh   Penn State (RS)   82-54   W   St. John's (RF)   57-64   L   1955   Evanston   Marquette (RS)   71-79   L   Penn State (Cons.)   84-59   W   1956   Iowa City   Wayne State (RS)   84-64   W   Iowa (RF)   77-89   L   1957   Lexington   Pittsburgh (RS)   98-92   W   Michigan State (RF)   68-80   L   1958   Lexington   Miami, Ohio (RS)   94-70   W   Notre Dame (RF)   89-56   W   Louisville   Tempe (NS)   61-60   W   Seattle (NF)   84-72   W   1959   Evanston   Louisville (RS)   61-76   L   Marquette (Cons.)   98-69   W   1961   Louisville   Morehead State (RS)   71-64   W   Ohio State (RF)   74-87   L   1964   Minneapolis   Ohio (RS)   69-85   L   Loyola, Chi. (Cons.)   91-100   L   1966   Iowa City   Dayton (RS)   86-79   W   Michigan (RF)   84-77   W   1968   Lexington   Marquette (RS)   107-89   W   Michigan (RF)   84-77   W   1969   Madison   Marquette (RS)   107-89   W   1969   Madison   Marquette (RS)   107-89   W   1970   Columbus   Notre Dame (RS)   109-99   W   Jacksonville (RF)   54-73   L   1971   Athens   Western Kentucky (RS)   83-107   L   1972   Dayton   Marquette (RS)   100-106   L   1971   Athens   Western Kentucky (RS)   83-107   L   1972   Dayton   Marquette (RS)   107-89   W   Indiana (RF)   65-72   L   1973   Nashville   Austin Peay (RS) [OT]   106-100   W   Indiana (RF)   65-72   L   1975   Tuscaloosa   Marquette (RS)   90-73   W   Indiana (RF)   65-72   L   1975   Tuscaloosa   Marquette (Ist)   76-54   W   107-89   W   107-89   Marquette (Ist)   76-54   W   107-89   W	1951	Raleigh		79-68	W
Minneapolis   Kansas State (NF)   68-58   W   1952   Raleigh   Penn State (RS)   82-54   W   St. John's (RF)   57-64   L   1955   Evanston   Marquette (RS)   71-79   L   Penn State (Cons.)   84-59   W   Wayne State (RS)   84-64   W   Iowa (RF)   77-89   L   1957   Lexington   Pittsburgh (RS)   98-92   W   Michigan State (RF)   68-80   L   1958   Lexington   Miami, Ohio (RS)   94-70   W   Wayne Seattle (NF)   84-72   W   More Dame (RF)   89-56   W   Louisville   Tempe (NS)   61-60   W   Seattle (NF)   84-72   W   1959   Evanston   Louisville (RS)   61-76   L   Marquette (Cons.)   98-69   W   1961   Louisville   Morehead State (RS)   71-64   W   Ohio State (RF)   74-87   L   1962   Iowa City   Butler (RS)   81-60   W   Ohio State (RF)   64-74   L   1964   Minneapolis   Ohio (RS)   69-85   L   Loyola, Chi. (Cons.)   91-100   L   1966   Iowa City   Dayton (RS)   86-79   W   Michigan (RF)   84-77   W   College Park   Duke (NS)   83-79   W   UTEP (NF)   65-72   L   1968   Lexington   Marquette (RS)   107-89   W   UTEP (NF)   65-72   L   1969   Madison   Marquette (RS)   74-81   L   Miami, Ohio (Cons.)   72-71   W   Michigan (RF)   81-82   L   1969   Madison   Marquette (RS)   109-99   W   Jacksonville (RF)   100-106   L   1971   Athens   Western Kentucky (RS)   83-107   L   1972   Dayton   Marquette (RS)   54-73   L   1973   Nashville   Austin Peay (RS) [OT]   106-100   W   Indiana (RF)   65-72   L   1975   Tuscaloosa   Marquette (1st)   76-54   W   Dayton   Central Michigan (RS)   90-73   W   Indiana (RF)   92-90   W   San Diego   Syracuse (NS)   95-79   W		New York	St. John's (RS)	59-43	W
1952   Raleigh   Penn State (RS)   82-54   W   St. John's (RF)   57-64   L   1955   Evanston   Marquette (RS)   71-79   L   Penn State (Cons.)   84-59   W   Wayne State (RS)   84-64   W   Iowa (RF)   77-89   L   1956   Iowa City   Wayne State (RS)   84-64   W   Iowa (RF)   77-89   L   1957   Lexington   Pittsburgh (RS)   98-92   W   Michigan State (RF)   68-80   L   1958   Lexington   Miami, Ohio (RS)   94-70   W   Worte Dame (RF)   89-56   W   Louisville   Tempe (NS)   61-60   W   Seattle (NF)   84-72   W   1959   Evanston   Louisville (RS)   61-76   L   Marquette (Cons.)   98-69   W   1961   Louisville   Morehead State (RF)   74-87   L   1962   Iowa City   Butler (RS)   81-60   W   Ohio State (RF)   74-87   L   1964   Minneapolis   Ohio (RS)   69-85   L   Loyola, Chi. (Cons.)   91-100   L   1966   Iowa City   Dayton (RS)   86-79   W   Michigan (RF)   84-77   W   College Park   Duke (NS)   83-79   W   UTEP (NF)   65-72   L   1968   Lexington   Marquette (RS)   107-89   W   UTEP (NF)   65-72   L   1969   Madison   Marquette (RS)   109-99   W   Jacksonville (RF)   100-106   L   1971   Athens   Western Kentucky (RS)   83-107   L   1972   Dayton   Marquette (RS)   54-73   L   1973   Nashville   Austin Peay (RS) (OT)   106-100   W   Indiana (RF)   54-73   L   1975   Tuscaloosa   Marquette (1st)   76-54   W   Dayton   Central Michigan (RS)   90-73   W   Indiana (RF)   92-90   W   San Diego   Syracuse (NS)   95-79   W			Illinois (RF)	76-74	W
St. John's (RF)   57-64   L   1955   Evanston   Marquette (RS)   71-79   L   Penn State (Cons.)   84-59   W   1956   Iowa City   Wayne State (RS)   84-64   W   Iowa (RF)   77-89   L   1957   Lexington   Pittsburgh (RS)   98-92   W   Michigan State (RF)   68-80   L   1958   Lexington   Miami, Ohio (RS)   94-70   W   W   Morre Dame (RF)   89-56   W   Louisville   Tempe (NS)   61-60   W   Seattle (NF)   84-72   W   1959   Evanston   Louisville (RS)   61-76   L   Marquette (Cons.)   98-69   W   1961   Louisville   Morehead State (RS)   71-64   W   Ohio State (RF)   74-87   L   1962   Iowa City   Butler (RS)   81-60   W   Minneapolis   Ohio (RS)   69-85   L   Loyola, Chi. (Cons.)   91-100   L   1966   Iowa City   Dayton (RS)   86-79   W   Michigan (RF)   84-77   W   College Park   Duke (NS)   83-79   W   UTEP (NF)   65-72   L   1968   Lexington   Marquette (RS)   107-89   W   UTEP (NF)   65-72   L   1969   Madison   Marquette (RS)   74-81   L   1970   Columbus   Notre Dame (RS)   109-99   W   Jacksonville (RF)   100-106   L   1971   Athens   Western Kentucky (RS)   83-107   L   Marquette (Cons.)   74-91   L   1972   Dayton   Marquette (RS)   74-81   L   Marquette (RS)   74-91   L   1971   Nashville   Austin Peay (RS) [OT]   106-100   W   Indiana (RF)   54-73   L   1975   Tuscaloosa   Marquette (1st)   76-54   W   Dayton   Central Michigan (RS)   90-73   W   Indiana (RF)   92-90   W   San Diego   Syracuse (NS)   95-79   W		Minneapolis	Kansas State (NF)	68-58	W
1955   Evanston   Marquette (RS)   71-79   L	1952	Raleigh	Penn State (RS)	82-54	W
Penn State (Cons.)			St. John's (RF)	57-64	L
1956   lowa City	1955	Evanston	Marquette (RS)	71-79	L
Iowa (RF)			Penn State (Cons.)	84-59	W
1957   Lexington   Pittsburgh (RS)   98-92   W   Michigan State (RF)   68-80   L	1956	Iowa City	Wayne State (RS)	84-64	W
Michigan State (RF)   68-80   L			Iowa (RF)	77-89	L
1958   Lexington   Miami, Ohio (RS)   94-70   W   Notre Dame (RF)   89-56   W   Louisville   Tempe (NS)   61-60   W   Seattle (NF)   84-72   W   1959   Evanston   Louisville (RS)   61-76   L   Marquette (Cons.)   98-69   W   1961   Louisville   Morehead State (RS)   71-64   W   Ohio State (RF)   74-87   L   1962   Iowa City   Butler (RS)   81-60   W   Ohio State (RF)   64-74   L   L   1964   Minneapolis   Ohio (RS)   69-85   L   Loyola, Chi. (Cons.)   91-100   L   1966   Iowa City   Dayton (RS)   86-79   W   Michigan (RF)   84-77   W   W   W   W   W   W   W   W   W	1957	Lexington	Pittsburgh (RS)	98-92	W
Notre Dame (RF)			Michigan State (RF)	68-80	L
Louisville   Tempe (NS)   61-60   W   Seattle (NF)   84-72   W   1959   Evanston   Louisville (RS)   61-76   L   Marquette (Cons.)   98-69   W   1961   Louisville   Morehead State (RS)   71-64   W   Ohio State (RF)   74-87   L   1962   Iowa City   Butler (RS)   81-60   W   Ohio State (RF)   64-74   L   L   1964   Minneapolis   Ohio (RS)   69-85   L   Loyola, Chi. (Cons.)   91-100   L   1966   Iowa City   Dayton (RS)   86-79   W   Michigan (RF)   84-77   W   College Park   Duke (NS)   83-79   W   UTEP (NF)   65-72   L   1968   Lexington   Marquette (RS)   107-89   W   Ohio State (RF)   81-82   L   1969   Madison   Marquette (RS)   74-81   L   Miami, Ohio (Cons.)   72-71   W   1970   Columbus   Notre Dame (RS)   109-99   W   Jacksonville (RF)   100-106   L   1971   Athens   Western Kentucky (RS)   83-107   L   Marquette (Cons.)   74-91   L   1972   Dayton   Marquette (RS)   85-69   W   Florida State (RF)   54-73   L   1973   Nashville   Austin Peay (RS) [OT]   106-100   W   Indiana (RF)   65-72   L   1975   Tuscaloosa   Marquette (1st)   76-54   W   Dayton   Central Michigan (RS)   90-73   W   Indiana (RF)   92-90   W   San Diego   Syracuse (NS)   95-79   W	1958	Lexington	Miami, Ohio (RS)	94-70	W
Seattle (NF)			Notre Dame (RF)	89-56	W
1959   Evanston   Louisville (RS)   61-76   L		Louisville	Tempe (NS)	61-60	W
Marquette (Cons.)   98-69   W   1961   Louisville   Morehead State (RS)   71-64   W   Ohio State (RF)   74-87   L   1962   lowa City   Butler (RS)   81-60   W   Ohio State (RF)   64-74   L   L   L   L   L   L   L   L   L			Seattle (NF)	84-72	W
1961   Louisville   Morehead State (RS)   71-64   W	1959	Evanston		61-76	L
Ohio State (RF)   74-87   L				98-69	W
1962   Iowa City   Butler (RS)   81-60   W	1961	Louisville			W
Ohio State (RF)   64-74   L					
1964   Minneapolis   Chio (RS)   69-85   L	1962	Iowa City			W
Loyola, Chi. (Cons.)   91-100   L					L
Michigan (RF)   84-77   W	1964	Minneapolis			
Michigan (RF)   84-77   W					
College Park         Duke (NS)         83-79         W           1968 Lexington         Marquette (RS)         107-89         W           Ohio State (RF)         81-82         L           1969 Madison         Marquette (RS)         74-81         L           Miami, Ohio (Cons.)         72-71         W           1970 Columbus         Notre Dame (RS)         109-99         W           Jacksonville (RF)         100-106         L           1971 Athens         Western Kentucky (RS)         83-107         L           Marquette (Cons.)         74-91         L           1972 Dayton         Marquette (RS)         85-69         W           Florida State (RF)         54-73         L           1973 Nashville         Austin Peay (RS) [OT]         106-100         W           Indiana (RF)         65-72         L           1975 Tuscaloosa         Marquette (1st)         76-54         W           Dayton         Central Michigan (RS)         90-73         W           Indiana (RF)         92-90         W           San Diego         Syracuse (NS)         95-79         W	1966	Iowa City			
UTEP (NF)   65-72   L					
1968         Lexington         Marquette (RS)         107-89         W           1969         Madison         Marquette (RS)         74-81         L           1970         Miami, Ohio (Cons.)         72-71         W           1970         Columbus         Notre Dame (RS)         109-99         W           Jacksonville (RF)         100-106         L           1971         Athens         Western Kentucky (RS)         83-107         L           Marquette (Cons.)         74-91         L           1972         Dayton         Marquette (RS)         85-69         W           Florida State (RF)         54-73         L           1973         Nashville         Austin Peay (RS) [OT]         106-100         W           Indiana (RF)         65-72         L           1975         Tuscaloosa         Marquette (1st)         76-54         W           Dayton         Central Michigan (RS)         90-73         W           Indiana (RF)         92-90         W           San Diego         Syracuse (NS)         95-79         W		College Park			W
Ohio State (RF)   81-82   L					
1969 Madison         Marquette (RS)         74-81         L           Miami, Ohio (Cons.)         72-71         W           1970 Columbus         Notre Dame (RS)         109-99         W           Jacksonville (RF)         100-106         L           1971 Athens         Western Kentucky (RS)         83-107         L           Marquette (Cons.)         74-91         L           1972 Dayton         Marquette (RS)         85-69         W           Florida State (RF)         54-73         L           1973 Nashville         Austin Peay (RS) [OT]         106-100         W           Indiana (RF)         65-72         L           1975 Tuscaloosa         Marquette (1st)         76-54         W           Dayton         Central Michigan (RS)         90-73         W           Indiana (RF)         92-90         W           San Diego         Syracuse (NS)         95-79         W	1968	Lexington			
Miami, Ohio (Cons.)   72-71   W     1970   Columbus   Notre Dame (RS)   109-99   W     Jacksonville (RF)   100-106   L     1971   Athens   Western Kentucky (RS)   83-107   L     Marquette (Cons.)   74-91   L     1972   Dayton   Marquette (RS)   85-69   W     Florida State (RF)   54-73   L     1973   Nashville   Austin Peay (RS) [OT]   106-100   W     Indiana (RF)   65-72   L     1975   Tuscaloosa   Marquette (1st)   76-54   W     Dayton   Central Michigan (RS)   90-73   W     Indiana (RF)   92-90   W     San Diego   Syracuse (NS)   95-79   W		"			
1970 Columbus         Notre Dame (RS)         109-99         W           Jacksonville (RF)         100-106         L           1971 Athens         Western Kentucky (RS)         83-107         L           Marquette (Cons.)         74-91         L           1972 Dayton         Marquette (RS)         85-69         W           Florida State (RF)         54-73         L           1973 Nashville         Austin Peay (RS) [OT]         106-100         W           Indiana (RF)         65-72         L           1975 Tuscaloosa         Marquette (1st)         76-54         W           Dayton         Central Michigan (RS)         90-73         W           Indiana (RF)         92-90         W           San Diego         Syracuse (NS)         95-79         W	1969	Madison			
Jacksonville (RF)   100-106   L	4070				
1971 Athens         Western Kentucky (RS)         83-107         L           Marquette (Cons.)         74-91         L           1972 Dayton         Marquette (RS)         85-69         W           Florida State (RF)         54-73         L           1973 Nashville         Austin Peay (RS) [OT]         106-100         W           Indiana (RF)         65-72         L           1975 Tuscaloosa         Marquette (1st)         76-54         W           Dayton         Central Michigan (RS)         90-73         W           Indiana (RF)         92-90         W           San Diego         Syracuse (NS)         95-79         W	1970	Columbus			
Marquette (Cons.)         74-91         L           1972         Dayton         Marquette (RS)         85-69         W           Florida State (RF)         54-73         L           1973         Nashville         Austin Peay (RS) [OT]         106-100         W           Indiana (RF)         65-72         L           1975         Tuscaloosa         Marquette (1st)         76-54         W           Dayton         Central Michigan (RS)         90-73         W           Indiana (RF)         92-90         W           San Diego         Syracuse (NS)         95-79         W	4074	Adlance			
1972         Dayton         Marquette (RS)         85-69         W           1973         Nashville         Austin Peay (RS) [OT]         106-100         W           Indiana (RF)         65-72         L           1975         Tuscaloosa         Marquette (1st)         76-54         W           Dayton         Central Michigan (RS)         90-73         W           Indiana (RF)         92-90         W           San Diego         Syracuse (NS)         95-79         W	19/1	Atnens			
Florida State (RF)   54-73   L	4072	D			
1973 Nashville         Austin Peay (RS) [OT]         106-100         W           Indiana (RF)         65-72         L           1975 Tuscaloosa         Marquette (1st)         76-54         W           Dayton         Central Michigan (RS)         90-73         W           Indiana (RF)         92-90         W           San Diego         Syracuse (NS)         95-79         W	19/2	Dayton			
Indiana (RF)   65-72   L	1072	Nachville			
1975         Tuscaloosa         Marquette (1st)         76-54         W           Dayton         Central Michigan (RS)         90-73         W           Indiana (RF)         92-90         W           San Diego         Syracuse (NS)         95-79         W	19/3	ivastiville			
Dayton         Central Michigan (RS)         90-73         W           Indiana (RF)         92-90         W           San Diego         Syracuse (NS)         95-79         W	1075	Tussaleasa			
Indiana (RF) 92-90 W San Diego Syracuse (NS) 95-79 W	13/2				
San Diego Syracuse (NS) 95-79 W		Dayton			
		San Diago			
OCLA (INF) 83-92 L		San Diego			
			OCLA (INF)	03-37	L

1977	Philadelphia	Princeton (1st)	72-58	W
	College Park	VMI (RS)	93-78	W
		North Carolina (RF)	72-79	L
1978	Knoxville	Florida State (1st)	85-76	W
	Dayton	Miami, Ohio (RS)	91-69	W
		Michigan State (RF)	52-49	W
	St. Louis	Arkansas (NS)	64-59	W
		Duke (NF)	94-88	W
1980¹	<b>Bowling Green</b>	Florida State <sup>8</sup> (2nd)	97-78	W
	Lexington	Duke⁴ (RS)	54-55	L
1981 <sup>2</sup>	Tuscaloosa	UAB <sup>7</sup> (2nd)	62-69	L
1982 <sup>6</sup>	Nashville	Middle Tennessee <sup>11</sup> (1st)	44-50	L
1983 <sup>3</sup>	Tampa	Ohio <sup>11</sup> (2nd)	57-40	W
	Knoxville	Indiana² (RS)	64-59	W
		Louisville <sup>1</sup> (RF) [OT]	68-80	L
1984 <sup>1</sup>	Birmingham	BYU <sup>8</sup> (2nd)	93-68	W
	Lexington	Louisville⁵ (RS)	72-67	W
		Illinois² (RF)	54-51	W
	Seattle	Georgetown <sup>1</sup> (NS)	40-53	L
198512	Salt Lake City	Washington⁵ (1st)	66-58	W
		UNLV⁴ (2nd)	64-61	W
	Denver	St. John's¹ (RS)	70-86	L
1986 <sup>1</sup>	Charlotte	Davidson¹6 (1st)	75-55	W
		Western Ky.8 (2nd)	71-64	W
	Atlanta	Alabama⁵ (RS)	68-63	W
		LSU <sup>11</sup> (RF)	57-59	L
1987 <sup>8</sup>	Atlanta	Ohio State <sup>9</sup> (1st)	77-91	L
*1988	<sup>2</sup> Cincinnati	Southern¹5 (1st)	99-84	W
		Maryland <sup>7</sup> (2nd)	90-81	W
	Birmingham	Villanova <sup>6</sup> (RS)	74-80	L
1992 <sup>2</sup>	Worcester	Old Dominion <sup>15</sup> (1st)	88-69	W
		Iowa State¹º (2nd)	106-98	W
	Philadelphia	Massachusetts <sup>3</sup> (RS)	87-77	W
		Duke¹ (RF) [OT]	103-104	L
1993¹	Nashville	Rider¹6 (1st)	96-52	W
		Utah <sup>®</sup> (2nd)	83-62	W
	Charlotte	Wake Forest⁵ (RS)	103-69	W
		Florida State <sup>3</sup> (RF)	106-81	W
	New Orleans	Michigan¹ (NS) [OT]	78-81	L
1994³	St. Petersburg	Tennessee State <sup>14</sup> (1st)	83-70	W
		Marquette <sup>6</sup> (2nd)	63-75	L
1995 <sup>1</sup>	Memphis	Mt. St. Mary's <sup>16</sup> (1st)	113-67	W
		Tulane <sup>o</sup> (2nd)	82-60	W
	Birmingham	Arizona State⁵ (RS)	97-73	W
1.5.		North Carolina <sup>2</sup> (RF)	61-74	L
1996¹	Dallas	San Jose State <sup>16</sup> (1st)	110-72	W
		Virginia Tech <sup>9</sup> (2nd)	84-60	W
	Minneapolis	Utah⁴ (RS)	101-70	W
		Wake Forest <sup>2</sup> (RF)	83-63	W
	E. Rutherford	Massachusetts¹ (NS)	81-74	W
		Syracuse⁴ (NF)	76-67	W

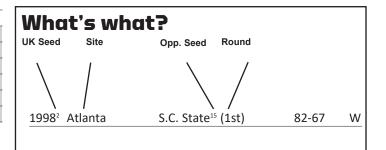
# KENTUCKY BASKETBALL

# KENTUCKY'S NCAA TOURNAMENT HISTORY

1997 <sup>1</sup>	Salt Lake City	Montana <sup>16</sup> (1st)	92-54	W
		Iowa <sup>8</sup> (2nd)	75-69	W
	San Jose	St. Joseph's⁴ (RS)	83-68	W
		Utah² (RF)	72-59	W
	Indianapolis	Minnesota¹ (NS)	78-69	W
		Arizona⁴ (NF) [OT]	79-84	L
1998 <sup>2</sup>	Atlanta	S.C. State <sup>15</sup> (1st)	82-67	W
		Saint Louis¹ (2nd)	88-61	W
	St. Petersburg	UCLA <sup>6</sup> (RS)	94-68	W
		Duke¹ (RF)	86-84	W
	San Antonio	Stanford <sup>3</sup> (NS) [OT]	86-85	W
		Utah³ (NF)	78-69	W
1999³	New Orleans	New Mexico State <sup>14</sup> (1st)		W
		Kansas (2nd) [OT]	92-88	W
	St. Louis	Miami, Ohio¹⁰ (RS)	58-43	W
		Michigan State <sup>1</sup> (RF)	66-73	L
2000⁵	Cleveland	St. Bonaventure <sup>12</sup> (1st) [2OT]	85-80	W
		Syracuse⁴(2nd)	50-52	L
2001 <sup>2</sup>	Long Island	Holy Cross <sup>15</sup> (1st)	72-68	W
		Iowa¹ (2nd)	92-79	W
	Philadelphia	Southern Cal <sup>6</sup> (RS)	76-80	L
20024	St. Louis	Valparaiso <sup>13</sup> (1st)	83-68	W
		Tulsa <sup>12</sup> (2nd)	87-82	W
	Syracuse	Maryland¹ (RS)	68-78	L
2003 <sup>1</sup>	Nashville	IUPUI16 (1st)	95-64	W
		Utah <sup>9</sup> (2nd)	74-54	W
	Minneapolis	Wisconsin⁵ (RS)	63-57	W
		Marquette <sup>3</sup> (RF)	69-83	L
2004 <sup>1</sup>	Columbus	Florida A&M¹6 (1st)	96-76	W
		UAB <sup>o</sup> (2nd)	75-76	L
2005 <sup>2</sup>	Indianapolis	Eastern Kentucky <sup>15</sup> (1st)	72-64	W
		Cincinnati <sup>7</sup> (2nd)	69-60	W
	Austin	Utah <sup>6</sup> (RS)	62-52	W
		Michigan State⁵ (RF) [2o	t]88-94	L
2006 <sup>8</sup>	Philadelphia	UAB <sup>9</sup> (1st)	69-64	W
		UConn¹ (2nd)	83-87	L
2007 <sup>8</sup>	Chicago	Villanova <sup>9</sup> (1st)	67-58	W
		Kansas¹ (2nd)	76-88	L
	1 Anaheim	Marquette <sup>6</sup> (1st)	66-74	L
2010 <sup>1</sup>	New Orleans	East Tennessee St.16 (1st		W
		Wake Forest <sup>9</sup> (2nd)	90-60	W
	Syracuse	Cornell <sup>12</sup> (RS)	62-45	W
		West Virginia <sup>2</sup> (RF)	66-73	L
20114	Tampa	Princeton 13 (2nd)	59-57	W
		Wake Forest⁵ (3rd)	71-63	W
	Newark	Ohio State¹ (RS)	62-60	W
		North Carolina <sup>2</sup> (RF)	76-69	W
	Houston	Connecticut 3 (NS)	56-55	L
2012 <sup>1</sup>	Louisville	Western Kentucky <sup>16</sup> (2nd	-	W
		Iowa State <sup>9</sup> (3rd)	87-71	W
	Atlanta		102-90	W
		Baylor <sup>3</sup> (RF)	82-70	W
		<u> </u>		
	New Orleans	Louisville <sup>4</sup> (NS) Kansas <sup>2</sup> (NF)	69-61 67-59	W

2014 <sup>8</sup>	St. Louis	Kansas State <sup>9</sup> (2nd)	56-49	W
		Wichita State <sup>1</sup> (3rd)	78-76	W
	Indianapolis	Louisville <sup>4</sup> (RS)	74-69	W
	-	Michigan <sup>2</sup> (RF)	75-72	W
	Dallas	Wisconsin <sup>2</sup> (NS)	74-73	W
		UConn <sup>7</sup> (NF)	60-54	L
2015 <sup>1</sup>	Louisville	Hampton <sup>16</sup> (2nd)	79-56	W
		Cincinnati <sup>8</sup> (3rd)	64-51	W
	Cleveland	West Virginia⁵ (RS)	78-39	W
		Notre Dame <sup>3</sup> (RF)	68-66	W
	Indianapolis	Wisconsin¹ (NS)	71-64	L
2016⁴	Des Moines	Stony Brook <sup>13</sup> (1st)	85-57	W
		Indiana⁵ (2nd)	73-67	L
2017 <sup>2</sup>	Indianapolis	N. Kentucky <sup>15</sup> (1st)	79-70	W
		Wichita State <sup>10</sup> (2nd)	65-62	W
	Memphis	UCLA <sup>3</sup> (RS)	86-75	W
		North Carolina¹ (RF)	75-73	L
<b>2018</b> ⁵	Boise	Davidson <sup>12</sup> (1st)	78-73	W
		Buffalo <sup>13</sup> (2nd)	95-75	W
	Atlanta	Kansas State <sup>9</sup> (RS)	61-58	L
2019 <sup>2</sup>	Jacksonville	Abilene Christian¹⁵ (1st)	79-44	W
		Wofford <sup>7</sup> (2nd)	62-56	W
	Kansas City	Houston³ (RS)	62-58	W
		Auburn <sup>5</sup> (RF) [OT]	77-71	L

<sup>\*1988</sup> NCAA Tournament games were vacated by NCAA



# **KENTUCKY BASKETBALL**

# KENTUCKY'S NCAA TOURNAMENT HISTORY

UK V3.	. THE 2019 NO	CAA TOURN	AMENT FIELD
Opponent	UK in Series:	NCAA Tourna	ament Last Meeting
EAST REGION			
Duke	12-10	3-2	11-6-2018 (Duke 118, UK 84
Michigan State	13-11	1-3	11-15-2016 (UK 69, MSU 48
LSU	89-27	0-1	2-12-2019 (LSU 73, UK 71
Virginia Tech	4-1	1-0	12-16-2017 (UK 93, VT 86
Mississippi State	97-20	0-0	2-9-2019 (UK 71, MSU 67
Maryland	8-5	0-1	11-9-2012 (UK 72, UMD 69
Louisville	36-16	4-2	12-29-2018 (UK 71, UofL 58
VCU	0-0	0-0	Never me
UCF	1-0	0-0	1-3-2006 (UK 59, UCF 57
Minnesota	4-1	1-0	3-29-1997 (UK 78, UMN 69
Belmont	1-0	0-0	12-21-2013 (UK 93, BU 80
Temple	14-4	1-0	12-8-1962 (UK 56, TU 52
Liberty	2-0	0-0	11-21-2007 (UK 80, LU 54
Saint Louis	8-9	1-0	3-15-1998 (UK 88, SL 61
Yale	1-0	0-0	12-27-1961 (UK 79, Yale 58
Bradley	3-0	0-0	11-30-1979 (UK 79, BU 58
North Dakota State	0-0	0-0	Never me
North Carolina Centra	I 0-0	0-0	Never me
MIDWEST REGION			
North Carolina	16-24	1-3	12-22-2018 (UK 80, UNC 72
Houston	4-1	1-0	3-29-2019 (UK 62, UH 58
Kansas	23-9	2-1	1-26-2019 (UK 71, KU 63
Auburn	94-20	0-1	3-31-2019 (AU 77, UK 71 <sup>0</sup>
Iowa State	3-0	2-0	3-17-2012 (UK 87, ISU 71
Wofford	1-0	1-0	3-23-19 (UK 62, WC 56
Utah State	1-0	0-0	12-23-1957 (UK 92, USU 64
Washington	2-0	1-0	11-23-2010 (UK 74, UW 67
Seton Hall	1-2	0-0	12-8-2018 (SH 84, UK 83 <sup>01</sup>
Ohio State	11-9	1-5	12-19-2015 (OSU 74, UK 67
New Mexico State	1-0	1-0	3-12-1999 (UK 82, NMSU 60
Northeastern	0-0	0-0	Never me
Georgia State	2-0	0-0	12-6-2005 (UK 73, GSU 46
Abilene Christian	1-0	1-0	3-21-2019 (UK 79, ACU 44
lona COUTU DECION	6-0	0-0	12-23-2005 (UK 73, Iona 67
SOUTH REGION			
SOUTH REGION Virginia	6-3	0-0	11-26-2002 (UVA 75, UK 61
SOUTH REGION Virginia Tennessee	6-3 155-73	0-0 0-0	11-26-2002 (UVA 75, UK 61 03-16-2019 (UT 82, UK 78
SOUTH REGION Virginia Tennessee Purdue	6-3 155-73 6-2	0-0 0-0 0-0	11-26-2002 (UVA 75, UK 61 03-16-2019 (UT 82, UK 78 12-3-1997 (UK 89, Purdue 75
SOUTH REGION Virginia Tennessee Purdue Kansas State	6-3 155-73 6-2 9-1	0-0 0-0 0-0 2-1	11-26-2002 (UVA 75, UK 61 03-16-2019 (UT 82, UK 78 12-3-1997 (UK 89, Purdue 75 3-22-2018 (KSU 61, UK 58
SOUTH REGION Virginia Tennessee Purdue Kansas State Wisconsin	6-3 155-73 6-2 9-1 4-2	0-0 0-0 0-0 2-1 2-1	11-26-2002 (UVA 75, UK 61 03-16-2019 (UT 82, UK 78 12-3-1997 (UK 89, Purdue 75 3-22-2018 (KSU 61, UK S8 4-4-2015 (UW 71, UK 64
SOUTH REGION Virginia Tennessee Purdue Kansas State Wisconsin Villanova	6-3 155-73 6-2 9-1 4-2 6-0	0-0 0-0 0-0 2-1 2-1 2-0	11-26-2002 (UVA 75, UK 61 03-16-2019 (UT 82, UK 78 12-3-1997 (UK 89, Purdue 75 3-22-2018 (KSU 61, UK 58 4-4-2015 (UW 71, UK 64 3-16-2007 (UK 67, VU 58
SOUTH REGION Virginia Tennessee Purdue Kansas State Wisconsin Villanova Cincinnati	6-3 155-73 6-2 9-1 4-2 6-0 28-10	0-0 0-0 0-0 2-1 2-1 2-0 2-0	11-26-2002 (UVA 75, UK 61 03-16-2019 (UT 82, UK 78 12-3-1997 (UK 89, Purdue 75 3-22-2018 (KSU 61, UK 58 4-4-2015 (UW 71, UK 64 3-16-2007 (UK 67, VU 58 3-21-2015 (UK 64, UC 51
SOUTH REGION Virginia Tennessee Purdue Kansas State Wisconsin Villanova Cincinnati Ole Miss	6-3 155-73 6-2 9-1 4-2 6-0 28-10 107-13	0-0 0-0 0-0 2-1 2-1 2-0 2-0	11-26-2002 (UVA 75, UK 61 03-16-2019 (UT 82, UK 78 12-3-1997 (UK 89, Purdue 75 3-22-2018 (KSU 61, UK 58 4-4-2015 (UW 71, UK 64 3-16-2007 (UK 67, VU 58 3-21-2015 (UK 64, UC 51 3-5-2019 (UK 80, Ole Miss 76
SOUTH REGION Virginia Tennessee Purdue Kansas State Wisconsin Villanova Cincinnati Ole Miss Oklahoma	6-3 155-73 6-2 9-1 4-2 6-0 28-10 107-13 3-0	0-0 0-0 0-0 2-1 2-1 2-0 2-0 0-0	11-26-2002 (UVA 75, UK 61 03-16-2019 (UT 82, UK 78 12-3-1997 (UK 89, Purdue 75 3-22-2018 (KSU 61, UK 58 4-4-2015 (UW 71, UK 64 3-16-2007 (UK 67, VU 58 3-21-2015 (UK 64, UC 51 3-5-2019 (UK 80, Ole Miss 76 11-22-2010 (UK 76, OU 64
SOUTH REGION Virginia Tennessee Purdue Kansas State Wisconsin Villanova Cincinnati Ole Miss Oklahoma lowa	6-3 155-73 6-2 9-1 4-2 6-0 28-10 107-13 3-0 5-3	0-0 0-0 0-0 2-1 2-1 2-0 2-0 0-0 0-0 2-1	11-26-2002 (UVA 75, UK 61 03-16-2019 (UT 82, UK 78 12-3-1997 (UK 89, Purdue 75 3-22-2018 (KSU 61, UK 58 4-4-2015 (UW 71, UK 64 3-16-2007 (UK 67, VU 58 3-21-2015 (UK 64, UC 51 3-5-2019 (UK 80, Ole Miss 76 11-22-2010 (UK 76, OU 64
SOUTH REGION Virginia Tennessee Purdue Kansas State Wisconsin Villanova Cincinnati Ole Miss Oklahoma Iowa Saint Mary's	6-3 155-73 6-2 9-1 4-2 6-0 28-10 107-13 3-0 5-3 0-0	0-0 0-0 0-0 2-1 2-1 2-0 2-0 0-0 0-0 2-1 0-0	11-26-2002 (UVA 75, UK 61 03-16-2019 (UT 82, UK 78 12-3-1997 (UK 89, Purdue 75 3-22-2018 (KSU 61, UK S8 4-4-2015 (UW 71, UK 64 3-16-2007 (UK 67, VU 58 3-21-2015 (UK 64, UC 51 3-5-2019 (UK 80, Ole Miss 76 11-22-2010 (UK 76, OU 64 11-21-2005 (Iowa 67, UK 63
SOUTH REGION Virginia Tennessee Purdue Kansas State Wisconsin Villanova Cincinnati Ole Miss Oklahoma Iowa Saint Mary's Oregon	6-3 155-73 6-2 9-1 4-2 6-0 28-10 107-13 3-0 5-3 0-0 1-0	0-0 0-0 0-0 2-1 2-1 2-0 2-0 0-0 0-0 2-1 0-0	11-26-2002 (UVA 75, UK 61 03-16-2019 (UT 82, UK 78 12-3-1997 (UK 89, Purdue 75 3-22-2018 (KSU 61, UK S8 4-4-2015 (UW 71, UK 64 3-16-2007 (UK 67, VU 58 3-21-2015 (UK 64, UC 51 3-5-2019 (UK 80, Ole Miss 76 11-22-2010 (UK 76, OU 64 11-21-2005 (Iowa 67, UK 63 Never me
SOUTH REGION Virginia Tennessee Purdue Kansas State Wisconsin Villanova Cincinnati Ole Miss Oklahoma Iowa Saint Mary's Oregon UC Irvine	6-3 155-73 6-2 9-1 4-2 6-0 28-10 107-13 3-0 5-3 0-0 1-0 0-0	0-0 0-0 0-0 2-1 2-1 2-0 2-0 0-0 0-0 0-0 0-0	11-26-2002 (UVA 75, UK 61 03-16-2019 (UT 82, UK 78 12-3-1997 (UK 89, Purdue 75 3-22-2018 (KSU 61, UK 58 4-4-2015 (UW 71, UK 64 3-16-2007 (UK 67, VU 58 3-21-2015 (UK 64, UC 51 3-5-2019 (UK 80, Ole Miss 76 11-22-2010 (UK 76, OU 64 11-21-2005 (Iowa 67, UK 63 Never me
SOUTH REGION Virginia Tennessee Purdue Kansas State Wisconsin Villanova Cincinnati Ole Miss Oklahoma Iowa Saint Mary's Oregon UC Irvine Old Dominion	6-3 155-73 6-2 9-1 4-2 6-0 28-10 107-13 3-0 5-3 0-0 1-0 0-0 2-0	0-0 0-0 0-0 2-1 2-1 2-0 2-0 0-0 0-0 2-1 0-0 0-0 1-0	11-26-2002 (UVA 75, UK 61 03-16-2019 (UT 82, UK 78 12-3-1997 (UK 89, Purdue 75 3-22-2018 (KSU 61, UK 58 4-4-2015 (UW 71, UK 64 3-16-2007 (UK 67, VU 58 3-21-2015 (UK 64, UC 51 3-5-2019 (UK 80, Ole Miss 76 11-22-2010 (UK 76, OU 64 11-21-2005 (Iowa 67, UK 63 Never me 12-16-1972 (UK 95, UO 68 Never me
SOUTH REGION Virginia Tennessee Purdue Kansas State Wisconsin Villanova Cincinnati Ole Miss Oklahoma Iowa Saint Mary's	6-3 155-73 6-2 9-1 4-2 6-0 28-10 107-13 3-0 5-3 0-0 1-0 0-0	0-0 0-0 0-0 2-1 2-1 2-0 2-0 0-0 0-0 0-0 0-0	11-26-2002 (UVA 75, UK 61 03-16-2019 (UT 82, UK 78 12-3-1997 (UK 89, Purdue 75 3-22-2018 (KSU 61, UK 58 4-4-2015 (UW 71, UK 64 3-16-2007 (UK 67, VU 58 3-21-2015 (UK 64, UC 51 3-5-2019 (UK 80, Ole Miss 76 11-22-2010 (UK 76, OU 64 11-21-2005 (Iowa 67, UK 63 Never me 12-16-1972 (UK 95, UO 68 Never me 11-20-2011 (UK 62, ODU 52 Never me
SOUTH REGION Virginia Tennessee Purdue Kansas State Wisconsin Villanova Cincinnati Ole Miss Oklahoma Iowa Saint Mary's Oregon UC Irvine Old Dominion Colgate Gardner-Webb	6-3 155-73 6-2 9-1 4-2 6-0 28-10 107-13 3-0 5-3 0-0 1-0 0-0 2-0 0-0	0-0 0-0 2-1 2-1 2-0 0-0 0-0 2-1 0-0 0-0 1-0	11-26-2002 (UVA 75, UK 61 03-16-2019 (UT 82, UK 78 12-3-1997 (UK 89, Purdue 75 3-22-2018 (KSU 61, UK 58 4-4-2015 (UW 71, UK 64 3-16-2007 (UK 67, VU 58 3-21-2015 (UK 64, UC 51 3-5-2019 (UK 80, Ole Miss 76 11-22-2010 (UK 76, OU 64 11-21-2005 (Iowa 67, UK 63 Never me 12-16-1972 (UK 95, UO 68 Never me 11-20-2011 (UK 62, ODU 52 Never me
SOUTH REGION Virginia Tennessee Purdue Kansas State Wisconsin Villanova Cincinnati Ole Miss Oklahoma Iowa Saint Mary's Oregon UC Irvine Old Dominion Colgate	6-3 155-73 6-2 9-1 4-2 6-0 28-10 107-13 3-0 5-3 0-0 1-0 0-0 2-0 0-0	0-0 0-0 2-1 2-1 2-0 0-0 0-0 2-1 0-0 0-0 1-0	11-26-2002 (UVA 75, UK 61 03-16-2019 (UT 82, UK 78 12-3-1997 (UK 89, Purdue 75 3-22-2018 (KSU 61, UK 56 4-4-2015 (UW 71, UK 64 3-16-2007 (UK 67, VU 58 3-21-2015 (UK 64, UC 51 3-5-2019 (UK 80, Ole Miss 76 11-22-2010 (UK 76, OU 64 11-21-2005 (lowa 67, UK 63 Never me 12-16-1972 (UK 95, UO 68 Never me 11-20-2011 (UK 62, ODU 52 Never me 11-07-2007 (GWU 84, UK 68
SOUTH REGION Virginia Tennessee Purdue Kansas State Wisconsin Villanova Cincinnati Ole Miss Oklahoma Iowa Saint Mary's Oregon UC Irvine Old Dominion Colgate Gardner-Webb WEST REGION Gonzaga	6-3 155-73 6-2 9-1 4-2 6-0 28-10 107-13 3-0 5-3 0-0 1-0 0-0 2-0 0-0	0-0 0-0 0-0 2-1 2-1 2-0 2-0 0-0 0-0 2-1 0-0 0-0 0-0 0-0 0-0	11-26-2002 (UVA 75, UK 61 03-16-2019 (UT 82, UK 78 12-3-1997 (UK 89, Purdue 75 3-22-2018 (KSU 61, UK 58 4-4-2015 (UW 71, UK 64 3-16-2007 (UK 67, VU 58 3-21-2015 (UK 64, UC 51 3-5-2019 (UK 80, Ole Miss 76 11-22-2010 (UK 76, OU 64 11-21-2005 (Iowa 67, UK 63) Never me 12-16-1972 (UK 95, UO 68 Never me 11-20-2011 (UK 62, ODU 52 Never me 11-07-2007 (GWU 84, UK 68)
SOUTH REGION Virginia Tennessee Purdue Kansas State Wisconsin Villanova Cincinnati Ole Miss Oklahoma Iowa Saint Mary's Oregon UC Irvine Old Dominion Colgate Gardner-Webb	6-3 155-73 6-2 9-1 4-2 6-0 28-10 107-13 3-0 5-3 0-0 1-0 0-0 2-0 0-1	0-0 0-0 0-0 2-1 2-1 2-0 2-0 0-0 0-0 2-1 0-0 0-0 1-0 0-0	11-26-2002 (UVA 75, UK 61 03-16-2019 (UT 82, UK 78 12-3-1997 (UK 89, Purdue 75 3-22-2018 (KSU 61, UK 58 4-4-2015 (UW 71, UK 64 3-16-2007 (UK 67, VU 58 3-21-2015 (UK 64, UC 51 3-5-2019 (UK 80, Ole Miss 76 11-22-2010 (UK 76, OU 64 11-21-2005 (Iowa 67, UK 63 Never me 12-16-1972 (UK 95, UO 68 Never me 11-20-2011 (UK 62, ODU 52 Never me 11-07-2007 (GWU 84, UK 68 11-27-2002 (UK 80, GU 72 3-30-2014 (UK 75, UM 72
SOUTH REGION Virginia Tennessee Purdue Kansas State Wisconsin Villanova Cincinnati Ole Miss Oklahoma Iowa Saint Mary's Oregon UC Irvine Old Dominion Colgate Gardner-Webb WEST REGION Gonzaga Michigan	6-3 155-73 6-2 9-1 4-2 6-0 28-10 107-13 3-0 5-3 0-0 1-0 0-0 2-0 0-0 0-1	0-0 0-0 0-0 2-1 2-1 2-0 2-0 0-0 0-0 2-1 0-0 0-0 1-0 0-0 0-0 0-0 0-0 0-0 0-0 0	11-26-2002 (UVA 75, UK 61 03-16-2019 (UT 82, UK 78 12-3-1997 (UK 89, Purdue 75 3-22-2018 (KSU 61, UK S8 4-4-2015 (UW 71, UK 64 3-16-2007 (UK 67, VU 58 3-21-2015 (UK 64, UC 51 3-5-2019 (UK 80, Ole Miss 76 11-22-2010 (UK 76, OU 64 11-21-2005 (Iowa 67, UK 63 Never me 12-16-1972 (UK 95, UG 68 Never me 11-20-2011 (UK 62, ODU 52 Never me 11-07-2007 (GWU 84, UK 68
SOUTH REGION Virginia Tennessee Purdue Kansas State Wisconsin Villanova Cincinnati Ole Miss Oklahoma Iowa Saint Mary's Oregon UC Irvine Old Dominion Colgate Gardner-Webb WEST REGION Gonzaga Michigan Texas Tech	6-3 155-73 6-2 9-1 4-2 6-0 28-10 107-13 3-0 5-3 0-0 1-0 0-0 2-0 0-0 0-1	0-0 0-0 0-0 2-1 2-1 2-0 2-0 0-0 0-0 2-1 0-0 0-0 0-0 1-0 0-0 0-0 0-0 0-0 1-0 0-0	11-26-2002 (UVA 75, UK 61 03-16-2019 (UT 82, UK 78 12-3-1997 (UK 89, Purdue 75 3-22-2018 (KSU 61, UK S6 4-4-2015 (UW 71, UK 64 3-16-2007 (UK 67, VU 58 3-21-2015 (UK 64, UC 51 3-5-2019 (UK 80, Ole Miss 76 11-22-2010 (UK 76, OU 64 11-21-2005 (Iowa 67, UK 63 Never me 12-16-1972 (UK 95, UO 68 Never me 11-20-2011 (UK 62, ODU 52 Never me 11-07-2007 (GWU 84, UK 68  11-27-2002 (UK 80, GU 72 3-30-2014 (UK 75, UM 72 12-17-1994 (UK 83, TTU 68 3-27-1993 (UK 106, FSU 81
SOUTH REGION Virginia Tennessee Purdue Kansas State Wisconsin Villanova Cincinnati Ole Miss Oklahoma Iowa Saint Mary's Oregon UC Irvine Old Dominion Colgate Gardner-Webb WEST REGION Gonzaga Michigan Texas Tech Florida State	6-3 155-73 6-2 9-1 4-2 6-0 28-10 107-13 3-0 5-3 0-0 1-0 0-0 0-1 1-0 5-2 4-0 6-2	0-0 0-0 0-0 2-1 2-1 2-0 2-0 0-0 0-0 0-0 0-0 0-0 1-0 0-0 0-0 0-0 2-1 0-0 0-0 3-1	11-26-2002 (UVA 75, UK 61 03-16-2019 (UT 82, UK 78 12-3-1997 (UK 89, Purdue 75 3-22-2018 (KSU 61, UK 58 4-4-2015 (UW 71, UK 64 3-16-2007 (UK 67, VU 58 3-21-2015 (UK 64, UC 51 3-5-2019 (UK 80, Ole Miss 76 11-22-2010 (UK 76, OU 64 11-21-2005 (Iowa 67, UK 63 Never me 12-16-1972 (UK 95, UO 68 Never me 11-20-2011 (UK 62, ODU 52 Never me 11-07-2007 (GWU 84, UK 68) 11-27-2002 (UK 80, GU 72 3-30-2014 (UK 75, UM 72 12-17-1994 (UK 83, TTU 68) 3-27-1993 (UK 106, FSU 81) 3-20-2008 (MU 74, UK 66)
SOUTH REGION Virginia Tennessee Purdue Kansas State Wisconsin Villanova Cincinnati Ole Miss Oklahoma Iowa Saint Mary's Oregon UC Irvine Old Dominion Colgate Gardner-Webb WEST REGION Gonzaga Michigan Texas Tech Florida State Marquette	6-3 155-73 6-2 9-1 4-2 6-0 28-10 107-13 3-0 5-3 0-0 1-0 0-0 2-0 0-1 1-0 5-2 4-0 6-2 7-7	0-0 0-0 0-0 2-1 2-1 2-0 2-0 0-0 0-0 0-0 1-0 0-0 0-0 0-0 0-0 1-0 0-0 0	11-26-2002 (UVA 75, UK 61 03-16-2019 (UT 82, UK 78 12-3-1997 (UK 89, Purdue 75 3-22-2018 (KSU 61, UK 56 4-4-2015 (UW 71, UK 64 3-16-2007 (UK 67, VU 58 3-21-2015 (UK 64, UC 51 3-5-2019 (UK 80, Ole Miss 76 11-22-2010 (UK 76, OU 64 11-21-2005 (Iowa 67, UK 63 Never me 12-16-1972 (UK 95, UO 68 Never me 11-20-2011 (UK 62, ODU 52 Never me 11-07-2007 (GWU 84, UK 68 11-27-2002 (UK 80, GU 72 3-30-2014 (UK 75, UM 72 12-17-1994 (UK 83, TTU 68 3-27-1993 (UK 106, FSU 81 3-20-2008 (MU 74, UK 66 3-17-2018 (UK 95, UB 75
SOUTH REGION Virginia Tennessee Purdue Kansas State Wisconsin Villanova Cincinnati Ole Miss Oklahoma Iowa Saint Mary's Oregon UC Irvine Old Dominion Colgate Gardner-Webb WEST REGION Gonzaga Michigan Texas Tech Florida State Marquette Buffalo Nevada	6-3 155-73 6-2 9-1 4-2 6-0 28-10 107-13 3-0 5-3 0-0 1-0 0-0 2-0 0-1 1-0 5-2 4-0 6-2 7-7 2-0	0-0 0-0 0-0 2-1 2-1 2-0 2-0 0-0 0-0 0-0 0-0 0-0 0-0 0-0 0-0	11-26-2002 (UVA 75, UK 61 03-16-2019 (UT 82, UK 78 12-3-1997 (UK 89, Purdue 75 3-22-2018 (KSU 61, UK 58 4-4-2015 (UW 71, UK 64 3-16-2007 (UK 67, VU 58 3-21-2015 (UK 64, UC 51 3-5-2019 (UK 80, Ole Miss 76 11-22-2010 (UK 76, OU 64 11-21-2005 (Iowa 67, UK 63 Never me 12-16-1972 (UK 95, UO 68 Never me 11-20-2011 (UK 62, ODU 52 Never me 11-07-2007 (GWU 84, UK 68 11-27-2002 (UK 80, GU 72 3-30-2014 (UK 75, UM 72 12-17-1994 (UK 83, TTU 68 3-27-1993 (UK 106, FSU 81 3-20-2008 (MU 74, UK 66 3-17-2018 (UK 95, UB 75 Never me
SOUTH REGION Virginia Tennessee Purdue Kansas State Wisconsin Villanova Cincinnati Ole Miss Oklahoma Iowa Saint Mary's Oregon UC Irvine Old Dominion Colgate Gardner-Webb WEST REGION Gonzaga Michigan Texas Tech Florida State Marquette Buffalo Nevada Syracuse	6-3 155-73 6-2 9-1 4-2 6-0 28-10 107-13 3-0 5-3 0-0 1-0 0-0 2-0 0-1 1-0 5-2 4-0 6-2 7-7 2-0 0-0 8-3	0-0 0-0 0-0 2-1 2-1 2-0 2-0 0-0 0-0 0-0 1-0 0-0 0-0 1-0 0-0 3-1 4-6 1-0 0-0 2-1	11-26-2002 (UVA 75, UK 61 03-16-2019 (UT 82, UK 78 12-3-1997 (UK 89, Purdue 75 3-22-2018 (KSU 61, UK 58 4-4-2015 (UW 71, UK 64 3-16-2007 (UK 67, VU 58 3-21-2015 (UK 64, UC 51 3-5-2019 (UK 80, Ole Miss 76 11-22-2010 (UK 76, OU 64 11-21-2005 (Iowa 67, UK 63 Never me 12-16-1972 (UK 95, UO 68 Never me 11-20-2011 (UK 62, ODU 52 Never me 11-07-2007 (GWU 84, UK 68 11-27-2002 (UK 80, GU 72 3-30-2014 (UK 75, UM 72 12-17-1994 (UK 83, TTU 68 3-27-1993 (UK 106, FSU 81 3-20-2008 (MU 74, UK 66 3-17-2018 (UK 95, UB 75 Never me 3-18-2000 (SU 52, UK 50
SOUTH REGION Virginia Tennessee Purdue Kansas State Wisconsin Villanova Cincinnati Ole Miss Oklahoma lowa Saint Mary's Oregon UC Irvine Old Dominion Colgate Gardner-Webb WEST REGION Gonzaga Michigan Texas Tech Florida State Marquette Buffalo Nevada Syracuse Baylor	6-3 155-73 6-2 9-1 4-2 6-0 28-10 107-13 3-0 5-3 0-0 1-0 0-0 2-0 0-0 0-1 1-0 5-2 4-0 6-2 7-7 2-0 0-0 8-3 7-2	0-0 0-0 0-0 2-1 2-1 2-0 0-0 0-0 0-0 0-0 0-0 1-0 0-0 0-0 2-1 0-0 3-1 4-6 1-0 0-0 2-1 2-0	11-26-2002 (UVA 75, UK 61 03-16-2019 (UT 82, UK 78 12-3-1997 (UK 89, Purdue 75 3-22-2018 (KSU 61, UK 58 4-4-2015 (UW 71, UK 64 3-16-2007 (UK 67, VU 58 3-21-2015 (UK 64, UC 51 3-5-2019 (UK 80, Ole Miss 76 11-22-2010 (UK 76, OU 64 11-21-2005 (Iowa 67, UK 63 Never me 12-16-1972 (UK 95, UO 68 Never me 11-20-2011 (UK 62, ODU 52 Never me 11-07-2007 (GWU 84, UK 68 11-27-2002 (UK 80, GU 72 3-30-2014 (UK 75, UM 72 12-17-1994 (UK 83, TTU 68 3-27-1993 (UK 106, FSU 81 3-20-2008 (MU 74, UK 66 3-17-2018 (UK 95, UK 55 Never me 3-18-2000 (SU 52, UK 50
SOUTH REGION Virginia Tennessee Purdue Kansas State Wisconsin Villanova Cincinnati Ole Miss Oklahoma Iowa Saint Mary's Oregon UC Irvine Old Dominion Colgate Gardner-Webb WEST REGION Gonzaga Michigan Texas Tech Florida State Marquette Buffalo Nevada Syracuse Baylor Florida	6-3 155-73 6-2 9-1 4-2 6-0 28-10 107-13 3-0 5-3 0-0 1-0 0-0 0-1 1-0 5-2 4-0 6-2 7-7 2-0 0-0 8-3 7-2 102-40	0-0 0-0 0-0 2-1 2-1 2-0 2-0 0-0 0-0 0-0 0-0 0-0 0-0 0-0 1-0 0-0 0	11-26-2002 (UVA 75, UK 61 03-16-2019 (UT 82, UK 78 12-3-1997 (UK 89, Purdue 75 3-22-2018 (KSU 61, UK 58 4-4-2015 (UW 71, UK 64 3-16-2007 (UK 67, VU 58 3-21-2015 (UK 64, UC 51 3-5-2019 (UK 80, Ole Miss 76 11-22-2010 (UK 76, OU 64 11-21-2005 (Iowa 67, UK 63 Never me 12-16-1972 (UK 95, UO 68 Never me 11-20-2011 (UK 62, ODU 52 Never me 11-07-2007 (GWU 84, UK 68 11-27-2002 (UK 80, GU 72 3-30-2014 (UK 75, UM 72 12-17-1994 (UK 83, TTU 68 3-27-1993 (UK 106, FSU 81 3-20-2008 (MU 74, UK 66 3-17-2018 (UK 95, UB 75 Never me 3-18-2000 (SU 52, UK 50 12-6-2013 (BU 67, UK 62 3-9-2019 (UK 66, UF 57
SOUTH REGION Virginia Tennessee Purdue Kansas State Wisconsin Villanova Cincinnati Ole Miss Oklahoma Iowa Saint Mary's Oregon UC Irvine Old Dominion Colgate Gardner-Webb WEST REGION Gonzaga Michigan Texas Tech Florida State Marquette Buffalo Nevada Syracuse Baylor Florida Arizona State	6-3 155-73 6-2 9-1 4-2 6-0 28-10 107-13 3-0 5-3 0-0 1-0 0-0 0-1 1-0 5-2 4-0 6-2 7-7 2-0 0-0 8-3 7-2 102-40 5-0	0-0 0-0 0-0 2-1 2-1 2-0 2-0 0-0 0-0 0-0 0-0 0-0 0-0 0-0 1-0 0-0 0	11-26-2002 (UVA 75, UK 61 03-16-2019 (UT 82, UK 78 12-3-1997 (UK 89, Purdue 75 3-22-2018 (KSU 61, UK 58 4-4-2015 (UW 71, UK 64 3-16-2007 (UK 67, VU 58 3-21-2015 (UK 64, UC 51 3-5-2019 (UK 80, Ole Miss 76 11-22-2010 (UK 76, OU 64 11-21-2005 (Iowa 67, UK 63 Never me 12-16-1972 (UK 95, UO 68 Never me 11-20-2011 (UK 62, ODU 52 Never me 11-07-2007 (GWU 84, UK 66 11-27-2007 (GWU 84, UK 66 3-3-20-2014 (UK 75, UM 72 12-17-1994 (UK 83, TTU 68 3-27-1993 (UK 106, FSU 81 3-20-2008 (MU 74, UK 66 3-17-2018 (UK 95, UB 75 Never me 3-18-2000 (SU 52, UK 50 12-6-2013 (BU 67, UK 62 3-9-2019 (UK 66, UF 57 11-28-2016 (UK 115, ASU 69
SOUTH REGION Virginia Tennessee Purdue Kansas State Wisconsin Villanova Cincinnati Ole Miss Oklahoma lowa Saint Mary's Oregon UC Irvine Old Dominion Colgate Gardner-Webb WEST REGION Gonzaga Michigan Texas Tech Florida State Marquette Buffalo Nevada Syracuse Baylor Florida Arizona State St. John's	6-3 155-73 6-2 9-1 4-2 6-0 28-10 107-13 3-0 5-3 0-0 1-0 0-0 2-0 0-1 1-0 5-2 4-0 6-2 7-7 2-0 0-0 8-3 7-2 102-40 5-0 11-5	0-0 0-0 0-0 2-1 2-1 2-0 2-0 0-0 0-0 0-0 1-0 0-0 1-0 0-0 3-1 4-6 1-0 0-0 2-1 2-0 0-0 1-0 1-0 1-0 1-0 1-0 1-0 1-0 1-0	11-26-2002 (UVA 75, UK 61 03-16-2019 (UT 82, UK 78 12-3-1997 (UK 89, Purdue 75 3-22-2018 (KSU 61, UK 58 4-4-2015 (UW 71, UK 64 3-16-2007 (UK 67, VU 58 3-21-2015 (UK 64, UC 51 3-5-2019 (UK 80, Ole Miss 76 11-22-2010 (UK 76, OU 64 11-21-2005 (lowa 67, UK 63 Never me 12-16-1972 (UK 95, UO 68 Never me 11-20-2011 (UK 62, ODU 52 Never me 11-07-2007 (GWU 84, UK 68)  11-27-2002 (UK 80, GU 72 3-30-2014 (UK 75, UM 72 12-17-1994 (UK 83, TTU 68 3-27-1993 (UK 106, FSU 81 3-20-2008 (MU 74, UK 66 3-17-2018 (UK 95, UB 75 Never me 3-18-2000 (SU 52, UK 50 12-6-2013 (BU 67, UK 62 3-9-2019 (UK 66, UF 57 11-28-2016 (UK 115, ASU 69
SOUTH REGION Virginia Tennessee Purdue Kansas State Wisconsin Villanova Cincinnati Ole Miss Oklahoma Iowa Saint Mary's Oregon UC Irvine Old Dominion Colgate Gardner-Webb WEST REGION Gonzaga Michigan Texas Tech Florida State Marquette Buffalo Nevada Syracuse Baylor Florida Arizona State St. John's Murray State	6-3 155-73 6-2 9-1 4-2 6-0 28-10 107-13 3-0 5-3 0-0 1-0 0-0 2-0 0-1  1-0 5-2 4-0 6-2 7-7 2-0 0-0 8-3 7-2 102-40 5-0 11-5 0-0	0-0 0-0 0-0 2-1 2-1 2-0 0-0 0-0 0-0 0-0 0-0 1-0 0-0 0-0 1-0 0-0 2-1 0-0 0-0 2-1 0-0 1-0 0-0 1-0 1-0 0-0 1-0 0-0 1-0 0-0 1-0 0-0 1-0 0-0 1-0 0-0 1-0 0-0 1-0 0-0 1-0 0-0 0	11-26-2002 (UVA 75, UK 61 03-16-2019 (UT 82, UK 78 12-3-1997 (UK 89, Purdue 75 3-22-2018 (KSU 61, UK 58 4-4-2015 (UW 71, UK 64 3-16-2007 (UK 67, VU 58 3-21-2015 (UK 64, UC 51 3-5-2019 (UK 80, Ole Miss 76 11-22-2010 (UK 76, OU 64 11-21-2005 (Iowa 67, UK 63 Never me 12-16-1972 (UK 95, UO 68 Never me 11-20-2011 (UK 62, ODU 52 Never me 11-20-2011 (UK 80, GU 72 3-30-2014 (UK 75, UM 72 12-17-1994 (UK 83, TTU 68 3-27-1993 (UK 106, FSU 81 3-20-2008 (MU 74, UK 66 3-17-2018 (UK 95, UB 75 Never me 3-18-2000 (SU 52, UK 50 12-6-2013 (BU 67, UK 62 3-9-2019 (UK 66, UF 57 11-28-2016 (UK 115, ASU 69 12-1-2011 (UK 81, St. John's 59 Never me
SOUTH REGION Virginia Tennessee Purdue Kansas State Wisconsin Villanova Cincinnati Ole Miss Oklahoma lowa Saint Mary's Oregon UC Irvine Old Dominion Colgate Gardner-Webb WEST REGION Gonzaga Michigan Texas Tech Florida State Marquette Buffalo Nevada Syracuse Baylor Florida Arizona State Vermont	6-3 155-73 6-2 9-1 4-2 6-0 28-10 107-13 3-0 5-3 0-0 1-0 0-0 2-0 0-0 0-1  1-0 5-2 4-0 6-2 7-7 2-0 0-0 8-3 7-2 102-40 5-0 11-5 0-0 1-0	0-0 0-0 0-0 2-1 2-1 2-0 0-0 0-0 0-0 0-0 0-0 1-0 0-0 0-0 1-0 0-0 2-1 0-0 3-1 4-6 1-0 0-0 2-1 2-0 0-0 1-0 0-0 0-0 0-0 0-0 0-0 0-0 0-0 0	11-26-2002 (UVA 75, UK 61 03-16-2019 (UT 82, UK 78 12-3-1997 (UK 89, Purdue 75 3-22-2018 (KSU 61, UK 58 4-4-2015 (UW 71, UK 64 3-16-2007 (UK 67, VU 58 3-21-2015 (UK 64, UC 51 3-5-2019 (UK 80, Ole Miss 76 11-22-2010 (UK 76, OU 64 11-21-2005 (Iowa 67, UK 63 Never me 12-16-1972 (UK 95, UG 68 Never me 11-20-2011 (UK 62, ODU 52 Never me 11-07-2007 (GWU 84, UK 68 11-27-2002 (UK 80, GU 72 3-30-2014 (UK 75, UM 72 12-17-1994 (UK 83, TTU 68 3-27-1993 (UK 106, FSU 81 3-20-2008 (MU 74, UK 66 3-17-2018 (UK 95, UB 75 Never me 3-18-2000 (SU 52, UK 50 12-6-2013 (BU 67, UK 62 3-9-2019 (UK 66, UF 57 11-28-2016 (UK 115, ASU 69 12-12-2011 (UK 81, St. John's 59 Never me
SOUTH REGION Virginia Tennessee Purdue Kansas State Wisconsin Villanova Cincinnati Ole Miss Oklahoma Iowa Saint Mary's Oregon UC Irvine Old Dominion Colgate Gardner-Webb WEST REGION Gonzaga Michigan Texas Tech Florida State Marquette Buffalo Nevada Syracuse Baylor Florida Arizona State St. John's Murray State Vermont Northern Kentucky	6-3 155-73 6-2 9-1 4-2 6-0 28-10 107-13 3-0 5-3 0-0 1-0 0-0 0-1 1-0 5-2 4-0 6-2 7-7 2-0 0-0 8-3 7-2 102-40 5-0 11-5 0-0 1-0 2-0	0-0 0-0 0-0 2-1 2-1 2-0 0-0 0-0 0-0 0-0 0-0 0-0 0-0 1-0 0-0 2-1 0-0 0-0 2-1 0-0 0-0 1-0 1-0 0-0 1-0 1-0 0-0 1-0 1	11-26-2002 (UVA 75, UK 61 03-16-2019 (UT 82, UK 78 12-3-1997 (UK 89, Purdue 75 3-22-2018 (KSU 61, UK 58 4-4-2015 (UW 71, UK 64 3-16-2007 (UK 67, VU 58 3-21-2015 (UK 64, UC 51 3-5-2019 (UK 80, Ole Miss 76 11-22-2010 (UK 76, OU 64 11-21-2005 (Iowa 67, UK 63 Never me 12-16-1972 (UK 95, UG 88 Never me 11-07-2001 (UK 62, ODU 52 Never me 11-07-2007 (GWU 84, UK 68 11-27-2007 (GWU 84, UK 68 3-27-1993 (UK 106, FSU 81) 3-20-2008 (MU 74, UK 66 3-17-2018 (UK 95, UB 75 Never me 3-18-2000 (SU 52, UK 50 12-6-2013 (BU 67, UK 62 3-9-2019 (UK 66, UF 57 11-28-2016 (UK 115, ASU 69 12-1-2011 (UK 81, St. John's 59 Never me 11-12-2017 (UK 73, UWM 69 3-17-2017 (UK 73, UWM 69 3-17-2017 (UK 79, NKU 70)
SOUTH REGION Virginia Tennessee Purdue Kansas State Wisconsin Villanova Cincinnati Ole Miss Oklahoma lowa Saint Mary's Oregon UC Irvine Old Dominion Colgate Gardner-Webb WEST REGION Gonzaga Michigan Texas Tech Florida State Marquette Buffalo Nevada Syracuse Baylor Florida Arizona State Vermont	6-3 155-73 6-2 9-1 4-2 6-0 28-10 107-13 3-0 5-3 0-0 1-0 0-0 2-0 0-0 0-1  1-0 5-2 4-0 6-2 7-7 2-0 0-0 8-3 7-2 102-40 5-0 11-5 0-0 1-0	0-0 0-0 0-0 2-1 2-1 2-0 0-0 0-0 0-0 0-0 0-0 1-0 0-0 0-0 1-0 0-0 2-1 0-0 3-1 4-6 1-0 0-0 2-1 2-0 0-0 1-0 0-0 0-0 0-0 0-0 0-0 0-0 0-0 0	11-26-2002 (UVA 75, UK 61 03-16-2019 (UT 82, UK 78 12-3-1997 (UK 89, Purdue 75 3-22-2018 (KSU 61, UK 58 4-4-2015 (UW 71, UK 64 3-16-2007 (UK 67, VU 58

UK SEEDING HISTORY IN NCAA TOURNAMENT																	
	UK NCAA TOURNAMENT SEED GRID																
UK	I-						Ор	pone	nt Se	ed—							I
Seed	1	2	3	4	5	6	7	8	9	10	11	12	13	14	15	16	Total
1(12)	2-3	4-2	3-1	5-2	6-0	_	_	6-0	5-1	_	0-1	1-0	_	_	_	10-0	42-10
2(7)	1-2	_	5-0	_	0-3	3-2	5-1	_	_	3-0	_	_	_	_	8-0	_	25-8
3(3)	0-2	1-0	_	_	_	1-1	_	_	_	1-0	1-0	_	_	2-0	_	_	6-3
4(3)	1-1	1-0	0-1	_	1-1	_	_	_	_	_	_	1-0	3-0	_	_	_	7-2
5(1)	_	_	_	0-1	_	_	_	_	0-1	_	_	2-0	1-0	_	_	_	3-2
6(1)	_	_	_	_	_	_	_	_	_	_	0-1	_	_	_	-	_	0-1
7(0)	_	_	_	_	_	_	_	_	_	_	_	_	_	_	-	_	0-0
8(4)	1-2	2-0	_	1-0	_	_	0-1	_	3-1	_	_	_	_	_	_	_	7-4
9(0)	_	_	_	_	_	_	_	_	_	_	_	_	_	_	-	_	0-0
10(0)	_	_	_	_	_	_	_	_	_	_	_	_	_	_	_	_	0-0
11(1)	_	_	_	_	_	0-1	_	_	_	_	_	_	_	_	_	_	0-1
12(1)	0-1	_	_	1-0	1-0	_	_	_	_	_	_	_	_	_	_	_	2-1
Total	5-11	8-2	8-2	7-3	8-4	4-4	5-2	6-0	8-3	4-0	1-2	4-0	4-0	2-0	8-0	10-0	
*The I	νιαδ	hega	n see	-ding	at th	e 19	79 NC	'AA T	ourna	amen	t						

# **March Madness Numbers**

Through games on March 29, the nation's winningest team, Kentucky, holds many distinctions in NCAA Tournament play, including:

Appearances		NCAA Championships						
1. KENTUCKY	58	1. UCLA						
2. North Carolina	50	2. KENTUCKY						
3. Kansas	48	3. North Carolina						
4. UCLA	47	4. Duke						
5. Louisville	43	Indiana						

Tournament Games	
1. KENTUCKY	181
2. North Carolina	173
3. Kansas	155
4. Duke	152
5. UCLA	141

<b>Tournament Wins</b>					
1. KENTUCKY	129				
2. North Carolina	126				
3. Duke	114				
4. Kansas	108				
5. UCLA	101				

5
5
20
17
17
16
15
25
20
18

5. Kansas

Indiana

11 **8** 6

12

12

#### **UK NCAA TEAM SINGLE-GAME RECORDS**

#### **MOST POINTS**

113, Mount Saint Mary's (1995, 1st Round)

110, San Jose State (1996, 1st Round)

109, Notre Dame (1970, Sweet 16)

106, Florida State (1993, Elite 8)

106, Iowa State (1992, 2nd Round)

106, Austin Peay (1973, Sweet 16) [OT]

#### by Opponent

107 by Western Kentucky (1971, Sweet 16)

106 by Jacksonville (1970, Elite 8)

104 by Duke (1992, Elite 8) [OT]

#### **FEWEST POINTS**

28, Dartmouth (1942, Elite 8)

37, Ohio State (1945, Sweet 16)

40, Georgetown (1984, Final Four)

44, Middle Tennessee (1982, 1st Round)

#### by Opponent

36, Oklahoma State (1949, Championship)

39, West Virginia (2015, Sweet 16)

40, Miami, Ohio (1999, Sweet 16)

42, Baylor (1948, Championship)

#### FIELD GOALS

50, Austin Peay (1973, Sweet 16)

43, Notre Dame (1970, Sweet 16)

43, Marquette (1968, Sweet 16)

43, Marquette (1959, Regional Cons.)

42, San Jose State (1996, 1st Round)

#### by Opponent

46 by Austin Peay (1973, Sweet 16)

42 by Western Kentucky (1971, Sweet 16)

#### **FIELD GOALS ATTEMPTED**

99, Miami, Ohio (1958, Sweet 16)

97, Austin Peay (1973, Sweet 16)

89, Jacksonville (1970, Elite 8)

86, UCLA (1975, Championship)

84, Loyola (1964, Regional Cons.) **by Opponent** 

99 by Austin Peay (1973, Sweet 16)

87 by Michigan State (1957, Elite 8)

85 by Michigan (1966, Elite 8)

#### HIGHEST FIELD-GOAL PERCENTAGE

.667, Southern (1988, 1st Round) [38-of-57]

.621, Miami, Ohio (1978, Sweet 16) [41-of-66]

.619, Wake Forest (1993, Sweet 16) [39-of-63]

.615, Utah (2005, Sweet 16) [24-of-39]

.615, IUPUI (2003, 1st Round) [40-of-65]

#### by Opponent

.660 by Ohio State (1987, 1st Round) [33-of-50]

.654 by Duke (1992, Elite 8) [34-of-52]

.605 by North Carolina (1977, Elite 8) [23-of-38]

#### **LOWEST FIELD-GOAL PERCENTAGE**

.245, Georgetown (1984, Final Four) [13-of-53]

.280, North Carolina (1995, Elite 8) [21-of-75] .302, Temple (1958, Final Four) [19-of-63]

.311, UAB (2006, 1st Round) [19-of-61]

.316, Marquette (1994, 2nd Round) [24-of-76]

#### by Opponent

.241 by West Virginia (2015, Sweet 16) [13-of54] .263 by Stony Brook (2016, First Round) [20-76]

.282 by Notre Dame (1958, Elite 8) [22-of-78]

.282 by Notre Dame (1958, Elite 8) [22-of-78] .288 by Hampton (2015, 2nd Round) [17of-59]

#### **3-POINT FIELD GOALS**

16, Wake Forest (1993, Sweet 16)

15, East Tennessee State (2010, 1st Round)

13, Iowa (2001, 2nd Round)

13, Mount Saint Mary's (1995, 1st Round)

12, North Carolina (2011, Elite 8)

12, Syracuse (1996, Championship)

#### by Opponent

13 by Arizona State (1995, Sweet 16)

12 by Kansas (1999, 2nd Round)

#### **3-POINT FIELD GOALS ATTEMPTED**

38, Marquette (1994, 2nd Round)

36, North Carolina (1995, Elite 8)

33, East Tennessee State (2010, 1st Round)

32, West Virginia (2010, Elite 8)

30, Arizona (1997, Championship)

#### by Opponent

33 by Davidson (2018, 1st Round)

32 by Northern Kentucky (2017, 1st Round)

32 by St. Bonaventure (2000, 1st Round)

# 3-POINT FIELD-GOAL PERCENTAGE (MIN. 10 ATTEMPTS)

.667, Wake Forest (1993, Sweet 16) [16-of-24]

.636, Wake Forest (1996, Elite 8) [7-of-11]

.583, Cincinnati (2005, 2nd Round) [7-of-12]

.571, New Mexico State (1999, 1st Round) [8-of-14]

.545, North Carolina (2011, Elite 8) [12-of-22]

.545, Duke (1992, Elite 8) [12-of-22]

#### by Opponent

.625 by Kansas (2007, 2nd Round) [10-of-16]

.571 by USC (2001, Sweet 16) [8-of-14]

.556 by Holy Cross (2001, Sweet 16) [10-of-18]

#### **FREE THROWS**

35, Indiana (2012, Sweet 16)

33, Tennessee State (1994, 1st Round)

30, Washington (1985, 1st Round)

30, Ohio State (1961, Elite 8)

30, Pittsburgh (1957, Sweet 16)

#### by Opponent

38 by Loyola (1964, Regional Cons.)

34 by Arizona (1997, Championship)

34 by Iowa State (1992, 2nd Round)

### FREE THROWS ATTEMPTED

48, Tennessee State (1994, 1st Round)

41, Pittsburgh (1957, Sweet 16)

40, Washington (1985, 1st Round)

39, Ohio State (1961, Elite 8)

38, Syracuse (1975, Final Four)

#### by Opponent

44 by Loyola (1964, Regional Cons.)

41 by Arizona (1997, Championship)

40 by UAB (1981, 2nd Round)

# FREE-THROW PERCENTAGE (MIN. 10 ATTEMPTS)

1.000, Utah (2003, Sweet 16) [18-of-18]

.946, Indiana (2012, Sweet 16) [35-of-37]

.944, Connecticut (2006, 2nd Round) [17-of-18]

.900, Dayton (1966, Sweet 16) [18-of-20]

.900, Wisconsin (2015, Final Four) [9-of-10]

## by Opponent

1.000 by Villanova (1988, Sweet 16) [17-of-17]

.950 by Wisconsin (2014, Final Four) [19-of-20]

.917 by Utah (1997, Elite 8) [11-of-12] .917 by North Carolina (1977, Elite 8) [33-of-36]

#### REBOUND MARGIN

+27, Abilene Christina (2019, 1st Round)

+26, Florida State (1993, Sweet 16) +23, Florida State (1980, 2nd Round)

+20, Hampton (2105, 2nd Round)

+20, Davidson (1986, 1st Round)

#### by Opponent

+25 by Marquette (1971, Regional Cons.)

+24 by Ohio State (1961, Elite 8)

+15 by Utah (1998, Championship)

#### ASSISTS

35, San Jose State (1996, 1st Round)

33, Mount St. Mary's (1995, 1st Round)

27, East Tennessee State (2010, 1st Round)

27, Arizona State (1995, Sweet 16)

26, Iowa State (1992, 2nd Round)

#### by Opponent

23 by Duke (1992, Elite 8)

23 by UCLA (1975, Championship)

21 by Marquette (2003, Elite 8)

#### Most Turnovers

25, Southern (1988, 1st Round)

23, Florida State (1978, 1st Round)

21, Syracuse (2000, 2nd Round)

20, Florida State (1993, Elite 8)

20, Louisville (1984, Sweet 16)

#### by Opponent

30 by Old Dominion (1992, 1st Round)

28 by Tennessee State (1994, 1st Round)

26 by Minnesota (1997, Final Four)

26 by San Jose State (1996, 1st Round)

### FEWEST TURNOVERS

4, Wisconsin (2014, Final Four)

6, UCLA (2017, Sweet 16)

6, Wisconsin (2015, Final Four)

6, Indiana (2012, Sweet 16)

6, Stanford (1998, Final Four) 6, Utah (1996, Sweet 16)

# by Opponent

4 by Florida State (1978, 1st Round)

5 by St. John's (1995, Sweet 16)

6 by Duke (1998, Elite 8)

#### D. 0 01/0

**BLOCKS**15, Stony Brook (2016, 1st Round)

14, UCLA (1998, Sweet 16)

11, Kansas (2012, National Championship)

11, Ohio State (2011, Sweet 16) 11, East Tennessee State (2010, 1st Round)

11, South Carolina State (1998, 1st Round)

### 11, Montana (1997, 1st Round)

by Opponent

9 by North Carolina (2017, Elite Eight)

9 by Florida State (1978, 1st Round) 8 by Massachusetts (1996, Final Four)

8 by Middle Tennessee (1982, 1st Round)

#### ....

17, San Jose State (1996, 1st Round)

17, Tennessee State (1994, 1st Round)

16, Marquette (1994, 2nd Round) 16, Old Dominion (1992, 1st Round)

14, Minnesota (1997, Final Four)

### 14, Montana (1997, 1st Round)

by Opponent

13 by Florida A&M (2004, 1st Round) 11 by Kansas State (2018, Sweet 16)

11 by East Tennessee State (2010, 1st Round)

11 by USC (2001, Sweet 16) 11 by Louisville (1983, Elite 8)

#### ...

**WINNING MARGIN** +46, Mount St. Mary's, (1995 1st Round) [113-67]

+44, Rider, (1993, 1st Round) [96-52]

+39, West Virginia, (2015, Sweet 16) [78-39]

+38, Montana, (1997, 1st Round) [92-54] +38, San Jose State, (1996, 1st Round) [110-72]

## UK NCAA INDIVIDUAL SINGLE-GAME RECORDS

#### **POINTS**

- 44, Dan Issel vs. Notre Dame (1970, Sweet 16)
- 41, Tayshaun Prince vs. Tulsa (2002, 2nd Round)
- 41, Jack Givens vs. Duke (1978, Championship)
- 39, De'Aaron Fox vs. UCLA (2017, Sweet 16)
- 36, Dan Issel vs. Miami, Ohio (1969, Regional Cons.)
- 36, Dan Issel vs. Marquette (1968, Sweet 16)

#### Opponent

- 52 Austin Carr, Notre Dame (1970, Sweet 16)
- 36 Henry Finkel, Dayton (1966, Sweet 16)
- 35 Jim McDaniels, Western Kentucky (1971, Sweet 16)
- 34 Carl Cain, Iowa (1956, Elite 8)
- 33 Kent Benson, Indiana (1975, Elite 8)
- 33 Jerry Lucas, Ohio State (1962, Elite 8)
- 33 Jerry Lucas, Ohio State (1961, Elite 8)

#### **FIELD GOALS**

- 18, Jack Givens vs. Duke (1978, Championship) [27 att.]
- 17, Dan Issel vs. Notre Dame (1970, Sweet 16) [28 att.]
- 15, Jim Andrews vs. Austin Peay (1973, Sweet 16) [19 att.]
- 14, Tayshaun Prince vs. Tulsa (2002, 2nd Round) [21 att.]
- 14, Dan Issel vs. Marquette (1968, Sweet 16) [18 att.]
- 14, Louie Dampier vs. Dayton (1966, Sweet 16) [23 att.]
- 14, Bob Burrow vs. Wayne State (1956, Sweet 16)
  Opponent
- 22 Austin Carr, Notre Dame (1970, 1st Round) [35 att.]
- 15 Henry Finkel, Dayton (1966, Sweet 16) [26 att.]

#### **FIELD GOALS ATTEMPTED**

- 30, Kevin Grevey vs. UCLA (1975, Championship)
- 29, Bill Spivey vs. Kansas State (1951, Championship)
- 28, Dan Issel vs. Notre Dame (1970, Sweet 16)
- 27, Jack Givens vs. Duke (1978, Championship)
- 27, Pat Riley vs. Michigan (1966, Elite 8)
- 27, Cotton Nash vs. Loyola (1964, Regional Cons.) **Opponent**
- 35 Austin Carr, Notre Dame (1970, 1st Round)
- 32 Elgin Baylor, Seattle (1958, Championship)
- 31 James Williams, Austin Peay (1973, Sweet 16)
- 29 Don Hennon, Pittsburgh (1957, Sweet 16)
- 26 Ron Carter, VMI (1977, Sweet 16)
- 26 Henry Finkel, Dayton (1966, Sweet 16)
- 26 Bob Brown, Louisville (1951, 1st Round)

# FIELD-GOAL PERCENTAGE (MIN. 8 ATTEMPTS)

- 1.000, Kenny Walker vs. Western Kentucky (1986, 2nd Round) [11-11]
- .909, Travis Ford vs. Wake Forest (1993, Sweet 16) [10-11]
- .900, DeMarcus Cousins vs. Wake Forest (2010, 2nd Round) [9-10]
- .900, Patrick Patterson vs. East Tennessee State (2010, 1st Round) [9-10]
- .875, Three times last by Anthony Davis [7-8] vs. Louisville (2012, Final Four)

#### Opponent

1.000 Christian Laettner, Duke (1992, Elite 8) [10-10] .900 Ben Caton, Utah (1996, Sweet 16) [9-10] .875 Ric Cobb, Marqutte (1969, Sweet 16) [7-8] .818 Randy Ayers, Miami, Ohio (1978, Sweet 16) [9-11]

#### 3-POINT FIELD GOALS

- 8, Eric Bledsoe vs. East Tennessee St. (2010, 1st Round)
- 7, Tony Delk vs. Syracuse (1996, Championship)
- 6, Tayshaun Prince vs. Tulsa (2002, 2nd Round) 6, Tayshaun Prince vs. Iowa (2001, 2nd Round)
- 5, 15 times, last Doron Lamb vs. Iowa State (2012, 2nd Round)

#### Opponent

6 Eight times, last by Armoni Brooks, Houston, (2019, Sweet 16)

#### **3-POINT FIELD GOALS ATTEMPTED**

- 14, Tony Delk vs. North Carolina (1995, Elite 8)
- 12, Scott Padgett vs. Arizona (1997, Championship)
- 12, Tony Delk vs. Syracuse (1996, Championship)
- 12, Tony Delk vs. Marquette (1994, 2nd Round)
- 11, Brandon Knight vs. UConn (2011, Final Four)
- 11, Brandon Knight vs. North Carolina (2011, Elite 8)
  Opponent
- 18, Jeff Boschee, Kansas (1999, 2nd Round)
- 14, Terrence Woods, Florida A&M (2004, 1st Round)
- 12, Armoni Brooks, Houston (2019, Sweet 16)
- 12, Fletcher Magee, Wofford, (2019, 2nd Round)

# 3-POINT FIELD-GOAL PERCENTAGE (MIN. 5 ATTEMPTS)

- 1.000, Jamal Mashburn vs. Wake Forest (1993, Sweet 16) [5-5]
- .889, Eric Bledsoe vs. East Tennessee State (2010, 1st Round) [8-9]
- .833, Cameron Mills vs. St. Joseph's (1997, Sweet 16) [5-6]
- .833, Travis Ford vs. Wake Forest (1993, Sweet 16)
- .800, John Pelphrey vs. Iowa State (1992, 2nd Round) [4-5]

#### Opponent

- .857 Brandon Rush, Kansas (2007, 2nd Round) [6-7] .833 Shannon Brown, Michigan State (2005, Elite Eight) [5-6]
- .800 Nathan Hoover, Wofford (2019, 2nd Round)
- .800 Isaac Hamilton, UCLA (2017, Sweet 16) [4-5]

#### **FREE THROWS**

17, Roger Newman vs. Ohio State (1961, Elite 8) 14, Randolph Morris vs. Kansas (2007, 2nd Round) 13, Five times, last by De'Aaron Fox vs. UCLA (2017, Sweet 16)

#### Opponent

- 16 John Riser, Pittsburgh (1957, Sweet 16)
- 15 Ron Bayless, Iowa State (1992, 2nd Round)
- 14 Miles Simon, Arizona (1997, Championship)
- 14 Dean Meminger, Marquette (1971, Regional Cons.)
- 14 Jim Coleman, Loyola (1964, Elite 8)

#### FREE THROWS ATTEMPTED

- 22, Roger Newman vs. Ohio State (1961, Elite 8) 20, PJ Washington vs. Kansas St. (2018, Sweet 16)
- 19, Rodrick Rhodes vs. Tennessee St. (1994, 1st Round)
- 17, Scott Padgett vs. Kansas (1999, 2nd Round)
  Opponent
- 18 Robert Kendrick, Wayne State (1956, Sweet 16) 17 Miles Simon, Arizona (1997, Championship) 17 Dean Meminger, Marquette (1971, Regional
- Cons.) 17 Jim Coleman, Loyola (1964, Elite 8)
- 17 John Riser, Pittsburgh (1957, Sweet 16)

# FREE-THROW PERCENTAGE (MIN. 10 ATTEMPTS)

1.000, 11 times, last by Michael Kidd-Gilchrist vs. Indiana (2012, Sweet 16) [10-10]

#### Opponent

1.000, 14 times last by Jared Harper, Auburn (2019, Elite 8) [11-11]

#### REBOUNDS

- 24, Jerry Bird vs. Iowa (1956, Elite Eight)
- 21, Bill Spivey vs. Kansas State (1951, Championship)
- 18, Bam Adebayo vs. NKU (2017, 1st Round)
- 16, Six times, last Anthony Davis vs. Kansas (2012, Championship)

#### Opponent

- 30, Jerry Lucas, Ohio State (1961, Elite 8)
- 23, Kent Benson, Indiana (1975, Elite 8)
- 20, Artis Gilmore, Jacksonville (1970, Elite 8)
- 19, Elgin Baylor, Seattle (1958, Championship)

#### Δςςιςτς

- 14, Dicky Beal vs. BYU (1984, 2nd Round)
- 11, John Wall vs. E. Tennessee State (2010, 1st Round)
- 9, Seven times, last by Ramel Bradley vs. Kansas (2007, 2nd Round)

#### Opponent

- 14 Andre McCarter, UCLA (1975, Championship) 12 by Edgar Padilla, Massachusetts (1996, Final
- Four) 11 by Dwayne Wade, Marquette (2003, Elite 8)
- 11 by Mateen Cleaves, Michigan State (1999, Elite 8)
- 11 by Bruce Douglass, Illinois (1984, Elite 8)

#### Вьоскя

- 7, Anthony Davis vs. WKU (2012, 2nd Round)
- 6, Skal Labissiere vs. Stony Brook (2016, 1st Round)
- 6, Anthony Davis vs. Kansas (2012, Championship)
- 6, Anthony Davis vs. Baylor (2012, Elite 8)
- 6, Jamaal Magloire vs. UCLA (1998, Sweet 16)
- 6, Nazr Mohammed vs. UCLA (1998, Sweet 16)

#### Opponent

- 6, Marcus Camby, Massachusetts (1996, Final Four)
- 5, Buck Hailey, Middle Tennessee (1982, 1st Round)
- 5, Bo Ellis, Marquette (1975, 1st Round)
- 4, Eight times, last by Kennedy Meeks, North Carolina (2017, Elite 8)

#### STEALS

- 6, Anthony Epps vs. San Jose State (1996, 1st Round)
- 6, Antoine Walker vs. San Jose State (1996, 1st
- Round)
- 6, Dicky Beal vs. Louisville (1984, Sweet 16) 5, Nine times, last Shai Gilgeous-Alexander vs.

#### Davidson (2018, 1st Round)

- Opponent
  5, Terrence Woods, Florida A&M (2004, 1st Round)
- 5, Tim Horton, Tennessee State (1994, 1st Round)
- 4, 16 times, last by Reginald Johnson, Hampton (2015, 1st Round)



# THE STAT CREW SYSTEM Kentucky Combined Team Statistics (as of Apr 03, 2019) All games



Overall record: 30-7 Conf: 15-3 Home: 17-1 Away: 8-2 Neutral: 5-4

					Total		3-Poir	nt	F-Thro	W		Rebou	ınds									
##	Player	gp-gs	min	avg	fg-fga	fg%	3fg-fga	3fg%	ft-fta	ft%	off	def	tot	avg	pf	dq	а	to	blk	stl	pts	avg
25	Washington, PJ	35-33	1024	29.3	190-364	.522	33-78	.423	118-178	.663	81	183	264	7.5	86	3	63	69	43	29	531	15.2
14	Herro, Tyler	37-37	1206	32.6	186-403	.462	60-169	.355	87-93	.935	15	151	166	4.5	47	0	91	60	12	40	519	14.0
03	Johnson, Keldon	37-36	1137	30.7	172-373	.461	45-118	.381	109-155	.703	49	168	217	5.9	83	3	60	60	6	28	498	13.5
22	Travis, Reid	32-28	913	28.5	124-231	.537	7-26	.269	104-142	.732	87	142	229	7.2	81	2	28	51	23	13	359	11.2
00	Green, Quade	9-0	160	17.8	22-49	.449	11-26	.423	17-19	.895	3	9	12	1.3	7	0	21	21	0	9	72	8.0
02	Hagans, Ashton	37-30	1054	28.5	100-214	.467	14-51	.275	70-92	.761	22	74	96	2.6	73	0	160	94	4	61	284	7.7
05	Quickley, Immanuel	37-7	684	18.5	55-148	.372	30-87	.345	53-64	.828	2	63	65	1.8	44	0	44	33	1	16	193	5.2
04	Richards, Nick	37-3	446	12.1	49-82	.598	0-0	.000	49-71	.690	57	66	123	3.3	76	2	7	26	47	4	147	4.0
23	Montgomery, EJ	37-10	558	15.1	60-125	.480	2-10	.200	17-30	.567	62	88	150	4.1	79	0	15	29	38	16	139	3.8
13	Baker, Jemarl	28-0	254	9.1	20-61	.328	13-42	.310	11-15	.733	1	14	15	0.5	23	0	12	10	2	4	64	2.3
10	David, Jonny	10-1	14	1.4	0-0	.000	0-0	.000	0-0	.000	1	0	1	0.1	1	0	0	1	0	0	0	0.0
	Team										50	37	87		2			12				
	Total	37	7450		978-2050	.477	215-607	.354	635-859	.739	430	995	1425	38.5	602	10	501	466	176	220	2806	75.8
	Opponents	37	7450		854-2134	.400	283-824	.343	403-572	.705	340	739	1079	29.2	725	-	409	449	112	215	2394	64.7

TEAM STATISTICS	UK	OPP
SCORING	2806	2394
Points per game	75.8	64.7
Scoring margin	+11.1	-
FIELD GOALS-ATT	978-2050	854-2134
Field goal pct	.477	.400
3 POINT FG-ATT	215-607	283-824
3-point FG pct	.354	.343
3-pt FG made per game	5.8	7.6
FREE THROWS-ATT	635-859	403-572
Free throw pct	.739	.705
F-Throws made per game	17.2	10.9
REBOUNDS	1425	1079
Rebounds per game	38.5	29.2
Rebounding margin	+9.4	-
ASSISTS	501	409
Assists per game	13.5	11.1
TURNOVERS	466	449
Turnovers per game	12.6	12.1
Turnover margin	-0.5	-
Assist/turnover ratio	1.1	0.9
STEALS	220	215
Steals per game	5.9	5.8
BLOCKS	176	112
Blocks per game	4.8	3.0
ATTENDANCE	390510	274049
Home games-Avg/Game	18-21695	10-12696
Neutral site-Avg/Game	-	9-16343

Score by Periods	1st 2nd	OT	Totals
Kentucky	1377 1405	24	2806
Opponents	1125 1238	31	2394

	Date	Opponent		Score	Att.
1	11/6/18	vs #4/3 Duke	L	84-118	18907
	11/9/18	SOUTHERN ILLINOIS	W	71-59	20277
2	11/14/18	NORTH DAKOTA	W	96-58	18555
2	11/18/18	VMI	W	92-82	20207
2	11/21/18	WINTHROP	W	87-74	20070
2	11/23/18	TENNESSEE STATE	W	77-62	20224
	11/28/18	MONMOUTH	W	90-44	18680
	12/1/18	UNCG	W	78-61	21853
3	12/8/18	vs Seton Hall	Lot	83-84	10244
	12/15/18	UTAH	W	88-61	21922
4	12/22/18	vs #9/10 North Carolina	W	80-72	15124
	12/29/18	at RV/RV Louisville	W	71-58	20882
*	1/5/19	at Alabama	L	75-77	12424
*	1/8/19	TEXAS A&M	W	85-74	22048
*	1/12/19	VANDERBILT	W	56-47	22504
*	1/15/19	at Georgia	W	69-49	10523
*	1/19/19	at #14/12 Auburn	W	82-80	9121
*	1/22/19	#22/22 MISSISSIPPI STATE	W	76-55	21449
5	1/26/19	#9/10 KANSAS	W	71-63	24387
*	1/29/19	at Vanderbilt	W	87-52	12298
*	2/2/19	at Florida	W	65-54	10763
*	2/5/19	SOUTH CAROLINA	W	76-48	20496
*	2/9/19	at RV/#21 Mississippi State	W	71-67	9019
*	2/12/19	#19/21 LSU	L	71-73	23490
*	2/16/19	#1/1 TENNESSEE	W	86-69	24467
*	2/19/19	at Missouri	W	66-58	10703
*	2/23/19	RV/RV AUBURN	W	80-53	23427
*	2/26/19	ARKANSAS	W	70-66	21998
*	3/2/19	at #7/7 Tennessee	L	52-71	21729
*	3/5/19	at Ole Miss	W	80-76	9500
*	3/9/19	NR/RV FLORIDA	W	66-57	24456
6	3/15/19	vs Alabama	W	73-55	19575
6	3/16/19	vs #8/8 Tennessee	L	78-82	20933
7	3/21/19	vs Abilene Christian	W	79-44	13495
7	3/23/19	vs #19/19 Wofford	W	62-56	14250
8	3/29/19	vs #11/9 Houston	W	62-58	17385
8	3/31/19	vs #14/18 Auburn	Lot	71-77	17174

<sup>\* =</sup> Conference game

- \* = Conference game

  1 = Champions Classic | Indianapolis (Bankers Life Fieldhouse)

  2 = Ohio Valley Hardwood Showcase | Lexington, Ky. (Rupp Arena)

  3 = Citi Hoops Classic | New York (Madison Square Garden)

  4 = CBS Sports Classic | Chicago (United Center)

  5 = SEC/Big 12 Challenge | Lexington, Ky. (Rupp Arena)

  6 = SEC Tournament | Nashville, Tenn. (Bridgestone Arena)

  7 = NCAA Tournament | Jacksonville, Fla. (VyStar Veterans Memorial Arena)

  8 = NCAA Tournament | Kansas City, Mo. (Sprint Center)



# THE STAT CREW SYSTEM Kentucky Combined Team Statistics (as of Mar 09, 2019) Conference games



RECORD:	OVERALL	HOME	AWAY	NEUTRAL
ALL GAMES	15-3	8-1	7-2	0-0
CONFERENCE	15-3	8-1	7-2	0-0
NON-CONFERENCE	0-0	0-0	0-0	0-0

					Total		3-Poir	nt	F-Thro	W		Rebou	ınds									
##	Player	gp-gs	min	avg	fg-fga	fg%	3fg-fga	3fg%	ft-fta	ft%	off	def	tot	avg	pf	dq	а	to	blk	stl	pts	avg
25	Washington, PJ	18-18	553	30.7	104-197	.528	21-47	.447	61-93	.656	38	80	118	6.6	49	1	29	34	17	15	290	16.1
14	Herro, Tyler	18-18	612	34.0	92-191	.482	32-76	.421	58-59	.983	6	81	87	4.8	22	0	40	29	3	16	274	15.2
03	Johnson, Keldon	18-17	547	30.4	74-177	.418	17-52	.327	47-68	.691	25	80	105	5.8	36	2	34	30	3	12	212	11.8
02	Hagans, Ashton	18-18	576	32.0	61-114	.535	10-29	.345	45-59	.763	8	45	53	2.9	33	0	85	48	0	32	177	9.8
22	Travis, Reid	13-13	356	27.4	36-81	.444	1-10	.100	27-35	.771	32	60	92	7.1	31	0	10	22	10	7	100	7.7
05	Quickley, Immanuel	18-0	297	16.5	25-66	.379	16-42	.381	22-27	.815	0	31	31	1.7	21	0	19	12	0	7	88	4.9
04	Richards, Nick	18-1	231	12.8	24-44	.545	0-0	.000	32-49	.653	32	30	62	3.4	42	1	5	10	23	4	80	4.4
23	Montgomery, EJ	18-4	266	14.8	25-54	.463	2-5	.400	6-10	.600	29	47	76	4.2	38	0	4	11	19	8	58	3.2
13	Baker, Jemarl	18-0	156	8.7	12-38	.316	7-28	.250	3-6	.500	0	9	9	0.5	16	0	10	7	1	2	34	1.9
10	David, Jonny	5-1	6	1.2	0-0	.000	0-0	.000	0-0	.000	0	0	0	0.0	0	0	0	1	0	0	0	0.0
	Team										20	20	40					10				
	Total	18	3600		453-962	.471	106-289	.367	301-406	.741	190	483	673	37.4	288	4	236	214	76	103	1313	72.9
	Opponents	18	3600		401-1018	.394	130-403	.323	194-276	.703	169	375	544	30.2	340	-	194	210	61	100	1126	62.6

TEAM STATISTICS	UK	OPP
SCORING	1313	1126
Points per game	72.9	62.6
Scoring margin	+10.4	-
FIELD ĞOALŠ-ATT	453-962	401-1018
Field goal pct	.471	.394
3 POINT FG-ATT	106-289	130-403
3-point FG pct	.367	.323
3-pt FG made per game	5.9	7.2
FREE THROWS-ATT	301-406	194-276
Free throw pct	.741	.703
F-Throws made per game	16.7	10.8
REBOUNDS	673	544
Rebounds per game	37.4	30.2
Rebounding margin	+7.2	-
ASSISTS	236	194
Assists per game	13.1	10.8
TURNOVERS	214	210
Turnovers per game	11.9	11.7
Turnover margin	-0.2	-
Assist/turnover ratio	1.1	0.9
STEALS	103	100
Steals per game	5.7	5.6
BLOCKS	76	61
Blocks per game	4.2	3.4
ATTENDANČE	204335	106080
Home games-Avg/Game	9-22704	9-11787
Neutral site-Avg/Game	-	0-0

Score by Periods	1st	2nd	<u>Totals</u>
Kentucky	654	659	1313
Opponents	550	576	1126

	Date	Opponent		Score	Att.
*	1/5/19	at Alabama	L	75-77	12424
*	1/8/19	TEXAS A&M	W	85-74	22048
*	1/12/19	VANDERBILT	W	56-47	22504
*	1/15/19	at Georgia	W	69-49	10523
*	1/19/19	at #14/12 Auburn	W	82-80	9121
*	1/22/19	#22/22 MISSISSIPPI STATE	W	76-55	21449
*	1/29/19	at Vanderbilt	W	87-52	12298
*	2/2/19	at Florida	W	65-54	10763
*	2/5/19	SOUTH CAROLINA	W	76-48	20496
*	2/9/19	at RV/#21 Mississippi State	W	71-67	9019
*	2/12/19	#19/21 LSU	L	71-73	23490
*	2/16/19	#1/1 TENNESSEE	W	86-69	24467
*	2/19/19	at Missouri	W	66-58	10703
*	2/23/19	RV/RV AUBURN	W	80-53	23427
*	2/26/19	ARKANSAS	W	70-66	21998
*	3/2/19	at #7/7 Tennessee	L	52-71	21729
*	3/5/19	at Ole Miss	W	80-76	9500
*	3/9/19	NR/RV FLORIDA	W	66-57	24456

<sup>\* =</sup> Conference game

1 = Champions Classic | Indianapolis (Bankers Life Fieldhouse)

2 = Ohio Valley Hardwood Showcase | Lexington, Ky. (Rupp Arena)

3 = Citi Hoops Classic | New York (Madison Square Garden)

4 = CBS Sports Classic | Chicago (United Center)

5 = SEC/Big 12 Challenge | Lexington, Ky. (Rupp Arena)



## THE STAT CREW SYSTEM Kentucky Combined Team Statistics (as of Apr 03, 2019) **NCAA Tournament**



RECORD:	OVERALL	HOME	AWAY	NEUTRAL
ALL GAMES	3-1	0-0	0-0	3-1
CONFERENCE	0-0	0-0	0-0	0-0
NON-CONFERENCE	3-1	0-0	0-0	3-1

					Total		3-Poi	nt	F-Thr	OW		Rebou	ınds									
##	Player	gp-gs	min	avg	fg-fga	fg%	3fg-fga	3fg%	ft-fta	ft%	off	def	tot	avg	pf	dq	a	to	blk	stl	pts	avg
25	Washington, PJ	2-0	63	31.5	16-26	.615	2-4	.500	10-18	.556	5	10	15	7.5	5	0	1	8	3	2	44	22.0
03	Johnson, Keldon	4-4	124	31.0	22-49	.449	5-15	.333	6-9	.667	7	20	27	6.8	10	0	7	4	1	2	55	13.8
14	Herro, Tyler	4-4	143	35.8	19-47	.404	3-16	.188	8-9	.889	4	13	17	4.3	6	0	14	6	1	4	49	12.3
22	Travis, Reid	4-4	142	35.5	18-27	.667	0-1	.000	11-14	.786	13	24	37	9.3	11	0	4	7	0	1	47	11.8
02	Hagans, Ashton	4-4	122	30.5	10-23	.435	1-7	.143	9-10	.900	4	13	17	4.3	9	0	12	14	0	3	30	7.5
13	Baker, Jemarl	4-0	54	13.5	3-10	.300	2-4	.500	7-7	1.000	0	3	3	8.0	4	0	1	1	0	2	15	3.8
04	Richards, Nick	4-0	47	11.8	4-5	.800	0-0	.000	5-7	.714	3	5	8	2.0	6	0	0	2	2	0	13	3.3
05	Quickley, Immanuel	4-0	69	17.3	4-20	.200	3-13	.231	0-0	.000	0	6	6	1.5	3	0	2	2	0	2	11	2.8
23	Montgomery, EJ	4-4	59	14.8	4-8	.500	0-0	.000	2-5	.400	7	12	19	4.8	8	0	3	4	2	5	10	2.5
10	David, Jonny	1-0	2	2.0	0-0	.000	0-0	.000	0-0	.000	0	0	0	0.0	1	0	0	0	0	0	0	0.0
	Team										4	4	8					1				
	Total	4	825		100-215	.465	16-60	.267	58-79	.734	47	110	157	39.2	63	0	44	49	9	21	274	68.5
	Opponents	4	825		85-227	.374	27-93	.290	38-55	.691	32	75	107	26.8	77	-	38	35	13	28	235	58.8

TEAM STATISTICS	UK	OPP
SCORING	274	235
Points per game	68.5	58.8
Scoring margin	+9.8	-
FIELD ĞOALS-ATT	100-215	85-227
Field goal pct	.465	.374
3 POINT FG-ATT	16-60	27-93
3-point FG pct	.267	.290
3-pt FG made per game	4.0	6.8
FREE THROWS-ATT	58-79	38-55
Free throw pct	.734	.691
F-Throws made per game	14.5	9.5
REBOUNDS	157	107
Rebounds per game	39.2	26.8
Rebounding margin	+12.5	-
ASSISTS	44	38
Assists per game	11.0	9.5
TURNOVERS	49	35
Turnovers per game	12.3	8.8
Turnover margin	-3.5	-
Assist/turnover ratio	0.9	1.1
STEALS	21	28
Steals per game	5.3	7.0
BLOCKS	9	13
Blocks per game	2.3	3.3
ATTENDANCE	0	62304
Home games-Avg/Game	0-0	0-0
Neutral site-Avg/Game	-	4-15576

Score by Periods	1st	2nd	OT	Totals
Kentucky	139	124	11	274
Opponents	95	123	17	235

	Date	Opponent		Score	Att.
7	3/21/19	vs Abilene Christian	W	79-44	13495
7	3/23/19	vs #19/19 Wofford	W	62-56	14250
8	3/29/19	vs #11/9 Houston	W	62-58	17385
8	3/31/19	vs #14/18 Auburn	Lot	71-77	17174

- \* = Conference game

  1 = Champions Classic | Indianapolis (Bankers Life Fieldhouse)

  2 = Ohio Valley Hardwood Showcase | Lexington, Ky. (Rupp Arena)

  3 = Citi Hoops Classic | New York (Madison Square Garden)

  4 = CBS Sports Classic | Chicago (United Center)

  5 = SEC/Big 12 Challenge | Lexington, Ky. (Rupp Arena)

  6 = SEC Tournament | Nashville, Tenn. (Bridgestone Arena)

  7 = NCAA Tournament | Jacksonville, Fla. (VyStar Veterans Memorial Arena)

  8 = NCAA Tournament | Kansas City, Mo. (Sprint Center)



## THE STAT CREW SYSTEM Kentucky Combined Team Statistics (as of Apr 03, 2019) Postseason



RECORD:	OVERALL	HOME	AWAY	NEUTRAL
ALL GAMES	4-2	0-0	0-0	4-2
CONFERENCE	0-0	0-0	0-0	0-0
NON-CONFERENCE	4-2	0-0	0-0	4-2

				Total		3-Poi	nt	F-Thro	OW		Rebou	ınds									
Player	gp-gs	min	avg	fg-fga	fg%	3fg-fga	3fg%	ft-fta	ft%	off	def	tot	avg	pf	dq	a	to	blk	stl	pts	avg
Washington, PJ	4-2	118	29.5	26-49	.531	3-7	.429	15-25	.600	9	23	32	8.0	9	0	5	11	8	4	70	17.5
Herro, Tyler	6-6	217	36.2	31-70	.443	7-25	.280	10-11	.909	4	22	26	4.3	7	0	20	10	2	7	79	13.2
Johnson, Keldon	6-6	181	30.2	29-66	.439	6-18	.333	10-15	.667	8	28	36	6.0	16	0	8	8	2	6	74	12.3
Travis, Reid	6-5	193	32.2	25-39	.641	1-3	.333	15-20	.750	19	31	50	8.3	20	1	4	10	3	2	66	11.0
Hagans, Ashton	6-6	189	31.5	15-38	.395	2-11	.182	10-12	.833	7	17	24	4.0	16	0	30	18	0	5	42	7.0
Richards, Nick	6-0	69	11.5	9-11	.818	0-0	.000	10-13	.769	6	9	15	2.5	8	0	0	4	3	0	28	4.7
Baker, Jemarl	5-0	68	13.6	5-13	.385	3-5	.600	8-9	.889	0	3	3	0.6	5	0	1	1	0	2	21	4.2
Quickley, Immanuel	6-0	96	16.0	9-28	.321	6-16	.375	1-2	.500	1	9	10	1.7	6	0	3	3	0	2	25	4.2
Montgomery, EJ	6-5	91	15.2	9-16	.563	0-1	.000	2-6	.333	8	14	22	3.7	13	0	5	5	4	6	20	3.3
David, Jonny	2-0	3	1.5	0-0	.000	0-0	.000	0-0	.000	0	0	0	0.0	1	0	0	0	0	0	0	0.0
Team										8	5	13		1			1				
Total	6	1225		158-330	.479	28-86	.326	81-113	.717	70	161	231	38.5	102	1	76	71	22	34	425	70.8
Opponents	6	1225		128-339	.378	43-132	.326	73-99	.737	53	115	168	28.0	110	-	59	52	20	41	372	62.0
	Washington, PJ Herro, Tyler Johnson, Keldon Travis, Reid Hagans, Ashton Richards, Nick Baker, Jemarl Quickley, Immanuel Montgomery, EJ David, Jonny Team Total	Washington, PJ 4-2 Herro, Tyler 6-6 Johnson, Keldon 6-6 Travis, Reid 6-5 Hagans, Ashton 6-6 Richards, Nick 6-0 Baker, Jemarl 5-0 Quickley, Immanuel 6-0 Montgomery, EJ 6-5 David, Jonny 2-0 Team Total 6	Washington, PJ       4-2       118         Herro, Tyler       6-6       217         Johnson, Keldon       6-6       181         Travis, Reid       6-5       193         Hagans, Ashton       6-6       189         Richards, Nick       6-0       69         Baker, Jemarl       5-0       68         Quickley, Immanuel       6-0       96         Montgomery, EJ       6-5       91         David, Jonny       2-0       3         Team       6       1225	Washington, PJ       4-2       118       29.5         Herro, Tyler       6-6       217       36.2         Johnson, Keldon       6-6       181       30.2         Travis, Reid       6-5       193       32.2         Hagans, Ashton       6-6       189       31.5         Richards, Nick       6-0       69       11.5         Baker, Jemarl       5-0       68       13.6         Quickley, Immanuel       6-0       96       16.0         Montgomery, EJ       6-5       91       15.2         David, Jonny       2-0       3       1.5         Team         Total       6       1225	Player         gp-gs         min         avg         fg-fga           Washington, PJ         4-2         118         29.5         26-49           Herro, Tyler         6-6         217         36.2         31-70           Johnson, Keldon         6-6         181         30.2         29-66           Travis, Reid         6-5         193         32.2         25-39           Hagans, Ashton         6-6         189         31.5         15-38           Richards, Nick         6-0         69         11.5         9-11           Baker, Jemarl         5-0         68         13.6         5-13           Quickley, Immanuel         6-0         96         16.0         9-28           Montgomery, EJ         6-5         91         15.2         9-16           David, Jonny         2-0         3         1.5         0-0           Team         6         1225         158-330	Washington, PJ       4-2       118       29.5       26-49       .531         Herro, Tyler       6-6       217       36.2       31-70       .443         Johnson, Keldon       6-6       181       30.2       29-66       .439         Travis, Reid       6-5       193       32.2       25-39       .641         Hagans, Ashton       6-6       189       31.5       15-38       .395         Richards, Nick       6-0       69       11.5       9-11       .818         Baker, Jemarl       5-0       68       13.6       5-13       .385         Quickley, Immanuel       6-0       96       16.0       9-28       .321         Montgomery, EJ       6-5       91       15.2       9-16       .563         David, Jonny       2-0       3       1.5       0-0       .000         Team       6       1225       158-330       .479	Player         gp-gs         min         avg         fg-fga         fg%         3fg-fga           Washington, PJ         4-2         118         29.5         26-49         .531         3-7           Herro, Tyler         6-6         217         36.2         31-70         .443         7-25           Johnson, Keldon         6-6         181         30.2         29-66         .439         6-18           Travis, Reid         6-5         193         32.2         25-39         .641         1-3           Hagans, Ashton         6-6         189         31.5         15-38         .395         2-11           Richards, Nick         6-0         69         11.5         9-11         .818         0-0           Baker, Jemarl         5-0         68         13.6         5-13         .385         3-5           Quickley, Immanuel         6-0         96         16.0         9-28         .321         6-16           Montgomery, EJ         6-5         91         15.2         9-16         .563         0-1           David, Jonny         2-0         3         1.5         0-0         .000         0-0           Team	Player         gp-gs         min         avg         fg-fga         fg%         3fg-fga         3fg%           Washington, PJ         4-2         118         29.5         26-49         .531         3-7         .429           Herro, Tyler         6-6         217         36.2         31-70         .443         7-25         .280           Johnson, Keldon         6-6         181         30.2         29-66         .439         6-18         .333           Travis, Reid         6-5         193         32.2         25-39         .641         1-3         .333           Hagans, Ashton         6-6         189         31.5         15-38         .395         2-11         .182           Richards, Nick         6-0         69         11.5         9-11         .818         0-0         .000           Baker, Jemarl         5-0         68         13.6         5-13         .385         3-5         .600           Quickley, Immanuel         6-0         96         16.0         9-28         .321         6-16         .375           Montgomery, EJ         6-5         91         15.2         9-16         .563         0-1         .000	Player         gp-gs         min         avg         fg-fga         fg%         3fg-fga         3fg-fga         ft-fta           Washington, PJ         4-2         118         29.5         26-49         .531         3-7         .429         15-25           Herro, Tyler         6-6         217         36.2         31-70         .443         7-25         .280         10-11           Johnson, Keldon         6-6         181         30.2         29-66         .439         6-18         .333         10-15           Travis, Reid         6-5         193         32.2         25-39         .641         1-3         .333         15-20           Hagans, Ashton         6-6         189         31.5         15-38         .395         2-11         .182         10-12           Richards, Nick         6-0         69         11.5         9-11         .818         0-0         .000         10-13           Baker, Jemarl         5-0         68         13.6         5-13         .385         3-5         .600         8-9           Quickley, Immanuel         6-0         96         16.0         9-28         .321         6-16         .375         1-2	Player         gp-gs         min         avg         fg-fga         fg%         3fg-fga         3fg%         ft-fta         ft%           Washington, PJ         4-2         118         29.5         26-49         .531         3-7         .429         15-25         .600           Herro, Tyler         6-6         217         36.2         31-70         .443         7-25         .280         10-11         .909           Johnson, Keldon         6-6         181         30.2         29-66         .439         6-18         .333         10-15         .667           Travis, Reid         6-5         193         32.2         25-39         .641         1-3         .333         15-20         .750           Hagans, Ashton         6-6         189         31.5         15-38         .395         2-11         .182         10-12         .833           Richards, Nick         6-0         69         11.5         9-11         .818         0-0         .000         10-13         .769           Baker, Jemarl         5-0         68         13.6         5-13         .385         3-5         .600         8-9         .889           Quickley, Immanuel         6-0	Player         gp-gs         min         avg         fg-fga         fg%         3fg-fga         3fg%         ft-fta         ft%         off           Washington, PJ         4-2         118         29.5         26-49         .531         3-7         .429         15-25         .600         9           Herro, Tyler         6-6         217         36.2         31-70         .443         7-25         .280         10-11         .909         4           Johnson, Keldon         6-6         181         30.2         29-66         .439         6-18         .333         10-15         .667         8           Travis, Reid         6-5         193         32.2         25-39         .641         1-3         .333         15-20         .750         19           Hagans, Ashton         6-6         189         31.5         15-38         .395         2-11         .182         10-12         .833         7           Richards, Nick         6-0         69         11.5         9-11         .818         0-0         .000         10-13         .769         6           Baker, Jemarl         5-0         68         13.6         5-13         .385         3-5         <	Player         gp-gs         min         avg         fg-fga         fg%         3fg-fga         3fg%         ft-fta         ft%         off         def           Washington, PJ         4-2         118         29.5         26-49         .531         3-7         .429         15-25         .600         9         23           Herro, Tyler         6-6         217         36.2         31-70         .443         7-25         .280         10-11         .909         4         22           Johnson, Keldon         6-6         181         30.2         29-66         .439         6-18         .333         10-15         .667         8         28           Travis, Reid         6-5         193         32.2         25-39         .641         1-3         .333         15-20         .750         19         31           Hagans, Ashton         6-6         189         31.5         15-38         .395         2-11         .182         10-12         .833         7         17           Richards, Nick         6-0         69         11.5         9-11         .818         0-0         .000         10-13         .769         6         9           Baker, Jemarl <td>Player         gp-gs         min         avg         fg-fga         fg%         3fg-fga         3fg-fga         ft-fta         ft-fta         off         def         tot           Washington, PJ         4-2         118         29.5         26-49         .531         3-7         .429         15-25         .600         9         23         32           Herro, Tyler         6-6         217         36.2         31-70         .443         7-25         .280         10-11         .909         4         22         26           Johnson, Keldon         6-6         181         30.2         29-66         .439         6-18         .333         10-15         .667         8         28         36           Travis, Reid         6-5         193         32.2         25-39         .641         1-3         .333         15-20         .750         19         31         50           Hagans, Ashton         6-6         189         31.5         15-38         .395         2-11         .182         10-12         .833         7         17         24           Richards, Nick         6-0         69         11.5         9-11         .818         0-0         .000</td> <td>Player         gp-gs         min         avg         fg-fga         fg%         3fg-fga         3fg%         ft-fta         ft%         off         def         tot         avg           Washington, PJ         4-2         118         29.5         26-49         .531         3-7         .429         15-25         .600         9         23         32         8.0           Herro, Tyler         6-6         217         36.2         31-70         .443         7-25         .280         10-11         .909         4         22         26         4.3           Johnson, Keldon         6-6         181         30.2         29-66         .439         6-18         .333         10-15         .667         8         28         36         6.0           Travis, Reid         6-5         193         32.2         25-39         .641         1-3         .333         15-20         .750         19         31         50         8.3           Hagans, Ashton         6-6         189         31.5         15-38         .395         2-11         .182         10-12         .833         7         17         24         4.0           Richards, Nick         6-0</td> <td>Player         gp-gs         min         avg         fg-fga         fg%         3fg-fga         3fg%         ft-fta         ft%         off         def         tot         avg         pf           Washington, PJ         4-2         118         29.5         26-49         .531         3-7         .429         15-25         .600         9         23         32         8.0         9           Herro, Tyler         6-6         217         36.2         31-70         .443         7-25         .280         10-11         .909         4         22         26         4.3         7           Johnson, Keldon         6-6         181         30.2         29-66         .439         6-18         .333         10-15         .667         8         28         36         6.0         16           Travis, Reid         6-5         193         32.2         25-39         .641         1-3         .333         15-20         .750         19         31         50         8.3         20           Hagans, Ashton         6-6         189         31.5         15-38         .395         2-11         .182         10-12         .833         7         17         24</td> <td>Player         gp-gs         min         avg         fg-fga         fg%         3fg-fga         3fg-fga         3fg-fga         1ft-fta         ff%         off         def         tot         avg         pf         dq           Washington, PJ         4-2         118         29.5         26-49         .531         3-7         .429         15-25         .600         9         23         32         8.0         9         0           Herro, Tyler         6-6         217         36.2         31-70         .443         7-25         .280         10-11         .909         4         22         26         4.3         7         0           Johnson, Keldon         6-6         181         30.2         29-66         .439         6-18         .333         10-15         .667         8         28         36         6.0         16         0           Travis, Reid         6-5         193         31.5         15-38         .395         2-11         .182         10-12         .833         7         17         24         4.0         16         0           Richards, Nick         6-6         69         11.5         9-11         .818         0-0         <td< td=""><td>Player         gp-gs         min         avg         fg-fga         fg%         3fg-fga         3fg%         ft-fta         ft%         off         def         tot         avg         pf         dq         a           Washington, PJ         4-2         118         29.5         26-49         .531         3-7         .429         15-25         .600         9         23         32         8.0         9         0         5           Herro, Tyler         6-6         217         36.2         31-70         .443         7-25         .280         10-11         .909         4         22         26         4.3         7         0         20           Johnson, Keldon         6-6         181         30.2         29-66         .439         6-18         .333         10-15         .667         8         28         36         6.0         16         0         8           Travis, Reid         6-5         193         31.5         15-38         .395         2-11         .182         10-12         .833         7         17         24         4.0         16         0         3           Richards, Nick         6-0         69         11.5         &lt;</td><td>Player         gp-gs         min         avg         fg-fga         fg%         3fg-fga         3fg%         ft-fta         ft%         off         def         tot         avg         pf         dq         a         to           Washington, PJ         4-2         118         29.5         26-49         .531         3-7         .429         15-25         .600         9         23         32         8.0         9         0         5         11           Herro, Tyler         6-6         217         36.2         31-70         .443         7-25         .280         10-11         .909         4         22         26         4.3         7         0         20         10           Johnson, Keldon         6-6         181         30.2         29-66         .439         6-18         .333         10-15         .667         8         28         36         6.0         16         0         8         8           Travis, Reid         6-5         193         31.5         15-38         .395         2-11         .182         10-12         .833         7         17         24         4.0         16         0         3         18</td><td>Player         gp-gs         min         avg         fg-fga         fgs         3fg-fga         3fgs         ft-fta         ft%         off         def         tot         avg         pf         dq         a         to         bla           Washington, PJ         4-2         118         29.5         26-49         .531         3-7         .429         15-25         .600         9         23         32         8.0         9         0         5         11         8           Herro, Tyler         6-6         217         36.2         31-70         .443         7-25         .280         10-11         .909         4         22         26         4.3         7         0         20         10         2           Johnson, Keldon         6-6         181         30.2         29-66         .439         6-18         .333         10-15         .667         8         28         36         6.0         16         0         8         2           Travis, Reid         6-5         193         31.5         15-38         .395         2-11         .182         10-12         .833         7         17         24         4.0         16         0</td><td>Player         gp-gs         min         avg         fg-fga         fg%         3fg-fga         3fg%         ft-fta         ft%         off         def         tot         avg         tq         a         to bl         bl         st         st</td><td>Player         gp-gs         min         avg         fg-fga         fg%         3fg-fga         3fg%         ft-fta         ft%         off         def         tot         avg         pf         dq         a         tot         blk         stl         stl         vs           Washington, PJ         4-2         118         29.5         26-49         .531         3-7         .429         15-25         .600         9         23         32         8.0         9         0         5         11         8         4         70           Herro, Tyler         6-6         217         36.2         31-70         .443         7-25         .280         10-11         .909         4         22         26         4.3         7         0         20         10         2         7         79           Johnson, Keldon         6-6         181         30.2         29-66         .439         6-18         .333         15-20         .750         19         31         50         8.3         20         1         4         10         3         2         6           Hagans, Ashton         6-6         189         31.5         5-13         .385         <td< td=""></td<></td></td<></td>	Player         gp-gs         min         avg         fg-fga         fg%         3fg-fga         3fg-fga         ft-fta         ft-fta         off         def         tot           Washington, PJ         4-2         118         29.5         26-49         .531         3-7         .429         15-25         .600         9         23         32           Herro, Tyler         6-6         217         36.2         31-70         .443         7-25         .280         10-11         .909         4         22         26           Johnson, Keldon         6-6         181         30.2         29-66         .439         6-18         .333         10-15         .667         8         28         36           Travis, Reid         6-5         193         32.2         25-39         .641         1-3         .333         15-20         .750         19         31         50           Hagans, Ashton         6-6         189         31.5         15-38         .395         2-11         .182         10-12         .833         7         17         24           Richards, Nick         6-0         69         11.5         9-11         .818         0-0         .000	Player         gp-gs         min         avg         fg-fga         fg%         3fg-fga         3fg%         ft-fta         ft%         off         def         tot         avg           Washington, PJ         4-2         118         29.5         26-49         .531         3-7         .429         15-25         .600         9         23         32         8.0           Herro, Tyler         6-6         217         36.2         31-70         .443         7-25         .280         10-11         .909         4         22         26         4.3           Johnson, Keldon         6-6         181         30.2         29-66         .439         6-18         .333         10-15         .667         8         28         36         6.0           Travis, Reid         6-5         193         32.2         25-39         .641         1-3         .333         15-20         .750         19         31         50         8.3           Hagans, Ashton         6-6         189         31.5         15-38         .395         2-11         .182         10-12         .833         7         17         24         4.0           Richards, Nick         6-0	Player         gp-gs         min         avg         fg-fga         fg%         3fg-fga         3fg%         ft-fta         ft%         off         def         tot         avg         pf           Washington, PJ         4-2         118         29.5         26-49         .531         3-7         .429         15-25         .600         9         23         32         8.0         9           Herro, Tyler         6-6         217         36.2         31-70         .443         7-25         .280         10-11         .909         4         22         26         4.3         7           Johnson, Keldon         6-6         181         30.2         29-66         .439         6-18         .333         10-15         .667         8         28         36         6.0         16           Travis, Reid         6-5         193         32.2         25-39         .641         1-3         .333         15-20         .750         19         31         50         8.3         20           Hagans, Ashton         6-6         189         31.5         15-38         .395         2-11         .182         10-12         .833         7         17         24	Player         gp-gs         min         avg         fg-fga         fg%         3fg-fga         3fg-fga         3fg-fga         1ft-fta         ff%         off         def         tot         avg         pf         dq           Washington, PJ         4-2         118         29.5         26-49         .531         3-7         .429         15-25         .600         9         23         32         8.0         9         0           Herro, Tyler         6-6         217         36.2         31-70         .443         7-25         .280         10-11         .909         4         22         26         4.3         7         0           Johnson, Keldon         6-6         181         30.2         29-66         .439         6-18         .333         10-15         .667         8         28         36         6.0         16         0           Travis, Reid         6-5         193         31.5         15-38         .395         2-11         .182         10-12         .833         7         17         24         4.0         16         0           Richards, Nick         6-6         69         11.5         9-11         .818         0-0 <td< td=""><td>Player         gp-gs         min         avg         fg-fga         fg%         3fg-fga         3fg%         ft-fta         ft%         off         def         tot         avg         pf         dq         a           Washington, PJ         4-2         118         29.5         26-49         .531         3-7         .429         15-25         .600         9         23         32         8.0         9         0         5           Herro, Tyler         6-6         217         36.2         31-70         .443         7-25         .280         10-11         .909         4         22         26         4.3         7         0         20           Johnson, Keldon         6-6         181         30.2         29-66         .439         6-18         .333         10-15         .667         8         28         36         6.0         16         0         8           Travis, Reid         6-5         193         31.5         15-38         .395         2-11         .182         10-12         .833         7         17         24         4.0         16         0         3           Richards, Nick         6-0         69         11.5         &lt;</td><td>Player         gp-gs         min         avg         fg-fga         fg%         3fg-fga         3fg%         ft-fta         ft%         off         def         tot         avg         pf         dq         a         to           Washington, PJ         4-2         118         29.5         26-49         .531         3-7         .429         15-25         .600         9         23         32         8.0         9         0         5         11           Herro, Tyler         6-6         217         36.2         31-70         .443         7-25         .280         10-11         .909         4         22         26         4.3         7         0         20         10           Johnson, Keldon         6-6         181         30.2         29-66         .439         6-18         .333         10-15         .667         8         28         36         6.0         16         0         8         8           Travis, Reid         6-5         193         31.5         15-38         .395         2-11         .182         10-12         .833         7         17         24         4.0         16         0         3         18</td><td>Player         gp-gs         min         avg         fg-fga         fgs         3fg-fga         3fgs         ft-fta         ft%         off         def         tot         avg         pf         dq         a         to         bla           Washington, PJ         4-2         118         29.5         26-49         .531         3-7         .429         15-25         .600         9         23         32         8.0         9         0         5         11         8           Herro, Tyler         6-6         217         36.2         31-70         .443         7-25         .280         10-11         .909         4         22         26         4.3         7         0         20         10         2           Johnson, Keldon         6-6         181         30.2         29-66         .439         6-18         .333         10-15         .667         8         28         36         6.0         16         0         8         2           Travis, Reid         6-5         193         31.5         15-38         .395         2-11         .182         10-12         .833         7         17         24         4.0         16         0</td><td>Player         gp-gs         min         avg         fg-fga         fg%         3fg-fga         3fg%         ft-fta         ft%         off         def         tot         avg         tq         a         to bl         bl         st         st</td><td>Player         gp-gs         min         avg         fg-fga         fg%         3fg-fga         3fg%         ft-fta         ft%         off         def         tot         avg         pf         dq         a         tot         blk         stl         stl         vs           Washington, PJ         4-2         118         29.5         26-49         .531         3-7         .429         15-25         .600         9         23         32         8.0         9         0         5         11         8         4         70           Herro, Tyler         6-6         217         36.2         31-70         .443         7-25         .280         10-11         .909         4         22         26         4.3         7         0         20         10         2         7         79           Johnson, Keldon         6-6         181         30.2         29-66         .439         6-18         .333         15-20         .750         19         31         50         8.3         20         1         4         10         3         2         6           Hagans, Ashton         6-6         189         31.5         5-13         .385         <td< td=""></td<></td></td<>	Player         gp-gs         min         avg         fg-fga         fg%         3fg-fga         3fg%         ft-fta         ft%         off         def         tot         avg         pf         dq         a           Washington, PJ         4-2         118         29.5         26-49         .531         3-7         .429         15-25         .600         9         23         32         8.0         9         0         5           Herro, Tyler         6-6         217         36.2         31-70         .443         7-25         .280         10-11         .909         4         22         26         4.3         7         0         20           Johnson, Keldon         6-6         181         30.2         29-66         .439         6-18         .333         10-15         .667         8         28         36         6.0         16         0         8           Travis, Reid         6-5         193         31.5         15-38         .395         2-11         .182         10-12         .833         7         17         24         4.0         16         0         3           Richards, Nick         6-0         69         11.5         <	Player         gp-gs         min         avg         fg-fga         fg%         3fg-fga         3fg%         ft-fta         ft%         off         def         tot         avg         pf         dq         a         to           Washington, PJ         4-2         118         29.5         26-49         .531         3-7         .429         15-25         .600         9         23         32         8.0         9         0         5         11           Herro, Tyler         6-6         217         36.2         31-70         .443         7-25         .280         10-11         .909         4         22         26         4.3         7         0         20         10           Johnson, Keldon         6-6         181         30.2         29-66         .439         6-18         .333         10-15         .667         8         28         36         6.0         16         0         8         8           Travis, Reid         6-5         193         31.5         15-38         .395         2-11         .182         10-12         .833         7         17         24         4.0         16         0         3         18	Player         gp-gs         min         avg         fg-fga         fgs         3fg-fga         3fgs         ft-fta         ft%         off         def         tot         avg         pf         dq         a         to         bla           Washington, PJ         4-2         118         29.5         26-49         .531         3-7         .429         15-25         .600         9         23         32         8.0         9         0         5         11         8           Herro, Tyler         6-6         217         36.2         31-70         .443         7-25         .280         10-11         .909         4         22         26         4.3         7         0         20         10         2           Johnson, Keldon         6-6         181         30.2         29-66         .439         6-18         .333         10-15         .667         8         28         36         6.0         16         0         8         2           Travis, Reid         6-5         193         31.5         15-38         .395         2-11         .182         10-12         .833         7         17         24         4.0         16         0	Player         gp-gs         min         avg         fg-fga         fg%         3fg-fga         3fg%         ft-fta         ft%         off         def         tot         avg         tq         a         to bl         bl         st         st	Player         gp-gs         min         avg         fg-fga         fg%         3fg-fga         3fg%         ft-fta         ft%         off         def         tot         avg         pf         dq         a         tot         blk         stl         stl         vs           Washington, PJ         4-2         118         29.5         26-49         .531         3-7         .429         15-25         .600         9         23         32         8.0         9         0         5         11         8         4         70           Herro, Tyler         6-6         217         36.2         31-70         .443         7-25         .280         10-11         .909         4         22         26         4.3         7         0         20         10         2         7         79           Johnson, Keldon         6-6         181         30.2         29-66         .439         6-18         .333         15-20         .750         19         31         50         8.3         20         1         4         10         3         2         6           Hagans, Ashton         6-6         189         31.5         5-13         .385 <td< td=""></td<>

TEAM STATISTICS	UK	OPP
SCORING	425	372
Points per game	70.8	62.0
Scoring margin	+8.8	-
FIELD ĞOALŠ-ATT	158-330	128-339
Field goal pct	.479	.378
3 POINT FG-ATT	28-86	43-132
3-point FG pct	.326	.326
3-pt FG made per game	4.7	7.2
FREE THROWS-ATT	81-113	73-99
Free throw pct	.717	.737
F-Throws made per game	13.5	12.2
REBOUNDS	231	168
Rebounds per game	38.5	28.0
Rebounding margin	+10.5	-
ASSISTS	76	59
Assists per game	12.7	9.8
TURNOVERS	71	52
Turnovers per game	11.8	8.7
Turnover margin	-3.2	-
Assist/turnover ratio	1.1	1.1
STEALS	34	41
Steals per game	5.7	6.8
BLOCKS	22	20
Blocks per game	3.7	3.3
ATTENDANCE	0	102812
Home games-Avg/Game	0-0	0-0
Neutral site-Avg/Game	-	6-17135

Score by Periods	1st	2nd	OT	Totals
Kentucky	212	202	11	425
Opponents	160	195	17	372

	Date	Opponent		Score	Att.
6	3/15/19	vs Alabama	W	73-55	19575
6	3/16/19	vs #8/8 Tennessee	L	78-82	20933
7	3/21/19	vs Abilene Christian	W	79-44	13495
7	3/23/19	vs #19/19 Wofford	W	62-56	14250
8	3/29/19	vs #11/9 Houston	W	62-58	17385
8	3/31/19	vs #14/18 Auburn	Lot	71-77	17174

- \* = Conference game

  1 = Champions Classic | Indianapolis (Bankers Life Fieldhouse)

  2 = Ohio Valley Hardwood Showcase | Lexington, Ky. (Rupp Arena)

  3 = Citi Hoops Classic | New York (Madison Square Garden)

  4 = CBS Sports Classic | Chicago (United Center)

  5 = SEC/Big 12 Challenge | Lexington, Ky. (Rupp Arena)

  6 = SEC Tournament | Nashville, Tenn. (Bridgestone Arena)

  7 = NCAA Tournament | Jacksonville, Fla. (VyStar Veterans Memorial Arena)

  8 = NCAA Tournament | Kansas City, Mo. (Sprint Center)



# THE STAT CREW SYSTEM Kentucky Category Leaders (as of Apr 03, 2019) All games



Points	G	Pts	Pts/G	Scoring Average	G	Pts	Avg/G
Washington, PJ	35	531	15.2	Washington, PJ	35	531	15.2
Herro, Tyler	37	519	14.0	Herro, Tyler	37	519	14.0
Johnson, Keldon	37	498	13.5	Johnson, Keldon	37	498	13.5
Travis, Reid	32	359	11.2	Travis, Reid	32	359	11.2
Hagans, Ashton	37	284	7.7	Green, Quade	9	72	8.0
Quickley, Immanuel	37	193	5.2	Hagans, Ashton	37	284	7.7
Richards, Nick	37	147	4.0	Quickley, Immanuel	37	193	5.2
Montgomery, EJ	37	139	3.8	Richards, Nick	37	147	4.0
Green, Quade	9	72	8.0	Montgomery, EJ	37	139	3.8
Baker, Jemarl	28	64	2.3	Baker, Jemarl	28	64	2.3
Daker, Jeman	20	04	2.5	David, Jonny	10	0	0.0
				Davia, Johny	10	Ü	0.0
FG Percentage	FG	Att	<u>Pct</u>	Field Goal Attempts	G	Att	Att/G
Richards, Nick	49	82	.598	Herro, Tyler	37	403	10.9
Travis, Reid	124	231	.537	Johnson, Keldon	37	373	10.1
Washington, PJ	190	364	.522	Washington, PJ	35	364	10.4
Montgomery, EJ	60	125	.480	Travis, Reid	32	231	7.2
Hagans, Ashton	100	214	.467	Hagans, Ashton	37	214	5.8
Herro, Tyler	186	403	.462				
Johnson, Keldon	172	373	.461	Field Goals Made	G	Made	Made/G
Green, Quade	22	49	.449	Washington, PJ	35	190	5.4
Quickley, Immanuel	55	148	.372	Herro, Tyler	37	186	5.0
Baker, Jemarl	20	61	.328	Johnson, Keldon	37	172	4.6
				Travis, Reid	32	124	3.9
				Hagans, Ashton	37	100	2.7
					_		
3-Point Percentage	3FG	Att	Pct	3-Point FG Attempts	G	Att	Att/G
Washington, PJ	33	78	.423	Herro, Tyler	37	169	4.6
Green, Quade	11	26	.423	Johnson, Keldon	37	118	3.2
Johnson, Keldon	45	118	.381	Quickley, Immanuel	37	87	2.4
Herro, Tyler	60	169	.355	Washington, PJ	35	78	2.2
Quickley, Immanuel	30	87	.345	Hagans, Ashton	37	51	1.4
Baker, Jemarl	13	42	.310				
Hagans, Ashton	14	51	.275	3-Point FG Made	G	Made	Made/G
Travis, Reid	7	26	.269	Herro, Tyler	37	60	1.6
Montgomery, EJ	2	10	.200	Johnson, Keldon	37	45	1.2
				Washington, PJ	35	33	0.9
				Quickley, Immanuel	37	30	8.0
				Hagans, Ashton	37	14	0.4
Free Throw Percent	FG	Att	Pct	Free Throw Attempts	G	Att	Att/G
Herro, Tyler	87	93	.935	Washington, PJ	35	178	5.1
Green, Quade	17	19	.895	Johnson, Keldon	37	155	4.2
Quickley, Immanuel	53	64	.828	Travis, Reid	32	142	4.4
Hagans, Ashton	70	92	.761	Herro, Tyler	37	93	2.5
Baker, Jemarl			.733	Hagans, Ashton		93 92	
Travis, Reid	11 104	15 142	.733 .732	riayans, Ashlun	37	92	2.5
	104			Fron Throws Made	0	Mada	MadalC
Johnson, Keldon	109	155	.703	Free Throws Made	G	Made	Made/G
Richards, Nick	49	71 170	.690	Washington, PJ	35	118	3.4
Washington, PJ	118	178	.663	Johnson, Keldon	37	109	2.9
Montgomery, EJ	17	30	.567	Travis, Reid	32	104	3.3
				Herro, Tyler	37	87	2.4
				Hagans, Ashton	37	70	1.9



# THE STAT CREW SYSTEM Kentucky Category Leaders (as of Apr 03, 2019) All games



Washington, PJ         35         264         7.5         Hagans, Ashton         37         160         4.3           Travis, Reld         32         229         7.2         Herro, Tyler         37         91         2.5           Johnson, Keldon         37         217         5.9         Washington, PJ         35         63         1.8           Herro, Tyler         37         166         4.5         Johnson, Keldon         37         60         1.6           Montgomery, EJ         37         150         4.1         Quickley, Immanuel         37         44         1.2           Rebound Average         G         Reb         Avg/G         Steals         G         No.         StWG           Washington, PJ         35         264         7.5         Hagans, Ashton         37         40         1.1           Johnson, Keldon         37         217         5.9         Washington, PJ         35         29         0.8           Herro, Tyler         37         166         4.5         Johnson, Keldon         37         28         0.8           Montgomery, EJ         37         150         4.1         Montgomery, EJ         37         16         0.4 <th>Rebounds</th> <th>G</th> <th>Reb</th> <th>Reb/G</th> <th>Assists</th> <th>G</th> <th>No.</th> <th>Ast/G</th>	Rebounds	G	Reb	Reb/G	Assists	G	No.	Ast/G
Johnson, Keldon   37   217   5.9   Washington, PJ   35   63   1.8     Herro, Tyler   37   166   4.5   Johnson, Keldon   37   60   1.6     Montgomery, EJ   37   150   4.1   Quickley, Immanuel   37   44   1.2     Rebound Average   G   Reb   Avg/G   Steals   G   No.   Stl/G     Washington, PJ   35   264   7.5   Hagans, Ashton   37   61   1.6     Travis, Reid   32   229   7.2   Herro, Tyler   37   40   1.1     Johnson, Keldon   37   217   5.9   Washington, PJ   35   29   0.8     Herro, Tyler   37   166   4.5   Johnson, Keldon   37   28   0.8     Montgomery, EJ   37   150   4.1   Montgomery, EJ   37   16   0.4     Offensive Rebounds   G   No.   Avg/G   Blocked Shots   G   No.   Blk/G     Travis, Reid   32   87   2.7   Richards, Nick   37   47   1.3     Washington, PJ   35   81   2.3   Washington, PJ   35   43   1.2     Montgomery, EJ   37   62   1.7   Montgomery, EJ   37   38   1.0     Richards, Nick   37   57   1.5   Travis, Reid   32   23   0.7     Johnson, Keldon   37   49   1.3   Herro, Tyler   37   120   0.3      Defensive Rebounds   G   No.   Avg/G   Minutes   G   No.   Min/G     Washington, PJ   35   183   5.2   Herro, Tyler   37   1206   32.6     Johnson, Keldon   37   168   4.5   Johnson, Keldon   37   1137   30.7     Herro, Tyler   37   151   4.1   Hagans, Ashton   37   1054   29.5     Travis, Reid   32   142   4.4   Washington, PJ   35   1024   29.3     Montgomery, EJ   37   88   2.4   Travis, Reid   32   913   28.5      Fouls   G   No.   Per/G   Turnovers   G   No.   TO/G     Washington, PJ   35   86   2.5   Hagans, Ashton   37   94   2.5     Johnson, Keldon   37   83   2.2   Washington, PJ   35   69   2.0     Johnson, Keldon   37   38   2.2   Washington, PJ   35   69   2.0     Montgomery, EJ   35   86   2.5   Hagans, Ashton   37   94   2.5     Johnson, Keldon   37   83   2.2   Washington, PJ   35   69   2.0     Washington, PJ   35   86   2.5   Hagans, Ashton   37   94   2.5     Johnson, Keldon   37   38   2.2   Washington, PJ   35   69   2.0     Montgomery   35   36   2.5   Hagans, Ashton   37   94	Washington, PJ	35	264	7.5	Hagans, Ashton	37	160	4.3
Herro, Tyler   37   166   4.5   Johnson, Keldon   37   60   1.6   Montgomery, EJ   37   150   4.1   Quickley, Immanuel   37   44   1.2   Rebound Average   G   Reb   Avg/G   Steals   G   No.   Stl/G   Washington, PJ   35   264   7.5   Hagans, Ashton   37   61   1.6   1.6   Travis, Reid   32   229   7.2   Herro, Tyler   37   40   1.1   Johnson, Keldon   37   217   5.9   Washington, PJ   35   29   0.8   Herro, Tyler   37   166   4.5   Johnson, Keldon   37   28   0.8   Montgomery, EJ   37   150   4.1   Montgomery, EJ   37   16   0.4   Quickley, Immanuel   37   16   0.4   Quickley, Immanuel   37   16   0.4   Quickley, Immanuel   37   38   1.0   Richards, Nick   37   47   1.3   Mashington, PJ   35   81   2.3   Washington, PJ   35   43   1.2   Montgomery, EJ   37   62   1.7   Montgomery, EJ   37   38   1.0   Richards, Nick   37   57   1.5   Travis, Reid   32   23   0.7   Johnson, Keldon   37   49   1.3   Herro, Tyler   37   12   0.3   Defensive Rebounds   G   No.   Avg/G   Minutes   G   No.   Min/G   Minshington, PJ   35   81   3.5   Herro, Tyler   37   1206   32.6   Johnson, Keldon   37   168   4.5   Johnson, Keldon   37   1054   28.5   Travis, Reid   32   142   4.4   Washington, PJ   35   1024   29.3   Montgomery, EJ   37   88   2.4   Travis, Reid   32   913   28.5   Fouls   G   No.   Per/G   Turnovers   G   No.   To/G   Fouls   Fo	Travis, Reid	32	229	7.2	Herro, Tyler	37	91	2.5
Montgomery, EJ         37         150         4.1         Quickley, Immanuel         37         44         1.2           Rebound Average         G         Reb         Avg/G         Steals         G         No.         Stl/G           Washington, PJ         35         264         7.5         Hagans, Ashton         37         61         1.6           Travis, Reid         32         229         7.2         Herro, Tyler         37         40         1.1           Johnson, Keldon         37         217         5.9         Washington, PJ         35         29         0.8           Herro, Tyler         37         166         4.5         Johnson, Keldon         37         28         0.8           Montgomery, EJ         37         150         4.1         Montgomery, EJ         37         16         0.4           Offensive Rebounds         G         No.         Avg/G         Blocked Shots         G         No.         Blk/G           Travis, Reid         32         87         2.7         Richards, Nick         37         47         1.3           Washington, PJ         35         81         2.3         Washington, PJ         35         43         1.2 </td <td>Johnson, Keldon</td> <td>37</td> <td>217</td> <td>5.9</td> <td>Washington, PJ</td> <td>35</td> <td>63</td> <td>1.8</td>	Johnson, Keldon	37	217	5.9	Washington, PJ	35	63	1.8
Rebound Average         G         Reb         Avg/G         Steals         G         No.         Stl/G           Washington, PJ         35         264         7.5         Hagans, Ashton         37         61         1.6           Travis, Reid         32         229         7.2         Herro, Tyler         37         40         1.1           Johnson, Keldon         37         217         5.9         Washington, PJ         35         29         0.8           Herro, Tyler         37         166         4.5         Johnson, Keldon         37         28         0.8           Montgomery, EJ         37         150         4.1         Montgomery, EJ         37         16         0.4           Offensive Rebounds         G         No.         Avg/G         Blocked Shots         G         No.         Blocked Shots         G         No.         Blocked Shots         G         No.         Moltagonery, EJ         37         16         0.4           Washington, PJ         35         81         2.3         Washington, PJ         35         43         1.2           Montgomery, EJ         37         62         1.7         Montgomery, EJ         37         38	Herro, Tyler	37	166	4.5	Johnson, Keldon	37	60	1.6
Washington, PJ         35         264         7.5         Hagans, Ashton         37         61         1.6           Travis, Reid         32         229         7.2         Herro, Tyler         37         40         1.1           Johnson, Keldon         37         217         5.9         Washington, PJ         35         29         0.8           Herro, Tyler         37         166         4.5         Johnson, Keldon         37         28         0.8           Montgomery, EJ         37         150         4.1         Montgomery, EJ         37         16         0.4           Offensive Rebounds         G         No.         Avg/G         Blocked Shots         G         No.         Bl/G           Travis, Reid         32         87         2.7         Richards, Nick         37         47         1.3           Washington, PJ         35         81         2.3         Washington, PJ         35         43         1.2           Rohtgomery, EJ         37         62         1.7         Montgomery, EJ         37         38         1.0           Richards, Nick         37         57         1.5         Travis, Reid         32         23         0.7	Montgomery, EJ	37	150	4.1	Quickley, Immanuel	37	44	1.2
Travis, Reid         32         229         7.2         Herro, Tyler         37         40         1.1           Johnson, Keldon         37         217         5.9         Washington, PJ         35         29         0.8           Herro, Tyler         37         166         4.5         Johnson, Keldon         37         28         0.8           Montgomery, EJ         37         150         4.1         Montgomery, EJ         37         16         0.4           Offensive Rebounds         G         No.         Avg/G         Blocked Shots         G         No.         More         13         12         1.3         1.3         1.2         No.         More         1.3         1.2         1.3         1.2         No.         No.         No.         1.2         1.3         1.2         1.3	Rebound Average	G	Reb	Avg/G	Steals	G	No.	StI/G
Johnson, Keldon   37   217   5.9   Washington, PJ   35   29   0.8     Herro, Tyler   37   166   4.5   Johnson, Keldon   37   28   0.8     Montgomery, EJ   37   150   4.1   Montgomery, EJ   37   16   0.4     Offensive Rebounds   G   No.   Avg/G   Blocked Shots   G   No.   Blk/G     Travis, Reid   32   87   2.7   Richards, Nick   37   47   1.3     Washington, PJ   35   81   2.3   Washington, PJ   35   43   1.2     Montgomery, EJ   37   62   1.7   Montgomery, EJ   37   38   1.0     Richards, Nick   37   57   1.5   Travis, Reid   32   23   0.7     Johnson, Keldon   37   49   1.3   Herro, Tyler   37   12   0.3      Defensive Rebounds   G   No.   Avg/G   Minutes   G   No.   Min/G     Washington, PJ   35   183   5.2   Herro, Tyler   37   1206   32.6     Johnson, Keldon   37   168   4.5   Johnson, Keldon   37   1137   30.7     Herro, Tyler   37   151   4.1   Hagans, Ashton   37   1054   28.5     Travis, Reid   32   142   4.4   Washington, PJ   35   1024   29.3     Montgomery, EJ   37   88   2.4   Travis, Reid   32   913   28.5      Fouls   G   No.   Per/G   Turnovers   G   No.   TO/G     Washington, PJ   35   86   2.5   Hagans, Ashton   37   94   2.5     Johnson, Keldon   37   38   2.2   Washington, PJ   35   69   2.0	Washington, PJ	35	264	7.5	Hagans, Ashton	37	61	1.6
Johnson, Keldon   37   217   5.9   Washington, PJ   35   29   0.8     Herro, Tyler   37   166   4.5   Johnson, Keldon   37   28   0.8     Montgomery, EJ   37   150   4.1   Montgomery, EJ   37   16   0.4     Offensive Rebounds   G   No.   Avg/G   Blocked Shots   G   No.   Blk/G     Travis, Reid   32   87   2.7   Richards, Nick   37   47   1.3     Washington, PJ   35   81   2.3   Washington, PJ   35   43   1.2     Montgomery, EJ   37   62   1.7   Montgomery, EJ   37   38   1.0     Richards, Nick   37   57   1.5   Travis, Reid   32   23   0.7     Johnson, Keldon   37   49   1.3   Herro, Tyler   37   12   0.3      Defensive Rebounds   G   No.   Avg/G   Minutes   G   No.   Min/G     Washington, PJ   35   183   5.2   Herro, Tyler   37   1206   32.6     Johnson, Keldon   37   168   4.5   Johnson, Keldon   37   1137   30.7     Herro, Tyler   37   151   4.1   Hagans, Ashton   37   1054   28.5     Travis, Reid   32   142   4.4   Washington, PJ   35   1024   29.3     Montgomery, EJ   37   88   2.4   Travis, Reid   32   913   28.5      Fouls   G   No.   Per/G   Turnovers   G   No.   TO/G     Washington, PJ   35   86   2.5   Hagans, Ashton   37   94   2.5     Johnson, Keldon   37   38   2.2   Washington, PJ   35   69   2.0	Travis, Reid	32	229	7.2	Herro, Tyler	37	40	1.1
Montgomery, EJ         37         150         4.1         Montgomery, EJ Quickley, Immanuel         37         16         0.4           Offensive Rebounds         G         No.         Avg/G         Blocked Shots         G         No.         Blk/G           Travis, Reid         32         87         2.7         Richards, Nick         37         47         1.3           Washington, PJ         35         81         2.3         Washington, PJ         35         43         1.2           Montgomery, EJ         37         62         1.7         Montgomery, EJ         37         38         1.0           Richards, Nick         37         57         1.5         Travis, Reid         32         23         0.7           Johnson, Keldon         37         49         1.3         Herro, Tyler         37         12         0.3           Defensive Rebounds         G         No.         Avg/G         Minutes         G         No.         Min/G           Washington, PJ         35         183         5.2         Herro, Tyler         37         1206         32.6           Johnson, Keldon         37         168         4.5         Johnson, Keldon         37         1137<	Johnson, Keldon	37	217	5.9		35	29	0.8
Offensive Rebounds         G         No.         Avg/G         Blocked Shots         G         No.         Blk/G           Travis, Reid         32         87         2.7         Richards, Nick         37         47         1.3           Washington, PJ         35         81         2.3         Washington, PJ         35         43         1.2           Montgomery, EJ         37         62         1.7         Montgomery, EJ         37         38         1.0           Richards, Nick         37         57         1.5         Travis, Reid         32         23         0.7           Johnson, Keldon         37         49         1.3         Herro, Tyler         37         12         0.3           Defensive Rebounds         G         No.         Avg/G         Minutes         G         No.         Min/G           Washington, PJ         35         183         5.2         Herro, Tyler         37         1206         32.6           Johnson, Keldon         37         168         4.5         Johnson, Keldon         37         1054         28.5           Travis, Reid         32         142         4.4         Washington, PJ         35         1024         2	Herro, Tyler	37	166	4.5	Johnson, Keldon	37	28	0.8
Offensive Rebounds         G         No.         Avg/G         Blocked Shots         G         No.         Blk/G           Travis, Reid         32         87         2.7         Richards, Nick         37         47         1.3           Washington, PJ         35         81         2.3         Washington, PJ         35         43         1.2           Montgomery, EJ         37         62         1.7         Montgomery, EJ         37         38         1.0           Richards, Nick         37         57         1.5         Travis, Reid         32         23         0.7           Johnson, Keldon         37         49         1.3         Herro, Tyler         37         12         0.3           Defensive Rebounds         G         No.         Avg/G         Minutes         G         No.         Min/G           Washington, PJ         35         183         5.2         Herro, Tyler         37         1206         32.6           Johnson, Keldon         37         168         4.5         Johnson, Keldon         37         1137         30.7           Herro, Tyler         37         151         4.1         Hagans, Ashton         37         1054         2	Montgomery, EJ	37	150	4.1	Montgomery, EJ	37	16	0.4
Travis, Reid         32         87         2.7         Richards, Nick         37         47         1.3           Washington, PJ         35         81         2.3         Washington, PJ         35         43         1.2           Montgomery, EJ         37         62         1.7         Montgomery, EJ         37         38         1.0           Richards, Nick         37         57         1.5         Travis, Reid         32         23         0.7           Johnson, Keldon         37         49         1.3         Herro, Tyler         37         12         0.3           Defensive Rebounds         G         No.         Avg/G         Minutes         G         No.         Min/G           Washington, PJ         35         183         5.2         Herro, Tyler         37         1206         32.6           Johnson, Keldon         37         168         4.5         Johnson, Keldon         37         1137         30.7           Herro, Tyler         37         151         4.1         Hagans, Ashton         37         1054         28.5           Travis, Reid         32         142         4.4         Washington, PJ         35         1024         29.3 </td <td></td> <td></td> <td></td> <td></td> <td>Quickley, Immanuel</td> <td>37</td> <td>16</td> <td>0.4</td>					Quickley, Immanuel	37	16	0.4
Travis, Reid         32         87         2.7         Richards, Nick         37         47         1.3           Washington, PJ         35         81         2.3         Washington, PJ         35         43         1.2           Montgomery, EJ         37         62         1.7         Montgomery, EJ         37         38         1.0           Richards, Nick         37         57         1.5         Travis, Reid         32         23         0.7           Johnson, Keldon         37         49         1.3         Herro, Tyler         37         12         0.3           Defensive Rebounds         G         No.         Avg/G         Minutes         G         No.         Min/G           Washington, PJ         35         183         5.2         Herro, Tyler         37         1206         32.6           Johnson, Keldon         37         168         4.5         Johnson, Keldon         37         1137         30.7           Herro, Tyler         37         151         4.1         Hagans, Ashton         37         1054         28.5           Travis, Reid         32         142         4.4         Washington, PJ         35         1024         29.3 </td <td>Offensive Rebounds</td> <td>G</td> <td>No.</td> <td>Avg/G</td> <td>Blocked Shots</td> <td>G</td> <td>No.</td> <td>Blk/G</td>	Offensive Rebounds	G	No.	Avg/G	Blocked Shots	G	No.	Blk/G
Montgomery, EJ         37         62         1.7         Montgomery, EJ         37         38         1.0           Richards, Nick         37         57         1.5         Travis, Reid         32         23         0.7           Johnson, Keldon         37         49         1.3         Herro, Tyler         37         12         0.3           Defensive Rebounds         G         No.         Avg/G         Minutes         G         No.         Min/G           Washington, PJ         35         183         5.2         Herro, Tyler         37         1206         32.6           Johnson, Keldon         37         168         4.5         Johnson, Keldon         37         1137         30.7           Herro, Tyler         37         151         4.1         Hagans, Ashton         37         1054         28.5           Travis, Reid         32         142         4.4         Washington, PJ         35         1024         29.3           Montgomery, EJ         37         88         2.4         Travis, Reid         32         913         28.5           Fouls         G         No.         Per/G         Turnovers         G         No.         TO/G     <	Travis, Reid	32	87		Richards, Nick	37		
Montgomery, EJ         37         62         1.7         Montgomery, EJ         37         38         1.0           Richards, Nick         37         57         1.5         Travis, Reid         32         23         0.7           Johnson, Keldon         37         49         1.3         Herro, Tyler         37         12         0.3           Defensive Rebounds         G         No.         Avg/G         Minutes         G         No.         Min/G           Washington, PJ         35         183         5.2         Herro, Tyler         37         1206         32.6           Johnson, Keldon         37         168         4.5         Johnson, Keldon         37         1137         30.7           Herro, Tyler         37         151         4.1         Hagans, Ashton         37         1054         28.5           Travis, Reid         32         142         4.4         Washington, PJ         35         1024         29.3           Montgomery, EJ         37         88         2.4         Travis, Reid         32         913         28.5           Fouls         G         No.         Per/G         Turnovers         G         No.         TO/G     <	Washington, PJ	35	81	2.3	Washington, PJ	35	43	1.2
Richards, Nick         37         57         1.5         Travis, Reid         32         23         0.7           Johnson, Keldon         37         49         1.3         Herro, Tyler         37         12         0.3           Defensive Rebounds         G         No.         Avg/G         Minutes         G         No.         Min/G           Washington, PJ         35         183         5.2         Herro, Tyler         37         1206         32.6           Johnson, Keldon         37         168         4.5         Johnson, Keldon         37         1137         30.7           Herro, Tyler         37         151         4.1         Hagans, Ashton         37         1054         28.5           Travis, Reid         32         142         4.4         Washington, PJ         35         1024         29.3           Montgomery, EJ         37         88         2.4         Travis, Reid         32         913         28.5           Fouls         G         No.         Per/G         Turnovers         G         No.         TO/G           Washington, PJ         35         86         2.5         Hagans, Ashton         37         94         2.5     <	•	37	62	1.7	•	37	38	1.0
Defensive Rebounds         G         No.         Avg/G         Minutes         G         No.         Min/G           Washington, PJ         35         183         5.2         Herro, Tyler         37         1206         32.6           Johnson, Keldon         37         168         4.5         Johnson, Keldon         37         1137         30.7           Herro, Tyler         37         151         4.1         Hagans, Ashton         37         1054         28.5           Travis, Reid         32         142         4.4         Washington, PJ         35         1024         29.3           Montgomery, EJ         37         88         2.4         Travis, Reid         32         913         28.5           Fouls         G         No.         Per/G         Turnovers         G         No.         TO/G           Washington, PJ         35         86         2.5         Hagans, Ashton         37         94         2.5           Johnson, Keldon         37         83         2.2         Washington, PJ         35         69         2.0		37	57	1.5		32	23	0.7
Washington, PJ         35         183         5.2         Herro, Tyler         37         1206         32.6           Johnson, Keldon         37         168         4.5         Johnson, Keldon         37         1137         30.7           Herro, Tyler         37         151         4.1         Hagans, Ashton         37         1054         28.5           Travis, Reid         32         142         4.4         Washington, PJ         35         1024         29.3           Montgomery, EJ         37         88         2.4         Travis, Reid         32         913         28.5           Fouls         G         No.         Per/G         Turnovers         G         No.         TO/G           Washington, PJ         35         86         2.5         Hagans, Ashton         37         94         2.5           Johnson, Keldon         37         83         2.2         Washington, PJ         35         69         2.0	Johnson, Keldon	37	49	1.3	Herro, Tyler	37	12	0.3
Johnson, Keldon         37         168         4.5         Johnson, Keldon         37         1137         30.7           Herro, Tyler         37         151         4.1         Hagans, Ashton         37         1054         28.5           Travis, Reid         32         142         4.4         Washington, PJ         35         1024         29.3           Montgomery, EJ         37         88         2.4         Travis, Reid         32         913         28.5           Fouls         G         No.         Per/G         Turnovers         G         No.         TO/G           Washington, PJ         35         86         2.5         Hagans, Ashton         37         94         2.5           Johnson, Keldon         37         83         2.2         Washington, PJ         35         69         2.0	Defensive Rebounds	G	No.	Avg/G	Minutes	G	No.	Min/G
Johnson, Keldon         37         168         4.5         Johnson, Keldon         37         1137         30.7           Herro, Tyler         37         151         4.1         Hagans, Ashton         37         1054         28.5           Travis, Reid         32         142         4.4         Washington, PJ         35         1024         29.3           Montgomery, EJ         37         88         2.4         Travis, Reid         32         913         28.5           Fouls         G         No.         Per/G         Turnovers         G         No.         TO/G           Washington, PJ         35         86         2.5         Hagans, Ashton         37         94         2.5           Johnson, Keldon         37         83         2.2         Washington, PJ         35         69         2.0		35	183		Herro, Tyler	37	1206	32.6
Travis, Reid         32         142         4.4         Washington, PJ         35         1024         29.3           Montgomery, EJ         37         88         2.4         Travis, Reid         32         913         28.5           Fouls         G         No.         Per/G         Turnovers         G         No.         TO/G           Washington, PJ         35         86         2.5         Hagans, Ashton         37         94         2.5           Johnson, Keldon         37         83         2.2         Washington, PJ         35         69         2.0	Johnson, Keldon	37	168	4.5	Johnson, Keldon	37	1137	30.7
Travis, Reid         32         142         4.4         Washington, PJ         35         1024         29.3           Montgomery, EJ         37         88         2.4         Travis, Reid         32         913         28.5           Fouls         G         No.         Per/G         Turnovers         G         No.         TO/G           Washington, PJ         35         86         2.5         Hagans, Ashton         37         94         2.5           Johnson, Keldon         37         83         2.2         Washington, PJ         35         69         2.0	Herro, Tyler	37	151	4.1	Hagans, Ashton	37	1054	28.5
Montgomery, EJ         37         88         2.4         Travis, Reid         32         913         28.5           Fouls         G         No.         Per/G         Turnovers         G         No.         TO/G           Washington, PJ         35         86         2.5         Hagans, Ashton         37         94         2.5           Johnson, Keldon         37         83         2.2         Washington, PJ         35         69         2.0	-	32	142	4.4		35	1024	29.3
Washington, PJ         35         86         2.5         Hagans, Ashton         37         94         2.5           Johnson, Keldon         37         83         2.2         Washington, PJ         35         69         2.0	Montgomery, EJ	37	88	2.4	•	32	913	28.5
Washington, PJ         35         86         2.5         Hagans, Ashton         37         94         2.5           Johnson, Keldon         37         83         2.2         Washington, PJ         35         69         2.0	Fouls	G	No.	Per/G	Turnovers	G	No.	TO/G
Johnson, Keldon         37         83         2.2         Washington, PJ         35         69         2.0	Washington, PJ		86		Hagans, Ashton			
	•	37	83	2.2	•	35	69	2.0
Travis, Reid 32 81 2.5 Johnson, Keldon 37 60 1.6	Travis, Reid	32	81	2.5	Johnson, Keldon	37	60	1.6
Montgomery, EJ 37 79 2.1 Herro, Tyler 37 60 1.6	Montgomery, EJ	37	79	2.1	Herro, Tyler	37	60	1.6
Richards, Nick 37 76 2.1 Travis, Reid 32 51 1.6		37	76	2.1	•	32	51	1.6
Foulouts G No.	Foulouts	G	No.					
Washington, PJ 35 3								
Johnson, Keldon 37 3	•							
Richards, Nick 37 2								
Travis, Reid 32 2								



# THE STAT CREW SYSTEM Kentucky Opponent Game-by-Game (as of Apr 03, 2019) All games



## OPPONENT STATISTICS

				Total		3-Point	ers	Free thr	rows		Rebou	ınds								
Opponent	Date	Score		fg-fga	pct	3fg-fga	pct	ft-fta	pct	off	def	tot	avg	pf	a	t/o	blk	stl	pts	avg
vs #4/3 Duke	11/6/18	84-118	L	43-79	.544	12-26	.462	20-29	.690	13	25	38	38.0	26	22	4	3	10	118	118.0
SOUTHERN ILLINOIS	11/9/18	71-59	W	23-56	.411	5-16	.313	8-12	.667	7	12	19	28.5	24	13	13	2	7	59	88.5
NORTH DAKOTA	11/14/18	96-58	W	19-48	.396	7-19	.368	13-18	.722	5	10	15	24.0	19	8	20	5	5	58	78.3
VMI	11/18/18	92-82	W	29-62	.468	19-38	.500	5-5	1.000	6	16	22	23.5	26	14	13	1	2	82	79.2
WINTHROP	11/21/18	87-74	W	28-59	.475	13-28	.464	5-8	.625	2	20	22	23.2	21	16	19	0	4	74	78.2
TENNESSEE STATE	11/23/18	77-62	W	22-54	.407	6-16	.375	12-19	.632	10	18	28	24.0	29	11	19	1	5	62	75.5
MONMOUTH	11/28/18	90-44	W	16-58	.276	2-16	.125	10-16	.625	13	12	25	24.1	21	4	16	2	6	44	71.0
UNCG	12/1/18	78-61	W	24-67	.358	7-20	.350	6-10	.600	12	18	30	24.9	17	7	11	3	8	61	69.8
vs Seton Hall	12/8/18	83-84	Lot	27-59	.458	11-26	.423	19-26	.731	10	25	35	26.0	25	15	16	5	8	84	71.3
UTAH	12/15/18	88-61	W	24-54	.444	7-23	.304	6-8	.750	13	18	31	26.5	15	12	18	2	2	61	70.3
vs #9/10 North Carolina	12/22/18	80-72	W	27-63	.429	7-18	.389	11-16	.688	5	28	33	27.1	19	18	18	3	8	72	70.5
at RV/RV Louisville	12/29/18	71-58	W	20-55	.364	5-20	.250	13-19	.684	13	20	33	27.6	12	7	12	2	5	58	69.4
at Alabama	1/5/19	75-77	L	27-59	.458	10-23	.435	13-17	.765	7	33	40	28.5	16	14	17	4	2	77	70.0
TEXAS A&M	1/8/19	85-74	W	27-56	.482	8-17	.471	12-13	.923	8	21	29	28.6	19	8	19	3	8	74	70.3
VANDERBILT	1/12/19	56-47	W	17-47	.362	7-25	.280	6-12	.500	7	14	21	28.1	14	6	12	4	4	47	68.7
at Georgia	1/15/19	69-49	W	17-56	.304	4-27	.148	11-16	.688	12	23	35	28.5	15	12	14	4	5	49	67.5
at #14/12 Auburn	1/19/19	82-80	W	26-56	.464	13-30	.433	15-20	.750	7	19	26	28.4	25	17	11	4	5	80	68.2
#22/22 MISSISSIPPI STAT	1/22/19	76-55	W	19-61	.311	3-20	.150	14-18	.778	15	21	36	28.8	18	5	15	6	8	55	67.5
#9/10 KANSAS	1/26/19	71-63	W	23-63	.365	9-23	.391	8-11	.727	9	27	36	29.2	21	9	8	2	4	63	67.3
at Vanderbilt	1/29/19	87-52	W	17-46	.370	9-24	.375	9-18	.500	9	20	29	29.2	19	10	20	3	2	52	66.5
at Florida	2/2/19	65-54	W	22-63	.349	5-19	.263	5-10	.500	12	22	34	29.4	15	7	9	6	7	54	65.9
SOUTH CAROLINA	2/5/19	76-48	W	19-53	.358	5-17	.294	5-14	.357	9	18	27	29.3	19	10	19	2	6	48	65.1
at RV/#21 Mississippi State	2/9/19	71-67	W	23-53	.434	7-16	.438	14-18	.778	8	20	28	29.2	19	7	9	6	7	67	65.2
#19/21 LSU	2/12/19	71-73	L	24-56	.429	6-21	.286	19-22	.864	9	23	32	29.3	17	11	8	4	8	73	65.5
#1/1 TENNESSEE	2/16/19	86-69	W	24-59	.407	7-25	.280	14-18	.778	9	17	26	29.2	25	11	9	1	4	69	65.6
at Missouri	2/19/19	66-58	W	22-59	.373	9-27	.333	5-7	.714	16	18	34	29.4	21	11	12	0	4	58	65.3
RV/RV AUBURN	2/23/19	80-53	W	19-58	.328	8-27	.296	7-11	.636	8	16	24	29.2	12	8	9	1	6	53	64.9
ARKANSAS	2/26/19	70-66	W	23-61	.377	10-20	.500	10-15	.667	10	17	27	29.1	23	14	7	3	7	66	64.9
at #7/7 Tennessee	3/2/19	52-71	L	27-62	.435	8-22	.364	9-14	.643	8	28	36	29.3	22	15	5	5	8	71	65.1
at Ole Miss	3/5/19	80-76	W	24-59	.407	8-25	.320	20-22	.909	10	27	37	29.6	20	14	9	3	4	76	65.5
NR/RV FLORIDA	3/9/19	66-57	W	24-54	.444	3-18	.167	6-11	.545	5	18	23	29.4	21	14	6	2	5	57	65.2
vs Alabama	3/15/19	73-55	W	17-56	.304	6-18	.333	15-19	.789	11	21	32	29.5	15	8	11	3	7	55	64.9
vs #8/8 Tennessee	3/16/19	78-82	L	26-56	.464	10-21	.476	20-25	.800	10	19	29	29.5	18	13	6	4	6	82	65.4
vs Abilene Christian	3/21/19	79-44	W	17-53	.321	5-23	.217	5-10	.500	3	14	17	29.1	16	9	10	3	9	44	64.8
vs #19/19 Wofford	3/23/19	62-56	W	21-56	.375	8-27	.296	6-9	.667	9	21	30	29.1	17	10	9	2	3	56	64.5
vs #11/9 Houston	3/29/19	62-58	W	21-53	.396	7-20	.350	9-12	.750	8	15	23	28.9	23	11	7	1	6	58	64.4
vs #14/18 Auburn	3/31/19	71-77	Lot	26-65	.400	7-23	.304	18-24	.750	12	25	37	29.2	21	8	9	7	10	77	64.7
Opponents		2394		854-2134	.400	283-824	.343	403-572	.705	340	739	1079	29.2	725	409	449	112	215	2394	64.7
Kentucky		2806		978-2050	.477	215-607	.354	635-859	.739	430	995	1425	38.5	602	501	466	176	220	2806	75.8

Games played: 37 Points/game: 64.7 FG Pct: 40.0 3FG Pct: 34.3 FT Pct: 70.5 Rebounds/game: 29.2 Assists/game: 11.1 Turnovers/game: 12.1 Assist/turnover ratio: 0.9 Steals/game: 5.8

Blocks/game: 3.0



# THE STAT CREW SYSTEM Kentucky Team High/Low Analysis (as of Apr 03, 2019) All games



# Kentucky - TEAM GAME HIGHS

POINTS	96		NORTH DAKOTA (11/14/18)
	92		VMI (11/18/18)
	90		MONMOUTH (11/28/18)
	88		UTAH (12/15/18)
	87		at Vanderbilt (1/29/19)
	87		WINTHROP (11/21/18)
FIELD GOALS MADE	34		UTAH (12/15/18)
	33		NORTH DAKOTA (11/14/18)
FIELD GOAL ATTEMPTS	65		at Alabama (1/5/19)
	65		vs #9/10 North Carolina (12/22/18)
FIELD GOAL PERCENTAGE	.586	(34-58)	UTAH (12/15/18)
	.566	(30-53)	MONMOUTH (11/28/18)
3 PT FIELD GOALS MADE	12		UTAH (12/15/18)
	11		RV/RV AUBURN (2/23/19)
3 PT FG ATTEMPTS	26		vs #9/10 North Carolina (12/22/18)
	24		RV/RV AUBURN (2/23/19)
	24		MONMOUTH (11/28/18)
3 PT FG PERCENTAGE	.588	(10-17)	at Vanderbilt (1/29/19)
	.571	(12-21)	UTAH (12/15/18)
FREE THROWS MADE	29	, ,	VMI (11/18/18)
	28		vs #4/3 Duke (11/6/18)
FREE THROW ATTEMPTS	41		TENNESSEE STATE (11/23/18)
	38		vs #4/3 Duke (11/6/18)
FREE THROW PERCENTAGE	.913	(21-23)	TEXAS A&M (1/8/19)
	.870	(20-23)	MONMOUTH (11/28/18)
REBOUNDS	50	, ,	SOUTH CAROLINA (2/5/19)
	49		#9/10 KANSAS (1/26/19)
ASSISTS	24		vs #9/10 North Carolina (12/22/18)
	20		WINTHROP (11/21/18)
STEALS	12		vs #9/10 North Carolina (12/22/18)
5 . 225	12		NORTH DAKOTA (11/14/18)
BLOCKED SHOTS	11		vs Alabama (3/15/19)
220 0.122 0.10.10	8		#9/10 KANSAS (1/26/19)
	8		#22/22 MISSISSIPPI STATE (1/22/19)
	8		at RV/RV Louisville (12/29/18)
	8		vs #9/10 North Carolina (12/22/18)
TURNOVERS	19		WINTHROP (11/21/18)
TORRIVOVERS	19		SOUTHERN ILLINOIS (11/9/18)
FOULS	25		vs #4/3 Duke (11/6/18)
. 0020	21		at RV/RV Louisville (12/29/18)
	21		vs Seton Hall (12/8/18)
	۷.		10 00ton ridii (12/0/10)



# THE STAT CREW SYSTEM Kentucky High/Low Analysis (as of Apr 03, 2019) All games



# Opponent - GAME HIGHS

			(1) 10 To 1 (1) (1) (1)
POINTS	118		vs #4/3 Duke (11/6/18)
	84		vs Seton Hall (12/8/18)
	82		vs #8/8 Tennessee (3/16/19)
	82		VMI (11/18/18)
	80		at #14/12 Auburn (1/19/19)
FIELD GOALS MADE	43		vs #4/3 Duke (11/6/18)
	29		VMI (11/18/18)
FIELD GOAL ATTEMPTS	79		vs #4/3 Duke (11/6/18)
	67		UNCG (12/1/18)
FIELD GOAL PERCENTAGE	.544	(43-79)	vs #4/3 Duke (11/6/18)
	.482	(27-56)	TEXAS A&M (1/8/19)
3 PT FIELD GOALS MADE	19		VMI (11/18/18)
	13		at #14/12 Auburn (1/19/19)
	13		WINTHROP (11/21/18)
3 PT FG ATTEMPTS	38		VMI (11/18/18)
	30		at #14/12 Auburn (1/19/19)
3 PT FG PERCENTAGE	.500	(19-38)	VMI (11/18/18)
	.500	(10-20)	ARKANSAS (2/26/19)
FREE THROWS MADE	20		vs #8/8 Tennessee (3/16/19)
	20		at Ole Miss (3/5/19)
	20		vs #4/3 Duke (11/6/18)
FREE THROW ATTEMPTS	29		vs #4/3 Duke (11/6/18)
	26		vs Seton Hall (12/8/18)
FREE THROW PERCENTAGE	1.000	(5-5)	VMI (11/18/18)
	.923	(12-13)	TEXAS A&M (1/8/19)
REBOUNDS	40	, ,	at Alabama (1/5/19)
	38		vs #4/3 Duke (11/6/18)
ASSISTS	22		vs #4/3 Duke (11/6/18)
	18		vs #9/10 North Carolina (12/22/18)
STEALS	10		vs #14/18 Auburn (3/31/19)
	10		vs #4/3 Duke (11/6/18)
BLOCKED SHOTS	7		vs #14/18 Auburn (3/31/19)
	6		at RV/#21 Mississippi State (2/9/19)
	6		at Florida (2/2/19)
	6		#22/22 MISSISSIPPI STATE (1/22/19)
TURNOVERS	20		at Vanderbilt (1/29/19)
. 61.116 12.116	20		NORTH DAKOTA (11/14/18)
FOULS	29		TENNESSEE STATE (11/23/18)
. 5525	26		VMI (11/18/18)
	26		vs #4/3 Duke (11/6/18)
	20		10 % 110 Dano (1 1101 10)



# THE STAT CREW SYSTEM Kentucky High/Low Analysis (as of Apr 03, 2019) All games



# Kentucky - GAME LOWS

POINTS	52		at #7/7 Tennessee (3/2/19)
	56		VANDERBILT (1/12/19)
	62		vs #19/19 Wofford (3/23/19)
	62		vs #11/9 Houston (3/29/19)
	65		at Florida (2/2/19)
FIELD GOALS MADE	14		at #7/7 Tennessee (3/2/19)
	19		NR/RV FLORIDA (3/9/19)
FIELD GOAL ATTEMPTS	42		at Missouri (2/19/19)
	42		ARKANSAS (2/26/19)
FIELD GOAL PERCENTAGE	.318	(14-44)	at #7/7 Tennessee (3/2/19)
	.391	(25-64)	#9/10 KANSAS (1/26/19)
3 PT FIELD GOALS MADE	2		NR/RV FLORIDA (3/9/19)
	3		vs #19/19 Wofford (3/23/19)
3 PT FG ATTEMPTS	7		NR/RV FLORIDA (3/9/19)
	9		at Ole Miss (3/5/19)
3 PT FG PERCENTAGE	.222	(4-18)	#9/10 KANSAS (1/26/19)
	.231	(3-13)	vs #19/19 Wofford (3/23/19)
FREE THROWS MADE	7		at RV/RV Louisville (12/29/18)
	8		UTAH (12/15/18)
	8		VANDERBILT (1/12/19)
FREE THROW ATTEMPTS	11		at RV/RV Louisville (12/29/18)
	11		at Georgia (1/15/19)
FREE THROW PERCENTAGE	.571	(8-14)	VANDERBILT (1/12/19)
	.571	(12-21)	vs #14/18 Auburn (3/31/19)
REBOUNDS	23		UTAH (12/15/18)
	28		TEXAS A&M (1/8/19)
	28		at Missouri (2/19/19)
ASSISTS	8		TENNESSEE STATE (11/23/18)
	9		NR/RV FLORIDA (3/9/19)
	9		vs #19/19 Wofford (3/23/19)
STEALS	1		vs #4/3 Duke (11/6/18)
	3		vs Seton Hall (12/8/18)
	3		#19/21 LSU (2/12/19)
	3		at Missouri (2/19/19)
	3		at #7/7 Tennessee (3/2/19)
	3		NR/RV FLORIDA (3/9/19)
BLOCKED SHOTS	1		at Alabama (1/5/19)
	1		SOUTH CAROLINA (2/5/19)
	1		#19/21 LSU (2/12/19)
	1		vs Abilene Christian (3/21/19)
	1		vs #19/19 Wofford (3/23/19)
TURNOVERS	6		UTAH (12/15/18)
	7		at Vanderbilt (1/29/19)
	7		at Ole Miss (3/5/19)
FOULS	10		UTAH (12/15/18)
	10		RV/RV AUBURN (2/23/19)



# THE STAT CREW SYSTEM Kentucky High/Low Analysis (as of Apr 03, 2019) All games



# Opponent - GAME LOWS

POINTS	44		MONMOUTH (11/28/18)
	44		vs Abilene Christian (3/21/19)
	47		VANDERBILT (1/12/19)
	48		SOUTH CAROLINA (2/5/19)
	49		at Georgia (1/15/19)
FIELD GOALS MADE	16		MONMOUTH (11/28/18)
	17		VANDERBILT (1/12/19)
	17		at Georgia (1/15/19)
	17		at Vanderbilt (1/29/19)
	17		vs Alabama (3/15/19)
	17		vs Abilene Christian (3/21/19)
FIELD GOAL ATTEMPTS	46		at Vanderbilt (1/29/19)
	47		VANDERBILT (1/12/19)
FIELD GOAL PERCENTAGE	.276	(16-58)	MONMOUTH (11/28/18)
	.304	(17-56)	at Georgia (1/15/19)
	.304	(17-56)	vs Alabama (3/15/19)
3 PT FIELD GOALS MADE	2		MONMOUTH (11/28/18)
	3		#22/22 MISSISSIPPI STATE (1/22/19)
	3		NR/RV FLORIDA (3/9/19)
3 PT FG ATTEMPTS	16		SOUTHERN ILLINOIS (11/9/18)
	16		TENNESSEE STATE (11/23/18)
	16		MONMOUTH (11/28/18)
	16		at RV/#21 Mississippi State (2/9/19)
3 PT FG PERCENTAGE	.125	(2-16)	MONMOUTH (11/28/18)
	.148	(4-27)	at Georgia (1/15/19)
FREE THROWS MADE	5		VMI (11/18/18)
	5		WINTHROP (11/21/18)
	5		at Florida (2/2/19)
	5		SOUTH CAROLINA (2/5/19)
	5		at Missouri (2/19/19)
	5		vs Abilene Christian (3/21/19)
FREE THROW ATTEMPTS	5		VMI (11/18/18)
	7		at Missouri (2/19/19)
FREE THROW PERCENTAGE	.357	(5-14)	SOUTH CAROLINA (2/5/19)
	.500	(5-10)	at Florida (2/2/19)
	.500	(5-10)	vs Abilene Christian (3/21/19)
	.500	(6-12)	VANDERBILT (1/12/19)
	.500	(9-18)	at Vanderbilt (1/29/19)
REBOUNDS	15	, ,	NORTH DAKOTA (11/14/18)
	17		vs Abilene Christian (3/21/19)
ASSISTS	4		MONMOUTH (11/28/18)
	5		#22/22 MISSISSIPPI STATE (1/22/19)
STEALS	2		VMI (11/18/18)
	2		UTAH (12/15/18)
	2		at Alabama (1/5/19)
	2		at Vanderbilt (1/29/19)
BLOCKED SHOTS	0		WINTHROP (11/21/18)
	0		at Missouri (2/19/19)
TURNOVERS	4		vs #4/3 Duke (11/6/18)
. 56 12.10	5		at #7/7 Tennessee (3/2/19)
FOULS	12		at RV/RV Louisville (12/29/18)
. 5 5 2 5	12		RV/RV AUBURN (2/23/19)
	12		TODOTTI (LIZOTT)



# THE STAT CREW SYSTEM Kentucky Player High/Low Analysis (as of Apr 03, 2019) All games



# Kentucky - INDIVIDUAL GAME HIGHS

Points	29		Herro, Tyler vs Arkansas (2/26/19)
	29		Washington, PJ vs Seton Hall (12/8/18)
	28		Washington, PJ vs #14/18 Auburn (3/31/19)
	27		Johnson, Keldon vs Tennessee State (11/23/18)
	26		Washington, PJ at Vanderbilt (1/29/19)
Field Goals Made	10		Washington, PJ vs #14/18 Auburn (3/31/19)
. Total Octaio Made	10		Johnson, Keldon vs Abilene Christian (3/21/19)
	10		Herro, Tyler at RV/RV Louisville (12/29/18)
Field Goal Att.	18		Washington, PJ vs #14/18 Auburn (3/31/19)
rola Coal / III.	18		Johnson, Keldon at Ole Miss (3/5/19)
	18		Hagans, Ashton at Georgia (1/15/19)
FG Pct (min 5 made)	.900	(9-10)	Herro, Tyler vs Arkansas (2/26/19)
(	.889	(8-9)	Johnson, Keldon vs Utah (12/15/18)
3-Point FG Made	6	( /	Johnson, Keldon vs Utah (12/15/18)
	5		Herro, Tyler vs Arkansas (2/26/19)
	5		Washington, PJ vs RV/RV Auburn (2/23/19)
3-Point FG Att.	8		Washington, PJ vs RV/RV Auburn (2/23/19)
0 1 0 1 0 7	8		Herro, Tyler vs #9/10 North Carolina (12/22/18)
	8		Herro, Tyler vs Winthrop (11/21/18)
3-Pt FG Pct (min 2 made)	1.000	(3-3)	Quickley, Immanuel vs Alabama (3/15/19)
0 : : : 0 : 0: (:: <u>2</u> ::aas)	1.000	(3-3)	Washington, PJ at RV/#21 Mississippi State (2/9/19)
	1.000	(3-3)	Washington, PJ at Vanderbilt (1/29/19)
	1.000	(3-3)	Herro, Tyler vs #22/22 Mississippi State (1/22/19)
	1.000	(2-2)	Baker, Jemarl at Vanderbilt (1/29/19)
	1.000	(2-2)	Baker, Jemarl at Georgia (1/15/19)
	1.000	(2-2)	Quickley, Immanuel vs Texas A&M (1/8/19)
	1.000	(2-2)	Baker, Jemarl vs Utah (12/15/18)
Free Throws Made	13	(,	Johnson, Keldon vs Tennessee State (11/23/18)
	12		Washington, PJ vs Seton Hall (12/8/18)
Free Throw Att.	18		Johnson, Keldon vs Tennessee State (11/23/18)
	13		Washington, PJ at #7/7 Tennessee (3/2/19)
	13		Washington, PJ vs Seton Hall (12/8/18)
	13		Travis, Reid vs #4/3 Duke (11/6/18)
FT Pct (min 3 made)	1.000	(8-8)	Herro, Tyler at Missouri (2/19/19)
,	1.000	(6-6)	Herro, Tyler vs Arkansas (2/26/19)
	1.000	(6-6)	Quickley, Immanuel vs VMI (11/18/18)
	1.000	(6-6)	Quickley, Immanuel vs #4/3 Duke (11/6/18)
	1.000	(5-5)	Herro, Tyler vs #22/22 Mississippi State (1/22/19)
	1.000	(5-5)	Herro, Tyler at #14/12 Auburn (1/19/19)
	1.000	(5-5)	Travis, Reid at #14/12 Auburn (1/19/19)
	1.000	(5-5)	Herro, Tyler vs #4/3 Duke (11/6/18)
	1.000	(4-4)	Herro, Tyler vs #19/19 Wofford (3/23/19)
	1.000	(4-4)	Travis, Reid vs #19/19 Wofford (3/23/19)
	1.000	(4-4)	Baker, Jemarl vs Abilene Christian (3/21/19)
	1.000	(4-4)	Washington, PJ vs #8/8 Tennessee (3/16/19)
	1.000	(4-4)	Herro, Tyler vs NR/RV Florida (3/9/19)
	1.000	(4-4)	Quickley, Immanuel vs NR/RV Florida (3/9/19)
	1.000	(4-4)	Hagans, Ashton at Missouri (2/19/19)
	1.000	(4-4)	Johnson, Keldon at RV/#21 Mississippi State (2/9/19)
	1.000	(4-4)	Herro, Tyler at Florida (2/2/19)
	1.000	(4-4)	Herro, Tyler at Georgia (1/15/19)
	1.000	(4-4)	Herro, Tyler vs Texas A&M (1/8/19)
	1.000	(4-4)	Johnson, Keldon vs Texas A&M (1/8/19)
		. ,	·

		(	1
	1.000	(4-4)	Johnson, Keldon at RV/RV Louisville (12/29/18)
	1.000	(4-4)	Green, Quade vs Winthrop (11/21/18)
	1.000	(4-4)	Green, Quade vs VMI (11/18/18)
	1.000	(3-3)	Baker, Jemarl vs #19/19 Wofford (3/23/19)
	1.000	(3-3)	Washington, PJ vs NR/RV Florida (3/9/19)
	1.000	(3-3)	Johnson, Keldon at Missouri (2/19/19)
	1.000	(3-3)	Hagans, Ashton vs UNCG (12/1/18)
	1.000	(3-3)	Herro, Tyler vs North Dakota (11/14/18)
Rebounds	19		Richards, Nick vs Southern Illinois (11/9/18)
	18		Washington, PJ vs VMI (11/18/18)
Assists	12		Hagans, Ashton vs #8/8 Tennessee (3/16/19)
	9		Hagans, Ashton at RV/#21 Mississippi State (2/9/19)
	9		Hagans, Ashton vs #22/22 Mississippi State (1/22/19)
Steals	8		Hagans, Ashton vs #9/10 North Carolina (12/22/18)
	5		Hagans, Ashton vs Texas A&M (1/8/19)
	5		Herro, Tyler vs Monmouth (11/28/18)
	5		Herro, Tyler vs North Dakota (11/14/18)
Blocked Shots	5		Richards, Nick vs #9/10 Kansas (1/26/19)
	4		Washington, PJ vs Alabama (3/15/19)
	4		Montgomery, EJ at Ole Miss (3/5/19)
	4		Richards, Nick at Vanderbilt (1/29/19)
	4		Washington, PJ vs #22/22 Mississippi State (1/22/19)
	4		Washington, PJ at RV/RV Louisville (12/29/18)
_	4		Washington, PJ vs Seton Hall (12/8/18)
Turnovers	7		Hagans, Ashton vs #14/18 Auburn (3/31/19)
	6		Hagans, Ashton vs South Carolina (2/5/19)
Fouls	5		Travis, Reid vs #8/8 Tennessee (3/16/19)
	5		Richards, Nick at Ole Miss (3/5/19)
	5		Washington, PJ at RV/#21 Mississippi State (2/9/19)
	5		Johnson, Keldon vs #22/22 Mississippi State (1/22/19)
	5		Johnson, Keldon vs Vanderbilt (1/12/19)
	5		Johnson, Keldon vs #9/10 North Carolina (12/22/18)
	5		Travis, Reid vs Seton Hall (12/8/18)
	5		Washington, PJ vs Monmouth (11/28/18)
	5		Richards, Nick vs North Dakota (11/14/18)
	5		Washington, PJ vs #4/3 Duke (11/6/18)
Minutes	44		Travis, Reid vs #14/18 Auburn (3/31/19)
	43		Johnson, Keldon vs Seton Hall (12/8/18)
	39		Herro, Tyler vs #19/21 LSU (2/12/19)
	38		Johnson, Keldon vs #14/18 Auburn (3/31/19)
	38		Hagans, Ashton vs #14/18 Auburn (3/31/19)
	38		Herro, Tyler vs #19/19 Wofford (3/23/19)
	38		Hagans, Ashton vs #8/8 Tennessee (3/16/19)
	38		Herro, Tyler vs #8/8 Tennessee (3/16/19)
	38		Herro, Tyler vs NR/RV Florida (3/9/19)
	38		Washington, PJ vs NR/RV Florida (3/9/19)
	38		Johnson, Keldon at Ole Miss (3/5/19)
	38		Herro, Tyler at Ole Miss (3/5/19)
	38		Herro, Tyler vs #9/10 Kansas (1/26/19)
	38		Travis, Reid vs #9/10 North Carolina (12/22/18)



# THE STAT CREW SYSTEM Kentucky Opponent High/Low Analysis (as of Apr 03, 2019) All games



# OPPONENT INDIVIDUAL GAME HIGHS

Points	35		Parham, Bubba vs VMI (11/18/18)
	33		R.J. Barrett vs #4/3 Duke (11/6/18)
	28		BROWN, Bryce at #14/12 Auburn (1/19/19)
	28		POWELL,MYLES vs Seton Hall (12/8/18)
	28		Zion Williamson vs #4/3 Duke (11/6/18)
Field Goals Made	13		R.J. Barrett vs #4/3 Duke (11/6/18)
Tiola Coals Made	11		Bone, Jordan at #7/7 Tennessee (3/2/19)
	11		Parham, Bubba vs VMI (11/18/18)
	11		Zion Williamson vs #4/3 Duke (11/6/18)
Field Goal Att.	26		R.J. Barrett vs #4/3 Duke (11/6/18)
ricia Godi Att.	20		Parham, Bubba vs VMI (11/18/18)
FG Pct (min 5 made)	1.000	(5-5)	Williams, Emmitt vs #19/21 LSU (2/12/19)
1 o i ci (iiiii o iiiaac)	.889	(8-9)	Johnson, Keyontae vs NR/RV Florida (3/9/19)
	.889	(8-9)	BROWN, Bryce at #14/12 Auburn (1/19/19)
3-Point FG Made	10	(0 /)	Parham, Bubba vs VMI (11/18/18)
3-1 OIII 1 O Wade	6		Armoni Brooks vs #11/9 Houston (3/29/19)
	6		BROWN, Bryce at #14/12 Auburn (1/19/19)
	6		Mack, Tevin at Alabama (1/5/19)
	6		POWELL,MYLES vs Seton Hall (12/8/18)
3-Point FG Att.	16		Parham, Bubba vs VMI (11/18/18)
3-1 OIIILT G ALL.	12		Armoni Brooks vs #11/9 Houston (3/29/19)
	12		Fletcher Magee vs #19/19 Wofford (3/23/19)
3-Pt FG Pct (min 2 made)	1.000	(5-5)	Bone, Jordan at #7/7 Tennessee (3/2/19)
3-Pt FG Pct (IIIII 2 IIIade)	1.000	(2-2)	
	1.000		Williams, Grant vs #1/1 Tennessee (2/16/19)
	1.000	(2-2)	Davis, Tripp vs Tennessee State (11/23/18)
	1.000	(2-2)	Falden, Charles vs Winthrop (11/21/18)
Free Throws Made	1.000	(2-2)	Zunic, Kyle vs Winthrop (11/21/18) HARPER, Jared vs #14/18 Auburn (3/31/19)
riee illiows Made	9		Williams, Grant vs #8/8 Tennessee (3/16/19)
From Throw Att			· · · · · · · · · · · · · · · · · · ·
Free Throw Att.	11		HARPER, Jared vs #14/18 Auburn (3/31/19)
	11 11		Williams, Grant vs #8/8 Tennessee (3/16/19)
ET Dat (min 2 made)		/11 11\	Williams, Grant at #7/7 Tennessee (3/2/19)
FT Pct (min 3 made)	1.000	(11-11)	HARPER, Jared vs #14/18 Auburn (3/31/19) Bone, Jordan vs #8/8 Tennessee (3/16/19)
	1.000	(8-8)	
	1.000	(8-8)	Hall, Donta vs Alabama (3/15/19)
	1.000	(8-8)	Waters, Tremont vs #19/21 LSU (2/12/19)
	1.000	(7-7)	Cam Reddish vs #4/3 Duke (11/6/18)
	1.000	(6-6)	Stevens, Bruce at #14/13 Auburn (1/10/10)
	1.000	(6-6)	BROWN, Bryce at #14/12 Auburn (1/19/19)
	1.000	(6-6)	Ingram, Dazon at Alabama (1/5/19)
	1.000	(6-6)	CALE,MYLES vs Seton Hall (12/8/18)
	1.000	(5-5)	Davis, Terence at Ole Miss (3/5/19)
	1.000	(4-4)	Sills, Desi vs Arkansas (2/26/19)
	1.000	(4-4)	Smart, Javonte vs #19/21 LSU (2/12/19)
	1.000	(4-4)	Lawson, Dedric vs #9/10 Kansas (1/26/19)
	1.000	(4-4)	Weatherspoon, Nick vs #22/22 Mississippi State (1/22/19)
	1.000	(4-4)	Chandler, Jay Jay vs Texas A&M (1/8/19)
	1.000	(4-4)	Mekowulu, Christian vs Texas A&M (1/8/19)
	1.000	(4-4)	MCKNIGHT,QUINCY vs Seton Hall (12/8/18)
	1.000	(3-3)	Nathan Hoover vs #19/19 Wofford (3/23/19)
	1.000	(3-3)	Weatherspoon, Q vs #22/22 Mississippi State (1/22/19)
	1.000	(3-3)	Seventh Woods vs #9/10 North Carolina (12/22/18)
	1.000	(3-3)	Falden, Charles vs Winthrop (11/21/18)

	1.000	(3-3)	Parham, Bubba vs VMI (11/18/18)
Rebounds	15		Lawson, Dedric vs #9/10 Kansas (1/26/19)
	13		Woodard, Robert vs #22/22 Mississippi State (1/22/19)
Assists	8		Johnson, Chase vs NR/RV Florida (3/9/19)
	7		Tre Jones vs #4/3 Duke (11/6/18)
Steals	4		MCKNIGHT,QUINCY vs Seton Hall (12/8/18)
	4		Cam Reddish vs #4/3 Duke (11/6/18)
Blocked Shots	3		Hayes, Kevarrius at Florida (2/2/19)
	3		Ado, Abdul vs #22/22 Mississippi State (1/22/19)
	3		NZEI,MICHAEL vs Seton Hall (12/8/18)
Turnovers	7		Pickett, Adam vs Winthrop (11/21/18)
	6		MCKNIGHT,QUINCY vs Seton Hall (12/8/18)
Fouls	5		SPENCER, Horace vs #14/18 Auburn (3/31/19)
	5		Fabian White Jr vs #11/9 Houston (3/29/19)
	5		Brison Gresham vs #11/9 Houston (3/29/19)
	5		Alexander, Kyle vs #8/8 Tennessee (3/16/19)
	5		Locke, Noah vs NR/RV Florida (3/9/19)
	5		Hinson,Blake at Ole Miss (3/5/19)
	5		Alexander, Kyle at #7/7 Tennessee (3/2/19)
	5		PICKETT, Javon at Missouri (2/19/19)
	5		Alexander, Kyle vs #1/1 Tennessee (2/16/19)
	5		Schofield, Admiral vs #1/1 Tennessee (2/16/19)
	5		Frink, Alanzo vs South Carolina (2/5/19)
	5		Wetzell, Yanni at Vanderbilt (1/29/19)
	5		Dotson, Devon vs #9/10 Kansas (1/26/19)
	5		Perry, Reggie vs #22/22 Mississippi State (1/22/19)
	5		Holman, Aric vs #22/22 Mississippi State (1/22/19)
	5		MCLEMORE, Anfernee at #14/12 Auburn (1/19/19)
	5		SPENCER, Horace at #14/12 Auburn (1/19/19)
	5		RHODEN, JARED vs Seton Hall (12/8/18)
	5		MAMUKELASHVILI,S vs Seton Hall (12/8/18)
	5		NZEI,MICHAEL vs Seton Hall (12/8/18)
	5		Hamilton, Eric vs UNCG (12/1/18)
	5		Dickey, James vs UNCG (12/1/18)
	5		Traore, Mustapha vs Monmouth (11/28/18)
	5		Ukaegbu, Jermaine vs Winthrop (11/21/18)
	5		Stephens, Jake vs VMI (11/18/18)
	5		Fletcher, Armon vs Southern Illinois (11/9/18)



# THE STAT CREW SYSTEM Kentucky Team Game-by-Game Comparison (as of Apr 03, 2019) All games



Opponent	1st	2nd	Score	Mar	Total FG	FG Pct	3-Pointers	3FG Pct	Free Throws	FT Pct	Rebo	unds	Assist	T/Over	Block	Steal	Fouls
#4/3 Duke	42/59	42/59	84-118	(34)	26-59/43-79	.441/.544	4-17/12-26	.235/.462	28-38/20-29	.737/.690	37/38	(1)	17/22	15/4	5/3	1/10	25/26
SOUTHERN ILLINOIS	31/28	40/31	71-59	+12	24-54/23-56	.444/.411	4-14/5-16	.286/.313	19-27/8-12	.704/.667	48/19	+29	11/13	19/13	6/2	5/7	15/24
NORTH DAKOTA	46/25	50/33	96-58	+38	33-62/19-48	.532/.396	6-13/7-19	.462/.368	24-30/13-18	.800/.722	45/15	+30	15/8	13/20	5/5	12/5	15/19
VMI	48/34	44/48	92-82	+10	29-59/29-62	.492/.468	5-14/19-38	.357/.500	29-35/5-5	.829/1000	43/22	+21	15/14	11/13	6/1	6/2	12/26
WINTHROP	51/37	36/37	87-74	+13	31-55/28-59	.564/.475	7-18/13-28	.389/.464	18-24/5-8	.750/.625	37/22	+15	20/16	19/19	6/0	8/4	16/21
TENNESSEE STATE	35/27	42/35	77-62	+15	23-52/22-54	.442/.407	4-15/6-16	.267/.375	27-41/12-19	.659/.632	37/28	+9	8/11	14/19	5/1	4/5	14/29
MONMOUTH	44/22	46/22	90-44	+46	30-53/16-58	.566/.276	10-24/2-16	.417/.125	20-23/10-16	.870/.625	40/25	+15	15/4	14/16	5/2	8/6	16/21
UNCG	37/40	41/21	78-61	+17	28-58/24-67	.483/.358	5-12/7-20	.417/.350	17-24/6-10	.708/.600	46/30	+16	12/7	17/11	4/3	5/8	15/17
Seton Hall	31/25	39/45	83-84	(1)	27-62/27-59	.435/.458	5-20/11-26	.250/.423	24-30/19-26	.800/.731	38/35	+3	14/15	15/16	7/5	3/8	21/25
UTAH	41/27	47/34	88-61	+27	34-58/24-54	.586/.444	12-21/7-23	.571/.304	8-12/6-8	.667/.750	23/31	(8)	13/12	6/18	5/2	6/2	10/15
#9/10 North Carolina	40/31	40/41	80-72	+8	28-65/27-63	.431/.429	9-26/7-18	.346/.389	15-22/11-16	.682/.688	44/33	+11	24/18	18/18	8/3	12/8	19/19
RV/RV Louisville	35/27	36/31	71-58	+13	29-57/20-55	.509/.364	6-20/5-20	.300/.250	7-11/13-19	.636/.684	34/33	+1	11/7	9/12	8/2	9/5	21/12
Alabama	40/38	35/39	75-77	(2)	28-65/27-59	.431/.458	5-18/10-23	.278/.435	14-17/13-17	.824/.765	32/40	(8)	14/14	11/17	1/4	7/2	15/16
TEXAS A&M	46/34	39/40	85-74	+11	29-56/27-56	.518/.482	6-18/8-17	.333/.471	21-23/12-13	.913/.923	28/29	(1)	16/8	12/19	5/3	11/8	13/19
VANDERBILT	28/30	28/17	56-47	+9	22-44/17-47	.500/.362	4-16/7-25	.250/.280	8-14/6-12	.571/.500	38/21	+17	10/6	15/12	5/4	5/4	14/14
Georgia	35/31	34/18	69-49	+20	28-64/17-56	.438/.304	4-11/4-27	.364/.148	9-11/11-16	.818/.688	43/35	+8	14/12	10/14	4/4	8/5	14/15
#14/12 Auburn	35/27	47/53	82-80	+2	26-48/26-56	.542/.464	6-15/13-30	.400/.433	24-33/15-20	.727/.750	33/26	+7	14/17	13/11	2/4	7/5	20/25
#22/22 MISSISSIPPI STATE	34/26	42/29	76-55	+21	26-59/19-61	.441/.311	8-16/3-20	.500/.150	16-22/14-18	.727/.778	43/36	+7	14/5	16/15	8/6	8/8	17/18
#9/10 KANSAS	30/33	41/30	71-63	+8	25-64/23-63	.391/.365	4-18/9-23	.222/.391	17-23/8-11	.739/.727	49/36	+13	14/9	11/8	8/2	4/4	13/21
Vanderbilt	45/15	42/37	87-52	+35	30-54/17-46	.556/.370	10-17/9-24	.588/.375	17-23/9-18	.739/.500	29/29	-	18/10	7/20	6/3	7/2	20/19
Florida	29/33	36/21	65-54	+11	23-56/22-63	.411/.349	6-21/5-19	.286/.263	13-16/5-10	.813/.500	46/34	+12	13/7	12/9	2/6	4/7	12/15
SOUTH CAROLINA	39/28	37/20	76-48	+28	25-61/19-53	.410/.358	5-16/5-17	.313/.294	21-27/5-14	.778/.357	50/27	+23	11/10	14/19	1/2	11/6	17/19
RV/#21 Mississippi State	40/25	31/42	71-67	+4	27-57/23-53	.474/.434	7-18/7-16	.389/.438	10-17/14-18	.588/.778	35/28	+7	13/7	9/9	4/6	4/7	18/19
#19/21 LSU	40/32	31/41	71-73	(2)	25-60/24-56	.417/.429	5-19/6-21	.263/.286	16-23/19-22	.696/.864	39/32	+7	14/11	9/8	1/4	3/8	17/17
#1/1 TENNESSEE	37/31	49/38	86-69	+17	29-53/24-59	.547/.407	5-13/7-25	.385/.280	23-33/14-18	.697/.778	39/26	+13	14/11	11/9	6/1	6/4	15/25
Missouri	41/23	25/35	66-58	+8	20-42/22-59	.476/.373	7-19/9-27	.368/.333	19-22/5-7	.864/.714	28/34	(6)	10/11	14/12	3/0	3/4	16/21
RV/RV AUBURN	45/31	35/22	80-53	+27	30-55/19-58	.545/.328	11-24/8-27	.458/.296	9-12/7-11	.750/.636	43/24	+19	15/8	11/9	7/1	5/6	10/12
ARKANSAS	28/39	42/27	70-66	+4	21-42/23-61	.500/.377	6-13/10-20	.462/.500	22-32/10-15	.688/.667	40/27	+13	12/14	15/7	7/3	4/7	19/23
#7/7 Tennessee	24/37	28/34	52-71	(19)	14-44/27-62	.318/.435	5-19/8-22	.263/.364	19-29/9-14	.655/.643	39/36	+3	11/15	17/5	5/5	3/8	16/22
Ole Miss	38/39	42/37	80-76	+4	31-56/24-59	.554/.407	4-9/8-25	.444/.320	14-20/20-22	.700/.909	29/37	(8)	14/14	7/9	7/3	4/4	18/20
NR/RV FLORIDA	30/31	36/26	66-57	+9	19-46/24-54	.413/.444	2-7/3-18	.286/.167	26-32/6-11	.813/.545	39/23	+16	9/14	11/6	2/2	3/5	17/21
Alabama	39/29	34/26	73-55	+18	28-59/17-56	.475/.304	7-15/6-18	.467/.333	10-15/15-19	.667/.789	42/32	+10	15/8	11/11	11/3	8/7	19/15
#8/8 Tennessee	34/36	44/46	78-82	(4)	30-56/26-56	.536/.464	5-11/10-21	.455/.476	13-19/20-25	.684/.800	32/29	+3	17/13	11/6	2/4	5/6	20/18
Abilene Christian	39/13	40/31	79-44	+35	30-56/17-53	.536/.321	4-14/5-23	.286/.217	15-19/5-10	.789/.500	44/17	+27	10/9	12/10	1/3	5/9	18/16
#19/19 Wofford	28/26	34/30	62-56	+6	21-52/21-56	.404/.375	3-13/8-27	.231/.296	17-20/6-9	.850/.667	36/30	+6	9/10	9/9	1/2	7/3	13/17
#11/9 Houston	37/26	25/32	62-58	+4	22-46/21-53	.478/.396	4-12/7-20	.333/.350	14-19/9-12	.737/.750	36/23	+13	11/11	14/7	2/1	4/6	13/23
#14/18 Auburn	35/30	25/30	71-77	(6)	27-61/26-65	.443/.400	5-21/7-23	.238/.304	12-21/18-24	.571/.750	41/37	+4	14/8	14/9	5/7	5/10	19/21

Note: Game totals are displayed in the format TEAM/OPPONENT for each category