Kentucky Wildcats

| 32-6 | 16-2 | 5/5 |
|---------|--------------------------------|------------|
| Overall | SEC | AP/USA |
| | 1: John Calipa ord: 652-191 | |

Record at UK: 249-53 (eighth season) Points: Malik Monk (19.8 ppg) Rebounds: Bam Adebayo (8.0 rpg)

Assists: De'Aaron Fox (4.6 apg) Blocks: Bam Adebayo (1.5 bpg) Steals: De'Aaron Fox (1.5 spg)



KENTUCKY

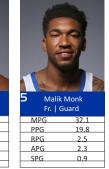
2016-17 MEN'S BASKETBA

2017 Southeastern Conference Champions

Kentucky's Starters

| 3 | | Adebayo Forward | | ah Bris Guar |
|---|-----|--------------------|-----|-----------------|
| | MPG | 30.1 | MPG | |
| | PPG | 13.0 | PPG | |
| | RPG | 8.0 | RPG | |
| | SPG | 0.7 | APG | |
| | BPG | 1.5 | SPG | |
| | | | | |





35

MPG

PPG

RPG

SPG

BPG

Derek Willis

Sr. | Forward

21.8

7.0

5.4

0.7

1.0

| | UK Reserves | | | | | | | | |
|-----|---------------------|----------|--------------|-----|-----|-----|------|-----|-----|
| No. | Name | Position | Class | PPG | RPG | APG | MPG | SPG | BPG |
| 20 | Brad Calipari | Guard | Freshman | 0.5 | 0.2 | 0.1 | 3.0 | 0.0 | 0.1 |
| 10 | Jonny David | Guard | Sophomore | 0.7 | 0.0 | 0.0 | 1.6 | 0.0 | 0.0 |
| 4 | Hamidou Diallo | Guard | Freshman | - | - | - | - | - | - |
| 32 | Wenyen Gabriel | Forward | Freshman | 4.6 | 4.8 | 0.7 | 17.8 | 0.3 | 0.9 |
| 25 | Dominique Hawkins | Guard | Senior | 4.7 | 1.6 | 1.7 | 19.2 | 0.8 | 0.0 |
| 15 | Isaac Humphries | Forward | Sophomore | 2.8 | 2.8 | 0.2 | 8.3 | 0.2 | 0.5 |
| 1 | Sacha Killeya-Jones | Forward | Freshman | 2.7 | 2.1 | 0.1 | 6.4 | 0.1 | 0.7 |
| 11 | Mychal Mulder | Guard | Senior | 4.7 | 1.5 | 0.4 | 10.6 | 0.3 | 0.2 |
| 30 | Dillon Pulliam | Guard | RS-Sophomore | 0.0 | 0.2 | 0.2 | 1.3 | 0.0 | 0.0 |
| 14 | Tai Wynyard | Forward | RS-Freshman | 0.7 | 0.9 | 0.1 | 3.6 | 0.1 | 0.2 |

Storylines

Kentucky won its 48th regular-season SEC championship this year, the school's third straight and the fifth in eight seasons under John Calipari

The Wildcats followed up the regular-season title with their 30th SEC Tournament championship. It was UK's fifth under Calipari and third in a row
 With this year's SEC titles, Calipari has 29 combined regular season and tournament conference titles, trailing only Mark Few among active coaches by one
 UK made its nation-leading 56th NCAA Tournament appearance in 2017. The Wildcats are 124-50 all-time in NCAA Tournament games and are 26-6 under Calipari in the tournament

The Wildcats made their 33rd Elite Eight appearance since 1951, the most in the nation. It was their sixth Elite Eight appearance under Calipari

Bam Adebayo, Isaiah Briscoe, De'Aaron Fox and Malik Monk announced their intentions to submit their names for the 2017 NBA Draft. Briscoe, Fox and Monk all plan to sign with an agent, which would effectively end their careers at UK. Adebayo does not plan to hire an agent at this time and will have until May 24 (10 days after the NBA Draft Combine) to make a final decision as to whether he wishes to remain in the draft or return to Kentucky

- Fox scored a career-high 39 points in the Sweet 16 vs. UCLA. It's the fourth-most points scored in an NCAA Tournament game in program history and the most ever for a freshman in the history of the tournament by any school (according to ESPN Stats & Info)
- Monk finished the season with a 19.8 scoring average, second among all freshmen nationally. His 754 points are the most ever by a UK freshman
- Monk collected a number of postseason awards, including NCAA Consensus All-America Second Team honors, SEC Player of the Year (AP), SEC Freshman/ Newcomer of the Year (Coaches/AP) and the Jerry West Award (top shooting guard in the country)
- Bam Adebayo averaged a double-double (12.9 points and 10.0 rebounds) during UK's 14-game winning streak late in the season

| | | | OVERA | ALL: <u>32</u> -6 | 6 SEC: 16- |
|-----------------------|-------------|-------------|---|----------------------------|----------------------|
| | Sche | aui | - | | 7-3 Neutral: 10-1 |
| Date | UK Rk. | O.Rk. | Opponent | TV | Time/Resu |
| Exhibi | tion Ga | mes | | | |
| 0. 30 | -/4 | -/- | CLARION | SEC | W, 108-51 |
| N. 6 | 2/4 | -/- | ASBURY | SEC | W, 156-63 |
| N. 11 | 2/4 | -/- | STEPHEN F. AUSTIN | SEC | W, 87-64 |
| N. 13 | 2/4 | -/- | ¹ CANISIUS | ESPN2 | W, 93-69 |
| N. 15 | 2/2 | 13/13 | ² vs. Michigan St. | ESPN | W, 69-48 |
| N. 20 | 2/2 | -/- | ¹ DUQUESNE | ESPNU | W, 93-59 |
| N. 23 | 1/1 | -/- | ¹ CLEVELAND ST. | SEC | W, 101-70 |
| N. 25 | 1/1 | -/- | ¹ UT MARTIN | SEC | W, 111-76 |
| N. 28 | 1/1 | -/- | ³ vs. Arizona St. | ESPN2 | W, 115-69 |
| D. 3 | 1/1 | 11/9 | UCLA | CBS | L, 97-92 |
| D. 7 | 6/7 | | VALPARAISO | SEC | W, 87-63 |
| D. 11 | 6/7 | -/- | ^₄ vs. Hofstra | ESPN | W, 96-73 |
| D. 17 | 6/7 | 7/6 | ⁵ vs. North Carolina | CBS | W, 103-100 |
| D. 21 | 6/5 | . ' | at Louisville | ESPN | L, 73-70 |
| D. 29 | 8/8 | -/- | *at Ole Miss | ESPN2 | W, 99-76 |
| J. 3 | 6/6 | -/- | *TEXAS A&M | ESPN | W, 100-58 |
| J. 7 | 6/6 | -/- | *ARKANSAS | SEC | W, 97-71 |
| J. 10 | 6/6 | -/- | *at Vanderbilt | ESPN | W, 87-81 |
| J. 14 | 6/6 | -/- | *AUBURN | ESPN | W, 92-72 |
| J. 17 | 5/5 | -/- | *at Miss St. | ESPN | W, 88-81 |
| J. 21 | 5/5 | | *S. CAROLINA | ESPN | W, 85-69 |
| J. 24 | 4/4 | -/- | *at Tennessee | ESPN | L, 82-80 |
| J. 28 | 4/4 | 2/1 | ⁶ KANSAS | ESPN | L, 79-73 |
| J. 31 | 8/6 | -/- | *GEORGIA | ESPN | W, 90-81 (O |
| F. 4 | 8/6 | 24/23 | | ESPN | L, 88-66 |
| F. 7 | 15/12 | -/- | *LSU | ESPN | W, 92-85 |
| F. 11 | 15/12 | -/- | *at Alabama | CBS | W, 67-58 |
| F. 14 | 13/11 | -/- | *TENNESSEE | ESPN | W, 83-58 |
| F. 18 | 13/11 | -/- | *at Georgia | ESPN | W, 82-77 |
| F. 21 | 11/10 | -/- | *at Missouri | SEC | W, 72-62 |
| F. 25 | 11/10 | | *FLORIDA | CBS | W, 76-66 |
| F. 28 | 9/9 | -/- | *VANDERBILT | ESPN | W, 73-67 |
| M. 4 | 9/9 | -/- | *at Texas A&M | <u>CBS</u> Pridaac | W, 71-63 |
| M. 10 | | | ashville, Tenn. 1 | SEC | |
| | - / - | -/- -/- | vs. Georgia vs. Alabama | ESPN | W, 71-60 W, 79-74 |
| M. 11 <u>M. 12</u> | | | vs. Arkansas | ESPN | W, 79-74 W. 82-65 |
| | | | | | |
| M. 17 | | -/- | ndianapolis Ban vs. Northern Ky. | - | W, 79-70 |
| M. 19 | • . | | vs. Wichita St. | | W. 65-62 |
| | | | Aemphis, Tenn. | | |
| M. 24 | 5/5 | 8/6 | vs. UCLA | CBS | W, 86-75 |
| M. 26 | 5/5 | 6/8 | vs. North Carolina | | L, 75-73 |
| All times E | | | onference game | | GAMES IN CAPS |
| | | | na); ² Champions Classic (Ma | | |
| Atlantis Sh | iowcase (Im | perial Arer | a, Paradise Island, Bahama | as); ⁴ Barclays | s Center (Brooklyn, |
| | | | a, Paradise Island, Bahama e Arena, Las Vegas); ^e SEC/B | | |

Numbers to Know

2,237 - National all-time wins leader

- 84.9 Average points per game, the most in Calipari era
- **56** NCAA Tournament appearances, most in NCAA
- 49.5 Scoring average of UK's three freshmen
- 5 Comeback victories after trailing by double figures
- **5** Captured fifth SEC regular-season crown under Calipari
- **2** Monk and Fox own the top two UK freshman scoring games
- 2 Triple-doubles this season (by Fox and Briscoe) after just
- one in school history prior to this season



De'Aaron Fox 6-3 | 187 | Freshman Houston Cypress Lakes



Guard Isaiah Briscoe 6-3 | 210 | Sophomore Newark, N.J. Roselle Catholic

Forward

Derek Willis

6-9 | 228 | Senior Mt. Washington, Ky. Bullitt East

3

4

5



Sacha Killeya-Jones 6-10 | 230 | Freshman Chapel Hill, N.C. Virginia Episcopal



Tai Wynyard 6-10 | 254 | R-Freshman Auckland, New Zealand Rangitoto College



15

Forward

Isaac Humphries

7-0 | 255 | Sophomore Sydney, Australia

La Lumiere School

John Calipari



Bam Adebayo 6-10 | 260 | Freshman Little Washington, N.C. High Point Christian Acad



20

Associate Coach

Kenny Payne

Hamidou Diallo 6-5 | 190 | Freshman Queens, N.Y. Putnam Science Acad

Guard

Brad Calipari

6-0 | 178 | Freshman Franklin Lakes, N.J.

MacDuffie School



Malik Monk 6-3 | 200 | Freshman Lepanto, Ark. Bentonville

25

Assistant Coach

Tony Barbee





Dominique Hawkins 6-0 | 191 | Senior Richmond, Ky Madison Central

Assistant Coach

Joel Justus

SACHA KILLEYA-Jones

MALIK Monk

AYCHAL Mulder

illon PULLIAM

AI WYNYARD

President: Dr. Eli Capilouto

Faculty Rep: Joseph L. Fink III

Deputy AD: DeWayne Peevy

Enrollment: 30,000

Founded: 1865

Athletics Director: Mitch Barnhart





Dillon Pulliam 6-3 | 195 | R-Sophomore Cynthiana, Ky Transylvania Univ.



Media Info

6-4 | 185 | Senior Windsor, Ontario Vincennes University



Wenyen Gabriel 6-9 | 213 | Freshman Manchester, N.H. Wilbraham & Monson Acad.

(sah-SHA) (kuh-LEE-uh)

(muh-LEAK)

like michae (pull-E-um)

Home Arena: Rupp Arena

Website: UKathletics.com

NCAA Tourn. Record: 124-50 (.713)

All-time Record: 2,237-688-1 (.765)

Capacity: 23,000

(tie) (win-YARD)





John Robic

2016-17 Kentucky Men's Basketball Roster No.Name Position Height Weight Class Hometown Previous School Major Twitter Instagram De'Aaron Fox Cypress Lakes 0 Guard 6-3 187 FR Houston Undergrad Studies @Swinathef0x @swinathefox @The_SKJ @the skj 1 Sacha Killeya-Jones Forward 6-10 230 FR Chapel Hill, N.C. Virginia Episcopal Communication Little Washington, N.C. High Point Christian **Undergrad Studies** Bam Adebayo Forward 6-10 260 FR @IAmBam13_ @bam1of1 Hamidou Diallo 190 FR **Undergrad Studies** @Diallo1Hamidou @otn hami Guard 6-5 Oueens, N.Y. Putnam Science Malik Monk Guard 6-3 200 FR Lepanto, Ark. Bentonville **Undergrad Studies** @AhmadMonk @ahmad monk 10 Jonny David Pittsburgh Mt. Lebanon Kinesiology @idavid010 @jdavid010 Guard 6-2 183 50 11 Mychal Mulder Guard 6-4 185 SR Windsor, Ontario Vincennes Univ. Communication @MychalMulder @mikemulder11 13 Isaiah Briscoe Guard 6-3 210 SO Newark, N.J. **Roselle Catholic Undergrad Studies** @ZayBriscoe @zaaay_ Auckland, New Zealand Rangitoto College Forward 6-10 @WvnvardTai 14 Tai Wynyard 254 R-FR **Undergrad Studies** @taiwynyard SO @isaachumphries7 15 Isaac Humphries Forward 7-0 255 Sydney, Australia La Lumiere School Communication @IsaacHumphries7 20 Brad Calipari Guard 6-0 178 FR Franklin Lakes, N.J. MacDuffie School Marketing @bradcalipari @bradcalipari 25 Dominique Hawkins 6-0 Richmond, Ky. Madison Central Communication @DHawk 25 @dhawk 25 Guard 191 SR Cynthiana, Ky. 30 Dillon Pulliam Guard 6-3 195 R-SO Transylvania Univ. Computer Engineering @DPull32 @dpull32 32 Wenyen Gabriel Forward 6-9 213 FR Manchester, N.H. Wilbraham & Monson **Undergrad Studies** @WenyenGabriel @rcg_upman 35 Derek Willis Forward 6-9 228 SR Mt. Washington, Ky. Bullitt East Communication @derek willis33 @dxw 33 **Pronunciation Guide** Head Coach: John Calipari (Clarion, 1982) Bam ADEBAYO (ah-duh-BUY-o) Associate Head Coach: Kenny Payne (Louisville, 2003) Brad/John CALIPARI (cal-a-PEAR-ee) Assistant Coaches: Tony Barbee (UMass, 1993) HAMIDOU DIALLO DOMINIQUE Hawkins (ha-MUH-do) (DEE-ah-lo) (dom-UH-neek) Joel Justus (UNC Wilmington, 2004) VENYEN Gabrie (when-yen)

Special Asst. to the Head Coach: John Robic (Denison, 1986) Associate AD/Basketball Operations: Chris Woolard (UCLA, 1997) Strength Coach: Robert Harris (Kentucky State, 2009) Athletic Trainer: Chris Simmons (Memphis, 2002)

UK MBB Media Relations

2016-17 Kentucky Men's Basketball





Player interviews Secondary contact

Jake Most

Stephanie Guy

859-257-3838



@KentuckyMBB

University Quick Facts



Rankings & Standings

The Polls

| Associated Press Top 25 | USA Today Coaches Poll |
|---|--|
| March 13 | April 3 |
| 1. Villanova (59) | 1. North Carolina (31) |
| 2. Gonzaga (6) | 2. Gonzaga |
| 3. Kansas (59) | 3. Oregon |
| 4. Arizona | 4. Kansas |
| 5. Kentucky | 5. Kentucky |
| 6. North Carolina | 6. South Carolina |
| 7. Duke | 7. Arizona |
| 8. UCLA | 8. Villanova |
| 9. Oregon | 9. UCLA |
| 10. Louisville | 10. Florida |
| 11. SMU | 11. West Virginia |
| 12. Baylor | 12. Baylor |
| 13. West Virginia | 13. Duke |
| 14. Notre Dame | 14. Louisville |
| 15. Purdue | 15. Purdue |
| 16. Florida State | 16. Wisconsin |
| 17. Iowa State | 17. Michigan |
| 18. Cincinnati | 18. Xavier |
| 19. Wichita State | 19. Butler |
| 20. Florida | 20. Notre Dame |
| 21. Butler | 21. Wichita State |
| 22. Saint Mary's | 22. Cincinnati |
| 23. Michigan | 23. SMU |
| 24. Virginia | 24. Florida State |
| 25. Wisconsin | 25. Iowa State |
| Receiving Votes: Middle Tennessee, Min- nesota, Rhode Island, Creighton, Oklahoma State, Iowa, Nevada, Princeton, Vermont, Virginia Tech, Seton Hall, VCU, Arkansas, Northwestern | Receiving Votes: Saint Mary's, Virginia, Southern Cal, Middle Tennessee, Arkansas, Rhode Island, Northwestern, Michigan State, Oklahoma State, Dayton, Maryland, VCU, TCU |
| Kentucky Week by Week | Jan. 9 6/6 |
| Preseason 2/4 | Jan. 16 5/5 |

| Kentucky V | Veek by Week | Jan. 9 | 6/6 |
|--------------------|---------------|--------------------|------------|
| Preseason | 2/4 | Jan. 16 | 5/5 |
| Nov. 14 | 2/2 | Jan. 23 | 4/4 |
| Nov. 21 | $\frac{1}{1}$ | Jan. 30 | 8/6 |
| Nov. 28 | 1/1 | Feb. 6 | 15/12 |
| Dec. 5 | 6/7 | Feb. 13 | 13/11 |
| Dec. 12 | 6/7 | Feb. 20 | 11/10 |
| Dec. 19 Dec. 26 | 6/5 | Feb. 27 March 6 | 8/8 |
| Jan. 2 | 6/6 | March 13 Final | 5/5 -/5 |



| Final SEC Standings | | | | |
|---------------------|-------------|----------------|------------|--|
| Team | SEC Record | Overall Record | Games Back | |
| Kentucky | 16-2 (.889) | 32-6 (.842) | 0.0 | |
| Florida | 14-4 (.778) | 27-9 (.750) | 2.0 | |
| Arkansas | 12-6 (.667) | 26-10 (.722) | 4.0 | |
| South Carolina | 12-6 (.667) | 26-11 (.703) | 4.0 | |
| Alabama | 10-8 (.556) | 19-15 (.559) | 6.0 | |
| Ole Miss | 10-8 (.556) | 22-14 (.611) | 6.0 | |
| Vanderbilt | 10-8 (.556) | 19-16 (.543) | 6.0 | |
| Georgia | 9-9 (.500) | 19-15 (.559) | 7.0 | |
| Tennessee | 8-10 (.444) | 16-16 (.500) | 8.0 | |
| Texas A&M | 8-10 (.444) | 16-15 (.516) | 8.0 | |
| Auburn | 7-11 (.389) | 18-14 (.563) | 9.0 | |
| Mississippi State | 6-12 (.333) | 16-16 (.500) | 10.0 | |
| LSU | 2-16 (.111) | 10-21 (.476) | 14.0 | |
| Missouri | 2-16 (.111) | 8-24 (.250) | 14.0 | |

Kentucky in the Rankings through April 3, 2017

| Team Rankings | | | Individual Rankings | | | |
|---|--|--|--|---|--|--|
| Category | Stat | SEC [NCAA] | Category/Player | Stat | SEC [NCAA] | |
| Scoring Defense Scoring Defense Scoring Margin Free-Throw Pct. Field-Goal Pct. Def. 3-Point FG Pct. Def. 3-Point FG Pct. Def. Rebounding Off. Rebounding Def. Rebounding Margin Blocks Per Game | 84.9 71.5 +13.4 .703 .473 .424 .353 .306 39.8 35.0 +4.7 5.3 | 1st [10th] 8th [156th] 1st [9th] 7th [165th] 1st [37th] 7th [98th] 5th [159th] 3rd [12th] 1st [14th] 5th 3rd [39th] 2nd [15th] | Assist-TO Ratio/Fox Assist-TO Ratio/Briscoe Assists Per Game/Fox Assists Per Game/Briscoe Blocks Per Game/Adebayo Ded. Rebs. PG/Adebayo Double-Doubles/Adebayo Field-Goal Pct./Fox Field-Goal Pct./Monk Minutes Per Game/Monk Minutes Per Game/Adebayo | 1.9 1.7 4.6 4.2 1.5 4.9 8 .479 .450 32.1 30.4 | 4th [134th] 8th [201st] 1st [80th] 5th [123rd] 7th [86th] 6th [213th] 3rd [113th] 5th [150th] 10th [233rd] 7th 13th 14th | |
| Assists Per Game Steals Per Game Turnover Margin Assist/TO Ratio Off. Rebs. Per Game Def. Rebs. Per Game Def. Rebound Pct. Off. Rebound Pct. 3-Point FG Per Game | 5.3 15.4 6.0 +2.7 1.3 12.4 27.4 .723 .335 7.0 | 2nd [59th] 2nd [59th] 8th [186th] 3rd [30th] 1st [33rd] 4th [42nd] 1st [37th] 3rd 5th 7th [211th] | Minutes Per Game/Fox Off. Rebs. PG/Adebayo Points Per Game/Monk Points Per Game/Fox Rebs. Per Game/Adebayo Steals Per Game/Fox 3-Point FG Made PG/Monk 3-Point FG Pct./Monk | 29.6 3.1 19.8 16.7 8.0 1.5 2.7 .397 | 18th 2nd [37th] 2nd [39th] 6th [172nd] 3rd [113th] 8th [169th] 1st [55th] 3rd [47th] | |

Media Information

CREDENTIAL REQUESTS Requests for single-game credentials should be made as far in advance as possible and no later than five days prior to game day online at sportssystems.com/Kentucky.

CREDENTIAL CRITERIA

The University of Kentucky's decision to issue credentials to a media outlet for the purposes of covering a UK basketball home or away event is determined by a variety of factors. They include the following:

- Amount of coverage given to Kentucky throughout the season
- Intention/ability to cover all 22 sports at Kentucky Distribution/size of publication: free, subscription, sale on newsstands, website traffic, etc.
- . Radio or TV station program format and size of
- audience Length of existence of the publication, amount
 - of original copy generated, number of full-time employees of the publication and the journalistic experience of the reporter(s) Attendance at Kentucky media sessions, including
- Olympic sport opportunities Space availability Professionalism, which includes but is not limited
- to conduct at games, press conferences, practices, on social media, etc.

The University of Kentucky has the right to revoke credentials under its own discretion.

INTERVIEW POLICIES-GENERAL

All interviews with University of Kentucky basketball players or staff members must be arranged through the Media Re-lations office. Media should never contact a player or coach directly.

The Wildcat Coal Lodge, dormitories, team locker rooms and other team quarters are private team areas. Media members are not permitted in these areas unless accompanied by appropriate university personnel.

PRACTICE/PRESS CONFERENCES

Other than announced exceptions, UK basketball practices are closed to the media. UK will accept requests to attend prac-tice. All requests must be made by 10 a.m. on the day of the practice. In cases in which practices are open to the media, no cell phones are allowed in the practice facility.

Player interviews are conducted prior to practices the day before a game and will be available to all UK media in the Joe Craft Center lower-level lobby. UK will accept requests for player interviews, but they must be submitted 24 hours prior to the scheduled availability.

Coach John Calipari or an assistant coach will meet with mem-bers of the media immediately following player interviews in the lower level lobby of the Joe Craft Center

Gameday shoot-arounds are closed to the media.

TELEPHONE PLAYER INTERVIEWS

Telephone interviews are available to the media on a call-back basis. Individual player and coach telephone numbers will not be given to members of the media.

Players are instructed not to conduct interviews when con-tacted directly by telephone. The UK Media Relations Office will arrange for telephone interviews at a time most convenient for the student-athlete

Other special requests are handled on a case-by-case basis.

POSTGAME INTERVIEWS

Following each game, there is a 20-minute cooling-off period, during which time the players shower and dress. Approximately 10 minutes after the game ends, Coach Calippi con-ducts his postgame press conference while a player is taken to the UK Sports Network.

Following Coach Calipari's press conference and the cool-ing-off period, selected UK players are brought to the media interview room



Bam Adebayo

- SEC All-Tournament Team
 All-SEC Second Team (AP/Coaches)
- All-SEC Freshman Team (Coaches)
 SEC Freshman of the Week (March 6, 2017)
- SEC Freshman of the Week (Feb. 27, 2017)
 Wooden Award Preseason Watch List
- Naismith Trophy Preseason Watch List
 CBSSports.com Preseason All-America Second Team
- College Basketball Talk Preseason All-America Third Team
 Kareem Abdul-Jabbar Award Preseason Watch List
- Preseason All-SEC First Team (AP/Coaches)

Isaiah Briscoe

- Sports Illustrated All-Glue Team SEC Player of the Week (Jan. 2, 2017) Lute Olson Award Preseason Watch List Preseason All-SEC Second Team (AP/Coaches)

De'Aaron Fox

- NCAA All-South Region Team
 AP All-America Honorable Mention
- NABC District 21 First Team CBS Sports All-America Third Team
- SEC All-Tournament Team
 SEC All-Tournament Team MVP
 USBWA District IV Team
- All-SEC First Team (AP/Coaches)
 All-SEC Freshman Team (Coaches)
- USA Today All-America Third Team
 ESPN All-America Third Team
- Wooden Award Late Season List
 Naismith Trophy Midseason Watch List
- Bob Cousy Award Final 10
 Oscar Robertson Trophy Midseason Watch List
- Wayman Tisdale Award Midseason Watch List
 Wooden Award Midseason 25
- SEC Freshman of the Week (Jan. 9, 2017)
 SEC Freshman of the Week (Dec. 19, 2016)
- SEC Freshman of the Week (Dec. 5, 2016)
 SEC Freshman of the Week (Nov. 14, 2016)
- Wooden Award Preseason Watch List
- Naismith Trophy Preseason Watch List
 Sporting News Preseason All-America Second Team
- Bob Cousy Award Preseason Watch List
 Preseason All-SEC First Team (AP/Coaches)

Dominique Hawkins

SEC All-Tournament Team

Isaac Humphries • NCAA All-South Region Team

Malik Monk

- NCAA consensus Second Team All-America
 Jerry West Award Winner
 Associated Press All-America Second Team
- NABC All-America Second Team
 NABC District 21 First Team
- USBWA All-America Second Team
 SEC Player of the Year (AP)
- SEC Newcomer of the Year (Coaches)
 USBWA District IV Player of the Year

- USBWA District IV Team
 SEC Freshman of the Year (Coaches)
 All-SEC First Team (AP/Coaches)
- All-SEC Freshman Team (Coaches)
- Sporting News All-America Second Team
- Sporting News Freshman All-America Team
 USA Today All-America Second Team
- NBCSports All-America Second Team
 CBS Sports All-America Third Team
- ESPN All-America Third Team
 Jerry West Award Finalist
- James E. Sullivan Award Semifinalist
 Wooden Award Finalist
- Wooden Award Late Season List
 Naismith Trophy Midseason Watch List

- Jerry West Award Final 10
 Oscar Robertson Trophy Midseason Watch List
 Wayman Tisdale Award Midseason Watch List
- SEC Freshman of the Week (Jan. 16, 2017)
 Wooden Award Midseason 25

- SEC Freshman of the Week (Jan. 2, 2017)
 USBWA Oscar Robertson National Player of the Week
- (Dec. 20, 2016) USBWA Wayman Tisdale National Freshman of the Week
- (Dec. 20, 2016) SEC Player of the Week (Dec. 19, 2016)
- SEC Freshman of the Week (Nov. 21, 2016)
 Wooden Award Preseason Watch List
- Naismith Trophy Preseason Watch List
 CBSSports.com Preseason All-America Third Team
- Jerry West Award Preseason Watch List
- Preseason All-SEC Second Team (AP/Coaches)

Derek Willis

- Reese's College All-Star Game West MVP
 SEC Community Service Team

After leading Kentucky to the Southeastern Conference regular-season and tournament championships in 2017, sophomore Isaiah Briscoe and freshmen Bam Adebayo, De'Aaron Fox and Malik Monk announced their intentions to submit their names for the 2017 NBA Draft Briscoe. Fox and Monk all plan to sign with an agent, which would effectively end their careers at UK. Adebavo does not plan to hire an agent at this time and will have until May 24 (10 days after the NBA Draft Combine) to make a final decision as to whether he wishes to remain in the draft or return to Kentucky.

Notes

The quartet of Wildcats who have declared for the NBA Draft made up 70.9 percent of the Wildcats' scoring this season, 48.8 percent of the rebounds and 74.4 percent of the assists.

Since Calipari joined the Wildcat program for the 2009-10 season, UK has produced 28 NBA Draft picks over seven seasons, more than double any other school. Included in the 28 are 21 first-round selections, three No. 1 overall picks, 11 top-10 selections and 14 lottery picks. Of the 18 players in the Calipari era who declared for the NBA Draft after one season at Kentucky, all 18 were drafted in the first round. The NBA Draft is June 22. Individual information on each of UK's draft-eligible players is available in the sections below.

2017 Senior Class Most Productive in Calipari Era

With another young roster, seniors Dominique Hawkins, Mychal Mulder and Derek Willis gave Kentucky a much-needed lift of experience and steadiness, especially late in the season.

All three seniors played significant minutes for the Cats and produced in a variety of ways. The trio averaged a combined 16.6 points, 8.8 rebounds, 3.1 assists, 1.8 steals and 1.3 blocks per game.

The 16.6 points per game from the seniors is the best in the John Calipari era. The 2011-12 team consisting of Darius Miller and Eloy Vargas averaged 11.6 points per game. The 596 points scored on the year is the highest-scoring senior class in the Calipari era.

Having a three-man senior class contributing and all playing at least 10.6 minutes per game under Calipari was a first in Calipari's eightyear tenure. As a matter of fact, you have to go all the way back to the 2003-04 season to find another trio of seniors that played more than 10 minutes a game. The 2003-04 class of Cliff Hawkins (30.5), Erik Daniels (30.0), Gerald Fitch (29.8) and Antwain Barbour (17.2) is the last group of seniors who all played at least 10 minutes a game for the Wildcats.

Each played important roles down the stretch during Kentucky's late-season run that included a 14-game winning streak. Hawkins averaged 7.3 points over his final 13 games -- well above his career average -- Willis made at least two 3-pointers in seven of his last 13 games, and Mulder came up with timely shots off the bench.

One of the highlights of the season was Hawkins making the SEC All-Tournament Team in his final league tournament. He capped the memorable week with a career-high 14 points and four steals in the championship game.

The memorable group will leave UK after their best individual seasons. Each senior finished with career bests in nearly ever major statistical category in their senior seasons.

26 - Kentucky 21 - North Carolina 20 - Duke

19 - Kansas

A&M.

championships.

Tournament championships.

18 - Wisconsin

16 - Louisville, Michigan State, Florida 15 - Butler, Gonzaga, Syracuse

SEC Champs! SEC Tournament Champs!

regular-season league titles at three different schools.

Monk Highlights Postseason Awards

or the second teams by both the AP and coaches.

lege All-Star Game at the Final Four.

2016-17 Kentucky Men's Basketball

tucky, Tennessee, Mississippi, Alabama, Georgia and Florida.

It was a busy awards season for the Wildcats, especially Malik Monk.

Kentucky Makes Thrilling Run to the Elite Eight Kentucky made its nation-leading 56th all-time appearance in the NCAA Tournament in 2017 (57 on-court appearances as the 1988 appearance was vacated). The Wildcats are 124-50 (.713) all-time in NCAA Tournament games and have advanced to 17 Final Fours. UK, the No. 2 seed in the South, defeated No. 15 seed Northern Kentucky 79-70 in the first round, No. 10 seed Wichita State 65-62 in the

second round, No. 3 seed UCLA in the Sweet 16 86-75, before losing to No. 1 seed and eventual national champion North Carolina 75-73. Kentucky is now 26-6 (.813) in NCAA Tournament games under the direction of John Calipari Calipari. Calipari is 51-17 (.750) as a head coach in NCAA Tournament games.

It was the Wildcats' sixth Elite Eight appearance in eight seasons under John Calipari. The Wildcats are now 4-2 Elite Eight games under Coach Cal. Overall, it was UK's 33rd Elite Eight appearance since 1951 (the first year that all teams would be required to win at least one game to advance to the Elite Eight), the most all-time.

Kentucky clinched at least a share of the regular-season Southeastern Conference championship with a victory over Vanderbilt on Feb. 28

It marked UK's league-leading 48th SEC championship. 38 more than anyone else in the league. The rest of the league has a combined 50 titles. It was also the fifth time UK has won at least a share of the SEC championship in head coach John Calipari's eight seasons at Kentucky.

UK also claimed its 30 SEC Tournament title with an 82-65 victory over Arkansas. The rest of the league has a combined 27 SEC Tournament

The Wildcats have won five league tournament crowns under Calipari, including three straight. They've won 15 of the last 25 SEC

The freshman from Lepanto, Arkansas, hauled in a number of postseason awards, highlighted by Southeastern Conference Player and Newcomer of the Year honors from the Associated Press, SEC Freshman of the Year distinction by the league's coaches, making the NCAA's

Consensus All-America Second Team, being named the U.S. Basketball Writers Association's District IV Player of the Year, and winning the Naismith Memorial Basketball Hall of Fame's Jerry West Award as the top shooting guard in the country. De'Aaron Fox was also tabbed a third-team All-American by USA Today, ESPN and CBS Sports. But that's not at all. Three Wildcats -- Monk, Fox and Bam Adebayo -- made the All-SEC teams. Monk and Fox were tabbed to the first team

(AP and Coaches) while Adebayo made the second team (AP and Coaches). Kentucky is the only school with three players on either the first

Monk is the eighth Wildcat to win the coaches' pick for SEC Freshman of the Year. He is the seventh player in the last eight seasons under John Calipari's direction to claim the distinction. With the freshman trio capturing league honors, Calipari has now coached 21 players who have earned All-SEC accolades by the league coaches. At least one player has been named to the All-SEC Freshman Team in all eight seasons

Joining Monk on the USBWA All-District IV Team was Fox. The USBWA All-District IV Team is selected from players in the states of Ken-

Derek Willis was named to the SEC Men's Basketball Community Service Team for his exemplary service in the community while Isaiah

Briscoe was tabbed to the Sports Illustrated All-Glue Team. Willis would later go on to win MVP honors for the West team in the Reese's Col-

Malik Monk - NCAA Consensus All-America Second Team, Jerry West Award, SEC Player of the Year (AP), SEC Newcomer of the Year (AP), SEC Freshman of the Year (Coaches), All-SEC First Team (AP/Coaches), All-SEC Freshman Team (Coaches), USBWA District IV Player of the Year, AP All-America Second Team, Sporting News All America Second Team, USBWA All-America Second Team, NABC All-America Second

@KentuckyMBB

All-Tournament Team. Fox and Isaac Humphries were tabbed to the NCAA Tournament All-South Region Team.

under Calipari, and in seven of the eight seasons multiple players have been tabbed to the squad.

Monk became the eighth player under Calipari to earn consensus All-America status.

Adebayo, Fox and Monk were also tabbed to the coaches' All-Freshman Team. Fox (MVP), Adebayo and Dominique Hawkins made the SEC

in an epic 19-point comeback. The Wildcats did one better on March 5, claiming the title outright with a 15-point comeback victory at Texas

For Calipari, it was his 15th league crown, spanning three different conferences. He's the only coach in Division I history to win at least five

Kentucky appeared as a No. 2 seed for the seventh time in program history. UK is now 22-7 all-time as the No. 2 seed. UK leads the nation in all-time NCAA Tournament victories with 124. It also leads the country in wins in the tournament since 2010, when

Calipari first led the Wildcats into the Big Dance following the conclusion of the 2017 tournament:



2016-17 LEAD-DEFICIT COMPARISON

| Opponent | Biggest Lead | Biggest Deficit | Biggest Run* | Changes | Ties | Led | Trailed | Result |
|-------------------|--------------|-----------------|--------------|---------|------|---------|---------|---------------|
| SFA | 27 (2nd) | 1 (1st) | 7-0 | 2 | 0 | 39:04 | 0:30 | W, 87-64 |
| CANISIUS | 30 (2nd) | 7 (1st) | 9-0 | 6 | 9 | 27:07 | 9:42 | W, 93-69 |
| vs. Michigan St. | 23 (2nd) | 3 (1st) | 9-0 | 1 | 3 | 34:30 | 1:41 | W, 69-48 |
| DUQUESNE | 41 (2nd) | 2 (1st) | 11-0 | 1 | 2 | 37:27 | 0:10 | W, 93-59 |
| CLEVELAND ST. | 41 (2nd) | N/A | 12-0 | 0 | 0 | 39:44 | 0:00 | W, 101-70 |
| UT MARTIN | 48 (2nd) | 3 (1st) | 11-0 | 3 | 0 | 36:49 | 2:01 | W, 111-76 |
| vs. Arizona St. | 48 (2nd) | 1 (1st) | 12-0 | 2 | 0 | 39:17 | 0:23 | W, 115-69 |
| UCLA | 9 (1st) | 14 (2nd) | 11-0 | 2 | 3 | 12:59 | 24:39 | L, 97-92 |
| VALPARAISO | 34 (2nd) | N/A | 21-0 | 0 | 2 | 38:50 | 0:00 | W, 87-63 |
| vs. Hofstra | 31 (2nd) | N/A | 18-0 | 0 | 0 | 39:33 | 0:00 | W, 96-73 |
| vs. North Caroli | na 12 (1st) | 3 (1st) | 7-0 | 6 | 6 | 32:41 | 3:43 | W, 103-100 |
| at Louisville | 6 (1st) | 7 (1st) | 9-0 | 9 | 10 | 12:15 | 19:38 | L, 73-70 |
| at Ole Miss | 28 (2nd) | 2 (1st) | 13-0 | 1 | 1 | 38:23 | 0:23 | W, 99-76 |
| TEXAS A&M | 47 (2nd) | 3 (1st) | 15-0 | 1 | 1 | 38:00 | 0:41 | W, 100-58 |
| ARKANSAS | 26 (2nd) | 4 (1st) | 12-0 | 6 | 2 | 36:20 | 3:21 | W, 97-71 |
| at Vanderbilt | 9 (1st) | 2 (1st) | 9-0 | 8 | 7 | 33:23 | 3:23 | W, 87-81 |
| AUBURN | 20 (2nd) | 3 (1st) | 9-0 | 9 | 1 | 36:54 | 2:23 | W, 92-72 |
| at Mississippi Si | t. 18 (2nd) | N/A | 10-0 | 0 | 3 | 38:28 | 0:00 | W, 88-81 |
| SOUTH CAROLII | NA 23 (2nd) | N/A | 9-0 | 0 | 0 | 39:50 | 0:00 | W, 85-69 |
| at Tennessee | 6 (1st) | 11 (2nd) | 6-0 | 5 | 6 | 6:52 | 29:50 | L, 82-80 |
| KANSAS | 12 (1st) | 10 (2nd) | 7-0 | 4 | 8 | 23:38 | 14:02 | L, 79-73 |
| GEORGIA | 9 (OT) | 14 (2nd) | 9-0 | 3 | 6 | 18:56 | 19:35 | W, 90-81 (OT) |
| at Florida | N/A | 24 (2nd) | 7-0 | 0 | 0 | 0:00 | 39:32 | L, 88-66 |
| LSU | 25 (2nd) | N/A | 12-0 | 0 | 0 | 39:40 | 0:00 | W, 92-85 |
| at Alabama | 18 (2nd) | 3 (1st) | 10-0 | 3 | 2 | 34:56 | 0:32 | W, 67-58 |
| TENNESSEE | 28 (2nd) | 5 (1st) | 11-0 | 1 | 0 | 36:06 | 3:40 | W, 83-58 |
| at Georgia | 6 (2nd) | 4 (1st) | 8-0 | 13 | 15 | 24:44 | 11:29 | W, 82-77 |
| at Missouri | 10 (2nd) | 4 (1st) | 10-0 | 3 | 5 | 29:10 | 6:55 | W, 72-62 |
| FLORIDA | 10 (2nd) | 12 (1st) | 10-0 | 7 | 9 | 11:41 | 24:45 | W, 76-66 |
| VANDERBILT | 7 (2nd) | 19 (1st) | 9-0 | 3 | 3 | 3:10 | 33:52 | W, 73-67 |
| at Texas A&M | 14 (2nd) | 15 (1st) | 9-0 | 2 | 3 | 22:34 | 16:22 | W, 71-63 |
| vs. Georgia | 18 (2nd) | N/A | 8-0 | 0 | 1 | 37:57 | 0:00 | W, 71-60 |
| vs. Alabama | 9 (2nd) | 10 (1st) | 11-0 | 5 | 3 | 26:21 | 12:19 | W, 79-74 |
| vs. Arkansas | 19 (2nd) | 2 (1st) | 13-0 | 4 | 6 | 35:03 | 1:53 | W, 82-65 |
| vs. NKU | 18 (2nd) | 1 (1st) | 13-0 | 2 | 3 | 38:42 | 0:06 | W, 79-70 |
| vs. Wichita Stat | | 4 (2nd) | 7-0 | 5 | 11 | 24:50 | 8:42 | W, 65-62 |
| vs. UCLA | 14 (2nd) | 5 (1st) | 8-0 | 13 | 3 | 28:42 | 9:58 | W, 86-75 |
| vs. North Caroli | | 9 (1st) | 9-0 | 5 | 5 | 3:57 | 35:22 | L, 75-73 |
| BIGGEST/MOST | | 24 | 21-0 | 13 | 15 | 39:50 | 39:32 | +46 |
| TOTALS | - | - | - | - | - | 1093:43 | | |
| | | | | | | | | |

*run tracked by consecutive UK points without allowing an opponent score

Team, USA Today All-America Second Team, NBC Sports All-America Second Team, CBS Sports All-America Third Team, USBWA All-District IV Team, Sporting News Freshman All-America Team

De'Aaron Fox - All-SEC First Team (AP/coaches), All-SEC Freshman Team, USA Today All-America Third Team, CBS Sports All-America Third Team, ESPN All-America Third Team, USBWA All-District IV Team, Sporting News Freshman All-America Team, SEC Tournament MVP, NCAA Tournament All-South Region Team

Bam Adebayo - All-SEC Second Team (AP/coaches), All-SEC Freshman Team, SEC All-Tournament Team

Derek Willis - SEC Community Service Team, Reese's College All-Star Game West Team MVP

Isaiah Briscoe - Sports Illustrated All-Glue Team

Dominique Hawkins - SEC All-Tournament Team

Isaac Humphries - NCAA Tournament All-South Region Team

Kentucky Elite Under Cal

Since John Calipari took over the program in 2009-10, nobody has more wins than Kentucky, and only Kansas and Gonzaga have a better winning percentage. UK is 249-53 (.825) during that time span.

1. Kansas: 247-48 (.8371)

2. Gonzaga: 239-47 (.8357)

3. Kentucky: 249-53 (.8245)

4. Wichita State: 233-53 (.8147)

5. Duke: 238-56 (.8095)

Wildcats Return to Their Stingy Defensive Ways

Looking at the overall season statistics, this was not one of John Calipari's best defensive teams. Based on field-goal percentage defense, it was actually his worst at UK, and it was apparent during the midseason skid.

However, numbers can be misleading, and in the case of this team, they didn't tell the whole story.

There were a number of reasons for UK's late-season run that included a 14-game winning streak, but chief among them was the team's defensive improvement. Over the last 11 games of the season, UK held the opposition to 40.8 percent from the field, allowed just one opponent (UCLA) to shoot better than 50 percent and limited opponents to 67.2 points per game. In the first 27 games of the season, opponents shot 43.0 percent from the floor, six shot 50 percent or better from the floor and opponents averaged 73.2 points per game.

Kentucky was so good down the stretch defensively that UK actually ended up among the best defensive teams in the country in Ken Pom's defensive efficiency rankings. The Wildcats concluded the year ranking seventh in Ken Pom in that category.

Monk's Scoring Included Historic Performances

If there's one thing to be said from Malik Monk's Kentucky career, it was that he was as dynamic of an offensive player for the Wildcats as any player John Calipari has ever coached. As a matter of fact, he was one of Calipari's best scorers ever. At least that's what the numbers say.

Monk finished the season with a 19.8 scoring average, second nationally among all freshmen. For a good chunk of the season, he was on pace to finish with the highest scoring average of any player Calipari has ever coached. No Calipari player has ever averaged more than 21.2 points for an entire season (Dajuan Wagner at Memphis in 2002). His 19.8 points per game trails only Jamal Murray (20.0 ppg) for the highest average since Calipari began his tenure at Kentucky.

The freshman from Lepanto, Arkansas, topped the 20-point plateau 19 times this season and reached double figures in his first 30 games before the streak was snapped in the final regular-season game of the season at Texas A&M. He scored 20 or more points in a half six times, including a Calipari-era record of 30 in the second half vs. the Gators. The Jerry West Shooting Guard Award winner is the only freshman in program history with four games of at least 30 points. He's also one of only two Division I freshmen since 1992-93 (Stephen Curry being the other) to average at least 19.8 points, shoot at least 82.2 percent from the free-throw line, make at least 45.0 percent of his shots and at least 39.7 percent from 3-point range.

At Florida, he surpassed the 500-point barrier, becoming the second-fastest player in school history (23 games) to reach 500 career points. Only Cotton Nash accomplished the feat quicker when he did it in 22 games in 1961-62.

If there's any debate as to where he stands among UK's all-time scorers, there isn't much of one as far as freshmen. With 14 points against Wichita State in the NCAA Tournament, he passed Jamal Murray for the most points by a freshman in school history. He finished with 754, fourth on the single-season scoring list, regardless of class.

Monk isn't just a one-trick pony either. He can beat you in a variety of ways. Off the bounce, he's as good as anyone in the country. Athletically and at the rack, he's elite with a 42-inch vertical and 25 dunks -- many of which appeared on SportsCenter's Top 10 plays.

Perhaps Monk's greatest strength is his ability to shoot. Monk connected on 104 made 3-pointers this season, just shy of Murray's single-season UK freshman record (113) and Jodie Meeks' single-season Kentucky record (117).

The NCAA consensus All-American (Second Team) not only put up historic scoring performances, he made big shots at crucial times. He hit the game-winning shot vs. North Carolina in the victory in the regular season and knocked





| Overall | Lost 1 |
|--|-------------|
| Unranked AP teams anywhere | Won 12 |
| Ranked AP teams anywhere | Lost 1 |
| Home | Won 5 |
| Home SEC | Won 28 |
| Home nonconference | Lost 1 |
| Home AP unranked nonconference | Won 35 |
| Home AP ranked teams | Won 1 |
| Home AP unranked teams | Won 46 |
| Road | Won 4 |
| Road SEC | Won 4 |
| Road AP ranked teams | Lost 3 |
| Road AP unranked teams | Won 4 |
| Neutral | Lost 1 |
| Neutral AP ranked teams | Lost 1 |
| Neutral AP unranked teams | Won 9 |
| | |
| Active Consecutive Made Starts (in gar | mes played) |
| Isaiah Briscoe | 60 |

| Isaiah Briscoe | 60 |
|----------------|----|
| Bam Adebayo | 38 |
| Derek Willis | 9 |
| De'Aaron Fox | 8 |
| Malik Monk | 8 |
| | |

Active Consecutive Made Free Throws (in games played)

| Bam Adebayo | 4 |
|---------------------|---|
| Isaac Humphries | 4 |
| Jonny David | 2 |
| Sacha Killeya-Jones | 2 |
| De'Aaron Fox | 1 |
| Mychal Mulder | 1 |
| Derek Willis | 1 |
| | |

Active Consecutive Games with a 3 (in games played) **Dominique Hawkins** 6

| | 5 | |
|--------------|---|--|
| De'Aaron Fox | 1 | |
| | | |
| | | |

DUNK TRACKER

| Player | 2016-17 | Career |
|---------------------|---------|--------|
| Bam Adebayo | 101 | 101 |
| Isaiah Briscoe | 1 | 2 |
| De'Aaron Fox | 19 | 19 |
| Wenyen Gabriel | 5 | 5 |
| Dominique Hawkins | 2 | 4 |
| Isaac Humphries | 5 | 5 |
| Sacha Killeya-Jones | 4 | 4 |
| Malik Monk | 25 | 25 |
| Mychal Mulder | 6 | 6 |
| Derek Willis | 11 | 23 |

DOUBLE-DOUBLES

| Player | 2016-17 | Career | |
|----------------|---------|--------|--|
| Bam Adebayo | 8 | 8 | |
| Isaiah Briscoe | 4 | 6 | |
| De'Aaron Fox | 4 | 4 | |
| Wenyen Gabriel | 1 | 1 | |
| Derek Willis | 0 | 2 | |

TRIPLE-DOUBLES

| Player Isaiah Briscoe | 2016-17 | Career | |
|--------------------------|---------|--------|--|
| Isaiah Briscoe | 1 | 1 | |
| De'Aaron Fox | 1 | 1 | |

down the game-tying shot to force overtime in a home victory vs. Georgia A recap of Monk's sensational individual performances .

- His 47 points vs. UNC were
 - The most by a freshman in school history
 - The sixth-most points ever by a Wildcat
 - The most points by a Cat since Jodie Meeks' single-game record of 54 points at Tennessee on Jan. 18, 2009
 - The most ever by a John Calipari-coached player in college
 - The most in a game by an SEC freshman since LSU's Chris Jackson scored 55 vs. Ole Miss on March 4, 1989
 - The second-most points by a freshman in Division I college basketball since at least the 1996-97 season
 - The most in school history at a neutral site
 - The most in school history against an opponent ranked in the top 10 of the Associated Press Top 25 - Tied the second most ever scored against North Carolina. It's the most since Rick Yuknus (Georgia Tech) scored 47 on Feb. 14,
 - 1970. The record is 48 by Dick Groat on Feb. 29, 1952
 - The second-most points by a Cat vs. a nonconference foe. Cliff Hagan scored 51 vs. Temple on Dec. 5, 1953
 - His 18 field goals are the most since Melvin Turpin made 18 on March 8, 1984
- His eight 3-pointers tied the school record for most 3-point field goals by a freshman
- With 34 points vs. Ole Miss, Monk ...
 - Set the school record for most points by a freshman in a road game - Joined Murray as the only freshmen in school history with multiple games of 30 or more points. Murray had three such
- games last season

- With 26 points vs. Texas A&M, Monk ...
 - Became the first freshman in program history to score 26 or more points in his first two career SEC games
 - Became the first UK player to score 26 or more points in consecutive games to begin the SEC season since Dan Issel on Jan. 3 and 5, 1970
- With 26 points vs. South Carolina, Monk ...
- Set the freshman scoring record for most points against a ranked SEC opponent
- With 37 points vs. Georgia at home, Monk ... - Passed Murray (six) for his record seventh 25-point game as a freshman under Calipari at UK
 - Scored the most points for a UK freshman ever vs. Georgia, passing Jamal Mashburn's record of 31 set Feb. 3, 1991
 - Became the third player (Meeks, Miller) in school history with three games of seven or more treys in a season
- Became the first freshman and the third player in program history (Dan Issel and Meeks) to have 34 or more points at a neutral-site game, a home game and an away game in the same season
- With 33 points vs. Florida at home, Monk .
 - Became the first freshman in school history with four games of 30 or more points
 - Set the record for most points in a half (30) in the Calipari era at Kentucky
- With 27 points vs. Vanderbilt at home, Monk ...
- Scored the third most points off of the bench in the Calipari era
 - Scored a combined 50 points over the last two second halves (Florida and Vanderbilt)
- With 14 points vs. Wichita State in the NCAA Tournament, Monk - Became UK's all-time freshman scoring leader with 721 career points, passing Murray (720)

How Monk Stacks Up to Calipari's Best Scorers

If traditional numbers aren't enough, KenPom.com's efficiency rankings also put Malik Monk in the discussion for the best scorer under John Calipari. Just looking at some of the top Calipari freshmen scorers alone, Monk stacks up favorably:

| Name | Offensive Rat | ing True Shooting % | Usage Rate | Points Per Game |
|--------------------|---------------|---------------------|------------|-----------------|
| John Wall | 108 | 56.2 | 25.7 | 16.6 |
| DeMarcus Cousins | 113.1 | 57.9 | 30.5 | 15.1 |
| Brandon Knight | 106.7 | 55.3 | 27 | 17.3 |
| Anthony Davis | 133.5 | 65.7 | 18.8 | 14.2 |
| Julius Randle | 111.2 | 56.6 | 25.5 | 15 |
| Karl-Anthony Towns | 122.7 | 62.7 | 23.7 | 10.3 |
| Jamal Murray | 118 | 59 | 27.2 | 20 |
| Malik Monk | 115.7 | 58.6 | 25.3 | 19.8 |

Fox the Latest Great Point Guard Under Calipari

Faced with the unenviable task of replacing 2016 Bob Cousy Point Guard of the Year award winner Tyler Ulis, De'Aaron Fox filled his shoes admirably this season and made his mark as one of the nation's fastest and craftiest players.

Fox averaged 16.7 points, 4.6 assists, 4.0 rebounds and 1.5 steals, one of only four freshmen in the country to average at least those numbers in all four categories. Markelle Fultz (Washington), Dennis Smith Jr. (NC State) and Michael Weathers (Miami, Ohio) were the others.

Fox's 4.6 assists per game was the best mark in the SEC and 11th nationally among freshmen. The Houston native also ranked fourth in the SEC with a 1.9 assist-to-turnover ratio. His scoring average was sixth in the SEC and 10th nationally among all freshmen. His 165 assists are the third most by a UK freshman in a single season.

Fox's two crowning achievements this season are a toss-up. He posted just the second triple-double in school history and the first since Chris Mills in December of 1988 when he recorded 14 points, 11 rebounds and 10 rebounds in a dominating victory over Arizona State. Perhaps saving his best for last, Fox scored a record 39 points in the victory over UCLA in the Sweet 16. According to ESPN Stats & Info, the 39 points are the most ever by a freshman in an NCAA Tournament game.

That's not the only history Fox made. Against Stephen F. Austin, in the season opener, Fox dished out 12 assists to set two program records. The 12 dimes were the most by any Wildcat in his debut, and the most of any player in a season-opening game since assists began being kept in 1971-72.

Perhaps Fox's greatest value was his ability to close out games. Fox was instrumental in late-game wins at Mississippi State, at Georgia, vs. Alabama in the SEC Tournament, vs. Wichita State and against UCLA in the NCAA Tournament. With 5:00 or less to go in single-digit games, Fox made 27 of 34 at the charity stripe.

Adebayo Follows Path of UK Greats Davis and Towns

In February, John Calipari predicted that Bam Adebayo would be on the same development arc as two of the greatest frontcourt players he's ever coached: Anthony Davis and Karl-Anthony Towns. One has to revisit their season stats to realize that, while both are NBA superstars now, it took them until the end of the season to truly become dominant.

By the end of the season it looked like Calipari was right.

Adebayo was arguably Kentucky's most dominant player over the last month and a half. If nothing else, he was certainly UK's most consistent during its 14-game winning streak.

During the late-season 14-game push, Adebayo averaged a double-double with 12.9 points and 10.0 boards per game. He shot 60.8 percent during that stretch and a respectable 73.1 percent from the line. The 6-foot-10 big man finished with a team-leading eight double-doubles, including five over his last 11 games and three over his last seven.

Playing in a guard-heavy lineup, there was no question Adebayo was able to provide UK with its most consistent inside presence. For the season he averaged 13.0 points to go along with a team-best 8.0 rebounds. He shot 59.9 percent from the field, best among players attempting at least 100 shots this season. His 101 dunks on the year are more than any other Kentucky player under Calipari. Davis had 92 during the 2011-12 season.

Adebayo started to take his game to a new level in mid-February. He followed a 22-point, 15-rebound game at Missouri with an 18-point, 15-rebound effort vs. No. 13/12 Florida, accomplishing a pair of milestones in the process. His back-to-back double-doubles were the first of the season and put him in the team lead with five, while his back-to-back 15-rebound games marked the first such



stretch since Jared Prickett accomplished the feat on Feb. 6 and Feb. 9, 1994. It was the first time a UK player had posted backto-back games of at least 15 boards in consecutive Southeastern Conference games since Sam Bowie on March 1 and March 3, 1984

In his NCAA Tournament debut, Adebayo hauled in 18 rebounds against Northern Kentucky, the most rebounds under Calipari in the NCAA Tournament and the third most all-time in UK history in the tournament. Per ESPN Stats and Info, he's just the second Kentucky player (Julius Randle in 2014) with a double-double in each of his first two NCAA Tournament games. After a challenge from his head coach to rebound better, Adebayo was dominant on the glass to end the season. He

grabbed at least six rebounds in 15 of his final 16 games.

Calipari's Best Freshman Trio Yet?

Among the many things Kentucky has been known for since John Calipari's arrival at Kentucky, the Wildcats have featured the nation's best freshmen. From John Wall and DeMarcus Cousins, to Brandon Knight and Terrence Jones, Anthony Davis and Michael Kidd-Gilchrist, Nerlens Noel, Karl-Anthony Towns, Devin Booker, Tyler Ulis, and Jamal Murray -- just to name a handful -- UK has seen its fair share of freshman phenoms.

Believe it or not, De'Aaron Fox, Malik Monk and Bam Adebayo may have been as impressive of a freshman trio as Calipari has ever coached. They each had electrifying and jaw-dropping performances this season, and between the three of them, they led UK in points, rebounds, assists, blocks and steals.

Combined the trio averaged 49.5 points, 14.5 rebounds and 7.6 assists per game. For comparison, the 2009-10 freshman trio of Wall, Cousins and Eric Bledsoe -- who likely would be the strongest competition to this year's group -- combined to average 43.1 points, 17.4 rebounds and 10.3 assists per game by the end of the season.

This year's edition of the freshman class wasn't just statistically good among past UK greats, they were also some of the elite performers nationally. Monk finished second in the country among all freshmen with a 19.8 scoring average and his 2.74 made 3-pointers a game led all freshmen. Fox was 11th among all freshmen in scoring at 16.7 points per game and 11th with 4.6 assists per game. Adebayo finished eighth in rebounds (8.0) and in 12th blocks per game (1.53).

Unsurprisingly, Monk, Fox and Adebayo were the leading scoring freshman trio in the country. Here's a look at where they stand in the UK freshman record books:

| Assists 1. Wall (241) 2. Teague (191) 3. Fox (165) | Rebounds 1. Randle (417) 3. Cousins (375) 4. Jones (336) 5. Adebayo (304) | 3-Pointers 1. Murray (113) 2. Monk (104) |
|---|--|---|
| Points | Steals | Blocks |
| 1. Monk (754) | 1. Rondo (87) | 1. Davis (186) |
| 4. Wall (616) | 3. Davis (54) | 7. Cousins (67) |
| 5. Fox (601) | 4. Fox (53) | 8. Cauley-Stein (60) |
| 11. Aa. Harrison (549) | | 9. Labissiere (59) |
| 12. Adebayo (494) | | 10. Adebayo (57) |

Willis Named West MVP at Reese's College All-Star Game

Awarded one final college game after a tremendous college career, senior Derek Willis made the most of the opportunity with a solid performance in the Reese's College All-Star Game.

Willis recorded 13 points, a team-high eight rebounds, a block and a steal for the West Team in 21 minutes at the University of Phoenix Stadium, site of this year's Final Four. Willis made 6 of 11 shots and was named the Reese's Perfect Player from the West.

The East defeated the West 121-90 in the annual all-star game.

The Reese's College All-Star Game, hosted by the National Association of Basketball Coaches, annually features 20 of the top seniors in college basketball and is one of the featured events leading up to the games at the Final Four. Willis' participation marked the first time the game has featured a UK player since its inception in 2009.

Fastest Calipari Team Ever?

It's no secret that a staple of John Calipari-coached teams is to play fast. You'll hear him from the sidelines imploring his teams to get out and run and score as many transition baskets as possible. Well, the 2016-17 edition of the Kentucky Wildcats was just that -- really fast, as told by their average possession lasting

just 15.3 seconds. That mark was the 17th-fastest mark in the nation in 2016-17 and the fourth-best among Power Five programs, trailing only UCLA, Auburn and Florida State.

But, for a coach who directs his teams to run the floor, this team took it to a whole new level. This was the fastest Calipari team while at Kentucky and the fastest by nearly a second per possession. According to Synergy Sports, UK averaged 20.9 points per game in transition, the fifth-best mark in the country.

Average Possession Length and KenPom's Adjusted Tempo Ranking:

| 2016 2013 | -17 (UK): 15.3, 17th -14 (UK): 17.9,156th -11 (UK): 18.3, 219th | 2015-16 (UK): 17.7, 219th 2012-13 (UK): 17.4, 106th 2009-10 (UK): 16.2, 31st | 2014-15 (UK): 17.7, 98th 2011-12 (UK): 17.8, 142nd |
|--------------|---|--|---|
| | ()) | ()) | |



1. Sacha Killeya-Jones - 7'2"

- 2. Bam Adebayo 7'1.50" T3. Isaac Humphries - 7'0"
- T3. Derek Willis 7'0"
- T5. Wenyen Gabriel 6"11"

1. Dominique Hawkins - 44.5" 2. Mychal Mulder - 44.0"

3. Malik Monk - 42.0" 4. Bam Adebayo - 39.5" 5. De'Aaron Fox - 38.5"

1. Sacha Killeya-Jones - 11.0" 2. Mychal Mulder - 10.75" T3. Isaiah Briscoe - 10.0" T3. Tai Wynyard - 10.0" 5. Derek Willis -9.75"

CATS IN THE NBA

At the beginning of the 2016-17 season, 24 former Wildcats were on an opening-day roster, more than any other school in the country. The following listing is as of opening day.

| Name | Team |
|------------------------|------------------------|
| Eric Bledsoe | Phoenix Suns |
| Devin Booker | Phoenix Suns |
| Willie Cauley-Stein | Sacramento Kings |
| DeMarcus Cousins | Sacramento Kings |
| Anthony Davis | New Orleans Pelicans |
| Aaron Harrison | Charlotte Hornets |
| Andrew Harrison | Memphis Grizzlies |
| Terrence Jones | New Orleans Pelicans |
| Enes Kanter | Oklahoma City Thunder |
| Brandon Knight | Phoenix Suns |
| Michael Kidd-Gilchrist | Charlotte Hornets |
| Skal Labissiere | Sacramento Kings |
| DeAndre Liggins | Cleveland Cavaliers |
| Trey Lyles | Utah Jazz |
| Jodie Meeks | Orlando Magic |
| Jamal Murray | Denver Nuggets |
| Nerlens Noel | Philadelphia 76ers |
| Patrick Patterson | Toronto Raptors |
| Julius Randle | Los Angeles Lakers |
| Rajon Rondo | Sacramento Kings |
| Karl-Anthony Towns | Minnesota Timberwolves |
| Tyler Ulis | Phoenix Suns |
| John Wall | Washington Wizards |
| James Young | Boston Celtics |

Several former Wildcats are among the NBA league leaders in the major statistical categories. Stats are through April 9. Former UK players are in BOLD.

Points Per Game

1. Russell Westbrook (Thunder) - 31.9 4. Anthony Davis (Pelicans) - 28.0 T6. DeMarcus Cousins (Pelicans) - 27.0 13. Karl-Anthony Towns (Timberwolves) - 25.1

T18. John Wall (Wizards) - 23.1

Rebounds Per Game

- 1. Hassan Whiteside (Heat) 14.0
- 6. Karl-Anthony Towns (Timberwolves) 12.2
- 7. Anthony Davis (Pelicans) 11.8
- 9. DeMarcus Cousins (Pelicans) 11.0
- T16. Julius Ranlde (Lakers) 8.7

Assists Per Game

| 1. James Harden (Rockets) - 11.3 |
|----------------------------------|
| 2. John Wall (Wizards) - 10.7 |
| 11. Rajon Rondo (Bulls) - 6.7 |
| T15. Eric Bledsoe (Suns) - 6.3 |

Blocks Per Game

1. Rudy Gobert (Jazz) - 2.67 2. Anthony Davis (Pelicans) - 2.23 T16. DeMarcus Cousins (Pelicans) - 1.29 T16. Karl-Anthony Towns (Timberwolves) - 1.29

Field-Goal Percentage

- 1. DeAndre Jordan (Clippers) .713 11. Enes Kanter (Thunder) - .547
- 12. Karl-Anthony Towns (Timberwolves) .541

Steals Per Game

1. Draymond Green (Warriors) - 2.03 2. John Wall (Wizards) - 2.01

Double-Doubles

- 1. James Harden (Rockets) 63
- 3. Karl-Anthony Towns (Timberwolves) 60
- 7. John Wall (Wizards) 50
- T8. Anthony Davis (Pelicans) 49
- 10. DeMarcus Cousins (Pelicans) 46

POINTS PER POSSESSION

| Game | Off. PPP | Def. PPP | |
|-----------------------|----------|----------|---|
| STEPHEN F. AUSTIN | 1.13 | 0.83 | |
| CANISIUS | 1.24 | 0.92 | |
| vs. Michigan State | 0.95 | 0.66 | |
| DUQUESNE | 1.18 | 0.75 | |
| CLEVELAND STATE | 1.23 | 0.85 | |
| UT MARTIN | 1.37 | 0.94 | |
| vs. Arizona State | 1.39 | 0.83 | |
| UCLA | 1.11 | 1.17 | |
| VALPARAISO | 1.12 | 0.81 | |
| vs. Hofstra | 1.25 | 0.95 | |
| vs. North Carolina | 1.30 | 1.27 | |
| at Louisville | 0.96 | 1.00 | |
| at Ole Miss | 1.21 | 0.93 | |
| TEXAS A&M | 1.41 | 0.82 | |
| ARKANSAS | 1.35 | 0.99 | |
| at Vanderbilt | 1.16 | 1.08 | |
| AUBURN | 1.26 | 0.99 | |
| at Mississippi State | 1.11 | 1.03 | |
| SOUTH CAROLINA | 1.21 | 0.99 | |
| at Tennessee | 1.00 | 1.02 | |
| KANSAS | 0.99 | 1.07 | |
| GEORGIA | 1.12 | 1.01 | |
| at Florida | 0.86 | 1.14 | |
| LSU | 1.21 | 1.12 | |
| at Alabama | 0.96 | 0.83 | |
| TENNESSEE | 1.17 | 0.82 | |
| at Georgia | 1.09 | 1.03 | |
| at Missouri | 0.99 | 0.85 | |
| FLORIDA | 1.10 | 0.96 | |
| VANDERBILT | 1.04 | 0.96 | |
| at Texas A&M | 1.13 | 1.00 | |
| vs. Georgia | 0.99 | 0.83 | |
| vs. Alabama | 1.13 | 1.06 | |
| vs. Arkansas | 1.15 | 0.92 | |
| vs. Northern Kentucky | 1.07 | 0.95 | |
| vs. Wichita State | 1.05 | 1.00 | |
| vs. UCLA | 1.28 | 1.12 | |
| vs. North Carolina | 1.00 | 1.03 | |
| | | | _ |

Overall

Kentucky offensive high - 1.41 vs. TEXAS A&M Kentucky offensive low - 0.86 at Florida Kentucky SEC offensive high - 1.41 vs. TEXAS A&M Kentucky SEC offensive low - 0.86 at Florida Kentucky postseason high - 1.28 vs. UCLA Kentucky postseason low - 0.99 vs. Georgia

Opponent offensive high - 1.27 vs. North Carolina Opponent offensive low - 0.66 vs. Michigan State Opponent SEC offensive high - 1.14 at Florida Opponent SEC offensive low - 0.82 vs. TEXAS A&M/TENNESSEE Opponent postseason high - 1.12 vs. UCLA Opponent postseason low - 0.83 vs. Georgia

Taking Care of the Ball

It was obvious this season that this Kentucky team could score with the best of them and did so quickly. With an average possession of 15.3 seconds and a scoring average of 84.9 points per game, one would think ball security would have been an issue. Theoretically, the more possessions you have, the more turnovers a team will commit, but not with this bunch.

But this team yielded a turnover on just 15.7 percent of its possessions. That was the 19th-best mark in the country. UK averaged 11.7 turnovers per game, which finished the year ranked 56th.

During John Calipari's tenure, UK's best seasons in those categories prior to this past season came in 2011 when the team averaged a turnover on just 16.1 percent of its possessions, ranked 10th in the country. The 2015 team averaged just 10.5 turnovers per outing. For comparison's sake, UK's previous fastest team in 2009-10 averaged a turnover on 20.3 percent of its possessions and 14.4 turnovers a game.

Turnovers were a problem during a midseason skid in which the Wildcats lost three of four games. UK turned it over a combined 44 times in losses to Kansas, Tennessee and Florida. Kansas scored 21 points off of UK's 17 miscues and the Gators capitalized for 17 points in Kentucky's loss in Gainesville, Florida.

Cats Cleaned up on the Glass

For as big and as strong as the Wildcats were this season, they were inconsistent on the glass at times. When UK was outrebounded by 25 at Florida -- the worst mark in the John Calipari era -- it was clear something needed to change. And it did.

Since that drubbing at Florida, UK either outrebounded or tied nine straight opponents on the glass until Alabama won the battle of the boards by five in the SEC Tournament semifinals. UK "rebounded" from the deficit against the Tide with a plus-14 margin over Arkansas in the SEC Tournament championship game. During UK's 14-game winning streak, the Wildcats averaged 39.3 boards a game and outrebounded their opponents by an average of 6.4 an outing.

Bam Adebayo was the biggest difference down the stretch. He grabbed at least six rebounds in 15 of his last 16 games and averaged 10.0 boards during the late-season 14-game winning streak.

Despite some shaky individual games, and with the help of the improved board play late, UK finished with a plus-4.7 rebounding margin on the season, the 39th-best mark in the country and third in the league. That included 12.37 offensive rebounds per game, fourth in the league, which led to 13.1 second-chance points per game.

The most impressive performance on the glass came against Arizona State when the Wildcats grabbed 59 rebounds, tied for the most of the Calipari era. In the regular-season matchup with North Carolina, which came into the game with the best rebounding margin in the country, the Cats outrebounded the Tar Heels. It was the first time in UNC's first 12 games to that point the Tar Heels had been outrebounded.

Comeback Cats Part II

For whatever reason, the spark to Kentucky's late-season surge were comeback victories in the last three regular-season games and the semifinal matchup vs. Alabama in the Southeastern Conference Tournament.

The Wildcats rallied from double-figure deficits in four of five games from Feb. 25 to March 11. The three consecutive comefrom-behind wins to end the regular season marked the first time a Kentucky team had done that in the John Calipari era. As a matter of fact, the last time a UK team won three straight games when trailing by 10 or more points was the 1998 national championship team. The appropriately named "Comeback Cats" won their final three NCAA Tournament games after falling behind by double digits.

All four of UK's late-season comebacks were noteworthy.

DONENTS AND AS AN A

UK rallied from a 12-point deficit vs. Florida on Feb. 25 to take a one-game lead in the SEC race. The Wildcats then clinched a share of the league title with a 19-point comeback vs. Vanderbilt, which equated to the biggest comeback of the Calipari era and the school's largest comeback since rallying from 22 points down on Feb. 22, 1997 at Vanderbilt. A 15-point rally at Texas A&M was the largest comeback victory on the road in the Calipari era. The win in the SEC Tournament over the Crimson Tide marked the fourth time in the Cal era UK had rallied from double figures for a victory in the league tourney.

All told, Kentucky had five victories this season when trailing by double figures (UK also came back from 14 against Georgia on Jan. 31), which tied the 2013-14 squad for most victories in comeback fashion in the Cal era. The 2013-14 squad (which became known as the Cardiac Cats) that made an unthinkable run in the 2014 NCAA Tournament behind three last-minute 3-pointers from freshman Aaron Harrison, rallied back from double digits a Cal-era high five times that season, including 13 points against Louisville in the Sute 16 and 10 against Michigan in the Elite Eight.

| | JK. | 5 R | EC | JRI | D V | 5. A | P R | RAN | KE | | PP | UNI | ENT | | | | | | P R/ | ANF | (ED | | PO | NE | NT | UN | DER | |
|---------------|-----|-----|-----|-----|-----|------|-----|-----|-----|------|-----|-----|-----|-----|-------------|-------------|------------|-----|------|-----|-----|-----|-----|-----|-----|-----|----------------|-----------------|
| Kentucky (RK) | 1 | 2 | 3 | 4 | 5 | 6 | 7 | 8 | 9 | 10 | 11 | 12 | 12 | | opone 15 | nt Ra 16 | пк — 17 | 18 | 19 | 20 | 21 | 22 | 23 | 24 | 25 | RV | NR | TOTAL |
| | - | 0-1 | 0-1 | | 2-0 | 2-0 | | 2-0 | 1-0 | - 10 | 0-1 | 12 | 15 | 14 | 15 | 2-0 | 1-0 | 1-0 | - 15 | 1-0 | 3-0 | 1-0 | 25 | 24 | 25 | | 46-2 | 69-10 |
| 2 | - | 0-1 | -1 | - | 1-0 | 0-1 | _ | 2-0 | 1-0 | _ | 0-1 | 1-0 | 1-0 | _ | 1-0 | 2-0 | 1-0 | - | 0-1 | 1-0 | 5-0 | 1-0 | _ | _ | _ | | 22-0 | 31-2 |
| | _ | _ | _ | 1-0 | 1-0 | 0-1 | _ | _ | 0-1 | _ | _ | 1-0 | 1-0 | _ | 1-0 | _ | 1-0 | _ | - | 0-1 | _ | _ | _ | _ | _ | 1-0 | | 20-2 |
| ļ | _ | 0-1 | _ | - | _ | _ | _ | _ | - | _ | _ | - | _ | 1-0 | _ | _ | _ | _ | _ | - | _ | _ | _ | _ | 1-0 | 1-0 | 6-2 | 9-3 |
| | - | - | - | - | - | 0-1 | - | 1-0 | - | 1-0 | - | - | - | - | - | - | - | - | 1-0 | - | - | - | _ | 1-0 | - | - | 6-0 | 10-1 |
| | - | _ | - | - | - | - | 1-0 | - | _ | 0-1 | - | - | _ | _ | - | - | - | _ | - | _ | - | _ | _ | - | - | - | 6-0 | 7-1 |
| , | - | _ | - | - | - | - | - | - | _ | - | - | - | _ | _ | - | - | - | _ | - | _ | - | _ | _ | - | - | - | - | - |
| 3 | - | _ | - | - | - | - | _ | - | _ | - | - | - | 1-0 | _ | - | - | - | _ | - | _ | - | _ | _ | 0-1 | - | 1-3 | 7-0 | 9-4 |
|) | - | - | - | - | - | - | - | - | - | - | - | - | - | - | - | - | - | - | - | - | - | - | - | - | - | - | 3-1 | 3-1 |
| .0 | - | - | - | - | - | - | - | - | - | - | - | - | - | 0-1 | - | - | - | - | - | - | - | - | - | - | - | 0-3 | 4-1 | 4-5 |
| 1 | 1-0 | - | - | - | - | - | 1-0 | - | 0-1 | - | - | - | 1-0 | - | - | - | - | 0-1 | - | - | - | 2-0 | - | - | - | - | 6-1 | 11-3 |
| 2 | - | - | - | - | - | - | - | - | _ | - | - | - | _ | - | - | 1-0 | - | - | - | - | - | - | - | - | - | 1-0 | 1-1 | 3-1 |
| 3 | - | - | - | - | - | - | - | - | - | - | - | - | - | - | - | - | - | - | - | - | - | - | - | - | - | - | 6-1 | 6-1 |
| .4 | - | - | 0-1 | - | - | - | - | - | - | - | - | - | - | - | - | - | - | - | - | - | - | - | - | - | - | 1-1 | 7-1 | 8-3 |
| 5 | - | - | - | - | - | - | - | - | - | - | - | 1-0 | - | - | - | - | - | - | - | - | - | - | - | - | - | 1-0 | 3-0 | 5-0 |
| 6 | - | - | - | - | - | - | - | - | - | - | - | - | - | - | - | - | 1-0 | - | - | - | - | - | - | - | - | - | 3-1 | 4-1 |
| 7 | - | - | - | - | - | - | - | - | - | - | - | - | - | - | - | - | - | - | - | - | - | - | 1-0 | - | - | - | 2-2 | 3-2 |
| .8 | - | - | - | - | - | 1-0 | - | - | - | - | - | - | - | - | - | - | - | - | - | - | - | - | 0-1 | - | - | 1-0 | 4-0 | 6-1 |
| .9 | - | - | - | - | - | - | - | - | - | - | - | - | - | - | - | - | - | - | - | - | - | - | - | - | - | - | 1-0 | 1-0 |
| 20 | - | - | - | 0-1 | - | - | - | - | - | - | - | - | - | - | - | - | - | - | - | - | 1-0 | - | - | - | - | - | 3-1 | 4-2 |
| 1 | - | - | - | - | - | - | - | - | - | - | - | - | - | - | - | - | - | - | - | - | - | - | - | - | - | - | - | - |
| 22 | - | - | - | - | - | - | - | - | - | - | - | - | 1-0 | - | - | - | - | - | - | - | - | - | - | - | - | 1-0 | 5-1 | 7-1 |
| .3 | - | - | - | - | - | - | - | - | - | - | - | - | - | - | - | - | - | - | - | - | - | - | - | - | - | - | 2-0 | 2-0 |
| 4 | - | - | - | - | - | - | - | - | - | - | - | - | - | - | - | - | - | - | - | - | - | - | - | - | - | - | - | - |
| .5 | 0-1 | - | - | - | - | - | 0-1 | - | - | - | - | - | - | - | - | - | - | - | - | - | - | - | - | - | - | - | 1-1 | 1-3 |
| RV . | 0-1 | 1-0 | - | - | 1-0 | - | 1-0 | - | - | - | - | 1-0 | - | - | - | - | - | 0-1 | - | - | - | - | - | - | - | - | 3-0 | 7-2 |
| IR | - | - | - | 0-1 | - | - | - | - | - | - | 1-0 | - | - | - | - | 1-0 | - | - | - | - | - | - | - | - | - | - | - | 2-1 |
| TOTAL | 1-2 | 1-2 | 0-2 | 2-2 | 4-0 | 3-2 | 3-1 | 3-0 | 1-2 | 1-1 | 1-1 | 4-0 | 4-0 | 1-1 | 1-0 | 4-0 | 3-0 | 1-3 | 1-1 | 1-1 | 4-0 | 3-0 | 1-1 | 1-1 | 1-0 | - | Total Total | 231-47 50-22 |

High-Percentage Shots

Kentucky made 50 percent or more of its shots in 15 games this season, including seven straight games before a 41.7-percent day at Tennessee ended the streak. UK went 12 games before shooting 52.3 percent in the SEC Tournament semifinals vs. Alabama for its 15th game with 50 percent or better from the field. It was the first time UK had shot 50 percent or better in seven straight games since doing it eight straight times during the 1983-84 season.

Why such high-percentage numbers? High-percentage shots, of course.

UK scored a whopping 37.21 percent of its points on either layups or dunks and 37.3 points per game inside the paint. Which leads to another question. How are the Wildcats getting such high-percentage baskets?

There could be a number of factors to point to. For one, this Kentucky team liked to play fast and beat other teams down the floor, which can lead to layups and dunks. UK averaged just 15.3 seconds per possession, the 17th-fastest mark in the country.

Defense helps, too. The Wildcats scored 17.8 points per game off of turnovers, some of which were easy transition baskets. In that regard, UK is averaged 10.5 fast-break points per game, although Kentucky's fast-break opportunities significantly decreased in the second half of the season as opponents adjusted to the Wildcats' strength. The Wildcats posted double-digit fast-break points just four times in the last 21 games after doing it 15 times in the first 17 games.

Three is Better Than Two ... More Than 1,000 Times

Kentucky and UNLV went back and forth all season long for the claim of having the longest active streak of consecutive games with a made 3-pointer. Fittingly, both schools reached a historic milestone -- 1,000 straight games -- within a few hours of each other.

ic milestone -- 1,000 straight games -- within a few hours of each other. UK just beat out the Runnin' Rebels by mere hours, becoming the first school ever to hit a 3-pointer in 1,000 straight games with a trey at Alabama on Feb. 11. Freshman guard Malik Monk, fittingly UK's leader in 3-point field goals this season, got the Wildcats to 1,000 straight games with a 3-pointer from the right wing with 15:26 to go in the first half. UNLV would match it later in the day.

Kentucky passed UNLV for the nation's longest active streak of consecutive games with a made 3-pointer in its final game of 2015-16. UK has now knocked down at least one 3-pointer in 1,013 consecutive games. UNLV has hit one in 1,006 straight.

The Cats' last game without a made 3-pointer came against Seton Hall on Nov. 26, 1988 a "three-point" loss in the Great Alaska Shootout. The streak began on Nov. 28, 1998, in an 89-71 win vs. California.

The Wildcats' record during the 1,013-game streak is 783-230.

Keep It 100

For all the offensive weapons John Calipari's teams have featured during his eight seasons at Kentucky, this squad might have had the most firepower, as told by the Wildcats' 84.9 scoring average, the 10th-best average to end the year.

UK surpassed the Cal era record for most 100-point games in a season when it dropped 100 on Texas A&M in the SEC home opener. The previous mark was four games during the 2009-10 team. It's the most 100-point games for any UK team since the 1995-96 season when that squad posted nine games of 100 or more.

Three of this season's 100-point games came consecutively. UK logged a 101-70 win over Cleveland State on Nov. 23, followed it up with 111 points vs. UT Martin in a 111-76 victory and then dropped 115 on Arizona State in a 115-69 win. It marked the first time the Wildcats had scored 100 or more points in three straight outings since Dec. 16-23, 1977.

UK's 115 points vs. Arizona State are the most of the Calipari era and the most since the Wildcats netted 115 vs. East Tennessee State on Dec. 30, 2002.

The Wildcats opened the SEC slate with a seven-game streak of scoring at least 85 points a game. That's the most consecutive games of 85 points or more in SEC play since doing it eight straight times during the 1976-77 season. UK posted 80 points at Tennessee and 90 in the over-time win over Georgia to enable the Cats to have their first streak of 80-plus points in nine consecutive SEC regular-season games since the 1990-91 season. That team did it 10 straight times.

Kentucky scored less than 70 points just four times this season.

Winning Big

Kentucky won its first seven games by at least 21 points. The only other team in school history to accomplish that feat was the 1947-48 team, which also ended its streak at seven games. The Wildcats' first nine wins were all by at least 21 points, the first time that's happened since the 1934-35 season.

Among the seven victories, four (Duquesne, Cleveland State, UT Martin and Arizona State) saw the Cats win by at least 31. It was the first time UK had won four consecutive games by at least 31 points since Feb. 2-8, 1954, when it won four consecutive games by that margin.

UK's final scoring margin was plus-13.4 points per game, the ninth-best mark in the country. When Kentucky beat Ole Miss by 23 points in the Southeastern Conference opener on Dec. 29, it marked the largest victory in an SEC opener for the Wildcats since Jan. 2, 1999, when UK beat Florida by 35 points. With two more blowouts vs. Texas A&M and Arkansas, Kentucky won its first three league tilts by at least 23 points for the first time since 1953-54.

During a six-game stretch for the Wildcats things tightened up, as they didn't win a game by double digits from Jan. 24-Feb. 11. A 25-point win over Tennessee on Feb. 14, snapped the streak.

Sharing is Caring

One of the most defining traits of John Calipari's teams and their success is their willingness to share the ball. Calipari, on an annual basis, brings in the nation's most talented players, most of whom were accustomed to taking the majority of the shots on their high school teams.

At Kentucky, to better prepare them for the next level, they learn to share -- and to prosper from it. Calipari doesn't promise shots to anyone. Instead, he preaches that as the team succeeds, everyone benefits.

Although it hit a bit of a rough stretch during a time in which the team lost three of four, this team was his greatest example of that yet. With all the talent this team had, it shared the ball better than any other Calipari team at Kentucky. The Wildcats recorded 585 assists, the most by an Calipari era team.

This group had a 1.32 assist-to-turnover ratio, which ranked 33rd in the country. Three players averaged 2.3 assists or more per game, and Kentucky's 15.4 assists per game ranked 59th in the nation.

Against Arizona State, the Wildcats dished out 33 assists (on 44 made field goals), the most in the Calipari era and just two off of the school record. UK also had 25 assists against Cleveland State, the fifth most in the Cal era. Kentucky dished out an assist on 51.6 percent of its field goals.

Big Improvement from Briscoe in Year Two

Isaiah Briscoe provided the steady hand to complement UK's dynamic yet youthful backcourt in De'Aaron Fox and Malik Monk. The elder statesman enjoyed a markedly improved sophomore season in leading UK to Southeastern Conference regular-season and tournament championships in both seasons of his career.

Briscoe scored 10 or more points in 11 of UK's 18 league games, logged three or more rebounds in 16 of the 18, had five or more assists in nine of 18 games -- not to mention his historic triple-double against Ole Miss in the league opener. He also became the first UK player since James Young (26 points, 10 rebounds, five assists vs. Mississippi State on Jan. 8, 2014) to have at least 20 points, 10 rebounds and five assists in a single game when he did so with 23 points, 11 rebounds and eight assists vs. Georgia.

The sophomore from Newark, New Jersey, finished the season as the only player in the SEC to average at least 12.1 points, at least 5.4 rebounds and at least 4.2 assists.

In the opening game of the SEC Tournament, Mr. Do Everything guided the Cats to a 71-60 win over Georgia with an impressive stat line of 20 points, six rebounds, two assists and two steals in 34 minutes. Briscoe had a quality line in the opening round of the NCAA Tournament with 17 points, eight rebounds, two assists, two blocks and two steals in the win over Northern Kentucky.

Here's a look at Briscoe's improvement from his freshman year to his sophomore season:

| | PPG | RPG | APG | A/TO Ratio | FG% | 3FG% | FT% | SPG | MPG |
|-----------|------|-----|-----|------------|------|------|------|-----|------|
| Sophomore | 12.1 | 5.4 | 4.2 | 1.7 | 47.0 | 28.8 | 63.5 | 0.8 | 30.4 |
| Freshman | 9.6 | 5.3 | 3.1 | 1.6 | 43.9 | 13.5 | 46.0 | 1.0 | 32.2 |

Year of the Triple-Double?

It's funny how history works. Prior to this season, Kentucky had just one triple-double in school history, dating all the way back to the program's inception in 1903. Chris Mills pulled off the initial and only one prior to this season on Dec. 27, 1988, but for all the great players to put on the UK uniform, that was it.

Until this season.

After an almost unbelievable absence of triple-doubles, the Wildcats (De'Aaron Fox and Isaiah Briscoe) have not only ended the drought this season, they pulled off the feat twice -- in a seven-game span.

Fox was the first. On a night of record-setting accomplishments and a collective offensive outburst from the Wildcats in a 115-69 win over Arizona State in the Bahamas, Fox posted 14 points, a career-high 11 rebounds and 10 assists in 31 minutes of play, Fox recorded just the second triple-double in school history.

Only a month later, Briscoe turned the trick with 19 points, a career-high 11 assists and 10 rebounds in a 99-73 win at Ole Miss. Briscoe had eight points, nine dimes and six boards by half. With Briscoe's triple-double, Fox and Briscoe became the first pair of teammates in

Southeastern Conference history to log triple-doubles in the same season.

Cats Deliver the Knockout Punch

UK is 214-4 (.982) in the John Calipari era when leading by at least 10 points at any time in the contest. Two of those three losses (a 21-point lead at Tennessee and a 12-point lead at Auburn) came during the 2015-16 campaign. The only other losses came during the 2012-13 season when UK gave up an 11-point first-half lead and lost 59-55 at Alabama and vs. Kansas this season when the Wildcats failed to capitalize on a 12-point first-half lead. The loss to Kansas was the first to a nonconference opponent when leading by 10 or more in the Calipari era.

Perhaps most impressive of all is that 72.4 percent of games Calipari has coached in at Kentucky have produced 10-point leads at some point during the game for UK. The Wildcats have led by 10 points or more in a whopping 85.9 percent of Calipari's 249 career wins at Kentucky.

COMPARING THE CALIPARI ERA

A look at statistics through 38 games throughout the John Calipari era ...

| Year | FG% | Opp. FG% | 3-Pt. FG% | FT% | RPG | Assists | TOs. | Blocks | Steals | Points | PPG | Record |
|------------|--|----------|-----------|------|------|---------|------|--------|--------|--------|------|--------|
| 2016-17 | .473 | .424 | .353 | .703 | 39.8 | 585 | 443 | 201 | 229 | 3,225 | 84.9 | 32-6 |
| 2015-16^ | .478 | .397 | .366 | .690 | 38.8 | 512 | 402 | 209 | 206 | 2,861 | 79.5 | 27-9 |
| 2014-15 | .468 | .352 | .347 | .725 | 38.4 | 546 | 402 | 264 | 248 | 2,836 | 74.6 | 38-0 |
| 2013-14 | .454 | .410 | .332 | .685 | 40.6 | 426 | 464 | 230 | 179 | 2,864 | 75.4 | 28-10 |
| 2012-13* | .475 | .392 | .346 | .642 | 37.8 | 441 | 430 | 217 | 185 | 2,396 | 72.6 | 21-12 |
| 2011-12 | .488 | .375 | .378 | .727 | 38.9 | 510 | 428 | 326 | 231 | 2,959 | 77.9 | 36-2 |
| 2010-11 | .459 | .394 | .397 | .710 | 37.4 | 482 | 406 | 239 | 211 | 2,845 | 74.9 | 29-9 |
| 2009-10 | .478 | .378 | .331 | .668 | 41.7 | 573 | 547 | 273 | 279 | 3,012 | 79.3 | 35-3 |
| *seaon end | *seaon ended after 33 games / ^season ended after 36 games | | | | | | | | | | | |

Big-Game Cal, Cats

John Calipari's teams aren't just good against the best teams in the country, they're great. Not only does Kentucky have a 50-22 record (.694) vs. Associated Press Top 25 teams, UK is 5-3 when both teams are ranked in the AP top five under Calipari.

All-time, Calipari is 11-7 when both teams are ranked in the AP top five. When both teams are ranked in the AP Top 25, Calipari's all-time record is 75-46, including a 44-18 mark at Kentucky. When both are ranked in the top 10 he has a 24-14 record, including 13-7 at UK.

Taking Care of Business

Kentucky's 50-22 record vs. opponents ranked in the Associated Press Top 25 in John Calipari's tenture is impressive, but the Wildcats' ability to beat all-comers can't be overlooked. Under Calipari, UK is 199-31 vs. unranked competition, an .865 winning percentage.

The Wildcats' loss to Tennessee during the 2016-17 season was its first since falling at unranked Vanderbilt on Feb. 27, 2016.

Bounce Back

The Wildcats don't lose very often during the John Calipari era, but when they do, they almost always bounce back.

UK is 38-8 under Calipari following a loss. Kentucky's back-to-back losses to Kansas and Tennessee this season were its first since also losing back-to-back games at Kansas and at Tennessee in 2015-16. The Wildcats have only lost back-to-back games eight times during the Calipari era and they've

never lost three in a row with Calipari on the sidelines -- including avoiding a three-game skid despite trailing by 14 to Georgia in the first half on Jan. 31. The last time UK lost three games in a row was in February 2009 when the Wildcats dropped four straight games to end the regular season.

Always Efficient

According to Ken Pomeroy's calculations on kenpom.com, UK's teams under John Calipari have consistently ranked among the most efficient teams in the country per possession.

| Year | Offense (Rank) | Defense (Rank) | Overall |
|------|----------------|----------------|---------|
| 2017 | 119.1 (12) | 91.4 (7) | 4th |
| 2016 | 120.4 (5) | 98.0 (53) | 6th |
| 2015 | 119.3 (5) | 86.5 (2) | 1st |
| 2014 | 117.6 (10) | 96.9 (41) | 11th |
| 2013 | 108.8 (42) | 99.1 (129) | 42nd |
| 2012 | 122.9 (2) | 88.2 (9) | 1st |
| 2011 | 118.1 (7) | 90.4 (15) | 6th |
| 2010 | 116.1 (15) | 86.2 (6) | 3rd |

A Winning Institution

Both the UK men's and women's basketball teams have posted an eighth straight 20-win season in 2016-17. Kentucky is one of just three institutions (Duke and BYU) in the NCAA that have seen both their men's and women's basketball programs tally 20 or more wins in the last eight consecutive seasons.

National Attention

Kentucky basketball always garners the eyes of the country as UK routinely draws some of the highest national rating numbers on TV for college basketball games. Of course, this season was no different.

The Wildcats' NCAA Tournament regional thriller vs. North Carolina was watched by an average of 15.5 million viewers, making it the second-most watched NCAA Tournament final game since 2005, according to CBS.

UK's regular-season game vs. North Carolina in the CBS Sports Classic was the most watched college basketball game of the season (to that point) across any network, according to CBS. The game, which was hailed as the game of the regular season after Kentucky won a 103-100 thriller, drew a 2.4 household rating with a 5 share. In other words, 2.4 of all households with a TV set watched the game, while 5 percent of those watching TV at the time tuned in for the game.

The Kentucky-Louisville game was ESPN's best overnight (1.8) for a college basketball game this season, but that was before the Kentucky-Kansas game topped it with a 2.0 overnight rating.

The Duke-North Carolina game would go on to be the highest-rated game of the season, but UK ended up with two of the three most-watched regular-season games of the year. UK-UNC had 3.6 million viewers and UK-Kansas had 3.4 million.

In addition to owning some of the most-watched games this season, UK's matchup with No. 2/1 Kansas on Jan. 28 called for the return of ESPN's popular morning show College GameDay to Rupp Arena for the first time since 2013-14. Additionally, the SEC Network's Paul Finebaum Show ventured away from its Charlotte, North Carolina, studios for an appearance in Rupp Arena on Jan. 27 to preview the SEC/Big 12 Challenge.

College GameDay's visit to Rupp Arena this season marked the sixth time it has visited UK. Only Kansas and Duke have hosted more times with both welcoming the weekly show seven times. The most memorable trip was on Feb. 13, 2010, when a record 22,144 fans attended the show in John Calipari's first season at UK.

The Wildcats were also featured as a part of College GameDay for its trip to Florida. It was UK's 14th ESPN College GameDay appearance, behind only North Carolina (16) and Duke (15).

Hold Them to 55

Defense has always been a recipe for success for the Wildcats under John Calipari. The special ingredient: 55 points. UK is a perfect 63-0 under Calipari when holding the opponent to 55 points or fewer. The Wildcats are 146-5 under Calipari when limiting the opponent to 63 points or less. After dropping three of four games, UK "rebooted" and posted back-to-back wins over Alabama

and Tennesse by limiting both opponents to 58 points. The Wildcats held 10 of their last 15 opponents to 70 or fewer points.

Forever Young

Kentucky began the 2016-17 season with two veterans in the starting lineup in senior Derek Willis and sophomore Isaiah Briscoe. However, Kentucky once again checked in as one of the youngest teams in terms of experience, according to kenpom.com.

UK ranked No. 340 out of 351 in terms of experience per minute. Only Texas, Iowa, Mississippi State, Washington and Oregon State were younger among Power Five institutions. UK was also the youngest team in the NCAA Tournament field, according to KenPom.com.

S-E-C! S-E-C! S-E-C!

Kentucky has the unquestionable reputation as the league's gold standard. Since the SEC's inception in 1932-33, the Wildcats have been the most dominant team in the league, recording a 972-270 mark (.783) in regular-season conference play. Only two other teams have won more than 700 regular-season SEC games (Alabama, Tennessee), and no other team has a better winning percentage.

UK's run through the SEC this season was especially impressive when one considers what the conference did in the postseason. The league flexed its muscles in the NCAA Tournament with five teams in the field, three in the Elite Eight and one in the Final Four. The three teams in the Elite Eight was the most of any league. The confernece went 11-5 in NCAA Tournament games.

- UK has averaged 11.6 wins and only 3.2 losses per season in 84 seasons in the SEC
- Kentucky has won 48 SEC titles and 30 SEC Tournament championships
 The Wildcats have won 15 of the last 25 SEC Tournament titles

UK has won at least a share of five of the last eight SEC regular-season championships under head coach John Calibari

 Kentucky has played in the championship game of the SEC Tournament in seven of Calipari's seight seasons following its 2016 title

UK's Nonconference Schedule Loaded

According to the NCAA's calculations, the Wildcats played the 13th-toughest nonconference strength of schedule in 2016-17.

UK's 13-game nonconference schedule featured eight teams that made it to a postseason tournament in 2015-16, five teams who finished the year with a top 50 RPI ranking and four nationally ranked opponents at the time of the game. Three of KenPom's top five teams from last season (North Carolina, Kansas and Michigan State) were among UK's nonconference schedule. Five of the Wildcats' nonconference opponents were ranked in the Associated Press Top 25 at the time.

The Wildcats' slate took the Wildcats as far east as the Bahamas for the second game of a twoyear deal with Arizona State and as far west as Las Vegas for a matchup with North Carolina in the CBS Sports Classic.

Kentucky also traveled twice to New York, first to play Michigan State in Madison Square Garden, and then against Hofstra at the Barclays Center in Brooklyn.

Five of Kentucky's 2016-17 nonconference opponents made the 2017 NCAA Tournament with three of them advancing to the Sweet 16.

Best in the Bluegrass

Kentucky has been dominant against teams in the state under John Calipari. UK is 15-2 against in-state foes with Calipari at the helm after an NCAA Tournament-opening victory over NKU in 2017.

The mark also includes an 8-2 mark vs. Louisville. Two of the victories over the Cardinals came in postseason play. UK had its four-game winning streak snapped this season, but has won all four meetings played in Rupp Arena. Louisville's two wins have come by a combined six points.

Here's a list of the meetings between the state's two premier programs since Cal took over at UK: • Jan. 2, 2010 - UK won 71-62 at Rupp Arena

- Dec. 31, 2010 UK won 78-63 at KFC YUM! Center
- Dec. 31, 2011 UK won 69-62 at Rupp Arena
- March 31, 2012 UK won 69-61 at the Superdome (NCAA Final Four in New Orleans)
 Dec. 29, 2012 Louisville won 80-77 at KFC YUM! Center
- Dec. 29, 2012 Louisville won 80-77 at KFC YOK
 Dec. 28, 2013 UK won 73-66 at Rupp Arena
- March 28, 2014 UK won 74-69 at Lucas Oil Stadium (NCAA Sweet 16 in Indianapolis)

2016-17 LINEUP COMPARISON

A breakdown of Kentucky's most used linupes, including a breakdown of each lineup's +/- statistics:

| Most Frequent Lineups | Total Minutes | Points For | Points Against | +/- | +/- per 40 min. |
|---|----------------------|-------------------|----------------|-----|-----------------|
| Fox, Adebayo, Monk, Briscoe, Willis | 255:33 | 586 | 493 | +93 | +14.56 |
| Fox, Adebayo, Monk, Briscoe, Gabriel | 206:24 | 442 | 358 | +84 | +16.28 |
| Fox, Adebayo, Monk, Willis, Hawkins | 87:29 | 182 | 159 | +23 | +10.52 |
| Adebayo, Monk, Briscoe, Willis, Hawkins | 73:49 | 172 | 129 | +43 | +23.30 |
| Fox, Adebayo, Monk, Gabriel, Hawkins | 52:45 | 105 | 75 | +30 | +22.75 |
| Adebayo, Monk, Briscoe, Gabriel, Hawkins | 47:38 | 94 | 87 | +7 | +5.88 |
| Fox, Monk, Briscoe, Willis, Humphries | 36:09 | 84 | 62 | +22 | +24.34 |
| Fox, Adebayo, Briscoe, Willis, Hawkins | 35:15 | 88 | 60 | +28 | +31.77 |
| Fox, Monk, Briscoe, Humphries, Gabriel | 31:18 | 67 | 59 | +8 | +10.22 |
| Monk, Briscoe, Willis, Humphries, Hawkins | 24:11 | 63 | 51 | +12 | +19.85 |

- Dec. 27, 2014 UK won 58-50 at KFC YUM! Center
- Dec. 26, 2015 UK won 75-73 at Rupp Arena
- Dec. 21, 2016 Louisville won 73-70 at KFC YUM! Center

All-Time Wins Leader Returned to the Top of the Polls

Kentucky was the top team in the land according to the Associated Press Top 25 and the USA Today Coaches Poll for two consecutive weeks (Nov. 21 and 28).

- UK and John Calipari have been tough to beat playing the role of the hunted:
- The Wildcats own an all-time record of 221-30 (.880) as the nation's top-ranked squad
- UK has won 66 of its last 71 contests as the AP's top team
 The Wildcats are 69-7 (.908) as the AP No. 1 team since Calipari's first year at the helm, the
- best record in the country by a top-ranked team during that span
- In eight seasons under Calipari, the Wildcats have reached No. 1 in six of those seasons
- Calipari is 110-12 (.902) all-time as head coach of the AP's No. 1 team
- Calipari has coached 122 career games as a No. 1 team, the fourth most in NCAA history, trailing John Wooden (228), Mike Krzyzewski (233) and Adolph Rupp (131)

Among coaches who have owned a No. 1 ranking in at least 119 games, Calipari's winning
percentage of .902 trails only Wooden (.952), and is ahead of active coaches Krzyzewski (.870)
and Roy Williams (.849)

 Only Krzyzewski (193) has more wins as a No. 1 ranked coach among active NCAA Division I teams than Calipari

 Prior to the home loss vs. UCLA on Dec. 3, Kentucky had lost just twice at home as the AP top-ranked team in the history of the program and just once in Rupp Arena. Both of those losses came by just one point

• UK has been ranked No. 1 a total of 124 weeks since the AP started ranking teams during the 1948-49 season. Only UCLA (134) and Duke (129) have been atop the rankings for more weeks

Wildcats Sign Four in Fall Signing Period for 2017

Continuing a trend that started with the arrival of head coach John Calipari, the Kentucky men's basketball program has once again put together one of the strongest recruiting classes in the country, signing four of the nation's top players during the early fall signing period. Highly rated prospects Shai Gilgeous-Alexander, Quade Green, Nick Richards and P.J. Washington have all inked national letters of intent with UK.

All four players are consensus four- or five-star prospects and all are ranked in the top 50 by the major national recruiting services. In a class stocked full of highly regarded players, national analysts are already calling UK's class one of the nation's top hauls for 2017.

In every season in the Calipari era, the Wildcats have signed either the nation's No. 1 or No. 2 recruiting class. UK looks to continue that streak with the latest additions of Gilgeous-Alexander, Green, Richards and Washington.

 Gilgeous-Alexander will come to Kentucky out of Hamilton Heights Christian Academy in Chattanooga, Tennessee. Originally from Canada, Gilgeous-Alexander was a member of the 2016 Canadian Men's U18 National Team that captured the silver medal at the 2016 FIBA Americas U18 Championship over the summer. He averaged 7.8 points, a tournament-best 5.4 assists and 3.0 steals per game, second best in the field. ESPN, Scout and 247Sports tab him a top-50, four-star prospect.

• Green is considered a five-star point guard prospect by Rivals, ESPN and Scout. ESPN ranks him as high as the No. 22 overall prospect in the class, while Rivals has him at No. 23, Scout tabs him at No. 25 and 247Sports list him at No. 31. Green, who was named the 2016 Pennsylvania Class 3A Player of the Year as a junior, was a part of the 2016 FIBA Americas U18 Championship team that won a gold medal in Chile. He averaged 18.7 points, 4.2 rebounds and 3.8 assists in leading Neumann-Goretti High School to the Pennsylvania state championship last season.

• Richards will be the second player in the Calipari era to join Kentucky out of the Patrick School in Elizabeth, New Jersey. National champion and No. 2 overall NBA Draft selection, Michael Kidd-Gilchrist was the other. Richards is ranked in the top 20 by the major recruiting services, including ESPN (No. 12), 247 Sports (No. 15), Scout (No. 17) and Rivals (No. 19). 247Sports tabs him as the second-best center in the class. He's a consensus five-star prospect.

 Washington, measured at 6-8, 229 pounds, is rated as high as No. 14 overall in the rankings by Scout. 247Sports and ESPN have him at No. 16 and Rivals tabs him No. 17. The five-star prospect is considered the top power forward in the class by Scout. Washington was a member of the 2016 USA Men's U18 National Team that won a gold medal at the 2016 FIBA Americas U18 Championship over the summer. He started all five games and averaged 10.0 points and 4.0 rebounds. Washington also represented the U.S. at the 2015 FIBA 3X3 U18 World Championship.

2017 Shooting Guard Hamidou Diallo Joins Wildcats

Hamidou Diallo, widely considered the top shooting guard in the class of 2017, signed a financial aid agreement with the Kentucky men's basketball team and enrolled in classes in January. He began his first semester at the University of Kentucky on Jan. 11 for the spring term after graduating in May from the Putnam Science Academy in Connecticut.

Diallo (pronounced ha-MUH-do DEE-ah-lo), a top-10 prospect in the 2017 class, practiced with the team this semester and will begin game competition in the 2017-18 season.

Diallo is the fifth prospect to sign with Kentucky out of the 2017 class, joining five-star signees Quade Green, Nick Richards and P.J. Washington, and four-star signee Shai Gilgeous-Alexander. UK can only comment on prospects who have signed national letters of intent or financial aid agreements. The next national spring signing period is in April, when UK expects to announce any additional signees.

Diallo, from Queens, New York, is Kentucky's third guard in the 2017 class. At 6-foot-5, 190 pounds, Diallo is a long and extremely athletic wing with a ton of upside. A high-flying, high-scoring guard who excels at getting to the basket, Diallo is considered an elite finisher with a potential to be a lockdown defender. Among the major recruiting services (Rivals, Scout, ESPN and 247 Sports), he is rated as high as No. 9 (247 Sports) and no lower than No. 11 (ESPN). Both 247 Sports and Scout consider him the No. 1 shooting guard in the 2017 class. In his final season in high school, in 2015-16, Diallo led Putnam Science Academy to a 38-3 record with an appearance in the state semifinals. The two-time all-state honoree averaged 19.0 points, 6.0 rebounds and 3.0 assists in his senior season before graduating in the fall. He averaged 17.0 points and 4.0 rebounds as a junior.

Diallo's enrollment marks the second straight midyear enrollee for Calipari and Kentucky. Current redshirt freshman forward Tai Wynyard enrolled early last season.

Future Cats Named McDonald's, Jordan Brand All-Americans

The Kentucky men's basketball team's top-ranked recruiting class was well represented during the 2017 McDonald's All-American Game in March and will be at the 2017 Jordan Brand Classic. Joining an elite list that features some of the greatest players to ever play for Kentucky, incom-

and the last that lead to be a second of the process proverse better by the relative second process, mean in a wildcats Quade Green, Nick Richards and P.J. Washington were selected to participate in the 40th annual McDonald's All-American Game on March 29 in the United Center in Chicago. The trio will also play in the Jordan Brand Classic at the Barclays Center in Brooklyn, New York, on April 14.

The Wildcats have more players than any other school in what are considered the two top high school all-star games.

UK can only publicize prospects who have signed a national letter of intent or a financial aid agreement. The next signing period is in April.

With the selections of Green, Richards and Washington, UK has signed 28 players during the John Calipari era who have been named to the McDonald's All-American Game and 32 to the Jordan Brand Classic. Both are more than any other school in the country during that time period.

Fox Scores NCAA Tournament Freshman Record 39 Points

The eyes of the college basketball world were on De'Aaron Fox. Well, when they could stay with him anyway. UCLA certainly wasn't able to do it.

Playing in a matchup of two of the nation's best point guards opposite Lonzo Ball, Fox took center stage. By the end of it, there was little doubt the star freshman was the best player on the floor in the Sweet 16 showdown in Memphis, Tennessee.

With Fox leading the way with a career-high 39 points in an 86-75 win, second-seeded UK (32-5) soared past No. 3 UCLA (31-5) and into a sixth Elite Eight appearance in John Calipari's eight seasons at Kentucky. Fox's scoring output was the fourth-most by a UK player in the NCAA Tournament and, per ESPN Stats and Info, the most ever by a freshman in NCAA Tournament history, bettering Mark Aguirre's mark of 34. It was the most points by any player in the 2017 NCAA Tournament.

Fox dazzled from the jump against the Bruins. He scored UK's first eight points on 4-of-4 shooting and had 15 by halftime, with no one else reaching double figures and the Wildcats leading a seesaw battle, 36-33.

Fox kept on scoring and kept on executing after halftime. Flanked by Malik Monk, his backcourt mate who broke out for 14 second-half points and 21 for the game, Fox repeatedly attacked UCLA on ball screens and eventually demoralized the Bruins in shooting 13 of 20 from the field and 13 of 15 at the free-throw line.

After Isaac Hamilton's 3-pointer cut UK's lead to 60-56 with 8:51 remaining, Kentucky answered with an 11-2 run that featured two free throws by Fox to push the lead back to double digits. From there, the celebration was on in FedExForum for a crowd unsurprisingly dominated by Kentucky fans.

It was Fox UK turned to as it worked to salt away the final minutes of a victory that would clinch the program's 33rd Elite Eight berth, most in the country. Fox scored the Cats' last 11 noints

Additional notes:

- It was UK's 14th win in a row, at the time the longest winning streak in the nation
- The Wildcats reached 32 wins for the fourth time in the John Calipari era
- UK improved to 6-0 in Sweet 16 games under Calipari
- Fox scored a career-high 24 points in the second half and connected on a career-high 13 made free throws

• Kentucky tied its season low with just six turnovers. It also tied the fewest turnovers in an NCAA Tournament game under Calipari, matching the six UK turned over vs. Wisconsin in the 2015 Final Four game

- Kentucky made 10 3-pointers. UK hit 10 3s for the sixth time this season
- Fox and Monk combined for 60 of Kentucky's 86 points

Monk's Record Scoring Night Headlines Classic Win vs. UNC

For all the classic games the Kentucky-North Carolina series has featured, the 2016-17 matchup in Las Vegas was right up there with the best of them thanks to a record-setting scoring day from Malik Monk.

The UK freshman guard scored 47 points -- including the game-winning 3-pointer with 22 seconds to go -- to lead the Wildcats to a thrilling 103-100 victory in the CBS Sports Classic at T-Mobile Arena. Monk set all sorts of milestones with the offensive display, most notably crushing the previous UK freshman scoring record of 35 points, set by Terrence Jones (Jan. 11, 2011) and later tied by Jamal Murray (Feb. 6, 2016). Monk tied the program's all-time leading scorer, Dan Issel, for the sixth-most points ever by a Wildcat in a single game, and scored the most points by a Wildcat since Jodie Meeks recorded the single-game record of 54 points at Tennessee on Jan. 18, 2009.

On a day when both teams were at their near offensive peak -- both teams shot better than 50 percent from both the field and 3-point range -- Monk was just better than everyone else.

It was Kentucky's fourth victory in the last five games vs. North Carolina and its second win over a ranked team this season.

Noteworthy:

 Monk's 47 points are the most ever by a John Calipari-coached player in college. They are also the most in a single game by a Southeastern Conference freshman since LSU's Chris Jackson scored 55 points vs. Ole Miss on March 4, 1989, as well as the second-most points by a freshman in Division I since at least the 1996-97 season

Wins vs. Losses

In most all of sports it's easy to pinpoint areas of improvement in losses versus a team's wins. The 2016-17 edition of the Kentucky Wildcats is no different. Here's a look at some of the key stats in wins compared with those same stats in losses.

| Result | FG% | Opp. FG% | 3-Pt. FG% | Opp 3-Pt. FG% | FT% | RPG | APG | TOPG | BPG | SPG | PPG |
|--------|------|----------|-----------|---------------|------|------|------|------|-----|-----|------|
| Wins | .484 | .413 | .361 | .297 | .711 | 40.6 | 15.9 | 11.5 | 5.5 | 6.0 | 86.6 |
| Losses | .414 | .481 | .315 | .364 | .662 | 35.3 | 12.8 | 12.5 | 4.3 | 6.3 | 75.7 |

• The 47 points tied the second most ever scored against North Carolina. It's the most since Rick Yuknus (Georgia Tech) scored 47 on Feb. 14, 1970. The record is 48 by Dick Groat on Feb. 29, 1952

• Tied for the sixth-most points in a game in school history, the 47 points are the second most ever by a Kentucky player against a nonconference opponent. Cliff Hagan scored 51 points vs. Temple on Dec. 5, 1953

It was the first time UK has allowed 100 points in a game since losing to VMI 111-103 on Nov.
 14, 2008. It was the first time Kentucky won a game in which it allowed 100 or more points since defeating Alabama 101-100 on March 1, 1979

• It was just the second time in UNC history and the first time in a regulation-length game that UNC lost a game in which it scored 100 points

• The Wildcats outrebounded the nation's No. 1 rebounding team (in terms of rebounding margin) 39-35. It was the first time in UNC's first 12 games it was outrebounded

 The game was the most watched college basketball game of the season across any network, according to CBS. It drew a 2.4 household rating with a 5 share. In other words, 2.4 of all households with a TV set watched the game, while 5 percent of those watching TV at the time tuned in for the game

The Wildcats scored 103 points, the most Kentucky has ever scored vs. the Tar Heels in a win
 UK shot 54.1 percent from the field, marking the seventh time in 11 games the Cats had made more than half their shots

• Kentucky topped the 100-point plateau for the fourth time this season. It tied the most 100point games in the Calipari era as the 2009-10 team also achieved the feat

Fox Posts Triple-Double in Record Rout of Arizona State

On a night of record-setting accomplishments and a collective offensive outburst from the Wildcats in a 115-69 win over Arizona State in the Bahamas, one achievement stood out above the rest: De'Aaron Fox's triple-double.

With 14 points, a career-high 11 rebounds and 10 assists in 31 minutes of play, Fox etched his named into the Kentucky record books with just the second triple-double in school history. Chris Mills notched the first and only other triple-double for UK on Dec. 27, 1988.

Fox collected his 10th assist with 4:44 left to play to get the triple-double on a Malik Monk 3-pointer. Coincidentally, the 3-pointer and record-setting assist put the Wildcats over the 100-point mark for the third consecutive game, the first time that's happened since December of 1977. Those were just a few of numerous eye-popping stats from UK's dominating performance on Paradise Island in the Bahamas.

• The total of 115 points was the most of the Calipari era and the most since Dec. 30, 2002, when UK scored 115 in a win over East Tennessee State

• With the 46-point drubbing, this season's Wildcats joined the 1947-48 Kentucky team as the only squads in school history to win their first seven games by at least 21 points. No team in program history has ever done it eight straight times to begin the year

• Kentucky's 33 assists are the high mark of the Calipari era. The 33 assists were two off the school record and the most since setting the school record with 35 on March 14, 1996, vs. San Jose State

• The Wildcats took more shots (84) than they ever have under Calipari thanks to the blazing pace of play

and tied the Calipari-era mark for the most rebounds in a game

• The 59 rebounds tied Calipari-era mark for the most rebounds in a game

• The last time UK won four consecutive games by at least 31 points was February 1954

UK Leads Nation with 24 Players on NBA Opening-Day Rosters

The Kentucky men's basketball team, the nation's most prolific NBA player-producing program, once again led the country with 24 players on an opening-day NBA roster. Duke came in second with 19.

Of the 449 players in the NBA to start the 2016-17 season, approximately 5.35 percent played college basketball at UK. Following a midseason blockbuster trade that sent DeMarcus Cousins to the Pelicans to join forces with Anthony Davis, Kentucky's NBA dominance is best represented in Phoenix, New Orleans and Sacramento, where a combined eight Wildcats now play at the highest level of the game.

Eric Bledsoe, Devin Booker, Brandon Knight and Tyler Ulis are all part of the Phoenix Suns roster. Former UK stars Davis and Cousins call New Oreleans their home, and Willie Cauley-Stein and Skal Labissiere play for Sacramento.

Using figures compiled by spotrac.com, Kentucky players' current contracts alone are valued at more than \$659 million. Calipari-coached players only (which includes Derrick Rose and Tyreke Evans but not Jodie Meeks or Rajon Rondo) have nearly \$751 million in current contracts. In just the 2016-17 season alone, UK players are slated to make more than \$172 million. Calipari-coached players only will make more than \$183 million. Over the course of their careers, Calipari players have generated approximately \$1.2 billion in total NBA contracts.

The UK players aren't just making the NBA either; they're among the league's best players. The Wildcats are among the league leaders in every major statistical category.

Among the standout performances this season:

• Davis began the season with a 50-point, 15-rebound performance followed by a 45-point, 17-rebound day. According to ESPN Stats & Info, he was the first play to score at least 90 points in the first two games of a season since Michael Jordan (91 in 1986-87)

• In late November, Cousins posted four straight games with at least 30 points, marking the longest such streak by a Kings player since Chris Webber in 2001

Karl-Anthony Towns posted 47 points and 18 rebounds vs. the New York Knicks on Nov. 30.
 According to ESPN Stats & Info (at the time), the last six 40-point, 15-rebound games in the NBA were by Kentucky bigs. That streak has since been broken

• Davis had a string of five straight 20-point, 15-rebound performances in late December through early January, making him one of just four players to have done that in the last 30 years, according to ESPN

• John Wall was named the NBA Eastern Conference Player of the Month for December after leading the Eastern Conference in assists (10.7 apg) and steals (2.67 spg) in addition to 24.5 points per game for the month of December

• On Jan. 3, Julius Randle recorded his second triple-double of the season and the third of his career. He and the great Magic Johnson are the only players in Lakers history to record triple-doubles prior to the age of 22

• Booker posted back-to-back 39-point performances vs. Dallas and San Antonio. According to basketball-reference.com, he is the youngest player in NBA history with three 39-point games as well as the youngest player in NBA history to log back-to-back 39-point games. In the game vs. the Mavericks, Booker scored 28 of his 39 points in the fourth quarter, the highest scoring output by a player in a single quarter in Suns franchise history

• Bledsoe posted three games of 40 points or more in a six-game stretch in late January and

early February

• Cousins became the fourth player in the NBA this season to have scored at least 45 points and grabbed at least 15 rebounds in a single game when he posted 46 points, 15 rebounds and five assists vs. the Philadelphia 76ers on Jan. 30 when he was with the Kings. Two of the other players are Davis and Towns

In a head-to-head matchup on Feb. 10, Davis posted 42 points and 13 rebounds while Towns had 36 points and eight boards. According to the Elias Sports Bureau, the last time two players who went to the same college scored 78 or more points in the same NBA game was on April 11, 2014, when Florida's Corey Brewer (51) and Chandler Parsons (27) combined to score 78 points
 Jamal Murray stole the show at the BBVA Rising Stars Challenge at NBA All-Star weekend with a game-high 36 points, 11 assists and nine 3-pointers en route to MVP honors. His 36 points were the fourth most in the history of the game. Murray scored 27 points in the second half

 Davis set an All-Star Game scoring record with 52 points in addition to 10 rebounds to win MVP. The record 52 points easily surpassed Wilt Chamberlain's previous mark of 42 points set in 1962. Davis became the second player from Kentucky to win MVP honors at the NBA All-Star Game, joining Adrian "Odie" Smith (1966)

• With 39 points and 14 rebounds on Feb. 25, Davis posted his 14th 30-point, 10-rebound game of the season. According to the Elias Sports Bureau, that tied Moses Malone (1980-81) for the most in a season since the merger

Davis scored 24 points in the first quarter on Feb. 26, the most in any quarter in Pelicans history
 Cousins, making himself at home in his first week in New Orleans, became the first player since
 Moses Malone (1986) to record 31 points and 10 rebounds in 22 minutes or less on Feb. 26

 In just his fifth career game with the Pelicans, Cousins tied Tyson Chandler's franchise single-game record with 23 rebounds

 On March 8, Towns became the second-youngest player in NBA history (Dwight Howard) to record his 100th career double-double

• Davis posted 46 points and 21 rebounds on March 11. He became the first player since Chris Webber in 2011 with at least 46 points and at least 21 rebounds in a game

Three Wildcats on the Suns -- Booker, Bledsoe and Tyler Ulis -- have all hit game-winning shots this season. Booker is the only player in the NBA to have hit two buzzer beaters on the year
 On March 13, John Wall and Karl-Anthony Towns were named NBA Eastern and Conference Players of the Week, respectively. It's only the second time in NBA history that players from the same school have won the award in the same week. Reggie Miller and Baron Davis (from Cal) both did it in April 2005

 On March 15, Skal Labissiere became just the second player in Kings history to record 32 points at age 20 or younger when he scored a career-high 32 points in a win over the Suns. Furthermore, he became the first rookie in 2017 to have a 30-point game.
 On March 17, John Wall recorded a career-high 20 assists. It's the most by a Wizards player since Rod Strickland had 20 on Feb. 10, 1988

• Booker became the sixth player in NBA history to score at least 70 points in game in the Suns loss to the Celtics on March 24. It was the most points in Suns' franchise history. It was just the 11th 70-point game in NBA history, the first since Kobe Bryant scored 81 in 2006. It was the most points ever scored in Boston, edging Elgin Baylor's 64 in 1960, Michael Jordan's 63 in 1986 and Wilt Chamberlain's 62 in 1962. He is also the youngest player in NBA history to have scored at least 60 points in a game.

• Davis had four straight games of at least 30 points and at least 13 rebounds in late March, the first player with at least 30 pts and at least 13 rebounds in four straight games since Shaquille O'Neal in April 2000 (according to Elias Sports)

• On April 9, Booker moved ahead of Kobe Bryant (2,755) for the fourth-most points by a player before turning 21 years old in NBA history

Davis, Murray Capture MVP Honors at NBA All-Star Weekend

With nine players featured at NBA All-Star weekend, including three All-Star selections, the Kentucky men's basketball team's annual presence in the league's showcase of talent was already one of the headlines. The Wildcats did one better though and stole the show.

Anthony Davis broke Walt Chamberlain's All-Star Game scoring record with 52 points to go along with 10 rebounds to win most valuable player honors in front of his home crowd. Just days earlier, Jamal Murray was named the MVP of the BBVA Rising Stars Challenge after scoring a game-high 36 points, including 27 in the second half.

Playing alongside the game's greatest players, Davis won broke Wilt Chamberlain's previous scoring record of 42 points set in 1962 in leading the Western Conference to a 192-182 victory over the Eastern Conference. He's the second Wildcat to win All-Star MVP honors, joining Adrian "Odie" Smith (1966).

Fueled by an astounding 18 dunks, Davis was 26 for 39 from the field. The makes and attempts are also game records.

The record night for Davis also marked a first under UK head coach John Calipari as Davis became the first former player coached by Calipari to win MVP honors at the NBA All-Star Game.

Murray kicked All-Star weekend off with a game-high 36 points en route to winning MVP honors in the BBVA Rising Stars Challenge on Friday. Murray's 36 points were the fourth-most points scored by any player in the game's history.

Murray was 13 of 19 from the field, including going 9 of 14 from behind the arc in just 20 minutes. He also contributed 11 assists, four rebounds and a steal. Murray did most of his damage after halftime, scoring 27 second-half points, in helping the World Team down Team USA 150-134.

Murray was one of four Wildcats to take part in the Rising Stars Challenge. He was joined on the World Team by Trey Lyles. Karl-Anthony Towns and Devin Booker highlighted Team USA. Lyles had seven points, two assists and a rebound. Towns, the 2016 NBA Rookie of the Year, posted 24 points, 11 rebounds and a pair of assists. Booker contributed 17 points and six assists.

Davis' MVP award will find a crowded trophy shelf. Among Davis' most notable awards include winning the 2012 Final Four Most Outstanding Player after leading UK to the national championship, Consensus National Player of the Year, the NABC Defensive Player of the Year and the USBWA National Freshman of the Year. And those were just his college awards.

Davis wasn't the only Wildcat in the NBA All-Star Game. John Wall and DeMarcus Cousins were also selected to Sunday's game as reserves, giving UK more NBA All-Star representatives than any other college program.

Wall, who leads all Eastern Conference guards in assists and steals and has led the Wizards to third place in the Eastern Conference at the All-Star break, posted 12 points to go along with six rebounds, four assists and four steals. Cousins, who was limited in action because of an ongoing trade, scored three points.

It was Davis' fourth appearance in the NBA All-Star Game and his second start. Wall was also making his fourth appearance, while Cousins made his third.

All told, UK had nine players participate in NBA All-Star weekend, more than any other school. Wildcats Dakari Johnson and Alex Poythress were selected for the NBA D-League All-Star Game on Saturday, though Poythress was a late scratch because of an injury. Johnson had four points



and three boards.

Four of the eight participants -- Booker, Cousins, Davis and Wall -- in the Taco Bell Skills Challenge were Wildcats, though they were unable to defend Towns' 2016 championship.

#BBN Sets Crowd Roar World Record

Kentucky fans have long been known for being among the loudest anywhere. Now they have the world record to prove it.

With a representative from the Guinness Book of World Records in attendance at the UK-Kansas game, the crowd at Rupp Arena set a world record for the loudest indoor crowd roar when it was measured at 126.4 decibels just before tipoff.

UK Athletics and UK HealthCare's Markey Cancer Center joined forces to encourage fans to #TurnUpRupp and break the previous indoor crowd roar record, which was set by the Sacramento Kings in November 2013. The crowd roar was gauged by natural noise such as cheering and clapping only. No digital or artificial noise was allowed.

The record was short-lived as UK's opponent that day, Kansas, went on to break the record on Feb. 13 against West Virginia.

Keith Bogans Named 2017 SEC Legend Former Kentucky men's basketball All-American Keith Bogans was the Wildcats' 2017 Southeastern Conference Legend at the SEC Tournament in Nashville, Tennessee. Former greats from all 14 SEC member institutions were honored at the league tournament in Bridgestone Arena. University President Eli Capilouto accepted the award on Bogan's behalf during UK's quarterfinal matchup vs. Georgia. Bogans was unable to attend to do personal reasons.

Bogans, a four-year letterwinner from 2000-03, ended his career as one of the program's most prolific scorers. He finished fourth all-time among UK's all-time scorers with 1,923 career points. The 6-foot-5 guard averaged 11.6 points or more in all four seasons at Kentucky, including 17.0 in his sophomore season and 15.7 during his senior campaign.

During the 2002-03 season in which Bogans led the Cats to an SEC regular-season and tournament title, he was named an All-American by the National Association of Basketball Coaches, the Associated Press, the Sporting News and the Basketball Times. He was also the SEC Tournament MVP as a senior.

Bogans was a three-time All-SEC selection, earning first-team honors in 2003, second-team accolades in 2001 and as a member of the All-Freshman Team in 2000. He was also the league's MVP of the tournament in 2003.

Drafted 43rd overall by the Milwaukee Bucks in 2003, Bogans went on to have a successful 11-year NBA career.

Chuck Hayes Inducted into UK Athletics Hall of Fame

Chuck Hayes was inducted into the UK Athletics Hall of Fame as a member of the 2016 class in October.

A fan favorite for relentless defense and tenacious rebounding, he was named the 2005 Southeastern Conference Defensive Player of the Year and still ranks seventh in career rebounds with 910 in program history. He led the team to the 2005 SEC regular-season championship and was a key member on the 2003 and 2004 SEC Tournament titles.

Cousins Wins First Olympic Gold Medal with USA Basketball

Snatching up what seemed like every rebound, former Wildcat DeMarcus Cousins also hauled in the first Olympic gold medal of his career with a strong performance in the championship game of the 2016 Olympics.

With a gold medal on the line, Cousins saved his best for last for USA Basketball. Coming off the bench for a third straight game, Cousins set the tempo early by dominating the paint, sparking Team USA to a 40-15 first-half run, and ultimately to a 96-66 rout of Serbia.

Cousins played as well as he has all tournament, posting 13 points and a game-high 15 rebounds for his third double-digit scoring game of the Olympics. He had 11 points and 12 rebounds by halftime. The 6-foot-11 forward, who was drafted fifth overall in 2010 after a sensational freshman season

at Kentucky, averaged 9.1 points and 5.8 rebounds in eight games at the Olympics. He shot 61.4 percent from the floor, only shooting less than 50 percent in one game during the run.

Cousins is the 10th Wildcat all-time to compete in the Olympics and win a gold medal (not counting Sam Bowie, who was awarded a medal by President Jimmy Carter after the United States boycotted the 1980 Moscow Games), tied with North Carolina and UCLA for the most among all colleges. Cousins is also the third former UK player in a row to win a gold medal. Anthony Davis captured the gold at the last Olympics, in 2012, and Tayshaun Prince was a part of the 2008 gold-medal team. Cousins is the second John Calipari player to win a gold medal, joining Davis.



Times Led

Miscellaneous Stats

UK'S RECORD WHEN

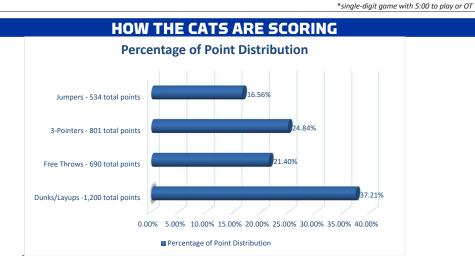
| KENTUCKY RECORD | ALL | SEC |
|-------------------------------|-------|------|
| Leading at halftime: | 29-2 | 13-0 |
| Tied at the half: | 2-0 | 2-0 |
| Trailing at halftime: | 1-4 | 1-2 |
| Shoot 50% or higher: | 15-0 | 7-0 |
| Shoot less than 50%: | 17-6 | 9-2 |
| Shoot higher % than opp.: | 25-0 | 10-0 |
| Shoot lower % than opp.: | 7-6 | 6-2 |
| Opp. shoot worse than 50%: | 27-4 | 13-2 |
| Opp. shoot 50% or higher: | 5-2 | 3-0 |
| Score less than 60 points: | 0-0 | 0-0 |
| Score 60-69 points: | 3-1 | 1-1 |
| Score 70-79 points: | 7-3 | 4-0 |
| Score 80-89 points: | 9-1 | 5-1 |
| Score 90-99 points: | 8-1 | 5-0 |
| Score 100+ points: | 5-0 | 1-0 |
| Opp. score less than 60 pts.: | 5-0 | 3-0 |
| Opp. score 60-69 pts.: | 12-0 | 5-0 |
| Opp. score 70-79 pts.: | 10-3 | 4-0 |
| Opp. score 80-89 points: | 4-2 | 4-2 |
| Opp. score 90-99 points: | 0-1 | 0-0 |
| Opp. score 100+ points: | 1-0 | 0-0 |
| Outrebounded opponent: | 24-2 | 14-1 |
| Outrebounded by opponent: | 6-4 | 1-1 |
| Equal number of rebounds: | 2-0 | 1-0 |
| Fewer turnovers than opp.: | 21-4 | 8-1 |
| Same turnovers as opp.: | 2-0 | 2-0 |
| More turnovers than opp.: | 9-2 | 6-1 |
| Make 8 or more 3-pointers: | 12-2 | 7-0 |
| Make 7 or fewer 3-pointers: | 20-4 | 9-2 |
| Games decided by 5 or fewer: | 4-4 | 1-1 |
| Overtime games: | 1-0 | 1-0 |
| On CBS: | 7-2 | 3-0 |
| On ESPN/ESPN2/ESPNU: | 19-4 | 12-2 |
| On Fox Sports1: | 0-0 | 0-0 |
| On SEC Network/(+): | 6-0 | 1-0 |
| On FSN: | 0-0 | 0-0 |
| vs. SEC at Home: | 9-0 | 9-0 |
| vs. SEC on Road: | 7-2 | 7-2 |
| Games vs. AP ranked opp.: | 6-5 | 2-1 |
| Games following a loss: | 4-1 | 3-0 |
| Games following a win: | 27-5 | 13-2 |
| More points in the paint: | 20-1 | 9-0 |
| Fewer/same pts in the paint: | 12-5 | 7-2 |
| More bench points than opp.: | 17-3 | 9-1 |
| Fewer or same bench pts.: | 15-3 | 7-1 |
| More 2nd-chance points: | 21-2 | 11-1 |
| Fewer or same 2nd-chance pts. | :11-4 | 5-1 |
| More or same points off TOs: | 27-3 | 13-0 |
| Fewer points off TOs: | 5-3 | 3-2 |
| On Monday: | 1-0 | 0-0 |
| On Tuesday: | 9-1 | 8-1 |
| On Wednesday | 2-1 | 0-0 |
| On Thursday: | 1-0 | 1-0 |
| On Friday: | 5-0 | 0-0 |
| On Saturday: | 9-3 | 7-1 |
| On Sunday: | 5-1 | 0-0 |
| In November | 7-0 | 0-0 |
| In December | 4-2 | 1-0 |
| In January | 7-1 | 7-0 |
| In February | 7-2 | 7-1 |
| In March | 7-1 | 1-0 |
| In April | 0-0 | 0-0 |
| | | |

| | | | - | | | | | | | | | | | |
|---|---------------|---|--------|------------------------|--|---------|---|--|---------|--|-----------------------|--------|--|-----------|
| Player | Pts. | Rebs. | Assts. | Stls. | Blks. | 10+ Pts | 20+ Pts | 10+ Rebs | 3+Assts | 3+Blks | 3+Stls | 3+ 3's | Dbl-Dbls | Career DD |
| 0-Fox | 15 | 2 | 18 | 15 | 1 | 32 | 10 | 1 | 26 | - | 5 | - | 4 | 4 |
| 1-Killeya-Jon | nes - | - | - | - | 3 | 1 | - | - | - | - | - | - | - | - |
| 3-Adebayo | 3 | 20 | 1 | 7 | 18 | 31 | 3 | 9 | 2 | 7 | 3 | - | 8 | 8 |
| 5-Monk | 21 | 1 | 5 | 8 | 5 | 36 | 19 | - | 14 | 1 | 4 | 18 | - | - |
| 10-David | - | - | - | - | - | - | - | - | - | - | - | - | - | - |
| 11-Mulder | - | 1 | - | 1 | 2 | 4 | - | - | - | - | - | 4 | - | - |
| 13-Briscoe | 4 | 8 | 16 | 9 | 1 | 23 | 6 | 4 | 26 | - | 3 | 1 | 4 | 6 |
| 14-Wynyard | - | - | - | - | - | - | - | - | - | - | - | - | - | - |
| 15-Humphrie | | 3 | - | 1 | 5 | 1 | - | - | - | 1 | 1 | - | - | - |
| 20-Calipari | - | - | - | - | 1 | - | - | - | - | - | - | - | - | - |
| 25-Hawkins | - | - | 2 | 7 | - | 4 | - | - | 10 | - | 1 | 1 | - | - |
| 30-Pulliam | - | - | - | - | - | - | - | - | - | - | - | - | - | - |
| 32-Gabriel | 1 | 4 | - | 2 | 11 | 7 | 1 | 2 | 2 | 3 | 1 | 3 | 1 | 1 |
| 35-Willis | 1 | 8 | 1 | 4 | 13 | 10 | - | 2 | 4 | 5 | 1 | 5 | - | 2 |
| | | | | | | STA | RTI | NG LIN | NEUP | 5 | | | | |
| Record 16-4 11-1 1-0 1-0 1-0 1-0 1-0 0-1 | F F F B B B B | iuard ox ox ox ox riscoe riscoe riscoe | | M M M M Ha | uard onk onk onk onk onk onk onk owkins onk | | Gua Brisc Brisc Haw Haw Willi Mulo Haw | coe kins kins s der der | | Forwa Gabrie Willis Willis Gabrie Adeba Gabrie Willis Gabrie | el el ayo el | | Forward Adebayo Adebayo Adebayo Adebayo Humphries Adebayo Adebayo Adebayo Adebayo | |
| | | | | | | | | | | | | | | |

Games With

TRACKING THE CATS

| | Games Wi | th | Total | | | | |
|-----------------|---------------|----------------|---------------------------|-------------------------------|--|--|--|
| Player | Charges Drawn | UK's First Sub | Traditional 3-Point Plays | Clutch FT-FTA (Last 5:00/OT)* | | | |
| 0-Fox | 2 | 2 | 20 | 27-34 (.813) | | | |
| 1-Killeya-Jones | - | - | 1 | 0-0 (.000) | | | |
| 3-Adebayo | - | - | 10 | 16-24 (.667) | | | |
| 5-Monk | 3 | 1 | 11 | 40-47 (.851) | | | |
| 10-David | - | - | - | 0-0 (.000) | | | |
| 11-Mulder | - | - | 1 | 0-0 (.000) | | | |
| 13-Briscoe | 9 | - | 13 | 10-15 (.667) | | | |
| 14-Wynyard | - | - | - | 0-0 (.000) | | | |
| 15-Humphries | - | 7 | 2 | 0-0 (.000) | | | |
| 20-Calipari | - | - | - | 0-0 (.000) | | | |
| 25-Hawkins | 6 | 11 | 4 | 3-4 (.750) | | | |
| 30-Pulliam | - | - | - | 0-0 (.000) | | | |
| 32-Gabriel | 10 | 6 | 2 | 0-1 (.000) | | | |
| 35-Willis | - | 17 | 2 | 1-4 (.250) | | | |



WIN/LOSS MARGIN

| MARGIN | w | L |
|--------|----|---|
| 1 | | |
| 2 | | 2 |
| 3 | 2 | 1 |
| 4 | | |
| 5 | 2 | 1 |
| 6 | 2 | 1 |
| 7 | 2 | |
| 8 | 1 | |
| 9 | 3 | |
| 10 | 2 | |
| 11-15 | 2 | |
| 16-20 | 3 | |
| 21+ | 13 | 1 |

TEAM'S FAST FACTS

| Shooting Percentage: | .473 |
|-----------------------------|-------|
| Avg. Assists Per Game: | 15.4 |
| Points Off Turnovers Avg.: | 17.8 |
| Second-Chance Points Avg.: | 13.1 |
| Points in the Paint Avg: | 37.3 |
| Fast Break Points Avg.: | 10.5 |
| Bench Points Avg.: | 19.6 |
| Points Per Possession Avg.: | 1.138 |
| Avg. Time of Possession: | 15.3 |
| | |

| | HOW UK SCO | ORED ITS FIRS | T POINTS | |
|-----------------|------------|---------------|----------|----|
| PLAYER | DUNK/LAYUP | JUMPER | 3PT | FT |
| 0-Fox | 5 | 3 | 2 | 2 |
| 1-Killeya-Jones | | | | |
| 3-Adebayo | 3 | | | 2 |
| 5-Monk | 1 | 4 | | |
| 10-David | | | | |
| 11-Mulder | | | | |
| 13-Briscoe | 4 | | 1 | 3 |
| 14-Wynyard | | | | |
| 15-Humphries | | | | |
| 20-Calipari | | | | |
| 25-Hawkins | | 1 | | |
| 30-Pulliam | | | | |
| 32-Gabriel | 2 | 2 | 1 | |
| 35-Willis | | 2 | | |





GAME-BY-GAME STATS

GAME-BY-GAME LEADERS

| | | _ | _ | | | | _ |
|--|---|---------------|--|--|--|---|---|
| Date | Opponent | Result | Points | Rebounds | Blocks | Steals | Assists |
| 10/30 | Clarion # | W, 108-51 | Monk - 15 | Adebayo - 14^ | Willis - 2^ | Two with 4^ | Briscoe - 11^ |
| 11/6 | Asbury # | W, 156-63 | Fox - 25^ | Humphries - 12^ | Killeya-Jones - 4^ | Two with 4^ | Two with - 7^ |
| 11/11 | STEPHEN F. AUSTIN | W, 87-64 | Briscoe - 17^ | Humphries - 8 | Two with 3^ | Two with 3^ | Fox - 12^ |
| 11/13 | CANISIUS | W, 93-69 | Two with 21 ^ | Adebayo - 11 [^] | Adebayo - 3^ | Hawkins - 2 | Fox - 3^ |
| 11/15 | vs. #13 Michigan State ¹ | W, 69-48 | Monk - 23^ | Two with 6 | Two with 2 | Gabriel - 3^ | Fox - 6^ |
| 11/20 | DUQUESNE | W, 93-59 | Fox - 16^ | Adebayo - 8 | Three with 2^ | Briscoe - 4^ | Fox - 6^ |
| 11/23 | CLEVELAND STATE | W, 101-70 | Monk - 23 | Gabriel - 10^ | Six with 1^ | Two with 2^ | Fox - 11^ |
| 11/25 | UT MARTIN | W, 111-76 | Monk - 26^ | Adebayo - 12 [^] | Humphries - 2^ | Fox - 3^ | Hawkins - 9 [^] |
| 11/28 | vs. Arizona State ² | W, 115-69 | Monk - 23^ | Fox - 11^ | Adebayo - 3 [^] | Briscoe - 3^ | Fox - 10^ |
| 12/3 | #11 UCLA | L, 97-92 | Monk - 24^ | Adebayo - 13^ | Adebayo - 4^ | Monk - 5^ | Fox - 9^ |
| 12/7 | VALPARAISO | W, 87-63 | Adebayo - 16 | Three with 7 | Gabriel - 3^ | Briscoe - 2 | Fox - 5^ |
| 12/11 | vs. Hofstra ³ | W, 96-73 | Monk - 18^ | Willis - 8^ | Three with 2^ | Willis - 2^ | Briscoe - 6^ |
| 12/17 | vs. #7 North Carolina ⁴ | W, 103-100 | Monk - 47^ | Two with 7^ | Two with 1^ | Fox - 2^ | Fox - 10^ |
| 12/21 | at #10 Louisville | L, 73-70 | Fox - 21 | Two with 9^ | Two with 2^ | Fox - 2^ | Two with 3 |
| 12/29 | at Ole Miss | W, 99-76 | Monk - 34^ | Briscoe - 10 | Adebayo - 3^ | Two with 3^ | Briscoe - 11^ |
| 1/3 | TEXAS A&M | W, 100-58 | Monk - 26^ | Humphries - 6^ | Adebayo - 3^ | Adebayo - 3^ | Briscoe - 7^ |
| 1/7 | ARKANSAS | W, 97-71 | Fox - 27^ | Briscoe - 8^ | Two with 2^ | Three with 1 [^] | Fox - 6^ |
| 1/10 | at Vanderbilt | W, 87-81 | Briscoe - 23^ | Three with 7 | Gabriel - 1^ | Two with 1 [^] | Briscoe - 5^ |
| 1/14 | AUBURN | W, 92-72 | Monk - 24^ | Gabriel - 16^ | Adebayo - 3^ | Three with 1^ | Monk - 6^ |
| 1/17 | at Mississippi State | W, 88-81 | Fox - 21 | Gabriel - 8^ | Gabriel - 3^ | Briscoe - 2 | Fox - 5^ |
| 1/21 | #24/24 S. CAROLINA | W, 85-69 | Monk - 27 | Willis - 7^ | Humphries - 2^ | Hawkins - 7 [^] | Adebayo - 2^ |
| 1/24 | at Tennessee | L, 82-80 | Monk - 25^ | Briscoe - 14^ | Three with 3 | Fox - 2 | Briscoe - 5 |
| 1/28 | #2/1 KANSAS | L, 79-73 | Two with 18 | Two with 8 | Willis - 2^ | Two with 2^ | Briscoe - 6^ |
| 1/31 | GEORGIA | W, 90-81 (OT) | | Briscoe - 11 | Monk - 3^ | Monk - 3^ | Briscoe - 8^ |
| 2/4 | at #24/23 Florida | L, 88-66 | Fox - 19 | Adebayo - 7 | Three with 1 | Adebayo - 4^ | Briscoe - 3 |
| | LSU | | | • | | Fox - 3^ | Fox - 6^ |
| 2/7 | | W, 92-85 | Two with 23 | Adebayo - 9^ | Two with 1 [^] | | |
| 2/11 | at Alabama | W, 67-58 | Monk - 17 | Briscoe - 11^ | Gabriel - 3^ | Three with 2^ | Briscoe - 4^ |
| 2/14 | TENNESSEE | W, 83-58 | Monk - 20^ | Adebayo - 12^ | Gabriel - 2^ | Three with 2^ | Two with 6^ |
| 2/18 | at Georgia | W, 82-77 | Two with 16 | Willis - 12^ | Adebayo - 2^ | Monk - 3^ | Two with 5^ |
| 2/21 | at Missouri | W, 72-62 | Adebayo - 22^ | Adebayo - 15 [^] | Adebayo - 3^ | Two with 1 | Fox - 4^ |
| 2/25 | #13/12 FLORIDA | W, 76-66 | Monk - 33^ | Adebayo - 15^ | Two with 1 | Hawkins - 2^ | Monk - 5^ |
| 2/28 | VANDERBILT | W, 73-67 | Monk - 27^ | Willis - 8^ | Willis - 3^ | Adebayo - 2^ | Briscoe - 6^ |
| 3/4 | at Texas A&M | W, 71-63 | Fox - 19 | Adebayo - 8 | Willis - 3^ | Hawkins - 2 [^] | Briscoe - 8 |
| 3/10 | *vs. Georgia | W, 71-60 | Two with 20^ | Willis - 11 | Willis - 4^ | Two with 2^ | Fox - 4^ |
| 3/11 | *vs. Alabama | W, 79-74 | Fox - 28^ | Adebayo - 9^ | Two with 1^ | Adebayo - 3^ | Briscoe - 3 |
| 3/12 | *vs. Arkansas | W, 82-65 | Fox - 18^ | Two with 9^ | Willis - 2^ | Hawkins - 4^ | Two with 3 |
| 3/17 | ⁺vs. Northern Kentucky | W, 79-70 | Fox - 19 | Adebayo - 18^ | Willis - 3^ | Two with 2^ | Two with 3^ |
| 3/19 | ⁺vs. #19/19 Wichita St. | W, 65-62 | Two with 14 | Adebayo - 10^ | Monk - 2 | Willis - 3^ | Monk - 4^ |
| 3/24 | [%] vs. #8/6 UCLA | W, 86-75 | Fox - 39^ | Willis - 8^ | Monk - 2^ | Fox - 2^ | Adebayo - 5 |
| 3/26 | [%] vs. #6/8 N. Carolina | L, 75-73 | Two with 13 | Adebayo - 7 | Two with 1 | Briscoe - 3^ | Briscoe - 8^ |
| | ^ - Game Leader | | Times Led | Times Led | Times Led | Times Led | Times Led |
| - Bahamas - Brooklyn - Las Vega - SEC Tour - NCAA To | , N.Y. s (CBS Sports Classic) nament (Nashville, Tenn.) urnament (Indianapolis) urnament (Memphis, Tenn.) | | Points Points Monk - 21 Fox - 15 Briscoe - 4 Adebayo - 3 Gabriel - 1 Willis - 1 | Rebounds Adebayo - 20 Briscoe - 8 Willis - 8 Gabriel - 4 Humphries - 3 Fox - 2 Monk - 1 Mulder - 1 | Blocks Adebayo - 18 Willis - 13 Gabriel - 11 Humphries - 5 Killeya-Jones - 3 Mulder - 2 Briscoe - 1 Calipari - 1 | Steals Fox - 15 Briscoe - 9 Monk - 8 Adebayo - 7 Hawkins - 7 Willis - 4 Gabriel - 2 Humphries - 1 Mulder - 1 | Assists Fox - 18 Briscoe - 16 Monk - 5 Hawkins - 2 Adebayo - 1 Willis - 1 |

- 7

@KentuckyMBB



FREE THROWS

Made 8 FT in a game: De'Aaron Fox (13) vs.

Made 9 FT in a game: De'Aaron Fox (13) vs.

Made 10 FT in a game: De'Aaron Fox (13) vs.

Made 11 FT in a game: De'Aaron Fox (13) vs.

Made 12 FT in a game: De'Aaron Fox (13) vs.

Made 13 FT in a game: De'Aaron Fox (13) vs.

Made 15 FT in a game: Rodrick Rhodes (16)

Made 16 FT in a game: Rodrick Rhodes (16)

Made 17 FT in a game: Dwight Anderson (18)

Made 18 FT in a game: Dwight Anderson (18)

Attempted 10 FT in a game: De'Aaron Fox

Attempted 15 FT in a game: De'Aaron Fox

Attempted 20 FT in a game: Heshimu Evans

REBOUNDS

15 Rebs: Bam Adebayo (18) vs. Northern

16 Rebs: Bam Adebayo (18) vs. Northern

17 Rebs: Bam Adebayo (18) vs. Northern

18 Rebs: Bam Adebayo (18) vs. Northern

19 Rebs: Michael Kidd-Gilchrist (19) vs.

20 Rebs: Jared Prickett (20) vs. Arkansas

25 Rebs: Mike Phillips (28) vs. Tennessee

30 Rebs: Cotton Nash (30) vs. Ole Miss 2/8/64

34 Rebs: Bob Burrow (34) vs. Temple 12/10/55

10+ Rebs in three consecutive games: Julius

10+ Rebs in four consecutive games: Julius

10+ Rebs in five consecutive games: Julius

10+ Rebs in six consecutive games: Julius

10+ Rebs in seven consecutive games: Julius

10+ rebs in eight consecutive games: Julius

10+ rebs in nine consecutive games: Julius

10+ rebs in 10 consecutive games: Julius

Two players had 10 rebounds: Derek Willis

(11) and Bam Adebayo (10) vs. Georgia,

Three players had 10 rebounds: Michael Kidd-

Davis (10) vs. Louisville, 12/31/11

Gilchrist (19), Terrence Jones (11), Anthony

Randle (4) 3/21/14 - 3/30/14

Randle (4) 3/21/14 - 3/30/14

Randle (10) 2/12/14 - 3/15/14

Made 14 FT in a game: Tyler Ulis (14) at

UCLA, 3/24/17

UCLA, 3/24/17

UCLA, 3/24/17

UCLA, 3/24/17

UCLA, 3/24/17

UCLA, 3/24/17

Arkansas, 1/21/16

vs. Ole Miss 1/18/95

vs. Ole Miss 1/18/95

vs. Mississippi State 2/12/79

vs. Mississippi State 2/12/79

(15), vs. UCLA, 3/24/17

(15), vs. UCLA, 3/24/17

(20) vs. Ole Miss 3/5/99

Kentucky, 3/17/17

Kentucky, 3/17/17

Kentucky, 3/17/17

Kentucky, 3/17/17

Louisville, 12/31/11

2/9/94

1/10/76

3/10/17

@KentuckyMBB

THE LAST TIME ...

INDIVIDUALS

SCORING

Scored 25 points: De'Aaron Fox (39) vs. UCLA, 3/24/17

- Scored 30 points: De'Aaron Fox (39) vs. UCLA, 3/24/17 Scored 35 Points: De'Aaron Fox (39) vs. UCLA.
- 3/24/17 Scored 40 points: Malik Monk (47) vs. North
- Carolina, 12/17/16 Scored 45 points: Malik Monk (47) vs. North
- Carolina, 12/17/16 Scored 50 points: Jodie Meeks (54) at
- Tennessee, 1/13/09 Two players had 20 points: De'Aaron Fox (39), Malik Monk (21), vs. UCLA, 3/24/17

Three players had 20 points: DeMarcus Cousins (27)/John Wall (21)/Patrick Patterson (20) vs. Sam Houston State, 11/19/09

- Two players had 30 points: Patrick Patterson (33) and Jodie Meeks (32) vs. Tennessee State, 12/22/08
- Scored 20 points in two straight games: De'Aaron Fox (2) 3/10/17 - 3/11/17
- Scored 20 points in three straight games: Malik Monk (4) 11/23/16 - 12/3/16
- Scored 20 points in four straight games: Malik Monk (4) 11/23/16 - 12/3/16

Scored 20 points in five straight games: Jamal Murray (12) 2/2/16 - 3/12/16

Scored 20 points in six straight games: Jamal Jamal Murray (12) 2/2/16 - 3/12/16

- Scored 20 points in seven straight games: Jamal Murray (12) 2/2/16 - 3/12/16
- Scored 20 points in eight straight games: Jamal Murray (12) 2/2/16 - 3/12/16
- Scored 20 points in nine straight games: Jamal Murray (12) 2/2/16 - 3/12/16 Scored 20 points in 10 straight games: Jamal
- Jamal Murray (12) 2/2/16 3/12/16 Scored 20 points in 11 straight games: Jamal
- Jamal Murray (12) 2/2/16 3/12/16 Scored 20 points in 12 straight games: Jamal
- Murray (12) 2/2/16 3/12/16 Scored 20 points in 15 straight games: Dan Issel (18) 12/1/69 - 2/7/70
- Scored 25 points in three straight games: Tayshaun Prince (3) 3/11/01-3/17/01

Scored 30 points in two straight games: Jodie Meeks vs. Appalachian State (46) 12/20/08; vs. Tennessee State (32) 12/22/08

- Scored 30 points in three straight games: Dan Issel (6) 2/14/70 - 3/2/70
- Scored in double figures in 10 straight games: De'Aaron Fox (12) 2/14/17-3/26/17
- Scored in double figures in 15 straight games: Malik Monk (30) 11/11/16-2/28/17

Scored in double figures in 20 straight games: Malik Monk (30) 11/11/16-2/28/17

- Scored in double figures in 25 straight games: Malik Monk (30) 11/11/16-2/28/17
- Scored in double figures in 30 straight games: Malik Monk (30) 11/11/16-2/28/17
- Scored in double figures in 33 straight games: Jamal Murray (34) 11/17/15 - 3/19/16 Scored in double figures in 34 straight games:

Jamal Murray (34) 11/17/15 - 3/19/16 Scored in double figures in 35 straight games:

- Kenny Walker (36) 11/14/85 3/22/86 Five players scored in double figures:
- Bam Adebayo (13), De'Aaron Fox (13), Isaac Humphries (12), Malik Monk (12), Dominique Hawkins (10) vs. North Carolina, 3/26/17
- Six players scored in double figures: Malik Monk (23), Isaiah Briscoe (20), De'Aaron Fox (14), Bam Adebayo (12), Derek Willis (11), Wenyen Gabriel (10) vs. Arizona State, 11/28/16

Seven players scored in double figures: Randolph Morris (17), Kelenna Azubuike

(15), Patrick Sparks (14), Chuck Hayes (12), Rajon Rondo (11), Ravi Moss (10) and Ramel Bradley (10) vs. Mississippi State 2/19/05,

Four players with 15 or more points: Malik Monk (26), De'Aaron Fox (16), Bam Adebayo (15), Wenyen Gabriel (15) vs. UT Martin, 11/25/16

DOUBLE-DOUBLES

Double-double: Bam Adebayo, (13 points, 10 rebounds) vs. Wichita State, 3/19/17 Triple-double: Isaiah Briscoe (19 points, 11

- rebounds, 10 assists) at Ole Miss, 12/29/16 20-10 (rebs) game: Bam Adebayo (22 points,
- 15 rebounds) at Missouri, 2/21/17 20-10 (assts) game: De'Aaron Fox (24 points,
- 10 assists) vs. North Carolina, 12/17/16 20-15 game: Bam Adebayo (22 points, 15 rebounds) at Missouri, 2/21/17
- **30-10 game:** Tayshaun Prince (33 points, 11 rebounds) vs. Tennessee State, 12/22/98 **Back-to-back 20-10 games:** Julius Randle (3) 11/8/13 - 11/10/13
- Three straight 20-10 games: Julius Randle (3) 11/8/13 - 11/12/13
- Double-double in points and rebs.: Bam Adebayo, (13 points, 10 rebounds) vs. Wichita State, 3/19/17
- Double-double in points and assists: Isaiah Briscoe (19 points, 10 assists) at Ole Miss, 12/29/16
- Double-double in points and blocks: Never Double-double in points and steals: Never Double-double in two consecutive games: Bam Adebayo (15 pts, 18 rebs) vs. NKU, (3/17/17), (13 pts, 10 rebs) vs. Wichita
- State, 3/19/17) **Double-double in three consecutive games:** - Julius Randle (19p, 15r) vs. Kansas State, 3/21/14; (13 p, 10 r), vs. Wichita State, 3/23/14; (15 p, 12 r), vs. Louisville, 3/28/14;
- (16 p, 11 r), vs. Michigan, 3/30/14
 Double-double in four consecutive games: Julius Randle (19p, 15r) vs. Kansas State, 3/21/14; (13 p, 10 r), vs. Wichita State,
- 3/23/14; (15 p, 12 r), vs. Louisville, 3/28/14; (16 p, 11 r), vs. Michigan, 3/30/14 **Double-double in five consecutive games:** Julius Randle (14p, 10r) at Arkansas,
- (2/27/14); (10p, 15r) at South Carolina (3/1/14); (12 p, 11 r) vs. Alabama, (3/4/14); (16 p, 10 r) at Florida, (3/8/14); (17 p, 16 r) vs. LSU, (3/14/14); (12 p, 11 r) vs. Georgia, (3/15/14)
- Double-double in six consecutive games: Julius Randle (14p, 10r) at Arkansas, (2/27/14); (10p, 15r) at South Carolina (3/1/14); (12 p, 11 r) vs. Alabama, (3/4/14); (16 p, 10 r) at Florida, (3/8/14); (17 p, 16 r) vs. LSU, (3/14/14); (12 p, 11 r) vs. Georgia, (3/15/14)
- Double-double in seven consecutive games: Julius Randle (7) 11/18/13-11/27/13 Double-double in 10 consecutive games: Jim
- Andrews, 1972-73 season Two players record double-doubles: De'Aaron
- Fox (16 points, 11 assists), Wenyen Gabriel (10 points, 10 rebounds) vs. Cleveland State, 11/23/16
- Three players record double-doubles: DeMarcus Cousins (19 pts, 14 rebs)/Patrick Patterson (19 pts, 10 rebs)/John Wall (18 pts, 10 rebs) at Mississippi State, 2/16/10
- Four players record double-doubles: Jack Givens (30 pts, 13 rebs)/Kyle Macy (16 pts, 10 assts)/Mike Phillips (22 pts, 18 rebs)/ Rick Robey (23 pts, 13 rebs) vs. Southern Methodist, 11/26/77
- Five players record double-doubles: Never

2016-17 Kentucky Men's Basketball

FIELD GOALS

- Made 12 FG in a game: De'Aaron Fox (13) vs. UCLA, 3/24/17
- Made 15 FG in a game: Malik Monk (18) vs. North Carolina, 12/17/16 Made 16 FG in a game: Malik Monk (18) vs.
- North Carolina, 12/17/16
- Made 17 FG in a game: Malik Monk (18) vs. North Carolina, 12/17/16
- Made 18 FG in a game: Malik Monk (18) vs. North Carolina, 12/17/16
- Made 19 FG in a game: Dan Issel (19) vs. Alabama, 2/23/70
- Made 20 FG in a game: Dan Issel (23) vs. Ole Miss, 2/7/70
- Made 21 FG in a game: Dan Issel (23) vs. Ole Miss, 2/7/70
- Made 22 FG in a game: Dan Issel (23) vs. Ole Miss, 2/7/70
- Made 23 FG in a game: Dan Issel (23) vs. Ole Miss, 2/7/70
- Attempted 17 FG in a game: De'Aaron Fox
- (20), Malik Monk (17) vs. UCLA, 3/24/17 Attempted 18 FG in a game: De'Aaron Fox (20)
- vs. UCLA, 3/24/17 Attempted 19 FG in a game: De'Aaron Fox (20)
- vs. UCLA, 3/24/17 Attempted 20 FG in a game: De'Aaron Fox (20)
- vs. UCLA, 3/24/17 Attempted 25 FG in a game: Malik Monk (28) vs. North Carolina, 12/17/16

3-POINTERS

- Made 5 3-pointers in a game: Malik Monk (5) vs. Florida, 2/25/17
- Made 6 3-pointers in a game: Malik Monk (7) vs. Georgia, 1/31/17
- Made 7 3-pointers in a game: Malik Monk (7) vs. Georgia, 1/31/17
- Made 8 3-pointers in a game: Malik Monk (8) vs. North Carolina, 12/17/16
- Made 9 3-pointers in a game: Jodie Meeks (10) at Tennessee, 1/13/09
- Made 10 3-pointers in a game: Jodie Meeks
- (10) at Tennessee, 1/13/09 Made 11 3-pointers in a game: Never
- Attempted 10 3-pointers in a game: Never
- Monk (11) vs. Georgia, 1/31/17 Attempted 15 3-pointers in a game: Jodie
- Meeks (15) at Tennessee, 1/13/09 Attempted 16 3-pointers in a game: Derrick
- Miller (16) vs. LSU 2/15/90 Attempted 17 3-pointers in a game: Derrick
- Miller (19) vs. Kansas 12/6/89 Attempted 18 3-pointers in a game: Derrick
- Miller (19) vs. Kansas 12/6/89 Attempted 19 3-pointers in a game: Derrick
- Miller (19) vs. Kansas 12/6/89
- Made a 3-pointer in 10 straight games: Malik Monk (12), 1/21/17-2/28/17
- Made a 3-pointer in 15 straight games: Jamal Murray (36), 11/13/15 - 3/19/16, Derek Willis (17), 1/12/16 - 3/17/16
- Made a 3-pointer in 20 straight games: Jamal Murray (36), 11/13/15 - 3/19/16
- Made a 3-pointer in 30 straight games: Jamal Murray (36), 11/13/15 - 3/19/16
- Made two 3-pointers in 10 straight games: Jamal Murray (17), 1/23/16 - 3/17/16 Made three 3-pointers in 10 straight games:
- Gerald Fitch (20) 1/14/03 3/23/03 Made three 3-pointers in 15 straight games:
- Gerald Fitch (20) 1/14/03 3/23/03 Made three 3-pointers in 20 straight games: Gerald Fitch (20) 1/14/03 - 3/23/03 Made three 3-pointers in 25 straight games:

Keith Bogans (29) 3/14/02 - 2/26/03



THE LAST TIME

Came back from 18-point deficit for win: W,

Came back from 19-point deficit for win: W,

Came back from 20-point deficit for win: W,

Came back from 30-point deficit for win: W,

99-95 at LSU (2/15/94); Trailed by 31 at

Came back from 31-point deficit for win: W,

99-95 at LSU (2/15/94); Trailed by 31 at

REBOUNDS

Pulled down 50 rebounds: 59 (20-39) vs.

Pulled down 55 rebounds: 59 (20-39) vs

Pulled down 60 rebounds: 62 (19-43) vs.

Played an overtime game: vs. Georgia,

OVERTIME GAMES

Won an overtime game: vs. Georgia, 1/31/17

Played an SEC overtime game: vs. Georgia,

Won an SEC overtime game: vs. Georgia,

Lost an SEC overtime game: at Texas A&M,

Played an overtime game in SEC Tournament:

vs. Texas A&M, 3/13/16 (W, 82-77 OT)

Won an overtime game in SEC Tournament:

vs. Texas A&M, 3/13/16 (W, 82-77 OT)

Played three overtimes: vs. Temple 12/7/57

Played consecutive games that went to over-

time: 1/6/15 vs. Ole Miss (W, 89-86) and

Played four overtimes: Never played four

1/10/15 at Texas A&M (70-64)

Played two overtimes: at Texas A&M, 1/10/15

Lost an overtime game: at Texas A&M,

19 at 25-6 (8:03 in 1st)

19 at 25-6 (8:03 in 1st)

at 40-18 (3:51 in 1st)

68-37 (15:34 in 2nd)

68-37 (15:34 in 2nd)

Arizona State, 11/28/16

Arizona State, 11/28/16

1/31/17 (W, 90-81 OT)

1/31/17 (W, 90-81 OT)

1/31/17 (W, 90-81 OT)

2/20/16 (L, 79-77 OT)

2/20/16 (L, 79-77 OT)

(W, 70-64 2ot)

overtime game

. (W, 85-83)

(W, 90-81 OT)

Morehead State, 12/16/96

73-67 vs. Vanderbilt (2/28/17); Trailed by

73-67 vs. Vanderbilt (2/28/17); Trailed by

82-79 at Vanderbilt (2/22/97); Trailed by 22

THE LAST TIME ...

ASSISTS

- 6 assists: Isaiah Briscoe (8) vs. North Carolina, 3/26/17
- 7 assists:Isaiah Briscoe (8) vs. North Carolina, 3/26/17
- 8 assists: Isaiah Briscoe (8) vs. North Carolina, 3/26/17
- 9 assists: Isaiah Briscoe (11) at Ole Miss, 12/29/16
- 10 assists: Isaiah Briscoe (11) at Ole Miss, 12/29/16
- 11 assists: Isaiah Briscoe (11) at Ole Miss, 12/29/16
- 12 assists: De'Aaron Fox (12) vs. Stephen F. Austin, 11/11/16
- 13 assists: Tyler Ulis (14) vs. LSU, 3/5/16
- 14 assists: Tyler Ulis (14) vs. LSU, 3/5/16 15 assists: John Wall (16) vs. Hartford,
- 12/29/09
- 16 assists: John Wall (16) vs. Hartford, 12/29/09
- 5+ assists in four consecutive games: De'Aaron Fox (6) 11/15/16 - 12/3/16
- 8+ assists in two consecutive games: De'Aaron Fox (2) 11/25/16 - 12/3/16

BLOCKS

- **4 blocks:** Derek Willis (4) vs. Georgia, 3/10/17 **5 blocks:** Skal Labissiere (6) vs. Stony Brook,
- 3/17/16 6 blocks: Skal Labissiere (6) vs. Stony Brook, 3/17/16
- 7 blocks: Karl-Anthony Towns (7) vs. Vanderbilt, 1/20/15
- 8 blocks: Willie Cauley-Stein (9) vs. Boise State, 12/10/13
- 9 blocks: Willie Cauley-Stein (9) vs. Boise State, 12/10/13
- 10 blocks: Nerlens Noel (12) at Ole Miss, 1/29/13
- 11 blocks: Nerlens Noel (12) at Ole Miss, 1/29/13
- **12 blocks:** Nerlens Noel (12) at Ole Miss, 1/29/13

STEALS

- 4 steals: Dominique Hawkins (4) vs. Arkansas, 3/12/17
- 5 steals: Malik Monk (5) vs. UCLA, 12/3/16
- 6 steals: Tyler Ulis (6) vs. Ole Miss, 1/2/16 7 steals: Rajon Rondo (8) vs. Mississippi State, 2/19/05
- 8 steals: Rajon Rondo (8) vs. Mississippi State, 2/19/05

MINUTES

Played every minute: Isaiah Briscoe (45) vs. Georgia, 1/31/17

- Played 40+ minutes: Malik Monk (44), Isaiah Briscoe (45) vs. Georgia, 1/31/17
- Played more than 50 minutes: Patrick Patterson (50) vs. Vanderbilt, 1/12/08

FOULS

Fouled out: Derek Willis vs. Georgia, 3/10/17 Two players fouled out: Isaiah Briscoe and

Alex Poythress at Florida, 3/1/16 **Three players fouled out:** Skal Labissiere, Marcus Lee, Alex Poythress, Derek Willis at

Kansas, 1/30/16 Four players fouled out: Skal Labissiere,

- Marcus Lee, Alex Poythress, Derek Willis at Kansas, 1/30/16
- Technical foul: John Calipari vs. Vanderbilt, 2/28/17

TEAM

STARTS

- Started four freshmen: Bam Adebayo, De'Aaron Fox, Wenyen Gabriel, Malik Monk vs. Florida, 2/25/17
- Started five freshmen: Aaron Harrison, Andrew Harrison, Dakari Johnson, Julius Randle, James Young vs. Connecticut, 4/7/14

SCORING

- Scored 90 or more points: 92 vs. LSU, 2/7/17 (W, 92-85) Scored 90 or more points (SEC game): 92 vs.
- LSU, 2/7/17 (W, 92-85) Scored 100 or more points: 100 vs. Texas
- A&M, 1/3/17 (W, 100-58) Scored 100 or more points (SEC game): 100
- vs. Texas A&M, 1/3/17 (W, 100-58) Scored 110 or more points: 115 vs. Arizona
- State, 11/28/16 (W, 115-69) Scored 110 or more points (SEC game): 110
- vs. Auburn, 2/21/15 (W, 110-75) Scored 120 or more points: 120 vs. Vanderbilt, 2/7/96 (W. 120-81)
- Scored 120 or more points (SEC game): 120 vs. Vanderbilt, 2/7/96 (W, 120-81)
- Scored 130 or more points: 143 vs. Georgia, 2/27/56 (W, 143-66)
- Scored 140 or more points: 143 vs. Georgia, 2/27/56 (W, 143-66)
- Scored 150 or more points: Never
- Scored less than 50 points: 48 vs. Vanderbilt, 3/15/13 (L, 64-48)
- Scored 100 points in two consecutive games: vs. Cleveland State (11/23/16), vs. UT Martin (11/25/16), vs. Arizona State (11/28/16)
- Scored 100 Points in three consecutive games: vs. Cleveland State (11/23/16), vs. UT Martin (11/25/16), vs. Arizona State (11/28/16)
- Scored 100 points in consecutive SEC games: 2/27/56-3/3/56

OPPONENT SCORING

- Allowed 90 or more points: 100 vs. North Carolina, 12/17/16 (W, 103-100) Allowed 90 or more points (SEC game): 90 by
- Georgia, 3/4/09 (L, 90-85) Allowed 100 or more points: 100 vs. North
- Carolina, 12/17/16 (W, 103-100) Allowed 100 or more points (SEC game): 101
- by Arkansas, 2/10/93 (L, 101-94) Allowed less than 50 points: 48 vs. Michigan
- State, 11/15/16 (W, 69-48) Allowed less than 50 points (SEC game): 48 vs. Georgia, 2/9/16 (W, 82-48)

SHOOTING PERCENTAGES

Shot 70% from the field: .722 vs. Mississippi

- St., 2/15/86 Shot 65% from the field: .677 vs. LIU Brooklyn, 11/23/12
- Shot 30% or less from the field: .281 at Texas A&M (1/10/15)
- Allowed 50% shooting: .527 vs. UCLA, 3/24/17 Allowed 60% shooting: .640 by Florida, 3/4/07 Allowed 20% or less shooting: .197 by
- Montana State, 11/23/14 (12-61) Allowed 30% or less shooting: .263 by Stony
- Brook, 3/17/16 (20-76) Held opponent to zero 3-pointers: at Auburn,
- 1/19/13 (0-15)

FREE THROWS

- Shot 90% or better from FT line: 90.0 (9-10) vs. Wisconsin (4/4/15)
- Shot 100% from FT Line: 11-11 vs. Florida, 2/7/12

2016-17 Kentucky Men's Basketball

Shot 50% or less from FT line: .435 (10-23) at Vanderbilt, 2/27/16 Attempted 40 FT: vs. Arkansas (40), 1/7/17 Attempted five or less FT: vs. South Carolina (4) 1/21/06

Made 30 FT: 30 vs. Auburn, 3/14/15 (30-35)

3-POINTERS

- Hit 10 3-pointers: 10 vs. UCLA, 3/24/17 (10-23) Hit 11 3-pointers: 11 vs. Tennessee, 2/14/17 (11-25)
- Hit 12 3-pointers: 13 vs. Texas A&M, 1/3/17 (13-25)
- Hit 13 3-pointers: 13 vs. Texas A&M, 1/3/17 (13-25)
- Hit 14 3-pointers: 15 vs. Georgia, 3/1/12 (15-27)
- Hit 15 3-pointers: 15 vs. Georgia, 3/1/12 (15-27)
- Hit 16 3-pointers: 16 vs. UNC-Asheville, 12/23/96 (16-33)
- Hit 17 3-pointers: 20 vs. LSU, 3/4/95 (20-35)
- Hit 18 3-pointers: 20 vs. LSU, 3/4/95 (20-35)
- Hit 19 3-pointers: 20 vs. LSU, 3/4/95 (20-35) Hit 20 3-pointers: 20 vs. LSU, 3/4/95 (20-35)
- Hit 21 3-pointers: 21 vs. North Carolina,
 - 12/27/89 (21-48)

(L, 150-95) 12/9/89

(L, 87-17) 1/28/1910

(L, 87-17) 1/28/1910

4/5/14 (W, 74-73)

point: Never

Hit 22 3-pointers: Never

SCORING MARGINS

- Won game by 50 points or more: 58 vs. Montana State (W, 86-28) 11/23/14 Won game by 60 points or more: 62 vs.
- Vanderbilt (W, 106-44) 3/5/03
- Won game by 70 points or more: 74 vs. Tennessee-Martin (W, 124-50) 11/26/94 Lost game by 30 points or more: 30 at
- Tennessee (L, 88-58) 2/16/13
- Lost game by 40 points or more: 41 at Vanderbilt (L, 93-52) 2/12/08

Lost game by 50 points or more: 55 at Kansas

Lost game by 60 points or more: 70 vs. Central

Lost game by 70 points or more: 70 vs. Central

Game decided by one point: vs. Wisconsin,

Game decided by three points: vs. Wichita

Three consecutive games decided by one

Two consecutive games decided by two

points: at Ole Miss (L, 71-69) 2/1/11 and

Came back from 10-point deficit for win: W,

Came back from 11-point deficit for win: W,

Came back from 12-point deficit for win: W,

Came back from 13-point deficit for win: W,

Came back from 14-point deficit for win: W,

Came back from 15-point deficit for win: W,

Came back from 16-point deficit for win: W,

Came back from 17-point deficit for win: W,

73-67 vs. Vanderbilt (2/28/17); Trailed by

73-67 vs. Vanderbilt (2/28/17); Trailed by

@KentuckvMBB

79-74 vs. Alabama (3/11/17); Trailed by 17

71-63 at Texas A&M (3/4/17); Trailed by 15

Two consecutive games decided by one point:

vs. North Carolina (W, 73-72) 12/3/11 and

Game decided by two points: vs. North

Carolina, 3/26/17 (L, 75-73)

State, 3/19/17 (W, 65-62)

Florida (L, 70-68) 2/5/11

at 17-7 (13:29 in 1st)

at 19-4 (12:09 in 1st)

19 at 25-6 (8:03 in 1st)

19 at 25-6 (8:03 in 1st)

at Indiana (L. 73-72) 12/10/11



FAST FACTS

| 1976 |
|------------------------|
| Nov. 27, 1976 |
| 561-66 (89.5) |
| 134-6 (95.7) |
| 23,000 |
| 24,479 (Jan. 20, 2010) |
| 54 (11/9/10-12/1/12) |
| 5 |
| |

YEAR-BY-YEAR RECORDS

| Season | W-L | Pct. | Start |
|--------------------|--------------|---------------|--------------|
| 2016-17 | 15-2 | .882 | 5-0 |
| 2015-16 | 17-0 | 1.000 | 17-0 |
| 2014-15 | 19-0 | 1.000 | 19-0 |
| 2013-14 2012-13 | 16-2 16-2 | .889 .889 | 14-0 3-0 |
| 2012-13 | 18-0 | 1.000 | 18-0 |
| 2010-11 | 15-0 | 1.000 | 15-0 |
| 2009-10 | 18-0 | 1.000 | 18-0 |
| 2008-09 | 12-6 | .667 | 3-0 |
| 2007-08 | 14-4 | .778 | 1-0 |
| 2006-07 | 14-2 | .875 | 10-0 |
| 2005-06 | 10-5 | .667 | 4-0 |
| 2004-05 2003-04 | 14-1 11-2 | .933 .846 | 7-0 3-0 |
| 2002-03 | 12-1 | .923 | 1-0 |
| 2001-02 | 12-3 | .800 | 0-1 |
| 2000-01 | 11-1 | .917 | 0-1 |
| 1999-2000 | 14-0 | 1.000 | 14-0 |
| 1998-99 | 12-1 | .923 | 6-0 |
| 1997-98 | 9-3 12-1 | .750 | 4-0 |
| 1996-97 1995-96 | 12-1 13-0 | .923 1.000 | 12-0 13-0 |
| 1994-95 | 12-1 | .923 | 2-0 |
| 1993-94 | 13-1 | .929 | 11-0 |
| 1992-93 | 16-0 | 1.000 | 16-0 |
| 1991-92 | 15-2 | .882 | 1-0 |
| 1990-91 | 13-0 | 1.000 | 13-0 |
| 1989-90 1988-89 | 13-2 8-6 | .867 .571 | 5-0 0-1 |
| 1987-88 | 8-0 14-2 | .875 | 8-0 |
| 1986-87 | 13-2 | .867 | 5-0 |
| 1985-86 | 18-0 | 1.000 | 18-0 |
| 1984-85 | 11-3 | .786 | 1-0 |
| 1983-84 | 16-0 | 1.000 | 16-0 |
| 1982-83 1981-82 | 14-1 15-1 | .933 .938 | 8-0 15-0 |
| 1981-82 | 15-1 | 1.000 | 15-0 |
| 1979-80 | 12-3 | .800 | 6-0 |
| 1978-79 | 11-4 | .733 | 3-0 |
| 1977-78 | 16-0 | 1.000 | 16-0 |
| 1976-77 | 12-2 | .857 | 4-0 |
| Total | 561-66 | .895 | |

Cats Rock at Rupp

UK has won 217 of its last 246 home games, including a 54-game winning streak in the venerable arena to begin the John Calipari era and a recent 42-game winning streak. All-time, the Wildcats are 561-66 (.895) in Rupp Arena.

Among the most notable marks of dominance in the nation's toughest venue to play include:

• The Wildcats are 302-40 (.883) in regular-season SEC games in the building

• Kentucky set a new program home record of 19 wins in 2014-15

• The Wildcats have gone undefeated at home in five of John Calipari's seven seasons, including 2014-15 and 2015-16

• Overall, UK has posted a perfect mark in 13 of Rupp Arena's 40 seasons

Cal Owns Longest Win Streaks in Rupp

With UK's 2011-12 season-opening victory over Marist, UK head coach John Calipari recorded his 34th consecutive win in Rupp Arena as UK's head coach. It broke former UK head coach Rick Pitino's longest streak of 33 games in the venue.

The winning streak reached as long as 54 games. Calipari didn't suffer his first loss in Rupp Arena until losing to Baylor in his fourth season. The 54-game run, however, was his longest career winning streak. He also had the second-longest streak in the arena as the Cats won 42 straight from March 4, 2014 to Nov. 25, 2016.

Pack the House

Kentucky has led the nation in average home attendance in 18 of the last 21 seasons entering this year, including a Rupp Arena record of 24,110 in John Calipari's first season (2009-10) as head coach.

- Kentucky averaged 23,462 fans during the 2016-
- 17 season

• UK has averaged 23,000 or more fans in seven of Calipari's eight seasons

TOP 10 ATTENDANCES

| No. | Att. | Opponent | Date | Result |
|-----|--------|----------------|----------|----------|
| 1 | 24,479 | Louisville | 1/20/10 | W, 71-62 |
| 2 | 24,468 | North Carolina | 12/5/09 | W, 68-66 |
| 3 | 24,465 | Florida | 2/10/07 | L, 64-61 |
| 4 | 24,459 | Florida | 2/4/03 | W, 70-55 |
| 5 | 24,432 | Louisville | 12/17/05 | W, 73-61 |
| 6 | 24,431 | Florida | 2/25/17 | W, 76-66 |
| 7 | 24,428 | Florida | 3/7/15 | W, 67-50 |
| 8 | 24,425 | Florida | 2/15/14 | L, 69-59 |
| 9 | 24,418 | Kansas | 1/28/17 | L, 79-73 |
| 10 | 24,416 | Arkansas | 2/28/15 | W, 84-67 |
| | | | | |

NEED-TO-KNOW NOTES

The Top-Ranked Team at Home

Kentucky has lost just three times at home as the Associated Press top-ranked team in the history of the program and just twice in Rupp Arena. Prior to the loss to UCLA by three on Dec. 3, the other two losses came by just one point.

The Wildcats are 53-2 all-time as the AP No. 1 team in Rupp Arena since its opening in 1976. The first loss was to Auburn, 53-52, on Jan. 9, 1988.

Coach Cal in Rupp Arena

It's been downright difficult to beat the Wildcats at Rupp Arena during the John Calipari era. UK is 134-6 (.957) at Rupp Arena under Calipari.

- UK is 18-3 (.857) vs. ranked opponents in Rupp in the Calipari era
- The Wildcats are 116-3 (.975) vs. unranked teams in Rupp under Calipari
- UK is 68-3 (.958) at home vs. nonconference foes under Calipari

• Calipari notched his 100th career win at Rupp Arena as UK's coach with the Wildcats' 110-75 rout of Auburn on Feb. 21, 2014. It took Calipari just 104 games to reach the century mark at home, the fastest of any UK coach

Cal Passes Hall for Rupp Record

With a 101-70 victory over Cleveland State on Nov. 23, John Calipari passed former UK head coach Joe B. Hall for the wins in Rupp Arena history.

Calipari currently has 134 victories inside the historic venue. Hall won 122.

2016-17 ATTENDANCES

| No | . Att. | Opponent | Date | Result |
|----|--------|----------------|---------|---------------|
| 1 | 24,431 | Florida | 2/25/17 | W, 76-66 |
| 2 | 24,418 | Kansas | 1/28/17 | L, 79-73 |
| 3 | 24,391 | Tennessee | 2/14/17 | W, 83-58 |
| 4 | 24,389 | South Carolina | 1/21/17 | W, 85-69 |
| 5 | 24,372 | Auburn | 1/14/17 | W, 92-72 |
| 6 | 24,322 | Arkansas | 1/7/17 | W, 97-71 |
| 7 | 24,036 | Vanderbilt | 2/28/17 | W, 73-67 |
| 8 | 23,976 | UCLA | 12/3/16 | L, 97-92 |
| 9 | 23,814 | Georgia | 1/31/17 | W, 90-81 (OT) |
| 10 | 23,657 | LSU | 2/7/17 | W, 92-85 |
| | | | | |

In John Calipari Era (2009-Present)

|--|

| 50 | -22 | |
|---|---|--|
| vs. No. 6 N. Carolina (NCAA) | March 26, 2017 | L, 75-73 |
| vs. No. 8 UCLA (NCAA) | March 24, 2017 | Ŵ, 86-75 |
| vs. No. 19 Wichita St. (NCAA) | March 19, 2017 | W 65-62 |
| vs. No. 13 Florida | Feb. 25, 2017 | W, 65-62 W, 76-66 |
| | | 1 99 66 |
| at No. 24 Florida | Feb. 4, 2017 | L, 88-66 |
| vs. No. 2 Kansas | Jan. 28, 2017 | L, 79-73 |
| vs. No. 24 S. Carolina | Jan. 21, 2017 | W, 85-69 |
| at No. 10 Louisville | Dec. 21, 2016 | L, 73-70 |
| vs. No. 7 North Carolina (Las Vegas) | Dec. 17 <i>,</i> 2016 | W, 103-100 |
| vs. No. 7 North Carolina (Las Vegas) vs. No. 11 UCLA | Dec. 3, 2016 | L, 97-92 |
| vs. No. 13 Michigan St. (New York |)Nov. 15, 2016 | W <i>,</i> 69-48 |
| vs. No. 14 Indiana | March 19, 2016 | L. 73-67 |
| vs. No. 17 Texas A&M (SECT) | March 13, 2016 | Ŵ, 82-77 |
| at No. 4 Kansas | lan 30 2016 | L. 90-84 |
| vs. No. 16 Louisville | Dec. 27, 2015 | W 75-73 |
| vs. No. 5 Duke (Chicago) | Dec. 27, 2015 Nov. 17, 2015 April 4, 2015 March 28, 2015 | W, 75-73 W, 74-63 L, 71-64 |
| vs. No. 3 Wisconsin (NCAA) | Anril 4 2015 | 1 71-64 |
| vs. No. 8 Notre Dame (NCAA) | March 28, 2015 | W 68-66 |
| vs. No. 20 W. Virginia (NCAA) | March 26, 2015 | W/ 78-30 |
| VS. NO. 20 VV. VIIgillia (NCAA) | March 26, 2015 | W, 68-66 W, 78-39 W, 78-63 |
| vs. No. 18 Arkansas (SECT) | March 15, 2015 | VV, 76-05 |
| vs. No. 18 Arkansas | Feb. 28, 2015 | W, 84-67 |
| at No. 4 Louisville | Feb. 28, 2015 Dec. 27, 2014 | W, 58-50 |
| vs. No. 21 North Carolina | | W, 84-70 |
| vs. No. 6 Texas | Dec. 5, 2014 | W, 63-51 W, 72-40 |
| vs. No. 5 Kansas (Indianapolis) | Nov. 18, 2014 | W, 72-40 |
| vs. No. 18 UConn (NCAA) | April 7, 2014 | 1.60-54 |
| vs. No. 6 Texas vs. No. 6 Texas vs. No. 6 Texas vs. No. 7 Kingan vs. No. 18 UConn (NCAA) vs. No. 12 Wisconsin (NCAA) vs. No. 7 Michigan (NCAA) vs. No. 7 Michigan (NCAA) vs. No. 2 Wichita St. (NCAA) vs. No. 1 Florida (SECT) at No. 1 Florida vs. No. 3 Florida vs. No. 2 Michigan St. (Chicago) vs. No. 2 Michigan St. (Chicago) vs. No. 16 Ole Miss at No. 4 Louisville vs. No. 4 Louisville vs. No. 16 Ole Miss at No. 4 Louisville vs. No. 6 Kansas (NCAA) vs. No. 6 Kansas (NCAA) vs. No. 9 Baylor (NCAA) | April 5, 2014 | W, 74-73 W, 75-72 W, 74-69 W, 78-76 |
| vs. No. 7 Michigan (NCAA) | March 30, 3014 | W, 75-72 |
| vs. No. 5 Louisville (NCAA) | March 28, 2014 | W, 74-69 |
| vs. No. 2 Wichita St. (NCAA) | March 23, 2014 | W, 78-76 |
| vs. No. 1 Florida (SECT) | March 16, 2014 | L, 01-00 |
| at No. 1 Florida | March 8, 2014 | L, 84-65 |
| vs. No. 3 Florida | Feb. 15, 2014 | L, 69-59 |
| vs. No. 4 Louisville | Dec. 28, 2013 | Ŵ, 73-66 |
| at No. 18 North Carolina | Dec. 14, 2013 | L, 82-77 |
| vs. No. 20 Baylor (Dallas) | Dec. 6. 2013 | L, 67-62 |
| vs. No. 2 Michigan St. (Chicago) | Nov. 12, 2013 | L, 78-74 |
| vs. No. 11 Florida | March 9, 2013 | Ŵ, 61-57 |
| at No. 7 Florida | Feb. 12. 2013 | L, 69-52 |
| at No. 16 Ole Miss | Jan. 29, 2013 | W/ 87-74 |
| at No. 4 Louisville | Dec. 29, 2012 | L, 80-77 |
| vs. No. 9 Duke (Atlanta) | Nov. 13, 2012 | L, 75-68 |
| vs. No. 6 Kansas (NCAA) | Nov. 13, 2012 April 2, 2012 March 31, 2012 | W 67-59 |
| vs. No. 17 Louisville (NCAA) | March 31 2012 | W, 67-59 W, 69-61 |
| vs. No. 9 Baylor (NCAA) | March 25, 2012 | W 82-70 |
| | March 25, 2012 March 23, 2012 March 10, 2012 | W 87-71 |
| vs. No. 16 Indiana (NCÁA) vs. No. 22 Florida | March 10, 2012 | W 74-71 |
| at No. 16 Florida | March 4 2012 | W 74-59 |
| at No. 16 Florida vs. No. 8 Florida | March 4, 2012 Feb. 7, 2012 Dec. 31, 2011 | W, 82-70 W, 87-71 W, 74-71 W, 74-59 W, 78-58 W, 69-62 |
| vs. No. 4 Louisville | Dec 31 2012 | W/ 60-67 |
| vs. No. 5 North Carolina | Dec 3 2011 | W/ 72 77 |
| vs. No. 12 Kansas (New York) | Dec. 3, 2011 Nov. 15, 2011 | W, 73-72 W, 75-65 |
| vs. No. 9 UConn (NCAA) | Anril 2 2011 | L, 56-55 |
| | April 2, 2011 March 27, 2011 March 27, 2011 | W 76 60 |
| vs. No. 7 N. Carolina (NCAA) | March 25, 2011 March 25, 2011 | Ŵ, 76-69 W, 62-60 |
| vs. No. 1 Ohio State (NCAA) | Walti 25, 2011 | W, 02-00 |
| vs. No. 22 W. Virginia (NCAA) | March 19, 2011 | W, 71-03 |
| vs. No. 12 Florida (SECT) | Narch 1, 2011 | W, 71-63 W, 70-54 W, 68-66 |
| vs. No. 21 Vanderbilt | March 13, 2011 March 1, 2011 Feb. 26, 2011 | VV, 08-00 |
| vs. No. 13 Florida | Feb. 26, 2011 | W, 76-68 |
| at No. 21 Vanderbilt | Feb. 12, 2011 | L, 81-77 |
| at No. 22 Louisville | Dec. 31, 2010 | L, 81-77 W, 78-63 W, 72-58 W, 74-67 L, 73-66 |
| vs. No. 23 N. Dame (Louisville) |) Dec. 8, 2010 | W, 72-58 |
| vs. No. 23 N. Dame (Louisville vs. No. 13 Washington (Maui) vs. No. 6 W. Virginia (NCAA) | NOV. 23, 2010 | w, 74-67 |
| vs. No. 6 W. Virginia (NCAA) | Iviarch 27, 2010 | L, /3-66 |
| vs. NO. 15 Termessee (SECT) | Waltin 15, 2010 | W, 74-45 L, 74-65 |
| at No. 19 Tennessee | Feb. 27, 2010 Feb. 20, 2010 | L, /4-65 |
| at No. 17 Vanderbilt | Feb. 20, 2010 | W, 58-56 W, 73-62 |
| vs. No. 12 Tennessee | Feb. 13, 2010 | W, /3-62 |
| vs. No. 25 Ole Miss | Feb. 2, 2010 | W. 85-75 |
| vs. No. 21 Vanderbilt | Jan. 30, 2010 | W, 85-72 |
| vs. No. 14 UConn (New York) | Feb. 2, 2010 Feb. 2, 2010 Jan. 30, 2010 Dec. 9, 2009 Dec. 5, 2009 | W, 64-61 |
| vs. No. 10 North Carolina | Dec. 5, 2009 | W, 68-66 |
| | | |

Calipari's Record at UK vs:

| vs. No. 1 | 1-2 |
|--------------|-------|
| vs. Top 3 | 2-6 |
| vs. Top 5 | 9-8 |
| vs. Top 10 | 19-14 |
| vs. Top 15 | 30-16 |
| vs. Top 20 | 39-20 |
| vs. Top 25 | 50-22 |
| Home | 18-3 |
| Away | 5-9 |
| Neutral | 27-10 |
| SEC Tourney | 4-1 |
| NCAA Tourney | 15-6 |

Calipari in the NCAA Tournament

John Calipari just finished coaching in his 18th NCAA Tournament in 2017. Kentucky is 26-6 (.839) in tournament games under the direction of Calipari. He is 51-17 (.750) as a head coach in NCAA Tournament games.

Calipari-coached teams appeared in four of five Final Fours from 2011 to 2015, the first time that happened since Duke went to five straight Final Fours (1988, 89, 90, 91, 92). Calipari leads the country with five Final Four appearances since 2008. He has advanced teams to six Final Fours in his on-court career, which is tied for the seventh most by a coach all-time. Only three coaches all-time have appeared in four of five Final Fours (Calipari, Mike Krzyzewski and John Wooden).

Of Calipari's 17 eliminations in the NCAA Tournament, he has only lost twice to double-digit seeds. He's never lost to a team seeded lower than 10th.

Calipari improved to 11-2 and 5-0 at Kentucky in Sweet 16 matchups with the victory over UCLA.

Calipari Named Head Coach of USA Men's U19 World Cup Team

John Calipari was officially named the head coach of the 2017 USA Basketball Men's U19 World Cup Team on March 8 and will lead Team USA at the 2017 FIBA U19 World Championship in July in Cairo.

Calipari will oversee the direction of the team, starting with training camp, June 18-25, at the United States Olympic Training Center in Colorado Springs, Colorado. There, Calipari and his staff will select the 12-member USA U19 World Cup Team before heading to Egypt for the FIBA World Championship in Egypt, July 1-9.

Team USA will look for its third straight title at the FIBA World Championship after capturing gold at the 2013 and 2015 tourneys Colorado head coach Tad Boyle and Wake Forest head coach Danny Manning will serve as assistants. Calipari was an assistant at Kansas (1983-85) during parts of the careers of Boyle and Manning.

Calipari previously served with USA Basketball as the head coach of the 1995 U.S. Olympic Festival East Team, but he has recent international experience as the head coach of the Dominican Republic National Team in 2011 and 2012. His impact on the country was immediate and unprecedented.

In his first year with the team, Coach Cal led the Dominican Republic to a bronze-medal finish at the 2011 FIBA Americas Championship in Mar del Plata, Argentina, defeating archrival Puerto Rico and world power Brazil along the way. The Dominicans came within one win in the semifinal round of qualifying for the country's first-ever appearance in the Olympics. The third-place finish secured a spot at the 2012 FIBA World Olympic Qualifying Tournament as one of 12 teams vying for three open spots to the 2012 Olympic Games in London. There, again, the Dominicans came within one win of making history and qualifying for the Olympics. Calipari also led the Dominican Republic to a gold medal at the 2012 Centrobasket. It was the first Centrobasket title in eight years

for the Dominican Republic and just the third in the country's history. As for Calipari's new team, the United States drew Group D for preliminary-round games at the FIBA World Championship and will open against Iran on July 1. Team USA will then play Angola on July 2 and will cap preliminary round action versus Italy on July 4

(game times are to be determined) The United States earned its berth into the 2017 FIBA U19 World Cup by virtue of claiming gold at the 2016 FIBA Americas U18 Championship.

Cal in Elite Company with Conference Championships

Kentucky men's basketball coach John Calipari added another first to his Hall of Fame career in 2017.

When Kentucky clinched at least a share of the 2017 Southeastern Conference championship by beating Vanderbilt on Feb. 28, he made history as a head coach. Calipari is the first NCAA Division I coach to lead three different programs (UMass, Memphis, Kentucky) to five on-court regular-season league titles five different times. He won the Atlantic 10 at the helm of UMass in 1992, 93, 94, 95 and 96. Memphis claimed the Conference USA crown in 2004, 06, 07, 08 and 09. Kentucky has captured the SEC five times in 2010, 12, 15, 16 and 17

Perhaps more impressive is that Calipari has 29 combined regular season and conference championships. That trails only Mark Few of Gonzaga (30 titles) among all active coaches. All-time, Calipari trails only the great Adolph Rupp (41), Dean Smith (30) and Few.

First-Ballot Hall of Famer

Kentucky men's basketball coach John Calipari joined basketball's fraternity of legends in September 2015 after being elected to the Naismith Memorial Basketball Hall of Fame on the first ballot.

Calipari joined an elite group of basketball players and coaches in the Naismith Hall of Fame, considered to be one of the ultimate honors in the sport.

The Class of 2015 included Calipari, Dick Bevetta, Wildcat Louie Dampier, Lindsay Gaze, Tom Heinsohn, John Isaacs, Spencer Haywood, Lisa Leslie, Dikembe Mutombo, George Raveling and Jolo White

Calipari Wins 200th Career Game at UK in Record Time

With a thrilling 75-73 victory over rival Louisville on Dec. 26, 2015, John Calipari captured his 200th career win at Kentucky faster than any coach in UK history -- and nearly faster than anyone has ever done it at any other school.

Calipari reached the 200-win plateau in his 240th career game at Kentucky. Rick Pitino, previously the fastest to 200 wins at UK prior to Calipari, didn't capture his 200th Wildcat win until his 249th game. The legendary Adolph Rupp reached 200 during his 250th game. Not only did Calipari reach the 200-win mark in record pace at Kentucky, he also nearly set the all-time Division I mark. With the

win over U of L, he became the second-fastest Division I men's basketball coach to reach 200 victories at a single school, behind only LIU-Brooklyn's Clair Bee, who achieved the feat in 231 games.

Calipari is one of just 11 head coaches in Division I men's basketball history with at least 200 victories at two different schools and just the fifth coach at Kentucky to reach the 200-win plateau.

He's currently the only coach in NCAA history with at least 189 victories at three different schools.

- Here's a look at some of the more impressive numbers in Calipari's journey to 200 wins: • UK beat Florida more than anyone else during the first 200 wins, defeating the Gators 11 times
- Likewise, Kentucky beat Louisville (eight times) more than any other nonconference opponent

• Calipari defeated 89 different Division I schools (25.4 percent) of current Division I schools) during the run • A total of 176 wins came with UK ranked in the AP Top 25, and 66 of them were while UK was No. 1

AHEAD OF THE BARON OF THE BLUEGRASS

• Legendary coach Adolph Rupp won 876 career games while he was the coach of UK. He also led Kentucky to five NCAA titles during his 41-year tenure.

 John Calipari is ahead of the pace with the legend as far as victories to begin his career at UK. Also, Calipari (.825) is ahead of Rupp (.822) in total UK career winning percentage.

| Coach | Games | Record | Next Game (303rd Game) | |
|---------------|-------|--------|------------------------|--|
| John Calipari | 302 | 249-53 | 2017-18 season | |

243-59

235-67

228-77

220-50

| 2017-18 season |
|---|
| def. Arkansas St. 75-6 (Jan. 8, 1945) |
| def. S. Carolina 79-66 (Feb. 18, 2006) |
| def. Notre Dame 58-45 (Dec. 1, 1982) |
| End of UK coaching career at 270th game |

Adolph Rupp

Tubby Smith

Joe B. Hall

Rick Pitino

302

302

302

270



Approaching 700 On-Court Victories

With a win over No. 5 Kansas on Nov. 18, 2014, John Calipari claimed his 600th on-court victory as a Division I head coach. He became the 13th active Division I coach to achieve the feat.

He'll enter the 2017-18 season needing just six more wins to get to 700. Only 38 coaches have ever reached 700 and only eight active coaches.

If Calipari were to win his first six games of the 2017-18 season, he would become the fourth-fastest coach to 700 on-court wins ever.

Calipari at No. 1

John Calipari is one of just two coaches (Frank McGuire) to lead three programs to a No. 1 ranking. With UK's No. 1 ranking in 2016-17, Calipari has guided six of his last eight and seven of his last 10 teams to the No. 1 ranking (and the ninth time he's done it overall).

- When Coach Cal's teams have been at the top, they're been difficult to knock off:
- Calipari is 110-12 (.902) as the top-ranked Associated Press Top 25 coach in the country
 He's 69-7 (.908) when his team is at the top of the AP Top 25 as UK's head coach

Calipari tallied a 32-4 mark at UMass when the Minutemen were No. 1 and he was 9-1 at Memphis when he had the Tigers at the pinnacle of the rankings

- Calipari (110) trails only Duke's Mike Krzyzewski (193) in active coaches with victories as the No. 1 head coach
 Calipari has coached 122 career games as a No. 1 team, the fourth most in NCAA history, trailing John Wooden (228), Krzyzewski
- Calipari has coached 122 ca (233) and Adolph Rupp (131)

(25) and acoupt http: (25) Among coaches who have owned a No. 1 ranking in at least 119 games, Calipari's winning percentage of .902 trails only Wooden (.952), and is ahead of active coaches Krzyzewski (.870) and Roy Williams (.849)

There's No Place Like Home

Since the 2000-01 season, John Calipari-coached teams have posted a 287-25 (.920) record at home. At UK, Coach Cal is 134-6 (.957) in Rupp Arena.

In five of Calipari's eight seasons at Kentucky, the Wildcats have posted an undefeated record at home, including a school-record 19-0 mark during the 2014-15 season.

Calipari owns both of UK's longest winning streaks in the arena. He began his career at UK with a 54-game winning streak at Rupp Arena. It was the longest winning streak since the arena opening in 1976. With a win over Georgia on Feb. 9, 2016, he secured the second-longest streak in the storied building at 34 games.

| | Coach | Streak (Yrs) |
|----|---------------|--------------|
| 1. | John Calipari | 54 (2010-13) |
| 2. | John Calipari | 42 (2014-17) |
| 3. | Rick Pitino | 33 (1992-94) |
| 4. | Joe B. Hall | 30 (1981-82) |
| 5. | Rick Pitino | 27 (1995-97) |

Life on the Road Isn't So Bad Either

As good as John Calipari's team's have been at home, they're nearly as good in hostile environments on the road. Dating back to the 2005-06 season, Calipari has recorded an 88-37 (.704) record on the road.

Calipari Unrivaled in Conference

John Calipari has won 15 league championships (including the 2010, 2012, 2015, 2016 and 2017 SEC championships) eight more than the next-closest coach in the SEC (Ben Howland has seven conference titles). With a 2017 SEC Tournament championship -- Calipari's third straight and fifth at UK -- he now owns 14 conference tournament titles, nine more than his closest competitor (Howland).

Calipari's 29 combined championships (regular season and tournament) is just one shy of Mark Few (30) of Gonzaga for the most among all active coaches. All-time, Calipari trails only the great Adolph Rupp (41), Dean Smith (30) and Few.

Hong an active coaches. An-time, Camparit and only the great Adolph hupp (41), Dean Sinth (50) and Few. He's tallied a 319-93 (.774) all-time record within conference play as a head coach and owns a 111-27 (.804) record since joining the SEC.

30 is the new 20

With a road win at Alabama on Feb. 11, John Calipari notched his 23rd consecutive season of 20 or more on-court wins as a collegiate head coach. He leads all active coaches with that streak, ahead of Mike Krzyzewski (21), Bill Self (19) and Jim Boeheim (17).

With a first-round win over NKU in the 2017 NCAA Tournament, Calipari and the Cats clinched a 30-win season for the fourth time in his eight seasons as head coach. Calipari currently now has 10 seasons with 30 or more on-court wins. Only Krzyzewski (13) and Roy Williams (11) have more 30-win seasons as an active head coach. Calipari is the first coach in NCAA Division I history to record five straight on-court 30-win seasons, notching 30 straight in consecutive seasons from 2005-06 to 2009-10.

The Success Rate

John Calipari has graduated 100 percent of the players (14 of 14) who have been eligible to receive their diploma by the end of their senior years and exhausted their athletic eligibility. Of that group, Patrick Patterson, Jarrod Polson and Alex Poythress completed their degrees in three years.

In the NCAA's APR, which measures eligibility, retention and graduation, UK has posted a single-year Academic Progress Rate of 977 or higher in every season under Calipari, including a perfect 1,000 in the last three single-year reports. Kentucky's four-year composite score in the most recent report, which was released in June, was a 1,000, earning the team an NCAA academic award for the second year in a row for finishing in the top 10 percent of Division I men's basketball programs.

Under Calipari, the team (scholarship competing players) has also posted a 3.0 grade-point average or better in seven of the last 12 semesters.

Dream Maker

As someone who prides himself on helping young men reach their dreams, Coach Cal has helped 39 players get selected in the NBA Draft during his college coaching career, including 28 over his first seven seasons at Kentucky, which is more than double any other coach.

| | TRACKING UK HEAD COACHES | | | | |
|----------|--------------------------|-----------|-----------|-----------|-----------|
| First 50 | First 100 | First 150 | First 200 | First 250 | First 300 |
| Games | Games | Games | Games | Games | Games |
| Calipari | Rupp | Rupp | Rupp | Calipari | Calipari |
| 45-5 | 89-11 | 125-25 | 163-37 | 206-44 | 248-52 |
| Smith | Calipari | Calipari | Calipari | Pitino | Rupp |
| 45-5 | 87-13 | 124-26 | 163-37 | 203-47 | 241-59 |
| Rupp | Smith | Smith | Pitino | Rupp | Smith |
| 43-7 | 80-20 | 116-34 | 157-43 | 199-51 | 234-66 |
| Hall | Pitino | Pitino | Smith | Smith | Hall |
| 32-18 | 73-27 | 114-36 | 154-46 | 197-53 | 227-73 |
| Pitino | Hall | Hall | Hall | Hall | |
| 31-19 | 67-33 | 110-40 | 148-52 | 189-61 | |
| | | | | | |

CALIPARI AT NO. 1 Record as AP Top-Ranked Coach Since

COACH CAL

2009-10

| Coach | Schools | Records |
|--------------------|------------|---------|
| 1. John Calipari | Kentucky | 69-7 |
| 2. Bill Self | Kansas | 39-7 |
| 3. Mike Krzyzewski | Duke | 28-5 |
| 4. Jay Wright | Villanova | 16-4 |
| 5. Jim Boeheim | Syracuse | 15-4 |
| 6. Tom Crean | Indiana | 14-3 |
| 7. Thad Matta | Ohio State | 13-2 |
| 8. Sean Miller | Arizona | 12-1 |
| 9. Billy Donovan | Florida | 11-1 |
| 10. Mark Few | Gonzaga | 10-2 |
| | | |

Record as AP Top-Ranked Coach Active

| Coach | Schools | Records |
|--------------------|--------------------|---------|
| 1. Mike Krzyzewski | Duke | 193-29 |
| 2. John Calipari | UK, Memphis, UMass | 110-12 |
| 3. Roy Williams | UNC, Kansas | 95-18 |
| 4. Bill Self | Kansas | 41-8 |
| 5. Bruce Weber | Illinois | 30-2 |
| 6. Jim Boeheim | Syracuse | 24-5 |
| 7. Thad Matta | Ohio State | 22-3 |
| 8. Bob Huggins | Cincinnati | 20-4 |
| 9. Jay Wright | Villanova | 16-4 |
| 10. Tom Crean | Indiana | 14-3 |
| | | |

CALIPARI'S DRAFT PICKS

through games on April 3, 2017

| Player (School) | Round | Year (Overall) |
|--------------------------|--------|----------------|
| Eric Bledsoe (UK) | First | 2010 (18) |
| Devin Booker (UK) | First | 2015 (13) |
| Antonio Burks (MEM) | Second | 2004 (36) |
| Marcus Camby (UMASS) | First | 1996 (2) |
| Rodney Carney (MEM) | First | 2006 (16) |
| DeMarcus Cousins (UK) | First | 2010 (5) |
| Willie Cauley-Stein (UK) | First | 2015 (6) |
| Anthony Davis (UK) | First | 2012 (1) |
| loey Dorsey (MEM) | Second | 2008 (33) |
| C. Douglas-Roberts (MEM) | | 2008 (40) |
| Robert Dozier (MEM) | Second | 2009 (60) |
| Tyreke Evans (MEM) | First | 2009 (4) |
| Archie Goodwin (UK) | First | 2013 (29) |
| Iosh Harrellson (UK) | Second | 2013 (25) |
| Andrew Harrison (UK) | Second | 2015 (44) |
| Dakari Johnson (UK) | Second | 2015 (48) |
| Terrence Jones (UK) | First | 2012 (18) |
| Enes Kanter (UK) | First | 2011 (3) |
| Michael Kidd-Gilchrist | First | 2012 (2) |
| Brandon Knight (UK) | First | 2011 (8) |
| Skal Labissiere (UK) | First | 2016 (28) |
| Doron Lamb (UK) | Second | 2012 (42) |
| DeAndre Liggins (UK) | Second | 2011 (53) |
| Trey Lyles (UK) | First | 2015 (12) |
| Darius Miller (UK) | Second | 2012 (46) |
| Jamal Murray (UK) | First | 2016 (7) |
| Nerlens Noel (UK) | First | 2013 (6) |
| Daniel Orton (UK) | First | 2010 (29) |
| Patrick Patterson (UK) | First | 2010 (14) |
| Iulius Randle (UK) | First | 2014 (7) |
| Lou Roe (UMass) | Second | 1995 (30) |
| Derrick Rose (MÉM) | First | 2008 (1) |
| Marquis Teague (UK) | First | 2012 (29) |
| Karl-Anthony Towns (UK) | First | 2015 (1) |
| Tyler Ulis (UK) | Second | 2016 (34) |
| Dajuan Wagner (MEM) | First | 2002 (6) |
| John Wall (UK) | First | 2010 (1) |
| Shawne Williams (MEM) | First | 2006 (17) |
| James Young (UK) | First | 2014 (17) |



• Four No. 1 overall selections (Derrick Rose, John Wall, Anthony Davis and Karl-Anthony Towns) during the nine drafts from 2008 to 2016. No other coach has more than two No. 1 picks

- In 2010, five of his UK players were selected in the first round for the first time in NBA history
- His six players in the 2012 and 2015 NBA drafts are the most in the two-round era

• Churned out 28 NBA Draft picks, 21 first-rounders, three No. 1 overall selections, six top-five picks and 14 lottery picks at Kentucky • Of the 41 players who have finished their college careers at Kentucky under Calipari, 28 have been selected in the NBA Draft (68.3 percent)

• Of the 18 players at UK who have declared for the NBA Draft after their freshman seasons, all 18 have been first-round picks. He is 22 for 22 in that regard when including his players from Memphis

• Dating back to the 2008 draft, 33 players under Coach Cal have been taken in the NBA Draft, including 23 first-rounders

Only coach to produce the top two picks in the same draft (2012 - Anthony Davis and Michael Kidd-Gilchrist)

• Produced a top-10 pick in nine straight drafts since 2008. No other school has had a first-rounder in each of the last nine drafts

Developing Talent

John Calipari hasn't just signed the best talent in the country while he's been at Kentucky; he's been the best at developing that talent and getting it ready for the next level.

Of the 24 top-25 players Kentucky has signed and have completed their college eligibility, 21 were drafted and 18 were selected in the first round. Those draft numbers don't include Isaiah Briscoe or any of the 2016 or 2017 classes, all of whom are still in school or will attend school

But that's only half the story. Calipari's players don't just make it to the pros; they're better prepared than anyone else. The proof is in the numbers.

Over the course of his career, Calipari's more than 40 NBA pros have made approximately \$1.2 billion in NBA contracts alone, which doesn't include endorsement deals and overseas contracts. Of the players currently playing in the NBA, they've earned approximately \$1 billion in guaranteed contracts.

Double-Digit Win Streaks

Kentucky's 38-game winning streak in 2014-15 was historic, but it wasn't completely out of the norm for John Calipari. With UK's 14-game winning streak at the end of the 2016-17 season, Calipari has 18 streaks in his career where his teams have won 10 or more consecutive games during the season.

They've won 15 or more straight games nine times, 20 or more six times, 25 or more more five times, and 30 or more one time. Kentucky 14-game winning streak before its season-ending loss was its longest since the 38-game winning streak in 2014-15.

- 1. 38 Kentucky, 2014-15 2. 27 Memphis, 2008-09 3. 26 Memphis, 2007-08 26 UMass. 1995-96 5. 25 Memphis, 2006-07 6. 24 Kentucky, 2011-12 7. 19 Kentucky, 2009-10 8. 16 UMass, 1994-95
- 9. 15 Memphis, 2005-06 10. 14 Kentucky, 2016-17
- 14 UMass, 1991-92 12 Memphis, 2007-08
- 12 Memphis, 2002-03 12 UMass, 1992-93
- 15. 11 Memphis, 2003-04 16. 10 Memphis, 2001-02 10 UMass, 1993-94
- 10 Kentucky, 2010-11

Calipari Knows Defense

John Calipari's 2014-15 Kentucky Wildcat team was heralded as one of the best defensive teams ever. However, defense has always been a staple of Calipari-coached teams. Dating back to complete NCAA records beginning in 2001-02, Calipari's teams have been among national leaders in several critical defensive categories.

| Year | FG % Def. | Rebound Margin | Scoring Margin | Blocks |
|---------------|-------------|----------------|----------------|------------|
| 2001-02 (UM) | 13th (39.5) | 11th (+6.6) | 15th (+11.2) | 54th (4.4) |
| 2002-03 (UM) | 28th (40.6) | 44th (+4.1) | 32nd (+8.0) | 26th (5.1) |
| 2003-04 (UM) | 34th (40.5) | 58th (+3.4) | 48th (+7.1) | 20th (5.0) |
| 2004-05 (UM) | 4th (38.4) | 75th (+2.9) | 62nd (+5.9) | 13th (5.4) |
| 2005-06 (UM) | 2nd (38.0) | 9th (+6.7) | 5th (+14.6) | 8th (6.4) |
| 2006-07 (UM) | 12th (39.0) | 28th (+5.3) | 5th (+5.8) | 12th (5.9) |
| 2007-08 (UM) | 12th (39.1) | 16th (+6.2) | 2nd (+18.0) | 8th (6.1) |
| 2008-09 (UM) | 1st (37.1) | 19th (+6.1) | 2nd (+16.3) | 7th (6.0) |
| 2009-10 (UK) | 3rd (37.8) | 4th (+8.1) | 6th (+14.3) | 4th (7.2) |
| 2010-11 (UK) | 15th (39.4) | 60th (+3.6) | 13th (+11.4) | 3rd (6.3) |
| 2011-12 (UK) | 1st (37.4) | 12th (+6.8) | 1st (+16.8) | 1st (8.6) |
| 2012-13 (UK) | 30th (39.2) | 48th (+4.3) | 48th (+8.2) | 3rd (6.6) |
| 2013-14 (UK) | 59th (41.1) | 2nd (+9.4) | 43rd (+8.2) | 13th (5.9) |
| 2014-15 (UK) | 1st (35.4) | 15th (+6.8) | 1st (+20.1) | 2nd (6.9) |
| 2015-16 (UK) | 24th (39.7) | 39th (+5.2) | 17th (+11.4) | 6th (5.8) |
| 2016-17 (UK)* | 98th (42.4) | 39th (+4.7) | 9th (+13.4) | 15th (5.3) |

RECRUITING TRAIL

COACH CAL

The Wildcats have signed more top-25 players over the past eight seasons than any other school under John Calipari's leadership. A quarter of all Rivals' top-10 prospects nationally over the past nine classes have signed with Coach Cal and the Cats.

| Player (year) | ESPN | RIVALS | Scout | MCD | JB |
|--|---------|---------|---------|--------|--------|
| Shai Gilgeous-Alexander ('17) | 43 | 32 | 46 | | |
| Hamidou Diallo ('17) | 11 | 10~ | 10 | | |
| Quade Green ('17) | 21 | 23 | 24 | Υ | Υ |
| Nick Richards ('17) | 12 | 16 | 16 | Υ | Υ |
| P.J. Washington ('17) | 16 | 11 | 13 | Υ | Y |
| Bam Adebayo ('16) | 5 | 7 | 11 | Υ | Y |
| Brad Calipari ('16) | NR | NR | NR | | |
| De'Aaron Fox ('16) | 6 | 6 | 6 | Y | Y |
| Wenyen Gabriel ('16) | 14 | 13 | 12 | | Y |
| Sacha Killeya-Jones ('16) | 24 | 24 | 27 | Y | |
| Malik Monk ('16) | 9 | 9 | 13 | Y | Y |
| Tai Wynyard ('16) | NR | NR | NR | | |
| Isaiah Briscoe ('15) | 13 | 9 | 15 | Y | Y |
| Isaac Humphries ('15) | 49* | 35* | 50 | | |
| Skal Labissiere ('15) | 11 | 4 | 3 | | Y |
| Charles Matthews ('15) | 47 | 57 | 62 | | Y |
| Jamal Murray ('15) | NA^ | 9 | 12 | V | v |
| Devin Booker ('14) | 18 7 | 30 | 31 | Y | Y Y |
| Trey Lyles ('14) | 6 | 8 11 | 8 11 | Y Y | r Y |
| Karl-Anthony Towns ('14) Tyler Ulis ('14) | o 33 | 33 | 29 | r Y | r Y |
| Aaron Harrison ('13) | 55 9 | 55 7 | 6 | Y | Y |
| Andrew Harrison ('13) | 5 | 5 | 5 | Y | Y |
| Dominique Hawkins ('13) | NR | NR | NR | | ' |
| Dakari Johnson ('13) | 7 | 9 | 17 | Y | Y |
| Marcus Lee ('13) | , 25 | 19 | 24 | Ŷ | Ŷ |
| Julius Randle ('13) | 3 | 2 | 2 | Ŷ | Ŷ |
| James Young ('13) | 8 | 11 | 11 | Ŷ | Ŷ |
| Derek Willis ('13) | NR | 115 | NR | | |
| Archie Goodwin ('12) | 15 | 14 | 14 | Y | Y |
| Willie Cauley-Stein ('12) | 40 | 40 | 48 | | |
| Julius Mays ('12) | NA# | NA# | NA# | | |
| Nerlens Noel ('12) | 1 | 2 | 1 | | Υ |
| Alex Poythress ('12) | 13 | 8 | 7 | Υ | Υ |
| Twany Beckham ('11) | NA# | NA# | NA# | | |
| Anthony Davis ('11) | 1 | 2 | 1 | Y | Y |
| Ryan Harrow ('11) | NA# | NA# | NA# | | |
| M. Kidd-Gilchrist ('11) | 4 | 3 | 6 | Y | Y |
| Marquis Teague ('11) | 8 | 5 | 8 | Y | Y |
| Kyle Wiltjer ('11) | 19 | 22 | 24 | Y | Y |
| Terrence Jones ('10) | 9 | 13 | 8 | Y | Y |
| Enes Kanter ('10) | 25 4 | 3 | 3 6 | Y | Y |
| Brandon Knight ('10) Doron Lamb ('10) | 4 29 | 6 21 | o 28 | r Y | r Y |
| Jarrod Polson ('10) | NA@ | NA@ | NA@ | 1 | 1 |
| Stacey Poole, Jr. ('10) | 51 | 33 | 67 | | |
| Eloy Vargas ('10) | NA | NA | NA | | |
| Eric Bledsoe ('09) | NR | 23 | 37 | | |
| DeMarcus Cousins ('09) | 4 | 2 | 3 | Y | Y |
| Darnell Dodson ('09) | NA# | NA# | NA# | - | - |
| Jon Hood ('09) | 92 | 40 | 46 | | |
| Daniel Orton ('09) | 13 | 22 | 17 | | Y |
| John Wall ('09) | 5 | 1 | 2 | | Y |
| Top-10 Players | 18 | 21 | 17 | | |
| Top-15 Players | 24 | 26 | 26 | | |
| Top-25 Players | 33 | 35 | 32 | | |
| Top-50 Players | 39 | 41 | 40 | | |
| | | | | | |
| McDonald's All-Americans Jordan Brand Classic All-A | | anc | | 28 | 33 |
| Jordan Brand Classic All-A | mento | | | | |

~ - final ranking in the 2017 class before early enrollment

* - ranking according to the 2016 class ^ - reclassified after final rankings were released

- transfer

@ - joined team as walk-on

| ALL-TIME HONORS UNDER COACH CALIPARI | | | | | | | |
|---|---|---|--|---|--|--|--|
| REGUL | L5 AR-SEASON | | | 6 AL FOURS | | 14 CONFERENCE TOURNAMENT | |
| CONFERENCE | E CHAMPION | SHIPS | (1996, 2008 20 |)11, 2012, 2014, 2 | 2015) | CHAMPIONSHIPS | |
| | 3 | | | 4 | | 3 | |
| National Plo Marcus Camby (2010); Anth | y (1996); Joh hony Davis (2 | n Wall 012) | Derrick Rose (2010); Antl Karl-Antho | Draft Picks 2 (2008); John Wa hony Davis (2012) 2019 Towns (2015) |); | National Freshman Players of the Year Tyreke Evans (2009); John Wal (2010); Anthony Davis (2012) | |
| | UK C | ollegiate | Awards Under | Calipari | | Former Cal Players in t | he |
| All-America Honors DeMarcus Cousins (2010) AP (1), NABC (2), USBWA (2), S John Wall (2010) AP (1), NABC (2), USBWA (2), S Anthony Davis (2012) AP (1), NABC (2), USBWA (2), S | SN (2) | Tyler Ulis (2016) Jamal Murray (2010 Malik Monk (2017) De'Aaron Fox (2017) Bam Adebayo (201 All-SEC Defensive T Patrick Patterson | 1st (Coaches/AP) 7) 1st (Coaches/AP) 7) 2nd (Coaches/AP) | Eric Bledsoe DeMarcus Cousins Darius Miller Brandon Knight Josh Harrellson Anthony Davis | 2010 2010 2011 2011 2011 2011 2011 2012 | NBA Rookie of the Year | 2011 2016 |
| AP [1], IVABC [2], USBWA [2], S Michael Kidd-Gilchrist (2012) AP (3), USBWA (2), NABC (3), S Julius Randle (2014) | | DeAndre Liggins Anthony Davis Michael Kidd-Gilch Nerlens Noel Willie Cauley-Stein Willie Cauley-Stein | 2012 rist 2012 2013 | Aaron Harrison Julius Randle Willie Cauley-Stein Aaron Harrison | 2012 2014 2014 2015 2015 2015 2015 | Derrick Rose NBA Defensive Player of the Year | 2010 2009 2007 |
| Julius Kandie (2014) NABC (3) Willie Cauley-Stein (2015) NABC (1), USBWA (1), SN (1) | | Coaches' All-SEC Fr Eric Bledsoe DeMarcus Cousins | 2016 | Jamal Murray Tyler Ulis Bam Adebayo De'Aaron Fox | 2016 2016 2017 2017 | NBA Cares Community Assist Award John Wall | 2016 |
| Karl-Anthony Towns (2015) <i>SN (3)</i> Tyler Ulis (2016) | | John Wall Brandon Knight Terrence Jones Doron Lamb | 2010 2011 2011 2011 | SEC Tournament MVP John Wall Darius Miller | 2017 2010 2011 | DeMarcus Cousins (2nd) 2015 | 2015 2012 |
| AP (1), SN (1), USBWA (2), NAE Malik Monk (2017) SN (2), USBWA (2), NABC (2), A | | Anthony Davis Michael Kidd-Gilchi Willie Cauley-Stein Archie Goodwin Nerlens Noel | 2012 rist 2012 2013 2013 2013 | Tyler Ulis | 2015 2016 2017 | Derrick Rose (1st) All-NBA Rookie Team Karl-Anthony Towns (1st) 2016 | 2011 |
| Anthony Davis 201 Tyler Ulis 201 | 10 (Coaches/AP) 12 (Coaches/AP) 16 (Coaches/AP) 17 (AP) | Alex Poythress Julius Randle James Young Devin Booker Trey Lyles | 2013 2014 2014 2015 2015 | | | Willie Cauley-Stein (2nd) 2016 Neriens Noel (1st) Anthony Davis (1st) Michael Kidd-Gilchrist (2nd) | 2016 2015 2013 2013 |
| Nerlens Noel 201 Willie Cauley-Stein 201 | Year 12 (Coaches) 13 (Coaches) 15 (Coaches) 16 (Coaches) | Karl-Anthony Town Tyler Ulis Jamal Murray Malik Monk De'Aaron Fox Bam Adebayo | s 2015 2015 2016 2017 2017 2017 2017 | | | Brandon Knight (1st) DeMarcus Cousins (1st) 2011 John Wall (1st) Eric Bledsoe (2nd) Tyreke Evans (1st) Derrick Rose (1st) | 2012 2011 2011 2010 2010 |
| John Wall 201 Terrence Jones 201 | 10 (Coaches) 10 (AP) 11 (Coaches/AP) | NCAA Final Four Te Anthony Davis (MV Michael Kidd-Gilch Doron Lamb Julius Randle | P) 2012 | | | Marcus Camby (1st) All-NBA Defensive Team Anthony Davis (2nd) | 1997 2015 2015 |
| Nerlens Noel201Julius Randle201Karl-Anthony Towns201 | 12 (Coaches/AP) 13 (Coaches/AP) 14 (Coaches/AP) 15 (Coaches/AP) 17 (Coaches/AP) | James Young NCAA Regional Tou DeMarcus Cousins John Wall | 2010 2010 | | | | 2008 2007 2006 2005 |
| Kyle Wiltjer 201 | 12 (Coaches) 13 (Coaches) 15 (Coaches) | Josh Harrellson Brandon Knight (M DeAndre Liggins M. Kidd-Gilchrist (N Anthony Davis Doron Lamb | 2011 | | | Anthony Davis John Wall | 2017 2017 2017 2017 2016 |
| CoSIDA Academic All-Americ Alex Poythress (2nd) 201 All-SEC | 16 | Aaron Harrison Marcus Lee Julius Randle (MVP Willie Cauley-Stein | 2014 2014) 2014 2015 | | | Anthony Davis John Wall DeMarcus Cousins Anthony Davis | 2016 2016 2015 2015 |
| P. Patterson (2010) 1st John Wall (2010) 1st Terrence Jones (2011) 1st Brandon Knight (2011) 1st Anthony Davis (2012) 1st M. Kidd-Gilchrist (2012) 1st | t (Coaches)/AP) (Coaches)/2nd (AP) t (Coaches/AP) (Coaches/AP) t (Coaches)/2nd (AP) t (Coaches/AP) t (Coaches/AP) d (Coaches/AP) | Andrew Harrison K. Towns (MVP) De'Aaron Fox Isaac Humphries | 2015 2015 2017 2017 | | | Anthony Davis John Wall Derrick Rose Derrick Rose | 2015 2014 2014 2012 2011 2010 |
| Doron Lamb (2012)2ndNerlens Noel (2013)1stJulius Randle (2014)1stJames Young (2014)2nd | d (Coaches) t (Coaches/AP) t (Coaches/AP) d (Coaches) | | | | | NBA Rising Stars Challenge MVP | 2017 |
| W. Cauley-Stein (2015) 1st Aaron Harrison (2015) 2nd | d (Coaches) t (Coaches/AP) d (Coaches/AP) t (Coaches/AP) | | | | | John Wall | 2017 2011 2010 |

D.

// K. .

@KentuckyMBB





A "players-first" coach with a penchant for helping people reach their dreams, John Calipari, a Naismith Memorial Basketball Hall of Famer, has guided six teams to the Final Four, led one to a national championship and helped 39 players get selected in the NBA Draft during his 24-year college coaching career.

Calipari guided Kentucky to its eighth national championship and his first national title in 2012. In becoming only the second coach in NCAA history to lead three different schools to the Final Four, he has racked up more than 600 victories, 17 NCAA Tournament appearances, six Final Fours and numerous national coach of the year honors.

In 2015, Coach Cal led college basketball's first ever 38-0 team, and became one of just three coaches to make four Final Fours in a five-year span. At the end of the season, Calipari became the 96th coach to join the Naismith Memorial Basketball Hall of Fame.

While building a program out of obscurity at Massachusetts, laying the foundation at Memphis and restoring luster at the sport's greatest program at Kentucky, he has totaled the second-most wins in NCAA history in the first 20 years of a college coaching career.

Quite honestly, though, Calipari's on-court success overshadows a much more significant picture. In his goal to lead a players-first program, he has helped 39 players realize their dreams and guide them to NBA Draft selections, including a record five first-round draft picks in 2010. Two years later, six Wildcats heard their names called at the 2012 draft, the most in the two-round draft era. UK, with Calipari's help, would tie those six picks again in 2015, including a record-tying four lottery selections. His four No. 1 overall picks are twice as many as any other coach, and he's had 28 players drafted during his seven years at Kentucky, including 21 first-round picks.

Calipari's players have entered the league NBA-ready. He's coached an MVP, three All-NBA players, three Rookie of the Year winners, and 10 players from Calipari's first six teams at Kentucky have made the NBA All-Rookie teams.

Much like he did at UMass, where his players graduated at nearly 80 percent, Calipari has stressed academics. Fifteen of his last 18 seniors at Memphis earned their bachelor's degrees, and all 14 players at UK who were eligible to graduate by the end of their senior years walked away with a diploma in hand, including three players who earned their degree in just three years. In seven of the last 12 semesters, Calipari's teams have posted a combined team grade-point average of 3.0 or better.

His foundation, The Calipari Foundation, has raised millions of dollars to help the lives of those in need in the Commonwealth and across the country. In 2010, he used a telethon to raise more than \$1 million for victims of the devastating earthquake in Haiti, and he organized another one in 2012 for victims of Superstorm Sandy. A year after helping raise \$350,000 for charity during the inaugural UK alumni weekend, Calipari was the driving force behind the more than \$1 million that was donated to local and national organizations during the second annual alumni weekend, and then \$1.5 million in 2015.

With Rupp Arena under construction in 2016, Calipari held a celebrity softball game during the annual UK alumni weekend. That game, with the fantasy experience, raised approximately \$1.5 million for charity with matching funds, including more than \$450,000 that went to Louisiana flood relief efforts. Calipari was recently named head coach of the of hte 2017 USA Basketball Men's U19 World Cup

Team and will lead Team USA at the 2017 FIBA U19 World Championship in July in Cairo.

Author of five books, including the New York Times Best Seller "Players First: Coaching from the Inside Out," Calipari is a master of communication and maximizing talent. He lives by the motto that "it's never a matter of how far you have fallen, but instead it's about how high you bounce back."



BIOGRAPHICAL INFORMATION

Date of Birth: Feb. 10, 1959 | Wife: Ellen Children: Erin Sue, Megan Rae, Bradley Vincent

Education Clarion State (1982)

Head Coaching Experience

University of Massachusetts (1989-96) New Jersey Nets (NBA) (1997-99) University of Memphis (2001-09) University of Kentucky (2010-present)

COACHING AWARDS

• 2015 Naismith Memorial Basketball Hall of Fame Inductee

- 2015 AP National Coach of the Year
- 2015 Naismith National Coach of the Year
- 2015 NABC National Coach of the Year
- 2015 The Sporting News National Coach of the Year
- 2015 Adolph Rupp National Coach of the Year
- 2015 SEC Coach of the Year (AP/Coaches)
- 2015 USBWA District IV Coach of the Year
- 2012 Nell & John Wooden Coach of the Year Leadership Award
- 2012 Naismith National Coach of the Year Finalist
- 2012 SEC Coach of the Year (AP/Coaches)
- 2010 Adolph Rupp National Coach of the Year
- 2010 Naismith National Coach of the Year Finalist
- 2010 SEC Coach of the Year (AP)
- 2010 Sporting News SEC Coach of the Year
- 2010 Yahoo! Sports SEC Coach of the Year
- 2010 USBWA District IV Coach of the Year
- 2009 NABC National Co-Coach of the Year
- 2009 Sports Illustrated National Coach of the Year
- 2009 Phelan National Coach of the Year
- 2009 Iba National Coach of the Year Finalist
- 2009 C-USA Coach of the Year
- 2008 Naismith National Coach of the Year
- 2008 C-USA Coach of the Year
- 2008 Iba National Coach of the Year Finalist
- 2008 Phelan National Coach of the Year Finalist
- 2007 Phelan National Coach of the Year Finalist
- 2007 USBWA District IV Coach of the Year

• 2007 Basketball Times South Region Coach of the Year

- 2006 C-USA Coach of the Year
- 2004 NABC District 7 Coach of the Year
- 1996 Naismith National Coach of the Year
- 1996 NABC National Coach of the Year
- 1996 The Sporting News National Coach of the Year
- 1996 Atlantic 10 Coach of the Year
- 1995 Naismith National Coach of the Year Finalist
- 1994 Naismith National Coach of the Year Finalist
- 1994 Atlantic 10 Coach of the Year
- 1993 USBWA District I Coach of the Year
- 1993 Atlantic 10 Coach of the Year
- 1992 Eastern Basketball Coach of the Year

NCAA DIVISION I ACTIVE WINNINGEST COACHES

(On-Court By Percentage - Min. 10 yrs. at Division I level)

| NO. | COACH/TEAM | YRS. | PCT. |
|-----|------------------------|------|------|
| 1. | Mark Few/Gonzaga | 17 | .808 |
| 2. | Roy Williams/UNC | 28 | .789 |
| 3. | John Calipari/Kentucky | 24 | .780 |
| 4. | Mike Krzyzewski/Duke | 41 | .765 |
| 5. | Bill Self/Kansas | 23 | .759 |

*numbers going into the 2016-17 season

SINCE 2005-06 ...

Since the 2005-06 season, John Calipari's on-court record ranks him as the winningest coach. Totals through April 4, 2017.

| | Соасн | RECORD | |
|----|-----------------|---------|--|
| 1. | John Calipari | 386-67 | |
| 2. | Bill Self | 369-72 | |
| 3. | Mike Krzyzewski | 350-84 | |
| 4. | Roy Williams | 346-100 | |
| 5. | Mark Few | 344-76 | |

MISCELLANEOUS ON-COURT RECORDS

| Overall On-Court Record: | 694-193 (782) |
|----------------------------------|---------------|
| March/April Record: | 152-42 (.784) |
| NCAA Record: | 51-17 (.750) |
| Record in Conference Games: | 319-93 (.774) |
| Record in Conference Tournament: | 53-12 (.815) |

- Calipari owns the most single-season wins with 38, tying his own record (Memphis in '08 and UK in '12) in 2016 with 38 wins
- Calipari is one of two coaches (Roy Williams) in NCAA Division I history to have 400 or more wins in the first 16 years as a head coach. Calipari had 416 wins in his first 16 years
- Calipari is the winningest coach in NCAA Division I history for a five-year span with 173 victories (2008-12)
- Calipari is the first coach in NCAA Division I history to record five straight on-court 30-win seasons. Memphis hit the 30-win plateau from 2006-09
- Calipari is one of only two coaches (Rick Pitino) to lead three different schools to a Final Four
- Calipari is one of only three coaches (John Wooden, Mike Kzryzewski) to go to four Final Fours in five seasons
- Calipari started with a 54-0 record in Rupp Arena as head coach of the Wildcats
- Calipari has 28 players that have been chosen in the NBA Draft (21 first-round picks) over the last seven seasons
- Calipari has more wins (327) in a 10-year period (2006-15) than any other coach in college basketball history
- Calipari is the second-fastest Division I men's basketball coach to reach 200 victories at a single school, behind only LIU-Brooklyn's Claire Bee
- Calipari's 29 combined regular season and tournament league titles trail only Mark Few of Gonzaga for the most among active coaches

CAL IN CONFERENCE

| | CONFERENCE | Tournament | Conference |
|--------------------------------|---------------|---------------|-------------------|
| SEC COACHES | CHAMPIONSHIPS | Championships | Coach of the Year |
| Avery Johnson, Alabama | 0 | 0 | 0 |
| Mike Anderson, Arkansas | 1 | 1 | 1 |
| Bruce Pearl, Auburn | 7 | 2 | 7 |
| Michael White, Florida | 3 | 0 | 2 |
| Mark Fox, Georgia | 4 | 0 | 3 |
| John Calipari, Kentucky | 15 | 14 | 9 |
| Johnny Jones, LSU | 1 | 2 | 0 |
| Kim Anderson, Missouri | 6 | 4 | 2 |
| Andy Kennedy, Ole Miss | 0 | 1 | 2 |
| Ben Howland, Mississippi State | 7 | 5 | 3 |
| Frank Martin, South Carolina | 0 | 0 | 1 |
| Rick Barnes, Tennessee | 3 | 1 | 5 |
| Billy Kennedy, Texas A&M | 5 | 2 | 4 |
| Bryce Drew, Vanderbilt | 4 | 2 | 3 |
| TOTALS | 56 | 34 | 42 |

CALIPARI VS. ALL OPPONENTS

| 41.1 | |
|--------------------------|--|
| Alabama 13-3 | |
| Albany 1-0 | |
| Arizona 1-1 | |
| Arizona State 2-1 | |
| Arkansas 10-6 | |
| Arkansas-Little Rock 3-0 | |
| Arkansas-Pine Bluff 1-0 | |
| Arkansas State 4-0 | |
| Auburn | |
| Austin Peay 6-1 | |
| Baylor 1-2 | |
| Belmont 2-0 | |
| | |
| Boise State 1-0 | |
| Boston 7-1 | |
| Boston College 2-0 | |
| Bradley 1-0 | |
| Bucknell 1-0 | |
| Buffalo 2-0 | |
| BYU 1-0 | |
| Cal State Northridge 1-0 | |
| Canisius 1-0 | |
| Central Conn. St 2-0 | |
| Charlotte 2-3 | |
| Chattanooga 2-0 | |
| Christian Brothers 2-0 | |
| Cincinnati | |
| Cleveland State 4-0 | |
| | |
| | |
| Colorado 1-1 | |
| Colorado State 0-1 | |
| Columbia 1-0 | |
| Connecticut 2-5 | |
| Coppin State 1-0 | |
| Cornell 1-0 | |
| Dartmouth 1-0 | |
| Dayton 1-0 | |
| DePaul 4-2 | |
| Detroit 1-0 | |
| Drexel 2-0 | |
| Duke 1-2 | |
| | |
| | |
| East Carolina 7-0 | |
| East Tennessee State 3-0 | |
| Eastern Kentucky 3-0 | |
| Eastern Michigan 2-0 | |
| Fairfield 1-0 | |
| Florida 15-6 | |
| Florida State 1-1 | |
| Florida Tech 0-1 | |
| Fordham 5-0 | |
| | |

| ALL OFF ONLI |
|-----------------------|
| |
| Furman 1-0 |
| George Mason 1-0 |
| George Washington 8-9 |
| Georgetown 2-1 |
| Georgia 14-2 |
| Georgia Tech 1-1 |
| Gonzaga 4-0 |
| Grand Canyon 1-0 |
| Hampton 1-0 |
| Hartford 2-0 |
| Harvard1-0 |
| Hofstra 1-0 |
| Holy Cross 4-1 |
| Houston 16-3 |
| Howard 1-0 |
| Illinois 1-1 |
| Illinois State 1-0 |
| Indiana 3-2 |
| lowa0-1 |
| Iowa State 2-0 |
| Jackson State 2-0 |
| Kansas 3-5 |
| Kansas State 2-0 |
| Keene State 1-0 |
| Kentucky 2-4 |
| La Salle 3-0 |
| Lafayette (Pa.) 1-0 |
| Lamar 4-0 |
| LIU-Brooklyn 1-0 |
| Lipscomb 1-0 |
| Long Beach State 1-0 |
| Louisiana Tech 1-1 |
| Louisville 14-7 |
| Loyola 1-0 |
| Lowell 2-1 |
| LSU 10-2 |
| Manhattan 2-0 |
| Marist 2-0 |
| Marquette 3-1 |
| Marshall 6-0 |
| Maryland 5-3 |
| Massachusetts 1-0 |
| Memphis 1-0 |
| Miami (Fla.) 0-1 |
| Miami (Ohio) 2-0 |
| Michigan 1-0 |
| Michigan State 2-1 |
| Middle Tennessee 3-0 |
| Milwaukee 1-0 |

Mississippi State 11-0

| Mississippi Valley St | | -0 |
|----------------------------------|----|----------|
| Missouri | 7 | -2 |
| Montana State | | -0 |
| Morehead State | 2 | -0 |
| Murray State | 1 | -0 |
| Nevada | 1 | -0 |
| New Hampshire | | -0 |
| New Mexico | 1 | -0 |
| New Orleans | 1 | -0 |
| NJIT | 1 | -0 |
| North Carolina | | -3 |
| North Carolina State | 1 | -0 |
| North Texas | | -0 |
| Northeastern | 3 | -1 |
| Northern Kentucky | 2 | -0 |
| Northwestern State | 1 | -0 |
| Notre Dame | | -1 |
| Oakland | | |
| Ohio State | | |
| Oklahoma | | |
| Oklahoma State | | |
| Old Dominion | | |
| Ole Miss 1 | | |
| Oral Roberts | | -0 |
| Oregon State | | -0 |
| Pennsylvania | | |
| Penn State | | |
| Pepperdine | | |
| Pittsburgh | | |
| Portland | | |
| Princeton | | |
| Providence | | |
| Purdue | | |
| Radford | | |
| Rhode Island1 | | |
| Rice | | |
| Richmond | | |
| Rider | | |
| Robert Morris | | -0 -1 |
| | | |
| Rutgers 1 | | |
| Saint Louis Sam Houston State | | |
| | | |
| Samford | | |
| Santa Clara | | |
| Savannah State | 1 | -0 |
| Seton Hall | | |
| Siena | | |
| SMU | 7 | -0 |
| South Carolina 1 | 13 | -2 |

| S. Louisiana 3-0 | |
|------------------------|--|
| Southern Cal 2-0 | |
| Southern Miss 15-4 | |
| | |
| Southwest Texas St 1-0 | |
| St. Bonaventure 17-1 | |
| St. John's 1-0 | |
| St. Joseph's 15-5 | |
| St. Mary's 1-0 | |
| St. Peter's 1-0 | |
| Stanford | |
| | |
| Stephen F. Austin 1-0 | |
| Stony Brook 1-0 | |
| Syracuse 3-2 | |
| TCU7-1 | |
| Temple 13-11 | |
| Tennessee 14-7 | |
| Tennessee Tech 1-0 | |
| | |
| | |
| Texas A&M 7-2 | |
| Towson State 1-0 | |
| Tulane 16-0 | |
| Tulsa 11-1 | |
| UAB | |
| UCF | |
| UCLA 4-3 | |
| | |
| UNC Asheville 2-0 | |
| UNC Greensboro 1-0 | |
| UNC Wilmington 1-0 | |
| USF 10-1 | |
| Utah 1-1 | |
| UTEP 5-0 | |
| UT Arlington 3-0 | |
| UT Martin 5-0 | |
| Valparaiso 1-0 | |
| Vanderbilt | |
| | |
| Vermont 2-0 | |
| Villanova 2-0 | |
| Virginia0-1 | |
| Virginia Tech 2-0 | |
| Wake Forest 2-1 | |
| Washington 1-0 | |
| West Virginia 12-7 | |
| Western Kentucky 2-0 | |
| | |
| Wichita State 2-0 | |
| Winthrop 2-0 | |
| Wisconsin 1-1 | |
| Wofford 1-0 | |
| Wright State 1-0 | |
| Xavier | |
| Yale | |
| 1010 | |

South Connecticut 1-0

17

15

ā 8

8

8

15

12 12

мо Assi 16

11

Date



CAL ERA RECORDS

CALIPARI ERA SINGLE-GAME RECORDS

| MOST | POINTS | |
|------|--------|--|

| MOST POINTS | | | |
|-------------|----------------------------------|-----------|--|
| Pts. | Player vs. Opponent | Date | |
| 47 | Malik Monk vs. North Carolina | 12-17-16 | |
| 39 | De'Aaron Fox vs. UCLA | 3-24-17 | |
| 37 | Malik Monk vs. GEORGIA | 1-31-17 | |
| 35 | Jamal Murray vs. FLORIDA | 2-6-16 | |
| 35 | Terrence Jones vs. AUBURN | 1-11-11 | |
| 34 | Malik Monk at Ole Miss | 12-29-16 | |
| 33 | Malik Monk vs. FLORIDA | 2-25-17 | |
| 33 | Jamal Murray at Vanderbilt | 2-27-16 | |
| 33 | Jamal Murray vs. Ohio State | 12-19-15 | |
| 32 | Doron Lamb vs. WINTHROP | 12-22-10 | |
| 30 | Tyler Ulis vs. Texas A&M | 3-13-16 | |
| 30 | Brandon Knight vs. West Va. | 3-19-11 | |
| 29 | Julius Randle vs. BELMONT | 12-21-13 | |
| 29 | Terrence Jones vs. Oklahoma | 11-22-10 | |
| 29 | Eric Bledsoe vs. E. Tennessee St | . 3-18-10 | |
| 28 | De'Aaron Fox vs. Alabama | 3-11-17 | |
| 28 | Aaron Harrison vs. R. MORRIS | 11-17-13 | |
| 28 | Archie Goodwin vs. MOREHEAD | 011-21-12 | |
| 28 | Anthony Davis vs. VANDERBILT | 2-25-12 | |

28 Anthony Davis VS. VANDERBILI 2:25-12 Active: 47, Malik Monk vs. North Carolina, 12:17-16 SEC: 37, Malik Monk vs. GEORGIA, 1:31-17 Postseason: 39, De'Aaron Fox vs. UCLA, 3:24-17 SEC Tourney: 39, De'Aaron Fox vs. UCLA, 3:24-17 Rupp Arena: 37, Malik Monk vs. GEORGIA, 1:31-16 On the Road: 34, Malik Monk vs. GEORGIA, 1:31-17 On the Road: 34, Malik Monk vs. GEORGIA, 1:31-17 SEC Road: 34, Malik Monk vs. North Carolina, 12:17-16 SEC Road: 34, Malik Monk vs. North Carolina, 12:17-16 Sec Road: 34, Malik Monk vs. North Carolina, 12:17-16 Freshman: 47, Malik Monk vs. North Carolina, 12:17-16 Junior: 25, Derek Willis vs. TENNESSEE, 2:18-16 Senior: 25, Alex Poythress at Alabama, 1:19-16 Opener: 36, Tierence Jones vs. E. TENN. ST, 11:12:10 SEC Opener: 34, Malik Monk at Ole Mis, 12:29-16 **In some cases, the most recent occurrence is listed

MOST POINTS IN AN SEC GAME

| Pts. | Player vs. Opponent | Date |
|------|---------------------------------|----------|
| 37 | Malik Monk vs. GEORGIA | 1-31-17 |
| 35 | Jamal Murray vs. FLORIDA | 2-6-16 |
| 35 | Terrence Jones vs. AUBURN | 1-11-11 |
| 34 | Malik Monk at Ole Miss | 12-29-16 |
| 33 | Malik Monk vs. FLORIDA | 2-25-17 |
| 33 | Jamal Murray at Vanderbilt | 2-27-16 |
| 28 | Jamal Murray vs. TENNESSEE | 2-18-16 |
| 28 | Anthony Davis vs. VANDERBILT | 2-25-12 |
| 27 | Malik Monk vs. VANDERBILT | 2-28-17 |
| 27 | Malik Monk vs. SOUTH CAROLIN | 1-21-17 |
| 27 | De'Aaron Fox vs. ARKANSAS | 1-7-17 |
| 27 | Tyler Ulis at South Carolina | 2-13-16 |
| 27 | Terrence Jones at LSU | 1-28-12 |
| 27 | Anthony Davis vs. ARKANSAS | 1-17-12 |
| 27 | DeMarcus Cousins at S. Carolina | 1-26-10 |
| 26 | Malik Monk vs. TEXAS A&M | 1-3-17 |
| 26 | Jamal Murray at South Carolina | 2-13-16 |
| 26 | Aaron Harrison vs. OLE MISS | 1-6-15 |
| 26 | Andrew Harrison vs. TENNESSE | 1-18-14 |
| 26 | James Young vs. MISSISSIPPI ST. | 1-8-14 |
| 26 | Kyle Wiltjer at Ole Miss | 1-29-13 |
| 26 | Brandon Knight at Arkansas | 2-23-11 |
| | | |

MOST POINTS IN A HALF

| rts. | Flayer vs. Opponent | Date |
|------|---|------------|
| 30 | Malik Monk ² vs. FLORIDA | 2-25-17 |
| 27 | Malik Monk ¹ vs. North Carolina | 12-17-16 |
| 27 | Jamal Murray ² vs. Ohio State | 12-19-15 |
| 24 | De'Aaron Fox ² vs. UCLA | 3-24-17 |
| 24 | Malik Monk ¹ at Ole Miss | 12-29-16 |
| 23 | Malik Monk ² vs. GEORGIA | 1-31-17 |
| 23 | Julius Randle ² vs. Michigan St. | 11-12-13 |
| 22 | Terrence Jones ² vs. AUBURN | 1-11-11 |
| 22 | Eric Bledsoe ² vs. MOREHEAD S | T.11-13-09 |
| | 1 - First Half; 2 - Second Half | |
| | | |

MOST POINTS OFF THE BENCH

| | rts. | Player vs. Opponent | Date | |
|---|------|------------------------------|----------|--|
| 3 | 15 | Terrence Jones vs. AUBURN | 1-11-11 | |
| З | 12 | Doron Lamb vs. WINTHROP | 12-22-10 | |
| 2 | 7 | Malik Monk vs. VANDERBILT | 2-28-17 | |
| 2 | 6 | Kyle Wiltjer at Ole Miss | 1-29-13 | |
| 2 | 4 | Kyle Wiltjer vs. LOYOLA | 12-22-11 | |
| 2 | 4 | Doron Lamb at North Carolina | 12-4-10 | |
| 2 | 3 | Kyle Wiltjer vs. LIPSCOMB | 12-15-12 | |
| 2 | 20 | Doron Lamb at Ole Miss | 2-1-11 | |
| 2 | 20 | Doron Lamb vs. E. TENN.ST. | 11-12-10 | |
| | | | | |

MOST 3-POINTERS MADE

| 35 | Flayer vs. Opponent | Date |
|----|-------------------------------|----------|
| 8 | Malik Monk vs. North Carolina | 12-17-16 |
| 8 | Jamal Murray vs. FLORIDA | 2-6-16 |
| 8 | Eric Bledsoe vs. E. Tenn. St. | 3-18-10 |
| 7 | Malik Monk vs. GEORGIA | 1-31-17 |
| 7 | Malik Monk vs. Michigan St. | 11-15-16 |
| 7 | Derek Willis vs. TENNESSEE | 2-18-16 |
| 7 | Jamal Murray vs. Ohio State | 12-19-15 |
| 7 | Kyle Wiltjer vs. LIPSCOMB | 12-15-12 |
| 7 | Kyle Wiltjer vs. LAFAYETTE | 11-16-12 |
| 7 | Doron Lamb vs. WINTHROP | 12-22-10 |
| | | |

| MOST FREE THROWS | | | | |
|------------------|----------------------------------|------------|--|--|
| FTs | Player vs. Opponent | Date | | |
| 14 | Tyler Ulis at Arkansas | 1-21-16 | | |
| 13 | De'Aaron Fox vs. UCLA | 3-24-17 | | |
| 13 | Julius Randle at Ole Miss | 2-18-14 | | |
| 13 | Julius Randle vs. BELMONT | 12-21-13 | | |
| 12 | Tyler Ulis at Tennessee | 2-2-16 | | |
| 12 | Dakari Johnson vs. UT ARL. | 11-25-14 | | |
| 12 | Archie Goodwin at Ole Miss | 1-29-13 | | |
| 12 | Archie Goodwin vs. MOREHEADS | T.11-21-12 | | |
| 12 | Anthony Davis vs. LOUISVILLE | 12-31-11 | | |
| MOSTR | BOUNDS | | | |
| | | | | |
| Rebs | Player vs. Opponent | Date | | |
| 19 | M. Kidd-Gilchrist vs. LOUISVILLE | 12-31-11 | | |
| 18 | Bam Adebayo vs. NKU | 3-17-17 | | |
| 10 | Anthony Device CLIATT | 12 17 11 | | |

| | 17 21 11 |
|---------------------------------|-----------|
| Bam Adebayo vs. NKU | 3-17-17 |
| Anthony Davis vs. CHATT. | 12-17-11 |
| D. Cousins vs. LOUISVILLE | 1-2-10 |
| Patrick Patterson vs. RIDER | 11-21-09 |
| D. Cousins vs. SAM HOUSTON ST. | 11-19-09 |
| Terrence Jones vs. Notre Dame | 12-8-10 |
| Terrence Jones at Washington | 11-23-10 |
| Wenyen Gabriel vs. AUBURN | 1-14-17 |
| Julius Randle vs. LSU | 3-14-14 |
| Julius Randle vs. UNC ASHEVILL | E 11-8-13 |
| Nerlens Noel vs. BAYLOR | 12-1-12 |
| Anthony Davis vs. Kansas | 4-2-12 |
| Anthony Davis vs. LITTLE ROCK | 1-3-12 |
| Bam Adebayo vs. FLORIDA | 2-25-17 |
| Bam Adebayo at Missouri | 2-21-17 |
| Julius Randle vs. Kansas State | 3-21-14 |
| Julius Randle at South Carolina | 3-1-14 |
| Julius Randle vs. LSU | 2-22-14 |
| Julius Randle vs. CLEV. ST. | 11-25-13 |
| Julius Randle vs. R. MORRIS | 11-17-13 |
| Anthony Davis vs. ST. JOHN'S | 12-1-11 |
| Terrence Jones vs. UConn | 4-2-11 |
| DeMarcus Cousins vs. Tennesse | e 3-13-10 |
| | |

Active: 16, Wenyen Gabriel, vs. AUBURN, 1-14-17 SEC: 16, Wenyen Gabriel, vs. AUBURN, 1-14-17 Postseason: 18, Bam Adebayo, vs. NKU, 3-17-17 SEC Tourney: 18, Bam Adebayo, vs. NKU, 3-17-17 Rupp Arena: 19, M. Kidd-Gilchrist vs. IOUISVILLE, 12-31-11 On the Road: 17, Terrence Jones at Wash., 11-23-10 SEC Road: 15, Bam Adebayo at Missouri, 2-21-17 Ranked Opp.: 19, M. Kidd-Gilchrist vs. IOUISVILLE, 12-31-11 Sophomore: 14, Isaiah Briscoe at Tennessee, 1-24-17 Junior: 18, Patrick Patterson vs. RIDER, 11-23-01 Senior: 14, Josh Harrellson at Arkansa, 2-23-11 Opener: 16, Julius Randle vs. UNC ASHEVILLE, 11-8-13 SEC Opener: 12, W. Cauley-Stein vs. OLE MISS, 1-6-15 *In some cases, the most recent occurrence is listed

MOST OFFENSIVE REBOUNDS Rebs

| s | Player vs. Opponent | Date |
|---|-------------------------------|----------|
| | W. Cauley-Stein vs. ARKANSAS | 2-27-14 |
| | DeMarcus Cousins vs. OLE MISS | |
| | | 11-21-09 |
| | | 11-25-16 |
| | D. Johnson vs. GRAND CANYON | 11-14-14 |
| | D. Cousins vs. VANDERBILT | 1-30-10 |
| | Patrick Patterson at Indiana | 12-12-09 |
| | D. Cousins vs. S. HOUSTON ST. | 11-19-09 |

MOST DEFENSIVE REBOUNDS Reb

| 131 0 | EFENSIVE REDUCINDS | |
|--------------|--|--|
| s | Player vs. Opponent | Date |
| | Terrence Jones vs. Notre Dame | |
| | DeMarcus Cousins vs. LOUISVIL | LE 1-2-10 |
| | Anthony Davis vs. LSU | 3-9-12 |
| | M. Kidd-Gilchrist vs. LOUISVILLE | 12-31-11 |
| | Anthony Davis vs. CHATT. | 12-17-11 |
| | Terrence Jones vs. Washington | 11-23-10 |
| | Bam Adebayo vs. NKU | 3-17-17 |
| | Karl-Anthony Towns vs. GEORG | IA 2-3-15 |
| | Julius Randle vs. Kansas State | 3-21-14 |
| | Anthony Davis vs. Kansas | 4-2-12 |
| | Anthony Davis vs. Louisville | 3-31-12 |
| | A. Davis vs. ARKLITTLE ROCK | 1-3-12 |
| | | |
| | | |
| ST A | SSISTS | |
| OST A ts. | Player vs. Opponent | Date |
| | SSISTS Player vs. Opponent John Wall vs. HARTFORD | Date 12-29-09 |
| | Player vs. Opponent John Wall vs. HARTFORD Tyler Ulis vs. LSU | 12-29-09 3-5-16 |
| | Player vs. Opponent John Wall vs. HARTFORD Tyler Ulis vs. LSU John Wall vs. UNC Asheville | 12-29-09 3-5-16 11-30-09 |
| | Player vs. Opponent John Wall vs. HARTFORD Tyler Ulis vs. LSU John Wall vs. UNC Asheville De'Aaron Fox vs. SFA | 12-29-09 3-5-16 11-30-09 11-11-16 |
| | Player vs. Opponent John Wall vs. HARTFORD Tyler Ulis vs. LSU John Wall vs. UNC Asheville De'Aaron Fox vs. SFA Tyler Ulis at South Carolina | 12-29-09 3-5-16 11-30-09 11-11-16 2-13-16 |
| | Player vs. Opponent John Wali vs. HARTFORD Tyler Ulis vs. LSU John Wall vs. UNC Asheville De'Aaron Fox vs. SFA Tyler Ulis at South Carolina Isaiah Briscoe at Ole Miss | 12-29-09 3-5-16 11-30-09 11-11-16 2-13-16 12-29-16 |
| | Player vs. Opponent John Wall vs. HARTFORD Tyler Ulis vs. LSU John Wall vs. UNC Asheville De'Aaron Fox vs. SFA Tyler Ulis at South Carolina Isalah Briscoe at Ole Miss De'Aaron Fox vs. CLEVELAND ST. | 12-29-09 3-5-16 11-30-09 11-11-16 2-13-16 12-29-16 11-23-16 |
| | Player vs. Opponent John Wall vs. HARTFORD Tyler Ulis vs. LSU John Wall vs. UNC Asheville De'Aaron Fox vs. SFA Tyler Ulis at South Carolina Isaiah Briscoe at Ole Miss De'Aaron Fox vs. CLEVELAND ST. Tyler Ulis at Florida | 12-29-09 3-5-16 11-30-09 11-11-16 2-13-16 12-29-16 11-23-16 3-1-16 |
| | Player vs. Opponent John Wall vs. HARTFORD Tyler Ulis vs. LSU John Wall vs. UNC Asheville De'Aaron Fox vs. SFA Tyler Ulis at South Carolina Isalah Briscoe at Ole Miss De'Aaron Fox vs. CLEVELAND ST. Tyler Ulis at Florida Tyler Ulis at Texas A&M | $\begin{array}{c} 12\text{-}29\text{-}09\\ 3\text{-}5\text{-}16\\ 11\text{-}30\text{-}09\\ 11\text{-}11\text{-}16\\ 2\text{-}13\text{-}16\\ 12\text{-}29\text{-}16\\ 11\text{-}23\text{-}16\\ 3\text{-}1\text{-}16\\ 2\text{-}20\text{-}16 \end{array}$ |
| | Player vs. Opponent John Wall vs. HARTFORD Tyler Ulis vs. LSU John Wall vs. UNC Asheville De'Aaron Fox vs. SFA Tyler Ulis at South Carolina Isaiah Briscoe at Ole Miss De'Aaron Fox vs. CLEVELAND ST. Tyler Ulis at Florida Tyler Ulis at Florida Tyler Ulis vs. FLORIDA | $\begin{array}{c} 12\text{-}29\text{-}09\\ 3\text{-}5\text{-}16\\ 11\text{-}30\text{-}09\\ 11\text{-}11\text{-}16\\ 2\text{-}13\text{-}16\\ 12\text{-}29\text{-}16\\ 11\text{-}23\text{-}16\\ 3\text{-}1\text{-}16\\ 2\text{-}20\text{-}16\\ 2\text{-}6\text{-}16 \end{array}$ |
| | Player vs. Opponent John Wall vs. HARTFORD Tyler Ulis vs. LSU John Wall vs. UNC Asheville De'Aaron Fox vs. SFA Tyler Ulis at South Carolina Isalah Briscoe at Ole Miss De'Aaron Fox vs. CLEVELAND ST. Tyler Ulis at Florida Tyler Ulis at Texas A&M | $\begin{array}{c} 12\text{-}29\text{-}09\\ 3\text{-}5\text{-}16\\ 11\text{-}30\text{-}09\\ 11\text{-}11\text{-}16\\ 2\text{-}13\text{-}16\\ 12\text{-}29\text{-}16\\ 11\text{-}23\text{-}16\\ 3\text{-}1\text{-}16\\ 2\text{-}20\text{-}16 \end{array}$ |

Active: 12, De'Aaron Fox vs. SFA, 11-11-16 SEC: 14, Tyler Ulis vs. LSU, 3-5-16 Postseason: 11, J. Wall vs. E. Tennessee State, 3-18-10 SEC Tourney: 9, Andrew Harrison vs. Georgia, 3-15-14 NCAA Tourney: 11, J. Wall vs. E. Tennessee St., 3-18-10 Rupp Arena: 16, John Wall vs. HARTFORD, 12-29-09 On the Road: 12, Tyler Ulis, at South Carolina, 2-13-16 SEC Road: 12, Tyler Ulis, at South Carolina, 2-13-16 Freshman: 16, John Wall vs. HARTFORD, 12-29-09 Sophomore: 14. Tyler Ulis, vs. Stu: 3-5-16 Sophomore: 14, Tyler Ulls vs. LSU, 3-5-16 Junior: 9, DeAndre Liggins vs. WINTHROP, 12-22-10 Senior: 10, Julius Mays vs. LAFAYETE, 11-16-12 Opener: 12, De'Aaron Fox vs. SFA, 11-11-16 SEC Opener: 11, Isaiah Briscoe at Ole Miss, 12-29-16 *In some cases, the most recent occurrence is listed

| MOST POINTS-REBOUNDS-ASSISTS | | | |
|------------------------------|----------------------------------|-----------|--|
| P-R-A | Player vs. Opponent | Date | |
| 49 (47-0-2) | Malik Monk vs. UNC | 12-17-16 | |
| 47 (27-17-3) | T. Jones vs. Notre Dame | 12-8-10 | |
| 46 (39-3-4) | De'Aaron Fox vs. UCLA | 3-24-17 | |
| 45 (29-13-3) | T. Jones vs. Oklahoma | 11-22-10 | |
| 45 (27-18-0) | D. Cousins vs. S. HOUSTON | 11-19-09 | |
| 44 (24-19-1) | M. Kidd-Gilchrist vs. LOUISVILLE | 12-31-11 | |
| 43 (33-9-2) | Jamal Murray at Vanderbilt | 2-27-16 | |
| 43 (35-8-0) | Terrence Jones vs. AUBURN | 1-11-11 | |
| 42 (33-4-5) | Malik Monk vs. FLORIDA | 2-25-17 | |
| 42 (23-11-8) | Isaiah Briscoe vs. GEORGIA | 1-31-17 | |
| 42 (35-6-1) | Jamal Murray vs. FLORIDA | 2-6-16 | |
| 41 (37-3-1) | Malik Monk vs. GEORGIA | 1-31-17 | |
| 41 (34-6-1) | Malik Monk at Ole Miss | 12-29-16 | |
| 41 (26-10-5) | J. Young vs. MISSISSIPPI STA | TE 1-8-14 | |
| 41 (27-13-1) | J. Randle vs. Michigan State | 11-12-13 | |
| 41 (27-14-0) | A. Davis vs. ARKANSAS | 1-17-12 | |

MOST MINUTES WITHOUT A TURNOVER

| WIGST WINDTES WITHOUT A TORNOVER | | | |
|----------------------------------|------------------------------------|----------|--|
| Mins. | Player vs. Opponent | Date | |
| 44 | Darius Miller at Arkansas | 2-23-11 | |
| 41 | Aaron Harrison vs. LSU | 2-22-14 | |
| 40 | Tyler Ulis vs. Duke | 11-17-15 | |
| 40 | Aaron Harrison vs. OLE MISS | 1-6-15 | |
| 40 | Alex Poythress vs. MISSOURI | 2-23-13 | |
| 39 | Nerlens Noel vs. TEXAS A&M | 1-12-13 | |
| 39 | Ryan Harrow at Louisville | 12-29-12 | |
| 39 | Anthony Davis vs. ALABAMA | 1-21-12 | |
| 39 | M. Kidd-Gilchrist vs. LOUISVILLE | 12-31-11 | |
| 38 | Aaron Harrison at LSU | 1-28-14 | |
| 38 | P. Patterson vs. Mississippi State | 3-14-10 | |
| | | | |

MOST BLOCKED SHOTS Blks 12

9

ā

8

8

| Player vs. Opponent | Date | |
|------------------------------------|-----------|---|
| Nerlens Noel at Ole Miss | 1-29-13 | - |
| W. Cauley-Stein vs. BOISE STATE | | |
| Willie Cauley-Stein vs. Providence | e 12-1-13 | |
| Nerlens Noel at Alabama | 1-22-13 | |
| Anthony Davis at South Carolina | 2-4-12 | |
| Anthony Davis vs. ST. JOHN'S | 12-1-11 | |
| K. Towns vs. VANDERBILT | 1-20-15 | |
| W. Cauley-Stein vs. E. MICHIGAN | 11-27-13 | |
| Willie Cauley-Stein vs. MISSOURI | 2-23-13 | |
| Nerlens Noel at Auburn | 1-19-13 | |
| Nerlens Noel vs. TEXAS A&M | 1-12-13 | |
| Nerlens Noel vs. LIPSCOMB | 12-15-12 | |
| Nerlens Noel vs. PORTLAND | 12-8-12 | |
| A. Davis vs. Western Kentucky | 3-15-12 | |
| Anthony Davis at Vanderbilt | 2-11-12 | |
| Anthony Davis vs. TENNESSEE | 1-31-12 | |
| Anthony Davis vs. ARKANSAS | 1-17-12 | |
| A. Davis vs. SOUTH CAROLINA | 1-7-12 | |
| Anthony Davis vs. Kansas | 11-15-11 | |

Active: 4, Derek Willis vs. Georgia, 3-10-17 SEC: 12, Nerlens Noel at Ole Miss, 1-29-13 Postseason: 7, A. Davis vs. Western Kentucky, 3-15-12 SEC Tourney: 6, Anthony Davis vs. LSU, 3-11-12 NCAA Tourney: 7, A. Davis vs. Western Kent., 3-15-12 Rupp Arena: 9, W. Cauley-Stein vs. BOISE ST, 12-10-13 On the Road: 12, Nerlens Noel at Ole Miss, 1-29-13 Or the Road: 12, Nerlens Noel at Ole Miss, 1-29-13 On the Road: 12, Nerlens Noel at Ole Miss, 1-29-13 SEC Road: 12, Nerlens Noel at Ole Miss, 1-29-13 Ranked Opp.: 12, Nerlens Noel at Ole Miss, 1-29-13 Freshman: 12, Nerlens Noel at Ole Miss, 1-29-13 Sophomore: 9, W. Cauley-Stein vs. BOISE ST, 12-10-13 Junior: 4, Willie Cauley-Stein vs. ARKANSAS, 2-28-15 Senior: 6, Josh Harrellson vs. PENN, 1-3-11 Opener: 5, Anthony Davis vs. MARIST, 11-11-11 SEC Opener: 7, A. Davis vs. SOUTH CAROLINA, 1-7-12 **In some cases, the most recent occurrence is listed

MOST STEALS **S** 6

6 6 6

5

5

| tls. | Player vs. OpponentDate | |
|------|---------------------------------|----------|
| | Tyler Ulis vs. OLE MISS | 1-2-16 |
| | Willie Cauley-Stein vs. GEORGIA | 1-25-14 |
| | Nerlens Noel vs. BAYLOR | 12-1-12 |
| | John Wall vs. UConn | 12-9-09 |
| | John Wall vs. UNC Asheville | 11-30-09 |
| | Malik Monk vs. UCLA | 12-3-16 |
| | Aaron Harrison vs. ARKANSAS | 2-28-15 |
| | Willie Cauley-Stein vs. Texas | 12-5-14 |
| | DeAndre Liggins vs. TENNESSEE | 2-8-11 |
| | Darius Miller at Portland | 11-19-10 |

Active: 5, Malik Monk vs. UCLA, 12-3-16 SEC: 6, Tyler Ulis vs. OLE MISS, 1-2-16 Postseason: 5, John Wall vs. Mississippi State, 3-14-10 SEC Tourney: 5, John Wall vs. Mississippi State, 3-14-10 NCAA Tourney: 4, An. Harrison vs. W. Virginia, 3-26-15 Rupp Arena: 6, Tyler Ulis vs. OLE MISS, 1-2-16 On the Road: 5, Darius Miller at Portland, 11-19-10 SEC Road: 3, Fox/Monk at Ole Miss, 12-29-16 Ranked Opp.: 5, Malik Monk vs. UCLA, 12-3-16 Freshman: 6, Nerlens Noel vs. BAYLOR, 12-1-12 Sophomore: 6, Tyler Ulis vs. OLE MISS, 1-2-16 Junior: 5, Willie Cauley-Stein vs. TEXS, 12-5-14 Senior: 4, Dominique Hawkins vs. Arkansas, 3-12-17 Opener: 4, Aaron Harrison vs. UNC ASHEVILLE, 11-8-13 SEC Opener: 6, Tyler Ulis vs. OLE MISS, 1-2-16 **SEC Opener:** 6, Tyler Ulis vs. OLE MISS, 1-2-16 **In some cases, the most recent occurrence is listed

SEASON MILESTONES

450 POINTS/225 REBOUNDS

| Player | Year | Pts | Reb |
|------------------------|------|-----|-----|
| Bam Adebayo | 2017 | 494 | 304 |
| Julius Randle | 2014 | 599 | 417 |
| Anthony Davis | 2012 | 567 | 415 |
| Terrence Jones | 2012 | 469 | 272 |
| Michael Kidd-Gilchrist | 2012 | 476 | 297 |
| Terrence Jones | 2011 | 595 | 336 |
| DeMarcus Cousins | 2010 | 575 | 376 |
| Patrick Patterson | 2010 | 544 | 283 |

300 POINTS/100 ASSISTS

| Year | Pts | Asst |
|------|--|---|
| 2017 | 601 | 165 |
| 2017 | 437 | 151 |
| 2016 | 326 | 107 |
| 2016 | 606 | 246 |
| 2015 | 364 | 139 |
| 2014 | 434 | 159 |
| 2012 | 401 | 191 |
| 2011 | 657 | 159 |
| 2010 | 419 | 107 |
| 2010 | 616 | 241 |
| | 2017 2017 2016 2016 2015 2014 2012 2011 2010 | 2017 601 2017 437 2016 326 2015 364 2014 434 2012 401 2011 657 2010 419 |

300 POINTS/100 REBOUNDS/ 75 4551575

| 75 A331313 | | | | |
|------------------------|------|-----|-----|------|
| Player | Year | Pts | Reb | Asst |
| De'Aaron Fox | 2017 | 601 | 143 | 165 |
| Isaiah Briscoe | 2017 | 437 | 195 | 151 |
| Isaiah Briscoe | 2016 | 326 | 181 | 107 |
| Jamal Murray | 2016 | 720 | 186 | 79 |
| Tyler Ulis | 2016 | 606 | 105 | 246 |
| Andrew Harrison | 2014 | 434 | 126 | 159 |
| Archie Goodwin | 2013 | 466 | 152 | 88 |
| Michael Kidd-Gilchrist | 2012 | 476 | 297 | 75 |
| Darius Miller | 2012 | 397 | 110 | 82 |
| Marquis Teague | 2012 | 401 | 101 | 191 |
| Terrence Jones | 2011 | 595 | 336 | 75 |
| Brandon Knight | 2011 | 657 | 153 | 159 |
| Eric Bledsoe | 2010 | 419 | 114 | 107 |
| John Wall | 2010 | 616 | 159 | 241 |

300 POINTS/200 REBOUNDS/

| | | C | |
|--|--|---|--|
| | | | |
| | | | |

| SU BLUCKS | | | | |
|---------------------|------|-----|-----|-----|
| Player | Year | Pts | Reb | Blk |
| Bam Adebayo | 2017 | 494 | 304 | 57 |
| Willie Cauley-Stein | 2015 | 349 | 251 | 67 |
| Karl-Anthony Towns | 2015 | 401 | 261 | 88 |
| Anthony Davis | 2012 | 567 | 415 | 186 |
| Terrence Jones | 2012 | 469 | 272 | 68 |
| Terrence Jones | 2011 | 595 | 336 | 72 |
| DeMarcus Cousins | 2010 | 575 | 376 | 67 |
| Patrick Patterson | 2010 | 544 | 283 | 51 |
| | | | | |

200 REBOUNDS/50 BLOCKS/

| ZJ JIEALJ | | | | |
|---------------------|------|-----|-----|-----|
| Player | Year | Reb | Blk | Stl |
| Bam Adebayo | 2017 | 304 | 57 | 26 |
| Willie Cauley-Stein | 2015 | 251 | 67 | 47 |
| Willie Cauley-Stein | 2014 | 225 | 106 | 44 |
| Nerlens Noel | 2013 | 227 | 106 | 50 |
| Anthony Davis | 2012 | 415 | 186 | 54 |
| Terrence Jones | 2012 | 272 | 68 | 49 |
| Josh Harrellson | 2011 | 329 | 57 | 35 |
| Terrence Jones | 2011 | 336 | 72 | 43 |
| DeMarcus Cousins | 2010 | 376 | 67 | 37 |
| Patrick Patterson | 2010 | 283 | 51 | 27 |



CAL ERA RECORDS

CALIPARI ERA TEAM SINGLE-GAME RECORDS

| MOST POII Pts.(Score) | NTS Opp. Date | 87 (87-7 86 (86-5 |
|--|--|---|
| 115 (115-69) 111 (111-76) | vs. Arizona State 11-28-16 | MOST Pts. |
| 110 (110-75) | UT MARTIN 11-25-16 AUBURN 2-21-15 MARIST 11-11-11 | 63 ² 63 ² |
| 105 (105-76) 104 (104-75) | UT ARLINGTON 11-19-13 LIU BROOKLYN 11-23-12 HARTFORD 12-29-09 | 60 ¹ 58 ¹ |
| 104 (104-61) 103 (103-100) | HARTFORD 12-29-09 vs. North Carolina 12-17-16 | 58 ² 58 ² |
| 102 (102-90) 102 (102-92) | vs. North Carolina 12-17-16 vs. Indiana 3-23-12 SAM HOUSTON ST. 11-19-09 | 57 ² 57 ¹ |
| | NTS IN A LOSS Opp. Date | 57 ¹ 56 ² 56 ¹ |
| 92 (97-92) 85 (85-87) | UCLA 12-3-16 at Arkansas 1-14-14 | 56 ¹ 56 ¹ |
| 84 (90-84) 82 (87-82) | at Kansas 1-30-16 at LSU 1-28-14 | ¹ - First |
| 80 (82-80) 77 (79-77) | at Tennessee 1-24-17 at Texas A&M 2-20-16 | FEWE |
| 77 (87-77) 77 (77-82) | at UCLA 12-3-15 at North Carolina 12-14-13 | Pts.(Sco 48 (48-6 50 (50-6 |
| 77 (77-80) 76 (76-77) | at UCLA 12-3-15 at North Carolina 12-14-13 at Louisville 12-19-12 at Arkansas 2-23-11 | 50 (50-6 52 (52-6 54 (54-6 |
| MOST POI RANKED T | NTS IN A WIN OVER AP EAM | 55 (55-4 55 (55-5 55 (55-6 |
| Pts.(Score) 103 (103-100) | | 55 (55-5 56 (56-4 |
| 102 (102-90) 87 (87-74) | vs. Indiana 3-23-12 at Ole Miss 1-29-13 | 56 (56-4 |
| 86 (86-75) 85 (85-69) | vs. UCLA 3-24-17 SOUTH CAROLINA 1-21-17 | FEWE |
| 85 (85-75) 85 (85-72) | OLE MISS 2-2-10 VANDERBILT 1-30-10 | Pts.(Sco 55 (55-4 56 (56-4 56 (56-4 |
| 84 (84-67) 84 (84-70) | ARKANSAS 2-28-15 NORTH CAROLINA 12-13-14 | 56 (56-4 57 (57-4 |
| 82 (82-77) 82 (82-70) | vs. Texas A&M 3-13-16 vs. Baylor 3-25-12 | 58 (58-5 58 (58-3 |
| | AT NEUTRAL SITE Opp. Date | 58 (58-4 58 (58-5 |
| 115 (115-69) | vs. Arizona State 11-28-16 | 59 (59-5 60 (60-5 60 (60-5 |
| 102 (102-90) 100 (100-71) | vs. North Carolina 12-17-16 vs. Indiana 3-23-12 vs. East Tennessee St. 3-18-10 vs. Hofstra 12-11-16 vs. Hofstra 12-10-00 | FEWE |
| 94 (94-57) | VS. UNC ASNEVIIIE 11-30-09 | Pts.(Sco 48 (48-6 |
| 93 (93-80) 91 (91-67) | vs. Georgia 3-12-16 vs. Auburn 3-14-15 | 54 (54-6 |
| 90 (90-60) 87 (87-71) | vs. Auburn 3-14-15 vs. Wake Forest 3-20-10 vs. Iowa State 3-17-12 | 56 (56-4 59 (59-5 |
| Pts (Score) | . IN NCAA TOURNEY Opp. Date | 60 (60-6 60 (60-5 |
| 102 (102-90) 100 (100-71) 90 (90-60) | vc Indiana 2 22 12 | 62 (62-6 62 (62-6 62 (62-4 |
| 87 (87-71) | vs. Wake Forest 3-20-10 vs. Iowa State 3-17-12 | 62 (62-5 |
| 86 (86-75) 85 (85-57) | vs. UCLA 3-24-17 vs. Stony Brook 3-17-16 | FEWE TOUR |
| 82 (82-70) 81 (81-66) 79 (79-70) | vs. Baylor 3-25-12 vs. Western Kentuckv3-15-12 | Pts.(Sco 54 (54-6 |
| 79 (79-70) 79 (79-56) | vs. NKU 3-17-17 vs. Hampton 3-19-15 | 55 (55-5 56 (56-4 59 (59-5 |
| Pts.(Score) | . IN SEC TOURNEY Opp. Date | 62 (62-6 |
| 93 (93-80) 91 (91-67) | vs. Georgia 3-12-16 vs. Auburn 3-14-15 | 62 (62-4 64 (64-7 64 (64-5 |
| 85 (85-59) 85 (85-67) | vs. Alabama 3-11-16 vs. LSU 3-14-14 | 65 (65-6 |
| 82 (82-65) 82 (82-77) | vs. Arkansas 3-12-17 vs. Texas A&M 3-13-16 | 67 (67-7 67 (67-5 |
| 79 (79-74) 78 (78-63) | vs. Alabama 3-11-17 vs. Arkansas 3-15-15 | FEWE |
| 75 (75-66) 75 (75-74) | vs. Ole Miss 3-11-11 vs. Miss. State 3-14-10 | Pts.(Sco 48 (48-6 |
| Pts.(Score) | IN RUPP ARENA WIN Opp. Date UT MARTIN 11-25-16 | 60 (60-6 60 (60-5 64 (64-4 |
| 111 (111-76) 110 (110-75) | AUBURN 2-21-15 | 64 (64-7 70 (70-5 |
| 108 (108-58) 105 (105-76) | MARIST 11-11-11 UT ARLINGTON 11-19-13 | 70 (70-5 71 (71-6 |
| 104 (104-75) 104 (104-61) | LIU BROOKLYN 11-23-12 HARTFORD 12-29-09 SAM HOUSTON ST. 11-19-09 | 72 (72-5 |
| 102 (102-92) 101 (101-70 | CLEVELAND STATE 11-23-16 | FEWE Pts.(Sco |
| 101 (101-49) 101 (101-70) | LAFAYETTE 11-16-12 ARKANSAS 1-23-10 | 55 (55-6 56 (56-4 |
| Pts.(Score) | IN ROAD GAME WIN Opp. Date | 58 (58-3 61 (61-5 |
| 99 (99-76) 90 (90-73) | at Ole Miss 12-29-16 at Indiana 12-12-09 at South Carolina 212 16 | |
| 89 (89-62) 89 (89-77) | at South Carolina 2-13-16 at Florida 1-12-10 | |
| 88 (88-81) 88 (88-79) 87 (87 81) | at Mississippi St. 1-17-17 at Florida 3-1-16 at Vanderbilt 10-17 | |
| 87 (87-81) | at Vanderbilt 1-10-17 | |

| 87 (87-74) 86 (86-52) | at Ole Miss at South Carolina | 1-29-13 2-4-12 | FEW Pts.(S |
|--|---|--|--|
| MOST POII | NTS IN A HALF | Date | 50 (50 52 (52 |
| 3 ² | Opp. UT ARLINGTON MARIST | 11-19-13 | _ 55 (5) |
| 3 ² | MARIST | 11-11-11 | 55 (5) 57 (5) |
| 50 ¹ | at Ole Miss | 12-29-16 | 57 (5 |
| 8 ¹ | vs. Arizona State | 11-28-16 | 58 (58 |
| 8 ² | UT MARTIN | 11-25-16 | 58 (58 |
| 8 ² | AUBURN | 2-21-15 | 58 (58 |
| 7 ² | vs. Arizona State | 11-28-16 | 58 (58 |
| 7 ¹ | ARKANSAS | 1-23-10 | 20 (20 |
| 5 7 ¹ | HARTFORD | 12-29-09 | FEW |
| 6 ² | ARKANSAS | 1-7-17 | Pts. |
| 6 ¹ | vs. North Carolina | 12-17-16 | 19 ² |
| 6 ¹ | CLEVELAND STATE | | 21 ¹ |
| 6 ¹ | DREXEL | 12-21-09 | 22 ¹ |
| - First Half; ² - | Second Half | | 22 ² |
| | | | 22 ¹ |
| EWEST PC | | Data | 23 ¹ |
| Pts.(Score) 8 (48-64) | Opp. vs. Vanderbilt | Date 3-15-13 | _ 23 ² |
| 10 (40-04) | | 3-13-13 | 23 ¹ |
| 60 (50-64) 52 (52-69) | at Notre Dame | 11-29-12 | 23 ² |
| 52 (52-69) 54 (54-60) | at Florida vs. UConn | 2-12-13 4-7-14 | 23 ¹ |
| 55 (55-48) | ALABAMA | 3-4-14 | 1 - Firs |
| 5 (55-59) | at Alabama | 1-22-13 | |
| 5 (55-64) | BAYLOR | 12-1-12 | MO |
| 5 (55-56) | vs. UConn | 4-2-11 | FGs. |
| 6 (56-49) | vs. Kansas State | 3-21-14 | 46 |
| 6 (56-46) | COLUMBIA | 12-10-14 | 44 44 |
| (50 40) | COLONIDIN | 12 10 14 | 44 |
| EWEST PC | DINTS IN A WI | N | 42 41 |
| ts.(Score) | Орр. | Date | 41 |
| 5 (55-48) | ALABAMA | 3-4-14 | 40 |
| 6 (56-49) | vs. Kansas State | 3-21-14 | 40 |
| 55 (55-48) 66 (56-49) 66 (56-46) | COLUMBIA | 12-10-14 | 38 |
| 57 (57-44) | at Georgia | 1-24-12 | 38 |
| 8 (58-50) | at Georgia at Louisville | 12-27-14 | 38 |
| 8 (58-38) | PROVIDENCE | 11-30-14 | |
| 68 (58-43) | at South Carolina | 1-24-14 | FEW |
| 8 (58-56) | at Vanderbilt | 2-20-10 | FGs. |
| 9 (59-57) | vs. Princeton | 3-1-11 | 14 |
| 60 (60-58) | at Vanderbilt | 1-10-13 | 16 |
| 60 (60-51) | vs. LSU | 3-9-12 | 17 |
| FW/FST DT | S. AT NEUTRA | ISITE | 17 |
| rts.(Score) | Onn | Date | 18 |
| 8 (48-64) | Opp. vs. Vanderbilt | 3-15-13 | _ 18 18 |
| 4 (54-60) | vs. UConn | 4-7-14 | 18 |
| 5 (55-56) | vs. UConn | | |
| 05 (55-50) | vs. ucuini | 4-2-11 | 18 |
| i6 (56-49) | vs. Kansas State | 4-2-11 3-21-14 | 18 18 |
| i6 (56-49) i9 (59-57) | | 3-21-14 | 18 18 |
| 66 (56-49) 99 (59-57) 60 (60-61) | vs. Kansas State vs. Princeton vs. Florida | 3-21-14 3-17-11 3-16-14 | |
| 66 (56-49) 69 (59-57) 60 (60-61) 60 (60-51) | vs. Kansas State vs. Princeton vs. Florida vs. LSU | 3-21-14 3-17-11 3-16-14 3-9-12 | 18 |
| 66 (56-49) 69 (59-57) 60 (60-61) 60 (60-51) 62 (62-67) | vs. Kansas State vs. Princeton vs. Florida vs. LSU vs. Baylor | 3-21-14 3-17-11 3-16-14 3-9-12 12-6-13 | 18 MO |
| 66 (56-49) 69 (59-57) 60 (60-61) 60 (60-51) 62 (62-67) 62 (62-60) | vs. Kansas State vs. Princeton vs. Florida vs. LSU vs. Baylor vs. Ohio State | 3-21-14 3-17-11 3-16-14 3-9-12 12-6-13 3-25-11 | 18 MO FGs. |
| i6 (56-49) i9 (59-57) i0 (60-61) i0 (60-51) i2 (62-67) i2 (62-60) i2 (62-45) | vs. Kansas State vs. Princeton vs. Florida vs. LSU vs. Baylor vs. Ohio State vs. Cornell | 3-21-14 3-17-11 3-16-14 3-9-12 12-6-13 3-25-11 3-25-10 | 18 FGs. 84 80 77 |
| 66 (56-49) 69 (59-57) 60 (60-61) 60 (60-51) 62 (62-67) 62 (62-60) | vs. Kansas State vs. Princeton vs. Florida vs. LSU vs. Baylor vs. Ohio State | 3-21-14 3-17-11 3-16-14 3-9-12 12-6-13 3-25-11 3-25-10 | 18 FGs. 84 80 77 76 |
| 66 (56-49) 99 (59-57) 90 (60-61) 90 (60-51) 92 (62-67) 92 (62-60) 92 (62-45) 92 (62-52) | vs. Kansas State vs. Princeton vs. Florida vs. LSU vs. Baylor vs. Ohio State vs. Cornell vs. Old Dominion | 3-21-14 3-17-11 3-16-14 3-9-12 12-6-13 3-25-11 3-25-10 11-20-11 | 18 FGs. 84 80 77 76 75 |
| 66 (56-49) 99 (59-57) 60 (60-61) 50 (60-51) 52 (62-67) 52 (62-60) 52 (62-45) 52 (62-52) FEWEST PC | vs. Kansas State vs. Princeton vs. Florida vs. LSU vs. Baylor vs. Ohio State vs. Cornell | 3-21-14 3-17-11 3-16-14 3-9-12 12-6-13 3-25-11 3-25-10 11-20-11 | 18 FGs. 84 80 77 76 75 74 |
| 66 (56-49) 69 (59-57) 60 (60-61) 60 (60-51) 62 (62-67) 62 (62-60) 62 (62-60) 62 (62-52) EWEST PC FOURNEY | vs. Kansas State vs. Princeton vs. Florida vs. LSU vs. Baylor vs. Ohio State vs. Cornell vs. Old Dominion | 3-21-14 3-17-11 3-16-14 3-9-12 12-6-13 3-25-11 3-25-10 11-20-11 | 18 FGs. 84 80 77 76 75 74 74 |
| 66 (56-49) 99 (59-57) 00 (60-61) 10 (60-51) 12 (62-67) 12 (62-60) 12 (62-45) 12 (62-52) FEWEST PC FOURNEY ToURNEY | vs. Kansas State vs. Princeton vs. Florida vs. LSU vs. Baylor vs. Ohio State vs. Cornell vs. Old Dominion | 3-21-14 3-17-11 3-16-14 3-9-12 12-6-13 3-25-11 3-25-10 11-20-11 | 18 FGs. 84 80 77 76 75 74 |
| 66 (56-49) 99 (59-57) 90 (60-61) 90 (60-51) 92 (62-67) 92 (62-60) 92 (62-45) 92 (62-52) EWEST PC FOURNEY Pts.(Score) 46 (54-60) | vs. Kansas State vs. Princeton vs. Florida vs. LSU vs. Baylor vs. Ohio State vs. Ornell vs. Old Dominion DINTS IN NCA/ Opp. vs. UConn | 3-21-14 3-17-11 3-16-14 3-9-12 12-6-13 3-25-11 3-25-10 11-20-11 A Date 4-7-14 | 18 FGs. 84 80 77 76 75 74 74 74 |
| 66 (56-49) 99 (59-57) 90 (60-61) 90 (60-51) 92 (62-67) 92 (62-60) 92 (62-45) 92 (62-52) EWEST PC FOURNEY Pts.(Score) 46 (54-60) | vs. Kansas State vs. Princeton vs. Florida vs. ISU vs. Baylor vs. Ohio State vs. Ohio State vs. Old Dominion DINTS IN NCA/ Opp. vs. UConn vs. UConn vs. UConn | 3-21-14 3-17-11 3-16-14 3-9-12 12-6-13 3-25-11 3-25-10 11-20-11 A Date 4-7-14 4-2-11 | 18 MO FGs. 84 80 77 76 75 74 74 74 FEW |
| 66 (56-49) 99 (59-57) 90 (60-61) 90 (60-51) 92 (62-67) 92 (62-60) 92 (62-45) 92 (62-52) EWEST PC FOURNEY Pts.(Score) 46 (54-60) | vs. Kansas State vs. Princeton vs. Florida vs. LSU vs. Baylor vs. Ohio State vs. Ornell vs. Old Dominion DINTS IN NCA/ Opp. vs. UConn | 3-21-14 3-17-11 3-16-14 3-9-12 12-6-13 3-25-11 3-25-10 11-20-11 A Date 4-7-14 | 18 MO <u>FGs.</u> 84 80 77 76 75 74 74 74 FEW FGs. |
| 66 (56-49) 99 (59-57) 00 (60-61) 10 (60-51) 12 (62-67) 12 (62-60) 12 (62-45) 12 (62-52) FEWEST PC FOURNEY ToURNEY | vs. Kansas State vs. Princeton vs. Florida vs. LSU vs. Ohio State vs. Ohio State vs. Ohio State vs. Old Dominion DINTS IN NCA/ Opp. vs. UConn vs. UConn vs. Kansas State | 3-21-14 3-17-11 3-16-14 3-9-12 12-6-13 3-25-10 11-20-11 A Date 4-7-14 4-2-11 3-21-14 | 18 MO FGs. 84 80 77 76 75 74 74 74 FEW FGs. 39 |
| 66 (56-49) 99 (59-57) 30 (60-61) 30 (60-51) 32 (62-60) 32 (62-60) 32 (62-45) 32 (62-245) 32 (62-52) FEWEST PC FOURNEY 74 (54-60) 74 (54-60) 75 (55-56) 36 (56-49) 39 (59-57) | vs. Kansas State vs. Princeton vs. Florida vs. LSU vs. Baylor vs. Ohio State vs. Ohio State vs. Old Dominion DINTS IN NCA/ Opp. vs. UConn vs. UConn vs. Kansas State vs. Princeton | 3-21-14 3-17-11 3-16-14 3-9-12 12-6-13 3-25-10 11-20-11 A Date 4-7-14 4-2-11 3-21-14 3-17-11 | 18 FGs. 84 80 77 76 75 74 74 74 FE W FGs. 39 40 |
| i6 (56-49) i9 (59-57) i0 (60-61) i0 (60-61) i2 (62-60) i2 (62-60) i2 (62-45) i2 (62-45) i2 (62-52) EWEST PC FOURNEY its.(Score) i4 (54-60) i5 (55-56) i6 (56-49) i9 (59-57) i2 (62-60) | vs. Kansas State vs. Princeton vs. Florida vs. ISU vs. Baylor vs. Ohio State vs. Ohio State vs. Old Dominion DINTS IN NCA/ Opp. vs. UConn vs. UConn vs. UConn vs. Kansas State vs. Princeton vs. Ohio State | 3-21-14 3-17-11 3-16-14 3-9-12 12-6-13 3-25-10 11-20-11 A Date 4-7-14 4-2-11 3-21-14 3-21-14 3-27-11 3-25-11 | 18 FGs. 84 80 77 76 75 74 74 74 FEW FGs. 39 40 |
| 66 (56-49) 99 (59-57) 10 (60-61) 10 (60-51) 12 (62-67) 12 (62-67) 12 (62-45) 12 (62-45) 12 (62-45) 12 (62-52) EWEST PCC FOURNEY ts.(Score) 14 (54-60) 15 (55-56) 16 (56-49) 19 (59-57) 12 (62-60) 12 (62-45) 14 (64-71) 14 (64-71) | vs. Kansas State vs. Princeton vs. Florida vs. ISU vs. Baylor vs. Ohio State vs. Ohio State vs. Old Dominion DINTS IN NCA/ Opp. vs. UConn vs. UConn vs. UConn vs. Kansas State vs. Princeton vs. Ohio State vs. Ornell vs. Wisconsin vs. Cicinnati | 3-21-14 3-16-14 3-9-12 12-6-13 3-25-10 11-20-11 Date Date 4-27-14 4-2-11 3-21-14 3-25-10 4-4-15 3-21-15 | 18 MO FGs. 84 80 77 76 75 74 74 FEW FGS. 39 40 41 |
| i6 (56-49) i9 (59-57) i0 (60-61) i0 (60-51) i2 (62-67) i2 (62-67) i2 (62-60) i2 (62-52) EWEST PCC FOURNEY ts: (Score) i4 (54-60) i5 (55-56) i6 (56-49) i9 (59-57) i2 (62-60) i2 (62-60) i2 (62-60) i2 (62-61) i4 (64-51) i5 (55-52) | vs. Kansas State vs. Princeton vs. Florida vs. LSU vs. Baylor vs. Ohio State vs. Ohio State vs. Old Dominion DINTS IN NCA/ Opp. vs. UConn vs. UConn vs. UConn vs. Kansas State vs. Princeton vs. Ohio State vs. Cornell vs. Wisconsin vs. Cincinnati vs. Wichita State | 3-21-14 3-16-14 3-9-12 12-6-13 3-25-10 11-20-11 Date 4 -7-14 4-2-11 3-25-10 4-4-15 3-25-10 4-4-15 3-19-17 | 18 FGs. 84 80 77 76 75 74 74 74 FEW FGs. 39 40 |
| i6 (56-49) 9 (59-57) 90 (60-61) 10 (60-51) 12 (62-60) 12 (62-62) 12 (62-45) 12 (62-45) 12 (62-45) 12 (62-45) 12 (62-60) 14 (54-60) 15 (55-56) 16 (56-49) 19 (59-57) 12 (62-60) 12 (62-45) 14 (64-51) 15 (65-62) 16 (66-73) | vs. Kansas State vs. Princeton vs. Florida vs. ISU vs. Baylor vs. Ohio State vs. Ohio State vs. Old Dominion DINTS IN NCA/ Opp. vs. UConn vs. UConn vs. UConn vs. UConn vs. UConn vs. Viconn vs. Ohio State vs. Ohio State vs. Ohio State vs. Cincinnati vs. Wichita State vs. Wichita State vs. West Virginia | 3-21-14 3-16-14 3-9-12 12-6-13 3-25-11 3-25-10 11-20-11 Date Date 4-7-14 4-2-11 3-25-10 4-4-15 3-21-15 3-21-15 3-21-15 3-21-15 3-21-10 | 18 FGs. 84 80 77 76 75 74 74 74 FGS. 39 40 41 41 41 42 |
| i6 (56-49) i9 (59-57) i0 (60-61) i0 (60-51) i2 (62-60) i2 (62-60) i2 (62-45) i2 (62-52) FEWEST PCC FOURNEY ts.(Score) i4 (54-60) i5 (55-56) i6 (56-49) i9 (59-57) i2 (62-60) i2 (62-45) i4 (64-71) i4 (64-71) i4 (64-71) i4 (64-71) i4 (64-73) i5 (65-62) i6 (66-73) i7 (67-73) | vs. Kansas State vs. Princeton vs. Florida vs. ISU vs. Baylor vs. Ohio State vs. Ohio State vs. Old Dominion DINTS IN NCA/ Opp. vs. UConn vs. UConn vs. UConn vs. UConn vs. UConn vs. UConn vs. Kansas State vs. Princeton vs. Ohio State vs. Ornell vs. Wisconsin vs. Cincinnati vs. Wichita State vs. Wichita State vs. West Virginia vs. Indiana | 3-21-14 3-16-14 3-9-12 12-6-13 3-25-10 11-20-11 3-25-10 11-20-11 4 Date 4-2-11 3-21-14 3-21-14 3-21-14 3-25-10 4-4-15 3-21-15 3-19-17 3-27-10 3-19-16 | 18 FGs. 84 80 77 76 75 74 FGs. 39 40 41 41 42 |
| i6 (56-49) 9 (59-57) 90 (60-61) 10 (60-51) 12 (62-60) 12 (62-62) 12 (62-45) 12 (62-45) 12 (62-45) 12 (62-45) 12 (62-60) 14 (54-60) 15 (55-56) 16 (56-49) 19 (59-57) 12 (62-60) 12 (62-45) 14 (64-51) 15 (65-62) 16 (66-73) | vs. Kansas State vs. Princeton vs. Florida vs. ISU vs. Baylor vs. Ohio State vs. Ohio State vs. Old Dominion DINTS IN NCA/ Opp. vs. UConn vs. UConn vs. UConn vs. UConn vs. UConn vs. Viconn vs. Ohio State vs. Ohio State vs. Ohio State vs. Cincinnati vs. Wichita State vs. Wichita State vs. West Virginia | 3-21-14 3-16-14 3-9-12 12-6-13 3-25-11 3-25-10 11-20-11 Date Date 4-7-14 4-2-11 3-25-10 4-4-15 3-21-15 3-21-15 3-21-15 3-21-15 3-21-10 | 18 FGs. 84 80 77 74 74 FEW FGs. 39 40 41 41 41 42 42 42 42 |
| 16 (56-49) 19 (59-57) 10 (60-61) 10 (60-51) 12 (62-60) 12 (62-45) 12 (62-45) 12 (62-45) 12 (62-45) 12 (62-45) 15 (55-56) 16 (56-49) 19 (59-57) 12 (62-60) 12 (62-45) 14 (64-51) 15 (65-62) 16 (66-73) 17 (67-73) 17 (67-59) | vs. Kansas State vs. Princeton vs. Florida vs. ISU vs. Baylor vs. Ohio State vs. Ohio State vs. Oid Dominion DINTS IN NCA/ Opp. vs. UConn vs. UConn vs. UConn vs. UConn vs. Vanas State vs. Princeton vs. Orio State vs. Orio State vs. Orio State vs. Orio State vs. Cincinnati vs. Wichita State vs. Wichita State vs. Wichita State vs. Wichita State vs. Wichita State vs. Wichita State vs. Indiana vs. Kansas | $\begin{array}{c} 3\text{-}21\text{-}14\\ 3\text{-}16\text{-}14\\ 3\text{-}9\text{-}12\\ 12\text{-}6\text{-}13\\ 3\text{-}25\text{-}11\\ 3\text{-}25\text{-}10\\ 11\text{-}20\text{-}11\\ 3\text{-}25\text{-}10\\ 11\text{-}20\text{-}11\\ 3\text{-}21\text{-}14\\ 3\text{-}17\text{-}11\\ 3\text{-}21\text{-}14\\ 3\text{-}27\text{-}10\\ 3\text{-}25\text{-}10\\ 4\text{-}4\text{-}15\\ 3\text{-}21\text{-}15\\ 3\text{-}19\text{-}17\\ 3\text{-}27\text{-}10\\ 3\text{-}19\text{-}16\\ 4\text{-}2\text{-}12\end{array}$ | 18 FGs. 84 80 77 76 74 FGS. 39 40 41 41 42 42 42 MO |
| 66 (56-49) 99 (59-57) 00 (60-61) 20 (60-61) 20 (62-67) 22 (62-67) 22 (62-60) 22 (62-45) 22 (62-45) 23 (62-45) 24 (54-60) 15 (55-56) 16 (56-49) 19 (59-57) 12 (62-60) 12 (62-45) 14 (64-51) 15 (65-62) 16 (66-73) 17 (67-73) 17 (67-75) EWEST PT | vs. Kansas State vs. Princeton vs. Florida vs. ISU vs. Baylor vs. Ohio State vs. Ohio State vs. Old Dominion DINTS IN NCAA Opp. vs. UConn vs. UConn vs. UConn vs. UConn vs. Kansas State vs. Princeton vs. Ohio State vs. Cornell vs. Wisconsin vs. Cincinati vs. Wichita State vs. West Virginia vs. Indiana vs. Kansas | 3-21-14 3-16-14 3-9-12 12-6-13 3-25-10 11-20-11 A Date 4-7-14 4-2-11 3-25-10 4-4-15 3-25-11 3-27-10 3-19-17 3-19-16 4-2-12 RNEY | 18 FGs. 84 84 87 76 75 74 74 FGs. 39 40 41 41 41 42 42 42 42 MO Ffs. |
| 66 (56-49) 96 (59-57) 90 (60-61) 90 (60-61) 92 (62-67) 92 (62-60) 92 (62-45) 92 (62-45) 92 (62-45) 92 (62-45) 92 (55-56) 16 (56-49) 19 (59-57) 12 (62-60) 12 (62-60) 12 (62-45) 14 (64-71) 14 (64-71) 15 (55-52) 16 (56-73) 17 (67-73) 17 (67-73) 17 (67-73) 17 (67-75) EWEST PT tts.(Score) | vs. Kansas State vs. Princeton vs. Florida vs. ISU vs. Baylor vs. Ohio State vs. Ohio State vs. Old Dominion DINTS IN NCAA Opp. vs. UConn vs. UConn vs. UConn vs. UConn vs. Kansas State vs. Princeton vs. Ohio State vs. Cornell vs. Wisconsin vs. Cincinati vs. Wichita State vs. West Virginia vs. Indiana vs. Kansas | 3-21-14 3-16-14 3-9-12 12-6-13 3-25-11 3-25-10 11-20-11 1-20-11 4 0 0 0 0 0 0 0 0 0 0 0 0 0 | 18 FGs. 84 80 77 76 75 74 FEW FGs. 39 40 41 41 41 42 42 42 42 42 42 55 75 74 74 FEW FGs. 75 74 74 74 74 74 74 74 74 74 74 |
| 66 (56-49) 99 (59-57) 90 (60-61) 90 (60-61) 90 (60-61) 92 (62-60) 92 (62-45) 92 (62-45) 92 (62-45) 92 (62-45) 94 (54-60) 95 (55-56) 16 (56-49) 19 (59-57) 12 (62-60) 12 (62-45) 14 (64-51) 15 (65-62) 16 (66-73) 17 (67-59) EWEST PT ts.(Score) 18 (28-64) | vs. Kansas State vs. Princeton vs. Florida vs. ISU vs. Baylor vs. Ohio State vs. Ohio State vs. Oid Dominion DINTS IN NCA/ Opp. vs. UConn vs. UConn vs. UConn vs. Vanas State vs. Princeton vs. Orio State vs. Orinell vs. Wichita State vs. Cincinnati vs. Wichita State vs. Cincinnati vs. Wichita State vs. Wanderbilt | 3-21-14 3-16-14 3-9-12 12-6-13 3-25-11 3-25-10 11-20-11 4 0 0 0 0 0 0 0 0 0 0 0 0 0 | 18 FGs. 84 80 77 76 74 FGs. 39 40 41 42 42 42 42 42 MO FTs. 33 33 33 |
| 66 (56-49) 99 (59-57) 10 (60-61) 10 (60-51) 12 (62-67) 12 (62-67) 12 (62-45) 12 (62-45) 12 (62-45) 12 (62-45) 12 (62-45) 14 (54-60) 15 (55-56) 16 (56-49) 19 (59-57) 12 (62-60) 12 (62-60) 12 (62-61) 15 (55-56) 16 (56-73) 17 (67-73) 17 (67-73) 17 (67-73) 17 (67-59) EWEST PT 15 (Score) 18 (48-64) 10 (60-61) | vs. Kansas State vs. Princeton vs. Florida vs. LSU vs. Baylor vs. Ohio State vs. Ohio State vs. Old Dominion DINTS IN NCA/ Opp. vs. UConn vs. UConn vs. UConn vs. UConn vs. UConn vs. UConn vs. UConn vs. UConn vs. Visconsin vs. Cincinati vs. Visconsin vs. Cincinati vs. Wisconsin vs. Visconsin vs. Florida | 3-21-14 3-16-14 3-9-12 12-6-13 3-25-10 11-20-11 3-25-10 11-20-11 A Date 4-2-11 3-25-10 4-4-15 3-25-11 3-25-11 3-25-11 3-25-11 3-25-11 3-25-11 3-25-11 3-25-11 3-25-11 3-25-11 3-25-12 Comparing the second | 18 FGs. 84 84 87 76 75 74 FEV. FGs. 39 40 41 41 41 42 42 42 42 42 MOO Ffs. 35 33 32 |
| 66 (56-49) 99 (59-57) 90 (60-61) 90 (60-61) 90 (60-61) 92 (62-67) 92 (62-67) 92 (62-45) 92 (62-45) 92 (62-45) 92 (52-56) 16 (56-49) 19 (59-57) 12 (62-60) 12 (62-60) 12 (62-62) 13 (64-71) 14 (64-51) 15 (55-56) 15 (55-56) 15 (55-56) 15 (56-62) 15 (56-73) 17 (67-73) 17 (67-73) 17 (67-73) 17 (67-75) EWEST PT PTS: (Score) I8 (48-64) 10 (60-61) 10 (60-51) | vs. Kansas State vs. Princeton vs. Florida vs. ISU vs. Baylor vs. Ohio State vs. Ohio State vs. Old Dominion DINTS IN NCA/ Opp. vs. UConn vs. UConn vs. UConn vs. UConn vs. UConn vs. UConn vs. UConn vs. UConn vs. Ohio State vs. Vincita State vs. Weichita State vs. West Virginia vs. Indiana vs. Kansas S. IN SEC TOU Opp. vs. Vanderbilt vs. Florida vs. LSU | 3-21-14 3-16-14 3-9-12 12-6-13 3-25-11 3-25-10 11-20-11 4 0 0 0 0 0 0 0 0 0 0 0 0 0 | 18 FGs. 84 80 77 76 74 FGs. 74 FGs. 39 40 41 41 41 42 42 42 42 42 53 33 33 32 31 |
| 16 (56-49) 19 (59-57) 10 (60-61) 10 (60-51) 12 (62-60) 12 (62-45) 12 (62-45) 12 (62-45) 12 (62-45) 12 (62-45) 14 (54-60) 15 (55-56) 16 (56-49) 19 (59-57) 12 (62-45) 14 (64-51) 15 (65-62) 16 (66-73) 17 (67-73) 17 (67-73) 17 (67-73) 18 (48-64) 10 (60-51) 14 (64-49) 18 (48-44) 10 (60-51) 14 (64-49) 10 (60-51) 10 (60 | vs. Kansas State vs. Princeton vs. Florida vs. ISU vs. Baylor vs. Ohio State vs. Ohio State vs. Oid Dominion DINTS IN NCA/ Opp. vs. UConn vs. Vs. UConn vs. Vs. UConn vs. Kansas State vs. Princeton vs. Ohio State vs. Ornell vs. Wisconsin vs. Cornell vs. Wisconsin vs. Cornell vs. Wisconsin vs. Cornell vs. Wisconsin vs. Cincinnati vs. Wiscita State vs. Gricinnati vs. Wisconsin vs. Indiana vs. Kansas C. IN SEC TOU Opp. vs. Vanderbilt vs. Florida | 3-21-14 3-16-14 3-9-12 12-6-13 3-25-10 11-20-11 3-25-10 11-20-11 A Date 4-7-14 4-2-11 3-25-10 4-4-15 3-21-14 3-25-10 4-4-15 3-21-15 3-19-17 3-27-10 3-19-16 4-2-12 RNEY Date 3-15-13 3-16-14 3-9-12 3-13-15 | 18 FGs. 84 80 77 76 75 74 FGs. 39 40 41 42 42 42 42 42 MO Ffs. 35 33 32 31 |
| 16 (56-49) 19 (59-57) 10 (60-61) 10 (60-51) 12 (62-60) 12 (62-62) 12 (62-45) 12 (62-45) 12 (62-45) 12 (62-45) 12 (62-45) 14 (54-60) 15 (55-56) 16 (56-49) 19 (59-57) 12 (62-60) 12 (62-45) 14 (64-71) 14 (64-51) 15 (65-62) 16 (56-73) 17 (67-73) 17 (67-73) 17 (67-73) 17 (67-75) EWEST PT EWEST PT EWEST PT 18 (48-64) 10 (60-51) 14 (64-71) 10 (70-58) | vs. Kansas State vs. Princeton vs. Florida vs. LSU vs. Baylor vs. Ohio State vs. Ohio State vs. Oid Dominion DINTS IN NCA/ Opp. vs. UConn vs. Ohio State vs. Princeton vs. Ohio State vs. Visconsin vs. Cornell vs. Wisconsin vs. Cincinnati vs. Wisconsin vs. Vindita State vs. West Virginia vs. Indiana vs. Kansas Vs. Kanderbilt vs. Florida vs. Vanderbilt | 3-21-14 3-16-14 3-9-12 12-6-13 3-25-11 3-25-10 11-20-11 4 Date 4-7-14 4-2-11 3-25-10 4-4-15 3-21-14 3-25-10 4-4-15 3-21-15 3-21-15 3-19-17 3-27-10 3-19-16 4-2-12 RNEY Date 3-15-13 3-16-14 3-9-12 | 18 FGs. 84 77 74 FEW FGs. 74 74 FEW FGs. 39 40 41 41 41 42 42 42 42 42 42 42 33 33 33 33 33 33 33 30 |
| 16 (56-49) 19 (59-57) 10 (60-61) 10 (60-51) 12 (62-60) 12 (62-62) 12 (62-45) 12 (62-45) 12 (62-45) 12 (62-45) 12 (62-45) 14 (54-60) 15 (55-56) 16 (56-49) 19 (59-57) 12 (62-60) 12 (62-45) 14 (64-71) 14 (64-51) 15 (65-62) 16 (56-73) 17 (67-73) 17 (67-73) 17 (67-73) 17 (67-75) EWEST PT EWEST PT EWEST PT 18 (48-64) 10 (60-51) 14 (64-71) 10 (70-58) | vs. Kansas State vs. Princeton vs. Florida vs. ISU vs. Baylor vs. Ohio State vs. Ohio State vs. Oid Dominion DINTS IN NCA/ Opp. vs. UConn vs. Vs. UConn vs. Vs. UConn vs. Kansas State vs. Princeton vs. Ohio State vs. Ornell vs. Wisconsin vs. Cornell vs. Wisconsin vs. Cornell vs. Wisconsin vs. Cornell vs. Wisconsin vs. Cincinnati vs. Wiscita State vs. Gricinnati vs. Wisconsin vs. Indiana vs. Kansas C. IN SEC TOU Opp. vs. Vanderbilt vs. Florida | 3-21-14 3-16-14 3-9-12 12-6-13 3-25-11 3-25-10 11-20-11 1-20-11 1-20-11 1-20-11 3-25-10 4-2-11 3-25-10 4-4-15 3-21-14 3-25-10 3-19-17 3-27-10 3-19-16 4-2-12 RNEY Date 3-15-13 3-16-14 3-9-12 3-11-12 | 18 FGs. 840 77 76 75 74 FGS. 74 FGS. 39 40 41 41 42 42 42 42 42 53 33 322 31 31 30 30 |
| 66 (56-49) 96 (59-57) 90 (60-61) 90 (60-61) 90 (60-51) 92 (62-67) 92 (62-67) 92 (62-45) 92 (62-45) 92 (62-45) 92 (62-45) 92 (55-56) 16 (56-49) 19 (59-57) 12 (62-60) 12 (62-60) 12 (62-61) 13 (64-51) 15 (55-52) 16 (56-73) 17 (67-73) 17 (67-73) 17 (67-73) 17 (67-59) EWEST PT ts.(Score) 18 (48-64) 10 (60-51) 14 (64-49) 14 (64-71) 10 (70-58) 10 (70-54) 11 (71-60) | vs. Kansas State vs. Princeton vs. Florida vs. ISU vs. Baylor vs. Ohio State vs. Ohio State vs. Ohio State vs. Old Dominion DINTS IN NCA/ Opp. vs. UConn vs. UConn vs. UConn vs. UConn vs. UConn vs. UConn vs. UConn vs. UConn vs. Ohio State vs. Vicginia vs. Wichita State vs. West Virginia vs. Indiana vs. Kansas Cs. IN SEC TOU Opp. vs. Vanderbilt vs. Florida vs. Svanderbilt vs. Florida vs. Vanderbilt vs. Georgia | 3-21-14 3-16-14 3-9-12 12-6-13 3-25-11 3-25-10 11-20-11 A Date 4 -7-14 4-2-11 3-25-10 4 -4-7-14 4 -2-11 3-25-10 4 -4-15 3-21-15 3-19-17 3-27-10 3-19-16 4 -2-12 RNEY Date 3 -15-13 3-16-14 3-9-12 3-13-14 | 18 FGs. 84 77 74 FEW FGs. 74 74 FEW FGs. 39 40 41 41 41 42 42 42 42 42 42 42 33 33 33 33 33 33 33 30 |
| 66 (56-49) 99 (59-57) 90 (60-61) 90 (60-61) 90 (60-61) 92 (62-60) 92 (62-45) 92 (62-45) 92 (62-45) 92 (62-45) 92 (62-45) 92 (52-55) 95 (55-56) 16 (56-49) 19 (59-57) 12 (62-45) 14 (64-51) 15 (65-62) 16 (66-73) 17 (67-73) 17 (67-73) 17 (67-73) 17 (67-59) EWEST PT ts.(Score) 18 (48-64) 10 (60-51) 14 (64-71) 10 (60-51) 14 (64-71) 10 (60-51) 14 (64-72) 10 (70-58) 10 (70-58) 10 (70-58) | vs. Kansas State vs. Princeton vs. Florida vs. ISU vs. Baylor vs. Ohio State vs. Ohio State vs. Odi Dominion DINTS IN NCA/ Opp. vs. UConn vs. UConn vs. Kansas State vs. Princeton vs. Ohio State vs. Ornell vs. Wisconsin vs. Cornell vs. Wisconsin vs. Cornell vs. Wisconsin vs. Cornell vs. Wisconsin vs. Cornell vs. Wisconsin vs. Cornell vs. Wisconsin vs. Sinta State vs. Wischita State vs. Wischita State vs. Wischita State vs. Indiana vs. Kansas S. IN SEC TOU Opp. vs. Vanderbilt vs. Florida vs. Florida | 3-21-14 3-16-14 3-9-12 12-6-13 3-25-10 11-20-11 3-25-10 11-20-11 A Date 4-2-11 3-25-10 4-4-15 3-21-14 3-25-10 4-4-15 3-21-15 3-19-17 3-27-10 3-19-16 4-2-12 RNEY Date 3-15-13 3-16-14 3-9-12 3-15-13 3-15-14 3-15-14 3-13-11 | 18 FGs. 84 84 87 76 75 74 FGS. 39 40 41 41 42 42 42 42 42 MO Ffs. 35 33 32 31 30 30 30 |
| 66 (56-49) 96 (59-57) 90 (60-61) 90 (60-61) 90 (60-51) 92 (62-67) 92 (62-60) 92 (62-45) 92 (62-45) 92 (62-45) 92 (62-45) 92 (62-45) 92 (55-56) 16 (56-49) 19 (59-57) 12 (62-60) 12 (62-60) 12 (62-61) 13 (64-51) 15 (55-56) 16 (56-73) 17 (67-73) 17 (67-59) EWEST PT ts.(Score) 18 (48-64) 10 (60-51) 14 (64-49) 14 (64-49) 14 (64-49) 14 (64-71) 10 (70-58) 10 (70-58) 11 (71-60) 12 (72-58) | vs. Kansas State vs. Princeton vs. Florida vs. IsU vs. Ohio State vs. Ohio State vs. Ohio State vs. Old Dominion DINTS IN NCA/ Opp. vs. UConn vs. UConn vs. UConn vs. UConn vs. UConn vs. UConn vs. UConn vs. UConn vs. Ohio State vs. Princeton vs. Ohio State vs. Princeton vs. Ohio State vs. Cornell vs. Wisconsin vs. Cincinnati vs. Wisconsin vs. Wisconsin vs. Wisconsin vs. Wisconsin vs. Wisconsin vs. Wisconsin vs. Wisconsin vs. Wisconsin vs. Vindia State vs. Kansas Cs. IN SEC TOU Opp. vs. Vanderbilt vs. Florida vs. Sanderbilt vs. Georgia vs. Alabama | 3-21-14 3-16-14 3-9-12 12-6-13 3-25-11 3-25-10 11-20-11 1-20-11 1-20-11 3-25-10 4-2-11 3-25-10 4-4-15 3-25-10 3-19-17 3-27-10 3-19-16 4-2-12 RNEY Date 3-15-13 3-16-14 3-9-12 3-15-14 3-13-5-14 3-15-14 3-15-14 3-15-14 3-15-14 3-15-14 3-15-14 3-15-14 3-15-14 3-15 | 18 FGs. 84 80 77 74 74 FEV. FGs. 39 40 41 41 42 42 42 42 42 42 42 42 33 32 31 31 30 30 30 30 30 29 29 |
| 66 (56-49) 99 (59-57) 90 (60-61) 90 (60-61) 90 (60-61) 92 (62-67) 92 (62-67) 92 (62-45) 92 (62-45) 92 (62-45) 92 (62-45) 92 (55-56) 16 (56-49) 19 (59-57) 12 (62-60) 12 (62-60) 12 (62-45) 14 (64-71) 15 (565-62) 16 (66-73) 17 (67-73) 17 (67-73) 17 (67-75) 18 (48-64) 10 (60-61) 10 (60-61) 10 (60-51) 14 (64-71) 10 (70-58) 10 (72-58) 10 (7 | vs. Kansas State vs. Princeton vs. Florida vs. ISU vs. Baylor vs. Ohio State vs. Ohio State vs. Ohio State vs. Old Dominion DINTS IN NCA/ Opp. vs. UConn vs. UConn vs. UConn vs. UConn vs. UConn vs. UConn vs. UConn vs. Ohio State vs. Vicinia vs. Wichita State vs. West Virginia vs. Indiana vs. Kansas S. IN SEC TOU Opp. vs. Iso vs. Vanderbilt vs. Florida vs. Georgia vs. Alabama S. IN RUPP AF | 3-21-14 3-16-14 3-9-12 12-6-13 3-25-11 3-25-10 11-20-11 4 Date 4-7-14 4-2-11 3-25-10 4-4-7-14 4-2-11 3-25-10 3-21-14 3-25-10 3-21-15 3-21-15 3-15-13 3-16-14 3-15-13 3-16-14 3-9-12 3-15-14 3-15-1 | 18 FGs. 84 80 77 74 FGS. 74 FGS. 74 FGS. 74 40 41 41 42 42 42 42 42 533 31 31 31 30 30 30 29 FEW |
| 66 (56-49) 99 (59-57) 90 (60-61) 90 (60-61) 90 (60-61) 92 (62-67) 92 (62-67) 92 (62-45) 92 (62-45) 92 (62-45) 92 (62-45) 92 (55-56) 16 (56-49) 19 (59-57) 12 (62-60) 12 (62-60) 12 (62-45) 14 (64-71) 15 (565-62) 16 (66-73) 17 (67-73) 17 (67-73) 17 (67-75) 18 (48-64) 10 (60-61) 10 (60-61) 10 (60-51) 14 (64-71) 10 (70-58) 10 (72-58) 10 (7 | vs. Kansas State vs. Princeton vs. Florida vs. ISU vs. Baylor vs. Ohio State vs. Ohio State vs. Ohio State vs. Old Dominion DINTS IN NCA/ Opp. vs. UConn vs. UConn vs. UConn vs. UConn vs. UConn vs. UConn vs. UConn vs. Ohio State vs. Vicinia vs. Wichita State vs. West Virginia vs. Indiana vs. Kansas S. IN SEC TOU Opp. vs. Iso vs. Vanderbilt vs. Florida vs. Georgia vs. Alabama S. IN RUPP AF | 3-21-14 3-16-14 3-9-12 12-6-13 3-25-10 11-20-11 3-25-10 11-20-11 A Date 4-7-14 4-2-11 3-25-10 4-4-15 3-21-14 3-25-10 4-4-15 3-21-15 3-19-17 3-27-10 3-19-16 4-2-12 RNEY Date 3-15-13 3-16-14 3-31-5-13 3-16-14 3-9-12 3-13-15 3-11-12 3-13-15 3-11-12 3-13-14 3-13-14 3-13-14 3-13-14 3-13-14 3-14-14 3-25-10 3-19-16 4-2-12 3-13-15 3-11-12 3-13-14 3-13-15 3-11-12 3-13-15 3-11-12 3-13-15 3-11-12 3-13-15 3-11-12 3-13-14 3-13-15 3-11-12 3-13-14 3-13-15 3-11-12 3-13-15 3-11-12 3-13-15 3-11-12 3-13-15 3-11-12 3-13-14 3-13-11 3-13-14 3-13-14 3-13-15 3-11-12 3-13-14 3-13-11 3-13-14 3-13-11 3-12-11 3-13-15 3-12-11 3-12 | 18 FGs. 84 77 76 75 74 FGS. 74 FGS. 39 40 41 42 42 42 42 42 42 MO FTs. 33 32 31 31 30 30 29 FEW FTS. |
| 66 (56-49) 96 (59-57) 90 (60-61) 90 (60-61) 90 (60-51) 92 (62-60) 92 (62-45) 92 (62-45) 92 (62-45) 92 (62-45) 92 (62-45) 92 (55-56) 16 (56-49) 19 (59-57) 12 (62-60) 12 (62-60) 12 (62-60) 12 (62-60) 12 (62-61) 13 (64-71) 14 (64-71) 15 (55-62) 16 (56-73) 17 (67-73) 17 (67-59) EWEST PT ts.(Score) 18 (48-64) 10 (60-51) 10 (60-51) 10 (60-51) 10 (60-51) 14 (64-71) 10 (70-58) 10 (70-58) 10 (70-58) 11 (71-60) 12 (72-58) EWEST PT ts.(Score) 15 (55-64) | vs. Kansas State vs. Princeton vs. Florida vs. LSU vs. Baylor vs. Ohio State vs. Ohio State vs. Od Dominion DINTS IN NCA/ Opp. vs. UConn vs. UConn vs. UConn vs. UConn vs. UConn vs. UConn vs. UConn vs. UConn vs. UConn vs. Ohio State vs. Princeton vs. Ohio State vs. Princeton vs. Ohio State vs. Cornell vs. Visconsin vs. Cincinnati vs. Wisconsin vs. Cincinnati vs. Wisconsin vs. Wisconsin vs. Wisconsin vs. Visconsin vs. Vanderbilt vs. Florida vs. Vanderbilt vs. Georgia vs. Alabama Cs. IN RUPP AF Opp. BAYLOR | 3-21-14 3-16-14 3-9-12 12-6-13 3-25-11 3-25-10 11-20-11 1-2 | 18 FGs. 84 77 74 FEV. FGS. 74 74 FEV. FGS. 74 40 41 41 42 42 42 42 42 42 42 42 42 42 |
| 66 (56-49) 96 (59-57) 90 (60-61) 90 (60-61) 90 (60-61) 92 (62-67) 92 (62-67) 92 (62-45) 92 (62-45) 92 (62-45) 92 (62-45) 92 (55-56) 16 (56-49) 19 (59-57) 12 (62-60) 12 (62-60) 12 (62-45) 14 (64-51) 15 (55-56) 16 (66-73) 17 (67-73) 17 (67-59) FEWEST PT Tis , (Score) 18 (48-64) 10 (60-61) 10 (60-51) 14 (64-71) 10 (70-58) 10 (70-58) 1 | vs. Kansas State vs. Princeton vs. Florida vs. ISU vs. Baylor vs. Ohio State vs. Ohio State vs. Ohio State vs. Old Dominion DINTS IN NCA/ Opp. vs. UConn vs. UConn vs. UConn vs. UConn vs. UConn vs. UConn vs. UConn vs. UConn vs. Ohio State vs. Princeton vs. Ohio State vs. Ohio State vs. Ohio State vs. Ohio State vs. Ohio State vs. Ohio State vs. Vincita State vs. West Virginia vs. Wichita State vs. West Virginia vs. Indiana vs. Kansas S. IN SEC TOU Opp. vs. Vanderbilt vs. Florida vs. Florida vs. Georgia vs. Alabama S. IN RUPP AF Opp. BAYLOR COLUMBIA | 3-21-14 3-16-14 3-9-12 12-6-13 3-25-11 3-25-10 11-20-11 A Date 4-7-14 4-2-11 3-25-10 1-2-11 3-25-10 3-25-10 3-21-14 3-21-14 3-21-14 3-21-14 3-21-12 3-15-14 3-15-14 3-15-14 3-15-14 3-15-14 3-12-11 SENA Date 12-1-12 12-10-14 | 18 FGs. 84 80 77 74 FGS. 74 FGS. 74 FGS. 39 40 41 41 42 42 42 42 42 42 42 42 42 42 |
| 66 (56-49) 96 (59-57) 90 (60-61) 90 (60-61) 90 (60-61) 92 (62-60) 92 (62-45) 92 (62-45) 92 (62-45) 92 (62-45) 92 (62-45) 94 (54-60) 95 (55-56) 16 (56-49) 19 (59-57) 12 (62-60) 12 (62-45) 14 (64-51) 15 (55-62) 16 (66-73) 17 (67-59) EWEST PT ts.(Score) 18 (48-64) 10 (60-61) 10 (60-51) 14 (64-71) 10 (60-51) 14 (64-71) 10 (70-58) 10 (70-58) 10 (70-58) 10 (70-54) 11 (71-60) 12 (72-58) EWEST PT ts.(Score) 15 (55-64) 16 (55-64) 17 (55-64) 17 (55-64) 17 (55-64) 18 (55-64) 18 (55-64) 19 (55-64) 19 (55-64) 19 (55-64) 19 (55-64) 19 (55-64) 19 (55-64) 19 (55-64) 19 (55-64) 10 | vs. Kansas State vs. Princeton vs. Florida vs. ISU vs. Baylor vs. Ohio State vs. Ohio State vs. Ohio State vs. Old Dominion DINTS IN NCA/ Opp. vs. UConn vs. Vs. UConn vs. Kansas State vs. Princeton vs. Visconsin vs. Ornell vs. Visconsin vs. Cornell vs. Wisconsin vs. Cornell vs. Wisconsin vs. Cornell vs. Wisconsin vs. Cornell vs. Wisconsin vs. Cincinnati vs. Wisconsin vs. Cincinnati vs. Wisconsin vs. Cincinnati vs. Wisconsin vs. Carnell vs. Wisconsin vs. Cornell vs. Visconsin vs. Cincinnati vs. Wisconsin vs. Cincinnati vs. Indiana vs. Kansas Vs. IN SEC TOU Opp. vs. Vanderbilt vs. Florida vs. Florida vs. Florida vs. Florida vs. Georgia vs. Alabama CS. IN RUPP AF Opp. BAYLOR COLUMBIA PROVIDENCE | 3-21-14 3-16-14 3-9-12 12-6-13 3-25-10 11-20-11 3-25-10 11-20-11 A Date 4-7-14 4-2-11 3-25-10 4-4-15 3-21-14 3-25-10 4-4-15 3-21-15 3-21-15 3-19-17 3-27-10 3-19-16 4-2-12 RNEY Date 3-15-13 3-16-14 3-9-12 3-13-15 3-11-21 3-12-11 3-12-11 3-12-11 3-12-11 3-12-11 3-12-11 3-12-11 3-12-11 3-12-11 3-12-11 3-12-11 3-12-11 3-12-11 3-13-14 11-30-14 | 18 FGs. 84 84 77 76 75 74 FGS. 39 40 40 41 42 42 42 42 42 MOO FTs. 35 33 32 31 31 30 30 29 29 FEW |
| 66 (56-49) 96 (59-57) 90 (60-61) 90 (60-61) 90 (60-61) 92 (62-60) 92 (62-45) 92 (62-45) 92 (62-45) 92 (62-45) 92 (62-45) 94 (54-60) 95 (55-56) 16 (56-49) 19 (59-57) 12 (62-60) 12 (62-45) 14 (64-51) 15 (55-62) 16 (66-73) 17 (67-59) EWEST PT ts.(Score) 18 (48-64) 10 (60-61) 10 (60-51) 14 (64-71) 10 (60-51) 14 (64-71) 10 (70-58) 10 (70-58) 10 (70-58) 10 (70-54) 11 (71-60) 12 (72-58) EWEST PT ts.(Score) 15 (55-64) 16 (55-64) 17 (55-64) 17 (55-64) 17 (55-64) 18 (55-64) 18 (55-64) 19 (55-64) 19 (55-64) 19 (55-64) 19 (55-64) 19 (55-64) 19 (55-64) 19 (55-64) 19 (55-64) 10 | vs. Kansas State vs. Princeton vs. Florida vs. ISU vs. Baylor vs. Ohio State vs. Ohio State vs. Ohio State vs. Old Dominion DINTS IN NCA/ Opp. vs. UConn vs. UConn vs. UConn vs. UConn vs. UConn vs. UConn vs. UConn vs. UConn vs. Ohio State vs. Princeton vs. Ohio State vs. Ohio State vs. Ohio State vs. Ohio State vs. Ohio State vs. Ohio State vs. Vincita State vs. West Virginia vs. Wichita State vs. West Virginia vs. Indiana vs. Kansas S. IN SEC TOU Opp. vs. Vanderbilt vs. Florida vs. Florida vs. Georgia vs. Alabama S. IN RUPP AF Opp. BAYLOR COLUMBIA | 3-21-14 3-16-14 3-9-12 12-6-13 3-25-11 3-25-10 11-20-11 A Date 4-7-14 4-2-11 3-25-10 1-2-11 3-25-10 3-25-10 3-21-14 3-21-14 3-21-14 3-21-14 3-21-12 3-15-14 3-15-14 3-15-14 3-15-14 3-15-14 3-12-11 SENA Date 12-1-12 12-10-14 | 18 FGs. 84 77 76 75 74 FEW FGs. 74 40 41 41 42 42 42 42 42 42 42 42 42 42 |
| 66 (56-49) 96 (59-57) 90 (60-61) 90 (60-61) 90 (60-61) 92 (62-60) 92 (62-45) 92 (62-45) 92 (62-45) 92 (62-45) 92 (62-45) 94 (54-60) 95 (55-56) 16 (56-49) 19 (59-57) 12 (62-60) 12 (62-45) 14 (64-51) 15 (55-62) 16 (66-73) 17 (67-59) EWEST PT ts.(Score) 18 (48-64) 10 (60-61) 10 (60-51) 14 (64-71) 10 (60-51) 14 (64-71) 10 (70-58) 10 (70-58) 10 (70-58) 10 (70-54) 11 (71-60) 12 (72-58) EWEST PT ts.(Score) 15 (55-64) 16 (55-64) 17 (55-64) 17 (55-64) 17 (55-64) 18 (55-64) 18 (55-64) 19 (55-64) 19 (55-64) 19 (55-64) 19 (55-64) 19 (55-64) 19 (55-64) 19 (55-64) 19 (55-64) 10 | vs. Kansas State vs. Princeton vs. Florida vs. ISU vs. Baylor vs. Ohio State vs. Ohio State vs. Ohio State vs. Old Dominion DINTS IN NCA/ Opp. vs. UConn vs. Vs. UConn vs. Kansas State vs. Princeton vs. Visconsin vs. Ornell vs. Visconsin vs. Cornell vs. Wisconsin vs. Cornell vs. Wisconsin vs. Cornell vs. Wisconsin vs. Cornell vs. Wisconsin vs. Cincinnati vs. Wisconsin vs. Cincinnati vs. Wisconsin vs. Cincinnati vs. Wisconsin vs. Carnell vs. Wisconsin vs. Cornell vs. Visconsin vs. Cincinnati vs. Wisconsin vs. Cincinnati vs. Indiana vs. Kansas Vs. IN SEC TOU Opp. vs. Vanderbilt vs. Florida vs. Florida vs. Florida vs. Florida vs. Georgia vs. Alabama CS. IN RUPP AF Opp. BAYLOR COLUMBIA PROVIDENCE | 3-21-14 3-16-14 3-9-12 12-6-13 3-25-10 11-20-11 3-25-10 11-20-11 A Date 4-7-14 4-2-11 3-25-10 4-4-15 3-21-14 3-25-10 4-4-15 3-21-15 3-21-15 3-19-17 3-27-10 3-19-16 4-2-12 RNEY Date 3-15-13 3-16-14 3-9-12 3-13-15 3-11-21 3-12-11 3-12-11 3-12-11 3-12-11 3-12-11 3-12-11 3-12-11 3-12-11 3-12-11 3-12-11 3-12-11 3-12-11 3-12-11 3-13-14 11-30-14 | 18 FGs. 840 77 76 75 74 FGS. 74 FGS. 39 40 41 41 42 42 42 42 42 42 42 42 42 42 |
| 66 (56-49) 96 (59-57) 90 (60-61) 90 (60-61) 90 (60-61) 92 (62-60) 92 (62-45) 92 (62-45) 92 (62-45) 92 (62-45) 92 (62-45) 94 (54-60) 95 (55-56) 16 (56-49) 19 (59-57) 12 (62-60) 12 (62-45) 14 (64-51) 15 (55-62) 16 (66-73) 17 (67-59) EWEST PT ts.(Score) 18 (48-64) 10 (60-61) 10 (60-51) 14 (64-71) 10 (60-51) 14 (64-71) 10 (70-58) 10 (70-58) 10 (70-58) 10 (70-54) 11 (71-60) 12 (72-58) EWEST PT ts.(Score) 15 (55-64) 16 (55-64) 17 (55-64) 17 (55-64) 17 (55-64) 18 (55-64) 18 (55-64) 19 (55-64) 19 (55-64) 19 (55-64) 19 (55-64) 19 (55-64) 19 (55-64) 19 (55-64) 19 (55-64) 10 | vs. Kansas State vs. Princeton vs. Florida vs. ISU vs. Baylor vs. Ohio State vs. Ohio State vs. Ohio State vs. Old Dominion DINTS IN NCA/ Opp. vs. UConn vs. Vs. UConn vs. Kansas State vs. Princeton vs. Visconsin vs. Ornell vs. Visconsin vs. Cornell vs. Wisconsin vs. Cornell vs. Wisconsin vs. Cornell vs. Wisconsin vs. Cornell vs. Wisconsin vs. Cincinnati vs. Wisconsin vs. Cincinnati vs. Wisconsin vs. Cincinnati vs. Wisconsin vs. Carnell vs. Wisconsin vs. Cornell vs. Visconsin vs. Cincinnati vs. Wisconsin vs. Cincinnati vs. Indiana vs. Kansas Vs. IN SEC TOU Opp. vs. Vanderbilt vs. Florida vs. Florida vs. Florida vs. Florida vs. Georgia vs. Alabama CS. IN RUPP AF Opp. BAYLOR COLUMBIA PROVIDENCE | 3-21-14 3-16-14 3-9-12 12-6-13 3-25-10 11-20-11 3-25-10 11-20-11 A Date 4-7-14 4-2-11 3-25-10 4-4-15 3-21-14 3-25-10 4-4-15 3-21-15 3-21-15 3-19-17 3-27-10 3-19-16 4-2-12 RNEY Date 3-15-13 3-16-14 3-9-12 3-13-15 3-11-21 3-12-11 3-12-11 3-12-11 3-12-11 3-12-11 3-12-11 3-12-11 3-12-11 3-12-11 3-12-11 3-12-11 3-12-11 3-12-11 3-13-14 11-30-14 | 18 FGs. 840 777 76 75 74 74 FEV. FGs. 74 40 41 41 42 42 42 42 42 42 42 42 42 42 |
| 66 (56-49) 96 (59-57) 90 (60-61) 90 (60-61) 90 (60-61) 92 (62-60) 92 (62-45) 92 (62-45) 92 (62-45) 92 (62-45) 92 (62-45) 94 (54-60) 95 (55-56) 16 (56-49) 19 (59-57) 12 (62-60) 12 (62-45) 14 (64-51) 15 (55-62) 16 (66-73) 17 (67-59) EWEST PT ts.(Score) 18 (48-64) 10 (60-61) 10 (60-51) 14 (64-71) 10 (60-51) 14 (64-71) 10 (70-58) 10 (70-58) 10 (70-58) 10 (70-54) 11 (71-60) 12 (72-58) EWEST PT ts.(Score) 15 (55-64) 16 (55-64) 17 (55-64) 17 (55-64) 17 (55-64) 18 (55-64) 18 (55-64) 19 (55-64) 19 (55-64) 19 (55-64) 19 (55-64) 19 (55-64) 19 (55-64) 19 (55-64) 19 (55-64) 10 | vs. Kansas State vs. Princeton vs. Florida vs. ISU vs. Baylor vs. Ohio State vs. Ohio State vs. Ohio State vs. Old Dominion DINTS IN NCA/ Opp. vs. UConn vs. Vs. UConn vs. Kansas State vs. Princeton vs. Visconsin vs. Ornell vs. Visconsin vs. Cornell vs. Wisconsin vs. Cornell vs. Wisconsin vs. Cornell vs. Wisconsin vs. Cornell vs. Wisconsin vs. Cincinnati vs. Wisconsin vs. Cincinnati vs. Wisconsin vs. Cincinnati vs. Wisconsin vs. Carnell vs. Wisconsin vs. Cornell vs. Visconsin vs. Cincinnati vs. Wisconsin vs. Cincinnati vs. Indiana vs. Kansas Vs. IN SEC TOU Opp. vs. Vanderbilt vs. Florida vs. Florida vs. Florida vs. Florida vs. Georgia vs. Alabama CS. IN RUPP AF Opp. BAYLOR COLUMBIA PROVIDENCE | 3-21-14 3-16-14 3-9-12 12-6-13 3-25-10 11-20-11 3-25-10 11-20-11 A Date 4-7-14 4-2-11 3-25-10 4-4-15 3-21-14 3-25-10 4-4-15 3-21-15 3-21-15 3-19-17 3-27-10 3-19-16 4-2-12 RNEY Date 3-15-13 3-16-14 3-9-12 3-13-15 3-11-21 3-12-11 3-12-11 3-12-11 3-12-11 3-12-11 3-12-11 3-12-11 3-12-11 3-12-11 3-12-11 3-12-11 3-12-11 3-12-11 3-13-14 11-30-14 | 18 FGs. 84 80 77 74 FGS. 74 FGS. 74 FGS. 39 40 41 42 42 42 42 42 42 42 42 42 42 |
| 66 (56-49) 96 (59-57) 90 (60-61) 90 (60-61) 90 (60-61) 92 (62-60) 92 (62-45) 92 (62-45) 92 (62-45) 92 (62-45) 92 (62-45) 94 (54-60) 95 (55-56) 16 (56-49) 19 (59-57) 12 (62-60) 12 (62-45) 14 (64-51) 15 (55-62) 16 (66-73) 17 (67-59) EWEST PT ts.(Score) 18 (48-64) 10 (60-61) 10 (60-51) 14 (64-71) 10 (60-51) 14 (64-71) 10 (70-58) 10 (70-58) 10 (70-58) 10 (70-54) 11 (71-60) 12 (72-58) EWEST PT ts.(Score) 15 (55-64) 16 (55-64) 17 (55-64) 17 (55-64) 17 (55-64) 18 (55-64) 18 (55-64) 19 (55-64) 19 (55-64) 19 (55-64) 19 (55-64) 19 (55-64) 19 (55-64) 19 (55-64) 19 (55-64) 10 | vs. Kansas State vs. Princeton vs. Florida vs. ISU vs. Baylor vs. Ohio State vs. Ohio State vs. Ohio State vs. Old Dominion DINTS IN NCA/ Opp. vs. UConn vs. Vs. UConn vs. Kansas State vs. Princeton vs. Visconsin vs. Ornell vs. Visconsin vs. Cornell vs. Wisconsin vs. Cornell vs. Wisconsin vs. Cornell vs. Wisconsin vs. Cornell vs. Wisconsin vs. Cincinnati vs. Wisconsin vs. Cincinnati vs. Wisconsin vs. Cincinnati vs. Wisconsin vs. Carnell vs. Wisconsin vs. Cornell vs. Visconsin vs. Cincinnati vs. Wisconsin vs. Cincinnati vs. Indiana vs. Kansas Vs. IN SEC TOU Opp. vs. Vanderbilt vs. Florida vs. Florida vs. Florida vs. Florida vs. Georgia vs. Alabama CS. IN RUPP AF Opp. BAYLOR COLUMBIA PROVIDENCE | 3-21-14 3-16-14 3-9-12 12-6-13 3-25-10 11-20-11 3-25-10 11-20-11 A Date 4-7-14 4-2-11 3-25-10 4-4-15 3-21-14 3-25-10 4-4-15 3-21-15 3-21-15 3-19-17 3-27-10 3-19-16 4-2-12 RNEY Date 3-15-13 3-16-14 3-9-12 3-13-15 3-11-21 3-12-11 3-12-11 3-12-11 3-12-11 3-12-11 3-12-11 3-12-11 3-12-11 3-12-11 3-12-11 3-12-11 3-12-11 3-12-11 3-13-14 11-30-14 | 18 FGs. 84 80 77 74 FGS. 74 FGS. 74 FGS. 39 40 41 42 42 42 42 42 42 42 42 42 42 |
| 66 (56-49) 96 (59-57) 90 (60-61) 90 (60-61) 90 (60-61) 92 (62-60) 92 (62-45) 92 (62-45) 92 (62-45) 92 (62-45) 92 (62-45) 92 (52-55) 92 (52-56) 16 (56-49) 19 (59-57) 12 (62-60) 12 (62-45) 14 (64-51) 15 (55-62) 16 (66-73) 17 (67-59) EWEST PT ts.(Score) 18 (48-64) 10 (60-61) 10 (60-51) 14 (64-71) 10 (60-51) 14 (64-71) 10 (70-58) 10 (70-58) 10 (70-58) 10 (70-54) 11 (71-60) 12 (72-58) EWEST PT ts.(Score) 15 (55-64) 16 (55-64) 17 (55-64) 17 (55-64) 17 (55-64) 18 (55-64) 18 (55-64) 18 (55-64) 19 (55-64) 19 (55-64) 19 (55-64) 19 (55-64) 19 (55-64) 19 (55-64) 19 (55-64) 19 (55-64) 10 | vs. Kansas State vs. Princeton vs. Florida vs. ISU vs. Baylor vs. Ohio State vs. Ohio State vs. Ohio State vs. Old Dominion DINTS IN NCA/ Opp. vs. UConn vs. Vs. UConn vs. Kansas State vs. Princeton vs. Visconsin vs. Ornell vs. Visconsin vs. Cornell vs. Wisconsin vs. Cornell vs. Wisconsin vs. Cornell vs. Wisconsin vs. Cornell vs. Wisconsin vs. Cincinnati vs. Wisconsin vs. Cincinnati vs. Wisconsin vs. Cincinnati vs. Wisconsin vs. Carnell vs. Wisconsin vs. Cincinnati vs. Wisconsin vs. Cincinnati vs. Indiana vs. Kansas Vs. IN SEC TOU Opp. vs. Vanderbilt vs. Florida vs. Alabama | 3-21-14 3-16-14 3-9-12 12-6-13 3-25-10 11-20-11 3-25-10 11-20-11 A Date 4-7-14 4-2-11 3-25-10 4-4-15 3-21-14 3-25-10 4-4-15 3-21-15 3-21-15 3-19-17 3-27-10 3-19-16 4-2-12 RNEY Date 3-15-13 3-16-14 3-9-12 3-13-15 3-11-21 3-12-11 3-12-11 3-12-11 3-12-11 3-12-11 3-12-11 3-12-11 3-12-11 3-12-11 3-12-11 3-12-11 3-12-11 3-12-11 3-13-14 11-30-14 | 18 FGs. 840 877 76 77 74 FEX FGS. 74 41 41 42 42 42 42 42 42 42 42 42 42 |
| 66 (56-49) 96 (59-57) 90 (60-61) 90 (60-61) 90 (60-61) 92 (62-60) 92 (62-45) 92 (62-45) 92 (62-45) 92 (62-45) 92 (62-45) 92 (52-55) 92 (52-56) 16 (56-49) 19 (59-57) 12 (62-60) 12 (62-45) 14 (64-51) 15 (55-62) 16 (66-73) 17 (67-59) EWEST PT ts.(Score) 18 (48-64) 10 (60-61) 10 (60-51) 14 (64-71) 10 (60-51) 14 (64-71) 10 (70-58) 10 (70-58) 10 (70-58) 10 (70-54) 11 (71-60) 12 (72-58) EWEST PT ts.(Score) 15 (55-64) 16 (55-64) 17 (55-64) 17 (55-64) 17 (55-64) 18 (55-64) 18 (55-64) 18 (55-64) 19 (55-64) 19 (55-64) 19 (55-64) 19 (55-64) 19 (55-64) 19 (55-64) 19 (55-64) 19 (55-64) 10 | vs. Kansas State vs. Princeton vs. Florida vs. ISU vs. Baylor vs. Ohio State vs. Ohio State vs. Ohio State vs. Old Dominion DINTS IN NCA/ Opp. vs. UConn vs. Vs. UConn vs. Kansas State vs. Princeton vs. Visconsin vs. Ornell vs. Visconsin vs. Cornell vs. Wisconsin vs. Cornell vs. Wisconsin vs. Cornell vs. Wisconsin vs. Cornell vs. Wisconsin vs. Cincinnati vs. Wisconsin vs. Cincinnati vs. Wisconsin vs. Cincinnati vs. Wisconsin vs. Carnell vs. Wisconsin vs. Cincinnati vs. Wisconsin vs. Cincinnati vs. Indiana vs. Kansas Vs. IN SEC TOU Opp. vs. Vanderbilt vs. Florida vs. Alabama | 3-21-14 3-16-14 3-9-12 12-6-13 3-25-10 11-20-11 3-25-10 11-20-11 A Date 4-7-14 4-2-11 3-25-10 4-4-15 3-21-14 3-25-10 4-4-15 3-21-15 3-21-15 3-19-17 3-27-10 3-19-16 4-2-12 RNEY Date 3-15-13 3-16-14 3-9-12 3-13-15 3-11-21 3-12-11 3-12-11 3-12-11 3-12-11 3-12-11 3-12-11 3-12-11 3-12-11 3-12-11 3-12-11 3-12-11 3-12-11 3-12-11 3-13-14 11-30-14 | 18 FGs. 84 80 77 74 FGS. 74 FGS. 74 FGS. 39 40 41 42 42 42 42 42 42 42 42 42 42 |
| 66 (56-49) 96 (59-57) 90 (60-61) 90 (60-61) 90 (60-61) 92 (62-67) 92 (62-67) 92 (62-45) 92 (62-45) 92 (62-45) 92 (62-45) 92 (55-56) 16 (56-49) 19 (59-57) 12 (62-60) 12 (62-60) 12 (62-45) 14 (64-51) 15 (55-56) 16 (66-73) 17 (67-59) FEWEST PT Tis , (Score) 18 (48-64) 10 (60-61) 10 (60-51) 14 (64-71) 10 (70-58) 10 (70-58) 1 | vs. Kansas State vs. Princeton vs. Florida vs. ISU vs. Baylor vs. Ohio State vs. Ohio State vs. Ohio State vs. Old Dominion DINTS IN NCA/ Opp. vs. UConn vs. Vs. UConn vs. Kansas State vs. Princeton vs. Visconsin vs. Ornell vs. Visconsin vs. Cornell vs. Wisconsin vs. Cornell vs. Wisconsin vs. Cornell vs. Wisconsin vs. Cornell vs. Wisconsin vs. Cincinnati vs. Wisconsin vs. Cincinnati vs. Wisconsin vs. Cincinnati vs. Wisconsin vs. Carnell vs. Wisconsin vs. Cincinnati vs. Wisconsin vs. Cincinnati vs. Indiana vs. Kansas Vs. IN SEC TOU Opp. vs. Vanderbilt vs. Florida vs. Alabama | 3-21-14 3-16-14 3-9-12 12-6-13 3-25-10 11-20-11 3-25-10 11-20-11 A Date 4-7-14 4-2-11 3-25-10 4-4-15 3-21-14 3-25-10 4-4-15 3-21-15 3-21-15 3-19-17 3-27-10 3-19-16 4-2-12 RNEY Date 3-15-13 3-16-14 3-9-12 3-13-15 3-11-21 3-12-11 3-12-11 3-12-11 3-12-11 3-12-11 3-12-11 3-12-11 3-12-11 3-12-11 3-12-11 3-12-11 3-12-11 3-12-11 3-13-14 11-30-14 | 18 FGs. 840 877 76 77 74 FEX FGS. 74 41 41 42 42 42 42 42 42 42 42 42 42 |

| | FPTS. IN ROAD G | | | FREE-THROW AT | |
|-------------------|--|---|--|---|---|
| (Score) 50-64) | | Date 11-29-12 | FTs. 48 | Opp. UNC ASHEVILLE | Date 11-8-13 |
| 50-64) 52-69) | at Notre Dame at Florida | 2-12-13 | 48 46 | ILLINOIS STATE | 11-8-13 |
| 55-48) | at Alabama | 3-4-14 | 44 | vs. Baylor | 3-25-12 |
| 55-59) | at Alabama | 1-22-13 | 44 | INDIANA | 12-11-10 |
| 57-59) 57-44) | at Robert Morris | 3-19-13 1-24-12 | 43 43 | at North Carolina LOUISVILLE | 12-14-13 12-31-11 |
| 58-50) | at Georgia at Louisville | 12-27-14 | 43 | at South Carolina | 3-1-14 |
| 58-43) | at South Carolina | 1-24-14 | 41 | vs. LSU | 3-14-14 |
| 58-88) | at Tennessee | 2-16-13 | 41 | MOREHEAD STATE | 11-21-12 |
| 58-56) | at Vanderbilt | 2-20-10 | EEW/E | ST FREE-THROW | |
| WEST | F POINTS IN A HA | LF | ATTEN | | |
| | Орр. | Date | FTs. | Opp. | Date |
| | at Georgia | 1-24-12 | 6 | VANDERBILT | 1-23-16 |
| | vs. UConn | 4-2-11 | 10 | vs. Wisconsin | 4-4-15 2-10-15 |
| | at Louisville at Alabama | 12-27-14 1-22-13 | 11 11 | at LSU vs. Michigan | 3-30-14 |
| | at Tennessee | 3-6-11 | 11 | MISSISSIPPI STATE | 2-27-13 |
| | COLUMBIA | 12-10-14 | 11 | at Florida | 2-12-13 |
| | vs. UConn | 4-7-14 | 11 | at Alabama | 1-22-13 |
| | vs. Vanderbilt vs. Maryland | 3-15-13 11-9-12 | 11 11 | at Florida GEORGIA | 3-4-12 3-1-12 |
| | vs. UConn | 12-9-09 | 11 | FLORIDA | 2-7-12 |
| irst Hal | f; ² - Second Half | | 11 | vs. Princeton | 3-17-11 |
| <u>аст г</u> | | | MOST | 3-POINTERS | |
| J21 F | | Date | 3s. | | Date |
| • | Opp. MARIST | 11-11-11 | 15 | Opp. GEORGIA | 3-1-12 |
| | vs. Arizona State | 11-28-16 | 15 | vs. East Tennessee Sta | |
| | AUBURN | 2-21-15 | 14 | HARTFORD | 12-29-09 |
| | LIU-BROOKLYN UT MARTIN | 11-23-12 | 13 | TEXAS A&M | 1-3-17 |
| | HARTFORD | 11-25-16 12-29-09 | 13 13 | vs. Alabama EAST TENNESSEE STAT | 3-11-16 F 11-12-10 |
| | vs. North Carolina | 12-17-16 | 12 | FLORIDA | 2-6-16 |
| | LAFAYETTE | 11-16-12 | 12 | vs. UCLA | 12-20-14 |
| | CLEVELAND STATE | 11-23-16 | 12 | CHATTANOOGA | 12-17-11 |
| | LSU vs. Wake Forest | 3-5-16 3-20-10 | 12 12 | vs. North Carolina WINTHROP | 3-27-11 12-22-10 |
| | vs. wake i biest | 3-20-10 | 12 | VANDERBILT | 1-30-10 |
| WEST | FIELD GOALS | | | | |
| | Opp. at South Carolina | Date | | ST 3-POINTERS | Data |
| | ALABAMA | 3-1-14 3-4-14 | 3s. 1 | Opp. at Vanderbilt | Date 1-10-17 |
| | LOUISVILLE | 12-31-11 | 1 | Texas | 12-5-14 |
| | at Auburn | 2-12-14 | 1 | LSU | 2-22-14 |
| | vs. LSU | 3-9-12 | 1 | vs. LSU | 3-9-12 |
| | vs. Vanderbilt vs. Florida | 3-15-13 3-16-14 | 1 1 | Tennessee vs. Alabama | 1-31-12 3-12-10 |
| | vs. UConn | 4-7-14 | T | vs. Alaballia | 5-12-10 |
| | at Texas A&M | 1-10-15 | MOST | 3-POINT ATTEMP | TS |
| | at South Carolina | 1-24-15 | 3s. | Opp. | Date |
| | | | | | |
| | | | 33 | CHATTANOOGA | 12-17-11 |
| OST F | IELD-GOAL ATTE | MPTS | 33 33 | CHATTANOOGA vs. East Tennessee Sta | te 3-18-10 |
| OST F | | MPTS Date 11-28-16 | 33 33 33 32 | CHATTANOOGA vs. East Tennessee Sta ARKANSAS vs. West Virginia | te 3-18-10 1-23-10 3-27-10 |
| OST F | IELD-GOAL ATTE Opp. vs. Arizona State UCLA | MPTS Date 11-28-16 12-3-16 | 33 33 33 32 28 | CHATTANOOGA vs. East Tennessee Sta ARKANSAS vs. West Virginia vs. Arizona State | te 3-18-10 1-23-10 3-27-10 11-28-16 |
| OST F | IELD-GOAL ATTE Opp. vs. Arizona State UCLA ARKANSAS | MPTS Date 11-28-16 12-3-16 1-23-10 | 33 33 33 32 28 28 28 | CHATTANOOGA vs. East Tennessee Sta ARKANSAS vs. West Virginia vs. Arizona State at Texas A&M | te 3-18-10 1-23-10 3-27-10 11-28-16 1-10-15 |
| OST F | IELD-GOAL ATTE Opp. vs. Arizona State UCLA ARKANSAS ARKANSAS | MPTS Date 11-28-16 12-3-16 1-23-10 2-27-14 | 33 33 33 32 28 28 28 28 | CHATTANOOGA vs. East Tennessee Sta ARKANSAS vs. West Virginia vs. Arizona State at Texas A&M ALABAMA | te 3-18-10 1-23-10 3-27-10 11-28-16 1-10-15 3-4-14 |
| OST F | IELD-GOAL ATTE Opp. VS. Arizona State UCLA ARKANSAS ARKANSAS MARIST at Ole Miss | MPTS Date 11-28-16 12-3-16 1-23-10 | 33 33 33 32 28 28 28 | CHATTANOOGA vs. East Tennessee Sta ARKANSAS vs. West Virginia vs. Arizona State at Texas A&M | te 3-18-10 1-23-10 3-27-10 11-28-16 1-10-15 3-4-14 3-11-12 12-29-09 |
| OST F | IELD-GOAL ATTE Opp. vs. Arizona State UCLA ARKANSAS ARKANSAS MARIST at Ole Miss vs. North Carolina | MPTS Date 11-28-16 1-23-16 1-23-10 2-27-14 11-11-11 12-29-16 12-17-16 | 33 33 32 28 28 28 28 28 28 28 28 28 28 28 27 | CHATTANOOGA vs. East Tennessee Sta ARKANSAS vs. West Virginia vs. Arizona State at Texas A&M ALABAMA vs. Vanderbilt HARTFORD GEORGIA | te $3-18-10$ 1-23-10 3-27-10 11-28-16 1-10-15 3-4-14 3-11-12 12-29-09 3-1-12 |
| DST F | IELD-GOAL ATTE Opp. VS. Arizona State UCLA ARKANSAS ARKANSAS MARIST at Ole Miss | MPTS Date 11-28-16 1-23-16 1-23-10 2-27-14 11-11-11 12-29-16 | 33 33 32 28 28 28 28 28 28 28 28 28 | CHATTANOOGA vs. East Tennessee Sta ARKANSAS vs. West Virginia vs. Arizona State at Texas A&M ALABAMA vs. Vanderbilt HARTFORD | te 3-18-10 1-23-10 3-27-10 11-28-16 1-10-15 3-4-14 3-11-12 12-29-09 |
| | IELD-GOAL ATTE Opp. vs. Arizona State UCLA ARKANSAS ARKANSAS MARIST at Ole Miss vs. North Carolina UT MARTIN | MPTS Date 11-28-16 12-3-16 1-23-10 2-27-14 11-11-11 12-29-16 12-17-16 11-25-16 | 33 33 32 28 28 28 28 28 28 28 28 28 27 27 | CHATTANOOGA vs. East Tennessee Sta ARKANSAS vs. West Virginia vs. Arizona State at Texas A&M ALABAMA vs. Vanderbilt HARTFORD GEORGIA vs. UConn | te 3-18-10 1-23-10 3-27-10 11-28-16 1-10-15 3-4-14 3-11-12 12-29-09 3-1-12 4-2-11 |
| | IELD-GOAL ATTE Opp. vs. Arizona State UCLA ARKANSAS ARKANSAS ARKANSAS to Le Miss vs. North Carolina UT MARTIN FIELD-GOAL ATT Opp. | MPTS Date 11-28-16 1-23-16 1-23-10 2-27-14 11-11-11 12-29-16 12-17-16 11-25-16 EMPTS | 33 33 32 28 28 28 28 28 28 28 28 28 27 27 27 FEWES 3s. | CHATTANOOGA vs. East Tennessee Sta ARKANSAS vs. West Virginia vs. Arizona State at Texas A&M ALABAMA vs. Vanderbilt HARTFORD GEORGIA vs. UConn ST 3-POINT ATTEN | te 3-18-10 1-23-10 3-27-10 11-28-16 1-10-15 3-4-14 3-11-12 12-29-09 3-1-12 4-2-11 XPTS |
| | IELD-GOAL ATTE Opp. vs. Arizona State UCLA ARKANSAS ARKANSAS MARIST at Ole Miss vs. North Carolina UT MARTIN FIELD-GOAL ATT Opp. at South Carolina | MPTS 11-28-16 12-3-16 1-23-16 1-23-10 2-27-14 11-11 12-29-16 12-29-16 11-25-16 EMPTS Date 1-24-15 | 33 33 32 28 28 28 28 28 28 28 28 28 28 27 27 27 FEWES 3 5 . 5 | CHATTANOOGA vs. East Tennessee Sta ARKANSAS vs. West Virginia vs. Arizona State at Texas A&M ALABAMA vs. Vanderbilt HARTFORD GEORGIA vs. UConn ST 3-POINT ATTEN Opp. vs. Wisconsin | te 3-18-10 1-23-10 3-27-10 11-28-16 1-10-15 3-4-14 3-11-12 12-29-09 3-1-12 4-2-11 /PTS <u>Date</u> 4-4-15 |
| | IELD-GOAL ATTE Opp. vs. Arizona State UCLA ARKANSAS ARKANSAS ARKANSAS MARIST at Ole Miss vs. North Carolina UT MARTIN FIELD-GOAL ATT Opp. at South Carolina at Robert Morris | MPTS 11-28-16 12-3-16 1-23-10 1-23-10 1-23-10 1-23-10 12-27-14 11-11-11 12-29-16 11-25-16 EMPTS Date 1-24-15 3-19-13 | 33 33 32 28 28 28 28 28 28 28 28 27 27 27 FEWES 35. 5 | CHATTANOOGA vs. East Tennessee Sta ARKANSAS vs. West Virginia vs. Arizona State at Texas A&M ALABAMA vs. Vanderbilt HARTFORD GEORGIA vs. UConn ST 3-POINT ATTEN Opp. vs. Wisconsin vs. Wisconsin | te 3-18-10 1-23-10 3-27-10 11-28-16 1-10-15 3-4-14 3-11-12 12-29-09 3-1-12 4-2-11 /PTS Date 4-4-15 4-5-14 |
| | IELD-GOAL ATTE Opp. vs. Arizona State UCLA ARKANSAS ARKANSAS ARKANSAS to Le Miss vs. North Carolina UT MARTIN FIELD-GOAL ATT Opp. at South Carolina at Robert Morris ALABAMA | MPTS 11-28-16 12-3-16 1-23-16 1-23-10 2-27-14 11-11-11 12-29-16 12-25-16 EMPTS Date 1-24-15 3-19-13 1-31-15 | 33 33 32 28 28 28 28 28 28 28 28 28 27 FEWE 3s. 5 5 5 | CHATTANOOGA vs. East Tennessee Sta ARKANSAS vs. West Virginia vs. Arizona State at Texas A&M ALABAMA vs. Vanderbilt HARTFORD GEORGIA vs. UConn ST 3-POINT ATTEN Opp. vs. Wisconsin at Tennessee | te 3-18-10 1-23-10 3-27-10 11-28-16 1-10-15 3-4-14 3-11-12 12-29-09 3-1-12 4-2-11 APTS Date 4-4-15 4-5-14 1-14-12 |
| | IELD-GOAL ATTE Opp. vs. Arizona State UCLA ARKANSAS ARKANSAS ARKANSAS MARIST at Ole Miss vs. North Carolina UT MARTIN FIELD-GOAL ATT Opp. at South Carolina at Robert Morris | MPTS 11-28-16 12-3-16 1-23-10 1-23-10 1-23-10 1-23-10 12-27-14 11-11-11 12-29-16 11-25-16 EMPTS Date 1-24-15 3-19-13 | 33 33 32 28 28 28 28 28 28 28 28 27 27 27 FEWES 5 5 5 5 5 5 5 5 5 5 5 5 5 5 5 5 5 5 5 | CHATTANOOGA vs. East Tennessee Sta ARKANSAS vs. West Virginia vs. Arizona State at Texas A&M ALABAMA vs. Vanderbilt HARTFORD GEORGIA vs. UConn ST 3-POINT ATTEN Opp. vs. Wisconsin vs. Wisconsin | te 3-18-10 1-23-10 3-27-10 11-28-16 1-10-15 3-4-14 3-11-12 12-29-09 3-1-12 4-2-11 /PTS Date 4-4-15 4-5-14 |
| | IELD-GOAL ATTE Opp. vs. Arizona State UCLA ARKANSAS ARKANSAS MARIST at Ole Miss vs. North Carolina UT MARTIN FIELD-GOAL ATT Opp. at South Carolina at Robert Morris ALABAMA TENNESSEE FLORIDA vs. Providence | MPTS Date 11-28-16 1-23-16 1-23-10 2-27-14 11-11-11 12-29-16 12-17-16 11-25-16 EMPTS Date 1-24-15 3-19-13 1-31-15 1-31-15 1-31-12 2-15-14 12-1-13 | 33 33 32 28 28 28 28 28 28 28 28 28 27 27 FEWES 35. 5 5 5 5 5 5 5 5 5 5 5 5 5 5 5 5 5 5 | CHATTANOOGA vs. East Tennessee Sta ARKANSAS vs. West Virginia vs. Arizona State at Texas A&M ALABAMA vs. Vanderbilt HARTFORD GEORGIA vs. UConn ST 3-POINT ATTEN Opp. vs. Wisconsin at Tennessee FLORIDA Vanderbilt at Missouri | te 3-18-10 1-23-10 3-27-10 11-28-16 1-10-15 3-4-14 3-11-12 12-29-09 3-1-12 4-2-11 // TTS Date 4-4-15 4-5-14 1-14-12 3-7-15 1-20-15 1-20-15 |
| | IELD-GOAL ATTE Opp. vs. Arizona State UCLA ARKANSAS ARKANSAS MARIST at Ole Miss vs. North Carolina UT MARTIN FIELD-GOAL ATT Opp. at South Carolina at Robert Morris ALABAMA TENNESSEE FLORIDA vs. Providence vs. LSU | MPTS Date 11-28-16 1-23-16 1-23-10 2-27-14 11-111 12-29-16 12-17-16 11-25-16 EMPTS Date 1-24-15 3-19-13 1-31-15 1-31-12 2-15-14 12-1-13 3-9-12 | 33 33 32 28 28 28 28 28 28 28 28 27 27 27 FEWES 5 5 5 5 6 6 6 7 7 | CHATTANOOGA vs. East Tennessee Sta ARKANSAS vs. West Virginia vs. Arizona State at Texas A&M ALABAMA vs. Vanderbilt HARTFORD GEORGIA vs. UConn ST 3-POINT ATTEN Opp. vs. Wisconsin vs. Wisconsin at Tennessee FLORIDA Vanderbilt at Missouri PROVIDENCE | te 3-18-10 1-23-10 3-27-10 11-28-16 1-10-15 3-4-14 3-11-12 12-29-09 3-1-12 4-2-11 APTS Date 4-4-15 4-5-14 1-14-12 3-7-15 1-20-15 11-30-14 |
| | IELD-GOAL ATTE Opp. vs. Arizona State UCLA ARKANSAS ARKANSAS MARIST at Ole Miss vs. North Carolina UT MARTIN FIELD-GOAL ATT Opp. at South Carolina at Robert Morris ALABAMA TENNESSEE FLORIDA vs. Providence | MPTS Date 11-28-16 1-23-16 1-23-10 2-27-14 11-11-11 12-29-16 12-17-16 11-25-16 EMPTS Date 1-24-15 3-19-13 1-31-15 1-31-15 1-31-12 2-15-14 12-1-13 | 33 33 32 28 28 28 28 28 28 28 27 FEWES 5 5 5 6 6 7 7 7 7 | CHATTANOOGA vs. East Tennessee Sta ARKANSAS vs. West Virginia vs. Arizona State at Texas A&M ALABAMA vs. Vanderbilt HARTFORD GEORGIA vs. UConn ST 3-POINT ATTEN Opp. vs. Wisconsin at Tennessee FLORIDA Vanderbilt at Missouri PROVIDENCE vs. Louisville | te $3-18-10$ 1-23-10 3-27-10 11-28-16 1-10-15 3-4-14 3-11-12 12-29-09 3-1-12 4-2-11 //PTS Date 4-4-15 4-5-14 1-14-12 3-7-15 1-29-15 1-29-15 1-29-15 1-29-15 1-29-14 3-31-12 |
| WES1 | IELD-GOAL ATTE Opp. vs. Arizona State UCLA ARKANSAS ARKANSAS MARIST at Ole Miss vs. North Carolina UT MARTIN FIELD-GOAL ATT Opp. at South Carolina at Robert Morris ALABAMA TENNESSEE FLORIDA vs. Providence vs. LSU | MPTS Date 11-28-16 1-23-16 1-23-10 2-27-14 11-111 12-29-16 12-17-16 11-25-16 EMPTS Date 1-24-15 3-19-13 1-31-15 1-31-12 2-15-14 12-1-13 3-9-12 | 33 33 32 28 28 28 28 28 28 28 28 27 27 27 FEWES 5 5 5 5 6 6 6 7 7 | CHATTANOOGA vs. East Tennessee Sta ARKANSAS vs. West Virginia vs. Arizona State at Texas A&M ALABAMA vs. Vanderbilt HARTFORD GEORGIA vs. UConn ST 3-POINT ATTEN Opp. vs. Wisconsin vs. Wisconsin at Tennessee FLORIDA Vanderbilt at Missouri PROVIDENCE | te 3-18-10 1-23-10 3-27-10 11-28-16 1-10-15 3-4-14 3-11-12 12-29-09 3-1-12 4-2-11 APTS Date 4-4-15 4-5-14 1-14-12 3-7-15 1-20-15 11-30-14 |
| WES1 | IELD-GOAL ATTE Opp. vs. Arizona State UCLA ARKANSAS ARKANSAS ARKANSAS to le Miss vs. North Carolina UT MARTIN FIELD-GOAL ATT Opp. at South Carolina at Robert Morris ALABAMA TENNESSEE FLORIDA vs. Providence vs. LSU vs. Cleveland State REE THROWS Opp. | MPTS Date 11-28-16 1-23-10 2-27-14 11-11-11 12-29-16 12-17-16 11-25-16 EMPTS Date 1-24-15 3-19-13 1-31-15 1-31-15 1-31-15 1-31-12 2-15-14 12-1-13 3-9-12 11-24-09 Date | 33 33 32 28 28 28 28 28 28 28 27 FEWES 55 5 6 6 7 7 7 7 7 7 7 MOST | CHATTANOOGA vs. East Tennessee Sta ARKANSAS vs. West Virginia vs. Arizona State at Texas A&M ALABAMA vs. Vanderbilt HARTFORD GEORGIA vs. UConn ST 3-POINT ATTEN Opp. vs. Wisconsin at Tennessee FLORIDA Vanderbilt at Missouri PROVIDENCE vs. Louisville | te 3-18-10 1-23-10 3-27-10 11-28-16 1-10-15 3-4-14 3-11-12 12-29-09 3-1-12 4-2-11 /PTS Date 4-4-15 4-5-14 1-14-12 3-7-15 1-29-15 1-29-15 1-29-15 1-29-11 |
| WES1 | IELD-GOAL ATTE Opp. vs. Arizona State UCLA ARKANSAS ARKANSAS MARIST at Ole Miss vs. North Carolina UT MARTIN FIELD-GOAL ATT Opp. at South Carolina at Robert Morris ALABAMA TENNESSEE FLORIDA vs. Providence vs. LSU vs. Cleveland State REE THROWS Opp. vs. Indiana | MPTS Date 11-28-16 1-23-16 1-23-10 2-27-14 11-11-11 12-29-16 12-29-16 11-25-16 EMPTS Date 1-24-15 3-19-13 1-31-15 1-31-12 2-15-14 12-1-13 3-9-12 11-24-09 Date 3-23-12 | 33 33 32 28 28 28 28 28 28 28 27 27 FEWES 5 5 5 5 5 5 5 5 5 5 5 5 5 5 5 7 7 7 7 | CHATTANOOGA vs. East Tennessee Sta ARKANSAS vs. West Virginia vs. Arizona State at Texas A&M ALABAMA vs. Vanderbilt HARTFORD GEORGIA vs. UConn ST 3-POINT ATTEN Opp. vs. Wisconsin vs. Wisconsin vs. Wisconsin at Tennessee FLORIDA Vanderbilt at Missouri PROVIDENCE vs. Louisville at Indiana REBOUNDS Opp. | te 3-18-10 1-23-10 3-27-10 11-28-16 1-10-15 3-4-14 3-11-12 12-29-09 3-1-12 4-2-11 /PTS Date 4-4-15 4-5-14 1-4-12 3-7-15 1-20-15 11-30-14 3-31-12 12-10-11 Date |
| WES1 | IELD-GOAL ATTE Opp. vs. Arizona State UCLA ARKANSAS ARKANSAS ARKANSAS MARIST at Ole Miss vs. North Carolina UT MARTIN FIELD-GOAL ATT Opp. at South Carolina at Robert Morris ALABAMA TENNESSEE FLORIDA vs. Providence vs. LSU vs. Cleveland State REE THROWS Opp. vs. Indiana at South Carolina | MPTS Date 11-28-16 1-23-10 2-27-14 11-11-11 12-29-16 12-17-16 11-25-16 TEMPTS Date 1-24-15 3-19-13 1-31-15 1-31-12 2-15-14 12-1-13 3-9-12 11-24-09 Date Date | 33 33 32 28 28 28 28 28 28 28 27 27 FEWES 3s. 5 5 5 6 6 7 7 7 7 7 7 MOST Rebs. 59 | CHATTANOOGA vs. East Tennessee Sta ARKANSAS vs. West Virginia vs. Arizona State at Texas A&M ALABAMA vs. Vanderbilt HARTFORD GEORGIA vs. Uconn ST 3-POINT ATTEN Opp. vs. Wisconsin at Tennessee FLORIDA Vanderbilt at Missouri PROVIDENCE vs. Louisville at Indiana REBOUNDS Opp. vs. Arizona State | te 3-18-10 1-23-10 3-27-10 11-28-16 1-10-15 3-4-14 3-11-12 12-29-09 3-1-12 4-2-11 //PTS Date 4-4-15 4-5-14 1-14-12 3-7-15 1-20-15 1-20-15 1-20-15 1-20-15 1-20-11 Date 12-20-11 Date 12-20-12 12- |
| WES1 | IELD-GOAL ATTE Opp. vs. Arizona State UCLA ARKANSAS ARKANSAS ARKANSAS MARIST at Ole Miss vs. North Carolina UT MARTIN FIELD-GOAL ATT Opp. at South Carolina at Robert Morris ALABAMA TENNESSEE FLORIDA vs. Providence vs. LSU vs. Cleveland State REE THROWS Opp. vs. Indiana at South Carolina LOUISVILLE | MPTS Date 11-28-16 1-23-16 1-23-10 2-27-14 11-11-11 12-29-16 12-27-16 11-25-16 EMPTS Date 1-24-15 3-19-13 1-31-15 1-31-15 1-31-15 1-31-15 1-31-12 2-15-14 12-1-13 3-9-12 11-24-09 Date 3-23-12 3-114 12-31-11 | 33 33 32 28 28 28 28 28 28 28 27 FEWES 35. 5 5 6 6 7 7 7 7 MOST Rebs. 59 59 | CHATTANOOGA vs. East Tennessee Sta ARKANSAS vs. West Virginia vs. Arizona State at Texas A&M ALABAMA vs. Vanderbilt HARTFORD GEORGIA vs. UConn ST 3-POINT ATTEN Opp. vs. Wisconsin at Tennessee FLORIDA Vanderbilt at Missouri PROVIDENCE vs. Louisville at Indiana REBOUNDS Opp. vs. Arizona State ARKANSAS | te 3-18-10 1-23-10 3-27-10 11-28-16 1-10-15 3-4-14 3-11-12 12-29-09 3-1-12 4-2-11 // TTS Date 4-4-15 4-5-14 1-4-12 3-7-15 1-20-15 1-20-15 1-30-14 Date 1-28-16 1-28-16 1-28-16 1-28-16 |
| WES1 | IELD-GOAL ATTE Opp. vs. Arizona State UCLA ARKANSAS ARKANSAS ARKANSAS MARIST at Ole Miss vs. North Carolina UT MARTIN FIELD-GOAL ATT Opp. at South Carolina at Robert Morris ALABAMA TENNESSEE FLORIDA vs. Providence vs. LSU vs. Cleveland State REE THROWS Opp. vs. Indiana at South Carolina | MPTS Date 11-28-16 1-23-10 2-27-14 11-11-11 12-29-16 12-17-16 11-25-16 TEMPTS Date 1-24-15 3-19-13 1-31-15 1-31-12 2-15-14 12-1-13 3-9-12 11-24-09 Date Date | 33 33 32 28 28 28 28 28 28 28 27 27 FEWES 3s. 5 5 5 6 6 7 7 7 7 7 7 MOST Rebs. 59 | CHATTANOOGA vs. East Tennessee Sta ARKANSAS vs. West Virginia vs. Arizona State at Texas A&M ALABAMA vs. Vanderbilt HARTFORD GEORGIA vs. Uconn ST 3-POINT ATTEN Opp. vs. Wisconsin at Tennessee FLORIDA Vanderbilt at Missouri PROVIDENCE vs. Louisville at Indiana REBOUNDS Opp. vs. Arizona State | te 3-18-10 1-23-10 3-27-10 11-28-16 1-10-15 3-4-14 3-11-12 12-29-09 3-1-12 4-2-11 //PTS Date 4-4-15 4-5-14 1-14-12 3-7-15 1-20-15 1-20-15 1-20-15 1-20-15 1-20-11 Date 12-20-11 Date 12-20-12 12- |
| WES1 | IELD-GOAL ATTE Opp. vs. Arizona State UCLA ARKANSAS ARKANSAS ARKANSAS MARIST at Ole Miss vs. North Carolina UT MARTIN FIELD-GOAL ATT Opp. at South Carolina at Robert Morris ALABAMA TENNESSEE FLORIDA vs. Providence vs. LSU vs. Cleveland State REE THROWS Opp. vs. Indiana at South Carolina LOUISVILLE MOREHEAD STATE INDIANA vs. Auburn | MPTS Date 11-28-16 1-23-16 1-23-10 2-27-14 11-11-11 12-29-16 12-27-16 11-25-16 EMPTS Date 1-24-15 3-19-13 1-31-15 1-31-15 1-31-15 1-31-15 1-31-15 1-24-09 Date 3-23-12 3-1-14 12-31-11 11-21-12 12-11-10 3-14-15 | 33 33 32 28 28 28 28 28 28 28 28 28 28 28 28 28 | CHATTANOOGA vs. East Tennessee Sta ARKANSAS vs. West Virginia vs. Arizona State at Texas A&M ALABAMA vs. Vanderbilt HARTFORD GEORGIA vs. UConn ST 3-POINT ATTEN Opp. vs. Wisconsin at Tennessee FLORIDA Vanderbilt at Missouri PROVIDENCE vs. Louisville at Indiana REBOUNDS Opp. vs. Arizona State ARKANSAS LOUISVILLE ROBERT MORRIS NJIT | te 3-18-10 1-23-10 3-27-10 11-28-16 1-10-15 3-4.14 3-11-12 12-29-09 3-1-12 4-2-11 // TTS Date 4-4-15 4-4-15 4-4-15 4-4-15 4-5-14 1-14-12 3-7-15 1-20-15 1-30-14 3-31-12 12-29-15 11-30-14 3-31-12 12-29-15 11-30-14 3-31-12 12-29-15 11-30-14 3-31-12 12-29-15 11-30-14 3-31-12 12-29-15 11-30-14 3-31-12 12-29-15 11-30-14 3-31-12 12-31-11 11-128-16 12-23-10 12-33-111 11-17-13 11-14-15 |
| WES1 | IELD-GOAL ATTE Opp. vs. Arizona State UCLA ARKANSAS ARKANSAS ARKANSAS ANARIST at Ole Miss vs. North Carolina UT MARTIN FIELD-GOAL ATT Opp. at South Carolina at Robert Morris ALABAMA TENNESSEE FLORIDA vs. Providence vs. LSU vs. Cleveland State REE THROWS Opp. vs. Indiana at South Carolina LOUISVILLE MOREHEAD STATE INDIANA vs. Auburn UNC ASHEVILLE | MPTS Date 11-28-16 1-23-10 2-27-14 11-11-11 12-29-16 12-17-16 11-25-16 EMPTS Date 1-24-15 3-19-13 1-31-15 1-31-12 2-15-14 12-1-13 3-9-12 11-24-09 Date 0-24-09 Date 11-24-19 3-12-11 11-21-12 11-21-12 11-21-12 11-21-12 11-21-12 11-21-12 11-21-12 11-21-12 | 33 33 32 28 28 28 28 28 28 27 27 FEWES 5 5 5 5 6 6 6 7 7 7 7 7 7 MOST Rebs. 59 59 59 59 59 57 56 54 53 | CHATTANOOGA vs. East Tennessee Sta ARKANSAS vs. West Virginia vs. Arizona State at Texas A&M ALABAMA vs. Vanderbilt HARTFORD GEORGIA vs. Uconn ST 3-POINT ATTEN Opp. vs. Wisconsin at Tennessee FLORIDA Vanderbilt at Missouri PROVIDENCE vs. Louisville at Indiana REBOUNDS Opp. vs. Arizona State ARKANSAS LOUISVILLE ROBERT MORRIS NJIT at Texas A&M | te 3-18-10 1-23-10 3-27-10 11-28-16 1-10-15 3-4-14 3-11-12 12-29-09 3-1-12 4-2-11 APTS Date 4-4-15 4-5-14 1-14-12 3-7-15 1-20-15 11-30-14 3-31-12 12-10-11 Date 11-28-16 1-23-10 12-31-11 11-17-13 11-14-15 1-0-15 |
| WES1 | IELD-GOAL ATTE Opp. vs. Arizona State UCLA ARKANSAS ARKANSAS ARKANSAS ARKANSAS MARIST at Ole Miss vs. North Carolina UT MARTIN FIELD-GOAL ATT Opp. at South Carolina at Robert Morris ALABAMA TENNESSEE FLORIDA vs. Providence vs. LSU vs. Cleveland State ERET HROWS Opp. vs. Indiana at South Carolina LOUISVILLE MOREHEAD STATE INDIANA vs. Auburn UNC ASHEVILLE vs. Baylor | MPTS Date 11-28-16 1-23-10 2-27-14 11-11-11 12-29-16 12-17-16 11-25-16 EMPTS Date 1-24-15 3-19-13 1-31-15 1-31-15 1-31-15 1-31-15 1-31-12 2-15-14 12-1-13 3-9-12 11-24-09 Date 3-23-12 3-11-14 12-31-11 11-21-12 12-31-11 11-21-12 3-12-11 11-21-12 3-12-11 11-21-12 3-12-11 11-21-12 3-12-11 11-21-12 3-12-12-12 | 33 33 32 28 28 28 28 28 28 28 27 FEWES 55 5 6 6 7 7 7 7 7 7 7 7 7 7 7 7 7 7 55 5 5 5 | CHATTANOOGA vs. East Tennessee Sta ARKANSAS vs. West Virginia vs. Arizona State at Texas A&M ALABAMA vs. Vanderbilt HARTFORD GEORGIA vs. UConn ST 3-POINT ATTEN Opp. vs. Wisconsin at Tennessee FLORIDA Vanderbilt at Missouri PROVIDENCE vs. Louisville at Indiana REBOUNDS Opp. vs. Arizona State ARKANSAS LOUISVILLE ROBERT MORRIS NJIT at Texas A&M MONTANA STATE | te 3-18-10 1-23-10 3-27-10 11-28-16 1-10-15 3-4-14 3-11-12 12-29-09 3-1-12 4-2-11 MPTS Date 4-4-15 4-5-14 4-5-14 4-5-14 1-14-12 3-7-15 1-29-15 |
| WES1 | IELD-GOAL ATTE Opp. vs. Arizona State UCLA ARKANSAS ARKANSAS ARKANSAS ANARIST at Ole Miss vs. North Carolina UT MARTIN FIELD-GOAL ATT Opp. at South Carolina at Robert Morris ALABAMA TENNESSEE FLORIDA vs. Providence vs. LSU vs. Cleveland State REE THROWS Opp. vs. Indiana at South Carolina LOUISVILLE MOREHEAD STATE INDIANA vs. Auburn UNC ASHEVILLE | MPTS Date 11-28-16 1-23-10 2-27-14 11-11-11 12-29-16 12-17-16 11-25-16 EMPTS Date 1-24-15 3-19-13 1-31-15 1-31-12 2-15-14 12-1-13 3-9-12 11-24-09 Date 0-24-09 Date 11-24-19 3-12-11 11-21-12 11-21-12 11-21-12 11-21-12 11-21-12 11-21-12 11-21-12 11-21-12 | 33 33 32 28 28 28 28 28 28 27 27 FEWES 5 5 5 5 6 6 6 7 7 7 7 7 7 MOST Rebs. 59 59 59 59 59 57 56 54 53 | CHATTANOOGA vs. East Tennessee Sta ARKANSAS vs. West Virginia vs. Arizona State at Texas A&M ALABAMA vs. Vanderbilt HARTFORD GEORGIA vs. Uconn ST 3-POINT ATTEN Opp. vs. Wisconsin at Tennessee FLORIDA Vanderbilt at Missouri PROVIDENCE vs. Louisville at Indiana REBOUNDS Opp. vs. Arizona State ARKANSAS LOUISVILLE ROBERT MORRIS NJIT at Texas A&M | te 3-18-10 1-23-10 3-27-10 11-28-16 1-10-15 3-4-14 3-11-12 12-29-09 3-1-12 4-2-11 APTS Date 4-4-15 4-5-14 1-14-12 3-7-15 1-20-15 11-30-14 3-31-12 12-10-11 Date 11-28-16 1-23-10 12-31-11 11-17-13 11-14-15 1-0-15 |
| | IELD-GOAL ATTE Opp. vs. Arizona State UCLA ARKANSAS ARKANSAS ARKANSAS ARKANSAS MARIST at Ole Miss vs. North Carolina UT MARTIN FIELD-GOAL ATT Opp. at South Carolina at Robert Morris ALABAMA TENNESSEE FLORIDA vs. Providence vs. LSU vs. Cleveland State REE THROWS Opp. vs. Indiana at South Carolina LOUISVILLE MOREHEAD STATE INDIANA vs. Auburn UNC ASHEVILLE vs. Baylor ILLINOIS STATE at North Carolina | MPTS Date 11-28-16 1-23-16 1-23-10 2-27-14 11-11-11 12-29-16 12-27-16 11-25-16 EMPTS Date 1-24-15 3-19-13 1-31-12 2-15-14 12-4-15 11-24-09 Date 3-23-12 3-1-14 12-31-12 2-15-14 11-24-09 Date 3-23-12 3-1-14 12-31-11 11-21-12 12-31-11 11-21-12 11-30-15 | 33 33 32 28 28 28 28 28 28 27 FEWES 35. 5 5 6 6 7 7 7 7 MOST Rebs. 59 59 59 59 57 56 54 53 53 53 53 | CHATTANOOGA vs. East Tennessee Sta ARKANSAS vs. West Virginia vs. Arizona State at Texas A&M ALABAMA vs. Vanderbilt HARTFORD GEORGIA vs. UConn ST 3-POINT ATTEN Opp. vs. Wisconsin at Tennessee FLORIDA Vanderbilt at Missouri PROVIDENCE vs. Louisville at Indiana REBOUNDS Opp. vs. Arizona State ARKANSAS LOUISVILLE ROBERT MORRIS NJIT at Texas A&M MONTANA STATE at Mississippi State at LSU | te 3-18-10 1-23-10 3-27-10 11-28-16 1-10-15 3-4+14 3-11-12 12-29-09 3-1-12 4-2-11 APTS Date 4-4-15 4-5-14 1-4-12 3-7-15 1-20-15 1-30-14 3-31-12 12-29-15 11-30-14 3-31-12 12-29-15 11-30-14 3-31-12 12-29-15 11-30-14 3-31-12 12-29-15 11-30-14 3-31-12 12-29-15 11-30-14 3-31-12 12-3-10 |
| | IELD-GOAL ATTE Opp. vs. Arizona State UCLA ARKANSAS ARKANSAS MARIST at Ole Miss vs. North Carolina UT MARTIN FIELD-GOAL ATT Opp. at South Carolina at Robert Morris ALABAMA TENNESSEE FLORIDA vs. Providence vs. LSU vs. Cleveland State REE THROWS Opp. vs. Indiana at South Carolina LOUISVILLE MOREHEAD STATE INDIANA vs. Auburn UNC ASHEVILLE vs. Baylor ULLINOIS STATE at North Carolina | MPTS Date 11-28-16 1-23-16 1-23-10 2-27-14 11-11-11 12-29-16 12-29-16 11-25-16 EMPTS Date 1-24-15 3-19-13 1-31-12 2-15-14 12-1-13 3-9-12 11-24-09 Date 3-23-12 3-1-14 12-31-11 11-21-12 12-31-11 11-21-12 11-30-15 12-14-13 | 33 33 32 28 28 28 28 28 27 27 FEWES 5 5 5 5 6 6 6 7 7 7 7 7 FEWES 5 5 5 5 5 5 5 5 5 5 5 5 5 5 5 5 5 5 5 | CHATTANOOGA vs. East Tennessee Sta ARKANSAS vs. West Virginia vs. Arizona State at Texas A&M ALABAMA vs. Vanderbilt HARTFORD GEORGIA vs. UConn ST 3-POINT ATTEN Opp. vs. Wisconsin at Tennessee FLORIDA Vanderbilt at Missouri PROVIDENCE vs. Louisville at Indiana REBOUNDS Opp. vs. Arizona State ARKANSAS LOUISVILLE ROBERT MORRIS NJIT at Texas A&M MONTANA STATE at Missispipi State at LSU ST REBOUNDS | te 3-18-10 1-23-10 3-27-10 11-28-16 1-10-15 3-4-14 3-11-12 12-29-09 3-1-12 4-2-11 APTS Date 4-4-15 4-5-14 1-23-15 1-29-15 11-30-14 3-31-12 12-21-0-11 Date 11-28-16 1-23-10 12-31-01 11-17-13 11-14-15 11-23-14 2-3-10 12-31-01 11-17-13 11-14-15 11-23-10 12-31-01 11-17-13 11-14-15 11-23-14 2-6-10 2-6-10 |
| | IELD-GOAL ATTE Opp. vs. Arizona State UCLA ARKANSAS ARKANSAS ARKANSAS ARKANSAS MARIST at Ole Miss vs. North Carolina UT MARTIN FIELD-GOAL ATT Opp. at South Carolina at Robert Morris ALABAMA TENNESSEE FLORIDA vs. Providence vs. LSU vs. Cleveland State REE THROWS Opp. vs. Indiana at South Carolina LOUISVILLE MOREHEAD STATE INDIANA vs. Auburn UNC ASHEVILLE vs. Baylor ILLINOIS STATE at North Carolina | MPTS Date 11-28-16 1-23-16 1-23-10 2-27-14 11-11-11 12-29-16 12-27-16 11-25-16 EMPTS Date 1-24-15 3-19-13 1-31-12 2-15-14 12-4-15 11-24-09 Date 3-23-12 3-1-14 12-31-12 2-15-14 11-24-09 Date 3-23-12 3-1-14 12-31-11 11-21-12 12-31-11 11-21-12 11-30-15 | 33 33 32 28 28 28 28 28 28 27 FEWES 35. 5 5 6 6 7 7 7 7 MOST Rebs. 59 59 59 59 57 56 54 53 53 53 53 | CHATTANOOGA vs. East Tennessee Sta ARKANSAS vs. West Virginia vs. Arizona State at Texas A&M ALABAMA vs. Vanderbilt HARTFORD GEORGIA vs. UConn ST 3-POINT ATTEN Opp. vs. Wisconsin at Tennessee FLORIDA Vanderbilt at Missouri PROVIDENCE vs. Louisville at Indiana REBOUNDS Opp. vs. Arizona State ARKANSAS LOUISVILLE ROBERT MORRIS NJIT at Texas A&M MONTANA STATE at Missispipi State at LSU ST REBOUNDS | te 3-18-10 1-23-10 3-27-10 11-28-16 1-10-15 3-4+14 3-11-12 12-29-09 3-1-12 4-2-11 APTS Date 4-4-15 4-5-14 1-4-12 3-7-15 1-20-15 1-30-14 3-31-12 12-29-15 11-30-14 3-31-12 12-29-15 11-30-14 3-31-12 12-29-15 11-30-14 3-31-12 12-29-15 11-30-14 3-31-12 12-29-15 11-30-14 3-31-12 12-3-10 |
| | IELD-GOAL ATTE Opp. vs. Arizona State UCLA ARKANSAS ARKANSAS ARKANSAS MARIST at Ole Miss vs. North Carolina UT MARTIN FIELD-GOAL ATT Opp. at South Carolina at Robert Morris ALABAMA TENNESSEE FLORIDA vs. Providence vs. LSU vs. Cleveland State REE THROWS Opp. vs. Indiana at South Carolina LOUISVILLE MOREHEAD STATE INDIANA vs. Auburn UNC ASHEVILLE vs. Baylor ILLINOIS STATE at North Carolina UNC ASHEVILLE vs. Baylor ILLINOIS STATE at North Carolina | MPTS Date 11-28-16 1-23-10 2-27-14 11-11-11 12-29-16 12-17-16 11-25-16 EMPTS Date 1-24-15 3-19-13 1-31-15 1-31-12 2-15-14 12-21-13 3-9-12 11-24-09 Date 0-3-23-12 3-1-14 12-31-11 11-21-12 11-21-12 11-30-15 12-14-13 0-35 12-14-13 12-31-16 | 33 33 32 28 28 28 28 28 28 27 27 FEWES 5 5 5 6 6 6 7 7 7 7 7 FEWES 5 5 5 5 5 5 5 5 5 5 5 5 5 5 5 5 5 5 5 | CHATTANOOGA vs. East Tennessee Sta ARKANSAS vs. West Virginia vs. Arizona State at Texas A&M ALABAMA vs. Vanderbilt HARTFORD GEORGIA vs. Uconn ST 3-POINT ATTEN Opp. vs. Wisconsin at Tennessee FLORIDA Vanderbilt at Missouri PROVIDENCE vs. Louisville at Indiana REBOUNDS Opp. vs. Arizona State ARKANSAS LOUISVILLE ROBERT MORRIS NJIT at Texas A&M MONTANA STATE at Missispi State at LSU ST REBOUNDS Opp. ALABAMA at Tennessee | te 3-18-10 1-23-10 3-27-10 11-28-16 1-10-15 3-4-14 3-11-12 12-29-09 3-1-12 4-2-11 APTS Date 4-4-15 4-5-14 1-14-12 3-7-15 1-29-15 11-30-14 3-31-12 12-10-11 Date 11-28-16 1-28 |
| | IELD-GOAL ATTE Opp. vs. Arizona State UCLA ARKANSAS ARKANSAS ARKANSAS ARKANSAS MARIST at Ole Miss vs. North Carolina UT MARTIN FIELD-GOAL ATT Opp. at South Carolina at Robert Morris ALABAMA TENNESSEE FLORIDA vs. Providence vs. LSU vs. Cleveland State FLORIDA vs. Providence vs. LSU vs. Cleveland State FEE THROWS Opp. Vs. Indiana at South Carolina LOUISVILLE MOREHEAD STATE INDIANA vs. Auburn UNC ASHEVILLE vs. Baylor ILLINOIS STATE at North Carolina FREE THROWS Opp. vs. UConn VANDERBILT vs. Michigan | MPTS Date 11-28-16 1-23-10 2-27-14 11-11-11 12-29-16 12-17-16 11-25-16 EMPTS Date 1-24-15 3-19-13 1-31-15 1-31-15 1-31-15 1-31-15 1-34-15 11-24-09 Date 3-23-12 3-1-14 12-31-11 11-21-12 11-30-15 12-14-13 3-30-14 | 33 33 32 28 28 28 28 28 28 28 27 FEWES 55 5 6 6 7 7 7 7 7 7 7 7 7 7 7 7 7 7 7 | CHATTANOOGA vs. East Tennessee Sta ARKANSAS vs. West Virginia vs. Arizona State at Texas A&M ALABAMA vs. Vanderbilt HARTFORD GEORGIA vs. Uconn ST 3-POINT ATTEN Opp. vs. Wisconsin at Tennessee FLORIDA Vanderbilt at Missouri PROVIDENCE vs. Louisville at Indiana REBOUNDS Opp. vs. Arizona State ARKANSAS LOUISVILLE ROBERT MORRIS NJIT at Texas A&M MONTANA STATE at Mississippi State at LSU ST REBOUNDS Opp. ALABAMA at Tennessee vs. Wisconsin | te 3-18-10 1-23-10 3-27-10 11-28-16 1-10-15 3-4-14 3-11-12 12-29-09 3-1-12 4-2-11 /PTS Date 4-4-15 4-5-14 4-5-14 4-5-14 1-14-12 3-7-15 1-29-15 1-29-15 1-29-15 1-29-15 1-30-14 Date 11-28-16 1-23-10 12-31-11 11-17-13 11-14-15 11-05 11-05 11-05 11-05 11-05 11-05 11-05 11-05 11-10-15 11-23-10 2-6-10 Date 1-31-15 2-16-13 4-4-15 |
| | IELD-GOAL ATTE Opp. vs. Arizona State UCLA ARKANSAS ARKANSAS ARKANSAS ARKANSAS MARIST at Ole Miss vs. North Carolina UT MARTIN FIELD-GOAL ATT Opp. at South Carolina at Robert Morris ALABAMA TENNESSEE FLORIDA vs. Providence vs. LSU vs. Cleveland State REE THROWS Opp. vs. Indiana at South Carolina LOUISVILLE MOREHEAD STATE INDIANA vs. Auburn UNC ASHEVILLE vs. Baylor ILLINOIS STATE at North Carolina CORE FREE THROWS Opp. vs. USU vs. Cloonn VANDERBILT vs. Michigan at Florida | MPTS Date 11-28-16 1-23-16 1-23-10 2-27-14 11-11-11 12-29-16 12-29-16 11-25-16 EMPTS Date 1-24-15 3-19-13 1-31-15 1-31-12 2-15-14 12-1-13 3-9-12 11-24-09 Date 3-23-12 3-1-14 12-31-11 11-21-12 12-11-10 3-44-15 11-8-13 3-55-12 11-30-15 12-14-13 Date 4-2-11 1-23-16 3-30-14 2-12-13 | 33 33 32 28 28 28 28 28 28 27 FEWES 35. 5 5 6 6 7 7 7 7 MOST Rebs. 59 59 59 59 59 57 56 54 53 53 53 53 53 53 53 53 53 53 53 53 53 | CHATTANOOGA vs. East Tennessee Sta ARKANSAS vs. West Virginia vs. Arizona State at Texas A&M ALABAMA vs. Vanderbilt HARTFORD GEORGIA vs. UConn ST 3-POINT ATTEN Opp. vs. Wisconsin vs. Wisconsin vs. Wisconsin at Tennessee FLORIDA Vanderbilt at Missouri PROVIDENCE vs. Louisville at Indiana REBOUNDS Opp. vs. Arizona State ARKANSAS LOUISVILLE ROBERT MORRIS NJIT at Texas A&M MONTANA STATE at Missispipi State at LSU ST REBOUNDS Opp. ALABAMA at Tennessee vs. Wisconsin GEORGIA | te 3-18-10 1-23-10 3-27-10 11-28-16 1-10-15 3-4-14 3-11-12 12-29-09 3-1-12 4-2-11 APTS Date 4-4-15 4-4-15 4-4-15 4-4-15 1-29-15 11-30-14 3-37-15 1-29-15 11-30-14 3-31-12 12-10-11 Date 11-28-16 1-23-10 12-31-01 12- |
| | IELD-GOAL ATTE Opp. vs. Arizona State UCLA ARKANSAS ARKANSAS ARKANSAS ARKANSAS MARIST at Ole Miss vs. North Carolina UT MARTIN FIELD-GOAL ATT Opp. at South Carolina at Robert Morris ALABAMA TENNESSEE FLORIDA vs. Providence vs. LSU vs. Cleveland State FLORIDA vs. Providence vs. LSU vs. Cleveland State FEE THROWS Opp. Vs. Indiana at South Carolina LOUISVILLE MOREHEAD STATE INDIANA vs. Auburn UNC ASHEVILLE vs. Baylor ILLINOIS STATE at North Carolina FREE THROWS Opp. vs. UConn VANDERBILT vs. Michigan | MPTS Date 11-28-16 1-23-10 2-27-14 11-11-11 12-29-16 12-17-16 11-25-16 TEMPTS Date 1-24-15 3-19-13 1-31-15 1-31-15 1-31-12 2-15-14 12-21-13 3-9-12 11-24-09 Date 3-23-12 3-1-14 12-31-11 11-21-12 11-21-12 11-21-12 11-30-15 12-14-13 Date 4-27-11 1-23-16 3-30-14 2-21-31 1-22-13 | 33 33 32 28 28 28 28 28 28 28 27 FEWES 55 5 6 6 7 7 7 7 7 7 7 7 7 7 7 7 7 7 7 | CHATTANOOGA vs. East Tennessee Sta ARKANSAS vs. West Virginia vs. Arizona State at Texas A&M ALABAMA vs. Vanderbilt HARTFORD GEORGIA vs. Uconn ST 3-POINT ATTEN Opp. vs. Wisconsin at Tennessee FLORIDA Vanderbilt at Missouri PROVIDENCE vs. Louisville at Indiana REBOUNDS Opp. vs. Arizona State ARKANSAS LOUISVILLE ROBERT MORRIS NJIT at Texas A&M MONTANA STATE at Mississippi State at LSU ST REBOUNDS Opp. ALABAMA at Tennessee vs. Wisconsin | te 3-18-10 1-23-10 3-27-10 11-28-16 1-10-15 3-4-14 3-11-12 12-29-09 3-1-12 4-2-11 APTS Date 4-4-15 4-5-14 1-14-12 3-7-15 1-29-15 11-30-14 3-31-12 12-10-11 11-28-16 1-2 |
| | IELD-GOAL ATTE Opp. vs. Arizona State UCLA ARKANSAS ARKANSAS ARKANSAS ARKANSAS MARIST at Ole Miss vs. North Carolina UT MARTIN FIELD-GOAL ATT Opp. at South Carolina at Robert Morris ALABAMA TENNESSEE FLORIDA vs. Providence vs. LSU vs. Cleveland State FLORIDA vs. Providence vs. LSU vs. Cleveland State FLORIDA vs. Providence vs. LSU vs. Cleveland State REE THROWS Opp. vs. Indiana at South Carolina LOUISVILLE NOREHEAD STATE INDIANA vs. Auburn UNC ASHEVILLE vs. Baylor ILLINOIS STATE at North Carolina FREE THROWS Opp. vs. UCCON VANDERBILT vs. Michigan at Florida at Alabama vs. Princeton at LSU | MPTS Date 11-28-16 1-23-16 1-23-10 2-27-14 11-11-11 12-29-16 12-27-16 11-25-16 EMPTS Date 1-24-15 3-19-13 1-31-15 1-31-12 2-15-14 12-1-13 3-9-12 11-24-09 Date 3-23-12 3-1-14 12-31-11 11-21-12 12-11-10 3-44-15 11-8-13 3-25-12 11-30-15 12-14-13 | 33 33 32 28 28 28 28 28 28 27 27 FEWES 5 5 5 5 6 6 6 7 7 7 7 7 FEWES 5 5 5 5 5 5 5 5 5 5 5 5 5 5 5 5 5 5 5 | CHATTANOOGA vs. East Tennessee Sta ARKANSAS vs. West Virginia vs. Arizona State at Texas A&M ALABAMA vs. Vanderbilt HARTFORD GEORGIA vs. UConn ST 3-POINT ATTEN Opp. vs. Wisconsin at Tennessee FLORIDA Vanderbilt at Missouri PROVIDENCE vs. Louisville at Indiana REBOUNDS Opp. vs. Arizona State ARKANSAS LOUISVILLE ROBERT MORRIS NJIT at Texas A&M MONTANA STATE at Mississippi State at LSU ST REBOUNDS Opp. ALABAMA at Tennessee vs. Wisconsin GEORGIA NORTH CAROLINA TENNESSEE vs. Baylor | te 3-18-10 1-23-10 3-27-10 11-28-16 1-10-15 3-4-14 3-11-12 12-29-09 3-1-12 4-2-11 APTS Date 4-4-15 4-5-14 1-23-10 12-37-15 1-29-15 11-30-14 3-31-12 12-29-15 11-30-14 3-31-12 12-29-15 11-30-14 3-31-12 12-29-15 11-30-14 3-31-12 12-31-01 11-12-13 11-14-15 11-13-14 11-15 12-13-14 11-15 12-13-14 11-15 12-13-14 11-15 12-13-14 11-15 12-13-14 12-13-15 12-13-15 12- |
| | IELD-GOAL ATTE Opp. vs. Arizona State UCLA ARKANSAS ARKANSAS ARKANSAS ARKANSAS MARIST at Ole Miss vs. North Carolina UT MARTIN FIELD-GOAL ATT Opp. at South Carolina at Robert Morris ALABAMA TENNESSEE FLORIDA vs. Providence vs. LSU vs. Cleveland State REE THROWS Opp. vs. Indiana at South Carolina LOUISVILLE MOREHEAD STATE INDIANA vs. Auburn UNC ASHEVILLE vs. Baylor ILLINOIS STATE at North Carolina FREE THROWS Opp. vs. UConn VANDERBILT vs. Michigan at Florida at Alabama vs. Princeton at LSU vs. UCA | MPTS Date 11-28-16 1-23-10 2-27-14 11-11-11 12-29-16 12-17-16 11-25-16 EMPTS Date 1-24-15 3-19-13 1-31-15 1-31-15 1-31-15 1-31-15 1-31-15 1-31-15 1-31-15 1-31-15 1-31-15 1-31-15 12-10-15 12-20-14 | 33 33 32 28 28 28 28 28 28 28 27 FEWES 55 5 6 6 6 7 7 7 7 FEWES 55 56 6 6 7 7 7 7 FEWES 55 55 6 6 7 7 7 7 FEWES 55 55 55 55 55 55 55 55 55 55 55 55 55 | CHATTANOOGA vs. East Tennessee Sta ARKANSAS vs. West Virginia vs. Arizona State at Texas A&M ALABAMA vs. Vanderbilt HARTFORD GEORGIA vs. Uconn ST 3-POINT ATTEN Opp. vs. Wisconsin at Tennessee FLORIDA Vanderbilt at Missouri PROVIDENCE vs. Louisville at Indiana REBOUNDS Opp. vs. Arizona State ARKANSAS LOUISVILLE ROBERT MORRIS NJIT at Texas A&M MONTANA STATE at Mississippi State at LSU ST REBOUNDS Opp. ALABAMA at Tennessee vs. Wisconsin GEORGIA NORTH CAROLINA TENNESSEE | te 3-18-10 1-23-10 3-27-10 11-28-16 1-10-15 3-4-14 3-11-12 12-29-09 3-1-12 4-2-11 //TTS Date 4-4-15 4-5-14 1-14-12 3-7-15 1-29-15 11-30-14 3-31-12 12-21-011 Date 11-28-16 1-23-10 12-31-11 11-17-13 11-14-15 1-10-15 11-23-14 2-6-10 Date 1-31-15 2-16-13 3-4-15 2-3-15 12-31-41 1-18-14 |
| | IELD-GOAL ATTE Opp. vs. Arizona State UCLA ARKANSAS ARKANSAS ARKANSAS ARKANSAS MARIST at Ole Miss vs. North Carolina UT MARTIN FIELD-GOAL ATT Opp. at South Carolina at Robert Morris ALABAMA TENNESSEE FLORIDA vs. Providence vs. LSU vs. Cleveland State FLORIDA vs. Providence vs. LSU vs. Cleveland State FLORIDA vs. Providence vs. LSU vs. Cleveland State REE THROWS Opp. vs. Indiana at South Carolina LOUISVILLE NOREHEAD STATE INDIANA vs. Auburn UNC ASHEVILLE vs. Baylor ILLINOIS STATE at North Carolina FREE THROWS Opp. vs. UCCON VANDERBILT vs. Michigan at Florida at Alabama vs. Princeton at LSU | MPTS Date 11-28-16 1-23-16 1-23-10 2-27-14 11-11-11 12-29-16 12-27-16 11-25-16 EMPTS Date 1-24-15 3-19-13 1-31-15 1-31-12 2-15-14 12-1-13 3-9-12 11-24-09 Date 3-23-12 3-1-14 12-31-11 11-21-12 12-11-10 3-44-15 11-8-13 3-25-12 11-30-15 12-14-13 | 33 33 32 28 28 28 28 28 28 27 27 FEWES 5 5 5 5 6 6 6 7 7 7 7 7 FEWES 5 5 5 5 5 5 5 5 5 5 5 5 5 5 5 5 5 5 5 | CHATTANOOGA vs. East Tennessee Sta ARKANSAS vs. West Virginia vs. Arizona State at Texas A&M ALABAMA vs. Vanderbilt HARTFORD GEORGIA vs. UConn ST 3-POINT ATTEN Opp. vs. Wisconsin at Tennessee FLORIDA Vanderbilt at Missouri PROVIDENCE vs. Louisville at Indiana REBOUNDS Opp. vs. Arizona State ARKANSAS LOUISVILLE ROBERT MORRIS NJIT at Texas A&M MONTANA STATE at Mississippi State at LSU ST REBOUNDS Opp. ALABAMA at Tennessee vs. Wisconsin GEORGIA NORTH CAROLINA TENNESSEE vs. Baylor | te 3-18-10 1-23-10 3-27-10 11-28-16 1-10-15 3-4-14 3-11-12 12-29-09 3-1-12 4-2-11 APTS Date 4-4-15 4-5-14 1-23-10 12-37-15 1-29-15 11-30-14 3-31-12 12-29-15 11-30-14 3-31-12 12-29-15 11-30-14 3-31-12 12-29-15 11-30-14 3-31-12 12-31-01 11-12-13 11-14-15 11-13-14 11-15 12-13-14 11-15 12-13-14 11-15 12-13-14 11-15 12-13-14 11-15 12-13-14 12-13-15 12-13-15 12- |

3-20-10

at Georgia vs. Wake Forest

5



CALIPARI ERA TEAM SINGLE-GAME RECORDS

| | OFFENSIVE REBO | DUNDS Date | MOST Blks. | BLOCKS | Date | .895 D | t Ole Miss REXEL | 2-18-14 12-21-09 | +48 (92-44) +48 (88-40) | RADFORD | 11-25-14 11-23-11 |
|-------------------|-------------------------------------|----------------------|---------------|--|----------------------|---|------------------------------------|----------------------|---|--|-----------------------|
| :6 | ARKANSAS | 2-27-14 | 18 | ST. JOHN'S | 12-1-11 | .889 a | t Alabama | 1-17-15 | +44 (88-44) | DREXEL | 12-21-09 |
| 4 4 | GRAND CANYON | 11-14-14 3-27-10 | 15 14 | vs. Stony Brook | 3-17-16 3-3-10 | .889 T min 10 atten | ENNESSEE | 1-31-12 | +43 (104-61) +42 (100-58) | HARTFORD TEXAS A&M | 12-29-09 1-3-17 |
| 4 2 | vs. West Virginia NJIT | 3-27-10 11-14-15 | 14 | at Georgia vs. UCLA | 3-3-10 12-20-14 | | | | +40 (85-45) | GRAND CANYON | |
| 2 | at Auburn | 2-2-14 | 13 | at Ole Miss | 1-29-13 | | FREE-THROW | | +38 (87-49) | ROBERT MORRIS | |
| 2 | ARKANSAS | 1-23-10 | 13 | ARKANSAS | 1-17-12 | | pp. | Date 4-2-11 | +38 (88-50) | LIPSCOMB LSU | 12-15-12 |
| L L | VALPARAISO COLUMBIA | 12-7-16 12-10-14 | 13 13 | vs. Kansas MARIST | 11-15-11 11-11-11 | | s. UConn AST TENNESSEE ST. | | +38 (82-44) | LSU | 1-15-11 |
| 1 | at South Carolina | 3-1-14 | 15 | WANDI | 11-11-11 | .412 v | s. Wake Forest | 3-20-10 | | MARGIN IN SEC | C PLAY |
| 1 | BAYLOR | 12-1-12 | FEWE | ST BLOCKS | | | t Vanderbilt | 2-27-16 | Margin (Score |) Opponent | Date |
| 1 | at Indiana | 12-12-09 | Blks. | Орр. | Date | | ROVIDENCE | 11-30-14 12-29-12 | +49 (86-37) +42 (100-58) | MISSOUI TEXAS A&M | 1-13-15 1-3-17 |
| | ST OFFENSIVE REI | BOUNDS | 1 1 | at Vanderbilt vs. Alabama | 1-10-17 3-11-16 | | t Louisville LE MISS | 1-2-16 | +38 (82-44) | LSU | 1-15-11 |
| ebs. | Opp. | Date | 1 | at LSU | 1-5-16 | .500 B | OSTON | 11-24-15 | +35 (110-75) | AUBURN | 2-21-15 |
| | at South Carolina | 1-24-14 | 1 | WRIGHT STATE | 11-20-15 | | s. Georgia | 3-15-14 | +34 (82-48) | GEORGIA | 2-9-16 |
| | GEORGIA | 2-3-15 | 1 | ALABAMA | 1-31-15 | | s. Vanderbilt s. Oklahoma | 3-15-13 11-22-10 | +34 (88-54) +34 (77-43) | MISSOURI SOUTH CAROLINA | 1-27-16 |
| | ALABAMA MISSISSIPPI STATE | 1-31-15 2-15-11 | 1 1 | at Missouri vs. Wisconsin | 1-29-15 4-5-14 | min 10 atten | nots | 11-22-10 | +34 (86-52) | at South Carolina | 2-4-13 |
| | GEORGIA | 1-29-11 | 1 | at Florida | 3-8-14 | | | _ | +31 (90-59) | SOUTH CAROLINA | |
| | | | | | | | 3-POINT PERC | | +31 (101-70) | ARKANSAS | 1-23-10 |
| | DEFENSIVE REBO | | | STEALS | | | pp. t Florida | Date 3-1-16 | +30 (43-36) +30 (79-49) | MISSISSIPPI STAT GEORGIA | E 2-27-1: 3-1-12 |
| ebs. 9 | Opp. vs. Arizona State | Date 11-28-16 | 5tls. | Opp. LAFAYETTE | Date 11-16-12 | | REXEL | 12-21-09 | +30 (79-49) | GLONGIA | 5-1-12 |
| 9 | ROBERT MORRIS | 11-28-10 | 13 | OLE MISS | 1-2-16 | .667 A | USTIN PEAY | 12-19-09 | | MARGIN ON TH | |
| 9 | EASTERN MICHIGAN | 1-2-13 | 13 | vs. UConn | 12-9-09 | | s. Michigan | 3-30-14 | Margin (Score |) Opponent | Date |
| 8 | vs. Hampton | 3-19-15 | 12 | STEPHEN F. AUSTIN | 11-11-16 | | OSTON LORIDA | 11-30-10 2-6-16 | +34 (86-52) +31 (79-48) | at South Carolina at Portland | 2-4-12 11-19-10 |
| 8 8 | EASTERN KENTUCKY | 12-7-14 11-24-09 | 12 12 | BOSTON NORTH CAROLINA | 11-24-15 12-13-14 | | LORIDA | 2-6-16 | +31 (79-48) +27 (89-62) | at South Carolina | |
| 8 7 | vs. Cleveland State at Texas A&M | 11-24-09 | 12 | PROVIDENCE | 11-30-14 | .591 v | s. Alabama | 3-11-16 | +26 (81-55) | at LSU | 2-6-10 |
| 7 | LOUISVILLE | 12-31-11 | 12 | LIPSCOMB | 12-15-12 | .583 v | s. Arkansas | 3-15-15 | +24 (74-50) | at LSU | 1-28-12 |
| 7 | ARKANSAS | 1-23-10 | 12 | PORTLAND | 11-26-11 | | t Florida | 2-5-11 | +23 (99-76) | at Ole Miss | 12-29-16 1-17-15 |
| 5 | vs. FLORIDA | 2-25-17 | 12 12 | vs. Cornell | 3-25-10 | min 10 atten | ipis | | +22 (70-48) +22 (75-53) | at Alabama at Auburn | 1-17-15 |
| 6 6 | at Florida RADFORD | 3-1-16 11-23-11 | 12 | GEORGIA vs. UNC Asheville | 1-9-10 11-30-09 | LOWEST | 3-POINT PERC | ENTAGE | +18 (74-56) | at Mississippi State | |
| 5 | MARIST | 11-11-11 | | | | Pct. C | pp. | Date | +18 (66-48) | at Tennessee | 2-17-15 |
| | | | | ST STEALS | | | s. Alabama | 3-12-10 | +17 (90-73) | at Indiana | 12-12-09 |
| | ST DEFENSIVE REI | | Stls. | Opp. | Date 12 6 12 | | EXAS t Tennessee | 12-5-14 2-27-10 | VICTORY | MARGIN AT A M | |
| ebs. | Opp. at Tennessee | Date 2-16-13 | 0 1 | vs. Baylor vs. Michigan State | 12-6-13 11-12-13 | .100 T | ENNESSEE | 1-31-12 | SITE | | |
| 3 | NORTH CAROLINA | 12-13-14 | 1 | at Robert Morris | 3-19-13 | .111 a | t Vanderbilt | 1-10-17 | Margin (Score |) Opponent | Date |
| 5 | vs. Baylor | 12-6-13 | 1 | vs. West Virginia | 3-19-11 | .118 C | OLUMBIA | 12-10-14 | +46 (115-69) | vs. Arizona State | 11-28-16 |
| 5 | at Alabama | 1-18-11 | 1 | FLORIDA | 2-26-11 | | s. LSU s. West Virginia | 3-9-12 3-27-10 | +39 (78-39) +39 (83-44) | vs. West Virginia vs. UCLA | 3-26-15 12-20-14 |
| 5 | vs. Wisconsin ALABAMA | 4-4-15 1-31-15 | MOST | PERSONAL FOUL | S | | s. Cornell | 3-25-10 | +38 (85-47) | vs. Penn State | 11-19-11 |
| 5 | TEXAS A&M | 1-12-13 | Fls. | Opp. | Date | .143 G | EORGIA | 1-9-10 | +32 (72-40) | vs. Kansas | 11-18-14 |
| 5 | at Auburn | 1-11-12 | 33 | at Kansas | 1-30-16 | | DUISVILLE | 1-2-10 | +30 (90-60) | vs. Wake Forest | 3-20-10 |
| 5 | vs. UConn | 11-24-10 | 31 | at Arkansas | 1-14-14 | min 10 atten | ipts | | +29 (100-71) +29 (74-45) | vs. East Tennessee St vs. Tennessee | t. 3-18-10 3-13-10 |
| ιοςτ | ASSISTS | | 31 29 | at North Carolina at South Carolina | 12-14-13 3-1-14 | HIGHEST | REBOUND MA | RGIN | +28 (85-57) | vs. Stony Brook | 3-13-10 |
| ssts. | Opp. | Date | 29 | VANDERBILT | 1-30-10 | Mg. C | pp. | Date | +26 (85-59) | vs. Alabama | 3-11-16 |
| | vs. Arizona State | 11-28-16 | 27 | vs. Hofstra | 12-11-16 | +31 N | ĴIŤ | 11-14-15 | | | |
|) | HARTFORD | 12-29-09 | 27 | at Florida | 3-1-16 | | RAND CANYON ORTHERN KY. | 11-14-14 11-10-13 | | MARGIN ON TH C | |
| 8 | LIU-BROOKLYN vs. UNC Asheville | 11-23-12 11-30-09 | 27 27 | at UCLA vs. West Virginia | 12-3-15 3-27-10 | | s. Little Rock | 1-3-12 | Margin (Score | Opponent | Date |
| | CLEVELAND STATE | 11-23-16 | | - | | +26 v | s. Arizona State | 11-28-16 | +34 (86-52) | at South Carolina | 2-4-12 |
| | AUBURN | 2-21-15 | | ST PERSONAL FO | | +26 L | OUISVILLE | 12-31-11 | +27 (89-62) | at South Carolina | 2-13-16 |
| 5 | vs. UCLA | 12-20-14 | Fls. | Opp. | Date | | ASTERN KENTUCKY ASTERN MICHIGAN | | +26 (81-55) +24 (74-50) | at LSU at LSU | 2-6-10 1-28-12 |
| 4 4 | at Ole Miss UT MARTIN | 12-29-16 11-25-16 | 7 8 | HARTFORD MONTANA STATE | 12-29-09 11-23-14 | | t Indiana | 12-12-13 | +24 (74-50) +23)99-76) | at Ole Miss | 12-29-16 |
| + | BOSTON | 11-25-16 | 8 | LAFAYETTE | 11-23-14 11-16-12 | +24 S | OUTH CAROLINA | 2-14-15 | +22 (70-48) | at Alabama | 1-17-15 |
| 1 | MARIST | 11-11-11 | 8 | vs. Florida | 3-10-12 | +23 R | OBERT MORRIS | 11-17-13 | +22 (75-53) | at Auburn | 1-19-13 |
| 4 | vs. East Tennessee St | ate 3-18-10 | 8 | vs. Princeton | 3-17-11 | +23 D | REXEL | 12-21-09 | +18 (74-56) | at Mississippi State | |
| E/V/C4 | ST ASSISTS | | 8 | WINTHROP | 12-22-10 | LOWEST | REBOUND MA | RGIN | +18 (66-48) +16 (77-61) | at Tennessee at Alabama | 2-17-15 1-9-16 |
| E VV E 3 ssts. | Opp. | Date | 8 8 | DREXEL vs. UNC Asheville | 12-21-09 11-30-09 | Mg. C | pp. | Date | +16 (69-53) | at Missouri | 1-29-15 |
| | LSÚ | 2-22-14 | | | | -25 a | t Florida | 2-4-17 | | | |
| | VANDERBILT | 3-1-11 | | EST FIELD-GOAL P | | -18 a -16 v | t Tennessee s. Baylor | 2-16-13 12-6-13 | TOURNAN | MARGIN IN TH | ESEC |
| | at Florida vs. Wisconsin | 2-4-17 4-4-15 | Pct. .677 | Opp. LIU-BROOKLYN | Date 11-23-12 | -16 V | s. Maryland | 11-9-12 | Margin (Score |) Opponent | Date |
| | vs. Florida | 3-13-15 | .647 | AUBURN | 2-21-15 | -15 T | ENNEŚSEE | 1-18-14 | Margin (Score +29 (74-45) +26 (85-59) | vs. Tennessee | 3-13-10 |
| | ARKANSAS | 2-27-14 | .645 | LAFAYETTE | 11-16-12 | | t LSU | 1-5-16 | +26 (85-59) | vs. Alabama | 3-11-16 |
| | at Auburn | 2-12-14 | .643 | vs. Providence | 12-1-13 | | s. Wisconsin EORGIA | 4-4-15 2-3-15 | +24 (91-67) | vs. Auburn vs. LSU | 3-14-15 |
| | BOISE STATE vs. Vanderilt | 12-10-13 3-15-13 | .614 .613 | SOUTH CAROLINA MARIST | 2-5-13 11-11-11 | | t South Carolina | 2-3-15 1-24-14 | +18 (85-67) +17 (82-65) | vs. LSO vs. Arkansas | 3-14-14 3-12-17 |
| | VS. Vanderlit VANDERBILT | 2-20-13 | .603 | vs. Wake Forest | 3-20-10 | | s. Alabama | 3-12-10 | +16 (70-54) | vs. Florida | 3-13-11 |
| | at Tennessee | 1-14-12 | .603 | HARTFORD | 12-29-09 | -11 a | t Kansas | 1-30-16 | +15 (78-63) | vs. Arkansas | 3-15-15 |
| | vs. Washington | 11-23-10 | .600 | SAM HOUSTON STAT | E 11-19-09 | -11 T | EXAS | 12-5-14 | +15 (78-63) +15 (64-49) +14 (72-58) | vs. Florida | 3-13-15 |
| 1067 | TURNOVERS | | .593 | BOSTON | 11-30-10 | VICTORV | MARGINS | | +14 (72-58) +13 (93-80) | vs. Alabama vs. Georgia | 3-12-11 3-12-16 |
| 2051 Ds. | | Date | I OWF | ST FIELD-GOAL P | ст. | Margin (Sco | e) Opponent | Date | | Ū. | |
| <u>4</u> | Opp. MOREHEAD STATE | 11-13-09 | Pct. | Opp. | Date | +58(86-28) | ΜΟΝΤΔΝΔ STAT | E 11-13-14 | VICTORY | MARGIN IN TH | E NCA |
| 3 | SAM HOUSTON STAT | TE 11-19-09 | .269 | at South Carolina | 3-1-14 | +52 (101-49) +50 (108-58) +49 (86-37) | LAFAYETTE | 11-16-12 | TOURNAN | | |
| 1 | LOUISVILLE | 12-31-11 | .281 | at Texas A&M | 1-10-15 | +50 (108-58) | MARIST MISSOUI | 11-11-11 1-13-15 | Margin (Score +39 (78-39) |) Opponent | 2-26-15 |
| 1 | vs. Old Dominion | 11-20-11 | .296 | BAYLOR | 12-1-12 | +49 (86-37) +48 (92-44) | UT ARLINGTON | | +30 (90-60) | vs. West Virginia vs. Wake Forest | 3-26-15 3-20-10 |
| 1 0 | NORTH CAROLINA EASTERN MICHIGAN | 12-5-09 11-27-13 | .298 .309 | LOUISVILLE at Auburn | 12-31-11 2-12-14 | +48 (88-40) | RADFORD | 11-23-11 | +30 (90-60) +29 (100-71) | vs. East Tennessee S | |
| 0 | ALBANY | 11-13-15 | .309 | ALABAMA | 3-4-14 | +46 (115-69) | vs. Arizona State | 11-28-16 | +28 (85-57) | vs. Stony Brook | 3-17-16 |
| 0 | vs. Cleveland State | 11-24-09 | .339 | vs. UConn | 4-2-11 | +44 (88-44) +42 (100-58) | DREXEL | 12-21-09 | +23 (79-56) | vs. Hampton | 3-19-15 |
| | | | .342 | ARKANSAS | 2-27-14 | +42 (100-58) | TEXAS A&M | 1-3-17 | +23 (79-56) +17 (62-45) +16 (87-71) | vs. Cornell | 3-25-10 |
| | ST TURNOVERS | D-1 | .343 | vs. West Virginia | 3-27-10 | +43 (104-61) +40 (85-45) | HARTFORD GRAND CANYOI | 12-29-09 | +16 (87-71) +15 (81-66) | vs. Iowa State vs. Western Ky. | 3-17-12 3-15-12 |
| Os. | Opp. at Georgia | Date 3-3-15 | .346 | vs. Vanderbilt | 3-15-13 | +40 (85-45) +39 (78-39) | vs. West Virginia | | +13 (81-66) +13 (64-51) | vs. Western Ky. vs. Cincinnati | 3-15-12 |
| | at South Carolina | 2-4-12 | HIGH | ST FREE-THROW | РСТ. | +39 (83-44) | vs. UCLA | 12-20-14 | +12 (82-70) | vs. Baylor | 3-25-12 |
| | ALABAMA | 2-23-16 | Pct. | Opp. FLORIDA | Date | | | | +12 (102-90) | vs. Indiana | 3-23-12 |
| | COLUMBIA | 12-10-14 | 1.000 | FLORIDA | 2-7-12 | ARENA | MARGIN IN R | UPP | | | |
| | vs. Wisconsin | 4-5-14 | 1.000 | AUSTIN PEAY | 12-19-09 | | e) Opponent | Date | | | |
| | PORTLAND vs. Georgia | 11-26-11 3-12-16 | .958 .955 | TENNESSEE at Florida | 1-18-14 2-7-15 | +58 (86-28) | MONTANA STAT | E 11-13-14 | | | |
| | at Vanderbilt | 2-27-16 | .935 | vs. Indiana | 3-23-12 | +52 (101-49) | LAFAYETTE | 11-16-12 | | | |
| | | | .923 | | 2-25-15 | +50 (108-58) | MARIST | 11-11-11 | | | |
| | ALABAMA | 1-31-15 | | at Mississippi State | 2-23-13 | 10 (00 07) | MICCOURT | | | | |
| | | 1-31-15 | .923 | vs. Wisconsin | 4-4-15 | +49 (86-37) | MISSOURI | 1-13-15 | | | |





SEASON AVERAGES

| | Games played | |
|---|-----------------------|------|
| I | Minutes/game | |
| I | Points/game | |
| I | FG Pct | 47.9 |
| I | 3FG Pct | |
| I | FT Pct | |
| I | Rebounds/game | 4.0 |
| I | Assists/game | 4.6 |
| I | Turnovers/game | |
| I | Assist/turnover ratio | 1.9 |
| I | Steals/game | 1.5 |
| I | Blocks/game | 0.2 |
| I | | |

SEASON HIGHS

CAREER HIGHS

DE'AARON FOX

Freshman • Guard • 6-3 • Houston Cypress Lakes • Undergraduate Studies



- USA Today and CBS Sports All-America Third Team; AP All-America Honorable Mention All-SEC First Team (AP/Coaches), All-SEC Freshman Team (Coaches) and USBWA All-District IV Team, NABC District 21 First Team
- SEC All-Tournament MVP after averaging 22.0 points per game en route to the title
 In Sweet 16 against UCLA, set the NCAA Tournament freshman single-game scoring record with 39
- points. It was the most by any player in the NCAA Tournament this year
- Also the second most points by a Wildcat in the Calipari era (Monk scored 47 vs. UNC in December)
 Led the SEC in assists per game (4.6)
- Scored in double figures in 32 of 36 games he played and in 12 straight to close the season
- He led UK in scoring in all seven postseason games and averaged 21.6 points during that span - Had 10 20-point games this season
- Four-time SEC Freshman of the Week (Nov. 21, Dec. 5, Dec. 19 and Jan. 9)
 Emerged as UK's go-to late-game closer on offense in the last few months of the year
 Had 28 points vs. Alabama in the SEC semifinals. With Alabama lurking at 62-61, he scored UK's next nine points (extending lead to 71-63), and he scored 12 of UK's final 17 points. The 28 points were the most for a freshman in UK history in the SEC Tournament
- Scored 14 of his 16 points in the final 4:36 of the win at Georgia eight of them on free throws
- Scored 21 in the win at Mississippi State, including a run of nine straight in the final three minutes - Recorded just the second triple-double in program history with 14 points, 11 rebounds and 10 assists vs. Arizona State

| // | | | | | | | | | | | GA | M | E-I | B) | /-(| 5A | M | 1E | | 7 |
|--------------------------|----------|----|------|---------|-------|---------|-------|----------|-------|-----|-------|-----|-----|----|-----|-----|-----|-----|-----|------|
| | | | | Tota | | 3-Poin | ters | Free thr | ows | | Rebou | | 1 | | | | | | | |
| Opponent | Date | qs | min | fq-fqa | pct | 3fg-fga | pct | ft-fta | pct | off | def | tot | avq | pf | а | t/o | blk | stl | pts | avg |
| STEPHEN F. AUSTIN | 11/11/16 | * | 30 | 3-9 | .333 | 0-2 | .000 | 6-6 | 1.000 | 2 | 2 | 4 | 4.0 | 3 | 12 | 3 | 0 | 3 | 12 | 12.0 |
| CANISIUS | 11/13/16 | * | 33 | 6-13 | .462 | 0-3 | .000 | 9-9 | 1.000 | 1 | 3 | 4 | 4.0 | 1 | 3 | 2 | 0 | 0 | 21 | 16.5 |
| vs #13/13 Michigan State | 11/15/16 | * | 29 | 3-10 | .300 | 0-2 | .000 | 6-6 | 1.000 | 0 | 4 | 4 | 4.0 | 2 | 6 | 3 | 1 | 1 | 12 | 15.0 |
| DUQUESNE | 11/20/16 | * | 31 | 5-13 | .385 | 1-2 | .500 | 5-8 | .625 | 1 | 6 | 7 | 4.8 | 2 | 6 | 1 | 0 | 3 | | 15.3 |
| CLEVELAND STATE | 11/23/16 | * | 33 | 6-15 | .400 | 0-2 | .000 | 4-7 | .571 | 0 | 4 | 4 | 4.6 | 1 | 11 | 2 | 1 | 2 | 16 | 15.4 |
| UT-MARTIN | 11/25/16 | * | 28 | 7-12 | .583 | 0-3 | .000 | 2-4 | .500 | 1 | 5 | 6 | 4.8 | 2 | 5 | 4 | 0 | 3 | 16 | 15.5 |
| vs Arizona State | 11/28/16 | * | 31 | 6-9 | .667 | 1-1 | 1.000 | 1-2 | .500 | 2 | 9 | 11 | 5.7 | 3 | 10 | 4 | 0 | 2 | 14 | 15.3 |
| #11/9 UCLA | 12/03/16 | * | 34 | 8-20 | .400 | 1-4 | .250 | 3-5 | .600 | 0 | 2 | 2 | 5.3 | 4 | 9 | 2 | 0 | 1 | 20 | 15.9 |
| VALPO | 12/07/16 | * | 29 | 3-9 | .333 | 0-1 | .000 | 3-8 | .375 | 1 | 6 | 7 | 5.4 | 1 | 5 | 1 | 1 | 2 | 9 | 15.1 |
| vs Hofstra | 12/11/16 | * | 24 | 5-8 | .625 | 0-1 | .000 | 5-5 | 1.000 | 0 | 5 | 5 | 5.4 | 3 | 2 | 2 | 0 | 0 | | 15.1 |
| vs #7/6 North Carolina | 12/17/16 | * | 35 | 9-21 | .429 | 0-2 | .000 | 6-7 | .857 | 0 | 4 | 4 | 5.3 | 1 | 10 | 2 | 0 | 2 | 24 | 15.9 |
| at #10/11 Louisville | 12/21/16 | * | 34 | 7-15 | .467 | 1-3 | .333 | 6-10 | .600 | 0 | 2 | 2 | 5.0 | 3 | 3 | 4 | 0 | 2 | 21 | 16.3 |
| at Ole Miss | 12/29/16 | * | 23 | 3-10 | .300 | 0-2 | .000 | 1-3 | .333 | 0 | 5 | 5 | 5.0 | 2 | 7 | 1 | 0 | 3 | | 15.6 |
| TEXAS A&M | 01/03/17 | * | 28 | 5-9 | .556 | 0-1 | .000 | 5-8 | .625 | 1 | 4 | 5 | 5.0 | 0 | 6 | 3 | 0 | 2 | 15 | 15.6 |
| ARKANSAS | 01/07/17 | * | 36 | 10-16 | .625 | 0-2 | .000 | 7-7 | 1.000 | 0 | 6 | 6 | 5.1 | 2 | 6 | 2 | 0 | 1 | 27 | 16.3 |
| at Vanderbilt | 01/10/17 | | 25 | 11-17 | .647 | 0-1 | .000 | 0-0 | .000 | 0 | 5 | 5 | 5.1 | 4 | 2 | 1 | 0 | 1 | | 16.7 |
| AUBURN | 01/14/17 | * | 27 | 6-11 | .545 | 1-2 | .500 | 0-2 | .000 | 1 | 3 | 4 | 5.0 | 5 | 5 | 1 | 0 | 1 | 13 | 16.5 |
| at Mississippi State | 01/17/17 | * | 36 | 8-15 | .533 | 0-3 | .000 | 5-9 | .556 | 0 | 5 | 5 | 5.0 | 0 | 5 | 3 | 0 | 1 | 21 | 16.7 |
| #24/24 SOUTH CAROLINA | | * | 8 | 3-3 | 1.000 | 0-0 | .000 | 0-1 | .000 | 0 | 1 | 1 | 4.8 | 0 | 1 | 0 | 0 | 0 | 6 | 16.2 |
| at Tennessee | 01/24/17 | * | 25 | 4-9 | .444 | 2-2 | 1.000 | 7-8 | .875 | 0 | 0 | 0 | 4.6 | 4 | 4 | 2 | 1 | 2 | 17 | 16.2 |
| #2/1 KANSAS | 01/28/17 | * | 38 | 5-12 | .417 | 0-2 | .000 | 0-0 | .000 | 0 | 2 | 2 | 4.4 | 3 | 2 | 5 | 0 | 2 | 10 | 15.9 |
| GEORGIA | 01/31/17 | | dnp | - | - | - | - | - | - | - | - | - | - | - | - | - | - | - | - | - |
| at #24/23 Florida | 02/04/17 | | 25 | 5-11 | .455 | 0-1 | .000 | 9-10 | .900 | 0 | 3 | 3 | 4.4 | 4 | 0 | 3 | 0 | 0 | | 16.0 |
| LSU | 02/07/17 | * | 33 | 7-13 | .538 | 1-2 | .500 | 1-1 | 1.000 | 0 | 4 | 4 | 4.3 | 2 | 6 | 3 | 0 | 3 | 16 | 16.0 |
| at Alabama | 02/11/11 | * | 30 | 3-12 | .250 | 0-2 | .000 | 1-1 | 1.000 | 1 | 0 | 1 | 4.2 | 4 | 3 | 2 | 0 | 2 | 7 | 15.7 |
| TENNESSEE | 02/14/17 | * | 32 | 5-13 | .385 | 0-2 | .000 | 3-5 | .600 | 0 | 3 | 3 | 4.2 | 5 | 6 | 0 | 1 | 2 | 13 | 15.6 |
| at Georgia | 02/18/17 | * | 25 | 4-14 | .286 | 0-2 | .000 | 8-10 | .800 | 1 | 4 | 5 | 4.2 | 3 | 5 | 4 | 0 | 0 | 16 | 15.6 |
| at Mizzou | 02/21/17 | * | 34 | 4-10 | .400 | 1-2 | .500 | 4-6 | .667 | 1 | 4 | 5 | 4.2 | 2 | 4 | 2 | 0 | 0 | 13 | 15.5 |
| #13/12 FLORIDA | 02/25/17 | | dnp | | - | - | | | | | - | - | | - | - | - | | | | - |
| VANDERBILT | 02/28/17 | | 26 | 5-9 | .556 | 1-1 | 1.000 | 2-2 | 1.000 | 0 | 4 | 4 | 4.2 | 1 | 1 | 5 | 0 | 0 | 13 | 15.4 |
| at Texas A&M | 03/04/17 | | 25 | 6-13 | .462 | 2-4 | .500 | 5-5 | 1.000 | 0 | 3 | 3 | 4.2 | 3 | 1 | 1 | 0 | 0 | 19 | 15.5 |
| vs Georgia | 03/10/17 | | 27 | 7-12 | .583 | 1-2 | .500 | 5-8 | .625 | 2 | 1 | 3 | 4.1 | 4 | 4 | 2 | 0 | 1 | 20 | 15.7 |
| vs Alabama | 03/11/17 | * | 35 | 8-12 | .667 | 1-2 | .500 | 11-15 | .733 | 0 | 5 | 5 | 4.2 | 2 | 2 | 5 | 0 | 2 | 28 | 16.1 |
| vs Arkansas | 03/12/17 | | 26 | 6-10 | .600 | 1-1 | 1.000 | 5-7 | .714 | 2 | 1 | 3 | 4.1 | 3 | 2 | 2 | 0 | 2 | | 16.1 |
| vs Northern Kentucky | 03/17/17 | | 34 | 8-15 | .533 | 0-1 | .000 | 3-4 | .750 | 2 | 0 | 2 | 4.1 | 2 | 3 | 6 | 2 | 1 | 19 | 16.2 |
| vs #19/19 Wichita State | 03/19/17 | | 31 | 5-13 | .385 | 0-1 | .000 | 4-6 | .667 | 0 | 2 | 2 | 4.0 | 3 | 1 | 2 | 0 | 2 | 14 | 16.1 |
| vs #8/6 UCLA | 03/24/17 | * | 36 | 13-20 | .650 | 0-1 | .000 | 13-15 | .867 | 1 | 2 | 3 | 4.0 | 2 | 4 | 1 | 0 | 2 | 39 | 16.8 |
| vs #8/6 North Carolina | 03/26/17 | 24 | 28 | 5-14 | .357 | 2-4 | .500 | 1-2 | .500 | 1 | 3 | 4 | 4.0 | 4 | 3 | 1 | 0 | 2 | 13 | 16.7 |
| Totals | | 34 | 1064 | 214-447 | .479 | 17-69 | .246 | 156-212 | .736 | 21 | 122 | 143 | 4.0 | 90 | 165 | 87 | 1 | 53 | 601 | 16.7 |

| | | | SUPERLATIVES |
|----------------|---------|----------------|--------------|
| Seaso | n Stats | Career Stats | |
| 10+ points | 32 | 10+ points | 32 |
| 20+ points | 10 | 20+ points | 10 |
| 3+ assists | 26 | 3+ assists | 26 |
| 3+ steals | 5 | 3+ steals | 5 |
| 10+ rebounds | 1 | 10+ rebounds | 1 |
| Double-doubles | 4 | Double-doubles | 4 |
| Dunks | 19 | Dunks | 19 |

| | | | | | | | CARE | ER S1 | TATS | | | | | | | |
|---------|-------|-----------|---------|------|-------|------|---------|-------|----------------|-------|-----|----|-----|-----|-----|------|
| Year | | | | | | | | | | PF-FO | Ast | то | Blk | Stl | Pts | Avg |
| 2016-17 | 36-34 | 1064-29.6 | 214-447 | .479 | 17-69 | .246 | 156-212 | .736 | 21-122-143-4.0 | 90-2 | 165 | 87 | 7 | 53 | 601 | 16.7 |
| TOTAL | 36-34 | 1064-29.6 | 214-447 | .479 | 17-69 | .246 | 156-212 | .736 | 21-122-143-4.0 | 90-2 | 165 | 87 | 7 | 53 | 601 | 16.7 |





SEASON AVERAGES

| Games played | |
|-----------------------|--|
| Minutes/game | |
| Points/game | |
| FG Pct | |
| FT Pct | |
| Rebounds/game | |
| Assists/game | |
| Turnovers/game | |
| Assist/turnover ratio | |
| Steals/game | |
| Blocks/game | |
| | |

| Games played | |
|-----------------------|------|
| Minutes/game | 6.4 |
| Points/game | |
| FG Pct | |
| FT Pct | 40.0 |
| Rebounds/game | |
| Assists/game | 0.1 |
| Turnovers/game | 0.5 |
| Assist/turnover ratio | 0.3 |
| Steals/game | 0.1 |
| Blocks/game | 0.7 |
| | |

| | SEASON HIGHS |
|---------------|---|
| Points | 12, vs. UT MARTIN (11/25/16) |
| FG Made | |
| FG Attempts | |
| | |
| 3FG Attempts. | |
| FT Made | |
| FT Attempts | 5, vs. CLEVELAND ST. (11/23/16) |
| Rebounds | |
| Assists | 1, twice, last vs. ARKANSAS (1/7/17) |
| Steals | 1, vs. Hofstra (12/11/16) |
| | 2, three times, last vs. Hofstra (12/11/16) |
| Minutes | . 13, twice, last vs. UT MARTIN (11/25/16) |

CAREER HIGHS

| Points |
|---|
| |
| 3FG Attempts |
| FT Made3, vs. CLEVELAND ST. (11/23/16) |
| FT Attempts |
| Rebounds |
| Assists1, twice, last vs. ARKANSAS (1/7/17) |
| Steals 1, vs. Hofstra (12/11/16) |
| Blocks |
| Minutes |
| |

| | | | | | | | CARE | ER ST | ATS | | | | | | | |
|---------|-------|---------|--------|------|---------|------|--------|-------|-----------------|-------|-----|----|-----|-----|-----|-----|
| Year | GP-GS | Min-Avg | FG-FGA | Pct | 3FG-FGA | Pct | FT-FTA | Pct | Off-Def-Tot-Avg | PF-FO | Ast | то | Blk | Stl | Pts | Avg |
| 2016-17 | 15-0 | 96-6.4 | 17-29 | .586 | 0-0 | .000 | 6-15 | .400 | 12-19-31-2.1 | 19-0 | 2 | 7 | 10 | 1 | 40 | 2.7 |
| TOTAL | 15-0 | 96-6.4 | 17-29 | .586 | 0-0 | .000 | 6-15 | .400 | 12-19-31-2.1 | 19-0 | 2 | 7 | 10 | 1 | 40 | 2.7 |

SACHA KILLEYA-JONES

Freshman • Forward • 6-10 • Chapel Hill, N.C. Virginia Episcopal • Communication



- Made 15 appearaances, but none after the Jan. 21 game against South Carolina
- Scored 40 points, grabbed 31 rebounds and blocked 10 shots in his freshman season - Snared a career-high six rebounds while adding four points in a win over Arizona State - Scored 12 points and hauled in four rebounds vs. UT Martin
- Grabbed three rebounds in his UK debut, and another four against Canisius - One of five McDonald's All-Americans on the 2016-17 roster
- Posted 13 games with at least 20 points and 10 rebounds as a senior in high school - Named the Virginia Player of the Year as a senior
- Youngest player on the 2016-17 roster
- Won a state title and two AAU national championships during his prep career
- An accomplished quarterback up until his sophomore season in which he gave up football to focus on basketball

| | | | | | | | | | | GA | M | E-1 | 3Y | - | ч Р | ۱v | IE | | |
|---|----------|--------|--------|-------|---------|------|---------|-------|-----|--------|-----|-----|----|---|------------|-----|-----|-----|---|
| | | | lota | al l | 3-Point | ers | Free th | rows | | Rebour | nds | | | | | | | | F |
| Opponent | | gs min | fg-fga | pct | 3fg-fga | pct | ft-fta | pct | off | def | tot | avg | pf | а | | blk | stl | pts | а |
| STEPHEN F. AUSTIN | 11/11/16 | 9 | 0-1 | .000 | 0-0 | .000 | 0-0 | .000 | 1 | 2 | 3 | 3.0 | 0 | 0 | 2 | 1 | 0 | 0 | (|
| CANISIUS | 11/13/16 | 7 | 1-1 | 1.000 | 0-0 | .000 | 1-4 | .250 | 1 | 3 | 4 | 3.5 | 1 | 0 | 0 | 1 | 0 | 3 | |
| vs #13/13 Michigan State | 11/15/16 | 4 | 0-1 | .000 | 0-0 | .000 | 0-2 | .000 | 0 | 0 | 0 | 2.3 | 1 | 0 | 1 | 0 | 0 | 0 | |
| DUQUESNE | 11/20/16 | 13 | 3-5 | .600 | 0-0 | .000 | 0-0 | .000 | 1 | 2 | 3 | 2.5 | 2 | 0 | 0 | 2 | 0 | 6 | |
| CLEVELAND STATE | 11/23/16 | 11 | 1-2 | .500 | 0-0 | .000 | 3-5 | .600 | 0 | 2 | 2 | 2.4 | 0 | 0 | 0 | 1 | 0 | 5 | |
| JT-MARTIN | 11/25/16 | 13 | 6-8 | .750 | 0-0 | .000 | 0-0 | .000 | 1 | 3 | 4 | 2.7 | 3 | 0 | 1 | 1 | 0 | 12 | |
| /s Arizona State | 11/28/16 | 10 | 2-2 | 1.000 | 0-0 | .000 | 0-0 | .000 | 2 | 4 | 6 | 3.1 | 4 | 1 | 0 | 0 | 0 | 4 | |
| #11/9 UCLA | 12/03/16 | dnp | - | | - | - | - | - | - | - | - | - | - | - | - | - | - | - | |
| /ALPO | 12/07/16 | 8 | 1-2 | .500 | 0-0 | .000 | 0-2 | .000 | 2 | 1 | 3 | 3.1 | 1 | 0 | 2 | 2 | 0 | 2 | |
| vs Hofstra | 12/11/16 | 9 | 2-4 | .500 | 0-0 | .000 | 0-0 | .000 | 2 | 0 | 2 | 3.0 | 3 | 0 | 0 | 2 | 1 | 4 | |
| /s #7/6 North Carolina | 12/17/16 | 1 | 0-0 | .000 | 0-0 | .000 | 0-0 | .000 | 0 | 0 | 0 | 2.7 | 1 | 0 | 0 | 0 | 0 | 0 | |
| at #10/11 Louisville | 12/21/16 | dnp | - | - | - | - | - | - | - | - | - | - | - | - | - | - | | - | |
| at Ole Miss | 12/29/16 | 0 | 0-0 | .000 | 0-0 | .000 | 0-0 | .000 | 0 | 0 | 0 | 2.5 | 0 | 0 | 0 | 0 | 0 | 0 | |
| TEXAS A&M | 01/03/17 | 6 | 1-3 | .333 | 0-0 | .000 | 0-0 | .000 | 2 | 0 | 2 | 2.4 | 1 | 0 | 1 | 0 | 0 | 2 | |
| ARKANSAS | 01/07/17 | 2 | 0-0 | .000 | 0-0 | .000 | 2-2 | 1.000 | 0 | 2 | 2 | 2.4 | 0 | 1 | 0 | 0 | 0 | 2 | |
| at Vanderbilt | 01/10/17 | dnp | - | - | - | - | - | - | | | | - | - | - | - | - | | | |
| AUBURN | 01/14/17 | dnp | | | | | | | | | | | | - | | | | | |
| at Mississippi State | 01/17/17 | 1 | 0-0 | .000 | 0-0 | .000 | 0-0 | .000 | 0 | 0 | 0 | 2.2 | 2 | 0 | 0 | 0 | 0 | 0 | |
| #24/24 SOUTH CAROLINA | | 2 | 0-0 | .000 | 0-0 | .000 | 0-0 | .000 | Ő | Ő | Ő | 2.1 | 0 | Ő | Ő | Ő | Ő | Ő | |
| at Tennessee | 01/24/17 | dnp | - | .000 | - | - | - | .000 | - | - | - | - | - | - | - | - | - | - | |
| #2/1 KANSAS | 01/28/17 | dnp | | | | | | | | | | | | | | | | | |
| GEORGIA | 01/31/17 | dnp | | | | - | | | | | | | | | | | | | |
| at #24/23 Florida | 02/04/17 | dnp | | | | | | | | | | | | | | | | | |
| LSU | 02/07/17 | dnp | | - | | - | | | | | | | - | - | | | | | |
| at Alabama | 02/11/17 | dnp | | | | | | | | | - | | - | - | - | - | | | |
| TENNESSEE | 02/14/17 | dnp | | | | | | | | | | | | | | | | | |
| at Georgia | 02/14/17 | dnp | - | | - | | - | | | | - | - | - | - | - | - | | - | |
| at Mizzou | 02/21/17 | dnp | | - | | | | | | | | | - | - | | | | | |
| #13/12 FLORIDA | 02/25/17 | dnp | | | - | | | | | | - | - | - | - | - | - | | - | |
| ANDERBILT | 02/28/17 | dnp | | - | | | | | | | | | - | - | | | | | |
| at Texas A&M | 03/04/17 | dnp | | - | - | | - | | | | - | - | - | - | - | - | | - | |
| vs Georgia | 03/10/17 | dnp | | | | | | | | | | | | - | | | | | |
| vs Georgia vs Alabama | 03/10/17 | | | - | | | - | - | | - | - | - | - | - | - | - | - | - | |
| | 03/11/17 | dnp | | - | | | • | - | | | | | - | | | | | | |
| vs Arkansas | 03/12/17 | dnp | - | - | - | - | - | - | - | - | - | - | - | - | - | - | - | - | |
| vs Northern Kentucky vs #19/19 Wichita State | 03/17/17 | dnp | - | - | - | | • | - | | | | | - | | | | | | |
| | | dnp | - | - | - | - | - | - | - | - | - | - | - | - | - | - | - | - | |
| vs #8/6 UCLA | 03/24/17 | dnp | | | | - | | | | | - | - | - | - | - | | | | |
| vs #8/6 North Carolina | 03/26/17 | dnp | - | - | - | - | - | - | - | - | - | - | - | - | | - | - | - | |

SUPERLATIVES

| Se | eason Stats | Care | er Stats |
|----------------|-------------|----------------|----------|
| 10+ points | 1 | 10+ points | 1 |
| 20+ points | - | 20+ points | - |
| 3+ blocks | - | 3+ blocks | - |
| 3+ steals | - | 3+ steals | - |
| 10+ rebounds | - | 10+ rebounds | - |
| Double-doubles | - | Double-doubles | - |
| Dunks | 4 | Dunks | 4 |





SEASON AVERAGES

| Games played Minutes/game | |
|------------------------------|-----|
| Points/game | |
| FG Pct | |
| 3FG Pct | |
| FT Pct | |
| Rebounds/game | |
| Assists/game | 0.8 |
| Turnovers/game | 1.7 |
| Assist/turnover ratio | 0.5 |
| Steals/game | 0.7 |
| Blocks/game | 1.5 |
| - | |

| Minutes/game | |
|-----------------------|-----|
| Points/game | |
| FG Pct | |
| 3FG Pct | |
| FT Pct | |
| Rebounds/game | 8.0 |
| Assists/game | 0.8 |
| Turnovers/game | 1.7 |
| Assist/turnover ratio | 0.5 |
| Steals/game | 0.7 |
| Blocks/game | 1.5 |
| | |

CAREER HIGHS

SEASON HIGHS

| Points |
|---|
| 3FG Made 3FG Attempts |
| Rebounds18, vs. Northern Kentucky (3/17/17) Assists5, vs. UCLA (3/24/17) |
| Steals |
| Blocks |
| Minutes |

| | CAREER STATS | | | | | | | | | | | | | | |
|---------|--------------|-----------|------------|-----------|------|---------|------|-----------------|-------|----|----|----|----|-----|------|
| Year | GP-GS | Min-Avg | FG-FGA Pc | t 3FG-FGA | Pct | FT-FTA | Pct | Off-Def-Tot-Avg | PF-FO | | | | | Pts | Avg |
| 2016-17 | 38-38 | 1145-30.1 | 170-284 .5 | 99 0-0 | .000 | 154-236 | .653 | 118-186-304-8.0 | 99-2 | 32 | 64 | 57 | 26 | 494 | 13.0 |
| TOTAL | 38-38 | 1145-30.1 | 170-284 .5 | 99 0-0 | .000 | 154-236 | .653 | 118-186-304-8.0 | 99-2 | 32 | 64 | 57 | 26 | 494 | 13.0 |

Season Stats

BAM ADEBAYO

Freshman • Forward • 6-10 • Little Washington, N.C. High Point Christian Acad. • Undergraduate Studies





- All-SEC Second Team (AP/Coaches) and All-SEC Freshman Team (Coaches) - SEC All-Tournament Team
- SEC Freshman of the Week on Feb. 27 and March 6
- Reached double figures in scoring in 31 of 38 games
- The only Wildcat on the team to start all 38 games
- Dunked a remarkable 101 shots this season to break Anthony Davis' Cal era record (92) - Led UK with eight double-doubles. Had two in the last four and three in the last seven - Avereged just shy of a double-double over the last 15 games in which UK went 14-1 (12.9 points, 9.8 boards)
- Led the team in rebounding at 8.0 boards per game

- Willed UK to victory at Missouri with 22 points and a career-high 15 rebounds, the first 20-15 game by a Wildcat since Julius Randle had 23 points and 15 rebounds on Nov. 8, 2013
- Recorded a career-high 25 points at Ole Miss on a career-high eight dunks
- North Carolina 2016 Gatorade High School Player of the Year
- Earned his nickname, "Bam," when he flipped a coffee table as a toddler while his mother was watching "The Flintstones"

| was watering | THC I | | 11310 | nes | | | | | | | | | | | | | | | | |
|--------------------------|----------|----|-------|---------|-------|----------|------|----------|-------|-----|-------|-----|-----|------------|----|-----|-----|-----|-----|------|
| // | | | | | | | | | | (| GΑ | M | E-E | B Y | -C | iΑ | Μ | Ε | | Ζ |
| | | | | Tota | | 3-Pointe | ors | Free thr | OWS | | Rebou | nds | | | | | | | | |
| Opponent | Date | as | min | fa-faa | pct | 3fa-faa | pct | ft-fta | pct | off | def | tot | avq | pf | а | t/o | blk | stl | pts | avg |
| STEPHEN F. AUSTIN | 11/11/16 | * | 15 | 1-1 | 1.000 | 0-0 | .000 | 3-7 | .429 | 1 | 0 | 1 | 1.0 | 4 | 1 | 1 | 0 | 1 | 5 | 5.0 |
| CANISIUS | 11/13/16 | * | 27 | 3-9 | .333 | 0-0 | .000 | 8-13 | .615 | 6 | 5 | 11 | 6.0 | 2 | 2 | 0 | 3 | 0 | 14 | 9.5 |
| vs #13/13 Michigan State | 11/15/16 | * | 26 | 2-3 | .667 | 0-0 | .000 | 2-3 | .667 | 1 | 4 | 5 | 5.7 | 4 | 0 | 5 | 2 | Ő | 6 | 8.3 |
| DUQUESNE | 11/20/16 | * | 24 | 5-8 | .625 | 0-0 | .000 | 2-3 | .667 | 3 | 5 | 8 | 6.3 | 2 | 1 | 1 | 2 | 2 | 12 | 9.3 |
| CLEVELAND STATE | 11/23/16 | * | 26 | 5-8 | .625 | 0-0 | .000 | 4-4 | 1.000 | 2 | 5 | 7 | 6.4 | 4 | 2 | 1 | 0 | 0 | 14 | 10.2 |
| UT-MARTIN | 11/25/16 | * | 25 | 5-10 | .500 | 0-0 | .000 | 5-8 | .625 | 8 | 4 | 12 | 7.3 | 0 | 0 | 1 | 1 | Ō | 15 | 11.0 |
| vs Arizona State | 11/28/16 | * | 23 | 5-7 | .714 | 0-0 | .000 | 2-3 | .667 | 5 | 4 | 9 | 7.6 | 1 | 2 | 0 | 3 | 0 | 12 | 11.1 |
| #11/9 UCLA | 12/03/16 | * | 33 | 4-12 | .333 | 0-0 | .000 | 10-13 | .769 | 7 | 6 | 13 | 8.3 | 3 | 0 | 0 | 4 | 0 | 18 | 12.0 |
| VALPO | 12/07/16 | * | 29 | 5-9 | .556 | 0-0 | .000 | 6-8 | .750 | 3 | 4 | 7 | 8.1 | 2 | 0 | 3 | 1 | 1 | 16 | 12.4 |
| vs Hofstra | 12/11/16 | * | 25 | 7-10 | .700 | 0-0 | .000 | 0-1 | .000 | 1 | 6 | 7 | 8.0 | 2 | 1 | 1 | 2 | 0 | 14 | 12.6 |
| vs #7/6 North Carolina | 12/17/16 | * | 19 | 6-11 | .545 | 0-0 | .000 | 1-3 | .333 | 4 | 3 | 7 | 7.9 | 5 | 1 | 0 | 0 | 0 | 13 | 12.6 |
| at #10/11 Louisville | 12/21/16 | * | 35 | 5-6 | .833 | 0-0 | .000 | 1-6 | .167 | 4 | 5 | 9 | 8.0 | 3 | 1 | 3 | 2 | 1 | 11 | 12.5 |
| at Ole Miss | 12/29/16 | * | 34 | 12-19 | .632 | 0-0 | .000 | 1-4 | .250 | 1 | 3 | 4 | 7.7 | 1 | 1 | 1 | 3 | 0 | 25 | 13.5 |
| TEXAS A&M | 01/03/17 | * | 23 | 4-6 | .667 | 0-0 | .000 | 2-2 | 1.000 | 1 | 2 | 3 | 7.4 | 0 | 1 | 2 | 3 | 3 | 10 | 13.2 |
| ARKANSAS | 01/07/17 | * | 33 | 3-5 | .600 | 0-0 | .000 | 5-10 | .500 | 4 | 3 | 7 | 7.3 | 2 | 1 | 1 | 1 | 1 | 11 | 13.1 |
| at Vanderbilt | 01/10/17 | * | 30 | 3-4 | .750 | 0-0 | .000 | 8-10 | .800 | 3 | 4 | 7 | 7.3 | 4 | 0 | 1 | 0 | 0 | 14 | 13.1 |
| AUBURN | 01/14/17 | * | 35 | 4-5 | .800 | 0-0 | .000 | 7-11 | .636 | 2 | 6 | 8 | 7.4 | 2 | 0 | 3 | 3 | 0 | 15 | 13.2 |
| at Mississippi State | 01/17/17 | * | 20 | 2-2 | 1.000 | 0-0 | .000 | 1-2 | .500 | 1 | 3 | 4 | 7.2 | 4 | 1 | 3 | 2 | 0 | 5 | 12.8 |
| #24/24 SOUTH CAROLINA | 01/21/17 | * | 29 | 5-6 | .833 | 0-0 | .000 | 8-12 | .667 | 2 | 1 | 3 | 6.9 | 4 | 1 | 1 | 0 | 2 | 18 | 13.1 |
| at Tennessee | 01/24/17 | * | 34 | 7-8 | .875 | 0-0 | .000 | 7-8 | .875 | 1 | 4 | 5 | 6.9 | 3 | 0 | 1 | 2 | 0 | 21 | 13.5 |
| #2/1 KANSAS | 01/28/17 | * | 37 | 3-7 | .429 | 0-0 | .000 | 4-10 | .400 | 4 | 4 | 8 | 6.9 | 4 | 3 | 4 | 1 | 2 | 10 | 13.3 |
| GEORGIA | 01/31/17 | * | 22 | 4-6 | .667 | 0-0 | .000 | 4-6 | .667 | 2 | 3 | 5 | 6.8 | 4 | 0 | 1 | 1 | 1 | 12 | 13.2 |
| at #24/23 Florida | 02/04/17 | * | 33 | 4-10 | .400 | 0-0 | .000 | 1-5 | .200 | 1 | 6 | 7 | 6.8 | 3 | 1 | 2 | 1 | 4 | 9 | 13.0 |
| LSU | 02/07/17 | * | 24 | 2-3 | .667 | 0-0 | .000 | 4-6 | .667 | 3 | 6 | 9 | 6.9 | 4 | 0 | 1 | 1 | 0 | 8 | 12.8 |
| at Alabama | 02/11/17 | * | 28 | 5-9 | .556 | 0-0 | .000 | 4-4 | 1.000 | 3 | 4 | 7 | 6.9 | 5 | 0 | 2 | 2 | 0 | 14 | 12.9 |
| TENNESSEE | 02/14/17 | * | 33 | 3-5 | .600 | 0-0 | .000 | 1-2 | .500 | 5 | 7 | 12 | 7.1 | 2 | 0 | 3 | 1 | 0 | 7 | 12.7 |
| at Georgia | 02/18/17 | * | 36 | 5-8 | .625 | 0-0 | .000 | 3-4 | .750 | 2 | 6 | 8 | 7.1 | 2 | 1 | 3 | 2 | 1 | 13 | 12.7 |
| at Mizzou | 02/21/17 | * | 35 | 6-9 | .667 | 0-0 | .000 | 10-13 | .769 | 4 | 11 | 15 | 7.4 | 1 | 0 | 3 | 3 | 0 | 22 | 13.0 |
| #13/12 FLORIDA | 02/25/17 | * | 35 | 7-11 | .636 | 0-0 | .000 | 4-5 | .800 | 6 | 9 | 15 | 7.7 | 2 | 0 | 0 | 1 | 0 | 18 | 13.2 |
| VANDERBILT | 02/28/17 | * | 37 | 4-6 | .667 | 0-0 | .000 | 8-10 | .800 | 1 | 5 | 6 | 7.6 | 4 | 0 | 2 | 1 | 2 | 16 | 13.3 |
| at Texas A&M | 03/04/17 | * | 36 | 6-7 | .857 | 0-0 | .000 | 1-3 | .333 | 4 | 4 | 8 | 7.6 | 2 | 1 | 1 | 2 | 0 | 13 | 13.3 |
| vs Georgia | 03/10/17 | * | 35 | 4-9 | .444 | 0-0 | .000 | 5-7 | .714 | 4 | 6 | 10 | 7.7 | 3 | 1 | 2 | 1 | 0 | 13 | 13.3 |
| vs Alabama | 03/11/17 | * | 39 | 3-4 | .750 | 0-0 | .000 | 4-6 | .667 | 2 | 7 | 9 | 7.8 | 4 | 0 | 1 | 1 | 3 | 10 | 13.2 |
| vs Arkansas | 03/12/17 | * | 31 | 5-8 | .625 | 0-0 | .000 | 7-8 | .875 | 4 | 5 | 9 | 7.8 | 2 | 0 | 3 | 1 | 0 | 17 | 13.3 |
| vs Northern Kentucky | 03/17/17 | * | 37 | 5-9 | .556 | 0-0 | .000 | 5-6 | .833 | 6 | 12 | 18 | 8.1 | 2 | 1 | 3 | 1 | 0 | 15 | 13.3 |
| vs #19/19 Wichita State | 03/19/17 | * | 31 | 6-11 | .545 | 0-0 | .000 | 1-4 | .250 | 4 | 6 | 10 | 8.1 | 1 | 1 | 0 | 1 | 1 | 13 | 13.3 |
| vs #8/6 UCLA | 03/24/17 | * | 37 | 1-3 | .333 | 0-0 | .000 | 0-0 | .000 | 0 | 4 | 4 | 8.0 | 0 | 5 | 2 | 1 | 0 | 2 | 13.0 |
| vs #8/6 North Carolina | 03/26/17 | * | 34 | 4-10 | .400 | 0-0 | .000 | 5-6 | .833 | 3 | 4 | 7 | 8.0 | 2 | 2 | 2 | 1 | 1 | 13 | 13.0 |
| Totals | | 38 | 1145 | 170-284 | .599 | 0-0 | .000 | 154-236 | .653 | 118 | 186 | 304 | 8.0 | 99 | 32 | 64 | 57 | 26 | 494 | 13.0 |
| | | | | | _ | | _ | | | | _ | _ | _ | _ | _ | _ | | | _ | _ |
| | | | | | | | | | | | | | | | | | | | | |

Career Stats

SUPERLATIVES

| a (2/4/17) | 10+ points | 31 | 10+ points | 31 | |
|------------|----------------|-------|----------------|-----|--|
| 12/03/16) | 20+ points | 3 | 20+ points | 3 | |
| (3/11/17) | 3+ blocks | 7 | 3+ blocks | 7 | |
| | 3+ steals | 3 | 3+ steals | 3 | |
| | 10+ rebounds | 9 | 10+ rebounds | 9 | |
| | Double-doubles | 8 | Double-doubles | 8 | |
| | Dunks | 101 | Dunks | 101 | |
| | | | • | | |
| | CAREER | STATS | | | |

#3 • Bam Adebayo • Twitter: @IAmBam13_ • Instagram: @bam1of1





SEASON AVERAGES

| Games played |
|-----------------------|
| Minutes/game |
| Points/game |
| FG Pct |
| |
| FT Pct |
| Rebounds/game |
| Assists/game |
| Turnovers/game |
| Assist/turnover ratio |
| |
| Steals/game |
| Blocks/game |
| |

HAMIDOU **DIALLO**

Freshman • Guard • 6-5 • Queens, N.Y. Putnam Science Academy • Undergraduate Studies



BIO BLAST

- Midyear enrollee who joined the team in January after graduating from Putnam Science Academy in Connecticut in May
- Top-10 prospect in the class of 2017 by many national pundits
- Ranked by 247 Sports as No. 9 overall player, while ESPN lists him at No. 11
- No. 1 shooting guard by both 247 Sports and Scout
- During his final season at Putnam the Mustangs went 38-3 overall and made an appearance in the state semifinals
- Two-time all-state honoree and averaged 19.0 points, 6.0 rebounds and 3.0 assists in his senior season
- Averaged 17.0 points and 4.0 rebounds as a junior
- Named MVP of the Hoophall Classic and the Dematha Classic
- Key member of the USA Men's U18 National Team that won gold at the 2016 FIBA Americas U18 Championship in Chile in July
- Averaged 7.6 points and 4.6 rebounds per game for Team USA
- Honor-roll student



Did not play in 2017



SEASON HIGHS

| Points |
|--------------|
| FG Made |
| FG Attempts |
| 3FG Made |
| 3FG Attempts |
| FT Made |
| FT Attempts |
| Rebounds |
| Assists |
| Steals |
| Blocks |
| Minutes |
| |

CAREER HIGHS

| 2 | |
|---|-----------------------------|
| | Points FG Made |
| | Rebounds Assists |
| | Steals Blocks Minutes |
| | |

| | | | SUPERLATIVES |
|----------------|--------------|----------------|--------------|
| | Season Stats | Career Stats | |
| 10+ points | - | 10+ points | - |
| 20+ points | - | 20+ points | - |
| 3+ blocks | - | 3+ blocks | - |
| 3+ steals | - | 3+ steals | - |
| 10+ rebounds | - | 10+ rebounds | - |
| Double-doubles | - | Double-doubles | - |
| Dunks | - | Dunks | - |

CAREER STATS

#4 • Hamidou **Diallo •** Twitter: @Diallo1Hamdiou • Instagram: @otn_hami





SEASON AVERAGES

| Games played | |
|-----------------------|-----|
| Minutes/game | |
| Points/game | |
| FG Pct | |
| 3FG Pct | |
| FT Pct | |
| Rebounds/game | |
| Assists/game | |
| Turnovers/game: | |
| Assist/turnover ratio | |
| Steals/game | 0.9 |
| Blocks/game | 0.5 |
| | |

| | SEASON HIGHS |
|--------------|---------------------------------------|
| Points | |
| FG Made | |
| FG Attempts | |
| 3FG Made | |
| 3FG Attempts | |
| FT Made | 10, twice, last vs. FLORIDA (2/25/17) |
| FT Attempts | |
| Rebounds | |
| Assists | |
| Steals | |
| | |
| Minutes | |

CAREER HIGHS

| FG Made | |
|--------------|---------------------------------------|
| FG Attempts | |
| | |
| 3FG Attempts | |
| FT Made | 10, twice, last vs. FLORIDA (2/25/17) |
| FT Attempts | |
| Rebounds | |
| Assists | |
| Steals | |
| Blocks | |
| Minutes | |
| | |

| CAREER STATS | | | | | | | | | | | | | | |
|--------------|-------|-----------|--------------|--------------|---------|------|-----------------|------|----|----|----|----|-----|------|
| Year | | | | | | | Off-Def-Tot-Avg | | | | | | | |
| | | | | | | | 12-83-95-2.5 | | | | | | | |
| TOTAL | 38-37 | 1218-32.1 | 251-558 .450 | 104-262 .397 | 148-180 | .822 | 12-83-95-2.5 | 72-0 | 87 | 76 | 19 | 36 | 754 | 19.8 |

MALIK MONK

Freshman • Guard • 6-3 • Lepanto, Ark. Bentonville • Undergraduate Studies



- NCAA Consensus All-America Second Team and on all four NCAA-recognized teams (AP, USBWA, Sporting News and NABC). Also named the USBWA District IV Player of the Year
- SEC Player of the Year (AP), SEC Newcomer of the Year (AP), SEC Freshman of the Year (Coaches), All-SEC First Team (AP/Coaches) and All-SEC Freshman Team (Coaches)
- Jerry West Award finalist for the nation's top shooting guard, as awarded by the Naismith Hall of Fame Wooden All-American
- Set the UK freshman season scoring record with 754 points this year
- Made 104 3-pointers to beome the third player in UK history to make more than 100 3s in a year Finished second to South Carolina's Sindarius Thornwell for the SEC scoring title. Thornwell averaged
- 21.4 points per game, compared with Monk's 19.8 average - Scored in double figures in 36 of 38 games, and reached 20 or more in 19 of them
- First freshman in UK history to score 30 or more points in four games
- At home vs. Florida he scored 33 points, including 30 of UK's 48 in the second half
 His 30 second-half points were the most by a UK player in one half under Calipari
- Set the UK freshman single-game scoring record with 47 points vs. UNC on 18-of-22 shooting, includ-ing eight 3-pointers and the all-important go-ahead trey with seconds remaining. It's the most points any Calipari-coached player in college has ever scored
- Two games later scored 34, with five 3s, in the SEC opener at Ole Miss. It was the school record for most points by a freshman in a road game
- SEC Player of the Week and USBWA National Player of the Week (Dec. 19)

| | | | | Total | | 3-Pointe | | Free thr | | | Rebour | | | | | | | | |
|---|----------|----|------------|-----------------|------|----------|------|----------------|-------|-----|---------|---------|-----|----|---------|---------|-----|-----|-----------|
| Opponent | Date | gs | min | fg-fga | pct | 3fg-fga | pct | ft-fta | pct | off | def | tot | avg | pf | | | blk | stl | pts |
| STEPHEN F. AUSTIN | 11/11/16 | * | 20 | 4-14 | .286 | 1-6 | .167 | 1-1 | 1.000 | 0 | 0 | 0 | 0.0 | 3 | 1 | 1 | 1 | 1 | 10 |
| CANISIUS | 11/13/16 | * | 32 | 5-11 | .455 | 2-6 | .333 | 4-4 | 1.000 | 1 | 3 | 4 | 2.0 | 2 | 2 | 3 | 1 | 1 | 16 |
| vs #13/13 Michigan State | 11/15/16 | * | 34 | 8-17 | .471 | 7-11 | .636 | 0-0 | .000 | 0 | 6 | 6 | 3.3 | 1 | 1 | 2 | 0 | 0 | 23 |
| DUQUESNE | 11/20/16 | * | 18 | 6-12 | .500 | 2-8 | .250 | 0-0 | .000 | 0 | 2 | 2 | 3.0 | 2 | 0 | 1 | 1 | 0 | 14 |
| CLEVELAND STATE | 11/23/16 | * | 30 | 8-12 | .667 | 4-6 | .667 | 3-5 | .600 | 0 | 3 | 3 | 3.0 | 1 | 4 | 3 | 0 | 2 | 23 |
| JT-MARTIN | 11/25/16 | * | 29 | 10-17 | .588 | 2-8 | .250 | 4-4 | 1.000 | 0 | 2 | 2 | 2.8 | 2 | 7 | 2 | 0 | 1 | 26 |
| vs Arizona State | 11/28/16 | * | 30 | 8-20 | .400 | 3-10 | .300 | 4-5 | .800 | 0 | 3 | 3 | 2.9 | 0 | 4 | 2 | 0 | 1 | 23 |
| #11/9 UCLA | 12/03/16 | * | 36 | 10-19 | .526 | 4-8 | .500 | 0-0 | .000 | 2 | 1 | 3 | 2.9 | 3 | 0 | 2 | 0 | 5 | 24 |
| VALPO | 12/07/16 | * | 22 | 6-13 | .462 | 1-5 | .200 | 2-2 | 1.000 | 1 | 1 | 2 | 2.8 | 2 | 1 | 2 | 0 | 0 | 15 |
| vs Hofstra | 12/11/16 | * | 29 | 7-16 | .438 | 4-10 | .400 | 2-2 | 1.000 | 1 | 0 | 1 | 2.6 | 4 | 4 | 0 | 1 | 0 | 20 |
| vs #7/6 North Carolina | 12/17/16 | * | 38 | 18-28 | .643 | 8-12 | .667 | 3-5 | .600 | 0 | 0 | 0 | 2.4 | 0 | 2 | 2 | 0 | 1 | 47 |
| at #10/11 Louisville | 12/21/16 | * | 29 | 6-17 | .353 | 1-9 | .111 | 3-3 | 1.000 | 0 | 3 | 3 | 2.4 | 4 | 1 | 3 | 0 | 1 | 16 |
| at Ole Miss | 12/29/16 | * | 35 | 11-16 | .688 | 5-7 | .714 | 7-8 | .875 | 2 | 4 | 6 | 2.7 | 2 | 1 | 1 | 0 | 3 | 34 |
| FEXAS A&M | 01/03/17 | * | 24 | 8-11 | .727 | 5-7 | .714 | 5-5 | 1.000 | 0 | 1 | 1 | 2.6 | 1 | 0 | 1 | 0 | 1 | 26 |
| ARKANSAS | 01/07/17 | * | 27 | 4-10 | .400 | 0-5 | .000 | 4-6 | .667 | 1 | 0 | 1 | 2.5 | 4 | 3 | 1 | 0 | 1 | 12 |
| at Vanderbilt | 01/10/17 | * | 29 | 6-15 | .400 | 1-4 | .250 | 5-6 | .833 | 0 | 1 | 1 | 2.4 | 3 | 1 | 0 | 0 | 1 | 18 |
| AUBURN | 01/14/17 | * | 36 | 8-14 | .571 | 4-8 | .500 | 4-4 | 1.000 | 0 | 1 | 1 | 2.3 | 0 | 6 | 1 | 1 | 0 | 24 |
| at Mississippi State | 01/17/17 | * | 34 | 5-14 | .357 | 0-3 | .000 | 4-6 | .667 | 0 | 3 | 3 | 2.3 | 1 | 4 | 5 | 0 | 1 | 14 |
| 24/24 SOUTH CAROLINA | 01/21/17 | * | 36 | 9-14 | .643 | 4-7 | .571 | 5-6 | .833 | 0 | 3 | 3 | 2.4 | 0 | 1 | 4 | 1 | 2 | 27 |
| at Tennessee | 01/24/17 | * | 37 | 7-19 | .368 | 3-13 | .231 | 8-10 | .800 | 0 | 3 | 3 | 2.4 | 2 | 4 | 5 | 0 | 1 | 25 |
| #2/1 KANSAS | 01/28/17 | | 39 | 6-13 | .462 | 2-6 | .333 | 4-5 | .800 | 1 | 3 | 4 | 2.5 | 2 | 2 | 2 | 0 | 0 | 18 |
| GEORGIA | 01/31/17 | * | 44 | 10-21 | .476 | 7-11 | .636 | 10-12 | .833 | 0 | 3 | 3 | 2.5 | 1 | 1 | 5 | 3 | 3 | 37 |
| at #24/23 Florida | 02/04/17 | * | 34 | 4-14 | .286 | 3-7 | .429 | 0-0 | .000 | 0 | 0 | 0 | 2.4 | 4 | 2 | 1 | 1 | 0 | 11 |
| SU | 02/07/17 | * | 36 | 8-15 | .533 | 4-8 | .500 | 3-4 | .750 | Ő | Ő | Ő | 2.3 | 0 | 2 | 2 | 0 | 2 | 23 |
| at Alabama | | * | 33 | 6-15 | .400 | 2-6 | .333 | 3-4 | .750 | Ő | 1 | 1 | 2.2 | 3 | 1 | 0 | 1 | 2 | 17 |
| TENNESSEE | 02/14/17 | * | 33 | 7-18 | .389 | 4-7 | .571 | 2-2 | 1.000 | Ő | 8 | 8 | 2.5 | 1 | 2 | 2 | 1 | 0 | 20 |
| at Georgia | 02/18/17 | * | 36 | 3-11 | .273 | 1-5 | .200 | 9-11 | .818 | Ő | 2 | 2 | 2.4 | 1 | 5 | 1 | 0 | 3 | 16 |
| at Mizzou | 02/21/17 | * | 38 | 4-12 | .333 | 1-5 | .200 | 2-2 | 1.000 | 0 | 3 | 3 | 2.5 | 3 | 3 | 3 | 0 | 0 | 11 |
| #13/12 FLORIDA | 02/25/17 | * | 33 | 9-18 | .500 | 5-7 | .714 | 10-11 | .909 | 1 | 3 | 4 | 2.5 | 2 | 5 | 6 | 0 | õ | 33 |
| VANDERBILT | 02/28/17 | | 35 | 8-21 | .381 | 2-6 | .333 | 9-10 | .900 | 1 | 1 | 2 | 2.5 | 1 | 1 | 3 | 0 | 0 | 27 |
| at Texas A&M | 03/04/17 | | 35 | 2-10 | .200 | 0-4 | .000 | 2-2 | 1.000 | 0 | 5 | 5 | 2.6 | 1 | 3 | 1 | 0 | 1 | 6 |
| vs Georgia | 03/10/17 | * | 26 | 1-7 | .143 | 0-1 | .000 | 0-2 | .000 | 0 | 2 | 2 | 2.6 | 3 | 1 | 2 | 0 | 1 | 2 |
| vs Alabama | | | 20 | 6-14 | .143 | 2-5 | .000 | 6-10 | .600 | 0 | 4 | 4 | 2.6 | 2 | 2 | 2 | 0 | 0 | 20 |
| vs Arkansas | 03/12/17 | * | 31 | 5-14 | .429 | 2-5 | .400 | 6-6 | 1.000 | 0 | 0 | 0 | 2.0 | 2 | 2 | 1 | 1 | 0 | 17 |
| /s Northern Kentucky | 03/12/17 | * | 31 | 3-12 | .417 | 0-6 | .200 | 6-7 | .857 | 0 | 2 | 2 | 2.5 | 2 | 2 | 0 | 1 | 0 | 12 |
| vs #19/19 Wichita State | | * | 29 | 3-11 | .273 | 2-5 | .000 | 6-6 | 1.000 | 0 | 2 | 2 | 2.5 | 1 | 4 | 1 | 2 | 0 | 14 |
| /s #19/19 Wichita State /s #8/6 UCLA | 03/19/17 | | | | | 2-5 | | 0-0 1-2 | 1.000 | 0 | 2 | 2 | 2.5 | 1 | 4 | | 2 | - | |
| | 03/24/17 | | 32 | 8-17 | .471 | | .444 | | | - | - | | | - | | 1 | - | 1 | 21 |
| vs #8/6 North Carolina | 03/26/17 | 37 | 30 1218 | 4-10 251-558 | .400 | 3-6 | .500 | 1-2 148-180 | .500 | 1 | 1 83 | 2 95 | 2.5 | 4 | 0 87 | 1 76 | 1 | 0 | 12 754 |

SUPERLATIVES

| Seaso | n Stats | Career Stats | Career Stats | | | | | | | |
|----------------|---------|----------------|--------------|--|--|--|--|--|--|--|
| 10+ points | 36 | 10+ points | 36 | | | | | | | |
| 20+ points | 19 | 20+ points | 19 | | | | | | | |
| 3+ assists | 14 | 3+ assists | 14 | | | | | | | |
| 3+ steals | 4 | 3+ steals | 4 | | | | | | | |
| 10+ rebounds | - | 10+ rebounds | - | | | | | | | |
| Double-doubles | - | Double-doubles | - | | | | | | | |
| Dunks | 25 | Dunks | 25 | | | | | | | |





SEASON AVERAGES

| Games played | |
|-----------------------|------|
| Minutes/game | 1.6 |
| Points/game | 0.7 |
| FG Pct. | |
| 3FG Pct | |
| FT Pct | 50.0 |
| Rebounds/game | |
| Assists/game | |
| Turnovers/game | 0.4 |
| Assist/turnover ratio | |
| Steals/game | |
| Blocks/game | |
| | |

| | SEASON HIGHS |
|--------|--|
| Points | . TEXAS A&M (1/3/17) . TEXAS A&M (1/3/17) |

CAREER HIGHS

| JONNY | DAVID | |
|-------|-------|--|
| | | |
| | | |

Sophomore • Guard • 6-2 • Pittsburgh Mt. Lebanon • Kinesiology



- Appeared in seven games as a sophomore
- Scored a career-high five points, making two free throws and a 3-pointer -- his first career field goal -- in two minutes against Texas A&M
- Made his 2016 debut in the final two minutes of the Canisius game
- Appeared in 11 games during his freshman campaign
- SEC Academic Honor Roll member as a freshman
- 1,000-point scorer in high school

- His father was a letterwinner at the University of Pittsburgh while head coach John Calipari was an assistant coach

| | | | | | | | | | | GA | M | E- | R/ | (-I | u / | 41 | 1E | | |
|--------------------------------------|----------|-------|-----------------|-------|-------------------|--------------|-------------------|-------|------|---------------|------------|-----|----|-----|------------|-----|-----------|-----|---|
| Opponent | Date o | s min | Total fo-foa | pct | 3-Poin 3fa-faa | iters pct | Free th ft-fta | pct | off | Rebour def | nds tot | avo | pf | а | +/0 | blk | stl | pts | |
| STEPHEN F. AUSTIN | 11/11/16 | dnp | iy-iya | put | sig-iga | put | - | per | UII | uei | 101 | avy | pi | | 1/0 | UIK | 50 | pis | а |
| CANISIUS | 11/13/16 | 2 | 0-0 | .000 | 0-0 | .000 | 0-2 | .000 | 0 | 0 | 0 | 0.0 | 0 | 0 | 0 | 0 | 0 | 0 | (|
| | 11/15/16 | dnp | 0 | .000 | -0 | .000 | 2 | .000 | 0 | 0 | - | 0.0 | 0 | 0 | 0 | 0 | 0 | 0 | , |
| vs #13/13 Michigan State DUQUESNE | 11/20/16 | 2 | 0-0 | .000 | - 0-0 | .000 | 0-0 | .000 | 0 | 0 | 0 | 0.0 | 0 | 0 | 2 | 0 | 0 | 0 | 0 |
| CLEVELAND STATE | 11/23/16 | 2 | 0-0 | .000 | 0-0 | .000 | 0-0 | .000 | 0 | 0 | 0 | 0.0 | 0 | 0 | 2 | 0 | 0 | 0 | 0 |
| UT-MARTIN | 11/25/16 | 1 | 0-0 | .000 | 0-0 | .000 | 0-0 | .000 | 0 | 0 | 0 | 0.0 | 0 | 0 | 1 | 0 | 0 | 0 | 0 |
| vs Arizona State | 11/28/16 | 1 | 0-0 | .000 | 0-0 | .000 | 0-0 | .000 | 0 | 0 | 0 | 0.0 | 0 | 0 | 0 | 0 | 0 | 0 | (|
| | | | 0-0 | .000 | 0-0 | .000 | 0-0 | .000 | U | 0 | U | 0.0 | U | U | 0 | 0 | U | 0 | U |
| #11/9 UCLA | 12/03/16 | dnp | - | - | - | - | - | - | - | - | - | - | - | - | - | - | - | - | |
| VALPO | 12/07/16 | dnp | - | - | - | - | - | - | - | - | - | | | | - | | | | |
| vs Hofstra | 12/11/16 | dnp | - | - | - | - | - | - | - | - | - | - | - | - | - | - | - | - | |
| vs #7/6 North Carolina | 12/17/16 | dnp | | - | | - | - | | - | - | - | | - | - | - | | | | |
| at #10/11 Louisville | 12/21/16 | dnp | - | - | - | - | - | - | - | - | - | - | - | - | - | - | - | - | |
| at Ole Miss | 12/29/16 | dnp | - | - | - | - | - | - | - | - | - | - | - | - | - | - | - | | |
| TEXAS A&M | 01/03/17 | 2 | 1-1 | 1.000 | 1-1 | 1.000 | 2-2 | 1.000 | 0 | 0 | 0 | 0.0 | 0 | 0 | 0 | 0 | 0 | 5 | 0 |
| ARKANSAS | 01/07/17 | 0 | 0-0 | .000 | 0-0 | .000 | 0-0 | .000 | 0 | 0 | 0 | 0.0 | 0 | 0 | 0 | 0 | 0 | 0 | 0 |
| at Vanderbilt | 01/10/17 | dnp | - | - | - | - | | - | - | - | - | - | - | - | - | - | - | - | |
| AUBURN | 01/14/17 | dnp | - | - | - | - | | - | - | - | - | - | - | - | - | - | - | - | |
| at Mississippi State | 01/17/17 | dnp | - | - | - | - | - | - | - | - | - | - | - | - | - | - | - | - | |
| #24/24 SOUTH CAROLINA | | dnp | - | - | - | - | | - | - | - | - | - | - | - | - | - | - | - | |
| at Tennessee | 01/24/17 | dnp | - | - | - | - | - | - | - | - | - | - | - | - | - | - | - | - | |
| #2/1 KANSAS | 01/28/17 | dnp | - | - | - | - | - | - | - | - | - | - | - | - | - | - | - | - | |
| GEORGIA | 01/31/17 | dnp | - | - | - | - | - | - | - | - | - | - | - | - | - | - | - | - | |
| at #24/23 Florida | 02/04/17 | dnp | - | - | - | - | - | - | - | - | - | - | - | - | - | - | - | - | |
| LSU | 02/07/17 | dnp | - | - | - | - | - | - | - | - | - | - | - | - | - | - | - | - | |
| at Alabama | 02/11/17 | dnp | - | - | - | - | - | - | - | - | - | - | - | - | - | - | - | - | |
| TENNESSEE | 02/14/17 | dnp | - | - | - | - | - | - | - | - | - | - | - | - | - | - | - | - | |
| at Georgia | 02/18/17 | dnp | - | - | - | - | - | - | - | - | - | - | - | - | - | - | - | - | |
| at Mizzou | 02/21/17 | dnp | - | - | - | - | - | - | - | - | - | - | - | - | - | - | - | - | |
| #13/12 FLORIDA | 02/25/17 | dnp | - | - | - | - | - | - | - | - | - | | - | - | - | - | - | - | |
| VANDERBILT | 02/28/17 | dnp | - | - | - | - | - | - | - | - | - | - | - | - | - | - | - | - | |
| at Texas A&M | 03/04/17 | dnp | - | - | - | - | - | - | - | - | - | | - | - | - | - | - | - | |
| vs Georgia | 03/10/17 | dnp | - | - | - | - | - | - | - | - | - | - | - | - | - | - | - | - | |
| vs Alabama | 03/11/17 | dnp | - | - | - | - | - | - | | - | | | | | - | | | | |
| vs Arkansas | 03/12/17 | dnp | - | - | - | - | - | - | | - | - | - | - | - | - | - | | | |
| vs Northern Kentucky | 03/17/17 | dnp | | - | | | | | | | | | | | | | | | |
| vs #19/19 Wichita State | 03/19/17 | dnp | - | | - | - | - | - | | - | - | | - | - | | - | | | |
| vs #8/6 UCLA | 03/24/17 | dnp | | | | | | | | | | | | | | | | | |
| vs #8/6 North Carolina | 03/26/17 | dnp | - | | - | - | - | - | | - | - | | - | - | | - | | | |
| | | | 1-2 | 500 | 1-1 | 1 000 | 2-4 | 500 | 0 | 0 | 0 | 0.0 | 0 | 0 | 3 | 0 | 0 | 5 | 0 |
| Totals | 03/20/17 | | 1-2 | .500 | - 1-1 | 1.000 | 2-4 | .500 | 0 | 0 | 0 | 0.0 | 0 | 0 | 3 | 0 | 0 | 5 | |
| | | | | | | | | | | | | | | | =R | (L/ | \T | VE | |
| | Season | | | | | 0 | are | er S | stat | S | | | | | | | | | |
| 10+ points | | 10+ p | oints | | | | | | | - | | | | | | | | | |
| 20+ points | | | - | | | | 20+ p | oints | | | | | | | - | | | | |
| 3+ assists | | | - | | | | 3+ ass | sists | | | | | | | - | | | | |
| 3+ steals | | | | | | | 3+ ste | | | | | | | | | | | | |
| or steals | | | - | | | | 5+ S(E | als | | | | | | | - | | | | |
| | | | | | | | | | | | | | | | | | | | |

10+ rebounds

Dunks

Double-doubles

CAREER STATS

10+ rebounds

Dunks

Double-doubles

| Year | GP-GS | Min-Avg | FG-FGA | Pct | 3FG-FGA | Pct | FT-FTA | Pct | Off-Def-Tot-Avg | PF-FO | Ast | то | Blk | Stl | Pts | Avg |
|---------|-------|---------|--------|------|---------|-------|--------|-------|-----------------|-------|-----|----|-----|-----|-----|-----|
| 2015-16 | 11-0 | 11-1.0 | 0-2 | .00 | 0-2 | .000 | 2-2 | 1.000 | 0-0-0-0.0 | 1-0 | 0 | 1 | 0 | 0 | 2 | 0.2 |
| 2016-17 | 7-0 | 11-1.6 | 1-2 | .500 | 1-1 | 1.000 | 2-4 | .500 | 0-0-0-0.0 | 0-0 | 0 | 3 | 0 | 0 | 5 | 0.7 |
| TOTAL | 18-0 | 22-1.2 | 1-4 | .250 | 1-3 | .333 | 4-6 | .667 | 0-0-0.0 | 1-0 | 0 | 4 | 0 | 0 | 7 | 0.4 |



SEASON AVERAGES

| Games played | |
|-----------------------|------|
| Minutes/game | |
| Points/game | |
| FG Pct | 40.3 |
| 3FG Pct | |
| FT Pct | |
| Rebounds/game | |
| Assists/game | 0.4 |
| Turnovers/game | 0.3 |
| Assist/turnover ratio | |
| Steals/game | 0.3 |
| Blocks/game | 0.2 |
| | |

| 5 | EΑ | 5 | DN | Н | IG | H | • |
|---|----|---|----|---|----|---|---|
| | | | | | | | |

CAREER HIGHS

| Points |
|---|
| FG Attempts |
| 3FG Made 4, vs. UT MARTIN (11/25/16) |
| 3FG Attempts8, vs. DUQUESNE (11/20/16) |
| FT Made 5, vs. AUBURN (1/14/16) |
| FT Attempts 5, vs. AUBURN (1/14/16) Rebounds |
| Assists |
| Steals |
| Blocks |
| Minutes |
| |

| | CAREER STATS | | | | | | | | | | | | | | | |
|-----------------|----------------------|----------|-----------------------|------|-----------------|------|----------------------|--------------|---------------------------------------|---------------------|-----|-----------|-----|-----|-----|-----|
| Year 2015-16 | GP-GS 24-0 | Min-Avg | FG-FGA 4-20 | Pct | 3FG-FGA 2-12 | Pct | FT-FTA 2-2 | Pct 1.000 | Off-Def-Tot-Avg 9-18-27-1.1 | PF-FO 6-0 | Ast | TO | Blk | Stl | Pts | Avg |
| 2016-17 | 32-2 | 338-10.6 | 52-129 | .403 | 35-96 | .365 | 12-13 | .923 | 16-32-48-1.5 | 27-0 | 12 | 11 | 6 | 8 | 151 | 4.7 |
| TOTAL | 56-2 | 428-7.6 | 56-149 | .376 | 37-108 | .343 | 14-15 | .933 | 25-50-75-1.3 | 33-0 | 20 | 13 | 6 | 9 | 163 | 2.9 |

MYCHAL MULDER

Senior • Guard • 6-4 • Windsor, Ontario Vincennes University • Communication



BIO BLAST

- Had a career senior season playing some key minutes during UK's late-season run
- Played double-digit minutes in 10 of his last 19 appearances, making at least one 3-pointer in 10 of those games
- Along with fellow seniors Dominique Hawkins and Derek Willis, made key plays early in double-digit comebacks vs. Vanderbilt and at Texas A&M
- Returned to the lineup at Florida after missing the previous four games due to illness
 Knocked down at least one 3-pointer in 21 of the 32 games he's played, including eight of
- his last 13 games - Scored in double figures in three straight games for the first time in his career (Nov. 20-25)
- Scored 151 points in 32 games as senior after scoring 12 in 24 appearances the year prior
- Following his performace at Georgia, Coach Cal said of Mulder: "Mychal's playing as well as he's ever played in a Kentucky uniform right now"
- Junior College All-American who averaged 15.7 points and 6.4 rebounds while connecting on 46.3 percent of his field goals from 3-point range at Vincennes
- Well-rounded athlete who also competed in football and track and field in high school - One of four players on the 2016-17 roster who were born outside of the United States

| | | | | | | | | | | | GA | | | ום | | | ~ | - | | |
|---------------------------------------|----------|----|--------|---------------|-------|---------|-------|---------|-------|-----|--------|-----|-----|----|----|----|-----|-----|-----|--------|
| | | | | Tota | | 3-Poin | ters | Free th | rows | | Rebour | nds | | | | | | | | |
| Opponent | Date | gs | min | fg-fga | pct | 3fg-fga | pct | ft-fta | pct | off | def | tot | avg | pf | а | | blk | stl | pts | a |
| STEPHEN F. AUSTIN | 11/11/16 | | 6 | 3-4 | .750 | 2-3 | .667 | 0-0 | .000 | 0 | 0 | 0 | 0.0 | 1 | 0 | 0 | 0 | 0 | 8 | 8 |
| ANISIUS | 11/13/16 | | 4 | 1-2 | .500 | 1-2 | .500 | 0-0 | .000 | 0 | 0 | 0 | 0.0 | 1 | 0 | 0 | 0 | 1 | 3 | 5 |
| s #13/13 Michigan State | 11/15/16 | | 2 | 0-1 | .000 | 0-1 | .000 | 0-0 | .000 | 0 | 0 | 0 | 0.0 | 0 | 0 | 0 | 1 | 0 | 0 | 3 |
| UQUESNE | 11/20/16 | | 20 | 5-11 | .455 | 3-8 | .375 | 0-0 | .000 | 3 | 1 | 4 | 1.0 | 1 | 1 | 1 | 1 | 0 | 13 | 6 |
| LEVELAND STATE | 11/23/16 | | 22 | 5-10 | .500 | 3-7 | .429 | 0-0 | .000 | 2 | 0 | 2 | 1.2 | 1 | 0 | 2 | 1 | 0 | 13 | 7 |
| IT-MARTIN | 11/25/16 | | 15 | 4-5 | .800 | 4-5 | .800 | 0-0 | .000 | 0 | 2 | 2 | 1.3 | 3 | 1 | 0 | 0 | 2 | 12 | 8 |
| s Arizona State | 11/28/16 | | 11 | 2-8 | .250 | 2-6 | .333 | 0-0 | .000 | 1 | 2 | 3 | 1.6 | 0 | 0 | 0 | 0 | 0 | 6 | 7 |
| 11/9 UCLA | 12/03/16 | | dnp | - | - | - | - | - | - | - | - | - | - | - | - | - | - | - | - | |
| ALPO | 12/07/16 | | 16 | 4-10 | .400 | 1-5 | .200 | 0-0 | .000 | 4 | 3 | 7 | 2.3 | 1 | 2 | 0 | 1 | 0 | 9 | 8 |
| s Hofstra | 12/11/16 | | 15 | 2-6 | .333 | 0-2 | .000 | 2-2 | 1.000 | 1 | 4 | 5 | 2.6 | 1 | 0 | 0 | 0 | 0 | 6 | 7 |
| s #7/6 North Carolina | 12/17/16 | | dnp | - | - | - | - | | - | - | - | - | - | - | | - | - | - | - | |
| t #10/11 Louisville | 12/21/16 | | 9 | 2-4 | .500 | 2-3 | .667 | 0-0 | .000 | 0 | 0 | 0 | 2.3 | 0 | 0 | 0 | 0 | 0 | 6 | 7 |
| t Ole Miss | 12/29/16 | | 13 | 1-3 | .333 | 1-3 | .333 | 0-0 | .000 | 0 | 0 | 0 | 2.1 | 1 | 0 | 0 | 0 | 1 | 3 | 7 |
| EXAS A&M | 01/03/17 | | 8 | 1-3 | .333 | 1-3 | .333 | 2-2 | 1.000 | 1 | 1 | 2 | 2.1 | 1 | 0 | 1 | 0 | 0 | 5 | 7 |
| RKANSAS | 01/07/17 | | 9 | 2-3 | .667 | 2-3 | .667 | 0-0 | .000 | 0 | 1 | 1 | 2.0 | 2 | 0 | 0 | 0 | 0 | 6 | 6 |
| t Vanderbilt | 01/10/17 | | 16 | 1-3 | .333 | 0-2 | .000 | 0-0 | .000 | 0 | 2 | 2 | 2.0 | 2 | 0 | 1 | 0 | 0 | 2 | 6 |
| UBURN | 01/14/17 | | 15 | 3-5 | .600 | 1-3 | .333 | 5-5 | 1.000 | 0 | 1 | 1 | 1.9 | 1 | 2 | 1 | 0 | 0 | 12 | 6 |
| t Mississippi State | 01/17/17 | | 5 | 0-1 | .000 | 0-1 | .000 | 0-0 | .000 | 0 | 1 | 1 | 1.9 | 0 | 1 | 0 | 0 | 0 | 0 | 6 |
| 24/24 SOUTH CAROLIN | | | dnp | | - | - | - | | - | | - | - | - | | - | | - | | | |
| t Tennessee | 01/24/17 | | dnp | - | - | - | - | - | - | | | - | - | | - | - | - | | - | |
| 2/1 KANSAS | 01/28/17 | | dnp | | - | - | - | | - | | | | - | | | | - | | | |
| EORGIA | 01/31/17 | | dnp | - | - | - | - | | - | | | | - | | - | - | - | - | - | |
| t #24/23 Florida | 02/04/17 | | 16 | 3-6 | .500 | 2-5 | .400 | 0-0 | .000 | 1 | 0 | 1 | 1.8 | 0 | 0 | 0 | 0 | 1 | 8 | 6 |
| SU | 02/07/17 | | 5 | 0-2 | .000 | 0-2 | .000 | 0-0 | .000 | 0 | Ő | 0 | 1.7 | Ő | 0 | 1 | Ő | 1 | 0 | 6 |
| t Alabama | 02/11/17 | | 11 | 1-3 | .333 | 0-1 | .000 | 0-0 | .000 | 1 | 1 | 2 | 1.7 | 2 | 0 | 2 | õ | 0 | 2 | 6 |
| ENNESSEE | 02/14/17 | | 8 | 1-3 | .333 | 1-2 | .500 | 0-0 | .000 | 0 | 4 | 4 | 1.9 | 2 | 0 | 0 | Ő | Ő | 3 | 5 |
| t Georgia | 02/18/17 | | 14 | 3-6 | .500 | 3-6 | .500 | 0-0 | .000 | 1 | 1 | 2 | 1.9 | 0 | 0 | Ő | 0 | 0 | 9 | 6 |
| t Mizzou | 02/21/17 | | 9 | 1-1 | 1.000 | 1-1 | 1.000 | 0-0 | .000 | 0 | 2 | 2 | 1.9 | 1 | 0 | 0 | 0 | 1 | 3 | 5 |
| 13/12 FLORIDA | 02/25/17 | * | 21 | 1-6 | .167 | 0-3 | .000 | 2-2 | 1.000 | 0 | 0 | 0 | 1.8 | 1 | 1 | 2 | 1 | 0 | 4 | 5 |
| ANDERBILT | 02/28/17 | * | 7 | 2-3 | .667 | 1-2 | .500 | 0-0 | .000 | Ő | Ő | 0 | 1.7 | 1 | 0 | 0 | 0 | 1 | 5 | 5 |
| t Texas A&M | 03/04/17 | | 10 | 1-5 | .200 | 1-2 | .200 | 0-0 | .000 | 0 | 0 | 0 | 1.6 | 2 | 1 | 0 | 0 | 0 | 3 | 5 |
| s Georgia | 03/10/17 | | 10 | 1-2 | .500 | 1-2 | .200 | 1-2 | .500 | 0 | 1 | 1 | 1.6 | 0 | 0 | 0 | 0 | 0 | 4 | 5 |
| s Alabama | 03/11/17 | | 6 | 0-1 | .000 | 0-1 | .000 | 0-0 | .000 | 0 | 0 | 0 | 1.6 | 1 | 0 | 0 | 0 | 0 | 0 | 5 |
| s Arkansas | 03/12/17 | | 10 | 1-4 | .250 | 1-3 | .333 | 0-0 | .000 | 0 | 3 | 3 | 1.6 | 1 | 0 | 0 | 0 | 0 | 3 | 5 |
| s Northern Kentucky | 03/12/17 | | 4 | 0-1 | .000 | 0-1 | .000 | 0-0 | .000 | 0 | 1 | 1 | 1.6 | 0 | 1 | 0 | 0 | 0 | 0 | 5 |
| s #19/19 Wichita State | 03/19/17 | | 10 | 1-2 | .500 | 1-2 | .500 | 0-0 | .000 | 1 | 0 | 1 | 1.6 | 0 | 2 | 0 | 1 | 0 | 3 | 5 |
| s #19/19 Wichita State s #8/6 UCLA | 03/19/17 | | 5 | 0-0 | .000 | 0-0 | .000 | 0-0 | .000 | 0 | 0 | 0 | 1.0 | 0 | 2 | 0 | 0 | 0 | 0 | э 4 |
| | | | 5 6 | 0-0 | .000 | 0-0 | .000 | 0-0 | .000 | 0 | 1 | 1 | 1.5 | 0 | 0 | 0 | 0 | 0 | 0 | 4 |
| s #8/6 North Carolina | 03/26/17 | 2 | 338 | 0-5 52-129 | | 35-96 | .000 | 12-13 | .000 | 16 | 32 | | | 27 | 12 | - | 6 | 8 | - | 4 |
| otals | | 2 | 330 | 52-129 | .403 | 30-90 | .305 | 12-13 | .923 | 10 | JΖ | 48 | 1.5 | 21 | 12 | 11 | o | ō | 151 | - 4 |

SUPERLATIVES

| Seaso | n Stats | Career Stats | |
|----------------|---------|----------------|---|
| 10+ points | 4 | 10+ points | 4 |
| 20+ points | - | 20+ points | - |
| 3+ assists | - | 3+ assists | - |
| 3+ steals | - | 3+ steals | - |
| 10+ rebounds | - | 10+ rebounds | - |
| Double-doubles | - | Double-doubles | - |
| Dunks | 6 | Dunks | 6 |

#11 • Mychal Mulder • Twitter: @MychalMulder • Instagram: @mikemulder11





SEASON AVERAGES

| Games played | 36 |
|-----------------------|-----|
| Minutes/game | |
| Points/game | |
| FG Pct | |
| 3FG Pct | |
| FT Pct | |
| Rebounds/game | 5.4 |
| Assists/game | |
| Turnovers/game | |
| Assist/turnover ratio | |
| Steals/game | 0.8 |
| Blocks/game | |
| | |

| Minutes/game | 30.4 |
|-----------------------|------|
| Points/game | 12.1 |
| FG Pct | |
| 3FG Pct | 28.8 |
| FT Pct | 63.5 |
| Rebounds/game | 5.4 |
| Assists/game | 4.2 |
| Turnovers/game | |
| Assist/turnover ratio | 1.7 |
| Steals/game | 0.8 |
| Blocks/game | |
| | |

SEASON HIGHS

CAREER HIGHS

| FG Made FG Attempts 3FG Made 3FG Attempts FT Made FT Attempts Rebounds Assists Steals | 23, twice, last vs. GEORGIA (1/31/17) |
|---|---|
| Blocks | |
| | |

| | | | | | | CARE | ER S1 | TATS | | | | | | | |
|---------|-------|-----------|--------------|---------|-------|---------|-------|-----------------|-------|-----|-----|-----|-----|-----|------|
| Year | GP-GS | Min-Avg | FG-FGA Pct | 3FG-FGA | A Pct | FT-FTA | Pct | Off-Def-Tot-Avg | PF-FO | Ast | то | Blk | Stl | Pts | Avg |
| 2015-16 | 34-33 | 1094-32.2 | 132-301 .439 | 5-37 | .135 | 57-124 | .460 | 49-132-181-5.3 | 96-2 | 107 | 66 | 5 | 35 | 326 | 9.6 |
| 2016-17 | 36-36 | 1095-30.4 | 163-347 .470 | 17-59 | .288 | 94-148 | .635 | 53-142-195-5.4 | 92-2 | 151 | 89 | 7 | 30 | 437 | 12.1 |
| TOTAL | 70-69 | 2189-31.3 | 295-648 .455 | 22-96 | .229 | 151-272 | .555 | 102-274-376-5.4 | 188-4 | 258 | 155 | 12 | 65 | 763 | 10.9 |

ISAIAH BRISCOE

Sophomore • Guard • 6-3 • Newark, N.J. Roselle Catholic • Undergraduate Studies





- SEC Player of the Week (Jan. 2)

- A member of the Sports Illustrated All-Glue Team
- Notched a double-double in four SEC contests
- Was two rebounds shy of an NCAA Tournament-opening double-double vs. Northern Kentucky, putting up 17 points, eight rebounds and a career-high two blocks
- Led UK's guards with 5.4 rebounds a game, tied for second overall on the team - Scored in double figures in 23 of 36 games he played as a sophomore
- Shot 63.5 percent from the line as a sophomore, compared with 46 percent as a freshman - Recorded a career-high 23 points at Vanderbilt and again against Georgia
- Posted his first-career triple-double and just the third in school history at Ole Miss. Finished with 19 points, a career-high 11 assists and 10 rebounds
 - Followed up his triple-double with a career 3-point-shooting night (3 of 3) in addition to a team-high seven assists against Texas A&M
 - Preseason All-SEC Second Team (AP/Coaches)
 - Averaged 32.2 minutes per game, ninth most in the SEC in 2015-16

| | | | | | | | | | | - | Γ.Δ | M | E-1 | RV | <u>'-r</u> | .Δ | N | IF | | |
|--------------------------|----------|----|------|---------|------|---------|-------|---------|-------|-----|-------|-----|-----|----|------------|----|-----|-----|-----|------|
| | | | | | | | | | | | | | | יכ | | | | | | |
| | | | | Total | | 3-Poin | | Free th | | | Rebou | | | | | | | | | |
| Opponent | Date | gs | min | fg-fga | pct | 3fg-fga | pct | ft-fta | pct | off | def | tot | avg | pf | а | | blk | stl | pts | avg |
| STEPHEN F. AUSTIN | 11/11/16 | | 31 | 6-11 | .545 | 1-3 | .333 | 4-7 | .571 | 0 | 1 | 1 | 1.0 | 2 | 1 | 4 | 0 | 1 | 17 | 17.0 |
| CANISIUS | 11/13/16 | * | 32 | 9-13 | .692 | 0-0 | .000 | 3-4 | .750 | 0 | 5 | 5 | 3.0 | 3 | 2 | 1 | 1 | 0 | 21 | 19.0 |
| vs #13/13 Michigan State | 11/15/16 | - | 35 | 8-18 | .444 | 0-3 | .000 | 5-5 | 1.000 | 2 | 2 | 4 | 3.3 | 1 | 2 | 1 | 0 | | 21 | 19.7 |
| DUQUESNE | 11/20/16 | - | 17 | 4-10 | .400 | 0-1 | .000 | 5-6 | .833 | 0 | 3 | 3 | 3.3 | 0 | 5 | 3 | 1 | 4 | 13 | 18.0 |
| CLEVELAND STATE | 11/23/16 | | dnp | | - | - | - | - | - | - | - | - | | - | - | - | | - | - | |
| UT-MARTIN | 11/25/16 | | dnp | - | - | - | - | - | - | - | - | - | - | - | - | - | - | - | - | - |
| vs Arizona State | 11/28/16 | * | 25 | 7-9 | .778 | 2-2 | 1.000 | 4-6 | .667 | 1 | 3 | 4 | 3.4 | 3 | 7 | 1 | 0 | 3 | 20 | 18.4 |
| #11/9 UCLA | 12/03/16 | | 34 | 4-14 | .286 | 0-5 | .000 | 4-7 | .571 | 1 | 3 | 4 | 3.5 | 4 | 3 | 3 | 0 | 0 | 12 | 17.3 |
| VALPO | 12/07/16 | * | 24 | 4-7 | .571 | 0-1 | .000 | 2-3 | .667 | 0 | 1 | 1 | 3.1 | 2 | 2 | 3 | 0 | 2 | 10 | 16.3 |
| vs Hofstra | 12/11/16 | * | 32 | 8-11 | .727 | 1-2 | .500 | 2-5 | .400 | 1 | 1 | 2 | 3.0 | 3 | 6 | 3 | 0 | 0 | 19 | 16.6 |
| vs #7/6 North Carolina | 12/17/16 | * | 38 | 4-6 | .667 | 1-1 | 1.000 | 1-2 | .500 | 3 | 4 | 7 | 3.4 | 4 | 4 | 1 | 1 | 0 | 10 | 15.9 |
| at #10/11 Louisville | 12/21/16 | * | 31 | 1-5 | .200 | 0-0 | .000 | 6-6 | 1.000 | 0 | 5 | 5 | 3.6 | 4 | 3 | 1 | 0 | 1 | 8 | 15.1 |
| at Ole Miss | 12/29/16 | * | 36 | 6-14 | .429 | 1-1 | 1.000 | 6-6 | 1.000 | 3 | 7 | 10 | 4.2 | 2 | 11 | 2 | 0 | 1 | 19 | 15.5 |
| TEXAS A&M | 01/03/17 | * | 28 | 5-9 | .556 | 3-3 | 1.000 | 0-0 | .000 | 1 | 0 | 1 | 3.9 | 3 | 7 | 0 | 0 | 1 | 13 | 15.3 |
| ARKANSAS | 01/07/17 | * | 36 | 4-11 | .364 | 0-1 | .000 | 7-9 | .778 | 3 | 5 | 8 | 4.2 | 2 | 1 | 2 | 0 | 0 | 15 | 15.2 |
| at Vanderbilt | 01/10/11 | * | 39 | 10-18 | .556 | 0-1 | .000 | 3-4 | .750 | 2 | 5 | 7 | 4.4 | 0 | 5 | 1 | 0 | 0 | 23 | 15.8 |
| AUBURN | 01/14/17 | * | 25 | 4-6 | .667 | 2-2 | 1.000 | 0-4 | .000 | 1 | 2 | 3 | 4.3 | 4 | 5 | 4 | 0 | 1 | 10 | 15.4 |
| at Mississippi State | 01/17/17 | * | 31 | 4-14 | .286 | 0-3 | .000 | 4-4 | 1.000 | 2 | 2 | 4 | 4.3 | 4 | 3 | 2 | 0 | 2 | 12 | 15.2 |
| #24/24 SOUTH CAROLINA | | * | 29 | 0-2 | .000 | 0-1 | .000 | 0-0 | .000 | 1 | 2 | 3 | 4.2 | 4 | 4 | 7 | 0 | 0 | 0 | 14.3 |
| at Tennessee | 01/24/17 | * | 34 | 5-12 | .417 | 1-2 | .500 | 0-0 | .000 | 3 | 11 | 14 | 4.8 | 2 | 5 | 2 | 0 | 1 | 11 | 14.1 |
| #2/1 KANSAS | 01/28/17 | * | 26 | 4-9 | .444 | 1-2 | .500 | 3-4 | .750 | 3 | 5 | 8 | 4.9 | 3 | 6 | 3 | 0 | 0 | 12 | 14.0 |
| GEORGIA | 01/31/17 | * | 45 | 6-15 | .400 | 0-2 | .000 | 11-15 | .733 | 4 | 7 | 11 | 5.3 | 3 | 8 | 6 | 0 | 0 | 23 | 14.5 |
| at #24/23 Florida | 02/04/17 | * | 30 | 3-10 | .300 | 0-1 | .000 | 0-2 | .000 | 1 | 2 | 3 | 5.1 | 2 | 3 | 4 | 0 | 0 | 6 | 14.0 |
| LSU | 02/07/17 | * | 33 | 4-9 | .444 | 1-3 | .333 | 5-6 | .833 | 1 | 5 | 6 | 5.2 | 1 | 3 | 3 | 0 | 1 | 14 | 14.0 |
| at Alabama | 02/11/17 | * | 35 | 5-11 | .455 | 0-1 | .000 | 1-7 | .143 | 1 | 10 | 11 | 5.4 | 1 | 4 | 4 | 0 | 1 | 11 | 13.9 |
| TENNESSEE | 02/14/17 | * | 22 | 6-10 | .600 | 0-2 | .000 | 0-1 | .000 | 1 | 3 | 4 | 5.4 | 3 | 6 | 1 | 1 | 2 | 12 | 13.8 |
| at Georgia | 02/18/17 | * | 24 | 4-12 | .333 | 0-3 | .000 | 1-1 | 1.000 | 3 | 3 | 6 | 5.4 | 5 | 2 | 4 | 0 | 0 | 9 | 13.6 |
| at Mizzou | 02/21/17 | * | 23 | 4-6 | .667 | 0-2 | .000 | 1-3 | .333 | 3 | 2 | 5 | 5.4 | 5 | 3 | 6 | 1 | 0 | 9 | 13.5 |
| #13/12 FLORIDA | 02/25/17 | * | 26 | 3-6 | .500 | 0-0 | .000 | 3-5 | .600 | 1 | 7 | 8 | 5.5 | 4 | 2 | 2 | 0 | 0 | 9 | 13.3 |
| VANDERBILT | 02/28/17 | * | 31 | 3-6 | .500 | 0-1 | .000 | 1-2 | .500 | 3 | 4 | 7 | 5.5 | 2 | 6 | 0 | 0 | 0 | 7 | 13.1 |
| at Texas A&M | 03/04/17 | * | 32 | 3-8 | .375 | 0-2 | .000 | 1-4 | .250 | 1 | 5 | 6 | 5.6 | 2 | 8 | 1 | 0 | 0 | 7 | 12.9 |
| vs Georgia | 03/10/17 | * | 34 | 8-15 | .533 | 1-2 | .500 | 3-6 | .500 | 2 | 4 | 6 | 5.6 | 3 | 2 | 2 | 0 | 2 | 20 | 13.1 |
| vs Alabama | 03/11/17 | * | 18 | 1-3 | .333 | 0-1 | .000 | 4-5 | .800 | 1 | 0 | 1 | 5.4 | 4 | 3 | 1 | 0 | 1 | 6 | 12.9 |
| vs Arkansas | 03/12/17 | * | 32 | 2-9 | .222 | 0-1 | .000 | 0-0 | .000 | 0 | 4 | 4 | 5.4 | 1 | 3 | 4 | 0 | 0 | 4 | 12.6 |
| vs Northern Kentucky | 03/17/17 | * | 31 | 7-11 | .636 | 0-0 | .000 | 3-5 | .600 | 0 | 8 | 8 | 5.5 | 1 | 2 | 1 | 2 | 2 | 17 | 12.7 |
| vs #19/19 Wichita State | 03/19/17 | * | 27 | 2-3 | .667 | 1-2 | .500 | 0-0 | .000 | 0 | 4 | 4 | 5.4 | 1 | 2 | 3 | 0 | 0 | 5 | 12.5 |
| vs #8/6 UCLA | 03/24/17 | * | 35 | 2-7 | .286 | 1-2 | .500 | 0-0 | .000 | 3 | 4 | 7 | 5.5 | 3 | 4 | 0 | 0 | 0 | 5 | 12.3 |
| vs #8/6 North Carolina | 03/26/17 | * | 34 | 3-7 | .429 | 0-0 | .000 | 1-4 | .250 | 1 | 3 | 4 | 5.4 | 1 | 8 | 3 | 0 | 3 | 7 | 12.1 |
| Totals | | 36 | 1095 | 163-347 | .470 | 17-59 | .288 | 94-148 | .635 | 53 | 142 | 195 | 5.4 | 92 | 151 | 89 | 7 | 30 | 437 | 12.1 |
| | | | | | | | | | | | | | | | | | | | | |

SUPERLATIVES

| | Season Stats | Career Stats | | | | | | |
|----------------|--------------|----------------|----|--|--|--|--|--|
| 10+ points | 23 | 10+ points | 42 | | | | | |
| 20+ points | 6 | 20+ points | 7 | | | | | |
| 3+ assists | 26 | 3+ assists | 44 | | | | | |
| 3+ steals | 3 | 3+ steals | 5 | | | | | |
| 10+ rebounds | 4 | 10+ rebounds | 7 | | | | | |
| Double-doubles | 4 | Double-doubles | 6 | | | | | |
| Dunks | 1 | Dunks | 2 | | | | | |

#13 • Isaiah Briscoe • Twitter: @ZayBriscoe • Instagram: @zaaay_





SEASON AVERAGES

| Games played Minutes/game Points/game FG Pct 3FG Pct | 3.6 0.7 83.3 |
|--|--------------------|
| FT Pct | |
| Rebounds/game | 0.9 |
| Assists/game | 0.1 |
| Turnovers/game | |
| Assist/turnover ratio | |
| Steals/game | 0.1 |
| Blocks/game | 0.2 |

| SFG FCL | |
|-----------------------|-----|
| FT Pct | |
| Rebounds/game | 0.9 |
| Assists/game | |
| Turnovers/game | 0.1 |
| Assist/turnover ratio | |
| Steals/game | 0.1 |
| Blocks/game | 0.2 |
| | |
| | |
| | |
| 679 <i>6</i> | |

| FG Made FG Attempts | 4, vs. CLEVELAND ST. (11/23/16) 2, vs. CLEVELAND ST. (11/23/16) 2, vs. CLEVELAND ST.(11/23/16) |
|---|---|
| 3FG Attempts FT Made FT Attempts Rebounds Assists Steals Blocks | |

CAREER HIGHS

| Points | D ST. (11/23/16) D ST.(11/23/16) opi St. (1/17/17) opi St. (1/17/17) D ST. (11/23/16) |
|-------------------------------------|--|
| | |
| | |
| | |
| | |
| Assists 1, vs. UT MA | RTIN (11/25/16) |
| Steals 1, vs. GEC | DRGIA (1/31/17) |
| Blocks 1, three times, last vs. GEC | ORGIA (1/31/17) |
| Minutes 12, vs. GEC | |
| | |

| | | | | | | | CARE | ER ST | ATS | | | | | | | |
|---------|-------|---------|--------|------|-----|------|------|-------|-----------------|------|---|----|-----|-----|-----|-----|
| Year | GP-GS | Min-Avg | FG-FGA | Pct | | | | | Off-Def-Tot-Avg | | | то | Blk | Stl | Pts | Avg |
| 2016-17 | 15-0 | 54-3.6 | 5-6 | .833 | 0-0 | .000 | 1-3 | .333 | 5-8-13-0.9 | 11-0 | 1 | 2 | 3 | 1 | 11 | 0.7 |
| TOTAL | 15-0 | 54-3.6 | 5-6 | .833 | 0-0 | .000 | 1-3 | .333 | 5-8-13-0.9 | 11-0 | 1 | 2 | 3 | 1 | 11 | 0.7 |

TAI WYNYAR

RS Freshman • Forward • 6-10 • Auckland, New Zealand Rangitoto College • Undergraduate Studies





- Made 15 appearances in his redshirt freshman campaign
- Played a career-high 12 minutes, taking the first steal of his career and adding a block against Georgia
- Scored two points with a rebound and a block in three minutes vs. Arizona State
- Efficient in his four minutes against Cleveland State, scoring four points and grabbing three rebounds
- Made the first basket of his career against Duquesne
- Redshirted after enrolling midyear during the 2015-16 season
- Played for the New Zealand National Team in the FIBA 3-on-3 World Championships for a second straight year this summer
- Was the most valuable player in the 3-on-3 tournament in 2015 when he lead New Zealand to a gold medal
- Was the youngest player to ever make the New Zealand National Team roster
- His father is a world-champion lumberjack who owns more than 150 individual world titles. Tai like his father, also enjoys competing in lumberjack competitions

| | | | | | | | | | | (| GA | MI | E-E | 3Y | ′-C | iΑ | Μ | Ε | Ζ | 7 |
|--------------------------|----------|----|-----|--------|-------|----------|------|---------|------|-----|--------|------|-----|------|------------|-----|-----|-----|------|-----|
| | | | 1 | Tota | | 3-Pointe | ers | Free th | rows | | Rebour | nds | 1 | | | | | | | |
| Opponent | Date | gs | min | fg-fga | pct | 3fg-fga | pct | ft-fta | pct | off | def | tot | avg | pf | а | t/o | blk | stl | pts | avg |
| STEPHEN F. AUSTIN | 11/11/16 | | 2 | 0-0 | .000 | 0-0 | .000 | 0-0 | .000 | 0 | 0 | 0 | 0.0 | 1 | 0 | 0 | 0 | 0 | 0 | 0.0 |
| CANISIUS | 11/13/16 | | 3 | 0-0 | .000 | 0-0 | .000 | 0-0 | .000 | 0 | 1 | 1 | 0.5 | 0 | 0 | 1 | 0 | 0 | 0 | 0.0 |
| vs #13/13 Michigan State | 11/15/16 | | 2 | 0-0 | .000 | 0-0 | .000 | 0-0 | .000 | 0 | 2 | 2 | 1.0 | 0 | 0 | 0 | 0 | 0 | 0 | 0.0 |
| DUQUESNE | 11/20/16 | | 3 | 1-1 | 1.000 | 0-0 | .000 | 0-0 | .000 | 0 | 0 | 0 | 0.8 | 1 | 0 | 0 | 0 | 0 | 2 | 0.5 |
| CLEVELAND STATE | 11/23/16 | | 4 | 2-2 | 1.000 | 0-0 | .000 | 0-1 | .000 | 1 | 2 | 3 | 1.2 | 0 | 0 | 0 | 0 | 0 | 4 | 1.2 |
| UT-MARTIN | 11/25/16 | | 3 | 0-1 | .000 | 0-0 | .000 | 0-0 | .000 | 1 | 1 | 2 | 1.3 | 0 | 1 | 0 | 0 | 0 | 0 | 1.0 |
| vs Arizona State | 11/28/16 | | 3 | 1-1 | 1.000 | 0-0 | .000 | 0-0 | .000 | 1 | 0 | 1 | 1.3 | 0 | 0 | 0 | 1 | 0 | 2 | 1.1 |
| #11/9 UCLA | 12/03/16 | | dnp | - | - | - | - | - | - | - | - | - | - | - | - | - | - | - | - | |
| VALPO | 12/07/16 | | dnp | | - | | - | | - | | - | - | - | - | - | - | - | - | - | |
| vs Hofstra | 12/11/16 | | dnp | - | - | - | - | - | - | - | - | - | - | - | - | - | - | - | - | |
| vs #7/6 North Carolina | 12/17/16 | | dnp | | - | | - | | - | - | - | - | - | - | - | - | - | - | - | |
| at #10/11 Louisville | 12/21/16 | | dnp | - | - | - | - | - | - | - | - | - | - | - | - | - | - | - | - | |
| at Ole Miss | 12/29/16 | | 2 | 0-0 | .000 | 0-0 | .000 | 0-0 | .000 | 0 | 0 | 0 | 1.1 | 1 | 0 | 0 | 0 | 0 | 0 | 1.0 |
| TEXAS A&M | 01/03/17 | | 4 | 0-0 | .000 | 0-0 | .000 | 0-0 | .000 | 0 | 0 | 0 | 1.0 | 2 | 0 | 0 | 0 | 0 | 0 | 0.9 |
| ARKANSAS | 01/07/17 | | 2 | 0-0 | .000 | 0-0 | .000 | 0-0 | .000 | 0 | 0 | 0 | 0.9 | 0 | 0 | 0 | 0 | 0 | 0 | 0.8 |
| at Vanderbilt | 01/10/17 | | dnp | | - | - | - | - | - | - | - | - | - | - | - | - | - | - | - | |
| AUBURN | 01/14/17 | | dnp | | - | | - | | | | | | | | - | | - | | | |
| at Mississippi State | 01/17/17 | | 5 | 0-0 | .000 | 0-0 | .000 | 1-2 | .500 | 1 | 0 | 1 | 0.9 | 1 | 0 | 0 | 1 | 0 | 1 | 0.8 |
| #24/24 SOUTH CAROLINA | | | 1 | 0-0 | .000 | 0-0 | .000 | 0-0 | .000 | 0 | 0 | 0 | 0.8 | 0 | 0 | 0 | 0 | 0 | 0 | 0.8 |
| at Tennessee | 01/24/17 | | dnp | | - | - | - | - | - | | | - | - | - | - | - | - | | | |
| #2/1 KANSAS | 01/28/17 | | dnp | | | | | | | | | | | | | | | | | |
| GEORGIA | 01/31/17 | | 12 | 0-0 | .000 | 0-0 | .000 | 0-0 | .000 | 0 | 2 | 2 | 0.9 | 3 | 0 | 1 | 1 | 1 | 0 | 0.7 |
| at #24/23 Florida | 02/04/17 | | 7 | 1-1 | 1.000 | 0-0 | .000 | 0-0 | .000 | 1 | 0 | 1 | 0.9 | 2 | Ő | 0 | 0 | 0 | 2 | 0.8 |
| LSU | 02/07/17 | | 1 | 0-0 | .000 | 0-0 | .000 | 0-0 | .000 | 0 | Ő | 0 | 0.9 | 0 | 0 | 0 | 0 | 0 | 0 | 0.7 |
| at Alabama | 02/11/17 | | dnp | | .000 | - | .000 | - | .000 | | | - | 0.0 | - | - | | - | | | 0.1 |
| TENNESSEE | 02/14/17 | | dnp | | - | | - | | | | | | | | | | | | | |
| at Georgia | 02/18/17 | | dnp | | | | | | | | | | | | | | | | | |
| at Mizzou | 02/21/17 | | dnp | | - | | | | | | | | | | | | | | | |
| #13/12 FLORIDA | 02/25/17 | | dnp | | | | | | - | | | | | | | | | - | | |
| VANDERBILT | 02/28/17 | | dnp | | | | | | | | | | | | | | | | | |
| at Texas A&M | 03/04/17 | | dnp | | | | | | | | | | | | | | | | | |
| vs Georgia | 03/10/17 | | dnp | | | | | | | | | | | | | | | | | |
| vs Alabama | 03/11/17 | | dnp | | | | | | | | | - | | - | - | - | - | - | | |
| vs Arkansas | 03/12/17 | | dnp | | | | | | | | | | | | | | | | | |
| vs Northern Kentucky | 03/17/17 | | dnp | | | | | | | | | | | | | | | | | |
| vs #19/19 Wichita State | 03/19/17 | | dnp | | | | | | | | | | | | | | | | | |
| vs #8/6 UCLA | 03/24/17 | | dnp | | | | | | - | | | | | | | | | | | |
| vs #8/6 North Carolina | 03/24/17 | | dnp | | | | | | | | | | | | | | ÷ | | | |
| Totals | 03/20/17 | 0 | 54 | - 5-6 | .833 | - 0-0 | .000 | 1-3 | .333 | - 5 | - 8 | - 13 | 0.9 | - 11 | - 1 | 2 | 3 | - 1 | - 11 | 0.7 |
| 10(0)3 | | U | J4 | 5-0 | .000 | 0-0 | .000 | 1-0 | .000 | 5 | 0 | 15 | 0.9 | | | 2 | J | | | 0.7 |
| | | _ | | | _ | | | | | | | _ | S | U | ÞE | RI | A | TI | VE | 5 |

| | Season Stats | Career Stats | | | | | | |
|----------------|--------------|----------------|---|--|--|--|--|--|
| 10+ points | - | 10+ points | - | | | | | |
| 20+ points | - | 20+ points | - | | | | | |
| 3+ blocks | - | 3+ blocks | - | | | | | |
| 3+ steals | - | 3+ steals | - | | | | | |
| 10+ rebounds | - | 10+ rebounds | - | | | | | |
| Double-doubles | - | Double-doubles | - | | | | | |
| Dunks | - | Dunks | - | | | | | |

#14 • Tai Wynyard • Twitter: @WynyardTai • Instagram: @taiwynyard

SEASON HIGH

2016-17 Kentucky Men's Basketball



PLAYER BIOS



SEASON AVERAGES

| Games played | |
|-----------------------|------|
| Minutes/game | |
| Points/game | |
| FG Pct | |
| 3FG Pct | |
| FT Pct | 60.0 |
| Rebounds/game | |
| Assists/game | |
| Turnovers/game | 0.4 |
| Assist/turnover ratio | 0.6 |
| Steals/game | 0.2 |
| Blocks/game | 0.5 |
| | |

| Games played | |
|-----------------------|--|
| Minutes/game | |
| Points/game | |
| FG Pct | |
| 3FG Pct | |
| FT Pct | |
| Rebounds/game | |
| Assists/game | |
| Turnovers/game | |
| Assist/turnover ratio | |
| Steals/game | |
| Blocks/game | |
| | |

| e | - Speni |
|---------------|---------------------|
| | - SEC A |
| zame | |
| ne0.2 | |
| game0.4 | |
| over ratio0.6 | |
| e0.2 | Opponent STEPHEN |
| e 0.5 | CANISIUS |
| | |

SE

| Z.8 | | | | | | | |
|--------------------|--------------------------|----------|-----|--------|------|----------|------|
| 0.2 | | | | | | | |
| 0.4 | | | | | | | |
| 0.6 | | | | Total | | 3-Pointe | ers |
| | Opponent | Date gs | min | fg-fga | pct | 3fg-fga | pct |
| | STEPHEN F. AUSTIN | 11/11/16 | 19 | 4-8 | .500 | 0-0 | .000 |
| 0.5 | CANISIUS | 11/13/16 | 7 | 3-4 | .750 | 0-0 | .000 |
| | vs #13/13 Michigan State | 11/15/16 | 13 | 0-3 | .000 | 0-0 | .000 |
| | DUQUESNE | 11/20/16 | 10 | 1-2 | .500 | 0-0 | .000 |
| | CLEVELAND STATE | 11/23/16 | 11 | 4-6 | .667 | 0-0 | .000 |
| | UT-MARTIN | 11/25/16 | 12 | 3-5 | .600 | 0-0 | .000 |
| ASON HIGHS | vs Arizona State | 11/28/16 | 8 | 1-2 | .500 | 0-0 | .000 |
| | #11/9 UCLA | 12/03/16 | 8 | 0-2 | .000 | 0-0 | .000 |
| | VALPO | 12/07/16 | 9 | 1-2 | .500 | 0-0 | .000 |
| Carolina (3/26/17) | vs Hofstra | 12/11/16 | 13 | 1-4 | .250 | 0-0 | .000 |
| Carolina (3/26/17) | vs #7/6 North Carolina | 12/17/16 | 20 | 1-3 | .333 | 0-0 | .000 |
| | at #10/11 Louisville | 12/21/16 | 5 | 0-0 | .000 | 0-0 | .000 |
| arolina (3/26/17) | at Ole Miss | 12/29/16 | 4 | 0-0 | .000 | 0-0 | .000 |
| | TEXAS A&M | 01/03/17 | 13 | 3-6 | .500 | 0-0 | .000 |
| | | | | | | | |

| | Points | .12, vs. North Carolina (3/26/17) |
|---|-------------------------|---------------------------------------|
| | FG Made | 5, vs. North Carolina (3/26/17) |
| | FG Attempts 8, twice, | last vs. North Carolina (3/26/17) |
| | 3FG Made | |
| | | |
| | FT Made 2, five time | es, last vs. North Carolina (3/26/17) |
| | FT Attempts 4, three ti | mes, last vs. ARKANSAS (1/7/17) |
| | Rebounds | 9, vs. CLEVELAND ST. (11/23/16) |
| | Assists | |
| | Steals | 3, vs. SFA (11/11/16) |
| | Blocks | |
| l | Minutes | 21 vs North Carolina (3/26/17) |

CAREER HIGHS

| Points12, vs. North Carolina (3/26/17) |
|---|
| FG Made |
| FG Attempts 8, twice, last vs. North Carolina (3/26/17) |
| 3FG Made |
| 3FG Attempts |
| FT Made |
| FT Attempts 4, four times, last vs. TEXAS A&M (1/3/17) |
| Rebounds 12, at Texas A&M (2/20/16) |
| Assists |
| Steals |
| Blocks |
| Minutes |
| |

| | CAREER STATS | | | | | | | | | | | | | | | |
|---------|--------------|---------|--------|------|---------|------|--------|------|-----------------|-------|-----|----|-----|-----|-----|-----|
| Year | GP-GS | Min-Avg | FG-FGA | Pct | 3FG-FGA | Pct | FT-FTA | Pct | Off-Def-Tot-Avg | PF-FO | Ast | то | Blk | Stl | Pts | Avg |
| 2015-16 | 23-1 | 210-9.1 | 16-41 | .390 | 0-0 | .000 | 11-15 | .733 | 20-36-56-2.4 | 46-2 | 2 | 10 | 16 | 2 | 43 | 1.9 |
| 2016-17 | 38-1 | 315-8.3 | 45-88 | .511 | 0-0 | .000 | 15-25 | .600 | 51-55-106-2.8 | 58-1 | 9 | 16 | 18 | 8 | 105 | 2.8 |
| TOTAL | 61-2 | 525-8.6 | 61-129 | .473 | 0-0 | .000 | 26-40 | .650 | 71-91-162-2.7 | 104-3 | 11 | 26 | 34 | 10 | 148 | 2.4 |

Season Stats

1

1

1

5

10+ points

20+ points

3+ blocks

3+ steals

Dunks

10+ rebounds

Double-doubles

ISAAC HUMPHRIES

Sophomore • Forward • 7-0 • Sydney, Australia La Lumiere School • Communication





- UK went 24-1 in 2016-17 in games when he scored
- Played the game of his UK career in the Elite Eight against UNC, scoring 12 points - He had eight total points over his last 12 games coming entering that game
- He scored eight points on a UK 10-2 run that gave the Cats a 64-59 lead with 5:10 to play
- Made his first start of the season vs. Georgia, pulling down seven boards in that game - Pulled down at least two rebounds in 36 games as a sophomore
- Just missed out on his first career double-double with a career-high-tying nine points and
- nine rebounds in 11 minutes against Cleveland State
- Had nine points and a team-high eight rebounds against Stephen F. Austin - Added a team-high and career-best three steals and led UK with three blocks vs. SFA
- Appeared in 22 games as a freshman and made one start
- Had a breakout game at Texas A&M with six points and a career-best 12 points
- t the offseason completely transforming his body and is down almost 15 pounds from
- n he reported as a freshman
- Academic Honor roll member

| // | | | | | | | | | | ٦A | M | F- | R\ | /-(| 7.4 | ١N | 1F | | 7 |
|-------------------------------|----------|--------------|----------------|-------|--------------------|------|-------------------|-------|-----|--------------|----------|------------|---------|--------|------|-----|----------|----------|------------|
| | | | | | | | | | | | | _ | | | | | | | |
| Oppose | Date | | Tota fa-faa | | 3-Point 3fa-faa | | Free th ft-fta | | off | Rebou def | | | | | 1 la | blk | | | |
| Opponent STEPHEN F. AUSTIN | 11/11/16 | gs min 19 | 4-8 | .500 | 3ig-iga 0-0 | .000 | 1-na | .500 | 4 | 4 | tot 8 | avg 8.0 | pf 0 | a 1 | t/o | 3 | stl 3 | pts 9 | avg 9.0 |
| CANISIUS | 11/13/16 | 7 | 3-4 | .750 | 0-0 | .000 | 0-0 | .000 | 3 | 1 | 4 | 6.0 | 3 | 0 | 1 | 0 | 0 | 6 | 7.5 |
| vs #13/13 Michigan State | 11/15/16 | 13 | 0-3 | .000 | 0-0 | .000 | 0-0 | .000 | 1 | 4 | 5 | 5.7 | 2 | 1 | 1 | 1 | 2 | 0 | 5.0 |
| DUQUESNE | 11/20/16 | 10 | 1-2 | .500 | 0-0 | .000 | 0-0 | .000 | 1 | 2 | 3 | 5.0 | 1 | 0 | 0 | 0 | 0 | 2 | 4.3 |
| CLEVELAND STATE | 11/23/16 | 11 | 4-6 | .667 | 0-0 | .000 | 1-1 | 1.000 | 5 | 4 | 9 | 5.8 | 3 | 1 | 2 | 0 | 0 | 9 | 5.2 |
| UT-MARTIN | 11/25/16 | 12 | 3-5 | .600 | 0-0 | .000 | 1-1 | 1.000 | 2 | 1 | 3 | 5.3 | 2 | 0 | 0 | 2 | 0 | 7 | 5.5 |
| vs Arizona State | 11/28/16 | 8 | 1-2 | .500 | 0-0 | .000 | 1-2 | .500 | 3 | 0 | 3 | 5.0 | 1 | 0 | 0 | 2 | 0 | 3 | 5.1 |
| #11/9 UCLA | 12/03/16 | 8 | 0-2 | .000 | 0-0 | .000 | 0-0 | .000 | 2 | 0 | 2 | 4.6 | 2 | 2 | 0 | 2 | 1 | 0 | 4.5 |
| VALPO | 12/07/16 | 9 | 1-2 | .500 | 0-0 | .000 | 0-0 | .000 | 1 | 2 | 3 | 4.4 | 3 | 0 | 1 | 1 | 0 | 2 | 4.2 |
| vs Hofstra | 12/11/16 | 13 | 1-4 | .250 | 0-0 | .000 | 1-4 | .250 | 1 | 2 | 3 | 4.3 | 2 | 1 | 0 | 2 | 0 | 3 | 4.1 |
| vs #7/6 North Carolina | 12/17/16 | 20 | 1-3 | .333 | 0-0 | .000 | 0-1 | .000 | 2 | 3 | 5 | 4.4 | 3 | 0 | 1 | 0 | 0 | 2 | 3.9 |
| at #10/11 Louisville | 12/21/16 | 5 | 0-0 | .000 | 0-0 | .000 | 0-0 | .000 | 0 | Ő | 0 | 4.0 | 1 | 0 | 0 | Ő | Ő | 0 | 3.6 |
| at Ole Miss | 12/29/16 | 4 | 0-0 | .000 | 0-0 | .000 | 2-2 | 1.000 | ŏ | 3 | 3 | 3.9 | 0 | 0 | 1 | 1 | Ő | 2 | 3.5 |
| TEXAS A&M | 01/03/17 | 13 | 3-6 | .500 | 0-0 | .000 | 2-4 | .500 | 2 | 4 | 6 | 4.1 | 4 | 1 | 0 | 0 | Ő | 8 | 3.8 |
| ARKANSAS | 01/07/17 | 7 | 1-1 | 1.000 | 0-0 | .000 | 2-4 | .500 | 2 | 2 | 4 | 4.1 | 0 | 0 | 0 | Ő | Ő | 4 | 3.8 |
| at Vanderbilt | 01/10/17 | 8 | 1-4 | .250 | 0-0 | .000 | 0-0 | .000 | 4 | 3 | 7 | 4.3 | 2 | 0 | 0 | 0 | 0 | 2 | 3.7 |
| AUBURN | 01/14/17 | 5 | 2-2 | 1.000 | 0-0 | .000 | 0-0 | .000 | 1 | 0 | 1 | 4.1 | 1 | 0 | 1 | 0 | 0 | 4 | 3.7 |
| at Mississippi State | 01/17/17 | 10 | 2-5 | .400 | 0-0 | .000 | 0-0 | .000 | 2 | 0 | 2 | 3.9 | 5 | 0 | 0 | 0 | 0 | 4 | 3.7 |
| #24/24 SOUTH CAROLINA | 01/21/17 | 10 | 2-2 | 1.000 | 0-0 | .000 | 2-2 | 1.000 | 2 | 2 | 4 | 3.9 | 3 | 0 | 1 | 2 | Ō | 6 | 3.8 |
| at Tennessee | 01/24/17 | 5 | 0-0 | .000 | 0-0 | .000 | 0-0 | .000 | 0 | 0 | 0 | 3.8 | 1 | 0 | 0 | 0 | 0 | 0 | 3.7 |
| #2/1 KANSAS | 01/28/17 | 4 | 0-0 | .000 | 0-0 | .000 | 0-0 | .000 | 0 | 0 | 0 | 3.6 | 2 | 0 | 1 | 1 | 0 | 0 | 3.5 |
| GEORGIA | 01/31/17 | * 13 | 2-5 | .400 | 0-0 | .000 | 0-0 | .000 | 4 | 3 | 7 | 3.7 | 3 | 0 | 1 | 0 | 0 | 4 | 3.5 |
| at #24/23 Florida | 02/04/17 | 3 | 0-0 | .000 | 0-0 | .000 | 0-0 | .000 | 0 | 1 | 1 | 3.6 | 0 | 1 | 0 | 0 | 0 | 0 | 3.3 |
| LSU | 02/07/17 | 8 | 1-1 | 1.000 | 0-0 | .000 | 0-0 | .000 | 2 | 2 | 4 | 3.6 | 4 | 0 | 1 | 1 | 0 | 2 | 3.3 |
| at Alabama | 02/11/17 | 8 | 2-3 | .667 | 0-0 | .000 | 0-0 | .000 | 1 | 1 | 2 | 3.6 | 4 | 0 | 0 | 0 | 0 | 4 | 3.3 |
| TENNESSEE | 02/14/17 | 8 | 1-2 | .500 | 0-0 | .000 | 0-0 | .000 | 0 | 2 | 2 | 3.5 | 0 | 0 | 0 | 0 | 0 | 2 | 3.3 |
| at Georgia | 02/18/17 | 4 | 0-0 | .000 | 0-0 | .000 | 0-0 | .000 | 0 | 0 | 0 | 3.4 | 1 | 0 | 0 | 0 | 0 | 0 | 3.1 |
| at Mizzou | 02/21/17 | 6 | 1-3 | .333 | 0-0 | .000 | 0-0 | .000 | 0 | 0 | 0 | 3.3 | 0 | 0 | 0 | 0 | 0 | 2 | 3.1 |
| #13/12 FLORIDA | 02/25/17 | 4 | 1-1 | 1.000 | 0-0 | .000 | 0-0 | .000 | 0 | 0 | 0 | 3.1 | 0 | 0 | 0 | 0 | 0 | 2 | 3.1 |
| VANDERBILT | 02/28/17 | 3 | 0-0 | .000 | 0-0 | .000 | 0-0 | .000 | 1 | 1 | 2 | 3.1 | 0 | 0 | 0 | 0 | 0 | 0 | 3.0 |
| at Texas A&M | 03/04/17 | 4 | 1-1 | 1.000 | 0-0 | .000 | 0-0 | .000 | 0 | 1 | 1 | 3.0 | 0 | 0 | 0 | 0 | 0 | 2 | 2.9 |
| vs Georgia | 03/10/17 | 5 | 0-0 | .000 | 0-0 | .000 | 0-0 | .000 | 1 | 1 | 2 | 3.0 | 1 | 0 | 1 | 0 | 0 | 0 | 2.8 |
| vs Alabama | 03/11/17 | 1 | 0-0 | .000 | 0-0 | .000 | 0-0 | .000 | 0 | 1 | 1 | 2.9 | 0 | 0 | 1 | 0 | 0 | 0 | 2.8 |
| vs Arkansas | 03/12/17 | 8 | 1-1 | 1.000 | 0-0 | .000 | 0-0 | .000 | 0 | 1 | 1 | 2.9 | 1 | 0 | 0 | 0 | 0 | 2 | 2.7 |
| vs Northern Kentucky | 03/17/17 | 2 | 0-1 | .000 | 0-0 | .000 | 0-0 | .000 | 0 | 0 | 0 | 2.8 | 1 | 0 | 0 | 0 | 0 | 0 | 2.7 |
| vs #19/19 Wichita State | 03/19/17 | 9 | 0-1 | .000 | 0-0 | .000 | 0-0 | .000 | 1 | 1 | 2 | 2.8 | 0 | 0 | 1 | 0 | 0 | 0 | 2.6 |
| vs #8/6 UCLA | 03/24/17 | 7 | 0-0 | .000 | 0-0 | .000 | 0-0 | .000 | 1 | 0 | 1 | 2.7 | 1 | 0 | 0 | 0 | 1 | 0 | 2.5 |
| vs #8/6 North Carolina | 03/26/17 | 21 | 5-8 | .625 | 0-0 | .000 | 2-2 | 1.000 | 2 | 3 | 5 | 2.8 | 1 | 1 | 0 | 0 | 1 | 12 | 2.8 |
| Totals | | 1 315 | 45-88 | .511 | 0-0 | .000 | 15-25 | .600 | 51 | 55 | 106 | 2.8 | 58 | 9 | 16 | 18 | 8 | 105 | 2.8 |
| | | | | | | | | | | | | | | | | | | | |

10+ points

20+ points

3+ blocks

3+ steals

Dunks

10+ rebounds

Double-doubles

SUPERLATIVES

1

2

1

1

_ 5

Career Stats

| #15 • Isaac Humphries • Twitter: @IsaacHumphries7 • Instagram: @isaachumphries7 |
|---|



Christian Academy

BRAD CALIPARI

- Spent the last two seasons at MacDuffie after starting his high school career at Lexington

- Developed into a sharpshooter during his final season at MacDuffie, where he shot a

Freshman • Guard • 6-0 • Franklin Lakes, N.J. MacDuffie School • Business-Marketing

team-high 47 percent from behind the 3-point line

PLAYER BIOS

BIO BLAST

GAME-BY-GAME

a t/o blk



SEASON AVERAGES

| Games played | |
|-----------------------|-----|
| Minutes/game | |
| Points/game | |
| FG Pct | |
| 3FG Pct | |
| FT Pct | |
| Rebounds/game | 0.2 |
| Assists/game | |
| Turnovers/game | |
| Assist/turnover ratio | |
| Blocks/game: | |
| | |

| Games played | 15 |
|-----------------------|------|
| Minutes/game | 3.0 |
| Points/game | 0.5 |
| FG Pct | |
| 3FG Pct | |
| FT Pct | 40.0 |
| Rebounds/game | 0.2 |
| Assists/game | 0.1 |
| Turnovers/game | 0.1 |
| Assist/turnover ratio | |
| Blocks/game: | |
| | |

| ts/game 0.5 ct 15.4 Pct 16.7 ct 40.0 punds/game 0.2 ts/game 0.1 | Averaged 15.3 Finished his ca Aspires to be | areer as a | a 1,0 | 00-poi | | | | nds p | oer ga | | as a | | | |
|--|---|------------|-------|--------|------|---------|------|---------|--------|---|--------|----|-----|----|
| overs/game0.1 t/turnover ratio0.5 | | | | Total | | 3-Poin | tors | Free th | 2010/5 | | Reboun | de | _ | _ |
| ks/game:0.1 | Opponent | Date gs | min | fg-fga | pct | 3fg-fga | | | pct | | | | avg | pf |
| 6, Barrier 11 | STEPHEN F. AUSTIN | 11/11/16 | 2 | 0-0 | .000 | 0-0 | .000 | 0-0 | .000 | | 0 | - | 0.0 | - |
| | CANISIUS | 11/13/16 | 3 | 0-0 | .000 | 0-0 | .000 | 2-3 | .667 | 0 | 0 | 0 | 0.0 | 0 |
| | vs #13/13 Michigan State | 11/15/16 | 2 | 0-1 | .000 | 0-1 | .000 | 0-0 | .000 | 0 | 0 | 0 | 0.0 | 0 |

| 0.1 | Opponent | Date gs | min | fg-fga | pct | 3fg-fga | pct | ft-fta | pct | off | def | tot | avg | pf | а | t/o t | olk | stl | pts | avg |
|------------------------|--------------------------|------------|-----|--------|------|---------|------|--------|------|-----|-----|-----|-----|----|---|-------|-----|-----|-----|-----|
| | STEPHEN F. AUSTIN | 11/11/16 | 2 | 0-0 | .000 | 0-0 | .000 | 0-0 | .000 | 0 | 0 | 0 | 0.0 | 0 | 0 | 0 | 0 | 0 | 0 | 0.0 |
| | CANISIUS | 11/13/16 | 3 | 0-0 | .000 | 0-0 | .000 | 2-3 | .667 | 0 | 0 | 0 | 0.0 | 0 | 0 | 1 | 0 | 0 | 2 | 1.0 |
| | vs #13/13 Michigan State | 11/15/16 | 2 | 0-1 | .000 | 0-1 | .000 | 0-0 | .000 | 0 | 0 | 0 | 0.0 | 0 | 0 | 0 | 0 | 0 | 0 | 0.7 |
| | DUQUESNE | 11/20/16 | 3 | 0-0 | .000 | 0-0 | .000 | 0-0 | .000 | 0 | 1 | 1 | 0.3 | 0 | 0 | 0 | 0 | 0 | 0 | 0.5 |
| | CLEVELAND STATE | 11/23/16 | 8 | 0-3 | .000 | 0-3 | .000 | 0-0 | .000 | 0 | 0 | 0 | 0.2 | 0 | 0 | 1 | 1 | 0 | 0 | 0.4 |
| | UT-MARTIN | 11/25/16 | 5 | 0-2 | .000 | 0-2 | .000 | 0-2 | .000 | 0 | 0 | 0 | 0.2 | 1 | 0 | 0 | 0 | 0 | 0 | 0.3 |
| SEASON HIGHS | vs Arizona State | 11/28/16 | 4 | 1-3 | .333 | 1-2 | .500 | 0-0 | .000 | 0 | 1 | 1 | 0.3 | 0 | 1 | 0 | 0 | 0 | 3 | 0.7 |
| | #11/9 UCLA | 12/03/16 | dnp | - | - | - | - | - | - | - | - | - | - | - | - | - | - | - | - | - |
| | VALPO | 12/07/16 | 3 | 1-2 | .500 | 1-2 | .500 | 0-0 | .000 | 0 | 0 | 0 | 0.3 | 0 | 0 | 0 | 0 | 0 | | 1.0 |
| t vs. VALPO (12/07/16) | vs Hofstra | 12/11/16 | 3 | 0-1 | .000 | 0-1 | .000 | 0-0 | .000 | 0 | 0 | 0 | 0.2 | 2 | 0 | 0 | 0 | 0 | 0 | 0.9 |
| t vs. VALPO (12/07/16) | vs #7/6 North Carolina | 12/17/16 | dnp | - | - | - | - | - | - | | - | - | - | - | - | - | - | - | - | - |
| Arizona St. (11/28/16) | at #10/11 Louisville | 12/21/16 | dnp | - | - | - | - | - | - | - | - | - | - | - | - | - | - | - | - | - |
| | at Ole Miss | 12/29/16 | 1 | 0-0 | .000 | 0-0 | .000 | 0-0 | .000 | 0 | 0 | 0 | 0.2 | 0 | 0 | 0 | 0 | 0 | | 0.8 |
| t vs. VALPO (12/07/16) | TEXAS A&M | 01/03/17 | 5 | 0-1 | .000 | 0-1 | .000 | 0-0 | .000 | 1 | 0 | 1 | 0.3 | 0 | 0 | 0 | 0 | 0 | | 0.7 |
| /ELAND ST. (11/23/16) | ARKANSAS | 01/07/17 | 2 | 0-0 | .000 | 0-0 | .000 | 0-0 | .000 | 0 | 0 | 0 | 0.3 | 0 | 0 | 0 | 0 | 0 | 0 | 0.7 |
| 5. CANISIUS (11/13/16) | at Vanderbilt | 01/10/17 | dnp | - | - | - | - | - | - | - | - | - | - | - | - | - | - | - | - | - |
| s CANISIUS (11/13/16) | AUBURN | 01/14/17 | dnp | - | - | - | - | - | - | - | - | - | - | - | - | - | - | - | - | - |
| | at Mississippi State | 01/17/17 | dnp | - | - | - | - | - | - | - | - | - | - | - | - | - | - | - | - | - |
| vs. TEXAS A&M (1/3/17) | #24/24 SOUTH CAROLIN/ | A 01/21/17 | 1 | 0-0 | .000 | 0-0 | .000 | 0-0 | .000 | 0 | 0 | 0 | 0.2 | 0 | 0 | 0 | 0 | 0 | 0 | 0.6 |
| Arizona St. (11/28/16) | at Tennessee | 01/24/17 | dnp | - | - | - | - | - | - | - | - | - | - | - | - | - | - | - | - | - |
| | #2/1 KANSAS | 01/28/17 | dnp | - | - | - | - | - | - | | - | - | - | - | - | - | - | - | - | - |
| /ELAND ST. (11/23/16) | GEORGIA | 01/31/17 | dnp | - | - | - | - | - | - | - | - | - | - | - | - | - | - | - | - | - |
| | at #24/23 Florida | 02/04/17 | dnp | - | - | - | - | - | - | - | - | - | - | - | - | - | - | - | - | - |
| /ELAND ST. (11/23/16) | LSU | 02/07/17 | dnp | - | - | - | - | - | - | - | - | - | - | - | - | - | - | - | - | - |
| | at Alabama | 02/11/17 | dnp | - | - | - | - | - | - | - | - | - | - | - | - | - | - | - | - | - |
| | TENNESSEE | 02/14/17 | 2 | 0-0 | .000 | 0-0 | .000 | 0-0 | .000 | 0 | 0 | 0 | 0.2 | 0 | 0 | 0 | 0 | 0 | 0 | 0.6 |
| | at Georgia | 02/18/17 | dnp | - | - | - | - | - | - | - | - | - | - | - | - | - | - | - | - | - |
| | at Mizzou | 02/21/17 | dnp | - | - | - | - | - | - | - | - | - | - | - | - | - | - | - | - | - |
| | #13/12 FLORIDA | 02/25/17 | dnp | - | - | - | - | - | - | - | - | - | - | - | - | - | - | - | - | - |
| | VANDERBILT | 02/28/17 | dnp | - | - | - | - | - | - | - | - | - | - | - | - | - | - | - | - | - |
| | at Texas A&M | 03/04/17 | dnp | - | - | - | - | - | - | - | - | - | - | - | - | - | - | - | - | - |
| CAREER HIGHS | vs Georgia | 03/10/17 | dnp | - | - | - | - | - | - | - | - | - | - | - | - | - | - | - | - | - |
| | vs Alabama | 03/11/17 | dnp | - | - | - | - | - | - | - | - | - | - | - | - | - | - | - | - | - |
| | vs Arkansas | 03/12/17 | 1 | 0-0 | .000 | 0-0 | .000 | 0-0 | .000 | 0 | 0 | 0 | 0.2 | 0 | 0 | 0 | 0 | 0 | 0 | 0.5 |
| : vs. VALPO (12/07/16) | vs Northern Kentucky | 03/17/17 | dnp | - | - | - | - | - | - | | - | - | - | - | - | - | - | - | - | - |
| vs. VALPO (12/07/16) | vs #19/19 Wichita State | 03/19/17 | dnp | - | - | - | - | - | - | - | - | - | - | - | - | - | - | - | - | - |
| Arizona St. (11/28/16) | vs #8/6 UCLA | 03/24/17 | dnp | - | - | - | - | - | - | | - | - | - | - | - | - | - | - | - | - |
| vs. VALPO (12/07/16) | vs #8/6 North Carolina | 03/26/17 | dnp | - | - | - | - | - | - | - | - | - | - | - | - | - | - | - | - | - |
| (12/07/10) | Totals | 0 | 45 | 2-13 | .154 | 2-12 | .167 | 2-5 | .400 | 1 | 2 | 3 | 0.2 | 3 | 1 | 2 | 1 | 0 | 8 | 0.5 |
| | | | | | | | | | | | | | | | | | | | | |

SUPERLATIVES

| | Season Stats | | Career Stats |
|----------------|--------------|----------------|--------------|
| 10+ points | - | 10+ points | - |
| 20+ points | - | 20+ points | - |
| 3+ assists | - | 3+ assists | - |
| 3+ steals | - | 3+ steals | - |
| 10+ rebounds | - | 10+ rebounds | - |
| Double-doubles | - | Double-doubles | - |
| Dunks | - | Dunks | - |

| FG Made |
|--|
| FG Attempts3, twice, last vs. Arizona St. (11/28/16) |
| FG Made 1, twice, last vs. VALPO (12/07/16) |
| 3FG Attempts |
| FT Made |
| FT Attempts |
| Rebounds1, three times, last last vs. TEXAS A&M (1/3/17) |
| Assists1, vs. Arizona St. (11/28/16) |
| Steals |
| Blocks1, vs. CLEVELAND ST. (11/23/16) |
| Minutes |
| |
| |

| | | | | | | | CARE | ER ST | ATS | | | | | | | |
|---------|-------|---------|--------|------|---------|-------|--------|-------|-----------------|-------|-----|----|-----|-----|-----|-----|
| Year | GP-GS | Min-Avg | FG-FGA | Pct | 3FG-FG/ | A Pct | FT-FTA | | Off-Def-Tot-Avg | PF-FO | Ast | то | Blk | Stl | Pts | Avg |
| 2016-17 | 15-0 | 45-3.0 | 2-13 | .154 | 2-12 | .167 | 2-5 | .400 | 1-2-3-0.2 | 3-0 | 1 | 2 | 1 | 0 | 8 | 0.5 |
| TOTAL | 15-0 | 45-3.0 | 2-13 | .154 | 2-12 | .167 | 2-5 | .400 | 1-2-3-0.2 | 3-0 | 1 | 2 | 1 | 0 | 8 | 0.5 |

SEASON HIG

PLAYER BIOS



SEASON AVERAGES

| Games played | |
|-----------------------|------|
| Minutes/game | |
| Points/game | |
| FG Pct | 40.3 |
| 3FG Pct | |
| FT Pct | 83.0 |
| Rebounds/game | |
| Assists/game | |
| Turnovers/game | |
| Assist/turnover ratio | |
| Steals/game | 0.8 |
| | |

| Games played | |
|-----------------------|------|
| Minutes/game | 19.2 |
| Points/game | |
| FG Pct | |
| 3FG Pct | |
| FT Pct | |
| Rebounds/game | 1.6 |
| Assists/game | |
| Turnovers/game | |
| Assist/turnover ratio | |
| Steals/game | |
| | |

DOMINIQUE HAWKINS

// \

Senior • Guard • 6-0 • Richmond, Ky. Madison Central • Communication





- Senior leader who played a pivotal role in UK's run to the SEC regular-season and tournament championships and the NCAA Tournament Elite Eight
- Emerged as a steadying precense on the team during UK's 14-game winning run up to the Elite Eight, especially as a reliable first-half scorer
- Named to the SEC All-Tournament Team performance
- Averaged 8.7 points during the postseason (SEC and NCAA Tournaments), and scored five or more in 15 of his last 22
- Boasted a team-best 3.6 assist-to-turnover ratio
- Posted 64 assists as a senior after combining for 39 assists in his first three seasons
- Appeared in a team-high 121 career games with 13 starts
- Served as the spark in the comeback win at Texas A&M with eight first-half points. He also added three assists and a pair of steals
- Had 10 points, the second double-figure game of his career vs. Tennessee in Rupp Arena. Also had four rebounds and two assists. Followed that with nine points, two steals at UGA - Following the game vs. Tennessee, Calipari said of him: "He's like Old Reliable. You know you can go to him"
- Posted five or more points in five straight before the regular-season UNC game



| | | | | | | | | | | (| 5A | M | E-E | 3Y | ′-C | JA | M | IE | | 7 |
|--------------------------|----------|----|-----|--------|-------|---------|-------|---------|-------|-----|-------|-----|-----|----|------------|-----------|-----|-----|-----|----------|
| | | | | Tota | I | 3-Poin | ers | Free th | rows | | Rebou | nds | | | | | | | | <u> </u> |
| Opponent | Date | gs | min | fg-fga | pct | 3fg-fga | pct | ft-fta | pct | off | def | tot | avg | pf | а | t/o | blk | stl | pts | av |
| STEPHEN F. AUSTIN | 11/11/16 | | 17 | 0-1 | .000 | 0-0 | .000 | 1-2 | .500 | 0 | 0 | 0 | 0.0 | 2 | 3 | 1 | 0 | 0 | 1 | 1. |
| CANISIUS | 11/13/16 | | 15 | 1-2 | .500 | 0-1 | .000 | 0-0 | .000 | 1 | 0 | 1 | 0.5 | 3 | 1 | 0 | 0 | 2 | 2 | 1. |
| vs #13/13 Michigan State | 11/15/16 | | 13 | 1-3 | .333 | 0-2 | .000 | 1-2 | .500 | 1 | 1 | 2 | 1.0 | 1 | 2 | 0 | 0 | 1 | 3 | 2. |
| DUQUESNE | 11/20/16 | | 20 | 1-5 | .200 | 0-2 | .000 | 0-0 | .000 | 2 | 1 | 3 | 1.5 | 1 | 4 | 0 | 0 | 0 | 2 | 2. |
| CLEVELAND STATE | 11/23/16 | * | 6 | 0-0 | .000 | 0-0 | .000 | 0-0 | .000 | 0 | 1 | 1 | 1.4 | 1 | 0 | 0 | 0 | 1 | 0 | 1. |
| UT-MARTIN | 11/25/16 | * | 32 | 1-5 | .200 | 0-2 | .000 | 4-4 | 1.000 | 2 | 2 | 4 | 1.8 | 0 | 9 | 1 | 0 | 1 | 6 | 2. |
| vs Arizona State | 11/28/16 | | 17 | 2-5 | .400 | 1-3 | .333 | 2-2 | 1.000 | 0 | 3 | 3 | 2.0 | 1 | 3 | 0 | 0 | 0 | 7 | 3. |
| #11/9 UCLA | 12/03/16 | | 16 | 2-4 | .500 | 1-2 | .500 | 0-0 | .000 | 0 | 1 | 1 | 1.9 | 2 | 0 | 0 | 0 | 0 | 5 | 3. |
| VALPO | 12/07/16 | | 26 | 2-5 | .400 | 2-3 | .667 | 0-0 | .000 | 2 | 1 | 3 | 2.0 | 1 | 4 | 1 | 0 | 1 | 6 | 3. |
| vs Hofstra | 12/11/16 | | 14 | 1-3 | .333 | 1-2 | .500 | 2-2 | 1.000 | 1 | 0 | 1 | 1.9 | 4 | 3 | 0 | 0 | 1 | 5 | 3. |
| vs #7/6 North Carolina | 12/17/16 | | 9 | 0-0 | .000 | 0-0 | .000 | 0-0 | .000 | 0 | 2 | 2 | 1.9 | 2 | 2 | 0 | 0 | 0 | 0 | 3. |
| at #10/11 Louisville | 12/21/16 | | 17 | 0-2 | .000 | 0-1 | .000 | 0-0 | .000 | 1 | 0 | 1 | 1.8 | 1 | 1 | 0 | 0 | 0 | 0 | 3 |
| at Ole Miss | 12/29/16 | | 14 | 0-3 | .000 | 0-1 | .000 | 0-0 | .000 | 0 | 0 | 0 | 1.7 | 3 | 1 | 0 | 0 | 0 | 0 | 2 |
| TEXAS A&M | 01/03/17 | | 20 | 2-3 | .667 | 1-2 | .500 | 1-1 | 1.000 | 0 | 0 | 0 | 1.6 | 1 | 1 | 0 | 0 | 2 | 6 | 3 |
| ARKANSAS | 01/07/17 | | 15 | 1-4 | .250 | 0-2 | .000 | 0-0 | .000 | 0 | 2 | 2 | 1.6 | 2 | 1 | 1 | 0 | 0 | 2 | 3 |
| at Vanderbilt | 01/10/17 | | 9 | 0-0 | .000 | 0-0 | .000 | 0-0 | .000 | 0 | 0 | 0 | 1.5 | 3 | 0 | 1 | 0 | 0 | 0 | 2. |
| AUBURN | 01/14/17 | | 19 | 2-2 | 1.000 | 1-1 | 1.000 | 1-2 | .500 | 0 | 1 | 1 | 1.5 | 1 | 1 | 1 | 0 | 0 | 6 | 3 |
| at Mississippi State | 01/17/17 | | 16 | 2-3 | .667 | 1-1 | 1.000 | 0-0 | .000 | 2 | 0 | 2 | 1.5 | 1 | 0 | 0 | 0 | 0 | 5 | 3 |
| #24/24 SOUTH CAROLINA | 01/21/17 | | 28 | 1-4 | .250 | 0-1 | .000 | 3-3 | 1.000 | 0 | 3 | 3 | 1.6 | 4 | 7 | 2 | 0 | 1 | 5 | 3. |
| at Tennessee | 01/24/17 | | 15 | 0-1 | .000 | 0-1 | .000 | 0-0 | .000 | 0 | 1 | 1 | 1.6 | 2 | 0 | 0 | 0 | 0 | 0 | 3. |
| #2/1 KANSAS | 01/28/17 | | 17 | 2-4 | .500 | 0-1 | .000 | 1-1 | 1.000 | 1 | 3 | 4 | 1.7 | 1 | 1 | 0 | 0 | 0 | 5 | 3. |
| GEORGIA | 01/31/17 | | 25 | 1-5 | .200 | 0-2 | .000 | 2-2 | 1.000 | 0 | 1 | 1 | 1.6 | 1 | 1 | 0 | 0 | 0 | 4 | 3. |
| at #24/23 Florida | 02/04/17 | * | 21 | 0-4 | .000 | 0-2 | .000 | 4-4 | 1.000 | 0 | 0 | 0 | 1.6 | 1 | 0 | 3 | 0 | 1 | 4 | 3. |
| LSU | 02/07/17 | | 15 | 2-5 | .400 | 0-1 | .000 | 0-0 | .000 | 3 | 1 | 4 | 1.7 | 1 | 2 | 0 | 0 | 1 | 4 | 3. |
| at Alabama | 02/11/17 | | 14 | 2-3 | .667 | 0-1 | .000 | 1-2 | .500 | 0 | 0 | 0 | 1.6 | 4 | 3 | 0 | 0 | 2 | 5 | 3. |
| TENNESSEE | 02/14/17 | | 24 | 3-6 | .500 | 2-4 | .500 | 2-2 | 1.000 | 2 | 2 | 4 | 1.7 | 1 | 2 | 1 | 0 | 0 | 10 | 3. |
| at Georgia | 02/18/17 | | 21 | 3-5 | .600 | 1-2 | .500 | 2-2 | 1.000 | 0 | 0 | 0 | 1.6 | 5 | 0 | 0 | 0 | 2 | 9 | 3. |
| at Mizzou | 02/21/17 | | 19 | 0-1 | .000 | 0-1 | .000 | 2-4 | .500 | 0 | 1 | 1 | 1.6 | 3 | 0 | 0 | 0 | 1 | 2 | 3. |
| #13/12 FLORIDA | 02/25/17 | | 37 | 1-6 | .167 | 0-0 | .000 | 1-2 | .500 | 3 | 3 | 6 | 1.8 | 3 | 4 | 1 | 0 | 2 | 3 | 3. |
| VANDERBILT | 02/28/17 | * | 21 | 1-3 | .333 | 0-1 | .000 | 0-0 | .000 | 0 | 2 | 2 | 1.8 | 1 | 1 | 1 | 0 | 1 | 2 | 3. |
| at Texas A&M | 03/04/17 | | 18 | 3-6 | .500 | 1-3 | .333 | 1-1 | 1.000 | 0 | 0 | 0 | 1.7 | 4 | 3 | 1 | 0 | 2 | 8 | 3. |
| vs Georgia | 03/10/17 | | 23 | 0-7 | .000 | 0-2 | .000 | 5-6 | .833 | 1 | 1 | 2 | 1.7 | 2 | 1 | 0 | 0 | 2 | 5 | 3. |
| vs Alabama | 03/11/17 | | 29 | 2-3 | .667 | 1-1 | 1.000 | 2-2 | 1.000 | 0 | 0 | 0 | 1.7 | 4 | 1 | Ō | 0 | 1 | 7 | 3. |
| vs Arkansas | 03/12/17 | | 27 | 5-9 | .556 | 2-5 | .400 | 2-2 | 1.000 | 0 | 2 | 2 | 1.7 | 1 | 2 | 1 | 0 | 4 | 14 | 4. |
| vs Northern Kentucky | 03/17/17 | | 20 | 2-3 | .667 | 1-2 | .500 | 2-2 | 1.000 | Ő | 2 | 2 | 1.7 | 3 | 0 | 0 | Ő | 0 | 7 | 4 |
| vs #19/19 Wichita State | 03/19/17 | | 23 | 3-4 | .750 | 1-2 | .500 | 0-0 | .000 | Ő | 0 | 0 | 1.6 | 2 | 0 | Ő | Ő | Ő | 7 | 4 |
| vs #8/6 UCLA | 03/24/17 | | 17 | 4-5 | .800 | 3-4 | .750 | 0-0 | .000 | ŏ | Ő | Ő | 1.6 | 3 | Ő | 1 | Ő | 1 | 11 | 4. |
| vs #8/6 North Carolina | 03/26/17 | | 22 | 3-5 | .600 | 2-3 | .667 | 2-3 | .667 | 1 | 2 | 3 | 1.6 | 2 | 0 | 1 | Ő | 0 | 10 | 4. |
| Totals | | 4 | 731 | 56-139 | .403 | 22-64 | .344 | 44-53 | .830 | 23 | 39 | 62 | 1.6 | 78 | 64 | 18 | 0 | 30 | 178 | 4 |

SUPERLATIVES

| | Season Stats | | Career Stats |
|----------------|--------------|----------------|--------------|
| 10+ points | 3 | 10+ points | 5 |
| 20+ points | - | 20+ points | - |
| 3+ assists | 10 | 3+ assists | 14 |
| 3+ steals | 1 | 3+ steals | 1 |
| 10+ rebounds | - | 10+ rebounds | - |
| Double-doubles | - | Double-doubles | - |
| Dunks | 2 | Dunks | 4 |

CADEED STATE

| | | | | | | CARE | ER 31 | | | | | | | | |
|--------|------------------------------|---|---|--|---|---|---|---|--|--|--|--|--|--|---|
| GP-GS | Min-Avg | FG-FGA | Pct | 3FG-FGA | Pct | FT-FTA | Pct | Off-Def-Tot-Avg | PF-FO | Ast | то | Blk | Stl | Pts | Avg |
| 33-0 | 283-8.6 | 9-31 | .290 | 2-16 | .125 | 5-13 | .385 | 7-16-23-0.7 | 37-0 | 12 | 6 | 1 | 4 | 25 | 0.8 |
| 23-9 | 163-7.1 | 10-35 | .286 | 5-21 | .238 | 4-10 | .400 | 3-13-16-0.7 | 14-0 | 14 | 5 | 1 | 7 | 29 | 1.3 |
| 27-0 | 249-9.2 | 17-46 | .370 | 8-29 | .276 | 19-25 | .760 | 13-9-22-0.8 | 30-0 | 13 | 6 | 3 | 6 | 61 | 2.3 |
| 38-4 | 731-19.2 | 56-139 | .403 | 22-64 | .344 | 44-53 | .830 | 23-39-62-1.6 | 78-1 | 64 | 18 | 0 | 30 | 178 | 4.7 |
| 121-13 | 1426-11.8 | 92-251 | .367 | 37-130 | .285 | 72-101 | .713 | 46-77-123-1.0 | 159-1 | 103 | 35 | 5 | 47 | 293 | 2.4 |
| | 33-0 23-9 27-0 38-4 | 33-0283-8.623-9163-7.127-0249-9.238-4731-19.2 | 33-0283-8.69-3123-9163-7.110-3527-0249-9.217-4638-4731-19.256-139 | 33-0 283-8.6 9-31 .290 23-9 163-7.1 10-35 .286 27-0 249-9.2 17-46 .370 38-4 731-19.2 56-139 .403 | 33-0 283-8.6 9-31 .290 2-16 23-9 163-7.1 10-35 .286 5-21 27-0 249-9.2 17-46 .370 8-29 38-4 731-19.2 56-139 .403 22-64 | 33-0 283-8.6 9-31 .290 2-16 .125 23-9 163-7.1 10-35 .286 5-21 .238 27-0 249-9.2 17-46 .370 8-29 .276 38-4 731-19.2 56-139 .403 22-64 .344 | GP-GS Min-Avg FG-FGA Pct 3FG-FGA Pct FT-FTA 33-0 283-8.6 9-31 .290 2-16 .125 5-13 23-9 163-7.1 10-35 .286 5-21 .238 4-10 27-0 249-9.2 17-46 .370 8-29 .276 19-25 38-4 731-19.2 56-139 .403 22-64 .344 44-53 | GP-GS Min-Avg FG-FGA Pct 3FG-FGA Pct FT-FTA Pct 33-0 283-8.6 9-31 .290 2-16 .125 5-13 .385 23-9 163-7.1 10-35 .286 5-21 .238 4-10 .400 27-0 249-9.2 17-46 .370 8-29 .276 19-25 .760 38-4 731-19.2 56-139 .403 22-64 .344 44-53 .830 | GP-GS Min-Avg FG-FGA Pct 3FG-FGA Pct FT-FTA Pct Off-Def-Tot-Avg 33-0 283-8.6 9-31 .290 2-16 .125 5-13 .385 7-16-23-0.7 23-9 163-7.1 10-35 .286 5-21 .238 4.400 3-13-16-0.7 27-0 249-9.2 17-46 .370 8-29 .276 19-25 .760 13-9-22-0.8 38-4 731-19.2 56-139 .403 22-64 .344 44-53 .830 23-39-62-1.6 | GP-GS Min-Avg FG-FGA Pct 3FG-FGA Pct FT-FTA Pct Off-Def-Tot-Avg PF-FO 33-0 283-8.6 9-31 .290 2-16 .125 5-13 .385 7-16-23-0.7 37-0 23-9 163-7.1 10-35 .286 5-21 .238 4-10 .400 3-13-16-0.7 14-0 27-0 249-9.2 17-46 .370 8-29 .276 19-25 .760 13-9-22-0.8 30-0 38-4 731-19.2 56-139 .403 22-64 .344 44-53 .830 23-39-62-1.6 78-1 | 33-0 283-8.6 9-31 .290 2-16 .125 5-13 .385 7-16-23-0.7 37-0 12 23-9 163-7.1 10-35 .286 5-21 .238 4-10 .400 3-13-16-0.7 14-0 14 27-0 249-9.2 17-46 .370 8-29 .276 19-25 .760 13-9-22-0.8 30-0 13 38-4 731-19.2 56-139 .403 22-64 .344 44-53 .830 23-39-62-1.6 78-1 64 | GP-GS Min-Avg FG-FGA Pct 3FG-FGA Pct FT-FTA Pct Off-Def-Tot-Avg PF-FO Ast TO 33-0 283-8.6 9-31 .290 2-16 .125 5-13 .385 7-16-23-0.7 37-0 12 6 23-9 163-7.1 10-35 .286 5-21 .238 4-10 .400 3-13-16-0.7 14-0 14 5 27-0 249-9.2 17-46 .370 8-29 .276 19-25 .760 13-9-22-0.8 30-0 13 6 38-4 731-19.2 56-139 .403 22-64 .344 44-53 .830 23-39-62-1.6 78-1 64 18 | GP-GS Min-Avg FG-FGA Pct 3FG-FGA Pct FT-FTA Pct Off-Def-Tot-Avg PF-FO Ast TO Blk 33-0 283-8.6 9-31 .290 2-16 .125 5-13 .385 7-16-23-0.7 37-0 12 6 1 23-9 163-7.1 10-35 .286 5-21 .238 4-10 .400 3-13-16-0.7 14-0 14 5 1 27-0 249-9.2 17-46 .370 8-29 .276 19-25 .760 13-9-22-0.8 30-0 13 6 3 38-4 731-19.2 56-139 .403 22-64 .344 44-53 .830 23-39-62-1.6 78-1 64 18 0 | GP-GS Min-Avg FG-FGA Pct 3FG-FGA Pct Off-Def-Tot-Avg PF-FO Ast TO Blk Stl 33-0 283-8.6 9-31 .290 2-16 .125 5-13 .385 7-16-23-0.7 37-0 12 6 1 4 23-9 163-7.1 10-35 .286 5-21 .238 4-10 .400 3-13-16-0.7 14-0 14 5 1 7 27-0 249-9.2 17-46 .370 8-29 .276 19-25 .760 13-9-22-0.8 30-0 13 6 3 6 38-4 731-19.2 56-139 .403 22-64 .344 44-53 .830 23-39-62-1.6 78-1 64 18 0 30 | GP-GS Min-Avg FG-FGA Pct Strain and the strain and |

SEASON HIGHS

| 2 | | |
|---|---|---|
| | FG Made FG Attempts 3FG Made 3FG Attempts FT Made FT Attempts Rebounds Assists Steals | 14, vs. Arkansas (03/12/17) 5, vs. Arkansas (03/12/17) 9, vs. Arkansas (03/12/17) 5, vs. Arkansas (03/12/17) 5, vs. Arkansas (03/12/17) 5, vs. Georgia (3/10/17) 6, vs. Georgia (3/10/17) 6, vs. FLORIDA (2/25/17) 6, vs. Arkansas (03/12/17) |
| | Blocks Minutes | 37, vs. FLORIDA (2/25/17) |
| | | |

CAREER HIGHS

| FG Made FG Attempts | |
|------------------------|---|
| 3FG Attempts | 3, twice, last vs. UCLA (03/24/17) 5, vs. Arkansas (03/12/17) 5, twice, vs. Georgia (3/10/17) |
| Rebounds | 7, vs. ILLINOIS ST. (11/30/15) 6, vs. FLORIDA (2/25/17) |
| Steals | |
| | |

2016-17 Kentucky Men's Basketball



PLAYER BIOS



Games played Minutes/game 1.3 Points/game FG Pct.

3FG Pct. FT Pct. Rebounds/game Assists/game.....

DILLON PULLIAM

RS Sophomore • Guard • 6-3 • Cynthiana, Ky. Transylvania University • Computer Engineering



BIO BLAST



- Made six appearances during the 2016-17 seaosn
- Logged a rebound and an assist in the win over Duquesne
- Made his UK debut playing the final two minutes of the Canisius game
- Sat out the 2015-16 season due to NCAA transfer rules
- Played his freshman season at Transylvania University where he averaged 4.8 points and 3.4 rebounds per game
- SEC Academic Honor Roll member
- Took a mission trip to Belize this summer with Sports Reach

| Rebounds/game 0.2 | | | | | | | | | | | | | | | | | | | |
|---|-------------------------------------|----------------------|------------|--------|------|----------|------|----------|------|---|--------|------|-------------|------------|-------|-----|-----|-------|----|
| Assists/game0.2 | | | | | | | | | | - | GA | M | C _1 | <u>5</u> V | -C | | | | 7 |
| Turnovers/game0.2 | | | | | | | | | | | AL | 1111 | <u> </u> | D T | -u/ | AIM | | | / |
| Assist/turnover ratio | | | | Total | | 3-Pointe | ore | Free thr | OWE | C | Reboun | nde | | | | | | | _ |
| | Opponent | Date as | min | fa-faa | | 3fa-faa | pct | ft-fta | pct | | | tot | 20/0 | nf | a t/o | blk | ctl | nts a | /0 |
| Steals/game | STEPHEN F. AUSTIN | 11/11/16 | dnp | - | - | - | - | - | por | - | - | - | avg | - | | - | - | - | 9 |
| Blocks/game | CANISIUS | 11/13/16 | 2 | 0-0 | .000 | 0-0 | .000 | 0-0 | .000 | 0 | 0 | 0 | 0.0 | 0 | 0 0 | 0 | 0 | 0 0 | .0 |
| | vs #13/13 Michigan State | 11/15/16 | dnp | - | - | | | | | | | | | | | | | | Ξ. |
| | DUQUESNE | 11/20/16 | 2 | 0-0 | .000 | 0-0 | .000 | 0-0 | .000 | 0 | 1 | 1 | 0.5 | 0 | 1 1 | 0 | 0 | 0 0 | .0 |
| | CLEVELAND STATE | 11/23/16 | dnp | - | - | - | - | | - | - | | | - | | | - | | - | - |
| | UT-MARTIN | 11/25/16 | 1 | 0-0 | .000 | 0-0 | .000 | 0-0 | .000 | 0 | 0 | 0 | 0.3 | 0 | 0 0 | 0 | 0 | 0 0 | .0 |
| SEASON HIGHS | vs Arizona State | 11/28/16 | 1 | 0-1 | .000 | 0-0 | .000 | 0-0 | .000 | 0 | 0 | 0 | 0.3 | 0 | 0 0 | 0 | 0 | 0 0 | .0 |
| SEASON IIIdiis | #11/9 UCLA | 12/03/16 | dnp | - | - | - | - | - | - | - | - | - | - | - | | - | - | - | - |
| | VALPO | 12/07/16 | dnp | - | - | - | - | - | - | - | | | - | - | | - | - | - | - |
| Points | vs Hofstra | 12/11/16 | dnp | - | - | - | - | - | - | - | - | - | - | - | | - | - | - | - |
| | vs #7/6 North Carolina | 12/17/16 | dnp | - | - | - | - | - | - | - | - | - | - | - | | - | - | - | - |
| FG Made | at #10/11 Louisville | 12/21/16 | dnp | - | - | - | - | - | - | - | - | - | - | - | | - | - | - | - |
| FG Attempts1, vs. Arizona St. (11/28/16) | at Ole Miss | 12/29/16 | dnp | - | - | - | - | - | - | - | - | - | - | - | | - | - | - | - |
| 3FG Made | TEXAS A&M | 01/03/17 | 2 | 0-0 | .000 | 0-0 | .000 | 0-0 | .000 | 0 | 0 | 0 | 0.2 | 0 | 0 0 | 0 | 0 | 0 0 | .0 |
| 3FG Attempts | ARKANSAS | 01/07/17 | 0 | 0-0 | .000 | 0-0 | .000 | 0-0 | .000 | 0 | 0 | 0 | 0.2 | 0 | 0 0 | 0 | 0 | 0 0 | .0 |
| FT Made | at Vanderbilt | 01/10/17 | dnp | - | - | - | - | - | - | - | - | - | - | - | | - | - | - | - |
| | AUBURN | 01/14/17 | dnp | - | - | - | - | - | - | - | | | - | - | | - | - | - | - |
| FT Attempts | at Mississippi State | 01/17/17 | dnp | - | - | - | - | - | - | - | - | - | - | - | | - | - | - | - |
| Rebounds1, vs. DUQUESNE (11/20/16) | #24/24 SOUTH CAROLINA | | dnp | - | - | - | - | - | - | - | - | - | - | - | | - | - | - | - |
| Assists1, vs. DUQUESNE (11/20/16) | at Tennessee | 01/24/17 | dnp | - | - | - | - | - | - | - | - | - | - | - | | - | - | - | - |
| Steals | #2/1 KANSAS | 01/28/17 | dnp | - | - | - | - | - | - | - | • | - | - | - | | - | - | - | 2 |
| | GEORGIA | 01/31/17 | dnp | - | - | - | - | - | - | - | | | - | - | | - | - | - | - |
| Blocks | at #24/23 Florida | 02/04/17 | dnp | - | - | - | - | • | - | - | • | | - | - | | - | - | - | 4 |
| Minutes2, three times, last vs. TEXAS A&M (1/3/7) | LSU | 02/07/17 | dnp | - | - | - | - | - | - | - | - | - | - | - | | - | - | - | - |
| | at Alabama | 02/11/17 | dnp | - | - | - | - | - | - | - | • | · · | · · | | | | | - | 2 |
| | TENNESSEE | 02/14/17 | dnp | - | - | - | - | - | - | - | - | - | - | - | | - | - | - | - |
| | at Georgia | 02/18/17 | dnp | - | - | - | - | • | - | | | • | | - | | | | · · | 1 |
| | at Mizzou | 02/21/17 | dnp | - | - | - | - | - | - | - | - | - | - | - | | - | - | - | - |
| | #13/12 FLORIDA VANDERBILT | 02/25/17 02/28/17 | dnp | - | - | - | - | - | - | - | | • | • | - | | | - | - | 1 |
| | | 02/28/17 03/04/17 | dnp | - | - | - | - | - | - | - | | | - | - | | - | - | - | - |
| | at Texas A&M | | dnp | - | - | | | | | | | | | | | | | • | 1 |
| CAREER HIGHS | vs Georgia vs Alabama | 03/10/17 03/11/17 | dnp | - | - | - | - | - | - | - | - | | - | - | | - | - | - | |
| | vs Alabama vs Arkansas | 03/11/17 | dnp | - | - | | | | | | | | | | | | | | ÷. |
| | vs Arkansas vs Northern Kentuckv | 03/12/17 | dnp | - | - | - | - | - | - | - | - | | - | - | | - | - | - | |
| Points | vs #19/19 Wichita State | 03/19/17 | dnp dnp | - | - | | | | | | | | | | | | | | 1 |
| FG Made | vs #19/19 Wichita State | 03/19/17 | dnp | - | - | | - | - | - | - | | | | | | | - | | 1 |
| | VS#0/0 UULA | 03/24/1/ | uilD | - | - | - | - | - | - | - | - | - | - | - | | - | - | - | - |

.000 0-0 .000 0-0 .000

CAREER H

| Points |
|---|
| FG Made |
| FG Attempts1, vs. Arizona St. (11/28/16) |
| 3FG Made |
| 3FG Attempts |
| FT Made |
| FT Attempts |
| Rebounds1, vs. DUQUESNE (11/20/16) |
| Assists1, vs. DUQUESNE (11/20/16) |
| Steals |
| Blocks |
| Minutes2, three times, last vs. TEXAS A&M (1/3/7) |
| |
| |

| - 5 U | PER | LAT | IVE5 |
|--------------|-----|-----|------|
| | | | |

| | Season Stats | | Career Stats |
|----------------|--------------|----------------|--------------|
| 10+ points | - | 10+ points | - |
| 20+ points | - | 20+ points | - |
| 3+ assists | - | 3+ assists | - |
| 3+ steals | - | 3+ steals | - |
| 10+ rebounds | - | 10+ rebounds | - |
| Double-doubles | - | Double-doubles | - |
| Dunks | - | Dunks | - |

CAREER STATS Min-Avg Off-Def-Tot-Avg GP-GS FG-FGA Pct 3FG-FGA Pct FT-FTA Pct PF-FO Ast то Blk Stl Avg 0.0 Year Pts 8-1.3 8-1.3 2016-17 6-0 0-1 .000 0-0 .000 0-0 .000 0 - 1 - 1 - 0.20-0 0 0 0 0-1 0-0 0-0 .000 0-1-1-0.2 6-0 .000 0-0 .000 0.0 TOTAL 0 0

vs #8/6 North Carolina

SEASON H

SEASON AVERAGES

.0.0

| #30 • Dillon Pulliam • | Twitter: @DPull32 | • Instagram: @dpull32 |
|------------------------|-------------------|-----------------------|

// **k**

PLAYER BIOS



SEASON AVERAGES

| Games played | |
|-----------------------|------|
| Minutes/game | 17.8 |
| Points/game | 4.6 |
| FG Pct | 40.5 |
| 3FG Pct | |
| FT Pct | 61.8 |
| Rebounds/game | 4.8 |
| Assists/game | 0.7 |
| Turnovers/game | |
| Assist/turnover ratio | 0.9 |
| Steals/game | 0.3 |
| Blocks/game | 0.9 |
| | |

| AS | | | Т- |
|----|----|------|----|
| | UN | L'II | |
| | | | |

| Points | |
|--------------|--|
| | |
| | |
| | \dots 3, three times, last vs LSU $(2/7/17)$ |
| 3FG Attempts | 8, vs. SOUTH CAROLINA (1/21/17) |
| FT Made | |
| FT Attempts | 7, vs. LSU (2/7/17) |
| Rebounds | |
| Assists | 6, vs. CLEVELAND ST. (11/23/16) |
| Steals | |
| | hree times, last at Alabama (2/11/17) |
| Minutes | |
| | |

CAREER HIGHS

| Points | |
|--------------|---|
| FG Made | 7, vs. LSU (2/7/17) |
| FG Attempts | |
| 3FG Made | |
| 3FG Attempts | |
| FT Made | |
| FT Attempts | 7, vs. LSU (2/7/17) |
| Rebounds | |
| Assists | |
| Steals | |
| Blocks | 3, three times, last at Alabama (2/11/17) |
| Minutes | |
| | |

| | CAREER STATS | | | | | | | | | | | | | | | |
|---------|--------------|----------|--------|------|---------|------|--------|------|-----------------|-------|-----|----|-----|-----|-----|-----|
| Year | GP-GS | Min-Avg | FG-FGA | Pct | 3FG-FGA | Pct | FT-FTA | Pct | Off-Def-Tot-Avg | PF-FO | Ast | то | Blk | Stl | Pts | Avg |
| 2016-17 | 38-23 | 676-17.8 | 60-148 | .405 | 20-63 | .317 | 34-55 | .618 | 61-123-184-4.8 | 91-2 | 26 | 29 | 34 | 11 | 174 | 4.6 |
| TOTAL | 38-23 | 676-17.8 | 60-148 | .405 | 20-63 | .317 | 34-55 | .618 | 61-123-184-4.8 | 91-2 | 26 | 29 | 34 | 11 | 174 | 4.6 |

Season Stats

10+ points

WENYEN GABRIEL

Freshman • Forward • 6-9 • Manchester, N.H. Wilbraham & Monson Academy • Undergraduate Studies





- Appeared in 38 games, making 23 starts as a freshman
- Had a career-high 23 points, tying his personal bests for 3-pointers made (three) and free throws made (six) to go along with eight rebounds vs. LSU
- Averaged 4.9 rebounds for the season, fourth on the team
- Pulled down a career-high 16 rebounds against Auburn, the most by a Wildcat since Julius Randle had 16 vs. LSU on March 14, 2014
- Followed that up with 13 points on a perfect 5 of 5 from the floor, including a career-high three 3s and eight rebounds, at Mississippi State
- After not making multiple 3s in any game through the first 16, knocked down multiple 3s in three straight games (two vs Auburn, three at MSU and vs. South Carolina)
- Blocked a career-high three shots at Mississippi State, at Alabama and vs. Valparaiso - Had a strong performance vs. Michigan State bringing energy off the bench with three
- steals, two assists, a block, a dunk in addition to going two of two from the line - After scoring nine points vs. Clarion, Clarion's head coach said of Gabriel: " I love that kid.
- That kid, he might be the best one of them all"

| | | | | | | | | | | | GA | M | E-I | B) | /-(| GA | M | 1E | | |
|--------------------------|----------|----|-----|--------|-------|---------|-------|---------|-------|-----|-------|------|-------------|----|-----|-----|----------|-----|-----|------|
| | | | | Tota | al | 3-Poin | ters | Free th | | | Rebou | inds | | | | | | | | |
| Opponent | Date | gs | min | fg-fga | pct | 3fg-fga | pct | ft-fta | pct | off | def | tot | avg | pf | а | t/o | blk | stl | pts | avo |
| STEPHEN F. AUSTIN | 11/11/16 | | 18 | 5-6 | .833 | 0-1 | .000 | 0-1 | .000 | 0 | 2 | 2 | 2.0 | 2 | 0 | 0 | 0 | 2 | 10 | 10.0 |
| CANISIUS | 11/13/16 | | 17 | 1-4 | .250 | 1-3 | .333 | 0-0 | .000 | 2 | 1 | 3 | 2.5 | 3 | 0 | 0 | 0 | 0 | 3 | 6.5 |
| vs #13/13 Michigan State | 11/15/16 | | 24 | 1-2 | .500 | 0-1 | .000 | 2-2 | 1.000 | 3 | 3 | 6 | 3.7 | 3 | 2 | 0 | 1 | 3 | 4 | 5.7 |
| DUQUESNE | 11/20/16 | * | 22 | 3-5 | .600 | 0-1 | .000 | 2-2 | 1.000 | 3 | 3 | 6 | 4.3 | 2 | 0 | 1 | 1 | 0 | 8 | 6.3 |
| CLEVELAND STATE | 11/23/16 | | 26 | 4-8 | .500 | 1-3 | .333 | 1-3 | .333 | 4 | 6 | 10 | 5.4 | 4 | 6 | 1 | 1 | 0 | 10 | 7.0 |
| UT-MARTIN | 11/25/16 | * | 28 | 4-6 | .667 | 1-1 | 1.000 | 6-6 | 1.000 | 2 | 4 | 6 | 5.5 | 4 | 1 | 2 | 0 | 0 | 15 | 8.3 |
| vs Arizona State | 11/28/16 | * | 20 | 5-11 | .455 | 0-1 | .000 | 0-0 | .000 | 3 | 4 | 7 | 5.7 | 2 | 4 | 1 | 2 | 0 | 10 | 8.6 |
| #11/9 UCLA | 12/03/16 | * | 17 | 1-2 | .500 | 0-1 | .000 | 0-0 | .000 | 5 | 3 | 8 | 6.0 | 1 | 0 | 2 | 0 | 0 | 2 | 7.8 |
| VALPO | 12/07/16 | * | 19 | 1-3 | .333 | 0-1 | .000 | 1-1 | 1.000 | 1 | 5 | 6 | 6.0 | 4 | 1 | 2 | 3 | 0 | 3 | 7.2 |
| vs Hofstra | 12/11/16 | | 13 | 1-2 | .500 | 0-1 | .000 | 0-0 | .000 | 1 | 3 | 4 | 5.8 | 3 | 1 | 1 | 0 | 0 | 2 | 6.7 |
| vs #7/6 North Carolina | 12/17/16 | * | 21 | 1-3 | .333 | 0-1 | .000 | 2-3 | .667 | 3 | 3 | 6 | 5.8 | 3 | 0 | 2 | 1 | 0 | 4 | 6.5 |
| at #10/11 Louisville | 12/21/16 | * | 12 | 0-2 | .000 | 0-1 | .000 | 2-2 | 1.000 | 3 | 4 | 7 | 5.9 | 3 | 0 | 0 | 2 | 1 | 2 | 6.1 |
| at Ole Miss | 12/29/16 | * | 14 | 1-2 | .500 | 0-0 | .000 | 0-0 | .000 | 1 | 2 | 3 | 5.7 | 3 | 2 | 0 | 2 | 1 | 2 | 5.8 |
| TEXAS A&M | 01/03/17 | * | 23 | 1-4 | .250 | 1-2 | .500 | 2-2 | 1.000 | 2 | 2 | 4 | 5.6 | 3 | 0 | 0 | 0 | 0 | 5 | 5.7 |
| ARKANSAS | 01/07/17 | * | 12 | 1-2 | .500 | 0-1 | .000 | 1-2 | .500 | 1 | 3 | 4 | 5.5 | 3 | 0 | 2 | 2 | 0 | 3 | 5.5 |
| at Vanderbilt | 01/10/17 | * | 22 | 1-3 | .333 | 0-1 | .000 | 2-4 | .500 | 0 | 5 | 5 | 5.4 | 3 | 0 | 1 | 1 | 0 | 4 | 5.4 |
| AUBURN | 01/14/17 | * | 29 | 2-8 | .250 | 2-3 | .667 | 0-4 | .000 | 5 | 11 | 16 | 6.1 | 3 | 0 | 0 | 2 | 1 | 6 | 5.5 |
| at Mississippi State | 01/17/17 | * | 24 | 5-5 | 1.000 | 3-3 | 1.000 | 0-1 | .000 | 3 | 5 | 8 | 6.2 | 3 | 2 | 1 | 3 | 1 | 13 | 5.9 |
| #24/24 SOUTH CAROLINA | 01/21/17 | * | 27 | 4-9 | .444 | 3-8 | .375 | 0-0 | .000 | 1 | 4 | 5 | 6.1 | 1 | 2 | 0 | 1 | 1 | 11 | 6.2 |
| at Tennessee | 01/24/17 | * | 28 | 1-6 | .167 | 0-3 | .000 | 0-2 | .000 | 0 | 9 | 9 | 6.3 | 3 | 1 | 2 | 2 | 0 | 2 | 6.0 |
| #2/1 KANSAS | 01/28/17 | * | 14 | 0-3 | .000 | 0-3 | .000 | 0-0 | .000 | 0 | 2 | 2 | 6.0 | 1 | 0 | 1 | 0 | 1 | 0 | 5.7 |
| GEORGIA | 01/31/17 | | 28 | 3-8 | .375 | 1-2 | .500 | 0-1 | .000 | 5 | 1 | 6 | 6.0 | 3 | 0 | 0 | 1 | 0 | 7 | 5.7 |
| at #24/23 Florida | 02/04/17 | * | 13 | 2-2 | 1.000 | 1-1 | 1.000 | 0-2 | .000 | 1 | 4 | 5 | 6.0 | 5 | 0 | 0 | 1 | 0 | 5 | 5.7 |
| LSU | 02/07/17 | * | 31 | 7-11 | .636 | 3-6 | .500 | 6-7 | .857 | 3 | 5 | 8 | 6.1 | 5 | 2 | 1 | 0 | 0 | 23 | 6.4 |
| at Alabama | 02/11/17 | * | 29 | 1-3 | .333 | 0-1 | .000 | 0-0 | .000 | 2 | 4 | 6 | 6.1 | 4 | 0 | 1 | 3 | 0 | 2 | 6.2 |
| TENNESSEE | 02/14/17 | * | 10 | 0-2 | .000 | 0-1 | .000 | 0-0 | .000 | 0 | 2 | 2 | 5.9 | 1 | 0 | 0 | 2 | 0 | 0 | 6.0 |
| at Georgia | 02/18/17 | * | 10 | 1-2 | .500 | 1-2 | .500 | 0-0 | .000 | 1 | 0 | 1 | 5.7 | 3 | 0 | 0 | 0 | 0 | 3 | 5.9 |
| at Mizzou | 02/21/17 | * | 20 | 2-5 | .400 | 2-4 | .500 | 0-0 | .000 | 0 | 5 | 5 | 5.7 | 3 | 0 | 3 | 1 | 0 | 6 | 5.9 |
| #13/12 FLORIDA | 02/25/17 | * | 19 | 0-1 | .000 | 0-1 | .000 | 2-2 | 1.000 | 0 | 3 | 3 | 5.6 | 0 | 1 | 1 | 0 | 0 | 2 | 5.8 |
| VANDERBILT | 02/28/17 | | 12 | 0-3 | .000 | 0-2 | .000 | 0-0 | .000 | 0 | 0 | 0 | 5.4 | 0 | 0 | 0 | 0 | 0 | 0 | 5.6 |
| at Texas A&M | 03/04/17 | | 15 | 0-2 | .000 | 0-0 | .000 | 2-3 | .667 | 1 | 5 | 6 | 5.5 | 3 | 0 | Ō | Ō | 0 | 2 | 5.5 |
| vs Georgia | 03/10/17 | | 8 | 0-2 | .000 | 0-0 | .000 | 0-0 | .000 | 1 | 2 | 3 | 5.4 | 1 | 0 | Ő | 1 | Ő | 0 | 5.3 |
| vs Alabama | 03/11/17 | | 17 | 1-2 | .500 | 0-1 | .000 | 0-1 | .000 | 1 | 3 | 4 | 5.3 | 1 | 1 | 1 | 0 | Ő | 2 | 5.2 |
| vs Arkansas | 03/12/17 | | 8 | 0-1 | .000 | 0-0 | .000 | 2-2 | 1.000 | 2 | 1 | 3 | 5.3 | 1 | 0 | 1 | Ő | 0 | 2 | 5.1 |
| vs Northern Kentucky | 03/17/17 | | 9 | 0-3 | .000 | 0-1 | .000 | 1-2 | .500 | 0 | 1 | 1 | 5.1 | 1 | 0 | 1 | Ő | Ő | 1 | 5.0 |
| vs #19/19 Wichita State | 03/19/17 | | 7 | 0-5 | .000 | 0-1 | .000 | 0-0 | .000 | Ő | 2 | 2 | 5.1 | 0 | 0 | 0 | 0 | 0 | 0 | 4.8 |
| vs #8/6 UCLA | 03/24/17 | | 6 | 0-0 | .000 | 0-0 | .000 | 0-0 | .000 | Ő | 1 | 1 | 4.9 | 2 | 0 | 1 | 1 | 0 | 0 | 4.7 |
| vs #8/6 North Carolina | 03/26/17 | | 4 | 0-0 | .000 | 0-0 | .000 | 0-0 | .000 | 1 | 0 | 1 | 4.8 | 1 | 0 | 0 | 0 | 0 | 0 | 4.6 |
| Totals | 00/20/11 | 23 | 676 | 60-148 | .405 | 20-63 | .317 | 34-55 | .618 | 61 | 123 | 184 | 4.8 | 91 | 26 | 29 | 34 | 11 | 174 | 4.6 |
| Totalo | | 20 | 070 | 00140 | .400 | 20.00 | .017 | 04-00 | .510 | 51 | 120 | 104 | - .0 | | 20 | 23 | | | | -1.0 |

10+ points

SUPERLATIVES

7

Career Stats

| s, last at Alabama (2/ 31, vs. LSU (2 | | s s ounds | | 1 3 1 2 1 5 | | ocks als bounds e-double | 25 | | 1 3 1 2 1 5 | | |
|--|-------------|-----------------|-------|----------------------------|-------|-----------------------------------|----|-----|----------------------------|-----|-----|
| | | CARE | ER S1 | TATS | | | | | | | |
| FG-FGA Pct | 3FG-FGA Pct | FT-FTA | Pct | Off-Def-Tot-Avg | PF-FO | Ast | то | Blk | Stl | Pts | Avg |

7



PLAYER BIOS



SEASON AVERAGES

| Games played | |
|-----------------------|-----|
| Minutes/game | |
| Points/game | |
| FG Pct | |
| 3FG Pct | |
| FT Pct | |
| Rebounds/game | |
| Assists/game | |
| Turnovers/game | |
| Assist/turnover ratio | |
| Steals/game | 0.7 |
| Blocks/game | |
| | |

| Games played | 38 |
|-----------------------|----|
| Minutes/game | |
| Points/game | |
| FG Pct | |
| 3FG Pct | |
| FT Pct | |
| Rebounds/game | |
| Assists/game | |
| Turnovers/game | |
| Assist/turnover ratio | |
| Steals/game | |
| Blocks/game | |
| | |

SEASON HIGHS

| • | |
|---|---|
| | Points |
| | FG Made6, three times, last vs. TENNESSEE (2/14/17) |
| | FG Attempts11, vs. UCLA (03/24/17) |
| | 3FG Made 5, vs. KANSAS (1/28/17) |
| | 3FG Attempts |
| | FT Made 4, vs. SFA (11/11/16) |
| | FT Attempts 4, twice, last vs. SOUTH CAROLINA (1/21/17) |
| | Rebounds |
| | Assists |
| | Steals |
| | Blocks |
| | Minutes |
| | |

CAREER HIGHS

#3

| | CAREER STATS | | | | | | | | | | | | | | | |
|---------|--------------|-----------|---------|------|---------|------|--------|-------|-----------------|-------|-----|----|-----|-----|-----|-----|
| Year | GP-GS | Min-Avg | FG-FGA | Pct | 3FG-FGA | Pct | FT-FTA | Pct | Off-Def-Tot-Avg | PF-FO | Ast | то | Blk | Stl | Pts | Avg |
| 2013-14 | 14-0 | 39-2.8 | 3-9 | .333 | 1-6 | .167 | 9-12 | .750 | 1-7-8-0.6 | 0-0 | 0 | 4 | 0 | 1 | 16 | 1.1 |
| 2014-15 | 19-0 | 75-3.9 | 7-18 | .389 | 5-15 | .333 | 6-6 | 1.000 | 5-9-14-0.7 | 5-0 | 5 | 8 | 3 | 2 | 25 | 1.3 |
| 2015-16 | 32-11 | 596-18.6 | 81-168 | .482 | 53-120 | .442 | 32-36 | .889 | 30-97-127-4.0 | 55-2 | 12 | 22 | 24 | 21 | 247 | 7.7 |
| 2016-17 | 38-15 | 829-21.8 | 98-205 | .478 | 49-130 | .377 | 22-32 | .688 | 40-165-205-5.4 | 76-1 | 34 | 27 | 39 | 25 | 267 | 7.0 |
| TOTAL | 103-26 | 1539-14.9 | 189-400 | .473 | 108-271 | .399 | 69-86 | .802 | 76-278-354-3.4 | 136-3 | 51 | 61 | 66 | 49 | 555 | 5.4 |

Season Stats

10

5

4

2

11

10+ points

20+ points

3+ blocks

3+ assists

Dunks

10+ rebounds

Double-doubles

DEREK WILLIS

Senior • Forward • 6-9 • Mt. Washington, Ky. Bullitt East • Communication





- Named to the SEC Community Service Team

- Averaged a 7.0 points and 7.3 boards in the last seven games (since start of SEC tourney) - After not blocking a shot for eight straight games, totaled 18 rejections the last nine games - Hit at least two 3s in six of the last eight games and at least one in nine straight prior to the Elite Eight
- Tabbed MVP of the West Team at the Reese's College All-Star Game after posting 13 points and a team-high eight rebounds
- Led the Wildcats in rebounding with 11 vs. Georgia in the first round of the SEC tourney with a season-high four blocked shots. He grabbed nine in the title game
- Had 10 games as a senior in double-figures scoring, including a season-high 18 against Kansas. Made a season-high five 3s against KU
- Played a career-high 36 minutes vs. Georgia in Rupp, registering a career-high four assists
- Had hit at least one 3-pointer in nine consecutive games prior to the Vandy trip - Enjoyed a breakout season during his junior campaign where he saw action in 32 games and made 11 starts
- Had career highs in points, points per game, blocks, assists, rebounds, rebounds per game, 3-pointers, field-goal percentage and minutes in 2015-16

| | | | | | | | | | | | M | | | | | \! | | | |
|----------|---|--|--|--|--|--|--|--|--|--|--|--|---|--|--|--|--|--|---|
| | | | Tota | | 3-Poin | ters | Free th | rows | | Rebou | inds | | | | | | | | <u> </u> |
| Date | gs | min | fg-fga | pct | 3fg-fga | pct | ft-fta | pct | off | def | tot | avg | pf | а | t/o | blk | stl | pts | avo |
| 11/11/16 | * | 31 | 5-7 | .714 | 1-3 | .333 | 4-4 | 1.000 | 1 | 4 | 5 | 5.0 | 1 | 2 | 0 | 3 | 1 | 15 | 15.0 |
| 11/13/16 | * | 16 | 1-2 | .500 | 0-1 | .000 | 0-0 | .000 | 0 | 2 | 2 | 3.5 | 0 | 0 | 1 | 1 | 0 | 2 | 8.5 |
| 11/15/16 | * | 16 | 0-1 | .000 | 0-0 | .000 | 0-0 | .000 | 0 | | 2 | | 1 | 3 | 1 | | 0 | 0 | 5.7 |
| 11/20/16 | | 15 | 1-4 | .250 | 1-4 | .250 | 2-2 | 1.000 | 0 | 3 | 3 | | 3 | 1 | 0 | 2 | 2 | 5 | 5.5 |
| 11/23/16 | * | 20 | 3-6 | .500 | 1-3 | .333 | 0-0 | .000 | 1 | 4 | 5 | | 3 | 1 | 1 | 1 | 1 | 7 | 5.8 |
| 11/25/16 | | 8 | 1-3 | .333 | 0-1 | .000 | 0-0 | .000 | 1 | 0 | 1 | 3.0 | 1 | 0 | 0 | 1 | 0 | 2 | 5.3 |
| | | 16 | 4-6 | .667 | 1-3 | | 2-2 | 1.000 | 1 | 5 | 6 | 3.4 | 1 | 1 | 1 | 1 | 1 | 11 | 6.0 |
| 12/03/16 | | 22 | 4-7 | .571 | 2-4 | .500 | 1-2 | .500 | 1 | 3 | 4 | 3.5 | 3 | 2 | 0 | 0 | 1 | 11 | 6. |
| 12/07/16 | | 15 | 5-9 | .556 | 2-5 | .400 | 0-0 | .000 | 3 | 1 | 4 | 3.6 | 1 | 0 | 2 | 0 | 1 | 12 | 7.2 |
| 12/11/16 | * | 23 | 3-7 | .429 | 2-4 | .500 | 0-0 | .000 | 2 | 6 | 8 | 4.0 | 0 | 2 | 0 | 1 | 2 | 8 | 7.3 |
| 12/17/16 | | 19 | 1-2 | .500 | 1-2 | .500 | 0-0 | .000 | 0 | 1 | 1 | 3.7 | 1 | 0 | 1 | 0 | 1 | 3 | 6.9 |
| 12/21/16 | | 28 | 2-7 | .286 | 1-5 | .200 | 1-2 | .500 | 3 | 6 | 9 | 4.2 | 1 | 1 | 1 | 0 | 1 | 6 | 6.8 |
| 12/29/16 | | 24 | 3-7 | .429 | 1-4 | .250 | 0-1 | .000 | 2 | 7 | 9 | 4.5 | 2 | 1 | 1 | 2 | 0 | 7 | 6.8 |
| 01/03/17 | | 14 | 2-7 | .286 | 1-5 | .200 | 0-0 | .000 | 1 | 2 | 3 | 4.4 | 0 | 0 | 1 | 0 | 1 | 5 | 6.7 |
| 01/07/17 | | 19 | 6-8 | .750 | 3-5 | .600 | 0-0 | .000 | 2 | 3 | 5 | 4.5 | 3 | 0 | 0 | 2 | 0 | 15 | 7.3 |
| 01/10/17 | | 22 | 1-3 | .333 | 0-0 | .000 | 0-0 | .000 | 1 | 2 | 3 | 4.4 | 2 | 0 | 0 | 0 | 0 | 2 | 6.9 |
| 01/14/17 | | 9 | 1-3 | .333 | 0-0 | .000 | 0-0 | .000 | 0 | 2 | 2 | 4.2 | 1 | 0 | 1 | 0 | 0 | 2 | 6.6 |
| 01/17/17 | | 18 | 5-6 | .833 | 3-4 | .750 | 0-0 | .000 | 0 | 5 | 5 | 4.3 | 3 | 0 | 2 | 0 | 0 | 13 | 7.0 |
| 01/21/17 | | 29 | 4-8 | .500 | 1-3 | .333 | 3-4 | .750 | 1 | 6 | 7 | 4.4 | 0 | 1 | 2 | 1 | 0 | 12 | 7.3 |
| 01/24/17 | | 22 | 1-5 | .200 | 0-3 | .000 | 2-3 | .667 | 4 | 3 | 7 | 4.6 | 3 | 0 | 2 | 2 | 0 | 4 | 7.1 |
| 01/28/17 | | 25 | 6-7 | .857 | 5-6 | .833 | 1-2 | .500 | 0 | 6 | 6 | 4.6 | 1 | 0 | 1 | 2 | 0 | 18 | 7.6 |
| 01/31/17 | * | 36 | 1-4 | .250 | 1-4 | .250 | 0-0 | .000 | 0 | 5 | 5 | 4.6 | 4 | 4 | 0 | 0 | 2 | 3 | 7.4 |
| 02/04/17 | | 18 | 1-3 | .333 | 0-1 | .000 | 0-0 | .000 | 0 | 5 | 5 | 4.7 | 3 | 0 | 0 | 0 | 1 | 2 | 7.2 |
| 02/07/17 | | 14 | 0-4 | .000 | 0-3 | .000 | 2-2 | 1.000 | 1 | 3 | 4 | 4.6 | 0 | 1 | 1 | 0 | 0 | 2 | 7.0 |
| 02/11/17 | | 12 | 2-3 | .667 | 1-2 | .500 | 0-0 | .000 | 1 | 3 | 4 | 4.6 | 0 | 1 | 0 | 0 | 0 | 5 | 6.9 |
| 02/14/17 | | 28 | 6-10 | .600 | 4-7 | .571 | 0-0 | .000 | 1 | 2 | 3 | 4.5 | 2 | 1 | 0 | 0 | 2 | 16 | 7.2 |
| 02/18/17 | | 30 | 3-3 | 1.000 | 1-1 | 1.000 | 0-0 | .000 | 4 | 8 | 12 | 4.8 | 1 | 0 | 2 | 0 | 1 | 7 | 7.2 |
| 02/21/17 | | 16 | 2-5 | .400 | 0-3 | .000 | 0-0 | .000 | 0 | 1 | 1 | 4.7 | 3 | 0 | 0 | 0 | 0 | 4 | 7.1 |
| 02/25/17 | | 25 | 2-4 | .500 | 1-3 | .333 | 0-0 | .000 | 0 | 9 | 9 | 4.8 | 1 | 0 | 2 | 0 | 1 | 5 | 7.0 |
| 02/28/17 | * | 28 | 1-4 | .250 | 1-4 | .250 | 0-2 | .000 | 0 | 8 | 8 | 4.9 | 3 | 1 | 0 | 3 | 0 | 3 | 6.9 |
| 03/04/17 | * | 25 | 4-7 | .571 | 3-6 | .500 | 0-0 | .000 | 2 | 4 | 6 | 5.0 | 4 | 0 | 1 | 3 | 1 | 11 | 7.0 |
| 03/10/17 | * | 32 | 2-6 | .333 | 2-6 | .333 | 1-2 | .500 | 1 | 10 | 11 | 5.2 | 5 | 0 | 1 | 4 | 0 | 7 | 7.0 |
| 03/11/17 | * | 20 | 2-5 | .400 | 2-3 | .667 | 0-0 | .000 | 1 | 1 | 2 | 5.1 | 2 | 1 | 0 | 1 | 0 | 6 | 7.0 |
| 03/12/17 | * | 26 | 2-2 | 1.000 | 1-1 | 1.000 | 0-0 | .000 | 1 | 8 | 9 | 5.2 | 3 | 0 | 1 | 2 | 0 | 5 | 6.9 |
| | * | 29 | 2-7 | .286 | 2-6 | .333 | 2-2 | 1.000 | 1 | 6 | 7 | 5.2 | 4 | 3 | 0 | 3 | 2 | 8 | 7.0 |
| 03/19/17 | * | 33 | 3-6 | .500 | 2-5 | .400 | 1-2 | .500 | 0 | 8 | 8 | 5.3 | 3 | 1 | 0 | 1 | 3 | 9 | 7.0 |
| 03/24/17 | * | 25 | 3-11 | .273 | 2-7 | .286 | 0-0 | .000 | 3 | 5 | 8 | 5.4 | 3 | 4 | Õ | 1 | Õ | 8 | 7.1 |
| | * | 21 | 3-6 | .500 | 0-3 | .000 | 0-0 | .000 | Ő | 6 | 6 | 5.4 | 4 | 2 | 1 | 0 | Ő | 6 | 7.0 |
| | 15 | 829 | 98-205 | .478 | 49-130 | .377 | 22-32 | .688 | 40 | 165 | 205 | 5.4 | 76 | 34 | 27 | 39 | 25 | 267 | 7.0 |
| | 11/15/16 (6 11/20/16 (2)/17/20/16/20/17/20/16/20/17/20/17/20/17/20/17/20/17/20/17/20/17/20/17/20/17/20/17/20/17/20/17/20/17/20/20/20/17/20/20/20/20/20/20/20/20/20/20/20/20/20/ | 11/15/16 * 11/20/16 11/20/16 11/20/16 11/28/16 11/28/16 11/28/16 12/07/16 12/07/16 12/07/16 12/07/16 12/17/16 12/21/17 01/07/17 01/07/17 01/07/17 01/07/17 01/07/17 01/07/17 01/24/17 01/24/17 02/24/17 02/24/17 02/26/17 * 03/12/17 * 03/17 * 03/12/17 * * * * * * * * * * * * * * * * * * * | 11/15/16 * 16 11/12/016 15 11/12/016 20 11/12/016 20 11/12/016 20 11/12/016 8 11/12/016 16 11/12/016 16 11/12/016 12 12/01/16 23 12/11/16 23 12/11/16 24 01/03/17 14 01/07/17 19 01/10/17 29 01/10/17 29 01/12/17 18 01/21/17 26 02/04/17 18 02/12/17 36 02/04/17 18 02/14/17 29 03/04/17 25 03/04/17 25 03/04/17 26 03/14/17 20 03/14/17 20 03/14/17 20 03/14/17 20 03/14/17 20 03/14/17 20 | $\begin{array}{cccccccccccccccccccccccccccccccccccc$ | 11/15/16 * 16 0.1 .000 11/12/16 15 1.4 250 11/12/16 15 1.4 250 11/12/16 16 1.4 250 11/12/16 16 4.6 6500 11/12/16 16 4.6 667 11/12/16 15 5.9 556 12/11/16 23 3.7 .429 12/11/16 28 2.7 286 12/11/16 28 2.7 286 01/07/17 19 6.8 .750 01/07/17 19 6.8 .750 01/07/17 19 6.8 .750 01/12/17 29 4.8 .500 01/12/17 15 2.00 .711/17 11/28/17 2.6 .733 .712 01/24/17 22 .3 .667 01/24/17 28 6-10 .600 02/14/17 18 5.4 | $\begin{array}{cccccccccccccccccccccccccccccccccccc$ | 11/15/16 * 16 0-1 000 0-0 000 0-0 000 0 2 2 3.0 11/120/16 15 1-4 250 1-4 250 2-2 1.000 0 3 3 3.0 11/120/16 15 1-4 250 1-4 250 2-2 1.000 0 3 3 3.0 11/128/16 8 1-3 333 0-1 000 0-0 0.00 1 5 3.4 3.5 11/128/16 8 1-3 333 0-1 000 0-0 0.00 1 5 6 3.4 11/128/16 15 5-9 556 2-5 400 0-0 0.00 3 1 4 3.6 12/17/16 19 1-2 500 1-2 500 0 0.00 00 2 7 9 4.5 12/17/16 19 1-2 500 1-2 500 0 0.00 2 7 4.5 12/29/16 24< | $\begin{array}{cccccccccccccccccccccccccccccccccccc$ | 11/15/16 * 16 0.1 .000 0.0 .000 0.0 2 2 3.0 1 3 11/12/16 15 1.4 250 1.4 250 2.2 1.000 0 3 3.0 1 3.3 3.0 1 11/12/16 15 1.4 250 1.4 250 2.2 1.000 0 3 3.3 3.0 1 1 1.0 1 3.0 1 0 1 5 3.4 3 1 1 1.0 1 3.0 1 0 1 5 3.4 3 1 1 1 1.0 1 3.0 1 0 1 1 1 1 1.0 1 3.7 1 0 1 1.4 3.6 1.0 0 1 1.1 3.7 1 0 1 1.1 1.7 1 0 1 1.1 1.7 1 0 1 1.2 3.4 1.0 0 0 0 0 0 0 0 <td>$\begin{array}{cccccccccccccccccccccccccccccccccccc$</td> <td>$\begin{array}{cccccccccccccccccccccccccccccccccccc$</td> <td>$\begin{array}{cccccccccccccccccccccccccccccccccccc$</td> <td>11/15/16 * 16 0-1 0.00 0-0 0.00 0-0 0.00 0 2 2 3.0 1 3 1 2 0 0 11/12/16 15 1-4 250 1-4 250 2-2 1.000 0 3 3.00 1 0 2 2 5 11/12/16 16 4-6 6500 1.3 3.33 0-0 0.000 1 4 5.3 3 1 0 0 1 <</td> | $\begin{array}{cccccccccccccccccccccccccccccccccccc$ | $\begin{array}{cccccccccccccccccccccccccccccccccccc$ | $\begin{array}{cccccccccccccccccccccccccccccccccccc$ | 11/15/16 * 16 0-1 0.00 0-0 0.00 0-0 0.00 0 2 2 3.0 1 3 1 2 0 0 11/12/16 15 1-4 250 1-4 250 2-2 1.000 0 3 3.00 1 0 2 2 5 11/12/16 16 4-6 6500 1.3 3.33 0-0 0.000 1 4 5.3 3 1 0 0 1 < |

Career Stats

10+ points

20+ points

3+ blocks

3+ assists

Dunks

10+ rebounds

Double-doubles

SUPERLATIVES

21

1

8

5

4

2

23

| 35 • Derek Willis • Twitter: @derek_willis33 • Instagram: @dxw_33 | | |
|---|--|--|
| | 5 • Derek Willis • Twitter: @derek_willis33 • Instagram: @dxw_33 | |

KENTUCKY BASKETBALL

KENTUCKY'S NCAA TOURNAMENT HISTORY

| 1942 | New Orleans | Illinois (RS) | 46-44 | W | 1977 | | Princeton (1st) | 72-58 | W |
|------|--------------|-----------------------|---------|---|---------------------------|-------------------------|--------------------------------------|---------|---|
| | | Dartmouth (RF) | 28-47 | L | | College Park | VMI (RS) | 93-78 | W |
| 1945 | New York | Ohio State (RS) | 37-45 | L | | | North Carolina (RF) | 72-79 | L |
| | | Tufts (Cons.) | 66-56 | W | 1978 | Knoxville | Florida State (1st) | 85-76 | W |
| 1948 | New York | Columbia (RS) | 76-53 | W | | Dayton | Miami, Ohio (RS) | 91-69 | W |
| | | Holy Cross (RF) | 60-52 | W | | | Michigan State (RF) | 52-49 | W |
| | | Baylor (NF) | 58-42 | W | | St. Louis | Arkansas (NS) | 64-59 | W |
| 1949 | New York | Villanova (RS) | 85-72 | W | | | Duke (NF) | 94-88 | W |
| | | Illinois (RF) | 76-47 | W | 1980 ¹ | Bowling Green | Florida State ⁸ (2nd) | 97-78 | W |
| | Seattle | Oklahoma State (NF) | 46-36 | W | | Lexington | Duke⁴ (RS) | 54-55 | L |
| 1951 | Raleigh | Louisville (1st) | 79-68 | W | 1981 ² | Tuscaloosa | UAB ⁷ (2nd) | 62-69 | L |
| | New York | St. John's (RS) | 59-43 | W | | Nashville | Middle Tennessee ¹¹ (1st) | 44-50 | L |
| | | Illinois (RF) | 76-74 | W | 1983 ³ | Татра | Ohio11 (2nd) | 57-40 | W |
| | Minneapolis | Kansas State (NF) | 68-58 | W | | Knoxville | Indiana² (RS) | 64-59 | W |
| 1952 | Raleigh | Penn State (RS) | 82-54 | W | | | Louisville ¹ (RF) [OT] | 68-80 | L |
| | | St. John's (RF) | 57-64 | L | 1984 ¹ | Birmingham | BYU [®] (2nd) | 93-68 | W |
| 1955 | Evanston | Marquette (RS) | 71-79 | L | | Lexington | Louisville⁵ (RS) | 72-67 | W |
| | | Penn State (Cons.) | 84-59 | W | | | Illinois² (RF) | 54-51 | W |
| 1956 | lowa City | Wayne State (RS) | 84-64 | W | | Seattle | Georgetown ¹ (NS) | 40-53 | L |
| | | Iowa (RF) | 77-89 | L | 1985 ¹² | Salt Lake City | Washington⁵ (1st) | 66-58 | W |
| 1957 | Lexington | Pittsburgh (RS) | 98-92 | W | | | UNLV⁴ (2nd) | 64-61 | W |
| | | Michigan State (RF) | 68-80 | L | | Denver | St. John's ¹ (RS) | 70-86 | L |
| 1958 | Lexington | Miami, Ohio (RS) | 94-70 | W | 1986 ¹ | Charlotte | Davidson ¹⁶ (1st) | 75-55 | W |
| | | Notre Dame (RF) | 89-56 | W | | | Western Ky. [®] (2nd) | 71-64 | W |
| | Louisville | Tempe (NS) | 61-60 | W | | Atlanta | Alabama⁵ (RS) | 68-63 | W |
| | | Seattle (NF) | 84-72 | W | | | LSU ¹¹ (RF) | 57-59 | L |
| 1959 | Evanston | Louisville (RS) | 61-76 | L | 1987 ⁸ | Atlanta | Ohio State [®] (1st) | 77-91 | L |
| | | Marquette (Cons.) | 98-69 | W | *1988 | ² Cincinnati | Southern¹⁵ (1st) | 99-84 | W |
| 1961 | Louisville | Morehead State (RS) | 71-64 | W | | | Maryland ⁷ (2nd) | 90-81 | W |
| | | Ohio State (RF) | 74-87 | L | | Birmingham | Villanova ^e (RS) | 74-80 | L |
| 1962 | lowa City | Butler (RS) | 81-60 | W | 1992 ² | Worcester | Old Dominion ¹⁵ (1st) | 88-69 | W |
| | | Ohio State (RF) | 64-74 | L | | | Iowa State10 (2nd) | 106-98 | W |
| 1964 | Minneapolis | Ohio (RS) | 69-85 | L | | Philadelphia | Massachusetts ³ (RS) | 87-77 | W |
| | | Loyola, Chi. (Cons.) | 91-100 | L | | | Duke ¹ (RF) [OT] | 103-104 | L |
| 1966 | lowa City | Dayton (RS) | 86-79 | W | 1993 ¹ | Nashville | Rider ¹⁶ (1st) | 96-52 | W |
| | | Michigan (RF) | 84-77 | W | | | Utah [®] (2nd) | 83-62 | W |
| | College Park | Duke (NS) | 83-79 | W | | Charlotte | Wake Forest ^₅ (RS) | 103-69 | W |
| | | UTEP (NF) | 65-72 | L | | | Florida State ³ (RF) | 106-81 | W |
| 1968 | Lexington | Marquette (RS) | 107-89 | W | | New Orleans | Michigan ¹ (NS) [OT] | 78-81 | L |
| | | Ohio State (RF) | 81-82 | L | 1994 ³ | St. Petersburg | Tennessee State ¹⁴ (1st) | 83-70 | W |
| 1969 | Madison | Marquette (RS) | 74-81 | L | | | Marquette ⁶ (2nd) | 63-75 | L |
| | | Miami, Ohio (Cons.) | 72-71 | W | 1995 ¹ | Memphis | Mt. St. Mary's ¹⁶ (1st) | 113-67 | W |
| 1970 | Columbus | Notre Dame (RS) | 109-99 | W | | | Tulane [®] (2nd) | 82-60 | W |
| | | Jacksonville (RF) | 100-106 | L | | Birmingham | Arizona State ⁵ (RS) | 97-73 | W |
| 1971 | Athens | Western Kentucky (RS) | | | | | North Carolina ² (RF) | 61-74 | L |
| | | Marquette (Cons.) | 74-91 | L | 1996 ¹ | Dallas | San Jose State ¹⁶ (1st) | 110-72 | W |
| 1972 | Dayton | Marquette (RS) | 85-69 | W | | | Virginia Tech [®] (2nd) | 84-60 | W |
| | | Florida State (RF) | 54-73 | L | | Minneapolis | Utah ^₄ (RS) | 101-70 | W |
| 1973 | Nashville | Austin Peay (RS) [OT] | 106-100 | W | | | Wake Forest ² (RF) | 83-63 | W |
| | | Indiana (RF) | 65-72 | L | | E. Rutherford | Massachusetts ¹ (NS) | 81-74 | W |
| 1975 | Tuscaloosa | Marquette (1st) | 76-54 | W | | | Syracuse⁴ (NF) | 76-67 | W |
| | Dayton | Central Michigan (RS) | 90-73 | W | | | | | |
| | | Indiana (RF) | 92-90 | W | | | | | |
| | San Diego | Syracuse (NS) | 95-79 | W | | | | | |
| | | UCLA (NF) | 85-92 | L | | | | | |
| | | | | | | | | | |

KENTUCKY BASKETBALL

KENTUCKY'S NCAA TOURNAMENT HISTORY

| 1997 ¹ | Salt Lake City | Montana ¹⁶ (1st) | 92-54 | W |
|--------------------------|----------------|--|------------|---|
| | | Iowa ⁸ (2nd) | 75-69 | W |
| | San Jose | St. Joseph's⁴ (RS) | 83-68 | W |
| | | Utah ² (RF) | 72-59 | W |
| | Indianapolis | Minnesota ¹ (NS) | 78-69 | W |
| | • | Arizona⁴ (NF) [OT] | 79-84 | L |
| 1998 ² | Atlanta | S.C. State ¹⁵ (1st) | 82-67 | W |
| | | Saint Louis ¹⁰ (2nd) | 88-61 | W |
| | St. Petersburg | UCLA ⁶ (RS) | 94-68 | W |
| | | Duke ¹ (RF) | 86-84 | W |
| | San Antonio | Stanford ³ (NS) [OT] | 86-85 | W |
| | | Utah ³ (NF) | 78-69 | W |
| 1999 ³ | New Orleans | New Mexico State ¹⁴ (1 | st) 82-60 | W |
| | | Kansas ^e (2nd) [OT] | 92-88 | W |
| | St. Louis | Miami, Ohio ¹⁰ (RS) | 58-43 | W |
| | | Michigan State ¹ (RF) | 66-73 | L |
| 2000 ⁵ | Cleveland | St. Bonaventure ¹² (1st) [20 ⁻ | | W |
| | | Syracuse ⁴ | 50-52 | L |
| 2001 ² | Long Island | Holy Cross ¹⁵ (1st) | 72-68 | W |
| | 0 | Iowa ⁷ (2nd) | 92-79 | W |
| | Philadelphia | Southern Cal [®] (RS) | 76-80 | L |
| 20024 | St. Louis | Valparaiso ¹³ (1st) | 83-68 | W |
| | | Tulsa ¹² (2nd) | 87-82 | W |
| | Syracuse | Maryland ¹ (RS) | 68-78 | L |
| 2003 ¹ | Nashville | IUPUI ¹⁶ (1st) | 95-64 | W |
| | | Utah [®] (2nd) | 74-54 | W |
| | Minneapolis | Wisconsin ⁵ (RS) | 63-57 | W |
| | • | Marquette ³ (RF) | 69-83 | L |
| 2004 ¹ | Columbus | Florida A&M ¹⁶ (1st) | 96-76 | W |
| | | UAB [®] (2nd) | 75-76 | L |
| 2005 ² | Indianapolis | Eastern Kentucky ¹⁵ (1s | | W |
| | • | Cincinnati ⁷ (2nd) | , 69-60 | W |
| | Austin | Utah ^e (RS) | 62-52 | W |
| | | Michigan State ^s (RF) [| 2ot]88-94 | L |
| 2006 ⁸ | Philadelphia | UAB ⁹ (1st) | 69-64 | W |
| | | UConn ¹ (2nd) | 83-87 | L |
| 2007 ⁸ | Chicago | Villanova [®] (1st) | 67-58 | W |
| | | Kansas ¹ (2nd) | 76-88 | L |
| 200811 | Anaheim | Marquette ⁶ (1st) | 66-74 | L |
| 2010 ¹ | New Orleans | East Tennessee St. ¹⁶ (1 | Lst)100-71 | W |
| | | Wake Forest [®] (2nd) | 90-60 | W |
| | SYRACUSE | CORNELL ¹² (RS) | 62-45 | W |
| | | West Virginia ² (RF) | 66-73 | L |
| 2011 ⁴ | Tampa | Princeton ¹³ (2nd) | 59-57 | W |
| | • | Wake Forest ^₅ (3rd) | 71-63 | W |
| | Newark | Ohio State ¹ (RS) | 62-60 | W |
| | | North Carolina ² (RF) | 76-69 | W |
| | Houston | Connecticut ³ (NS) | 56-55 | L |
| 2012 ¹ | Louisville | Western Kentucky ¹⁶ (2 | | W |
| | | lowa State [®] (3rd) | 87-71 | W |
| | Atlanta | Indiana⁴ (RS) | 102-90 | W |
| | | Baylor ³ (RF) | 82-70 | W |
| | New Orleans | Louisville ⁴ (NS) | 69-61 | W |
| | | Kansas ² (NF) | 67-59 | W |
| | | | | |

March Madness Numbers

As of March 26, the nation's winningest team, Kentucky, holds many distinctions in NCAA Tournament play, including:

| Appearances | | | | | | | |
|-------------------|----|--|--|--|--|--|--|
| 1. KENTUCKY | 56 | | | | | | |
| 2. North Carolina | 48 | | | | | | |
| 3. UCLA | 46 | | | | | | |
| Kansas | 46 | | | | | | |
| 5. Louisville | 42 | | | | | | |

| 11 |
|----|
| 8 |
| 6 |
| 5 |
| 5 |
| |

NCAA Championships

Tournament Games

| 1. KENTUCKY | 173 |
|-------------------|-----|
| 2. North Carolina | 163 |
| 3. Kansas | 145 |
| 4. Duke | 142 |
| 5. UCLA | 140 |

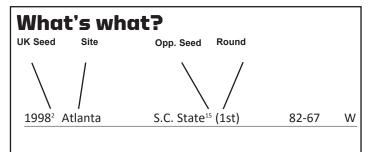
| NCAA Final Fours | |
|-------------------|----|
| 1. North Carolina | 20 |
| 2. KENTUCKY | 17 |
| UCLA | 17 |
| 4. Duke | 16 |
| 5. Kansas | 14 |

| Tournament Wins | | NCAA Final Four W |
|-------------------|-----|-------------------|
| 1. KENTUCKY | 124 | 1. UCLA |
| 2. North Carolina | 119 | 2. KENTUCKY |
| 3. Duke | 107 | 3. Duke |
| 4. UCLA | 101 | North Carolina |
| Kansas | 101 | 5. Kansas |
| | | Indiana |
| | | |

| NCAA | Final | Four | Wins | |
|-------|------------|------|------|--|
| 4 11/ | N A | | | |

| 4 | 1. UCLA | 25 |
|---|----------------|----|
| 9 | 2. KENTUCKY | 20 |
| 7 | 3. Duke | 17 |
| 1 | North Carolina | 17 |
| 1 | 5. Kansas | 12 |
| | Indiana | 12 |
| | | |

| 2014 ⁸ | St. Louis | Kansas State [°] (2nd) | 56-49 | W |
|--------------------------|--------------|----------------------------------|-------|---|
| | | Wichita State ¹ (3rd) | 78-76 | W |
| | Indianapolis | Louisville ⁴ (RS) | 74-69 | W |
| | | Michigan ² (RF) | 75-72 | W |
| | Dallas | Wisconsin ² (NS) | 74-73 | W |
| | | UConn ⁷ (NF) | 60-54 | L |
| 2015 ¹ | Louisville | Hampton 16 (2nd) | 79-56 | W |
| | | Cincinnati ^a (3rd) | 64-51 | W |
| | Cleveland | West Virginia ⁵ (RS) | 78-39 | W |
| | | Notre Dame ³ (RF) | 68-66 | W |
| | Indianapolis | Wisconsin ¹ (NS) | 71-64 | L |
| 2016 ⁴ | Des Moines | Stony Brook 13 (1st) | 85-57 | W |
| | | Indiana ⁵ (2nd) | 73-67 | L |
| 2017 ² | Indianapolis | N. Kentucky 15 (1st) | 79-70 | W |
| | | Wichita State 10 (2nd) | 65-62 | W |
| | Memphis | UCLA ³ (RS) | 86-75 | W |
| | | North Carolina ¹ (RF) | 75-73 | L |
| | | | | |



KENTUCKY BASKETBALL

KENTUCKY'S NCAA TOURNAMENT HISTORY

UK VS. THE 2017 NCAA TOURNAMENT FIELD

| UK in Series: | NCAA Tourname | nt Last Meeting |
|--|---|--|
| | | |
| 6-0 | 2-0 | 3-16-07 (UK 67, Nova 58) |
| | 3-2 | 11-17-15 (UK 74, Duke 63) |
| 7-2 | 2-0 | 12-6-13 (UK 62, Baylor 67) |
| 100-38 | 0-0 | 2-25-17 (UK 76, UF 66) |
| 6-3 | 0-0 | 11-26-02 (UK 61, UVA 75) |
| | 0-0 | 12-4-84 (UK 54, SMU 56) |
| | | 1-21-17 (UK 85, USC 69) |
| | | 4-4-15 (UK 64, Wisc 71) |
| | | 3-16-96 (UK 84, VT 60) 3-20-08 (UK 66, MU 74) |
| | | 11-30-14 (UK 58, Prov 38) |
| | | Never met |
| 4-0 | 1-0 | 11-12-10 (UK 88, ETSU 65) |
| 1-0 | 1-0 | 3-12-99 (UK 82, NMSU 60) |
| 0-0 | 0-0 | Never met |
| 1-0 | 1-0 | (UK 113, MSMU 67) |
| 0-0 | 0-0 | Never met |
| | | |
| 22-8 | 2-1 | 1-28-17 (UK 73, KU 79) |
| 34-16 | 4-2 | 12-21-16 (UK 70, UL 73) |
| 1-0 | 0-0 | 12-16-72 (UK 95, UO 68) |
| | | 12-3-97 (UK 89, Purdue 75) |
| | | 3-17-12 (UK 87, ISU 71) -13-09 (UK 65, Creighton 63) |
| | | 3-30-14 (UK 75, UM 72) |
| | | 12-6-08 (UK 67, Miami 73) |
| | | 11-15-16 (UK 69, MSU 48) |
| 3-1 | 1-0 | 12-21-74 (UK 90, OSU 65) |
| 1-0 | 0-0 | 3-20-46 (UK 46, URI 45) |
| 0-0 | 0-0 | Never met |
| 0-0 | 0-0 | Never met |
| | | 12-23-05 (UK 73, Iona 67) |
| | | 11-21-00 (UK 91, JSU 48) |
| | | Never met Never met |
| 0-0 | 0-0 | |
| | | |
| | | 3-26-17 (UNC 75, UK 73) |
| | | 3-24-17 (UK 86, UCLA 75) |
| | | 11-27-82 (UK 90, Butler 53) 3-29-97 (UK 78, Minn 69) |
| | | 3-21-15 (UK 64, UC 51) |
| | | 11-29-99 (UK 68, UD 66) |
| 30-11 | 1-0 | 3-12-17 (UK 82, Ark 65) |
| 1-1 | 0-0 11- | 26-88 (UK 63, Seton Hall 60) |
| 2-0 | 2-0 | 3-19-17 (UK 65, WSU 62) |
| 9-0 | 2-0 | 3-21-14 (UK 56, KSU 49) |
| 5-0 | 3-0 | 3-20-10 (UK 90, WF 60) |
| | | 3-11-82 (UK 50, MTSU 44) |
| | | -22-10 (UK 89, Winthrop 52) |
| | | 11-28-01 (UK 82, KSU 68) |
| | - | 3-17-17 (UK 79, NKU 70) 11-24-07 (UK 83, TSU 35) |
| | | |
| 1-0 | 0-0 | 11-27-02 (UK 80, Zaga 72) |
| | | 11-26-99 (UK 51, Zona 63) |
| | 3-1 | 3-27-93 (UK 106, FSU 81) |
| 15-5 | 2-1 | 3-26-15 (UK 78, WVU 39) |
| 43-19 | 3-0 | 3-28-15 (UK 68, UND 66) |
| 8-5 | 0-1 1 | 1-9-12 (UK 72, Maryland 69) |
| 0-0 | 0-0 | Never met |
| | | |
| 7-1 | 0-0 | |
| 7-1 143-47 | 0-0 | 2-28-17 (UK 73, Vandy 67) |
| 7-1 143-47 0-0 | 0-0 0-0 | 2-28-17 (UK 73, Vandy 67) Never met |
| 7-1 143-47 0-0 37-2 | 0-0 0-0 0-0 | 2-28-17 (UK 73, Vandy 67) Never met 11-30-68 (UK 115, XU 77) |
| 7-1 143-47 0-0 37-2 3-1 | 0-0 0-0 0-0 2-0 3 | 2-28-17 (UK 73, Vandy 67) Never met 11-30-68 (UK 115, XU 77) -17-11 (UK 59, Princeton 57) |
| 7-1 143-47 0-0 37-2 3-1 0-0 | 0-0 0-0 0-0 2-0 3 0-0 | 12-1-75 (UK 77, NU 89) 2-28-17 (UK 73, Vandy 67) Never met 11-30-68 (UK 115, XU 77) -17-11 (UK 59, Princeton 57) Never met Never met |
| 7-1 143-47 0-0 37-2 3-1 | 0-0 0-0 0-0 2-0 3 | 2-28-17 (UK 73, Vandy 67) Never met 11-30-68 (UK 115, XU 77) -17-11 (UK 59, Princeton 57) |
| | 6-0 12-9 7-2 100-38 6-3 3-2 51-11 4-2 3-1 7-7 3-0 0-0 4-0 1-0 0-0 1-0 0-0 1-0 0-0 1-0 0-0 1-0 0-0 1-0 6-2 3-1 13-11 3-1 1-0 0-0 0-0 0-0 0-0 0-0 0-0 0-0 0-0 0-0 0-0 0-0 0-0 0-0 0-0 1-0 15-27 8-6 4-0 4-1 28-10 3-2 30-11 1-1 2-0 <t< td=""><td>$\begin{array}{cccccccccccccccccccccccccccccccccccc$</td></t<> | $\begin{array}{cccccccccccccccccccccccccccccccccccc$ |

UK SEEDING HISTORY IN NCAA TOURNAMENT

| | | | | ι | JK N | САА | τοι | JRN | AME | NT S | SEEC |) GR | ID | | | | |
|--------|------|------|--------|-------|-------|-------|-------|------|-------|------|------|------|-----|-----|-----|------|-------|
| UK | I- | | | | | | Op | pone | nt Se | ed— | | | | | | | I |
| Seed | 1 | 2 | 3 | 4 | 5 | 6 | 7 | 8 | 9 | 10 | 11 | 12 | 13 | 14 | 15 | 16 | Total |
| 1(12) | 2-3 | 4-2 | 3-1 | 5-2 | 6-0 | - | _ | 6-0 | 5-1 | - | 0-1 | 1-0 | - | _ | - | 10-0 | 42-10 |
| 2(7) | 1-2 | _ | 4-0 | - | 0-2 | 3-2 | 4-1 | - | _ | 3-0 | - | _ | - | _ | 7-0 | _ | 22-7 |
| 3(3) | 0-2 | 1-0 | _ | - | - | 1-1 | _ | - | _ | 1-0 | 1-0 | _ | - | 2-0 | - | _ | 6-3 |
| 4(3) | 1-1 | 1-0 | 0-1 | - | 1-1 | - | _ | - | _ | - | - | 1-0 | 3-0 | _ | - | _ | 7-2 |
| 5(1) | — | — | — | 0-1 | — | — | — | — | _ | — | — | 1-0 | — | _ | — | _ | 1-1 |
| 6(1) | - | _ | _ | - | - | - | _ | - | - | - | 0-1 | - | - | _ | - | _ | 0-1 |
| 7(0) | - | _ | _ | - | - | _ | _ | - | - | - | - | - | - | _ | - | _ | 0-0 |
| 8(4) | 1-2 | 2-0 | _ | 1-0 | _ | _ | 0-1 | _ | 3-1 | _ | _ | _ | _ | _ | _ | _ | 7-4 |
| 9(0) | _ | _ | _ | - | - | _ | _ | - | - | - | - | - | - | _ | - | _ | 0-0 |
| 10(0) | — | — | — | - | — | — | — | — | _ | — | — | _ | — | _ | — | _ | 0-0 |
| 11(1) | _ | _ | _ | _ | _ | 0-1 | _ | _ | _ | _ | _ | _ | _ | _ | _ | _ | 0-1 |
| 12(1) | 0-1 | _ | _ | 1-0 | 1-0 | _ | _ | _ | _ | _ | _ | _ | - | _ | _ | _ | 2-1 |
| Total | 5-11 | 8-2 | 7-2 | 7-3 | 8-3 | 4-4 | 4-2 | 6-0 | 8-2 | 4-0 | 1-2 | 3-0 | 3-0 | 2-0 | 7-0 | 10-0 | |
| *The I | NCAA | bega | an see | eding | at th | ne 19 | 79 NC | AA T | ourna | amen | t | | | | | | |

UK NCAA TEAM SINGLE-GAME RECORDS

MOST POINTS

113, Mount Saint Mary's (1995, 1st Round)
110, San Jose State (1996, 1st Round)
109, Notre Dame (1970, Sweet 16)
106, Florida State (1993, Elite 8)
106, Iowa State (1992, 2nd Round)
106, Austin Peay (1973, Sweet 16) [OT]

by Opponent 107 by Western Kentucky (1971, Sweet 16) 106 by Jacksonville (1970, Elite 8) 104 by Duke (1992, Elite 8) [OT]

FEWEST POINTS

28, Dartmouth (1942 (Elite 8) 37, Ohio State (1945, Sweet 16) 40, Georgetown (1984, Final Four)

44, Middle Tennessee (1982, 1st Round)

by Opponent

36, Oklahoma State (1949, Championship) 39, West Virginia (2015, Sweet 16)

- 40, Miami, Ohio (1999, Sweet 16)
- 42, Baylor (1948, Championship)

FIELD GOALS

50, Austin Peay (1973, Sweet 16)
43, Notre Dame (1970, Sweet 16)
43, Marquette (1968, Sweet 16)
43, Marquette (1959, Reg. Cons.)
42, San Jose State (1996, 1st Round)
by Opponent
46 by Austin Peay (1973, Sweet 16)
42 by Western Kentucky (1971, Sweet 16)

FIELD GOALS ATTEMPTED

99, Miami, Ohio (1958, Sweet 16)
97, Austin Peay (1973, Sweet 16)
89, Jacksonville (1970, Elite 8)
86, UCLA (1975, Championship)
84, Loyola (1964, Reg. Cons.)
by Opponent
99 by Austin Peay (1973, Sweet 16)
87 by Michigan State (1957, Elite 8)
85 by Michigan (1966, Elite 8)

HIGHEST FIELD-GOAL PERCENTAGE

.667, Southern (1988, 1st Round) [38-of-57] .621, Miami, Ohio (1978, Sweet 16) [41-of-66] .619, Wake Forest (1993, Sweet 16) [39-of-63] .615, Utah (2005, Sweet 16) [24-of-39] .615, IUPUI (2003, 1st Round) [40-of-65]

by Opponent

.660 by Ohio State (1987, 1st Round) [33-of-50] .654 by Duke (1992, Elite 8) [34-of-52] .605 by North Carolina (1977, Elite 8) [23-of-38]

LOWEST FIELD-GOAL PERCENTAGE

.245, Georgetown (1984, Final Four) [13-of-53]

- .280, North Carolina (1995, Elite 8) [21-of-75]
- .302, Temple (1958, Final Four) [19-of-63]
- .311, UAB (2006, 1st Round) [19-of-61]
- .316, Marquette (1994, 2nd Round) [24-of-76] by Opponent

.241 by West Virginia (2015, Sweet 16) [13-of54] .263 by Stony Brook (2016, First Round) [20-76] .282 by Notre Dame (1958, Elite 8) [22-of-78] .288 by Hampton (2015, 2nd Round) [17of-59]

3-POINT FIELD GOALS

- 16, Wake Forest (1993, Sweet 16)
- 15, East Tennessee State (2010, 1st Round)
- 13, Iowa (2001, 2nd Round)
- 13, Mount Saint Mary's (1995, 1st Round)
- 12, North Carolina (2011, Elite 8)
- 12, Syracuse (1996, Championship)

by Opponent

13 by Arizona State (1995, Sweet 16) 12 by Kansas (1999, 2nd Round)

3-POINT FIELD GOALS ATTEMPTED

38, Marquette (1994, 2nd Round)
36, North Carolina (1995, Elite 8)
33, East Tennessee State (2010, 1st Round)
32, West Virginia (2010, Regional Final)
30, Arizona (1997, Championship)
by Opponent
32 by Northern Kentucky (2017, 1st Round)

32 by St. Bonaventure (2000, 1st Round) 31 by Kansas (1999, 2nd Round)

3-POINT FIELD-GOAL PERCENTAGE (MIN. 10 ATTEMPTS)

.667, Wake Forest (1993, Sweet 16) [16-of-24] .636, Wake Forest (1996, Elite 8) [7-of-11] .583, Cincinnati (2005, 2nd Round) [7-of-12] .571, New Mexico State (1999, 1st Round) [8-of-14] .545, North Carolina (2011, Elite 8) [12-of-22] .545, Duke (1992, Elite 8) [12-of-22]

by Opponent

.625 by Kansas (2007, 2nd Round) [10-of-16] .571 by USC (2001, Sweet 16) [8-of-14] .556 by Holy Cross (2001, Sweet 16) [10-of-18]

FREE THROWS

35, Indiana (2012, Sweet 16)
33, Tennessee State (1994, 1st Round)
30, Washington (1985, 1st Round)
30, Ohio State (1961, Elite 8)
30, Pittsburgh (1957, Sweet 16)
by Opponent
38 by Loyola (1964, Reg. Cons.)

34 by Arizona (1997, Championship) 34 by Iowa State (1992, 2nd Round)

FREE THROWS ATTEMPTED

48, Tennessee State (1994, 1st Round)
41, Pittsburgh (1957, Sweet 16)
40, Washington (1985, 1st Round)
39, Ohio State (1961, Elite 8)
38, Syracuse (1975, Final Four) **by Opponent**44 by Loyola (1964, Reg. Cons.)
41 by Arizona (1997, Championship)
40 by UAB (1981, 2nd Round)

FREE-THROW PERCENTAGE (MIN. 10 ATTEMPTS)

1.000, Utah (2003, Sweet 16) [18-of-18] .946, Indiana (2012, Sweet 16) [35-of-37] .944, Connecticut (2006, 2nd Round) [17-of-18] .900, Dayton (1966, Sweet 16) [18-of-20] .900, Wisconsin (2015, Final Four) [9-of-10] **by Opponent**

1.000 by Villanova (1988, Sweet 16) [17-of-17] .950 by Wisconsin (2014, Final Four) [19-of-20] .917 by Utah (1997, Elite 8) [11-of-12] .917 by North Carolina (1977, Elite 8) [33-of-36]

REBOUND MARGIN

- +26, Florida State (1993, Sweet 16)
- +23, Florida State (1980, 2nd Round)
- +20, Hampton (2105, 2nd Round)
- +20, Davidson (1986, 1st Round)
- +19, Miami, Ohio (1999, Sweet 16)
- +19, Notre Dame (1958, Elite 8)

by Opponent

- +25 by Marquette (1971, Reg. Cons.)
- +24 by Ohio State (1961, Elite 8)
- +15 by Utah (1998, Championship)

Assists

35, San Jose State (1996, 1st Round)
33, Mount St. Mary's (1995, 1st Round)
27, East Tennessee State (2010, 1st Round)
27, Arizona State (1995, Sweet 16)
26, Iowa State (1992, 2nd Round)
by Opponent

23 by Duke (1992, Elite 8) 23 by UCLA (1975, Championship) 21 by Marquette (2003, Elite 8)

MOST TURNOVERS

- 25, Southern (1988, 1st Round)
- 23, Florida State (1978, 1st Round) 21, Syracuse (2000, 2nd Round)
- 20, Florida State (1993, Elite 8)
- 20, Louisville (1984, Sweet 16)
- by Opponent

by Opponent

30 by Old Dominion (1992, 1st Round) 28 by Tennessee State (1994, 1st Round) 26 by Minnesota (1997, Final Four) 26 by San Jose State (1996, 1st Round)

FEWEST TURNOVERS

- 4, Wisconsin (2014, Final Four)
- 6, UCLA (2017, Sweet 16)
- 6, Wisconsin (2015, Final Four)
- 6, Indiana (2012, Sweet 16)
- 6, Stanford (1998, Final Four)
- 6, Utah (1996, Sweet 16)
- by Opponent
- 4 by Florida State (1978, 1st Round)
- 5 by St. John's (1995, Sweet 16)
- 6 by Duke (1998, Elite 8)

BLOCKS

- 15, Stony Brook (2016, First Round)
- 14, UCLA (1998, Sweet 16)
- 11, Kansas (2012, National Championship)
- 11, Ohio State (2011, Sweet 16)
- 11, East Tennessee State (2010, 1st Round)
- 11, South Carolina State (1998, 1st Round)
- 11, Montana (1997, 1st Round)
- by Opponent

9 by North Carolina (2017, Elite Eight)

- 9 by Florida State (1978, 1st Round)
- 8 by Massachusetts (1996, Final Four)
- 8 by Middle Tennessee (1982, 1st Round)

STEALS

by Opponent

- 17, San Jose State (1996, 1st Round)
- 17, Tennessee State (1994, 1st Round)
- 16, Marquette (1994, 2nd Round) 16, Old Dominion (1992, 1st Round)

14, Minnesota (1997, Final Four)

13 by Florida A&M (2004, 1st Round)

+44, Rider, 1993 (1st Round) [96-52]

+39, West Virginia, 2015 (Sweet 16) [78-39]

+38, San Jose State, 1996 (1st Round) [110-72]

+38. Montana. 1997 (1st Round) [92-54]

11 by East Tennessee State (2010, 1st Round)

+46, Mount St. Mary's, 1995 (1st Round) [113-67]

14, Montana (1997, 1st Round)

11 by USC (2001, Sweet 16)

WINNING MARGIN

11 by Louisville (1983, Elite 8)

UK NCAA INDIVIDUAL SINGLE-GAME RECORDS

POINTS

44, Dan Issel vs. Notre Dame (1970, Sweet 16) 41, Tayshaun Prince vs. Tulsa (2002, 2nd Round)

41, Jack Givens vs. Duke (1978, Finals)

39, De'Aaron Fox vs. UCLA (2017, Sweet 16)

36, Dan Issel vs. Miami, Ohio (1969, Reg. Cons.) 36, Dan Issel vs. Marquette (1968, Sweet 16)

by Opponent

52 by Austin Carr, Notre Dame (1970, Sweet 16) 36 by Henry Finkel, Dayton (1966, Sweet 16) 35 by Jim McDaniels, Western Kentucky (1971,

Sweet 16) 34 by Carl Cain, Iowa (1956, Elite 8)

33 by Kent Benson, Indiana (1975, Elite 8)

33 by Jerry Lucas, Ohio State (1962, Elite 8)

33 by Jerry Lucas, Ohio State (1962, Elite 8)

FIELD GOALS

18, Jack Givens vs. Duke (1978 Championship) [27 att.]

17, Dan Issel vs. Notre Dame (1970 Sweet 16) [28 att.]

15, Jim Andrews vs. Austin Peay (1973 Sweet 16) [19 att.]

14, Tayshaun Prince vs. Tulsa (2002 2nd Round) [21 att.]

14, Dan Issel vs. Marquette (1968 Sweet 16) [18 att.]

14, Louie Dampier vs. Dayton (1966 Sweet 16) [23 att.]

14, Bob Burrow vs. Wayne State (1956 Sweet 16) by Opponent

22 by Austin Carr, Notre Dame (1970, 1st Round) [35 att.]

15 by Henry Finkel, Dayton (1966, Sweet 16) [26 att.]

FIELD GOALS ATTEMPTED

30, Kevin Grevey vs. UCLA (1975 Championship)

29, Bill Spivey vs. Kansas State (1951 Championship)

28, Dan Issel vs. Notre Dame (1970 Sweet 16) 27, Jack Givens vs. Duke (1978 Championship)

27, Pat Riley vs. Michigan (1966 Elite 8)

27, Cotton Nash vs. Loyola (1964 Reg. Cons.)

by Opponent

35 by Austin Carr, Notre Dame (1970, 1st Round) 32 by Elgin Baylor, Seattle (1958, National

Championship)

31 by James Williams, Austin Peay (1973, Sweet 16)

29 by Don Hennon, Pittsburgh (1957, Sweet 16)

26 by Ron Carter, VMI (1977, Sweet 16)

26 by Henry Finkel, Dayton (1966, Sweet 16) 26 by Bob Brown, Louisville (1951, 1st Round)

FIELD-GOAL PERCENTAGE

(MIN. 8 ATTEMPTS)

1.000, Kenny Walker vs. Western Kentucky (1986, 2nd Round) [11-for-11]

.909, Travis Ford vs. Wake Forest (1993, Sweet 16) [10-of-11]

.900, DeMarcus Cousins vs. Wake Forest (2010, 2nd Round) [9-10]

.900, Patrick Patterson vs. East Tennessee State (2010, 1st Round) [9-10]

.875, Anthony Davis vs. Louisville (2012, Final Four) [7-8]

.875, Josh Harrellson vs. Princeton (2011, 2nd Rd) [7-8]

by Opponent

1.000 by Christian Laettner, Duke (1992, Elite 8) [10-of-10]

.900 by Ben Caton, Utah (1996, Sweet 16) [9-of-10] .875 by Ric Cobb, Marqutte (1969, Sweet 16) [7-of-8]

.818 by Randy Ayers, Miami, Ohio (1978, Sweet 16) [9-of-11]

.800 by Rayshard Allen, Tulane (1995, 2nd Round) [12-of-15]

.800 by Mickey Dillard, Florida State (1978, 1st

Round) [8-of-10]

3-POINT FIELD GOALS

8, Eric Bledsoe vs. East Tennessee St. (2010, 1st Round)

7, Tony Delk vs. Syracuse (1996 Championship)

6, Tayshaun Prince vs. Tulsa (2002 2nd Round) 6, Tayshaun Prince vs. Iowa (2001 2nd Round)

5, 12 players

by Opponent

6 by David Bluthenthal, USC (2001, Sweet 16)

6 by Dean Oliver, Iowa (2001, 2nd Round) 6 by Jeff Boschee, Kansas (1999, 2nd Round)

6 by Tyler Brown, South Carolina State (1998, 1st Round)

3-POINT FIELD GOALS ATTEMPTED

14, Tony Delk vs. North Carolina (1995 Elite 8)

- 12, Scott Padgett vs. Arizona (1997 Championship)
- 12, Tony Delk vs. Syracuse (1996 Championship)
- 12, Tony Delk vs. Marquette (1994 2nd Round)

11, Brandon Knight vs. UConn (2011, Final Four) 11, Brandon Knight vs. North Carolina (2011, Elite 8)

by Opponent

18 by Jeff Boschee, Kansas (1999, 2nd Round) 5 players with 9

3-POINT FIELD-GOAL PERCENTAGE (MIN. 5 ATTEMPTS)

1.000, Jamal Mashburn vs. Wake Forest (1993, Sweet 16) [5-of-5]

.889, Eric Bledsoe vs. East Tennessee State (2010, 1st Round) [8-of-9]

.833, Cameron Mills vs. St. Joseph's (1997, Sweet 16)

[5-of-6]

.833, Travis Ford vs. Wake Forest (1993, Sweet 16) [5-of-6]

.800, John Pelphrey vs. Iowa State (1992, 2nd

Round) [4-of-5]

by Opponent

.857 by Brandon Rush, Kansas (2007, 2nd Round) [6-of-7]

.800 by Isaac Hamilton, UCLA (2017, Sweet 16) [4-of-5]

.714 by Kirk Penney, Wisconsin (2003, Sweet 16) [5-of-7]

.667 by seven players

FREE THROWS

17, Roger Newman vs. Ohio State (1961 Elite 8)

14, Randolph Morris vs. Kansas (2007, 2nd Round)

13, De'Aaron Fox vs. UCLA (2017, Sweet 16)

13, Scott Padgett vs. Kansas (1999 2nd Round) 13, Rodrick Rhodes vs. Tennessee St. (1994 1st Round)

13, Ed Davender vs. Maryland (1988 2nd Round) 13, Kenny Walker vs. Washington (1985 1st Round)

by Opponent

16 by John Riser, Pittsburgh (1957, Sweet 16)

15 by Ron Bayless, Iowa State (1992, 2nd Round) 14 by Miles Simon, Arizona (1997 Championship)

14 by Dean Meminger, Marquette (1971, Regional Cons.)

14 by Jim Coleman, Loyola (1964, Elite 8)

FREE THROWS ATTEMPTED

22, Roger Newman vs. Ohio State (1961 Elite 8) 19, Rodrick Rhodes vs. Tennessee St. (1994 1st Round)

17, Scott Padgett vs. Kansas (1999 2nd Round)

16, Randolph Morris vs. Kansas (2007, 2nd Round)

15, four players by Opponent

18 by Robert Kendrick, Wayne State (1956 Sweet 16)

17 by Miles Simon, Arizona (1997 Championship)

17 by Dean Meminger, Marquette (1971, Regional

Consl.) 17 by Jim Coleman, Loyola (1964, Elite 8)

17 by John Riser, Pittsburgh (1957, Sweet 16)

1.000, Michael Kidd-Gilchrist vs. Indiana (2012,

1.000, Dan Issel vs. Miami, Ohio (1969, Reg. Cons.)

1.000, Bobby Perry vs. UAB (2006, 1st Round) [10-

1.000, Mike Casey vs. Marquette (1969, Sweet 16)

1.000 by Jim McDaniels, Western Kentucky (1971

24, Jerry Bird vs. Iowa (1956, Elite Eight)

21, Bill Spivey vs. Kansas State (1951, Finals)

18, Bam Adebayo vs. NKU (2017, 1st Round)

16, Dan Issel vs. Marquette (1968, Sweet 16)

16, Ed Beck vs. Michigan State (1957, Elite 8)

16, Bill Spivey vs. Illinois (1951, Final Four)

30 by Jerry Lucas, Ohio State (1961, Elite 8)

20 by Artis Gilmore, Jacksonville (1970, Elite 8)

23 by Kent Benson, Indiana (1975, Elite 8)

19 by Elgin Baylor, Seattle (1958, National

14, Dicky Beal vs. BYU (1984, 2nd Round)

11, John Wall vs. E. Tennessee State (2010, 1st

14 by Andre McCarter, UCLA (1975, National

12 by Edgar Padilla, Massachusetts (1996, Final

11 by Dwayne Wade, Marquette (2003, Elite 8)

11 by Bruce Douglass, Illinois (1984, Elite 8)

7, Anthony Davis vs. WKU (2012, 2nd Round) 6, Skal Labissiere vs. Stony Brook (2016, 1st Round)

6, Anthony Davis vs. Kansas (2012, National

6, Anthony Davis vs. Baylor (2012, Elite 8)

6, Jamaal Magloire vs. UCLA (1998, Sweet 16)

6, Nazr Mohammed vs. UCLA (1998, Sweet 16)

6, Anthony Epps vs. San Jose State (1996, 1st

6, Antoine Walker vs. San Jose State (1996, 1st

6, Dicky Beal vs. Louisville (1984, Sweet 16)

11 by Mateen Cleaves, Michigan State (1999, Elite 8)

16, Johnny Cox vs. Seattle (1958, Finals)

16, Anthony Davis vs. Kansas (2012, Championship)

16, Bill Lickert vs. Morehead State (1961, Sweet 16)

16, Jim Andrews vs. Marquette (1972, Sweet 16)

1.000 by Christian Laettner, Duke (1992 Elite 8) [10-

FREE-THROW PERCENTAGE

(MIN. 10 ATTEMPTS)

Sweet 16) [10-of-10]

[12-of-12]

[10-of-10]

by Opponent

REBOUNDS

by Opponent

Championship)

18 by Five guys

9, seven players

by Opponent

Championship)

ASSISTS

Round)

Four)

BLOCKS

STEALS

Round)

Round)

5. eight tied

Championship)

Sweet 16) [11-of-11]

of-101

of-101



#2/4 Kentucky 87, Stephen F. Austin 64 Nov. 11, 2016 | Lexington, Ky.

| ST | EPHEN F. AUSTIN 64 | • 0- | ·1 | | | | | | | | | | | | |
|--------------------|---|---------------------|---|--|----------------------------------|-------------------------|---------------|----------|----------------------|------------------|----|-------------|-----|----------|-----------------------------|
| | | | Total | 3-Ptr | | Ret | ooun | ds | | | | | | | |
| ## | Player | | FG-FGA | FG-FGA | FT-FTA | Off | Def | Tot | PF | TP | A | то | Blk | StI | Min |
| 03 | Gilmore III, Leon | f | 6-12 | 0-4 | 0-2 | 4 | 7 | 11 | 3 | 12 | 1 | 4 | 1 | 1 | 27 |
| 22 | Holyfield, TJ | f | 2-2 | 1-1 | 0-0 | 1 | 0 | 1 | 5 | 5 | 0 | 2 | 1 | 0 | 9 |
| 04 | Charles, Ty | q | 1-7 | 0-4 | 0-0 | 0 | 3 | 3 | 3 | 2 | 2 | 7 | 0 | 2 | 26 |
| 11 | Canete, Ivan | g | 2-5 | 0-1 | 3-4 | 0 | 1 | 1 | 3 | 7 | 1 | 2 | 0 | 1 | 20 |
| 12 | Cameron, Dallas | g | 3-5 | 1-3 | 1-2 | 0 | 2 | 2 | 1 | 8 | 3 | 2 | 0 | 0 | 28 |
| 00 | Augustin, Aaron | 3 | 1-1 | 0-0 | 0-0 | 0 | 2 | 2 | 3 | 2 | 2 | 1 | 0 | 0 | 11 |
| 01 | Harris, Kevon | | 0-0 | 0-0 | 0-0 | 1 | 0 | 1 | 3 | 0 | 0 | 0 | 0 | 0 | 10 |
| 05 | Huntley, Josh | | 0-2 | 0-0 | 0-0 | 0 | 0 | 0 | 5 | 0 | 1 | 1 | 0 | 0 | 6 |
| 10 | Traylor, Isaiah | | 4-8 | 2-4 | 5-6 | 1 | 2 | 3 | 1 | 15 | 0 | 2 | 1 | 1 | 17 |
| 23 | Bain, Nathan | | 1-3 | 1-2 | 2-2 | 1 | 0 | 1 | 0 | 5 | 0 | 0 | 1 | 0 | 8 |
| 24 | Nieminen, Samuli | | 2-5 | 0-0 | 0-0 | 2 | 0 | 2 | 4 | 4 | Ő | 3 | 1 | 1 | 17 |
| 32 | Grujic, Jovan | | 1-2 | 0-0 | 2-3 | 2 | 1 | 3 | 1 | 4 | 0 | 4 | 0 | 0 | 21 |
| 02 | Team | | • ~ | 00 | 20 | 2 | 4 | 6 | | | 0 | | 0 | 0 | ~ . |
| | Totals | | 23-52 | 5-19 | 13-19 | 14 | 22 | 36 | 32 | 64 | 10 | 28 | 5 | 6 | 200 |
| 3FG FT | % 1st Half: 11-23 47.8% % 1st Half: 3-9 33.3% % 1st Half: 7-10 70.0% ntucky 87 • 1-0 10 | 2nd | | -29 41.4 -10 20.0 -9 66.7 |)% Gan | ne: 2 ne: 1 ne: 1 | 5-19 | 26 | 1.2% 5.3% 3.4% | | | | | | Deadball tebounds 2,2 |
| | 2 | | Total | 3-Ptr | | Ret | ooun | ds | | | | | | | |
| ## | Plaver | | FG-FGA | FG-FGA | FT-FTA | | Def | | PF | TP | Δ. | то | BIK | Stl | Min |
| 03 | Adebayo, Edrice | f | 1-1 | 0-0 | 3-7 | 1 | 0 | 1 | 4 | 5 | 1 | 10 | 0 | 1 | 15 |
| 35 | Willis, Derek | f | 5-7 | 1-3 | 4-4 | 1 | 4 | 5 | 4 | 15 | 2 | 0 | 3 | 1 | 31 |
| 35 | Fox, De'Aaron | | 3-9 | 0-2 | 6-6 | 2 | 2 | 4 | 3 | 12 | 12 | 3 | 0 | 3 | 30 |
| 05 | Monk, Malik | g | 4-14 | 1-6 | 1-1 | 0 | 0 | 0 | 3 | 10 | 12 | 1 | 1 | 1 | 20 |
| 13 | Briscoe, Isaiah | g | 6-11 | 1-3 | 4-7 | 0 | 1 | 1 | 2 | 17 | 1 | 4 | 0 | 1 | 31 |
| 01 | Killeya-Jones, Sacha | g | 0-1 | 0-0 | 0-0 | 1 | 2 | 3 | 0 | 0 | 0 | 2 | 1 | 0 | 9 |
| 11 | Mulder, Mychal | | 3-4 | 2-3 | 0-0 | 0 | 0 | 0 | 1 | 8 | 0 | 0 | 0 | 0 | 6 |
| 14 | Wynyard, Tai | | 0-0 | 0-0 | 0-0 | 0 | 0 | 0 | 1 | 0 | 0 | 0 | 0 | 0 | 2 |
| 14 | Humphries, Isaac | | 4-8 | 0-0 | 1-2 | 4 | 4 | 8 | 0 | 9 | 1 | 1 | 3 | 3 | 19 |
| 20 | Calipari, Brad | | 0-0 | 0-0 | 0-0 | 0 | 0 | 0 | 0 | 0 | 0 | 0 | 0 | 0 | 2 |
| 20 | Hawkins, Dominique | | 0-1 | 0-0 | 1-2 | 0 | 0 | 0 | 2 | 1 | 3 | 1 | 0 | 0 | 17 |
| 32 | Gabriel, Wenyen | | 5-6 | 0-0 | 0-1 | 0 | 2 | 2 | 2 | 10 | 0 | 0 | 0 | 2 | 18 |
| 32 | Team | | 5-0 | 0-1 | 0-1 | 2 | 2 | 4 | 2 | 10 | 0 | 0 | 0 | 2 | 10 |
| | Totals | | 31-62 | 5-18 | 20-30 | | 17 | 28 | 19 | 87 | 21 | 13 | 8 | 12 | 200 |
| 3FG FT Offic | % 1st Half: 18-36 50.0% % 1st Half: 2-10 20.0% % 1st Half: 10-14 71.4% ials: Joe Lindsay, Vladimir V | 2nd 2nd oyard | i half: 13 i half: 3 i half: 10 i half: 10 | -26 50.0 -8 37.5 -16 62.5 usty Philli |)% Gan 5% Gan 5% Gan ps | ne: 3 ne: 1 ne: 2 | 31-62 5-18 | 50 27 |).0% /.8% | 07 | 21 | 15 | 0 | | Deadball tebounds 6,2 |
| Atte | nical fouls: STEPHEN F. AUS ndance: 22683 re by periods | 1st | 2nd To | otal | tucky-Nor | ne. | | | In | 0 | | 2nd | | ast | Burnh |
| - | PHEN F. AUSTIN | 32 | | 54 | | | Point SFA | ıs | Paint 28 | T/ 1 | | Chanc 13 | | eak 2 | Bench 30 |
| Ken | tucky | 48 | 39 8 | 37 | | | UK | | 38 | 3 | | 10 | | 2 | 28 |
| Larg | FG - SFA 2nd-00:21, UK 2nd-01 est lead - SFA by 1 1st-19:01, L led for 00:30. UK led for 39:04. | JK by | 27 2nd-04 was tied | 58. for 00:26. | | | | | | core t ead ch | | | | | |

#2/2 Kentucky 69, #13/13 Michigan State 48 Nov. 15, 2016 | New York

| Ker | ntucky 69 | | | | | | | | | | | | | | |
|--------------------|---|----------------|-------------------------|---------------------------------|--------|-----|----------------------|-----|-------------------|-------------------|-------------|---------|-------|-----|---------------------------|
| | 5 | | Total | 3-Ptr | | Re | boun | ds | | | | | | | |
| *# | Plaver | | FG-FGA | FG-FGA | FT-FTA | Off | Def | Tot | PF | TP | А | то | Blk | Stl | Min |
| 13 | ADEBAYO, EDRICE | f | 2-3 | 0-0 | 2-3 | 1 | 4 | 5 | 4 | 6 | 0 | 5 | 2 | 0 | 26 |
| 5 | Willis, Derek | f | 0-1 | 0-0 | 0-0 | 0 | 2 | 2 | 1 | 0 | 3 | 1 | 2 | 0 | 16 |
| 0 | FOX, DE'AARON | q | 3-10 | 0-2 | 6-6 | 0 | 4 | 4 | 2 | 12 | 6 | 3 | 1 | 1 | 29 |
| 5 | MONK, MALIK | g | 8-17 | 7-11 | 0-0 | 0 | 6 | 6 | 1 | 23 | 1 | 2 | 0 | 0 | 34 |
| 3 | Briscoe, Isaiah | q | 8-18 | 0-3 | 5-5 | 2 | 2 | 4 | 1 | 21 | 2 | 1 | ō | 1 | 35 |
| 1 | KILLEYA-JONES, SACHA | | 0-1 | 0-0 | 0-2 | 0 | 0 | 0 | 1 | 0 | 0 | 1 | 0 | 0 | 4 |
| 1 | Mulder, Mychal | | 0-1 | 0-1 | 0-0 | 0 | 0 | 0 | 0 | 0 | 0 | 0 | 1 | 0 | 2 |
| 4 | Wynyard, Tai | | 0-0 | 0-0 | 0-0 | 0 | 2 | 2 | 0 | 0 | 0 | 0 | 0 | 0 | 2 |
| 5 | Humphries, Isaac | | 0-3 | 0-0 | 0-0 | 1 | 4 | 5 | 2 | 0 | 1 | 1 | 1 | 2 | 13 |
| 0 | Calipari, Brad | | 0-1 | 0-1 | 0-0 | 0 | 0 | 0 | 0 | 0 | 0 | 0 | 0 | 0 | 2 |
| 5 | Hawkins, Dominique | | 1-3 | 0-2 | 1-2 | 1 | 1 | 2 | 1 | 3 | 2 | 0 | 0 | 1 | 13 |
| 2 | Gabriel, Wenyen | | 1-2 | 0-1 | 2-2 | 3 | 3 | 6 | 3 | 4 | 2 | 0 | 1 | 3 | 24 |
| - | Team | | | | | 1 | 3 | 4 | - | | - | - | | - | _ |
| | Totals | | 23-60 | 7-21 | 16-20 | 9 | 31 | 40 | 16 | 69 | 17 | 14 | 8 | 8 | 200 |
| | % 1st Half: 8-9 88.9% 3/13 Michigan State 4 | | i half: 8- Total | -11 72.7 3-Ptr | % Gan | | 16-20 | | .0% | | | | | | 1 |
| | Player | | | FG-FGA | | | Def | | PF | TP | А | то | Blk | Stl | Min |
| # | | | 0-2 | 0-2 | | | | | | 0 | 0 | - | | | _ |
| 0 | AHRENS, KYLE | | 2-6 | 1-4 | 0-0 | 0 | 0 | 0 | 0 | 5 | 1 | 0 | 0 | 0 | 6 19 |
| 1 | LANGFORD, JOSHUA ELLIS III, ALVIN | | 2-0 | 1-4 | 1-2 | 0 | 4 | 2 | 2 | 4 | 0 | 1 | 0 | 0 | 19 |
| 3 5 | WINSTON.CASSIUS | | 4-9 | 1-4 | 0-0 | 0 | 2 | 2 | 3 | 9 | 2 | 1 | 0 | 0 | 22 |
| 1 | NAIRN JR., LOURAWLS | | 1-4 | 0-0 | 0-0 | 0 | 2 | 2 | 1 | 2 | 1 | 1 | 0 | 0 | 21 |
| 4 | HARRIS, ERON | | 1-4 | 0-2 | 0-0 | 0 | 3 | 3 | 1 | 2 | 1 | 3 | 0 | 0 | 13 |
| 0 | MCQUAID.MATT | | 1-6 | 1-6 | 0-0 | 1 | 0 | 1 | 4 | 3 | 2 | 0 | 0 | 0 | 23 |
| 2 | BRIDGES,MILES | | 2-11 | 1-5 | 1-3 | 3 | 9 | 12 | 3 | 6 | 1 | 9 | 3 | 0 | 33 |
| 5 | GOINS, KENNY | | 4-6 | 0-0 | 1-2 | 2 | 6 | 8 | 1 | 9 | 0 | 1 | 1 | 0 | 29 |
| 0 | VAN DYK,MATT | | 0-0 | 0-0 | 0-0 | 0 | 0 | 0 | 0 | Ó | 0 | 0 | 0 | 0 | 1 |
| 4 | WARD, NICK | | 4-9 | 0-0 | 0-0 | 5 | 1 | 6 | 4 | 8 | 1 | 2 | 0 | 0 | 15 |
| | Team | | | | | 1 | 2 | 3 | | | | 1 | | | |
| - | Totals | _ | 20-61 | 5-26 | 3-9 | 13 | 31 | 44 | 20 | 48 | 9 | 20 | 4 | 0 | 200 |
| FG | % 1st Half: 11-30 36.7% % 1st Half: 3-11 27.3% % 1st Half: 1-4 25.0% ials: Doug Shows, Terry Ogle: | 2nc 2nc | i half: 2- i half: 2 | -31 29.0 -15 13.3 -5 40.0 | % Gan | ne: | 20-61 5-26 3-9 | 19 | .8% .2% .3% | | | | | | Deadball Rebound: 3 |
| ech tter 016 | nical fouls: Kentucky-None. # ndance: 19812 5 State Farm Champions Class | ¥13/ | 13 Michig | | None. | | | | In | Of | Ŧ | 2nd | 5- | ist | |
| | | 34 | | 59 | | | Point | ts | Paint | T/0 | D C | hance | e Bre | ak | Bench |
| | | 26 | | 18 | | | UK MSU | | 24 24 | 24 12 | | 11 8 | 1 | 2 | 7 48 |
| ast l arge | FG - UK 2nd-01:58, MSU 2nd-02 sst lead - UK by 23 2nd-03:54, M d for 34:30. MSU led for 01:41. | : 44. ISU E | by 3 1st-17 | | | | WOU | | S | core ti ead ch | - ed - : | 3 time | es. | • | 40 |

#2/4 Kentucky 93, Canisius 69 Nov. 13, 2016 | Lexington, Ky.

| Total 3-Ptr Rebounds ## Piager FG-FGA FF.FTA Off Def Tot PF TP A TOTA 1 A TOTA 1 A TOTA 1 Colspan="2">TOTA 1 Colspan="2">TOTA 1 Colspan="2">TOTA 1 Colspan="2">TOTA 1 Colspan="2">TOTA 1 2 2 2 2 2 3 1 1 2 3 1 1 <th 1<="" colspan="2" t<="" th=""><th>СА</th><th>NI SI US 69 • 0-1</th><th></th><th></th><th></th><th></th><th></th><th></th><th></th><th></th><th></th><th></th><th></th><th></th><th></th><th></th></th> | <th>СА</th> <th>NI SI US 69 • 0-1</th> <th></th> | | СА | NI SI US 69 • 0-1 | | | | | | | | | | | | | | |
|--|--|------------------------------|-------|-------------------|----------|--------|-------|-------|-----|------|-------|------|-------|------|-----|----------|--|--|
| 22 Crumpton, Jermaine f 4-9 0-2 5-7 1 1 2 4 13 0 0 0 2 26 22 Valenti, Phil f 6-12 0-2 0-0 3 4 7 2 12 2 6 0 13 6 1 26 0 1 36 0 12 0 | | | | Total | 3-Ptr | | Rel | ooun | ds | | | | | | | | | |
| $\begin{array}{c c c c c c c c c c c c c c c c c c c $ | ## | Plaver | | FG-FGA | FG-FGA | FT-FTA | Off | Def | Tot | PF | TP | А | то | Blk | StI | Min | | |
| $\begin{array}{c c c c c c c c c c c c c c c c c c c $ | <u> </u> | ., | f | | | | - | | | 4 | _ | | | | | | | |
| 01 Johnson, Malik g 2-4 1 1 1 2 3 6 1 2 0 | | | | | | | | | | | | | | | | | | |
| 04 Douse, Kiefer 9 1.4 0.0 0.0 1 3 4 3 2 2 0 1 1 16 0 0 0 0 0 0 0 0 0 0 0 0 0 0 0 0 0 0 13 4 3 2 1 1 0 0 0 0 0 0 0 0 0 0 0 0 0 0 0 0 0 1 1 0 0 0 1 1 0 0 0 1 1 0 0 0 1 1 4 0 0 0 0 1 1 4 0 1 1 0 0 0 1 <th1< th=""> 1 <th1< th=""> 1</th1<></th1<> | | | | | | | | | | | | | | | | | | |
| 05 Robertson, Kassius a 5-15 2-10 4-5 0 4 1 16 2 3 0 0 13 10 Planincic, Selvedin 0-0 0-0 1 0 1 3 0 0 1 0 0 1 0 0 1 0 0 3 1 1 0 0 1 0 0 1 0 0 1 0 0 1 0 0 1 0 0 1 0 0 1 0 0 1 1 0 | - | | | | | | | 3 | | | | | | | | | | |
| Solution-Green, Martin 0 1.3 0.0 0.0 1 3 4 3 12 1 1 0 0 13 10 Planincic, Selvedin 0 0 0 0 1 3 0 0 1 0 0 0 0 0 0 1 1 0 0 0 0 1 1 0 0 0 0 0 1 1 0 0 0 0 0 0 1 1 0 0 0 0 0 0 1 1 0 0 0 0 0 0 0 1 1 0 0 0 0 0 0 1 1 4 0 | | | | | | | | | | | | | | | | | | |
| 10 Planincic, Selvedin 0-0 0-0 0-0 0 0 0 0 0 0 0 0 0 0 0 0 0 0 1 0 0 1 0 0 1 0 0 1 0 0 1 1 0 0 1 1 1 0 0 1 1 1 0 0 0 0 1 1 1 0 | | | 9 | | | | | | | | | | | | | | | |
| 11 Atkinson, Chris 0-1 0-0 0-0 0 0 0 2 0 0 1 0 1 4 13 Resse, Isalah 3-1 0-0 0-0 1 0 1 1 1 0 | | | | | | | 1 | 0 | 1 | | | 0 | 1 | õ | õ | | | |
| $\begin{array}{c c c c c c c c c c c c c c c c c c c $ | 11 | | | 0-1 | 0-0 | 0-0 | Ó | 0 | 0 | 2 | Ō | 0 | 1 | 0 | 1 | | | |
| $\begin{array}{c c c c c c c c c c c c c c c c c c c $ | 13 | Reese, Isaiah | | 3-8 | 0-4 | 0-0 | 0 | 4 | 4 | 4 | 6 | 1 | 1 | 0 | 3 | 16 | | |
| 32 Fauktner, Jibreel 2-3 1-1 1-2 2 0 6 1 1 0 0 9 Team Totals 26-62 4-21 13-20 14 42 26 30 69 11 18 1 8 200 FG % 1st Haif: 16-35 45.7% 2nd half: 10-7 37.0% Game: 26-62 19.9% Deadball FG % 1st Haif: 3-14 0 0.0% 2nd half: 17.7 14.3% Game: 26-62 19.9% Deadball FG % 1st Haif: 0-0 0.0% 2nd half: 13-20 65.0% Game: 13-20 65.0% Fill Fill A TO Bilk Stl Min 03 Adebayo, Edrice r 13-9 0-0 8-13 6 5 11 2 0 3 0 7 35 0 1 10 16 13 0.2 2 0 1 10 16 13 0.3 1 12 14 2 0 0 33 | 14 | Foley, Spencer | | 2-3 | 0-1 | 0-0 | 1 | 0 | 1 | 1 | 4 | 0 | 0 | 0 | 0 | 6 | | |
| Team 3 1 4 1 1 Totals 26-62 4-21 13-20 14 22 36 30 69 11 18 1 8 200 FG % 1st Half: 16-35 45.7% 2nd half: 10-27 37.0% Game: 26-62 41.9% 2nd half: 10-27 37.0% Game: 12-20 65.0% 5 Kethold State S | 23 | St. Louis, Dantai | | 0-0 | 0-0 | 2-4 | 0 | 1 | 1 | 4 | 2 | 1 | 1 | 0 | 0 | 6 | | |
| Totals 26-62 4-21 13-20 14 22 36 30 69 11 18 1 8 200 FG % 1st Half: 16-35 45.7% 2nd half: 10-7 37.0% Game: 26-62 19.9% Deadball FG % 1st Half: 0-0 0.0% 2nd half: 17 14.3% Came: 26-62 19.9% Rebounds FT % 1st Half: 0-0 0.0% 2nd half: 17 14.3% Game: 13-20 65.0% Second | 32 | Faulkner, Jibreel | | 2-3 | 1-1 | 1-2 | 2 | 0 | 2 | 0 | 6 | 1 | 1 | 0 | 0 | 9 | | |
| FG % 1st Half: 16-35 45.7% 2nd half: 10-27 37.0% Game: 22-62 41.9% 2nd half: 13-71 14.3% Game: 4-21 19.0% 5 Deadball Rebounds 5 Total 1-17 14.3% Game: 4-21 19.0% 2nd half: 13-20 65.0% 5 Deadball Rebounds 5 Sector (1) 200% 2nd half: 13-20 65.0% 2nd half: 13-20 65.0% 5 Deadball Rebounds 5 Total 3-Ptr Rebounds 707 Def Tot PF TP A TO Bik Stil Min 00 Fox, De Aaron 9 6-13 0-3 9-9 13 4 1 2 14 2 0 3 3 0 27 1 10 16 00 Fox, De Aaron 9 6-13 0-3 9-9 1 3 4 1 2 1 3 2 0 0 33 05 Monk, Malik 9 5-11 2-6 4-4 1 3 4 1 2 16 2 3 1 1 32 1 3 2 0 13 18 Briscoe, Islah 9 9-13 0-0 3-4 0 5 5 3 21 2 1 1 0 32 1 3 Briscoe, Islah 9 9-13 0-0 0-2 0 0 0 0 0 0 0 0 0 0 0 0 0 0 0 2 1 1 Mulder, Mychal 1-2 1-2 0-0 0 0 0 0 1 1 3 2 0 1 0 7 1 0 David, Jonny 0-0 0-0 0-0 0-2 0 0 0 0 0 1 0 0 1 0 7 1 0 David, Jonny 0-0 0-0 0-0 0-2 0 0 0 0 0 1 0 0 0 1 0 0 1 1 4 14 Wynyard, Tai 0-0 0-0 0-0 0-0 0 0 0 0 0 0 0 0 0 0 0 | | Team | | | | | 3 | 1 | 4 | | | | 1 | | | | | |
| 3FG % 1st Haif: 0.1 2.1.9 1.4.3% Came: 4.2.1 19.0% Rebounds Rebounds 5 Kentucky 93 • 2-0 Came: 1.3.20 65.0% Game: 1.2.0 65.0% State State 1.1.0 <t< td=""><td></td><td>Totals</td><td></td><td>26-62</td><td>4-21</td><td>13-20</td><td>14</td><td>22</td><td>36</td><td>30</td><td>69</td><td>11</td><td>18</td><td>1</td><td>8</td><td>200</td></t<> | | Totals | | 26-62 | 4-21 | 13-20 | 14 | 22 | 36 | 30 | 69 | 11 | 18 | 1 | 8 | 200 | | |
| 3FG % 1st Haif: 0.1 2.1.9 1.4.3% Came: 4.2.1 19.0% Rebounds Rebounds 5 Kentucky 93 • 2-0 Came: 1.3.20 65.0% Game: 1.2.0 65.0% State State 1.1.0 <t< td=""><td></td><td>9/ 1ct Holf: 14 25 45 79/</td><td>200</td><td>balf 10</td><td>27 27 0</td><td>0% Cor</td><td></td><td>4 42</td><td>41</td><td>0.9/</td><td></td><td></td><td></td><td></td><td></td><td>Soodholl</td></t<> | | 9/ 1ct Holf: 14 25 45 79/ | 200 | balf 10 | 27 27 0 | 0% Cor | | 4 42 | 41 | 0.9/ | | | | | | Soodholl | | |
| FF % 1st Half: 0-0 0.0% 2nd half: 13-20 65.0% Game: 13-20 65.0% Game: 13-20 65.0% Same: 13-20 65.0% Kentucky 93 • 2.0 Total 3-Ptr Rebounds ** Player FG-FGA FGA FT-FTA Off Def Tot PF TP A TO BIK Stl Min 03 Adebayo, Edrice r 3-9 0 0 2 2 0 1 0 10 16 03 Adebayo, Edrice r 1-2 0-1 0 0 2 2 0 1 1 0 16 03 Madebayo, Edrice r 1-2 0-1 0 0 2 2 0 1 1 0 16 2 1 1 0 1 3 2 0 0 1 3 2 0 0 1 3 2 1 1 0 0 1 3 0 0 1 3 0 0 1 3 0 0 1 3 0 0 </td <td></td> | | | | | | | | | | | | | | | | | | |
| Total 3-Ptr Rebounds ## Player FG-FGA FF-FTA Off Def Tot PF TP A TO Bik Stil Min 3 Adebayo, Edrice f 1-2 0-1 0-0 6 5 11 2 14 2 0 3 0 27 35 Willis, Derek f 1-2 0-1 0-0 0 2 0 2 0 1 1 0 16 0 3 0 0 3 0 0 3 4 1 21 3 2 0 3 1 1 32 1 1 0 3 1 1 32 1 1 0 0 3 1 3 2 1 0 0 0 0 0 0 0 0 0 0 0 0 0 0 0 0 0 | | | | | | | | | | | | | | | | | | |
| Total 3-Ptr Rebounds ## Player FG-FGA FF-FTA Off Def Tot PF TP A TO Bik Stil Min 3 Adebayo, Edrice f 1-2 0-1 0-0 6 5 11 2 14 2 0 3 0 27 35 Willis, Derek f 1-2 0-1 0-0 0 2 0 2 0 1 1 0 16 0 3 0 0 3 0 0 3 4 1 21 3 2 0 3 1 1 32 1 1 0 3 1 1 32 1 1 0 0 3 1 3 2 1 0 0 0 0 0 0 0 0 0 0 0 0 0 0 0 0 0 | | | | | | | | | | | | | | | | | | |
| ## Player FG-FGA FG-FGA FT-FA Off Der TO Bit Still Min 03 Adebayo, Edrice f 3-9 0-0 8-13 6 5 11 2 14 2 0 3 0 27 35 Willis, Derek f 1-2 0-1 0-0 0 2 2 0 1 1 0 16 05 Mork, Malik g 6-13 0-3 9-9 1 3 4 1 216 2 3 1 1 2 0 0 3 2 0 0 3 2 0 0 3 2 0 0 2 3 1 1 2 0 <td>Ke</td> <td>ntucky 93 • 2-0</td> <td></td> | Ke | ntucky 93 • 2-0 | | | | | | | | | | | | | | | | |
| 03 Adebayo, Edrice r 3-9 0-0 8-13 6 5 11 2 14 2 0 3 0 27 35 Willis, Derek r 1-2 0-1 0-0 0 2 2 0 1 1 0 16 0 0 2 2 0 1 1 0 33 0 33 0 33 0 33 0 33 0 33 0 33 0 33 0 33 0 33 0 33 0 0 33 0 33 0 0 0 33 0 0 33 0 < | | | | Total | 3-Ptr | | Rel | ooun | ds | | | | | | | | | |
| $\begin{array}{c c c c c c c c c c c c c c c c c c c $ | ## | Player | | FG-FGA | FG-FGA | FT-FTA | Off | Def | Tot | PF | TP | Α | то | Blk | StI | Min | | |
| $\begin{array}{c c c c c c c c c c c c c c c c c c c $ | 03 | Adebayo, Edrice | f | 3-9 | 0-0 | 8-13 | 6 | 5 | 11 | 2 | 14 | 2 | 0 | 3 | 0 | 27 | | |
| $\begin{array}{c c c c c c c c c c c c c c c c c c c $ | 35 | | f | 1-2 | 0-1 | 0-0 | 0 | 2 | 2 | 0 | 2 | 0 | 1 | 1 | 0 | 16 | | |
| os Monk, Malik o 5-11 2-6 4-4 1 3 4 2 16 2 1 1 32 13 Briscoc, Isaiah 9 1-1 0-0 3-4 0 5 5 3 1 1 32 1 1 0 32 11 Briscoc, Isaiah 9 1-1 0-0 1-4 1 3 4 1 3 0 | 00 | Fox, De'Aaron | a | 6-13 | 0-3 | 9-9 | 1 | 3 | 4 | 1 | 21 | 3 | 2 | 0 | 0 | 33 | | |
| $ \begin{array}{c c c c c c c c c c c c c c c c c c c $ | 05 | Monk, Malik | | 5-11 | 2-6 | 4-4 | 1 | 3 | 4 | 2 | 16 | 2 | 3 | 1 | 1 | 32 | | |
| $ \begin{array}{c c c c c c c c c c c c c c c c c c c $ | 13 | Briscoe, Isaiah | | 9-13 | 0-0 | 3-4 | 0 | 5 | 5 | 3 | 21 | 2 | 1 | 1 | 0 | 32 | | |
| $\begin{array}{c c c c c c c c c c c c c c c c c c c $ | 01 | Killeya-Jones, Sacha | | 1-1 | 0-0 | 1-4 | 1 | 3 | 4 | 1 | 3 | 0 | 0 | 1 | 0 | 7 | | |
| $\begin{array}{c c c c c c c c c c c c c c c c c c c $ | 10 | David, Jonny | | 0-0 | 0-0 | 0-2 | 0 | 0 | | | | | | | | | | |
| $\begin{array}{c c c c c c c c c c c c c c c c c c c $ | 11 | Mulder, Mychal | | 1-2 | 1-2 | 0-0 | | 0 | | | | | 0 | 0 | | | | |
| 20 Calipari, Brad 0-0 0-0 2-3 0 0 0 2 0 1 0 0 3 25 Hawkins, Dominique 1-2 0-1 0-0 1 0 1 0 0 2 1 1 0 0 2 1 0 0 2 1 0 0 2 1 0 0 2 1 0 < | | | | | | | | | | | | | | | | | | |
| Section Total To Total Total | | | | | | | | | | | | | | | | | | |
| 30 Pulliam, Dillon 0-0 0-0 | | | | | | | | | | | | | | | | | | |
| 32 Gabrief, Wenyen 1-4 1-3 0-0 2 1 3 3 3 0 0 0 0 17 Team Totals 31-61 4-16 27.39 15 24 39 19 93 10 10 7 4 200 FG % 1st Half: 15-33 45.5% 2nd half: 16-4 94 39 19 93 10 10 7 4 200 FG % 1st Half: 14-20 70.9% 2nd half: 14-9 44.4% Game: 31-61 26.08% Deadball Rebounds FT % 1st Half: 14-20 70.9% 2nd half: 13-19 68.4% Game: 27-39 69.2% Team Rebounds 5 Officials: CANISIUS-None. Rentucky-None. Rentucky-None. Rentucky 10 10 70 Fast CANISIUS 315 34 69 93 UK 46 29 13 10 <td></td> | | | | | | | | | | | | | | | | | | |
| Team 0 | | | | | | | | | | | | | | | | | | |
| Totals 31-61 4-16 27-39 15 24 39 19 93 10 10 7 4 200 FG % 1st Half: 15-33 45.5% 2nd half: 16-28 57.1% Game: 31-61 24 39 19 93 10 10 7 4 200 FG % 1st Half: 0-7 0.0% 2nd half: 14-9 44.4% Game: 31-61 26.0% Deadball Rebounds FT 114 20.0% Points FT 7.39 69.2% 5 4 <td>32</td> <td></td> <td></td> <td>1-4</td> <td>1-3</td> <td>0-0</td> <td></td> <td></td> <td></td> <td>3</td> <td>3</td> <td>0</td> <td>0</td> <td>0</td> <td>0</td> <td>17</td> | 32 | | | 1-4 | 1-3 | 0-0 | | | | 3 | 3 | 0 | 0 | 0 | 0 | 17 | | |
| In Off 2nd Fotal CANISIUS 35 34 69 CANISIUS 35 34 69 CANISIUS 35 34 69 CANISIUS 35 34 69 Lagest leaf - CAN 2nd-00:31, UK 2nd-02:21. Largest leaf - CAN by 71st1-64.24, UK by 30 znd-01:37. Deadball | — | | | | | 07.00 | | | | 10 | | 10 | 10 | - | | | | |
| 3FG % 1st Half: 0.7 0.0% 2nd half: 4.1.4% Game: 4.1.6 25.0% Rebounds FT % 1st Half: 14.20 70.0% 2nd half: 13.1.19 68.4% Game: 27.39 69.2% 5 Officials: Doug Sirmons, Bryon Jarrett, Scan Casey Technical fouls: CANISIUS Anno 5 Score by periods 1st 2nd Total CAN 74.44 49 CANISIUS 35 34 69 Points Points Points TVO Chance Break CANISIUS 44 49 93 UK 46 29 1 14 19 | | lotais | | 31-61 | 4-16 | 27-39 | 15 | 24 | 39 | 19 | 93 | 10 | 10 | / | 4 | 200 | | |
| Str % 1st Half: 14-20 70.0% 2nd half: 13-19 68.4% Game: 27-39 69.2% 5 Officials: Doug Sirmons, Bryon Jarrett, Sean Casey Technical fouls: CANISIUS-None. Kentucky-None. Attendance: 2006 Technical Fast Fast <td>FG</td> <td>% 1st Half: 15-33 45.5%</td> <td>2nd</td> <td>half: 16</td> <td>-28 57.1</td> <td>1% Gar</td> <td>ne: 3</td> <td>81-61</td> <td>50</td> <td>.8%</td> <td></td> <td></td> <td></td> <td></td> <td></td> <td></td> | FG | % 1st Half: 15-33 45.5% | 2nd | half: 16 | -28 57.1 | 1% Gar | ne: 3 | 81-61 | 50 | .8% | | | | | | | | |
| In off Circlais: Course Simons, Bryon Jarrett, Sean Casey Technical fouls: CANISIUS-None. Kentucky-None. Attendance: 22009 Score by periods 1st 2nd CANISIUS 35 34 69 Kentucky 44 49 93 Last FG - CAN 2nd-00:31, UK 2nd-02:21. Largest lead - CAN by 71st-16-42, UK by 30 2nd-01:37. | | | | | | | | | | | | | | | R | | | |
| In Off 2nd Fast Score by periods 1st 2nd Total CANISIUS 35 34 69 Points Paint T/O Chance Break Bench CANISIUS 35 34 69 CAN 34 11 15 0 20 Kentrucky 44 49 93 UK 46 29 13 14 19 Last FG CAN by 71st-16-42, UK by 30 nd-01:37. Lead changed - 6 times. Score tied - 9 times. | FT | % 1st Half: 14-20 70.0% | 2nd | i half: 13 | -19 68.4 | 1% Gar | ne: 2 | 27-39 | 69 | .2% | | | | | | 5 | | |
| In Off 2nd Fast Score by periods 1st 2nd Total CANISIUS 35 34 69 Points Paint T/O Chance Break Bench CANISIUS 35 34 69 CAN 34 11 15 0 20 Kentrucky 44 49 93 UK 46 29 13 14 19 Last FG CAN by 71st-16-42, UK by 30 nd-01:37. Lead changed - 6 times. Score tied - 9 times. | Offic | ials: Doug Sirmons, Bryon Ja | rratt | Soon Ca | SOV | | | | | | | | | | | | | |
| In Off 2nd Total CANISUS 35 34 69 Kentucky 44 49 93 Last FG - CAN 2nd-O0:31, UK 2nd-O2:21. Largest lead - CAN by 7 1st-16:42, UK by 30 2nd-01:37. Score tied - 9 times. | | | | | | | | | | | | | | | | | | |
| CANISIUS 35 34 69 Points Paint T/O Chance Break Bench Kentrucky 44 49 93 UK 46 29 13 14 19 Last FG - CAN 2rd-00:31, UK 2rd-02:21. Score tied - 9 times. Score tied - 9 times. Score tied - 6 times. Score tied - 6 times. | | | | | | | | | | | | | | | | | | |
| CANISIUS 35 34 69 Points Paint T/O Chance Break Bench Kentrucky 44 49 93 UK 46 29 13 14 19 Last FG - CAN 2rd-00:31, UK 2rd-02:21. Score tied - 9 times. Score tied - 9 times. Score tied - 6 times. Score tied - 6 times. | | | | | | | | | | | | | | | | | | |
| LANISIUS 33 34 07 CAN 34 11 15 0 20 Kentucky 44 49 93 UK 46 29 13 14 19 Last FG - CAN 2nd-00:31, UK 2nd-02:21. Score tied - 9 times. Score tied - 9 times. Score tied - 4 times. Score times. | | | | | | | | Deir | | | | | | | | Donob | | |
| Kentucky 44 49 93 UK 46 29 13 14 19 Last FG CAN 2nd-00:31, UK 2nd-02:21. Score tied - 9 18 Score tied - 4 Score tied - 6 10 Score tied - 6 | CAN | | | | | | | | IS | | | | | | | | | |
| Largest lead - CAN by 7 1st-16:42, UK by 30 2nd-01:37. Lead changed - 6 times. | Ken | tucky 4 | 14 | 49 9 | 93 | | | | | | | | | | | | | |
| Largest lead - CAN by 7 1st-16:42, UK by 30 2nd-01:37. Lead changed - 6 times. | | | | | | | | | | | | | | | | | | |
| | | | | 20 204 01 | . 27 | | | | | | | | | | | | | |
| | | | | | | | | | | Le | aa ch | ange | u - 6 | umes | - | | | |

#2/2 Kentucky 93, Duquesne 59 Nov. 20, 2016 | Lexington, Ky.

| DUQUESNE 59 • 2-3 | | | | | | | | | | | | | | |
|--|-------|--|---|----------|-----------------------------|-------|-----|-------------------|-------------------|----|-----------|-----|----------|--------------------------------|
| | | Total | 3-Ptr | | Rel | boun | ds | | | | | | | |
| ## Player | | FG-FGA | FG-FGA | FT-FTA | Off | Def | Tot | PF | TP | А | то | Blk | Stl | Min |
| oo Lewis, Darius | | 2-4 | 0-0 | 0-0 | 0 | 4 | 4 | 3 | 4 | 0 | 2 | 0 | 0 | 20 |
| 01 Lewis II, Mike | | 2-10 | 2-5 | 2-2 | Ő | 1 | 1 | 1 | 8 | Ő | 3 | 0 | Ő | 26 |
| 02 James, Eric | | 2-4 | 0-2 | 0-0 | Ō | Ó | Ó | 1 | 4 | 2 | 5 | 0 | 2 | 8 |
| 03 Smith, Tarin | | 2-8 | 1-2 | 5-6 | 0 | 1 | 1 | 1 | 10 | 1 | 3 | 0 | 0 | 31 |
| 04 Castro, Rene | | 0-4 | 0-2 | 0-0 | 1 | 1 | 2 | Ó | 0 | 0 | 1 | 0 | ō | 9 |
| 05 Blackman, Emile | | 4-8 | 0-2 | 5-6 | 0 | 0 | 0 | 4 | 13 | 1 | 0 | 0 | 0 | 28 |
| 20 Sanders, Nakye | | 3-3 | 0-0 | 2-2 | 2 | 4 | 6 | 3 | 8 | 0 | ō | õ | 2 | 18 |
| 21 Haus, David | | 0-0 | 0-0 | 0-0 | 0 | 0 | 0 | 0 | 0 | 0 | 0 | Ő | 0 | 0+ |
| 25 Littleson, Spencer | | 1-5 | 1-5 | 0-0 | 1 | 2 | 3 | Ō | 3 | 2 | Ō | Ō | Ō | 20 |
| 45 Mike, Isiaha | | 1-10 | 1-7 | 4-4 | 2 | 8 | 10 | 3 | 7 | 1 | 4 | 1 | 3 | 33 |
| 55 Robinson, Jordan | | 0-0 | 0-0 | 2-2 | 0 | 3 | 3 | 1 | 2 | 0 | 0 | 0 | 0 | 7 |
| Team | | | | | 1 | 1 | 2 | | | | | | | |
| Totals | | 17-56 | 5-25 | 20-22 | 7 | 25 | 32 | 17 | 59 | 7 | 18 | 1 | 7 | 200 |
| FG % 1st Half: 6-29 20.7% 3FG % 1st Half: 2-14 14.3% FT % 1st Half: 9-10 90.0% | 2nc | i half: 11 i half: 3- i half: 11 | 11 27.3 | 3% Gan | ne: 1 ne: ne: 2 | 5-25 | 20 | .4% .0% .9% | | | | | | eadball bounds 1,2 |
| Kentucky 93 • 4-0 | | Total | 3-Ptr | | | boun | ds | | | | | | | |
| ## Player | | FG-FGA | FG-FGA | FT-FTA | Off | Def | Tot | PF | TP | Α | ΤO | Blk | StI | Min |
| 03 Adebayo, Edrice | f | 5-8 | 0-0 | 2-3 | 3 | 5 | 8 | 2 | 12 | 1 | 1 | 2 | 2 | 24 |
| 32 Gabriel, Wenyen | f | 3-5 | 0-1 | 2-2 | 3 | 3 | 6 | 2 | 8 | 0 | 1 | 1 | 0 | 22 |
| 00 Fox, De'Aaron | g | 5-13 | 1-2 | 5-8 | 1 | 6 | 7 | 2 | 16 | 6 | 1 | Ó | 3 | 31 |
| 05 Monk, Malik | q | 6-12 | 2-8 | 0-0 | 0 | 2 | 2 | 2 | 14 | 0 | 1 | 1 | 0 | 18 |
| 13 Briscoe, Isaiah | g | 4-10 | 0-1 | 5-6 | 0 | 3 | 3 | 0 | 13 | 5 | 3 | 1 | 4 | 17 |
| 01 Killeya-Jones, Sacha | | 3-5 | 0-0 | 0-0 | 1 | 2 | 3 | 2 | 6 | 0 | 0 | 2 | 0 | 13 |
| 10 David, Jonny | | 0-0 | 0-0 | 0-0 | 0 | 0 | 0 | 0 | 0 | 0 | 2 | 0 | 0 | 2 |
| 11 Mulder, Mychal | | 5-11 | 3-8 | 0-0 | 3 | 1 | 4 | 1 | 13 | 1 | 1 | 1 | 0 | 20 |
| 14 Wynyard, Tai | | 1-1 | 0-0 | 0-0 | 0 | 0 | 0 | 1 | 2 | 0 | 0 | 0 | 0 | 3 |
| 15 Humphries, Isaac | | 1-2 | 0-0 | 0-0 | 1 | 2 | 3 | 1 | 2 | 0 | 0 | 0 | 0 | 10 |
| 20 Calipari, Brad | | 0-0 | 0-0 | 0-0 | 0 | 1 | 1 | 0 | 0 | 0 | 0 | 0 | 0 | 3 |
| 25 Hawkins, Dominique | | 1-5 | 0-2 | 0-0 | 2 | 1 | 3 | 1 | 2 | 4 | 0 | 0 | 0 | 20 |
| 30 Pulliam, Dillon | | 0-0 | 0-0 | 0-0 | 0 | 1 | 1 | 0 | 0 | 1 | 1 | 0 | 0 | 2 |
| 35 Willis, Derek | | 1-4 | 1-4 | 2-2 | 0 | 3 | 3 | 3 | 5 | 1 | 0 | 2 | 2 | 15 |
| Team | | 05.74 | 7.0/ | 44.04 | 2 | 3 | 5 | 47 | | 10 | | 10 | | |
| Totals FG % 1st Half: 17-37 45.9% 3FG % 1st Half: 4-12 33.3% FT % 1st Half: 12-16 75.0% | 2nc | | 7-26 -39 46.2 -14 21.4 -5 80.0 | % Gan | 16 ne: 3 ne: ne: 1 | 7-26 | 26 | .9% | 93 | 19 | 11 | 10 | | 200 eadball abounds 3 |
| Officials: Joe DeRosa, Anthony Jo Technical fouls: DUQUESNE-TEAM Attendance: 21327 | Л. Ke | ntucky-Ad | lebayo, E | drice. | | | | | | | | | | |
| | 1st | | otal | | | Point | | In Paint | 01 T/ | | 2nd | | ist | Bench |
| | 23 | | 59 | | | DUQ | | Paint 20 | 17 | | nanc 7 | | ∋ak 7 | 59 59 |
| Kentucky | 50 | 43 9 | 93 | | | UK | | 44 | 11 | | 19 | | 8 | 30 |
| Last FG - DUQ 2nd-00:16, UK 2nd-0 Largest lead - DUQ by 2 1st-18:23, I DUQ led for 00:10. UK led for 37:27. | JK by | | | . | | | | | core ti ead ch | | | | | |

Largest lead - DUQ by 2 1st-18:23, UK by 41 2nd-01:56. DUQ led for 00:10. UK led for 37:27. Game was tied for 02:23.

5



#1/1 Kentucky 101, Cleveland State 70 Nov. 23, 2016 | Lexington, Ky.

| CLI | VELAND STATE 70 • | 1-3 | | | | | | | | | | | | | |
|---------------|--|-------|--|-----------------------|--------|-----------------------|---------------|------|--------------|--------------------|----|--------------|-----|------------|----------------------|
| | | | Total | 3-Ptr | | | boun | | | | | | | | |
| ## | Player | | FG-FGA | FG-FGA | FT-FTA | Off | Def | Tot | PF | TP | Α | то | Blk | StI | Min |
| 00 | Sloan, Derek | | 1-3 | 0-1 | 2-2 | 1 | 4 | 5 | 5 | 4 | 0 | 3 | 0 | 0 | 16 |
| 01 | Carpenter, Kenny | | 1-5 | 0-1 | 2-2 | 0 | 1 | 1 | 1 | 4 | 0 | 2 | 0 | 0 | 12 |
| 03 | Edwards, Rob | | 12-21 | 2-7 | 2-2 | 1 | 3 | 4 | 0 | 28 | 2 | 2 | 0 | 0 | 32 |
| 04 | Wright, Anthony | | 2-5 | 0-1 | 0-1 | 0 | 3 | 3 | 3 | 4 | 1 | 1 | 1 | 1 | 21 |
| 25 | Blount, Jibri | | 2-4 | 0-1 | 2-2 | ō | 3 | 3 | 4 | 6 | Ó | 3 | Ó | Ó | 22 |
| 12 | Thomas, Kasheem | | 0-2 | 0-1 | 0-0 | 0 | 0 | 0 | 0 | 0 | 0 | 3 | 0 | 0 | 14 |
| 13 | Maxwell, Nelson | | 1-2 | 1-1 | 0-0 | 0 | 1 | 1 | 1 | 3 | 2 | õ | ŏ | 2 | 5 |
| 20 | Word, Bobby | | 4-11 | 3-8 | 3-4 | 0 | 3 | 3 | 4 | 14 | 1 | 3 | Ő | 0 | 25 |
| 20 | Hasbargen, Tim | | 0-1 | 0-1 | 0-0 | 0 | 1 | 1 | 0 | 0 | 0 | 0 | 0 | ő | - 25 |
| 21 | Clayborne, Evan | | 0-1 | 0-0 | 0-2 | 2 | 3 | 5 | 5 | 0 | 0 | 1 | 0 | 0 | 19 |
| | Hairston, Jamarcus | | 2-6 | 0-4 | | 2 | 1 | 3 | 2 | 7 | 1 | | 0 | 1 | 19 |
| 23 | | | | | 3-4 | | | | | | | 0 | | | |
| 55 | Levitt, Daniel | | 0-3 | 0-1 | 0-0 | 1 | 0 | 1 | 2 | 0 | 0 | 0 | 0 | 1 | 10 |
| | Team | | | | | 4 | 2 | 6 | | | | 1 | | | |
| | Totals | | 25-64 | 6-27 | 14-19 | 11 | 25 | 36 | 27 | 70 | 7 | 19 | 1 | 5 | 200 |
| FT | % 1st Half: 3-10 30.0% % 1st Half: 4-6 66.7% | | d half: 3- d half: 10 | -17 17.6)-13 76.9 | | ne: ne: ' | 6-27 14-19 | | 2.2% 1.7% | | | | | R | ebound 2,1 |
| nc. | | | Total | 3-Ptr | | Pol | boun | de | | | | | | | |
| | | | | | | | | | | | | - | | اسم | |
| <i>4</i> # | Player | | | FG-FGA | | | Def | | PF | TP | A | | Blk | Stl | Min |
| 03 | Adebayo, Edrice | f | 5-8 | 0-0 | 4-4 | 2 | 5 | 7 | 4 | 14 | 2 | 1 | 0 | 0 | 26 |
| 35 | Willis, Derek | f | 3-6 | 1-3 | 0-0 | 1 | 4 | 5 | 3 | 7 | 1 | 1 | 1 | 1 | 20 |
| 00 | Fox, De'Aaron | g | 6-15 | 0-2 | 4-7 | 0 | 4 | 4 | 1 | 16 | 11 | 2 | 1 | 2 | 33 |
| 05 | Monk, Malik | g | 8-12 | 4-6 | 3-5 | 0 | 3 | 3 | 1 | 23 | 4 | 3 | 0 | 2 | 30 |
| 25 | Hawkins, Dominique | g | 0-0 | 0-0 | 0-0 | 0 | 1 | 1 | 1 | 0 | 0 | 0 | 0 | 1 | 6 |
| 01 | Killeya-Jones, Sacha | | 1-2 | 0-0 | 3-5 | 0 | 2 | 2 | 0 | 5 | 0 | 0 | 1 | 0 | 11 |
| 10 | David, Jonny | | 0-1 | 0-0 | 0-0 | 0 | 0 | 0 | 0 | 0 | 0 | 0 | 0 | 0 | 3 |
| 11 | Mulder, Mychal | | 5-10 | 3-7 | 0-0 | 2 | 0 | 2 | 1 | 13 | 0 | 2 | 1 | 0 | 22 |
| 14 | Wynyard, Tai | | 2-2 | 0-0 | 0-1 | 1 | 2 | 3 | 0 | 4 | 0 | 0 | 0 | 0 | 4 |
| 15 | Humphries, Isaac | | 4-6 | 0-0 | 1-1 | 5 | 4 | 9 | 3 | 9 | 1 | 2 | 0 | 0 | 11 |
| 20 | Calipari, Brad | | 0-3 | 0-3 | 0-0 | 0 | 0 | 0 | 0 | 0 | 0 | 1 | 1 | 0 | 8 |
| 32 | Gabriel, Wenyen | | 4-8 | 1-3 | 1-3 | 4 | 6 | 10 | 4 | 10 | 6 | 1 | 1 | 0 | 26 |
| | Team | | | | | 1 | ō | 1 | | | | | | - | |
| _ | Totals | | 38-73 | 9-24 | 16-26 | 16 | 31 | 47 | 18 | 101 | 25 | 13 | 6 | 6 | 200 |
| 3FG | % 1st Half: 21-37 56.8% % 1st Half: 7-12 58.3% % 1st Half: 7-13 53.8% | 2nd | d half: 17 d half: 2- d half: 9- | 12 16.7 | 7% Gar | ne: 3 ne: ne: 7 | 9-24 | 37 | .5% | | | | | | Deadba eboun 3 |
| Fech Attei | ials: Karl Hess, Antinio Petty nical fouls: CLEVELAND STA ndance: 22441 | TE-N | one. Kent | | e. | | | | | | | | | | |
| | re by periods | 1st | | otal | | | Poin | he . | In Pain | t T/ | | 2nd Chanc | | ast eak | Bench |
| | VELAND STATE | 35 | | 70 | | | CSU | | 20 Pain | t 1/ 1 | | _nanc 13 | | вак 6 | 70 |
| Ken | tucky | 56 | 45 1 | 01 | | | UK | | 52 | 2 | | 25 | | 2 | 41 |
| arge | FG - CSU 2nd-00:24, UK 2nd-00 est lead - CSU None, UK by 41 2 led for 00:00. UK led for 39:44. | 2nd-0 | | l for 00:16. | | | | | | Score t .ead ch | | | | | |

#1/1 Kentuky 115, Arizona State 69 Nov. 28, 2016 | Paradise Island, Bahamas

| | NUV. EO, E | 101 | | Ful | uuis | | 15 | | | u, L | DU | | ur | пu | 5 |
|----------------------------|--|--------|---------------------------------------|----------------------|--------|-------|-------------------------|-----|-------------------|--------------------|----|------------|-----|----------|-----------------------|
| Ari | zona State 69 • 4-3 | | | | | | | | | | | | | | |
| | | | Total | 3-Ptr | | Rel | boun | ds | | | | | | | |
| ## | Player | | EC ECA | FG-FGA | CT CTA | Off | Dof | Tot | PF | TP | А | то | Blk | Stl | Min |
| 05 | Oleka, Obinna | f | 6-9 | 0-1 | 2-2 | 4 | 7 | 11 | 3 | 14 | 3 | 10 | 2 | 1 | 33 |
| | Holder, Tra | | 5-13 | 1-2 | 1-1 | 4 | 1 | 2 | 0 | 12 | 2 | 2 | 0 | 2 | 32 |
| 00 | Cunliffe, Sam | g | 4-16 | 3-8 | 3-6 | 0 | 4 | 4 | 3 | 14 | 2 | 2 | 0 | 2 | 31 |
| 03 | | g | | | | 1 | 4 | 4 | 3 | 14 | | 0 | | 0 | |
| 04 | Graham, Torian | g | 4-16 | 0-6 | 4-4 | | | | | | 2 | - | 0 | | 32 |
| 11 | Evans II, Shannon | g | 4-12 | 2-5 | 1-2 | 0 | 3 | 3 | 2 | 11 | 6 | 5 | 1 | 0 | 32 |
| 22 | Witherill, Austin | | 0-0 | 0-0 | 0-0 | 0 | 0 | 0 | 0 | 0 | 0 | 0 | 0 | 0 | 1 |
| 33 | Vila, Ramon | | 0-0 | 0-0 | 0-0 | 0 | 1 | 1 | 4 | 0 | 0 | 0 | 1 | 0 | 13 |
| 42 | Tshisumpa, Jethro | | 0-1 | 0-0 | 0-0 | 2 | 2 | 4 | 5 | 0 | 0 | 1 | 0 | 0 | 4 |
| 44 | Justice, Kodi | | 2-6 | 2-4 | 0-0 | 0 | 2 | 2 | 3 | 6 | 1 | 2 | 0 | 0 | 22 |
| | Team | | | | | 3 | 0 | 3 | | | | | | | |
| | Totals | | 25-73 | 8-26 | 11-15 | 11 | 22 | 33 | 21 | 69 | 15 | 13 | 4 | 4 | 200 |
| 3FC FT | 5 % 1st Half: 12-35 34.3% 5 % 1st Half: 6-17 35.3% 7 % 1st Half: 0-0 0.0% ntucky 115 • 7-0 | 5 2nd | i half: 13 i half: 2 i half: 11 | 2-9 22.2 | 2% Gan | ne: | 25-73 8-26 11-15 | 30 | .2% .8% .3% | | | | | |)eadba ebound 2 |
| | 2 | | Total | 3-Ptr | | Rel | boun | ds | | | | | | | |
| ## | Player | | | FG-FGA | ET-ETA | | | | PF | TP | А | то | Blk | Stl | Min |
| 03 | Adebayo, Edrice | f | 5-7 | 0-0 | 2-3 | 5 | 4 | 9 | 1 | 12 | 2 | 0 | 3 | 0 | 23 |
| 32 | Gabriel, Wenyen | f | 5-11 | 0-1 | 0-0 | 3 | 4 | 7 | 2 | 10 | 4 | 1 | 2 | 0 | 20 |
| 32 00 | Fox, De'Aaron | | 6-9 | 1-1 | 1-2 | 2 | 9 | 11 | - 2 | 14 | 10 | 4 | 0 | 2 | 31 |
| | Monk, Malik | g | 8-20 | 3-10 | 4-5 | 0 | 3 | 3 | 0 | 23 | 4 | 2 | 0 | 2 | 30 |
| 05 | | g | 7-9 | 2-2 | 4-5 | 1 | | 4 | | | 4 | _ | 0 | 3 | 25 |
| 13 | Briscoe, Isaiah | g | | | | 2 | 3 | | 3 | 20 | | 1 | - | | |
| 01 | Killeya-Jones, Sacha | | 2-2 | 0-0 | 0-0 | | 4 | 6 | 4 | 4 | 1 | 0 | 0 | 0 | 10 |
| 10 | David, Jonny | | 0-0 | 0-0 | 0-0 | 0 | 0 | 0 | 0 | 0 | 0 | 0 | 0 | 0 | 1 |
| 11 | Mulder, Mychal | | 2-8 | 2-6 | 0-0 | 1 | 2 | 3 | 0 | 6 | 0 | 0 | 0 | 0 | 11 |
| 14 | Wynyard, Tai | | 1-1 | 0-0 | 0-0 | 1 | 0 | 1 | 0 | 2 | 0 | 0 | 1 | 0 | 3 |
| 15 | Humphries, Isaac | | 1-2 | 0-0 | 1-2 | 3 | 0 | 3 | 1 | 3 | 0 | 0 | 2 | 0 | 8 |
| 20 | Calipari, Brad | | 1-3 | 1-2 | 0-0 | 0 | 1 | 1 | 0 | 3 | 1 | 0 | 0 | 0 | 4 |
| 25 | Hawkins, Dominique | | 2-5 | 1-3 | 2-2 | 0 | 3 | 3 | 1 | 7 | 3 | 0 | 0 | 0 | 17 |
| 30 | Pulliam, Dillon | | 0-1 | 0-0 | 0-0 | 0 | 0 | 0 | 0 | 0 | 0 | 0 | 0 | 0 | 1 |
| 35 | Willis, Derek | | 4-6 | 1-3 | 2-2 | 1 | 5 | 6 | 1 | 11 | 1 | 1 | 1 | 1 | 16 |
| | Team | | | 11.07 | 11.0- | 1 | 1 | 2 | | | | - | | | |
| | Totals | | 44-84 | 11-28 | 16-22 | 20 | 39 | 59 | 16 | 115 | 33 | 9 | 9 | 7 | 200 |
| 3FC F1 | 6 % 1st Half: 23-43 53.5% 6 % 1st Half: 5-12 41.7% 7 % 1st Half: 7-9 77.8% | 5 2nd | half: 9 | -16 37.5 -13 69.2 | 5% Gan | ne: 1 | 44-84 11-28 16-22 | 39 | | | | | | | eadba ebound 4 |
| Tech Atte Imp 201 | cials: Bo Boroski, Gary Prage nnical fouls: Arizona State-N ndance: 1200 erial Arena at Atlantis 6 Atlantis Showcase | one. I | (éntucky- | None. | | | | | | | | | | | |
| | re by periods | 1st | | otal | | | Dei | | In | t T/ | | 2nd | | ast | Dono! |
| _ | ona State | 30 | | 69 | | | Poin | ts | Pain 28 | t 1/ 5 | | hanc 13 | | eak 4 | Bench 6 |
| Ker | tucky | 58 | 57 1 | 15 | | | UK | | 56 | 2 | | 23 | | 1 | 36 |
| Last | FG - ASU 2nd-00:22, UK 2nd-0 | | 48 2nd-01 | | | | | | | Score t Lead ch | |) tim | es. | | |

#1/1 Kentucky 111, UT Martin 76 Nov. 25, 2016 | Lexington, Ky.

| UT | MARTIN 76 • 5-2 | | | | | | | | | | | | | | |
|------|--|--------|------------|-----------|--------|-------|-----------|-----|----------|---------|----------|---------|-------|-----|----------|
| | | | Total | 3-Ptr | | Ret | oun | ds | | | | | | | |
| ## | Player | | FG-FGA | FG-FGA | FT-FTA | Off | Def | Tot | PF | TP | A | то | Blk | Stl | Min |
| 00 | Jackson, Jalen | | 1-2 | 0-1 | 3-4 | 0 | 0 | 0 | 1 | 5 | 2 | 0 | 0 | 1 | 5 |
| 01 | Butler, Matthew | | 6-15 | 2-8 | 1-1 | Ō | 3 | 3 | 2 | 15 | 4 | 6 | 0 | 0 | 31 |
| 02 | Mobley, Jacolby | | 6-16 | 2-8 | 0-0 | 2 | 1 | 3 | 3 | 14 | 4 | 1 | 0 | 1 | 33 |
| 03 | Bailey, Dante | | 1-2 | 1-1 | 0-0 | 0 | 1 | 1 | 1 | 3 | 1 | 1 | 0 | 0 | 10 |
| 04 | Edwards, Kedar | | 5-11 | 3-6 | 0-0 | 2 | 2 | 4 | 1 | 13 | 3 | 3 | 1 | 0 | 28 |
| 05 | Fofana, Mike | | 0-2 | 0-1 | 4-4 | 0 | 0 | 0 | 3 | 4 | 0 | 1 | 0 | 0 | 12 |
| 10 | Rowe, Chandler | | 1-2 | 1-1 | 3-6 | 1 | 1 | 2 | 4 | 6 | 0 | 3 | 1 | 2 | 17 |
| 12 | Lewis, Fatodd | | 0-4 | 0-0 | 0-2 | 0 | 1 | 1 | 2 | 0 | 0 | 1 | 0 | 0 | 21 |
| 21 | London, Mark | | 1-1 | 0-0 | 0-1 | 0 | 1 | 1 | 3 | 2 | 0 | 0 | 0 | 0 | 7 |
| 22 | Beaufort, Kahari | | 1-4 | 0-1 | 1-1 | 0 | 1 | 1 | 1 | 3 | 0 | 0 | 0 | 2 | 7 |
| 25 | Martinez, Javier | | 5-7 | 0-0 | 1-1 | 0 | 4 | 4 | 4 | 11 | 1 | 0 | 0 | 2 | 28 |
| 44 | Detlev, Nick | | 0-0 | 0-0 | 0-0 | 0 | 0 | 0 | 0 | 0 | 0 | 0 | 0 | 0 | 1 |
| | Team | | | | | 6 | 0 | 6 | | | | 1 | | | |
| | Totals | | 27-66 | 9-27 | 13-20 | 11 | 15 | 26 | 25 | 76 | 15 | 17 | 2 | 8 | 200 |
| FG | % 1st Half: 16-33 48.5% | 2nd | half: 11 | -33 33.3 | 3% Gan | ne: 2 | 7-66 | 40 | .9% | | | | | E | Deadba |
| 3FG | % 1st Half: 4-12 33.3% | 2nc | half: 5 | 15 33.3 | | ne: | 9-27 | 33 | .3% | | | | | R | ebound |
| FT | % 1st Half: 2-2 100.0 | 2nd | half: 11 | -18 61.1 | I% Gan | ne: 1 | 3-20 | 65 | .0% | | | | | | 3,1 |
| | | | | | | | | | | | | | | | |
| Ke | ntucky 111 • 6-0 | | | | | | | | | | | | | | |
| | | | Total | 3-Ptr | | Ret | oun | ds | | | | | | | |
| ## | Player | | FG-FGA | FG-FGA | FT-FTA | Off | Def | Tot | PF | TP | Α | то | Blk | StI | Min |
| 03 | Adebayo, Edrice | f | 5-10 | 0-0 | 5-8 | 8 | 4 | 12 | 0 | 15 | 0 | 1 | 1 | 0 | 25 |
| 32 | Gabriel, Wenven | f | 4-6 | 1-1 | 6-6 | 2 | 4 | 6 | 4 | 15 | 1 | 2 | 0 | 0 | 28 |
| 00 | Fox, De'Aaron | q | 7-12 | 0-3 | 2-4 | 1 | 5 | 6 | 2 | 16 | 5 | 4 | 0 | 3 | 28 |
| 05 | Monk, Malik | q | 10-17 | 2-8 | 4-4 | 0 | 2 | 2 | 2 | 26 | 7 | 2 | 0 | 1 | 29 |
| 25 | Hawkins, Dominique | g | 1-5 | 0-2 | 4-4 | 2 | 2 | 4 | 0 | 6 | 9 | 1 | 0 | 1 | 32 |
| 01 | Killeya-Jones, Sacha | | 6-8 | 0-0 | 0-0 | 1 | 3 | 4 | 3 | 12 | 0 | 1 | 1 | 0 | 13 |
| 10 | David, Jonny | | 0-0 | 0-0 | 0-0 | 0 | 0 | 0 | 0 | 0 | 0 | 1 | 0 | 0 | 1 |
| 11 | Mulder, Mychal | | 4-5 | 4-5 | 0-0 | 0 | 2 | 2 | 3 | 12 | 1 | 0 | 0 | 2 | 15 |
| 14 | Wynyard, Tai | | 0-1 | 0-0 | 0-0 | 1 | 1 | 2 | 0 | 0 | 1 | 0 | 0 | 0 | 3 |
| 15 | Humphries, Isaac | | 3-5 | 0-0 | 1-1 | 2 | 1 | 3 | 2 | 7 | 0 | 0 | 2 | 0 | 12 |
| 20 | Calipari, Brad | | 0-2 | 0-2 | 0-2 | 0 | 0 | 0 | 1 | 0 | 0 | 0 | 0 | 0 | 5 |
| 30 | Pulliam, Dillon | | 0-0 | 0-0 | 0-0 | 0 | 0 | 0 | 0 | 0 | 0 | 0 | 0 | 0 | 1 |
| 35 | Willis, Derek | | 1-3 | 0-1 | 0-0 | 1 | 0 | 1 | 1 | 2 | 0 | 0 | 1 | 0 | 8 |
| | Team | | | | | 1 | 5 | 6 | | | | | | | |
| | Totals | | 41-74 | 7-22 | 22-29 | 19 | 29 | 48 | 18 | 111 | 24 | 12 | 5 | 7 | 200 |
| FG | % 1st Half: 18-33 54.5% | 2nd | half: 23 | -41 56.1 | I% Gan | ne: 4 | 1-74 | 55 | .4% | | | | | E | Deadba |
| 3FG | % 1st Half: 4-13 30.8% | 2nd | half: 3 | -9 33.3 | 3% Gan | ne: | 7-22 | 31 | .8% | | | | | R | ebound |
| FT | % 1st Half: 13-17 76.5% | 2nc | half: 9 | -12 75.0 |)% Gan | ne: 2 | 2-29 | 75 | .9% | | | | | | 5,3 |
| 0.00 | | | | | | | | | | | | | | | |
| | ials: Joe Lindsay, Ron Groov nical fouls: UT MARTIN-Non | | | | | | | | | | | | | | |
| | ndance: 23324 | e. Kei | nucky-nu | nie. | | | | | | | | | | | |
| / | | | | | | | | | | | | | | | |
| Sco | re by periods | 1st | 2nd To | otal | | | | | In | 0 | | 2nd | | ast | |
| UTI | MARTIN | 38 | 38 7 | 76 | | | Point | s | Paint | | | | e Br | | Bench |
| Ken | tucky | 53 | 58 1 | 11 | | | UTM UK | | 28 54 | 1 | | 6 20 | | 6 | 76 33 |
| | × | | | | | | 0.0 | | 24 | - | <i>.</i> | 20 | | | 55 |
| | FG - UTM 2nd-01:13, UK 2nd-0 | | | | | | | | | icore t | | | | | |
| | est lead - UTM by 3 1st-18:53, | | | | | | | | L | ead ch | nange | d - 3 | times | i. | |
| UIM | led for 02:01. UK led for 36:49 | . Gam | e was tied | TOF 01:07 | | | | | | | | | | | |

#11/9 UCLA 97, #1/1 Kentucky 92 Dec. 3, 2016 | Lexington, Ky.

| #1 | 1/9 UCLA 97 • 9-0 | | | | | | | | | | | | | | |
|--------------|---|------------|------------|-----------------------|--------|-----------------------|------|-----|-------------------|------------------|----|-------------|-------------|------------|----------------------------|
| | | | Total | 3-Ptr | | Rel | ooun | ds | | | | | | | |
| ## | Player | | FG-FGA | FG-FGA | FT-FTA | Off | Def | Tot | PF | TP | Α | TO | Blk | StI | Min |
| 22 | Leaf, TJ | f | 7-12 | 1-2 | 2-2 | 4 | 9 | 13 | 3 | 17 | 5 | 2 | 1 | 1 | 32 |
| 40 | Welsh, Thomas | С | 5-7 | 0-0 | 4-4 | 2 | 6 | 8 | 5 | 14 | 0 | 1 | 0 | 0 | 19 |
| 02 | Ball, Lonzo | g | 5-12 | 2-8 | 2-2 | 0 | 6 | 6 | 2 | 14 | 7 | 6 | 1 | 1 | 38 |
| 10 | Hamilton, Isaac | g | 7-13 | 3-5 | 2-3 | 1 | 3 | 4 | 1 | 19 | 1 | 2 | 1 | 1 | 33 |
| 20 | Alford, Bryce | g | 4-10 | 2-5 | 4-6 | 0 | 0 | 0 | 2 | 14 | 1 | 3 | 0 | 0 | 35 |
| 03 | Holiday, Aaron | | 4-7 | 2-3 | 3-4 | 0 | 0 | 0 | 4 | 13 | 4 | 1 | 1 | 1 | 20 |
| 13 | Anigbogu, Ike | | 3-4 | 0-0 | 0-0 | 4 | 2 | 6 | 5 | 6 | 0 | 2 | 2 | 0 | 17 |
| 14 | Goloman, Gyorgy | | 0-1 | 0-0 | 0-0 | 0 | 3 | 3 | 2 | 0 | 0 | 0 | 0 | 0 | 6 |
| | Team | | | | | 0 | 1 | 1 | | | | 1 | | | |
| | Totals | | 35-66 | 10-23 | 17-21 | 11 | 30 | 41 | 24 | 97 | 18 | 18 | 6 | 4 | 200 |
| FT | i % 1st Half: 6-12 50.0% * % 1st Half: 7-9 77.8% ntucky 92 • 7-1 | | i half: 10 | | | ne: 1 ne: 1 | 7-21 | 81 | | | | | | R | ebounds 3,2 |
| | | | Total | 3-Ptr | | Rel | ooun | ds | | | | | | | |
| ## | Player | | FG-FGA | FG-FGA | FT-FTA | Off | Def | Tot | PF | TP | Α | TO | Blk | StI | Min |
| 03 | Adebayo, Edrice | f | 4-12 | 0-0 | 10-13 | 7 | 6 | 13 | 3 | 18 | 0 | 0 | 4 | 0 | 33 |
| 32 | Gabriel, Wenyen | f | 1-2 | 0-1 | 0-0 | 5 | 3 | 8 | 1 | 2 | 0 | 2 | 0 | 0 | 17 |
| 00 | Fox, De'Aaron | g | 8-20 | 1-4 | 3-5 | 0 | 2 | 2 | 4 | 20 | 9 | 2 | 0 | 1 | 34 |
| 05 | Monk, Malik | g | 10-19 | 4-8 | 0-0 | 2 | 1 | 3 | 3 | 24 | 0 | 2 | 0 | 5 | 36 |
| 13 | Briscoe, Isaiah | g | 4-14 | 0-5 | 4-7 | 1 | 3 | 4 | 4 | 12 | 3 | 3 | 0 | 0 | 34 |
| 15 | Humphries, Isaac | | 0-2 | 0-0 | 0-0 | 2 | 0 | 2 | 2 | 0 | 2 | 0 | 2 | 1 | 8 |
| 25 | Hawkins, Dominique | | 2-4 | 1-2 | 0-0 | 0 | 1 | 1 | 2 | 5 | 0 | 0 | 0 | 0 | 16 |
| 35 | Willis, Derek | | 4-7 | 2-4 | 1-2 | 1 | 3 | 4 | 3 | 11 | 2 | 0 | 0 | 1 | 22 |
| | Team | | | | | 1 | 0 | 1 | | | | | | | |
| | Totals | | 33-80 | 8-24 | 18-27 | 19 | 19 | 38 | 22 | 92 | 16 | 9 | 6 | 8 | 200 |
| 3FC FT | i % 1st Half: 17-40 42.5% i % 1st Half: 3-11 27.3% i % 1st Half: 8-12 66.7% itals: Doug Shows, John Higo | 2nd 2nd | i half: 10 | -13 38.5)-15 66.7 | 5% Gar | ne: 3 ne: ne: 1 | 8-24 | 33 | .3% .3% .7% | | | | | | Deadball ebounds 5,2 |
| Tech Atte | nical fouls: #11/9 UCLA-Noi ndance: 23976 | he. Ke | entucky-N | lone. | | | | | | _ | | | _ | | |
| | re by periods | 1st 49 | | otal 97 | | | Poin | ts | In Paint | 0 T/ | | 2nd hanc | Fa e Bro | est eak | Bench |
| _ | /9 UCLA | 49 | | 77 72 | | | UCLA | | 40 | 1 | 3 | 13 | | 4 | 19 |
| ĸen | tucky | 40 | 4/ | 72 | | | UK | | 42 | 2 | 0 | 19 | 1 | 0 | 16 |
| Larg | FG - UCLA 2nd-01:32, UK 2nd- est lead - UCLA by 14 2nd-09:3 Med for 24:39. UK led for 12:5 | 2, UK | by 9 1st-1 | | 2. | | | | | core t ead ch | | | | i. | |



#6/7 Kentucky 87, Valparaiso 63 Dec. 7, 2016 | Lexington, Ky.

| VA | LPO 63 • 7-2 | | | | | | | | | | | | | |
|-------|--------------------------------------|------------|------------|---------|-------|-------|-----|-------------|---------|-------|-------------|-----|------------|----------|
| | | Total | 3-Ptr | | Ret | ooun | ds | | | | | | | |
| ## | Player | FG-FGA | FG-FGA | FT-FTA | Off | Def | Tot | PF | TP | A | то | Blk | Stl | Min |
| 23 | Adekoya, Jubril | 2-4 | 1-2 | 2-3 | 0 | 6 | 6 | 4 | 7 | 0 | 5 | 0 | 3 | 28 |
| 25 | Peters, Alec | 9-20 | 1-2 | 4-4 | 4 | 4 | 8 | 1 | 23 | 0 | 1 | 0 | 0 | 33 |
| 02 | Walker, Tevonn | 3-7 | 0-1 | 2-4 | 2 | 3 | 5 | 4 | 8 | 1 | 2 | 0 | 1 | 31 |
| 11 | Hammink, Shane | | 1-3 | 3-4 | 2 | 1 | 3 | 2 | 8 | 3 | 2 | 1 | 2 | 29 |
| 15 | Williams, Lexus | 1-5 | 0-1 | 0-0 | 0 | 3 | 3 | 4 | 2 | 0 | 5 | 0 | 2 | 15 |
| 01 | Bradford, Micah | 2-10 | 0-4 | 0-0 | 0 | 1 | 1 | 1 | 4 | 1 | 0 | 0 | 0 | 15 |
| 03 | Joseph, Max | 0-3 | 0-0 | 0-2 | 0 | 0 | 0 | 4 | 0 | 0 | 3 | 0 | 0 | 12 |
| 14 | Sorolla, Jaume | 3-6 | 0-0 | 2-2 | 7 | 2 | 9 | 3 | 8 | 0 | 0 | 0 | 0 | 14 |
| 21 | Smits, Derrik | 0-1 | 0-0 | 0-0 | 0 | 0 | 0 | 0 | 0 | 0 | 0 | 0 | 0 | 5 |
| 22 | Davidson, Nick | 1-2 | 1-2 | 0-0 | 1 | 2 | 3 | 1 | 3 | 1 | 1 | 0 | 0 | 16 |
| 33 | Kiser, John | 0-0 | 0-0 | 0-0 | 0 | 0 | 0 | 1 | 0 | 0 | 0 | 0 | 0 | 2 |
| | Team | | | | 2 | 1 | 3 | | | | | | | |
| | Totals | 23-67 | 4-15 | 13-19 | 18 | 23 | 41 | 25 | 63 | 6 | 19 | 1 | 8 | 200 |
| FG | 6 % 1st Half: 8-29 27.6% 2r | d half: 15 | i-38 39.5 | 5% Gar | ne: 2 | 3-67 | 34 | .3% | | | | | | Deadball |
| | | | 2-8 25.0 | | | 4-15 | | 5.7% | | | | | | ebounds |
| FT | % 1st Half: 6-12 50.0% 2r | d half: 7 | -7 100 | 0.0 Gar | ne: 1 | 3-19 | 68 | 8.4% | | | | | | 5,1 |
| | | | | | | | | | | | | | | |
| ке | ntucky 87 • 8-1 | | | | | | | | | | | | | |
| | | Total | 3-Ptr | | | ooun | | | | | | | | |
| ## | Player | | | FT-FTA | | Def | | | TP | A | | Blk | Stl | Min |
| 03 | Adebayo, Edrice | | 0-0 | 6-8 | 3 | 4 | 7 | 2 | 16 | 0 | 3 | 1 | 1 | 29 |
| 32 | Gabriel, Wenyen | | 0-1 | 1-1 | 1 | 5 | 6 | 4 | 3 | 1 | 2 | 3 | 0 | 19 |
| 00 | Fox, De'Aaron | | 0-1 | 3-8 | 1 | 6 | 7 | 1 | 9 | 5 | 1 | 1 | 2 | 29 |
| 05 | Monk, Malik | | 1-5 | 2-2 | 1 | 1 | 2 | 2 | 15 | 1 | 2 | 0 | 0 | 22 |
| 13 | Briscoe, Isaiah | | 0-1 | 2-3 | 0 | 1 | 1 | 2 | 10 | 2 | 3 | 0 | 2 | 24 |
| 01 | Killeya-Jones, Sacha | 1-2 | 0-0 | 0-2 | 2 | 1 | 3 | 1 | 2 | 0 | 2 | 2 | 0 | 8 |
| 11 | Mulder, Mychal | 4-10 | 1-5 | 0-0 | 4 | 3 | 7 | 1 | 9 | 2 | 0 | 1 | 0 | 16 |
| 15 | Humphries, Isaac | 1-2 | 0-0 | 0-0 | 1 | 2 | 3 | 3 | 2 | 0 | 1 | 1 | 0 | 9 |
| 20 | Calipari, Brad | 1-2 | 1-2 | 0-0 | 0 | 0 | 0 | 0 | 3 | 0 | 0 | 0 | 0 | 3 |
| 25 | Hawkins, Dominique | 2-5 | 2-3 | 0-0 | 2 | 1 | 3 | 1 | 6 | 4 | 1 | 0 | 1 | 26 |
| 35 | Willis, Derek | 5-9 | 2-5 | 0-0 | 3 | 1 | 4 | 1 | 12 | 0 | 2 | 0 | 1 | 15 |
| | Team | | | | 3 | 2 | 5 | | | | | | | |
| | Totals | 33-71 | 7-23 | 14-24 | 21 | 27 | 48 | 18 | 87 | 15 | 17 | 9 | 7 | 200 |
| FG | 6 % 1st Half: 18-38 47.4% 2r | d half: 15 | -33 45.5 | 5% Gar | ne: 3 | 3-71 | 46 | .5% | | | | | | Deadball |
| 3FC | 6 % 1st Half: 2-10 20.0% 2r | d half: 5 | -13 38.5 | 5% Gar | ne: | 7-23 | 30 | 0.4% | | | | | | ebounds |
| FT | % 1st Half: 7-10 70.0% 2r | d half: 7 | -14 50.0 | 0% Gar | ne: 1 | 4-24 | 58 | 8.3% | | | | | | 3 |
| Offic | ials: Pat Adams, Karl Hess, KB E | urdett | | | | | | | | | | | | |
| | nical fouls: VALPO-None. Kentu | | | | | | | | | | | | | |
| | ndance: 21805 | - | | | | | | | | | | | | |
| Se- | ro by poriods | 2md T | atal | | | | | le. | ~ | " | and | | | |
| VAL | PO 24 | | otal 53 | | | Point | s | In Paint | 0 T/ | | 2nd hand | | ast eak | Bench |
| - | | | 37 | | | VALP | | 32 | 1 | 1 | 19 | | 2 | 15 |
| [Ken | tucky 45 | 42 (| | | | UK | | 46 | 1 | 9 | 20 | 1 | 8 | 34 |
| Last | FG - VALPO 2nd-01:06, UK 2nd-02: | 01 | | | | | | S | core t | ied - | 2 tim | es | | |
| Larg | est lead - VALPO None, UK by 34 2n | 1-10:14. | | | | | | | ead ch | | | | | |
| | O led for 00:00. UK led for 38:50. 0 | | od for 01. | 10 | | | | | | | | | | |

#6/7 Kentucky 103, #7/6 North Carolina 100 Dec. 17, 2016 | Las Vegas

| Ke | ntucky 103 • 10-1 | | | | | | | | | | | | | | |
|-----------|--|------|-------------|-----------------|---------|---------|-------------|---------|------------|--------------------|------|------------|------|----------|--------------|
| | | | Total | 3-Ptr | | Reł | ooun | ds | | | | | | | |
| ## | Player | | | | FT-FTA | | Def | | PF | TP | A | то | Blk | Stil | Min |
| 00 | Fox, De'Aaron | * | 9-21 | 0-2 | 6-7 | 0 | 4 | 4 | 1 | 24 | 10 | 2 | 0 | 2 | 35 |
| 03 | Adebayo, Edrice | * | 6-11 | 0-2 | 1-3 | 4 | 3 | 7 | 5 | 13 | 1 | 0 | 0 | 0 | 19 |
| 03 | Monk, Malik | * | 18-28 | 8-12 | 3-5 | 4 | 0 | ó | 0 | 47 | 2 | 2 | 0 | 1 | 38 |
| 13 | Briscoe, Isaiah | * | 4-6 | 1-1 | 1-2 | 3 | 4 | 7 | 4 | 10 | 4 | 1 | 1 | 0 | 38 |
| 32 | Gabriel, Wenyen | * | 1-3 | 0-1 | 2-3 | 3 | 3 | 6 | 3 | 4 | 4 | 2 | 1 | 0 | 21 |
| 01 | Killeya-Jones, Sacha | | 0-0 | 0-0 | 0-0 | 0 | 0 | 0 | 1 | 0 | 0 | 0 | 0 | 0 | 1 |
| 15 | Humphries, Isaac | | 1-3 | 0-0 | 0-0 | 2 | 3 | 5 | 3 | 2 | 0 | 1 | 0 | 0 | 20 |
| 25 | Hawkins, Dominique | | 0-0 | 0-0 | 0-0 | 0 | 2 | 2 | 2 | 0 | 2 | 0 | 0 | 0 | 20 |
| 25 | Willis, Derek | | 1-2 | 1-2 | 0-0 | 0 | 2 | 1 | 2 | 3 | 2 | 1 | 0 | 1 | 19 |
| 35 | | | 1-2 | 1-2 | 0-0 | 3 | 4 | 7 | | 3 | 0 | 1 | 0 | - 1 | 19 |
| | Team Totals | | 40-74 | 10-18 | 12 21 | 3 15 | | 7 39 | 20 | 103 | 10 | 10 | 2 | 4 | 200 |
| | TOTAIS | | 40-74 | 10-18 | 13-21 | 15 | 24 | 34 | 20 | 103 | 19 | 10 | 2 | 4 | 200 |
| | % 1st Half: 22-41 53.7% | | half: 18 | | | | 0-74 | | | | | | | | eadball |
| | % 1st Half: 5-11 45.5% | | | -7 71.4 | | | 0-18 | | | | | | | R | ebounds 2 |
| FT | % 1st Half: 7-11 63.6% | 2nc | i half: 6- | 10 60.0 | 0% Gar | ne: 1 | 3-21 | 61 | .9% | | | | | | 2 |
| #7 | /6 North Carolina 10 | | 10-2 | | | | | | | | | | | | |
| <i>""</i> | | 0 - | Total | 3-Ptr | | Deb | ooun | | | | | | | | |
| | Diama | | | | FT-FTA | | | | 05 | TO | | то | | cul | |
| ## | Player | | | | | | Def | - | | TP | A | | Blk | Stl | Min |
| 00 | Nate Britt | | 0-3 | 0-1 | 0-0 | 0 | 0 | 0 | 1 | 0 | 1 | 1 | 1 | 0 | 14 |
| 02 | Joel Berry II | | 9-15 | 3-5 | 2-2 | 0 | 5 | 5 | 5 | 23 | 7 | 3 | 0 | 2 | 34 |
| 03 | Kennedy Meeks | | 5-7 | 0-0 | 2-3 | 2 | 5 | 7 | 5 | 12 | 0 | 2 | 1 | 0 | 20 |
| 04 | Isaiah Hicks | | 5-10 | 0-0 | 0-0 | 1 | 2 | 3 | 4 | 10 | 1 | 0 | 1 | 0 | 15 |
| 05 | Tony Bradley | | 1-5 | 0-0 | 6-6 | 2 | 2 | 4 | 3 | 8 | 1 | 0 | 1 | 0 | 15 |
| 14 | Brandon Robinson | | 0-1 | 0-0 | 0-0 | 0 | 1 | 1 | 1 | 0 | 0 | 0 | 0 | 0 | 7 |
| 21 | Seventh Woods | | 0-0 | 0-0 | 0-0 | 0 | 0 | 0 | 1 | 0 | 0 | 2 | 0 | 0 | 4 |
| 24 | Kenny Williams | | 1-2 | 0-1 | 0-0 | 1 | 2 | 3 | 1 | 2 | 5 | 0 | 1 | 0 | 34 |
| 32 | Luke Maye | | 4-6 | 2-3 | 1-2 | 1 | 2 | 3 | 0 | 11 | 0 | 1 | 0 | 1 | 21 |
| 44 | Justin Jackson | | 10-17 | 4-7 | 10-15 | 0 | 5 | 5 | 0 | 34 | 3 | 0 | 0 | 1 | 36 |
| | Team | | | | | 3 | 1 | 4 | 1 | | | | | | |
| | Totals | | 35-66 | 9-17 | 21-28 | 10 | 25 | 35 | 22 | 100 | 18 | 9 | 5 | 4 | 200 |
| 50 | % 1st Half: 17-32 53.1% | 200 | d half: 18 | -34 52.9 |)0/ Com | | 5-66 | E 2 | 00/ | | | | | | leadball |
| | % 1st Half: 3-7 42.9% | | | 10 60.0 | | | 9-17 | | .0% | | | | | | eadball |
| | % 1st Half: 14-19 73.7% | | | -9 77.8 | 3% Gar | ne: 2 | 1-28 | 75 | .0% | | | | | | 4 |
| | | | | | | | | | | | | | | | |
| | ials: Rodger Ayers, David H | | | | | | | | | | | | | | |
| | nical fouls: Kentucky-None. ndance: 19298 | #1/6 | North Ca | rolina-TE/ | AIVI. | | | | | | | | | | |
| | Classic Game Two | | | | | | | | | | | | | | |
| 000 | olassie dame me | | | | | | | | | | | | | | |
| Sco | re by periods | 1st | | otal | | | | | In | 0 | | 2nd | | st | |
| Ken | tucky | 56 | | 03 | | | Point UK | S | Pain 44 | | 00 | Chanc 8 | | eak R | Bench 5 |
| #7/ | 6 North Carolina | 51 | 49 1 | 00 | | | NC | | 44 | 1 | | 18 | | 5 | 100 |
| | | _ | | | | | | | | | | | | | |
| | FG - UK 2nd-00:22, NC 2nd-00 est lead - UK by 12 1st-07:39, | | 2 1ct 17.1 | 2 | | | | | | Score t Lead ch | | | | | |
| | ed for 32:41. NC led for 03:43. | Game | was tied f | 2. or 03:36. | | | | | L | Leau Cr | ange | u - 0 | ames | | |

#6/7 Kentucky 96, Hofstra 73 Dec. 11, 2016 | Brooklyn, N.Y.

| Hofstra 73 • 6-5 | | | | | | | | | | | | | |
|--|------------|--------------|--------|-------|------------|------|----------|-------------------|------|---------|------|--------|----------------|
| | Total | 3-Ptr | | Reb | ound | ds . | | | | | | | |
| ## Player | FG-FGA | FG-FGA | FT-FTA | Off I | Def 7 | Tot | PF | TP | Α | то | Blk | Stl | Min |
| 00 GREER, Ty f | 1-8 | 0-2 | 1-4 | 2 | 2 | 4 | 2 | 3 | 1 | 1 | 0 | 0 | 27 |
| 11 GUSTYS, Rokas f | 6-10 | 0-0 | 1-4 | 3 | 5 | 8 | 3 | 13 | 2 | 4 | 0 | 0 | 25 |
| 02 POWERS, Deron g | 4-15 | 1-5 | 9-11 | 1 | 4 | 5 | 2 | 18 | 5 | 2 | 0 | 0 | 38 |
| 05 PEMBERTON, Eli g | 1-6 | 1-3 | 1-2 | 2 | 0 | 2 | 5 | 4 | 1 | 1 | 0 | 0 | 24 |
| 14 BERNARDI, Brian g | 1-6 | 1-5 | 4-5 | 0 | 2 | 2 | 0 | 7 | 2 | 1 | 0 | 0 | 31 |
| 03 WRIGHT-FOREMAN, J | 4-9 | 1-3 | 5-6 | 0 | 4 | 4 | 1 | 14 | 0 | 1 | 0 | 0 | 17 |
| 24 ROBINSON, Jamall | 2-6 | 2-4 | 0-1 | 2 | 4 | 6 | 2 | 6 | 0 | 1 | 0 | 1 | 24 |
| 33 SABETY, Hunter | 1-2 | 0-0 | 2-4 | 3 | 4 | 7 | 4 | 4 | 1 | 2 | 1 | 0 | 10 |
| 44 WALKER, Andre | 2-3 | 0-0 | 0-0 | 1 | 0 | 1 | 1 | 4 | 0 | 1 | 0 | 0 | 4 |
| Team | | | | 5 | 1 | 6 | | | | | | | |
| Totals | 22-65 | 6-22 | 23-37 | 19 | 26 | 45 | 20 | 73 | 12 | 14 | 1 | 1 | 200 |
| | d half: 12 | | | ne: 2 | | | .8% | | | | | | eadball |
| | | 10 30.0 | | ne: 6 | | | .3% | | | | | R | ebounds 9,1 |
| FT % 1st Half: 10-16 62.5% 2n | d half: 13 | -21 61.9 | 9% Gar | ne: 2 | 3-37 | 62 | .2% | | | | | | A' I |
| Kentucky 96 • 9-1 | | | | | | | | | | | | | |
| | Total | 3-Ptr | | Reb | ound | ds. | | | | | | | |
| ## Player | | EG-EGA | FT-FTA | | Def | | PF | TP | А | то | Blk | StI | Min |
| 03 ADEBAYO, Edrice f | 7-10 | 0-0 | 0-1 | 1 | 6 | 7 | 2 | 14 | 1 | 1 | 2 | 0 | 25 |
| 35 WILLIS, Derek f | 3-7 | 2-4 | 0-0 | 2 | 6 | 8 | Õ | 8 | 2 | 0 | 1 | 2 | 23 |
| 00 FOX, De'Aaron g | 5-8 | 0-1 | 5-5 | 0 | 5 | 5 | 3 | 15 | 2 | 2 | 0 | o | 24 |
| 05 MONK, Malik g | 7-16 | 4-10 | 2-2 | 1 | 0 | 1 | 4 | 20 | 4 | 0 | 1 | 0 | 29 |
| 13 BRISCOE, Isaiah g | 8-11 | 1-2 | 2-5 | 1 | 1 | 2 | 3 | 19 | 6 | 3 | Ó | ō | 32 |
| 01 KILLEYA-JONES, Sacha | 2-4 | 0-0 | 0-0 | 2 | 0 | 2 | 3 | 4 | 0 | 0 | 2 | 1 | 9 |
| 11 MULDER, Mychal | 2-6 | 0-2 | 2-2 | 1 | 4 | 5 | 1 | 6 | 0 | 0 | 0 | 0 | 15 |
| 15 HUMPHRIES, Isaac | 1-4 | 0-0 | 1-4 | 1 | 2 | 3 | 2 | 3 | 1 | 0 | 2 | 0 | 13 |
| 20 CALIPARI, Brad | 0-1 | 0-1 | 0-0 | 0 | 0 | 0 | 2 | 0 | 0 | 0 | 0 | 0 | 3 |
| 25 HAWKINS, Dominique | 1-3 | 1-2 | 2-2 | 1 | 0 | 1 | 4 | 5 | 3 | 0 | 0 | 1 | 14 |
| 32 GABRIEL, Wenyen | 1-2 | 0-1 | 0-0 | 1 | 3 | 4 | 3 | 2 | 1 | 1 | 0 | 0 | 13 |
| Team | | | | 1 | 2 | 3 | | | | | | | |
| Totals | 37-72 | 8-23 | 14-21 | 12 | 29 | 41 | 27 | 96 | 20 | 7 | 8 | 4 | 200 |
| FG % 1st Half: 18-35 51.4% 2n | d half: 19 | -37 51.4 | 1% Gar | ne: 3 | 7-72 | 51 | 4% | | | | | г | eadball |
| | | 10 30.0 | | ne: 8 | | | .8% | | | | | | ebounds |
| FT % 1st Half: 7-11 63.6% 2n | d half: 7- | 10 70.0 |)% Gar | ne: 1 | 4-21 | 66 | .7% | | | | | | 3 |
| Officials: Jamie Luckie, Antinio Petty, | Lamar Sir | npson | | | | | | | | | | | |
| Technical fouls: Hofstra-None. Kentud | | | e. | | | | | | | | | | |
| Attendance: 7514 | | | | | | | | | | | | | |
| BROOKLYN HOOPS Winter Festival - 0 | ame Iwo | | | | | | | | | | | | |
| Score by periods 1st | 2nd To | otal | | | | | In | O | | 2nd | Fa | | |
| Hofstra 33 | 40 | 3 | | | Points | | Paint | T/ | | hano | | | Bench |
| Kentucky 48 | 48 9 | 96 | | | HOFS UK | HR I | 28 48 | 7 | | 24 7 | 1 | 4 4 | 28 20 |
| | | | | | | | | | | | | | |
| Last FG - HOFSTRA 2nd-00:32, UK 2nd-0 Largest lead - HOFSTRA None, UK by 31 2 | | | | | | | | core ti ead ch | | | | | |
| HOFSTRA led for 00:00. UK led for 39:33 | | s tied for C | 0:15. | | | | Le | au ul | unge | u - U | ands | | |

#10/11 Louisville 73, #6/5 Kentucky 70 Dec. 21, 2016 | Louisville, Ky.

| Kentucky 70 • 10-2 | | | | | | | | | | | | | | |
|---|------------|------------|---------------------------------|--------|-------------------------|--------------|----------|-------------------|------------------|--------|---------|-------|-----|--------------------------|
| | | Total | 3-Ptr | | Reb | oun | ds | | | | | | | |
| ## Player | | FG-FGA | FG-FGA | FT-FTA | Off | Def | Tot | PF | TP | А | то | Blk | StI | Min |
| 03 Adebayo, Edrice | f | 5-6 | 0-0 | 1-6 | 4 | 5 | 9 | 3 | 11 | 1 | 3 | 2 | 1 | 35 |
| 32 Gabriel, Wenyen | f | 0-2 | 0-1 | 2-2 | 3 | 4 | 7 | 3 | 2 | 0 | 0 | 2 | 1 | 12 |
| 00 Fox, De'Aaron | g | 7-15 | 1-3 | 6-10 | 0 | 2 | 2 | 3 | 21 | 3 | 4 | 0 | 2 | 34 |
| 05 Monk, Malik | g | 6-17 | 1-9 | 3-3 | 0 | 3 | 3 | 4 | 16 | 1 | 3 | 0 | 1 | 29 |
| 13 Briscoe, Isaiah | g | 1-5 | 0-0 | 6-6 | 0 | 5 | 5 | 4 | 8 | 3 | 1 | 0 | 1 | 31 |
| 11 Mulder, Mychal | | 2-4 | 2-3 | 0-0 | 0 | 0 | 0 | 0 | 6 | 0 | 0 | 0 | 0 | 9 |
| 15 Humphries, Isaac | | 0-0 | 0-0 | 0-0 | 0 | 0 | 0 | 1 | 0 | 0 | 0 | 0 | 0 | 5 |
| 25 Hawkins, Dominique | | 0-2 | 0-1 | 0-0 | 1 | 0 | 1 | 1 | 0 | 1 | 0 | 0 | 0 | 17 |
| 35 Willis, Derek | | 2-7 | 1-5 | 1-2 | 3 | 6 | 9 | 1 | 6 | 1 | 1 | 0 | 1 | 28 |
| Team | | | | | 0 | 0 | 0 | | | | 1 | | | |
| Totals | | 23-58 | 5-22 | 19-29 | 11 | 25 | 36 | 20 | 70 | 10 | 13 | 4 | 7 | 200 |
| FG % 1st Half: 13-33 39.4% 3FG % 1st Half: 3-12 25.0% FT % 1st Half: 11-13 84.6% #10/11 LOUISVILLE 73 | 2nd 2nd | 1 half: 8- | 10 20.0 16 50.0 | 0% Gar | ne: 2 ne: ! ne: 1 | 5-22 9-29 | 22 65 | .7% .7% .5% | | | | | | Deadball ebounds 6 |
| | | Total | 3-Ptr | | | oun | | | | | | | | |
| ## Player | | FG-FGA | FG-FGA | FT-FTA | Off | Def | Tot | | TP | Α | TO | Blk | Stl | Min |
| 10 JOHNSON, Jaylen | f | 7-11 | 0-0 | 0-1 | 3 | 3 | 6 | 3 | 14 | 0 | 1 | 1 | 1 | 26 |
| 22 ADEL, Deng | f | 5-10 | 2-3 | 6-6 | 1 | 5 | 6 | 4 | 18 | 2 | 1 | 0 | 1 | 37 |
| 12 MATHIANG, Mangok | С | 0-2 | 0-0 | 0-0 | 1 | 4 | 5 | 4 | 0 | 0 | 2 | 2 | 0 | 25 |
| 04 SNIDER, Quentin | g | 10-19 | 2-6 | 0-0 | 2 | 4 | 6 | 3 | 22 | 5 | 3 | 0 | 2 | 37 |
| 45 MITCHELL, Donovan | g | 3-12 | 2-5 | 5-7 | 0 | 4 | 4 | 3 | 13 | 1 | 4 | 0 | 0 | 28 |
| 00 KING, VJ | | 0-1 | 0-0 | 0-0 | 0 | 0 | 0 | 1 | 0 | 0 | 0 | 0 | 0 | 3 |
| 01 HICKS, Tony | | 0-0 | 0-0 | 0-0 | 0 | 2 | 2 | 0 | 0 | 0 | 0 | 0 | 0 | 3 |
| 13 SPALDING, Ray | | 1-2 | 0-0 | 4-4 | 2 | 5 | 7 | 3 | 6 | 1 | 1 | 0 | 0 | 13 |
| 14 MAHMOUD, Anas | | 0-1 | 0-0 | 0-0 | 2 | 1 | 3 | 1 | 0 | 1 | 2 | 2 | 0 | 16 |
| 23 LEVITCH, David | | 0-2 | 0-0 | 0-2 | 1 | 0 | 1 | 1 | 0 | 0 | 0 | 0 | 0 | 12 |
| Team | | 01.10 | | 45.00 | 0 | 0 | 0 | 0.0 | 70 | 10 | | - | | |
| Totals | | 26-60 | 6-14 | 15-20 | 12 | 28 | 40 | 23 | /3 | 10 | 14 | 5 | 4 | 200 |
| FG % 1st Half: 14-30 46.7% 3FG % 1st Half: 5-11 45.5% FT % 1st Half: 6-7 85.7% | 2nc | | -30 40.0 -3 33.3 -13 69.2 | 3% Gar | ne: 2 ne: 6 ne: 1 | 5-14 | 42 | .9% | | | | | | Deadball ebounds 2 |
| Officials: James Luckie, Roger A | | | | | | | | | | | | | | |
| Technical fouls: Kentucky-None. Attendance: 22783 | #10/ | 11 LOUIS | VILLE-No | ne. | | | | | | | | | | |
| Score by periods | 1st | 2nd To | otal | | | | | In | Of | f | 2nd | Fa | ist | |
| Kentucky | 40 | | 70 | | | Point | s | Paint | T/0 | эc | hand | e Bri | ak | Bench |
| #10/11 LOUISVILLE | 39 | 34 7 | 73 | | | UK LOU | | 32 34 | 13 | | 4 11 | | 2 | 12 |
| Last FG - UK 2nd-00:12, LOU 2nd-0 Largest lead - UK by 6 1st-13:06, L UK led for 12:15. LOU led for 19:38 | OU by | | | | | _00 | | S | core ti ad ch | ed - ' | 10 tir | nes. | - | Ŭ |



#8/8 Kentucky 99, Ole Miss 76 Dec. 29, 2016 | Oxford, Miss.

| Ker | ntucky 99 • 11-2 1-0 | SEC | ; | | | | | | | | | | | | |
|---------------------|---|---------------------|---------------------------------------|----------------------------------|--------|-----|------------------------|-----|-------------------|------------------|----|-------------|-----|----------|---------------------------|
| | | | Total | 3-Ptr | | Rel | boun | ds | | | | | | | |
| ## | Player | | FG-FGA | FG-FGA | FT-FTA | Off | Def | Tot | PF | TP | Α | TO | Blk | StI | Min |
| 03 | Adebayo, Edrice | f | 12-19 | 0-0 | 1-4 | 1 | 3 | 4 | 1 | 25 | 1 | 1 | 3 | 0 | 34 |
| 32 | Gabriel, Wenyen | f | 1-2 | 0-0 | 0-0 | 1 | 2 | 3 | 3 | 2 | 2 | 0 | 2 | 1 | 14 |
| 00 | Fox, De'Aaron | g | 3-10 | 0-2 | 1-3 | 0 | 5 | 5 | 2 | 7 | 7 | 1 | 0 | 3 | 23 |
| 05 | Monk, Malik | g | 11-16 | 5-7 | 7-8 | 2 | 4 | 6 | 2 | 34 | 1 | 1 | 0 | 3 | 35 |
| 13 | Briscoe, Isaiah | g | 6-14 | 1-1 | 6-6 | 3 | 7 | 10 | 2 | 19 | 11 | 2 | 0 | 1 | 36 |
| 01 | Killeya-Jones, Sacha | | 0-0 | 0-0 | 0-0 | 0 | 0 | 0 | 0 | 0 | 0 | 0 | 0 | 0 | 0+ |
| 11 | Mulder, Mychal | | 1-3 | 1-3 | 0-0 | 0 | 0 | 0 | 1 | 3 | 0 | 0 | 0 | 1 | 13 |
| 14 | Wynyard, Tai | | 0-0 | 0-0 | 0-0 | 0 | 0 | 0 | 1 | 0 | 0 | 0 | 0 | 0 | 2 |
| 15 | Humphries, Isaac | | 0-0 | 0-0 | 2-2 | 0 | 3 | 3 | 0 | 2 | 0 | 1 | 1 | 0 | 4 |
| 20 | Calipari, Brad | | 0-0 | 0-0 | 0-0 | 0 | 0 | 0 | 0 | 0 | 0 | 0 | 0 | 0 | 1 |
| 25 | Hawkins, Dominique | | 0-3 | 0-1 | 0-0 | 0 | 0 | 0 | 3 | 0 | 1 | 0 | 0 | 0 | 14 |
| 35 | Willis, Derek | | 3-7 | 1-4 | 0-1 | 2 | 7 | 9 | 2 | 7 | 1 | 1 | 2 | 0 | 24 |
| | Team | | | | | 2 | 0 | 2 | | | | 1 | | | |
| | Totals | | 37-74 | 8-18 | 17-24 | 11 | 31 | 42 | 17 | 99 | 24 | 8 | 8 | 9 | 200 |
| 3FG FT | % 1st Half: 24-39 61.5% % 1st Half: 5-8 62.5% % 1st Half: 7-10 70.0% Miss 76 • 9-4 0-1 SE | 2nc 2nc | | -35 37.1 -10 30.0 -14 71.4 | % Gan | ne: | 37-74 8-18 17-24 | 44 | .0% .4% .8% | | | | | | eadball ebounds 2,1 |
| | | | Total | 3-Ptr | | Rel | boun | ds | | | | | | | |
| ## | Player | | | FG-FGA | FT-FTA | | Def | | PF | тр | А | то | Blk | Stl | Min |
| 05 | Hymon, Marcanvis | f | 0-1 | 0-0 | 0-0 | 1 | 3 | 4 | 4 | 0 | 0 | 1 | 2 | 0 | 12 |
| 11 | Saiz.Sebastian | f | 7-17 | 3-7 | 6-6 | 3 | 10 | 13 | 4 | 23 | 2 | 6 | 0 | 0 | 36 |
| 01 | Burnett.Deandre | g | 7-15 | 0-3 | 5-6 | 0 | 2 | 2 | 2 | 19 | 6 | 3 | Ő | õ | 31 |
| 02 | Neal,Cullen | q | 0-1 | 0-1 | 0-0 | 0 | 3 | 3 | 3 | 0 | 1 | 4 | 0 | 0 | 17 |
| 03 | Davis, Terence | q | 3-13 | 1-4 | 0-0 | 3 | 2 | 5 | 4 | 7 | 1 | 0 | 1 | ŏ | 20 |
| 00 | Fitzpatrick-Dorsey,D | 5 | 0-1 | 0-0 | 0-0 | 0 | 0 | 0 | 0 | 0 | 0 | 0 | 0 | 0 | 5 |
| 04 | Tyree,Breein | | 2-3 | 0-1 | 0-0 | ŏ | 4 | 4 | 3 | 4 | 3 | 1 | ŏ | ŏ | 20 |
| 14 | Brooks, Rasheed | | 4-16 | 2-6 | 5-5 | 2 | 1 | 3 | 0 | 15 | 0 | 0 | 0 | 3 | 27 |
| 32 | Morris.Nate | | 0-0 | 0-0 | 0-0 | ō | 0 | Ō | Ō | 0 | Ō | Õ | Ō | Ō | 4 |
| | Furmanavicius, Justas | | 4-5 | 0-0 | 0-0 | 3 | 3 | 6 | 3 | 8 | 0 | 0 | 3 | 0 | 28 |
| | Team | | | | | 2 | 3 | 5 | | - | | | | | |
| | Totals | | 27-72 | 6-22 | 16-17 | 14 | 31 | 45 | 23 | 76 | 13 | 15 | 6 | 3 | 200 |
| 3FG FT Offici | % 1st Half: 14-41 34.1% % 1st Half: 2-10 20.0% % 1st Half: 9-9 100.0 ials: Joe Lindsay, Tony Hendonical fouls: Kentucky-None. | 2nc 2nc ersor | i half: 4- i half: 7 n, Ted Val | | % Gan | ne: | 27-72 6-22 16-17 | 27 | .5% .3% .1% | | | | | | 0eadball ebounds 0 |
| Atter | idance: 9086 | Ist | 2nd To | otal | | | | | In | 0 | | 2nd | | ist | |
| | | 50 | | 99 | | | Point UK | tS | Paint 58 | T/ 2 | | Chanc 14 | | ∋ak 0 | Bench 12 |
| Ole I | Miss | 39 | 37 7 | 16 | | | OM | | 38 | Ē | | 13 | | ō | 27 |
| Large | G - UK 2nd-02:05, OM 2nd-00: st lead - UK by 28 2nd-02:25, C d for 38:23. OM led for 00:23. C | M by | | | | | | | | core ti ad ch | | | | | |

#6/6 Kentucky 97, Arkansas 71 Jan. 7, 2017 | Lexington, Ky.

| Ark | (ansas 71 • 12-3, 1-2 | 2 | | | | | | | | | | | | | |
|---------------|---|------------|------------|--------------------------------|------------------|-------------------------|--------------|----------|-------------------|----------------|----|-------------|--------------|------------|----------------------------|
| | | | Total | 3-Ptr | | Ret | ound | ds | | | | | | | |
| ## | Player | | FG-FGA | FG-FGA | FT-FTA | Off | Def | Tot | PF | TP | Α | то | Blk | StI | Min |
| 05 | Cook, Arlando | f | 3-5 | 0-0 | 0-0 | 0 | 1 | 1 | 0 | 6 | 0 | 0 | 0 | 1 | 15 |
| 33 | Kingsley, Moses | f | 4-8 | 1-1 | 5-5 | 1 | 6 | 7 | 4 | 14 | 2 | 2 | 1 | 1 | 33 |
| 03 | Hannahs, Dusty | q | 2-12 | 0-5 | 2-2 | 0 | 1 | 1 | 4 | 6 | 2 | 0 | 0 | 0 | 22 |
| 04 | Macon, Daryl | q | 5-12 | 3-7 | 2-2 | 0 | 0 | 0 | 3 | 15 | 1 | 0 | 0 | 0 | 26 |
| 21 | Watkins, Manuale | q | 4-6 | 0-0 | 0-0 | 1 | 6 | 7 | 3 | 8 | 1 | 0 | 0 | 0 | 32 |
| 00 | Barford, Jaylen | | 6-9 | 0-1 | 2-3 | 3 | 1 | 4 | 4 | 14 | 0 | 5 | 0 | 0 | 17 |
| 01 | Thompson, Trey | | 0-2 | 0-0 | 4-4 | 1 | 3 | 4 | 4 | 4 | 2 | 0 | 2 | 1 | 20 |
| 02 | Bailey, Adrio | | 0-0 | 0-0 | 0-0 | 0 | 0 | 0 | 1 | 0 | 1 | 0 | 0 | 0 | 4 |
| 12 | Hazen, Brachen | | 0-0 | 0-0 | 0-0 | 0 | 0 | 0 | 0 | 0 | 0 | 0 | 0 | 0 | 1 |
| 13 | Thomas, Dustin | | 0-2 | 0-0 | 0-0 | 1 | 1 | 2 | 4 | 0 | 1 | 0 | 0 | 0 | 7 |
| 23 | Jones, CJ | | 0-0 | 0-0 | 0-0 | 0 | 0 | 0 | 0 | 0 | 0 | 0 | 0 | 0 | 1 |
| 31 | Beard, Anton | | 1-7 | 0-2 | 2-5 | 0 | 0 | 0 | 4 | 4 | 1 | 0 | 0 | 0 | 22 |
| | Team | | | | | 2 | 1 | 3 | | | | 1 | | | |
| | Totals | | 25-63 | 4-16 | 17-21 | 9 | 20 | 29 | 31 | 71 | 11 | 8 | 3 | 3 | 200 |
| 3FG FT | % 1st Half: 13-32 40.6% % 1st Half: 2-7 28.6% % 1st Half: 10-12 83.3% | 2nc 2nc | | -31 38.7 -9 22.2 -9 77.8 | % Gan | ne: 2 ne: 4 ne: 1 | 4-16 | 25 | .7% .0% .0% | | | | | | Deadball ebounds 2,1 |
| | | | Total | 3-Ptr | | Ret | ound | ds | | | | | | | |
| ## | Player | | FG-FGA | FG-FGA | FT-FTA | Off | Def | Tot | PF | TP | А | то | Blk | StI | Min |
| 03 | Adebayo, Edrice | f | 3-5 | 0-0 | 5-10 | 4 | 3 | 7 | 2 | 11 | 1 | 1 | 1 | 1 | 33 |
| 32 | Gabriel, Wenyen | f | 1-2 | 0-1 | 1-2 | 1 | 3 | 4 | 3 | 3 | 0 | 2 | 2 | Ó | 12 |
| 00 | Fox, De'Aaron | q | 10-16 | 0-2 | 7-7 | Ó | 6 | 6 | 2 | 27 | 6 | 2 | 0 | 1 | 36 |
| 05 | Monk, Malik | q | 4-10 | 0-5 | 4-6 | 1 | Ő | 1 | 4 | 12 | 3 | 1 | 0 | 1 | 27 |
| 13 | Briscoe, Isaiah | q | 4-11 | 0-1 | 7-9 | 3 | 5 | 8 | 2 | 15 | 1 | 2 | 0 | 0 | 36 |
| 01 | Killeya-Jones, Sacha | | 0-0 | 0-0 | 2-2 | 0 | 2 | 2 | 0 | 2 | 1 | 0 | 0 | 0 | 2 |
| 10 | David, Jonny | | 0-0 | 0-0 | 0-0 | 0 | 0 | 0 | 0 | 0 | 0 | 0 | 0 | 0 | 0+ |
| 11 | Mulder, Mychal | | 2-3 | 2-3 | 0-0 | 0 | 1 | 1 | 2 | 6 | 0 | 0 | 0 | 0 | 9 |
| 14 | Wynyard, Tai | | 0-0 | 0-0 | 0-0 | 0 | 0 | 0 | 0 | 0 | 0 | 0 | 0 | 0 | 2 |
| 15 | Humphries, Isaac | | 1-1 | 0-0 | 2-4 | 2 | 2 | 4 | 0 | 4 | 0 | 0 | 0 | 0 | 7 |
| 20 | Calipari, Brad | | 0-0 | 0-0 | 0-0 | 0 | 0 | 0 | 0 | 0 | 0 | 0 | 0 | 0 | 2 |
| 25 | Hawkins, Dominique | | 1-4 | 0-2 | 0-0 | 0 | 2 | 2 | 2 | 2 | 1 | 1 | 0 | 0 | 15 |
| 30 | Pulliam, Dillon | | 0-0 | 0-0 | 0-0 | 0 | 0 | 0 | 0 | 0 | 0 | 0 | 0 | 0 | 0+ |
| 35 | Willis, Derek | | 6-8 | 3-5 | 0-0 | 2 | 3 | 5 | 3 | 15 | 0 | 0 | 2 | 0 | 19 |
| | Team Totals | | 32-60 | 5-19 | 28-40 | 2 15 | 2 | 44 | 20 | 97 | 13 | 9 | 5 | 3 | 200 |
| 3FG | % 1st Half: 15-30 50.0% % 1st Half: 3-10 30.0% % 1st Half: 8-12 66.7% | 2nc | half: 17 | -30 56.7 -9 22.2 | '% Gan 2% Gan | ne: 3 | 2-60 5-19 | 53 26 | .3% | | | | 0 | [| Deadball ebound: 4,2 |
| Tech Atter | ials: Doug Shows, Terry Wy nical fouls: Arkansas-Barfor ndance: 24322 | d, Jay | len. Kenti | ucky-Fox, | De'Aaron | I. | | | | _ | | | _ | | |
| | re by periods | 1st | | otal | | | Point | \$ | In Paint | 0 T/ | | 2nd hanc | ⊢a e Bre | est eak | Bench |
| - | insas | 38 | | /1 | | | AR | | 32 | 1 | | 13 | · | 4 | 22 |
| Ken | tucky | 41 | 56 9 | 97 | | | UK | | 46 | 1 | | 21 | | 4 | 29 |
| Large | FG - AR 2nd-01:24, UK 2nd-00 est lead - AR by 4 1st-08:04, U d for 03:21. UK led for 36:20. | K by 2 | | | | | | | | ore t ad ch | | | es. times | | |

#6/6 Kentucky 100, Texas A&M 58 Jan. 3, 2017 | Lexington, Ky.

| Te | xas A&M 58 • 8-5, 0- | 2 | | | | | | | | | | | | |
|----------|--|---------|------------------------|------------|------------|-------|--------------------|--------------|---------|------|-------|-------|-----|--------------------|
| | | - | Total | 3-Ptr | | Reb | ounds | | | | | | | |
| ## | Player | | | FG-FGA | FT-FTA | | | PF | TP | А | то | Blk | StI | Min |
| 01 | Hogg, DJ | f | 1-7 | 1-3 | 0-0 | 1 | 3 4 | | 3 | 2 | 7 | 0 | 0 | 28 |
| 42 | Miller, Tavario | f | 1-2 | 0-0 | 1-2 | 1 | 2 3 | | 3 | 1 | 2 | 0 | 0 | 15 |
| 34 | Davis, Tyler | c | 4-6 | 0-0 | 5-6 | 1 | 1 2 | | 13 | 2 | 7 | 1 | ŏ | 24 |
| 03 | Gilder, Admon | g | 5-13 | 2-3 | 1-3 | 2 | 4 6 | | 13 | 2 | 1 | 0 | 2 | 29 |
| 12 | Collins, Chris | q | 2-3 | 1-1 | 0-0 | õ | 3 3 | | 5 | 1 | 3 | ŏ | õ | 22 |
| 02 | Vila, Eric | 9 | 0-0 | 0-0 | 2-2 | 1 | 0 1 | | 2 | 1 | 0 | 0 | Ō | 10 |
| 05 | Hampton, JC | | 1-3 | 1-2 | 0-0 | 0 | 0 0 | | 3 | 0 | 2 | Ő | Ő | 18 |
| 10 | Trocha-Morelos, Tonny | | 2-5 | 1-3 | 1-2 | 1 | 3 4 | | 6 | 2 | 1 | 2 | 0 | 26 |
| 23 | Smith, Caleb | | 1-2 | 0-1 | 0-0 | 0 | 0 0 | Ō | 2 | 0 | 0 | 0 | Ō | 7 |
| 33 | Carlton, Chase | | 0-0 | 0-0 | 0-0 | 0 | 1 1 | | 0 | 1 | 0 | 0 | 0 | 4 |
| 44 | Williams, Robert | | 4-6 | 0-0 | 0-2 | 0 | 2 2 | 1 | 8 | 0 | 0 | 4 | 0 | 17 |
| | Team | | | | | 2 | 0 2 | | - | | 2 | | - | |
| _ | Totals | | 21-47 | 6-13 | 10-17 | 9 | 19 28 | | 58 | 12 | 25 | 7 | 2 | 200 |
| 50 | 6 % 1st Half: 10-26 38.5% | 2 | i half: 11 | -21 52.4 | 0/ 0 | | 1 47 4 | 4.7% | | | | | | eadball |
| | % 1st Half: 10-26 38.5% % 1st Half: 3-6 50.0% | | | -21 52.4 | | ne: 2 | | 4.7% 6.2% | | | | | | ebounds |
| | % 1st Half: 4-8 50.0% | | | -7 42.7 | | | 0-17 5 | | | | | | R. | 4 |
| | 76 TSCHair. 4-6 50.07 | 2110 | | - 7 00.7 | 70 Oai | ic. i | 0-17 5 | 0.070 | | | | | | |
| Ke | ntucky 100 • 12-2, 2 | -0 | | | | | | | | | | | | |
| | 3 | | Total | 3-Ptr | | Reh | ounds | | | | | | | |
| ## | Player | | | FG-FGA | ET ETA | | Def Tot | PF | TP | А | то | DIL | StI | Min |
| | | | | | 2-2 | 1 | 2 3 | - | 10 | 1 | 2 | 3 | 3 | 23 |
| 03 | Adebayo, Edrice | f f | 4-6 | 0-0 1-2 | 2-2 | 2 | 2 3 | | 5 | 0 | 0 | 3 | 3 | 23 |
| 32 | Gabriel, Wenyen | | 5-9 | 0-1 | | 2 | 4 5 | | 5 15 | 6 | 3 | 0 | 2 | 23 |
| 00 | Fox, De'Aaron | g | 8-11 | 5-7 | 5-8 5-5 | 0 | 4 5 | | 26 | 0 | 3 | 0 | 2 | 28 |
| 05 | Monk, Malik | g | 5-9 | 3-3 | 0-0 | 1 | 0 1 | | 13 | 7 | 0 | 0 | 1 | 24 |
| 13 | Briscoe, Isaiah Killeya-Jones, Sacha | g | 1-3 | 0-0 | 0-0 | 2 | 0 1 | | 2 | 0 | 1 | 0 | 0 | 28 |
| 01 10 | David, Jonny | | 1-3 | 1-1 | 2-2 | 2 | 0 0 | | 2 | 0 | 0 | 0 | 0 | 2 |
| 11 | Mulder, Mychal | | 1-1 | 1-1 | 2-2 | 1 | 1 2 | | 5 | 0 | 1 | 0 | 0 | 2 |
| 14 | Wynyard, Tai | | 0-0 | 0-0 | 0-0 | 0 | 0 0 | | 0 | 0 | 0 | 0 | 0 | 4 |
| 14 | Humphries, Isaac | | 3-6 | 0-0 | 2-4 | 2 | 4 6 | | 8 | 1 | 0 | 0 | 0 | 13 |
| 20 | Calipari, Brad | | 0-1 | 0-0 | 0-0 | 1 | 0 1 | | 0 | 0 | 0 | 0 | 0 | 5 |
| 25 | Hawkins, Dominique | | 2-3 | 1-2 | 1-1 | 0 | 0 0 | | 6 | 1 | 0 | 0 | 2 | 20 |
| 30 | Pulliam, Dillon | | 0-0 | 0-0 | 0-0 | 0 | 0 0 | | 0 | Ö | 0 | 0 | õ | 20 |
| 35 | Willis, Derek | | 2-7 | 1-5 | 0-0 | 1 | 2 3 | | 5 | 0 | 1 | 0 | 1 | 14 |
| 55 | Team | | 2-1 | 1-5 | 0-0 | 1 | 1 2 | | 5 | 0 | | 0 | | 14 |
| | Totals | | 33-63 | 13-25 | 21-26 | 13 | 17 30 | | 100 | 16 | 9 | 3 | 10 | 200 |
| - | | | | | | | | | | | | | | |
| | % 1st Half: 17-30 56.7% % 1st Half: 5-9 55.6% | | ihalf: 16 ihalf: 8- | -33 48.5 | | | 3-63 5: 3-25 5: | | | | | | | eadball ebounds |
| | % 1st Half: 11-11 100.0 | | i half: 10 | | | | 3-25 5. 1-26 80 | | | | | | re | 3.3 |
| F 1 | 78 ISCHAIL 11-11 100.0 | 2110 | inan. io | -15 00.7 | 76 Gai | ie. z | 1-20 0 | J. 0 /0 | | | | | | |
| Offic | ials: Anthony Jordan, Karl H | less, E | Bryon Jarr | ett | | | | | | | | | | |
| | nnical fouls: Texas A&M-Non | e. Ker | ntucky-No | ne. | | | | | | | | | | |
| Atte | ndance: 23455 | | | | | | | | | | | | | |
| Sco | re by periods | 1st | 2nd Te | otal | | | | In | or | , | 2nd | Fa | et | |
| | as A&M | 27 | | 58 | | | Points | Paint | | | | e Bre | | Bench |
| | | 50 | | | | | TAMU | 28 | 2 | | 3 | | 2 | 21 |
| Ken | tucky | ວບ | 50 1 | 00 | | | UK | 34 | 35 | | 21 | 1 | 5 | 31 |
| Last | FG - TAMU 2nd-00:07, UK 2nd | .01.04 | | | | | | | core ti | - he | 1 tim | | | |
| | est lead - TAMU by 3 1st-19:17 | | | 1:06. | | | | | ead ch | | | | | |
| | J led for 00:41. UK led for 38:0 | | | | 9. | | | | | | | | | |

#6/6 Kentucky 87, Vanderbilt 81 Jan. 10, 2017 | Nashville, Tenn.

| | Jan | - | U , E | | IIIG | 2.11 | | IIC | •••• | | | | | | |
|------|---|------|--------------------------|-----------|--------|--------------|----------|------|----------|--------|------|---------|-------|----------|---------------|
| Ke | ntucky 87 • 14-2, 4-0 | SE | с | | | | | | | | | | | | |
| | 3 | | Total | 3-Ptr | | Rel | ooun | ds | | | | | | | |
| ## | Player | | FG-FGA | FG-FGA | FT-FTA | Off | Def | Tot | PF | TP | А | то | Blk | StI | Min |
| 03 | Adebayo, Edrice | f | 3-4 | 0-0 | 8-10 | 3 | 4 | 7 | 4 | 14 | 0 | 1 | 0 | 0 | 30 |
| 32 | Gabriel, Wenyen | f | 1-3 | 0-1 | 2-4 | 0 | 5 | 5 | 3 | 4 | 0 | 1 | 1 | 0 | 22 |
| 00 | Fox, De'Aaron | g | 11-17 | 0-1 | 0-0 | 0 | 5 | 5 | 4 | 22 | 2 | 1 | 0 | 1 | 25 |
| 05 | Monk, Malik | q | 6-15 | 1-4 | 5-6 | 0 | 1 | 1 | 3 | 18 | 1 | 0 | 0 | 1 | 29 |
| 13 | Briscoe, Isaiah | q | 10-18 | 0-1 | 3-4 | 2 | 5 | 7 | Ő | 23 | 5 | 1 | Õ | 0 | 39 |
| 11 | Mulder, Mychal | 9 | 1-3 | 0-2 | 0-0 | 0 | 2 | 2 | 2 | 2 | 0 | 1 | 0 | 0 | 16 |
| 15 | Humphries, Isaac | | 1-4 | 0-0 | 0-0 | 4 | 3 | 7 | 2 | 2 | 0 | 0 | 0 | 0 | 8 |
| 25 | Hawkins, Dominique | | 0-0 | 0-0 | 0-0 | 0 | 0 | 0 | 3 | 0 | 0 | 1 | 0 | 0 | 9 |
| 35 | Willis, Derek | | 1-3 | 0-0 | 0-0 | 1 | 2 | 3 | 2 | 2 | 0 | 0 | 0 | 0 | 22 |
| | Team | | | | | 0 | 3 | 3 | _ | | | | | - | |
| | Totals | | 34-67 | 1-9 | 18-24 | 10 | 30 | 40 | 23 | 87 | 8 | 6 | 1 | 2 | 200 |
| 1 | | | | | | | | | | 0.1 | 5 | 5 | • | | |
| | % 1st Half: 18-34 52.9% | | half: 16 | | | ne: 3 | | | .7% | | | | | | Deadbal |
| | % 1st Half: 1-5 20.0% % 1st Half: 8-10 80.0% | | i half: 0 I half: 10 | -4 0.0 | | ne: ne: 1 | 1-9 | | .1% | | | | | R | ebound 0,1 |
| | 76 TSCHAIL 8-10 80.076 | 2110 | i nan. To | -14 /1.4 | Jo Gai | ne. | 0=24 | / 3 | .076 | | | | | | |
| Va | nderbilt 81 • 8-8, 2-2 | SEC | 2 | | | | | | | | | | | | |
| | | | Total | 3-Ptr | | Rel | ooun | ds | | | | | | | |
| ## | Player | | FG-FGA | FG-FGA | FT-FTA | Off | Def | Tot | PF | TP | А | то | Blk | Stl | Min |
| 11 | ROBERSON, Jeff | f | 7-12 | 1-3 | 4-4 | 2 | 7 | 9 | 2 | 19 | 2 | 0 | 1 | 0 | 38 |
| 03 | KORNET, Luke | c | 5-11 | 3-7 | 3-3 | 1 | 7 | 8 | 4 | 16 | 1 | 0 | 0 | 1 | 32 |
| 01 | WILLIS, Payton | q | 1-2 | 0-1 | 2-2 | 0 | 1 | 1 | 4 | 4 | 0 | 1 | 0 | 1 | 11 |
| 05 | FISHER-DAVIS, Matthe | | 4-15 | 2-10 | 9-11 | 0 | 2 | 2 | 3 | 19 | 0 | 0 | 0 | 0 | 38 |
| 13 | LACHANCE, Riley | q | 6-11 | 2-6 | 5-8 | 0 | 6 | 6 | 0 | 19 | 4 | 4 | Ő | 0 | 32 |
| 02 | TOYE, Joe | 9 | 1-1 | 0-0 | 0-2 | 1 | 2 | 3 | 1 | 2 | 1 | 0 | 0 | 0 | 12 |
| 12 | BAPTISTE, Djery | | 0-0 | 0-0 | 0-2 | 0 | 1 | 1 | 4 | 0 | 0 | 1 | 0 | 0 | 6 |
| 15 | BROWN, Clevon | | 0-0 | 0-0 | 0-0 | 0 | 0 | 0 | 1 | 0 | 0 | 0 | 0 | 0 | 2 |
| 24 | CRESSLER, Nolan | | 1-6 | 0-2 | 0-0 | 1 | 3 | 4 | 1 | 2 | 2 | ŏ | 0 | 0 | 29 |
| 24 | Team | | 1-0 | 0-2 | 0-0 | 0 | 0 | 0 | | 2 | 2 | 1 | 0 | 0 | 21 |
| | Totals | | 25-58 | 8-29 | 23-32 | 5 | 29 | 34 | 20 | 81 | 10 | 7 | 1 | 2 | 200 |
| | 10(2)3 | | 25-50 | 0-27 | 23-32 | 5 | 27 | 541 | 20 | 01 | 10 | ' | | 21 | 200 |
| | % 1st Half: 12-28 42.9% | | half: 13 | | | ne: 2 | | | | | | | | | Deadbal |
| | % 1st Half: 4-15 26.7% % 1st Half: 13-17 76.5% | | i half: 4- I half: 10 | 14 28.6 | | ne: ne: 2 | | | .6% | | | | | R | ebound 6 |
| FI | % ISLHdll: 13-17 78.5% | 2110 | i naii: Tu | -15 00.7 | 70 Gdl | ne: 2 | 3-32 | . /1 | .970 | | | | | | 0 |
| | ials: Olandis Poole, Joe Linds | | | | | | | | | | | | | | |
| | inical fouls: Kentucky-None. \ | /and | erbilt-Nor | ne. | | | | | | | | | | | |
| Atte | ndance: 12707 | | | | | | | | | | | | | | |
| Sco | re by periods | 1st | 2nd To | otal | | | | | In | Of | f | 2nd | Fa | st | |
| | | 45 | | 37 | | | Poin | s | Paint | T/0 | o c | Chance | | | Bench |
| | | 41 | | 31 | | | UK VU | | 46 32 | 11 | | 9 4 | 2 | | 6 4 |
| un | | | | | | | vU | | 32 | 3 | | 4 | 4 | <u>-</u> | * |
| | FG - UK 2nd-00:32, VU 2nd-00: | | | | | | | | | ore ti | | | | | |
| | est lead - UK by 9 1st-17:19, VU ed for 33:23. VU led for 03:23. G | | | | | | | | Le | ad ch | ange | d - 8 t | imes. | | |
| UKI | ru iui 33:23. VU ied iui 03:23. G | ame | was ued r | 01 03:14. | | | | | | | | | | | |



#6/6 Kentucky 92, Auburn 72 Jan. 14, 2017 | Lexington, Ky.

| Aul | ourn 72 • 11-6, 1-4 | | | | | | | | | | | | | | |
|-------|---|------|--|---------------------|--------|-------|-------------------------------|-----|--------------|-------------------|----|-------------|-----|----------|----------------------------------|
| | | | Total | 3-Ptr | | Rel | boun | ds | | | | | | | |
| ## | Player | | FG-FGA | FG-FGA | FT-FTA | Off | Def | Tot | PF | TP | Α | то | Blk | StI | Min |
| 50 | Wiley, Austin | с | 3-4 | 0-0 | 0-0 | 2 | 1 | 3 | 5 | 6 | 0 | 1 | 0 | 0 | 12 |
| 01 | Harper, Jared | q | 3-7 | 1-3 | 1-2 | 0 | 0 | 0 | 3 | 8 | 1 | 3 | 0 | 0 | 25 |
| 04 | Dunans, T.J. | g | 10-20 | 2-3 | 1-2 | 0 | 2 | 2 | 4 | 23 | 1 | 3 | 0 | 1 | 36 |
| 05 | Heron, Mustapha | g | 4-11 | 1-2 | 2-6 | 0 | 3 | 3 | 3 | 11 | 1 | 2 | 0 | 0 | 26 |
| | Lang, TJ | g | 3-5 | 3-4 | 0-2 | 1 | 1 | 2 | 3 | 9 | 0 | 0 | 1 | 0 | 21 |
| | Spencer, Horace | 9 | 2-3 | 0-0 | 0-0 | 2 | 2 | 4 | 3 | 4 | Ő | 1 | 0 | 0 | 22 |
| 02 | Brown, Bryce | | 2-6 | 2-4 | 0-0 | 0 | 3 | 3 | 3 | 6 | 1 | 1 | 1 | 0 | 27 |
| | Smith, LaRon | | 0-0 | 0-0 | 0-0 | 0 | 2 | 2 | 3 | 0 | 1 | 1 | 0 | 0 | 9 |
| 24 | McLemore, Anfernee | | 1-2 | 0-0 | 0-0 | 1 | 2 | - 2 | 3 | 2 | 0 | 0 | 0 | 0 | 6 |
| | Johnson, Ronnie | | 1-4 | 0-0 | 1-3 | 1 | 0 | 1 | 1 | 3 | 3 | 1 | 0 | 0 | 16 |
| 30 | Team | | 1-4 | 0-0 | 1-5 | 2 | 3 | 5 | | 3 | 3 | | 0 | 0 | 10 |
| | Totals | | 29-62 | 9-16 | 5-15 | 2 | 19 | 28 | 31 | 72 | 8 | 13 | 2 | 1 | 200 |
| | Totals | | 29-62 | 9-10 | 5-15 | 9 | 19 | 28 | 31 | 12 | 8 | 13 | 2 | 1 | 200 |
| | % 1st Half: 1-2 50.0% | 2nc | i half: 4- | 13 30.8 | 3% Gan | ne: | 5-15 | 33 | 8.3% | | | | | | 5 |
| | | | Total | 3-Ptr | | Rel | boun | ds | | | | | | | |
| ## | Player | | FG-FGA | FG-FGA | FT-FTA | Off | Def | Tot | PF | TP | А | то | Blk | StI | Min |
| | Adebayo, Edrice | f | 4-5 | 0-0 | 7-11 | 2 | 6 | 8 | 2 | 15 | 0 | 3 | 3 | 0 | 35 |
| | Gabriel, Wenyen | f | 2-8 | 2-3 | 0-4 | 5 | 11 | 16 | 3 | 6 | 0 | 0 | 2 | 1 | 29 |
| | Fox, De'Aaron | 9 | 6-11 | 1-2 | 0-4 | 1 | 3 | 4 | 5 | 13 | 5 | 1 | 0 | 1 | 27 |
| 05 | Monk, Malik | q | 8-14 | 4-8 | 4-4 | 0 | 1 | 1 | 0 | 24 | 6 | 1 | 1 | 0 | 36 |
| | Briscoe, Isaiah | g | 4-6 | 2-2 | 0-4 | 1 | 2 | 3 | 4 | 10 | 5 | 4 | 0 | 1 | 25 |
| | Mulder, Mychal | 9 | 3-5 | 1-3 | 5-5 | 0 | 1 | 1 | 1 | 12 | 2 | 1 | 0 | 0 | 15 |
| | Humphries, Isaac | | 2-2 | 0-0 | 0-0 | 1 | 0 | 1 | 1 | 4 | 2 | 1 | 0 | 0 | 5 |
| | | | 2-2 | 1-1 | 1-2 | 0 | 1 | 1 | 1 | 4 | 1 | 1 | 0 | 0 | 5 19 |
| | Hawkins, Dominique | | | | | - | | | | | | | - | - | 9 |
| 35 | Willis, Derek | | 1-3 | 0-0 | 0-0 | 0 | 2 | 2 | 1 | 2 | 0 | 1 | 0 | 0 | 9 |
| | Team | | | | | 2 | 1 | 3 | | | | | | | |
| 3FG | Solution Solution | 2nc | 32-56 half: 14 half: 3 half: 10 | -25 56.0 -7 42.9 | % Gan | ne: 1 | 28 32-56 11-19 17-32 | 57 | 7.1% 7.9% | 92 | 19 | 13 | 6 | | 200 Deadbal bebound 8,1 |
| Tech | ials: Karl Hess, Terry Oglesby nical fouls: Auburn-None. Ke ndance: 24372 | | | | | | | | | | | | | | |
| | | 1st | | otal | | | | | In | 0 | | 2nd | | st | |
| Aub | | 39 | | 2 | | | Point AU | ts | Paint 38 | T/ 1 | | hance 14 | | eak 2 | Bench 15 |
| Kent | tucky ! | 51 | 41 9 | 92 | | | UK | | 36 | 1 | | 10 | | 2 | 24 |
| Large | FG - AU 2nd-04:28, UK 2nd-01:4 ist lead - AU by 3 1st-15:12, UK d for 02:23. UK led for 36:54. G | by 2 | | | | | | | | core ti ead ch | | | | - | |

#5/5 Kentucky 85, #24/24 South Carolina 69 Jan. 21, 2017 | Lexington, Ky.

| | | · · | | | | | | | - 1 | _ | | | | |
|--|------------------------------------|-------------------------|-----------------------|------------------|-------------------------|----------|----|----------|-------------------|-------------|-------------|-------|-----|-------------------------|
| #24/24 South Carol | ina 69 | 15-4. | 5-1 | | | | | | | | | | | |
| | | Total | 3-Ptr | | Pot | ooun | de | | | | | | | |
| Discourse | | | FG-FGA | | | Def | | PF | тр | | то | DII. | cul | 1.41-2 |
| ## Player | | | | | | | | | | | | Blk | | Min |
| 21 Kotsar, Maik | f | 2-2 | 0-0 | 0-0 | 0 | 1 | 1 | 4 | 4 | 1 | 1 | 0 | 1 | 16 |
| 30 Silva, Chris | f | 1-2 | 0-0 | 1-2 | 1 | 3 | 4 | 4 | 3 | 0 | 3 | 0 | 0 | 9 |
| oo Thornwell, Sindariu | JS g | 9-23 | 2-6 | 14-15 | 3 | 3 | 6 | 2 | 34 | 1 | 3 | 1 | 1 | 37 |
| 04 Felder, Rakym | g | 1-6 | 0-3 | 1-2 | 0 | 3 | 3 | 2 | 3 | 1 | 4 | 0 | 0 | 19 |
| 10 Notice, Duane | g | 2-7 | 0-4 | 0-0 | 1 | 0 | 1 | 1 | 4 | 4 | 1 | 0 | 1 | 37 |
| D2 Gravett, Hassani | | 3-4 | 1-1 | 0-0 | 0 | 1 | 1 | 4 | 7 | 0 | 1 | 0 | 1 | 12 |
| 5 Blanton, Temarcus | | 5-6 | 2-2 | 0-0 | 1 | 0 | 1 | 0 | 12 | 0 | 0 | 0 | 1 | 9 |
| 20 Mckie, Justin | | 1-7 | 0-4 | 0-0 | 1 | 2 | 3 | 4 | 2 | 4 | 0 | 0 | 0 | 33 |
| 23 Hinson, Evan | | 0-0 | 0-0 | 0-0 | 0 | 0 | 0 | 0 | 0 | 0 | 0 | 0 | 0 | 1 |
| 24 Keita, Sedee | | 0-1 | 0-0 | 0-0 | 2 | 1 | 3 | 2 | 0 | 0 | 0 | 0 | 2 | 17 |
| Holliman, Jarrell | | 0-0 | 0-0 | 0-0 | 0 | 0 | 0 | 3 | 0 | 0 | 0 | 0 | 0 | 10 |
| Team | | | | | 2 | 2 | 4 | | | | | | | |
| Totals | | 24-58 | 5-20 | 16-19 | 11 | 16 | 27 | 26 | 69 | 11 | 13 | 1 | 7 | 200 |
| FG % 1st Half: 13-25 52 | | i half: 11 | | | ne: 2 | | | | | | | | | eadball |
| FT % 1st Half: 10-12 83 Kentucky 85 • 17-2, | | d half: 6 | 3-Ptr | '% Gan | ne: 1 Poł | 00-19 | | .2% | | | | | | 2,1 |
| - Diovor | | | FG-FGA | | | Def | | PF | тр | | то | Blk | StI | Min |
| Player | | | | | | | | | _ | | | | | |
| 3 Adebayo, Edrice | f | 5-6 | 0-0 | 8-12 | 2 | 1 | 3 | 4 | 18 | 1 | 1 | 0 | 2 | 29 |
| Gabriel, Wenyen | f | 4-9 | 3-8 | 0-0 | 1 | 4 | 5 | 1 | 11 | 2 | 0 | 1 | 1 | 27 |
| o Fox, De'Aaron | g | 3-3 | 0-0 | 0-1 | 0 | 1 | 1 | 0 | 6 | 1 | 0 | 0 | 0 | 8 |
| 5 Monk, Malik | g | 9-14 | 4-7 | 5-6 | 0 | 3 | 3 | 0 | 27 | 1 | 4 | 1 | 2 | 36 |
| 3 Briscoe, Isaiah | g | 0-2 | 0-1 | 0-0 | 1 | 2 | 3 | 4 | 0 | 4 | 7 | 0 | 0 | 29 |
| Milleya-Jones, Sach | na | 0-0 | 0-0 | 0-0 | 0 | 0 | 0 | 0 | 0 | 0 | 0 | 0 | 0 | 2 |
| 4 Wynyard, Tai | | 0-0 | 0-0 | 0-0 | 0 | 0 | 0 | 0 | 0 | 0 | 0 | 0 | 0 | 1 |
| 5 Humphries, Isaac | | 2-2 | 0-0 | 2-2 | 2 | 2 | 4 | 3 | 6 | 0 | 1 | 2 | 0 | 10 |
| o Calipari, Brad | | 0-0 | 0-0 | 0-0 | 0 | 0 | 0 | 0 | 0 | 0 | 0 | 0 | 0 | 1 |
| 15 Hawkins, Dominiques | le | 1-4 | 0-1 | 3-3 | 0 | 3 | 3 | 4 | 5 | 7 | 2 | 0 | 1 | 28 |
| 35 Willis, Derek | | 4-8 | 1-3 | 3-4 | 1 | 6 | 7 | 0 | 12 | 1 | 2 | 1 | 0 | 29 |
| Team | | | | | 1 | 2 | 3 | | | | | | | |
| Totals | | 28-48 | 8-20 | 21-28 | 8 | 24 | 32 | 16 | 85 | 17 | 17 | 5 | 6 | 200 |
| FT % 1st Half: 8-9 88 Officials: Karl Hess, Ron Gro | 1.7% 2nd 3.9% 2nd bover, Chu | d half: 13 ick Jones | I-8 37.5 I-19 68.4 | 6% Gar 1% Gar | ne: 2 ne: 1 ne: 2 | 8-20 | 40 | .0% | | | | | | eadball ebounds 2 |
| echnical fouls: #24/24 Sou Attendance: 24389 Score by periods | 1st | | tal | None. | | | | In | Of | ŕ | 2nd | Fa | ast | |
| #24/24 South Carolina | 38 | | 59 | | | Point | s | Paint | T/(| D C | hanc | e Bre | eak | Bench |
| Kentucky | 47 | | 35 | | | SC UK | | 38 36 | 18 | | 14 | | 2 | 21 23 |
| Last FG - SC 2nd-00:14, UK 2r Last FG - SC 2nd-00:14, UK 2r Largest lead - SC None, UK by SC led for 00:00. UK led for 39 | d-01:27. 23 2nd-01: | 27. | | | | UK | | s | core ti ead ch | - ed - (| , D time | es. | - | 23 |

#5/5 Kentucky 88, Mississippi State 81 Jan. 17, 2017 | Starkville, Miss.

| | | _ | | | | | | | - ' - | _ | | _ | | | |
|----------|--|-------|-------------|--------------------|------------|-------|--------------|------|-------------|-------------------|------|------------|------|----------|--------------|
| Ke | ntucky 88 • 16-2, 6-0 |) | | | | | | | | | | | | | |
| | | | Total | 3-Ptr | | | ound | · • | | | | | | | |
| ## | Player | | | FG-FGA | FT-FTA | | Def T | | PF | TP | Α | | Blk | | Min |
| 03 | Edrice Adebayo | f | 2-2 | 0-0 | 1-2 | 1 | 3 | 4 | 4 | 5 | 1 | 3 | 2 | 0 | 20 |
| 32 | Wenyen Gabriel | f | 5-5 | 3-3 | 0-1 | 3 | 5 | 8 | 3 | 13 | 2 | 1 | 3 | 1 | 20 |
| 00 | De'Aaron Fox | g | 8-15 | 0-3 | 5-9 | 0 | 5 | 5 | 0 | 21 | 5 | 3 | 0 | 1 | 36 |
| 05 | Malik Monk | g | 5-14 | 0-3 | 4-6 | 0 | 3 | 3 | 1 | 14 | 4 | 5 | 0 | 1 | 34 |
| 13 | Isaiah Briscoe | g | 4-14 | 0-3 | 4-4 | 2 | 2 | 4 | 4 | 12 | 3 | 2 | 0 | 2 | 31 |
| 01 | Sacha Killeya-Jones | | 0-0 | 0-0 | 0-0 | 0 | 0 | 0 | 2 | 0 | 0 | 0 | 0 | 0 | 1 |
| 11 | Mychal Mulder | | 0-1 | 0-1 | 0-0 | 0 | 1 | 1 | 0 | 0 | 1 | 0 | 0 | 0 | 5 |
| 14 | Tai Wynyard | | 0-0 | 0-0 | 1-2 | 1 | 0 | 1 | 1 | 1 | 0 | 0 | 1 | 0 | 5 |
| 15 | Isaac Humphries | | 2-5 | 0-0 | 0-0 | 2 | 0 | 2 | 5 | 4 | 0 | 0 | 0 | 0 | 10 |
| 25 | Dominique Hawkins | | 2-3 | 1-1 | 0-0 | 2 | 0 | 2 | 1 | 5 | 0 | 0 | 0 | 0 | 16 |
| 35 | Derek Willis | | 5-6 | 3-4 | 0-0 | 0 | 5 | 5 | 3 | 13 | 0 | 2 | 0 | 0 | 22 |
| _ | Team | | 00.45 | 7.40 | 45.04 | 2 | 1 | 3 | | | | | | - | |
| | Totals | | 33-65 | 7-18 | 15-24 | 13 | 25 3 | 38 | 24 | 88 | 16 | 16 | 6 | 5 | 200 |
| FG | % 1st Half: 18-34 52.9% | 2n | d half: 15 | -31 48.4 | % Gan | ne: 3 | 3-65 | 50. | .8% | | | | | D | eadball |
| | % 1st Half: 4-8 50.0% | | | 10 30.0 | | | 7-18 | | .9% | | | | | R | ebounds |
| FT | % 1st Half: 6-10 60.0% | 2n | d half: 9 | 14 64.3 | 3% Gan | ne: 1 | 5-24 | 62. | .5% | | | | | | 5 |
| Mia | sissippi State 81 • 1 | 2-5 | 3-2 | | | | | | | | | | | | |
| IVITS | salsalppi state of + i | 2-5 | | 3-Ptr | | Dele | ound | | | | | | | | |
| | Discos | | Total | | FT-FTA | | | - I. | DE | ты | | то | БШ. | cul | |
| ## | Player | | | | 1-4 | | Def T | | PF | TP 7 | A | | Blk | Stl | Min |
| 34 | Schnider Herard | f | 3-4 | 0-0 | | 2 | 3 | 5 | 5 | | 0 | 3 | 0 | 0 | 11 |
| 35 | Aric Holman | f | 3-7 9-16 | 0-0 2-5 | 0-0 | 3 | 1 | 4 | 3 | 6 25 | 2 | 2 | 2 | | 29 35 |
| 01 04 | Lamar Peters | g | 9-16 | 2-5 | 0-2 | 2 | 6 | 8 | 3 | 13 | 2 | 5 | 1 | 0 | 35 |
| 04 | Mario Kegler Q Weatherspoon | g | 6-10 | 1-5 | 2-4 | 2 | 2 | 3 | 5 | 15 | 2 | 2 | 0 | 4 | 27 |
| 02 | Eli Wright | g | 1-2 | 0-0 | 0-0 | 0 | 0 | 0 | 2 | 2 | 0 | 0 | 0 | 4 | 27 |
| 02 | Xavian Stapleton | | 3-7 | 1-4 | 2-2 | 0 | 0 | 0 | 2 | 9 | 0 | 3 | 0 | 1 | 17 |
| 15 | IJ Ready | | 1-1 | 0-0 | 2-2 | 0 | 0 | 0 | 0 | 4 | 1 | 0 | 0 | 0 | 29 |
| 23 | Tyson Carter | | 0-0 | 0-0 | 0-0 | 0 | 1 | 1 | 0 | 0 | 1 | 0 | 0 | 0 | 29 |
| 45 | E.J. Datcher | | 0-0 | 0-0 | 0-0 | 0 | 0 | o | 2 | 0 | 0 | 0 | 0 | 2 | 5 |
| 40 | Team | | 0-0 | 0-0 | 0-0 | 0 | 4 | 4 | 2 | 0 | 0 | 1 | 0 | - 2 | 5 |
| | Totals | | 32-59 | 5-17 | 12-22 | 9 | | 32 | 28 | 81 | 10 | 19 | 3 | 10 | 200 |
| | Totals | | 32-37 | 5-17 | 12-22 | 7 | | | | 011 | 10 | 17 | 5 | 101 | 200 |
| | % 1st Half: 14-27 51.9% | | d half: 18 | | | ne: 3 | | | .2% | | | | | | eadball |
| | % 1st Half: 2-8 25.0% % 1st Half: 4-8 50.0% | | | -9 33.3 14 57.1 | | | 5-17 2-22 | | .4% | | | | | ĸ | ebounds 3 |
| | 76 TSCHAIL 4-0 50.076 | 210 | a nan. o | .14 57.1 | 70 Gan | ic. i | 2-22 | 54. | . 5 70 | | | | | | |
| | ials: Ted Valentine, Byron Ja | | | | | | | | | | | | | | |
| | nical fouls: Kentucky-Isaiah therspoon: Aric Holman. | Briso | oe; TEAM | . Mississip | opi State- | 2 | | | | | | | | | |
| | ndance: 9768 | | | | | | | | | | | | | | |
| 71110 | | | | | | | | | | | | | | | |
| Sco | re by periods | 1st | 2nd To | otal | | | | | In | Of | | 2nd | | ast | |
| Ken | tucky | 46 | | 38 | | | Points UK | | Paint 42 | T/0 24 | | hanc 12 | | eak 6 | Bench 23 |
| Miss | sissippi State | 34 | 47 8 | 31 | | | MS | | 42 54 | 23 | | 13 | | 10 | 15 |
| . – | | | | | | | | | _ | | | | | | |
| | FG - UK 2nd-00:57, MS 2nd-00 est lead - UK by 18 2nd-12:54. | | 200 | | | | | | | core ti ead ch | | | | | |
| | ed for 38:28. MS led for 00:00. | | | or 01:32. | | | | | Le | au ch | anye | u - U | ames | - | |
| | | | | | | | | | | | | | | | |

Tennessee 82, #4/4 Kentucky 80 Jan. 24, 2017 | Knoxville, Tenn.

Kentucky 80 • 17-3, 7-1 SEC Total 3-Ptr Rebounds FG-FGA FG-FGA FT-FTA Off Def Tot PF ## Plaver TP A TO Blk Stl Min Adebayo, Edrice 1 4 5 0 9 9 0 2 0 2 0 7-8 0-0 7-8 3 21 34 3 3 2 17 32 Gabriel, Wenyen 1-6 0-3 0-2 1 2 28 2 2 0 2 1 2 2 0 1 4-9 7-8 0 4 4 25 Fox, De'Aaron 2-2 0 0 0 g 13 Briscoe, Isaiah 3 11 14 2 11 0 3 3 2 25 0 0 0 1 0 5-12 1-2 0-0 5 34 Monk, Malik 7-19 4 5 0 37 3-13 8-10 g 0000 15 Humphries, Isaac 0-0 0-0 0-0 0 0 0 5 0 1 4 3 2 0 3 4 15 0 0 0 0 2 2 25 Hawkins, Dominique 0-1 0-1 0-0 1 35 Willis, Derek 1-5 0-3 2-3 22 Team 0 1 Totals 25-60 6-24 24-31 8 32 40 20 80 14 14 7 4 200 FG % 1st Half: 11-32 34.4% 2nd half: 14-28 50.0% Game: 25-60 41.7% 3FG % 1st Half: 2-13 15.4% 2nd half: 4-11 36.4% Game: 6-24 25.0% FT % 1st Half: 10-15 6/7% 2nd half: 14-16 87.5% Game: 2-24.31 77.4% Deadh Rebound 2 Tennessee 82 • 11-9, 4-4 SEC Total 3-Ptr Rebounds FG-FGA FG-FGA FT-FTA Off Def Tot PF TP A TO Blk Stl Min 0 0 0 0 3 ## Player 11 Alexander, Kyle 1 0 0-2 0-0 0-0 0 1 1 6 0 4 3 0 1 0 0 2 0 0 1 28 2 Williams, Grant 5-8 0-0 2 4 4 13 3-6 6 0 2 2 0 1 1 2 22 Bone, Jordan 1-7 0-1 0-0 2 5 9 9 23 Bowden, Jordan 2-7 1-2 0-0 1 26 6 7 2 Hubbs III, Robert 9-14 0-0 7-10 1 7 2 25 2 0 0 1 36 3 1 Turner, Lamonte 2-6 2-4 0 7 3 3 0 0 22 4-6 10 0 0 3 4 2 2 6 7 0-0 1-1 0 1 0 0 3 0 Parker, Kwe 0-0 0-0 0 0 8 1 0 1 3 12 1-1 3 3 23 21 Evans, Lew 3-4 25 Phillips, Shembari5 Schofield, Admiral 2-3 0-0 0-0 0 3 4 0 1 0 2 10 6-13 1-2 2-4 1 3 15 1 2 0 0 27 Team 0 2 30-64 5-10 17-27 32 39 22 82 18 9 8 200 Totals 4 FG % 1st Half: 14-34 41.2% 2nd half: 16-30 53.3% Game: 30-64 46.9% 3FG % 1st Half: 4-6 66.7% 2nd half: 1.4 25.0% Game: 5-10 50.0% FT % 1st Half: 7-10 70.0% 2nd half: 10-17 58.8% Game: 17-27 63.0% Deadba Rebound 5 Officials: Joe Lindsay, Olandis Poole, Roger Ayers Technical fouls: Kentucky-None. Tennessee-None. Attendance: 19349 Score by periods 1st 2nd Total Off 2nd Fast T/O Chance Break Bench 14 14 9 4 19 8 10 37 Points Paint UK 28 UT 42 Kentucky 34 46 **80** Tennessee 39 43 82 Last FG - UK 2nd-00:01, UT 2nd-00:14. Largest lead - UK by 6 1st-16:54, UT by 11 2nd-12:49. UK led for 06:52. UT led for 29:50. Game was tied for 03:14. Score tied - 6 times. Lead changed - 5 times.

5



#2/1 Kansas 79, #4/4 Kentucky 73 Jan. 28, 2017 | Lexington, Ky.

| | | | Total | 3-Ptr | | Reb | oun | ds . | | | | | | | |
|---|---|--|--|---|---|---|---|--|--|---|--|---|---|---|--|
| ## | Player | | FG-FGA | FG-FGA | FT-FTA | Off | Def | Tot | PF | ΤP | Α | TO | Blk | StI | Min |
| 33 | Lucas, Landen | С | 6-6 | 0-0 | 1-1 | 3 | 2 | 5 | 5 | 13 | 0 | 0 | 1 | 1 | 27 |
| 00 | Mason III, Frank | g | 9-18 | 1-4 | 2-5 | 0 | 3 | 3 | 0 | 21 | 4 | 4 | 0 | 2 | 37 |
| 04 | Graham, Devonte' | g | 4-11 | 2-7 | 2-2 | 2 | 5 | 7 | 2 | 12 | 1 | 5 | 0 | 1 | 37 |
| 10 | Mykhailiuk, Svi | g | 2-6 | 0-2 | 4-6 | 1 | 1 | 2 | 2 | 8 | 1 | 0 | 0 | 0 | 28 |
| 11 | Jackson, Josh | g | 9-17 | 2-5 | 0-2 | 2 | 8 | 10 | 1 | 20 | 3 | 2 | 0 | 2 | 39 |
| 02 | Vick, Lagerald | | 1-4 | 0-1 | 0-0 | 0 | 3 | 3 | 1 | 2 | 0 | 0 | 0 | 2 | 18 |
| 22 | Coleby, Dwight | | 1-1 | 0-0 | 1-2 | 0 | 1 | 1 | 4 | 3 | 0 | 0 | 0 | 1 | 10 |
| 44 | Lightfoot, Mitch | | 0-1 | 0-0 | 0-0 | 1 | 0 | 1 | 0 | 0 | 0 | 1 | 1 | 0 | 4 |
| | Team | | | | | 1 | 1 | 2 | | | | | | | |
| | Totals | | 32-64 | 5-19 | 10-18 | 10 | 24 | 34 | 15 | 79 | 9 | 12 | 2 | 9 | 200 |
| FT | % 1st Half: 0-8 0.0% % 1st Half: 3-6 50.0% htucky 73 • 17-4, 7-1 | 2nd | i half: 7- | 11 45.5 12 58.3 | | ne: ! ne: 1 | 0-18 | 55 | .3% .6% | | | | | ĸ | ebound 2 |
| | | | Total | 3-Ptr | | Reb | oun | ds . | | | | | | | |
| | Player | | EG-EGA | FG-FGA | FT-FTA | Off | Def | Tot | PF | TP | Α | ΤO | Blk | StI | Min |
| ## | | | | | | OIL | | | | 1 1 | A | 10 | DIK | | |
| | Adebayo, Edrice | f | 3-7 | 0-0 | 4-10 | 4 | 4 | 8 | 4 | 10 | 3 | 4 | 1 | 2 | 37 |
| 03 | | f f | | | | | 4 | 8 2 | | | 3 0 | 4 1 | | | 37 14 |
| 03 32 | Adebayo, Edrice | | 3-7 | 0-0 | 4-10 | 4 | 4 2 2 | 8 2 2 | 4 1 3 | 10 0 10 | 3 0 2 | 4 1 5 | 1 | 2 1 2 | |
| 03 32 00 | Adebayo, Edrice Gabriel, Wenyen | f | 3-7 0-3 | 0-0 0-3 | 4-10 0-0 | 4 0 | 4 2 2 3 | 8 2 2 4 | 4 1 3 2 | 10 0 | 3 0 | 4 1 | 1 0 | 2 1 | 14 |
| 03 32 00 05 | Adebayo, Edrice Gabriel, Wenyen Fox, De'Aaron | f | 3-7 0-3 5-12 | 0-0 0-3 0-2 | 4-10 0-0 0-0 | 4 0 0 | 4 2 2 3 5 | 8 2 2 4 8 | 4 1 3 2 3 | 10 0 10 | 3 0 2 | 4 1 5 | 1 0 0 | 2 1 2 0 | 14 38 |
| 03 32 00 05 13 | Adebayo, Edrice Gabriel, Wenyen Fox, De'Aaron Monk, Malik | f g g | 3-7 0-3 5-12 6-13 | 0-0 0-3 0-2 2-6 | 4-10 0-0 0-0 4-5 | 4 0 0 | 4 2 3 5 0 | 8 2 2 4 | 4 1 3 2 | 10 0 10 18 | 3 0 2 2 | 4 1 5 2 | 1 0 0 | 2 1 2 0 | 14 38 39 |
| 03 32 00 05 13 15 | Adebayo, Edrice Gabriel, Wenyen Fox, De'Aaron Monk, Malik Briscoe, Isaiah | f g g | 3-7 0-3 5-12 6-13 4-9 | 0-0 0-3 0-2 2-6 1-2 | 4-10 0-0 0-0 4-5 3-4 | 4 0 0 1 3 | 4 2 2 3 5 | 8 2 2 4 8 | 4 1 3 2 3 2 1 | 10 0 10 18 12 0 5 | 3 0 2 2 6 | 4 1 5 2 3 1 0 | 1 0 0 0 1 | 2 1 2 0 0 0 0 | 14 38 39 26 4 17 |
| 03 32 00 05 13 15 25 | Adebayo, Edrice Gabriel, Wenyen Fox, De'Aaron Monk, Malik Briscoe, Isaiah Humphries, Isaac | f g g | 3-7 0-3 5-12 6-13 4-9 0-0 | 0-0 0-3 0-2 2-6 1-2 0-0 | 4-10 0-0 4-5 3-4 0-0 | 4 0 1 3 0 | 4 2 3 5 0 | 8 2 2 4 8 0 | 4 1 3 2 3 2 | 10 0 10 18 12 0 | 3 0 2 2 6 0 | 4 1 5 2 3 1 | 1 0 0 0 0 | 2 1 2 0 0 0 | 14 38 39 26 4 |
| 03 32 00 05 13 15 25 | Adebayo, Edrice Gabriel, Wenyen Fox, De'Aaron Monk, Malik Briscoe, Isaiah Humphries, Isaac Hawkins, Dominique | f g g | 3-7 0-3 5-12 6-13 4-9 0-0 2-4 6-7 | 0-0 0-3 0-2 2-6 1-2 0-0 0-1 5-6 | 4-10 0-0 4-5 3-4 0-0 1-1 1-2 | 4 0 1 3 0 | 4 2 3 5 0 3 6 1 | 8 2 4 8 0 4 6 1 | 4 1 3 2 3 2 1 1 | 10 0 10 18 12 0 5 18 | 3 0 2 2 6 0 1 0 | 4 1 5 2 3 1 0 1 | 1 0 0 0 1 | 2 1 2 0 0 0 0 0 | 14 38 39 26 4 17 25 |
| 03 32 00 05 13 15 25 | Adebayo, Edrice Gabriel, Wenyen Fox, De'Aaron Monk, Malik Briscoe, Isaiah Humphries, Isaac Hawkins, Dominique Willis, Derek | f g g | 3-7 0-3 5-12 6-13 4-9 0-0 2-4 | 0-0 0-3 0-2 2-6 1-2 0-0 0-1 | 4-10 0-0 4-5 3-4 0-0 1-1 | 4 0 1 3 0 1 0 | 4 2 3 5 0 3 6 | 8 2 4 8 0 4 6 | 4 1 3 2 3 2 1 | 10 0 10 18 12 0 5 | 3 0 2 2 6 0 | 4 1 5 2 3 1 0 | 1 0 0 0 1 | 2 1 2 0 0 0 0 | 14 38 39 26 4 17 |
| 03 32 00 05 13 15 25 35 FG 3FG | Adebayo, Edrice Gabriel, Wenyen Fox, De'Aaron Monk, Malik Briscoe, Isaiah Humphries, Isaac Hawkins, Dominique Willis, Derek Team | f g g g 2nc 2nc | 3-7 0-3 5-12 6-13 4-9 0-0 2-4 6-7 26-55 half: 14 half: 5- | 0-0 0-3 0-2 2-6 1-2 0-0 0-1 5-6 8-20 | 4-10 0-0 4-5 3-4 0-0 1-1 1-2 13-22 % Gan % Gan | 4 0 1 3 0 1 0 0 | 4 2 3 5 0 3 6 1 26 6-55 3-20 | 8 2 4 8 0 4 6 1 35 47 40 | 4 1 3 2 3 2 1 1 1 7 .3% | 10 0 10 18 12 0 5 18 | 3 0 2 2 6 0 1 0 | 4 1 5 2 3 1 0 1 | 1 0 0 0 1 0 2 | 2 1 2 0 0 0 0 0 5 | 14 38 39 26 4 17 25 200 |
| 03 32 00 05 13 15 25 35 3FG 3FG FT Offic Tech | Adebayo, Edrice Gabriel, Wenyen Fox, De'Aaron Monk, Malik Briscoe, Isaiah Humphries, Isaac Hawkins, Dominique Willis, Derek Team Totals % 1st Half: 12-28 42.9% % 1st Half: 12-28 42.9% % 1st Half: 3-8 37.5% % 1st Half: 5-11 45.5% ials: Doug Shows, Joe DeRo nical fouls: #2/1 KANSAS-N dance: 24418 | f g g g 2nd 2nd 2nd 2nd 2nd 2nd 2nd | 3-7 0-3 5-12 6-13 4-9 0-0 2-4 6-7 26-55 d half: 14 d half: 5- d half: 8- eith Kimbl | 0-0 0-3 0-2 2-6 1-2 0-0 0-1 5-6 8-20 -27 51.9 -27 51.9 -11 72.7 | 4-10 0-0 4-5 3-4 0-0 1-1 1-2 13-22 % Gan % Gan | 4 0 1 3 0 1 0 0 9 ne: 2 ne: 2 | 4 2 3 5 0 3 6 1 26 6-55 3-20 | 8 2 4 8 0 4 6 1 35 47 40 | 4 1 3 2 3 2 1 1 1 7 .3% | 10 0 10 18 12 0 5 18 | 3 0 2 2 6 0 1 0 | 4 1 5 2 3 1 0 1 | 1 0 0 0 1 0 2 | 2 1 2 0 0 0 0 0 5 | 14 38 39 26 4 17 25 200 Deadbal ebound |
| 3FG FT Offic Tech Atte | Adebayo, Edrice Gabriel, Wenyen Fox, De'Aaron Monk, Malik Briscoe, Isaiah Humphries, Isaac Hawkins, Dominique Willis, Derek Team Totals % 1st Half: 12-28 42.9% % 1st Half: 3-8 37.5% % 1st Half: 3-8 | f g g g g g g 2nc 2nc 2nc 2nc 2nc 2nc 1st | 3-7 0-3 5-12 6-13 4-9 0-0 2-4 6-7 26-55 d half: 14 d half: 5- d half: 5- d half: 5- d half: 4- d half: 8- kentucky- | 0-0 0-3 0-2 2-6 1-2 0-0 0-1 5-6 8-20 -27 51.9 -27 51.9 -11 72.7 ie None. | 4-10 0-0 4-5 3-4 0-0 1-1 1-2 13-22 % Gan % Gan | 4 0 1 3 0 1 0 0 9 ne: 2 ne: 2 | 4 2 3 5 0 3 6 1 26 6-555 3-20 3-22 | 8 2 4 8 0 4 6 1 35 35 47 40 59 | 4 1 3 2 1 1 1 1 7 .3% .0% .1% | 10 0 10 18 12 0 5 18 73 | 3 0 2 2 6 0 1 0 1 0 | 4 1 5 2 3 1 0 1 1 7 2nd | 1 0 0 0 0 1 0 2 4 | 2 1 2 0 0 0 0 0 0 5 8 | 14 38 39 26 4 17 25 200 Deadbal ebound 5,2 |
| 03 32 00 13 15 25 35 3FG 3FG 7T Offic Tech Atte | Adebayo, Edrice Gabriel, Wenyen Fox, De'Aaron Monk, Malik Briscoe, Isaiah Humphries, Isaac Hawkins, Dominique Willis, Derek Team Totals % 1st Half: 12-28 42.9% % 1st Half: 12-28 42.9% % 1st Half: 3-8 37.5% % 1st Half: 5-11 45.5% ials: Doug Shows, Joe DeRo nical fouls: #2/1 KANSAS-N dance: 24418 | f g g g g g g 2nc 2nc 2nc 2nc 2nc 2nc 2nc | 3-7 0-3 5-12 6-13 4-9 0-0 2-4 6-7 26-55 1 half: 14 3 half: 5- 1 half: 8- eith Kimbl Kentucky- | 0-0 0-3 0-2 2-6 1-2 0-0 0-1 5-6 8-20 -27 51.9 -27 51.9 -11 72.7 le None. | 4-10 0-0 4-5 3-4 0-0 1-1 1-2 13-22 % Gan % Gan | 4 0 1 3 0 1 0 0 9 ne: 2 ne: 2 | 4 2 3 5 0 3 6 1 26 6-55 3-20 | 8 2 4 8 0 4 6 1 35 35 47 40 59 | 4 1 3 2 3 2 1 1 1 1 7 .3% .0% .1% | 10 0 10 18 12 0 5 18 73 | 3 0 2 2 6 0 1 0 1 0 | 4 1 5 2 3 1 0 1 1 7 2nd | 1 0 0 0 1 0 2 4 | 2 1 2 0 0 0 0 0 0 5 8 | 14 38 39 26 4 17 25 200 Deadbal ebound |

Largest lead - KU by 10 2nd-04:41, UK by 12 1st-10:03. KU led for 14:02. UK led for 23:38. Game was tied for 02:20.

#24/23 Florida 88, #8/6 Kentucky 66 Feb. 4, 2017 | Gainesville, Fla.

Kentucky 66 • 18-5, 8-2 SEC Total 3-Ptr Rebounds FG-FGA FG-FGA FT-FTA Off Def Tot PF TP ## Player A TO Blk Stl Min 1 6 7 1 4 5 0 0 0 1 2 3 0 0 0 0 3 3 1 0 1 1 0 1 A IO Bit Sit 1 2 1 4 0 0 1 0 2 1 1 0 3 4 0 0 0 3 0 1 0 3 0 1 03 Adebayo Edrice 4-10 0-0 1-5 3 9 5 33 32 Gabriel, Wenyen 05 Monk, Malik 2-2 4-14 1-1 3-7 0-2 5 4 13 0-0 11 34 Briscoe, Isaiah Hawkins, Dominique 6 4 19 30 21 25 3-10 0-4 0-1 0-2 0-2 4-4 2 1 4 g oo Fox, De'Aaron 5-11 0-1 9-10 0 2 0 3 Mulder, Mychal Wynyard, Tai 3-6 1-1 2-5 0-0 0-0 0-0 0 0 0 11 14 8 2 0 0 16 7 0 15 Humphries, Isaac 0-0 0-0 0-0 0 1 1 0 5 5 0 2 1 0 0 0 0 0 0 35 Willis, Derek 1-3 0-1 0-0 18 Team 23-61 6-18 14-23 6 23 29 24 66 7 13 7 200 Totals 3 FG % 1st Half: 9-30 30.0% 2nd half: 14-31 45.2% Game: 23-61 37.7% 3FG % 1st Half: 2-7 28.6% 2nd half: 4-11 36.4% Game: 6-18 33.3% FT % 1st Half: 6-10 60.0% 2nd half: 8-13 61.5% Game: 14-23 60.9% Deadball Rebounds 4 #24/23 Florida 88 • 18-5, 8-2 SEC Total 3-Ptr Rebounds FG-FGA FG-FGA FT-FTA Off Def Tot PF TP A TO BIK Stl Min ## Player no. 1 < 3 6 1 2 3 4 16 3 8 0 2 2 0 1 0 0 2 1 5-7 1-4 3-4 1-3 3-5 0-1 9 3 7 36 19 0 1 f 4 3-4 0-0 2-6 21 0 Hill, Kasey Allen, KeVaughn 8-16 4-12 1-1 1-3 2-8 1-1 4-8 2-2 0-0 0 5 5 0 4 4 1 1 2 2 0 0 21 12 27 26 00 05 02 Hester, Eric 3 6 Chiozza, Chris Hayes, Kevarrius 1-7 2-2 0-4 0-0 0-0 1-1 28 12 9 3 3 5 2 5 9 0 0 3 11 13 0 2 9 5 0 1 2 2 2 0 24 Barry, Canyon32 Rimmer, Schuyler 4-7 2-3 4-4 0 0 4 14 0 0 0 0 18 1-2 0-0 2-2 1 0 0 4 0 1 0 0 7 Team 6 3 30-62 10-26 18-29 17 37 88 18 17 54 23 5 200 7 Totals FG % 1st Half: 12-35 34.3% 2nd half: 18-27 66.7% Game: 30-62 48.4% 3FG % 1st Half: 6-19 31.6% 2nd half: 4-7 57.1% Game: 10-26 38.5% FT % 1st Half: 4-6 66.7% 2nd half: 14-23 60.9% Game: 18-29 62.1% Deadball Rebounds 3 Officials: Anthony Jordan, Mike Nance, Sean Casey Technical fouls: Kentucky-None. #24/23 Florida-None. Attendance: 11171 UF #13 at 2:07 UK #32 at 2:03 Score by periods 1st 2nd Total Off 2nd Fast T/O Chance Break Bench 11 7 8 31 17 17 18 28 In Paint 30 32 Points UK UF 26 40 66 34 54 88 Kentucky #24/23 Florida Last FG - UK 2nd-00:07, UF 2nd-00:21. Largest lead - UK None, UF by 24 2nd-00:21. UK led for 00:00. UF led for 39:32. Game was tied for 00:28. Score tied - 0 times. Lead changed - 0 times.

#8/6 Kentucky 90, Georgia 81 (OT) Jan. 31, 2017 | Lexington, Ky.

| Georgia 81 • 13-9, 4-5 | | | | | | | | | | | | |
|---|------|--|---------|--------|-------------------|-------------------------|-------------|-------------------|------------------------|-----------|----------------|---------------------------|
| | | Total | 3-Ptr | | Reb | ounds | | | | | | |
| ## Player | | FG-FGA | FG-FGA | FT-FTA | Off E | Def Tot | PF | TP | ΑT | го в | lk S | tl Min |
| 01 Maten, Yante | f | 8-15 | 1-1 | 5-9 | 1 | 4 5 | 2 | 22 | 5 | 3 | 1 (| 0 39 |
| 34 Ogbeide, Derek | f | 7-9 | 0-0 | 4-7 | 2 | 11 13 | 4 | 18 | 0 | 0 | 2 | 1 35 |
| 00 Jackson, William II | q | 0-0 | 0-0 | 1-2 | 0 | 1 1 | 1 | 1 | 1 | 1 | 0 0 | 0 16 |
| 03 Parker, Juwan | g | 2-6 | 0-1 | 0-0 | 0 | 0 0 | 5 | 4 | 1 | 2 | 0 (| 0 23 |
| 30 Frazier, J.J. | g | 8-21 | 3-4 | 4-5 | 1 | 2 3 | 5 | 23 | 5 | 3 | 0 | 3 41 |
| 02 Harris, Jordan | | 3-5 | 2-2 | 1-1 | 0 | 2 2 | 4 | 9 | 1 | 1 | 0 (| 28 |
| 04 Crump, Tyree | | 0-2 | 0-1 | 0-0 | 0 | 0 0 | 1 | 0 | 0 | 1 | 0 | 0 3 |
| 05 Diatta, Pape | | 1-2 | 0-1 | 0-0 | 0 | 2 2 | 3 | 2 | 0 | 2 | 0 (| 0 4 |
| 13 Wilridge, E'Torrion | | 0-0 | 0-0 | 0-0 | 0 | 2 2 | 1 | 0 | 1 | 3 | 1 | 1 17 |
| 25 Geno, Kenny Paul | | 0-0 | 0-0 | 0-0 | 0 | 0 0 | 0 | 0 | 1 | 0 | 0 (| 0 7 |
| 32 Edwards, Mike | | 1-1 | 0-0 | 0-0 | 0 | 1 1 | 2 | 2 | 0 | 0 | 0 (| 0 12 |
| Team | | | | | 3 | 0 3 | | | | 1 | | |
| Totals | | 30-61 | 6-10 | 15-24 | 7 | 25 32 | 28 | 81 | 15 1 | 17 | 4 | 5 225 |
| FG % 1st Half: 12-25 48.0% 3FG % 1st Half: 3-5 60.0% FT % 1st Half: 2-3 66.7% | 2nd | d half: 16 d half: 3 d half: 12 | -4 75.0 | 0% OT: | 2-6 0-1 1-3 | 33.39 0.09 33.39 | 6 Ga | me: me: me: | 30-61 6-10 15-24 | 60 | 2% 0% 5% | Deadball Rebounds 5 |
| Kentucky 90 • 18-4, 8-1 | | | | | | | | | | | | |
| | | Total | 3-Ptr | | | ounds | | | | | | |
| ## Player | | FG-FGA | FG-FGA | FT-FTA | Off E | | PF | TP | ΑT | ГО В | | |
| 03 Adebayo, Edrice | f | 4-6 | 0-0 | 4-6 | 2 | 3 5 | 4 | 12 | 0 | 1 | 1 | 1 22 |
| 15 Humphries, Isaac | f | 2-5 | 0-0 | 0-0 | 4 | 3 7 | 3 | 4 | 0 | | | 0 13 |
| 35 Willis, Derek | f | 1-4 | 1-4 | 0-0 | 0 | 55 | 4 | 3 | 4 | | | 2 36 |
| 05 Monk, Malik | g | 10-21 | 7-11 | 10-12 | 0 | 3 3 | 1 | 37 | 1 | 5 | | 3 44 |
| 13 Briscoe, Isaiah | g | 6-15 | 0-2 | 11-15 | 4 | 7 11 | 3 | 23 | 8 | | | 0 45 |
| 14 Wynyard, Tai | | 0-0 | 0-0 | 0-0 | 0 | 2 2 | 3 | 0 | 0 | 1 | | 1 12 |
| 25 Hawkins, Dominique | | 1-5 | 0-2 | 2-2 | 0 | 1 1 | 1 | 4 | 1 | - | | 0 25 |
| 32 Gabriel, Wenyen | | 3-8 | 1-2 | 0-1 | 5 | 1 6 | 3 | 7 | 0 | 0 | 1 (| 0 28 |
| Team | | | | | 2 | 3 5 | | | | | | |
| Totals | | 27-64 | 9-21 | 27-36 | 17 | 28 45 | 22 | 90 | 14 1 | 14 | 6 | 7 225 |
| FG % 1st Half: 9-31 29.0% 3FG % 1st Half: 2-8 25.0% FT % 1st Half: 9-10 90.0% | 2nd | d half: 14 d half: 5- d half: 14 | 10 50.0 | 0% OT: | 4-6 2-3 4-6 | 66.7% 66.7% 66.7% | 6 Ga | me: | 27-64 9-21 27-36 | 42 | 9% | Deadball Rebounds 4 |
| Officials: Tony Greene, Pat Adam Technical fouls: Georgia-None. K Attendance: 23814 | | | | | | | | | | | | |
| Score by periods | 1st | 2nd OT | Total | | | | In | Of | | nd | Fast | |
| Georgia | 29 | 47 5 | 81 | | | Points UGA | Paint 40 | T/0 18 | | ance 3 | Break 4 | |
| Kentucky | 29 | 47 14 | 90 | | | UGA UK | 40 30 | 20 | | 3 24 | 4 | 13 11 |
| Last FG - UGA OT-03:10, UK OT-01: Largest lead - UGA by 14 1st-14:07, UGA led for 19:35. UK led for 18:56. | UK b | | | | | | | | ed - 6 1 anged | | ies. | |

#15/12 Kentucky 92, LSU 85 Feb. 7, 2017 | Lexington, Ky.

| LSU 85 • 9-14, 1-10 | | | | | | | | | | | | | | |
|--|------------|---------------------------------------|---------------------------------|----------------|----------------|----------------------|----------|------------|-------------------|--------|----------|-------|-----|----------------------------|
| | | Total | 3-Ptr | | | ound | | | | | | | | |
| ## Player | | FG-FGA | FG-FGA | FT-FTA | Off I | Def T | ot | PF | TP | Α | то | Blk | StI | Min |
| 01 Reath, Duop | f | 3-8 | 0-2 | 2-3 | 0 | 1 | 1 | 4 | 8 | 0 | 0 | 1 | 1 | 24 |
| 44 Sims, Wayde | f | 2-5 | 1-2 | 1-2 | 1 | 1 | 2 | 3 | 6 | 1 | 2 | 0 | 0 | 19 |
| 00 Sampson, Brandon | q | 6-12 | 1-4 | 4-4 | 0 | 3 | 3 | 0 | 17 | 0 | 5 | 0 | 0 | 30 |
| 02 Blakeney, Antonio | g | 12-19 | 4-7 | 3-4 | 0 | 1 | 1 | 2 | 31 | 5 | 1 | 0 | 1 | 36 |
| 04 Mays, Skylar | q | 2-5 | 1-2 | 0-0 | 0 | 4 | 4 | 2 | 5 | 2 | 3 | 0 | 1 | 17 |
| 03 Robinson III, Elbert | | 1-1 | 0-0 | 1-1 | 0 | 1 | 1 | 3 | 3 | 0 | 2 | 0 | 0 | 6 |
| 05 Hayward, Kieran | | 0-0 | 0-0 | 0-0 | 0 | 1 | 1 | 1 | 0 | 0 | 0 | 0 | 0 | 5 |
| 10 Jenkins, Branden | | 0-2 | 0-0 | 0-0 | 0 | 1 | 1 | 0 | 0 | 1 | 0 | 0 | 1 | 8 |
| 11 Patterson, Jalyn | | 2-4 | 2-3 | 0-0 | 1 | 3 | 4 | 1 | 6 | 3 | 0 | 0 | 2 | 22 |
| 12 Graves, Marshall | | 0-0 | 0-0 | 0-0 | 0 | 0 | 0 | 0 | 0 | 0 | 1 | 0 | 0 | 2 |
| 20 Bridgewater, Brian | | 0-0 | 0-0 | 0-0 | 1 | 0 | 1 | 1 | 0 | 0 | 0 | 0 | 0 | 7 |
| 21 Epps, Aaron | | 4-6 | 1-2 | 0-1 | 3 | 0 | 3 | 5 | 9 | 1 | 0 | 0 | 0 | 17 |
| 45 Eddlestone, Brandon | | 0-2 | 0-1 | 0-0 | 1 | 0 | 1 | 0 | 0 | 0 | 0 | 0 | 0 | 7 |
| Team | | | | | 1 | 2 | 3 | | | | | | | |
| Totals | | 32-64 | 10-23 | 11-15 | 8 | 18 2 | 26 | 22 | 85 | 13 | 14 | 1 | 6 | 200 |
| FG % 1st Half: 12-32 37.5% 3FG % 1st Half: 2-12 16.7% FT % 1st Half: 1-2 50.0% Kentucky 92 • 19-5, 9-2 | 2nc | I half: 10 | -11 72.7 I-13 76.9 | % Gan | ne: 1 ne: 1 | 2-64 0-23 1-15 | 43 73 | | | | | | | 0eadball ebounds 1,2 |
| | | Total | 3-Ptr | | | ound | | | | | | | | |
| ## Player | | | | FT-FTA | | | | PF | TP | Α | | Blk | StI | Min |
| 03 Adebayo, Edrice | f | 2-3 | 0-0 | 4-6 | 3 | 6 | 9 | 4 | 8 | 0 | 1 | 1 | 0 | 24 |
| 32 Gabriel, Wenyen | f | 7-11 | 3-6 | 6-7 | 3 | 5 | 8 | 5 | 23 | 2 | 1 | 0 | 0 | 31 |
| 00 Fox, De'Aaron | g | 7-13 | 1-2 | 1-1 | 0 | 4 | 4 | 2 | 16 | 6 | 3 | 0 | 3 | 33 |
| 05 Monk, Malik | g | 8-15 | 4-8 | 3-4 | 0 | 0 | 0 | 0 | 23 | 2 | 2 | 0 | 2 | 36 |
| 13 Briscoe, Isaiah | g | 4-9 | 1-3 | 5-6 | 1 | 5 | 6 | 1 | 14 | 3 | 3 | 0 | 1 | 33 |
| 11 Mulder, Mychal | | 0-2 | 0-2 | 0-0 | 0 | 0 | 0 | 0 | 0 | 0 | 1 | 0 | 1 | 5 |
| 14 Wynyard, Tai | | 0-0 | 0-0 | 0-0 | 0 | 0 | 0 | 0 | 0 | 0 | 0 | 0 | 0 | 1 |
| 15 Humphries, Isaac | | 1-1 | 0-0 | 0-0 | 2 | 2 | 4 | 4 | 2 | 0 | 1 | 1 | 0 | 8 |
| 25 Hawkins, Dominique | | 2-5 | 0-1 | 0-0 | 3 | 1 | 4 | 1 | 4 | 2 | 0 | 0 | 1 | 15 |
| 35 Willis, Derek | | 0-4 | 0-3 | 2-2 | 1 | 3 | 4 | 0 | 2 | 1 | 1 | 0 | 0 | 14 |
| Team Totals | | 31-63 | 9-25 | 21-26 | 1 | 0 26 4 | 1 40 | 17 | 92 | 16 | 1 | 2 | 8 | 200 |
| FG % 1st Half: 15-35 42.9% 3FG % 1st Half: 5-16 31.3% FT % 1st Half: 8-9 88.9% Officials: Olandis Poole, Jamle Luc | 2nc 2nc | i half: 16 i half: 4 i half: 13 | -28 57.1 -9 44.4 -17 76.5 | ' Gan % Gan | ne: 3 ne: 9 | 1-63 9-25 1-26 | 49 36 | .2% .0% | 72 | 10 | 14 | 2 | -1 | Deadball ebounds 3,1 |
| Technical fouls: LSU-None. Kentur Attendance: 23657 | | None. | otal | | | | | In | Of | r | 2nd | Fa | st | |
| | 27 | | 35 | | | Points | | Paint | т/0 | D C | hanc | e Bre | ak | Bench |
| | 43 | | 22 | | | LSU UK | | 38 38 | 23 | | 11 12 | é | | 18 8 |
| Last FG - LSU 2nd-00:14, UK 2nd-00: Largest lead - LSU None, UK by 25 2r LSU led for 00:00. UK led for 39:40. 0 | nd-08 | | for 00:20. | | | UK | | s | core ti ead ch | ed - (|) tim | es. | | 0 |



#15/12 Kentucky 67, Alabama 58 Feb. 11, 2017 | Tuscaloosa, Ala.

| Kentucky 67 • 20-5, 10 | ·2 | | | | | | | | | | | | | |
|--|------------|----------------------------------|-----------------------------|--------|--------------|-----------------------|----------|------------------|-------------------|----|-----------|-------|----------|----------------------------|
| | | Total | 3-Ptr | | Re | bound | ls | | | | | | | |
| ## Player | | FG-FGA | FG-FGA | FT-FTA | Off | Def 1 | Tot | PF | TP | Α | то | Blk | Stl | Min |
| 03 Adebayo, Edrice | f | 5-9 | 0-0 | 4-4 | 3 | 4 | 7 | 5 | 14 | 0 | 2 | 2 | 0 | 28 |
| 32 Gabriel, Wenyen | f | 1-3 | 0-1 | 0-0 | 2 | 4 | 6 | 4 | 2 | 0 | 1 | 3 | 0 | 29 |
| 00 Fox, De'Aaron | g | 3-12 | 0-2 | 1-1 | 1 | 0 | 1 | 4 | 7 | 3 | 2 | 0 | 2 | 30 |
| 05 Monk, Malik | g | 6-15 | 2-6 | 3-4 | 0 | 1 | 1 | 3 | 17 | 1 | 0 | 1 | 2 | 33 |
| 13 Briscoe, Isaiah | g | 5-11 | 0-1 | 1-7 | 1 | 10 | 11 | 1 | 11 | 4 | 4 | 0 | 1 | 35 |
| 11 Mulder, Mychal | | 1-3 | 0-1 | 0-0 | 1 | 1 | 2 | 2 | 2 | 0 | 2 | 0 | 0 | 11 |
| 15 Humphries, Isaac | | 2-3 | 0-0 | 0-0 | 1 | 1 | 2 | 4 | 4 | 0 | 0 | 0 | 0 | 8 |
| 25 Hawkins, Dominique | | 2-3 | 0-1 | 1-2 | 0 | 0 | 0 | 4 | 5 | 3 | 0 | 0 | 2 | 14 |
| 35 Willis, Derek | | 2-3 | 1-2 | 0-0 | 1 | 3 | 4 | 0 | 5 | 1 | 0 | 0 | 0 | 12 |
| Team | | | | | 2 | 5 | 7 | | | | 1 | | | |
| Totals | | 27-62 | 3-14 | 10-18 | 12 | 29 | 41 | 27 | 67 | 12 | 12 | 6 | 7 | 200 |
| FG % 1st Half: 12-29 41.4% 3FG % 1st Half: 2-8 25.0% FT % 1st Half: 3-8 37.5% Alabama 58 • 14-10, 7- | 2nd 2nd | i half: 7 | -6 16.7 10 70.0 | % Gar | ne: ne: ' | 10-18 | 21 55 | .4% | | | | | | Deadball ebounds 2 |
| | | Total | 3-Ptr | | | bound | | | | | | | | |
| ## Player | | | FG-FGA | | | | | | TP | | | Blk | | Min |
| 21 Olaniyan, Bola | f | 2-4 | 0-0 | 1-6 | 4 | - | 10 | 2 | 5 | 0 | 0 | 0 | 0 | 24 |
| 25 Key, Braxton | f | 8-13 | 1-3 | 4-8 | 0 | 4 | 4 | 1 | 21 | 0 | 5 | 0 | 1 | 35 |
| 35 Hall, Donta | f | 1-2 | 0-0 | 2-5 | 1 | 2 | 3 | 2 | 4 | 1 | 1 | 0 | 1 | 16 |
| 01 Norris, Riley | g | 4-9 | 1-3 | 0-0 | 1 | 2 | 3 | 2 | 9 | 0 | 1 | 0 | 0 | 32 |
| 12 Ingram, Dazon | g | 5-7 | 0-0 | 2-4 | 0 | 8 | 8 | 4 | 12 | 3 | 5 | 0 | 1 | 29 |
| 03 Collins, Corban | | 1-3 | 1-2 | 0-0 | 0 | 2 | 2 | 2 | 3 | 0 | 1 | 0 | 0 | 21 |
| 05 Johnson Jr, Avery | | 0-5 | 0-2 | 0-1 | 0 | 0 | 0 | 2 | 0 | 0 | 0 | 0 | 0 | 12 |
| 10 Taylor, Jimmie | | 1-1 | 0-0 | 0-2 | 2 | 5 | 7 | 1 | 2 | 0 | 2 | 0 | 0 | 15 |
| 11 Hale, Shannon | | 0-1 | 0-0 | 0-0 | 0 | 0 | 0 | 2 | 0 | 0 | 0 | 0 | 0 | 4 |
| 22 Davis, Ar'Mond | | 1-6 | 0-4 | 0-0 | 1 | 0 | 1 | 2 | 2 | 0 | 1 | 0 | 0 | 12 |
| Team | | | | | 0 | 0 | 0 | | | | | | | |
| Totals FG % 1st Half: 8-25 32.0% 3FG % 1st Half: 1-7 14.3% | | 23-51 i half: 15 i half: 2 | 3-14 -26 57.7 -7 28.6 | | | 29 3 23-51 3-14 | | 20 .1% .4% | 58 | 4 | 16 | 0 | | 200 Deadball ebounds |
| FT % 1st Half: 3-11 27.3% Officials: Mike Nance, Lee Cassel Technical fouls: Kentucky-None. Attendance: 15383 | 2nd | d half: 6 | 15 40.0 | | | 9-26 | 34 | .6% | | | | | | 7 |
| Score by periods | 1st | 2nd To | otal | | | | | In | 0 | | 2nd | | ast | |
| Kentucky | 29 | 38 (| 57 | | | Points UK | 5 | Paint 38 | T/ 1- | | hanc 9 | e Bre | eak 6 | Bench 16 |
| Alabama | 20 | 38 5 | 58 | | | UK | | 38 | 1. | | 10 | | 6 6 | 7 |
| Last FG - UK 2nd-00:33, UA 2nd-00: Largest lead - UK by 18 2nd-15:18, UK led for 34:56. UA led for 00:32. | UA by | | | | | - | | | core ti ead ch | | | | | |

#13/11 Kentucky 82, Georgia 77 Feb. 18, 2017 | Athens, Ga.

| Ke | ntucky 82 • 22-5, 12- | 2 | | | | | | | | | | | | | |
|-------|--|-------|-------------------------|-----------|--------|-------|---------------|-----|----------|--------|------|--------|--------|--------|--------------|
| | | | Total | 3-Ptr | | Rel | ooun | ds | | | | | | | |
| ## | Player | | FG-FGA | FG-FGA | FT-FTA | Off | Def | Tot | PF | TP | А | то | Blk | StI | Min |
| 03 | Adebayo, Edrice | f | 5-8 | 0-0 | 3-4 | 2 | 6 | 8 | 2 | 13 | 1 | 3 | 2 | 1 | 36 |
| 32 | Gabriel, Wenyen | f | 1-2 | 1-2 | 0-0 | 1 | 0 | 1 | 3 | 3 | 0 | 0 | 0 | 0 | 10 |
| 00 | Fox, De'Aaron | g | 4-14 | 0-2 | 8-10 | 1 | 4 | 5 | 3 | 16 | 5 | 4 | 0 | 0 | 25 |
| 05 | Monk, Malik | q | 3-11 | 1-5 | 9-11 | 0 | 2 | 2 | 1 | 16 | 5 | 1 | 0 | 3 | 36 |
| 13 | Briscoe, Isaiah | q | 4-12 | 0-3 | 1-1 | 3 | 3 | 6 | 5 | 9 | 2 | 4 | Ō | Ō | 24 |
| 11 | Mulder, Mychal | 9 | 3-6 | 3-6 | 0-0 | 1 | 1 | 2 | 0 | 9 | 0 | 0 | 0 | 0 | 14 |
| 15 | Humphries, Isaac | | 0-0 | 0-0 | 0-0 | 0 | 0 | 0 | 1 | Ó | 0 | 0 | 0 | 0 | 4 |
| 25 | Hawkins, Dominique | | 3-5 | 1-2 | 2-2 | Ő | Ő | 0 | 5 | 9 | 0 | Ő | Ő | 2 | 21 |
| 35 | Willis, Derek | | 3-3 | 1-1 | 0-0 | 4 | 8 | 12 | 1 | 7 | 0 | 2 | Ő | 1 | 30 |
| 00 | Team | | | | 00 | 2 | 3 | 5 | | | Ŭ | ~ | 0 | | 00 |
| | Totals | | 26-61 | 7-21 | 23-28 | | 27 | 41 | 21 | 82 | 13 | 14 | 2 | 7 | 200 |
| | Totals | | 20 01 | 121 | 25 20 | 14 | 21 | | 21 | 021 | 15 | 14 | 2 | 1 | 200 |
| | % 1st Half: 12-26 46.2% | | i half: 14 | | | | 26-61 | | .6% | | | | | | eadball |
| | % 1st Half: 4-10 40.0% | | | 11 27.3 | | | 7-21 | | .3% | | | | | R | ebounds 2 |
| FI | % 1st Half: 5-5 100.0 | 2nd | half: 18 | -23 /8.3 | % Gan | ne: 2 | 23-28 | 82 | .1% | | | | | | 2 |
| Ge | orgia 77 • 15-12, 6-8 | | | | | | | | | | | | | | |
| | j ,, | | Total | 3-Ptr | | Pol | ooun | de | | | | | | | |
| | Player | | | FG-FGA | CT CTA | | Def | | PF | тр | А | то | Blk | CHI | Min |
| ## | | | | | | | | | | 0 | | | | | |
| 01 | Maten, Yante | f | 0-0 | 0-0 | 0-0 | 0 | 0 | 0 | 0 | | 0 | 0 | 0 | 0 | 2 |
| 13 | Wilridge, E'Torrion | f | 1-2 | 0-0 | 0-0 | 0 | 2 | 2 | 3 | 2 | 2 | 4 | 1 | 0 | 32 |
| 34 | Ogbeide, Derek | f | 2-3 | 0-0 | 0-1 | 0 | 11 | 11 | 5 | 4 | 2 | 2 | 1 | 0 | 30 |
| 03 | Parker, Juwan | g | 4-10 | 0-3 | 2-2 | 1 | 3 | 4 | 3 | 10 | 1 | 1 | 0 | 0 | 30 |
| 30 | Frazier, J.J. | g | 11-22 | 2-7 | 12-15 | 0 | 3 | 3 | 3 | 36 | 3 | 2 | 1 | 2 | 35 |
| 00 | Jackson, William II | | 3-5 | 0-2 | 0-0 | 0 | 0 | 0 | 2 | 6 | 0 | 0 | 0 | 0 | 16 |
| 04 | Crump, Tyree | | 0-1 | 0-1 | 0-0 | 0 | 0 | 0 | 0 | 0 | 0 | 0 | 0 | 0 | 3 |
| 05 | Diatta, Pape | | 3-6 | 1-2 | 2-2 | 0 | 1 | 1 | 1 | 9 | 0 | 0 | 0 | 0 | 11 |
| 24 | Kessler, Houston | | 0-0 | 0-0 | 0-0 | 0 | 0 | 0 | 3 | 0 | 0 | 0 | 0 | 0 | 6 |
| 25 | Geno, Kenny Paul | | 0-0 | 0-0 | 0-0 | 0 | 0 | 0 | 0 | 0 | 0 | 0 | 0 | 0 | 1 |
| 32 | Edwards, Mike | | 4-6 | 0-0 | 2-4 | 1 | 2 | 3 | 2 | 10 | 0 | 2 | 1 | 0 | 34 |
| | Team | | | | | 0 | 2 | 2 | | | | | | | |
| | Totals | | 28-55 | 3-15 | 18-24 | 2 | 24 | 26 | 22 | 77 | 8 | 11 | 4 | 2 | 200 |
| 50 | 0/ 4-1-1-16 A4 04 A5 00/ | 0 | | -31 54.8 | | | | | 9% | | | | | | eadball |
| | % 1st Half: 11-24 45.8% % 1st Half: 1-8 12.5% | | i half: 17 i half: 2 | -31 54.8 | | | 28-55 3-15 | | 0.9% | | | | | | ebounds |
| | % 1st Half: 8-12 66.7% | | half: 10 | | | | 18-24 | | | | | | | | 4 |
| | | | | | Dun | | | | | | | | | | |
| | ials: Anthony Jordan, Ron Gr | | | | | | | | | | | | | | |
| | inical fouls: Kentucky-Monk, Monk, | Malik | . Georgia | -Edwards | Mike. | | | | | | | | | | |
| Atte | ndance: 10523 | | | | | | | | | | | | | | |
| Sco | re by periods | lst | 2nd To | otal | | | | | In | Of | f | 2nd | Fa | ast | |
| | | 33 | | 32 | | | Point | ts | Paint | T/0 | o d | Chanc | e Bre | eak | Bench |
| Geo | | 31 | | 7 | | | UK UGA | | 32 32 | 11 | | 8 | | 6 4 | 25 25 |
| 000 | -giu , | | .0 | | | | UGA | | 32 | 18 |) | 0 | | 4 | 20 |
| Last | FG - UK 2nd-01:12, UGA 2nd-00 | :55. | | | | | | | S | ore ti | ed - | 13 tir | nes. | | |
| Large | est lead - UK by 6 2nd-18:42, UC | SA by | | | | | | | Le | ad ch | ange | d - 1! | 5 time | s. | |
| UK le | d for 24:44. UGA led for 11:29. | Gam | e was tied | for 03:47 | | | | | | | | | | | |

#13/11 Kentucky 83, Tennessee 58 Feb. 14, 2017 | Lexington, Ky.

| Tennessee 58 • 14-12, 6- | -7 | | | | | | | | | | | | | |
|--|-------------------|-----------------------|--------------------|------------|-------|------------------------|----|-------------------|-------------------|--------|--------|-------|--------|-------------------------|
| | | Total | 3-Ptr | | | boun | | | | | | | | |
| ## Player | | | | FT-FTA | | | | | TP | | TO | Blk | | Min |
| 02 Williams, Grant | f | 3-7 | 1-2 | 1-2 | 1 | 2 | 3 | 1 | 8 | 2 | 4 | 1 | 2 | 27 |
| 11 Alexander, Kyle | f | 0-0 | 0-0 | 0-0 | 0 | 3 | 3 | 0 | 0 | 0 | 0 | 0 | 0 | 7 |
| oo Bone, Jordan | g | 5-9 | 2-4 | 3-4 | 0 | 4 | 4 | 4 | 15 | 2 | 3 | 0 | 0 | 32 |
| Bis Hubbs III, Robert | g | 2-6 | 0-0 | 3-4 | 0 | 2 | 2 | 1 | 7 | 0 | 2 | 0 | 0 | 24 |
| 23 Bowden, Jordan | g | 0-6 | 0-3 | 2-2 | 1 | 3 | 4 | 2 | 2 | 2 | 2 | 1 | 0 | 32 |
| 1 Turner, Lamonte | | 0-3 | 0-2 | 0-0 | 0 | 3 | 3 | 0 | 0 | 0 | 0 | 1 | 0 | 14 |
| D5 Schofield, Admiral | | 6-10 | 0-1 | 5-5 | 1 | 6 | 7 | 1 | 17 | 0 | 0 | 0 | 1 | 25 |
| 12 Parker, Kwe | | 0-0 | 0-0 | 0-0 | 0 | 0 | 0 | 0 | 0 | 0 | 1 | 0 | 0 | 1 |
| 21 Evans, Lew | | 0-1 | 0-0 | 0-0 | 1 | 2 | 3 | 3 | 0 | 1 | 0 | 0 | 1 | 17 |
| 24 Campbell, Lucas | | 0-0 | 0-0 | 2-3 | 0 | 0 | 0 | 0 | 2 | 0 | 0 | 0 | 0 | 1 |
| 25 Phillips, Shembari | | 2-9 | 0-3 | 3-4 | 0 | 3 | 3 | 3 | 7 | 0 | 0 | 0 | 2 | 18 |
| 32 Woodson, Brad | | 0-1 | 0-1 | 0-0 | 0 | 0 | 0 | 0 | 0 | 0 | 0 | 0 | 0 | 2 |
| Team | | | | | 2 | 1 | 3 | | | | 1 | | | |
| Totals | | 18-52 | 3-16 | 19-24 | 6 | 29 | 35 | 15 | 58 | 7 | 13 | 3 | 6 | 200 |
| | 2nc | I half: 7 | -7 14.3 10 70.0 | | ne: 1 | 3-16 19-24 | 79 | .8% .2% | | | | | R | ebounds 0 |
| | | Total | 3-Ptr | | | boun | | | | | | | | |
| ## Player | | | | FT-FTA | | Def | | | TP | Α | | Blk | | Min |
| 3 Adebayo, Edrice | f | 3-5 | 0-0 | 1-2 | 5 | 7 | 12 | 2 | 7 | 0 | 3 | 1 | 0 | 33 |
| Gabriel, Wenyen | f | 0-2 | 0-1 | 0-0 | 0 | 2 | 2 | 1 | 0 | 0 | 0 | 2 | 0 | 10 |
| o Fox, De'Aaron | g | 5-13 | 0-2 | 3-5 | 0 | 3 | 3 | 5 | 13 | 6 | 0 | 1 | 2 | 32 |
| 5 Monk, Malik | g | 7-18 | 4-7 | 2-2 | 0 | 8 | 8 | 1 | 20 | 2 | 2 | 1 | 0 | 33 |
| Briscoe, Isaiah | g | 6-10 | 0-2 | 0-1 | 1 | 3 | 4 | 3 | 12 | 6 | 1 | 1 | 2 | 22 |
| 1 Mulder, Mychal | | 1-3 | 1-2 | 0-0 | 0 | 4 | | 2 | 3 | 0 | 0 | 0 | 0 | 8 |
| 15 Humphries, Isaac | | 1-2 0-0 | 0-0 | 0-0 | 0 | 2 | 2 | 0 | 2 | 0 | 0 | 0 | 0 | 8 |
| 20 Calipari, Brad 25 Hawkins, Dominique | | 3-6 | 0-0 2-4 | 0-0 2-2 | 2 | 2 | 4 | 1 | 10 | 2 | 1 | 0 | 0 | 24 |
| Hawkins, Dominique Willis, Derek | | 3-0 6-10 | 2-4 | 0-0 | 2 | 2 | 4 | 2 | 16 | 2 | 0 | 0 | 2 | 24 |
| Team | | 0-10 | 4-7 | 0-0 | 1 | 2 | 3 | 2 | 10 | | 0 | 0 | 2 | 20 |
| Totals | _ | 32-69 | 11-25 | 8-12 | 10 | 33 | 43 | 17 | 83 | 17 | 7 | 6 | 6 | 200 |
| 3FG % 1st Half: 10-18 55.6% | 2nd 2nd on, | I half: 3 Doug Sho | -7 14.3 -5 60.0 | % Gar | ne: 1 | 82-69 11-25 8-12 | 44 | .4% .0% .7% | | | | | | eadball ebound: 2 |
| Score by periods 1: | st | 2nd To | otal | | | | | In | Of | f | 2nd | Ea | st | |
| Tennessee 3 | | | 58 | | | Point | s | Paint | T/0 | b c | hanc | e Bre | ak | Bench |
| Kentucky 4 | | | 33 | | | UT UK | | 18 32 | 4 | | 6 7 | (|) 8 | 26 31 |
| ast FG - UT 2nd-02:11, UK 2nd-03:34 argest lead - UT by 5 1st-18:19, UK b JT led for 03:40. UK led for 36:06. Ga | 1. by 2: | 8 2nd-05:0 | 94. | | | UK | | s | core ti ead ch | ed - (| D time | es. | 0 | 31 |

#11/10 Kentucky 72, Missouri 62 Feb. 21, 2017 | Columbia, Mo.

| Kentucky 72 • 23-5, 13-2 | | | | | | | | | | | | | |
|--|-------------------------|----------------------------------|--------|-----------------------|------|-----|-------------------|------------------|----|-------------|-----|------------|--------------------------|
| | Total | 3-Ptr | | | ooun | | | | | | | | |
| ## Player | | FG-FGA | | | Def | - | PF | TP | | | Blk | | Min |
| 00 Fox, De'Aaron * | 4-10 | 1-2 | 4-6 | 1 | 4 | 5 | 2 | 13 | 4 | 2 | 0 | 0 | 34 |
| o3 Adebayo, Edrice * | 6-9 | 0-0 | 10-13 | 4 | 11 | 15 | 1 | 22 | 0 | 3 | 3 | 0 | 35 |
| 05 Monk, Malik * | 4-12 | 1-5 | 2-2 | 0 | 3 | 3 | 3 | 11 | 3 | 3 | 0 | 0 | 38 |
| 13 Briscoe, Isaiah * | 4-6 | 0-2 | 1-3 | 3 | 2 | 5 | 5 | 9 | 3 | 6 | 1 | 0 | 23 |
| 32 Gabriel, Wenyen * | 2-5 | 2-4 | 0-0 | 0 | 5 | 5 | 3 | 6 | 0 | 3 | 1 | 0 | 20 |
| 11 Mulder, Mychal | 1-1 | 1-1 | 0-0 | 0 | 2 | 2 | 1 | 3 | 0 | 0 | 0 | 1 | 9 |
| 15 Humphries, Isaac | 1-3 | 0-0 | 0-0 | 0 | 0 | 0 | 0 | 2 | 0 | 0 | 0 | 0 | 6 |
| 25 Hawkins, Dominique | 0-1 | 0-1 | 2-4 | 0 | 1 | 1 | 3 | 2 | 0 | 0 | 0 | 1 | 19 |
| 35 Willis, Derek | 2-5 | 0-3 | 0-0 | 0 | 1 | 1 | 3 | 4 | 0 | 0 | 0 | 0 | 16 |
| Team | | | | 2 | 5 | 7 | 1 | | | | | | |
| Totals | 24-52 | 5-18 | 19-28 | 10 | 34 | 44 | 22 | 72 | 10 | 17 | 5 | 2 | 200 |
| 3FG % 1st Half: 3-9 33.3% 2nd | half: 2 | -27 48.1 -9 22.2 -16 81.3 | % Gan | ne: 2 ne: ne: 1 | 5-18 | 27 | .8% | | | | | | Deadba teboune 3,1 |
| | Total | 3-Ptr | | Rel | ooun | ıds | | | | | | | |
| ## Player | FG-FGA | FG-FGA | FT-FTA | | Def | | PF | TP | А | то | Blk | Stl | Min |
| 01 PHILLIPS * | 5-10 | 4-8 | 8-8 | 0 | 4 | 4 | 4 | 22 | 3 | 2 | 1 | 2 | 31 |
| 11 WALTON * | 4-11 | 0-1 | 1-3 | 1 | 1 | 2 | 3 | - 22 | 0 | 2 | 0 | 2 | 33 |
| 24 PURYFAR * | 1-11 | 0-3 | 2-7 | 3 | 5 | 8 | 2 | 4 | Ő | 0 | 0 | 1 | 35 |
| 25 WOODS * | 2-3 | 0-0 | 0-0 | 1 | 3 | 4 | 5 | 4 | 0 | 1 | 0 | 0 | 14 |
| 33 VANLEER * | 0-1 | 0-1 | 0-0 | 0 | 0 | 0 | 1 | 0 | õ | 0 | 0 | 0 | 8 |
| 03 HUGHES | 1-4 | 0-3 | 0-0 | 0 | 0 | 0 | 0 | 2 | 0 | 1 | 0 | 0 | 9 |
| 14 NIKKO | 1-1 | 0-0 | 0-0 | 0 | 2 | 2 | 5 | 2 | õ | 1 | 1 | õ | 10 |
| 15 GEIST | 2-7 | 0-2 | 2-2 | 0 | 1 | 1 | 2 | 6 | 0 | 0 | 0 | 0 | 28 |
| 21 BARNETT | 6-12 | 0-4 | 1-3 | 1 | 6 | 7 | 1 | 13 | 1 | 1 | 1 | 0 | 32 |
| Team | | | | 1 | 2 | 3 | | | | 1 | | | |
| Totals | 22-60 | 4-22 | 14-23 | 7 | 24 | 31 | 23 | 62 | 4 | 9 | 3 | 5 | 200 |
| 3FG % 1st Half: 3-12 25.0% 2nd FT % 1st Half: 1-5 20.0% 2nd | d half: 1 d half: 13 | -29 31.0 -10 10.0 -18 72.2 | % Gan | ne: 2 ne: ne: 1 | 4-22 | 18 | .7% .2% .9% | | | | | | Deadba tebound 5 |
| Officials: Tony Greene, Ted Valentine, Technical fouls: Kentucky-TEAM. Mizzo Attendance: 11574 Estimate Actual 10,074 | ou-None. | | | | | | | | | | | | |
| Score by periods 1st | | otal | | | Poin | te | In Paint | 0 T/ | | 2nd hanc | | est eak | Bench |
| Kentucky 31 | | 12 | | | UK | | 32 | 1 | 5 | 11 | | 2 | 11 |
| Mizzou 30 | 32 6 | 52 | | | MU-I | М | 28 | 1 | C | 5 | 4 | 5 | 23 |
| Last FG - UK 2nd-01:43, MU-M 2nd-00:33 Largest lead - UK by 10 2nd-01:43, MU-M UK led for 29:10. MU-M led for 06:55. Gar | by 4 1st-1 | | ō. | | | | | core t ead ch | | | | | |



#11/10 Kentucky 76, #13/12 Florid<u>a 66</u> Feb. 25, 2017 | Lexington, Ky.

| Florida 66 • 23-6, 13-3 | | | | | | | | | | | | | | |
|--|------------|--------------------------------------|---------------------------------|------------------|-----------------------|----------|----|-------------------|----------|----|-----------------|-----|----------|---------------------------|
| | | Total | 3-Ptr | | Roł | ooun | de | | | | | | | |
| ## Player | | | | FT-FTA | | | | PF | TP | А | то | Blk | StI | Min |
| 01 Robinson, Devin | f | 3-13 | 1-2 | 2-3 | 4 | | 11 | 3 | 9 | 0 | 0 | 0 | 1 | 28 |
| 13 Hayes, Kevarrius | f | 2-4 | 0-0 | 0-0 | 2 | 2 | 4 | 4 | 4 | 0 | 0 | 2 | 0 | 20 |
| 23 Leon, Justin | f | 5-11 | 2-7 | 1-1 | 2 | 1 | 3 | 4 | 13 | 1 | 2 | 0 | 1 | 29 |
| 00 Hill, Kasey | g | 2-10 | 0-0 | 0-0 | 0 | 1 | 1 | 4 | 4 | 3 | 0 | 0 | 2 | 27 |
| 05 Allen, KeVaughn | - | 9-17 | 5-11 | 1-1 | 0 | 2 | 2 | 4 | 24 | 2 | 1 | 0 | 2 | 33 |
| 02 Hester, Eric | g | 0-0 | 0-0 | 0-0 | 0 | 0 | 0 | 0 | 24 | 0 | 0 | 0 | 0 | 33 |
| 11 Chiozza, Chris | | 4-9 | 1-4 | 0-0 | 1 | 4 | 5 | 4 | 9 | 5 | 2 | 0 | 0 | 22 |
| 24 Barry, Canyon | | 4-9 | 1-4 | 0-0 | 0 | 4 | 5 | 4 | 3 | 1 | 2 | 0 | 1 | 18 |
| 25 Stone, Keith | | 0-2 | 0-2 | 0-0 | 0 | 1 | 1 | 0 | 0 | 0 | 0 | 0 | 0 | 11 |
| 25 Stone, Kenth 32 Rimmer, Schuyler | | 0-2 | 0-2 | 0-0 | 0 | 0 | 0 | 0 | 0 | 0 | 0 | 0 | 0 | 2 |
| Team | | 0-0 | 0-0 | 0-0 | 2 | 0 | 2 | 0 | 0 | 0 | 0 | 0 | 0 | 2 |
| Totals | _ | 26-71 | 10-30 | 4-6 | 11 | <u> </u> | 2 | 22 | 66 | 12 | 6 | 2 | 6 | 200 |
| FG % 1st Half: 11-37 29.7% 3FG % 1st Half: 5-14 35.7% FT % 1st Half: 1-2 50.0% | 2nd 2nd | | -34 44.1 -16 31.3 -4 75.0 | % Gan | ne: 2 ne: 1 ne: | | 33 | .6% .3% .7% | | | | | | eadball ebounds 0,1 |
| Kentucky 76 • 24-5, 14-2 | 2 | Total | 3-Ptr | 1 | | ooun | | 1 | 1 | | | | 1 | |
| ## Player | | | | FT-FTA | - | | | | TP | Α | | Blk | | Min |
| os Adebayo, Edrice | f | 7-11 | 0-0 | 4-5 | 6 | | 15 | 2 | 18 | 0 | 0 | 1 | 0 | 35 |
| 32 Gabriel, Wenyen | f | 0-1 | 0-1 | 2-2 | 0 | 3 | 3 | 0 | 2 | 1 | 1 | 0 | 0 | 19 |
| D5 Monk, Malik | g | 9-18 | 5-7 | 10-11 | 1 | 3 | 4 | 2 | 33 | 5 | 6 | 0 | 0 | 33 |
| 11 Mulder, Mychal | g | 1-6 | 0-3 | 2-2 | 0 | 0 | 0 | 1 | 4 | 1 | 2 | 1 | 0 | 21 |
| 13 Briscoe, Isaiah | g | 3-6 | 0-0 | 3-5 | 1 | 7 | 8 | 4 | 9 | 2 | 2 | 0 | 0 | 26 |
| 15 Humphries, Isaac | | 1-1 | 0-0 | 0-0 | 0 | 0 | 0 | 0 | 2 | 0 | 0 | 0 | 0 | 4 |
| 25 Hawkins, Dominique | | 1-6 | 0-0 | 1-2 | 3 | 3 | 6 | 3 | 3 | 4 | 1 | 0 | 2 | 37 |
| 35 Willis, Derek | | 2-4 | 1-3 | 0-0 | 0 | 9 | 9 | 1 | 5 | 0 | 2 | 0 | 1 | 25 |
| Team | | | | | 1 | 2 | 3 | | | | 2 | | | |
| Totals | | 24-53 | 6-14 | 22-27 | 12 | 36 | 48 | 13 | 76 | 13 | 16 | 2 | 3 | 200 |
| FG % 1st Half: 8-28 28.6% 3FG % 1st Half: 2-8 25.0% FT % 1st Half: 10-13 76.9% Officials: Olandis Poole, Antinio Pe Technical fouls: Florida-Allen, KeV Attendance: 24431 | 2nd 2nd | I half: 4 I half: 12 Kipp Kiss | | '% Gan '% Gan | ne: 2 | 6-14 | 42 | .3% .9% .5% | | | | | | 0eadball ebounds 2 |
| Score by periods 1 | | | otal | | | Point | _ | In Paint | Of T/ | | 2nd | | ist | Bench |
| | 28 | | 56 | | | Point | 5 | Paint 26 | 1/ | | hance 11 | | eak 2 | Bench 12 |
| Kentucky 2 | 28 | 48 7 | 16 | | | UK | | 32 | 8 | | 11 | | ĩ | 10 |
| Last FG - UF 2nd-01:53, UK 2nd-00:3 Largest lead - UF by 12 1st-13:11, UK UF led for 24:45. UK led for 11:41. Ga | by | | | | | | | | | | 7 time d - 9 | | | |

#9/9 Kentucky 71, Texas A&M 63 March 4, 2017 | College Station, Texas

| | ntucky 71 • 26-5; 16-2 | | Total | 3-Ptr | | Dak | ooun | ala | | | | | | | |
|----------|-----------------------------------|------|-------------|-----------|--------|-------|-------------|--------|-------------|----------|----|------------|-------|----------|-------------|
| ## | Plaver | | | | FT-FTA | | Def | | PF | TP | ٨ | то | Blk | c+1 | Min |
| ## 00 | De'Aaron Fox | * | 6-13 | 2-4 | 5-5 | 0 | 3 | 3 | 3 | 19 | 1 | 10 | 0 | 0 | 25 |
| 00 | Edrice Adebayo | * | 6-7 | 0-0 | 1-3 | 4 | 4 | 3 8 | 2 | 13 | 1 | 1 | 2 | 0 | 36 |
| 03 05 | Malik Monk | * | 2-10 | 0-0 | 2-2 | 4 | 4 | 5 | 2 | 6 | 3 | 1 | 2 | 1 | 35 |
| 13 | Briscoe, Isaiah | * | 3-8 | 0-2 | 1-4 | 1 | 5 | 6 | 2 | 7 | 8 | 1 | 0 | 0 | 32 |
| 13 35 | Willis, Derek | * | 4-7 | 3-6 | 0-0 | 2 | 4 | 6 | 4 | 11 | 0 | 1 | 3 | 1 | 25 |
| 35 11 | Mulder, Mychal | | 1-5 | 1-5 | 0-0 | 0 | 0 | 0 | 2 | 3 | 1 | 0 | 0 | 0 | 10 |
| 11 15 | Humphries, Isaac | | 1-5 | 0-0 | 0-0 | 0 | 1 | 1 | 0 | 2 | 0 | 0 | 0 | 0 | 4 |
| 25 | Hawkins, Dominique | | 3-6 | 1-3 | 1-1 | 0 | 0 | 0 | 4 | 2 | 3 | 1 | 0 | 2 | 18 |
| | Gabriel, Wenyen | | 0-2 | 0-0 | 2-3 | 1 | 5 | 6 | 3 | 2 | 0 | 0 | 0 | 0 | 15 |
| 32 | Team | | 0-2 | 0-0 | 2-3 | 2 | 2 | 4 | 3 | 2 | 0 | 0 | 0 | 0 | 15 |
| _ | Totals | _ | 26-59 | 7-24 | 12-18 | 10 | 29 | 39 | 21 | 71 | 17 | 6 | 5 | 4 | 200 |
| | TOLAIS | | 20-59 | 7-24 | 12-10 | 10 | 29 | 39 | 21 | / 1 | 17 | 0 | 5 | 41 | 200 |
| | 6 % 1st Half: 13-34 38.2% | | I half: 13 | | | ne: 2 | | | | | | | | | Deadba |
| | 6 % 1st Half: 3-14 21.4% | | | 10 40.0 | | | 7-24 | | .2% | | | | | R | eboun 3 |
| FT | % 1st Half: 3-4 75.0% | 2nd | half: 9- | 14 64.3 | 3% Gan | ne: 1 | 2-18 | 66 | .7% | | | | | | 3 |
| To | xas A&M 63 • 16-14; 8 | - 10 | N SEC | | | | | | | | | | | | |
| 16 | xa3 A&m 03 * 10-14, 0 | | Total | 3-Ptr | | Pot | ooun | de | | | | | | | |
| | Dia | | | | FT-FTA | | | | 05 | TP | | то | DIL | cul | |
| ## | Player | _ | | | | | Def | | | | A | | Blk | | Min |
|)3 | Gilder, Admon | * | 7-17 | 3-8 | 5-8 | 3 | 2 | 5 | 4 | 22 | 4 | 0 | 0 | 1 | 39 |
|)5 | Hampton, JC | * | 0-2 | 0-2 | 1-2 | 0 | 2 | 2 | 5 | 1 | 1 | 1 | 0 | 1 | 26 |
| 10 | Trocha-Morelos, Tonny | * | 2-8 | 1-5 | 2-2 | 0 | 5 | 5 | 2 | 7 | 10 | 4 | 3 | 0 | 38 |
| 34 | Davis, Tyler | * | 4-9 | 0-0 | 3-5 | 2 | 6 | 8 | 3 | 11 | 0 | 2 | 0 | 0 | 35 |
| 42 | Miller, Tavario | * | 1-4 | 0-0 | 0-2 | 0 | 1 | 1 | 1 | 2 | 0 | 0 | 0 | 0 | 10 |
| 00 | Eubanks, Kobie | | 0-2 | 0-1 | 0-0 | 0 | 0 | 0 | 1 | 0 | 0 | 0 | 0 | 0 | 4 |
| 12 | Collins, Chris | | 0-0 | 0-0 | 0-0 | 0 | 0 | 0 | 1 | 0 | 0 | 1 | 0 | 0 | 1 |
| 33 | Carlton, Chase | | 0-0 | 0-0 | 0-1 | 0 | 0 | 0 | 0 | 0 | 1 | 0 | 0 | 1 | 12 |
| 44 | Williams, Robert | | 9-15 | 1-2 | 1-5 | 6 | 7 | 13 | 1 | 20 | 1 | 0 | 2 | 1 | 35 |
| | Team | | | | | 3 | 2 | 5 | | | | | | | |
| | Totals | | 23-57 | 5-18 | 12-25 | 14 | 25 | 39 | 18 | 63 | 17 | 8 | 5 | 4 | 200 |
| EC | 5 % 1st Half: 10-27 37.0% | 200 | half: 13 | 20 42 3 | 0% Con | ne: 2 | 2 57 | 40 | .4% | | | | | | Deadba |
| | % 1st Half: 2-5 40.0% | | | 13 23.1 | | | 5-18 | | .8% | | | | | | eboun |
| FT | % 1st Half: 6-13 46.2% | 2nd | half: 6- | 12 50.0 |)% Gan | ne: 1 | 2-25 | 48 | .0% | | | | | | 4,1 |
| | ials: Doug Shows, Vladimir Vo | | | ales Chas | | | | | | | | | | | |
| | nical fouls: Kentucky-None. T | | | | y | | | | | | | | | | |
| | ndance: 9528 | onu. | , nam 110 | | | | | | | | | | | | |
| | ······ | | | | | | | | | | | | | | |
| Sco | | st | | otal | | | | | In | Of | | 2nd | | ist | |
| Ken | | 2 | | /1 | | | Point UK | IS | Paint 32 | T/ 12 | | hanc 11 | | eak 4 | Bench 15 |
| Tex | as A&M 2 | 8 | 35 6 | 53 | | | TAM | U | 28 | 10 | | 9 | | 4 | 20 |
| | | | | | | | | | | | | | | | |
| .ast | FG - UK 2nd-01:10, TAMU 2nd-00 | | | | | | | | | ore ti | | | | | |
| | est lead - UK by 14 2nd-00:40, TA | | | | | | | | | | | | times | | |

#9/9 Kentucky 73, Vanderbil<u>t 67</u> Feb. 28, 2017 | Lexington, Ky.

| Va | nderbilt 67 • 16-14, 9-8 | | | | | | | | | | | | | | |
|--------------------|--|----------------------------|-------------------------|---------------------|--------|-------------------------|-------|------|-------------|-------------------|----|-----|-------------|-----|------------------------|
| | | Tc | otal | 3-Ptr | | Reb | ooun | ds . | | | | | | | |
| ## | Player | FG- | FGA | FG-FGA | FT-FTA | Off | Def | Tot | PF | TP | Α | TO | Blk | Stl | Min |
| 03 | KORNET, Luke f | 7- | 13 | 3-8 | 4-4 | 1 | 4 | 5 | 2 | 21 | 0 | 0 | 1 | 1 | 36 |
| 11 | ROBERSON, Jeff f | 3 | -8 | 1-4 | 2-2 | 1 | 5 | 6 | 1 | 9 | 2 | 6 | 1 | 1 | 36 |
| 02 | TOYE, Joe g | 3 | -8 | 3-6 | 6-8 | 0 | 1 | 1 | 4 | 15 | 0 | 1 | 0 | 0 | 30 |
| 13 | LACHANCE, Riley | | -4 | 1-2 | 0-0 | 0 | 6 | 6 | 4 | 5 | 2 | 2 | 0 | 1 | 32 |
| 24 | CRESSLER, Nolan | | -7 | 1-2 | 0-2 | 0 | 5 | 5 | 5 | 9 | 2 | 3 | 0 | 2 | 30 |
| 01 | WILLIS, Payton | 3 | -5 | 2-2 | 0-0 | 0 | 1 | 1 | 2 | 8 | 1 | 3 | 0 | 0 | 10 |
| 05 | FISHER-DAVIS, Matthe | 0 | -4 | 0-4 | 0-0 | 0 | 2 | 2 | 4 | 0 | 3 | 1 | 1 | 0 | 18 |
| 12 | BAPTISTE, Djery | 0 | -0 | 0-0 | 0-0 | 0 | 0 | 0 | 2 | 0 | 0 | 2 | 0 | 0 | 4 |
| 15 | BROWN, Clevon | 0 | -0 | 0-0 | 0-0 | 0 | 0 | 0 | 1 | 0 | 0 | 0 | 0 | 0 | 4 |
| | Team | | | | | 2 | 0 | 2 | | | | | | | |
| | Totals | 22 | -49 | 11-28 | 12-16 | 4 | 24 | 28 | 25 | 67 | 10 | 18 | 3 | 5 | 200 |
| FT | | | f: 12 | 12 41.7 -14 85.7 | | ne: 1 ne: 1 | 2-16 | 75 | | | | | | F | ebound 2 |
| | | | otal | 3-Ptr | | Reb | ooun | ds . | | | | | | | |
| ## | Player | FG- | FGA | FG-FGA | FT-FTA | Off | Def | Tot | PF | TP | Α | TO | Blk | Stl | Min |
| 03 | Adebayo, Edrice f | 4 | -6 | 0-0 | 8-10 | 1 | 5 | 6 | 4 | 16 | 0 | 2 | 1 | 2 | 37 |
| 35 | Willis, Derek f | 1 | -4 | 1-4 | 0-2 | 0 | 8 | 8 | 3 | 3 | 1 | 0 | 3 | 0 | 28 |
| 11 | Mulder, Mychal g | 2 | -3 | 1-2 | 0-0 | 0 | 0 | 0 | 1 | 5 | 0 | 0 | 0 | 1 | 7 |
| 13 | Briscoe, Isaiah g | 3 | -6 | 0-1 | 1-2 | 3 | 4 | 7 | 2 | 7 | 6 | 0 | 0 | 0 | 31 |
| 25 | Hawkins, Dominique g | 1 | -3 | 0-1 | 0-0 | 0 | 2 | 2 | 1 | 2 | 1 | 1 | 0 | 1 | 21 |
| 00 | Fox, De'Aaron | 5 | -9 | 1-1 | 2-2 | 0 | 4 | 4 | 1 | 13 | 1 | 5 | 0 | 0 | 26 |
| 05 | Monk, Malik | 8- | 21 | 2-6 | 9-10 | 1 | 1 | 2 | 1 | 27 | 1 | 3 | 0 | 0 | 35 |
| 15 | Humphries, Isaac | | -0 | 0-0 | 0-0 | 1 | 1 | 2 | 0 | 0 | 0 | 0 | 0 | 0 | 3 |
| 32 | Gabriel, Wenyen | 0 | -3 | 0-2 | 0-0 | 0 | 0 | 0 | 0 | 0 | 0 | 0 | 0 | 0 | 12 |
| | Team | | | | | 2 | 0 | 2 | 1 | | | | | | |
| | Totals | 24 | -55 | 5-17 | 20-26 | 8 | 25 | 33 | 14 | 73 | 10 | 11 | 4 | 4 | 200 |
| 3FG FT Offic | % 1st Half: 2-10 20.0% 2n | d hali d hali ns, Ja | f: 3 f: 16 imie L | | % Gan | ne: 2 ne: 1 ne: 2 | 5-17 | 29 | .4% | | | | | | Deadba tebound 5 |
| Atte Sco | ndance: 24036 re by periods 1st | 2nd | To | otal | | | Point | ts | In Paint | Of T/ | | 2nd | Fa e Bro | ist | Bench |
| | | | | 13 | | | VU | ~ | 18 | 9 | | 5 | (| C | 8 |
| Ken | tucky 24 | 49 | | 3 | | | UK | | 30 | 2 | 1 | 6 | 8 | 3 | 40 |
| Larg | FG - VU 2nd-00:33, UK 2nd-00:49. ast lead - VU by 19 1st-08:03, UK by ad for 33:52. UK led for 03:10. Game | | | | | | | | | core ti ead ch | | | | | |

#8/8 Kentucky 71, Georgia 60 March 10, 2017 | Nashville, Tenn.

| Ge | orgia 60 • 19-14, 9-9 | | | | | | | | | | | | | | |
|----|-----------------------|---|--------|--------|--------|-----|------|-------|----|----|---|----|-----|-----|---|
| | - | | Total | 3-Ptr | | Re | boun | nds . | | | | | | | |
| ## | Player | | FG-FGA | FG-FGA | FT-FTA | Off | Def | Tot | PF | TP | Α | то | Blk | Stl | Ν |
| 01 | Maten, Yante | f | 3-11 | 1-1 | 5-6 | 2 | 4 | 6 | 3 | 12 | 1 | 3 | 0 | 1 | |
| 13 | Wilridge, E'Torrion | f | 2-3 | 2-2 | 1-2 | 1 | 5 | 6 | 1 | 7 | 0 | 0 | 0 | 1 | 1 |
| 34 | Ogbeide, Derek | f | 2-3 | 0-0 | 0-2 | 3 | 12 | 15 | 5 | 4 | 0 | 1 | 0 | 0 | |
| 03 | Parker, Juwan | g | 2-4 | 0-1 | 0-2 | 0 | 1 | 1 | 0 | 4 | 1 | 0 | 0 | 0 | |
| 30 | Frazier, J.J. | g | 4-17 | 0-3 | 7-7 | 1 | 6 | 7 | 3 | 15 | 4 | 3 | 0 | 0 | |
| 00 | Jackson, William II | | 1-4 | 0-2 | 1-2 | 0 | 0 | 0 | 4 | 3 | 2 | 1 | 1 | 0 | |
| 02 | Harris, Jordan | | 0-0 | 0-0 | 0-0 | 0 | 0 | 0 | 0 | 0 | 0 | 1 | 0 | 0 | |
| 04 | Crump, Tyree | | 1-6 | 1-5 | 0-0 | 0 | 0 | 0 | 1 | 3 | 1 | 0 | 0 | 0 | |
| 05 | Diatta, Pape | | 2-4 | 1-2 | 2-3 | 0 | 1 | 1 | 4 | 7 | 0 | 2 | 0 | 0 | |
| 32 | Edwards, Mike | | 2-5 | 0-0 | 1-2 | 1 | 2 | 3 | 1 | 5 | 0 | 0 | 0 | 0 | |
| | Team | | | | | 3 | 0 | 3 | | | | 2 | | | |

| | | | Total | 3-Ptr | | Re | boun | ds | | | | | | | |
|-----|-----------------------|-----|---------|---------------------------------|--------|-----|------------------------|-----|-------------------|----|---|----|-----|-----|--------------------------|
| ## | Player | | FG-FGA | FG-FGA | FT-FTA | Off | Def | Tot | PF | TP | Α | ТО | Blk | Stl | Min |
| 01 | Maten, Yante | f | 3-11 | 1-1 | 5-6 | 2 | 4 | 6 | 3 | 12 | 1 | 3 | 0 | 1 | 27 |
| 13 | Wilridge, E'Torrion | f | 2-3 | 2-2 | 1-2 | 1 | 5 | 6 | 1 | 7 | 0 | 0 | 0 | 1 | 32 |
| 34 | Ogbeide, Derek | f | 2-3 | 0-0 | 0-2 | 3 | 12 | 15 | 5 | 4 | 0 | 1 | 0 | 0 | 22 |
| 03 | Parker, Juwan | g | 2-4 | 0-1 | 0-2 | 0 | 1 | 1 | 0 | 4 | 1 | 0 | 0 | 0 | 12 |
| 30 | Frazier, J.J. | g | 4-17 | 0-3 | 7-7 | 1 | 6 | 7 | 3 | 15 | 4 | 3 | 0 | 0 | 38 |
| 00 | Jackson, William II | | 1-4 | 0-2 | 1-2 | 0 | 0 | 0 | 4 | 3 | 2 | 1 | 1 | 0 | 18 |
| 02 | Harris, Jordan | | 0-0 | 0-0 | 0-0 | 0 | 0 | 0 | 0 | 0 | 0 | 1 | 0 | 0 | 3 |
| 04 | Crump, Tyree | | 1-6 | 1-5 | 0-0 | 0 | 0 | 0 | 1 | 3 | 1 | 0 | 0 | 0 | 15 |
| 05 | Diatta, Pape | | 2-4 | 1-2 | 2-3 | 0 | 1 | 1 | 4 | 7 | 0 | 2 | 0 | 0 | 10 |
| 32 | Edwards, Mike | | 2-5 | 0-0 | 1-2 | 1 | 2 | 3 | 1 | 5 | 0 | 0 | 0 | 0 | 23 |
| | Team | | | | | 3 | 0 | 3 | | | | 2 | | | |
| | Totals | | 19-57 | 5-16 | 17-26 | 11 | 31 | 42 | 22 | 60 | 9 | 13 | 1 | 2 | 200 |
| 3FG | % 1st Half: 1-8 12.5% | 2nc | half: 4 | -27 37.0 -8 50.0 -17 64.7 | 0% Gan | ne: | 19-57 5-16 17-26 | 31 | .3% .3% .4% | | | | | | Deadball ebounds 7 |

Kentucky 71 • 27-5, 16-2

| | j | - | | | | | | | | | | | | | |
|--|--|-------------------------------|---------------------------------------|-----------------------------|--------|-------------------------|------|-----|-------------------|-------------------|-----|-------------|-------|-----|--------------------------|
| | | | Total | 3-Ptr | | | boun | | | | | | | | |
| ## Pla | ayer | | FG-FGA | FG-FGA | FT-FTA | Off | Def | Tot | PF | TP | Α | TO | Blk | Stl | Min |
| 03 Ad | debayo, Edrice | f | 4-9 | 0-0 | 5-7 | 4 | 6 | 10 | 3 | 13 | 1 | 2 | 1 | 0 | 35 |
| 35 W | illis, Derek | f | 2-6 | 2-6 | 1-2 | 1 | 10 | 11 | 5 | 7 | 0 | 1 | 4 | 0 | 32 |
| 00 FC | ox, De'Aaron | g | 7-12 | 1-2 | 5-8 | 2 | 1 | 3 | 4 | 20 | 4 | 2 | 0 | 1 | 27 |
| 05 M | onk, Malik | g | 1-7 | 0-1 | 0-2 | 0 | 2 | 2 | 3 | 2 | 1 | 2 | 0 | 1 | 26 |
| 13 Br | iscoe, Isaiah | g | 8-15 | 1-2 | 3-6 | 2 | 4 | 6 | 3 | 20 | 2 | 2 | 0 | 2 | 34 |
| 11 M | ulder, Mychal | | 1-2 | 1-2 | 1-2 | 0 | 1 | 1 | 0 | 4 | 0 | 0 | 0 | 0 | 10 |
| 15 HI | umphries, Isaac | | 0-0 | 0-0 | 0-0 | 1 | 1 | 2 | 1 | 0 | 0 | 1 | 0 | 0 | 5 |
| 25 Ha | awkins, Dominique | | 0-7 | 0-2 | 5-6 | 1 | 1 | 2 | 2 | 5 | 1 | 0 | 0 | 2 | 23 |
| 32 Ga | abriel, Wenyen | | 0-2 | 0-0 | 0-0 | 1 | 2 | 3 | 1 | 0 | 0 | 0 | 1 | 0 | 8 |
| Te | eam | | | | | 1 | 1 | 2 | | | | | | | |
| To | otals | | 23-60 | 5-15 | 20-33 | 13 | 29 | 42 | 22 | 71 | 9 | 10 | 6 | 6 | 200 |
| 3FG % FT % Officials Technic Attenda | | 2nd 2nd ndsay Kentud | i half: 16 , Chuck Jo :ky-None. | -7 14.3 -27 59.3 ones | 3% Gan | ne: 2 ne: 1 ne: 2 | 5-15 | 33 | .3% .3% .6% | | | | | R | Deadball ebounds 6 |
| Score | by periods | 1st | | otal | | | Poin | | In | Off T/C | | 2nd | | st | |
| Georgia | 3 | 25 | | 50 | | | UGA | | Paint 22 | 2 | 5 0 | hance 18 | e Bro | | Bench 18 |
| Kentuc | ky | 32 | 39 7 | /1 | | | UK | | 32 | 18 | | 15 | | | 9 |
| Largest I | - UGA 2nd-00:12, UK 2nd-0 ead - UGA None, UK by 18 for 00:00. UK led for 37:57 | 2nd-1 | | for 02:03 | | | | | | ore tie ad cha | | | | | |



#8/8 Kentucky 79, Alabama 74 March 11, 2017 | Nashville, Tenn.

| Alabama 74 • 19-14, 10-8 Total 3-Ptr Rebounds | | | | | | | | | | | | | |
|---|--|------------------------------------|------------------|-------------------------|---------------|----------|-------------------|-------------------|----|-------------|-----|------------|----------------------------|
| | Total | 3-Ptr | | Reb | ooun | ds | | | | | | | |
| ## Player | FG-FGA | FG-FGA | FT-FTA | Off | Def | Tot | PF | TP | А | то | Blk | Stl | Min |
| 10 Taylor, Jimmie | f 3-6 | 0-0 | 1-1 | 0 | 3 | 3 | 3 | 7 | 1 | 0 | 1 | 1 | 24 |
| 21 Olaniyan, Bola | f 4-4 | 0-0 | 0-0 | 2 | 2 | 4 | 4 | 8 | 1 | 0 | 0 | 0 | 14 |
| 25 Key, Braxton | f 4-15 | 0-1 | 3-6 | 4 | 2 | 6 | 4 | 11 | 4 | 3 | 0 | 0 | 36 |
| 01 Norris, Riley | 1-6 | 1-5 | 6-8 | 1 | 5 | 6 | 2 | 9 | 0 | 2 | 0 | 0 | 35 |
| 12 Ingram, Dazon | 7-12 | 0-2 | 3-3 | 2 | 2 | 4 | 5 | 17 | 2 | 4 | 0 | 0 | 34 |
| 02 Schaffer, Lawson | 0-0 | 0-0 | 0-0 | 0 | 0 | 0 | 0 | 0 | 0 | 0 | 0 | 0 | 0+ |
| 03 Collins, Corban | 3-3 | 1-1 | 1-1 | 0 | 1 | 1 | 5 | 8 | 0 | 1 | 0 | 0 | 15 |
| 05 Johnson Jr, Avery | 3-11 | 1-4 | 0-0 | 0 | 1 | 1 | 2 | 7 | 2 | 1 | 0 | 1 | 23 |
| 22 Davis, Ar'Mond | 1-3 | 0-1 | 0-0 | 0 | 0 | 0 | 0 | 2 | 0 | 0 | 0 | 0 | 3 |
| 35 Hall, Donta | 2-2 | 0-0 | 1-1 | 1 | 2 | 3 | 3 | 5 | 0 | 0 | 2 | 2 | 16 |
| Team | | | | 2 | 3 | 5 | | | | 1 | | | |
| Totals | 28-62 | 3-14 | 15-20 | 12 | 21 | 33 | 28 | 74 | 10 | 12 | 3 | 4 | 200 |
| 3FG % 1st Half: 2-8 25.0% 2 | | 5-30 53.3 I-6 16.3 -13 69.2 | 7% Gar | ne: 2 ne: 3 ne: 1 | 3-14 | 21 | .2% .4% .0% | | | | | | Deadball ebounds 5 |
| ······ | Total | 3-Ptr | | Ret | ooun | ds | | | | | | | |
| ## Player | | FG-FGA | ET-ETA | | | | PF | TP | А | то | BIk | Stl | Min |
| | f 3-4 | 0-0 | 4-6 | 2 | 7 | 9 | 4 | 10 | 0 | 1 | 1 | 3 | 39 |
| | f 2-5 | 2-3 | 0-0 | 1 | 1 | 2 | 2 | 6 | 1 | 0 | 1 | 0 | 20 |
| | 8-12 | 1-2 | 11-15 | 0 | 5 | 2 | 2 | 28 | 2 | 5 | 0 | 2 | 35 |
| | 6-14 | 2-5 | 6-10 | 0 | 4 | 4 | 2 | 20 | 2 | 3 | 0 | 0 | 35 |
| | 1-3 | 0-1 | 4-5 | 1 | 0 | 1 | 4 | 6 | 2 | 1 | 0 | 1 | 18 |
| 11 Mulder, Mychal | 0-1 | 0-1 | 0-0 | 0 | 0 | 0 | 1 | 0 | 0 | 0 | 0 | 0 | 6 |
| 15 Humphries, Isaac | 0-0 | 0-0 | 0-0 | 0 | 1 | 1 | 0 | 0 | 0 | 1 | 0 | 0 | 1 |
| 25 Hawkins, Dominique | 2-3 | 1-1 | 2-2 | 0 | 0 | 0 | 4 | 7 | 1 | 0 | 0 | 1 | 29 |
| 32 Gabriel, Wenyen | 1-2 | 0-1 | 0-1 | 1 | 3 | 4 | 1 | 2 | 1 | 1 | 0 | 0 | 17 |
| Team | 1-2 | 0-1 | 0-1 | 2 | 0 | 2 | | 2 | | 1 | 0 | 0 | 17 |
| Totals | 23-44 | 6-14 | 27-39 | 7 | 21 | 28 | 20 | 79 | 10 | 13 | 2 | 7 | 200 |
| 3FG % 1st Half: 3-8 37.5% 2 FT % 1st Half: 6-13 46.2% 2 | nd half: 1 nd half: 3 nd half: 2 | 1-23 47.8 3-6 50.0 1-26 80.8 | 3% Gar 0% Gar | ne: 2 ne: 1 ne: 2 | 23-44 6-14 | 52 42 | .3% | | | | | | Deadball ebounds 5,1 |
| Officials: Doug Shows, Tony Greene Technical fouls: Alabama-None. Ken Attendance: 19196 | tucky-None | ». Š | | | | | | | | | | | |
| Score by periods 1st | | otal | | | Point | | In Paint | Of T/ | | 2nd | | ast eak | Bonch |
| Alabama 32 | | 74 | | | UA | 5 | Paint 46 | 15 | | hance 15 | | еак 2 | Bench 22 |
| Kentucky 33 | 46 | 79 | | | UK | | 24 | 12 | | 12 | | 4 | 9 |
| Last FG - UA 2nd-00:07, UK 2nd-01:41. Largest lead - UA by 10 1st-13:29, UK b UA led for 12:19. UK led for 26:21. Gam | | | | | | | | core ti ead ch | | | | i. | |

#5/5 Kentucky 79, Northern Kentucky 70 March 17, 2017 | Indianapolis

| RG FG FT ficial chart | | 2nd 2nd Simp | i half: 20 son, Ray one. Kento 2nd Te 46 7 | 2-6 0-1 0-6 0-0 1-2 0-1 3-17 -26 38.5 -9 11.1 +23 87.0 Styuns | 2-2 3-4 6-7 3-5 0-0 0-0 2-2 1-2 72-28 % Gan % Gan | 6 1 2 0 0 0 0 0 0 2 11 1 ne: 2 ne: 2 | 3-17 | 17 78 | .3% .6% | 8 19 12 17 0 0 7 1 |) (| 3 0 6 0 1 0 0 0 1 1 12 2ad | • Bri | Ř | 29 29 34 34 31 4 20 9 200 200 200 200 200 200 200 200 20 |
|-----------------------------------|---|---|---|--|---|---|--|--|--|---|---|---|--|--|--|
| RG RG FT Fici | Fox, De'Aaron Monk, Malik Briscoe, Issaiah Mulder, Mychal Humphries, Issaia Hawkins, Dominique Gabriel, Wenyea Team Totale % 1st Half: 17-35 % 1st Half: 2-8 % 1st Half: 2-8 % 1st Half: 2-5 % | 0 9 0 2nd 2nd 2nd 2nd 2nd 2nd 2nd 2nd 2nd 2nd | 8-15 3-11 0-1 0-1 2-3 0-3 27-61 5 half: 10 5 half: 20 5 con, Ray one, Kento | 2-6 0-1 0-6 0-0 1-2 0-1 3-17 -25 38.5 -9 11.1 +23 87.0 Styons arky-None | 2-2 3-4 6-7 3-5 0-0 0-0 2-2 1-2 72-28 % Gan % Gan | 1 2 0 0 0 0 0 2 11 11 ne: 2 | 6 0 2 8 1 0 2 1 3 35 27-61 3-17 | 7 2 8 1 2 2 8 1 2 2 1 5 46 44 17 | 4 2 1 1 3 1 15 .5% | 8 19 12 17 0 0 7 1 79 | 3 3 2 2 1 0 0 0 0 12 | 0 6 0 1 0 0 0 1 1 12 | 3 2 1 2 0 0 0 0 0 9 | 2 1 0 2 0 0 0 0 0 0 0 0 0 0 0 0 0 0 0 0 | 29 34 34 31 4 20 9 200 |
| RG FT | Fox, De'Aaron Monk, Malik Briscoe, Isaiah Mulder, Mychal Humphries, Isaac Hawkins, Dominique Gabriel, Wenyen Team Team Totale % 1st Half: 17-35 % 1st Half: 2-8 % 1st Half: 2- | 0 9 0 2nd 2nd 2nd Simp | 8-15 3-11 7-11 0-1 2-3 0-3 27-61 half: 10 half: 11 half: 20 con, Ray | 2-6 0-1 0-6 0-0 1-2 0-1 3-17 -26 38.5 -9 11.1 +23 87.0 Styuns | 2-2 3-4 6-7 3-5 0-0 0-0 2-2 1-2 72-28 % Gan % Gan | 1 2 0 0 0 0 0 2 11 11 ne: 2 | 6 0 2 8 1 0 2 1 3 35 27-61 3-17 | 7 2 8 1 2 2 8 1 2 2 1 5 46 44 17 | 4 2 1 1 3 1 15 .3% | 8 19 12 17 0 0 7 1 | 3 2 2 1 0 0 0 | 0 6 0 1 0 0 0 1 1 1 | 3 2 1 2 0 0 0 0 | 2 1 0 2 0 0 0 0 0 5 | 29 34 34 31 4 20 9 200 |
| Fig | Fox, De'Aaron Monk, Malik Briscoe, Isaiah Mulder, Nychal Humphries, Isaac Hawkins, Dominique Gabriel, Wenyesn Teatak Testak Hist Half: 17-35 48.6% % 1st Half: 2-8 25.0% | 0 9 0 2m 2m | 8-15 3-11 7-11 0-1 2-3 0-3 27-61 thaif: 10 thaif: 10 | 2-6 0-1 0-6 0-0 1-2 0-1 3-17 +26 38.5 -9 11.1 | 2-2 3-4 6-7 3-5 0-0 2-2 1-2 72-28 % Gam | 1 2 0 0 0 0 0 2 11 11 ne: 2 | 6 0 2 8 1 0 2 1 3 35 27-61 3-17 | 7 2 8 1 2 2 8 1 2 2 1 5 46 44 17 | 4 2 1 1 3 1 15 .3% | 8 19 12 17 0 0 7 1 | 3 2 2 1 0 0 0 | 0 6 0 1 0 0 0 1 1 1 | 3 2 1 2 0 0 0 0 | 2 1 0 2 0 0 0 0 0 5 | 29 34 34 31 4 20 9 200 |
| i i i F G | Fox, De'Aaron Monk, Malik Briscoe, Isaiah Mulder, Mychal Hurnphries, Isaac Hawkins, Dominique Gabriel, Wenyen Team Team Totals % 1st Haft 17-35 48.6% | 0 9 0 | 8-15 3-11 7-11 0-1 2-3 0-3 27-61 half: 10 | 2-6 0-1 0-6 0-0 0-1 0-0 1-2 0-1 3-17 -26 38.5 | 2-2 3-4 6-7 3-5 0-0 0-0 2-2 1-2 22-28 % Gam | 1 2 0 0 0 0 0 2 11 11 me: 2 | 6 0 2 8 1 0 2 1 3 35 27-61 | 7 2 8 1 0 2 1 5 46 44 | 4 2 1 0 1 3 1 15 .3% | 8 19 12 17 0 0 7 1 | 3 2 2 1 0 0 0 | 0 6 0 1 0 0 0 1 1 1 | 3 2 1 2 0 0 0 0 | 2 1 0 2 0 0 0 0 0 5 | 29 34 34 31 4 20 9 200 |
| | Fox, De'Aaron Monk, Malik Briscoe, Isaiah Mulder, Nychal Humphries, Isaac Hawkins, Dominique Gabriel, Wenyen Team Totale | 9 | 8-15 3-11 7-11 0-1 0-1 2-3 0-3 27-61 | 2-6 0-1 0-6 0-0 0-1 0-0 1-2 0-1 3-17 | 2-2 3-4 6-7 3-5 0-0 0-0 2-2 1-2 22-28 | 1 2 0 0 0 0 0 0 2 11 | 6 0 2 8 1 0 2 1 3 35 | 7 2 8 1 0 2 1 5 46 | 4 2 1 1 0 1 3 1 15 | 8 19 12 17 0 0 7 1 | 3 2 2 1 0 0 0 | 0 6 0 1 0 0 0 1 1 1 | 3 2 1 2 0 0 0 0 | 2 1 0 2 0 0 0 0 0 5 | 29 34 34 31 4 20 9 |
| | Fox, De'Aaron Monk, Malik Briscoe, Isaiah Mulder, Mychal Humphries, Isaac Hawkins, Dominique Gabriel, Wenyen Team | 9 | 8-15 3-11 7-11 0-1 0-1 2-3 0-3 | 2-6 0-1 0-6 0-0 0-1 0-0 1-2 0-1 | 2-2 3-4 6-7 3-5 0-0 0-0 2-2 1-2 | 1 2 0 0 0 0 0 0 0 0 0 0 0 0 0 0 0 | 6 0 2 8 1 0 2 1 3 | 7 2 8 1 0 2 1 5 | 4 2 1 1 0 1 3 1 | 8 19 12 17 0 0 7 1 | 3 2 2 1 0 0 0 | 0 6 0 1 0 0 0 1 1 1 | 3 2 1 2 0 0 0 0 | 2 1 2 0 0 0 0 0 | 29 34 34 31 4 20 9 |
| | Fox, De'Aaron Monk, Malik Briscoe, Isaiah Mulder, Mychal Humphries, Isaac Hawkins, Dominique | 9 | 8-15 3-11 7-11 0-1 0-1 2-3 | 2-6 0-1 0-6 0-0 0-1 0-0 1-2 | 2-2 3-4 6-7 3-5 0-0 0-0 2-2 | 1 2 0 0 0 0 0 0 | 6 0 2 8 1 0 2 1 | 7 2 8 1 0 2 1 | 4 2 1 1 0 1 3 | 8 19 12 17 0 0 7 | 3 3 2 2 1 0 0 | 0 6 0 1 0 0 0 | 3 2 1 2 0 0 0 | 2 1 0 2 0 0 0 | 29 34 34 31 4 20 |
| | Fox, De'Aaron Monk, Malik Briscoe, Isaiah Mulder, Mychal Humphries, Isaac | 9 | 8-15 3-11 7-11 0-1 0-1 | 2-6 0-1 0-6 0-0 0-1 0-0 | 2-2 3-4 6-7 3-5 0-0 0-0 | 1 2 0 0 0 0 0 | 6 0 2 8 1 | 7 2 8 1 0 | 4 2 1 1 0 1 | 8 19 12 17 0 0 | 3 3 2 2 1 0 | 0 6 0 1 0 | 3 2 1 2 0 0 | 2 1 0 2 0 0 | 29 34 34 31 4 2 |
| 1 5 1 | F ox, De'Aaron Monk, Malik B riscoe, Isaiah Mulder, Mychal | 9 | 8-15 3-11 7-11 0-1 | 2-6 0-1 0-6 0-0 0-1 | 2-2 3-4 6-7 3-5 0-0 | 1 2 0 0 0 | 6 0 2 8 1 | 7 2 2 8 1 | 4 2 1 1 0 | 8 19 12 17 0 | 3 3 2 2 2 1 | 0 6 0 1 0 | 3 2 1 2 0 | 2 1 0 2 0 | 29 34 34 31 4 |
| 5 | Fox, De'Aaron Monk, Malik Briscoe, Isaiah | 9 | 8-15 3-11 7-11 | 2-6 0-1 0-6 0-0 | 2-2 3-4 6-7 3-5 | 1 2 0 0 | 6 10 2 8 | 7 2 2 8 | 4 2 1 1 | 8 19 12 17 | 3 3 2 2 2 | 0 6 0 1 | 3 2 1 2 | 2 1 0 2 | 29 34 34 31 |
| 5 | Fox, De'Aaron Monk, Malik | ø | 8-15 3-11 | 2-6 0-1 0-6 | 2-2 3-4 6-7 | 1 2 0 | 6 D 2 | 7 2 2 | 4 2 1 | 8 19 12 | 3 3 2 | 0 6 0 | 3 2 1 | 2 1 0 | 29 34 34 |
| | | | | 2-6 | 2-2 | 1 | 6 0 | 7 2 | 4 | 8 19 | 3 | 0 | 3 2 | 2 | 29 |
| 5 | Willis, Derek | 1 | 2-7 | | | - | | | | | _ | _ | | | |
| | | | | | | 6 | 12 | 18 | | | - 1 | | 1 | LPI | |
| | Adebayo, Edrice | t | 5-9 | 0-0 | 5-6 | | | - | | 15 | | | | _ | 37 |
| , | Plaver | | Total Inccca | 3-Ptr FG-FGA | ET-ETA | | boun Def | | PF | TP | A | то | Bik | ايو | Min |
| ia | lucky 79 = 30-5 | | | | | | | | | | | | | | |
| FG | % 1st Half: 9-37 24.3% % 1st Half: 3-17 17.6% % 1st Half: 3-3 100.0 | 2.00 | | -346 47.2 •15 33.3 •88 87.5 | 96 Gam | ne: 2 ne: 1 ne: 1 | 8-32 | 25 | .0% | | | | | | eboun 0 |
| | | | 26-73 | | 10-11 | | 27 | | | 70 | 11 | 8 | 3 | -1 | 200 |
| | Team Totas | | 36 33 | 8-32 | 10.11 | 3 | 1 | 40 | 22 | 78 | | | 3 | - | 700 |
| | WALTON, Dantez | | 0-4 | 0-3 | 0-0 | 0 | 4 | 4 | 0 | Ð | 1 | 0 | 0 | Q | 9 |
| 3 | GILLIS, Brennan | | 0-1 | 0-0 | 0-0 | 0 | 1 | 1 | 2 | 0 | 0 | 1 | 0 | 0 | 4 |
| | FAULKNER, Mason | | 1-3 | 1-2 | 0-0 | Ô | 4 | 4 | ŝ | 3 | ž | î | Ô | 1 | 2ĭ |
| | GARRETT, Jeff | 0 | 0-0 | 0-0 | 0-0 | 1 | 2 | 3 | 1 | 0 | 0 | 1 | 1 | 1 | 8 |
| | MURRAY, COIE HOLLAND II, Lavone | g | 2-9 | 2-9 | 0-0 | 0 | 4 2 | 4 Z | 2 | 22 | 2 | 3 | 0 | 1 | 32 31 |
| | MCDONALD, Drew | ¢ | | | 1-1 | - | | | | | | - | 0 | | 36 |
| 8 | WILLIAMS, Carson | f | 7-10 | 0-0 | 7-7 | 5 | 4 | 9 | 2 | 21 | 1 | 0 | 0 | 0 | 30 |
| | GARNETT, Jordan | t | 1-7 | 1-3 | 1-2 | Z | 2 | 4 | 1 | 4 | 0 | 1 | 0 | Q | 29 |
| | Player | | FG-FGA | FG-FGA | FT-FTA | Off | Def | Tat | PF | тр | A | то | Bik | Sti | Min |
| | WILLIAMS, Carson | f f G | Tetal FG-FGA 1-7 | 1-3 | 1-2 7-7 | off 2 | 2 | Tat 4 | 1 | 4 | 0 | 1 | | 0 | 0 0 0 2 |

#8/8 Kentucky 82, Arkansas 65 March 12, 2017 | Nashville, Tenn.

| Arkansas 65 • 25-9, 1 | 12-6 | | | | | | | | | | | | | |
|--|------------------------------|--|---|----------------------------|-------------------------|--------------|----------|-------------------|------------------|--------|---------|-------|-----|---------------------------------|
| | | Total | 3-Ptr | | | oun | ds | | | | | | | |
| ## Player | | FG-FGA | FG-FGA | FT-FTA | Off | Def | Tot | PF | TP | Α | TO | Blk | Stl | Min |
| 13 Thomas, Dustin | f | 2-3 | 0-0 | 0-0 | 1 | 2 | 3 | 3 | 4 | 0 | 2 | 0 | 1 | 21 |
| 33 Kingsley, Moses | f. | 3-6 | 0-0 | 2-2 | 2 | 4 | 6 | 3 | 8 | 0 | 3 | 2 | 0 | 24 |
| oo Barford, Jaylen | g | 4-13 | 1-4 | 4-4 | 0 | 2 | 2 | 3 | 13 | 1 | 2 | 0 | 1 | 29 |
| 03 Hannahs, Dusty | g | 4-12 | 1-5 | 5-5 | 0 | 0 | 0 | 3 | 14 | 0 | 2 | 0 | 0 | 27 |
| 21 Watkins, Manuale | g | 3-5 | 1-3 | 0-1 | 2 | 2 | 4 | 4 | 7 | 2 | 3 | 0 | 2 | 24 |
| 01 Thompson, Trey | | 0-1 | 0-0 | 0-0 | 0 | 1 | 1 | 2 | 0 | 4 | 0 | 2 | 0 | 19 |
| 04 Macon, Daryl | | 7-11 | 1-4 | 3-4 | 1 | 3 | 4 | 3 | 18 | 1 | 1 | 0 | 2 | 31 |
| 05 Cook, Arlando | | 0-1 | 0-0 | 0-2 | 1 | 1 | 2 | 0 | 0 | 0 | 0 | 0 | 0 | 8 |
| 12 Hazen, Brachen | | 0-0 | 0-0 | 0-0 | 0 | 0 | 0 | 0 | 0 | 0 | 0 | 0 | 0 | 1 |
| 23 Jones, CJ | | 0-0 | 0-0 | 0-0 | 0 | 1 | 1 | 0 | 0 | 0 | 0 | 0 | 0 | 1 |
| 31 Beard, Anton | | 0-3 | 0-2 | 1-2 | 0 | 0 | 0 | 1 | 1 | 0 | 1 | 0 | 1 | 15 |
| Team | | | | | 1 | 2 | 3 | | | | | | _ | |
| Totals | | 23-55 | 4-18 | 15-20 | 8 | 18 | 26 | 22 | 65 | 8 | 14 | 4 | 7 | 200 |
| FG % 1st Half: 10-27 37.4 3FG % 1st Half: 3-12 25.4 FT % 1st Half: 7-10 70.4 Kentucky 82 • 29-5, | 0% 2nd 0% 2nd | I half: 8- | -6 16.7 10 80.0 | % Gan | ne: 2 ne: 4 ne: 1 | 4-18 5-20 | 22 75 | .8% .2% .0% | | | | | | Deadball ebounds 1 |
| | | Total | 3-Ptr | | Reb | oun | ds . | | | | | | | |
| ## Player | | FG-FGA | FG-FGA | FT-FTA | Off | Def | Tot | PF | TP | Α | ТО | Blk | Stl | Min |
| 03 Adebayo, Edrice | f | 5-8 | 0-0 | 7-8 | 4 | 5 | 9 | 2 | 17 | 0 | 3 | 1 | 0 | 31 |
| 35 Willis, Derek | f. | 2-2 | 1-1 | 0-0 | 1 | 8 | 9 | 3 | 5 | 0 | 1 | 2 | 0 | 26 |
| oo Fox, De'Aaron | g | 6-10 | 1-1 | 5-7 | 2 | 1 | 3 | 3 | 18 | 2 | 2 | 0 | 2 | 26 |
| 05 Monk, Malik | g | 5-12 | 1-5 | 6-6 | 0 | 0 | 0 | 2 | 17 | 3 | 1 | 1 | 0 | 31 |
| 13 Briscoe, Isaiah | g | 2-9 | 0-1 | 0-0 | 0 | 4 | 4 | 1 | 4 | 3 | 4 | 0 | 0 | 32 |
| 11 Mulder, Mychal | | 1-4 | 1-3 | 0-0 | 0 | 3 | 3 | 1 | 3 | 0 | 0 | 0 | 0 | 10 |
| 15 Humphries, Isaac | | 1-1 | 0-0 | 0-0 | 0 | 1 | 1 | 1 | 2 | 0 | 0 | 0 | 0 | 8 |
| 20 Calipari, Brad | | 0-0 | 0-0 | 0-0 | 0 | 0 | 0 | 0 | 0 | 0 | 0 | 0 | 0 | 1 |
| 25 Hawkins, Dominique | 5 | 5-9 | 2-5 | 2-2 | 0 | 2 | 2 | 1 | 14 | 2 | 1 | 0 | 4 | 27 |
| 32 Gabriel, Wenyen | | 0-1 | 0-0 | 2-2 | 2 | 1 | 3 | 1 | 2 | 0 | 1 | 0 | 0 | 8 |
| Team Totals | | 27-56 | 6-16 | 22-25 | 3 12 | 28 | 6 40 | 15 | 82 | 10 | 15 | 4 | 6 | 200 |
| FG % 1st Half: 17-28 60. 3FG % 1st Half: 3-7 42. FT % 1st Half: 5-6 83. Officials: Anthony Jordan, Do | 9% 2nd 3% 2nd ug Show: | I half: 10 I half: 3 I half: 17 s, Joe Lind | -28 35.7 -9 33.3 -19 89.5 dsay | 1% Gan 1% Gan 1% Gan | ne: 2 ne: 0 ne: 0 | 7-56 5-16 | 48 37 | .2% | 021 | 10 | 15 | 4 | | 200 Deadball ebounds 2 |
| Technical fouls: Arkansas-Kin Attendance: 19953 Session 7 attendance is 19,95 Score by periods | 53. | | ntucky-N | one. | | | | In | or | r | 2nd | E 4 | ast | |
| Arkansas | 30 | | 55 | | | Point | s | Paint | T/0 | 5 c | hanc | e Bre | eak | Bench |
| Kentucky | 42 | | 32 | | | AR | | 34 | 22 22 | | 6 15 | | B | 19 |
| Last FG - AR 2nd-01:32, UK 2nd- Largest lead - AR by 2 1st-14:36 AR led for 01:53. UK led for 35:0 | -00:39. , UK by 1 | 9 2nd-07:3 | 34. | | | UK | | | core ti ad ch | ed - • | 4 tim | es. | - | 21 |

#5/5 Kentucky 65, #19/19 Wichita State 62 March 19, 2017 | Indianapolis

| #1 | 9/19 Wichita State 62 • | 31-5 | | | | | | | | | | | | |
|--------------|--|-------------|--------------------------------|--------|-------------------------|-------|-----|-------------------|------------------|----|-----|------------|------------|---------------------------|
| | | Total | 3-Ptr | | Reb | ooun | ds | | | | | | | |
| ## | Player | FG-FGA | FG-FGA | FT-FTA | Off | Def | Tot | PF | TP | Α | то | Blk | Stl | Min |
| 01 | BROWN, Zach f | 3-6 | 2-3 | 1-2 | 3 | 5 | 8 | 2 | 9 | 1 | 4 | 0 | 0 | 28 |
| 32 | McDUFFIE, Markis f | 2-9 | 1-6 | 0-0 | 1 | 3 | 4 | 2 | 5 | 3 | 0 | 1 | 1 | 32 |
| 24 | MORRIS, Shaquille c | 5-10 | 0-0 | 1-2 | 1 | 7 | 8 | 3 | 11 | 2 | 2 | 3 | 0 | 28 |
| 11 | SHAMET, Landry g | 7-14 | 2-7 | 4-5 | 1 | 1 | 2 | 4 | 20 | 2 | 0 | 0 | 1 | 34 |
| 33 | FRANKAMP, Conner g | 2-8 | 2-6 | 0-0 | 1 | 0 | 1 | 0 | 6 | 0 | 1 | 0 | 0 | 25 |
| 00 | KELLY, Rashard | 2-7 | 0-0 | 0-0 | 3 | 3 | 6 | 2 | 4 | 2 | 1 | 0 | 0 | 22 |
| 02 | SMITH, Daishon | 0-0 | 0-0 | 0-0 | 0 | 1 | 1 | 0 | 0 | 0 | 2 | 0 | 0 | 6 |
| 12 | REAVES, Austin | 1-1 | 1-1 | 0-0 | 0 | 1 | 1 | 0 | 3 | 0 | 0 | 0 | 0 | 9 |
| 20 | NURGER, Rauno | 1-3 | 0-1 | 0-0 | 1 | 2 | 3 | 1 | 2 | 0 | 1 | 0 | 0 | 8 |
| 21 | WILLIS Jr., Darral | 1-4 | 0-0 | 0-0 | 0 | 1 | 1 | 0 | 2 | 2 | 0 | 1 | 0 | 8 |
| | Team | | | | 3 | 0 | 3 | | | | | | | |
| | Totals | 24-62 | 8-24 | 6-9 | 14 | 24 | 38 | 14 | 62 | 12 | 11 | 5 | 2 | 200 |
| 3FG FT | % 1st Half: 3-11 27.3% 2nd | | -29 48.3 13 38.5 -7 71.4 | 6% Gan | ne: 2 ne: 1 ne: | | 33 | .7% .3% .7% | | | | | | Deadball tebounds 1 |
| | | Total | 3-Ptr | | Reb | ooun | ds | | | | | | | |
| ## | Player | FG-FGA | FG-FGA | FT-FTA | Off | Def | Tot | PF | TP | А | то | Blk | Stl | Min |
| 03 | Adebayo, Edrice f | 6-11 | 0-0 | 1-4 | 4 | 6 | 10 | 1 | 13 | 1 | 0 | 1 | 1 | 31 |
| 35 | Willis, Derek f | 3-6 | 2-5 | 1-2 | 0 | 8 | 8 | 3 | 9 | 1 | 0 | 1 | 3 | 33 |
| 00 | Fox, De'Aaron g | 5-13 | 0-1 | 4-6 | 0 | 2 | 2 | 3 | 14 | 1 | 2 | 0 | 2 | 31 |
| 05 | Monk, Malik g | 3-10 | 2-5 | 6-6 | 0 | 2 | 2 | 1 | 14 | 4 | 1 | 2 | 0 | 29 |
| 13 | Briscoe, Isaiah g | 2-3 | 1-2 | 0-0 | 0 | 4 | 4 | 1 | 5 | 2 | 3 | 0 | 0 | 27 |
| 11 | Mulder, Mychal | 1-2 | 1-2 | 0-0 | 1 | 0 | 1 | 0 | 3 | 2 | 0 | 1 | 0 | 10 |
| 15 | Humphries, Isaac | 0-1 | 0-0 | 0-0 | 1 | 1 | 2 | 0 | 0 | 0 | 1 | 0 | 0 | 9 |
| 25 | Hawkins, Dominique | 3-4 | 1-2 | 0-0 | 0 | 0 | 0 | 2 | 7 | 0 | 0 | 0 | 0 | 23 |
| 32 | Gabriel, Wenyen | 0-5 | 0-1 | 0-0 | 0 | 2 | 2 | 0 | 0 | 0 | 0 | 0 | 0 | 7 |
| | Team | | | | 4 | 1 | 5 | | | | | | | |
| | Totals | 23-55 | 7-18 | 12-18 | 10 | 26 | 36 | 11 | 65 | 11 | 7 | 5 | 6 | 200 |
| 3FG FT | % 1st Half: 4-11 36.4% 2nd | half: 10 | -7 42.9 -16 62.5 | % Gan | ne: 2 ne: 1 ne: 1 | 7-18 | 38 | .8% .9% .7% | | | | | | Deadball lebounds 4 |
| Tech Atte | nical fouls: #19/19 Wichita State ndance: 18293 | -None. Ke | ntucky-N | one. | | | | | | | | | | |
| | re by periods 1st | | otal | | | Point | e. | In Paint | Of T/ | | 2nd | Fa e Br | ast eak | Bench |
| - | /19 Wichita State 24 | | 52 | | | WSU | | 28 | 5 | | 10 | | еак 5 | 11 |
| Ken | tucky 26 | 39 6 | 5 | | | UK | | 24 | 13 | 3 | 11 | | 2 | 10 |
| Large | FG - WSU 2nd-00:55, UK 2nd-01:25. ast lead - WSU by 4 2nd-16:17, UK b led for 08:42. UK led for 24:50. Gan | | | | | | | | core ti ad ch | | | | is. | |

".)



#5/5 Kentucky 86 #8/6 UCLA 75 March 24, 2017 | Memphis, Tenn.

| UCLA 75 • 31-5 | | | | | | | | | | | | | |
|--|------------|-------------------------------------|--------|-------------------------|----------------------|------|-------------------|-------------------|----|--------------|-----|------------|---------------------------|
| | Total | 3-Ptr | | Reb | ounc | ls | | | | | | | |
| ## Player | FG-FG | FG-FGA | FT-FTA | Off | Def 1 | Гot | PF | TP | А | то | Blk | Stl | Min |
| 22 Leaf, TJ | f 7-11 | 1-1 | 2-4 | 1 | 6 | 7 | 1 | 17 | 0 | 3 | 1 | 0 | 34 |
| 40 Welsh, Thomas | f 3-5 | 0-0 | 3-3 | 4 | 3 | 7 | 5 | 9 | 1 | 0 | 1 | 1 | 18 |
| 02 Ball, Lonzo | g 4-10 | 1-6 | 1-2 | 0 | 3 | 3 | 1 | 10 | 8 | 4 | 2 | 0 | 38 |
| 10 Hamilton, Isaac | g 6-9 | 4-5 | 1-1 | 0 | 5 | 5 | 1 | 17 | 1 | 0 | 1 | 1 | 33 |
| 20 Alford, Bryce | g 5-12 | 3-9 | 0-0 | 2 | 0 | 2 | 4 | 13 | 2 | 1 | 0 | 0 | 33 |
| 03 Holiday, Aaron | 2-4 | 0-1 | 1-3 | 0 | 1 | 1 | 4 | 5 | 4 | 3 | 0 | 0 | 23 |
| 13 Anigbogu, Ike | 0-1 | 0-0 | 0-0 | 1 | 1 | 2 | 2 | 0 | 0 | 2 | 0 | 1 | 15 |
| 14 Goloman, Gyorgy | 2-3 | 0-1 | 0-0 | 0 | 1 | 1 | 1 | 4 | 0 | 0 | 0 | 0 | 6 |
| Team | | | | 0 | 0 | 0 | | | | | | | |
| Totals | 29-55 | 9-23 | 8-13 | 8 | 20 | 28 | 19 | 75 | 16 | 13 | 5 | 3 | 200 |
| 3FG % 1st Half: 3-9 33.3% 2 | | 7-27 63.0 5-14 42.0 2-4 50.0 | 9% Gar | | 9-55 9-23 3-13 | 39 | .7% .1% .5% | | | | | | 0eadball ebounds 3 |
| Kentucky 86 • 32-5 | | | | | | | | | | | | | |
| | Total | 3-Ptr | | Reb | ounc | ls . | | | | | | | |
| ## Player | FG-FG | FG-FGA | FT-FTA | Off | Def 1 | Гot | PF | TP | Α | то | Blk | Stl | Min |
| 03 Adebayo,Edrice | f 1-3 | 0-0 | 0-0 | 0 | 4 | 4 | 0 | 2 | 5 | 2 | 1 | 0 | 37 |
| 35 Willis, Derek | f 3-11 | 2-7 | 0-0 | 3 | 5 | 8 | 3 | 8 | 4 | 0 | 1 | 0 | 25 |
| 00 Fox, De'Aaron | g 13-20 | 0-1 | 13-15 | 1 | 2 | 3 | 2 | 39 | 4 | 1 | 0 | 2 | 36 |
| 05 Monk,Malik | g 8-17 | 4-9 | 1-2 | 0 | 3 | 3 | 3 | 21 | 1 | 1 | 2 | 1 | 32 |
| 13 Briscoe, Isaiah | g 2-7 | 1-2 | 0-0 | 3 | 4 | 7 | 3 | 5 | 4 | 0 | 0 | 0 | 35 |
| 11 Mulder, Mychal | 0-0 | 0-0 | 0-0 | 0 | 0 | 0 | 0 | 0 | 0 | 0 | 0 | 0 | 5 |
| 15 Humphries, Isaac | 0-0 | 0-0 | 0-0 | 1 | 0 | 1 | 1 | 0 | 0 | 0 | 0 | 1 | 7 |
| 25 Hawkins, Dominique | 4-5 | 3-4 | 0-0 | 0 | 0 | 0 | 3 | 11 | 0 | 1 | 0 | 1 | 17 |
| 32 Gabriel, Wenyen | 0-0 | 0-0 | 0-0 | 0 | 1 | 1 | 2 | 0 | 0 | 1 | 1 | 0 | 6 |
| Team | | | | 2 | 0 | 2 | | | | | | | |
| Totals | 31-63 | 10-23 | 14-17 | 10 | 19 | 29 | 17 | 86 | 18 | 6 | 5 | 5 | 200 |
| 3FG % 1st Half: 5-12 41.7% 2 | nd half: 1 | 6-31 51.0 5-11 45.0 3-15 86.0 | 5% Gar | ne: 3 ne: 1 ne: 1 | 0-23 | 43 | .5% | | | | | | eadball ebounds 5,1 |
| Technical fouls: UCLA-None. Kentuc Attendance: 17532 | ky-None. | | | | | | | | | _ | | | |
| Score by periods 1s | | otal | | | Points | | In Paint | Of T/ | | 2nd Chanc | | est eak | Bench |
| UCLA 33 Kentucky 36 | | 75 86 | | | UCLA | | 30 | 2 | | 8 | | 6 | 9 |
| Kentucky 30 | 000 | 00 | | | UK | | 30 | 14 | 4 | 15 | 8 | В | 11 |
| Last FG - UCLA 2nd-00:31, UK 2nd-01: Largest lead - UCLA by 5 1st-16:00, UK | by 14 2nd- | | 0 | | | | | core ti ead ch | | | | s. | |

Last FG - UCLA 2nd-00:31, UK 2nd-01:56. Largest lead - UCLA by 5 1st-16:00, UK by 14 2nd-01:56. UCLA led for 09:58. UK led for 28:42. Game was tied for 01:20.

#6/8 North Carolina 75, #5/5 Kentucky 73 March 26, 2017 | Memphis, Tenn.

| Kentucky 73 • 32-6 | | | | | | | | | | | | |
|---|---------------------------------------|--------------------------------|--------|------------------------------------|-----|-------------|---------------------|----|-------------|-----|----------|---------------------------|
| | Total | 3-Ptr | | Rebour | nds | | | | | | | |
| ## Player | FG-FGA | FG-FGA | FT-FTA | Off Def | Tot | PF | TP | А | то | Blk | StI | Min |
| 03 Adebayo,Edrice f | 4-10 | 0-0 | 5-6 | 3 4 | 7 | 2 | 13 | 2 | 2 | 1 | 1 | 34 |
| 35 Willis, Derek f | 3-6 | 0-3 | 0-0 | 0 6 | 6 | 4 | 6 | 2 | 1 | 0 | 0 | 21 |
| 00 Fox, De'Aaron g | 5-14 | 2-4 | 1-2 | 1 3 | 4 | 4 | 13 | 3 | 1 | 0 | 2 | 28 |
| 05 Monk,Malik g | 4-10 | 3-6 | 1-2 | 1 1 | 2 | 4 | 12 | 0 | 1 | 1 | 0 | 30 |
| 13 Briscoe, Isaiah g | 3-7 | 0-0 | 1-4 | 1 3 | 4 | 1 | 7 | 8 | 3 | 0 | 3 | 34 |
| 11 Mulder, Mychal | 0-5 | 0-3 | 0-0 | 0 1 | 1 | 0 | 0 | 0 | 0 | 0 | 0 | 6 |
| 15 Humphries, Isaac | 5-8 | 0-0 | 2-2 | 2 3 | 5 | 1 | 12 | 1 | 0 | 0 | 1 | 21 |
| 25 Hawkins, Dominique | 3-5 | 2-3 | 2-3 | 1 2 | 3 | 2 | 10 | 0 | 1 | 0 | 0 | 22 |
| 32 Gabriel, Wenyen | 0-0 | 0-0 | 0-0 | 1 0 | 1 | 1 | 0 | 0 | 0 | 0 | 0 | 4 |
| Team | | | | 1 0 | 1 | | | | | | | |
| Totals | 27-65 | 7-19 | 12-19 | 11 23 | 34 | 19 | 73 | 16 | 9 | 2 | 7 | 200 |
| 3FG % 1st Half: 4-11 36.4% 2n FT % 1st Half: 5-11 45.5% 2n | | -33 45.5 -8 37.5 -8 87.5 | i% Gar | ne: 27-6 ne: 7-19 ne: 12-19 | 36 | .8% | | | | | | eadball ebounds 2,1 |
| North Carolina 75 • 31-7 | | | | | | | | | | | | |
| | Total | 3-Ptr | | Rebour | | | | | | | | |
| ## Player | FG-FGA | FG-FGA | FT-FTA | Off Def | Tot | PF | TP | | ТО | Blk | Stl | Min |
| 03 Meeks,Kennedy f | 2-4 | 0-0 | 3-4 | 5 12 | 17 | 2 | 7 | 2 | 2 | 4 | 1 | 32 |
| 04 Hicks,Isaiah f | 2-5 | 0-0 | 0-2 | 0 0 | 0 | 3 | 4 | 2 | 1 | 3 | 0 | 20 |
| 44 Jackson, Justin f | 7-17 | 1-5 | 4-7 | 3 2 | 5 | 1 | 19 | 4 | 1 | 0 | 1 | 38 |
| 01 Pinson, Theo g | 2-4 | 0-1 | 5-6 | 0 4 | 4 | 2 | 9 | 3 | 3 | 1 | 1 | 30 |
| 02 Berry, Joel g | 4-12 | 0-5 | 3-4 | 0 4 | 4 | 3 | 11 | 3 | 4 | 0 | 2 | 33 |
| oo Britt,Nate | 0-3 | 0-1 | 0-0 | 0 2 | 2 | 2 | 0 | 0 | 2 | 0 | 0 | 13 |
| 05 Bradley,Tony | 3-3 | 0-0 | 0-0 | 0 1 | 1 | 2 | 6 | 0 | 1 | 1 | 1 | 8 |
| 21 Woods, Seventh | 0-0 | 0-0 | 0-0 | 0 0 | 0 | 2 | 0 | 1 | 0 | 0 | 0 | 1 |
| 30 White,Stilman | 1-1 | 0-0 | 0-0 | 1 1 | 2 | 1 | 2 | 0 | 1 | 0 | 0 | 5 |
| 32 Maye,Luke | 6-9 | 2-3 | 3-3 | 0 3 | 3 | 0 | 17 | 2 | 0 | 0 | 1 | 20 |
| Team | | | | 4 2 | 6 | | | | 1 | | | |
| Totals | 27-58 | 3-15 | 18-26 | 13 31 | 44 | 18 | 75 | 17 | 16 | 9 | 7 | 200 |
| 3FG % 1st Half: 1-7 14.3% 2n | d half: 12 d half: 2 d half: 11 | -8 25.0 | % Gar | ne: 27-58 ne: 3-15 ne: 18-26 | 20 | .0% | | | | | | eadball ebounds 2,1 |
| Officials: John Higgins, Keith Kimble, Technical fouls: Kentucky-None. Nort Attendance: 16412 | | | | | | | | | | | | |
| Score by periods 1st | 2nd Te | otal | | | | In | Off | | 2nd | | ast | |
| Kentucky 33 | 40 | 73 | | Poin UK | ts | Paint 26 | T/C 18 | | hance 12 | | eak 2 | Bench 22 |
| North Carolina 38 | 37 | 75 | | UNC | : | 26 34 | 18 | | 12 | | 6 | 22 |
| Last FG - UK 2nd-00:09, UNC 2nd-00:03. Largest lead - UK by 5 2nd-05:10, UNC b UK led for 03:57. UNC led for 35:22. Gam | | | | | | | core tie ead cha | | | | | |



2016-17 Kentucky Men's Basketball Kentucky Combined Team Statistics (as of Mar 26, 2017) All games



Overall record: 32-6 Conf: 16-2 Home: 15-2 Away: 7-3 Neutral: 10-1

| | | | | Total | | 3-Poir | nt | F-Thro | N | | Rebou | unds | | | | | | | | |
|-------------------------|--------|---------|----------|-----------|------|---------|--------|----------------------|------|----------------|---------|---------|----------|-----|----|---------|-------|---------------|--------|--------------|
| ## Player | gp-gs | min | avg | fg-fga | fg% | 3fg-fga | 3fg% | ft-fta | ft% | off | def | tot | avg | pf | dq | а | | olk s | tl pts | avg |
| 05 Monk, Malik | 38-37 | 1218 | 32.1 | 251-558 | .450 | 104-262 | .397 | 148-180 | .822 | 12 | 83 | 95 | 2.5 | 72 | 0 | 87 | 76 | 193 | 6 754 | 19.8 |
| 00 Fox, De'Aaron | 36-34 | 1064 | 29.6 | 214-447 | .479 | 17-69 | .246 | 156-212 | .736 | 21 | 122 | 143 | 4.0 | 90 | 2 | 165 | 87 | 7 5 | 3 601 | 16.7 |
| 03 Adebayo, Edrice | 38-38 | 1145 | 30.1 | 170-284 | .599 | 0-0 | .000 | 154-236 | .653 | 118 | 186 | 304 | 8.0 | 99 | 2 | 32 | 64 | 57 2 | 6 494 | 13.0 |
| 13 Briscoe, Isaiah | 36-36 | 1095 | 30.4 | 163-347 | .470 | 17-59 | .288 | 94-148 | .635 | 53 | 142 | 195 | 5.4 | 92 | 2 | 151 | 89 | 73 | 0 437 | 12.1 |
| 35 Willis, Derek | 38-15 | 829 | 21.8 | 98-205 | .478 | | .377 | 22-32 | .688 | 40 | 165 | 205 | 5.4 | 76 | 1 | 34 | 27 | 39 2 | 5 267 | 7.0 |
| 11 Mulder, Mychal | 32-2 | 338 | 10.6 | 52-129 | .403 | 35-96 | .365 | 12-13 | .923 | 16 | 32 | 48 | 1.5 | 27 | 0 | 12 | 11 | 6 | 8 151 | 4.7 |
| 25 Hawkins, Dominique | 38-4 | 731 | 19.2 | 56-139 | .403 | 22-64 | .344 | 44-53 | .830 | 23 | 39 | 62 | 1.6 | 78 | 1 | 64 | 18 | 0 3 | 0 178 | 4.7 |
| 32 Gabriel, Wenyen | 38-23 | 676 | 17.8 | 60-148 | .405 | 20-63 | .317 | 34-55 | .618 | 61 | 123 | 184 | 4.8 | 91 | 2 | 26 | 29 | 34 1 | 1 174 | 4.6 |
| 15 Humphries, Isaac | 38-1 | 315 | 8.3 | 45-88 | .511 | 0-0 | .000 | 15-25 | .600 | 51 | 55 | 106 | 2.8 | 58 | 1 | 9 | 16 | 18 | 8 105 | 2.8 |
| 01 Killeya-Jones, Sacha | 15-0 | 96 | 6.4 | 17-29 | .586 | 0-0 | .000 | 6-15 | .400 | 12 | 19 | 31 | 2.1 | 19 | 0 | 2 | 7 | 10 | 1 40 | 2.7 |
| 14 Wynyard, Tai | 15-0 | 54 | 3.6 | 5-6 | .833 | 0-0 | .000 | 1-3 | .333 | 5 | 8 | 13 | 0.9 | 11 | 0 | 1 | 2 | 3 | 1 11 | 0.7 |
| 10 David, Jonny | 7-0 | 11 | 1.6 | 1-2 | .500 | 1-1 | 1.000 | 2-4 | .500 | 0 | 0 | 0 | 0.0 | 0 | 0 | 0 | 3 | 0 | 0 5 | 0.7 |
| 20 Calipari, Brad | 15-0 | 45 | 3.0 | 2-13 | .154 | 2-12 | .167 | 2-5 | .400 | 1 | 2 | 3 | 0.2 | 3 | 0 | 1 | 2 | 1 | 0 8 | 0.5 |
| 30 Pulliam, Dillon | 6-0 | 8 | 1.3 | 0-1 | .000 | 0-0 | .000 | 0-0 | .000 | 0 | 1 | 1 | 0.2 | 0 | 0 | 1 | 1 | 0 | 0 0 | 0.0 |
| Team | | | | | | | | | | 57 | 64 | 121 | | 2 | | | 11 | | | |
| Total | 38 | 7625 | | 1134-2396 | .473 | 267-756 | .353 | 690-981 | .703 | 470 | 1041 | 1511 | 39.8 | 718 | 11 | 585 | 443 2 | 01 22 | 9 3225 | 84.9 |
| Opponents | 38 | 7625 | | 979-2309 | .424 | 235-768 | .306 | 523-774 | .676 | 398 | 933 | 1331 | 35.0 | 868 | - | 431 | 544 1 | 27 18 | 2 2716 | 71.5 |
| | | | | | | | | | | | | | | | | | | | | |
| TEAM STATISTICS | | | UK | OP | | | | Date | | opone | | | | | | | | core | | Att. |
| SCORING | | | 225 | 271 | | | | 11/11/16 | | | | AUST | IN | | | W | | 7-64 | | 683 |
| Points per game | | | 4.9 | 71 | .5 | | | 11/13/16 | | ANISI | | | <u>.</u> | | | W | | 3-69 | | 009 |
| Scoring margin | | | 3.4 | | - | | | 11/15/16 | | | | higan | State | | | W | | 9-48 | | 812 |
| FIELD GOALS-ATT | 1 | 1134-23 | | 979-230 | | | | 11/20/16 11/23/16 | | | | STAT | с | | | W | | 3-59 01-70 | | 327 441 |
| Field goal pct | | | 473 | .42 | | | | 11/25/16 | | I MAR | | STAT | C | | | W | | 11-76 | | 324 |
| 3 POINT FG-ATT | | 267-7 | | 235-76 | | | | 11/28/16 | | Arizo | | ate | | | | Ŵ | | 15-69 | | 200 |
| 3-point FG pct | | | 353 | .30 | | | | 12/3/16 | | 1/9 U | | ato | | | | L | | 2-97 | | 976 |
| 3-pt FG made per game | | | 7.0 | 6 | | | | 12/7/16 | VA | ALPO | | | | | | W | | 7-63 | | 805 |
| FREE THROWS-ATT | | 690-9 | | 523-77 | | | | 12/11/16 | | Hofst | | | | | | W | | 6-73 | | 514 |
| Free throw pct | | | 703 | .67 | | | 4 | 12/17/16 | | | | Caroli | na | | | W | | 3-100 | | 298 |
| F-Throws made per game | | | 8.2 | 13 | | | * | 12/21/16 12/29/16 | | #10/1 Ole N | | Isville | | | | L | | 0-73 9-76 | | 2783 1086 |
| REBOUNDS | | | 511 | 133 | | | * | 1/3/17 | | EXAS | | | | | | W | |)0-58 | | 455 |
| Rebounds per game | | | 9.8 | 35. | .0 | | * | 1/7/17 | | RKAN | | | | | | Ŵ | | 7-71 | | 322 |
| Rebounding margin | | | 4.7 | | - | | | 1/10/17 | | Vande | | | | | | W | | 7-81 | | 707 |
| ASSISTS | | | 585 | 43 | | | * | 1/14/17 | | JBUR | | | | | | W | 9 | 2-72 | 24 | 372 |
| Assists per game | | 1 | 5.4 | 11. | | | * | 1/17/17 | | | | State | | | | W | | 8-81 | | 768 |
| TURNOVERS | | | 443 | 54 | | | * | 1/21/17 | | | | HCAF | ROLIN | A | | W | | 5-69 | 24 | 389 |
| Turnovers per game | | | 1.7 | 14 | .3 | | * | 1/24/17 | | Tenne | | | | | | L | | 0-82 | | 349 |
| Turnover margin | | | 2.7 | | - | | 5 * | 1/28/17 1/31/17 | | /1 KA EORG | |) | | | | L Wo | | 3-79 0-81 | | 418 814 |
| Assist/turnover ratio | | | 1.3 | 0. | | | * | 2/4/17 | | #24/2 | | ida | | | | L | | 6-88 | | 171 |
| STEALS | | 4 | 229 | 18 | | | * | 2/7/17 | LS | | 0 1 101 | laa | | | | Ŵ | | 2-85 | | 657 |
| Steals per game | | | 6.0 | 4 | | | | 2/11/17 | at | Alaba | ma | | | | | Ŵ | | 7-58 | 15 | 383 |
| BLOCKS | | | 201 | 12 | | | | 2/14/17 | TE | INNES | SSEE | | | | | W | 8 | 3-58 | 24 | 391 |
| Blocks per game | | | 5.3 | 3 | .3 | | | 02/18/17 | at | Georg | gia | | | | | W | | 2-77 | | 523 |
| ATTENDANCE | | 3988 | 350 | 30748 | 31 | | | 2/21/17 | at | Mizzo | U | | | | | W | | 2-62 | 11 | 574 |
| Home games-Avg/Game | | 17-234 | 462 | 10-1318 | 37 | | | 2/25/17 | | 3/12 F | | | | | | W | | 6-66 | 24 | 431 |
| Neutral site-Avg/Game | | | - | 11-1596 | 64 | | | 02/28/17 3/4/17 | | ANDEI Texas | | | | | | W | | 3-67 1-63 | 24 | 036 528 |
| - | | | | | | | | 03/10/17 | | Geor | | 1 | | | | W | | 1-60 | 18 | 130 |
| | st 2n | | <u> </u> | otals | | | | 03/11/17 | | Alaba | | | | | | Ŵ | | 9-74 | 19 | 196 |
| | 45 166 | 6 14 | 1 3 | 3225 | | | 6 | 03/12/17 | VS | Arkar | isas | | | | | W | 8 | 2-65 | 19 | 953 |
| | 32 147 | | | 2716 | | | | 03/17/17 | | | | entucl | | | | W | 7 | 9-70 | 18 | 269 |
| | | | | | | | | 03/19/17 | | | | chita S | tate | | | W | | 5-62 | 18 | 293 |
| | | | | | | | 8 | 3/24/17 | | #11/9 | | | no | | | W | | 6-75 | 17 | 532 |
| | | | | | | | 8 | 3/26/17 | VS | #0/0 | NOUL | Caroli | Пă | | | L | 1 | 3-75 | 10 | 412 |

* = Conference game
1 = Champions Classic | Madison Square Garden (New York)
2 = Atlantis Showcase | Imperial Arena (Paradise Island, Bahamas)
3 = Brooklyn Hoops Winter Festival | Barclays Center (Brooklyn, N.Y.)
4 = CBS Sports Classic | T-Mobile Arena (Las Vegas)
5 = SEC/Big 12 Challenge
6 = SEC Tournament | Bridgestone Arena (Nashville, Tenn.)
7 = NCAA Tournament | Bankers Life Fieldhouse (Indianapolis)
8 = NCAA Tournament | FedExForum (Memphis, Tenn.)



2016-17 Kentucky Men's Basketball Kentucky Combined Team Statistics (as of Mar 14, 2017) Conference games



| RECORD: | OVERALL | HOME | AWAY | NEUTRAL |
|----------------|---------|------|------|---------|
| ALL GAMES | 16-2 | 9-0 | 7-2 | 0-0 |
| CONFERENCE | 16-2 | 9-0 | 7-2 | 0-0 |
| NON-CONFERENCE | 0-0 | 0-0 | 0-0 | 0-0 |

| | | | | | Total | | 3-Poir | nt | F-Thro | W | | Rebou | Inds | | | | | | | | | |
|----|----------------------|-------|------|------|----------|-------|---------|-------|---------|-------|-----|-------|------|------|-----|----|-----|-----|-----|-----|------|------|
| ## | Player | gp-gs | min | avg | fg-fga | fg% | 3fg-fga | 3fg% | ft-fta | ft% | off | def | tot | avg | pf | dq | а | to | blk | stl | pts | avg |
| 05 | Monk, Malik | 18-17 | 615 | 34.2 | 119-268 | .444 | 51-120 | .425 | 92-109 | .844 | 5 | 42 | 47 | 2.6 | 30 | 0 | 45 | 42 | 8 | 21 | 381 | 21.2 |
| 00 | Fox, De'Aaron | 16-14 | 438 | 27.4 | 89-185 | .481 | 8-29 | .276 | 58-78 | .744 | 5 | 54 | 59 | 3.7 | 41 | 2 | 62 | 33 | 2 | 18 | 244 | 15.3 |
| 03 | Adebayo, Edrice | 18-18 | 557 | 30.9 | 86-129 | .667 | 0-0 | .000 | 79-117 | .675 | 46 | 87 | 133 | 7.4 | 49 | 1 | 8 | 31 | 29 | 14 | 251 | 13.9 |
| 13 | Briscoe, Isaiah | 18-18 | 559 | 31.1 | 79-179 | .441 | 8-31 | .258 | 44-73 | .603 | 35 | 82 | 117 | 6.5 | 49 | 2 | 86 | 51 | 2 | 10 | 210 | 11.7 |
| 35 | Willis, Derek | 18-3 | 389 | 21.6 | 45-94 | .479 | 21-58 | .362 | 7-12 | .583 | 20 | 78 | 98 | 5.4 | 35 | 0 | 10 | 15 | 13 | 9 | 118 | 6.6 |
| 32 | Gabriel, Wenyen | 18-15 | 366 | 20.3 | 32-78 | .410 | 17-41 | .415 | 15-30 | .500 | 26 | 70 | 96 | 5.3 | 49 | 2 | 10 | 12 | 21 | 4 | 96 | 5.3 |
| 11 | Mulder, Mychal | 15-2 | 167 | 11.1 | 21-53 | .396 | 14-42 | .333 | 9-9 | 1.000 | 4 | 14 | 18 | 1.2 | 16 | 0 | 5 | 8 | 1 | 5 | 65 | 4.3 |
| 25 | Hawkins, Dominique | 18-2 | 351 | 19.5 | 24-64 | .375 | 7-26 | .269 | 20-25 | .800 | 10 | 17 | 27 | 1.5 | 41 | 1 | 27 | 12 | 0 | 15 | 75 | 4.2 |
| 15 | Humphries, Isaac | 18-1 | 123 | 6.8 | 20-36 | .556 | 0-0 | .000 | 8-12 | .667 | 21 | 25 | 46 | 2.6 | 28 | 1 | 2 | 5 | 4 | 0 | 48 | 2.7 |
| 10 | David, Jonny | 2-0 | 2 | 1.0 | 1-1 | 1.000 | 1-1 | 1.000 | 2-2 | 1.000 | 0 | 0 | 0 | 0.0 | 0 | 0 | 0 | 0 | 0 | 0 | 5 | 2.5 |
| 01 | Killeya-Jones, Sacha | 5-0 | 11 | 2.2 | 1-3 | .333 | 0-0 | .000 | 2-2 | 1.000 | 2 | 2 | 4 | 0.8 | 3 | 0 | 1 | 1 | 0 | 0 | 4 | 0.8 |
| 14 | Wynyard, Tai | 8-0 | 34 | 4.3 | 1-1 | 1.000 | 0-0 | .000 | 1-2 | .500 | 2 | 2 | 4 | 0.5 | 9 | 0 | 0 | 1 | 2 | 1 | 3 | 0.4 |
| 30 | Pulliam, Dillon | 2-0 | 2 | 1.0 | 0-0 | .000 | 0-0 | .000 | 0-0 | .000 | 0 | 0 | 0 | 0.0 | 0 | 0 | 0 | 0 | 0 | 0 | 0 | 0.0 |
| 20 | Calipari, Brad | 5-0 | 11 | 2.2 | 0-1 | .000 | 0-1 | .000 | 0-0 | .000 | 1 | 0 | 1 | 0.2 | 0 | 0 | 0 | 0 | 0 | 0 | 0 | 0.0 |
| | Team | | | | | | | | | | 26 | 33 | 59 | | 2 | | | 5 | | | | |
| | Total | 18 | 3625 | | 518-1092 | .474 | 127-349 | .364 | 337-471 | .715 | 203 | 506 | 709 | 39.4 | 352 | 9 | 256 | 216 | 82 | 97 | 1500 | 83.3 |
| | Opponents | 18 | 3625 | | 467-1065 | .438 | 113-345 | .328 | 248-382 | .649 | 158 | 443 | 601 | 33.4 | 422 | - | 201 | 238 | 59 | 83 | 1295 | 71.9 |

| TEAM STATISTICS | UK | OPP | | Date | Opponent | | Score | Att. |
|------------------------|----------|----------|---|-----------------|--------------------------------------|---------------|----------|-------|
| SCORING | 1500 | 1295 | * | 12/29/16 | at Ole Miss | W | 99-76 | 9086 |
| Points per game | 83.3 | 71.9 | * | 1/3/17 | TEXAS A&M | W | 100-58 | 23455 |
| Scoring margin | +11.4 | - | * | | ARKANSAS | W | 97-71 | 24322 |
| FIELD GOALS-ATT | 518-1092 | 467-1065 | * | 1/10/17 | at Vanderbilt | W | 87-81 | 12707 |
| Field goal pct | .474 | .438 | * | 1/14/17 | AUBURN | W | 92-72 | 24372 |
| 3 POINT FG-ATT | 127-349 | 113-345 | * | 1/17/17 | at Mississippi State | W | 88-81 | 9768 |
| 3-point FG pct | .364 | .328 | * | 1/21/17 | #24/24 SOUTH CAROLINA | W | 85-69 | 24389 |
| 3-pt FG made per game | 7.1 | 6.3 | * | 1/24/17 | at Tennessee | L | 80-82 | 19349 |
| FREE THROWS-ATT | 337-471 | 248-382 | * | 1/31/17 | GEORGIA | Wot | 90-81 | 23814 |
| Free throw pct | .715 | .649 | * | 2/4/17 | at #24/23 Florida | L | 66-88 | 11171 |
| F-Throws made per game | 18.7 | 13.8 | * | 2/7/17 | LSU | W | 92-85 | 23657 |
| REBOUNDS | 709 | 601 | * | 2/11/17 | at Alabama | W | 67-58 | 15383 |
| Rebounds per game | 39.4 | 33.4 | * | 2/14/17 | TENNESSEE | W | 83-58 | 24391 |
| Rebounding margin | +6.0 | - | * | 02/18/17 | at Georgia | W | 82-77 | 10523 |
| ASSISTS | 256 | 201 | * | 2/21/17 | at Mizzou | W | 72-62 | 11574 |
| Assists per game | 14.2 | 11.2 | * | 2/25/17 | #13/12 FLORIDA | W | 76-66 | 24431 |
| TURNOVERS | 216 | 238 | * | 02/28/17 | VANDERBILT | W | 73-67 | 24036 |
| Turnovers per game | 12.0 | 13.2 | * | 3/4/17 | at Texas A&M | W | 71-63 | 9528 |
| Turnover margin | +1.2 | - | | | | | | |
| Assist/turnover ratio | 1.2 | 0.8 | * | = Conference | e game | | | |
| STEALS | 97 | 83 | 1 | = Champions | s Classic Madison Square Garden | (New York) | | |
| Steals per game | 5.4 | 4.6 | 2 | ? = Atlantis Sh | owcase Imperial Arena (Paradise | Island, Baha | mas) | |
| BLOCKS | 82 | 59 | 3 | 8 = Brooklyn H | loops Winter Festival Barclays Cel | nter (Brookly | n, N.Y.) | |
| Blocks per game | 4.6 | 3.3 | 4 | l = CBS Sport | s Classic T-Mobile Arena (Las Ve | gas) | | |
| ATTENDANCE | 216867 | 109089 | 5 | 5 = SEC/Big 12 | 2 Challenge | - | | |
| Home games-Avg/Game | 9-24096 | 9-12121 | | | nament Bridgestone Arena (Nashv | ille, Tenn.) | | |
| Neutral site-Avg/Game | - | 0-0 | | | | | | |
| | | | | | | | | |

| Score by Periods | 1st | 2nd | OT | Totals |
|------------------|-----|-----|----|--------|
| Kentucky | 696 | 790 | 14 | 1500 |
| Opponents | 584 | 706 | 5 | 1295 |



2016-17 Kentucky Men's Basketball Kentucky Combined Team Statistics (as of Mar 26, 2017) Postseason



| RECORD: | OVERALL | HOME | AWAY | NEUTRAL |
|----------------|---------|------|------|---------|
| ALL GAMES | 6-1 | 0-0 | 0-0 | 6-1 |
| CONFERENCE | 0-0 | 0-0 | 0-0 | 0-0 |
| NON-CONFERENCE | 6-1 | 0-0 | 0-0 | 6-1 |

| | | | | | Total | | 3-Poi | nt | F-Thro | W | | Rebou | unds | | | | | | | | | |
|----|--------------------|-------|------|------|---------|------|---------|------|---------|-------|-----|-------|------|------|-----|----|----|----|-----|-----|-----|------|
| ## | Player | gp-gs | min | avg | fg-fga | fg% | 3fg-fga | 3fg% | ft-fta | ft% | off | def | tot | avg | pf | dq | а | to | blk | stl | pts | avg |
| 00 | Fox, De'Aaron | 7-7 | 217 | 31.0 | 52-96 | .542 | 5-12 | .417 | 42-57 | .737 | 8 | 14 | 22 | 3.1 | 20 | 0 | 19 | 19 | 2 | 12 | 151 | 21.6 |
| 05 | Monk, Malik | 7-7 | 217 | 31.0 | 30-81 | .370 | 12-37 | .324 | 26-35 | .743 | 1 | 14 | 15 | 2.1 | 16 | 0 | 13 | 9 | 7 | 2 | 98 | 14.0 |
| 03 | Adebayo, Edrice | 7-7 | 244 | 34.9 | 28-54 | .519 | 0-0 | .000 | 27-37 | .730 | 23 | 44 | 67 | 9.6 | 14 | 0 | 10 | 13 | 7 | 5 | 83 | 11.9 |
| 13 | Briscoe, Isaiah | 7-7 | 211 | 30.1 | 25-55 | .455 | 3-8 | .375 | 11-20 | .550 | 7 | 27 | 34 | 4.9 | 14 | 0 | 24 | 14 | 2 | 8 | 64 | 9.1 |
| 25 | Hawkins, Dominique | 7-0 | 161 | 23.0 | 19-36 | .528 | 10-19 | .526 | 13-15 | .867 | 2 | 7 | 9 | 1.3 | 17 | 0 | 4 | 3 | 0 | 8 | 61 | 8.7 |
| 35 | Willis, Derek | 7-7 | 186 | 26.6 | 17-43 | .395 | 11-31 | .355 | 4-6 | .667 | 7 | 44 | 51 | 7.3 | 24 | 1 | 11 | 3 | 12 | 5 | 49 | 7.0 |
| 15 | Humphries, Isaac | 7-0 | 53 | 7.6 | 6-11 | .545 | 0-0 | .000 | 2-2 | 1.000 | 5 | 7 | 12 | 1.7 | 5 | 0 | 1 | 3 | 0 | 2 | 14 | 2.0 |
| 11 | Mulder, Mychal | 7-0 | 51 | 7.3 | 3-15 | .200 | 3-12 | .250 | 1-2 | .500 | 1 | 6 | 7 | 1.0 | 2 | 0 | 3 | 0 | 1 | 0 | 10 | 1.4 |
| 32 | Gabriel, Wenyen | 7-0 | 59 | 8.4 | 1-13 | .077 | 0-3 | .000 | 3-5 | .600 | 5 | 10 | 15 | 2.1 | 7 | 0 | 1 | 4 | 2 | 0 | 5 | 0.7 |
| 20 | Calipari, Brad | 1-0 | 1 | 1.0 | 0-0 | .000 | 0-0 | .000 | 0-0 | .000 | 0 | 0 | 0 | 0.0 | 0 | 0 | 0 | 0 | 0 | 0 | 0 | 0.0 |
| | Team | | | | | | | | | | 15 | 8 | 23 | | | | | 4 | | | | |
| | Total | 7 | 1400 | | 181-404 | .448 | 44-122 | .361 | 129-179 | .721 | 74 | 181 | 255 | 36.4 | 119 | 1 | 86 | 72 | 33 | 42 | 535 | 76.4 |
| | Opponents | 7 | 1400 | | 176-422 | .417 | 40-142 | .282 | 89-125 | .712 | 79 | 172 | 251 | 35.9 | 145 | - | 83 | 87 | 30 | 31 | 481 | 68.7 |

| TEAM STATISTICS | UK | OPP |
|------------------------|------------|---------|
| SCORING | 535 | 481 |
| Points per game | 76.4 | 68.7 |
| Scoring margin | +7.7 | - |
| FIELD GOALS-ATT | 181-404 | 176-422 |
| Field goal pct | .448 | .417 |
| 3 POINT FG-ATT | 44-122 | 40-142 |
| 3-point FG pct | .361 | .282 |
| 3-pt FG made per game | 6.3 | 5.7 |
| FREE THROWS-ATT | 129-179 | 89-125 |
| Free throw pct | .721 | .712 |
| F-Throws made per game | 18.4 | 12.7 |
| REBOUNDS | 255 | 251 |
| Rebounds per game | 36.4 | 35.9 |
| Rebounding margin | +0.6 | - |
| ASSISTS | 86 | 83 |
| Assists per game | 12.3 | 11.9 |
| TURNOVERS | 72 | 87 |
| Turnovers per game | 10.3 | 12.4 |
| Turnover margin | +2.1 | - |
| Assist/turnover ratio | 1.2 | 1.0 |
| STEALS | 42 | 31 |
| Steals per game | 6.0 | 4.4 |
| BLOCKS | 33 | 30 |
| Blocks per game | 4.7 | 4.3 |
| ATTENDANCE | 0 | 127785 |
| Home games-Avg/Game | 0-0 | 0-0 |
| Neutral site-Avg/Game | - | 7-18255 |
| Score by Periods 1st | 2nd Totals | |

| Date | Opponent | | Score | Att. |
|----------|-------------------------|---|-------|-------|
| 03/10/17 | vs Georgia | W | 71-60 | 18130 |
| 03/11/17 | vs Alabama | W | 79-74 | 19196 |
| 03/12/17 | vs Arkansas | W | 82-65 | 19953 |
| 03/17/17 | vs Northern Kentucky | W | 79-70 | 18269 |
| 03/19/17 | vs #19/19 Wichita State | W | 65-62 | 18293 |
| 3/24/17 | vs #11/9 UCLA | W | 86-75 | 17532 |
| 3/26/17 | vs #8/6 North Carolina | L | 73-75 | 16412 |

* = Conference game

* = Conterence game
1 = Champions Classic | Madison Square Garden (New York)
2 = Atlantis Showcase | Imperial Arena (Paradise Island, Bahamas)
3 = Brooklyn Hoops Winter Festival | Barclays Center (Brooklyn, N.Y.)
4 = CBS Sports Classic | T-Mobile Arena (Las Vegas)
5 = SEC/Big 12 Challenge
6 = SEC Tournament | Bridgestone Arena (Nashville, Tenn.)
7 = NCAA Tournament | Bankers Life Fieldhouse (Indianapolis)
8 = NCAA Tournament | FedExForum (Memphis, Tenn.)

| Score by Periods | 1st | 2nd | Totals |
|------------------|-----|-----|--------|
| Kentucky | 240 | 295 | 535 |
| Opponents | 206 | 275 | 481 |



2016-17 Kentucky Men's Basketball Kentucky Combined Team Statistics (as of Mar 26, 2017) NCAA Tournament



| RECORD: | OVERALL | HOME | AWAY | NEUTRAL |
|----------------|---------|------|------|---------|
| ALL GAMES | 3-1 | 0-0 | 0-0 | 3-1 |
| CONFERENCE | 0-0 | 0-0 | 0-0 | 0-0 |
| NON-CONFERENCE | 3-1 | 0-0 | 0-0 | 3-1 |

| | | | | | Total | | 3-Poi | nt | F-Thro | WC | | Rebou | unds | | | | | | | | | |
|----|--------------------|-------|-----|------|---------|------|---------|------|--------|-------|-----|-------|------|------|----|----|----|----|-----|-----|-----|------|
| ## | Player | gp-gs | min | avg | fg-fga | fg% | 3fg-fga | 3fg% | ft-fta | ft% | off | def | tot | avg | pf | dq | а | to | blk | stl | pts | avg |
| 00 | Fox, De'Aaron | 4-4 | 129 | 32.2 | 31-62 | .500 | 2-7 | .286 | 21-27 | .778 | 4 | 7 | 11 | 2.8 | 11 | 0 | 11 | 10 | 2 | 7 | 85 | 21.3 |
| 05 | Monk, Malik | 4-4 | 125 | 31.3 | 18-48 | .375 | 9-26 | .346 | 14-17 | .824 | 1 | 8 | 9 | 2.3 | 9 | 0 | 7 | 3 | 6 | 1 | 59 | 14.8 |
| 03 | Adebayo, Edrice | 4-4 | 139 | 34.8 | 16-33 | .485 | 0-0 | .000 | 11-16 | .688 | 13 | 26 | 39 | 9.8 | 5 | 0 | 9 | 7 | 4 | 2 | 43 | 10.8 |
| 25 | Hawkins, Dominique | 4-0 | 82 | 20.5 | 12-17 | .706 | 7-11 | .636 | 4-5 | .800 | 1 | 4 | 5 | 1.3 | 10 | 0 | 0 | 2 | 0 | 1 | 35 | 8.8 |
| 13 | Briscoe, Isaiah | 4-4 | 127 | 31.8 | 14-28 | .500 | 2-4 | .500 | 4-9 | .444 | 4 | 19 | 23 | 5.8 | 6 | 0 | 16 | 7 | 2 | 5 | 34 | 8.5 |
| 35 | Willis, Derek | 4-4 | 108 | 27.0 | 11-30 | .367 | 6-21 | .286 | 3-4 | .750 | 4 | 25 | 29 | 7.3 | 14 | 0 | 10 | 1 | 5 | 5 | 31 | 7.8 |
| 15 | Humphries, Isaac | 4-0 | 39 | 9.8 | 5-10 | .500 | 0-0 | .000 | 2-2 | 1.000 | 4 | 4 | 8 | 2.0 | 3 | 0 | 1 | 1 | 0 | 2 | 12 | 3.0 |
| 11 | Mulder, Mychal | 4-0 | 25 | 6.3 | 1-8 | .125 | 1-6 | .167 | 0-0 | .000 | 1 | 2 | 3 | 0.8 | 0 | 0 | 3 | 0 | 1 | 0 | 3 | 0.8 |
| 32 | Gabriel, Wenyen | 4-0 | 26 | 6.5 | 0-8 | .000 | 0-2 | .000 | 1-2 | .500 | 1 | 4 | 5 | 1.3 | 4 | 0 | 0 | 2 | 1 | 0 | 1 | 0.3 |
| | Team | | | | | | | | | | 9 | 4 | 13 | | | | | 1 | | | | |
| | Total | 4 | 800 | | 108-244 | .443 | 27-77 | .351 | 60-82 | .732 | 42 | 103 | 145 | 36.2 | 62 | 0 | 57 | 34 | 21 | 23 | 303 | 75.8 |
| | Opponents | 4 | 800 | | 106-248 | .427 | 28-94 | .298 | 42-59 | .712 | 48 | 102 | 150 | 37.5 | 73 | - | 56 | 48 | 22 | 18 | 282 | 70.5 |

| TEAM STATISTICS | UK | OPP |
|------------------------|---------------|---------|
| SCORING | 303 | 282 |
| Points per game | 75.8 | 70.5 |
| Scoring margin | +5.3 | - |
| FIELD GOALS-ATT | 108-244 | 106-248 |
| Field goal pct | .443 | .427 |
| 3 POINT FG-ATT | 27-77 | 28-94 |
| 3-point FG pct | .351 | .298 |
| 3-pt FG made per game | 6.8 | 7.0 |
| FREE THROWS-ATT | 60-82 | 42-59 |
| Free throw pct | .732 | .712 |
| F-Throws made per game | 15.0 | 10.5 |
| REBOUNDS | 145 | 150 |
| Rebounds per game | 36.2 | 37.5 |
| Rebounding margin | -1.2 | - |
| ASSISTS | 57 | 56 |
| Assists per game | 14.3 | 14.0 |
| TURNOVERS | 34 | 48 |
| Turnovers per game | 8.5 | 12.0 |
| Turnover margin | +3.5 | - |
| Assist/turnover ratio | 1.7 | 1.2 |
| STEALS | 23 | 18 |
| Steals per game | 5.8 | 4.5 |
| BLOCKS | 21 | 22 |
| Blocks per game | 5.3 | 5.5 |
| ATTENDANCE | 0 | 70506 |
| Home games-Avg/Game | 0-0 | 0-0 |
| Neutral site-Avg/Game | - | 4-17626 |
| Score by Periods 1: | st 2nd Totals | |
| Kentucky 13 | 3 170 303 | |

119 163

282

Opponents

| | Date | Opponent | | Score | Att. |
|---|----------|-------------------------|---|-------|-------|
| 7 | 03/17/17 | vs Northern Kentucky | W | 79-70 | 18269 |
| 7 | 03/19/17 | vs #19/19 Wichita State | W | 65-62 | 18293 |
| 8 | 3/24/17 | vs #11/9 UCLA | W | 86-75 | 17532 |
| 8 | 3/26/17 | vs #8/6 North Carolina | L | 73-75 | 16412 |

* = Conference game

1 = Champions Classic | Madison Square Garden (New York)
2 = Atlantis Showcase | Imperial Arena (Paradise Island, Bahamas)
3 = Brooklyn Hoops Winter Festival | Barclays Center (Brooklyn, N.Y.)

4 = CBS Sports Classic | T-Mobile Arena (Las Vegas)

5 = SEC/Big 12 Challenge

6 = SEC Tournament | Bridgestone Arena (Nashville, Tenn.)
7 = NCAA Tournament | Bankers Life Fieldhouse (Indianapolis)

8 = NCAA Tournament | FedExForum (Memphis, Tenn.)



2016-17 Kentucky Men's Basketball Kentucky Combined Team Statistics (as of Mar 14, 2017) SEC Tournament



| RECORD: | OVERALL | HOME | AWAY | NEUTRAL |
|----------------|---------|------|------|---------|
| ALL GAMES | 3-0 | 0-0 | 0-0 | 3-0 |
| CONFERENCE | 0-0 | 0-0 | 0-0 | 0-0 |
| NON-CONFERENCE | 3-0 | 0-0 | 0-0 | 3-0 |

| | | | | | Tota | | 3-Poi | nt | F-Thr | WC | I | Rebou | unds | | | | | | | | | |
|----|--------------------|-------|-----|------|--------|-------|---------|------|--------|------|-----|-------|------|------|----|----|----|----|-----|-----|-----|------|
| ## | Player | gp-gs | min | avg | fg-fga | fg% | 3fg-fga | 3fg% | ft-fta | ft% | off | def | tot | avg | pf | dq | а | to | blk | stl | pts | avg |
| 00 | Fox, De'Aaron | 3-3 | 88 | 29.3 | 21-34 | .618 | 3-5 | .600 | 21-30 | .700 | 4 | 7 | 11 | 3.7 | 9 | 0 | 8 | 9 | 0 | 5 | 66 | 22.0 |
| 03 | Adebayo, Edrice | 3-3 | 105 | 35.0 | 12-21 | .571 | 0-0 | .000 | 16-21 | .762 | 10 | 18 | 28 | 9.3 | 9 | 0 | 1 | 6 | 3 | 3 | 40 | 13.3 |
| 05 | Monk, Malik | 3-3 | 92 | 30.7 | 12-33 | .364 | 3-11 | .273 | 12-18 | .667 | 0 | 6 | 6 | 2.0 | 7 | 0 | 6 | 6 | 1 | 1 | 39 | 13.0 |
| 13 | Briscoe, Isaiah | 3-3 | 84 | 28.0 | 11-27 | .407 | 1-4 | .250 | 7-11 | .636 | 3 | 8 | 11 | 3.7 | 8 | 0 | 8 | 7 | 0 | 3 | 30 | 10.0 |
| 25 | Hawkins, Dominique | 3-0 | 79 | 26.3 | 7-19 | .368 | 3-8 | .375 | 9-10 | .900 | 1 | 3 | 4 | 1.3 | 7 | 0 | 4 | 1 | 0 | 7 | 26 | 8.7 |
| 35 | Willis, Derek | 3-3 | 78 | 26.0 | 6-13 | .462 | 5-10 | .500 | 1-2 | .500 | 3 | 19 | 22 | 7.3 | 10 | 1 | 1 | 2 | 7 | 0 | 18 | 6.0 |
| 11 | Mulder, Mychal | 3-0 | 26 | 8.7 | 2-7 | .286 | 2-6 | .333 | 1-2 | .500 | 0 | 4 | 4 | 1.3 | 2 | 0 | 0 | 0 | 0 | 0 | 7 | 2.3 |
| 32 | Gabriel, Wenyen | 3-0 | 33 | 11.0 | 1-5 | .200 | 0-1 | .000 | 2-3 | .667 | 4 | 6 | 10 | 3.3 | 3 | 0 | 1 | 2 | 1 | 0 | 4 | 1.3 |
| 15 | Humphries, Isaac | 3-0 | 14 | 4.7 | 1-1 | 1.000 | 0-0 | .000 | 0-0 | .000 | 1 | 3 | 4 | 1.3 | 2 | 0 | 0 | 2 | 0 | 0 | 2 | 0.7 |
| 20 | Calipari, Brad | 1-0 | 1 | 1.0 | 0-0 | .000 | 0-0 | .000 | 0-0 | .000 | 0 | 0 | 0 | 0.0 | 0 | 0 | 0 | 0 | 0 | 0 | 0 | 0.0 |
| | Team | | | | | | | | | | 6 | 4 | 10 | | | | | 3 | | | | |
| | Total | 3 | 600 | | 73-160 | .456 | 17-45 | .378 | 69-97 | .711 | 32 | 78 | 110 | 36.7 | 57 | 1 | 29 | 38 | 12 | 19 | 232 | 77.3 |
| | Opponents | 3 | 600 | | 70-174 | .402 | 12-48 | .250 | 47-66 | .712 | 31 | 70 | 101 | 33.7 | 72 | - | 27 | 39 | 8 | 13 | 199 | 66.3 |

| TEAM STATISTICS | | UK | OPP |
|------------------------|-----|--------|---------|
| SCORING | | 232 | 199 |
| Points per game | | 77.3 | 66.3 |
| Scoring margin | | +11.0 | - |
| FIELD GOALS-ATT | 7 | 73-160 | 70-174 |
| Field goal pct | | .456 | .402 |
| 3 POINT FG-ATT | | 17-45 | 12-48 |
| 3-point FG pct | | .378 | .250 |
| 3-pt FG made per game | | 5.7 | 4.0 |
| FREE THROWS-ATT | | 69-97 | 47-66 |
| Free throw pct | | .711 | .712 |
| F-Throws made per game | | 23.0 | 15.7 |
| REBOUNDS | | 110 | 101 |
| Rebounds per game | | 36.7 | 33.7 |
| Rebounding margin | | +3.0 | - |
| ASSISTS | | 29 | 27 |
| Assists per game | | 9.7 | 9.0 |
| TURNOVERS | | 38 | 39 |
| Turnovers per game | | 12.7 | 13.0 |
| Turnover margin | | +0.3 | - |
| Assist/turnover ratio | | 0.8 | 0.7 |
| STEALS | | 19 | 13 |
| Steals per game | | 6.3 | 4.3 |
| BLOCKS | | 12 | 8 |
| Blocks per game | | 4.0 | 2.7 |
| ATTENDANCE | | 0 | 57279 |
| Home games-Avg/Game | | 0-0 | 0-0 |
| Neutral site-Avg/Game | | - | 3-19093 |
| Score by Periods 1st | | Totals | |
| Kentucky 107 | 125 | 232 | |
| Opponents 87 | 112 | 199 | |

| | Date | Opponent | | Score | Att. |
|---|----------|-------------|---|-------|-------|
| 6 | 03/10/17 | vs Georgia | W | 71-60 | 18130 |
| 6 | 03/11/17 | vs Alabama | W | 79-74 | 19196 |
| 6 | 03/12/17 | vs Arkansas | W | 82-65 | 19953 |

* = Conference game
1 = Champions Classic | Madison Square Garden (New York)
2 = Atlantis Showcase | Imperial Arena (Paradise Island, Bahamas)
3 = Brooklyn Hoops Winter Festival | Barclays Center (Brooklyn, N.Y.)
4 = CBS Sports Classic | T-Mobile Arena (Las Vegas)
5 = SEC/Big 12 Challenge
6 = SEC Tournament | Bridgestone Arena (Nashville, Tenn.)



2016-17 Kentucky Men's Basketball Kentucky Overall Team Statistics (as of Mar 26, 2017) All games



| TEAM STATISTICS | | | | UK | OPP |
|------------------------|------|------|---------|--------|----------|
| SCORING | | | 32 | 225 | 2716 |
| Points per game | | | 8 | 4.9 | 71.5 |
| Scoring margin | | | +1 | 3.4 | - |
| FIELD GOALS-ATT | | | 1134-23 | 396 | 979-2309 |
| Field goal pct | | | .4 | 173 | .424 |
| 3 POINT FG-ATT | | | 267-7 | 756 | 235-768 |
| 3-point FG pct | | | | 353 | .306 |
| 3-pt FG made per game | | | | 7.0 | 6.2 |
| FREE THROWS-ATT | | | 690-9 | 981 | 523-774 |
| Free throw pct | | | - | 703 | .676 |
| F-Throws made per game | | | 1 | 8.2 | 13.8 |
| REBOUNDS | | | 15 | 511 | 1331 |
| Rebounds per game | | | 3 | 9.8 | 35.0 |
| Rebounding margin | | | + | 4.7 | - |
| ASSISTS | | | Ę | 585 | 431 |
| Assists per game | | | 1 | 5.4 | 11.3 |
| TURNOVERS | | | 4 | 143 | 544 |
| Turnovers per game | | | 1 | 1.7 | 14.3 |
| Turnover margin | | | + | 2.7 | - |
| Assist/turnover ratio | | | | 1.3 | 0.8 |
| STEALS | | | 4 | 229 | 182 |
| Steals per game | | | | 6.0 | 4.8 |
| BLOCKS | | | 4 | 201 | 127 |
| Blocks per game | | | | 5.3 | 3.3 |
| WINNING STREAK | | | | 0 | - |
| Home win streak | | | | 5 | - |
| ATTENDANCE | | | 3988 | 350 | 307481 |
| Home games-Avg/Game | | | 17-234 | 162 | 10-13187 |
| Neutral site-Avg/Game | | | | - | 11-15964 |
| Score by Periods | 1st | 2nd | OT | Totals | |
| Kentucky | 1545 | 1666 | 14 | 3225 | |
| Opponents | 1232 | 1479 | 5 | 2716 | |



2016-17 Kentucky Men's Basketball Kentucky Category Leaders (as of Mar 26, 2017) All games



| Points | G | Pts | Pts/G |
|----------------------|-----|-----|-------|
| Monk, Malik | 38 | 754 | 19.8 |
| Fox, De'Aaron | 36 | 601 | 16.7 |
| Adebayo, Edrice | 38 | 494 | 13.0 |
| Briscoe, Isaiah | 36 | 437 | 12.1 |
| Willis, Derek | 38 | 267 | 7.0 |
| Hawkins, Dominique | 38 | 178 | 4.7 |
| Gabriel, Wenyen | 38 | 174 | 4.6 |
| Mulder, Mychal | 32 | 151 | 4.7 |
| Humphries, Isaac | 38 | 105 | 2.8 |
| Killeya-Jones, Sacha | 15 | 40 | 2.7 |
| Wynyard, Tai | 15 | 11 | 0.7 |
| Calipari, Brad | 15 | 8 | 0.5 |
| | 50 | | |
| FG Percentage | FG | Att | Pct |
| Wynyard, Tai | 5 | 6 | .833 |
| Adebayo, Edrice | 170 | 284 | .599 |
| Killeya-Jones, Sacha | 17 | 29 | .586 |
| Humphries, Isaac | 45 | 88 | .511 |
| David, Jonny | 1 | 2 | .500 |
| Fox, De'Aaron | 214 | 447 | .479 |
| Willis, Derek | 98 | 205 | .478 |
| Briscoe, Isaiah | 163 | 347 | .470 |
| Monk, Malik | 251 | 558 | .450 |
| Gabriel, Wenyen | 60 | 148 | .405 |
| Mulder, Mychal | 52 | 129 | .403 |
| Hawkins, Dominique | 56 | 139 | .403 |
| 3-Point Percentage | 3FG | Att | Pct |
| David, Jonny | 1 | 1 | 1.000 |
| Monk, Malik | 104 | 262 | .397 |
| Willis, Derek | 49 | 130 | .377 |
| Mulder, Mychal | 35 | 96 | .365 |
| Hawkins, Dominique | 22 | 64 | .344 |
| Gabriel, Wenyen | 20 | 63 | .317 |
| Briscoe, Isaiah | 17 | 59 | .288 |
| Fox, De'Aaron | 17 | 69 | .246 |
| Calipari, Brad | 2 | 12 | .167 |
| | | | |

| Free Throw Percent | FG | Att | Pct |
|----------------------|-----|-----|------|
| Mulder, Mychal | 12 | 13 | .923 |
| Hawkins, Dominique | 44 | 53 | .830 |
| Monk, Malik | 148 | 180 | .822 |
| Fox, De'Aaron | 156 | 212 | .736 |
| Willis, Derek | 22 | 32 | .688 |
| Adebayo, Edrice | 154 | 236 | .653 |
| Briscoe, Isaiah | 94 | 148 | .635 |
| Gabriel, Wenyen | 34 | 55 | .618 |
| Humphries, Isaac | 15 | 25 | .600 |
| David, Jonny | 2 | 4 | .500 |
| Killeya-Jones, Sacha | 6 | 15 | .400 |
| Calipari, Brad | 2 | 5 | .400 |

| Scoring Average | G | Pts | Avg/G |
|---|--|--|--|
| Monk, Malik | 38 | 754 | 19.8 |
| Fox, De'Aaron | 36 | 601 | 16.7 |
| Adebayo, Edrice | 38 | 494 | 13.0 |
| Briscoe, Isaiah | 36 | 437 | 12.1 |
| Willis, Derek | 38 | 267 | 7.0 |
| Mulder, Mychal | 32 | 151 | 4.7 |
| Hawkins, Dominique | 38 | 178 | 4.7 |
| Gabriel, Wenyen | 38 | 174 | 4.6 |
| Humphries, Isaac | 38 | 105 | 2.8 |
| Killeya-Jones, Sacha | 15 | 40 | 2.7 |
| Wynyard, Tai | 15 | 10 | 0.7 |
| David, Jonny | 7 | 5 | 0.7 |
| David, Solilly | / | 5 | 0.7 |
| Field Coal Attempts | G | Λ ++ | A ++/C |
| Field Goal Attempts | 38 | Att | Att/G |
| Monk, Malik | | 558 | 14.7 |
| Fox, De'Aaron | 36 | 447 | 12.4 |
| Briscoe, Isaiah | 36 | 347 | 9.6 |
| Adebayo, Edrice | 38 | 284 | 7.5 |
| Willis, Derek | 38 | 205 | 5.4 |
| | | | |
| Field Goals Made | G | Made | Made/G |
| Monk, Malik | 38 | 251 | 6.6 |
| Fox, De'Aaron | 36 | 214 | 5.9 |
| Adebayo, Edrice | 38 | 170 | 4.5 |
| Briscoe, Isaiah | 36 | 163 | 4.5 |
| Willis, Derek | 38 | 98 | 2.6 |
| | | | |
| | | | |
| 3-Point FG Attempts | G | Att | Att/G |
| 3-Point FG Attempts Monk, Malik | | Att 262 | Att/G |
| Monk, Malik | 38 | 262 | 6.9 |
| Monk, Malik Willis, Derek | 38 38 | 262 130 | 6.9 3.4 |
| Monk, Malik Willis, Derek Mulder, Mychal | 38 38 32 | 262 130 96 | 6.9 3.4 3.0 |
| Monk, Malik Willis, Derek Mulder, Mychal Fox, De'Aaron | 38 38 32 36 | 262 130 96 69 | 6.9 3.4 3.0 1.9 |
| Monk, Malik Willis, Derek Mulder, Mychal | 38 38 32 | 262 130 96 | 6.9 3.4 3.0 |
| Monk, Malik Willis, Derek Mulder, Mychal Fox, De'Aaron Hawkins, Dominique | 38 38 32 36 38 | 262 130 96 69 64 | 6.9 3.4 3.0 1.9 1.7 |
| Monk, Malik Willis, Derek Mulder, Mychal Fox, De'Aaron Hawkins, Dominique <u>3-Point FG Made</u> | 38 38 32 36 38 G | 262 130 96 69 64 Made | 6.9 3.4 3.0 1.9 1.7 Made/G |
| Monk, Malik Willis, Derek Mulder, Mychal Fox, De'Aaron Hawkins, Dominique <u>3-Point FG Made</u> Monk, Malik | 38 38 32 36 38 G 38 | 262 130 96 69 64 Made 104 | 6.9 3.4 3.0 1.9 1.7 Made/G 2.7 |
| Monk, Malik Willis, Derek Mulder, Mychal Fox, De'Aaron Hawkins, Dominique <u>3-Point FG Made</u> Monk, Malik Willis, Derek | 38 38 32 36 38 G 38 38 38 | 262 130 96 69 64 Made 104 49 | 6.9 3.4 3.0 1.9 1.7 <u>Made/G</u> 2.7 1.3 |
| Monk, Malik Willis, Derek Mulder, Mychal Fox, De'Aaron Hawkins, Dominique <u>3-Point FG Made</u> Monk, Malik Willis, Derek Mulder, Mychal | 38 38 32 36 38 G 38 38 38 32 | 262 130 96 69 64 <u>Made</u> 104 49 35 | 6.9 3.4 3.0 1.9 1.7 <u>Made/G</u> 2.7 1.3 1.1 |
| Monk, Malik Willis, Derek Mulder, Mychal Fox, De'Aaron Hawkins, Dominique <u>3-Point FG Made</u> Monk, Malik Willis, Derek Mulder, Mychal Hawkins, Dominique | 38 38 32 36 38 38 38 38 32 38 | 262 130 96 69 64 <u>Made</u> 104 49 35 22 | 6.9 3.4 3.0 1.9 1.7 <u>Made/G</u> 2.7 1.3 1.1 0.6 |
| Monk, Malik Willis, Derek Mulder, Mychal Fox, De'Aaron Hawkins, Dominique <u>3-Point FG Made</u> Monk, Malik Willis, Derek Mulder, Mychal | 38 38 32 36 38 G 38 38 38 32 | 262 130 96 69 64 <u>Made</u> 104 49 35 | 6.9 3.4 3.0 1.9 1.7 <u>Made/G</u> 2.7 1.3 1.1 |
| Monk, Malik Willis, Derek Mulder, Mychal Fox, De'Aaron Hawkins, Dominique <u>3-Point FG Made</u> Monk, Malik Willis, Derek Mulder, Mychal Hawkins, Dominique Gabriel, Wenyen | 38 38 32 36 38 38 38 38 32 38 38 38 38 | 262 130 96 69 64 Made 104 49 35 22 20 | 6.9 3.4 3.0 1.9 1.7 <u>Made/G</u> 2.7 1.3 1.1 0.6 0.5 |
| Monk, Malik Willis, Derek Mulder, Mychal Fox, De'Aaron Hawkins, Dominique <u>3-Point FG Made</u> Monk, Malik Willis, Derek Mulder, Mychal Hawkins, Dominique Gabriel, Wenyen <u>Free Throw Attempts</u> | 38 38 32 36 38 38 38 38 32 38 38 38 38 38 38 | 262 130 96 69 64 Made 104 49 35 22 20 Att | 6.9 3.4 3.0 1.9 1.7 <u>Made/G</u> 2.7 1.3 1.1 0.6 0.5 Att/G |
| Monk, Malik Willis, Derek Mulder, Mychal Fox, De'Aaron Hawkins, Dominique <u>3-Point FG Made</u> Monk, Malik Willis, Derek Mulder, Mychal Hawkins, Dominique Gabriel, Wenyen <u>Free Throw Attempts</u> Adebayo, Edrice | 38 38 32 36 38 38 38 38 38 38 38 38 38 38 38 | 262 130 96 69 64 <u>Made</u> 104 49 35 22 20 Att 236 | 6.9 3.4 3.0 1.9 1.7 <u>Made/G</u> 2.7 1.3 1.1 0.6 0.5 <u>Att/G</u> 6.2 |
| Monk, Malik Willis, Derek Mulder, Mychal Fox, De'Aaron Hawkins, Dominique <u>3-Point FG Made</u> Monk, Malik Willis, Derek Mulder, Mychal Hawkins, Dominique Gabriel, Wenyen <u>Free Throw Attempts</u> | 38 38 32 36 38 38 38 38 38 38 38 38 38 38 38 38 38 | 262 130 96 69 64 Made 104 49 35 22 20 Att | 6.9 3.4 3.0 1.9 1.7 <u>Made/G</u> 2.7 1.3 1.1 0.6 0.5 Att/G |
| Monk, Malik Willis, Derek Mulder, Mychal Fox, De'Aaron Hawkins, Dominique <u>3-Point FG Made</u> Monk, Malik Willis, Derek Mulder, Mychal Hawkins, Dominique Gabriel, Wenyen <u>Free Throw Attempts</u> Adebayo, Edrice | 38 38 32 36 38 38 38 38 38 38 38 38 38 38 38 38 38 | 262 130 96 69 64 <u>Made</u> 104 49 35 22 20 Att 236 | 6.9 3.4 3.0 1.9 1.7 <u>Made/G</u> 2.7 1.3 1.1 0.6 0.5 <u>Att/G</u> 6.2 |
| Monk, Malik Willis, Derek Mulder, Mychal Fox, De'Aaron Hawkins, Dominique <u>3-Point FG Made</u> Monk, Malik Willis, Derek Mulder, Mychal Hawkins, Dominique Gabriel, Wenyen <u>Free Throw Attempts</u> Adebayo, Edrice Fox, De'Aaron | 38 38 32 36 38 38 38 38 38 38 38 38 38 38 38 38 38 | 262 130 96 69 64 <u>Made</u> 104 49 35 22 20 Att 236 212 | 6.9 3.4 3.0 1.9 1.7 <u>Made/G</u> 2.7 1.3 1.1 0.6 0.5 <u>Att/G</u> 6.2 5.9 |
| Monk, Malik Willis, Derek Mulder, Mychal Fox, De'Aaron Hawkins, Dominique <u>3-Point FG Made</u> Monk, Malik Willis, Derek Mulder, Mychal Hawkins, Dominique Gabriel, Wenyen <u>Free Throw Attempts</u> Adebayo, Edrice Fox, De'Aaron Monk, Malik | 38 38 32 36 38 38 38 38 38 38 38 38 38 38 38 38 38 | 262 130 96 69 64 104 49 35 22 20 Att 236 212 180 | 6.9 3.4 3.0 1.9 1.7 <u>Made/G</u> 2.7 1.3 1.1 0.6 0.5 <u>Att/G</u> 6.2 5.9 4.7 |
| Monk, Malik Willis, Derek Mulder, Mychal Fox, De'Aaron Hawkins, Dominique <u>3-Point FG Made</u> Monk, Malik Willis, Derek Mulder, Mychal Hawkins, Dominique Gabriel, Wenyen <u>Free Throw Attempts</u> Adebayo, Edrice Fox, De'Aaron Monk, Malik Briscoe, Isaiah | 38 38 32 36 38 38 38 38 38 38 38 38 38 38 38 36 38 36 | 262 130 96 69 64 104 49 35 22 20 Att 236 212 180 148 | 6.9 3.4 3.0 1.9 1.7 <u>Made/G</u> 2.7 1.3 1.1 0.6 0.5 <u>Att/G</u> 6.2 5.9 4.7 4.1 |
| Monk, Malik Willis, Derek Mulder, Mychal Fox, De'Aaron Hawkins, Dominique <u>3-Point FG Made</u> Monk, Malik Willis, Derek Mulder, Mychal Hawkins, Dominique Gabriel, Wenyen <u>Free Throw Attempts</u> Adebayo, Edrice Fox, De'Aaron Monk, Malik Briscoe, Isaiah | 38 38 32 36 38 38 38 38 38 38 38 38 38 38 38 36 38 36 | 262 130 96 69 64 104 49 35 22 20 Att 236 212 180 148 | 6.9 3.4 3.0 1.9 1.7 <u>Made/G</u> 2.7 1.3 1.1 0.6 0.5 <u>Att/G</u> 6.2 5.9 4.7 4.1 |
| Monk, Malik Willis, Derek Mulder, Mychal Fox, De'Aaron Hawkins, Dominique <u>3-Point FG Made</u> Monk, Malik Willis, Derek Mulder, Mychal Hawkins, Dominique Gabriel, Wenyen <u>Free Throw Attempts</u> Adebayo, Edrice Fox, De'Aaron Monk, Malik Briscoe, Isaiah Gabriel, Wenyen | 38 38 32 36 38 38 38 38 38 38 38 38 38 38 38 36 38 36 38 36 38 | 262 130 96 69 64 104 49 35 22 20 Att 236 212 180 148 55 | 6.9 3.4 3.0 1.9 1.7 <u>Made/G</u> 2.7 1.3 1.1 0.6 0.5 <u>Att/G</u> 6.2 5.9 4.7 4.1 1.4 |
| Monk, Malik Willis, Derek Mulder, Mychal Fox, De'Aaron Hawkins, Dominique <u>3-Point FG Made</u> Monk, Malik Willis, Derek Mulder, Mychal Hawkins, Dominique Gabriel, Wenyen <u>Free Throw Attempts</u> Adebayo, Edrice Fox, De'Aaron Monk, Malik Briscoe, Isaiah Gabriel, Wenyen <u>Free Throws Made</u> | 38 38 32 36 38 38 38 38 38 38 38 38 36 38 36 38 36 38 36 38 36 38 36 38 36 38 36 38 36 38 36 38 36 38 36 38 36 38 38 38 38 38 38 38 38 38 38 38 38 38 | 262 130 96 69 64 104 49 35 22 20 Att 236 212 180 148 55 Made | 6.9 3.4 3.0 1.9 1.7 <u>Made/G</u> 2.7 1.3 1.1 0.6 0.5 <u>Att/G</u> 6.2 5.9 4.7 4.1 1.4 <u>Made/G</u> |
| Monk, Malik Willis, Derek Mulder, Mychal Fox, De'Aaron Hawkins, Dominique <u>3-Point FG Made</u> Monk, Malik Willis, Derek Mulder, Mychal Hawkins, Dominique Gabriel, Wenyen <u>Free Throw Attempts</u> Adebayo, Edrice Fox, De'Aaron Monk, Malik Briscoe, Isaiah Gabriel, Wenyen <u>Free Throws Made</u> Fox, De'Aaron Adebayo, Edrice | 38 38 32 36 38 38 38 38 38 38 38 38 38 36 38 36 38 36 38 36 38 36 38 36 38 | 262 130 96 69 64 104 49 35 22 20 Att 236 212 180 148 55 Made 156 154 | 6.9 3.4 3.0 1.9 1.7 <u>Made/G</u> 2.7 1.3 1.1 0.6 0.5 <u>Att/G</u> 6.2 5.9 4.7 4.1 1.4 <u>Made/G</u> 4.3 4.1 |
| Monk, Malik Willis, Derek Mulder, Mychal Fox, De'Aaron Hawkins, Dominique <u>3-Point FG Made</u> Monk, Malik Willis, Derek Mulder, Mychal Hawkins, Dominique Gabriel, Wenyen <u>Free Throw Attempts</u> Adebayo, Edrice Fox, De'Aaron Monk, Malik Briscoe, Isaiah Gabriel, Wenyen <u>Free Throws Made</u> Fox, De'Aaron Adebayo, Edrice Monk, Malik | 38 38 32 36 38 38 38 38 38 38 38 38 36 38 36 38 36 38 36 38 36 38 36 38 36 38 36 38 36 38 36 38 36 38 38 36 38 38 38 38 38 38 38 38 38 38 38 38 38 | 262 130 96 69 64 104 49 35 22 20 Att 236 212 180 148 55 Made 156 | 6.9 3.4 3.0 1.9 1.7 <u>Made/G</u> 2.7 1.3 1.1 0.6 0.5 <u>Att/G</u> 6.2 5.9 4.7 4.1 1.4 <u>Made/G</u> 4.3 4.1 3.9 |
| Monk, Malik Willis, Derek Mulder, Mychal Fox, De'Aaron Hawkins, Dominique <u>3-Point FG Made</u> Monk, Malik Willis, Derek Mulder, Mychal Hawkins, Dominique Gabriel, Wenyen <u>Free Throw Attempts</u> Adebayo, Edrice Fox, De'Aaron Monk, Malik Briscoe, Isaiah Gabriel, Wenyen <u>Free Throws Made</u> Fox, De'Aaron Adebayo, Edrice | 38 38 32 36 38 38 38 38 38 38 38 38 38 36 38 36 38 36 38 36 38 36 38 36 38 | 262 130 96 69 64 104 49 35 22 20 Att 236 212 20 Att 236 212 180 148 55 Made 156 154 148 | 6.9 3.4 3.0 1.9 1.7 <u>Made/G</u> 2.7 1.3 1.1 0.6 0.5 <u>Att/G</u> 6.2 5.9 4.7 4.1 1.4 <u>Made/G</u> 4.3 4.1 |



2016-17 Kentucky Men's Basketball Kentucky Category Leaders (as of Mar 26, 2017) All games



| Rebounds | G | Reb | Reb/G |
|--------------------|----|-----|-------|
| Adebayo, Edrice | 38 | 304 | 8.0 |
| Willis, Derek | 38 | 205 | 5.4 |
| Briscoe, Isaiah | 36 | 195 | 5.4 |
| Gabriel, Wenyen | 38 | 184 | 4.8 |
| Fox, De'Aaron | 36 | 143 | 4.0 |
| | | | |
| Rebound Average | G | Reb | Avg/G |
| Adebayo, Edrice | 38 | 304 | 8.0 |
| Briscoe, Isaiah | 36 | 195 | 5.4 |
| Willis, Derek | 38 | 205 | 5.4 |
| Gabriel, Wenyen | 38 | 184 | 4.8 |
| Fox, De'Aaron | 36 | 143 | 4.0 |
| | | | |
| Offensive Rebounds | G | No. | Avg/G |
| Adebayo, Edrice | 38 | 118 | 3.1 |
| Gabriel, Wenyen | 38 | 61 | 1.6 |
| Briscoe, Isaiah | 36 | 53 | 1.5 |
| Humphries, Isaac | 38 | 51 | 1.3 |
| Willis, Derek | 38 | 40 | 1.1 |
| | | | |
| Defensive Rebounds | G | No. | Avg/G |
| Adebayo, Edrice | 38 | 186 | 4.9 |
| Willis, Derek | 38 | 165 | 4.3 |
| Briscoe, Isaiah | 36 | 142 | 3.9 |
| Gabriel, Wenyen | 38 | 123 | 3.2 |
| Fox, De'Aaron | 36 | 122 | 3.4 |
| | | | |
| Fouls | G | No. | Per/G |
| Adebayo, Edrice | 38 | 99 | 2.6 |
| Briscoe, Isaiah | 36 | 92 | 2.6 |
| Gabriel, Wenyen | 38 | 91 | 2.4 |
| Fox, De'Aaron | 36 | 90 | 2.5 |
| Hawkins, Dominique | 38 | 78 | 2.1 |
| – – – – | 0 | | |
| Foulouts | G | No. | |
| Adebayo, Edrice | 38 | 2 | |
| Gabriel, Wenyen | 38 | 2 | |
| Briscoe, Isaiah | 36 | 2 | |
| Fox, De'Aaron | 36 | 2 | |
| Willis, Derek | 38 | 1 | |
| Hawkins, Dominique | 38 | 1 | |
| Humphries, Isaac | 38 | 1 | |
| | | | |

| Assists | G | No. | Ast/G |
|--------------------|----|------|-------|
| Fox, De'Aaron | 36 | 165 | 4.6 |
| Briscoe, Isaiah | 36 | 151 | 4.2 |
| Monk, Malik | 38 | 87 | 2.3 |
| Hawkins, Dominique | 38 | 64 | 1.7 |
| Willis, Derek | 38 | 34 | 0.9 |
| Steals | G | No. | StI/G |
| Fox, De'Aaron | 36 | 53 | 1.5 |
| Monk, Malik | 38 | 36 | 0.9 |
| Hawkins, Dominique | 38 | 30 | 0.8 |
| Briscoe, Isaiah | 36 | 30 | 0.8 |
| Adebayo, Edrice | 38 | 26 | 0.7 |
| Blocked Shots | G | No. | BIk/G |
| Adebayo, Edrice | 38 | 57 | 1.5 |
| Willis, Derek | 38 | 39 | 1.0 |
| Gabriel, Wenyen | 38 | 34 | 0.9 |
| Monk, Malik | 38 | 19 | 0.5 |
| Humphries, Isaac | 38 | 18 | 0.5 |
| Minutes | G | No. | Min/G |
| Monk, Malik | 38 | 1218 | 32.1 |
| Adebayo, Edrice | 38 | 1145 | 30.1 |
| Briscoe, Isaiah | 36 | 1095 | 30.4 |
| Fox, De'Aaron | 36 | 1064 | 29.6 |
| Willis, Derek | 38 | 829 | 21.8 |
| Turnovers | G | No. | TO/G |
| Briscoe, Isaiah | 36 | 89 | 2.5 |
| Fox, De'Aaron | 36 | 87 | 2.4 |
| Monk, Malik | 38 | 76 | 2.0 |
| Adebayo, Edrice | 38 | 64 | 1.7 |
| Gabriel, Wenyen | 38 | 29 | 0.8 |
| 2 | | | |



David, Jonny

Calipari, Brad

Pulliam, Dillon

Totals

Opponent

933 1331

-

0.0

0.5

1.0

1.3

0.8

-

0.0

0.0

0.0

1.2

0.8

2016-17 Kentucky Men's Basketball Kentucky Overall/Conference Statistics (as of Mar 26, 2017) All games



| | | | Conference Statistics | | | | | | | | | | | | | | |
|----------------------------------|------------------|---------------------------------|-----------------------|------------------|----------------|------------|------------|------------|---------------------------|--------------|------------|----------------|-----------------|---------------|--------------|---------------|-------------|
| SUMMARY | I an ac m | in/a fo | 0v 1% 3fg% | erall Sta ft% | r/a | a/q | stl blk | pts/q | qp-qs i | min/a | fg% | 3fg% | erence : ft% | r/q | a/g | stl blk | ntela |
| Monk, Malik | | <u>in/g fg</u> 32.1 .4 | | .822 | 2.5 | 2.3 | 36 19 | | <u>- gp-gs i</u> 18-17 | 34.2 | .444 | .425 | .844 | 2.6 | | 21 8 | |
| | | | 79 .246 | .822 | 2.5 4.0 | 2.3 4.6 | 53 7 | 19.8 | 16-17 | 34.2 27.4 | .444 | .425 | .844 | 2.0 | | 21 d 18 2 | |
| Fox, De'Aaron Adebayo, Edrice | | | 79 .246 99 .000 | .730 | 4.0 8.0 | 4.0 0.8 | 26 57 | 13.0 | 16-14 | 27.4 30.9 | .481 | .276 | .744 | 3.7 7.4 | | 18 2 14 29 | |
| | | 30.1 .5 [.] 30.4 .4 | | .635 | o.u 5.4 | 4.2 | 30 7 | | 18-18 | 31.1 | .007 | .000 | .603 | 6.5 | | 14 29 | |
| Briscoe, Isaiah | | | | .688 | 5.4 5.4 | 4.Z 0.9 | | | 18-18 | 21.6 | .441 | .258 | .603 | 0.5 5.4 | | | |
| Willis, Derek | | | | | | | | | 18-3 | | | | | | 0.6 | | |
| Mulder, Mychal | | | | .923 | 1.5 | 0.4 | 8 6 | | | 11.1 | .396 | .333 | 1.000 | 1.2 | 0.3 | | |
| Hawkins, Dominique | | | 03 .344 | .830 | 1.6 | 1.7 | 30 0 | | 18-2 | 19.5 | .375 | .269 | .800 | 1.5 | | 15 0 | |
| Gabriel, Wenyen | | 17.8 .4 | | .618 | 4.8 | 0.7 | 11 34 | 4.6 | 18-15 | 20.3 | .410 | .415 | .500 | 5.3 | 0.6 | 4 21 | |
| Humphries, Isaac | 38-1 | | 11 .000 | .600 | 2.8 | 0.2 | 8 18 | | 18-1 | 6.8 | .556 | .000 | .667 | 2.6 | 0.1 | 0 4 | |
| Killeya-Jones, Sacha | 15-0 | 6.4 .5 | | .400 | 2.1 | 0.1 | 1 10 | | 5-0 | 2.2 | .333 | .000 | 1.000 | 0.8 | 0.2 | 0 0 | |
| Wynyard, Tai | 15-0 | | 33 .000 | .333 | 0.9 | 0.1 | 1 3 | | 8-0 | 4.3 | 1.000 | .000 | .500 | 0.5 | 0.0 | 1 2 | |
| David, Jonny | 7-0 | | 00 1.000 | .500 | 0.0 | 0.0 | 0 0 | | 2-0 | 1.0 | 1.000 | 1.000 | 1.000 | 0.0 | 0.0 | 0 0 | |
| Calipari, Brad | 15-0 | 3.0 .1 | | .400 | 0.2 | 0.1 | 0 1 | 0.5 | 5-0 | 2.2 | .000 | .000 | .000 | 0.2 | 0.0 | 0 0 | |
| Pulliam, Dillon | 6-0 | | 000.000 | .000 | 0.2 | 0.2 | 0 0 | 0.0 | 2-0 | 1.0 | .000 | .000 | .000 | 0.0 | 0.0 | 0 0 | |
| Totals | 38 | | 73 .353 | .703 | 39.8 | | 29 201 | 84.9 | 18 | | .474 | .364 | .715 | | | 97 82 | |
| Opponent | 38 | .42 | .306 | .676 | 35.0 | 11.3 1 | 82 127 | 71.5 | 18 | | .438 | .328 | .649 | 33.4 | 11.2 | 83 59 | 71.9 |
| | | | <u></u> | erall Sta | itistics | | | | | | | Conf | erence (| Statistics | | | |
| SCORING | fg-fga | fg% | 3fq-fqa | 3fg% | ft-fta | ft% | pts | pts/g | fg-fga | f | īg% | 3fq-fqa | 3fg% | ft-fta | ft% | pts | pts/g |
| Monk, Malik | 251-558 | .450 | 104-262 | .397 | 148-180 | | 754 | 19.8 | 119-268 | | | 51-120 | .425 | 92-109 | .844 | 381 | 21.2 |
| Fox, De'Aaron | 214-447 | .430 | 17-69 | .246 | 156-212 | | 601 | 16.7 | 89-185 | | 481 | 8-29 | .425 | 58-78 | .744 | 244 | 15.3 |
| | 170-284 | .479 | 0-0 | .240 | 154-236 | | 494 | 13.0 | 86-129 | | 401 667 | 0-29 | .270 | 79-117 | .675 | 244 | 13.9 |
| Adebayo, Edrice | | | | | 94-148 | | | 12.1 | 79-179 | | | 8-31 | .258 | | | | |
| Briscoe, Isaiah | 163-347 | .470 | 17-59 | .288 | | | 437 267 | | | | 441 | | .258 | 44-73 7-12 | .603 .583 | 210 | 11.7 6.6 |
| Willis, Derek | 98-205 52-129 | .478 .403 | 49-130 35-96 | .377 .365 | 22-32 12-13 | | 151 | 7.0 4.7 | 45-94 21-53 | | 479 396 | 21-58 14-42 | .302 | 9-9 | | 118 65 | 4.3 |
| Mulder, Mychal | | | | | 44-53 | | 178 | 4.7 | | | | 7-26 | | 20-25 | | | 4.3 4.2 |
| Hawkins, Dominique | 56-139 | .403 | 22-64 | .344 | | | 178 | | 24-64 32-78 | | 375 | | .269 | | .800 .500 | 75 96 | |
| Gabriel, Wenyen | 60-148 45-88 | .405 | 20-63 | .317 .000 | 34-55 | | 1/4 | 4.6 2.8 | | | 410 EE4 | 17-41 | .415 .000 | 15-30 8-12 | .667 | 90 48 | 5.3 2.7 |
| Humphries, Isaac | | .511 .586 | 0-0 | .000 | 15-25 6-15 | | | 2.8 | 20-36 | | 556 333 | 0-0 0-0 | .000 | | | | 0.8 |
| Killeya-Jones, Sacha | 17-29 | | 0-0 | | | | 40 | | 1-3 | | | | | 2-2 | | 4 | |
| Wynyard, Tai | 5-6 | .833 | 0-0 | .000 | 1-3 | | 11 | 0.7 | 1-1 | | 000 | 0-0 | .000 | 1-2 | .500 | 3 | 0.4 |
| David, Jonny | 1-2 | .500 | 1-1 | 1.000 | 2-4 | | 5 | 0.7 | 1-1 | | 000 | 1-1 | 1.000 | 2-2 | | 5 | 2.5 |
| Calipari, Brad | 2-13 | .154 | 2-12 | .167 | 2-5 | | 8 | 0.5 | 0-1 | | 000 | 0-1 | .000 | 0-0 | .000 | 0 | 0.0 |
| Pulliam, Dillon | 0-1 | .000 | 0-0 | .000 | 0-0 | | 0 | 0.0 | 0-0 | | 000 | 0-0 | .000 | 0-0 | .000 | 0 | 0.0 |
| Totals | 1134-2396 | | 267-756 | .353 | 690-981 | | 3225 | 84.9 | 518-109 | | | 27-349 | .364 | 337-471 | .715 | 1500 | 83.3 |
| Opponent | 979-2309 | .424 | 235-768 | .306 | 523-774 | .676 | 2716 | 71.5 | 467-106 | 5 .' | 438 1 | 13-345 | .328 | 248-382 | .649 | 1295 | 71.9 |
| | | | Ov | erall Sta | tistics | | | | | | | Confi | erence (| Statistics | | | |
| TOTALS | o-reb | d-reb t | otal pi | | | to | a/to | hi pts | o-reb | d-reb | tota | | | | to | a/to | hi pts |
| Monk, Malik | 12 | 83 | 95 72 | | | 76 | 1.1 | 47 | 5 | 42 | | | | | 42 | 1.1 | 37 |
| Fox, De'Aaron | 21 | | 143 90 | | | 87 | 1.9 | 39 | 5 | 54 | | | | | 33 | 1.9 | 27 |
| Adebayo, Edrice | 118 | | 304 99 | | | 64 | 0.5 | 25 | 46 | 87 | | | | | 31 | 0.3 | 25 |
| Briscoe, Isaiah | 53 | | 195 92 | _ | | 89 | 1.7 | 23 | 35 | 82 | | | | | 51 | 1.7 | 23 |
| Willis, Derek | 40 | | 205 76 | | | 27 | 1.3 | 18 | 20 | 78 | | | | | 15 | 0.7 | 16 |
| Mulder, Mychal | 40 | 32 | 48 27 | | | 11 | 1.1 | 13 | 4 | 14 | | | | | 8 | 0.7 | 10 |
| Hawkins, Dominique | 23 | 32 39 | 40 27 62 78 | | | 18 | 3.6 | 13 | 4 | 14 | | | | | 0 12 | 2.3 | 12 |
| Gabriel, Wenyen | 61 | | 184 91 | | | 29 | 3.0 0.9 | 23 | 26 | 70 | | | | | 12 | 0.8 | 23 |
| Humphries, Isaac | | | | | | | | | | | | | | | | | |
| | 51 | | 106 58 | | | 16 | 0.6 | 12 | 21 | 25 | | | | | 5 | 0.4 1.0 | 8 |
| Killeya-Jones, Sacha | 12 | 19 | 31 19 | | | 7 | 0.3 | 12 | 2 | 2 | | 4 3 4 0 | | | 1 | | 2 |
| Wynyard, Tai | 5 | 8 | 13 11 | | | 2 | 0.5 | 4 | 2 | 2 | | 4 9 | | | 1 | 0.0 | 2 |



2016-17 Kentucky Men's Basketball Kentucky Team Game-by-Game (as of Mar 26, 2017) All games



TEAM STATISTICS

| | | | | Total | I | 3-Pointe | ars | Free thr | ows | | Rebou | inds | I | | | | | | | |
|--------------------------|----------|---------|-----|-----------|------|----------|------|----------|-------|-----|-------|------|------|-----|-----|-----|-----|-----|------|------|
| Opponent | Date | Score | | fg-fga | pct | 3fq-fqa | pct | ft-fta | pct | off | def | tot | avq | pf | а | t/o | blk | stl | pts | avg |
| STEPHEN F. AUSTIN | 11/11/16 | 87-64 | W | 31-62 | .500 | 5-18 | .278 | 20-30 | .667 | 11 | 17 | 28 | 28.0 | 19 | 21 | 13 | 8 | 12 | 87 | 87.0 |
| CANISIUS | 11/13/16 | 93-69 | W | 31-61 | .508 | 4-16 | .250 | 27-39 | .692 | 15 | 24 | 39 | 33.5 | 19 | 10 | 10 | 7 | 4 | 93 | 90.0 |
| vs #13/13 Michigan State | 11/15/16 | 69-48 | W | 23-60 | .383 | 7-21 | .333 | 16-20 | .800 | 9 | 31 | 40 | 35.7 | 16 | 17 | 14 | 8 | 8 | 69 | 83.0 |
| DUQUESNE | 11/20/16 | 93-59 | W | 35-76 | .461 | 7-26 | .269 | 16-21 | .762 | 16 | 33 | 49 | 39.0 | 17 | 19 | 11 | 10 | 11 | 93 | 85.5 |
| CLEVELAND STATE | 11/23/16 | 101-70 | W | 38-73 | .521 | 9-24 | .375 | 16-26 | .615 | 16 | 31 | 47 | 40.6 | 18 | 25 | 13 | 6 | 6 | 101 | 88.6 |
| UT MARTIN | 11/25/16 | 111-76 | W | 41-74 | .554 | 7-22 | .318 | 22-29 | .759 | 19 | 29 | 48 | 41.8 | 18 | 24 | 12 | 5 | 7 | 111 | 92.3 |
| vs Arizona State | 11/28/16 | 115-69 | W | 44-84 | .524 | 11-28 | .393 | 16-22 | .727 | 20 | 39 | 59 | 44.3 | 16 | 33 | 9 | 9 | 7 | 115 | 95.6 |
| #11/9 UCLA | 12/3/16 | 92-97 | L | 33-80 | .413 | 8-24 | .333 | 18-27 | .667 | 19 | 19 | 38 | 43.5 | 22 | 16 | 9 | 6 | 8 | 92 | 95.1 |
| VALPO | 12/7/16 | 87-63 | W | 33-71 | .465 | 7-23 | .304 | 14-24 | .583 | 21 | 27 | 48 | 44.0 | 18 | 15 | 17 | 9 | 7 | 87 | 94.2 |
| vs Hofstra | 12/11/16 | 96-73 | W | 37-72 | .514 | 8-23 | .348 | 14-21 | .667 | 12 | 29 | 41 | 43.7 | 27 | 20 | 7 | 8 | 4 | 96 | 94.4 |
| vs #7/6 North Carolina | 12/17/16 | 103-100 | W | 40-74 | .541 | 10-18 | .556 | 13-21 | .619 | 15 | 24 | 39 | 43.3 | 20 | 19 | 10 | 2 | 4 | 103 | 95.2 |
| at #10/11 Louisville | 12/21/16 | 70-73 | L | 23-58 | .397 | 5-22 | .227 | 19-29 | .655 | 11 | 25 | 36 | 42.7 | 20 | 10 | 13 | 4 | 7 | 70 | 93.1 |
| at Ole Miss | 12/29/16 | 99-76 | W | 37-74 | .500 | 8-18 | .444 | 17-24 | .708 | 11 | 31 | 42 | 42.6 | 17 | 24 | 8 | 8 | 9 | 99 | 93.5 |
| TEXAS A&M | 1/3/17 | 100-58 | W | 33-63 | .524 | 13-25 | .520 | 21-26 | .808. | 13 | 17 | 30 | 41.7 | 16 | 16 | 9 | 3 | 10 | 100 | 94.0 |
| ARKANSAS | 1/7/17 | 97-71 | W | 32-60 | .533 | 5-19 | .263 | 28-40 | .700 | 15 | 29 | 44 | 41.9 | 20 | 13 | 9 | 5 | 3 | 97 | 94.2 |
| at Vanderbilt | 1/10/17 | 87-81 | W | 34-67 | .507 | 1-9 | .111 | 18-24 | .750 | 10 | 30 | 40 | 41.8 | 23 | 8 | 6 | 1 | 2 | 87 | 93.8 |
| AUBURN | 1/14/17 | 92-72 | W | 32-56 | .571 | 11-19 | .579 | 17-32 | .531 | 12 | 28 | 40 | 41.6 | 18 | 19 | 13 | 6 | 3 | 92 | 93.6 |
| at Mississippi State | 1/17/17 | 88-81 | W | 33-65 | .508 | 7-18 | .389 | 15-24 | .625 | 13 | 25 | 38 | 41.4 | 24 | 16 | 16 | 6 | 5 | 88 | 93.3 |
| #24/24 SOUTH CAROLINA | 1/21/17 | 85-69 | W | 28-48 | .583 | 8-20 | .400 | 21-28 | .750 | 8 | 24 | 32 | 40.9 | 16 | 17 | 17 | 5 | 6 | 85 | 92.9 |
| at Tennessee | 1/24/17 | 80-82 | L | 25-60 | .417 | 6-24 | .250 | 24-31 | .774 | 8 | 32 | 40 | 40.9 | 20 | 14 | 14 | 7 | 4 | 80 | 92.2 |
| #2/1 KANSAS | 1/28/17 | 73-79 | L | 26-55 | .473 | 8-20 | .400 | 13-22 | .591 | 9 | 26 | 35 | 40.6 | 17 | 14 | 17 | 4 | 5 | 73 | 91.3 |
| GEORGIA | 1/31/17 | 90-81 | Wot | 27-64 | .422 | 9-21 | .429 | 27-36 | .750 | 17 | 28 | 45 | 40.8 | 22 | 14 | 14 | 6 | 7 | 90 | 91.3 |
| at #24/23 Florida | 2/4/17 | 66-88 | L | 23-61 | .377 | 6-18 | .333 | 14-23 | .609 | 6 | 23 | 29 | 40.3 | 24 | 7 | 13 | 3 | 7 | 66 | 90.2 |
| LSU | 2/7/17 | 92-85 | W | 31-63 | .492 | 9-25 | .360 | 21-26 | .808. | 14 | 26 | 40 | 40.3 | 17 | 16 | 14 | 2 | 8 | 92 | 90.2 |
| at Alabama | 2/11/17 | 67-58 | W | 27-62 | .435 | 3-14 | .214 | 10-18 | .556 | 12 | 29 | 41 | 40.3 | 27 | 12 | 12 | 6 | 7 | 67 | 89.3 |
| TENNESSEE | 2/14/17 | 83-58 | W | 32-69 | .464 | 11-25 | .440 | 8-12 | .667 | 10 | 33 | 43 | 40.4 | 17 | 17 | 7 | 6 | 6 | 83 | 89.1 |
| at Georgia | 02/18/17 | 82-77 | W | 26-61 | .426 | 7-21 | .333 | 23-28 | .821 | 14 | 27 | 41 | 40.4 | 21 | 13 | 14 | 2 | 7 | 82 | 88.8 |
| at Mizzou | 2/21/17 | 72-62 | W | 24-52 | .462 | 5-18 | .278 | 19-28 | .679 | 10 | 34 | 44 | 40.6 | 22 | 10 | 17 | 5 | 2 | 72 | 88.2 |
| #13/12 FLORIDA | 2/25/17 | 76-66 | W | 24-53 | .453 | 6-14 | .429 | 22-27 | .815 | 12 | 36 | 48 | 40.8 | 13 | 13 | 16 | 2 | 3 | 76 | 87.8 |
| VANDERBILT | 02/28/17 | 73-67 | W | 24-55 | .436 | 5-17 | .294 | 20-26 | .769 | 8 | 25 | 33 | 40.6 | 14 | 10 | 11 | 4 | 4 | 73 | 87.3 |
| at Texas A&M | 3/4/17 | 71-63 | W | 26-59 | .441 | 7-24 | .292 | 12-18 | .667 | 10 | 29 | 39 | 40.5 | 21 | 17 | 6 | 5 | 4 | 71 | 86.8 |
| vs Georgia | 03/10/17 | 71-60 | W | 23-60 | .383 | 5-15 | .333 | 20-33 | .606 | 13 | 29 | 42 | 40.6 | 22 | 9 | 10 | 6 | 6 | 71 | 86.3 |
| vs Alabama | 03/11/17 | 79-74 | W | 23-44 | .523 | 6-14 | .429 | 27-39 | .692 | 7 | 21 | 28 | 40.2 | 20 | 10 | 13 | 2 | 7 | 79 | 86.1 |
| vs Arkansas | 03/12/17 | 82-65 | W | 27-56 | .482 | 6-16 | .375 | 22-25 | .880 | 12 | 28 | 40 | 40.2 | 15 | 10 | 15 | 4 | 6 | 82 | 85.9 |
| vs Northern Kentucky | 03/17/17 | 79-70 | W | 27-61 | .443 | 3-17 | .176 | 22-28 | .786 | 11 | 35 | 46 | 40.3 | 15 | 12 | 12 | 9 | 5 | 79 | 85.7 |
| vs #19/19 Wichita State | 03/19/17 | 65-62 | W | 23-55 | .418 | 7-18 | .389 | 12-18 | .667 | 10 | 26 | 36 | 40.2 | 11 | 11 | 7 | 5 | 6 | 65 | 85.2 |
| vs #11/9 UCLA | 3/24/17 | 86-75 | W | 31-63 | .492 | 10-23 | .435 | 14-17 | .824 | 10 | 19 | 29 | 39.9 | 17 | 18 | 6 | 5 | 5 | 86 | 85.2 |
| vs #8/6 North Carolina | 3/26/17 | 73-75 | L | 27-65 | .415 | 7-19 | .368 | 12-19 | .632 | 11 | 23 | 34 | 39.8 | 19 | 16 | 9 | 2 | 7 | 73 | 84.9 |
| Kentucky | | 3225 | | 1134-2396 | .473 | 267-756 | .353 | 690-981 | .703 | 470 | 1041 | 1511 | 39.8 | 718 | 585 | 443 | 201 | 229 | 3225 | 84.9 |
| Opponents | | 2716 | | 979-2309 | .424 | 235-768 | .306 | 523-774 | .676 | 398 | 933 | 1331 | 35.0 | 868 | 431 | 544 | 127 | 182 | 2716 | 71.5 |

Games played: 38 Points/game: 84.9 FG Pct: 47.3 3FG Pct: 35.3 FT Pct: 70.3 Rebounds/game: 39.8 Assists/game: 15.4 Turnovers/game: 11.7 Assist/turnover ratio: 1.3 Steals/game: 6.0 Blocks/game: 5.3



2016-17 Kentucky Men's Basketball Kentucky Opponent Game-by-Game (as of Mar 26, 2017) All games



OPPONENT STATISTICS

| | | | | Total | | 3-Pointe | ers | Free th | ows | | Rebou | inds | | | | | | | | |
|--------------------------|----------|---------|-----|-----------|------|----------|------|---------|------|-----|-------|------|------|-----|-----|-----|-----|-----|------|------|
| Opponent | Date | Score | | fg-fga | pct | 3fg-fga | pct | ft-fta | pct | off | def | tot | avg | pf | а | t/o | blk | stl | pts | avg |
| STEPHEN F. AUSTIN | 11/11/16 | 87-64 | W | 23-52 | .442 | 5-19 | .263 | 13-19 | .684 | 14 | 22 | 36 | 36.0 | 32 | 10 | 28 | 5 | 6 | 64 | 64.0 |
| CANISIUS | 11/13/16 | 93-69 | W | 26-62 | .419 | 4-21 | .190 | 13-20 | .650 | 14 | 22 | 36 | 36.0 | 30 | 11 | 18 | 1 | 8 | 69 | 66.5 |
| vs #13/13 Michigan State | 11/15/16 | 69-48 | W | 20-61 | .328 | 5-26 | .192 | 3-9 | .333 | 13 | 31 | 44 | 38.7 | 20 | 9 | 20 | 4 | 0 | 48 | 60.3 |
| DUQUESNE | 11/20/16 | 93-59 | W | 17-56 | .304 | 5-25 | .200 | 20-22 | .909 | 7 | 25 | 32 | 37.0 | 17 | 7 | 18 | 1 | 7 | 59 | 60.0 |
| CLEVELAND STATE | 11/23/16 | 101-70 | W | 25-64 | .391 | 6-27 | .222 | 14-19 | .737 | 11 | 25 | 36 | 36.8 | 27 | 7 | 19 | 1 | 5 | 70 | 62.0 |
| UT MARTIN | 11/25/16 | 111-76 | W | 27-66 | .409 | 9-27 | .333 | 13-20 | .650 | 11 | 15 | 26 | 35.0 | 25 | 15 | 17 | 2 | 8 | 76 | 64.3 |
| vs Arizona State | 11/28/16 | 115-69 | W | 25-73 | .342 | 8-26 | .308 | 11-15 | .733 | 11 | 22 | 33 | 34.7 | 21 | 15 | 13 | 4 | 4 | 69 | 65.0 |
| #11/9 UCLA | 12/3/16 | 92-97 | L | 35-66 | .530 | 10-23 | .435 | 17-21 | .810 | 11 | 30 | 41 | 35.5 | 24 | 18 | 18 | 6 | 4 | 97 | 69.0 |
| VALPO | 12/7/16 | 87-63 | W | 23-67 | .343 | 4-15 | .267 | 13-19 | .684 | 18 | 23 | 41 | 36.1 | 25 | 6 | 19 | 1 | 8 | 63 | 68.3 |
| vs Hofstra | 12/11/16 | 96-73 | W | 22-65 | .338 | 6-22 | .273 | 23-37 | .622 | 19 | 26 | 45 | 37.0 | 20 | 12 | 14 | 1 | 1 | 73 | 68.8 |
| vs #7/6 North Carolina | 12/17/16 | 103-100 | W | 35-66 | .530 | 9-17 | .529 | 21-28 | .750 | 10 | 25 | 35 | 36.8 | 22 | 18 | 9 | 5 | 4 | 100 | 71.6 |
| at #10/11 Louisville | 12/21/16 | 70-73 | L | 26-60 | .433 | 6-14 | .429 | 15-20 | .750 | 12 | 28 | 40 | 37.1 | 23 | 10 | 14 | 5 | 4 | 73 | 71.8 |
| at Ole Miss | 12/29/16 | 99-76 | W | 27-72 | .375 | 6-22 | .273 | 16-17 | .941 | 14 | 31 | 45 | 37.7 | 23 | 13 | 15 | 6 | 3 | 76 | 72.1 |
| TEXAS A&M | 1/3/17 | 100-58 | W | 21-47 | .447 | 6-13 | .462 | 10-17 | .588 | 9 | 19 | 28 | 37.0 | 23 | 12 | 25 | 7 | 2 | 58 | 71.1 |
| ARKANSAS | 1/7/17 | 97-71 | W | 25-63 | .397 | 4-16 | .250 | 17-21 | .810 | 9 | 20 | 29 | 36.5 | 31 | 11 | 8 | 3 | 3 | 71 | 71.1 |
| at Vanderbilt | 1/10/17 | 87-81 | W | 25-58 | .431 | 8-29 | .276 | 23-32 | .719 | 5 | 29 | 34 | 36.3 | 20 | 10 | 7 | 1 | 2 | 81 | 71.7 |
| AUBURN | 1/14/17 | 92-72 | W | 29-62 | .468 | 9-16 | .563 | 5-15 | .333 | 9 | 19 | 28 | 35.8 | 31 | 8 | 13 | 2 | 1 | 72 | 71.7 |
| at Mississippi State | 1/17/17 | 88-81 | W | 32-59 | .542 | 5-17 | .294 | 12-22 | .545 | 9 | 23 | 32 | 35.6 | 28 | 10 | 19 | 3 | 10 | 81 | 72.2 |
| #24/24 SOUTH CAROLINA | 1/21/17 | 85-69 | W | 24-58 | .414 | 5-20 | .250 | 16-19 | .842 | 11 | 16 | 27 | 35.2 | 26 | 11 | 13 | 1 | 7 | 69 | 72.1 |
| at Tennessee | 1/24/17 | 80-82 | L | 30-64 | .469 | 5-10 | .500 | 17-27 | .630 | 7 | 32 | 39 | 35.3 | 22 | 18 | 9 | 4 | 8 | 82 | 72.6 |
| #2/1 KANSAS | 1/28/17 | 73-79 | L | 32-64 | .500 | 5-19 | .263 | 10-18 | .556 | 10 | 24 | 34 | 35.3 | 15 | 9 | 12 | 2 | 9 | 79 | 72.9 |
| GEORGIA | 1/31/17 | 90-81 | Wot | 30-61 | .492 | 6-10 | .600 | 15-24 | .625 | 7 | 25 | 32 | 35.1 | 28 | 15 | 17 | 4 | 5 | 81 | 73.2 |
| at #24/23 Florida | 2/4/17 | 66-88 | L | 30-62 | .484 | 10-26 | .385 | 18-29 | .621 | 17 | 37 | 54 | 36.0 | 23 | 18 | 17 | 7 | 5 | 88 | 73.9 |
| LSU | 2/7/17 | 92-85 | W | 32-64 | .500 | 10-23 | .435 | 11-15 | .733 | 8 | 18 | 26 | 35.5 | 22 | 13 | 14 | 1 | 6 | 85 | 74.3 |
| at Alabama | 2/11/17 | 67-58 | W | 23-51 | .451 | 3-14 | .214 | 9-26 | .346 | 9 | 29 | 38 | 35.6 | 20 | 4 | 16 | 0 | 3 | 58 | 73.7 |
| TENNESSEE | 2/14/17 | 83-58 | W | 18-52 | .346 | 3-16 | .188 | 19-24 | .792 | 6 | 29 | 35 | 35.6 | 15 | 7 | 13 | 3 | 6 | 58 | 73.1 |
| at Georgia | 02/18/17 | 82-77 | W | 28-55 | .509 | 3-15 | .200 | 18-24 | .750 | 2 | 24 | 26 | 35.3 | 22 | 8 | 11 | 4 | 2 | 77 | 73.2 |
| at Mizzou | 2/21/17 | 72-62 | W | 22-60 | .367 | 4-22 | .182 | 14-23 | .609 | 7 | 24 | 31 | 35.1 | 23 | 4 | 9 | 3 | 5 | 62 | 72.8 |
| #13/12 FLORIDA | 2/25/17 | 76-66 | W | 26-71 | .366 | 10-30 | .333 | 4-6 | .667 | 11 | 19 | 30 | 34.9 | 22 | 12 | 6 | 2 | 6 | 66 | 72.6 |
| VANDERBILT | 02/28/17 | 73-67 | W | 22-49 | .449 | 11-28 | .393 | 12-16 | .750 | 4 | 24 | 28 | 34.7 | 25 | 10 | 18 | 3 | 5 | 67 | 72.4 |
| at Texas A&M | 3/4/17 | 71-63 | W | 23-57 | .404 | 5-18 | .278 | 12-25 | .480 | 14 | 25 | 39 | 34.8 | 18 | 17 | 8 | 5 | 4 | 63 | 72.1 |
| vs Georgia | 03/10/17 | 71-60 | W | 19-57 | .333 | 5-16 | .313 | 17-26 | .654 | 11 | 31 | 42 | 35.1 | 22 | 9 | 13 | 1 | 2 | 60 | 71.7 |
| vs Alabama | 03/11/17 | 79-74 | W | 28-62 | .452 | 3-14 | .214 | 15-20 | .750 | 12 | 21 | 33 | 35.0 | 28 | 10 | 12 | 3 | 4 | 74 | 71.8 |
| vs Arkansas | 03/12/17 | 82-65 | W | 23-55 | .418 | 4-18 | .222 | 15-20 | .750 | 8 | 18 | 26 | 34.7 | 22 | 8 | 14 | 4 | 7 | 65 | 71.6 |
| vs Northern Kentucky | 03/17/17 | 79-70 | W | 26-73 | .356 | 8-32 | .250 | 10-11 | .909 | 13 | 27 | 40 | 34.9 | 22 | 11 | 8 | 3 | 6 | 70 | 71.5 |
| vs #19/19 Wichita State | 03/19/17 | 65-62 | W | 24-62 | .387 | 8-24 | .333 | 6-9 | .667 | 14 | 24 | 38 | 35.0 | 14 | 12 | 11 | 5 | 2 | 62 | 71.3 |
| vs #11/9 UCLA | 3/24/17 | 86-75 | W | 29-55 | .527 | 9-23 | .391 | 8-13 | .615 | 8 | 20 | 28 | 34.8 | 19 | 16 | 13 | 5 | 3 | 75 | 71.4 |
| vs #8/6 North Carolina | 3/26/17 | 73-75 | L | 27-58 | .466 | 3-15 | .200 | 18-26 | .692 | 13 | 31 | 44 | 35.0 | 18 | 17 | 16 | 9 | 7 | 75 | 71.5 |
| Opponents | | 2716 | | 979-2309 | .424 | 235-768 | .306 | 523-774 | .676 | 398 | 933 | 1331 | 35.0 | 868 | 431 | 544 | 127 | 182 | 2716 | 71.5 |
| Kentucky | | 3225 | | 1134-2396 | .473 | 267-756 | .353 | 690-981 | .703 | 470 | 1041 | 1511 | 39.8 | 718 | 585 | 443 | 201 | 229 | 3225 | 84.9 |

Games played: 38 Points/game: 71.5 FG Pct: 42.4 3FG Pct: 30.6 FT Pct: 67.6 Rebounds/game: 35.0 Assists/game: 11.3 Turnovers/game: 14.3 Assist/turnover ratio: 0.8 Steals/game: 4.8 Blocks/game: 3.3



2016-17 Kentucky Men's Basketball Kentucky Team High/Low Analysis (as of Mar 26, 2017) All games



Kentucky - TEAM GAME HIGHS

| POINTS | 115 | | vs Arizona State (11/28/16) |
|-----------------------|------|---------|-----------------------------------|
| | 111 | | UT MARTIN (11/25/16) |
| | 103 | | vs #7/6 North Carolina (12/17/16) |
| | 101 | | CLEVELAND STATE (11/23/16) |
| | 100 | | TEXAS A&M (1/3/17) |
| FIELD GOALS MADE | 44 | | vs Arizona State (11/28/16) |
| | 41 | | UT MARTIN (11/25/16) |
| FIELD GOAL ATTEMPTS | 84 | | vs Arizona State (11/28/16) |
| | 80 | | #11/9 UCLA (12/3/16) |
| FIELD GOAL PERCENTAGE | .583 | (28-48) | #24/24 SOUTH CAROLINA (1/21/17) |
| | .571 | (32-56) | AUBURN (1/14/17) |
| 3 PT FIELD GOALS MADE | 13 | (/ | TEXAS A&M (1/3/17) |
| | 11 | | TENNESSEE (2/14/17) |
| | 11 | | AUBURN (1/14/17) |
| | 11 | | vs Arizona State (11/28/16) |
| 3 PT FG ATTEMPTS | 28 | | vs Arizona State (11/28/16) |
| | 26 | | DUQUESNE (11/20/16) |
| 3 PT FG PERCENTAGE | .579 | (11-19) | AUBURN (1/14/17) |
| | .556 | (10-18) | vs #7/6 North Carolina (12/17/16) |
| FREE THROWS MADE | 28 | . , | ARKANSAS (1/7/17) |
| | 27 | | vs Alabama (03/11/17) |
| | 27 | | GEORGIA (1/31/17) |
| | 27 | | CANISIUS (11/13/16) |
| FREE THROW ATTEMPTS | 40 | | ARKANSAS (1/7/17) |
| | 39 | | vs Alabama (03/11/17) |
| | 39 | | CANISIUS (11/13/16) |
| FREE THROW PERCENTAGE | .880 | (22-25) | vs Arkansas (03/12/17) |
| | .824 | (14-17) | vs #11/9 UCLA (3/24/17) |
| REBOUNDS | 59 | | vs Arizona State (11/28/16) |
| | 49 | | DUQUESNE (11/20/16) |
| ASSISTS | 33 | | vs Arizona State (11/28/16) |
| | 25 | | CLEVELAND STATE (11/23/16) |
| STEALS | 12 | | STEPHEN F. AUSTIN (11/11/16) |
| | 11 | | DUQUESNE (11/20/16) |
| BLOCKED SHOTS | 10 | | DUQUESNE (11/20/16) |
| | 9 | | vs Northern Kentucky (03/17/17) |
| | 9 | | VALPO (12/7/16) |
| | 9 | | vs Arizona State (11/28/16) |
| TURNOVERS | 17 | | at Mizzou (2/21/17) |
| | 17 | | #2/1 KANSAS (1/28/17) |
| | 17 | | #24/24 SOUTH CAROLINA (1/21/17) |
| | 17 | | VALPO (12/7/16) |
| FOULS | 27 | | at Alabama (2/11/17) |
| | 27 | | vs Hofstra (12/11/16) |
| | | | |



2016-17 Kentucky Men's Basketball Kentucky High/Low Analysis (as of Mar 26, 2017) All games



Opponent - GAME HIGHS

| DOINTS | 100 | | $v \in \frac{47}{4}$ North Carolina (19/17/14) |
|-----------------------|-----------|---------|--|
| POINTS | 100 97 | | vs #7/6 North Carolina (12/17/16) |
| | | | #11/9 UCLA (12/3/16) |
| | 88 | | at #24/23 Florida (2/4/17) |
| | 85 | | LSU (2/7/17) |
| | 82 | | at Tennessee (1/24/17) |
| FIELD GOALS MADE | 35 | | vs #7/6 North Carolina (12/17/16) |
| | 35 | | #11/9 UCLA (12/3/16) |
| FIELD GOAL ATTEMPTS | 73 | | vs Northern Kentucky (03/17/17) |
| | 73 | (22 50) | vs Arizona State (11/28/16) |
| FIELD GOAL PERCENTAGE | .542 | (32-59) | at Mississippi State (1/17/17) |
| | .530 | (35-66) | vs #7/6 North Carolina (12/17/16) |
| | .530 | (35-66) | #11/9 UCLA (12/3/16) |
| 3 PT FIELD GOALS MADE | 11 | | VANDERBILT (02/28/17) |
| | 10 | | #13/12 FLORIDA (2/25/17) |
| | 10 | | LSU (2/7/17) |
| | 10 | | at #24/23 Florida (2/4/17) |
| | 10 | | #11/9 UCLA (12/3/16) |
| 3 PT FG ATTEMPTS | 32 | | vs Northern Kentucky (03/17/17) |
| | 30 | | #13/12 FLORIDA (2/25/17) |
| 3 PT FG PERCENTAGE | .600 | (6-10) | GEORGIA (1/31/17) |
| | .563 | (9-16) | AUBURN (1/14/17) |
| FREE THROWS MADE | 23 | | at Vanderbilt (1/10/17) |
| | 23 | | vs Hofstra (12/11/16) |
| FREE THROW ATTEMPTS | 37 | | vs Hofstra (12/11/16) |
| | 32 | | at Vanderbilt (1/10/17) |
| FREE THROW PERCENTAGE | .941 | (16-17) | at Ole Miss (12/29/16) |
| | .909 | (20-22) | DUQUESNE (11/20/16) |
| | .909 | (10-11) | vs Northern Kentucky (03/17/17) |
| REBOUNDS | 54 | , , , | at #24/23 Florida (2/4/17) |
| | 45 | | at Ole Miss (12/29/16) |
| | 45 | | vs Hofstra (12/11/16) |
| ASSISTS | 18 | | at #24/23 Florida (2/4/17) |
| | 18 | | at Tennessee (1/24/17) |
| | 18 | | vs #7/6 North Carolina (12/17/16) |
| | 18 | | #11/9 UCLA (12/3/16) |
| STEALS | 10 | | at Mississippi State (1/17/17) |
| STERES | 9 | | #2/1 KANSAS (1/28/17) |
| BLOCKED SHOTS | 9 | | vs #8/6 North Carolina (3/26/17) |
| DEGORED SHOTS | , 7 | | at #24/23 Florida (2/4/17) |
| | 7 | | TEXAS A&M (1/3/17) |
| TURNOVERS | 28 | | STEPHEN F. AUSTIN (11/11/16) |
| | 20 | | TEXAS A&M (1/3/17) |
| FOULS | 32 | | STEPHEN F. AUSTIN (11/11/16) |
| I UULJ | 32 | | |
| | 31 | | AUBURN (1/14/17) ARKANSAS (1/7/17) |
| | 21 | | |



2016-17 Kentucky Men's Basketball Kentucky High/Low Analysis (as of Mar 26, 2017) All games



Kentucky - GAME LOWS

| DOINTO | | | |
|-----------------------|------|----------|-------------------------------------|
| POINTS | 65 | | vs #19/19 Wichita State (03/19/17) |
| | 66 | | at #24/23 Florida (2/4/17) |
| | 67 | | at Alabama (2/11/17) |
| | 69 | | vs #13/13 Michigan State (11/15/16) |
| | 70 | | at #10/11 Louisville (12/21/16) |
| FIELD GOALS MADE | 23 | | vs #13/13 Michigan State (11/15/16) |
| | 23 | | at #10/11 Louisville (12/21/16) |
| | 23 | | at #24/23 Florida (2/4/17) |
| | 23 | | vs Georgia (03/10/17) |
| | 23 | | vs Alabama (03/11/17) |
| | 23 | | vs #19/19 Wichita State (03/19/17) |
| FIELD GOAL ATTEMPTS | 44 | | vs Alabama (03/11/17) |
| | 48 | (22.4.1) | #24/24 SOUTH CAROLINA (1/21/17) |
| FIELD GOAL PERCENTAGE | .377 | (23-61) | at #24/23 Florida (2/4/17) |
| | .383 | (23-60) | vs #13/13 Michigan State (11/15/16) |
| | .383 | (23-60) | vs Georgia (03/10/17) |
| 3 PT FIELD GOALS MADE | 1 | | at Vanderbilt (1/10/17) |
| | 3 | | at Alabama (2/11/17) |
| | 3 | | vs Northern Kentucky (03/17/17) |
| 3 PT FG ATTEMPTS | 9 | | at Vanderbilt (1/10/17) |
| | 14 | | at Alabama (2/11/17) |
| | 14 | | #13/12 FLORIDA (2/25/17) |
| | 14 | | vs Alabama (03/11/17) |
| 3 PT FG PERCENTAGE | .111 | (1-9) | at Vanderbilt (1/10/17) |
| | .176 | (3-17) | vs Northern Kentucky (03/17/17) |
| FREE THROWS MADE | 8 | | TENNESSEE (2/14/17) |
| | 10 | | at Alabama (2/11/17) |
| FREE THROW ATTEMPTS | 12 | | TENNESSEE (2/14/17) |
| | 17 | | vs #11/9 UCLA (3/24/17) |
| FREE THROW PERCENTAGE | .531 | (17-32) | AUBURN (1/14/17) |
| | .556 | (10-18) | at Alabama (2/11/17) |
| REBOUNDS | 28 | | STEPHEN F. AUSTIN (11/11/16) |
| | 28 | | vs Alabama (03/11/17) |
| ASSISTS | 7 | | at #24/23 Florida (2/4/17) |
| | 8 | | at Vanderbilt (1/10/17) |
| STEALS | 2 | | at Vanderbilt (1/10/17) |
| | 2 | | at Mizzou (2/21/17) |
| BLOCKED SHOTS | 1 | | at Vanderbilt (1/10/17) |
| | 2 | | vs #7/6 North Carolina (12/17/16) |
| | 2 | | LSU (2/7/17) |
| | 2 | | at Georgia (02/18/17) |
| | 2 | | #13/12 FLORIDA (2/25/17) |
| | 2 | | vs Alabama (03/11/17) |
| | 2 | | vs #8/6 North Carolina (3/26/17) |
| TURNOVERS | 6 | | at Vanderbilt (1/10/17) |
| | 6 | | at Texas A&M (3/4/17) |
| | 6 | | vs #11/9 UCLA (3/24/17) |
| FOULS | 11 | | vs #19/19 Wichita State (03/19/17) |
| | 13 | | #13/12 FLORIDA (2/25/17) |
| | 15 | | |



2016-17 Kentucky Men's Basketball Kentucky High/Low Analysis (as of Mar 26, 2017) All games



Opponent - GAME LOWS

| DOINTS | 40 | | $x_{0} = \frac{412}{12}$ Michigan Stote (11/15/14) |
|-----------------------|------|---------|--|
| POINTS | 48 | | vs #13/13 Michigan State (11/15/16) |
| | 58 | | TEXAS A&M (1/3/17) |
| | 58 | | at Alabama (2/11/17) |
| | 58 | | TENNESSEE (2/14/17) |
| | 59 | | DUQUESNE (11/20/16) |
| FIELD GOALS MADE | 17 | | DUQUESNE (11/20/16) |
| | 18 | | TENNESSEE (2/14/17) |
| FIELD GOAL ATTEMPTS | 47 | | TEXAS A&M (1/3/17) |
| | 49 | | VANDERBILT (02/28/17) |
| FIELD GOAL PERCENTAGE | .304 | (17-56) | DUQUESNE (11/20/16) |
| | .328 | (20-61) | vs #13/13 Michigan State (11/15/16) |
| 3 PT FIELD GOALS MADE | 3 | | at Alabama (2/11/17) |
| | 3 | | TENNESSEE (2/14/17) |
| | 3 | | at Georgia (02/18/17) |
| | 3 | | vs Alabama (03/11/17) |
| | 3 | | vs #8/6 North Carolina (3/26/17) |
| 3 PT FG ATTEMPTS | 10 | | at Tennessee (1/24/17) |
| | 10 | (1.00) | GEORGIA (1/31/17) |
| 3 PT FG PERCENTAGE | .182 | (4-22) | at Mizzou (2/21/17) |
| | .188 | (3-16) | TENNESSEE (2/14/17) |
| FREE THROWS MADE | 3 | | vs #13/13 Michigan State (11/15/16) |
| | 4 | | #13/12 FLORIDA (2/25/17) |
| FREE THROW ATTEMPTS | 6 | | #13/12 FLORIDA (2/25/17) |
| | 9 | | vs #13/13 Michigan State (11/15/16) |
| | 9 | | vs #19/19 Wichita State (03/19/17) |
| FREE THROW PERCENTAGE | .333 | (3-9) | vs #13/13 Michigan State (11/15/16) |
| | .333 | (5-15) | AUBURN (1/14/17) |
| REBOUNDS | 26 | | UT MARTIN (11/25/16) |
| | 26 | | LSU (2/7/17) |
| | 26 | | at Georgia (02/18/17) |
| | 26 | | vs Arkansas (03/12/17) |
| ASSISTS | 4 | | at Alabama (2/11/17) |
| | 4 | | at Mizzou (2/21/17) |
| STEALS | 0 | | vs #13/13 Michigan State (11/15/16) |
| | 1 | | vs Hofstra (12/11/16) |
| | 1 | | AUBURN (1/14/17) |
| BLOCKED SHOTS | 0 | | at Alabama (2/11/17) |
| | 1 | | CANISIUS (11/13/16) |
| | 1 | | DUQUESNE (11/20/16) |
| | 1 | | CLEVELAND STATE (11/23/16) |
| | 1 | | VALPO (12/7/16) |
| | 1 | | vs Hofstra (12/11/16) |
| | 1 | | at Vanderbilt (1/10/17) |
| | 1 | | #24/24 SOUTH CAROLINA (1/21/17) |
| | 1 | | LSU (2/7/17) |
| | 1 | | vs Georgia (03/10/17) |
| TURNOVERS | 6 | | #13/12 FLORIDA (2/25/17) |
| | 7 | | at Vanderbilt (1/10/17) |
| FOULS | 14 | | vs #19/19 Wichita State (03/19/17) |
| | 15 | | #2/1 KANSAS (1/28/17) |
| | 15 | | TENNESSEE (2/14/17) |
| | | | |



2016-17 Kentucky Men's Basketball Kentucky Player High/Low Analysis (as of Mar 26, 2017) All games



Kentucky - INDIVIDUAL GAME HIGHS

| Delate | 47 | | |
|--------------------------|----------|----------------|--|
| Points | 47 | | Monk, Malik vs #7/6 North Carolina (12/17/16) |
| | 39 37 | | Fox, De'Aaron vs #11/9 UCLA (3/24/17) |
| | 37 | | Monk, Malik vs GEORGIA (1/31/17) Monk, Malik at Olo Mics (12/20/14) |
| | 34 | | Monk, Malik at Ole Miss (12/29/16) Monk, Malik vs #12/12 EL OPIDA (2/2E/17) |
| Field Goals Made | 18 | | Monk, Malik vs #13/12 FLORIDA (2/25/17) Monk, Malik vs #7/6 North Carolina (12/17/16) |
| Field Goals Made | 18 | | |
| Field Cool Att | | | Fox, De'Aaron vs #11/9 UCLA (3/24/17) |
| Field Goal Att. | 28 | | Monk, Malik vs #7/6 North Carolina (12/17/16) |
| | 21 | | Monk, Malik vs VANDERBILT (02/28/17) |
| | 21 21 | | Monk, Malik vs GEORGIA (1/31/17) Fox, De'Aaron vs #7/6 North Carolina (12/17/16) |
| EC Det (min E made) | 1.000 | (5-5) | |
| FG Pct (min 5 made) | .875 | | Gabriel, Wenyen at Mississippi State (1/17/17) |
| 3-Point FG Made | | (7-8) | Adebayo, Edrice at Tennessee (1/24/17) |
| 5-POINT PG Made | 8 | | Monk, Malik vs #7/6 North Carolina (12/17/16) |
| | 7 | | Monk, Malik vs GEORGIA (1/31/17) |
| 2 Doint EC Att | | | MONK,MALIK vs #13/13 Michigan State (11/15/16) |
| 3-Point FG Att. | 13 | | Monk, Malik at Tennessee (1/24/17) |
| 2 Dt EC Dat (min 2 made) | 12 | (2, 2) | Monk, Malik vs #7/6 North Carolina (12/17/16) |
| 3-Pt FG Pct (min 2 made) | 1.000 | (3-3) | Gabriel, Wenyen at Mississippi State (1/17/17) |
| | 1.000 | (3-3) | Briscoe, Isaiah vs TEXAS A&M (1/3/17) |
| | 1.000 | (2-2) | Fox, De'Aaron at Tennessee (1/24/17) |
| | 1.000 | (2-2) | Briscoe, Isaiah vs AUBURN (1/14/17) |
| Face Thereis Made | 1.000 | (2-2) | Briscoe, Isaiah vs Arizona State (11/28/16) |
| Free Throws Made | 13 | | Fox, De'Aaron vs #11/9 UCLA (3/24/17) |
| | 11 | | Fox, De'Aaron vs Alabama (03/11/17) |
| | 11 | | Briscoe, Isaiah vs GEORGIA (1/31/17) |
| Free Throw Att. | 15 | | Fox, De'Aaron vs #11/9 UCLA (3/24/17) |
| | 15 | | Fox, De'Aaron vs Alabama (03/11/17) |
| FT Det (asia 2 as a de) | 15 | (0, 0) | Briscoe, Isaiah vs GEORGIA (1/31/17) |
| FT Pct (min 3 made) | 1.000 | (9-9) (7-7) | Fox, Del'Aaron vs CANISIUS (11/13/16) |
| | 1.000 | (7-7) | Fox, De'Aaron vs ARKANSAS (1/7/17) |
| | 1.000 | (6-6) | Monk, Malik vs #19/19 Wichita State (03/19/17) |
| | 1.000 | (6-6) | Monk, Malik vs Arkansas (03/12/17) |
| | 1.000 | (6-6) | Briscoe, Isaiah at Ole Miss (12/29/16) |
| | 1.000 | (6-6) | Briscoe, Isaiah at #10/11 Louisville (12/21/16) |
| | 1.000 | (6-6) | Gabriel, Wenyen vs UT MARTIN (11/25/16) |
| | 1.000 | (6-6) | FOX,DE'AARON vs #13/13 Michigan State (11/15/16) |
| | 1.000 | (6-6) | Fox, De'Aaron vs STEPHEN F. AUSTIN (11/11/16) |
| | 1.000 | (5-5) | Fox, De'Aaron at Texas A&M (3/4/17) |
| | 1.000 | (5-5) | Mulder, Mychal vs AUBURN (1/14/17) |
| | 1.000 | (5-5) | Monk, Malik vs TEXAS A&M (1/3/17) |
| | 1.000 | (5-5) | FOX, De'Aaron vs Hofstra (12/11/16) |
| | 1.000 | (5-5) | Briscoe, Isaiah vs #13/13 Michigan State (11/15/16) |
| | 1.000 | (4-4) | Adebayo, Edrice at Alabama (2/11/17) |
| | 1.000 | (4-4) | Hawkins, Dominique at #24/23 Florida (2/4/17) |
| | 1.000 | (4-4) | Briscoe, Isaiah at Mississippi State (1/17/17) |
| | 1.000 | (4-4) | Monk, Malik vs AUBURN (1/14/17) Maple Malik vs UT MADTIN (11/25/14) |
| | 1.000 | (4-4) | Monk, Malik vs UT MARTIN (11/25/16) |
| | 1.000 | (4-4) | Hawkins, Dominique vs UT MARTIN (11/25/16) |
| | 1.000 | (4-4) | Adebayo, Edrice vs CLEVELAND STATE (11/23/16) |
| | 1.000 | (4-4) | Monk, Malik vs CANISIUS (11/13/16) Willia Darak vs STEDLIEN E. AUSTIN (11/11/16) |
| | 1.000 | (4-4) | Willis, Derek vs STEPHEN F. AUSTIN (11/11/16) |
| | 1.000 | (3-3) | Hawkins, Dominique vs #24/24 SOUTH CAROLINA (1/21/17) |

| | 1.000 | (3-3) | Monk, Malik at #10/11 Louisville (12/21/16) |
|---------------|-------|-------|--|
| Rebounds | 18 | | Adebayo, Edrice vs Northern Kentucky (03/17/17) |
| | 16 | | Gabriel, Wenyen vs AUBURN (1/14/17) |
| Assists | 12 | | Fox, De'Aaron vs STEPHEN F. AUSTIN (11/11/16) |
| | 11 | | Briscoe, Isaiah at Ole Miss (12/29/16) |
| | 11 | | Fox, De'Aaron vs CLEVELAND STATE (11/23/16) |
| Steals | 5 | | Monk, Malik vs #11/9 UCLA (12/3/16) |
| | 4 | | Hawkins, Dominique vs Arkansas (03/12/17) |
| | 4 | | Adebayo, Edrice at #24/23 Florida (2/4/17) |
| | 4 | | Briscoe, Isaiah vs DUQUESNE (11/20/16) |
| Blocked Shots | 4 | | Willis, Derek vs Georgia (03/10/17) |
| | 4 | | Adebayo, Edrice vs #11/9 UCLA (12/3/16) |
| Turnovers | 7 | | Briscoe, Isaiah vs #24/24 SOUTH CAROLINA (1/21/17) |
| | 6 | | Fox, De'Aaron vs Northern Kentucky (03/17/17) |
| | 6 | | Monk, Malik vs #13/12 FLORIDA (2/25/17) |
| | 6 | | Briscoe, Isaiah at Mizzou (2/21/17) |
| | 6 | | Briscoe, Isaiah vs GEORGIA (1/31/17) |
| Fouls | 5 | | Willis, Derek vs Georgia (03/10/17) |
| | 5 | | Briscoe, Isaiah at Mizzou (2/21/17) |
| | 5 | | Hawkins, Dominique at Georgia (02/18/17) |
| | 5 | | Briscoe, Isaiah at Georgia (02/18/17) |
| | 5 | | Fox, De'Aaron vs TENNESSEE (2/14/17) |
| | 5 | | Adebayo, Edrice at Alabama (2/11/17) |
| | 5 | | Gabriel, Wenyen vs LSU (2/7/17) |
| | 5 | | Gabriel, Wenyen at #24/23 Florida (2/4/17) |
| | 5 | | Humphries, Isaac at Mississippi State (1/17/17) |
| | 5 | | Fox, De'Aaron vs AUBURN (1/14/17) |
| | 5 | | Adebayo, Edrice vs #7/6 North Carolina (12/17/16) |
| Minutes | 45 | | Briscoe, Isaiah vs GEORGIA (1/31/17) |
| | 44 | | Monk, Malik vs GEORGIA (1/31/17) |
| | 39 | | Adebayo, Edrice vs Alabama (03/11/17) |
| | 39 | | Monk, Malik vs #2/1 KANSAS (1/28/17) |
| | 39 | | Briscoe, Isaiah at Vanderbilt (1/10/17) |
| | | | |



2016-17 Kentucky Men's Basketball Kentucky Opponent High/Low Analysis (as of Mar 26, 2017) All games



OPPONENT INDIVIDUAL GAME HIGHS

| Points | 36 | | Frazier, J.J. at Georgia (02/18/17) |
|-----------------------------|----------|----------------|---|
| | 34 | | Thornwell, Sindarius vs #24/24 SOUTH CAROLINA (1/21/17) |
| | 34 | | Justin Jackson vs #7/6 North Carolina (12/17/16) |
| | 31 | | Blakeney, Antonio vs LSU (2/7/17) |
| | 28 | | Edwards, Rob vs CLEVELAND STATE (11/23/16) |
| Field Goals Made | 12 | | Blakeney, Antonio vs LSU (2/7/17) |
| | 12 | | Edwards, Rob vs CLEVELAND STATE (11/23/16) |
| Field Goal Att. | 23 | | Thornwell, Sindarius vs #24/24 SOUTH CAROLINA (1/21/17) |
| | 23 | | Frazier, J.J. at Georgia (02/18/17) |
| FG Pct (min 5 made) | 1.000 | (6-6) | Lucas, Landen vs #2/1 KANSAS (1/28/17) |
| | .833 | (5-6) | Blanton, Temarcus vs #24/24 SOUTH CAROLINA (1/21/17) |
| 3-Point FG Made | 5 | (0 0) | Allen, KeVaughn vs #13/12 FLORIDA (2/25/17) |
| | 4 | | Hamilton, Isaac vs #11/9 UCLA (3/24/17) |
| | 4 | | PHILLIPS at Mizzou (2/21/17) |
| | 4 | | Blakeney, Antonio vs LSU (2/7/17) |
| | 4 | | Justin Jackson vs #7/6 North Carolina (12/17/16) |
| 3-Point FG Att. | 11 | | Allen, KeVaughn vs #13/12 FLORIDA (2/25/17) |
| 5-r ollit r G Att. | 10 | | FISHER-DAVIS, Matthe at Vanderbilt (1/10/17) |
| | 10 | | Robertson, Kassius vs CANISIUS (11/13/16) |
| 3-Pt FG Pct (min 2 made) | 1.000 | (2-2) | Wilridge,E'Torrion vs Georgia (03/10/17) |
| S-FITO FCI (IIIII 2 IIIdue) | 1.000 | (2-2) | Willuge, L Tornon vs Georgia (03/10/17) WILLIS, Payton vs VANDERBILT (02/28/17) |
| | 1.000 | (2-2) | Harris, Jordan vs GEORGIA (1/31/17) |
| | 1.000 | (2-2) | Blanton, Temarcus vs #24/24 SOUTH CAROLINA (1/21/17) |
| Free Throws Made | 1.000 | (2-2) | |
| Free Throws Made | 14 | | Thornwell, Sindarius vs #24/24 SOUTH CAROLINA (1/21/17) |
| | 12 | | Frazier, J.J. at Georgia (02/18/17) |
| Free Throw Att. | | | Frazier, J.J. at Georgia (02/18/17) |
| | 15 15 | | Thornwell, Sindarius vs #24/24 SOUTH CAROLINA (1/21/17) |
| ET Dat (min 2 mada) | 1.000 | (0, 0) | Justin Jackson vs #7/6 North Carolina (12/17/16) |
| FT Pct (min 3 made) | 1.000 | (8-8) (7-7) | PHILLIPS at Mizzou (2/21/17) |
| | 1.000 | (7-7) (7-7) | WILLIAMS, Carson vs Northern Kentucky (03/17/17) Frazier, J.J. vs Georgia (03/10/17) |
| | 1.000 | (7-7) | Saiz, Sebastian at Ole Miss (12/29/16) |
| | 1.000 | (6-6) (6-6) | ADEL, Deng at #10/11 Louisville (12/21/16) |
| | 1.000 | (6-6) | Tony Bradley vs #7/6 North Carolina (12/17/16) |
| | 1.000 | (5-5) | Hannahs, Dusty vs Arkansas (03/12/17) |
| | 1.000 | (5-5) | Schofield, Admiral vs TENNESSEE (2/14/17) |
| | 1.000 | (5-5) | Kingsley, Moses vs ARKANSAS (1/7/17) |
| | 1.000 | (5-5) | Brooks,Rasheed at Ole Miss (12/29/16) |
| | 1.000 | (4-4) | Barford, Jaylen vs Arkansas (03/12/17) |
| | 1.000 | (4-4) | KORNET, Luke vs VANDERBILT (02/28/17) |
| | 1.000 | (4-4) | Sampson, Brandon vs LSU (2/7/17) |
| | 1.000 | (4-4) | Barry, Canyon at #24/23 Florida (2/4/17) |
| | 1.000 | | ROBERSON, Jeff at Vanderbilt (1/10/17) |
| | 1.000 | (4-4) (4-4) | Thompson, Trey vs ARKANSAS (1/7/17) |
| | 1.000 | (4-4) | SPALDING, Ray at $\#10/11$ Louisville (12/21/16) |
| | 1.000 | (4-4) | Peters, Alec vs VALPO (12/7/16) |
| | 1.000 | (4-4) | Welsh, Thomas vs #11/9 UCLA (12/3/16) |
| | 1.000 | (4-4) | Graham, Torian vs Arizona State (11/28/16) |
| | 1.000 | (4-4) | Fofana, Mike vs UT MARTIN (11/25/16) |
| | 1.000 | (4-4) | Mike, Isiaha vs DUQUESNE (11/20/16) |
| | 1.000 | (3-3) | Maye, Luke vs #8/6 North Carolina (3/26/17) |
| | 1.000 | (3-3) | Welsh, Thomas vs #11/9 UCLA (3/24/17) |
| | 1.000 | (3-3) | Ingram, Dazon vs Alabama (03/11/17) |
| | 1.000 | (0-0) | |

| | 1.000 | (3-3) | KORNET, Luke at Vanderbilt (1/10/17) |
|---------------|-------|-------|---|
| Rebounds | 17 | () | Meeks, Kennedy vs #8/6 North Carolina (3/26/17) |
| | 15 | | Ogbeide, Derek vs Georgia (03/10/17) |
| Assists | 10 | | Trocha-Morelos, Tonny at Texas A&M (3/4/17) |
| | 9 | | Chiozza, Chris at #24/23 Florida (2/4/17) |
| Steals | 4 | | Q Weatherspoon at Mississippi State (1/17/17) |
| | 3 | | Frazier, J.J. vs GEORGIA (1/31/17) |
| | 3 | | Williams, Grant at Tennessee (1/24/17) |
| | 3 | | Brooks, Rasheed at Ole Miss (12/29/16) |
| | 3 | | Adekoya, Jubril vs VALPO (12/7/16) |
| | 3 | | Mike, Isiaha vs DUQUESNE (11/20/16) |
| | 3 | | Reese, Isaiah vs CANISIUS (11/13/16) |
| Blocked Shots | 4 | | Meeks,Kennedy vs #8/6 North Carolina (3/26/17) |
| | 4 | | Williams, Grant at Tennessee (1/24/17) |
| | 4 | | Williams, Robert vs TEXAS A&M (1/3/17) |
| Turnovers | 9 | | BRIDGES,MILES vs #13/13 Michigan State (11/15/16) |
| | 7 | | Davis, Tyler vs TEXAS A&M (1/3/17) |
| | 7 | | Hogg, DJ vs TEXAS A&M (1/3/17) |
| | 7 | | Charles, Ty vs STEPHEN F. AUSTIN (11/11/16) |
| Fouls | 5 | | Welsh, Thomas vs #11/9 UCLA (3/24/17) |
| | 5 | | FAULKNER, Mason vs Northern Kentucky (03/17/17) |
| | 5 | | MURRAY, Cole vs Northern Kentucky (03/17/17) |
| | 5 | | Collins, Corban vs Alabama (03/11/17) |
| | 5 | | Ingram, Dazon vs Alabama (03/11/17) |
| | 5 | | Ogbeide, Derek vs Georgia (03/10/17) |
| | 5 | | Hampton, JC at Texas A&M (3/4/17) |
| | 5 | | CRESSLER, Nolan vs VANDERBILT (02/28/17) |
| | 5 | | NIKKO at Mizzou (2/21/17) |
| | 5 | | WOODS at Mizzou (2/21/17) |
| | 5 | | Ogbeide, Derek at Georgia (02/18/17) |
| | 5 | | Epps, Aaron vs LSU (2/7/17) |
| | 5 | | Hayes, Kevarrius at #24/23 Florida (2/4/17) |
| | 5 | | Frazier, J.J. vs GEORGIA (1/31/17) |
| | 5 | | Parker, Juwan vs GEORGIA (1/31/17) |
| | 5 | | Lucas, Landen vs #2/1 KANSAS (1/28/17) |
| | 5 | | Q Weatherspoon at Mississippi State (1/17/17) |
| | 5 | | Xavian Stapleton at Mississippi State (1/17/17) |
| | 5 | | Schnider Herard at Mississippi State (1/17/17) |
| | 5 | | Wiley, Austin vs AUBURN (1/14/17) |
| | 5 | | Gilder, Admon vs TEXAS A&M (1/3/17) |
| | 5 | | Joel Berry II vs #7/6 North Carolina (12/17/16) |
| | 5 | | Kennedy Meeks vs #7/6 North Carolina (12/17/16) |
| | 5 | | PEMBERTON, Eli vs Hofstra (12/11/16) |
| | 5 | | Anigbogu, Ike vs #11/9 UCLA (12/3/16) |
| | 5 | | Welsh, Thomas vs #11/9 UCLA (12/3/16) |
| | 5 | | Tshisumpa, Jethro vs Arizona State (11/28/16) |
| | 5 | | Sloan, Derek vs CLEVELAND STATE (11/23/16) |
| | 5 | | Clayborne, Evan vs CLEVELAND STATE (11/23/16) |
| | 5 | | Holyfield, TJ vs STEPHEN F. AUSTIN (11/11/16) |
| | 5 | | Huntley, Josh vs STEPHEN F. AUSTIN (11/11/16) |



2016-17 Kentucky Men's Basketball Kentucky Team Game-by-Game Comparison (as of Mar 26, 2017) All games



| Opponent | 1st | 2nd | Score | Mar | Total FG | FG Pct | 3-Pointers | 3FG Pct | Free Throws | FT Pct | Rebo | unds | Assist | T/Over | Block | Steal | Fouls |
|-----------------------|-------|-------|---------|------|-------------|-----------|------------|-----------|-------------|-----------|-------|------|--------|--------|-------|-------|-------|
| STEPHEN F. AUSTIN | 48/32 | 39/32 | 87-64 | +23 | 31-62/23-52 | .500/.442 | 5-18/5-19 | .278/.263 | 20-30/13-19 | .667/.684 | 28/36 | (8) | 21/10 | 13/28 | 8/5 | 12/6 | 19/32 |
| CANISIUS | 44/35 | 49/34 | 93-69 | +24 | 31-61/26-62 | .508/.419 | 4-16/4-21 | .250/.190 | 27-39/13-20 | .692/.650 | 39/36 | +3 | 10/11 | 10/18 | 7/1 | 4/8 | 19/30 |
| #13/13 Michigan State | 34/26 | 35/22 | 69-48 | +21 | 23-60/20-61 | .383/.328 | 7-21/5-26 | .333/.192 | 16-20/3-9 | .800/.333 | 40/44 | (4) | 17/9 | 14/20 | 8/4 | 8/0 | 16/20 |
| DUQUESNE | 50/23 | 43/36 | 93-59 | +34 | 35-76/17-56 | .461/.304 | 7-26/5-25 | .269/.200 | 16-21/20-22 | .762/.909 | 49/32 | +17 | 19/7 | 11/18 | 10/1 | 11/7 | 17/17 |
| CLEVELAND STATE | 56/35 | 45/35 | 101-70 | +31 | 38-73/25-64 | .521/.391 | 9-24/6-27 | .375/.222 | 16-26/14-19 | .615/.737 | 47/36 | +11 | 25/7 | 13/19 | 6/1 | 6/5 | 18/27 |
| UT MARTIN | 53/38 | 58/38 | 111-76 | +35 | 41-74/27-66 | .554/.409 | 7-22/9-27 | .318/.333 | 22-29/13-20 | .759/.650 | 48/26 | +22 | 24/15 | 12/17 | 5/2 | 7/8 | 18/25 |
| Arizona State | 58/30 | 57/39 | 115-69 | +46 | 44-84/25-73 | .524/.342 | 11-28/8-26 | .393/.308 | 16-22/11-15 | .727/.733 | 59/33 | +26 | 33/15 | 9/13 | 9/4 | 7/4 | 16/21 |
| #11/9 UCLA | 45/49 | 47/48 | 92-97 | (5) | 33-80/35-66 | .413/.530 | 8-24/10-23 | .333/.435 | 18-27/17-21 | .667/.810 | 38/41 | (3) | 16/18 | 9/18 | 6/6 | 8/4 | 22/24 |
| VALPO | 45/24 | 42/39 | 87-63 | +24 | 33-71/23-67 | .465/.343 | 7-23/4-15 | .304/.267 | 14-24/13-19 | .583/.684 | 48/41 | +7 | 15/6 | 17/19 | 9/1 | 7/8 | 18/25 |
| Hofstra | 48/33 | 48/40 | 96-73 | +23 | 37-72/22-65 | .514/.338 | 8-23/6-22 | .348/.273 | 14-21/23-37 | .667/.622 | 41/45 | (4) | 20/12 | 7/14 | 8/1 | 4/1 | 27/20 |
| #7/6 North Carolina | 56/51 | 47/49 | 103-100 | +3 | 40-74/35-66 | .541/.530 | 10-18/9-17 | .556/.529 | 13-21/21-28 | .619/.750 | 39/35 | +4 | 19/18 | 10/9 | 2/5 | 4/4 | 20/22 |
| #10/11 Louisville | 40/39 | 30/34 | 70-73 | (3) | 23-58/26-60 | .397/.433 | 5-22/6-14 | .227/.429 | 19-29/15-20 | .655/.750 | 36/40 | (4) | 10/10 | 13/14 | 4/5 | 7/4 | 20/23 |
| Ole Miss | 60/39 | 39/37 | 99-76 | +23 | 37-74/27-72 | .500/.375 | 8-18/6-22 | .444/.273 | 17-24/16-17 | .708/.941 | 42/45 | (3) | 24/13 | 8/15 | 8/6 | 9/3 | 17/23 |
| TEXAS A&M | 50/27 | 50/31 | 100-58 | +42 | 33-63/21-47 | .524/.447 | 13-25/6-13 | .520/.462 | 21-26/10-17 | .808/.588 | 30/28 | +2 | 16/12 | 9/25 | 3/7 | 10/2 | 16/23 |
| ARKANSAS | 41/38 | 56/33 | 97-71 | +26 | 32-60/25-63 | .533/.397 | 5-19/4-16 | .263/.250 | 28-40/17-21 | .700/.810 | 44/29 | +15 | 13/11 | 9/8 | 5/3 | 3/3 | 20/31 |
| Vanderbilt | 45/41 | 42/40 | 87-81 | +6 | 34-67/25-58 | .507/.431 | 1-9/8-29 | .111/.276 | 18-24/23-32 | .750/.719 | 40/34 | +6 | 8/10 | 6/7 | 1/1 | 2/2 | 23/20 |
| AUBURN | 51/39 | 41/33 | 92-72 | +20 | 32-56/29-62 | .571/.468 | 11-19/9-16 | .579/.563 | 17-32/5-15 | .531/.333 | 40/28 | +12 | 19/8 | 13/13 | 6/2 | 3/1 | 18/31 |
| Mississippi State | 46/34 | 42/47 | 88-81 | +7 | 33-65/32-59 | .508/.542 | 7-18/5-17 | .389/.294 | 15-24/12-22 | .625/.545 | 38/32 | +6 | 16/10 | 16/19 | 6/3 | 5/10 | 24/28 |
| #24/24 SOUTH CAROLINA | 47/38 | 38/31 | 85-69 | +16 | 28-48/24-58 | .583/.414 | 8-20/5-20 | .400/.250 | 21-28/16-19 | .750/.842 | 32/27 | +5 | 17/11 | 17/13 | 5/1 | 6/7 | 16/26 |
| Tennessee | 34/39 | 46/43 | 80-82 | (2) | 25-60/30-64 | .417/.469 | 6-24/5-10 | .250/.500 | 24-31/17-27 | .774/.630 | 40/39 | +1 | 14/18 | 14/9 | 7/4 | 4/8 | 20/22 |
| #2/1 KANSAS | 32/27 | 41/52 | 73-79 | (6) | 26-55/32-64 | .473/.500 | 8-20/5-19 | .400/.263 | 13-22/10-18 | .591/.556 | 35/34 | +1 | 14/9 | 17/12 | 4/2 | 5/9 | 17/15 |
| GEORGIA | 29/29 | 47/47 | 90-81 | +9 | 27-64/30-61 | .422/.492 | 9-21/6-10 | .429/.600 | 27-36/15-24 | .750/.625 | 45/32 | +13 | 14/15 | 14/17 | 6/4 | 7/5 | 22/28 |
| #24/23 Florida | 26/34 | 40/54 | 66-88 | (22) | 23-61/30-62 | .377/.484 | 6-18/10-26 | .333/.385 | 14-23/18-29 | .609/.621 | 29/54 | (25) | 7/18 | 13/17 | 3/7 | 7/5 | 24/23 |
| LSU | 43/27 | 49/58 | 92-85 | +7 | 31-63/32-64 | .492/.500 | 9-25/10-23 | .360/.435 | 21-26/11-15 | .808/.733 | 40/26 | +14 | 16/13 | 14/14 | 2/1 | 8/6 | 17/22 |
| Alabama | 29/20 | 38/38 | 67-58 | +9 | 27-62/23-51 | .435/.451 | 3-14/3-14 | .214/.214 | 10-18/9-26 | .556/.346 | 41/38 | +3 | 12/4 | 12/16 | 6/0 | 7/3 | 27/20 |
| TENNESSEE | 47/32 | 36/26 | 83-58 | +25 | 32-69/18-52 | .464/.346 | 11-25/3-16 | .440/.188 | 8-12/19-24 | .667/.792 | 43/35 | +8 | 17/7 | 7/13 | 6/3 | 6/6 | 17/15 |
| Georgia | 33/31 | 49/46 | 82-77 | +5 | 26-61/28-55 | .426/.509 | 7-21/3-15 | .333/.200 | 23-28/18-24 | .821/.750 | 41/26 | +15 | 13/8 | 14/11 | 2/4 | 7/2 | 21/22 |
| Mizzou | 31/30 | 41/32 | 72-62 | +10 | 24-52/22-60 | .462/.367 | 5-18/4-22 | .278/.182 | 19-28/14-23 | .679/.609 | 44/31 | +13 | 10/4 | 17/9 | 5/3 | 2/5 | 22/23 |
| #13/12 FLORIDA | 28/28 | 48/38 | 76-66 | +10 | 24-53/26-71 | .453/.366 | 6-14/10-30 | .429/.333 | 22-27/4-6 | .815/.667 | 48/30 | +18 | 13/12 | 16/6 | 2/2 | 3/6 | 13/22 |
| VANDERBILT | 24/30 | 49/37 | 73-67 | +6 | 24-55/22-49 | .436/.449 | 5-17/11-28 | .294/.393 | 20-26/12-16 | .769/.750 | 33/28 | +5 | 10/10 | 11/18 | 4/3 | 4/5 | 14/25 |
| Texas A&M | 32/28 | 39/35 | 71-63 | +8 | 26-59/23-57 | .441/.404 | 7-24/5-18 | .292/.278 | 12-18/12-25 | .667/.480 | 39/39 | - | 17/17 | 6/8 | 5/5 | 4/4 | 21/18 |
| Georgia | 32/25 | 39/35 | 71-60 | +11 | 23-60/19-57 | .383/.333 | 5-15/5-16 | .333/.313 | 20-33/17-26 | .606/.654 | 42/42 | - | 9/9 | 10/13 | 6/1 | 6/2 | 22/22 |
| Alabama | 33/32 | 46/42 | 79-74 | +5 | 23-44/28-62 | .523/.452 | 6-14/3-14 | .429/.214 | 27-39/15-20 | .692/.750 | 28/33 | (5) | 10/10 | 13/12 | 2/3 | 7/4 | 20/28 |
| Arkansas | 42/30 | 40/35 | 82-65 | +17 | 27-56/23-55 | .482/.418 | 6-16/4-18 | .375/.222 | 22-25/15-20 | .880/.750 | 40/26 | +14 | 10/8 | 15/14 | 4/4 | 6/7 | 15/22 |
| Northern Kentucky | 38/24 | 41/46 | 79-70 | +9 | 27-61/26-73 | .443/.356 | 3-17/8-32 | .176/.250 | 22-28/10-11 | .786/.909 | 46/40 | +6 | 12/11 | 12/8 | 9/3 | 5/6 | 15/22 |
| #19/19 Wichita State | 26/24 | 39/38 | 65-62 | +3 | 23-55/24-62 | .418/.387 | 7-18/8-24 | .389/.333 | 12-18/6-9 | .667/.667 | 36/38 | (2) | 11/12 | 7/11 | 5/5 | 6/2 | 11/14 |
| #11/9 UCLA | 36/33 | 50/42 | 86-75 | +11 | 31-63/29-55 | .492/.527 | 10-23/9-23 | .435/.391 | 14-17/8-13 | .824/.615 | 29/28 | +1 | 18/16 | 6/13 | 5/5 | 5/3 | 17/19 |
| #8/6 North Carolina | 33/38 | 40/37 | 73-75 | (2) | 27-65/27-58 | .415/.466 | 7-19/3-15 | .368/.200 | 12-19/18-26 | .632/.692 | 34/44 | (10) | 16/17 | 9/16 | 2/9 | 7/7 | 19/18 |

Note: Game totals are displayed in the format TEAM/OPPONENT for each category