





FIRST & SECOND ROUNDS MARCH 20 & 22, 2008 ANAHEIM, CALIF.



KENTUCKY BASKETBALL

2008 NCAA Division I Men's Basketball Championship Second Round* **National Semifinals National Championship National Semifinals** Second Round* First Round* First Round* Regionals North Carolina Memphis 21-Mar 7:10 p.m. 21-Mar 30 min. fol. **Coppin St./ Mt. St. Mary's 23-Mar 23-Mar Texas-Arlington 8 2:40 or 5:15 p.m. 30 min. fol. Mississippi St Indiana 21-Mar 30 min. fol. 21-Mar 6:25 p.m. Arkansas Oregon Notre Dame 5 27-Mar 28-Mar Michigan St. 20-Mar 30 min. fol. 20-Mar 10:30 a.m. 22-Mar 22-Mar George Mason Temple Washington St. 4:40 p.m. or 7:10 p.m. 4:40 p.m. or 7:10 p.m. Pittsburgh 20-Mar 5:20 p.m. 20-Mar 30 min. fol. Winthrop **Oral Roberts EAST REGIONAL SOUTH REGIONAL** Oklahoma Charlotte Houston Marguette 30-Mar 20-Mar 11:30 a.m. 29-Mar 21-Mar 6:10 p.m. 23-Mar St. Joseph's 11 22-Mar Kentucky Louisville 30 min. fol. 3:45 or 6:15 p.m. 3 Stanford 3 20-Mar 25 min. fol. 21-Mar 30 min. fol. Boise St. Cornell San Antonio 7 Butler 28-Mar Miami (Fla.) 27-Mar **April 7** 21-Mar 30 min. fol. 21-Mar 11:30 a.m. St. Mary's (Cal.) 23-Mar 23-Mar South Ala. 10 2 1:30 p.m. 1:15 p.m. 2 Texas Tennessee San Antonio 21-Mar 11:15 a.m. 21-Mar 30 min. fol. San Antonio April 5 American **Austin Peay** April 5 **UCLA** Kansas NATIONAL CHAMPION 20-Mar 25 min. fol. 20-Mar 11:25 a.m. 22-Mar Portland St. 16 22-Mar Mississippi Val. UNLV 8 30 min. fol. 3:45 p.m. or 6:15 p.m. 8 **Brigham Young** 20-Mar 30 min. fol. 20-Mar 4:25 p.m. Texas A&M Kent St. 28-Mar 27-Mar Clemson 5 Drake 21-Mar 12:30 p.m. 21-Mar 30 min. fol. 12 23-Mar 23-Mar Villanova Western Ky. Vanderbilt 12:10 or 2:40 p.m. 12:10 or 2:40 p.m. Connecticut 21-Mar 7:20 p.m. 21-Mar 30 min. fol. Siena 13 13 San Diego **WEST REGIONAL** MIDWEST REGIONAL Southern California **Detroit Phoenix Purdue** 20-Mar 30 min. fol. 30-Mar 29-Mar 20-Mar 6:10 p.m. ***ALL TIMES ARE LOCAL*** Kansas St. 11 22-Mar 22-Mar **Baylor** 3:20 p.m. 30 min. fol. 3 Xavier Wisconsin 3 **Coppin State and Mt. St. Mary's will play the 20-Mar 30 min. fol. 20-Mar 12:20 p.m. opening-round game in Dayton on March 18. Cal St. Fullerton Georgia The winning team will be a 16th seed in the first round. West Virginia Gonzaga

© 2008 National Collegiate Athletic Association. No commercial use without the NCAA's written permission.

The NCAA opposes all sports wagering. This bracket should not be used for sweepstakes, contests, office pools or other gambling activities.

March 20 and 22 first-/second-round sites: Anaheim; Denver; Omaha; Washington, D.C.

March 21 and 23 first-/second-round sites: Birmingham, Little Rock, Raleigh, Tampa

March 27 and 29 regional sites: Charlotte, Phoenix March 28 and 30 regional sites: Detroit, Houston

20-Mar 30 min. fol.

Arizona

20-Mar 7:10 p.m.

Belmont

22-Mar

2:10 p.m.

21-Mar 12:25 p.m.

Davidson

Georgetown

21-Mar 30 min. fol.

UMBC

15

23-Mar

2:40 or 5:15 p.m.



13 FINAL FOURS

SCHEDULE/RESULTS (18-12, 12-4 SEC)

Date	Opponent Re	esult/Time
0. 31	PIKEVILLE COLLEGE (Exh.) [BBSN	VJ W, 99-64
N. 3	SEATTLE (Exh.) [BBSN]	W, 82-63
N. 6	¹ CENTRAL ARKANSAS [ESPNU]	W, 67-40
N. 7	¹ GARDNER-WEBB [ESPNU]	L, 68-84
N. 21	LIBERTY [FSN South]	W, 80-54
N. 24		W, 83-35
N. 27	STONY BROOK [FSN South]	W, 62-52
D. 1	1/2 NORTH CAROLINA [ESPN2]	L, 77-86
D. 8	at 15/15 Indiana [CBS]	L, 51-70
D. 15	² UAB (Louisville) [ESPN]	L, 76-79
D. 18	at Houston [ESPN]	L, 69-83
D. 22	TENNESSEE TECH [FSN South]	W, 69-47
D. 29		L, 72-81
D. 31	FLA. INTERNATIONAL [FSN South]	W, 92-49
J. 5	LOUISVILLE [CBS]	L, 75-89
J. 12	* 13/12 VANDERBILT [CBS] 20	OT W, 79-73
J. 15	* at Mississippi State [ESPN]	L, 64-69
J. 19	* at Florida [ESPN]	OT L, 70-81
J. 22	* 3/5 TENNESSEE [ESPN]	W, 72-66
J. 26	* SOUTH CAROLINA [Raycom]	W, 78-70
F. 2	* at Georgia [CBS]	W, 63-58
F. 6	* at Auburn [Raycom]	W, 66-63
F. 9	* ALABAMA [Raycom]	W, 62-52
F. 12	* at 24/19 Vanderbilt [ESPN]	L, 52-93
F. 16	* at LSU [Raycom]	W, 67-63
F. 19	* GEORGIA [ESPN]	W, 61-55
F. 23	* ARKANSAS [CBS]	W, 63-58
F. 27	* OLE MISS [Raycom]	W, 58-54
M. 2	* at No. 1/1 Tennessee [CBS]	L, 60-63
M. 5	* at South Carolina [Raycom]	W, 71-63
M. 9	* FLORIDA [CBS]	W, 75-70
M.15		OT L, 56-60
M. 20	⁴ Marquette [CBS] 11	:30 a.m. PT

12K Sports College Hoops Classic (Rupp Arena); ²Freedom Hall (Louisville); ³SEC Tournament (Alexander Memorial Coliseum - Atlanta); ⁴NCAA 1st Round (Honda Center - Anaheim, Calif.); *SEC Game

ABOUT THE GAME

ΓEΙ	EV	ΛCI	ΛN	CRS	

Play-by-Play Dick Enberg
Analyst Jay Bilas/Carter Blackburn

RADIO • BIG BLUE SPORTS NETWORK

Play-by-Play Tom Leach Analyst Mike Pratt

KENTUCKY IN THE NCAA TOURNAMENT

Overall Record: 98-43
NCAA Tourney Appearances: 49
Final Four Appearances: 13
Billy Gillispie in NCAA Tourney: 3-3

KENTUCKY (18-12, 12-4 SEC) vs. Marquette (24-9, 11-7 Big East)

2008 NCAA Tournament Thursday, March 21 • 11:30 a.m. PT [CBS] Anaheim, Calif. • Honda Center

UK Media Relations • 859.257.3838 (o) • UKathletics.com
Basketball Contacts: Scott Stricklin (stricklin@uky.edu), John Hayden (John.Hayden@uky.edu)

UK SET FOR RECORD 49TH NCAA TOURNAMENT

Kentucky earned its record 49th NCAA Tournament berth, the Wildcats' 17th-consecutive bid to the Big Dance, earning the No. 11 seed in the South Regional in Anaheim, Calif.

The 17-straight appearances is the fifth-longest ever and the third-longest active streak in the nation. Arizona has the longest run with 24 consecutive trips and Kansas is second at 19 straight.

The Wildcats face Big East foe Marquette in Thursday's first round. Kentucky owns a 7-6 record against Marquette, with nine of those meetings coming the NCAA Tournament. UK is 4-5 against the Golden Eagles in NCAA tournament action.

The last time the two met, Dwyane Wade recorded a triple-double (29p, 11r, 11a) and Marquette upset the top-ranked Wildcats 83-69 in the 2003 NCAA Elite Eight.

UK has advanced to the second round in each of the past 16 NCAA Tournaments, the longest such streak in the country.

With more NCAA Tournament games (141) and wins (98) than any other school, Kentucky has won seven national championships and has been to 13 Final Fours, 31 Elite Eights and 40 Sweet 16s.

CAT SCRATCHES

- UK is the all-time NCAA win leader with 1,966 victories.
- Kentucky leads all schools in the number of NCAA Tournament appearances (49), games (141) and wins (98).
- UK is appearing in its 17th-straight NCAA Tournament, which trails only Arizona (24) and Kansas (19) as the longest current consecutive appearances streak.
- UK has advanced to nine of the last 13 Sweet 16s and nine of the last 16 Elite Eights.
- Kentucky has won a first round game in 16-straight NCAA Tournaments (every year since 1992), the longest such streak in the nation. The Cats' last first-round loss came in 1987.
- Kentucky played 13 games against teams in this year's tournament, going 5-8 in those games.
- UK is an 11seed for the first time.
- UK is 1-1 in the Southern California area in NCAA Tournament play. The Wildcats went 1-1 in the 1975 Final Four in San Diego.
- UK was 0-1 against current Big East members this season, including a loss against Louisville. Kentucky 162-67 (.707) all-time against current members of the Big East.
- Billy Gillispie was named SEC Co-Coach of the Year by league coaches.
- Gillispie has been named his league's conference coach of the year in five-straight seasons.
- Patrick Patterson was named SEC Co-Freshman of the Year.
- Ramel Bradley (1st Team), Joe Crawford (2nd Team) and Patrick Patterson (2nd Team) were all named All-SEC by league coaches.

GAMECENTER

Ken	tucky Wildcats	Marquette Golden Eagles			
Record:	18-12, 12-4 in SEC	Record:	24-9, 11-7 in Big East		
Rankings:	rv/rv	Rankings:	AP-25th/Coaches'-24th		
Last Game:	Lost to Georiga, 60-56 (ot)	Last Game:	Lost to Pitt, 68-61		
Head Coach:	Billy Gillispie	Head Coach:	Tom Crean		
Overall Record:	118-70 (.628)	Overall Record:	189-95 (.665)		
at UK:	18-12 (.600)	at Marquette:	189-95 (.665)		
Gillispie vs. Marqu	ette: 0-0	vs. Kentucky:	1-0		
Last 12 games:	9-3	Last 12 games:	8-4		

	POSSIBLE STARTING LINEUP										
	Kentucky Wildcats										
No.	Name	Ht.	Wt.	CI.	PPG	RPG	Note				
3	Ramel Bradley	6-2	191	Sr.	15.8	*3.3	Shooting 83 percent from the free throw line				
5	Derrick Jasper	6-6	209	So.	4.4	5.4	Averaging 5.5 rpg in last six games				
32	Joe Crawford	6-5	207	Sr.	17.3	3.6	Averaging 25.0 ppg in last three games				
34	Ramon Harris	6-6	213	So.	4.3	3.6	Tied career high 10 reb. against UGA				
42	Mark Coury	6-8	238	So.	2.0	1.8	1st Team Academic All-District				

ASSOCIATED PRESS MARCH 10, 2008 No. Team Pvs. North Carolina (52) 31-2 1776 2 Memphis (13) 1693 33-1 3 UCLA (5) 31-3 1646 Tennessee (2) 29-4 1626 4 Kansas 1517 5 30-3 Texas 28-5 1360 9 Duke 27-5 1316 6 Wisconsin 10 8. 28-4 1309 Georgetown 27-5 1300 11 10. Xavier 27-6 1043 8 11. Stanford 26-7 1036 12. Butler 29-3 976 14 13. Louisville 24-8 959 12 14 Notre Dame 24-7 802 19 15. Connecticut 24-8 767 13 16. Drake 28-4 672 20 Purdue 24-8 646 15 565 18 Vanderbilt 26-7 16 Michigan State 497 17 19 25-8 25-7 22 20. Gonzaga 474 21. Washington State 24-8 375 23 22. 357 18 Indiana 23. Davidson 26-6 181 25 Brigham Young 24 27-7 154 rv 25 Marquette 24-9 128 21

USA TODAY/ESPN COACHES

MARCH 17, 2008										
No.	Team	W-L	Pts.	Pvs.						
1.	North Carolina (23)	31-2	767	1						
2. 3. 4.	UCLA (5)	31-3	735	2 3 5						
3.	Memphis (3)	33-1	728	3						
	Kansas	30-3	682	5						
5. 6.	Wisconsin	28-4	630	6 4 8						
6.	Tennessee	29-4	616	4						
7.	Texas	28-5	581	8						
8. 9.	Georgetown	27-5	538	9 7						
9.	Duke	27-5	535							
10.	Butler	29-3	499	10						
11.	Stanford	26-7	476	11						
12.	Xavier	27-6	373	12						
13.	Louisville	24-8	358	13						
14.	Drake	28-4	310	18						
15.	Notre Dame	24-7	309	14						
16.	Vanderbilt	26-7	246	17						
17.	Connecticut	24-8	239	15						
18.	Purdue	24-8	218	16						
19.	Pittsburgh	26-9	216	rv						
20.	Michigan State	25-8	194	19						
21.	Washington State	24-8	149	21						
22.	Clemson	24-8	123	26						
23.	Davidson	26-6	108	25						
24.	Marquette	24-9	106	24						
24.	Indiana	25-7	106	20						

WEEKLY RANKINGS

DATE	AP	COACHES
Preseason	20	22
Nov. 12	rv	rv
Nov. 19	rv	rv
Nov. 26	rv	nr
Dec. 3	nr	nr
Dec. 10	nr	nr
Dec. 17	nr	nr
Dec. 24	nr	nr
Dec. 31	nr	nr
Jan. 7	nr	nr
Jan. 14	nr	nr
Jan. 21	nr	nr
Jan. 28	nr	nr
Feb. 4	nr	nr
Feb. 11	nr	nr
Feb. 18	nr	nr
Feb. 25	rv	rv
March 3	nr	rv
March 10	rv	rv
March 17		rv

MEDIA INFORMATION

OUICK FACTS

Location: Lexington, Ky. Founded: 1865 Enrollment: 27,000 Nickname: Wildcats

Colors: Blue (PMS 286) and White Conference: SEC (East) Stadium: Rupp Arena (23,000) President: Dr. Lee T. Todd, Jr. Athletics Director: Mitch Barnhart Faculty Representative: Dr. Alan DeSantis

BASKETBALL STAFF

Head Coach: Billy Gillispie (Texas State, 1983) Asst. Coach: Jeremy Cox (Mesa State, 1991) Asst. Coach: Glynn Cyprien (UTSA, 2004) Asst. Coach: Tracy Webster (Wisconsin, 1995) Strength Coach: Todd Forcier (Wassh. St., 1999) Athletic Trainer: Eric Fry (Purdue, 2000)

MEDIA RELATIONS

Assoc. AD/Media Relations: Scott Stricklin Asst. Media Relations Director: John Hayden

COMMUNICATIONS

UK Media Relations: 859.257.3838

Stricklin Home: 859.266.9910 - stricklin@uky.edu Hayden Home: 859.559.9399 - john.hayden@uky.edu

Press Row: 859.252.3602

BILLY GILLISPIE RADIO SHOW SCHEDULE

Monday, March 17 6:00 7:00 PM ET Monday, March 24 6:00 7:00 PM ET Monday, March 31 6:00 7:00 PM ET Tuesday, April 8 *6:00-7:00 PM ET

FIRST & SECOND ROUND TOURNAMENT INFORMATION

Site Headquarters

Honda Center • Anaheim, Calif.

Media Hotel

Anaheim Marriott • 700 W. Convention Way Anaheim, CA 92802 714.750.8000

Media Coordinator

Mike Villamor • Big West Conference 949.838.6124 • mvillamor@bigwest.org

UK Headquarters

Sheraton Anaheiml • 900 S. Disneyland Dr.

Anaheim, CA 92802

714 778 1700

Scott Stricklin and John Hayden, UK basketball media contacts, will reside at the team hotel.

UK Travel Schedule

UK will depart for Anaheim on Tuesday.

Credential Pickup

Photo ID required. Credentials will not be mailed. Credential distribution will be at the Honda Center, Northeast Entrance according to the following schedule (all times Pacific):

March 19 9 a.m. - 7 p.m.

Four hours before tip-off; March 20

ending at halftime of last game

Ending at start of last game

March 21 10 a.m. - 2 p.m.

March 22 Four hours before tip-off;

714 750 4321 SID: Jeremy Hartigan

ALL TIMES ARE PACIFIC

Postgame Interviews

The winning coach and selected players will be brought to the interview room after a 10-minute cooling-off period. The losing coach and players will follow after a 15-minute cooling-off period. The winning team's locker room will be open 10 minutes after the game for 30 minutes. The losing team's locker room opens after the 15minute cooling-off period for 30 minutes.

Other Team Headquarters:

Stanford

Hvatt

11999 Harbor Blvd. SID: Brian Risso

Marquette

Doubletree 714.750.3000 SID: Scott Kuykendall

Cornell Hilton Anaheim

	KENTUCKY NUMERICAL ROSTER										
No.	Name	Ht.	Wt.	Yr.	Ехр.	Hometown (High School/College)					
2	Matt Scherbenske	6-0	172	So.	HS	Lexington, Ky. (Oak Hill Academy)					
3	Ramel Bradley	6-2	191	Sr.	3L	New York, N.Y. (IMG Academy)					
5	Derrick Jasper	6-6	209	So.	1L	Paso Robles, Calif. (Paso Robles)					
12	Mark Krebs	6-5	197	So.	HS	Newport, Ky. (Newport Central Catholic)					
13	Michael Porter	6-2	190	So.	1L	Modesto, Calif. (Modesto Christian)					
15	A.J. Stewart	6-8	207	Fr.	HS	Jacksonville, Fla. (Arlington Country Day)					
21	Perry Stevenson	6-9	201	So.	1L	Lafayette, La. (Northside)					
23	Jodie Meeks	6-4	207	So.	1L	Norcross, Ga. (Norcross)					
25	Morakinyo Williams	6-11	260	Fr.	HS	Solihull, England (Bishop Ireton)					
30	Dwight Perry	6-1	179	So.	1L	Durham, N.C. (Southern High School)					
32	Joe Crawford	6-5	207	Sr.	3L	Detroit, Mich. (Rennaissance)					
34	Ramon Harris	6-6	213	So.	1L	Anchorage, Alaska (West Anchorage)					
42	Mark Coury	6-8	238	So.	1L	West Bloomfield, Mich. (Detroit Country Day)					
43	Jared Carter	7-2	262	Jr.	2L	Georgetown, Ky. (Scott County)					
54	Patrick Patterson	6-8	232	Fr.	HS	Huntington, W.Va. (Huntington)					

^{*}These additional shows will be broadcast if necessary.

[·]Podcasts also available at UKathletics.com.

East Region			
Opponent	UK in Series:	NCAA Tour.	Last Meeting
North Carolina	10-20	0-2	12-1-07 (UNC 86, UK 77)
Tennessee	140-65	0-0	3-2-08 (UT 63, UK 60)
Louisville	26-13	2-2	1-5-08 (UL 89, UK 75)
Washington State	1-0	0-0	12-20-74 (UK, 97, WSU 75)
Notre Dame	41-17	2-0	1-25-03 (UK 71, ND 63)
Oklahoma Butler	2-0 4-0	0-0 1-0	3-1-87 (UK 75, OU 74) 11-27-82 (UK 90, BU 53)
Indiana	27-23	2-1	12-8-07 (IU 70, UK 51)
Arkansas	22-7	1-0	2-23-08 (UK 63, ARK 58)
South Alabama	LL 1	never met	2 20 00 (01(00, 71(1(00)
St. Joseph's	2-0	1-0	3-20-97 (UK, 83, SJU 68)
George Mason	-	never met	(-,,,
Winthrop	1-0	0-0	11-21-03 (UK 65, WU 44)
Boise State		never met	
American		never met	
Mount St. Mary's	1-0	1-0	3-16-95 (UK 113, MSM 67)
Midwest Regi		4 -	0.40.55.00000
Kansas	20-5	2-0	3-18-07 (KU 88, UK 76)
Georgetown	0-2	0-1	3-31-84 (UK 40, GU 53)
Wisconsin	3-1 130-42	1-0	3-27-03 (UK 63, UW 57)
Vanderbilt Clemson	130-42 12-4	0-0 0-0	2-12-07 (VU 93, UK 53) 11-29-97 (UK 76, CU 61)
Southern California	0-3	0-0	3-22-01 (UK 76, USC 80)
Gonzaga	1-0	0-0	11-27-02 (UK 80, GU 72)
UNLV	3-0	1-0	3-16-85 (UK 64, UNLV 61)
Kent State	1-0	0-0	11-28-01 (UK 82, KSU 68)
Davidson	1-0	1-0	3-14-86 (UK 75, DC 55)
Kansas State	7-0	1-0	3-16-76 (UK 81, KSU 78)
Villanova	6-0	2-0	3-16-07 (UK 67, VU 58)
Siena		never met	
Cal State Fullerton		never met	
UMBC Portland State	1-0	never met 0-0	12-16-77 (UK 88, PSU 71)
South Region Memphis Texas	0-1 1-0	0-0 0-0	11-22-06 (UM 80, UK 63) 12-21-93 (UK 86, UT 61)
Stanford	2-0	1-0	3-28-98 (UK 86, SU 85 ot)
	2-0 4-2	1-0 1-0	
Stanford Pittsburgh Michigan State	4-2 12-10	1-0 1-3	3-28-98 (UK 86, SU 85 ot)
Stanford Pittsburgh Michigan State Marquette	4-2 12-10 7-6	1-0 1-3 4-5	3-28-98 (UK 86, SU 85 ot) 11-27-98 (UK 56, PITT 68) 3-27-05 (MSU 94, UK 88 2ot) 3-29-03 (MU 83, UK 69)
Stanford Pittsburgh Michigan State Marquette Miami (Fla.)	4-2 12-10 7-6 3-0	1-0 1-3 4-5 0-0	3-28-98 (UK 86, SU 85 ot) 11-27-98 (UK 56, PITT 68) 3-27-05 (MSU 94, UK 88 2ot) 3-29-03 (MU 83, UK 69) 1-29-00 (UK 60, UM 57)
Stanford Pittsburgh Michigan State Marquette Miami (Fla.) Mississippi State	4-2 12-10 7-6 3-0 93-13	1-0 1-3 4-5 0-0 0-0	3-28-98 (UK 86, SU 85 ot) 11-27-98 (UK 56, PITT 68) 3-27-05 (MSU 94, UK 88 2ot) 3-29-03 (MU 83, UK 69) 1-29-00 (UK 60, UM 57) 1-15-08 (MSU 69, UK 64)
Stanford Pittsburgh Michigan State Marquette Miami (Fla.) Mississippi State Oregon	4-2 12-10 7-6 3-0	1-0 1-3 4-5 0-0 0-0 0-0	3-28-98 (UK 86, SU 85 ot) 11-27-98 (UK 56, PITT 68) 3-27-05 (MSU 94, UK 88 2ot) 3-29-03 (MU 83, UK 69) 1-29-00 (UK 60, UM 57)
Stanford Pittsburgh Michigan State Marquette Miami (Fla.) Mississippi State Oregon St. Mary's (Calif.)	4-2 12-10 7-6 3-0 93-13 1-0	1-0 1-3 4-5 0-0 0-0 0-0 never met	3-28-98 (UK 86, SU 85 ot) 11-27-98 (UK 56, PITT 68) 3-27-05 (MSU 94, UK 88 2ct) 3-29-03 (MU 83, UK 69) 1-29-00 (UK 60, UM 57) 1-15-08 (MSU 69, UK 64) 12-16-72 (UK 95, OU 68)
Stanford Pittsburgh Michigan State Marquette Miami (Fla.) Mississippi State Oregon St. Mary's (Calif.) Temple	4-2 12-10 7-6 3-0 93-13	1-0 1-3 4-5 0-0 0-0 0-0 never met	3-28-98 (UK 86, SU 85 ot) 11-27-98 (UK 56, PITT 68) 3-27-05 (MSU 94, UK 88 2ot) 3-29-03 (MU 83, UK 69) 1-29-00 (UK 60, UM 57) 1-15-08 (MSU 69, UK 64)
Stanford Pittsburgh Michigan State Marquette Miami (Fla.) Mississippi State Oregon St. Mary's (Calif.) Temple Oral Roberts	4-2 12-10 7-6 3-0 93-13 1-0	1-0 1-3 4-5 0-0 0-0 0-0 never met 1-0 never met	3-28-98 (UK 86, SU 85 ot) 11-27-98 (UK 56, PITT 68) 3-27-05 (MSU 94, UK 88 2ot) 3-29-03 (MU 83, UK 69) 1-29-00 (UK 60, UM 57) 1-15-08 (MSU 69, UK 64) 12-16-72 (UK 95, OU 68)
Stanford Pittsburgh Michigan State Marquette Miami (Fla.) Mississippi State Oregon St. Mary's (Calif.) Temple Oral Roberts Cornell	4-2 12-10 7-6 3-0 93-13 1-0	1-0 1-3 4-5 0-0 0-0 0-0 never met	3-28-98 (UK 86, SU 85 of) 11-27-98 (UK 56, PITT 68) 3-27-05 (MSU 94, UK 88 2ot) 3-29-03 (MU 83, UK 69) 1-29-00 (UK 60, UM 57) 1-15-08 (MSU 69, UK 64) 12-16-72 (UK 95, OU 68) 12-8-62 (UK 56, TU 52)
Stanford Pittsburgh Michigan State Marquette Miami (Fla.) Mississippi State Oregon St. Mary's (Calif.) Temple Oral Roberts Cornell Austin Peay	4-2 12-10 7-6 3-0 93-13 1-0 14-4	1-0 1-3 4-5 0-0 0-0 0-0 never met 1-0 never met	3-28-98 (UK 86, SU 85 ot) 11-27-98 (UK 56, PITT 68) 3-27-05 (MSU 94, UK 88 2ot) 3-29-03 (MU 83, UK 69) 1-29-00 (UK 60, UM 57) 1-15-08 (MSU 69, UK 64) 12-16-72 (UK 95, OU 68)
Stanford Pittsburgh Michigan State Marquette Miami (Fla.) Mississippi State Oregon St. Mary's (Calif.) Temple Oral Roberts Cornell Austin Peay	4-2 12-10 7-6 3-0 93-13 1-0 14-4	1-0 1-3 4-5 0-0 0-0 0-0 never met 1-0 never met 0-0 1-0	3-28-98 (UK 86, SU 85 of) 11-27-98 (UK 56, PITT 68) 3-27-05 (MSU 94, UK 88 2ot) 3-29-03 (MU 83, UK 69) 1-29-00 (UK 60, UM 57) 1-15-08 (MSU 69, UK 64) 12-16-72 (UK 95, OU 68) 12-8-62 (UK 56, TU 52)
Stanford Pittsburgh Michigan State Marquette Miami (Fla.) Mississippi State Oregon St. Mary's (Calif.) Temple Oral Roberts Cornell Austin Peay UT-Arlington	4-2 12-10 7-6 3-0 93-13 1-0 14-4	1-0 1-3 4-5 0-0 0-0 0-0 never met 1-0 never met 0-0 1-0	3-28-98 (UK 86, SU 85 of) 11-27-98 (UK 56, PITT 68) 3-27-05 (MSU 94, UK 88 2ot) 3-29-03 (MU 83, UK 69) 1-29-00 (UK 60, UM 57) 1-15-08 (MSU 69, UK 64) 12-16-72 (UK 95, OU 68) 12-8-62 (UK 56, TU 52)
Stanford Pittsburgh Michigan State Marquette Miami (Fla.) Mississippi State Oregon St. Mary's (Calif.) Temple	4-2 12-10 7-6 3-0 93-13 1-0 14-4	1-0 1-3 4-5 0-0 0-0 0-0 never met 1-0 never met 0-0 1-0	3-28-98 (UK 86, SU 85 ot) 11-27-98 (UK 56, PITT 68) 3-27-05 (MSU 94, UK 88 2ct) 3-29-03 (MU 83, UK 69) 1-29-00 (UK 60, UM 57) 1-15-08 (MSU 69, UK 64) 12-16-72 (UK 95, OU 68) 12-8-62 (UK 56, TU 52) 12-28-66 (CU 92, UK 77) 12-31-03 (UK 61, APSU 53)
Stanford Pittsburgh Michigan State Marquette Miami (Fla.) Mississippi State Oregon St. Mary's (Calif.) Temple O'ral Roberts Cornell Austin Peay UT-Arlington West Region UCLA Duke	4-2 12-10 7-6 3-0 93-13 1-0 14-4 0-1 4-0	1-0 1-3 4-5 0-0 0-0 0-0 never met 1-0 never met 0-0 1-0 never met	3-28-98 (UK 86, SU 85 ot) 11-27-98 (UK 56, PITT 68) 3-27-05 (MSU 94, UK 88 2ot) 3-29-03 (MU 83, UK 69) 1-29-00 (UK 60, UM 57) 1-15-08 (MSU 69, UK 64) 12-16-72 (UK 95, OU 68) 12-8-62 (UK 56, TU 52) 12-28-66 (CU 92, UK 77) 12-31-03 (UK 61, APSU 53) 11-21-06 (UCLA 73, UK 68) 12-18-01 (DU 95, UK 92 ot)
Stanford Pittsburgh Michigan State Marquette Miami (Fla.) Mississippi State Oregon St. Mary's (Calif.) Temple Oral Roberts Cornell Austin Peay UT-Arlington West Region UCLA Duke Xavier	4-2 12-10 7-6 3-0 93-13 1-0 14-4 0-1 4-0 6-4 11-8 37-2	1-0 1-3 4-5 0-0 0-0 0-0 never met 1-0 never met 0-0 1-0 never met	3-28-98 (UK 86, SU 85 ot) 11-27-98 (UK 56, PITT 68) 3-27-05 (MSU 94, UK 88 2ot) 3-29-03 (MU 83, UK 69) 1-29-00 (UK 60, UM 57) 1-15-08 (MSU 69, UK 64) 12-16-72 (UK 95, OU 68) 12-8-62 (UK 56, TU 52) 12-28-66 (CU 92, UK 77) 12-31-03 (UK 61, APSU 53) 11-21-06 (UCLA 73, UK 68) 12-18-01 (DU 95, UK 92 ot) 11-30-68 (UK 115, XU 77)
Stanford Pittsburgh Michigan State Marquette Miami (Fla.) Mississippi State Oregon St. Mary's (Calif.) Temple Oral Roberts Cornell Austin Peay UT-Arlington West Region UCLA Duke Xavier Connecticut	4-2 12-10 7-6 3-0 93-13 1-0 14-4 0-1 4-0	1-0 1-3 4-5 0-0 0-0 0-0 never met 1-0 never met 0-0 1-0 never met	3-28-98 (UK 86, SU 85 ot) 11-27-98 (UK 56, PITT 68) 3-27-05 (MSU 94, UK 88 2ot) 3-29-03 (MU 83, UK 69) 1-29-00 (UK 60, UM 57) 1-15-08 (MSU 69, UK 64) 12-16-72 (UK 95, OU 68) 12-8-62 (UK 56, TU 52) 12-28-66 (CU 92, UK 77) 12-31-03 (UK 61, APSU 53) 11-21-06 (UCLA 73, UK 68) 12-18-01 (DU 95, UK 92 ot)
Stanford Pittsburgh Michigan State Marquette Miami (Fla.) Mississippi State Oregon St. Mary's (Calif.) Temple Oral Roberts Cornell Austin Peay UT-Arlington West Region UCLA Duke Xavier Connecticut Drake	4-2 12-10 7-6 3-0 93-13 1-0 14-4 0-1 4-0 6-4 11-8 37-2 0-1	1-0 1-3 4-5 0-0 0-0 0-0 0-0 never met 1-0 never met 0-0 1-0 never met 1-1 3-2 0-0 0-1 never met	3-28-98 (UK 86, SU 85 ot) 11-27-98 (UK 56, PITT 68) 3-27-05 (MSU 94, UK 88 2ot) 3-29-03 (MU 83, UK 69) 1-29-00 (UK 60, UM 57) 1-15-08 (MSU 69, UK 64) 12-16-72 (UK 95, OU 68) 12-8-62 (UK 56, TU 52) 12-28-66 (CU 92, UK 77) 12-31-03 (UK 61, APSU 53) 11-21-06 (UCLA 73, UK 68) 12-18-01 (DU 95, UK 92 ot) 11-30-68 (UK 115, XU 77) 3-19-06 (UC 87, UK 83)
Stanford Pittsburgh Michigan State Marquette Miami (Fla.) Mississippi State Oregon St. Mary's (Calif.) Temple Oral Roberts Cornell Austin Peay UT-Arlington West Region UCLA Duke Xavier Connecticut Drake Purdue	4-2 12-10 7-6 3-0 93-13 1-0 14-4 0-1 4-0 6-4 11-8 37-2 0-1	1-0 1-3 4-5 0-0 0-0 0-0 never met 1-0 never met 0-0 1-0 never met	3-28-98 (UK 86, SU 85 ot) 11-27-98 (UK 56, PITT 68) 3-27-05 (MSU 94, UK 88 2ot) 3-29-03 (MU 83, UK 69) 1-29-00 (UK 60, UM 57) 1-15-08 (MSU 69, UK 64) 12-16-72 (UK 95, OU 68) 12-8-62 (UK 56, TU 52) 12-28-66 (CU 92, UK 77) 12-31-03 (UK 61, APSU 53) 11-21-06 (UCLA 73, UK 68) 12-18-01 (DU 95, UK 92 ot) 11-30-68 (UK 115, XU 77) 3-19-06 (UC 87, UK 83)
Stanford Pittsburgh Michigan State Marquette Miami (Fla.) Mississippi State Oregon St. Mary's (Calif.) Temple Oral Roberts Cornell Austin Peay UT-Arlington West Region UCLA Duke Xavier Connecticut Drake Purdue West Virginia	4-2 12-10 7-6 3-0 93-13 1-0 14-4 0-1 4-0 6-4 11-8 37-2 0-1 6-2 12-4	1-0 1-3 4-5 0-0 0-0 0-0 0-0 never met 1-0 never met 1-1 3-2 0-0 0-1 never met 0-0 0-1 0-0 0-0	3-28-98 (UK 86, SU 85 ot) 11-27-98 (UK 56, PITT 68) 3-27-05 (MSU 94, UK 88 2ot) 3-29-03 (MU 83, UK 69) 1-29-00 (UK 60, UM 57) 1-15-08 (MSU 69, UK 64) 12-16-72 (UK 95, OU 68) 12-8-62 (UK 56, TU 52) 12-28-66 (CU 92, UK 77) 12-31-03 (UK 61, APSU 53) 11-21-06 (UCLA 73, UK 68) 12-18-01 (DU 95, UK 92 ot) 11-30-68 (UK 115, XU 77) 3-19-06 (UC 87, UK 83) 12-3-97 (UK 89, PU 75) 11-22-05 (UK 80, WVU 66)
Stanford Pittsburgh Michigan State Marquette Miami (Fla.) Mississippi State Oregon St. Mary's (Calif.) Temple Oral Roberts Cornell Austin Peay UT-Arlington West Region UCLA Duke Xavier Connecticut Drake Purdue West Virginia Brigham Young	4-2 12-10 7-6 3-0 93-13 1-0 14-4 0-1 4-0 6-4 11-8 37-2 0-1 6-2 12-4 3-0	1-0 1-3 4-5 0-0 0-0 0-0 0-0 never met 1-0 never met 1-0 1-0 never met 1-1 3-2 0-0 0-1 never met	3-28-98 (UK 86, SU 85 ot) 11-27-98 (UK 56, PITT 68) 3-27-05 (MSU 94, UK 88 2ot) 3-29-03 (MU 83, UK 69) 1-29-00 (UK 60, UM 57) 1-15-08 (MSU 69, UK 64) 12-16-72 (UK 95, OU 68) 12-8-62 (UK 56, TU 52) 12-28-66 (CU 92, UK 77) 12-31-03 (UK 61, APSU 53) 11-21-06 (UCLA 73, UK 68) 12-18-01 (DU 95, UK 92 ot) 11-30-68 (UK 115, XU 77) 3-19-06 (UC 87, UK 83) 12-3-97 (UK 89, PU 75) 11-22-05 (UK 80, WVU 66) 3-17-84 (UK 93, BYU 68)
Stanford Pittsburgh Michigan State Marquette Miami (Fla.) Mississippi State Oregon St. Mary's (Calif.) Temple Oral Roberts Cornell Austin Peay UT-Arlington West Region UCLA Duke Xavier Connecticut Drake Purdue West Virginia Brigham Young Texas A&M	4-2 12-10 7-6 3-0 93-13 1-0 14-4 0-1 4-0 6-4 11-8 37-2 0-1 6-2 12-4 3-0 2-1	1-0 1-3 4-5 0-0 0-0 0-0 0-0 never met 1-0 never met 0-0 1-0 never met 1-1 3-2 0-0 0-1 never met 0-0 1-0 0-0 0-0	3-28-98 (UK 86, SU 85 ot) 11-27-98 (UK 56, PITT 68) 3-27-05 (MSU 94, UK 88 2ot) 3-29-03 (MU 83, UK 69) 1-29-00 (UK 60, UM 57) 1-15-08 (MSU 69, UK 64) 12-16-72 (UK 95, OU 68) 12-8-62 (UK 56, TU 52) 12-28-66 (CU 92, UK 77) 12-31-03 (UK 61, APSU 53) 11-21-06 (UCLA 73, UK 68) 12-18-01 (DU 95, UK 92 ot) 11-30-68 (UK 115, XU 77) 3-19-06 (UC 87, UK 83) 12-3-97 (UK 89, PU 75) 11-22-05 (UK 80, WVU 66) 3-17-84 (UK 93, BYU 68) 12-22-78 (UK 69, TAMU 73)
Stanford Pittsburgh Michigan State Marquette Miami (Fla.) Mississippi State Oregon St. Mary's (Calif.) Temple Oral Roberts Cornell Austin Peay UT-Arlington West Region UCLA Duke Xavier Connecticut Drake Purdue West Virginia Brigham Young Texas A&M Arizona	4-2 12-10 7-6 3-0 93-13 1-0 14-4 0-1 4-0 6-4 11-8 37-2 0-1 6-2 12-4 3-0 2-1 2-3	1-0 1-3 4-5 0-0 0-0 0-0 0-0 never met 1-0 never met 1-1 3-2 0-0 0-1 never met 0-0 0-1 1-0 0-0 0-0	3-28-98 (UK 86, SU 85 ot) 11-27-98 (UK 56, PITT 68) 3-27-05 (MSU 94, UK 88 2ot) 3-29-03 (MU 83, UK 69) 1-29-00 (UK 60, UM 57) 1-15-08 (MSU 69, UK 64) 12-16-72 (UK 95, OU 68) 12-8-62 (UK 56, TU 52) 12-28-66 (CU 92, UK 77) 12-31-03 (UK 61, APSU 53) 11-21-06 (UCLA 73, UK 68) 12-18-01 (DU 95, UK 92 ot) 11-30-68 (UK 115, XU 77) 3-19-06 (UC 87, UK 83) 12-3-97 (UK 89, PU 75) 11-22-05 (UK 80, WVU 66) 3-17-84 (UK 93, BYU 68) 12-22-78 (UK 69, TAMU 73) 11-26-99 (UA 63, UK 51)
Stanford Pittsburgh Michigan State Marquette Miami (Fla.) Mississippi State Oregon St. Mary's (Calif.) Temple Oral Roberts Cornell Austin Peay UT-Arlington West Region UCLA Duke Xavier Connecticut Drake Purdue West Virginia Brigham Young Texas A&M Arizona Baylor	4-2 12-10 7-6 3-0 93-13 1-0 14-4 0-1 4-0 6-4 11-8 37-2 0-1 6-2 12-4 3-0 2-1 2-3 6-0	1-0 1-3 4-5 0-0 0-0 0-0 0-0 never met 1-0 never met 1-1 3-2 0-0 0-1 never met 0-0 0-1 1-0 1-0 1-0 1-0 1-0	3-28-98 (UK 86, SU 85 ot) 11-27-98 (UK 56, PITT 68) 3-27-05 (MSU 94, UK 88 2ot) 3-29-03 (MU 83, UK 69) 1-29-00 (UK 60, UM 57) 1-15-08 (MSU 69, UK 64) 12-16-72 (UK 95, OU 68) 12-8-62 (UK 56, TU 52) 12-28-66 (CU 92, UK 77) 12-31-03 (UK 61, APSU 53) 11-21-06 (UCLA 73, UK 68) 12-18-01 (DU 95, UK 92 ot) 11-30-68 (UK 115, XU 77) 3-19-06 (UC 87, UK 83) 12-397 (UK 89, PU 75) 11-22-05 (UK 80, WVU 66) 3-17-84 (UK 93, BYU 68) 12-22-78 (UK 69, TAMU 73) 11-26-99 (UA 63, UK 51) 12-8-79 (UK 80, BU 46)
Stanford Pittsburgh Michigan State Michigan State Miarquette Miami (Fla.) Mississippi State Oregon St. Mary's (Calif.) Temple Oral Roberts Cornell Austin Peay UT-Arlington West Region UCLA Duke Xavier Connecticut Drake Purdue West Virginia Brigham Young Texas A&M Arizona Baylor Western Kentucky	4-2 12-10 7-6 3-0 93-13 1-0 14-4 0-1 4-0 6-4 11-8 37-2 0-1 6-2 12-4 3-0 2-1 2-3 6-0 3-2	1-0 1-3 4-5 0-0 0-0 0-0 0-0 never met 1-0 never met 1-1 3-2 0-0 0-1 never met 0-0 0-1 1-0 1-0 1-0 1-0 1-0 1-0 1-1	3-28-98 (UK 86, SU 85 ot) 11-27-98 (UK 56, PITT 68) 3-27-05 (MSU 94, UK 88 2ot) 3-29-03 (MU 83, UK 69) 1-29-00 (UK 60, UM 57) 1-15-08 (MSU 69, UK 64) 12-16-72 (UK 95, OU 68) 12-8-62 (UK 56, TU 52) 12-28-66 (CU 92, UK 77) 12-31-03 (UK 61, APSU 53) 11-21-06 (UCLA 73, UK 68) 12-18-01 (DU 95, UK 92 ot) 11-30-68 (UK 115, XU 77) 3-19-06 (UC 87, UK 83) 12-3-97 (UK 89, PU 75) 11-22-05 (UK 80, WVU 66) 3-17-84 (UK 93, BYU 68) 12-28-78 (UK 69, TAMU 73) 11-28-79 (UK 80, BU 46) 11-15-01 (WKU 64, UK 52)
Stanford Pittsburgh Michigan State Marquette Miami (Fla.) Mississippi State Oregon St. Mary's (Calif.) Temple Oral Roberts Cornell Austin Peay UT-Arlington West Region UCLA Duke Xavier Connecticut Drake Purdue West Virginia Brigham Young Texas A&M Arizona Baylor Western Kentucky San Diego	4-2 12-10 7-6 3-0 93-13 1-0 14-4 0-1 4-0 6-4 11-8 37-2 0-1 6-2 12-4 3-0 2-1 2-3 6-0 3-2 0-1	1-0 1-3 4-5 0-0 0-0 0-0 0-0 never met 1-0 never met 1-0 1-1 3-2 0-0 0-1 never met 0-0 1-0 1-0 1-0 1-0 1-0 0-0 1-0 0-1 1-0 0-0 1-0 0-1	3-28-98 (UK 86, SU 85 ot) 11-27-98 (UK 56, PITT 68) 3-27-05 (MSU 94, UK 88 2ot) 3-29-03 (MU 83, UK 69) 1-29-00 (UK 60, UM 57) 1-15-08 (MSU 69, UK 64) 12-16-72 (UK 95, OU 68) 12-8-62 (UK 56, TU 52) 12-28-66 (CU 92, UK 77) 12-31-03 (UK 61, APSU 53) 11-21-06 (UCLA 73, UK 68) 12-18-01 (DU 95, UK 92 ot) 11-30-68 (UK 115, XU 77) 3-19-06 (UC 87, UK 83) 12-39-7 (UK 89, PU 75) 11-22-05 (UK 80, WVU 66) 3-17-84 (UK 93, BYU 68) 12-22-78 (UK 93, TAMU 73) 11-26-79 (UK 80, BU 46) 11-15-01 (WK 80, BU 46) 11-15-01 (WK 80, BU 46) 11-15-01 (WK 80, BU 46)
Stanford Pittsburgh Michigan State Marquette Miami (Fla.) Mississippi State Oregon St. Mary's (Calif.) Temple Oral Roberts Cornell Austin Peay UT-Arlington West Region UCLA Duke Xavier Connecticut Drake Purdue West Virginia Brigham Young Texas A&M Arizona Baylor Western Kentucky	4-2 12-10 7-6 3-0 93-13 1-0 14-4 0-1 4-0 6-4 11-8 37-2 0-1 6-2 12-4 3-0 2-1 2-3 6-0 3-2	1-0 1-3 4-5 0-0 0-0 0-0 0-0 never met 1-0 never met 1-1 3-2 0-0 0-1 never met 0-0 0-1 1-0 1-0 1-0 1-0 1-0 1-0 1-1	3-28-98 (UK 86, SU 85 ot) 11-27-98 (UK 56, PITT 68) 3-27-05 (MSU 94, UK 88 2ot) 3-29-03 (MU 83, UK 69) 1-29-00 (UK 60, UM 57) 1-15-08 (MSU 69, UK 64) 12-16-72 (UK 95, OU 68) 12-8-62 (UK 56, TU 52) 12-28-66 (CU 92, UK 77) 12-31-03 (UK 61, APSU 53) 11-21-06 (UCLA 73, UK 68) 12-18-01 (DU 95, UK 92 ot) 11-30-68 (UK 115, XU 77) 3-19-06 (UC 87, UK 83) 12-3-97 (UK 89, PU 75) 11-22-05 (UK 80, WVU 66) 3-17-84 (UK 93, BYU 68) 12-28-78 (UK 69, TAMU 73) 11-28-79 (UK 80, BU 46) 11-15-01 (WKU 64, UK 52)

	UK SEEDING HISTORY IN NCAA TOURNAMENT																
				UK	NC	AA	Tou	ırna	ame	ent	Sec	ed (Gric	1			
UK	 —							-Орро	onent	Seed							 ⊢
Seed	1	2	3	4	5	6	7	8	9	10	11	12	13	14	15	16	Total
1(9)	2-2	3-1	1-1	3-2	5-0	_	_	5-0	3-1	_	0-1	_	_	_	_	7-0	29-8
2(6)	1-1	_	3-0	_	0-2	3-2	4-1	_	_	2-0	_	_	_	_	6-0	_	19-6
3(3)	0-2	1-0	_	_	_	1-1	_	_	_	1-0	1-0	_	_	2-0	_	_	6-3
4(1)	0-1	_	_	_	_	_	_	_	_	_	_	1-0	1-0	_	_	_	2-1
5(1)	_	_	_	0-1	_	_	_	_	_	_	_	1-0	_	_	_	_	1-1
6(1)	_	_	_	_	_	_	_	_	_	_	0-1	_	_	_	_	_	0-1
7(0)	_	_	_	_	_	_	_	_	_	_	_	_	_	_	_	_	0-0
8(3)	0-2	_	_	_	_	_	_	_	2-1	_	_	_	_	_	_	_	2-3
9(0)	_	_	_	_	_	_	_	_	_	_	_	_	_	_	_	_	0-0
10(0)	_	_	_	_	_	_	_	_	_	_	_	_	_	_	_	_	0-0
11(0)	_	_	_	_	_	_	_	_	_	_	_	_	_	_	_	_	0-0
12(1)	0-1	-	-	1-0	1-0	-	-	_	-	-	-	-	-	_	-	-	2-1

0(1)											0 1						0 1
7(0)	_	_	_	_	_	_	_	_	_	_	_	_	_	_	_	_	0-0
8(3)	0-2	_	_	_	_	_	_	_	2-1	_	_	_	_	_	_	_	2-3
9(0)	_	_	_	_	_	_	_	_	_	_	_	_	_	_	_	_	0-0
10(0)	_	_	_	_	_	_	_	_	_	_	_	_	_	_	_	_	0-0
11(0)	_	_	_	_	_	_	_	_	_	_	_	_	_	_	_	_	0-0
12(1)	0-1	-	-	1-0	1-0	_	-	_	_	-	-	_	-	-	_	_	2-1
				- 1	IV I	INI N	IC A	Λ-	ΓΟΙ	IDA	1 / 1	AE N	ıT				
					ואנ	IIN I	NCF	.	100	ואנ	MAIN	IIEN	4 I				
TOL	RN	AM E	INT	AP	PEA	RA	NCE	5	T	DUI	RNA	ME	NT	WI	15		
1. 49	, Kent	tucky,	1942	-2008	}				1. 98, Kentucky, 1942-2007								
2. 40	, North	h Caro	olina, '	1941-	2008				2.	92, 1	North	Carol	ina, 1	941-20	007		
3. 40	, UCL	A, 195	50-200	08					3.	89,	UCLA	, 1950)-2006	6			
4. 37	, Kans	sas, 19	940-20	800					4.	85, 1	Duke,	1955	-2007				
5. 35	, India	ına, 19	940-20	800					5. 76, Kansas, 1940-2006								
TOL		A B/II	ENIT	· (= /		=			_		DEN	TC		ECI			oine
						3			CURRENT CONSECUTIVE BIDS							בעונ	
	1, Ker		•			,			 24, Arizona, 1985-2008 19, Kansas, 1990-2008 								
	0, Nor				-2007					,		,					
	1, UC	,										•	1992-				
	3, Duk	,								4. 13, Duke, 1996-2008							
5. 11	2, Kar	isas, ′	1940-2	2007					5.	11, I	Michig	an St	ate, 1	998-2	800		

FIRST & SECOND ROUND SCHEDULE

Interviews		Practices	
11:20-11:50 a.m.		Noon-12:40 p.m.	
12:05-12:35 p.m.		12:45-1:25 p.m.	Cornell
12:50-1:20 p.m.	Marquette	1:30-2:10 p.m.	Marquette
1:35-2:05 p.m.	Stanford	2:15-2:55 p.m.	Stanford
3:45-4:15 p.m.	BYU	4:25-5:05 p.m.	BYU
4:30-5:00 p.m.	UCLA	5:10-5:50 p.m.	UCLA
5:15-5:45 p.m.	Texas A&M	5:55-6:35 p.m.	Texas A&M
6:00-6:30 p.m.	Mississippi Valley St.	6:40-7:20 p.m.	Mississippi Valley St
Thursday, M			
11:30 a.m.	Marquette vs. Kentucl	ky	
30 minutes after			
4:25 p.m.	BYU vs. Texas A&M		
30 minutes after	UCLA vs. Mississippi V	alley State	
Friday, Marc	-h 21		
Practices Closed			
1:35-2:15 p.m.	Game 1 winner news co	onference	
2:15-2:55 p.m.	Game 2 winner news co	onference	
3:10-3:50 p.m.	Game 3 winner news co	onference	
3:50-4:30 p.m.	Game 4 winner news co	onference	
Saturday, N	March 22		
3:45 p.m.	TBA		
6:15 p.m.	TBA		
0. 10 p.111.			

UK NCAA TEAM SINGLE-GAME RECORDS

Most Points

- 113. Mount Saint Mary's (1995, 1st Round)
- 110, San Jose State (1996, 1st Round)
- 109, Notre Dame (1970, Sweet 16)
- 106, Florida State (1993, Elite 8)
- 106, Iowa State (1992, 2nd Round)
- 106, Austin Peay (1973, Sweet 16) [OT]

by Opponent

- 107 by Western Kentucky (1971, Sweet 16)
- 106 by Jacksonville (1970. Elite 8)
- 104 by Duke (1992, Elite 8) [OT]

Fewest Points

- 28, Dartmouth (1942 (Elite 8)
- 37, Ohio State (1945, Sweet 16)
- 40. Georgetown (1984, Final Four)
- 44, Middle Tennessee (1982, 1st Round)
- 46, Oklahoma State (1949, Championship)

by Opponent

- 36, Oklahoma State (1949, Championship)
- 40, Miami, Ohio (1999, Sweet 16)
- 42, Baylor (1948, Championship)

Field Goals

- 50, Austin Peay (1973, Sweet 16)
- 43, Notre Dame (1970, Sweet 16)
- 43, Marquette (1968, Sweet 16)
- 43, Marquette (1959, Reg. Cons.)
- 42, San Jose State (1996, 1st Round)

by Opponent

- 46 by Austin Peay (1973, Sweet 16)
- 42 by Western Kentucky (1971, Sweet 16)

Field Goal Attempts

- 99, Miami, Ohio (1958, Sweet 16)
- 97, Austin Peay (1973, Sweet 16)
- 89, Jacksonville (1970, Elite 8)
- 86, UCLA (1975, Championship)
- 84, Loyola (1964, Reg. Cons.)

by Opponent

- 99 by Austin Peay (1973, Sweet 16)
- 87 by Michigan State (1957, Elite 8)
- 85 by Michigan (1966, Elite 8)

Highest Field Goal Percentage

- .667, Southern (1988, 1st Round) [38-of-57]
- .621, Miami, Ohio (1978, Sweet 16) [41-of-66]
- .619, Wake Forest (1993, Sweet 16) [39-of-63]
- .615, Utah (2005, Sweet 16) [24-of-39]
- .615, IUPUI (2003, 1st Round) [40-of-65]

by Opponent

- .660 by Ohio State (1987, 1st Round) [33-of-50] .654 by Duke (1992, Elite 8) [34-of-52]
- .605 by North Carolina (1977, Elite 8) [23-of-38]

Lowest Field Goal Percentage

- .245, Georgetown (1984, Final Four) [13-of-53]
- .280, North Carolina (1995, Elite 8) [21-of-75]
- .302, Temple (1958, Final Four) [19-of-63]
- .311, UAB (2006, 1st Round) [19-of-61]
- .316, Marquette (1994, 2nd Round) [24-of-76]

by Opponent

- .282 by Notre Dame (1958, Elite 8) [22-of-78]
- .291 by UCLA (1998, Sweet 16) [23-of-79]
- .308 by Saint Louis (1998, 2nd Round) [20-of-65]

3-Point Field Goals

- 16, Wake Forest (1993, Sweet 16)
- 13, Iowa (2001, 2nd Round)
- 13, Mount Saint Mary's (1995, 1st Round)
- 12, Syracuse (1996, Championship)

12, Duke (1992, Elite 8)

by Opponent

- 13 by Arizona State (1995, Sweet 16)
- 12 by Kansas (1999, 2nd Round)

3-Point Field Goal Attempts

- 38, Marquette (1994, 2nd Round)
- 36, North Carolina (1995, Elite 8)
- 30, Arizona (1997, Championship)
- 28. Florida A&M (2004, 1st Round)
- 27, Syracuse (1996, Championship)
- 27, Old Dominion (1992, 1st Round)

by Opponent

- 32 by St. Bonaventure (2000, 1st Round)
- 31 by Kansas (1999, 2nd Round)
- 30 by Florida A&M (2004, 1st Round)
- 30 by New Mexico State (1999, 1st Round)

3-Point Field Goal Percentage (min. 10 attempts)

- .667, Wake Forest (1993, Sweet 16) [16-of-24]
- .636, Wake Forest (1996, Elite 8) [7-of-11]
- .583, Cincinnati (2005, 2nd Round) [7-of-12]
- .571, New Mexico State (1999, 1st Round) [8-of-14]
- .545, Duke (1992, Elite 8) [12-of-22]

by Opponent

- .625 by Kansas (2007, 2nd Round) [10-of-16]
- .571 by USC (2001, Sweet 16) [8-of-14]
- .556 by Holy Cross (2001, Sweet 16) [10-of-18]

Free Throws

- 33. Tennessee State (1994, 1st Round)
- 30, Washington (1985, 1st Round)
- 30, Ohio State (1961, Elite 8)
- 30, Pittsburgh (1957, Sweet 16)
- 29, Marguette (1972, Sweet 16)

by Opponent

- 38 by Loyola (1964, Reg. Cons.)
- 34 by Arizona (1997, Championship)
- 34 by Iowa State (1992, 2nd Round)

Free Throws Attempted

- 48, Tennessee State (1994, 1st Round)
- 41, Pittsburgh (1957, Sweet 16)
- 40. Washington (1985, 1st Round)
- 39, Ohio State (1961, Elite 8)
- 38, Syracuse (1975, Final Four)

by Opponent

- 44 by Loyola (1964, Reg. Cons.)
- 41 by Arizona (1997, Championship)
- 40 by UAB (1981, 2nd Round)

Free Throw Percentage (min. 10 attempts)

- 1.000, Utah (2003, Sweet 16) [18-of-18]
- .944, Connecticut (2006, 2nd Round) [17-of-18]
- .900, Dayton (1966, Sweet 16) [18-of-20]
- .889, Duke (1980, Sweet 16) [16-of-18]
- .889, Michigan State (1978, Elite 8) [16-of-18]
- .889, North Carolina (1977, Elite 8) [16-of-18]

by Opponent

- 1.000 by Villanova (1988, Sweet 16) [17-of-17] .917 by Utah (1997, Elite 8) [11-of-12]
- .917 by North Carolina (1977, Elite 8) [33-of-36]

Rebound Margin

- +26, Florida State (1993, Sweet 16)
- +23, Florida State (1980, 2nd Round)
- +20, Davidson (1986, 1st Round)
- +19, Miami, Ohio (1999, Sweet 16)
- +19, Notre Dame (1958, Elite 8)

by Opponent

- +25 by Marquette (1971, Reg. Cons.)
- +24 by Ohio State (1961, Elite 8)
- +15 by Utah (1998, Championship)

Assists

- 35, San Jose State (1996, 1st Round)
- 33, Mount St. Mary's (1995, 1st Round)
- 27, Arizona State (1995, Sweet 16)
- 26, Iowa State (1992, 2nd Round)

by Opponent

- 23 by Duke (1992, Elite 8)
- 23 by UCLA (1975, Championship)
- 21 by Marquette (2003, Elite 8)

Most Turnovers

- 25, Southern (1988, 1st Round)
- 23, Florida State (1978, 1st Round)
- 21, Syracuse (2000, 2nd Round)
- 20, Florida State (1993, Elite 8)
- 20, Louisville (1984, Sweet 16)

by Opponent

- 30 by Old Dominion (1992, 1st Round)
- 28 by Tennessee State (1994, 1st Round)
- 26 by Minnesota (1997, Final Four)
- 26 by San Jose State (1996, 1st Round)

Fewest Turnovers

- 6, Stanford (1998, Final Four)
- 6, Utah (1996, Sweet 16)
- 7, Tulsa (2002, 2nd Round)
- 7, Middle Tennessee (1982, 1st Round) 8, UAB (2006, 1st Round)
- 8, Rider (1993, 1st Round)

- by Opponent
- 4 by Florida State (1978, 1st Round)
- 5 by St. John's (1995, Sweet 16) 6 by Duke (1998, Elite 8)

Blocks

- 14, UCLA (1998, Sweet 16)
- 11, South Carolina State (1998, 1st Round)
- 11, Montana (1997, 1st Round)
- 9, Saint Louis (1998, 2nd Round) 9, Mount St. Mary's (1995, 1st Round)

9, Rider (1993, 1st Round)

- by Opponent
- 9 by Florida State (1978, 1st Round)
- 8 by Massachusetts (1996, Final Four) 8 by Middle Tennessee (1982, 1st Round)

- Steals
- 17, San Jose State (1996, 1st Round)
- 17, Tennessee State (1994, 1st Round) 16, Margutte (1994, 2nd Round)
- 16, Old Dominion (1992, 1st Round) 14, Minnesota (1997, Final Four)

14, Montana (1997, 1st Round)

- by Opponent
- 13 by Florida A&M (2004, 1st Round)
- 11 by USC (2001, Sweet 16) 11 by Louisville (1983, Elite 8)

Winning Margin

- +46. Mount St. Mary's. 1995 (1st Round) [113-67] +44, Rider, 1993 (1st Round) [96-52]
- +38, Montana, 1997 (1st Round) [92-54] +38, San Jose State, 1996 (1st Round) [110-72]
- +34, Wake Forest, 1993 (Sweet 16) [103-69]
- +33, Notre Dame, 1958 (Elite 8) [89-56]
- The Greatest Tradition in the History of College Basketball

UK NCAA INDIVIDUAL SINGLE-GAME RECORDS

Points

- 44, Dan Issel vs. Notre Dame (1970, Sweet 16)
- 41, Tayshaun Prince vs. Tulsa (2002, 2nd Round)
- 41, Jack Givens vs. Duke (1978, Finals)
- 36, Dan Issel vs. Miami, Ohio (1969, Reg. Cons.)
- 36, Dan Issel vs. Marquette (1968, Sweet 16)

by Opponent

- 52 by Austin Carr, Notre Dame (1970, Sweet 16)
- 36 by Henry Finkel, Dayton (1966, Sweet 16)
- 35 by Jim McDaniels, Western Kentucky (1971, Sweet 16)
- 34 by Carl Cain, Iowa (1956, Elite 8)
- 33 by Kent Benson, Indiana (1975, Elite 8)
- 33 by Jerry Lucas, Ohio State (1962, Elite 8)
- 33 by Jerry Lucas, Ohio State (1961, Elite 8)

Field Goals

- 18. Jack Givens vs. Duke (1978 Championship) [27 att.]
- 17, Dan Issel vs. Notre Dame (1970 Sweet 16) [28 att.]
- 15, Jim Andrews vs. Austin Peay (1973 Sweet 16) [19 att.]
- 14, Tayshaun Prince vs. Tulsa (2002 2nd Round) [21 att.]
- 14, Dan Issel vs. Marquette (1968 Sweet 16) [18 att.]
- 14, Louie Dampier vs. Dayton (1966 Sweet 16) [23 att.]
- 14, Bob Burrow vs. Wayne State (1956 Sweet 16)

by Opponent

22 by Austin Carr, Notre Dame (1970, 1st Round) [35 att.] 15 by Henry Finkel, Dayton (1966, Sweet 16) [26 att.]

Fields Goal Attempts

- 30, Kevin Grevey vs. UCLA (1975 Championship)
- 29, Bill Spivey vs. Kansas State (1951 Championship)
- 28, Dan Issel vs. Notre Dame (1970 Sweet 16)
- 27, Jack Givens vs. Duke (1978 Championship)
- 27, Pat Riley vs. Michigan (1966 Elite 8)
- 27, Cotton Nash vs. Loyola (1964 Reg. Cons.)

by Opponent

- 35 by Austin Carr, Notre Dame (1970, 1st Round)
- 32 by Elgin Baylor, Seattle (1958, National Championship)
- 31 by James Williams, Austin Peay (1973, Sweet 16)
- 29 by Don Hennon, Pittsburgh (1957, Sweet 16) 26 by Ron Carter, VMI (1977, Sweet 16)
- 26 by Henry Finkel, Dayton (1966, Sweet 16) 26 by Bob Brown, Louisville (1951, 1st Round)

Field Goal Percentage (min. 8 attempts)

- 1.000, Kenny Walker vs. Western Kentucky (1986, 2nd Round) [11-for-11]
- .909, Travis Ford vs. Wake Forest (1993, Sweet 16)
- .867, Truman Claytor vs. VMI (1977, Sweet 16) [13-of-15] .846, Mike Phillips vs. Miami, Ohio (1978, Sweet 16)
- .818, Marquis Estill vs. Iowa (2001, 2nd Round) [9-of-11] by Opponent
- 1.000 by Christian Laettner, Duke (1992, Elite 8) [10-of-10] .900 by Ben Caton, Utah (1996, Sweet 16) [9-of-10]
- .875 by Ric Cobb. Margutte (1969, Sweet 16) [7-of-8] .818 by Randy Ayers, Miami, Ohio (1978, Sweet 16) [9-of-11]
- .800 by Rayshard Allen, Tulane (1995, 2nd Round) [12-of-15]
- .800 by Mickey Dillard, Florida State (1978, 1st Round) [8-of-10]

3-Point Field Goals

- 7, Tony Delk vs. Syracuse (1996 Championship)
- 6, Tayshaun Prince vs. Tulsa (2002 2nd Round)
- 6, Tayshaun Prince vs. Iowa (2001 2nd Round)
- 5, 10 players

by Opponent

- 6 by David Bluthenthal, USC (2001, Sweet 16)
- 6 by Dean Oliver, Iowa (2001, 2nd Round)
- 6 by Jeff Boschee, Kansas (1999, 2nd Round)
- 6 by Tyler Brown, South Carolina State (1998, 1st Round)

3-Point Field Goals Attempts

- 14, Tony Delk vs. North Carolina (1995 Elite 8)
- 12, Scott Padgett vs. Arizona (1997 Championship)
- 12, Tony Delk vs. Syracuse (1996 Championship) 12, Tony Delk vs. Marquette (1994 2nd Round)
- 9, six players

by Opponent

18 by Jeff Boschee, Kansas (1999, 2nd Round)

3-Point Field Goal Percentage (min. 5 attempts)

- 1.000, Jamal Mashburn vs. Wake Forest (1993, Sweet 16)
- .833, Cameron Mills vs. St. Joseph's (1997, Sweet 16) [5-of-6]
- .833, Travis Ford vs. Wake Forest (1993, Sweet 16) [5-of-6]
- .800, John Pelphrey vs. Iowa State (1992, 2nd Round) [4-of-5]
- .750, Tayshaun Prince vs. Tulsa (2002, 2nd Round) [6-of-8]
- .750, Tayshaun Prince vs. Iowa (2001, 2nd Round) [6-of-8]

by Opponent

.857 by Brandon Rush, Kansas (2007, 2nd Round) [6-of-7] .714 by Kirk Penney, Wisconsin (2003, Sweet 16) [5-of-7] .667 by five players

Free Throws

- 17, Roger Newman vs. Ohio State (1961 Elite 8)
- 14, Randolph Morris vs. Kansas (2007, 2nd Round)
- 13, Scott Padgett vs. Kansas (1999 2nd Round)
- 13, Rodrick Rhodes vs. Tennessee St. (1994 1st Round)
- 13, Ed Davender vs. Maryland (1988 2nd Round)
- 13, Kenny Walker vs. Washington (1985 1st Round)

by Opponent

- 16 by John Riser, Pittsburgh (1957, Sweet 16)
- 15 by Ron Bayless, Iowa State (1992, 2nd Round)
- 14 by Miles Simon, Arizona (1997 Championship)
- 14 by Dean Meminger, Marquette (1971, Regional Cons.)
- 14 by Jim Coleman, Loyola (1964, Elite 8)

Free Throw Attempts

- 22, Roger Newman vs. Ohio State (1961 Elite 8)
- 19, Rodrick Rhodes vs. Tennessee St. (1994 1st Round)
- 17, Scott Padgett vs. Kansas (1999 2nd Round)
- 16, Randolph Morris vs. Kansas (2007, 2nd Round)
- 15, three players

by Opponent

- 18 by Robert Kendrick, Wayne State (1956 Sweet 16)
- 17 by Miles Simon, Arizona (1997 Championship)
- 17 by Dean Meminger, Marguette (1971, Regional Consl.)
- 17 by Jim Coleman, Loyola (1964, Elite 8)
- 17 by John Riser, Pittsburgh (1957, Sweet 16)

Free Throw Percentage (min. 8 attempts)

- 1.000, Dan Issel vs. Miami, Ohio (1969, Reg. Cons.) [12-of-12]
- 1.000, Bobby Perry vs. UAB (2006, 1st Round) [10-of-10] 1.000, Mike Casey vs. Marguette (1969, Sweet 16)
- 1.000, Cliff Hawkins vs. Utah (2003, 2nd Round) [8-of-8]
- 1.000, Nazr Mohammed vs. S. Carolina St.
- (1998, 1st Round) [8-of-8]
- 1.000, Derek Anderson vs. Utah (1996, Sweet 16) [8-of-8]
- 1.000, Travis Ford vs. Tennessee State (1994, 1st Round)

1.000, Adrian Smith vs. Notre Dame (1958, Elite 8) [8-of-8]

by Opponent

1.000 by Jim McDaniels, Western Kentucky (1971 Sweet 16) [11-of-11]

1.000 by Christian Laettner, Duke (1992 Elite 8) [10-of-10] 1.000 by Justin Thigpen, Iowa State (1992, 2nd round) [9-of-9]

1,000 by Arthur Lee, Stanford (1998 Championship) [9-of-9]

1.000 by Otto Petty, Florida State (1972, Elite 8) [9-of-9] 1.000 by Cazzie Russell, Michigan (1966 Elite 8) [9-of-9] 1.000 by Marc Jackson, Utah (2003, 2nd Round) [8-of-8] 1.000 by Oliver Robinson, UAB (1981, 2nd Round) [8-of-8] 1.000 by Mike Gminski, Duke (1978, Championship)

1.000 by Steve Krafcisin, North Carolina (1977, Sweet 16) [8-of-8]

Rebounds

- 21, Bill Spivey vs. Kansas State (1951, Finals)
- 16, Jim Andrews vs. Marquette (1972, Sweet 16)
- 16, Dan Issel vs. Marquette (1968, Sweet 16)
- 16, Bill Lickert vs. Morehead State (1961, Sweet 16)
- 16, Johnny Cox vs. Seattle (1958, Finals)
- 16, Ed Beck vs. Michigan State (1957, Elite 8)
- 16, Bill Spivey vs. Illinois (1951, Final Four)

by Opponent

- 30 by Jerry Lucas, Ohio State (1961, Elite 8)
- 23 by Kent Benson, Indiana (1975, Elite 8)
- 20 by Artis Gilmore, Jacksonville (1970, Elite 8)
- 19 by Elgin Baylor, Seattle (1958, National Championship)
- 18 by Caswell Cyrus, St. Bonaventure (2000, 1st Round)
- 18 by Howard Jackson, Austin Peay (1973, Sweet 16)
- 18 by Les Hunter, Loyola (1964, Regional Consolation) 18 by Johnny Green, Michigan State (1957, Sweet 16)
- 18 by Bob Lochmuller, Louisville (1951, 1st Round)

Assists

14, Dicky Beal vs. BYU (1984, 2nd Round)

9, seven players

by Opponent 14 by Andre McCarter, UCLA (1975, National Champi-

onship)

12 by Edgar Padilla, Massachusetts (1996, Final Four) 11 by Dwayne Wade, Marquette (2003, Elite 8)

11 by Mateen Cleaves, Michigan State (1999, Elite 8)

11 by Bruce Douglass, Illinois (1984, Elite 8)

Blocks

- 6, Jamaal Magloire vs. UCLA (1998, Sweet 16)
- 6, Nazr Mohammed vs. UCLA (1998, Sweet 16)
- 4, Jamaal Magloire vs. Saint Louis (1998, 2nd Round)
- 4, Jamaal Magloire vs. Montana (1997, 1st Round)
- 4, Mark Pope vs. San Jose State (1996, 1st Round)
- 4, Andre Riddick vs. Rider (1993, 1st Round) 4, Melvin Turpin vs. Middle Tennessee State (1982, 1st Round)

6, Anthony Epps vs. San Jose State (1996, 1st Round)

6, Antoine Walker vs. San Jose State (1996, 1st Round)

6, Dicky Beal vs. Louisville (1984, Sweet 16)

5, eight tied

NCAA TOURNAMENT HISTORY

- UK is 39-9 in tournament openers and has won its last 17 first-round games. The Cats last firstround loss was in 1987, when it lost to 9th-seeded Ohio State as a No. 8 seed.
- · Kentucky has earned an 11-5 record in the second round since 1992.
- Since 1992, UK is 81-21 (.794) in postseason play (SEC and NCAA).
- · The SEC landed six teams in this year's tournament including Arkansas, Georgia, Kentucky, Mississippi State, Tennessee and Vanderbilt. That ties with the Pac 10 and Big 12 for second-most behind the Big East's eight teams.
- · The Wildcats are facing a Big East foe in the first round of the NCAA Tournament for the second-straight season. Kentucky defeated Villanova last year 67-58.
- UK is playing a Big East opponent for the fourth-straight year in the NCAA Tournament. The Wildcats defeated Cincinnati in the second round of the 2005 NCAA Tournament; lost to UConn in the second round of the 2006 tournament; and defeated Villanova in the first round of the 2007 tournament.

KENTUCKY-MARQUETTE NO STRANGERS

The nine meetings between Kentucky-Marquette in the NCAA Tournament makes it the most common series in NCAA Tournament his-

Although UK leads the all-time series, 7-6, Marquette owns a 4-5 advantage in head-to-head NCAA Tournament play.

MOST-PL	AYED	NCAA	MATCH-UPS

	Match-Up	Times Faced
1.	Kentucky vs Marquette	9
2.	San Francisco vs UCLA	7
3.	Kentucky vs Utah	6
4.	Kentucky vs. Duke	5
	Kentucky vs Ohio State	5
	Duke vs Kansas	5
	Kansas vs UCLA	5
	Connecticut vs Duke	5
	Indiana vs LSU	5
	Louisville vs UCLA	5

PERFECT IN THE FIRST ROUND

UK and UConn are the only two teams since 1990 with at least five tourney appearances that are unbeaten in the First Round of action. Kentucky is 16-0 in the NCAA First Round since 1990 and UConn is a spotless 14-0 over that same span. Other records for notable schools in the first round since 1990 are: North Carolina (15-1), Duke (15-2), Kansas (16-2), Arizona (12-6), Michigan State (11-4) and Texas (12-4).

Kentucky has advanced into the second round of every NCAA Tournament since 1992 (16straight first-round wins).

CURRENT CATS IN THE NCAA TOURNEY

Nine current Cats have seen action in the NCAA Tournament, led by seniors Ramel Bradley and Joe Crawford, who have participated in eight games apiece.

Bradley has started twice while averaging 16.5 minutes. He's averaging 4.3 ppg while shooting (12-14) 86 percent from the free throw line.

Crawford has been in the starting line-up four times averaging 19.3 minutes, while averaging 4.6

Sophomores Mark Coury, Ramon Harris, Derrick Jasper, Jodie Meeks, Dwight Perry, Michael Porter and Perry Stevenson all saw time in last season's tournament.

SCOUTING MARQUETTE

Marquette, located in Milwaukee, Wisc., (470 miles north of Lexington) is a member of the Big East Conference.

The Golden Eagles have four players averaging double-digits, led by junior guard Jerel McNeal

Sophomore forward Lazar Hayward leads the team in rebounding, averaging 6.5 rpg, 20th in

Tom Crean is in his ninth season as a head coach and has spent them all at Marquette, where he has posted a 189-95 (.665) record. Crean has led the Golden Eagles to four NCAA Tournaments, including a a trip to the 2003 Final Four.

SERIES HISTORY

Kentucky owns a 7-6 record against Marquette, with nine of the meetings coming in the NCAA Tournament, including seven straight and nine of the last 11.

The Dwyane Wade-led Golden Eagles eliminated the No. 1 seed Wildcats in the 2003 Elite Eight. Wade posted a triple-double (29 points, 11 rebounds, 11 assists) against the Wildcats to carry Marquette to the Final Four.

The two schools have not met in the regular season since 1961 in Chicago.

Of the 13 previous meetings, only four have been played in either school's home town.

KENTUCKY-MARQUETTE CONNECTIONS

- Marquette assistant coach Buzz Williams served as an assistant coach and recruiting coordinator at Texas A&M for two seasons (2005, 2006) under current UK head coach Billy Gillispie.
- Kentucky's Ramel Bradley and Marquette's Dwight Burke each hail from Brooklyn, N.Y. Bradley attended Manhattan's Park West High School before transferring to IMG Academy (Fla.) for his final year. Burke attended St. Benedict's Prep in New Jersey.

CATS RETURN TO SUNNY CALIFORNIA

Kentucky is 5-3 all-time in California, including a 2-2 record in the Los Angeles area and 1-1 in Anaheim's Honda Center.

The Honda Center saw the Wildcats defeat UCLA, 52-50, in the Dec. 2003 at the John Wooden Classic. UK lost to the Bruins, 82-81, at the same event in Dec. 1994.

UK VS. THE BIG EAST

Kentucky is 162-67 against schools comprising the Big East. The majority of UK's games against

2007-08 SEC STANDINGS

EASTERN DIVISION				
Team	SEC	Pct.	GB	All
Tennessee#!	14-2	.875		29-4
KENTUCKY	12-4	.750	2.0	18-12
Vanderbilt	10-6	.625	4.0	26-7
Florida	8-8	.500	6.0	21-11
South Carolina	5-11	.313	9.0	14-18
Georgia%	4-12	.250	10.0	17-16
#-SEC Champion;	!-SEC East	Champio	on;	

%-SEC Tournament Champion

WESTERN DIVISION

Team	SEC	Pct.	GB	All
Mississippi State@	12-4	.750		22-10
Arkansas	9-7	.563	3.0	22-11
Ole Miss	7-9	.438	5.0	21-10
LSU	6-10	.438	6.0	13-18
Alabama	5-11	.313	7.0	17-16
Auburn	4-12	.250	8.0	14-16

^{@-}SEC West Champion

SEC SCHEDULE/RESULTS

2008 SEC TOURNAMENT (Atlanta, Ga) MARCH 13 (THURSDAY)

Gm 1: S. Carolina (E5) 77, LSU (W4) 73 Gm 2: Vanderbilt (E3) 93, Auburn (W6) 82 Gm 3: Alabama (W5) 80, Florida (E4) 69 Gm 4: Georgia (E6) 97 vs. Ole Miss (W3) 95 (ot)

MARCH 14 (FRIDAY)

Gm 5: Tennessee (E1) 89, South Carolina 87 Gm 6: Arkansas (W2) 81, Vanderbilt 75 Gm 7: Miss. St. (W1) 69, Alabama 67 (ot)

MARCH 15 (SATURDAY)

Gm 8: Georgia 60, Kentucky (E2) 56 (ot) Gm 9: Arkansas 92, Tennessee 91 Gm 10: Georgia 64, Mississippi State 60

MARCH 16 (SUNDAY)

Gm 11: Georgia 66, Arkansas 57

2008 NCAA TOURNAMENT **MARCH 20 (THURSDAY)**

Washington D.C. 12:20 p.m. ET No. 14 Georgia vs. No. 3 Xavier Anaheim, Calif. No. 11 Kentucky vs. No. 6 Marquette 2:30 p.m. ET

MARCH 21 (FRIDAY)

Birmingham, Ala.

No. 2 Tennessee vs. No. 15 American 12:15 p.m. ET Tampa, Fla. No. 4 Vanderbilt vs. No. 13 Siena 7:20 p.m. ET Little Rock, Ark. No. 8 Mississippi State vs. No. 9 Oregon 7:25 p.m. ET

Raleigh, N.C.

No. 9 Arkansas vs. No. 8 Indiana approx. 9:40 p.m. ET

the Big East have come against Notre Dame, against whom the Cats are 41-17 (.707). The Wildcats are playing their second Big East opponent this season. UK dropped an 89-75 decision to Louisville earlier this year.

UK posted a 3-0 record against the Big East last year, collecting wins over Depaul, Louisville and Villanova.

GILLISPIE NAMED SEC COACH OF THE YEAR

UK head coach Billy Gillispie was named the SEC Co-Coach of the Year, along with Tennessee's Bruce Pearl, by league coaches. He was also given the honor by Rivals.com.

The Gillispie-led Wildcats overcame numerous injuries to tie for the SEC's second-best league record (12-4) and second-place in the SEC East.

It is fifth-straight year Gillispie has been named his league's conference coach of the year. In 2004, he was the WAC Coach of the Year honor at UTEP. He then won similar recognition by either coaches or a media outlet for each of the three seasons he was at Texas A&M.

It is the 15th time that a Kentucky coach received the league's coach of the year honor as voted on by SEC coaches.

PATTERSON IS SEC FRESHMAN OF THE YEAR

Patrick Patterson, along with Florida's Nick Calathes, was named the SEC's Co-Freshman of the Year by league coaches, despite missing the final three conference games with a stress fracture in his left foot. He was also given the honor outright by Rivals.com

Patterson finished the regular season as one of two freshmen to rank in the SEC's top 10 in both scoring (8th) and rebounding (7th), and is one of two players in the league's top 10 in points, rebounds, field goal percentage (5th) and free throw percentage (9th).

It marks the first time that a Wildcat has been named the league's freshman of the year.

WILDCATS RECEIVE SEC HONORS

Ramel Bradley, Joe Crawford and Patrick Patterson were all named All-SEC by league coaches.

Bradley was a first team All-SEC selection, while Crawford and Patterson were both second team selections.

Patterson was also voted to the SEC All-Freshman team, while Bradley was named to the SEC All-Defensive team.

STEVENSON FILLING IN NICELY

Sophomore Perry Stevenson has filled in nicely for the Wildcats in the low post since freshman Patrick Patterson was sidelined for the season with a stress fracture in his left foot.

In the four games since Patterson's departure, Stevenson is averaging 9.3 points, 10.0 rebounds, 2.5 blocks and 35.8 minutes.

MARCH MADNESS

The Wildcats enjoy seeing the month of March come around as they have rolled up a 276-106 (.723) record in the third month of the year. The

Cats are 59-15 (.797) at home, 27-22 (.551) on the road and, most importantly, 191-70 (.732) at neutral sites.

CATS CLOSE OUT SEASON ON A RUN

Kentucky's 11-2 record in the final 13 games of the regular season has been surpassed only twice since the league split in 1992. In the 1996 and 2003 seasons, UK finished with a perfect 16-0 conference record.

RECORD IN FINAL 13 SEC GAMES

(SINCE 1992)			
Year	Final 13	SEC	NCAA
2002-03	13-0	Champs	Elite 8
1995-96	13-0	Finals	Champs
2007-08	11-2	Quarters	_
2004-05	11-2	Finals	Elite 8
2003-04	11-2	Champs	2nd Rd
1997-98	11-2	Champs	Champs
1996-97	11-2	Champs	Finals
1994-95	11-2	Champs	Elite 8
1992-93	11-2	Champs	Final Four
1999-00	10-3	Quarters	2nd Rd
1993-94	10-3	Champs	2nd Rd
2001-02	9-4	Quarters	Sweet 16
2000-01	9-4	Champs	Sweet 16
1991-92	9-4	Champs	Elite 8
2005-06	8-5	Semis	2nd Rd
1998-99	8-5	Champs	Elite 8
2006-07	6-7	Quarters	2nd Rd

DEFENSIVE INTENSITY

In two of its last three regular season games, the UK defense held two of the SEC's most prolific scorers (UT's Chris Lofton and USC's Devan Downey) to just 23 points, an average of 11.5 ppg. The Wildcats held Downey to nine points, 10 points below his average.

NO QUIT IN THESE CATS

Kentucky has shown an ability to bounce back following a loss. UK is 7-4 in games following a loss.

The Cats' Feb. 12 loss at Vanderbilt was its worst SEC loss ever. However, UK managed to rebound for a 67-63 win at LSU four days later.

On March 2, in their first game with out Patrick Patterson, the Cats dropped a 63-60 game at No. 1 Tennessee. Three days later, UK picked up another road win, 71-63, at South Carolina.

PATTERSON NAMED ALL-DISTRICT

Freshman Patrick Patterson has been named second-team NABC District 7.

Patterson is now eligible for the State Farm Division I All-America teams to be announced on Saturday, April 5, at the 2008 NABC Convention in San Antonio.

STEVENSON DOUBLES UP AGAIN

Perry Stevenson recorded his second doubledouble in three games and the third of his career in UK's win over Florida.

Stevenson tied his career high with 18 points while pulling down 10 rebounds. The 6-9 sophomore also registered five blocked shots.

UNPARALLELED TRADITION

The Wildcats own an unparalleled tradition of success. Since 1903, the University of Kentucky has fielded 105 basketball teams. The first national championship was an NIT title in 1946. The first NCAA title came in 1948 and the latest, No. 7 occurred 1998. No other program can claim the unparalleled success that matches the Wildcats' efforts over the past century.

Highlights include:

- Seven NCAA titles
 AAAA AAAA AAAAA
- (1948, 1948, 1951, 1958, 1978, 1996, 1998)
- · The all-time winningest college teams:
 - 1. Kentucky
 1,966

 2. North Carolina
 1,946

 3. Kansas
 1,936

 4. Duke
 1,845

 5. Syracuse
 1,723
- The highest all-time winning percentage in college basketball -- (.760) 1,966-620-1
- · Three NCAA runner-up trophies
- 13 Final Four appearances
- · A national-record 48 NCAA Tournament appearances
- 141 NCAA Tournament games
- · 98 NCAA Tournament wins
- · 43 SEC Championships
- · 25 SEC Tournament titles
- 11 30-win seasons
- · 52 20-win seasons
- 39 players chosen All-America 57 times
- · 90 Wildcats drafted by the NBA

BLOCK PARTY

Kentucky has recorded 32 blocked shots in its last five games, including a season-best 11 against Ole Miss. Not only was it a season high, but it was the most blocked shots since the Cats recorded 11 rejections vs. Morehead State on Dec. 8, 2004.

Perry Stevenson, who ranked third in league games with 2.25 bpg, registered six of the blocks against the Rebels, a season high for the sophomore

The 6-9 sophomore has recorded 23 blocked shots in his last eight games and has altered a shot in 13 of his last 14 games.

BRADLEY IS CLUTCH

In SEC play, Ramel Bradley averaged 11.1 of his 16.9 points after intermission. He posted double figures after halftime in 12 of the last 15 games in which he has played the second half.

WILDCATS AMONG SEC BEST

Freshman Patrick Patterson (9th, 16.4 ppg) and seniors Joe Crawford (5th, 17.3 ppg) and Ramel Bradley (11th, 15.8 ppg) are among the SEC's top 11 in scoring, while Patterson is one of four SEC players to rank among the top 10 in both points and rebounds (7th, 7.7 rpg).

Patterson also ranks fifth in the league and 28th nationally in field goal percentage (.574).

Bradley (.826) and Crawford (.779) rank second and fourth in free throw percentage, respectively. Patterson is ninth in the SEC in free throw percentage (.731).

Crawford is also among SEC leaders in three-point percentage (.352) and three-pointers made (2.00), ranking 11th, while Bradley (1.90) checks in at 13th

Furthermore, Kentucky is the only team in the

league to have three players listed among the SEC's top 11 scoring leaders.

IRONMEN

Twenty-six times this season a Wildcat has played every minute of a game. Ramel Bradley has posted 14 complete games, followed by Patrick Patterson (seven), Ramon Harris (three), Joe Crawford (once) and Derrick Jasper (once).

Before he suffered his season ending injury, Patterson was averaging a league high 38.92 minutes in SEC action having played 506 of 535 possible minutes (95 percent) in conference play.

In January, Ramel Bradley played 244 of 245 possible minutes in SEC play. However, a hard foul at the 8:44 mark of the first half at Georgia sent Bradley to the bench for the remainder of the game. Previously he was averaging 42.8 minutes in SEC play. He sat the out the game at Auburn with a viral infection.

Prior to a minute of rest against Tennessee, Bradley had played every minute in a four-game stretch (vs. Louisville, Vanderbilt, Mississippi State and Florida), which included three overtime periods.

Bradley and Patrick Patterson both played all 50 minutes in Kentucky's double-overtime win over Vanderbilt, while Joe Crawford played 48. Bradley then played the full complement of 45 minutes against Florida while Patterson contributed 44 and Crawford 42 minutes.

In UK's SEC Tournament overtime game against Georgia, Bradley and Harris each played the full 45 minutes, while Jasper and Crawford and each played 44 minutes.

PATTERSON OUT FOR SEASON

Freshman Patrick Patterson is out the rest of the season after being diagnosed with a stress fracture in his left ankle. Patterson, the only freshman ranked among the SEC's top 10 scorers (16.4 points per game) and rebounders (7.7 rebounds per game), had an x-ray taken Feb. 29 at the UK Hospital that confirmed the injury.

Patterson is wearing a cast on his left foot and will be out approximately eight weeks.

Prior to his injury, Patterson, along with seniors Ramel Bradley and Joe Crawford, was ranked among the SEC's top 10 scorers. The trio accounted for 68 percent of the Wildcats' offense and were responsible for 66 of UK's 77 double-figure scoring games. And all three reached double figures in 15 of UK's first 26 games.

CATS STRUGGLE WITH INJURIES

The Wildcats have battled a tremendous number of injuries this season. Six of UK's top seven scorers have missed at least one game. Those six have missed a combined 41 contests.

Below is a comprehensive list of Cats who have missed game or practice time with injuries:

- Ramel Bradley Concussion (Missed final 29 minutes against Georgia); Viral infection (Missed game at Auburn)
- Patrick Patterson Ankle (Missed Houston game); Stress fracture in ankle (Out for season)

- Jodie Meeks (Missed 19 games total) Fractured pelvis, early Nov. (six games); Returned against Houston; Right hip flexor (13 games)
- Derrick Jasper (Missed 11 games total) Microfracture surgery on left knee, June (10 games); sprained MCL in left knee (MSU game).
- Jared Carter Shoulder surgery on right shoulder, June (Missed offseason conditioning time)
- Joe Crawford Arthroscopic surgery on left knee, late summer (Missed offseason conditioning); plantar fascia in left foot (Missed USC game).
- Ramon Harris Stress fracture in left foot, early Nov. (Missed first four games); Hip pointer (Left in second half of Alabama game)
- Michael Porter Concussion, Oct. (Missed practice time)

HOME SWEET HOME

Kentucky is one of three SEC teams (Tennessee and Vanderbilt) to win every SEC home game this season. Included in UK's eight wins at Rupp are victories over then No. 13 Vanderbilt and then No. 3 Tennessee.

The Wildcats posted better numbers at home in conference play, averaging 68.5 ppg at home compared to 64.1 on the road, while allowing 62.2 ppg in Rupp and 69.1 ppg away from home. UK posted a +4.4 rebounding margin at home compared to -1.3 on the road.

FREE THROW SUCCESS

Kentucky ranks third in the Southeastern Conference and ranks 39th nationally in free throw shooting (.734), led by seniors Ramel Bradley (.826) and Joe Crawford (.779) and freshman Patrick Patterson (.731), who rank second, fourth and ninth, respectively, in the league.

Not to be lost in the shuffle is Perry Stevenson, who is currently shooting .768 (43-56) from the free throw line, which would place him sixth in the league. However, Stevenson does not have enough free throw attempts to qualify him for the SEC rankings.

CLUTCH FREE THROWS

Kentucky is shooting 77 percent (69-for-90) from the free throw line in the final three minutes of regulation and overtime close games (six points or less). In the home win over Tennessee, UK went 12-for-12 in the final 1:30 en route to the 72-66 victory.

Ramel Bradley leads the team, shooting 83 percent (30-36) in clutch situations, including going 8-for-8 in the final 1:30 against Tennessee.

IMPROVEMENT IN SEC PLAY

Once the schedule turned to SEC play, the Wildcats noticeably improved their play. Kentucky protected the ball better, averaging 14.8 turnovers per game compared to 17.3 in its pre-conference schedule. Also, opponents' points off turnover have fallen from 19.2 to 15.8.

WILDCATS WHEN

KENTUCKY RECORD BY STARTING LINEUP	
Bradley, Coury, Crawford, Harris, Patterson	8-3
Bradley, Coury, Harris, Meeks, Patterson	2-1
Bradley, Coury, Legion, Porter, Patterson	1-0
Bradley, Coury, Crawford, Patterson, Stewart	1-0
Bradley, Coury, Crawford, Legion, Patterson	1-0
Coury, Harris, Patterson, Porter, Stevenson	1-0
Coury, Crawford, Harris, Jasper, Patterson	1-0
Bradley, Coury, Crawford, Harris, Jasper	2-2
Bradley, Coury, Meeks, Patterson, Porter	1-1
Coury, Crawford, Harris, Porter, Patterson	0-1
Bradley, Coury, Crawford, Porter, Patterson	0-1
Bradley, Coury, Harris, Patterson, Porter	0-1
Bradley, Coury, Crawford, Harris, Porter	0-1
Bradley, Harris, Patterson, Porter, Stewart	0-1
KENTUCKY DOUBLE-FIGURE GAMES	

ENTUCKY DOUBLE-FIGURE G

POINTS

Crawford (26), Bradley (24), Patterson (23), Stevenson (7), Harris (1), Meeks (3), Coury (1), Jasper (1), Legion (1), Stewart (1)

REBOUNDS	DOUBLE-DOUBLES
Patterson (6), Stevenson (4),	Patterson (6), Stevenson (3)
Bradley (2), Harris (2)	Bradley (1), Coury (1)
Jasper (2), Coury (1)	

KENTUCKY RECORD	ALL	SEC
Leading or tied at halftime:	16-3	10-0
Trailing at halftime:	2-9	2-4
Shoot 50% or higher:	9-3	5-0
Shoot less than 50%:	9-9	7-4
Shoot higher % than opp.:	17-5	11-1
Shoot lower % than opp.:	1-7	1-3
Opp. shoot worse than 50%:	18-9	12-3
Opp. shoot 50% or higher:	0-3	0-1
Score less than 60 points:	1-3	1-1
Score 60-69 points:	9-4	6-2
Score 70-79 points:	5-5	5-1
Score 80-89 points:	2-0	
Score 90+ points:	1-0	
Opp. score less than 50 pts.:	4-0	
Opp. score 50-59 pts.:	7-0	5-0
Opp. score 60-69 pts.:	4-3	4-2
Opp. score 70-79 pts.:	3-2	3-0
Opp. score 80-89 pts:	0-6	0-1
Opp. score 90+ points:	0-1	0-1
Outrebounded opponent:	14-4	8-2
Outrebounded by opponent:	4-8	4-2
Equal number of rebounds:		
Fewer or same turnovers as opp.:	7-4	3-1
More turnovers than opp.:	11-8	9-3
Make 8 or more 3-pointers:	4-2	2-0
Make 7 or fewer 3-pointers:	14-10	10-4
Games decided by 5 or fewer:	6-4	6-2
Overtime games:	1-2	1-1
On CBS:	4-3	4-1
On ESPN/ESPN2/ESPNU:	3-8	2-3
On Raycom:	6-1	6-0
On FSN South:	5-0	
Games vs. ranked opp.:	2-4	2-2
Games following a loss:	7-4	3-1
Games following a win:	10-8	8-3
More points in the paint:	12-7	6-2
Fewer or same pts in the paint:	6-5	6-2
More bench points than opp.:	11-9	7-3
Fewer or same bench pts.:	7-3	5-1
More 2nd-chance points:	7-3	3-1
Fewer or same 2nd chance pts.:	11-9	9-3
More points off turnovers:	8-3	4-2
Fewer or same pts off turnovers:	10-9	8-2
The same place of tarriers of		

POWER IN THE PAINT

The Wildcats have made no secret of their desire to work the ball to the low post on offense. In 19 of UK's 30 games this season, Kentucky has outscored its opponent down low, and only seven times has the opponent outscored the Cats in the paint. In fact, until the Alabama game, UK had either outscored or scored the same number of points in the paint as the opposition in 18-straight

DOUBLE-FIGURE GAMES

Joe Crawford had his string of 15 straight games scoring in double-digits snapped against Tennessee. It was the first time a Wildcat had posted doubledigits in 15 straight games since Tayshaun Prince did so in the 2002 season.

Crawford has reached double-digits in 26 of 29 games this year.

Patrick Patterson wasn't far behind having hit double-digits in 13 consecutive games.

Prior to Patterson's injury, he had recorded double-digits in 23 of the 25 games they've played in this season.

COURY NAMED ACADEMIC ALL-DISTRICT

Sophomore Mark Coury was named First Team Academic All-District as announced by the College Sports Information Directors of America (CoSIDA) on Thursday.

Coury, who boasts a 4.00 grade point average, is majoring in Business Management. The sophomore from West Bloomfield, Mich. is averaging 2.2 points and 2.0 rebounds per game for the Wildcats this season. He has started 28 of UK's 29 games this season, tied for most on the team.

CRAWFORD, BRADLEY ON CAREER CHARTS

Seniors Joe Crawford and Ramel Bradley are beginning to find their names on some of UK's career record lists. Crawford is 20th in points (1,403), fifth in three-pointers attempted (524) and seventh in three-pointers made (181). Bradley is 28th in points (1,307), eighth in free throw percentage (.803), seventh in three-pointers attempted (490) and eighth in three-pointers made (174).

1.000 POINT CLUB

Seniors Joe Crawford and Ramel Bradley became the 54th and 55th members, respectively, of Kentucky's exclusive 1,000-point club.

Crawford reached 1,000 on Dec. 1 against North Carolina, while Bradley did so on Dec. 31 against FIU. Crawford, with 1,403 career points, currently ranks 20th on UK's all-time points list, while Bradley's 1,307 career points place him in 28th place.

UK 1,000-POINT CLUB

Player	Points	
1. Dan Issel (1968-70)	2,138	
2. Kenny Walker (1983-86)	2,080	
3. Jack Givens (1975-78)	2,038	
4. Keith Bogans (2000-03)	1,923	
5. Tony Delk (1993-96)	1,890	

18. Johnny Cox (1957-59)

1,461

19. Kyle Macy (1978-80)	1,411
20. Joe Crawford (2005-present)	1,403
21. Winston Bennett (1984-88)	1,399
22. Rick Robey (1975-78)	1,395
23. Gerald Fitch (2001-04)	1,391
24. Mike Phillips (1975-78)	1,367
25. Mike Pratt (1968-70)	1,359
26. Frank Ramsey (1951-54)	1,344
27. Jim Andrews (1971-73)	1,320
28. Ramel Bradley (2005-present)	1,307

COMEBACK CATS

40 1/ 1 14

In seven of their 12 SEC wins this season, Kentucky trailed at some point during the second half.

Opponents	Trailing (Time)	Result
Vanderbilt	67-69 (1:55 left in 1OT)	W, 79-73
Tennessee	33-43 (17:27)	W, 72-66
South Carolina	41-48 (14:38)	W, 78-70
Georgia	53-54 (4:46)	W, 63-58
Auburn	34-36 (19:05)	W, 66-63
LSU	49-51 (7:56)	W, 67-63
Arkansas	32-39 (13:25)	W, 63-58

STARTERS?

Kentucky used 11 different starting lineups through its first 13 games. However, until Patrick Patterson's recent injury, the Wildcats used the same starting of Ramel Bradley, Joe Crawford, Ramon Harris, Coury and Patterson in 11 of 13 games. Crawford missed the game against South Carolina with plantar fascia in his left foot. Bradley missed the game at Auburn with a viral infection. The Wildcats were 8-3 with that starting five.

Since Patterson's departure, UK has gone with the starting lineup of Bradley, Crawford, Harris, Jasper and Coury. The Cats are 2-2 with that lineup.

Eleven different players have started this year, with sophomore Mark Coury leading the way with 29 starts.

ROAD WARRIOR

In Kentucky's last 10 road games, senior Joe Crawford has averaged 21.0 ppg. During that span he is shooting 48 percent from the field and 82percent (40-for-49) from the foul line.

In UK's 12 games away from Rupp Arena, Crawford is averaging 19.7.

20-POINT GAMES

The Wildcats lead the league with 34 20-point performances led by seniors Joe Crawford (12), Ramel Bradley (11) and freshman Patrick Patterson (9). Jodie Meeks has recorded two 20-point games this season.

Crawford is tied for fifth in the league in 20point efforts, while Bradley is tied for seventh and Patterson is tied for 13th.

Bradley had a streak of six consecutive 20-point games broken against Tennessee.

With 23 points at Florida, he became the first Wildcat to record six-straight 20-point games since Jamal Mashburn had six-straight in the 1993 season. He has tallied 18 such performances through-

Crawford has 20, 20-point games in his career.

KENTUCKY IN SEC STATS

(through March 17)

TI	EAM
CATEGORY	[NATIONAL] RANK (STAT)
Scoring	11th (68.6)
Scoring Defense	[99th] 2nd (65.3)
Scoring Margin	7th (+3.3)
Free Throw %	[39th] 3rd (.734)
Field Goal %	[36th] 2nd (.469)
Field Goal % Def	[19th] 2nd (.394)
3-Pt. Field Goal %	[74th] 2nd (.368)
3-Pt. FG % Def	4th (.324)
Rebounding Offense	10th (33.7)
Rebounding Defense	1st (31.9)
Rebounding Margin	7th (+1.9)
	[38th] 4th (4.80)
Assists	10th (12.73)
Steals	8th (6.73)
Turnover Margin	12th (-2.63)
Assist/TO Ratio	11th (0.80)
Offensive Rebounds	12th (9.73)
Defensive Rebounds	7th (24.00)
3-Point FG Made	12th (5.80)

INDIVIDUAL **PLAYER** [NATIONAL] RANK (STAT) Scoring Joe Crawford [93rd] 5th (17.3) Patrick Patterson9th (16.4) Ramel Bradley11th (15.8) Rebounding Patrick Patterson [90th] 7th (7.7) Patrick Patterson[28th] 5th (.574) Joe Crawford11th (.462) **Assists** Ramel Bradleyt13th (3.34) Free Throw % Ramel Bradley[77th] 2nd (.826) Joe Crawford4th (.779) Patrick Patterson9th (.731)

Steals Ramel Bradley6th (1.66) 3-point Field Goal Percentage Joe Crawford11th (.352) 3-Point Field Goals Made Joe Crawford11th (2.00) Ramel Bradley13th (1.90) **Blocked Shots** Perry Stevenson[96th] 7th (1.50) Patrick Patterson12th (1.24) Offensive Rebounds Patrick Patterson4th (2.84)

Patrick Patterson9th (4.84) Minutes Patrick Patterson3rd (35.72)

Defensive Rebounds

Ramel Bradley6th (35.00) Joe Crawford13th (33.45)

KENTUCKY IN SEC STATS

SEC GAMES ONLY (FINAL) TEAM

(FINAL) TEAM	
CATEGORY	RANK (STAT)
Scoring	
Scoring Defense	
Scoring Margin	
Free Throw %	
Field Goal %	\ /
Field Goal % Def	, ,
3-Pt. Field Goal %	, ,
3-Pt. FG % Def	
Rebounding Offense	
Rebounding Defense	
Rebounding Margin	
Blocked Shots	
Assists	
Steals	
Turnover Margin	
Assist/TO Ratio	
Offensive Rebounds	
Defensive Rebounds	
3-Point FG Made	
INDIVIDUAL	
PLAYER	RANK (STAT)
Scoring	, ,
Joe Crawford	4th (18.0)
Ramel Bradley	
Patrick Patterson	
	, ,
Rebounding	
Patrick Patterson	9th (7.3)
Perry Stevenson	
Derrick Jasper	
·	` ,
FG %	
Patrick Patterson	5th (.533)
Joe Crawford	10th (.465)
Assists	
Ramel Bradley	8th (3.73)
Free Throw %	
Ramel Bradley	2nd (.809)
Joe Crawford	7th (.754)
Patrick Patterson	8th (.714)
Steals	
Ramel Bradley	3rd (1.87)
3-Point Field Goal %	
Joe Crawford	7th (.407)
3-Point Field Goals Made	
Joe Crawford	11th (2.33)
Blocked Shots	
Perry Stevenson	, ,
Patrick Patterson	, ,
Derrick Jasper	14th (0.87)
Offensive Rebounds	
Patrick Patterson	6th (2.77)
Minutes	
Patrick Patterson	
Ramel Bradley	3rd (38 00)

Patterson, at one point, recorded three-straight 20 point games, (24 vs. Tennessee Tech, 20 vs. San Diego, 20 vs. FIU). He is the first Wildcat freshman to record three consecutive 20-point games, since Keith Bogans posted three straight in the 2000 season.

NEAR RECORD CROWD AT RUPP

The crowd of 24,371 that attended the Arkansas game was the fifth-largest crowd in Rupp Arena history.

TOP FIVE RUPP ARENA CROWDS

	Attendance	Date	Opponent
1.	24,465	2/10/07	Florida
2.	24,459	2/4/03	Florida
3.	24,432	12/17/05	Louisville
4.	24,386	1/5/08	Louisville
5.	24,371	2/23/08	Arkansas

PATTERSON LEADS SEC FRESHMEN

Patrick Patterson made a strong case as the SEC's top freshman. He is one of two freshman to rank in the SEC's top 10 in both scoring (9th) and rebounding (7th), and is one of two players in the league's top 10 in points, rebounds, field goal percentage (5th) and free throw percentage (9th).

PATTERSON AMONG SEC FRESHMAN GREATS

Patrick Patterson is making a bid to become the first freshman in 10 years to rank among the SEC's top 10 in both points and rebounding

He currently ranks eighth in the SEC in points (16.4) and sixth in rebounding (7.7). Georgia's Jumaine Jones (1997-98) is the only freshman since the SEC expanded in 1992 to rank in the top 10 in points (14.7, 9th) and rebounds (8.5, 3rd).

Below is a list of the freshmen post players who finished the season ranked in the league's top 20 in scoring and rebounding since 1990.

SEC FROSH POST TOP 20 POINTS & REBOUNDS (SINCE 1990)

Name (School)	Year	Ppg	Rpg
Patrick Patterson (UK)	2008	16.4	7.7
Tyrus Thomas (LSU)	2006	12.3	9.2
Glen Davis (LSU)	2005	13.5	8.8
Brandon Bass (LSU)	2004	12.8	7.4
Jumaine Jones (UGA)	1998	14.7	8.5
Shaquille O'Neal (LSU)	1990	13.9	12.0

 Last freshman to rank in SEC top 10 in both points and rebounds:

Jumaine Jones, Georgia (14.7 ppg, 9th & 8.5 rpg, 3rd--1997-98). Only one since expansion.

- Best SEC freshman ppg since expansion: Scotty Thurman, Arkansas (17.4 ppg--1992-93)
- Last SEC freshman post to avg. over 16 ppg: Ronnie Williams, Florida (19.4 ppg in 1980-81)

PATTERSON AMONG BEST UK FRESHMEN

With 411 points, Patrick Patterson finished his freshman season tied with Keith Bogans for fourth all-time in scoring among UK freshmen. With three games remaining in the regular season, Patterson needed only 54 points to break Rex Chapman's UK freshman record of 464 points in 1986-87.

Patterson was also fifth among UK freshman rebounders, and needs 86 more boards to break Chris Mills' mark of 277 in 1988-89.

UK FRESHMEN SCORING LEADERS Player (Year) Points 1. Rex Chapman (1987) 464 2. Chris Mills (1980) 450

1.	Rex Chapman (1987)	464
2.	Chris Mills (1989)	459
3.	Sam Bowie (1980)	440
4.	Patrick Patterson (2008)	411
	Keith Bogans (2000)	411

UK FRESHMEN REBOUNDING LEADERS Player (Year) Player (Year) Points 1. Chris Mills (1989) 277 2. Sam Bowie (1980) 276 3. Rick Robey (1975) 214 4. Jamal Mashburn (1991) 195 5. Patrick Patterson (2008) 192

PATTERSON DOUBLES UP

Patrick Patterson is tied for sixth in the SEC with six double-doubles.

Patterson's double-double against Gardner-Webb, in only his second collegiate game, was the earliest a Kentucky freshman had recorded a double-double since Jules Camara posted 10 points and 11 rebounds in the 1998-99 season opener against Eastern Kentucky.

Patterson's back-to-back double-doubles against Gardner-Webb and Liberty marked the first time a Wildcat freshman achieved the feat since Jamal Mashburn in the 1990-91 season.

He is one of only five UK freshmen to record five double-doubles, and the first since Jamal Mashburn in 1990-91.

UK FRESHMEN DOUBLE-DOUBLE LEADERS Player (Year) D-D 1. Chris Mills (1988-89) 11 2. Sam Bowie (1979-80) 8

2.	Sam Bowie (1979-80)	8
3.	Rick Robey (1974-75)	7
4.	Patrick Patterson (2007-08)	6
	Jamal Mashburn (1990-91)	6

MORE DOUBLE-DOUBLES

Patterson wasn't the only Wildcat in double figures against Stony Brook. Sophomore Perry Stevenson recorded the first double-double of his career against the Seawolves, scoring a career-high 18 points and pulling down a career-best 10 rebounds.

It was the first time since last year's 59-54 win over Indiana that two Wildcats recorded double-doubles in the same game (Randolph Morris - 16 points/10 rebounds; Bobby Perry - 11 points/10 rebounds).

20-10

When Patrick Patterson recorded 23 points and 10 rebounds against Liberty, he became the first Kentucky freshman to record a 20-10 game since Jason Parker notched 22 points and 13 rebounds against Southern California in the 2001 NCAA Tournament.

Patterson turned the trick again against Tennessee logging 24 points and 15 rebounds. He is the first freshman since Sam Bowie in the 1979-80 season, to record two 20-10 games in a season.

He then became the first UK freshman ever to record three 20-10 games.

Patterson joins Bowie and Dwight Anderson

(1979 season) as the only freshmen to post multiple 20-10 games.

UK ONE OF NATION'S MOST VALUABLE TEAMS

In a recently released survey by *Forbes* magazine, Kentucky Basketball ranks as the second-most valuable basketball program in the country. The Wildcats are valued at \$24.9 million, while pulling in a profit of \$15.4 million. According to *Forbes*, UK's basketball program accounts for 70 percent of the athletic department's 10-year, \$80 million multimedia deal with IMG College Sports.

FORBES MOST VALUABLE TEAMS POLL

Team	Value (in Millions)
North Carolina	\$26.0
Kentucky	24.9
Louisville	24.4
Arizona	22.7
Duke	22.6
	North Carolina Kentucky Louisville Arizona

SEC DOMINATION

Since the SEC's inception in 1932-33, the Wildcats have been the most dominant team in the league, recording an 853-233 mark (.785). Only one other team has won more than 690 regular season SEC games (Alabama) and no other team has a better winning percentage. UK has averaged 11.5 wins and 3.1 losses per season in 74 seasons in the SEC.

- The Wildcats have won 43 SEC titles and 25 SEC Tournament Championships, more than the other 11 teams combined.
- Kentucky has won 10 of the last 16 SEC Tournament titles.
- UK has won 11 SEC East titles in the 16 seasons since the league expanded.

SEASON NOTES

CAREER NIGHT FOR CRAWFORD

Joe Crawford scored nearly half of UK's 71 points in the Cats' 71-63 win at South Carolina. Crawford poured in a career-high 35 points, finishing the evening 10-19 from the field, 4-7 from three point range and 11-12 from the free throw line.

The last time a Wildcat scored 35, was Gerald Fitch (11/28/2003), who had 36 against Tennessee Tech.

STRONG FIRST HALF

In Kentucky's win over Ole Miss, the Wildcats held the Rebels to just 14 points. It was the fewest points UK had allowed in the first half of an SEC game since Jan. 23, 1999, when the Wildcats led Mississippi State 37-14 at intermission.

CATS DOING BETTER WITH THE BALL

On the season, Kentucky is last in the SEC with a -2.60 turnover margin.

However, Kentucky reversed its turnover misfortunes against Georgia, committing a season-low eight turnovers in both of the Wildcats' meetings with the Bulldogs. It was the lowest number for UK since eight giveaways against UAB in the 2006 NCAA Tournament.

In the first half of UK's game in Athens, the Wildcats turned the ball over only three times, the fewest UK turnovers in the first half this season and tied for the fewest turnovers in any half for the Wildcats this year.

WILDCATS LIGHT IT UP AT AUBURN

Kentucky shot a blistering 67 percent (26-39) from the field at Auburn. It was UK's highest field goal percentage since hitting on 69 percent of its shots against Indiana on Dec. 22, 2000.

BEATING RANKED TEAMS

By downing then-No. 13 Vanderbilt and then-No. 3 Tennessee, Kentucky posted back-to-back victories against ranked opponents for the first time since March 19 and 25, 2005, when the Wildcats dispatched Cincinnati and Utah in the NCAA Tournament.

Kentucky's win over UT was Big Blue's first over a top three team since March 8, 2003, when the Wildcats won 69-67 at No. 3 Florida.

UK CHEERLEADERS WIN 16TH TITLE

Kentucky cheerleaders continued their dominance at the Universal Cheer Association National Championships by winning their record 16th title, Jan. 20 at Disney's Wide World of Sports.

The championship is the squad's fourth in the last five years and 12th out of the last 14 years.

Kentucky has won championships in 1985, 1987, 1988, 1992, 1995, 1996, 1997, 1998, 1999, 2000, 2001, 2002, 2004, 2005, 2006 and 2008.

STREAKS ENDED

Ten days after ending Vanderbilt's 16-game winning streak, the Wildcats put an end to Tennessee's 11-game winning streak. Vandy's winning streak was the longest in the SEC this season, while Tennessee's was the third longest.

SLOWING DOWN THE VOLS

Kentucky held the high powered Tennessee offense to a season low 66 points. The Volunteers came into the game with an offensive attack (85.6 ppg) that ranked first in the SEC and fifth nationally. UK held UT 19 points under its average. Additionally, the Wildcats held the Volunteers, who rank first nationally in assists per game (20.24), to eight assists, 12 under their average.

Kentucky also posted a season best nine blocked shots.

STINGY DEFENSE STOPS DORES

In Kentucky's win over Vanderbilt, the Wildcats held the Commodores to a season-low 22 first-half points. It was the seventh time this season Kentucky had held its opponent to 22 points or less in the first half. And, despite playing two overtimes, VU's 73 points were also a season low.

CRASHING THE BOARDS

In the win over Vanderbilt, UK outrebounded the Dores by 22 (45-23), a season high. It was the Wildcats highest margin since outrebounding Georgia State, 45-23, on Dec. 6, 2005.

UK RECORD UPDATES

CAREER POINTS			
Player	Years	GP	Points
18. Johnny Cox	1957-59	84	1,461
19. Kyle Macy	1978-80	98	1,411
20. Joe Crawford	2005-08	126	1,403
21. Winston Bennett	1984-88	133	1,399
22. Rick Robey	1975-78	105	1,395
23. Gerald Fitch	2001-04	127	1,391
24. Mike Phillips	1975-78	120	1,367
25. Mike Pratt	1968-70	81	1,359
26. Frank Ramsey	1951-54	91	1,344
27. Jim Andrews	1971-73	80	1,320
28. Ramel Bradley	2005-08	127	1,307
29. Sam Bowie	1980-81, '84	86	1,285
30. Jim Master	1981-84	121	1,283

CAREER 3FG MADE

	Player	Years	3FGA	3FGM
1.	Tony Delk	1993-96	712	283
2.	Keith Bogans	2000-03	743	254
3.	Tayshaun Prince	1999-02	621	204
4.	Gerald Fitch	2001-04	502	199
5.	Derrick Miller	1986-90	533	191
6.	Travis Ford	1992-94	427	190
7.	Joe Crawford	2005-08	524	181
8.	Ramel Bradley	2005-08	490	174
9.	John Pelphrey	1989-92	433	160
10.	Anthony Epps	1994-97	391	155

CAREER 3FG ATTEMPTED

	Player	Years	3FGM	3FGA
1.	Keith Bogans	2000-03	254	743
2.	Tony Delk	1993-96	283	712
3.	Tayshaun Prince	1999-02	204	621
4.	Derrick Miller	1986-90	191	533
5.	Joe Crawford	2005-08	181	524
6.	Gerald Fitch	2001-04	199	502
7.	Ramel Bradley	2005-08	174	490
8.	John Pelphrey	1989-92	160	433
9.	Jeff Brassow	1990-94	153	428
10.	Travis Ford	1992-94	190	427

CAREER FT PCT (min. 200 FTA)

		-		
	Player	Years	FT-FTA	3FGM
1.	Kyle Macy	1978-80	331-of-372	.890
2.	Travis Ford	1992-94	239-of-271	.882
3.	Jim Master	1981-84	250-of-305	.849
4.	Richie Farmer	1989-92	207-of-247	.838
5.	Louie Dampier	1965-67	297-of-356	.834
6.	Anthony Epps	1994-97	208-of-254	.819
7.	Larry Pursiful	1960-62	214-of-263	.813
8.	Ramel Bradley	2005-08	321-of-400	.803
9.	Tom Parker	1970-72	180-of-225	.800
10.	Jack Givens	1975-78	352-of-441	.798

UK also outscored Vandy 18-2 in second chance points, its largest differential this season.

A RUPP ARENA FIRST

The win over Vanderbilt was the first time in the 32-year history of Rupp Arena that UK had played a multiple-overtime game. The Cats last double-OT home game came against Tennessee in 1966-67.

It was only the eighth OT game for UK at Rupp, and the first since 1998 vs. Arkansas.

CATS INCONSISTENT ON DEFENSE

When Kentucky has won, its defense has been outstanding. When the Cats have lost, the defense has been lacking.

UK is 16-4 when holding foes under 70 points during regulation play, but 1-8 when opponents reach the 70-point mark in 40 minutes.

In its 18 wins, Kentucky is holding foes to just 56.8 points per game and a 36 percent shooting percentage. In its 12 losses, Cat opponents are averaging 78.2 points and shooting .456.

Overall, the Wildcats rank second in the SEC and 19th nationally in field goal percentage defense (.394).

Kentucky has held its opponent to less than 50 percent field goal shooting 26 times (including 13 straight games at one point), and has limited opponents to 37 percent or lower 11 times.

OFFENSIVE SHOW

Kentucky was clicking on all cylinders offensively against Florida International. While posting a season high 92 points (the most since hanging 95 on South Carolina in Rupp Arena on Feb. 7, 2007), UK had four players reach double figures (Ramel Bradley, Joe Crawford, Jodie Meeks, Patrick Patterson). It was also the first time that three Wildcats netted 20 points (Bradley, Meeks, Patterson) since the 2002-03 season.

The Wildcats also hit 31 of 40 free throw attempts, season highs in both categories. The 31 free throws made were the most by a team in the SEC this season and the most by a UK team since making 33 against Georgia on Jan. 14, 1997.

MILLER, LIGGINS SIGN EARLY WITH CATS

Kentucky men's basketball signed highly-rated high school seniors DeAndre Liggins and Darius Miller to National Letters of Intent during November's early signing period.

Liggins, 6-6 and a native of Chicago, Ill., attends Findlay Prep in Henderson, Nev. He finished his junior year at George Washington High School in Chicago averaging a triple-double: 14 points, 10 rebounds, 10 assists. He entered his senior season ranked as the fifth-best point guard in the country and 21st overall according to Rivals.com.

In-state star Darius Miller comes to the Wildcats from Maysville, Ky., where he stars for the Mason County Royals. Standing at 6-8, Miller is ranked the No. 7 small forward in the country and 38th overall by Scout.com. Considered one of the top candidates in the state of Kentucky for Mr. Basketball, Miller averaged 20 points, nine rebounds, four assists and four blocked shots his junior season.

NATIONAL EXPOSURE

Kentucky had 16 regular season games scheduled for national broadcast this season on CBS, ESPN or ESPN2 this year.

UK had nine games on ESPN/ESPN2, including North Carolina (12/1, ESPN2), UAB (12/15, ESPN), Houston (12/18, ESPN), San Diego (12/29, ESPN2), Mississippi State (1/15, ESPN), Florida (1/19, ESPN), Tennessee (1/22, ESPN),

Vanderbilt (2/12, ESPN) and Georgia (2/19, ESPN).

The Wildcats also had seven games slated for broadcast on CBS: Indiana (12/8), Louisville (1/5), Vanderbilt (1/12), Georgia (2/2), Arkansas (2/27), Tennessee (3/2) and Florida (3/9).

THREE MANIA

UK has the nation's third-longest active streak of consecutive games with a made three-pointer. UK has hit a three-pointer in 674 consecutive games, which trails only UNLV and Vanderbilt.

The Wildcats' last game without a three-pointer came 19 seasons ago against Seton Hall on Nov. 26, 1988, a "three-point" loss in the Great Alaska Shootout.

As of March 6, UNLV and Vanderbilt have hit a three-pointer in every game since the three-point rule was adopted to start the 1986-87 season. The Rebels' streak is 697 games, while Vanderbilt's streak is 695 games.

CATS ROCK AT RUPP ARENA

- UK has won 74 of its last 91 home games. The Cats are 415-54 (.885) all-time in Rupp Arena.
- UK has won 19 national attendance titles in the building, including 11 of the last 12.
- The Rupp Arena attendance record of 24,465 was set last season against Florida on Feb. 10.
- The Wildcats have posted a remarkable 238-34 (.875) record in regular season SEC games played in Rupp.

IN SEASON HONORS

Patrick Patterson received his third SEC Freshman of the Week award on Feb. 25, after averaging a double-double in wins over Georgia and Arkansas.

Patterson recorded his ninth 20-point game of the season against Georgia, and hit two key free throws with 51 seconds left against Arkansas to give the Wildcats a 59-55 lead and put the contest out of reach.

The SEC Freshman of the Year candidate recorded his sixth double-double of the season against the Razorbacks, tying him with Jamal Mashburn for fifth on UK's freshman double-double liet.

The Wildcats swept the SEC's weekly honors on Jan. 28 when Ramel Bradley and Patterson were named the league's Player and Freshman of the Week

The duo helped lead the Cats to a 2-0 record on the week including wins over then third ranked Tennessee and South Carolina.

It was the third time since the league instituted a Freshman of the Week award in the 2006 season that a team swept both honors.

Patterson received his first and the team's first SEC award of the season when he was named the SEC Freshman of the Week on 11/26.

PRESEASON HONORS

Ramel Bradley and Joe Crawford were selected to the coaches' SEC Preseason All-SEC team. Bradley was named to the eight-man first team,

WILDCAT HONORS

RAMEL BRADLEY

SEC Player of the Week (1/28) 1st Team All-SEC (Coaches) 2nd Team All-SEC (Rivals.com) SEC All-Defensive Team

JOE CRAWFORD

2nd Team All-SEC (Coaches)

PATRICK PATTERSON

SEC Freshman of the Week (11/26, 1/28, 2/25) SEC Co-Freshman of the Year (Coaches) SEC Freshman of the Year (Rivals.com) 2nd Team All-SEC (Coaches/Rivals.com) SEC All-Freshman Team

BILLY GILLISPIE

SEC Co-Coach of the Year (Coaches) SEC Coach of the Year (Rivals.com)

while Crawford was on the second team.

Bradley was also named to *Athlon Sports*' preseason All-SEC third team while sophomore Jodie Meeks was selected a second-team member.

The Sporting News named Patrick Patterson the SEC's Top Freshman.

SEC PREDICTIONS

Once again, the Wildcats have been selected as one of the top teams in the SEC. Kentucky was selected second in the SEC East behind Tennessee by media members throughout the conference.

UK was tabbed for a second place finish in the East as well by *Blue Ribbon*, *The Sporting News, Lindy's and Athlon Sports*.

CATS IN THE RANKINGS

The Wildcats were tabbed 20th in the Associated Press preseason Top 25 and 22nd in the ESPN/*USA Today* preseason Top 25. UK has been ranked nationally in the preseason every year since 1991-92.

The Wildcats were picked in the top 25 of several other preseason publications. *Blue Ribbon* magazine has Kentucky as high as 11th, while *Lindy's* tabbed the Cats for 21st. *The Sporting News* picked the Wildcats at the 24th best team in the country.

BIG BLUE MANIA

KEIGHTLEY RETURNS FOR 47TH SEASON

Equipment manager Bill Keightley returns for his 47th season with the UK basketball team. The beloved "Mr. Wildcat" began assisting in the equipment room during the 1961-62 season and since then, UK has played 1,463 games, owning a 1,113-350 (.761) record.

Kentucky, which has fielded 105 teams, has played 2,585, meaning Keightley has played a role in 56.6% of the games.

The Lawrenceburg, Ky. native, who has a jersey retired in the rafters of Rupp Arena, has worked under six different head coaches at UK - Rupp, Hall, Sutton, Pitino, Smith and Gillispie. The current Cats have a modern nickname for the 80-year old Keightley -- "Smooth."

"SUPER FAN" IN 55TH SEASON

UK fan Bob Wiggins, 79, continues his amazing streak of following the basketball Cats. The 2007-08 season is his 55th watching Kentucky in person and through is own record-keeping, he has attended 1,401 UK games.

His home-court streak spans 46 years and 679 games. During that period, which dates back to 1960-61, UK has a home record of 599-80 (.882).

10 FORMER CATS ON NBA ROSTERS

Kentucky has 10 former players currently on NBA rosters. The players and teams are:

Former Wildcat	NBA Team
Derek Anderson	Charlotte Bobcats
Kelenna Azubuike	Golden State Warriors
Keith Bogans	Orlando Magic
Chuck Hayes	Houston Rockets
Jamaal Magloire	New Jersey Nets
Nazr Mohammed	Charlotte Bobcats
Randolph Morris	New York Knicks
Tayshaun Prince	Detroit Pistons
Rajon Rondo	Boston Celtics
Antoine Walker	Minnesota Timberwolves

In addition, former UK All-American Pat Riley is president and head coach of the Miami Heat. Two years ago, Riley led the Heat to their first NBA Title.

Former Wildcat All-American Rex Chapman is in his second year as Vice President for Player Personnel for the Denver Nuggets.

CAT FACTS

Decision Time

When it came down to it, Michael Porter had a choice between Kentucky and Southern Cal. What made the choice difficult was that it was the Trojan football program that was recruiting Porter. However, he committed to Kentucky which prompted a call from USC head football coach Pete Carroll asking if he was sure of his decision. Michael is currently wearing #13 for the Wildcats.

Wedding Bells

While several Wildcats were working on their conditioning and hitting the books over the summer, Michael Porter was having a summer he'll never forget. The sophomore tied the knot to the former Bryana Malone on May 19, 2007.

Not to be outdone, strength and conditioning coach Todd Forcier also walked down the aisle marrying the former Shannon Prime on August 18

On the Road Again

As if Perry Stevenson isn't on the road enough during basketball season, over the summer he traveled to Belgium with other collegiate players as a member of Basketball Travelers Inc.

	III/ CARAE	DV CARAC	CTART	DC	
	UK GAIVIE	-BY-GAME	SIARIE	:K5	
Central Arkansas	Bradley	Porter	Meeks	Coury	Patterson
Gardner-Webb	Bradley	Porter	Meeks	Coury	Patterson
Liberty	Legion	Bradley	Porter	Coury	Patterson
Texas Southern	Bradley	Stewart	Crawford	Coury	Patterson
Stony Brook	Legion	Bradley	Crawford	Coury	Patterson
North Carolina	Porter	Crawford	Harris	Coury	Patterson
Indiana	Bradley	Porter	Crawford	Coury	Patterson
UAB	Bradley	Porter	Harris	Coury	Patterson
Houston	Bradley	Porter	Crawford	Coury	Harris
Tennessee Tech	Porter	Stevenson	Harris	Coury	Patterson
San Diego	Bradley	Porter	Stewart	Harris	Patterson
Florida International	Bradley	Meeks	Harris	Coury	Patterson
Louisville	Bradley	Meeks	Harris	Coury	Patterson
Vanderbilt	Bradley	Crawford	Harris	Coury	Patterson
Mississippi State	Bradley	Crawford	Harris	Coury	Patterson
Florida	Bradley	Crawford	Harris	Coury	Patterson
Tennessee	Bradley	Crawford	Harris	Coury	Patterson
South Carolina	Bradley	Meeks	Harris	Coury	Patterson
Georgia	Bradley	Crawford	Harris	Coury	Patterson
Auburn	Jasper	Crawford	Harris	Coury	Patterson
Alabama	Bradley	Crawford	Harris	Coury	Patterson
Vanderbilt	Bradley	Crawford	Harris	Coury	Patterson
LSU	Bradley	Crawford	Harris	Coury	Patterson
Georgia	Bradley	Crawford	Harris	Coury	Patterson
Arkansas	Bradley	Crawford	Harris	Coury	Patterson
Ole Miss	Bradley	Crawford	Harris	Coury	Patterson
Tennessee	Bradley	Crawford	Harris	Coury	Jasper
South Carolina	Bradley	Crawford	Harris	Coury	Jasper
Florida	Bradley	Crawford	Harris	Coury	Jasper
Georgia	Bradley	Crawford	Harris	Coury	Jasper

Strong Gene Pool

Jodie Meeks was a state finalist in the long jump in Georgia. He comes by his athleticism honestly as his father was an All-America long jumper at Middle Tennessee.

Junior Jared Carter also comes from quite the athletic family. His father played basketball at Georgetown College and his brother currently plays at Union College.

Grand'Son of a Preacher' Wo-man

Ramel Bradley's grandmother is an ordained minister in Brooklyn, NY.

ATTENTION!!

It takes discipline and athleticism to become an outstanding shotblocker. The Wildcats' own Sultan of Swat, Perry Stevenson, was born with the athleticism and the discipline comes from his parents of which is mother is retired military.

Late Bloomer

Freshman A.J. Stewart gives good credence to the phrase 'wet behind the ears.' Stewart didn't start playing basketball until he was 15 years old.

BILLY GILLISPIE FILE



BORN Nov. 7, 1959 (Abilene, Texas)

EDUCATIONGraford High School, 1978
Texas State, 1983

EXPERIENCE

UTEP head coach, 2003-04 Texas A&M head coach, 2005-07 Kentucky head coach, 2008-present

HIGHLIGHTS

- 118 career wins
- Four NCAA Tournament appearances
- Four 20-win seasons
- Five-time conference coach of the year
- Three-time national coach of the year finalist

YEAR-BY-YEAR

UTEP		
2002-03	6-24	
2003-04	24-8	NCAA First Round
		WAC Coach of the Year
		Finalist Naismith COY
2 years	30-32 (.4	í84)

TEXAS A&M

2004-05	21-10	NIT
		Big 12 Coach of the Year
		Finalist Naismith COY
2005-06	22-9	NCAA Second Round
		Big 12 Coach of the Year
2006-07	27-7	NCAA Sweet 16
		Big 12 Coach of the Year
		Finalist Naismith COY
		Finalist Jim Phelan COY
3 years	70-26 (.7	729)

KENTUCKY

2007-08	18-12	NCAA Tournament
		SEC Coach of the Year
at UK	18-12 (.	600)

TOTAL 118-70 (.628)

COACHING HIGHLIGHTS

- Billy Gillispie is a three-time finalist for the Naismith National Coach of the Year award. He won the honor in 2004, 2005 and 2007. In addition, he was named a finalist for the 2007 Jim Phelan National Coach of the Year honor.
- Gillispie is a five-time conference coach of the year winner. In 2004, he was the WAC Coach of the Year honor at UTEP.He was the consensus Big 12 Coach of the Year in 2005 while the Austin American-Statesman, The Dallas Morning News, San Antonio Express-News and the Fort Worth Star-Telegram tabbed him the Big 12 Coach of the Year in 2006. He won the honor again in 2007, when the Big 12 coaches tabbed him the conference's Coach of the Year. He was named SEC co-Coach of the Year by league peers in his first season at UK.
- Gillispie is also a three-time district coach of the year winner. At the conclusion of the 2004 season, he was named the USBWA District Coach of the Year. He received the honor again in 2005 as well as the NABC District Coach of the Year

CILLIEDIE V

- award. In 2007 he was selected the NABC District 9 Coach of the Year.
- He led Texas A&M to 27 wins in 2006-07, the most in school history.
- Gillispie also led Texas A&M to three straight 20-win seasons for the first time in history.
- In 2004-05, A&M had the best turnaround in the nation and the best in school history.
- Texas A&M won 31 Big 12 games in three years under Gillispie after winning just 25 in the first eight years of Big 12 play.
- Gillispie is the only coach in college basketball history to coach the nation's most improved team in consecutive seasons (2003-04 and 2004-05).
- His 2003-04 UTEP team tied for the most improved team in college basketball history (+18 wins).
- Gillispie's 2005 Aggies went 8-8 in Big 12 play after finishing 0-16 the previous year, making A&M only the third college team ever to go .500 in a conference after going winless the previous season.

OPPONEN

GI		5 P	IE	V 5
Opponent	All	UK	A&M	UTEP
Air Force	0-1			0-1
Alabama	1-0	1-0		
Alabama A&M	1-0		1-0	
Alcorn State	0-1			0-1
Arkansas	1-0	1-0		
Arkansas-Little Rock	1-0		1-0	
Arkansas-Pine Bluff	1-0			1-0
Auburn	3-0	1-0	2-0	
Baylor	6-0		6-0	
Boise State	2-3			2-3
Central Arkansas	1-0	1-0		
Chicago State	1-0		1-0	
Clemson	1-0		1-0	
Colorado	4-0		4-0	
Columbia	0-1			0-1
DePaul	1-0		1-0	
Florida	1-1	1-1		
Florida International	1-0	1-0		
Fordham	1-0		1-0	
Fresno State	2-2			2-2
Gardner-Webb	0-1	0-1		
Georgia	2-1	2-1		
Grambling State	3-0		3-0	
Hawaii	1-3			1-3
Houston	2-2	0-1	1-0	1-1
Idaho State	1-0		1-0	
Indiana	0-1	0-1		
Iowa State	3-0		3-0	
Jacksonville	1-0		1-0	
Kansas	1-2		1-2	
Kansas State	2-2		2-2	
Lamar	1-0		1-0	
Liberty	1-0	1-0		
Louisiana-Monroe	1-0		1-0	
Louisville	1-1	0-1	1-0	
LSU	1-2	1-0	0-2	
Louisiana Tech	5-1		1-0	4-1
Maryland	0-1			0-1
Memphis	0-1		0-1	
Mississippi State	0-1	0-1		
Mississippi Valley St.	2-0		1-0	1-0
Missouri	3-0		3-0	
Nebraska	2-1		2-1	
Nevada	1-4			1-4

Opponent	All	UK	A&M	UTEP
New Mexico Highlands	1-0			1-0
New Mexico State	2-2			2-2
North Carolina	0-1	0-1		
North Carolina A&T	1-0		1-0	
North Texas	1-0		1-0	
Northwestern State	1-0		1-0	
Oakland	1-0		1-0	
Oklahoma	2-4		2-4	
Oklahoma State	3-4		3-4	
Ole Miss	1-0	1-0		
Pacific	1-1		1-1	
Penn	1-0		1-0	
Penn State	2-0		2-0	
Portland State	1-0		1-0	
Prairie View A&M	2-0		2-0	
Rice	1-3			1-3
Rutgers	1-0			1-0
Saint Louis	1-0		1-0	
San Diego	0-1	0-1		
San Jose State	4-1			4-1
Savannah State	1-0		1-0	
South Carolina	2-0	2-0		
Southern	1-0		1-0	
SMU	2-2			2-2
St. Joseph's (Pa.)	0-1		0-1	
Stony Brook	1-0	1-0		
Sul Ross	1-0			1-0
Syracuse	1-0		1-0	
Tennessee	1-1	1-1		
Tennessee State	1-0			1-0
Tennessee Tech	1-0	1-0		
Texas	3-4		3-4	
TAMU-Corpus Christi	0-1			0-1
Texas-Permian Basin	2-0			1-0
Texas Southern	2-0	1-0	1-0	
Texas Tech	3-5		3-3	0-2
Trinity	1-0		1-0	
Tulane	1-0		1-0	
Tulsa	2-2			2-2
UAB	0-1	0-1		
UCLA	0-1		0-1	
Vanderbilt	1-1	1-1		
Winthrop	1-0		1-0	
Totals	118-70	18-12	70-26	30-32



Ramel Bradley

6-2 • 191 • Sr. New York, N.Y. (IMG Academy [Fla.]) Season Update: First-team All-SEC by league coaches ... Also named to the SEC's All-Defensive team ... Played all but one minute in the month of January (244 of 245) and has played 361 of 365 minutes in the last nine games ... One of three Wildcats averaging double figures in scoring (15.9, 10th in SEC) ... Second in the SEC in free throw percentage (.826) ... Has reached double figures 24 times this year and 65 times in his UK career ... Eighth at UK in career FT percentage (.803), 7th in career 3FGA (490), 8th in career 3FGM (174) and 28th in career points (1,307) ... Became first Cat in 15 years (Jamal Mashburn, 1993) to score 20 points in six-straight games ... Scored 20 in win at South Carolina ... Tied career high with 12 rebounds in home win over Georgia ... Left game at Georgia with concussion after only 11 minutes ... Missed Auburn game with virus ... Named SEC Player of the Week after recording second career double-double (26 points/10 rebounds) vs. S. Carolina ... Went 10-for-10 from the foul line late in win over Tennessee ... Sent game at Florida into OT with 3FG with 2.6 seconds left ... Collected 17 points and four assists at Tennessee ... Recorded a career-best 27 points, along with five assists, against Louisville.

		2007	-08	Brad	ley	Gam	e-b	y-Ga	me	3				
Opponent	Min	FG-A	Pct	3PT-A	Pct	FT-A	Pct	O-D-T	PF	Α	TO	BS	ST	Pts
CENTRAL ARK. (2K)	start30	4-8	.500	2-5	.400	0-1	.000	1-5-6	4	0	3	0	0	10
GARDNER-WEBB (2K	() start40	4-11	.364	2-5	.400	14-14	1.000	0-4-4	4	3	3	0	1	24
LIBERTY	start29	2-4	.500	2-3	.667	4-4	1.000	0-5-5	3	6	2	0	2	10
TEXAS SOUTHERN	start38	6-10	.600	5-8	.625	0-2	.000	1-6-7	1	9	3	1	4	17
STONY BROOK	start22	0-3	.000	0-2	.000	4-5	.800	0-1-1	2	2	5	1	0	4
NORTH CAROLINA	37	6-13	.462	2-5	.400	5-6	.833	0-3-3	2	2	2	0	1	19
at Indiana	start23	2-5	.400	1-4	.250	0-1	.000	0-1-1	5	0	2	1	1	5
vs. UAB	start40	8-16	.500	5-10	.500	2-2	1.000	1-5-6	2	2	1	0	2	23
at Houston	start26	0-4	.000	0-1	.000	0-0	.000	0-4-4	2	5	1	0	0	0
TENNESSEE TECH	13	2-3	.667	1-2	.500	7-8	.875	0-1-1	2	1	3	0	2	12
SAN DIEGO	start31	6-14	.429	2-6	.333	6-6	1.000	0-2-2	4	1	3	1	1	20
FIU	start31	5-13	.385	3-4	.750	9-11	.818	1-4-5	2	4	1	1	4	22
LOUISVILLE	start40	8-12	.667	3-6	.500	8-9	.889	1-1-2	4	5	4	0	1	27
VANDERBILT	start50	6-15	.400	1-7	.143	7-10	.700	0-6-6	4	5	6	0	3	20
at Mississippi State	start40	6-17	.353	2-10	.200	8-8	1.000	0-4-4	2	4	5	0	4	22
at Florida	start45	8-16	.500	3-7	.429	4-4	1.000	1-3-4	4	2	3	0	1	23
TENNESSEE	start39	3-9	.333	0-4	.000	10-10	1.000	1-5-6	3	5	4	0	0	16
SOUTH CAROLINA	start40	8-13	.615	5-5	1.000	5-6	.833	1-9-10	3	4	5	0	2	26
at Georgia	start11	0-3	.000	0-2	.000	0-0	.000	0-3-3	0	3	0	0	1	0
at Auburn			DNP											
ALABAMA	start29	4-8	.500	3-6	.500	8-10	.800	2-0-2	3	1	4	0	3	19
at Vanderbilt	start40	8-19	.421	1-5	.200	4-4	1.000	1-3-4	1	2	5	0	2	21
at LSU	start40	5-11	.455	2-3	.667	4-4	1.000	1-6-7	2	6	5	0	3	16
GEORGIA	start40	4-13	.308	0-3	.000	0-2	.000	2-10-12	2	3	3	0	1	8
ARKANSAS	start39	4-12	.333	0-3	.000	10-12	.833	1-3-4	2	5	2	0	1	18
OLE MISS	start37	3-9	.333	2-5	.400	6-8	.750	0-5-5	3	2	5	0	3	14
at Tennessee	start40	6-14	.429	2-6	.333	3-5	.600	1-1-2	3	4	4	0	0	17
at South Carolina	start40	6-11	.545	3-6	.500	5-6	.833	0-2-2	2	3	4	0	3	20
FLORIDA	start40	5-12	.417	2-5	.400	2-5	.400	0-2-2	4	7	4	0	1	14
Georgia [SEC]	start45	4-17	.235	1-6	.167	3-4	.750	1-2-3	2	1	5	1	1	12
Marquette [NCAA]														

SEASON/CAREER HIGHS

Points

Season 27 vs. Louisville (1/5/08) Career 27 vs. Louisville (1/5/08)

Rebounds

Season 12 vs. Georgia (2/19/08)

Career 12, two times

Field Goals

Season 8. five times Career 8, seven times

Field Goal Attempts

Season 19 vs. Vanderbilt (2/12/08) Career 19 vs. Vanderbilt (2/12/08)

Three-Point Field Goals

Season 5, three times

Career 6 vs. Chattanooga (12/5/06)

Three-Point Attempts

10, two times Season Career 12 vs. Tennessee (1/28/07)

Free Throws

Season 14 vs. Gardner-Webb (11/7/07) Career 14 vs. Gardner-Webb (11/7/07)

Free Throw Attempts

14 vs. Gardner-Webb (11/7/07) Season Career 14 vs. Gardner-Webb (11/7/07)

Assists

Season 9 vs. Texas Southern (11/24/07)

Career 9, three times Steals

Season 4, three times

Career 5 vs. Eastern Ky. (12/30/06)

Blocked Shots Season 1, six times

Career 3 vs. Georgia State (12/6/05)

Minutes Played

50 vs. Vanderbilt (1/12/08) Season Career 50 vs. Vanderbilt (1/12/08)

MISCELLANEOUS	2007-08	CAR
Double-Figure		
Scoring Games	24	65
Games Led UK		
In Scoring	12	22
Games With		
3+ Assists	16	48
Games Led UK		
In Assists	13	37
Games With		
3+ Three-Pointers	8	23

Bradle		areer	Stats												
Year	GP-S	MinAvg.	FG-A	Pct.	3FG-A	Pct.	FT-A	Pct.	RebAvg.	PF-D	Α	TO	Blk	Stl	PtsAvg.
2004-05	34-0	418-12.3	51-134	.381	22-65	.338	31-44	.705	60-1.8	34-1	48	42	0	12	155-4.6
2005-06	30-0	532-17.7	81-201	.403	28-93	.301	46-59	.780	52-1.7	32-0	38	40	9	13	236-7.9
2006-07	34-34	1107-32.6	141-336	.420	69-188	.367	106-130	.815	127-3.7	71-1	129	91	9	44	457-13.4
2007-08	29-27	1015-35.0	133-315	.422	55-144	.382	138-167	.826	123-4.2	77-1	97	97	6	48	459-15.8
Total	127-61	3072-24.2	406-986	.412	174-490	.355	321-400	.803	362-2.9	214-3	312	270	24	117	1307-10.3
Bradle		areer	Post:	seas	ion St	ats									
Year	GP-GS	Min-Avg	FG-A	Pct.	3FG-A	Pct.	FT-A	Pct.	RebAvg.	PF-D	Α	TO	Blk	Stl	PtsAvg.
SEC Tourn	9-3	186-20.7	19-68	.279	10-35	.286	14-19	.737	20-2.2	11-0	10	19	2	5	62-6.9
NCAA Tourn	8-2	132-16.5	10-34	.294	2-19	.105	12-14	.857	19-2.4	13-0	20	8	1	4	34-4.3
Total	17-5	318-18.7	29-102	.284	12-54	.222	26-33	.788	39-2.3	24-0	30	27	3	9	96-5.6



Jared Carter

7-2 • 262 • Jr. Georgetown, Ky. (Scott County) Season Update: Has played in five of last nine games ... Junior is back at full speed after undergoing two shoulder procedures for a dislocated right shoulder ... First injured shoulder last December ... Reinjured same shoulder during summer pickup games and underwent a second procedure ... Has played in 10 games ... Scored two points in a first-half minute at LSU ... Saw first action since Dec. 31 with three minutes at Vanderbilt ... Set career highs for points (6), and minutes (16) at Houston ... Played four minutes at Indiana ... Saw two minutes against Central Arkansas, Liberty and Texas Southern.

		500	7-08	Cart	ter (Gam	e-b <u>ı</u>	j-Gai	ne					
Opponent	Min	FG-A	Pct	3PT-A	Pct	FT-A	Pct	O-D-T	PF	Α	TO	BS	ST	Pts
CENTRAL ARK. (2K)	2	0-0	.000	0-0	.000	0-0	.000	0-0-0	1	0	1	0	0	0
GARDNER-WEBB (2K)			DNP											
LIBERTY	2	0-0	.000	0-0	.000	0-0	.000	0-0-0	0	0	0	1	0	0
TEXAS SOUTHERN	2	0-1	.000	0-0	.000	0-0	.000	0-0-0	0	0	0	0	0	0
STONY BROOK			DNP											
NORTH CAROLINA			DNP											
at Indiana	4	0-0	.000	0-0	.000	0-0	.000	0-0-0	0	0	0	0	0	0
vs. UAB			DNP											
at Houston	16	3-5	.600	0-0	.000	0-0	.000	1-3-4	2	0	1	2	0	6
TENNESSEE TECH	6	0-0	.000	0-0	.000	2-2	1.000	0-2-2	1	1	1	0	0	2
SAN DIEGO			DNP											
FIU	9	0-0	.000	0-0	.000	0-0	.000	0-2-2	2	1	3	1	0	0
LOUISVILLE			DNP											
VANDERBILT			DNP											
at Mississippi State			DNP											
at Florida			DNP											
TENNESSEE			DNP											
SOUTH CAROLINA			DNP											
at Georgia			DNP											
at Auburn			DNP											
ALABAMA			DNP											
at Vanderbilt	3	0-0	.000	0-0	.000	0-0	.000	0-0-0	2	0	0	0	0	0
at LSU	1	1-1	1.000	0-0	.000	0-0	.000	0-0-0	0	0	0	0	0	2
GEORGIA	+0	0-0	.000	0-0	.000	0-0	.000	0-0-0	1	0	0	0	0	0
ARKANSAS			DNP											
OLE MISS	1_	0-0	.000	0-0	.000	0-0	.000	0-0-0	0	0	0	0	0	0
at Tennessee	+0	0-0	.000	0-0	.000	0-0	.000	0-0-0	1	0	0	0	0	0
at South Carolina			DNP											
FLORIDA			DNP											
Georgia [SEC]			DNP											
Marquette [NCAA]														

Points	ON/CAREER HIGHS
Season	6 vs. Houston (12/18/07)
Career	6 vs. Houston (12/18/07)
Rebounds	(= : : :)
Season	4 vs. Houston (12/18/07)
Career	5 vs. Kansas (1/7/06)
Field Goals	s ,
Season	3 vs. Houston (12/18/07)
Career	3 vs. Houston (12/18/07)
Field Goal	
Season	5 vs. Houston (12/18/07)
Career	5, two times
Three-Poin	t Field Goals
Season	0
Career	0
Three-Poin	t Attempts
Season	0
Career	0
Free Throv	/s,
Season	2 vs. Tennessee Tech (12/22/07)
Career	2, two times
Free Throv	/ Attempts
Season	2 vs. Tennessee Tech (12/22/07)
Career	3 vs. Kansas (1/7/06)
Assists	
Season	1, two times
Career	1, three times
Steals	
Season	0
Career	0
Blocked SI	
Season	2 vs. Houston (12/18/07)
Career	3 vs. UCF (1/3/06)

MISCELLANEOUS	2007-08	CAR
Double-Figure		
Scoring Games	0	0
Games With		
Double-Double	0	0
Games With		
3+ Blocks	0	1
Double-Figure		
Rebounding Games	0	0
Games Led UK		
in Rebounding	0	0

16 vs. Houston (12/18/07)

16 vs. Houston (12/18/07)

Minutes Played Season 16 v

Career

Year	GP-S	MinAvg.	FG-A	Pct.	3FG-A	Pct.	FT-A	Pct.	RebAvg.	PF-D	Α	TO	Blk	Stl	PtsAvg.
2005-06	17-0	86-5.1	8-21	.381	0-0	.000	3-10	.300	24-1.4	22-0	0	7	10	0	19-1.1
2006-07	3-0	20-6.7	0-4	.000	0-0	.000	1-2	.500	7-2.3	4-0	1	4	0	0	1-0.3
2007-08	12-0	46-3.8	4-7	.571	0-0	.000	2-2	1.000	8-0.7	10-0	2	6	4	0	10-0.8
Total	32-0	152-4.8	12-32	.375	0-0	.000	6-14	.429	39-1.2	36-0	3	17	14	0	30-0.9
							•		00 112	000	•	• • • • • • • • • • • • • • • • • • • •	• • •	•	
Carte	r's Ca	reer P	ostse				•		00 112	00 0	ŭ			·	00 0.0
Carte i Year	r' s Ca GP-GS	reer P	ostse FG-A				FT-A	Pct.	RebAvg.	PF-D	A	то	Blk	Stl	PtsAvg.
Year				2aso	n Sta	ts									
	GP-GS	Min-Avg	FG-A	2a50 Pct.	n Sta 3FG-A	ts Pct.	FT-A	Pct.	RebAvg.	PF-D			Blk		PtsAvg.



Mark Coury

42

6-8 • 238 • So. West Bloomfield, Mich. (Detroit Country Day) Season Update: Sophomore walkon has started a team-high 28 games ... Came off the bench against San Diego ... Averaging 11 minutes on the season ... Scored nine points and grabbed five rebounds in UK's win over previously undefeated Vanderbilt ... Scored six points and grabbed four rebounds against San Diego ... Recorded first career double-double with 13 points and 10 rebounds in season-opening win over Central Arkansas ... Had four points and three assists against UAB ... Played just four minutes against Liberty and seven against Stony Brook.

		500	7-08	Cou	ry E	iame	e-by	-Gan	ne					
Opponent	Min	FG-A	Pct	3PT-A	Pct	FT-A	Pct	O-D-T	PF	Α	TO	BS	ST	Pts
CENTRAL ARK. (2K)	start36	6-10	.600	0-0	.000	1-2	.500	4-6-10	4	3	1	1	1	13
GARDNER-WEBB (2K)	start22	1-2	.500	0-0	.000	0-0	.000	3-1-4	2	0	2	0	0	2
LIBERTY	start4	1-1	1.000	0-0	,000	0-0	.000	0-0-0	0	0	0	0	0	2
TEXAS SOUTHERN	start20	1-2	.500	0-0	.000	0-0	.000	1-0-1	3	2	0	0	0	2
STONY BROOK	start7	0-0	.000	0-0	.000	0-0	.000	0-2-2	2	0	2	1	0	0
NORTH CAROLINA	start21	0-4	.000	0-0	.000	0-0	.000	2-2-4	2	0	3	2	1	0
at Indiana	start12	1-2	.500	0-0	.000	0-0	.000	0-3-3	3	0	1	0	1	2
vs. UAB	start19	2-4	.500	0-0	.000	0-0	.000	0-2-2	4	3	2	1	0	4
at Houston	start14	1-2	.500	0-0	.000	0-0	.000	3-1-4	2	2	1	1	0	2
TENNESSEE TECH	start4	0-1	.000	0-0	.000	0-0	.000	0-0-0	1	0	2	0	0	0
SAN DIEGO	19	2-3	.667	0-0	.000	2-4	.500	1-3-4	2	0	0	1	2	6
FIU	start12	2-2	1.000	0-0	.000	0-0	.000	1-1-2	2	0	1	0	1	4
LOUISVILLE	start6	0-1	.000	0-0	.000	0-0	.000	0-0-0	4	1	0	0	0	0
VANDERBILT	start17	4-8	.500	0-0	.000	1-2	.500	3-2-5	3	1	1	0	2	9
at Mississippi State	start20	1-6	.167	0-0	.000	1-2	.500	0-3-3	2	1	0	0	0	3
at Florida	start13	2-2	1.000	0-0	.000	0-0	.000	0-1-1	2	1	1	0	1	4
TENNESSEE	start3	0-1	.000	0-0	.000	0-0	.000	1-1-2	1	0	0	0	0	0
SOUTH CAROLINA	start4	0-0	.000	0-0	.000	0-0	.000	0-0-0	0	0	1	0	0	0
at Georgia	start9	0-1	.000	0-0	.000	0-0	.000	0-2-2	1	1	0	1	0	0
at Auburn	start3	0-0	.000	0-0	.000	0-0	.000	0-0-0	0	0	1	0	0	0
ALABAMA	start8	1-1	1.000	0-0	.000	1-1	1.000	0-0-0	2	1	1	1	0	3
at Vanderbilt	start11	0-0	.000	0-0	.000	0-0	.000	1-0-1	4	1	0	0	0	0
at LSU	start3	0-1	.000	0-0	.000	0-0	.000	0-1-1	0	0	0	0	0	0
GEORGIA	start11	0-2	.000	0-0	.000	1-2	.500	0-1-1	2	1	0	0	1	1
ARKANSAS	start 5	0-1	.000	0-0	.000	0-0	.000	0-0-0	0	0	0	0	0	0
OLE MISS	start7	0-0	.000	0-0	.000	0-0	.000	0-0-0	0	0	0	0	0	0
at Tennessee	start3	0-0	.000	0-0	.000	0-2	.000	0-0-0	1	0	0	0	0	0
at South Carolina	start6	1-2	.500	0-0	.000	2-2	1.000	1-1-2	0	1	0	1	0	4
FLORIDA	start4	0-0	.000	0-0	.000	0-0	.000	0-0-0	0	0	0	0	0	0
Georgia [SEC]	start4	0-1	.000	0-0	.000	0-0	.000	0-0-0	0	0	0	0	0	0
Marquette [NCAA]														

SEASON/CAREER HIGHS

 Points

 Season
 13 vs. Central Ark. (11/6/07)

 Career
 13 vs. Central Ark. (11/6/07)

Rebounds

Season 10 vs. Central Ark. (11/6/07) Career 10 vs. Central Ark. (11/6/07)

Field Goals

Season 6 vs. Central Ark. (11/6/07) Career 6 vs. Central Ark. (11/6/07)

Field Goal Attempts

Season 10 vs. Central Ark. (11/6/07) Career 10 vs. Central Ark. (11/6/07)

Three-Point Field Goals

Season 0 Career 0 Three-Point Attempts Season 0

Season 0 Career 0

Free Throws
Season 2, two times
Career 2 two times

Career 2, two times Free Throw Attempts

 Season
 4 vs. San Diego (12/29/07)

 Career
 4 vs. San Diego (12/29/07)

 Assists
 Season

 3, two times

Career 3, two times

Steals
Season 2, two times
Career 2, two times

Blocked Shots
Season 2 vs. North Carolina (12/1/07)
Career 2 vs. North Carolina (12/1/07)

Minutes Played

Season 36 vs. Central Ark. (11/6/07) Career 36 vs. Central Ark. (11/6/07)

MISCELLANEOUS	2007-08	CAR
Double-Figure		
Scoring Games	1	1
Games Led UK		
In Scoring	0	0
Games With		
5+ Rebounds	2	2
Games Led UK		
In Rebounding	1	1
Games With		
3+ Blocks	0	0

Coury'	s Cai	reer Si	tats												
Year	GP-S	MinAvg.	FG-A	Pct.	3FG-A	Pct.	FT-A	Pct	RebAvg.	PF-D	Α	TO	Blk	Stl	PtsAvg.
2006-07	10-0	20-2.0	2-3	.667	0-0	.000	0-0	.000	3-0.3	5-0	2	1	1	1	4-0.3
2007-08	30-29	327-10.9	26-60	.433	0-0	.000	9-17	.529	54-1.8	49-0	19	20	10	10	61-2.0
Total	40-29	347-8.7	28-63	.444	0-0	.000	9-17	.529	57-1.4	54-0	21	21	11	11	65-1.6
Coury'	s Cai	reer P	ostse	asoi	n Stat	ts									
Year	GP-GS	Min-Avg	FG-A	Pct.	3FG-A	Pct.	FT-A	Pct.	RebAvg.	PF-D	Α	TO	Blk	Stl	PtsAvg.
SEC Tourn	1-1	4-4.0	0-1	.000	0-0	.000	0-0	.000	0-0.0	0-0	0	0	0	0	0-0.0
NCAA Tourn	1-0	0-0.0	0-0	.000	0-0	.000	0-0	.000	0-0.0	0-0	0	0	0	0	0-0.0
Total	2-1	4-2.0	0-1	.000	0-0	.000	0-0	.000	0-0.0	0-0	0	0	0	0	0-0.0



Joe Crawford

32

6-5 • 207 • Sr. Detroit, Mich. (Renaissance)

Season Update: Senior named second-team All-SEC by league coaches ... Shot 41 percent on 3FG in SEC play, seventh-best in the league ... Has 72 career double-figure scoring games (26 of 29 games this season) ... Sixth in the SEC in scoring (17.3) ... Fifth in the SEC in free throw percentage (.779) ... Has 21 career 20-point games, including 12 this season ... Second on the team with 62 assists (2.2 apg) ... Fifth at UK in career 3FGA (524), 7th in 3FGM (181) and 20th in career points (1,403) ... Scored a career-high 35 points in road win at South Carolina ... Scored game-high 24 points and grabbed six boards vs. Georgia in SEC Tournament ... Had 21 points in road win at LSU ... Led team with 26 points (career-high 5 3FG) in win at Georgia, despite missing last 4:30 with cramps ... Missed South Carolina game with sore foot ... Had 20 points, five assists and five boards at Mississippi State ... Had 17 points and played outstanding defense in a career-high 48 minutes in win over Vanderbilt ... Had 28 points, six rebounds and four assists in 40 minutes at Houston ... Recorded a game-high 21 points against North Carolina ... Scored a then-career high 32 points on 12-of-17 shooting against Texas Southern.

	-	ZUU/·	-UB	Craw	rora	Lan	ne-I	օս-ե	3)111	=				
Opponent	Min	FG-A	Pct	3PT-A	Pct	FT-A	Pct	O-D-T	PF	Α	TO	BS	ST	Pts
CENTRAL ARK. (2K)	18	7-11	.636	1-3	.333	5-5	1.000	1-1-2	3	1	4	0	2	20
GARDNER-WEBB (2K)	25	2-10	.200	0-3	.000	0-0	.000	1-0-1	3	2	2	1	0	4
LIBERTY	32	9-18	.500	2-9	.222	2-2	1.000	2-5-7	2	4	3	0	1	22
TEXAS SOUTHERN S	tart36	12-17	.706	4-8	.500	4-4	1.000	2-4-6	2	1	1	0	0	32
STONY BROOK s	tart29	4-12	.333	1-4	.250	2-3	.667	1-5-6	2	0	0	1	0	11
NORTH CAROLINA s	tart39	7-18	.389	3-8	.375	4-5	.800	0-3-3	3	2	5	0	0	21
at Indiana s	tart37	4-15	.267	1-6	.167	1-3	.333	1-1-2	2	2	2	0	1	10
vs. UAB	29	5-9	.556	4-8	.500	2-2	1.000	0-4-4	4	3	2	1	1	16
at Houston s	tart40	9-18	.500	2-7	.286	8-9	.889	0-6-6	4	4	4	1	1	28
TENNESSEE TECH	10	2-6	.333	0-3	.000	1-1	1.000	0-1-1	1	5	0	0	1	5
SAN DIEGO	32	4-4	1.000	1-1	1.000	1-2	.500	0-0-0	5	3	3	0	1	10
FIU	25	4-9	.444	1-5	.200	2-2	1.000	0-1-1	3	1	2	0	0	11
LOUISVILLE	35	5-13	.385	0-5	.000	9-12	.750	2-6-8	3	3	7	0	0	19
	tart48	5-13	.385	2-4	.500	5-6	.833	1-3-4	2	3	5	0	1	17
	tart39	8-19	.421	4-8	.500	0-0	.000	3-2-5	4	5	1	0	1	20
attionad	tart42	5-13	.385	1-8	.125	5-5	1.000	1-1-2	3	4	5	0	2	16
	tart24	3-5	.600	3-5	.600	1-2	.500	0-3-3	4	2	1	0	0	10
SOUTH CAROLINA			DNP											
at Georgia s	tart31	9-15	.600	5-6	.833	3-4	.750	2-3-5	2	1	2	0	0	26
at Auburn s	tart31	8-12	.667	3-4	.750	1-2	.500	1-4-5	4	2	6	0	2	20
ALABAMA s	tart36	4-10	.400	0-3	.000	5-8	.625	0-3-3	2	2	3	0	0	13
at Vanderbilt s	tart38	3-11	.273	0-2	.000	5-7	.714	1-2-3	2	0	1	0	1	11
at LSU s	tart37	8-14	.571	3-7	.429	2-3	.667	0-2-2	1	2	2	0	0	21
GEORGIA s	tart39	8-15	.533	4-9	.444	3-4	.750	2-3-5	2	2	2	1	0	23
ARKANSAS s	tart35	6-13	.462	2-5	.400	4-6	.667	1-2-3	2	0	3	0	0	18
OLE MISS si	tart38	5-14	.357	1-6	.167	4-5	.800	0-4-4	4	4	3	0	1	15
	tart24	4-10	.400	1-5	.200	0-0	.000	1-1-2	4	0	1	0	0	9
at South Carolina s	tart39	10-19	.526	4-7	.571	11-12	.917	2-1-3	0	1	5	0	1	35
FLORIDA s	tart38	7-17	.412	2-7	.286	0-1	.000	0-2-2	0	2	1	0	0	16
Georgia [SEC] s	tart44	8-19	.421	3-9	.333	5-7	.714	5-1-6	3	1	3	0	0	24
Marquette [NCAA]														

SEASON/CAREER HIGHS

Points

Season 35 vs. South Carolina (3/5/08) Career 35 vs. South Carolina (3/5/08)

Rebounds

Season 8 vs. Louisville (1/5/08) Career 10 vs. Florida (2/4/06)

Field Goals

Season 12 vs. Texas Southern (11/24/07) Career 12, two times

Field Goal Attempts

Season 19, three times Career 21 vs. Mississippi State (3/9/07)

Three-Point Field Goals

 Season
 5 vs. Georgia (2/2/08)

 Career
 5 vs. Georgia (2/2/08)

Three-Point Attempts
Season 9. three tin

Season 9, three times Career 10 vs. Vanderbilt (1/20/07)

Free Throws

Season 11 vs. South Carolina (3/5/08) Career 11 vs. South Carolina (3/5/08)

Free Throw Attempts
Season 12, two times
Career 12, two times

Assists

Season 5, two times

Career 6 vs. DePaul (11/20/06) Steals

Season 2, three times
Career 2, 11 times

Blocked Shots
Season 1, five times
Career 2, three times

Minutes Played

Season 48 vs. Vanderbilt (1/12/08) Career 48 vs. Vanderbilt (1/12/08)

MISCELLANEOUS	2007-08	CAR
Double-Figure		
Scoring Games	26	72
Games Led UK		
In Scoring	12	29
Games With		
3+ Assists	9	26
Games Led UK		
In Rebounding	2	13
Games With		
3+ Three-Pointers	11	32

Crawfo	ord's	Caree	r Stat	:5											
Year	GP-S	MinAvg.	FG-A	Pct.	3FG-A	Pct.	FT-A	Pct.	RebAvg.	PF-D	Α	TO	Blk	Stl	PtsAvg.
2004-05	31-0	347-11.2	35-97	.361	13-49	.265	15-26	.577	56-1.8	31-0	9	20	1	6	98-3.2
2005-06	32-22	760-23.8	111-270	.411	47-130	.362	56-78	.718	124-3.9	61-0	35	31	10	11	325-10.2
2006-07	34-32	1097-32.3	178-401	.444	63-180	.350	58-91	.637	137-4.0	65-0	83	64	10	27	477-14.0
2007-08	29-21	970-33.4	175-379	.462	58-165	.352	95-122	.779	104-3.6	76-1	62	79	5	17	503-17.3
Total	126-75	3174-25.2	499-1147	.435	181-524	.345	224-317	.707	421-3.3	233-1	189	194	26	61	1403-11.1
Crawfo	ord's	Caree	r Pos	tsea	son S	tats	5								
Year	GP-GS	Min-Avg	FG-A	Pct.	3FG-A	Pct.	FT-A	Pct.	RebAvg.	PF-D	Α	TO	Blk	Stl	PtsAvg.
SEC Tourn	9-6	233-25.9	41-94	.436	18-42	.429	17-22	.773	29-3.2	20-0	8	15	2	4	117-13
NCAA Tourn	8-4	154-19.3	14-49	.286	4-22	.182	5-8	.625	22-2.8	12-0	8	8	0	3	37-4.6
Total	17-10	387-22.8	55-143	.385	22-64	.344	22-30	.733	51-3.0	32-0	16	23	2	7	154-9.1



Ramon Harris

6-6 • 213 • So. Anchorage, Alaska (West Anchorage)

Season Update: Has started 24 games, including last 23 ... Solid defensive performer ... Has grabbed at least four rebounds in six of last seven games, including 10 boards vs. Georgia in SEC Tournament ... Also had eight points and three blocks against UGA ... Scored nine points in win over Florida ... Had a career-high 12 points, to go along with five boards and three steals, at Tennessee ... Recorded six points and four assists in home win over Georgia ... Dished out a career-high five assists to go along with four points and five rebounds against Alabama, although he left the game in the second half after injuring his hip ... Shot 4-of-5 from the field at Georgia and Tennessee ... Had career highs in rebounds (10) and minutes (40) against Tennessee Tech ... Sophomore wing started both exhibition games, but suffered a stress fracture in left foot and missed first four games ... Played 18 minutes in two exhibitions ... Returned to action against Stony Brook, scoring four points and grabbing three boards in 21 minutes ... Scored five points and grabbed eight rebounds in 25 minutes at Indiana ... Earned first career start against North Carolina ... Signed with UK in fall 2006 and joined the team at semester break.

		500	7-08	Har	ris (Game	s-pr	j-Gar	ne					
Opponent	Min	FG-A	Pct	3PT-A	Pct	FT-A	Pct	O-D-T	PF	Α	TO	BS	ST	Pts
CENTRAL ARK. (2K)			DNP											
GARDNER-WEBB (2)	()		DNP											
LIBERTY			DNP											
TEXAS SOUTHERN			DNP											
STONY BROOK	21	1-1	1.000	0-0	.000	2-3	.667	0-3-3	2	1	4	0	2	4
NORTH CAROLINA	start10	0-1	.000	0-0	.000	0-0	.000	0-0-0	2	0	2	0	3	0
at Indiana	25	2-6	.333	1-3	.333	0-1	.000	2-6-8	3	2	2	1	0	5
vs. UAB	start12	0-2	.000	0-2	.000	2-2	1.000	0-2-2	0	1	5	0	0	2
at Houston	start14	2-3	.667	0-1	.000	0-0	.000	1-3-4	2	0	0	0	0	4
TENNESSEE TECH	start40	3-6	.500	2-5	.400	0-0	.000	1-9-10	2	2	2	0	0	8
SAN DIEGO	start26	3-7	.429	0-3	.000	0-1	.000	1-1-2	1	2	2	2	1	6
FIU	start13	0-0	.000	0-0	.000	3-4	.750	1-0-1	0	0	1	0	2	3
LOUISVILLE	start14	3-3	1.000	1-1	1.000	1-2	.500	1-3-4	3	0	0	0	0	8
VANDERBILT	start25	1-3	.333	0-1	.000	2-4	.500	2-3-5	2	0	1	1	0	4
at Mississippi State	start38	1-3	.333	0-1	.000	0-0	.000	2-2-4	3	1	3	2	2	2
at Florida	start17	0-2	.000	0-1	.000	0-0	.000	0-1-1	0	1	1	0	1	0
TENNESSEE	start18	0-2	.000	0-1	.000	1-2	.500	1-2-3	2	1	0	0	0	1
SOUTH CAROLINA	start11	0-1	.000	0-0	.000	0-0	.000	0-1-1	2	2	0	0	0	0
at Georgia	start24	4-5	.800	0-0	.000	1-2	.500	0-3-3	1	0	3	1	0	9
at Auburn	start39	3-6	.500	1-2	.500	2-4	.500	2-2-4	1	2	2	0	3	9
ALABAMA	start24	1-1	1.000	0-0	.000	2-2	1.000	0-5-5	0	5	2	0	2	4
at Vanderbilt	start12	0-3	.000	0-0	.000	0-1	.000	0-1-1	1	0	2	1	0	0
at LSU	start4	0-0	.000	0-0	.000	0-0	.000	1-0-1	0	0	0	0	0	0
GEORGIA	start20	2-3	.667	0-0	.000	2-2	1.000	0-4-4	1	4	1	0	1	6
ARKANSAS	start17	0-0	.000	0-0	.000	0-0	.000	3-1-4	0	1	2	0	0	0
OLE MISS	start15	1-1	1.000	1-1	1.000	0-0	.000	1-3-4	1	0	3	1	0	3
at Tennessee	start40	4-5	.800	1-1	1.000	3-3	1.000	0-5-5	4	1	3	1	3	12
at South Carolina	start38	2-2	1.000	0-0	.000	2-6	.333	2-2-4	4	2	4	1	0	6
FLORIDA	start25	3-5	.600	2-2	1.000	1-1	1.000	0-1-1	5	2	1	0	1	9
Georgia [SEC]	start45	1-2	.500	0-0	.000	6-10	.600	3-7-10	3	1	2	3	2	8
Marquette [NCAA]														

SEASON/CAREER HIGHS

ints	

Season 12 vs. Tennessee (3/2/08) Career 12 vs. Tennessee (3/2/08)

Rebounds

Season 10, two times Career 10. two times

Field Goals

Season 4. two times Career 4, two times **Field Goal Attempts**

Season 7 vs. San Diego (12/29/07) Career 7 vs. San Diego (12/29/07)

Three-Point Field Goals Season 2, two times Career 2, two times

Three-Point Attempts

5 vs. Tenn. Tech (12/22/07) Season Career 5 vs. Tenn. Tech (12/22/07)

Free Throws

6 vs. Georgia (3/15/08) Season Career 6 vs. Georgia (3/15/08)

Free Throw Attempts

10 vs. Georgia (3/15/08) Season Career 10 vs. Georgia (3/15/08)

Assists

Season 5 vs. Alabama (2/9/08) 5 vs. Alabama (2/9/08) Career Steals

Season

3, three times 3, three times Career

Blocked Shots Season 3 vs. Georgia (3/15/08)

Career

Minutes Played Season 45 vs. Georgia (3/15/08) Career 45 vs. Georgia (3/15/08)

3 vs. Georgia (3/15/08)

MISCELLANEOUS	2007-08	CAR
Double-Figure		
Scoring Games	1	1
Games Led UK		
In Scoring	0	0
Games With		
3+ Assists	2	2
Double-Figure		
Rebounding Games	2	2
Games With		
3+ Three-Pointers	0	0

Harris'	Car	oor S t	ate												
Year	GP-S	MinAvg.	FG-A	Pct.	3FG-A	Pct.	FT-A	Pct.	RebAvg.	PF-D	Α	TO	Blk	Stl	PtsAvg.
2006-07	12-0	32-2.7	4-7	.571	0-0	.000	1-4	.250	6-0.5	3-0	4	3	0	1	9-0.8
2007-08	26-24	587-22.6	37-73	.507	9-25	.360	30-50	.600	94-3.6	45-1	31	48	14	23	113-4.3
Total	38-24	619-16.3	41-80	.513	9-25	.360	31-54	.574	100-2.6	48-1	35	51	14	24	122-3.2
Harris'	Card	eer Po	stse	ason	State	5									
Year	GP-GS	Min-Avg	FG-A	Pct.	3FG-A	Pct.	FT-A	Pct.	RebAvg.	PF-D	Α	TO	Blk	Stl	PtsAvg.
SEC Tourn	1-1	45-45.0	1-2	.500	0-0	.000	6-10	.600	10-10.0	3-0	1	2	3	2	8-8.0
NCAA Tourn	1-0	0-0.0	1-1	1.000	0-0	.000	0-0	.000	0-0.0	0-0	0	0	0	0	2-2.0
Total	2-1	45-22.5	2-3	.667	0-0	.000	6-10	.600	10-5.0	3-0	1	2	3	2	10-5.0



Derrick **Jasper**

6-6 • 209 • So. Paso Robles, Calif. (Paso Robles)

Season Update: Big, physical player underwent microfracture knee surgery in June ... Missed 11 games this season, including 10 games while rehabbing knee ... Shooting 16-of-35 (.457) from three-point range after making just three treys (in 14 attempts) all of last season ... Averaging 5.4 rebounds ... Averaged nearly 29 minutes in SEC play after playing in just three-non-conference games ... Sprained MCL at home against Vanderbilt and missed Mississippi State game because of it ... Had eight points and six boards in career-high 44 minutes vs. Georgia in SEC Tournament ... Scored career-high 14 and went 4-for-4 from 3FG in win over Florida ... Nearly had triple-double at Tennessee (9 points/8 rebounds/8 assists) ... Made first start of the season at Auburn ... Blocked a career-high three shots against Ole Miss an at South Carolina ... Scored six points (including two clutch free throws late) and grabbed seven rebounds in win at LSU ... Has had a pair of 10-rebound games (vs. FIU and at Florida) ... Grabbed a game-high 10 boards in just 24 minutes at Florida ... Tied career high with 10 rebounds, to go along with five assists, in win over FIU ... Had four assists, two rebounds and a steal in 14 minutes against USD.

2007-08 Jasper Game-by-Game														
Opponent	Min	FG-A	Pct	3PT-A	Pct	FT-A	Pct	O-D-T	PF	Α	TO	BS	ST	Pts
CENTRAL ARK. (2K)			DNP											
GARDNER-WEBB (2K))		DNP											
LIBERTY			DNP											
TEXAS SOUTHERN			DNP											
STONY BROOK			DNP											
NORTH CAROLINA			DNP											
at Indiana			DNP											
vs. UAB			DNP											
at Houston			DNP											
TENNESSEE TECH			DNP											
SAN DIEGO	14	0-1	.000	0-1	.000	0-0	.000	0-2-2	2	4	1	0	1	0
FIU	28	1-1	1.000	1-1	1.000	1-4	.250	0-10-10	3	5	2	1	1	4
LOUISVILLE	31	2-4	.500	2-3	.667	0-0	.000	0-7-7	3	0	2	0	0	6
VANDERBILT	26	2-3	.667	2-3	.667	0-1	.000	2-5-7	2	1	4	0	0	6
at Mississippi State			DNP											
at Florida	24	1-3	.333	1-2	.500	0-1	.000	2-8-10	4	0	3	0	2	3
TENNESSEE	22	1-2	.500	1-2	.500	0-0	.000	0-6-6	1	1	0	1	2	3
SOUTH CAROLINA	31	2-3	.667	1-2	.500	0-0	.000	2-3-5	1	2	2	2	0	5
at Georgia	35	1-5	.200	0-2	.000	0-0	.000	0-6-6	3	5	1	0	0	2
at Auburn	start32	1-3	.333	0-1	.000	0-0	.000	0-2-2	4	4	5	1	0	2
ALABAMA	23	1-1	1.000	1-1	1.000	0-0	.000	0-3-3	3	0	3	1	1	3
at Vanderbilt	29	0-2	.000	0-1	.000	2-2	1.000	0-3-3	4	1	2	1	1	2
at LSU	34	2-4	.500	0-1	.000	2-2	1.000	1-6-7	3	3	2	0	0	6
GEORGIA	21	0-2	.000	0-1	.000	1-2	.500	1-0-1	2	0	0	1	0	1
ARKANSAS	29	2-6	.333	1-1	1.000	0-1	.000	1-4-5	0	1	1	0	2	5
OLE MISS	24	0-2	.000	0-2	.000	2-2	1.000	0-4-4	2	2	2	3	0	2
at Tennessee	start-40	3-8	.375	2-3	.667	1-3	.333	2-6-8	4	8	5	0	1	9
at South Carolina	start-30	1-1	1.000	0-0	.000	0-2	.000	0-7-7	4	2	0	3	0	2
FLORIDA	start31	5-5	1.000	4-4	1.000	0-3	.000	0-3-3	3	1	0	0	0	14
Georgia [SEC]	start44	4-9	.444	0-4	.000	0-2	.000	3-3-6	3	3	1	0	2	8
Marquette [NCAA]														

SEASON/CAREER HIGHS

Points

Season 14 vs. Florida (3/9/08) Career 14 vs. Florida (3/9/08)

Rebounds

Season 10, two times Career 10, three times

Field Goals

5 vs. Florida (3/9/08) Season Career 5, two times

Field Goal Attempts

Season 8 vs. Tennessee (3/2/08) Career 8 vs. Tennessee (3/2/08) Three-Point Field Goals

Season 4 vs. Florida (3/9/08) Career 4 vs. Florida (3/9/08)

Three-Point Attempts Season 4, two times Career 4, two times

Free Throws

2, two times Season

Career 8 vs. UCLA (11/21/06) Free Throw Attempts

4 vs. FIU (12/31/07) Season

Career 12 vs. UCLA (11/21/06) Assists

Season

8 vs. Tennessee (3/2/08) Career 8, two times

Steals

Season 2, four times

5 vs. Miss. Valley St. (11/17/06) Career

Blocked Shots

Season 3, two times Career 3, two times

Minutes Played

Season 44 vs. Georgia (3/15/08) Career 44 vs. Georgia (3/15/08)

MISCELLANEOUS	2007-08	CAR
Double-Figure		
Scoring Games	1	4
Games Led UK		
In Scoring	0	0
Games With		
3+ Assists	5	24
Games Led UK		
In Assists	4	16
Games With		
3+ Three-Pointers	1	1

Income	-l- C -														
Jaspe Year	GP-S	MinAvg.	Stats FG-A	Pct.	3FG-A	Pct.	FT-A	Pct.	RebAvg.	PF-D	Α	то	Blk	Stl	PtsAvg.
2006-07	34-27	691-20.3	49-80	.613	3-14	.214	31-59	.525	122-3.6	82-1	100	71	8	30	132-3.9
2007-08	19-5	548-28.8	29-65	.446	16-35	.457	9-25	.360	102-5.4	51-0	43	36	14	13	83-4.4
Total	53-32	1239-23.4	78-145	.538	19-49	.388	40-84	.476	224-4.2	133-1	143	107	22	43	215-4.1
Jaspe	r's Ca	reer l	Posts	easc	on Sta	nts									
Year	GP-GS	Min-Avg	FG-A	Pct.	3FG-A	Pct.	FT-A	Pct.	RebAvg.	PF-D	Α	TO	Blk	Stl	PtsAvg.
SEC Tourn	3-3	69-23.0	5-12	.417	0-4	.000	1-4	.250	11-3.7	8-0	5	2	0	2	11-3.7
NCAA Tourn	2-2	28-14.0	0-3	.000	0-1	.000	0-0	.000	3-1.5	4-0	2	5	0	0	0-0.0
Total	5-5	97-19.4	5-15	.333	0-5	.000	1-4	.250	14-2.8	12-0	7	7	0	2	11-2.2



Jodie Meeks

6-4 • 207 • So. Norcross, Ga.

(Norcross)

Season Update: Sophomore has missed 19 games, including the last seven ... Missed six weeks after suffering a stress fracture in the pelvic area in early November ... Has missed 13 other games, including 12 SEC contests, due to a strained hip flexor ... Has a pair of 20-point outings (at Houston and vs. FIU) ... Has started five games ... Knocked down a pair of threes in road win at LSU, but hasn't been able to play since ... Scored 13 points and grabbed five rebounds in a season-high 38 minutes against South Carolina ... Saw first SEC action at Florida, scoring five points and grabbing four boards in 25 minutes ... Returned to action from stress fracture by scoring a career-high 21 points at Houston (17 in the first half) ... Had 21 points and went 5-of-9 from behind the arc against FIU ... Scored a game-high 34 and shot 7-of-9 from three-point range in first exhibition against Pikeville College.

		200	7-08	Mee	ks	Gam	e-bi	y-Gai	me					
Opponent	Min	FG-A	Pct	3PT-A	Pct	FT-A	Pct	O-D-T	PF	Α	TO	BS	ST	Pts
CENTRAL ARK. (2K)	start18	0-3	.000	0-0	.000	5-6	.833	2-1-3	2	1	0	0	0	5
GARDNER-WEBB (2k	() start 30	4-15	.267	1-6	.167	0-0	.000	1-1-2	1	1	1	0	0	9
LIBERTY			DNP											
TEXAS SOUTHERN			DNP											
STONY BROOK			DNP											
NORTH CAROLINA			DNP											
at Indiana			DNP											
vs. UAB			DNP											
at Houston	35	7-14	.500	4-9	.444	3-7	.429	0-5-5	1	1	3	0	1	21
TENNESSEE TECH			DNP											
SAN DIEGO	12	1-4	.250	0-2	.000	0-0	.000	1-1-2	4	0	1	0	0	2
FIU	start30	5-10	.500	5-9	.556	6-6	1.000	0-4-4	2	3	1	0	1	21
LOUISVILLE	start31	1-8	.125	1-5	.200	4-4	1.000	0-1-1	2	2	1	0	3	7
VANDERBILT			DNP											
at Mississippi State			DNP											
at Florida	25	1-6	.167	1-5	.200	2-2	1.000	2-2-4	5	1	1	1	0	5
TENNESSEE	18	3-8	.375	0-3	.000	2-2	1.000	0-0-0	0	2	1	0	1	8
SOUTH CAROLINA	start38	3-12	.750	2-6	.333	5-7	.714	2-3-5	2	3	3	0	0	13
at Georgia			DNP											
at Auburn			DNP											
ALABAMA			DNP											
at Vanderbilt	6	0-3	.000	0-2	.000	0-0	.000	0-2-2	0	0	0	0	0	0
at LSU	12	2-5	.400	2-3	.667	0-0	.000	0-1-1	0	2	0	0	0	6
GEORGIA			DNP											
ARKANSAS			DNP											
OLE MISS			DNP											
at Tennessee			DNP											
at South Carolina			DNP											
FLORIDA			DNP											
Georgia [SEC]			DNP											
Marquette [NCAA]														

SEASON/CAREER HIGHS

Points	-
Season	21, two times
Career	21, two times
Rebounds	
Season	5, two times
Career	9, two times
Field Goals	
Season	7 vs. Houston (12/18/07)
Career	7 vs. Houston (12/18/07)
Field Goal A	•
Season	15 vs. Gardner-Webb (11/7/07)
Career	15 vs. Gardner-Webb (11/7/07)
	Field Goals
Season	5 vs. FIU (12/29/07)
Career	5 vs. FIU (12/29/07)
Three-Point	
Season	9, two times
Career	9, two times
Free Throws	-
Season	6 vs. FIU (12/29/07)
Career Free Throw	6 vs. FIU (12/29/07)
Season	7, two times
Career	7, two times
Assists	r, two times
Season	3, two times
Career	5 vs. CofCharleston (11/28/06)
Steals	0 V3. COTOTICHESTOTI (1 1/20/00)
Season	3 vs. Louisville (1/5/08)
Career	6 vs. Mississippi State (3/9/07)
Blocked Sh	
Season	1 vs. Florida (1/19/08)
Career	1, three times
Minutes Pla	
Season	38 vs. South Carolina (1/26/08)
Career	41 vs. Mississippi State (3/9/07)

MISCELLANEOUS	2007-08	CAR
Double-Figure		
Scoring Games	3	19
Games Led UK		
In Scoring	0	1
Games With		
3+ Assists	2	10
Games Led UK		
In Assists	0	5
Games With		
3+ Three-Pointers	2	7

Meeks	' Car	eer St	tats												
Year	GP-S	MinAvg.	FG-A	Pct.	3FG-A	Pct.	FT-A	Pct.	RebAvg.	PF-D	Α	TO	Blk	Stl	PtsAvg.
2006-07	34-1	751-22.1	95-227	.419	44-121	.364	61-68	.897	96-2.8	44-0	51	40	2	32	295-8.7
2007-08	11-5	255-23.2	27-88	.307	16-50	.320	27-34	.794	29-2.6	19-1	16	12	1	6	97-8.8
Total	45-6	1006-22.4	122-315	.387	60-171	.351	88-102	.863	125-2.8	63-1	67	52	3	38	392-8.7
Meeks	' Car	eer Po	ostse	ason	Stat	5									
Year	GP-GS	Min-Avg	FG-A	Pct.	3FG-A	Pct.	FT-A	Pct.	RebAvg.	PF-D	Α	TO	Blk	Stl	PtsAvg.
SEC Tourn	2-0	65-32.5	8-20	.400	3-9	.333	7-7	1.000	12-6.0	3-0	7	2	0	7	26-13.0
NCAA Tourn	2-0	65-32.5	6-22	.273	4-14	.286	6-6	1.000	9-4.5	3-0	5	2	0	1	22-11.0
Total	4-0	130-32.5	14-42	.333	7-23	.304	13-13	1.000	21-5.3	6-0	12	4	0	8	48-12.0



Patrick Patterson

54

6-8 • 232 • Fr. Huntington, W.Va. (Huntington) Season Update: Out for the year with a stress fracture in left ankle ... Named SEC Co-Freshman of the Year by league coaches ... Also named second-team All-SEC ... Second-team all-district by NABC ... Was on pace to become first league freshman in 10 years to rank among the SEC's top 10 in both scoring and rebounding ... Second on the team in points (16.4, 9th in SEC) and leads club in rebounds (7.7, 6th in SEC) ... Finished year 54 points shy of Rex Chapman's UK freshman scoring record (464) ... Made 57 percent of his field goal attempts (5th in SEC) ... Ninth in the SEC in free throw percentage (.731) ... Started 25 games, reaching double figures in 22 of those ... Missed Houston game with a bad ankle ... Nine 20-point games . .. Had six double-doubles, the most for a UK freshman since Jamal Mashburn had six in 1990-91 ... Has been named SEC Freshman of the Week three times ... Had 20 points/8 rebounds/3 blocks in win over No. 3 Tennessee ... Had 23 points and 12 rebounds while playing 50 minutes of UK's double-OT win over Vanderbilt ... Recorded 19 points and nine rebounds against North Carolina ... Became the first UK freshman since 2001 to score 20 points and grab 10 rebounds in the same game.

	7	<u>:007-</u>	D8 I	Patte	r50	n Ga	me-	by-G	am	e				
Opponent	Min	FG-A	Pct	3PT-A	Pct	FT-A	Pct	O-D-T	PF	Α	TO	BS	ST	Pts
CENTRAL ARK. (2K)	start13	2-4	.500	0-0	.000	0-2	.000	0-3-3	4	1	2	0	1	4
GARDNER-WEBB (2)	() start32	5-9	.556	0-0	.000	2-2	1.000	4-8-12	1	1	2	2	1	12
LIBERTY	start32	8-13	.615	0-0	.000	7-8	.875	5-5-10	1	2	0	0	1	23
TEXAS SOUTHERN	start35	10-12	.833	0-0	.000	1-2	.500	1-6-7	2	5	0	2	5	21
STONY BROOK	start40	9-13	.692	0-0	.000	1-1	1.000	6-6-12	2	1	1	2	3	19
NORTH CAROLINA	start33	6-12	.500	0-0	.000	7-9	.778	4-5-9	5	2	3	0	0	19
at Indiana	start36	6-9	.667	0-0	.000	3-5	.600	2-3-5	2	2	5	0	0	15
vs. UAB	start33	8-9	.889	0-0	.000	2-2	1.000	3-4-7	5	3	4	2	0	18
at Houston			DNP											
TENNESSEE TECH	start39	11-14	.786	0-0	.000	2-4	.500	2-13-15	3	0	2	3	1	24
SAN DIEGO	start36	7-12	.583	0-0	.000	6-6	1.000	2-3-5	4	4	4	1	2	20
FIU	start26	7-11	.636	0-0	.000	6-8	.750	4-1-5	2	1	1	3	0	20
LOUISVILLE	start32	3-14	.214	0-2	.000	0-0	.000	2-5-7	5	0	6	2	1	6
VANDERBILT	start50	7-12	.583	0-0	.000	9-13	.692	6-6-12	4	1	3	2	1	23
at Mississippi State	start36	4-11	.364	0-0	.000	2-2	1.000	1-2-3	3	0	0	1	0	10
at Florida	start44	5-14	.357	0-0	.000	5-6	.833	5-3-8	5	3	0	1	0	15
TENNESSEE	start39	6-11	.545	0-0	.000	8-9	.889	3-5-8	4	3	4	3	0	20
SOUTH CAROLINA	start40	10-14	.714	0-0	.000	2-4	.500	6-3-9	1	2	1	2	2	22
at Georgia	start40	8-13	.615	0-0	.000	0-1	.000	2-4-6	2	2	1	0	1	16
at Auburn	start40	8-10	.800	0-0	.000	3-4	.750	1-7-8	1	3	4	1	0	19
ALABAMA	start39	5-11	.454	0-0	.000	2-3	.667	1-6-7	1	2	3	1	0	12
at Vanderbilt	start28	3-9	.333	0-0	.000	4-8	.500	3-2-5	4	1	1	0	0	10
at LSU	start33	7-10	.700	0-0	.000	0-1	.000	2-3-5	3	1	3	0	0	14
GEORGIA	start_40	8-15	.533	0-1	.000	4-4	1.000	3-6-9	2	1	0	2	0	20
ARKANSAS	start_40	5-11	.454	0-0	.000	4-6	.667	2-9-11	1	0	2	0	1	14
OLE MISS	start37	4-9	.444	0-0	.000	7-9	.778	1-3-4	2	2	0	1	1	15
at Tennessee			DNP											
at South Carolina			DNP											
FLORIDA			DNP											
Georgia [SEC]			DNP											
Marquette [NCAA]														

SEASON/CAREER HIGHS

Rebounds	
Career	24 vs. Tenn. Tech (12/22/07)
Season	24 vs. Tenn. Tech (12/22/07)
Points	

 Season
 15 vs. Tenn. Tech (12/22/07)

 Career
 15 vs. Tenn. Tech (12/22/07)

 Field Goals

 Season
 11 vs. Tenn. Tech (12/22/07)

 Career
 11 vs. Tenn. Tech (12/22/07)

 Field Goal Attempts

Season 14, four times
Career 14, four times
Three-Point Field Goals
Season 0

Career 0
Three-Point Attempts
Season 0

Career 0
Free Throws
Season 9 vs. Vanderbilt (1/12/08)

Season 9 vs. Vanderbilt (1/12/08)

Career 9 vs. Vanderbilt (1/12/08)

Free Throw Attempts
Season 13 vs. Vanderbilt (1/12/08)
Career 13 vs. Vanderbilt (1/12/08)

Assists
Season 5 vs. Texas Southern (11/24/07)

 Career
 5 vs. Texas Southern (11/24/07)

 Steals

 Season
 5 vs. Texas Southern (11/24/07)

 Career
 5 vs. Texas Southern (11/24/07)

Blocked Shots
Season 3, three times
Career 3, three times
Minutes Played

 Season
 50 vs. Vanderbilt (1/12/08)

 Career
 50 vs. Vanderbilt (1/12/08)

MISCELLANEOUS	2007-08	CAR
Double-Figure	00	00
Scoring Games	23	23
Games Led UK		
In Scoring	8	8
Games With		
10+ Rebounds	6	6
Games Led UK		
In Rebounds	13	13
Games With		
Double-Double	6	6

Patte	rson's	s Care	er Sta	ats											
Year	GP-S	MinAvg.	FG-A	Pct.	3FG-A	Pct.	FT-A	Pct.	RebAvg.	PF-D	Α	TO	Blk	Stl	PtsAvg.
2007-08	25-25	893-35.7	162-282	.574	0-3	.0	87-119	.731	192-7.7	69-4	43	52	31	21	411-16.4
Patte	rson'	s Care	er Po	stss	ason	Stat	ts								
Year	GP-GS	Min-Avg	FG-A	Pct.	3FG-A	Pct.	FT-A	Pct.	RebAvg.	PF-D	Α	TO	Blk	Stl	PtsAvg.
SEC Tourn	0-0	0-0.0	0-0	.000	0-0	.000	0-0	.000	0-0.0	0-0	0	0	0	0	0-0.0
NCAA Tourn	0-0	0-0.0	0-0	.000	0-0	.000	0-0	.000	0-0.0	0-0	0	0	0	0	0-0.0
Total	0-0	0-0.0	0-0	.000	0-0	.000	0-0	.000	0-0.0	0-0				0	



Dwight Perry

6-1 • 179 • So. Durham, N.C. (Southern)

Season Update: Walkon is in his second season with the UK program ... Has played in seven games ... Scored his first points as a Wildcat against FIU, converting two of three free throw attempts ... Recorded a career-high five minutes against Texas Southern and had four minutes at Indiana ... Played two minutes against Liberty and Tennessee Tech.

		20 0	7-OE	8 Per	ry G	iame	:-by	-Gan	ne					
Opponent	Min	FG-A	Pct	3PT-A	Pct	FT-A	Pct	O-D-T	PF	Α	TO	BS	ST	Pts
CENTRAL ARK. (2K)	1	0-1	.000	0-0	.000	0-0	.000	0-0-0	0	0	0	0	0	0
GARDNER-WEBB (2K)			DNP											
LIBERTY	2	0-1	.000	0-1	.000	0-0	.000	0-0-0	0	0	1	0	0	0
TEXAS SOUTHERN	5	0-0	.000	0-0	.000	0-0	.000	0-0-0	0	0	0	0	0	0
STONY BROOK			DNP											
NORTH CAROLINA			DNP											
at Indiana	4	0-1	.000	0-1	.000	0-0	.000	0-0-0	0	0	0	0	0	0
vs. UAB			DNP											
at Houston	+0	0-0	.000	0-0	.000	0-0	.000	0-0-0	0	0	0	0	0	0
TENNESSEE TECH	2	0-0	.000	0-0	.000	0-0	.000	0-0-0	0	0	0	0	0	0
SAN DIEGO			DNP											
FIU	3	0-0	.000	0-0	.000	2-3	.667	0-0-0	0	0	0	0	0	2
LOUISVILLE			DNP											
VANDERBILT			DNP											
at Mississippi State			DNP											
at Florida			DNP											
TENNESSEE			DNP											
SOUTH CAROLINA			DNP											
at Georgia			DNP											
at Auburn			DNP											
ALABAMA			DNP											
at Vanderbilt			DNP											
at LSU			DNP											
GEORGIA			DNP											
ARKANSAS			DNP											
OLE MISS			DNP											
at Tennessee			DNP											
at South Carolina			DNP											
FLORIDA			DNP											
Georgia [SEC]			DNP											
Marquette [NCAA]														

Points 2 vs. FIU (12/31/07) Season 2 vs. FIU (12/31/07) Career Rebounds Season Career 1 vs. Tennessee (1/28/07) **Field Goals** Season Career Field Goal Attempts Season 1, three times Career 1, four times **Three-Point Field Goals** Season Career Three-Point Attempts Season 1, two times Career 1, three times Free Throws Season 2 vs. FIU (12/31/07) 2 vs. FIU (12/31/07) Career Free Throw Attempts 3 vs. FIU (12/31/07) Season Career 3 vs. FIU (12/31/07)

Assists Season Career

Steals Season

Career

Career

Season

0

0

0 **Blocked Shots** Season

0

0 Minutes Played

SEASON/CAREER HIGHS

Career	5 vs. lexa	s Southern (11	(24/07)
MISCELL		2007-08	CAR
Double-Figure Scoring Gar		0	0
Games Led	UK		
In Scoring		0	0
Games With	1		
3+ Assists		0	0
Games Led	UK		
In Assists		0	0
Games With	1		
3+ Three-Po	ointers	0	0

5 vs. Texas Southern (11/24/07)

_	_														
Perry's				D.1	050.4	D.1	FT 4	D. (D.L. A	DE D			BII	041	Dia A
Year	GP-S	MinAvg.	FG-A	Pct.	3FG-A	Pct.	FT-A	Pct.	RebAvg.	PF-D	Α	TO	Blk	Stl	PtsAvg.
2006-07	4-1	0-0	0-1	.0	0-1	.0	0-0	.000	1-0.3	1-0	0	0	0	0	0-0.0
2007-08	7-0	17-2.4	0-3	.0	0-2	.0	2-3	.667	0-0.0	0-0	0	1	0	0	2-0.3
Total	11-1	17-1.5	0-4	.0	0-3	.0	2-3	.667	1-0.1	1-0	0	1	0	0	2-0.2
Perry'	s Cai	reer Po	ostse	asoı	n Stai	ts									
Year	GP-GS	Min-Avg	FG-A	Pct.	3FG-A	Pct.	FT-A	Pct.	RebAvg.	PF-D	Α	TO	Blk	Stl	PtsAvg.
SEC Tourn	0-0	0-0.0	0-0	.000	0-0	.000	0-0	.000	0-0.0	0-0	0	0	0	0	0-0.0
NCAA Tourn	1-1	0-0.0	0-0	.000	0-0	.000	0-0	.000	0-0.0	1-0	0	0	0	0	0-0.0
Total	1-1	0-0.0	0-0	.000	0-0	.000	0-0	.000	0-0.0	1-0	0	0	0	0	0-0.0



Michael Porter

6-2 • 190 • So. Modesto, Calif. (Modesto Christian) Season Update: Sophomore has started nine games ... Did not play against Louisville, Tennessee, South Carolina, Vanderbilt, LSU or Georgia ... Shooting 48 percent (12-of-25) from three-point range in last 15 games ... Averaging 16 minutes ... Knocked down a pair of three-pointers in 20 minutes at Auburn ... Scored four points in 18 minutes at Georgia ... Had career highs in points (9), assists (7), three-pointers (3) and minutes (39) against UAB ... Started and led team with four assists against North Carolina ... Played 34 minutes off the bench against Stony Brook ... Scored five points against Liberty ... Fouled out of losses to Gardner-Webb, Indiana and Houston.

		500	7-08	Por	ter	Gam	e-by	y-Gar	ne					
Opponent	Min	FG-A	Pct	3PT-A	Pct	FT-A	Pct	O-D-T	PF	Α	TO	BS	ST	Pts
CENTRAL ARK. (2K) sta	art24	0-3	.000	0-0	.000	0-0	.000	1-3-4	0	2	2	0	3	0
GARDNER-WEBB (2K)	start9	0-1	.000	0-1	.000	0-0	.000	0-0-0	5	0	0	0	2	0
LIBERTY	art14	1-1	1.000	1-1	1.000	2-2	1.000	1-2-3	1	2	0	0	1	5
TEXAS SOUTHERN	14	1-3	.333	0-1	.000	0-0	.000	0-2-2	2	2	0	0	0	2
STONY BROOK	34	0-4	.000	0-2	.000	0-0	.000	0-3-3	4	4	5	1	2	0
NORTH CAROLINA sta	art28	1-3	.333	1-2	.500	0-0	.000	1-3-4	2	4	2	0	0	3
at Indiana sta	art21	1-4	.250	1-2	.500	0-0	.000	1-0-1	5	0	3	0	0	3
	art39	3-6	.500	3-5	.600	0-0	.000	0-2-2	2	7	3	0	0	9
	art33	2-2	1.000	2-2	1.000	0-0	.000	0-1-1	5	1	6	0	0	6
	art28	2-8	.250	1-3	.333	0-0	.000	1-1-2	2	3	5	0	2	5
07 11 12 12 0 0	start7	0-1	.000	0-0	.000	0-0	.000	0-0-0	1	0	0	0	2	0
FIU	13	0-2	.000	0-2	.000	2-2	1.000	0-1-1	0	1	2	0	1	2
LOUISVILLE			DNP											
VANDERBILT	1	0-0	.000	0-0	.000	0-0	.000	0-0-0	0	0	0	0	0	0
at Mississippi State	1	1-1	1.000	1-1	1.000	0-0	.000	0-0-0	1	0	1	0	0	3
at Florida	+0	0-0	.000	0-0	.000	0-0	.000	0-0-0	1	0	0	0	0	0
TENNESSEE			DNP											
SOUTH CAROLINA			DNP											
at Georgia	18	1-2	.500	1-2	.500	1-2	.500	0-0-0	2	0	1	0	2	4
at Auburn	20	2-3	.667	2-3	.667	0-0	.000	0-1-1	4	0	4	0	1	6
ALABAMA	8	0-3	.000	0-3	.000	0-0	.000	0-0-0	0	0	0	0	1	0
at Vanderbilt			DNP											
at LSU			DNP											
GEORGIA			DNP											
ARKANSAS	1	0-0	.000	0-0	.000	0-0	.000	0-0-0	0	0	0	0	1	0
OLE MISS	6	0-0	.000	0-0	.000	0-0	.000	0-0-0	1	0	2	0	2	0
at Tennessee	16	0-1	.000	0-0	.000	0-0	.000	0-1-1	1	0	1	0	0	0
at South Carolina	11	0-0	.000	0-0	.000	0-0	.000	0-0-0	2	0	1	0	0	0
FLORIDA	15	0-0	.000	0-0	.000	0-0	.000	0-1-1	1	1	0	0	0	0
Georgia [SEC]	1	0-0	.000	0-0	.000	0-0	.000	0-0-0	0	0	1	0	1	0
Marquette [NCAA]														

SEASON/CAREER HIGHS

 Points

 Season
 9 vs. UAB (12/15/07)

 Career
 9 vs. UAB (12/15/07)

Rebounds

Season 4, two times

Career 5 vs. Louisville (12/16/06)

Field Goals

Season 3 vs. UAB (12/15/07) Career 3 vs. UAB (12/15/07)

Field Goal Attempts

 Season
 8 vs. Tenn. Tech (12/22/07)

 Career
 8 vs. Tenn. Tech (12/22/07)

 Three-Point Field Goals

Inree-Point Field Goals

Season 3 vs. UAB (12/15/07) Career 3 vs. UAB (12/15/07)

Three-Point Attempts

Season 5 vs. UAB (12/15/07) Career 5 vs. UAB (12/15/07)

Free Throws

Season 2 vs. Liberty (11/21/07) Career 2, two times

Free Throw Attempts
Season 2, three times
Career 2, five times

Assists

Season 7 vs. UAB (12/15/07) Career 7 vs. UAB (12/15/07) Steals

Season 3 vs. Central Ark. (11/6/07) Career 3 vs. Central Ark. (11/6/07)

Blocked Shots

Season 1 vs. Stony Brook (11/27/07)
Career 1, four times

Minutes Played

Season 39 vs. UAB (12/15/07) Career 39 vs. UAB (12/15/07)

MISCELLANEOUS	2007-08	CAR
Double-Figure		
Scoring Games	0	0
Games Led UK		
In Scoring	0	0
Games With		
3+ Assists	4	6
Games Led UK		
In Assists	2	2
Games With		
3+ Three-Pointers	1	1

Porte	's Ca	reer 9	itats												
Year	GP-S	MinAvg.	FG-A	Pct.	3FG-A	Pct.	FT-A	Pct.	RebAvg.	PF-D	Α	TO	Blk	Stl	PtsAvg.
2006-07	29-0	195-6.7	16-45	.356	9-26	.346	3-4	.750	25-0.9	18-0	24	22	3	4	44-1.5
2007-08	24-9	363-15.1	15-48	.313	13-30	.433	5-6	.833	26-1.1	42-3	27	39	1	21	48-2.0
Total	53-9	558-10.5	31-93	.333	22-56	.393	8-10	.800	51-1	60-3	51	61	4	25	92-1.7
Porte	's Ca	reer F	osts	easo	n S ta	ts									
Year	GP-GS	Min-Avg	FG-A	Pct.	3FG-A	Pct.	FT-A	Pct.	RebAvg.	PF-D	Α	TO	Blk	Stl	PtsAvg.
SEC Tourn	1-0	1-1.0	0-0	.000	0-0	.000	0-0	.000	0-0.0	0-0	0	1	0	1	0-0.0
NCAA Tourn	1-0	0-0.0	0-0	.000	0-0	.000	0-0	.000	0-0.0	0-0	0	0	0	0	0-0.0
Total	2-0	1-0.5	0-0	.000	0-0	.000	0-0	.000	0-0.0	0-0	0	1	0	1	0-0.0



Perru Stevenson

6-9 • 201 • So. Lafayette, La. (Northside)

Season Update: Averaging 9.3 points, 10.0 boards, 2.5 blocks and 35.8 minutes in four games since teammate Patrick Patterson was lost for the season ... Leads Kentucky with 45 blocks, and has 35 in last 14 games ... Shooting 57 percent from the field ... Has made 22 of his last 26 free throws (.846) ... Has grabbed double-figure rebounds in three of last four games ... Recorded 18 points, 10 rebounds and five blocks in Senior Day win over Florida ... Had 13 points and a career-high 14 rebounds at Tennessee ... Had seven points, five rebounds and six blocks vs. Ole Miss ... Posted eight points and seven rebounds against Arkansas ... Contributed eight points, nine rebounds and two blocks in win over Alabama ... Recorded 14 points, seven rebounds and a season-high five blocks in win over Tennessee ... Collected a career-high five steals in UK's double-overtime win over Vanderbilt ... Earned first start of the season and played 34 minutes against Tennessee Tech ... Scored 10 points and grabbed six rebounds at Indiana ... Recorded first career double-double against Stony Brook, setting career highs in points (18), rebounds (10) and steals (3).

	2	007-	D8 5	teve	nsoi	n Ga	me-	·by-G	iaπ	12				
Opponent	Min	FG-A	Pct	3PT-A	Pct	FT-A	Pct	O-D-T	PF	Α	TO	BS	ST	Pts
CENTRAL ARK. (2K)	11	1-3	.333	0-0	.000	0-0	.000	1-0-1	0	0	0	1	1	2
GARDNER-WEBB (2K)	20	2-4	.500	0-0	.000	0-0	.000	0-3-3	2	0	2	0	0	4
LIBERTY	12	1-1	1.000	0-0	.000	0-1	.000	2-2-4	1	0	2	0	0	2
TEXAS SOUTHERN	3	0-0	.000	0-0	.000	0-0	.000	0-1-1	0	0	3	0	0	0
STONY BROOK	27	8-11	.727	0-0	.000	2-4	.500	7-3-10	2	2	4	1	3	18
NORTH CAROLINA	8	1-1	1.000	0-0	.000	0-0	.000	1-2-3	5	0	0	1	0	2
at Indiana	26	3-5	.600	0-0	.000	4-4	1.000	2-4-6	3	2	2	0	1	10
vs. UAB	28	2-3	.667	0-0	.000	0-0	.000	2-3-5	0	1	1	0	1	4
at Houston	6	0-0	.000	0-0	.000	0-0	.000	0-0-0	1	0	0	2	0	0
TENNESSEE TECH	start34	2-3	.667	0-0	.000	0-2	.000	2-6-8	1	3	4	2	2	4
SAN DIEGO	18	2-4	.500	0-0	.000	2-3	.667	0-5-5	2	0	1	1	0	6
FIU	5	0-0	.000	0-0	.000	0-0	.000	0-0-0	0	0	0	0	0	0
LOUISVILLE	8	1-1	1.000	0-0	.000	0-0	.000	1-0-1	4	0	1	0	1	2
VANDERBILT	33	0-3	.000	0-0	.000	0-0	.000	1-2-3	4	0	3	0	5	0
at Mississippi State	23	2-3	.667	0-0	.000	0-0	.000	3-4-7	5	1	0	2	0	4
at Florida	15	2-3	.667	0-0	.000	0-0	.000	1-1-2	5	0	1	0	1	4
TENNESSEE	37	6-7	.857	0-0	.000	2-3	.667	3-4-7	4	2	2	5	0	14
SOUTH CAROLINA	36	3-8	.375	0-0	.000	6-6	1.000	2-3-5	1	1	3	1	1	12
at Georgia	31	1-3	.333	0-0	.000	4-6	.667	1-2-3	3	1	0	2	0	6
at Auburn	35	4-5	.800	0-0	.000	2-2	1.000	1-3-4	5	2	2	1	2	10
ALABAMA	33	3-4	.750	0-0	.000	2-2	1.000	3-6-9	3	1	1	2	1	8
at Vanderbilt	12	2-2	1.000	0-0	.000	1-1	1.000	1-2-3	5	0	1	1	0	5
at LSU	27	1-5	.200	0-0	.000	0-0	.000	2-2-4	4	2	1	3	0	2
GEORGIA	28	0-4	.000	0-0	.000	2-2	1.000	1-6-7	1	1	1	4	0	2
ARKANSAS	32	3-6	.500	0-0	.000	2-2	1.000	4-3-7	4	0	2	0	1	8
OLE MISS	31	3-5	.600	0-0	.000	1-2	.500	0-5-5	2	2	2	6	2	7
at Tennessee	37	4-8	.500	0-0	.000	5-6	.833	6-8-14	1	1	1	2	0	13
at South Carolina	33	1-3	.333	0-0	.000	0-0	.000	0-6-6	4	1	1	2	1	2
FLORIDA	36	6-6	1.000	0-0	.000	6-8	.750	4-6-10	3	0	2	5	2	18
Georgia [SEC]	37	1-3	.333	0-0	.000	2-2	1.000	3-7-10	4	2	1	1	3	4
Marquette [NCAA]														

SEASON/CAREER HIGHS

Points Season

18, two times Career 18. two times

Rebounds

Season 14 vs. Tennessee (3/2/08) Career 14 vs. Tennessee (3/2/08)

Field Goals

8 vs. Stony Brook (11/27/07) Season Career 8 vs. Stony Brook (11/27/07)

Field Goal Attempts

11 vs. Stony Brook (11/27/07) Season Career 11 vs. Stony Brook (11/27/07)

Three-Point Field Goals

Season Career

Three-Point Attempts

Season Career 0 Free Throws

Season 6, two times Career 6, two times

Free Throw Attempts 8 vs. Florida (3/9/08) Season

Career 8 vs. Florida (3/9/08) Assists 3 vs. Tennessee Tech (12/22/07)

Season

Career 3 vs. Tennessee Tech (12/22/07) Steals

Season Career

5 vs. Vanderbilt (1/12/08) 5 vs. Vanderbilt (1/12/08)

Blocked Shots

Season 6 vs. Ole Miss (2/27/08) Career 7 vs. Miami, Ohio (11/15/06) Minutes Played

37. three times Season Career 37, three times

MISCELLANEOUS 2007-08 CAR Double-Figure Scoring Games 9 Games Led UK In Scoring Games With 10+ Rebounds Games Led UK 6 In Rebounding 6 Games With 3+ Blocks 5 7

Steve	nson'	s Care	er St	ats											
Year	GP-S	MinAvg.	FG-A	Pct.	3FG-A	Pct.	FT-A	Pct.	RebAvg.	PF-D	Α	TO	Blk	Stl	PtsAvg.
2006-07	33-5	330-10.0	40-61	.656	0-0	.000	16-30	.533	71-2.2	22-0	11	22	26	3	96-2.9
2007-08	30-1	722-24.1	65-114	.570	0-0	.000	43-56	.768	153-5.1	79-5	25	44	45	28	173-5.8
Total	63-6	1052-16.7	105-175	.600	0-0	.000	59-86	.686	224-3.6	101-5	36	66	71	31	269-4.3
Steve	nson'	s Care	er Po	sts	eason	Sta	ts								
Year	GP-GS	Min-Avg	FG-A	Pct.	3FG-A	Pct.	FT-A	Pct.	RebAvg.	PF-D	Α	TO	Blk	Stl	PtsAvg.
SEC Tourn	3-0	57-19.0	3-5	.600	0-0	.000	2-2	1.000	13-4.3	5-0	3	2	2	4	8-2.7
NCAA Tourn	2-0	6-3.0	1-1	1.000	0-0	.000	0-0	.000	1-0.5	1-0	0	1	0	0	2-1.0
Total	5-0	63-12.6	4-6	.667	0-0	.000	2-2	1.000	14-2.8	6-0	3	3	2	4	10-2.0



A.J. Stewart

6-8 • 207 • Fr. Jacksonville, Fla. (Arlington Country Day) Season Update: True freshman earned first career start against San Diego ... Averaging nine minutes a game in 21 contests ... Has played in 10-straight games ... Scored four points and grabbed three boards in 11 minutes against Florida ... Had a key block late in the game at Tennessee ... Played nine first-half minutes at LSU ... Had three points and a team-high six rebounds in 21 minutes at Vanderbilt ... Scored nine points to go along with five rebounds in win over Tennessee Tech ... Scored six points and grabbed four boards in 18 minutes against North Carolina ... Earned first start against Texas Southern ... Scored five points and grabbed six boards against TSU ... Did not play against Stony Brook ... Played 29 minutes against Llberty, scoring 10 points to go along with four rebounds and three blocks ... Also had an assist and two steals against the Flames ... Saw five minutes of action against Gardner-Webb.

		2007	'-08	Stew	art	Gan	ne-b	y-Ga	ıme	⊒				
Opponent	Min	FG-A	Pct	3PT-A	Pct	FT-A	Pct	O-D-T	PF	Α	TO	BS	ST	Pts
CENTRAL ARK. (2K)			DNP											
GARDNER-WEBB (2K)) 5	0-3	.000	0-0	.000	0-0	.000	0-0-0	0	0	0	0	0	0
LIBERTY	29	5-7	.714	0-0	.000	0-0	.000	0-4-4	3	1	1	3	2	10
TEXAS SOUTHERN	start23	2-2	1.000	0-0	.000	1-3	.333	3-3-6	1	1	5	1	0	5
STONY BROOK			DNP											
NORTH CAROLINA	18	3-3	1.000	0-0	.000	0-0	.000	1-3-4	3	1	1	2	1	6
at Indiana	12	0-2	.000	0-0	.000	1-2	.500	0-0-0	2	1	2	0	0	1
vs. UAB			DNP											
at Houston	15	1-1	1.000	0-0	.000	0-0	.000	1-3-4	2	1	2	0	0	2
TENNESSEE TECH	20	4-7	.571	0-0	.000	1-2	.500	1-4-5	3	1	2	0	2	9
SAN DIEGO	start 5	0-0	.000	0-0	.000	2-2	1.000	1-1-2	0	0	1	0	0	2
FIU			DNP											
LOUISVILLE	3	0-0	.000	0-0	.000	0-0	.000	1-1-2	3	0	0	0	0	0
VANDERBILT			DNP											
at Mississippi State	1	0-0	.000	0-0	.000	0-0	.000	0-1-1	0	0	0	0	0	0
at Florida	+0	0-0	.000	0-0	.000	0-0	.000	0-0-0	0	0	0	0	0	0
TENNESSEE			DNP											
SOUTH CAROLINA			DNP											
at Georgia			DNP											
at Auburn			DNP											
ALABAMA	+0	0-0	.000	0-0	.000	0-0	.000	0-0-0	1	0	0	0	0	0
at Vanderbilt	21	1-3	.333	0-0	.000	1-2	.500	1-5-6	2	0	3	2	1	3
at LSU	9	0-0	.000	0-0	.000	0-0	.000	0-1-1	0	0	0	0	0	0
GEORGIA	1	0-0	.000	0-0	.000	0-0	.000	0-0-0	0	0	0	0	0	0
ARKANSAS	2	0-1	.000	0-0	.000	0-0	.000	0-0-0	1	0	0	0	0	0
OLE MISS	4	1-1	1.000	0-0	.000	0-0	.000	0-0-0	0	0	1	0	0	2
at Tennessee	+0	0-0	.000	0-0	.000	0-0	.000	0-0-0	0	0	0	1	0	0
at South Carolina	3	1-1	1.000	0-0	.000	0-0	.000	0-0-0	1	0	2	0	0	2
FLORIDA	11	2-3	.667	0-0	.000	0-2	.000	1-2-3	1	0	0	0	0	4
Georgia [SEC]	5	0-0	.000	0-0	.000	0-0	.000	0-2-2	2	0	1	0	0	0
Marquette [NCAA]														

SEASON/CAREER HIGHS

SEAS	ON/CAREER HIGHS
Points	-
Season	10 vs. Liberty (11/21/07)
Career	10 vs. Liberty (11/21/07)
Rebounds	S
Season	6, two times
Career	6, two times
Field Goa	ls
Season	5 vs. Liberty (11/21/07)
Career	5 vs. Liberty (11/21/07)
Field Goa	l Attempts
Season	7, two times
Career	7, two times
Three-Poi	nt Field Goals
Season	0
Career	0
Three-Poi	nt Attempts
Season	0
Career	0
Free Thro	ws
Season	2 vs. San Diego (12/29/07)
Career	2 vs. San Diego (12/29/07)
Free Thro	w Attempts
Season	3 vs. Texas Southern (11/24/07
Career	3 vs. Texas Southern (11/24/07
Assists	•
Season	1, six times
Career	1, six times
Steals	
Season	2, two times
Career	2, two times
Blocked S	Shots
Season	3 vs. Liberty (11/21/07)
Career	3 vs. Liberty (11/21/07)
Minutes P	
Season	29 vs. Liberty (11/21/07)
^	00 17 (44/04/07)


MISCELLANEOUS	2007-08	CAR
Double-Figure		
Scoring Games	1	1
Games Led UK		
In Scoring	0	0
Games With		
5+ Rebounds	3	3
Games Led UK		
In Rebounding	1	1
Games With		
3+ Blocks	1	1

29 vs. Liberty (11/21/07)

Career

Stewa	rt's (areer	Stat	5											
Year	GP-S	MinAvg.	FG-A	Pct.	3FG-A	Pct.	FT-A	Pct.	RebAvg.	PF-D	Α	TO	Blk	Stl	PtsAvg.
2007-08	21-2	187-8.9	20-34	.588	0-0	.000	6-13	.462	40-1.9	25-0	6	21	9	6	46-2.2
Stewa	rt's (Career	Post	tsea	50n 5	tats									
Year	GP-GS	Min-Avg	FG-A	Pct.	3FG-A	Pct.	FT-A	Pct.	RebAvg.	PF-D	Α	TO	Blk	Stl	PtsAvg.
SEC Tourn	1-0	5-5.0	0-0	.000	0-0	.000	0-0	.000	2-2.0	2-0	0	1	0	0	0-0.0
NCAA Tourn	0-0	0-0.0	0-0	.000	0-0	.000	0-0	.000	0-0.0	0-0	0	0	0	0	0-0.0
Total	1-0	5-5.0	0-0	.000	0-0	.000	0-0	.000	2-2.0	2-0	0	1	0	0	0-0.0

ENTUCKY BASKI



Williams

6-11 • 260 • Fr. Solihull, England (Bishop Ireton [Va.])

Season Update: True freshman has seen the floor in five games ... Played 19 minutes in season-opening win over Central Arkansas ... Scored four points to go along with five rebounds ... Also had an assist against UCA.

2007-08 Williams Game-by-Game Pct PF Pts Opponent Min FG-A Pct 3PT-A FT-A Pct O-D-T Α TO BS ST CENTRAL ARK. (2K) .667 .000 0-0 .000 4 19 2-3 0-0 2-3-5 0 0 GARDNER-WEBB (2K) DNP LIBERTY 0-0 .000 0-0 .000 0-0 .000 0-0-0 0 0 **TEXAS SOUTHERN** 4 0-1 .000 0-0 .000 0-0 .000 0-0-0 0 0 0 0 STONY BROOK DNP NORTH CAROLINA DNP DNP at Indiana vs. UAB DNP DNP at Houston TENNESSEE TECH 3 0-1 .0000-0 .000 0-0 .000 0-0-0 0 0 0 0 0 0 DNP SAN DIEGO FIU 0-1 0-0 .000 0-0-0 .000 0-0 .000 0 0 0 0 0 0 LOUISVILLE DNP **VANDERBILT** DNP at Mississippi State DNP DNP at Florida **TENNESSEE** DNP SOUTH CAROLINA DNP DNF at Georgia at Auburn DNP ALABAMA DNP DNP at Vanderbilt at LSU DNP DNP **GEORGIA ARKANSAS** DNP OLE MISS DNP at Tennessee DNP at South Carolina DNP **FLORIDA** DNP Georgia [SEC] DNP Marquette [NCAA]

SEASON/CAREER HIGHS Points Season 4 vs. Central Ark. (11/6/07)

Career 4 vs. Central Ark. (11/6/07)

Rebounds

Season 5 vs. Central Ark. (11/6/07) Career 5 vs. Central Ark. (11/6/07)

Field Goals

2 vs. Central Ark. (11/6/07) Season Career 2 vs. Central Ark. (11/6/07)

Field Goal Attempts

Season 3 vs. Central Ark. (11/6/07) Career 3 vs. Central Ark. (11/6/07)

Three-Point Field Goals

Season Career Three-Point Attempts

Season 0 Career

Free Throws Season Career

Free Throw Attempts Season 0 Career

Assists

Season 1 vs. Central Ark. (11/6/07) 1 vs. Central Ark. (11/6/07) Career

Steals Season 0 Career 0 **Blocked Shots**

Season 1 vs. Central Ark. (11/6/07) Career 1 vs. Central Ark. (11/6/07)

Minutes Played

, 19 vs. Central Ark. (11/6/07) Season Career 19 vs. Central Ark. (11/6/07)

MISCELLANEOUS	2007-08	CAR
Double-Figure		
Scoring Games	0	0
Games Led UK		
In Scoring	0	0
Games With		
5+ Rebounds	1	1
Games Led UK		
In Rebounds	0	0
Games With		
Double-Double	0	0

Williar	ns' Ca	areer	Stats	i											
Year	GP-S	MinAvg.	FG-A	Pct.	3FG-A	Pct.	FT-A	Pct.	RebAvg.	PF-D	Α	TO	Blk	Stl	PtsAvg.
2007-08	5-0	30-6.0	2-6	.333	0-0	.000	0-0	.000	5-1.0	3-0	1	2	0	0	4-0.8
Williar	ns' C	areer	Posts	ieas	on St	ats									
Year	GP-GS	Min-Avg	FG-A	Pct.	3FG-A	Pct.	FT-A	Pct.	RebAvg.	PF-D	Α	TO	Blk	Stl	PtsAvg.
SEC Tourn	0-0	0-0.0	0-0	.000	0-0	.000	0-0	.000	0-0.0	0-0	0	0	0	0	0-0.0
NCAA Tourn	0-0	0-0.0	0-0	.000	0-0	.000	0-0	.000	0-0.0	0-0	0	0	0	0	0-0.0
Total	0-0	0-0.0	0-0	.000	0-0	.000	0-0	.000	0-0.0	0-0	0	Λ.	Λ.	Λ.	0-0.0

MISCELLANEOUS KENTUCKY STATS

Ramel Bradley	12
Joe Crawford	12
Patrick Patterson	8
Perry Stevenson	
LEADING REBOUNDER Patrick Patterson	13
Perry Stevenson	(
Ramel Bradley	Ę
Derrick Jasper	Ę
Joe Crawford	2
Ramon Harris	2
Mark Coury	•
AJ Stewart	•
LEADER IN ASSISTS	
Ramel Bradley	13
Derrick Jasper	(
Joe Crawford	Ę
Ramon Harris	3
Michael Porter	3
Patrick Patterson	2
Mark Coury	
Perry Stevenson	
CHARGES DRAWN	
Opponents	37
Kentucky	15
Ramel Bradley	2
Perry Stevenson	3
Joe Crawford	2
Patrick Patterson	2
Derrick Jasper	
Jodie Meeks	
Dwight Perry	
Michael Porter	_
DUNKS	
Opponents	41
Kentucky	80
Patrick Patterson	34
Perry Stevenson	26
Joe Crawford	-
A.J. Stewart	
Ramon Harris	3
Jared Carter	2
Mark Coury	
20-POINT SCORING GAMES	
Opponents	11
Kentucky	34
Joe Crawford	12
Ramel Bradley	1
Patrick Patterson	Ç
Jodie Meeks	2
TECHNICAL FOULS	
Opponents	-
Kentucky	
Bench	4
Ramel Bradley	
Joe Crawford Perry Stevenson	

IEOUS KENT	
FOUR-POINT PLAYS	
Opponents	2
Kentucky	0
THREE-POINT PLAYS	
Opponents	21
Kentucky	33
nontaony	
Joe Crawford	11
Ramel Bradley	6
Patrick Patterson	6
Perry Stevenson	6
Ramon Harris	2
Mark Coury	1
Jodie Meeks	1
UK'S FIRST SUBSTITUTION	
Perry Stevenson	15
Derrick Jasper	10
Joe Crawford	3
Alex Legion	2
Michael Porter	2
A.J. Stewart	2
Ramel Bradley	1
Jared Carter	1
Jodie Meeks	1
FORCED 5-SECOND CALLS	
Opponents	6
Kentucky	2
FORCED Opponents Kentucky	5 7
10-SECOND VIOLATIONS FORCED	
Opponents	0
Kentucky	0
THREE-SECOND VIOLATIONS	
Opponents	1
Kentucky	9
WIND DALLO CONTROLLED	
JUMP BALLS CONTROLLED Opponents	20
Kentucky	14
Patrick Patterson 13/27 (481)
Perry Stevenson 1/2 (.	
Mark Coury 0/4 (.	
Ramon Harris 0/1 (.	000)
FIRST SCORE	
Opponents	21
Kentucky	9
Mark Courv	2
Mark Coury Patrick Patterson	3
Ramon Harris	2
Joe Crawford	1
	<u> </u>
RUNS OF 10-0 OR BETTER	
Opponents	14

Kentucky

LARGEST HALFTIME LEAD

25, 43-18 vs. Texas Southern (11/24/07)

LARGEST HALFTIME DEFICIT

30, 41-11 at Vanderbilt (2/12/08)

LARGEST UK LEAD

53, 83-30 vs. Texas Southern (11/24/07)

LARGEST UK DEFICIT

43, 78-35 at Vanderbilt (2/12/08)

LARGEST UK WIN

48, 83-35 vs. Texas Southern (11/24/07)

LARGEST UK DEFEAT

41, 93-52 at Vanderbilt (2/12/08)

MOST CONSECUTIVE UK PTS

15 vs. Texas Southern (11/24/07)

MOST CONSECUTIVE OPP PTS

16 by UAB (12/15/07)

LONGEST WINNING STREAK

5 games (1/22-2/9)

LONGEST LOSING STREAK

4 games (12/1-12/18)

LARGEST HOME CROWD

24,386 vs. Louisville (1/5/08)

LARGEST ROAD CROWD

21,628 at Tennessee (3/2/08)

LARGEST NEUTRAL CROWD

14,241 vs. UAB at Freedom Hall (12/15/07)

Specialty Stats

POT - Points off turnovers PP - Points in the paint 2nd - Second chance points BP - Points off the bench

KENTUCKY-OPPONENT

Opponent	POT	PP	2nd	BP
C. Arkansas	24-10	38-12	18-9	35-6
Gardner-Webb	14-18	22-30	8-7	21-10
Liberty	22-14	40-22	14-14	36-7
Texas Southern	29-11	40-16	7-6	6-8
Stony Brook	16-24	44-16	18-8	22-15
North Carolina	16-33	32-24	15-14	34-33
Indiana	9-14	26-24	6-13	16-11
UAB	11-25	29-26	4-9	20-21
Houston	10-24	30-20	7-28	29-18
Tennessee Tech	7-16	32-16	9-5	28-21
San Diego	12-21	32-22	6-14	24-7
Fla. International	27-5	26-20	8-13	22-22
Louisville	18-25	30-30	5-5	27-23
Vanderbilt	24-27	30-22	18-2	6-17
Mississippi St.	13-9	26-24	6-13	7-3
Florida	14-9	36-34	20-7	12-11
Tennessee	7-12	28-28	9-14	25-20
South Carolina	11-20	34-26	15-15	17-2
Georgia	11-2	26-24	4-14	12-11
Auburn	11-24	36-20	6-12	16-5
Alabama	11-16	24-26	7-8	11-11
Vanderbilt	6-25	28-34	6-12	10-25
LSU	7-20	28-32	8-18	16-12
Georgia	10-13	34-22	12-16	3-9
Arkansas	10-12	22-16	12-1	13-16
Ole Miss	21-17	22-22	2-17	11-7
Tennessee	10-21	26-36	8-11	13-10
South Carolina	8-11	26-28	7-11	4-14
Florida	19-15	30-32	9-17	22-7
Georgia	15-12	24-24	13-14	4-18
Totals	423-505	901-704		522-400
Kentucky Avg.	14.10	30.03	9.73	17.40
Opp. Avg.	16.83	23.47	11.80	13.33

Clutch Free Throws

(final three minutes of regulation and overtime in a six point game)

INDIVIDUAL SEASON TOTALS

Player	FT-FTA	Pct.
Ramel Bradley	30-36	.833
Jared Carter		
Mark Coury		
Joe Crawford	11-13	.846
Ramon Harris	3-6	.500
Derrick Jasper	2-5	.400
Mark Krebs		
Jodie Meeks	2-2	1.000
Dusty Mills		
Patrick Patterson	14-18	.778
Dwight Perry		
Michael Porter	1-2	.500
Matt Scherbenske		
Perry Stevenson	6-8	.750
A.J. Stewart		
Morakinyo Williams		
TEAM TOTAL	69-90	.767

15



THE LAST TIME...

INDIVIDUALS

SCORING

- Scored 25 Points Joe Crawford (35) at South Carolina, 3/5/08
- Scored 30 Points Joe Crawford (35) at South Carolina, 3/5/08
- Scored 35 Points Joe Crawford (35) at South Carolina, 3/5/08
- **Scored 40 Points -** Tayshaun Prince (41) vs. Tulsa, 3/16/02
- **Two Players Had 20 Points -** Joe Crawford (35), Ramel Bradley (20) at South Carolina, 3/5/08
- Three Players Had 20 Points Ramel Bradley (22), Jodie Meeks (21), Patrick Patterson vs. FIU, 12/31/07
- Scored 20 Points in Two Straight Games Joe Crawford at LSU (21) 2/16/08; vs. Georgia 2/19/08
- Scored 20 Points in Three Straight Games Ramel Bradley vs. San Diego (20) 12/29/07; vs. FIU (22); vs. Louisville (27) 1/5/08; vs. Vanderbilt (20) 1/12/08; at Mississippi State (22) 1/15/08; at Florida (23) 1/19/08
- Scored 20 Points in Four Straight Games Ramel Bradley vs. San Diego (20) 12/29/07; vs. FIU (22); vs. Louisville (27) 1/5/08; vs. Vanderbilt (20) 1/12/08; at Mississippi State (22) 1/15/08; at Florida (23) 1/19/08
- Scored 20 points in Five Straight Games Ramel Bradley vs. San Diego (20) 12/29/07; vs. FIU (22); vs. Louisville (27) 1/5/08; vs. Vanderbilt (20) 1/12/08; at Mississippi State (22) 1/15/08; at Florida (23) 1/19/08

Scored 20 points in Six Straight games -

Ramel Bradley vs. San Diego (20) 12/29/07; vs. FIU (22); vs. Louisville (27) 1/5/08; vs. Vanderbilt (20) 1/12/08; at Mississippi State (22) 1/15/08; at Florida (23) 1/19/08

Scored 20 points in Seven Straight games -

Kevin Grevey vs. Washington St. (24) 12/20/74; (27) vs. Oklahoma State, 12/21/74; vs. Kansas (29), 12/23/74; vs. Notre Dame (28), 12/28/74; vs. LSU (20), 1/4/75; vs. Georgia 32, 1/6/75; vs. Auburn (29), 1/11/75; vs. Tennessee (24), 1/13/75; vs. Ole Miss (27), 1/18/75; vs. Alabama (20), 1/20/75; vs. Florida (26), 1/25/75; vs. Vanderbilt (27), 1/27/75

- Scored 25 Points in Three Straight Games Tayshaun Prince vs. Ole Miss (26) 3/11/01; vs. Holy Cross (27) 3/15/01; vs. Iowa (31) 3/17/01
- Scored in double figures in 10 straight Games -Joe Crawford (15) 12/29/07-2/27/08; Patrick Patterson (13) 1/12/08-present
- Scored in double figures in 15 straight Games Joe Crawford (15) 12/29/07-2/27/08
- Scored in double figures in 20 straight Games -Tayshaun Prince (29) 12/2/00-3/17/01

- Scored in double figures in 25 straight Games -Tayshaun Prince (29) 12/2/00-3/17/01
- Scored in double figures in 29 straight Games -Tayshaun Prince (29) 12/2/00-3/17/01
- Five Players Scored in Double Figures Ramel Bradley (17), Joe Crawford (16), Randolph Morris (17), Bobby Perry (10), Jodie Meeks (12) vs. Alabama, 3/8/07
- Six Players Scored in Double Figures Randolph Morris (17), Kelenna Azubuike (15), Patrick Sparks (14), Chuck Hayes (12), Rajon Rondo (11), Ravi Moss (10) and Ramel Bradley (10) vs. Mississippi State 2/19/05
- Seven Players Scored in Double Figures Randolph Morris (17), Kelenna Azubuike (15), Patrick Sparks (14), Chuck Hayes (12), Rajon Rondo (11), Ravi Moss (10) and Ramel Bradley (10) vs. Mississippi State 2/19/05
- Four Players with 15 or more points Ramel Bradley (21), Bobby Perry (18), Joe Crawford (15), Randolph Morris (17) vs. South Carolina 2/7/07

DOUBLE-DOUBLES

- **Double-Double -** Perry Stevenson (18 points, 10 rebounds) vs. Florida, 3/9/08
- **Triple-Double -** Chris Mills (19 points, 10 rebounds, 10 assists) vs. Austin Peay, 12/27/88
- **20-10 Game -** Ramel Bradley (26 points, 10 rebounds) vs. South Carolina, 1/26/08
- **30-10 Game -** Tayshaun Prince (31 points, 11 rebounds) vs. North Carolina, 12/8/01
- Back-to-back 20-10 Games Randolph Morris vs.
 Eastern Kentucky (25p-10r) 12/30/06; vs. Houston (20p-10r) 1/3/07
- **Double-Double in Points and Rebs-** Perry Stevenson (18 points, 10 rebounds) vs. Florida, 3/9/08
- **Double-Double in Points and Assists -** Cliff Hawkins (21 points, 11 assists) vs. South Carolina 3-3-04
- **Double-Double in Points and Blocks Never Double-Double in Points and Steals Never**
- Double-double in two consecutive games Patrick Patterson vs. Gardner-Webb 11/7/07, (12 points, 12 rebounsd); vs. Liberty, 11/21/07 (23 points, 10 rebounds)
- Double-double in three consecutive games Randolph Morris vs. Alabama 3/8/07, (17 points, 11 rebounsd); vs. Mississippi State, 3/9/07 (29 points, 15 rebounds), vs. Villanova 3/16/07, (19 points, 11 rebounds)
- Two players record double-doubles- Patrick Patterson (19 points, 12 rebounds); Perry Stevenson (18 points, 10 rebounds) vs. Stony Brook, 11/27/07

FIELD GOALS

- Made 10 FG in a game Joe Crawford (10) at South Carolina, 3/5/08
- Made 15 FG in a game Antoine Walker (16) vs. LSU 1/16/96

- Made 16 FG in a game Antoine Walker (16) vs. LSU 1/16/96
- Made 17 FG in a game Melvin Turpin (18) vs. Georgia 3/8/84
- Made 18 FG in a game Melvin Turpin (18) vs. Georgia 3/8/84
- Made 19 FG in a game Dan Issel (19) vs. Alabama 2/23/70
- Made 20 FG in a game Dan Issel (23) vs. Ole Miss 2/7/70
- Made 21 FG in a game Dan Issel (23) vs. Ole Miss 2/7/70
- Made 22 FG in a game Dan Issel (23) vs. Ole Miss 2/7/70
- Made 23 FG in a game Dan Issel (23) vs. Ole Miss 2/7/70
- Attempted 15 FG in a game Joe Crawford (19), Ramel Bradley (17) vs. Georgia 3/15/08
- Attempted 16 FG in a game Joe Crawford (19), Ramel Bradley (17) vs. Georgia 3/15/08
- Attempted 17 FG in a game Joe Crawford (19), Ramel Bradley (17) vs. Georgia 3/15/08
- Attempted 18 FG in a game Joe Crawford (19) vs. Georgia 3/15/08
- Attempted 19 FG in a game Joe Crawford (19) vs. Georgia 3/15/08
- Attempted 20 FG in a game Joe Crawford (21) vs. Mississippi State, 3/9/07

THREE-POINTERS

- Made 5 3-pointers in a game Joe Crawford (5) at Georgia, 2/2/08
- Made 6 3-pointers in a game Ramel Bradley (6) vs. Chattanooga, 12/05/06
- Made 7 3-pointers in a game Patrick Sparks (7) vs. West Virginia, 11/22/05
- Made 8 3-pointers in a game Cameron Mills (8) vs. Florida 2/1/98
- Made 9 3-pointers in a game Tony Delk (9) vs. TCU
- Made 10 3-pointers in a game Never
- Attempted 10 3-pointers in a game Ramel Bradley (10) vs. UAB (12/15/07)
- **Attempted 15 3-pointers in a game -** Jamal Mashburn (15) vs. South Carolina 1/4/92
- Attempted 16 3-pointers in a game Derrick Miller (16) vs. LSU 2/15/90
- Attempted 17 3-pointers in a game Derrick Miller (19) vs. Kansas 12/6/89
- Attempted 18 3-pointers in a game Derrick Miller (19) vs. Kansas 12/6/89
- Attempted 19 3-pointers in a game Derrick Miller (19) vs. Kansas 12/6/89
- Made two 3-pointers in a game in 10 straight games -Joe Crawford (10), 1/3/07-2/7/07
- Made three 3-pointers in 10 straight games Gerald Fitch (20) 1/14/03-3/23/03

- Made three 3-pointers in 15 straight games Gerald Fitch (20) 1/14/03-3/23/03
- Made three 3-pointers in 20 straight games Gerald Fitch (20) 1/14/03-3/23/03
- Made three 3-pointers in 25 straight games Keith Bogans (29) 3/14/02-2/26/03
- Made three 3-pointers in 25 straight games Keith Bogans (29) 3/14/02-2/26/03

FREE THROWS

- Made 8 FT in a game Joe Crawford (11) at South Carolina, 3/5/08
- Made 9 FT in a game Joe Crawford (11) at South Carolina, 3/5/08
- Made 10 FT in a game Joe Crawford (11) at South Carolina, 3/5/08
- Made 11 FT in a game Joe Crawford (11) at South Carolina, 3/5/08
- Made 12 FT in a game Ramel Bradley (14) vs. Gardner-Webb, 11/7/07
- Made 13 FT in a game Ramel Bradley (14) vs. Gardner-Webb, 11/7/07
- Made 14 FT in a game Ramel Bradley (14) vs. Gardner-Webb, 11/7/07
- Made 15 FT in a game Rodrick Rhodes (16) vs. Ole Miss 1/18/95
- Made 16 FT in a game Rodrick Rhodes (16) vs. Ole Miss 1/18/95
- Made 17 FT in a game Dwight Anderson (18) vs. Mississippi State 2/12/79
- Made 18 FT in a game Dwight Anderson (18) vs. Mississippi State 2/12/79
- Attempted 10 FT in a game Joe Crawford (10) vs. Georgia, 3/15/08
- Attempted 15 FT in a game Randolph Morris (16) vs. Kansas, 3/18/07
- Attempted 20 FT in a game Heshimu Evans (20) vs. Ole Miss 3/5/99

REBOUNDS

- **10 Rebs -** Ramon Harris (10) vs. Georgia, 3/15/08
- 15 Rebs Patrick Patterson (15) vs. Tenn. Tech, 12/22/07
- 20 Rebs Jared Prickett (20) vs. Arkansas 2/9/94
- 25 Rebs Mike Phillips (28) vs. Tennessee 1/10/76
- 30 Rebs Cotton Nash (30) vs. Ole Miss 2/8/64
- **34 Rebs -** Bob Burrow (34) vs. Temple 12/10/55
- 10+ Rebs in three consecutive games Randolph Morris vs. Alabama 3/8/07 (11), vs. Mississippi State 3/9/07 (15), vs. Villanova 3/16/07 (11)
- 10+ Rebs in four consecutive games Chuck Hayes vs. FAMU (11) 3/19/04, UAB (11) 3/21/04, Coppin State (13) 11/20/04 and Ball State (11) 11/23/04
- 10+ Rebs in five consecutive games Chuck Hayes vs. Tennessee Tech (13) 11/28/03, Marshall (12) 12/1/03, UCLA (13) 12/6/03, Michigan State (12) 12/13/03 and Indiana (10) 12/20/03

Two players had 10 rebounds - Ramon Harris (10), Perry Stevenson (10) vs. Georgia, 3/15/08

ASSISTS

- 8 Assists Derrick Jasper (8) at Tennessee, 3/2/08
- 9 Assists Ramel Bradley (9) vs. Texas Sou., 11/24/07
- 10 Assists Rajon Rondo (12) vs. Ole Miss, 2/22/06
- 11 Assists Rajon Rondo (12) vs. Ole Miss, 2/22/06
- 12 Assists Rajon Rondo (12) vs. Ole Miss, 2/22/06

- 13 Assists Anthony Epps (13) vs. LSU 3/4/95
- 14 Assists Travis Ford (15) vs. Eastern Kentucky 12/8/93
- 15 Assists Travis Ford (15) vs. Eastern Kentucky 12/8/93
- **5+ Assists in Four Consecutive Games -** Patrick Sparks (1/17/06 to 1/29/06)
- **8+ Assists in Two Consecutive Games -** Chuck Hayes (3/14/05 to 3/19/05)

BLOCKS

- 5 Blocked Shots Perry Stevenson (5) vs. Florida, 3/9/08
- **6 Blocked Shots -** Perry Stevenson (6) vs. Ole Miss, 2/27/08
- 7 Blocked Shots Perry Stevenson (7) vs. Miami (OH), 11/15/06
- 8 Blocked Shots Andre Riddick (8) vs. Morehead State 12/17/93
- 9 Blocked Shots Andre Riddick (9) vs. LSU 3/14/93

STEALS

- 5 Steals Perry Stevenson (5) vs. Vanderbilt, 1/12/08
- 6 Steals Jodie Meeks (6) vs. Mississippi State, 3/9/07
- 7 Steals Rajon Rondo (8) vs. Mississippi State, 2/19/05
- 8 Steals Rajon Rondo (8) vs. Mississippi State, 2/19/05

MINUTES

- **Played every minute -** Ramel Bradley (45),Ramon Harris (45) vs. Georgia, 3/15/08
- Played over 40 minutes Ramel Bradley (45), Ramon Harris (45), Joe Crawford (44), Derrick Jasper (44) vs. Georgia, 3/15/08

FOULS

Technical Foul - Perry Stevenson vs. Georgia, 3/15/08

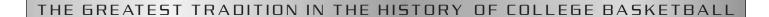
Fouled Out - Ramon Harris vs. Florida, 3/9/08 Two Players Fouled Out - Jodie Meeks, Patrick Patterson, Perry Stevenson at Florida, 1/19/08

Three Players Fouled Out - Jodie Meeks, Patrick Patterson, Perry Stevenson at Florida, 1/19/08

TEAM

- **Scored 90 or More Points -** 92, vs. FIU 12/31/07 (W, 92-49)
- Scored 90 or More Points (SEC Game) 95, vs. South Carolina, 2/7/07 (W, 95-89)
- **Scored 100 or More Points -** 101 vs. Eastern Kentucky 12/23/03 (W, 101-72)
- **Scored 100 or More Points (SEC Game) -** 106 vs. Vanderbilt 3/5/03 (W, 106-44)
- **Scored 110 or More Points -** 115 vs. Tennessee State 12/30/02 (W, 115-87)
- **Scored 110 or More Points (SEC Game) -** 120 vs. Vanderbilt 2/7/96 (W. 120-81)
- **Scored 120 or More Points -** 120 vs. Vanderbilt 2/7/96 (W, 120-81)
- Scored 120 or More Points (SEC Game) 120 vs. Vanderbilt 2/7/96 (W, 120-81)
- Scored 130 or More Points 143 vs. Georgia 2/27/56 (W, 143-66)
- Scored 140 or More Points 143 vs. Georgia 2/27/56 (W, 143-66)
- Scored 150 or More Points Never
- **Scored Less than 50 Points -** 46 at Kansas 1/7/06 (L, 73-46)
- **Allowed 90 or More Points -** 93, Vanderbilt 2/12/08 (L. 93-52)

- **Allowed 100 or More Points -** 101, Arkansas 2/10/93 (L, 101-94)
- **Allowed Less Than 50 Points -** 47 vs. Tennessee Tech (12/22/07) (W, 69-47)
- Allowed 60% shooting .640 by Florida, 3/4/07 Allowed 20% or less shooting - .200 by Central Arkansas, 11/6/07 (10-50)
- Scored 100 Points in Two Consecutive Games 103 vs.
 Wake Forest 3/25/93 (W, 103-69) and 106 vs. Florida
 State 3/27/93 (W, 106-81)
- Scored 100 Points in Three Consecutive Games 114 vs. Portland State 12/16/77 (W, 114-88), 102 vs. St. John's 12/17/77 (W, 102-72), and 104 vs. Iona 12/23/77 (W, 104-65)
- Scored 100 Points in Consecutive SEC Games 143 vs. Georgia 2/27/56 (W, 143-66) and 101 vs. Tennessee 3/3/56 (W, 101-77)
- Won game by 70 points or more 74 vs. Tennessee-Martin (W, 124-50) 11/26/94
- Won game by 60 points or more 62 vs. Vanderbilt (W, 106-44) 3/5/03
- Won game by 50 points or more 62 vs. Vanderbilt (W, 106-44) 3/5/03
- Game decided by one point vs. LSU (W, 79-78) 3/12/05 Two consecutive games decided by one point - vs. Kansas (W, 67-66) 12/9/78 and Indiana (L, 68-67) 12/16/78
- Three consecutive games decided by one point Never
- Shot 90% or Better from Free Throw Line .917 (11-12) at Mississippi State, 1/15/08
- **Shot 100% from Free Throw Line -** 8-8 vs. UAB (12/15/07)
- Shot less than 50% from Free Throw Line .462 vs. Chattanooga (6-13) 12/5/06
- Attempted 40 FT vs. FIU (40) 12/31/07 Attempted five or less FT - vs. South Carolina (4)
- Made 30 FT 31 vs. FIU (31-40) 12/31/07
- Won an Overtime Game vs. Vanderbilt, 1/12/08 (W, 79-73, 2ot)
- Lost an Overtime Game vs. Georgia, 3/15/08 (L, 60-56, ot)
- **Played Two Overtimes -** vs. Vanderbilt, 1/12/08 (W, 79-73, 20t)
- Played Three Overtimes vs. Temple 12/7/57 (W, 85-83)
 Played Four Overtimes Never played four overtime
 game
- Played consecutive games that went to overtime 12/9/78 vs. Kansas (W, 67-66) and 12/16/78 vs. Indiana (L, 68-67)







2007-08 6AME REVIEWS



KENTUCKY BASKETBALL

Rupp Arena (20,335) Lexington, Ky. • Nov. 6, 2007

Central Arkansas 40 Kentucky No. 20/22 67

Joe Crawford scored 20 points and No. 20 Kentucky began the Billy Gillispie era with a 67-40 victory over Central Arkansas in the opening round of the 2K Sports College Hoops Classic.

The Wildcats advanced to the second round against Gardner-Webb, which defeated Alabama A&M 69-55.

Crawford, a senior guard who started most of the previous year, was among the last players on the team to see action, not appearing until 13 minutes in.

He was promptly whistled for palming but then started taking over the offense, going 7-of-11 from the field - including two dunks.

Sophomore forward Mark Coury cracked Gillispie's first starting lineup and needed less than 90 seconds to match his career high of four points as Kentucky got off to an 8-0 lead. Coury used a combination of jumpers and layups to account for 10 of Kentucky's first 12 points.

Coury finished with 13 points and 10 rebounds

The Bears missed their first nine shots, including five from 3point range, and didn't score until junior center Landrell Brewer hit two free throws more than five minutes in.

Central Arkansas's shooting fortunes didn't improve much as Kentucky held the Bears to 20 percent shooting, including only 12 points in the paint compared to 38 for the Wildcats.

Kentucky led 34-20 at halftime despite shooting just 40 percent. The Wildcats picked up the pace in the second half with 56 percent

Durrell Nevels led Central Arkansas (0-1) with 10 points.

After point guard Ramel Bradley was called for a technical foul early in the second half to give him four personals in the game, Gillispie spent nearly an entire timeout screaming at the referee. The fans, slow to notice the coach's tirade, roared approval when they finally did.

Gillispie also made substitutions on virtually every dead ball, often bringing in players for just one offensive or defensive play.

The winner of the four-team Lexington regional of the tournament benefiting Coaches vs. Cancer advances to the semifinals on Oct. 15 at Madison Square Garden in New York. No. 3 Memphis, Oklahoma and Connecticut are hosting regionals.

Central Ark. (0	-1)	FG	3FG	FT	R	F	Pts	Α	то	В	s	M
01 Sims	*	2-9	1-4	2-2	5	2	7	0	3	0	0	24
10 Bowie	*	1-7	0-4	6-10	0	2	8	1	4	0	1	31
22 Pillow	*	3-17	1-9	2-2	2	1	9	3	7	0	1	34
31 Nevels	×	3-7	1-1	3-3	6	3	10	0	2	3	1	32
32 Marks	*	0-0	0-0	0-0	1	4	0	0	0	0	0	12
03 Silverman		0-0	0-0	0-0	0	0	0	0	0	0	0	1
20 Qahwash		0-2	0-1	0-0	1	0	0	0	0	0	0	3
21 Brewer		1-2	0-0	2-2	7	2	4	0	1	1	1	23
24 Cannon		0-0	0-0	0-0	1	1	0	0	0	0	0	6
25 Haymaker		0-0	0-0	0-0	0	2	0	0	0	0	1	7
34 Rueter		0-6	0-3	2-2	2	1	2	1	1	0	0	26
44 Harding		0-0	0-0	0-0	0	0	0	0	0	0	0	1
TEAM					4							
TEAM Totals		10-50	3-22	17-21	29	18	40	5	18	4	5	200
		10-50 FG	3-22 3FG	17-21 FT		18 F	40 Pts	5 A	18 TO	4 B	5 : S	200 M
Totals	×				29			A	TO			M
Totals Kentucky (1-0)		FG	3FG	FT	29 R	F	Pts	A	то	В	S	M
Totals Kentucky (1-0) 03 Bradley	×	FG 4-8	3FG 2-5	FT 0-1	29 R 6	F	Pts 10 0 5	A 0 2	TO	B	S	M 30 24 18
Totals Kentucky (1-0) 03 Bradley 13 Porter	*	FG 4-8 0-3	3FG 2-5 0-0	FT 0-1 0-0	29 R 6 4	F 4	Pts 10	A 0 2	TO 3	B 0	S 0 3	M 30 24 18 36
Totals Kentucky (1-0) 03 Bradley 13 Porter 23 Meeks	* *	FG 4-8 0-3 0-3	3FG 2-5 0-0 0-0	FT 0-1 0-0 5-6	29 R 6 4 3	F 4 0 2	Pts 10 0 5	A 0 2	TO 3 2 0	B 0 0	S 0 3 0	M 30 24 18
Kentucky (1-0) 03 Bradley 13 Porter 23 Meeks 42 Coury	* * *	FG 4-8 0-3 0-3 6-10	3FG 2-5 0-0 0-0 0-0	FT 0-1 0-0 5-6 1-2	29 R 6 4 3 10 3	F 4 0 2 4	Pts 10 0 5 13 4 6	A 0 2 1	TO 3 2 0 1	B 0 0 0 1	S 0 3 0 1	30 24 18 36 13
Totals Kentucky (1-0) 03 Bradley 13 Porter 23 Meeks 42 Coury 54 Patterson	* * *	FG 4-8 0-3 0-3 6-10 2-4	3FG 2-5 0-0 0-0 0-0 0-0	FT 0-1 0-0 5-6 1-2 0-2	29 R 6 4 3 10 3 2	F 4 0 2 4 4	Pts 10 0 5 13 4 6	A 0 2 1 3	TO 3 2 0 1 2	B 0 0 0 1 1 0	\$ 0 3 0 1	M 30 24 18 36
Totals Kentucky (1-0) 03 Bradley 13 Porter 23 Meeks 42 Coury 54 Patterson 01 Legion	* * *	FG 4-8 0-3 0-3 6-10 2-4 3-7	3FG 2-5 0-0 0-0 0-0 0-0 0-0	FT 0-1 0-0 5-6 1-2 0-2 0-0	29 R 6 4 3 10 3 2 1	F 4 0 2 4 4	Pts 10 0 5 13 4 6 3 2	A 0 2 1 3 1 2	TO 3 2 0 1 2 1 0 0 0	B 0 0 0 1 0 0	\$ 0 3 0 1 1 2	M 30 24 18 36 13 14 14 11
Totals Kentucky (1-0) 03 Bradley 13 Porter 23 Meeks 42 Coury 54 Patterson 01 Legion 20 Benson	* * *	FG 4-8 0-3 0-3 6-10 2-4 3-7 1-2	2-5 0-0 0-0 0-0 0-0 0-0 1-1	FT 0-1 0-0 5-6 1-2 0-2 0-0 0-0	29 R 6 4 3 10 3 2	F 4 0 2 4 4 0	Pts 10 0 5 13 4 6	A 0 2 1 3 1 2	TO 3 2 0 1 2 1 0 0	B 0 0 0 1 0 0 1	\$ 0 3 0 1 1 2	M 30 24 18 36 13 14 14 11
Totals Kentucky (1-0) 03 Bradley 13 Porter 23 Meeks 42 Coury 54 Patterson 01 Legion 20 Benson 21 Stevenson	* * *	FG 4-8 0-3 0-3 6-10 2-4 3-7 1-2 1-3	2-5 0-0 0-0 0-0 0-0 0-1 1-1 0-0	FT 0-1 0-0 5-6 1-2 0-0 0-0 0-0 0-0	29 R 6 4 3 10 3 2 1	F 4 0 2 4 4 0 1	Pts 10 0 5 13 4 6 3 2	A 0 2 1 3 1 2 0 0	TO 3 2 0 1 2 1 0 0 0	B 0 0 0 1 0 0 1 1 1	\$ 0 3 0 1 1 2 0	M 30 24 18 36 13 14 14 11

1st 2nd Tot FG% 3FG% FT% Paint P-TO 2nd Bnch 20 40 .200 .136 .810 .12 .10 .9 33 67 .473 .400 .688 .38 .24 .18 Kentucky 34 Officials: Jamie Luckie, Jerry Heater, Nathan Quick; Technical: UK -Bradlev.

0 1 0 0 1 0 0 2

26-55 4-10 11-16 44 20 67 11 16 3 10 200

0-0 0-0 0-0

43 Carter

TFAN

Totals.

Rupp Arena (19,845) Lexington, Ky. • Nov. 7, 2007

Gardner-Webb Kentucky No. 20/22

84 68

Grayson Flittner scored 22 points to help Gardner-Webb beat No. 20 Kentucky 84-68 in the 2K Sports College Hoops Classic.

Kentucky, Division I's winningest program, hadn't lost a regularseason game to a mid-major since falling to Western Kentucky on Nov. 15, 2001, in that season's opener. It lost to UAB in 2004 in the first round of the NCAA Tournament.

Kentucky's last home loss to an unranked nonconference foe was Dec. 3, 2005, against North Carolina.

The tournament, benefiting Coaches vs. Cancer, had been set up to send four top programs -- No. 3 Memphis, Connecticut, Oklahoma and Kentucky -- to New York next week to play in the

However, instead of the Wildcats, Gardner-Webb, which finished 9-21 last season and tied for seventh in the Atlantic Sun Conference, will play the winner of Thursday night's game between Buffalo and Connecticut.

As it turned out, the Wildcats never had control of this game, trailing 14-0 just four minutes in, missing its first four shots and turning the ball over four times during that span.

Flittner hit a critical 3 midway through the first half that opened the Bulldogs' lead to 26-10.

Kentucky cut the deficit to seven less than three minutes later on a long jumper by Joe Crawford but would get no closer.

Crawford, a senior guard and regular starter last year, didn't crack the starting lineup for the second consecutive game under Billy Gillispie despite leading the team with 20 points Tuesday against Central Arkansas.

Gardner-Webb led 38-27 at halftime, and Sanders began the second half with a three-point play to put the Wildcats deeper into

Among the lone bright spots for Kentucky were its two blue chip freshmen, power forward Patrick Patterson and guard Alex Legion.

Legion tried to single-handedly carry the Wildcats midway through the second half, hitting three 3-pointers and making a key steal in just over two minutes.

Patterson had 12 points and a game-high 12 rebounds, including 10 in the first half that accounted for half the Wildcats' total.

"They came to play," Patterson said of Gardner-Webb. "Obviously we didn't."

A night after holding Central Arkansas to 20 percent shooting -- the Wildcats' best defensive performance since 1995 -- Kentucky allowed the Bulldogs to make 53 percent.

Kentucky was ice cold shooting, hitting just 36 percent. Ramel Bradley led all scorers by tying a career high with 24 points and going 14-for-14 from the foul line.

But every time Kentucky made a basket, the Bulldogs seemed to make a bigger one.

Ga	rdner-Webb	(2-0)	FG	3FG	FT	R	F	Pts	Α	то	В	s	M
04	Flittner	*	7-10	3-6	5-6	3	3	22	5	4	0	0	32
10	Sanders	*	6-15	1-2	8-9	10	2	21	2	2	0	1	33
23	Linn	*	5-8	2-3	3-4	8	5	15	3	3	0	2	26
25	Blank	*	5-8	2-4	0-0	2	3	12	1	3	1	0	31
42	MacMillan	*	0-2	0-0	4-6	8	4	4	1	0	0	0	31
5	Sarpy		0-0	0-0	0-0	1	0	0	1	0	0	0	2
24	Siddle		2-4	0-1	4-6	2	0	8	3	2	0	0	28
30	Dovonou		0-1	0-1	0-0	1	3	0	0	2	0	0	7
33	Boggs		0-0	0-0	0-0	0	0	0	0	0	0	0	1
55	Fall		1-1	0-0	0-0	1	0	2	0	0	0	0	9
	TEAM					1				1			
	Totals		26-49	8-17	24-31	37	20	84	16	17	1	3	200
												_	
Ke	ntucky (1-1)		FG	3FG	FT	R	F	Pts	A	то	В	S	M
Ke 03	ntucky (1-1) Bradley	*						Pts 24	_	TO 3	B	_	M -40
			FG	3FG	FT	R	F		Α			S	
03	Bradley	*	FG 4-11	3FG 2-5	FT 14-14	R	F	24	A	3	0	S	-40
03 13	Bradley Porter	*	FG 4-11 0-1	3FG 2-5 0-1	FT 14-14 0-0	R 4	F 4 5	24	A 3	3	0	S 1 2	-40 9
03 13 23	Bradley Porter Meeks	* *	FG 4-11 0-1 4-15	3FG 2-5 0-1 1-6	FT 14-14 0-0 0-0	R 4 0 2	F 4 5 1	24 0 9	A 3 0 1	3 0 1	0	S 1 2	-40 9 30
03 13 23 42	Bradley Porter Meeks Coury	* * * *	FG 4-11 0-1 4-15 1-2	3FG 2-5 0-1 1-6 0-0	FT 14-14 0-0 0-0 0-0	R 4 0 2 4	F 4 5 1	24 0 9 2	A 3 0 1	3 0 1 2	0 0 0	\$ 1 2 0	-40 9 30 22 32 17
03 13 23 42 54	Bradley Porter Meeks Coury Patterson	* * * *	FG 4-11 0-1 4-15 1-2 5-9	3FG 2-5 0-1 1-6 0-0 0-0	FT 14-14 0-0 0-0 0-0 2-2	R 4 0 2 4 12	F 4 5 1 2	24 0 9 2 12	A 3 0 1 0	3 0 1 2 2	0 0 0 0 2	\$ 1 2 0 0	-40 9 30 22 32
03 13 23 42 54 01	Bradley Porter Meeks Coury Patterson Legion	* * * *	FG 4-11 0-1 4-15 1-2 5-9 4-7	3FG 2-5 0-1 1-6 0-0 0-0 3-4	FT 14-14 0-0 0-0 0-0 2-2 2-4	R 4 0 2 4 12	F 4 5 1 2 1 4	24 0 9 2 12 13	A 3 0 1 0 1	3 0 1 2 2	0 0 0 0 2	\$ 1 2 0 0 1 3	-40 9 30 22 32 17
03 13 23 42 54 01 15	Bradley Porter Meeks Coury Patterson Legion Stewart	* * * *	FG 4-11 0-1 4-15 1-2 5-9 4-7 0-3	3FG 2-5 0-1 1-6 0-0 0-0 3-4 0-0	FT 14-14 0-0 0-0 0-0 0-0 2-2 2-4 0-0	R 4 0 2 4 12 2	F 4 5 1 2 1 4 0	24 0 9 2 12 13 0	A 3 0 1 0 1 1	3 0 1 2 2 0	0 0 0 0 2 0	\$ 1 2 0 0 1 3	-40 9 30 22 32 17 5
03 13 23 42 54 01 15 21	Bradley Porter Meeks Coury Patterson Legion Stewart Stevenson	* * * *	FG 4-11 0-1 4-15 1-2 5-9 4-7 0-3 2-4	2-5 0-1 1-6 0-0 0-0 3-4 0-0 0-0	FT 14-14 0-0 0-0 0-0 2-2 2-4 0-0 0-0	R 4 0 2 4 12 2 0	F 4 5 1 2 1 4 0	24 0 9 2 12 13 0 4	A 3 0 1 0 1 1 0	3 0 1 2 2 0 0	0 0 0 0 2 0 0	\$ 1 2 0 1 3 0 0	-40 9 30 22 32 17 5
03 13 23 42 54 01 15 21	Bradley Porter Meeks Coury Patterson Legion Stewart Stevenson Crawford	* * * * *	FG 4-11 0-1 4-15 1-2 5-9 4-7 0-3 2-4	2-5 0-1 1-6 0-0 0-0 3-4 0-0 0-0	FT 14-14 0-0 0-0 0-0 2-2 2-4 0-0 0-0 0-0 0-0	R 4 0 2 4 12 2 0 3 1	F 4 5 1 2 1 4 0	24 0 9 2 12 13 0 4	A 3 0 1 0 1 1 0	3 0 1 2 2 0 0	0 0 0 0 2 0 0	\$ 1 2 0 0 1 3 0 0 0	-40 9 30 22 32 17 5

1st 2nd Tot FG% 3FG% FT% Paint P-TO 2nd Bnch 46 41 84 68 .531 .355 .471 .774 .316 .900 Gardner-Webb 38 27 Kentucky Officials: Jamie Luckie, J.D. Collins, Nathan Quick; Technicals: None.

Rupp Arena (21,298) Lexington, Ky. • Nov. 21, 2007

Liberty Kentucky

54 80

Freshman Patrick Patterson had a career-high 23 points and Kentucky brushed off the rust from a two-week layoff with an 80-54 victory over Liberty.

The Wildcats, hadn't played since losing to Gardner-Webb Nov. 7 in round two of the 2K Sports College Hoops Classic, and were outscored 14-0 early in that one. This time, Kentucky's shooters were sharper out of the gate, particularly Patterson.

The Wildcats scored 18 of the game's first 22 points, getting baskets from five different players during that stretch. Patterson's dunk provided the biggest spark, and the highly recruited power forward out of West Virginia added two one-handed jams midway through the second half to bury the Flames. He also had a gamehigh 10 rebounds.

Liberty used the outside shot to try to pull back into the game but connected on only one of 15 3-point attempts in the first half. By the time Anthony Smith provided their next two 3-pointers early in the second half, the game was largely out of reach.

Alex McLean led the Flames with 15 points.

Lib	erty (2-4)		FG	3FG	FT	R	F	Pts	Α	TO	В	S	M
02	Jenkins	*	4-14	1-7	0-0	4	2	9	1	1	0	2	29
05	Smith	*	4-9	2-7	0-1	3	2	10	0	3	0	0	32
15	Bannister	*	1-5	0-2	3-6	2	4	5	9	6	0	2	33
21	McLean	*	5-14	0-1	5-6	5	3	15	2	0	0	1	36
33	Porter	*	3-5	2-4	0-0	5	5	8	0	1	1	1	27
01	Holland		0-2	0-1	0-0	0	1	0	1	1	0	1	8
10	Lafser		0-0	0-0	0-0	0	0	0	0	0	0	0	2
11	Ohman		0-4	0-4	0-0	3	1	0	2	2	0	0	18
20	Layer		1-2	1-2	0-0	0	0	3	0	0	0	0	2
30	Monroe		1-2	0-0	2-4	3	2	4	0	0	1	0	9
44	Jones		0-0	0-0	0-0	1	1	0	0	0	0	0	4
	TEAM					4							
	Totals		19-57	6-28	10-17	30	21	54	15	14	2	7	200
٧a	-tu-les /2 4	١.	FC	250	FT	_	-	D4-		то	В	S	М
Νe	ntucky (2-1)	FG	3FG	FI	R	F	Pts	Α	TO	D	3	IVI
01	Legion	*	2-6	0-2	0-1	3	2	Pts 4	3	4	1	1	31
01		*				3	-		3		_		
01	Legion	*	2-6	0-2	0-1	3	2	4	3	4	1	1	31
01	Legion Bradley Porter Coury	* * *	2-6 2-4	0-2 2-3	0-1 4-4	3	2	4 10	3	4	1	1	31 29 14 4
01 03 13	Legion Bradley Porter	*	2-6 2-4 1-1	0-2 2-3 1-1	0-1 4-4 2-2	3 5 3	3	4 10 5	3 6 2	2 0	0 0	1 2	31 29 14 4 32
01 03 13 42	Legion Bradley Porter Coury	* * * * * *	2-6 2-4 1-1 1-1	0-2 2-3 1-1 0-0	0-1 4-4 2-2 0-0	3 5 3 0	2 3 1	4 10 5 2	3 6 2	4 2 0 0	1 0 0	1 2 1 0	31 29 14 4
01 03 13 42 54	Legion Bradley Porter Coury Patterson	* * * * * *	2-6 2-4 1-1 1-1 8-13	0-2 2-3 1-1 0-0 0-0	0-1 4-4 2-2 0-0 7-8	3 5 3 0 10 1 4	2 3 1 0 1 0 3	4 10 5 2 23 0 10	3 6 2 0 2	4 2 0 0	1 0 0 0 0 0	1 2 1 0 1 0 2	31 29 14 4 32 2
01 03 13 42 54 02	Legion Bradley Porter Coury Patterson Scherbens	* * * * * *	2-6 2-4 1-1 1-1 8-13 0-0	0-2 2-3 1-1 0-0 0-0 0-0	0-1 4-4 2-2 0-0 7-8 0-0	3 5 3 0 10	2 3 1 0 1	4 10 5 2 23 0 10 2	3 6 2 0 2	4 2 0 0 0 0 1	1 0 0 0 0	1 2 1 0 1	31 29 14 4 32 2 29 9
01 03 13 42 54 02 15	Legion Bradley Porter Coury Patterson Scherbens Stewart	* * * * * *	2-6 2-4 1-1 1-1 8-13 0-0 5-7	0-2 2-3 1-1 0-0 0-0 0-0 0-0	0-1 4-4 2-2 0-0 7-8 0-0 0-0	3 5 3 0 10 1 4	2 3 1 0 1 0 3 3	4 10 5 2 23 0 10	3 6 2 0 2 0	4 2 0 0 0 0 1 0 2	1 0 0 0 0 0	1 2 1 0 1 0 2	31 29 14 4 32 2 29 9
01 03 13 42 54 02 15 20	Legion Bradley Porter Coury Patterson Scherbens Stewart Benson	* * * * * *	2-6 2-4 1-1 1-1 8-13 0-0 5-7 0-1	0-2 2-3 1-1 0-0 0-0 0-0 0-0 0-1	0-1 4-4 2-2 0-0 7-8 0-0 0-0 2-2	3 5 3 0 10 1 4	2 3 1 0 1 0 3 3	4 10 5 2 23 0 10 2	3 6 2 0 2 0 1	4 2 0 0 0 0 1 0 2	1 0 0 0 0 0 3	1 2 1 0 1 0 2	31 29 14 4 32 2 29 9 12
01 03 13 42 54 02 15 20 21	Legion Bradley Porter Coury Patterson Scherbens Stewart Benson Stevenson	* * * * * *	2-6 2-4 1-1 1-1 8-13 0-0 5-7 0-1 1-1	0-2 2-3 1-1 0-0 0-0 0-0 0-0 0-1 0-0	0-1 4-4 2-2 0-0 7-8 0-0 0-0 2-2 0-1	3 5 3 0 10 1 4 1 4 0	2 3 1 0 1 0 3 3	4 10 5 2 23 0 10 2 2	3 6 2 0 2 0 1 0	4 2 0 0 0 0 1 0 2	1 0 0 0 0 0 3 1	1 2 1 0 1 0 2 0	31 29 14 4 32 29 9 12 2
01 03 13 42 54 02 15 20 21 25	Legion Bradley Porter Coury Patterson Scherbens Stewart Benson Stevenson Williams	* * * * * *	2-6 2-4 1-1 1-1 8-13 0-0 5-7 0-1 1-1 0-0	0-2 2-3 1-1 0-0 0-0 0-0 0-0 0-1 0-0	0-1 4-4 2-2 0-0 7-8 0-0 0-0 2-2 0-1 0-0	3 5 3 0 10 1 4 1 4	2 3 1 0 1 0 3 3 1	4 10 5 2 23 0 10 2 2	3 6 2 0 2 0 1 0 0	4 2 0 0 0 0 1 0 2	1 0 0 0 0 0 3 1 0 0	1 2 1 0 1 0 2 0 0	31 29 14 4 32 29 9 12 2 32
01 03 13 42 54 02 15 20 21 25 30	Legion Bradley Porter Coury Patterson Scherbens Stewart Benson Stevenson Williams Perry	* * * * * *	2-6 2-4 1-1 1-1 8-13 0-0 5-7 0-1 1-1 0-0 0-1	0-2 2-3 1-1 0-0 0-0 0-0 0-0 0-1 0-0 0-0	0-1 4-4 2-2 0-0 7-8 0-0 0-0 2-2 0-1 0-0 0-0	3 5 3 0 10 1 4 1 4 0	2 3 1 0 1 0 3 3 1 1	4 10 5 2 23 0 10 2 2 0	3 6 2 0 2 0 1 0 0 0	4 2 0 0 0 0 1 0 2 0	1 0 0 0 0 0 3 1 0 0	1 2 1 0 1 0 2 0 0 0	31 29 14 4 32 29 9 12 2

1st 2nd Tot FG% 3FG% FT% Paint P-TO 2nd Bnch 21 33 54 .333 .214 .588 36 44 80 .547 .294 .850 22 40 14 22 Kentucky Officials: Joe Lindsay, Rick Crawford, Brent Barnaky; Technicals: None.

29-53 5-17 17-20 38 17 80 18 13 6 8 200

Totals.

Rupp Arena (21,445) Lexington, Ky. • Nov. 24, 2007

Texas Southern 35 Kentucky 83

Joe Crawford had a career-high 32 points in his first start of the season and Kentucky cruised past Texas Southern 83-35.

The Wildcats won for the second straight time. It was their largest margin of victory since beating Vanderbilt 106-44 on Mar. 5, 2003.

Crawford, a senior guard who was a regular starter last year, made a major case that he should get his job back under new coach Billy Gillispie

He matched a career-best with 12 field goals on 17 attempts and provided a spark in the first half from beyond the arc and a spark in the second from the paint

Up 6-5 early, the Wildcats scored the next 15 points -- 10 of them from Crawford -- to bury the Tigers.

Crawford hit two free throws to begin the streak after drawing a foul on a fourth-chance shot. Then, 11 seconds later, Crawford intercepted a pass and cruised alone down the court to finish with a dunk. He'd add two 3-pointers to pad the lead.

During another span in the second half. Crawford began to misfire from long-range, so he took the ball to the hoop. He made a fastbreak layup, then set a career-high with a 3-point play on an alley-oop from fellow senior Ramel Bradley.

Kentucky made 61 percent of its shots (77 percent in the first half). The Wildcats dominated the much smaller Tigers in the paint with freshman power forward Patrick Patterson, who had 21 points and seven rebounds.

The Wildcats made five of their first seven shots from beyond the arc, and Patterson made his first eight shots from the field, mixing layups and dunks with finesse jumpers.

Texas Southern connected on just 21 percent of its shots and was overmatched on the boards in the first half, failing to get its fourth rebound until 15 minutes had passed. Three Wildcats --Patterson, Crawford and Bradley -- had more first half rebounds than the Tigers' team leader.

Texas Southern (1-4)FG 3FG FT R F Pts A TO B S M

*											
*	0-7	0-3	0-0	2	3	0	2	3	0	0	23
*	2-4	0-0	0-1	2	2	4	1	3	0	2	30
*	5-13	1-4	0-2	5	1	11	0	4	0	3	34
*	1-11	1-8	4-4	8	2	7	0	2	0	0	40
*	1-5	0-3	3-4	5	_	5	1	3	0	0	34
	0-3	0-2	0-0	0		0	0	2	0	0	9
	0-0	0-0	0-0		-		0	0	0	-	3
	1-4	0-0	5-6	7	2		0	2	0	1	18
	0-1	0-0	1-2	0	0	1	0	4	0	0	9
	10-48	2-20	13-19	30	13	35	4	23	0	6 2	200
)	FG	3FG	FT	R	F	Pts	Α	то	В	S	M
*	6-10	5-8	0-2	7	1	17	9	3	1	4	38
*	2-2	0-0	1-3	6	1	5	1	5	1	0	23
*	12-17	4-8	4-4	6	2	32	1	1	0	0	36
	1-2	0-0	0-0			2	2	0	0	0	20
*								-		_	35
	1-5	1-4	1-2		-	4	1	2	0	1	17
ke	0-1			-	-	-	-	-	-	-	1
									^	Λ	2
	0-0	0-0	0-0	0	0	0	-	-	-	-	
	1-3	0-1	0-0	2	2	2	2	0	0	0	14
	1-3 0-0	0-1	0-0	2	2	2	2	0	0	0	14
	1-3 0-0 0-1	0-1 0-0 0-0	0-0	1 0	0	0 0	0 0	0 3 0	0 0	0	14 3 4
	1-3 0-0 0-1 0-0	0-1 0-0 0-0 0-0	0-0 0-0 0-0 0-0	2 1 0	2 0 1	0 0	0 0	0 3 0	0 0 0	0 0 0	14 3 4 5
	1-3 0-0 0-1	0-1 0-0 0-0	0-0 0-0 0-0	2 1 0 0	0	0 0	0 0	0 3 0 0	0 0	0	14 3 4
	1-3 0-0 0-1 0-0	0-1 0-0 0-0 0-0 0-0	0-0 0-0 0-0 0-0	2 1 0	2 0 1	0 0	0 0	0 3 0	0 0 0	0 0 0	14 3 4 5 2
	* * * *) * * *	* 24 * 5-13 * 1-11 * 1-5 0-3 0-0 1-4 0-1 10-48) FG * 6-10 * 2-2 * 12-17 * 1-2 * 10-12 1-5 ke 0-1	* 2-4 0-0 * 5-13 1-4 * 1-11 1-8 * 1-5 0-3 0-3 0-2 0-0 0-0 1-4 0-0 0-1 0-0 * 6-10 5-8 * 2-2 0-0 * 12-17 4-8 * 1-2 0-0 1-5 1-4 ke 0-1 0-1	* 24 0.0 0.1 * 5.13 1.4 0.2 * 1.11 1.8 4.4 * 1.5 0.3 34 0.3 0.2 0.0 0.0 0.0 0.0 1.4 0.0 5.6 0.1 0.0 1.2 * 6.10 5.8 0.2 * 2.2 0.0 1.3 * 12.17 4.8 4.4 * 1.2 0.0 0.0 * 10.12 0.0 1.2 * 10.12 0.0 1.3 * 10.12 0.0 1.2 ke 0.1 0.1 0.0	* 24 0-0 0-1 2 * 5-13 1-4 0-2 5 * 1-11 1-8 4-4 8 * 1-5 0-3 3-4 5 0-3 0-2 0-0 0-0 1-4 0-0 5-6 7 0-1 0-0 1-2 0 10-48 2-20 13-19 30) FG 3FG FT R * 6-10 5-8 0-2 7 * 2-2 0-0 1-3 6 * 12-17 4-8 4-4 6 * 1-2 0-0 0-0 1 * 10-12 0-0 1-2 1 ke 0-1 0-1 0-0 0	* 24 0-0 0-1 2 2 * 5-13 1-4 0-2 5 1 * 1-11 1-8 4-4 8 2 * 1-5 0-3 3-4 5 2 0-3 0-2 0-0 0 1 1-4 0-0 5-6 7 2 0-1 0-0 1-2 0 0 1-4 0-0 5-6 7 2 0-1 0-0 1-2 0 0 1-4 0-0 5-6 7 2 0-1 0-0 1-2 0 0 FG 3FG FT R * 6-10 5-8 0-2 7 1 * 2-2 0-0 1-3 6 1 * 12-17 4-8 4-4 6 2 * 1-2 0-0 0-0 1 3 * 10-12 0-0 1-2 7 3 * 10-12 0-0 1-2 7 3 * 10-12 0-0 1-2 7 3 * 10-12 0-0 1-2 7 3 * 10-12 0-0 1-2 7 3 * 10-12 0-0 1-2 7 3 * 10-12 0-0 1-2 7 3 * 10-12 0-0 1-2 7 3	* 24 0.0 0.1 2 2 4 * 5.13 1.4 0.2 5 1 11 * 1.11 1.8 4.4 8 2 7 * 1.5 0.3 3.4 5 2 5 0.3 0.2 0.0 0 1 0 0 0.0 0.0 0.0 0.0 0 0 1.4 0.0 5.6 7 2 7 0.1 0.0 1.2 0 0 1	* 24 0-0 0-1 2 2 4 1 * 5-13 1-4 0-2 5 1 11 0 * 1-11 1-8 4-4 8 2 7 0 * 1-5 0-3 3-4 5 2 5 1 0-3 0-2 0-0 0 1 0 0 0-0 0-0 0-0 0-0 0 0 0 0 1-4 0-0 5-6 7 2 7 0 0-1 0-0 1-2 0 0 1 0 1-4 0-0 5-6 7 2 7 0 0-1 0-0 1-2 0 0 1 0 1-4 0-0 5-6 7 2 7 0 0-1 0-0 1-2 0 0 1 0 1-4 0-0 5-6 7 2 7 0 1 1 0-8 2-20 13-19 30 13 35 4) FG 3FG FT R F Pts A * 6-10 5-8 0-2 7 1 17 9 * 2-2 0-0 1-3 6 1 5 1 * 12-17 4-8 4-4 6 2 32 1 * 1-2 0-0 0-0 1 3 2 2 * 10-12 0-0 1-2 7 2 21 5 1-5 1-4 1-2 1 3 4 1 ke 0-1 0-1 0-0 0 0 0 0	* 24 0-0 0-1 2 2 4 1 3 * 5-13 1-4 0-2 5 1 11 0 4 * 1.11 1.8 4-4 8 2 7 0 2 * 1.5 0-3 3-4 5 2 5 1 0 0 0	* 24 0-0 0-1 2 2 4 1 3 0 * 5-13 1-4 0-2 5 1 111 0 4 0 * 1.11 1-8 4-4 8 2 7 0 2 0 * 1.5 0-3 3-4 5 2 5 1 3 0 0-3 0-2 0-0 0 1 1 0 0 2 0 0-0 0-0 0-0 0-0 0 0 0 0 0 0 0 1-4 0-0 5-6 7 2 7 0 2 0 0-1 0-0 1-2 0 0 1 0 4 0 10-48 2-20 13-19 30 13 35 4 23 0) FG 3FG FT R F Pts A TO B * 6-10 5-8 0-2 7 1 17 9 3 1 * 2-2 0-0 1-3 6 1 5 1 5 1 * 12-17 4-8 4-4 6 2 32 1 1 0 * 1-2 0-0 0-0 1 3 2 2 0 0 * 10-12 0-0 1-2 7 2 21 5 0 2 1-5 1-4 1-2 1 3 4 1 2 0 ke 0-1 0-1 0-0 0 0 0 0 0 0 0	* 24 0-0 0-1 2 2 4 1 3 0 2 * 5-13 1-4 0-2 5 1 111 0 4 0 3 * 1-11 1-8 4-4 8 2 7 0 2 0 0 * 1-5 0-3 3-4 5 2 5 1 3 0 0 0-3 0-2 0-0 0 1 0 0 0 0 0 0 0 1-4 0-0 5-6 7 2 7 0 2 0 1 0-1 0-0 1-2 0 0 1 0 4 0 0 1-4 0-0 5-6 7 2 7 0 2 0 1 0-1 0-0 1-2 0 0 1 0 4 0 0 1-4 0-0 5-6 7 2 7 0 2 0 1 0-1 0-0 1-2 0 0 1 0 4 0 0 1-4 0-0 5-6 7 2 7 0 2 0 1 0-1 0-0 1-2 0 0 1 0 4 0 0 1-4 0-0 5-6 7 2 7 0 2 0 1 0-1 0-0 1-2 0 0 1 0 4 0 0 1-4 0-0 5-6 7 2 7 0 0 0 1

 1st
 2nd
 Tot
 FG%
 3FG%
 FT%
 Paint
 P-TO
 2nd
 Bnch

 18
 17
 35
 .208
 .100
 .684
 16
 11
 6
 8

 43
 40
 83
 .611
 .455
 .538
 40
 29
 7
 6
 Texas So. Kentucky Officials: Tony Greene, Antinio Petty, Pat Adams; Technicals: None.

Rupp Arena (19,269) Lexington, Ky. • Nov. 27, 2007

Stony Brook 52 Kentucky 62

Patrick Patterson had 19 points and matched his career-high 12 rebounds as Kentucky survived a sloppy start and pulled away from Stony Brook 62-52.

Stony Brook trailed by 19 points in the second half but clawed back to cut the lead to 43-37 with less than seven minutes left on a 3-pointer by Michael Tyree. Perry Stevenson dunked home a missed shot seconds later, as the Wildcats padded the lead.

At least for one game. Stevenson -- a specialist at blocking shots -- provided Kentucky a scorer in the post alongside Patterson. He recorded his first career double-double with personal bests of 18 points and 10 rebounds.

Both teams were ice-cold out of the gate, combining for just 10 points in the first 10 minutes.

Kentucky misfired on 12 of its first 13 shots in that span, connecting only on Patterson's put-back of Joe Crawford's missed 3pointer. Kentucky didn't score again from the field until Patterson's dunk with 9:32 left in the half.

Stony Brook couldn't take advantage of Kentucky's early shooting woes. The Wildcats trailed by just two points after Patterson's dunk and took the lead for good at 14-12 four minutes later on Stevenson's jumper from the free-throw line.

Kentucky went on an 8-0 run the last two minutes of the first half and led 26-14 at the break.

But if Kentucky's offense was poor, Stony Brook's was worse. The Seawolves didn't get their first assist until four minutes into the second half and finished with just five in the game

Defensively, the Seawolves were outmatched by the bigger Wildcats. Seven different Kentucky players blocked shots, compared with none for Stony Brook.

Stony Brook's Mitchell Beauford led all scorers with 20 points.

Sto	ony Brook (0-	6)	FG	3FG	FT	R	F	Pts	Α	TO	В	S	M
11	Lucas	k	0-5	0-2	1-2	3	3	1	1	7	0	2	35
12	Beauford	*	10-22	0-1	0-4	0	2	20	2	0	0	1	33
21	Young	k	2-2	0-0	2-4	7	3	6	0	2	0	2	36
30	Martin	k	1-7	0-0	0-0	1	1	2	0	2	0	0	15
50	Neto	*	2-6	0-0	4-4	12	3	8	0	0	0	0	33
02	Cox		0-0	0-0	0-0	0	1	0	0	0	0	0	2
03	Castellanos		0-3	0-0	1-2	2	1	1	2	1	0	0	18
05	Tyree		4-6	3-4	2-2	2	1	13	0	4	0	2	14
14	Pitt		0-1	0-0	0-0	1	0	0	0	1	0	1	7
22	Paul		0-3	0-0	1-2	2	2	1	0	2	0	0	7
	TEAM					1							
	Totals		19-55	3-7	11-20	31	17	52	5	19	0	8	200
Ke	ntucky (4-1)		FG	3FG	FT	R	F	Pts	Α	то	В	s	M

10101011111111111	10 00	• •		<u> </u>							
Kentucky (4-1)	FG	3FG	FT	R	F	Pts	Α	то	В	S	M
01 Legion *	3-8	0-2	0-0	3	1	6	1	2	0	1	20
03 Bradley *	0-3	0-2	4-5	1	2	4	2	5	1	0	22
32 Crawford *	4-12	1-4	2-3	6	2	11	0	0	1	0	29
42 Coury *	0-0	0-0	0-0	2	2	0	0	2	1	0	7
54 Patterson *	9-13	0-0	1-1	12	2	19	1	1	2	3	40
13 Porter	0-4	0-2	0-0	3	4	0	4	5	1	2	34
21 Stevenson	8-11	0-0	2-4	10	2	18	2	4	1	3	27
34 Harris	1-1	0-0	2-3	3	2	4	1	4	0	2	21
TEAM											

25-52 1-10 11-16 40 17 62 11 23 7 11 200 Totals.. 1st 2nd Tot FG% 3FG% FT% Paint P-TO 2nd Bnch

Stony Brook 38 52 .345 .429 .550 36 62 .481 .100 .688 18 Kentucky 26 36 62 .481 .100 .688 44 16 18 Officials: Tim Higgins, Ed Corbett, Jeff Nichols; **Technicals:** None.

Rupp Arena (24,252) Lexington, Ky. • Dec. 1, 2007

North Carolina No. 1/2 86 Kentucky 77

Tyler Hansbrough made 10 of 12 free throws as top-ranked North Carolina capitalized on Kentucky's 25 fouls and beat the Wildcats 86-77

With Hansbrough closely guarded, reserve Danny Green lead the Tar Heels with a career-high 20 points.

Hansbrough finished with 14 points and a game-high 11 rebounds, his third double-double of the season.

Patrick Patterson, Kentucky's blue-chip freshman power forward, held his own against North Carolina's tough frontcourt.

Billy Gillispie said he was pleased with the effort. He surprisingly even labeled Perry Stevenson's performance the best of the year, despite scoring only two points and playing just eight minutes. Hansbrough said Patterson did provide a challenge

"He's a solid big man," Hansbrough said. "He's very physical and he can get you into weird positions because they run so many

Up 44-39 early in the second half, the Tar Heels went on a 13-0 run to put the game out of reach. Bobby Frasor finished the streak with two 3-pointers, the last one silencing the Rupp Arena crowd as he pumped his fist.

Patterson ended the Kentucky drought by drawing a foul and hitting one of two free throws, but that was Kentucky's first trip to the line. By then, North Carolina had taken 14 free throws, making

Kentucky's defense helped the Wildcats play with North Carolina early, but every time the Wildcats made a big basket, Green, a junior swingman, seemed to have an answer.

He scored North Carolina's last 10 points of the first half, eight of them in a span of just over a minute, using 3-pointers to answer a 3 by Joe Crawford and a dunk by A.J. Stewart, then a layup to answer Crawford's layup.

It was Green's sixth straight game scoring in double digits, all as a reserve.

Kentucky's regular point guard, Ramel Bradley, was not in the lineup for the tipoff. Bradley entered less than two minutes in, but had only two assists. He did score 19 points, as did Patterson. Crawford led the team with 21.

The Tar Heels led 37-32 at halftime. Patterson scored the first bucket of the second half to cut the deficit to three points, but the Wildcats would get no closer.

Kentucky leads all Division I programs with 1,952 wins, while North Carolina is second at 1.921.

UN	C (7-0)		FG	3FG	FT	R	F	Pts	Α	TO	В	S	M
01	Ginyard	*	1-8	0-1	5-6	4	3	7	2	1	0	2	34
05	Lawson	*	3-4	0-0	4-6	1	4	10	6	4	0	2	24
21	Thompson	*	2-6	0-0	0-0	6	0	4	1	2	1	1	22
22	Ellington	*	6-16	2-4	4-4	3	2	18	2	0	1	0	30
50	Hansbrough	*	2-8	0-1	10-12	11	3	14	0	2	1	3	32
04	Frasor		3-4	3-4	0-0	1	2	9	2	1	0	3	15
11	Thomas		0-1	0-0	0-0	1	0	0	0	1	0	0	5
13	Graves		0-0	0-0	0-0	0	0	0	0	0	0	0	1
14	Green		8-11	2-4	2-2	6	1	20	0	2	1	1	24
32	Stepheson		1-3	0-0	2-4	4	2	4	0	0	1	0	12
40	Copeland		0-0	0-0	0-0	0	2	0	0	0	0	0	1
	TEAM					5							
	Totals		26-61	7-14	27-34	42	19	86	13	13	5	12	200

Ke	ntucky (4-2)		FG	3FG	FT	R	F	Pts	Α	то	В	s	M
13	Porter *		1-3	1-2	0-0	4	2	3	4	2	0	0	28
32	Crawford *		7-18	3-8	4-5	3	3	21	2	5	0	0	39
34	Harris *		0-1	0-0	0-0	0	2	0	0	2	0	3	10
42	Coury *		0-4	0-0	0-0	4	2	0	0	3	2	1	21
54	Patterson *		6-12	0-0	7-9	9	5	19	2	3	0	0	33
01	Legion		2-3	1-2	2-2	0	1	7	0	1	0	1	6
03	Bradley		6-13	2-5	5-6	3	2	19	2	2	0	1	37
15	Stewart		3-3	0-0	0-0	4	3	6	1	1	2	1	18
21	Stevenson		1-1	0-0	0-0	3	5	2	0	0	1	0	8
	TEAM					1							
	Totals	2	26-58	7-17	18-22	31	25	77	11	19	5	7	200

1st 2nd Tot FG% 3FG% FT% Paint P-TO 2nd Bnch 37 49 86 .426 .500 .794 32 45 77 .448 .412 .818 24 33 32 16 Kentucky 32 45 77 448 412 818 32 16 1 Officials: Mike Stuart, Tom Eades, Karl Hess; Technicals: None. 15

Freedom Hall (14,241)

Louisville, Ky. • Dec. 15, 2007

79

76

Assembly Hall (17,410)
Bloomington, Ind. • Dec. 8, 2007

Kentucky Indiana No. 15/15

51 UAB 70 Kentucky

Freshman Jordan Crawford scored 20 points in his first career start and led 15th-ranked Indiana to a 70-51 win over border rival Kentucky.

Kentucky shot poorly, turned the ball over too much and had two starters foul out in the first 10:02 of the second half. Even Joe Crawford, who joined Kentucky's 1,000-point club last week, couldn't get his team righted.

Patrick Patterson led the Wildcats with 15 points in a second straight loss to a traditional power, and for only the third time in the last 14 games of this passionate series.

"They whipped us in every aspect and they did it with a shorthanded team," Kentucky coach Billy Gillispie said. "We're not happy about that."

The Hoosiers have won 23 straight home games, and coach Kelvin Sampson is a perfect 21-0 at Assembly Hall since taking over as Indiana's coach last season.

This victory, however, deviated from the Hoosiers' usual script. Freshman Eric Gordon, the nation's second-leading scorer entering the week, was a late scratch because of a bruised lower back. Sophomore Armon Bassett missed the game because of a suspension for violating team rules, and Sampson said afterward he hasn't yet decided whether Bassett's suspension will be for more games.

Worse yet was losing senior forward D.J. White for most of the last 10 minutes of the first half because of foul trouble. White finished with 16 points and 13 rebounds, joining the Hoosiers' 1,000-point club.

"We've got to figure out what the problem is," Joe Crawford said. "I'm just kind of hurt right now. The most frustrating thing about it was us just not fighting. It's hard to go down like that when we're not making any runs or just not fighting at any time."

Indiana took control midway through the first half with a 15-5 run that expanded the lead to 29-15 with 6:11 left in the first half.

Kentucky closed to 31-23 when Joe Crawford stole the ball from his brother and drove in for a layup. But Jordan Crawford made three of four free throws in the final 90 seconds, during a five-point flurry that gave Indiana a 37-25 halftime lead.

The second half was all Hoosiers.

Indiana scored the first nine points in the second half, building a 46-25 lead, and then things turned ugly for the Wildcats. Bradley fouled out with 13:51 left, and Michael Porter fouled out with 9:58 to no.

The result: Kentucky never got closer than 17 points the rest of the way, and Jordan Crawford walked away with a win and family bragging rights.

Ke	ntucky (4-3)		FG	3FG	FT	R	F	Pts	Α	TO	В	S	M
03	Bradley	*	2-5	1-4	0-1	1	5	5	0	2	1	1	23
13	Porter	×	1-4	1-2	0-0	1	5	3	0	3	0	0	21
32	Crawford	*	4-15	1-6	1-3	2	2	10	2	2	0	1	37
42	Coury	*	1-2	0-0	0-0	3	3	2	0	1	0	1	12
54	Patterson	*	6-9	0-0	3-5	5	2	15	2	5	0	0	36
15	Stewart		0-2	0-0	1-2	0	2	1	1	2	0	0	12
21	Stevenson		3-5	0-0	4-4	6	3	10	2	2	0	1	26
30	Perry		0-1	0-1	0-0	0	0	0	0	0	0	0	4
34	Harris		2-6	1-3	0-1	8	3	5	2	2	1	0	25
43	Carter		0-0	0-0	0-0	0	0	0	0	0	0	0	4
	TEAM					3							
	Totals		19-49	4-16	9-16	29	25	51	9	19	2	4	200
Inc	diana (8-1)		FG	3FG	FT	R	F	Pts	Α	TO	В	S	M
Inc 03	diana (8-1) White	*	FG 6-11	3FG 0-0	FT 4-4	R	F	Pts 16	A	TO 5	B	S	M 29
		*											
03	White		6-11	0-0	4-4	13	3	16	1	5	2	0	29
03 05	White Crawford	*	6-11 5-10	0-0 3-5	4-4 7-10	13	3	16	1	5	2	0	29 39
03 05 13	White Crawford Ellis	*	6-11 5-10 4-8	0-0 3-5 1-2	4-4 7-10 3-5	13 2 5	3 2 5	16 20 12	1 2 5	5 3 2	0	0 2	29 39 35
03 05 13 22	White Crawford Ellis Stemler	* *	6-11 5-10 4-8 1-3	0-0 3-5 1-2 0-2	4-4 7-10 3-5 2-2	13 2 5 3	3 2 5 3	16 20 12 4	1 2 5 1	5 3 2 1	0 0	0 2 2 1	29 39 35 36 29 22
03 05 13 22 30	White Crawford Ellis Stemler White	* *	6-11 5-10 4-8 1-3 1-4	0-0 3-5 1-2 0-2 0-0	4-4 7-10 3-5 2-2 5-6	13 2 5 3	3 2 5 3 4	16 20 12 4 7	1 2 5 1	5 3 2 1	2 0 0 0	0 2 2 1	29 39 35 36 29 22 6
03 05 13 22 30 02	White Crawford Ellis Stemler White Thomas	* *	6-11 5-10 4-8 1-3 1-4 5-10	0-0 3-5 1-2 0-2 0-0 0-0	4-4 7-10 3-5 2-2 5-6 1-5	13 2 5 3 3 5	3 2 5 3 4 2	16 20 12 4 7	1 2 5 1 1	5 3 2 1 1 3	2 0 0 0 0	0 2 2 1 1	29 39 35 36 29 22 6
03 05 13 22 30 02 24	White Crawford Ellis Stemler White Thomas McGee	* *	6-11 5-10 4-8 1-3 1-4 5-10 0-0	0-0 3-5 1-2 0-2 0-0 0-0 0-0	4-4 7-10 3-5 2-2 5-6 1-5 0-0	13 2 5 3 3 5	3 2 5 3 4 2	16 20 12 4 7 11 0	1 2 5 1 1 0	5 3 2 1 1 3 0	2 0 0 0 0	0 2 2 1 1 1	29 39 35 36 29 22 6 2
03 05 13 22 30 02 24 32	White Crawford Ellis Stemler White Thomas McGee Holman	* *	6-11 5-10 4-8 1-3 1-4 5-10 0-0	0-0 3-5 1-2 0-2 0-0 0-0 0-0	4-4 7-10 3-5 2-2 5-6 1-5 0-0	13 2 5 3 3 5 1	3 2 5 3 4 2 0	16 20 12 4 7 11 0	1 2 5 1 1 0 0	5 3 2 1 1 3 0	2 0 0 0 0 0	0 2 2 1 1 1 1 0	29 39 35 36 29 22 6
03 05 13 22 30 02 24 32 34	White Crawford Ellis Stemler White Thomas McGee Holman Ahlfeld	* *	6-11 5-10 4-8 1-3 1-4 5-10 0-0 0-1 0-0	0-0 3-5 1-2 0-2 0-0 0-0 0-0 0-0	4-4 7-10 3-5 2-2 5-6 1-5 0-0 0-0	13 2 5 3 3 5 1 1	3 2 5 3 4 2 0 0	16 20 12 4 7 11 0 0	1 2 5 1 1 0 0 0	5 3 2 1 1 3 0 0	2 0 0 0 0 0 0	0 2 2 1 1 1 1 0	29 39 35 36 29 22 6 2

 Kentucky
 15
 2nd
 Tot
 FG%
 3FG%
 FT%
 Paint
 P-TO
 2nd Bnch

 Indiana
 37
 26
 51
 .388
 .250
 .563
 26
 9
 6
 16

 Officials: Ed Hightower, Zelton
 Steed, Eugene Crawford
 Evaluation
 Technicals:

Robert Vaden scored a career-high 33 points including the goahead 3-pointer with 1:15 to play as UAB rallied past Kentucky 79-

Walter Sharpe added 16 points and Reggie Huffman had 10 points and 12 rebounds as the Blazers ruined Kentucky's annual visit to Freedom Hall

The Blazers trailed by 14 but surged ahead on a 16-0 run fueled by Vaden as the Wildcats finally cooled off. UAB held Kentucky scoreless for more than five minutes, eventually taking a 66-64 lead with 5:22 remaining.

Though the Wildcats managed to tie the game four times in the final minutes, the red-hot shooting that carried them to the lead abandoned them in the end.

Ramel Bradley led Kentucky with 23 points and six rebounds and Patrick Patterson added 18 points and seven rebounds, but Kentucky couldn't overcome 18 turnovers and the scintillating play of Vaden

The Indiana transfer scored 28 points in the second half as UAB coach Mike Davis was able to do something he rarely did while coaching at Indiana: beat the Wildcats.

After a sluggish first half, the Blazers shot 70 percent from the floor in the second half. Vaden led the way, hitting from all over the floor no matter how the Wildcats tried to guard him. Kentucky's Michael Porter was the primary defender, but Vaden simply shot over the smaller Porter, hitting on an array of jumpers.

Still, Kentucky had its chances. Joe Crawford hit a difficult reverse layup to pull the Wildcats to 77-76 with 37 seconds left. Aaron Johnson hit two free throws for UAB, but Crawford's awkward 3-point attempt clanged off the rim with 5 seconds left and the Blazers were able to run out the clock.

The rally seemed unlikely for the game's first 30 minutes. The Wildcats, who had struggled all season shooting from the perimeter, couldn't miss early.

Kentucky built a 12-point halftime lead behind Bradley and some torrid shooting, a welcome development for a team that has struggled from 3-point range all season.

Bradley hit a pair of 3-pointers during a 9-0 run that gave the Wildcats an early 17-9 edge, and they got hot again late in the half. Porter finished the half with a running 3-pointer at the buzzer, the crowd roaring its approval as Porter leapt in the air before sprinting to the locker room.

The Wildcats were able to hold off an early second-half surge, expanding the lead to 64-50 on a 3-pointer by Crawford with 10:49 remaining

After a difficult stretch in losses to North Carolina and Indiana, the Wildcats seemed to finally develop the rhythm they've been lacking. But Vaden simply wouldn't let the Wildcats run away. He hit back-to-back 3-pointers — both with hands in his face — during the 16-0 run that gave the Blazers their first lead since the opening minutes.

UΑ	B (8-4)		FG	3FG	FT	R	F	Pts	Α	TO	В	S	M
01	Johnson	*	3-5	0-1	2-2	1	2	8	8	4	0	0	33
15	Holmes	*	2-2	0-0	0-0	2	3	4	1	0	1	1	19
21	Kinnard	*	1-10	1-8	0-0	3	1	3	1	1	0	0	28
24	Vaden	*	10-18	7-11	6-6	1	1	33	3	2	0	4	37
51	Huffman	*	4-5	0-0	2-5	12	1	10	2	1	0	1	27
10	Berrios		0-1	0-0	2-2	0	0	2	2	0	0	2	9
22	Davis		1-2	1-2	0-0	1	1	3	0	0	0	0	19
42	Sharpe		7-10	0-0	2-8	1	4	16	3	1	1	1	28
	TEAM					2							
_	Totals		28-53	9-22	14-23	23	13	79	20	9	2	9	200
Ke	ntucky (4-4)		28-53 FG	9-22 3FG	14-23 FT	23 R	13 F	79 Pts	20 A	TO	2 B	9 S	200 M
Ke	ntucky (4-4)	*								_	_	_	
_	ntucky (4-4)		FG	3FG	FT	R	F	Pts	Α	TO	В	S	M
03	ntucky (4-4) Bradley	*	FG 8-16	3FG 5-10	FT 2-2	R	F 2	Pts 23	A	TO	B	S	M
03 13	ntucky (4-4) Bradley Porter Harris	*	FG 8-16 3-6	3FG 5-10 3-5	FT 2-2 0-0	R 6 2	F 2	Pts 23	A 2 7	TO 1	B 0	S 2	M 40 39
03 13 34	ntucky (4-4) Bradley Porter Harris	* *	FG 8-16 3-6 0-2	3FG 5-10 3-5 0-2	FT 2-2 0-0 2-2	R 6 2 2	F 2 2 0	Pts 23 9 2	A 2 7 1	TO 1 3 5	B 0 0 0	S 2 0 0	M 40 39 12
03 13 34 42	ntucky (4-4) Bradley Porter Harris Coury	* * * *	FG 8-16 3-6 0-2 2-4	3FG 5-10 3-5 0-2 0-0	FT 2-2 0-0 2-2 0-0	R 6 2 2 2	F 2 2 0 4	Pts 23 9 2 4	A 2 7 1 3	TO 1 3 5 2	B 0 0 0 1	\$ 2 0 0	M 40 39 12 19
03 13 34 42 54	ntucky (4-4) Bradley Porter Harris Coury Patterson	* * * *	FG 8-16 3-6 0-2 2-4 8-9	3FG 5-10 3-5 0-2 0-0 0-0	FT 2-2 0-0 2-2 0-0 2-2	R 6 2 2 2 7	F 2 2 0 4 5	Pts 23 9 2 4 18	A 2 7 1 3 3	TO 1 3 5 2 4	B 0 0 1 2	\$ 2 0 0 0	M 40 39 12 19 33

9 ¦

Hofheinz Pavilion (8,517) Houston, Texas • Dec. 18, 2007

Kentucky Houston

69 83

Dion Dowell scored 19 points and Robert McIver added 18 as Houston matched its best start since the days of Phi Slama Jama with an 83-69 victory against Kentucky.

Joe Crawford scored 28 points and Jodie Meeks had 21 in his return from an injury for the Wildcats, who have lost four straight for the first time since 1989-90, when Rick Pitino's first Kentucky team dropped five in a row.

The offense looked better than it has most of the season, with the sharp-shooting Meeks back after missing the previous six games with a stress fracture in his pelvic area. But just as he got healthy, the Cats lost leading rebounder Patrick Patterson to an ankle injury.

Gillispie said Patterson twisted his ankle on Monday and the freshman was ready to play until moments before tipoff.

Tafari Toney had nine points and eight rebounds and Lanny Smith had eight assists for the Cougars, who are off to their best start since the 1983-84 team won 10 of its first 11.

The Cougars outrebounded Kentucky 38-33 and forced 18 turnovers to overcome 36 percent shooting.

Houston led 45-33 at halftime, then pulled away with defense and rebounding.

The Wildcats went the final 6:21 of the first half without a field goal, missing four shots and committing four turnovers. Michael Porter hit a 3-pointer from the corner 17 seconds into the second half to snap Kentucky's field goal drought.

But the Cougars went back to the smothering zone defense they used in the first half, and the Wildcats promptly committed two turnovers and lost their shooting touch again.

Toney hit a free throw and McIver made a 3-pointer from the wing to start a decisive 16-5 run. Toney scored twice on putbacks to extend the lead to 53-37.

Crawford picked off a steal, drove for a layup and converted a three-point play for the Wildcats with 14:36 left. But the 6-foot-8 Toney turned another offensive rebound into a three-point play at the other end.

Kentucky made a mild run too late. Crawford converted a threepoint play with 2:52 left to cut Houston's lead to 74-64. The Cougars broke the Wildcats' full-court press and Kelvin Lewis finished the fast break with an alley-oop pass to Dowell for a dunk.

Meeks carried Kentucky's offense in the first half, scoring 17 points.

Kentucky (4-5)		FG	3FG	FT	R	F	Pts	Α	то	В	S	M
03 Bradley	*	0-4	0-1	0-0	4	2	0	5	1	0	0	26
13 Porter	*	2-2	2-2	0-0	1	5	6	1	6	0	0	33
32 Crawford	*	9-18	2-7	8-9	6	4	28	4	4	1	1	40
34 Harris	*	2-3	0-1	0-0	4	2	4	0	0	0	0	14
42 Coury	*	1-2	0-0	0-0	4	2	2	2	1	1	0	14
15 Stewart		1-1	0-0	0-0	4	2	2	1	2	0	0	15
21 Stevenson		0-0	0-0	0-0	0	1	0	0	0	2	0	6
23 Meeks		7-14	4-9	3-7	5	1	21	1	3	0	1	35
30 Perry		0-0	0-0	0-0	0	0	0	0	0	0	0	0+
40 Mills		0-1	0-0	0-0	0	2	0	1	0	0	0	1
43 Carter		3-5	0-0	0-0	4	2	6	0	1	2	0	16
TEAM					1							
Totals		25-50	8-20	11-16	33	23	69	15	18	6	2	200
Totals Houston (10-1)		25-50 FG	8-20 3FG	11-16 FT	33 R	23 F	69 Pts	15 A	18 TO	6 B	2 : S	200 M
										_		
Houston (10-1)		FG	3FG	FT	R	F	Pts	Α	то	В	s	M
Houston (10-1)	*	FG 2-6	3FG 1-4	FT 3-3	R	F	Pts 8	A	TO	B	S	M
Houston (10-1) 00 Lewis 01 Dowell	*	FG 2-6 5-12	3FG 1-4 3-6	FT 3-3 6-6	R 5	F 4	Pts 8 19	A 2	TO 1	B 0	S 1	M 35 40
Houston (10-1) 00 Lewis 01 Dowell 03 McKiver	* *	FG 2-6 5-12 4-11	3FG 1-4 3-6 3-5	FT 3-3 6-6 7-9	R 5 9 4	F 4 3 1	Pts 8 19 18	A 2 1 0	TO 1 1	B 0 2 0	S 1 0 2	M 35 40 37 31 9
Houston (10-1) 00 Lewis 01 Dowell 03 McKiver 23 Smith	* * * *	FG 2-6 5-12 4-11 2-10	3FG 1-4 3-6 3-5 1-4	FT 3-3 6-6 7-9 6-8	R 5 9 4 0	F 4 3 1 3	Pts 8 19 18 11	A 2 1 0 8	TO 1 1 1 3	B 0 2 0 0	\$ 1 0 2	M 35 40 37 31
Houston (10-1) 00 Lewis 01 Dowell 03 McKiver 23 Smith 42 Toney	* * * *	FG 2-6 5-12 4-11 2-10 3-6	3FG 1-4 3-6 3-5 1-4 0-1	FT 3-3 6-6 7-9 6-8 3-5	R 5 9 4 0 8 0 4	F 4 3 1 3 3 0 0	Pts 8 19 18 11 9	A 2 1 0 8 0 0	TO 1 1 1 3 1 1	B 0 2 0 0 0	\$ 1 0 2 0	35 40 37 31 9 3
Houston (10-1) 00 Lewis 01 Dowell 03 McKiver 23 Smith 42 Toney 02 Nixon	* * * *	FG 2-6 5-12 4-11 2-10 3-6 0-0	3FG 1-4 3-6 3-5 1-4 0-1 0-0	FT 3-3 6-6 7-9 6-8 3-5 0-0	R 5 9 4 0 8 0	F 4 3 1 3 3 0	Pts 8 19 18 11 9 0	A 2 1 0 8 0	TO 1 1 1 3 1 0	B 0 2 0 0 0	\$ 1 0 2 0 0	35 40 37 31 9
Houston (10-1) 00 Lewis 01 Dowell 03 McKiver 23 Smith 42 Toney 02 Nixon 04 Mosley	* * * *	FG 2-6 5-12 4-11 2-10 3-6 0-0 2-2	3FG 1-4 3-6 3-5 1-4 0-1 0-0 0-0	FT 3-3 6-6 7-9 6-8 3-5 0-0 0-0	R 5 9 4 0 8 0 4	F 4 3 1 3 3 0 0	Pts 8 19 18 11 9 0 4	A 2 1 0 8 0 0	TO 1 1 1 3 1 0 0 0	B 0 2 0 0 0	\$ 1 0 2 0 0 1	M 35 40 37 31 9 3 10 20 4
Houston (10-1) 00 Lewis 01 Dowell 03 McKiver 23 Smith 42 Toney 02 Nixon 04 Mosley 05 Malone	* * * *	FG 2-6 5-12 4-11 2-10 3-6 0-0 2-2 2-8	3FG 1-4 3-6 3-5 1-4 0-1 0-0 0-0 2-6	FT 3-3 6-6 7-9 6-8 3-5 0-0 0-0 3-4	8 0 4 3	F 4 3 1 3 3 0 0	Pts 8 19 18 11 9 0 4 9	A 2 1 0 8 0 0 0 2	TO 1 1 1 3 1 0 0 1	B 0 2 0 0 0 0 0 0 0 0	\$ 1 0 2 0 0 1 0	M 35 40 37 31 9 3 10 20

 Kentucky
 33
 36
 69
 .500
 .400
 .688
 30
 10
 7
 29

 Houston
 45
 38
 83
 .361
 .379
 .800
 20
 24
 28
 18

 Officials: Tony Greener, Pat Adams, Doug Shows; Technicals: Use Gillispie.

Totals

22-61 11-29 28-35 38 18 83 13 9 2 8 200

Rupp Arena (22,371)
Lexington, Ky. • Dec. 22, 2007

Tennessee Tech 47 Kentucky 69

Patrick Patterson posted season-highs with 24 points and 15 rebounds as Kentucky snapped its longest losing streak in 17 years with a 69-47 win over Tennessee Tech.

Ramel Bradley added 12 points and A.J. Stewart scored nine points for the Wildcats.

Bradley and fellow senior guard Joe Crawford started the day on the bench but combined for 17 points, all in the second half as the Wildcats quickly pulled away after they entered the game.

For a day at least, the Wildcats were able to restore a bit of swagger, if not polish. Kentucky held Tennessee Tech to 26 percent shooting and had 10 steals and five blocks while playing with the kind of intensity it has lacked much of the season.

Patterson led the way, dominating at both ends of the floor while collecting his fourth double-double of the season. The freshman was 11-of-14 from the field and showed no ill effects from an ankle injury that kept him out of Tuesday's loss at Houston.

At times, however, it wasn't pretty. The Wildcats turned the ball over 21 times and got off to another sluggish start with their two senior leaders on the bench.

Still, even with a makeshift starting lineup, Patterson made sure the Wildcats snapped out of their weekslong swoon. Kentucky built a 29-21 halftime lead thanks to its defense even as it struggled to hold onto the ball.

It wasn't until the two seniors entered the game early in the second half that the Wildcats were able to take control. Both received ovations from the Rupp Arena crowd upon entering, and they responded by spearheading a 20-7 run that broke the game open.

Bradley had five points during the run while Crawford found open teammates, collecting five assists in his short stint on the floor.

Kentucky held Tennessee Tech scoreless for more than six minutes late in the first half, and didn't back down when challenged. Normally placid forward Perry Stevenson mixed it up briefly with Tennessee Tech's Rashaud Nixon, and teammate A.J. Stewart quickly rose to his defense.

Anthony Fisher led Tennessee Tech with 12 points and Frank Davis added nine, but the Golden Eagles couldn't find the magic that led them to a 17-point road win at Oregon State last Sunday.

The Wildcats played without guard Jodie Meeks, who sat out with a hip flexor strain. Meeks played his first game in six weeks during the loss to Houston, scoring 21 points.

Tei	nn. Tech (4-8)	FG	3FG	FT	R	F	Pts	Α	TO	В	S	M
02	Fisher *	2-9	0-3	8-11	2	2	12	2	4	0	0	33
05	Moore *	0-1	0-0	0-0	1	1	0	1	1	0	1	18
10	McKenzie *	1-5	0-2	1-4	2	3	3	0	1	0	1	25
24	Nixon *	1-4	0-0	0-0	2	2	2	1	2	0	0	16
30	Davis *	3-10	2-5	1-1	4	2	9	0	1	0	2	32
03	Smiley	0-0	0-0	2-4	1	0	2	0	0	0	0	3
04	Stowers	1-1	1-1	0-0	2	1	3	0	0	0	0	6
12	Walker	0-1	0-1	0-0	0	0	0	0	0	0	0	2
20	Northern	2-8	0-0	1-2	6	0	5	0	0	1	2	29
21	Barnes	1-5	1-2	0-0	1	1	3	1	1	0	1	15
34	Minaya	3-9	0-3	2-3	3	4	8	0	1	0	1	13
45	Bryant	0-0	0-0	0-0	1	2	0	2	2	1	0	8
	TEAM											
	Totals	. 14-53	4-17	15-25	25	18	47	7	13	2	8	200

	IEAM												
Ξ	Totals		14-53	4-17	15-25	25	18	47	7	13	2	8	200
Ke	ntucky (5-5)		FG	3FG	FT	R	F	Pts	Α	TO	В	S	M
13	Porter	*	2-8	1-3	0-0	2	2	5	3	5	0	2	28
21	Stevenson	*	2-3	0-0	0-2	8	1	4	3	4	2	2	34
34	Harris	*	3-6	2-5	0-0	10	2	8	2	2	0	0	40
42	Coury	*	0-1	0-0	0-0	0	1	0	0	2	0	0	4
54	Patterson	*	11-14	0-0	2-4	15	3	24	0	2	3	1	39
03	Bradley		2-3	1-2	7-8	1	2	12	1	3	0	2	13
04	Mills		0-0	0-0	0-0	0	0	0	0	0	0	0	1
15	Stewart		4-7	0-0	1-2	5	3	9	1	2	0	2	20
25	Williams		0-1	0-0	0-0	0	0	0	0	0	0	0	3
30	Perry		0-0	0-0	0-0	0	0	0	0	0	0	0	2
32	Crawford		2-6	0-3	1-1	1	1	5	5	0	0	1	10
43	Carter		0-0	0-0	2-2	2	1	2	1	1	0	0	6
	TEAM					2							
Ξ	Totals		26-49	4-13	13-19	46	16	69	16	21	5	10	200

 Tenn. Tech
 21
 2nd
 Tot
 FG%
 3FG%
 FT%
 Paint
 P-TO
 2nd
 Bnch

 Kentucky
 29
 40
 69
 .531
 .308
 .684
 32
 7
 9
 28

 Officials:
 Doug Shows, Mike
 Nance, Patrick:
 Evans;
 Technicals:
 None.

Rupp A Lexingt

Rupp Arena (23,756) Lexington, Ky. • Dec. 29, 2007

San Diego Kentucky

81 72

Brandon Johnson led San Diego with a career-high 27 points to stun Kentucky 81-72 on the Wildcats' home floor.

The Wildcats were led by freshman forward Patrick Patterson, and Ramel Bradley who had 20 points each.

Rupp Arena was the biggest venue Johnson has ever played in he said

"It was intimidating (Friday), with no one in the stands," he said. Johnson may have still been jittery in the first half when he made one field goal and had five turnovers.

But it was Johnson who hurt the Wildcats in the second half though, scoring 22.

The Wildcats allowed Johnson to "totally control the game," coach Billy Gillispie said.

"They ran the game they way they wanted to and we didn't make them do anything different on defense," Gillispie said. "We're not getting any loose balls. We're not getting any rebounds."

San Diego out rebounded Kentucky, 34-25, and Gillispie estimated that they got eight of 10 loose balls in the first half.

Patterson and Perry Stevenson led the Wildcats with five rebounds each.

"I'm just furious," Patterson said. "It's just an awful feeling to prepare for this game, coming off a win and everything clicking together."

The Wildcats had lost four in a row before beating Tennessee Tech last weekend.

Gillispie was asked during the post-game media conference what he had to say to fans who don't think the Wildcats are very good this season.

"I couldn't disagree with them very much with the way we're playing," he said.

They did cheer when guards Jodie Meeks and Derrick Jasper were sent into the game. The two sophomores had missed time this season after injuries.

Jasper had not played this season and Meeks had played in one of Kentucky's last eight games. Jasper had knee surgery during the offseason, and still limped a little, but had four assists. Meeks had two points and two rebounds.

The Toreros and Wildcats traded leads twice early in the second half but San Diego took the lead for good on a free throw by Gyno Pomare, making the score 44-43 with 13:49 to play in the game. Pomare led San Diego with 12 rebounds.

The Toreros led most of the first half and led at the break, 35-33. Kentucky tied the game at 31 and 33 but a pair of free throws by Pomare with 3.7 seconds to play gave the Toreros their halftime

The Wildcats' only lead of the first half was 3-2 after a 3-pointer by Ramel Bradley.

San Diego (7-8)	FG	3FG	FT	R	F	Pts	Α	TO	В	S	M
01 Johnson, B. *	7-15	3-5	10-12	8	2	27	3	7	0	3	35
03 Ginty *	5-5	4-4	4-4	1	1	18	1	1	0	0	29
21 Pomare *	3-8	0-0	7-8	12	3	13	0	2	1	1	34
22 Jones *	3-6	1-1	1-2	3	2	8	4	4	3	3	33
23 Jackson *	0-7	0-3	8-8	3	1	8	0	0	0	2	36
11 Johnson, T.	2-6	1-3	0-0	0	4	5	2	0	0	0	17
12 Lewis	0-0	0-0	2-2	2	1	2	1	0	0	0	6
13 Brown	0-1	0-0	0-0	0	1	0	0	0	0	0	3
33 Houston	0-0	0-0	0-0	3	2	0	0	2	0	1	7
TEAM				2							
Totals	20-48	9-16	32-36	34	17	81	11	16	4	10	200
Kentucky (5-6)	EG	3EC	FT	P	E	Dtc	Δ	TΩ	R	S	М

				_							
	20-48	9-16	32-36	34	17	81	11	16	4	10	200
	FG	3FG	FT	R	F	Pts	Α	то	В	S	M
*	6-14	2-6	6-6	2	4	20	1	3	1	1	31
*	0-1	0-0	0-0	0	1	0	0	0	0	2	7
*	0-0	0-0	2-2	2	0	2	0	1	0	0	5
*	3-7	0-3	0-1	2	1	6	2	2	2	1	26
*	7-12	0-0	6-6	5	4	20	4	4	1	2	36
	0-1	0-1	0-0	2	2	0	4	1	0	1	14
	2-4	0-0	2-3	5	2	6	0	1	1	0	18
	1-4	0-2	0-0	2	4	2	0	1	0	0	12
	4-4	1-1	1-2	0	5	10	3	3	0	1	32
	2-3	0-0	2-4	4	2	6	0	0	1	2	19
				1							
	25-50	3-13	19-24	25	25	72	14	16	6	10	200
	* *	FG * 6-14 * 0-1 * 0-0 * 3-7 * 7-12 0-1 2-4 1-4 4-4 2-3	FG 3FG * 6-14 2-6 * 0-1 0-0 * 0-0 0-0 * 7-12 0-0 0-1 0-1 2-4 0-0 1-4 0-2 4-4 1-1 2-3 0-0	FG 3FG FT * 6-14 2-6 6-6 * 0-1 0-0 0-0 * 0-0 0-0 2-2 * 3-7 0-3 0-1 * 7-12 0-0 6-6 0-1 0-1 0-1 0-0 2-4 0-0 2-3 1-4 0-2 0-0 4-4 1-1 1-2 2-3 0-0 2-4	FG 3FG FT R * 6-14 2-6 6-6 2 * 0-1 0-0 0-0 0 * 0-0 0-0 2-2 2 * 7-12 0-0 6-6 5 0-1 0-1 0-0 0-0 2 2-4 0-0 2-3 5 1-4 0-2 0-0 2 4-4 1-1 1-2 0 1-4 0-0 0-2 4 4-4 1-1 1-2 0 1-4 0-0 0-2 4 1-4 0-0 0-2 4 1-4 0-0 0-2 4 1-4 0-0 0-2 4 1-4 0-0 0-2 4 1-5 0-0 0-2 4 1-7 0-0 0-2 1 1-7 0-0 0-0 0-2 1 1-7 0-0 0-0 0-0 0-0 0-0 0 1-7 0-0 0-0 0-0 0-0 0 1-7 0-0 0-0 0-0 0 1-7 0-0 0-0 0-0 0 1-7 0-0 0-0 0-0 0 1-7 0-0 0-0 0-0 0 1-7 0-0 0-0 0-0 0 1-7 0-0 0-0 0-0 0 1-7 0-0 0-0 0-0 0 1-7 0-0 0-0 0-0 0 1-7 0-0 0-0 0-0 0 1-7 0-0 0-0 0-0 0 1-7 0-0 0-0 0 1-7 0-0 0-0 0 1-7 0-0 0-0 0 1-7 0-0 0-0 0 1-7 0-0 0-0 0 1-7 0-0 0-0 0 1-7 0-0 0-0 0 1-7 0-0 0-0 0 1-7 0-0 0-0 0 1-7 0-0 0-0 0 1-7 0-0 0-0 0 1-7	FG 3FG FT R F F * 6-14 2-6 6-6 2 4 * 0-1 0-0 0-0 0 1 * 0-0 0-0 0 0 1 * 7-72 0-0 6-5 4 0-1 0-1 0-1 0-0 2 2 2 0 0 0 0 0 0 0 0 0 0 0 0 0 0 0	FG 3FG FT R F Pts * 6-14 2-6 6-6 2 4 20 * 0-1 0-0 0-0 0 1 0 * 0-0 0-0 2-2 2 0 2 * 3-7 0-3 0-1 2 1 6 * 7-12 0-0 6-6 5 4 20 0-1 0-1 0-0 2 2 0 2-4 0-0 2-3 5 2 6 1-4 0-2 0-0 2 4 2 4-4 1-1 1-2 0 5 10 2-3 0-0 2-4 4 2 6	FG 3FG FT R F Pts A * 6-14 2-6 6-6 2 4 20 1 * 0-1 0-0 0-0 0 1 0 0 * 0-0 0-0 2-2 2 0 2 0 * 7-12 0-0 6-6 5 4 20 4 0-1 0-1 0-0 2 2 0 4 2-4 0-0 2-3 5 2 6 0 1-4 0-2 0-0 2 4 2 0 4-4 1-1 1-2 0 5 10 3 2-3 0-0 2-4 4 2 6 0	FG 3FG FT R F Pts A TO * 6-14 2-6 6-6 2 4 20 1 3 * 0-1 0-0 0-0 0 1 0 0 0 * 0-0 0-0 2-2 2 0 2 0 1 * 7-12 0-0 6-6 5 4 20 4 4 0-1 0-1 0-0 2 2 0 4 1 2-4 0-0 2-3 5 2 6 0 1 1-4 0-2 0-0 2 4 2 0 1 4-4 1-1 1-2 0 5 10 3 3 2-3 0-0 2-4 4 2 6 0 0	FG 3FG FT R F Pts A TO B * 6-14 2-6 6-6 2 4 20 1 3 1 * 0-1 0-0 0-0 0 1 0 0 0 0 0 * 0-0 0-0 2-2 2 0 2 0 1 0 * 7-12 0-0 6-6 5 4 20 4 4 1 0	FG 3FG FT R F Pts A TO B S * 6-14 2-6 6-6 2 4 20 1 3 1 1 * 0-1 0-0 0-0 0 1 0 0 0 0 0 0 * 3-7 0-3 0-1 2 1 6 2 2 2 1 * 7-12 0-0 6-6 5 4 20 4 4 1 0 1 2-4 0-0 2-3 5 2 6 0 1 1 0 1-4 0-2 0-0 2 4 2 0 1 0 1 2-3 0-0 2-4 4 2 6 0 0 1 2

 San Diego
 35
 46
 81
 417
 563
 889
 22
 21
 14
 7

 Kentucky
 33
 39
 72
 500
 231
 792
 32
 32
 12
 6
 24

 Officials: Rick Crawford, Antinio Petty, Lee
 Cassell; Technicals: None.

12

Rupp Arena (19,184) Lexington, Ky. • Dec. 31, 2007

FIU Kentucky

49 92

It was a meaningless free throw in a game long since decided, but the Rupp Arena crowd rose to cheer on Derrick Jasper anyway.

The Kentucky guard had missed his three previous free throws badly, but this time, bending his surgically repaired left knee, the ball fell through.

The shot was the last of Jasper's four points in Kentucky's 92-49 romp over Florida International on Monday, but for a player who wondered if he'd ever play again after having offseason microfracture surgery, it may as well have been a game-winner.

Jasper ran the offense crisply and didn't hesitate to get in the lane and rebound, a sign that he's getting used to playing with the cumbersome brace that protects his left knee.

Ramel Bradley scored 22 points while becoming the 55th player in school history to top 1,000 career points. Jodie Meeks added 21 and Patrick Patterson chipped in with 20 for the Wildcats, the first time three Cats scored 20 points in the same game since 2002.

Russell Hicks led FIU with 17 points and 11 rebounds, but the Golden Panthers couldn't keep up while losing their sixth straight.

The Wildcats began the game with their 11th different starting lineup of the season, but it didn't take long for familiar faces to come off the bench.

When Joe Crawford and Jasper entered the game less than two minutes in, it marked just the second time this season the Wildcats put their best five players on the floor at the same time.

Kentucky reeled off 10 quick points, spreading the floor with the four guards while Patterson worked the middle.

FIU managed to briefly make it competitive, but the Wildcats broke it open with a 15-3 run fueled by some hot 3-point shooting. The Wildcats made five of their first seven 3-pointers, and the energy translated at the other end of the floor.

A steal by Meeks led to a layup by Mark Coury. Seconds later Coury stepped in front of a pass, leading to a 3-pointer by Crawford. A 3-pointer by Meeks pushed the lead to 21, and Kentucky ended the half with a flourish as Bradley hit an acrobatic layup in the lane and added another one at the first half buzzer after the Golden Panthers threw it away while trying to deal with the Wildcat press.

The second half brought more of the same, as the Wildcats withstood a brief flurry by the Golden Panthers, putting them away with a 14-2 run that gave Kentucky a 59-32 lead.

FIU (3-9)		FG	3FG	FT	R	F	Pts	Α	TO	В	S	M
00 Fuller '	k	2-8	1-2	0-0	1	2	5	2	0	0	0	33
02 Galindo 1	k	0-6	0-4	0-0	2	5	0	2	2	0	1	35
05 James 1	*	0-0	0-0	0-0	0	2	0	1	3	1	0	10
30 Gacesa '	k	1-3	1-1	2-2	2	1	5	0	1	0	0	14
32 Hicks	k	7-12	0-0	3-6	11	4	17	1	2	2	1	29
01 White		2-7	1-4	7-8	2	2	12	2	5	1	0	23
03 Russell		0-2	0-0	0-0	0	5	0	0	1	0	0	7
11 Nsangou		4-8	0-1	0-1	4	2	8	1	2	0	1	20
13 Essola		1-4	0-1	0-0	0	1	2	1	0	0	0	12
23 Taylor		0-2	0-0	0-0	0	0	0	0	0	0	0	6
31 Ndiaye		0-3	0-0	0-0	3	2	0	0	1	0	2	11
TEAM					2	1						
Totals		17-55	3-13	12-17	27	27	49	10	17	4	5	200

	Totals		17-55	3-13	12-17	27	27	49	10	17	4	5	200
Ke	ntucky (6-6)		FG	3FG	FT	R	F	Pts	Α	то	В	S	M
03	Bradley	*	5-13	3-4	9-11	5	2	22	4	1	1	4	31
23	Meeks	×	5-10	5-9	6-6	4	2	21	3	1	0	1	30
34	Harris	*	0-0	0-0	3-4	1	0	3	0	1	0	2	13
42	Coury	×	2-2	0-0	0-0	2	2	4	0	1	0	1	12
54	Patterson	*	7-11	0-0	6-8	5	2	20	1	1	3	0	26
02	Scherbenske		0-2	0-0	0-0	1	0	0	0	0	0	0	1
04	Mills		0-0	0-0	0-0	0	0	0	1	0	0	0	1
05	Jasper		1-1	1-1	1-4	10	3	4	5	2	1	1	28
12	Krebs		1-1	1-1	0-0	0	0	3	0	0	1	0	1
13	Porter		0-2	0-2	2-2	1	0	2	1	2	0	1	13
21	Stevenson		0-0	0-0	0-0	0	0	0	0	0	0	0	5
25	Williams		0-1	0-0	0-0	0	0	0	0	0	0	0	2
30	Perry		0-0	0-0	2-3	0	0	2	0	0	0	0	3
32	Crawford		4-9	1-5	2-2	1	3	11	1	2	0	0	25
43	Carter		0-0	0-0	0-0	2	2	0	1	3	1	0	9
	TEAM					5							
	Totals		25-52	11-22	31-40	37	16	92	17	14	7	10	200

 FIU
 21
 28
 49
 309
 231
 70
 20
 20
 30
 22

 Kentucky
 43
 49
 92
 481
 500
 .775
 26
 27
 8
 22

 Officials: Doug Salindor, Bench
 50
 50
 50
 75
 8
 22

Rupp Arena (24,386) Lexington, Ky. • Jan. 5, 2008

Louisville 89 **75** Kentucky

Using a myriad of defenses that rattled Kentucky and silenced raucous Rupp Arena, Louisville raced to an 89-75 win to snap a three-game losing streak against its biggest rival.

"Our guys played a good, smart basketball game," Rick Pitino

Smart enough to extend Kentucky's misery and give the Cardinals a much-needed boost heading into the rugged Big East schedule

It's a stretch the Cardinals appeared to be ready for after forcing 22 turnovers and playing with the kind of intensity and cohesion they have lacked at times this season.

Senior forward Juan Palacios -- who missed the first 9 games with a knee injury -- scored 17 points to go with six rebounds and four assists, ending three years of frustration against the Wildcats.

"No senior wants to leave Louisville without beating Kentucky," said Palacios, who limped so painfully through practice all week that Pitino wondered if he would even play. "This is big for us. It gives us confidence."

The Wildcats had hoped an upset of their rivals would help erase the memory of stunning home losses to Gardner-Webb and

"We have to become a much tougher team," Gillispie said. "We have to become a much better defensive team."

Ramel Bradley led Kentucky with 27 points and Joe Crawford added 19 in his final game against Louisville, but the Wildcats shot just 41 percent and wore down in the second half against the bigger, deeper and more experienced Cardinals.

Jerry Smith had 17 points and Terrence Williams added 15 points and six rebounds for Louisville, which had five players in double figures and received significant contributions from whomever Pitino called off the bench.

Louisville harassed Kentucky freshman forward Patrick Patterson all game, blocking several of his shots and muscling him out of the lane. Patterson finished with six points on 3-of-14 shooting and turned the ball over six times.

The Cardinals trailed by one at the break, but took control with a dizzying 11 minutes at the start of the second half. Louisville reeled off eight straight points to grab the lead, forcing the Wildcats into turnovers and then racing the other way down the floor.

After settling for jumpers in the first half, the Cardinals attacked the basket in the second. The result was easier shots or free throws, and the lead eventually ballooned to 62-40 with just over nine minutes left.

Kentucky frantically trimmed the margin to 10 with 1:22 remaining, but Louisville made enough free throws down the stretch to put it away

it arraj.												
Louisville (10-	4)	FG	3FG	FT	R	F	Pts	Α	TO	В	S	M
01 Williams	*	4-11	1-4	6-7	6	1	15	3	5	3	0	40-
03 Palacios	*	5-9	1-4	6-7	6	5	17	4	1	0	1	34
32 Caracter	*	2-5	0-0	2-4	5	5	6	0	2	1	3	19
33 McGee	*	3-6	1-3	4-6	1	2	11	4	1	0	1	21
34 Smith	*	4-7	1-4	8-9	4	4	17	2	2	1	1	23
02 Knowles		1-4	0-2	0-0	2	1	2	0	0	0	2	17
04 Padgett		2-3	0-0	5-11	5	4	9	1	2	2	0	15
10 Sosa		3-6	2-3	2-2	3	0	10	1	1	0	0	23
15 Chichester		1-1	0-0	0-0	0	1	2	0	0	0	0	4
43 Farley		0-0	0-0	0-0	0	2	0	0	0	0	0	4
TEAM					3							
				00 10	^=	0.5	00	45	4.4	-	•	000
Totals		25-52	6-20	33-46	35	25	89	15	14	7	ŏ.	200
Kentucky (6-7)		25-52 FG	6-20 3FG	33-46 FT	35 R	25 F	Pts	15 A	14 TO	<u>/</u> В	S	200 M
								_				
Kentucky (6-7)		FG	3FG	FT	R	F	Pts	Α	то	В	S	M
Kentucky (6-7) 03 Bradley	*	FG 8-12	3FG 3-6	FT 8-9	R	F	Pts 27	A 5	TO	B	S	M
Kentucky (6-7) 03 Bradley 23 Meeks	*	FG 8-12 1-8	3FG 3-6 1-5	FT 8-9 4-4	R 2	F 4 2	Pts 27 7	A 5 2	TO 4	B 0	S 1 3	M 40 31
Kentucky (6-7) 03 Bradley 23 Meeks 34 Harris	* *	FG 8-12 1-8 3-3	3FG 3-6 1-5 1-1	FT 8-9 4-4 1-2	R 2 1 4	F 4 2 3	Pts 27 7 8	A 5 2 0	TO 4 1 0	B 0 0 0	S 1 3 0	M 40 31 14
Kentucky (6-7) 03 Bradley 23 Meeks 34 Harris 42 Coury	* * * *	FG 8-12 1-8 3-3 0-1	3FG 3-6 1-5 1-1 0-0	FT 8-9 4-4 1-2 0-0	R 2 1 4 0	F 4 2 3 4	Pts 27 7 8 0	A 5 2 0 1	TO 4 1 0	B 0 0 0 0 0	\$ 1 3 0	M 40 31 14 6
Kentucky (6-7) 03 Bradley 23 Meeks 34 Harris 42 Coury 54 Patterson	* * * *	FG 8-12 1-8 3-3 0-1 3-14	3FG 3-6 1-5 1-1 0-0 0-2	8-9 4-4 1-2 0-0 0-0	R 2 1 4 0 7	F 4 2 3 4 5	Pts 27 7 8 0 6	5 2 0 1	1 0 0 6	B 0 0 0 0 0 2	\$ 1 3 0 0	M 40 31 14 6 32
Kentucky (6-7) 03 Bradley 23 Meeks 34 Harris 42 Coury 54 Patterson 05 Jasper	* * * *	FG 8-12 1-8 3-3 0-1 3-14 2-4	3FG 3-6 1-5 1-1 0-0 0-2 2-3	FT 8-9 4-4 1-2 0-0 0-0 0-0	R 2 1 4 0 7 7	F 4 2 3 4 5	Pts 27 7 8 0 6 6	A 5 2 0 1 0	TO 4 1 0 0 6 2	B 0 0 0 0 0 2 0 0	\$ 1 3 0 0 1	M 40 31 14 6 32 31
Kentucky (6-7) 03 Bradley 23 Meeks 34 Harris 42 Coury 54 Patterson 05 Jasper 15 Stewart	* * * *	FG 8-12 1-8 3-3 0-1 3-14 2-4 0-0	3FG 3-6 1-5 1-1 0-0 0-2 2-3 0-0	8-9 4-4 1-2 0-0 0-0 0-0 0-0	R 2 1 4 0 7 7 2	F 4 2 3 4 5 3	Pts 27 7 8 0 6 6 0	A 5 2 0 1 0 0	TO 4 1 0 0 6 2	B 0 0 0 0 2 0 0	\$ 1 3 0 0 1 0	M 40 31 14 6 32 31 3
Kentucky (6-7) 03 Bradley 23 Meeks 34 Harris 42 Coury 54 Patterson 05 Jasper 15 Stewart 21 Stevenson	* * * *	FG 8-12 1-8 3-3 0-1 3-14 2-4 0-0 1-1	3FG 3-6 1-5 1-1 0-0 0-2 2-3 0-0 0-0	8-9 4-4 1-2 0-0 0-0 0-0 0-0 0-0	R 2 1 4 0 7 7 2	F 4 2 3 4 5 3 4	Pts 27 7 8 0 6 6 0 2	A 5 2 0 1 0 0 0	TO 4 1 0 0 6 2 0 1	B 0 0 0 0 2 0 0	\$ 1 3 0 0 1 0 1	M 40 31 14 6 32 31 3 8
Kentucky (6-7) 03 Bradley 03 Bradley 23 Meeks 34 Harris 42 Coury 54 Patterson 05 Jasper 15 Stewart 21 Stevenson 32 Crawford	* * * * *	FG 8-12 1-8 3-3 0-1 3-14 2-4 0-0 1-1	3FG 3-6 1-5 1-1 0-0 0-2 2-3 0-0 0-0 0-5	8-9 4-4 1-2 0-0 0-0 0-0 0-0 0-0	R 2 1 4 0 7 7 2 1 8	F 4 2 3 4 5 3 4	Pts 27 7 8 0 6 6 0 2	A 5 2 0 1 0 0 0	TO 4 1 0 0 6 2 0 1	B 0 0 0 0 2 0 0	\$ 1 3 0 0 1 0 1 0 0	M 40 31 14 6 32 31 3 8

1st 2nd Tot FG% 3FG% FT% Paint P-TO 2nd Bnch Louisville 30 59 89 .481 .300 .717 31 44 75 .411 .318 .815 30 25 18 Kentucky Officials: Mike Stuart, Jim Burr, Doug Sirmons; Technicals: UL -

Rupp Arena (23,965) Lexington, Ky. • Jan. 12, 2008

Vanderbilt No. 13/12 Kentucky

73 **20T 79**

Freshman Patrick Patterson had 23 points and 12 rebounds to lift Kentucky to a 79-73 double-overtime win over No. 13 Vanderbilt Ramel Bradley added 20 points, and Joe Crawford had 17 for Kentucky, which gave Billy Gillispie his first win against a ranked opponent this season.

The Wildcats allowed Vanderbilt to crawl back from 16-point second half deficit, then blew an overtime lead before mounting a comeback

But the hustle and effort that Gillispie has chastised his team for not having returned, and finally the Wildcats have a win they hope

"When you win a game like that it says a lot about the toughness of your team," Gillispie said. "They didn't give up and we wouldn't give up either. That's what made me most proud."

Shan Foster had 20 points for Vanderbilt, which started the day as one of five unbeaten teams in Division I. A.J. Ogilvy struggled early for the Commodores, but ended with 16 points and five rebounds.

Still, Ogilvy admitted the 23,965 fans at Rupp Arena -- the largest crowd he's played in front of with Vanderbilt -- had him rat-

"I think we got taken out of our game a little bit at the start," Ogilvy said. "We just tried to recover, but never could.

Bradley's jumper in the second overtime put Kentucky ahead 77-73, clinching the first win over a ranked opponent this season.

For a team that had seemed to lose confidence under Gillispie, Kentucky got a much needed boost that comes with an exhausting win over a ranked SEC East opponent.

"We wanted this one, we needed this one and we got this one." Bradley said. "There's a whole new season ahead, and now we need to go out and keeping getting more wins."

Ogilvy's putback with 1.8 seconds left in the first overtime tied it at 72, sending a once blowout game into a second overtime.

After Vanderbilt took a 69-68 lead in the first overtime on a layup by Alan Metcalfe, Bradley answered with a layup for Kentucky. Patterson would the put the Wildcats ahead 72-69 on a tip-in, pumping his fist in a premature celebration.

Foster hit a 3-pointer with 14 seconds left in regulation that tied the game at 65, one possession after the Commodores forced Crawford into a turnover.

But it was the slow start that Vanderbilt coach Kevin Stallings said led to the loss.

Derrick Jasper hit two 3-pointers to cap a 10-0 run that gave the Wildcats a 23-10 lead with 9:36 to play in the opening half. Kentucky then built a 46-30 with 15 minutes to play in regulation.

Vanderbilt tried to creep back, but Foster and Ogilvy couldn't get free from Kentucky's smothering defense, which held them to a season-low five points at halftime.

Va	ndy (16-1,	1-1)	FG	3FG	FT	R	F	Pts	Α	то	В	S	M
00	Beal	*	2-5	1-4	1-2	2	3	6	5	1	0	1	37
03	Gordon	*	3-9	3-8	3-4	3	3	12	4	4	0	0	46
04	Ogilvy	*	6-11	0-0	4-7	5	4	16	2	2	5	1	34
32	Foster	*	6-12	4-8	4-7	3	3	20	3	5	0	1	47
41	Neltner	*	1-2	0-1	0-0	3	5	2	0	7	0	2	24
11	Metcalfe		2-5	0-1	0-0	1	3	4	0	0	0	1	19
13	Bell		1-2	1-2	0-0	1	1	3	1	1	0	0	16
21	Mcclellan		3-5	0-0	4-5	3	2	10	3	2	0	0	22
24	Walker		0-1	0-0	0-0	0	0	0	0	0	0	0	3
34	Drake		0-2	0-0	0-0	0	1	0	0	0	1	0	2
	TEAM					2							
	Totals		24-54	9-24	16-25	23	25	73	18	22	6	6	250
Ke	Totals ntucky (7-	7, 1-0)	24-54 FG	9-24 3FG	16-25 FT	23 R	25 F	73 Pts	18 A	22 TO	6 B	6 S	250 M
<u>Ke</u>		7, 1-0) *									Ť		
	ntucky (7-		FG	3FG	FT	R	F	Pts	A	то	В	S	M
03	ntucky (7- Bradley	*	FG 6-15	3FG 1-7	FT 7-10	R	F	Pts 20	A 5	TO	B	S	M
03 32	ntucky (7- Bradley Crawford	*	FG 6-15 5-13	3FG 1-7 2-4	FT 7-10 5-6	R 6	F 4 2	Pts 20 17	A 5	TO 6	B 0	S 3	M 50 48
32 34	ntucky (7- Bradley Crawford Harris	* *	FG 6-15 5-13 1-3	3FG 1-7 2-4 0-1	FT 7-10 5-6 2-4	R 6 4 5	F 4 2 2	Pts 20 17 4	A 5 3 0	TO 6 5	B 0 0 1	S 3 1 0	M 50 48 25
32 34 42	ntucky (7- Bradley Crawford Harris Coury	* * *	FG 6-15 5-13 1-3 4-8	3FG 1-7 2-4 0-1 0-0	FT 7-10 5-6 2-4 1-2	R 6 4 5 5	F 4 2 2 3	Pts 20 17 4 9	A 5 3 0 1	TO 6 5 1 1	B 0 0 1 1 0	\$ 3 1 0 2	M 50 48 25 17
32 34 42 54	ntucky (7- Bradley Crawford Harris Coury Patterson	* * *	FG 6-15 5-13 1-3 4-8 7-12	3FG 1-7 2-4 0-1 0-0 0-0	FT 7-10 5-6 2-4 1-2 9-13	R 6 4 5 5	F 4 2 2 3 4	Pts 20 17 4 9 23	A 5 3 0 1	TO 6 5 1 1 3	B 0 0 1 0 2	\$ 3 1 0 2	M 50 48 25 17 50
03 32 34 42 54 05	ntucky (7- Bradley Crawford Harris Coury Patterson Jasper	* * * * *	FG 6-15 5-13 1-3 4-8 7-12 2-3	3FG 1-7 2-4 0-1 0-0 0-0 2-3	FT 7-10 5-6 2-4 1-2 9-13 0-1	R 6 4 5 5 12 7	F 4 2 2 3 4 2	Pts 20 17 4 9 23 6	5 3 0 1 1	TO 6 5 1 1 3 4	B 0 0 1 0 2	\$ 3 1 0 2 1	50 48 25 17 50 26
03 32 34 42 54 05 13	ntucky (7- Bradley Crawford Harris Coury Patterson Jasper Porter	* * * * *	FG 6-15 5-13 1-3 4-8 7-12 2-3 0-0	3FG 1-7 2-4 0-1 0-0 0-0 2-3 0-0	FT 7-10 5-6 2-4 1-2 9-13 0-1 0-0	R 6 4 5 5 12 7	F 4 2 2 3 4 2	Pts 20 17 4 9 23 6 0	5 3 0 1 1 1	TO 6 5 1 1 3 4 0	B 0 0 1 0 2 0	\$ 3 1 0 2 1 0	50 48 25 17 50 26

1st 2nd 1ot 2ot Tot FG% 3FG% FT% Paint P-TO 2nd Bnch 73 .444 .375 .640 79 .439 .333 .667 22 30 Officials: Tony Greene, Bert Smith, Mike Nance: Technicals: None,

Humphrey Coliseum (9,862) Starkville, Miss. • Jan. 15, 2008

Kentucky 64 Mississippi State 69

Mississippi State's Jarvis Varnado finished with a triple-double that included 10 blocked shots in a 69-64 victory over Kentucky in Starkville

Varnado, the nation's leading shot blocker, finished with 10 points and 12 rebounds. It was just the third triple-double in school history and the first to include blocks. Varnado has had 10 or more blocks three times this season.

"He changes that game around the rim," Mississippi State coach Rick Stansbury said. "That is for sure. Any time you earn a triple-double is impressive, and to do that with blocked shots is

Mississippi State came up with just enough stops to edge past Kentucky after the Wildcats cut the Bulldogs' lead to as little as two points late. The win gave Mississippi State two straight wins over Kentucky for just the second time.

"Any time you can beat a Kentucky team it's special," Stansbury said. "We have had to make some adjustments, but we are finding wavs to win as a team."

The Bulldogs, who came into the game as the nation's leader in field goal percentage defense and No. 2 in blocks, are doing it with

They built an 12-point lead early in the second half, but had to hold on late when Kentucky held them without a field goal in the final 6:26.

Kentucky cut the lead to two in the final minute, but Mississippi State made 13 of 18 free throws over the final 3:08 to seal the

Jamont Gordon finished with 24 points for the Bulldogs while Charles Rhodes added 12 and Turner 11.

Mississippi State pulled away from Kentucky in the first half with a 20-8 run that made it 32-27 at halftime. But the Wildcats rallied late behind Joey Crawford and Ramel Bradley.

Kentucky got as close as 66-64 on Crawford's 3-pointer in the final seconds. But Barry Stewart sealed the game with two free throws

Bradley finished with 22 points and Crawford had 20. But Varnado was instrumental in shutting down Kentucky's leading scorer, Patrick Patterson, who finished with 10 points and was ineffective under the basket.

Kentucky (7-8,	1-1)	FG	3FG	FI	ĸ	F	Pts	Α	10	В	S	IVI
03 Bradley	*	6-17	2-10	8-8	4	2	22	4	5	0	4	40
32 Crawford	*	8-19	4-8	0-0	5	4	20	5	1	0	1	39
34 Harris	*	1-3	0-1	0-0	4	3	2	1	3	2	2	38
42 Coury	*	1-6	0-0	1-2	3	2	3	1	0	0	0	20
54 Patterson	*	4-11	0-0	2-2	3	3	10	0	0	1	0	36
12 Krebs		0-0	0-0	0-0	1	0	0	0	0	0	0	1
13 Porter		1-1	1-1	0-0	0	1	3	0	1	0	0	2
15 Stewart		0-0	0-0	0-0	1	0	0	0	0	0	0	1
21 Stevenson		2-3	0-0	0-0	7	5	4	1	0	2	0	23
TEAM					5							
Totals		23-60	7-20	11-12	33	20	64	12	10	5	7	200
MSU (12-5, 3-0))	FG	3FG	FT	R	F	Pts	Α	то	В	S	М

MSU (12-5, 3-0)	FG	3FG	FT	R	F	Pts	Α	TO	В	S	M
22 Stewart *	2-11	0-5	5-8	4	3	9	4	5	0	1	35
23 Rhodes *	5-8	0-0	2-4	3	0	12	2	3	1	1	30
25 Turner *	4-10	3-8	0-0	4	1	11	1	0	0	0	33
32 Varnado *	3-5	0-0	4-10	12	2	10	1	1	10	0	36
44 Gordon *	7-11	5-7	5-9	9	3	24	5	2	1	0	36
02 Johnson, R.	0-3	0-2	0-0	1	0	0	0	0	1	0	6
03 Begley	0-0	0-0	0-0	0	0	0	0	0	0	0	1
15 Benock	0-0	0-0	0-0	1	1	0	0	1	1	0	11
21 Johnson, B.	1-2	0-0	0-0	2	1	2	0	1	1	0	9
45 Bailey	0-1	0-0	1-2	1	2	1	0	0	0	0	3
0 TEAM	-	-	-	3							
0 Totals	22-51	8-22	17-33	40	13	69	13	13	15	2	200

1st 2nd Tot FG% 3FG% FT% Paint P-TO 2nd Bnch 37 64 .383 .350 .917 37 69 .431 .364 .515 26 24 13 Kentucky Officials: Doug Shows, Anthony Jordan, Rick Crawford; Technicals: UK

O'Connell Center (12,222) Gainesville, Fla. • Jan. 19, 2008

Kentucky Florida

70 OT 81

Nick Calathes had 24 points and made several clutch free throws, Walter Hodge hit a huge 3-pointer in overtime and Florida extended its winning streak over SEC rival Kentucky to seven games with a 81-70 victory.

The Gators became the second team in history to win seven in a row against the Wildcats, joining Notre Dame.

Florida missed seven of nine free throws during a four-minute span in the second half, then Kentucky's Ramel Bradlev hit a 3pointer with 2.5 seconds to play to send the game into overtime.

Calathes, Marreese Speights and Hodge bailed the Gators out in the extra frame. Calathes hit a 3, then made two free throws to give Florida a 68-67 lead with 2:03 to play. Speights and Hodge made consecutive baskets that gave the Gators cushion.

Speights sank a one-hander in the lane, then Hodge drained a 3 from the corner to make it 73-68 with 57.8 remaining.

Calathes made eight more free throws in the final 43 seconds to seal the victory. He also had eight assists and eight rebounds. He finished 13-of-17 from the free throw line.

Bradley led the Wildcats with 23 points, his sixth consecutive game with at least 20 points.

Jai Lucas ended UF's free throw woes by making a pair with 1:57 to play in regulation and pushing the lead the 58-53.

The Wildcats stayed in it with Derrick Jasper's 3-pointer from the corner. But Speights answered with a dunk on the other end, making it 60-56 with 19.7 seconds remaining

Bradley made two free throws for Kentucky with 16.6 seconds to play. His 3-pointer was even bigger -- at least in regulation.

The Wildcats went cold in overtime.

The Gators were up 42-30 early in the second half, getting six points from Speights in a 12-5 spurt coming out of the locker room.

But Kentucky went inside -- attacking Florida's interior defense that has been the team's biggest weakness this season -- and scored nine consecutive points to make it 42-39 with about 12 minutes to play.

Joe Crawford converted a three-point play, Bradley hit a driving basket and freshman Patrick Patterson added two easy buckets.

The Wildcats got even closer when Chandler Parsons missed a dunk on one end and Bradley drained a 3-pointer on the other, making it 46-44.

Jodie Meeks' two free throws tied the game on Kentucky's next possession.

Kentucky led 19-16 with about 5 minutes to play in the opening period, but Florida used a full-court press to force some turnovers that sparked a 14-6 run to end the half.

Kentucky (7-9,	1-2)	FG	3FG	FT	R	F	Pts	Α	TO	В	S	M
03 Bradley	*	8-16	3-7	4-4	4	4	23	2	3	0	1	45
32 Crawford	*	5-13	1-8	5-5	2	3	16	4	5	0	2	42
34 Harris	*	0-2	0-1	0-0	1	0	0	1	1	0	1	17
42 Coury	*	2-2	0-0	0-0	1	2	4	1	1	0	1	13
54 Patterson	*	5-14	0-0	5-6	8	5	15	3	0	1	0	44
05 Jasper		1-3	1-2	0-1	10	4	3	0	3	0	2	24
12 Krebs		0-0	0-0	0-0	0	0	0	0	0	0	0	+0
13 Porter		0-0	0-0	0-0	0	1	0	0	0	0	0	+0
15 Stewart		0-0	0-0	0-0	0	0	0	0	0	0	0	+0
21 Stevenson		2-3	0-0	0-0	2	5	4	0	1	0	1	15
23 Meeks		1-6	1-5	2-2	4	5	5	1	1	1	0	25
TEAM					5							
T-4-1-		04.50	C 00	40 40	27	29	70	12	15	2	0	225
Totals		24-59	6-23	16-18	37	29	70	12	10		0.	223
		24-59 FG	8FG	16-18 FT	3/	29 F	Pts	A	TO	В	S	<u> </u>
Florida (16-3, 2												_
Florida (16-3, 2	2-1)	FG	3FG	FT	R	F	Pts	Α	то	В	S	M
Florida (16-3, 2	2-1)	FG 2-8	3FG 0-1	FT 3-5	R	F	Pts 7	A	TO	B	S	M 38
Florida (16-3, 2 05 Lucas 15 Hodge	2-1)	FG 2-8 3-6	3FG 0-1 2-3	FT 3-5 2-2	R 3	F 2 2	Pts 7 10	A 1 5	TO 0 5	B 0	S 1	M 38 42
Florida (16-3, 2 05 Lucas 15 Hodge 21 Werner	2-1) * *	FG 2-8 3-6 3-4	3FG 0-1 2-3 0-1	FT 3-5 2-2 3-4	R 3 3	F 2 2 5	Pts 7 10 9	A 1 5	TO 0 5 3	B 0 0 0	S 1 1 0	M 38 42 14
Florida (16-3, 2 05 Lucas 15 Hodge 21 Werner 33 Calathes	2-1)	FG 2-8 3-6 3-4 5-11	3FG 0-1 2-3 0-1 1-2	FT 3-5 2-2 3-4 13-17	R 3 3 3 8	F 2 2 5 2	Pts 7 10 9 24	A 1 5 0	TO 0 5 3 2	B 0 0 0 0	\$ 1 1 0	M 38 42 14 42
Florida (16-3, 2 05 Lucas 15 Hodge 21 Werner 33 Calathes 34 Speights	2-1)	FG 2-8 3-6 3-4 5-11 8-12	3FG 0-1 2-3 0-1 1-2 0-0	FT 3-5 2-2 3-4 13-17 4-8	3 3 3 8 8	F 2 2 5 2 4	Pts 7 10 9 24 20	A 1 5 0 8	TO 0 5 3 2 2	0 0 0 0 4	\$ 1 1 0 1	38 42 14 42 31
Florida (16-3, 2 05 Lucas 15 Hodge 21 Werner 33 Calathes 34 Speights 00 Mitchell	2-1)	FG 2-8 3-6 3-4 5-11 8-12 0-0	3FG 0-1 2-3 0-1 1-2 0-0 0-0	FT 3-5 2-2 3-4 13-17 4-8 0-0	R 3 3 8 8	F 2 2 5 2 4 0	Pts 7 10 9 24 20 0	A 1 5 0 8 0	TO 0 5 3 2 2 1	0 0 0 0 4 0	\$ 1 1 0 1 0	38 42 14 42 31 4
Florida (16-3, 2 05 Lucas 15 Hodge 21 Werner 33 Calathes 34 Speights 00 Mitchell 14 Allen	2-1)	FG 2-8 3-6 3-4 5-11 8-12 0-0 1-1	3FG 0-1 2-3 0-1 1-2 0-0 0-0 1-1	FT 3-5 2-2 3-4 13-17 4-8 0-0 0-0	R 3 3 8 8 1	F 2 2 5 2 4 0 1	Pts 7 10 9 24 20 0 3	A 1 5 0 8 0 0	TO 0 5 3 2 2 1 0	B 0 0 0 0 4 0 0	\$ 1 1 0 1 0 0	M 38 42 14 42 31 4 13
Florida (16-3, 2 05 Lucas 15 Hodge 21 Werner 33 Calathes 34 Speights 00 Mitchell 14 Allen 23 Tyus	2-1)	FG 2-8 3-6 3-4 5-11 8-12 0-0 1-1 1-3	3FG 0-1 2-3 0-1 1-2 0-0 0-0 1-1 0-0	FT 3-5 2-2 3-4 13-17 4-8 0-0 0-0 0-0	8 8 8 1 0	F 2 2 5 2 4 0 1 0	Pts 7 10 9 24 20 0 3 2	A 1 5 0 8 0 0 0	TO 0 5 3 2 2 1 0 1	0 0 0 0 4 0 0	\$ 1 1 0 1 0 0 0 0	M 38 42 14 42 31 4 13 12
Florida (16-3, 2 05 Lucas 15 Hodge 21 Werner 33 Calathes 34 Speights 00 Mitchell 14 Allen 23 Tyus 25 Parsons	2-1)	FG 2-8 3-6 3-4 5-11 8-12 0-0 1-1 1-3	3FG 0-1 2-3 0-1 1-2 0-0 0-0 1-1 0-0 1-2	FT 3-5 2-2 3-4 13-17 4-8 0-0 0-0 0-0	R 3 3 8 8 1 0 1 4	F 2 2 5 2 4 0 1 0	Pts 7 10 9 24 20 0 3 2	A 1 5 0 8 0 0 0	TO 0 5 3 2 2 1 0 1	0 0 0 0 4 0 0	\$ 1 1 0 1 0 0 0 2	M 38 42 14 42 31 4 13 12

Tot 70 81 **FG% 3FG%** .407 .261 .480 .500 1st 25 30 Kentucky 36 31 889 36 17 Florida 20 Officials: Tony Greene, Mike Kitts, Anthony Jordan; Technicals: None.

Rupp Arena (23,443)

Lexington, Ky. • Jan. 22, 2008

Tennessee No. 3/5 Kentucky

66 72

Even Billy Gillispie smiled about this one.

Playing the kind of gritty defense that was the first-year Kentucky coach's trademark during his days at Texas A&M, the Wildcats smothered No. 3 Tennessee 72-66.

"We're really getting tough," Gillispie said. "I'm telling you they were tired going into the game (but) our guys really fought hard. They dug as deep as they possibly could.'

Patrick Patterson led Kentucky with 20 points and eight rebounds. Ramel Bradley had 16 points and Perry Stevenson added 14 points and seven rebounds for the Wildcats, who were 24-of-28 from the free throw line and shot 49 percent from the field.

But it was Kentucky's defense that pushed the Wildcats to their first win over a top five team since beating then-No. 4 Louisville in December 2005.

Kentucky held the Volunteers to just three field goals over the final 10 minutes to snap their 11-game winning streak. Tennessee's 66 points were the fewest the Volunteers have scored this season and nearly 20 points below their average.

Though Tennessee's Chris Lofton scored 22 points, knocking down five 3-pointers to set the SEC record for career 3s with 367 to break the mark held by former Arkansas guard Pat Bradley, Kentucky did an excellent job shutting down the rest of the Volunteers

Tennessee shot just 39 percent from the field, including 7-of-26 on 3-pointers. Take out Lofton's 5-of-10 effort from behind the arc, and the rest of the Volunteers were 2-of-16. Rather than try to exploit its size advantage in the lane, Tennessee settled for 3-pointers down the stretch, with disastrous results.

The win was Kentucky's second over a ranked opponent at Rupp Arena in less than two weeks. They showed more grit in this one, rallying from 10 points down early in the second half, eventually tying the game at 50 with 11 minutes left on Joe Crawford's second consecutive 3-pointer.

The teams spent the next 9 minutes trading the lead before the Wildcats went ahead for good, 62-60, on two free throws by Bradley with 1:30 left.

Tyler Smith missed a 3-pointer -- a common refrain for the Volunteers in the final minutes -- and Bradley hit two more free throws to push the lead to four. Lofton then missed a rushed 3pointer and Jodie Meeks hit two free throws to put it away.

Loften hit a 3-pointer 2 minutes in, then took advantage of some overaggressive Kentucky defense by faking the jumper then slicing through the lane for two layups. He ended the half in style, giving the Volunteers a 36-30 lead with a fallaway 3-pointer just before the horn sounded.

Lofton disappeared for long stretches in the second half and was held without a field goal until the final 12 seconds, likely ending the highest ranking in Tennessee history.

Tei	nn. (16-2, 3-	1)	FG	3FG	FT	R	F	Pts	Α	TO	В	S	M
01	Smith, T.	*	2-9	0-2	1-2	6	3	5	5	0	0	0	33
02	Smith, J.	*	3-9	1-6	0-0	2	2	7	1	1	0	0	32
04	Chism	*	3-8	1-3	5-6	6	3	12	0	0	3	1	26
05	Lofton	*	7-14	5-10	3-3	2	4	22	0	1	0	0	30
15	Howell	*	0-3	0-3	0-0	1	1	0	0	0	0	0	15
12	Smith, R.		4-7	0-1	2-3	1	4	10	2	3	0	3	25
30	Prince		3-4	0-0	3-5	2	2	9	0	3	2	1	18
33	Williams		0-2	0-0	1-2	2	3	1	0	0	0	1	7
34	Childress		0-1	0-1	0-0	2	2	0	0	1	0	0	14
	TEAM					3							
	Totals		22-57	7-26	15-21	27	24	66	8	9	5	6	200
	101013		22-31	1-20	13-21	41	47	00	- 0	3			
Ke	ntucky (8-9	, 2-2)	FG	3FG	FT	R	F	Pts	A	TO	В	S	M
		, 2-2) *							_			_	_
	ntucky (8-9	, 2-2) *	FG	3FG	FT	R	F	Pts	A	то	В	S	M
03	ntucky (8-9 Bradley	*	FG 3-9	3FG 0-4	FT 10-10	R	F	Pts 16	A	TO	B	S	M
03 32	ntucky (8-9 Bradley Crawford	* * *	FG 3-9 3-5	3FG 0-4 3-5	FT 10-10 1-2	R 6	F 3	Pts 16 10	A 5	TO 4	B 0	S 0	M 39 24
03 32 34	ntucky (8-9 Bradley Crawford Harris	* *	FG 3-9 3-5 0-2	3FG 0-4 3-5 0-1	FT 10-10 1-2 1-2	R 6 3	F 3 4 2	Pts 16 10	A 5 2 1	TO 4 1 0	B 0 0 0	S 0 0 0	M 39 24 18
32 34 42	ntucky (8-9 Bradley Crawford Harris Coury	* * *	3-9 3-5 0-2 0-1	3FG 0-4 3-5 0-1 0-0	FT 10-10 1-2 1-2 0-0	R 6 3 3 2	F 3 4 2	Pts 16 10 1	A 5 2 1 0	TO 4 1 0 0	B 0 0 0 0 0	S 0 0 0 0	M 39 24 18
32 34 42 54	Bradley Crawford Harris Coury Patterson	* * *	3-9 3-5 0-2 0-1 6-11	3FG 0-4 3-5 0-1 0-0 0-0	FT 10-10 1-2 1-2 0-0 8-9	R 6 3 3 2 8	F 3 4 2 1 4	Pts 16 10 1 0 20	A 5 2 1 0 3	TO 4 1 0 0 4	B 0 0 0 0 3	\$ 0 0 0 0	M 39 24 18 3
03 32 34 42 54 05	Bradley Crawford Harris Coury Patterson Jasper	* * *	FG 3-9 3-5 0-2 0-1 6-11 1-2	3FG 0-4 3-5 0-1 0-0 0-0 1-2	FT 10-10 1-2 1-2 0-0 8-9 0-0	R 6 3 3 2 8 6	F 3 4 2 1 4	Pts 16 10 1 0 20 3	A 5 2 1 0 3	TO 4 1 0 0 4 0 0	B 0 0 0 0 0 3 1	\$ 0 0 0 0 0	M 39 24 18 3 39 22
03 32 34 42 54 05 21	Bradley Crawford Harris Coury Patterson Jasper Stevenson	* * *	FG 3-9 3-5 0-2 0-1 6-11 1-2 6-7	3FG 0-4 3-5 0-1 0-0 0-0 1-2 0-0	FT 10-10 1-2 1-2 0-0 8-9 0-0 2-3	R 6 3 3 2 8 6 7	F 3 4 2 1 4 1 4	Pts 16 10 1 0 20 3 14	A 5 2 1 0 3 1 2	TO 4 1 0 0 4 0 2	B 0 0 0 0 3 1 5	\$ 0 0 0 0 2	M 39 24 18 3 39 22 37

1st 2nd Tot FG% 3FG% FT% Paint P-TO 2nd Bnch 66 .269 12 30 42 72 489 267 857 28 Kentucky Officials: Tim Higgins, Ed Corbett, J.B. Caldwell: Technicals: None

Rupp Arena (23,996) Lexington, Ky. • Jan. 26, 2008

70

78

South Carolina Kentucky

Ramel Bradley had 26 points and 10 rebounds for his second career double-double as Kentucky returned to .500 with a 78-70 victory over South Carolina.

Although the Gamecocks knocked down 12 3-pointers -- a season high in the conference -- Bradley had the accuracy advantage. He was a perfect 5-for-5 from long-range, one shy of his career

Kentucky needed the production out of its spirited senior point guard, whose lone previous double-double came last year against Auburn. Freshman center Patrick Patterson nearly joined him, with 22 points and 9 rebounds

The Wildcats got all but five of their points from four scorers --Bradley, Patterson, Jodie Meeks and Perry Stevenson. Derrick Jasper got the rest, including a wide-open 3 with five minutes left that gave Kentucky the lead for good.

Until the end, the Gamecocks presented a major threat, particularly the way Devan Downey was shooting. He led South Carolina with 24 points.

South Carolina got a layup from Dwayne Day just before halftime to pull to within 39-34. That began a 14-0 run that included three consecutive 3s early in the second half -- two from Zam Fredrick and one from Evaldas Baniulis that gave the Gamecocks their first lead

Fredrick added another 3-pointer with 16 minutes to go, pushing the Wildcats' deficit to 46-39 -- their largest of the game.

That's when Kentucky's slumping shooters reawakened.

The Wildcats got three dunks from Stevenson, another from Patrick Patterson and a critical 3 from Ramel Bradley during a key stretch to tie the score.

USC (9-10, 1-4))	FG	3FG	FT	R	F	Pts	Α	TO	В	S	M
02 Downey	*	10-20	2-4	2-3	1	4	24	7	2	0	3	40
20 Fredrick	*	5-14	3-9	0-0	3	2	13	1	1	0	0	38
21 Archie	*	5-12	2-6	0-0	5	4	12	0	2	2	1	26
23 Day	*	3-7	1-4	0-0	3	2	7	1	0	0	0	32
31 Baniulis	*	4-9	4-7	0-0	7	4	12	0	2	0	0	36
05 Raley-Ross		0-1	0-0	0-0	1	0	0	0	0	0	0	8
10 Gray		0-0	0-0	0-0	0	0	0	0	0	0	0	+0
24 Holmes		0-1	0-0	0-0	0	0	0	0	0	0	0	4
44 Muldrow		1-1	0-0	0-0	3	4	2	0	1	2	1	15
55 Carter		0-0	0-0	0-0	0	1	0	0	0	0	0	1
TEAM					5				1			
Totals		28-65	12-30	2-3	28	21	70	9	9	4	5	200
Kentucky (9-9,	3-2)	FG	3FG	FT	R	F	Pts	Α	то	В	S	M
03 Bradley	*	8-13	5-5	5-6	10	3	26	4	5	0	2	40

3-12 2-6 23 Meeks 13 34 Harris 0-0 0-0 1 0 2 0 0 0 11 42 Coury 0-0 0 n 0-0 54 Patterson 10-14 0-0 2-4 9 1 22 2 1 2 2 40 5 5 2 2 0 31 05 Jasper 0-0 0-0 6-6 5 1 12 1 3 1 1 36 21 Stevenson TEAM 26-51 8-13 18-23 37 10 78 14 15 5 5 200 Totals..

1st 2nd Tot FG% 3FG% FT% Paint P-TO 2nd Bnch 36 70 .431 .400 .667 39 78 .570 .615 .783 26 34 S. Carolina 39 15 17 Kentucky 39 39 78 .570 .615 .783 34 11 15 Officials: Tony Greene, Karl Hess, Ron Groover; Technicals: None.

Stegeman Coliseum (10,313) Athens, Ga. • Feb. 2, 2008

Kentucky Georgia

63 58

Joe Crawford scored 26 points, including a 3-pointer to start a 10-0 run to open the second half, and Kentucky overcame the loss of Ramel Bradley to beat Georgia 63-58.

Freshman Patrick Patterson added 16 points for Kentucky, which has won three straight Southeastern Conference games. The Wildcats moved over .500 for the first time since December.

Kentucky lost guard Bradley with 8:44 left in the first half when the senior, attempting a fast-break layup, was knocked to the ground from behind by Georgia's Dave Bliss. Bradley landed hard and appeared groggy when he left the court.

Bradley, who did not return to the bench for the second half, suffered a concussion and a cut on his chin. Kentucky's medical staff was able to close the cut without stitches, contrary to the initial report that Bradley required stitches.

Sundiata Gaines hit a 3-pointer with 5:19 left to give Georgia its last lead at 54-53, but the Bulldogs managed only one more field goal the rest of the game. Troy Brewer sank a 3-pointer with 25 seconds left.

Georgia suffered its third straight loss and had its 11-game home winning streak end, including 10 wins in Athens this season.

Kentucky led only 30-29 at halftime but stretched the lead to 40-29 with the 10-0 run. After Crawford's 3-pointer, Michael Porter's steal set up a basket by Ramon Harris.

Patterson capped the run with a jam.

Georgia, led by Gaines' 15 points, recovered with a 9-0 run and regained the lead at 48-47 on a baseline drive by Terrance Woodbury, who had 12 points.

After Gaines gave Georgia its last lead at 54-53, Crawford answered with his fifth 3-pointer.

Georgia trailed 58-55 when Woodbury committed a turnover which led to an alley-oop jam by Patterson, giving Kentucky a 60-55 lead with 56 seconds left.

Bliss had 10 points and 8 rebounds, helping Georgia take a 40-31 advantage in rebounds.

03 Bradley * 0-3 0-2 0-0 3 0 0 3 32 Crawford * 9-15 5-6 3-4 5 2 26 1 34 Harris * 4-5 0-0 1-2 3 1 9 0 42 Coury * 0-1 0-0 0-0 2 1 0 1 54 Patterson * 8-13 0-0 0-1 6 2 16 2	0	0	- 4	
32 Clawford 9-13 3-6 3-4 3 2 20 1 34 Harris * 4-5 0-0 1-2 3 1 9 0 42 Coury * 0-1 0-0 0-0 2 1 0 1 54 Patterson * 8-13 0-0 0-1 6 2 16 2		•	1	11
42 Coury * 0-1 0-0 0-0 2 1 0 1 54 Patterson * 8-13 0-0 0-1 6 2 16 2	2	0	0	31
42 Coury 0-1 0-0 0-0 2 1 0 1 54 Patterson * 8-13 0-0 0-1 6 2 16 2	3	1	0	24
34 Patterson 6-13 U-U U-1 6 2 16 2	0	1	0	9
05 1 45 00 00 0 0 0	1	0	1	40
05 Jasper 1-5 0-2 0-0 6 3 2 5	1	0	0	35
12 Krebs 0-0 0-0 0-2 0 0 0 0	0	0	0	1
13 Porter 1-2 1-2 1-2 0 2 4 0	1	0	2	18
21 Stevenson 1-3 0-0 4-6 3 3 6 1	0	2	0	31
TEAM 3				
Totals 24-47 6-12 9-17 31 14 63 13	8	4	4	200

_	Totals		24-47	6-12	9-17	31	14	63	13	8	4	4	200
Ge	orgia (11-8,	2-4)	FG	3FG	FT	R	F	Pts	Α	то	В	s	M
02	Gaines	*	7-15	0-2	1-3	7	4	15	1	1	0	0	31
23	Butler	*	1-6	0-2	0-0	3	1	2	1	1	0	1	26
30	Woodbury	*	4-16	1-2	3-3	3	3	12	0	3	0	1	29
31	Humphrey	*	2-9	2-8	2-2	3	3	8	1	1	0	0	36
44	Bliss	*	4-6	0-0	2-2	8	2	10	0	1	0	1	30
04	Barnes		1-1	0-0	2-2	4	0	4	0	0	0	0	11
05	Swansey		2-6	0-2	0-0	5	1	4	2	0	0	1	18
20	Brewer		1-3	1-3	0-0	0	1	3	0	0	0	0	4
34	Jackson		0-2	0-0	0-0	2	2	0	0	0	1	0	12
50	Price		0-0	0-0	0-0	1	0	0	1	0	0	0	3
	TEAM					4							

 Kentucky
 30
 33
 63
 511
 500
 529
 26
 11
 4
 12

 Georgia
 29
 29
 58
 3.44
 211
 .833
 24
 2
 14
 11

 Officials:
 Ted Valentine, J.B. Caldwell, Antinio Petty, Technicals:
 None.

...... 22-64 4-19 10-12 40 17 58 6 7 1 4 200

20

Beard-Eaves Coliseum (5,352) Auburn, Ala. • Feb. 6, 2008

Kentucky Auburn

66 63

The Kentucky Wildcats survived the battle of teams whittled down to little more than their starting lineups.

Patrick Patterson hit 3-of-4 free throws over the final 45 seconds and Kentucky shot a season-high 67 percent to hold on for a 66-63 win over Auburn, despite the absence of star guard Ramel Bradlev.

The Wildcats sorely missed him when Auburn started aggressively trapping on defense and forcing mistakes to cut down a 10-point lead over the final six minutes. They committed 24 turnovers.

"If you play the way we did (in the SEC), you usually lose," Kentucky coach Billy Gillispie said. "We played pretty ugly tonight but pulled it together so I am happy about that. It's no easy task to do something like that."

The Tigers played only six players while Kentucky played a seventh for just three minutes of the game between two injury-depleted teams.

Joe Crawford scored 20 points and Patterson had 19 points and eight rebounds for Kentucky, which held on for a fourth consecutive SFC win

Bradley missed the game with a virus. Guard Jodie Meeks remained out with a hip injury.

A 58-48 lead all but disappeared, and Auburn closed to within 64-63 with five quick points. Rasheem Barrett hit a 3-pointer with 30 seconds remaining and DeWayne Reed then had a steal and layup.

Crawford saved the Wildcats from serious trouble with a long heave across midcourt to Michael Porter when Auburn nearly forced a 10-second violation with a full-court press.

The Tigers were forced to foul Ramon Harris, who made 1-of-2 free throws with 14 seconds to play. Reed then tried a long 3-pointer that missed badly, and Patterson grabbed the rebound.

Patterson made one of two free throws with 3 seconds left and Lucas Hargrove rebounded the miss and threw up a desperation shot from before midcourt that went wide right. The result was the ninth straight win in the series for Kentucky, which has won 23 of the last 24 meetings.

Patterson and Crawford fueled Kentucky's hot shooting performance. Patterson made 8-of-10 baskets. Crawford was 8-for-12 and made three 3-pointers for the short-handed Wildcats. Perry Stevenson scored 10 points before fouling out late.

Quan Prowell led Auburn with 20 points and nine rebounds. Rasheem Barrett had 12 points, Quantez Robertson 11 and Frank Tolhert 10

The Wildcats took advantage of a stretch when Auburn missed eight straight shots to build the 58-48 lead on Patterson's short jumper with 6:22 left.

The Tigers then started to force mistakes.

Tolbert got a steal and then hit two free throws with 2:06 to play to cut it to 62-57 and make it a tight game.

Tolbert stole the ball near midcourt and forced Stevenson to commit his fifth foul to prevent an easy layup.

Kentucky (11-9, 5-2) FG 3FG FT R F Pts A TO B S M

1-3 0-1 0-0 2 4 2 4 5 1 0 32

32	Crawford	*	8-12	3-4	1-2	5	4	20	2	6	0	2	31
34	Harris	*	3-6	1-2	2-4	4	1	9	2	2	0	3	39
42	Coury	*	0-0	0-0	0-0	0	0	0	0	1	0	0	3
54	Patterson	*	8-10	0-0	3-4	8	1	19	3	4	1	0	40
13	Porter		2-3	2-3	0-0	1	4	6	0	4	0	1	20
21	Stevenson		4-5	0-0	2-2	4	5	10	2	2	1	2	35
	TEAM					3	1						
	Totals		26-39	6-10	8-12	27	20	66	13	24	3	8	200
_													
Au	burn (12-8,	2-6)	FG	3FG	FT	R	F	Pts	Α	то	В	S	M
	burn (12-8, Tolbert	2-6) *	FG 2-7	3FG 0-4	FT 6-8	R	F 5	Pts 10	A	TO 3	B	S	M
01		2-6)					<u> </u>					_	
01 12	Tolbert	*	2-7	0-4	6-8	3	5	10	3	3	1	2	31
01 12 21	Tolbert Reed	*	2-7 2-8	0-4	6-8 1-2	3	5	10	3	3	1	2	31
01 12 21 23	Tolbert Reed Barrett	* *	2-7 2-8 5-9	0-4 0-3 1-2	6-8 1-2 1-2	3 2 1	5 3 2	10 5 12	3 1 0	3 2 2	0	5 0	31 31 35
01 12 21 23 24	Tolbert Reed Barrett Robertson	* * *	2-7 2-8 5-9 3-7	0-4 0-3 1-2 1-1	6-8 1-2 1-2 4-4	3 2 1 4	5 3 2 4	10 5 12 11	3 1 0 2	3 2 2 2	1 0 1	2 5 0 4	31 31 35 40

 Kentucky
 34
 32
 66
 667
 600
 667
 36
 11
 6
 16

 Auburn
 34
 29
 63
 408
 278
 .720
 20
 24
 12
 5

 Officials: Doug Sirmons, Gary Maxwell, Mark Whitehead; Technicals: UK - Gillispie.
 36
 36
 36
 36
 36
 36
 36
 36
 36
 36
 36
 36
 36
 36
 36
 36
 36
 36
 36
 36
 36
 36
 36
 36
 36
 36
 36
 36
 36
 36
 36
 36
 36
 36
 36
 36
 36
 36
 36
 36
 36
 36
 36
 36
 36
 36
 36
 36
 36
 36
 36
 36
 36
 36
 36
 36
 36
 36
 36
 36
 36
 36
 36
 36
 36
 36
 36
 36
 36
 36
 36
 36

.... 20-49 5-18 18-25 20 14 63 9 12 4 15 200

Totals.

Rupp Arena (24,190) Lexington, Ky. • Feb. 9, 2008

Alabama Kentucky

52 62

Ramel Bradley had 19 points - including three clutch 3-pointers - in his return to the lineup as the Wildcats cruised 62-52 over an Alabama team playing without leading scorer and rebounder Richard Hendrix, who had the flu.

Kentucky has been rolling in Southeastern Conference play, winning five straight games and lurking just behind Tennessee for first place in the East. The Crimson Tide has now lost seven of its last nine.

Bradley, the spark plug senior guard who seldom misses a minute of a game, let alone an entire one as he did earlier this week against Auburn, had spent most of the week in bed recovering from a concussion and stomach virus.

His return to good health was just what the doctor ordered for Kentucky. He led the team with 19 points.

In two key stretches - first when Alabama was building its own early lead, then later when it was trying to cut into Kentucky's advantage - Bradley's 3-pointers gave the Wildcats a boost.

The Crimson Tide had led by eight points early as Kentucky missed its first seven 3-point attempts. That immediately changed when Bradley nailed two in the span of 40 seconds to cut the Kentucky deficit to 23-21.

Midway through the second half, when Alabama pulled to within three points, Bradley came to the rescue again with a long-range bucket.

Derrick Jasper gave Kentucky its only non-Bradley 3-pointer moments later as the Wildcats were on their way to what turned into a relatively easy victory.

In the absence of Hendrix, who made the trip to Kentucky but stayed behind at the team hotel rather than go to the game, guard Mykal Riley led the Crimson Tide with 19 points.

Hendrix's replacement, sophomore Yamene Coleman, did admirably in Hendrix's absence with 10 points. He also largely contained Kentucky's star freshman center, Patrick Patterson, who had 12 points - one of his lowest outputs of the season.

Ala	abama (13-11, 2	!-7)FG	3FG	FT	R	F	Pts	Α	TO	В	S	M
01	Riley *	6-14	3-9	4-4	4	4	19	2	4	0	1	35
04	Hollinger *	1-5	1-4	0-0	4	1	3	3	4	0	1	35
12	Gee *	1-9	0-2	3-7	3	3	5	0	2	1	1	25
23	Jemison *	1-4	0-0	2-2	5	0	4	0	0	0	1	22
34	Coleman *	5-7	0-0	0-0	2	2	10	1	1	0	0	23
02	Torrance	1-2	0-0	1-2	1	0	3	0	1	0	0	8
03	Tubbs	0-1	0-1	0-0	1	3	0	0	0	0	0	20
11	Pickett	0-2	0-1	0-0	0	1	0	0	0	0	0	4
21	Hillman	1-1	0-0	0-0	0	2	2	1	1	0	0	8
40	Knox	3-6	0-0	0-0	3	4	6	1	0	1	0	20
	TEAM				2	1						
	Totals	19-51	4-17	10-15	25	21	52	8	13	2	4	200
					_	_		_		_	_	

Ke	ntucky (12-9,	6-2)	FG	3FG	FT	R	F	Pts	Α	TO	В	S	M
03	Bradley	*	4-8	3-6	8-10	2	3	19	1	4	0	3	29
32	Crawford	*	4-10	0-3	5-8	3	2	13	2	3	0	0	36
34	Harris	*	1-1	0-0	2-2	5	0	4	5	2	0	2	24
42	Coury	*	1-1	0-0	1-1	0	2	3	1	1	1	0	8
54	Patterson	*	5-11	0-0	2-3	7	1	12	2	3	1	0	39
5	Jasper		1-1	1-1	0-0	3	3	3	0	3	1	1	23
13	Porter		0-3	0-3	0-0	0	0	0	0	0	0	1	8
15	Stewart		0-0	0-0	0-0	0	1	0	0	0	0	0	+0
21	Stevenson		3-4	0-0	2-2	9	3	8	1	1	2	1	33
	TEAM					2				1			
	Totals	'	19-39	4-13	20-26	31	15	62	12	18	5	8	200

22

Memorial Gymnasium (14,325) Nashville, Tenn. • Feb. 12, 2008

Kentucky Vanderbilt No. 24/19

52 93

Shan Foster scored 20 points and A.J. Ogilvy added 19 points and 12 rebounds as No. 24 Vanderbilt beat the NCAA's winningest program 93-52.

Kentucky thought it had fixed the problems that led to a 6-5 start under first-year coach Billy Gillespie. They had won five straight, including a victory against Tennessee, before this blowout.

The Commodores started a four-game homestand by winning their fourth straight. The only SEC team to open league play with six of their first nine away from home had lost 79-73 in double-over-time at Kentucky on Jan. 12.

It was the worst loss for Kentucky since losing by 55 to Kansas on Dec. 9, 1989.

Vanderbilt had never beaten Kentucky by this big a margin. The Commodores' previous best was an 81-51 victory Feb. 8, 1989, and now they have won three straight in Memorial Gym and five of the past six in this series.

Ramel Bradley, who had 18 of his 21 in the second half, said it felt pretty bad.

"Nobody wants to lose like this, on the road, at home regardless. This is just embarrassing," Bradley said.

Kentucky native Ross Neltner added 15 points for Vanderbilt, and Jermaine Beal had 10.

The Commodores led 41-11 at halftime and led by as much as 43 several times, the first when Ogilvy hit two free throws with 11:36 left at 66-23.

Kentucky had held its previous eight SEC opponents below 70 points in regulation. The Commodores hit that on a free throw by George Drake with 9:27 left -- 10 seconds after Vanderbilt coach Kevin Stallings subbed out all five of his starters leading 69-30.

The Wildcats looked lost from the start. Kentucky struggled to find the basket, hitting only three of 15 from the floor with more turnovers (12) than points (11) in the first half. It was their fewest points by halftime since scoring 11 against Cincinnati on Dec. 20, 1983.

Patterson, the freshman who had been averaging 17.2 points, struggled in his first visit to Memorial Gym. He missed his only shot of the first half, turned it over under the basket and picked up two fouls within 50 seconds. His third came with 6:34 left in the first half.

The Wildcats finished with more fouls (26) than made shots

(1/	′).												
UK	(12-10, 6-3)		FG	3FG	FT	R	F	Pts	Α	TO	В	S	M
03	Bradley	*	8-19	1-5	4-4	4	1	21	2	5	0	2	40
32	Crawford	*	3-11	0-2	5-7	3	2	11	0	1	0	1	38
34	Harris	*	0-3	0-0	0-1	1	1	0	0	2	1	0	12
42	Coury	*	0-0	0-0	0-0	1	4	0	1	0	0	0	11
54	Patterson	*	3-9	0-0	4-8	5	4	10	1	1	0	0	28
05	Jasper		0-2	0-1	2-2	3	4	2	1	2	1	1	29
15	Stewart		1-3	0-0	1-2	6	2	3	0	3	2	1	21
21	Stevenson		2-2	0-0	1-1	3	5	5	0	1	1	0	12
23	Meeks		0-3	0-2	0-0	2	0	0	0	0	0	0	6
43	Carter		0-0	0-0	0-0	0	2	0	0	0	0	0	3
	TEAM					2	1			2			
	Totals		17-52	1-10	17-25	30	26	52	5	17	5	5	200
۷U	(21-4, 6-4)		FG	3FG	FT	R	F	Pts	Α	TO	В	S	M
00	Beal	*	2-7	2-5	4-6	1	1	10	5	0	0	0	27
03	Gordon	*	1-2	1-2	1-2	1	3	4	2	0	0	0	17
04	Ogilvy	*	5-10	0-0	9-11	12	1	19	1	1	0	0	24
32	Foster	*	8-10	2-3	2-2	2	1	20	2	0	0	0	26
41	Neltner	*	6-10	1-2	2-2	8	4	15	2	0	1	2	26
11	Metcalfe		2-5	0-0	2-2	2	4	6	0	0	0	0	13
13	Bell		0-0	0-0	0-0	1	2	0	3	3	0	0	15
15	Cole		0-1	0-0	0-0	1	0	0	0	0	0	0	1
21	Mcclellan		1-3	0-1	0-0	2	3	2	0	0	0	0	14
22	Graham		2-2	1-1	0-0	1	0	5	1	0	0	0	3
24	Walker		1-2	0-1	3-8	3	3	5	2	1	1	0	18
34	Drake		2-2	0-0	1-2	0	1	5	2	1	0	2	13
50	Duffy		1-2	0-1	0-0	0	0	2	0	0	0	0	3
	TEAM					1							_
	TEAM		31-56		24-35		23	93	20	6	2		200

 Kentucky
 11
 2nd
 Tot
 FGW
 3FGW
 FTW
 Paint
 P-TO
 2nd
 Bnch

 Vanderbilt
 41
 52
 327
 100
 680
 28
 6
 6
 10

 Officials: Mike
 52
 93
 .554
 .438
 .686
 34
 25
 12
 .25

 Officials: Mike
 Stuart, Rick
 Crawford, Rick
 Hartzell; Technicals: UK
 -

23

Maravich Center (9,870) Baton Rouge, La. • Feb. 16, 2008

Kentucky LSU

67 63

Joe Crawford scored 21 points to lead Kentucky over LSU, 67-63

Kentucky squandered an 8-point lead in the second half before taking the lead for good, at 54-51, on a 3-pointer by Ramel Bradley with 6:36 left

The Wildcats had some anxious moments, coming up empty down the stretch on three straight possessions after a Crawford field goal put Kentucky up 61-57. But LSU, which started the game strong and led for much of the first half, couldn't capitalize.

After coming to within two points, 61-59, Terry Martin missed a 3-point shot; one possession later, Anthony Randolph made one-of-two free throws to leave the Tigers back by one.

Kentucky's Derrick Jasper extended the Wildcats' lead back to three points, 63-60, with two free throws with 27 seconds left.

The final 10 seconds featured a flurry of scoring, including four free throws by Bradley. Martin knocked down a 3-pointer in between

Bradley finished with 16 points, seven rebounds and six assists. Randolph led LSU 24 points, matching his season high. He also had 14 rebounds. Martin scored 12 off the bench.

UK	(13-10, 7-3)		FG	3FG	FT	R	F	Pts	Α	TO	В	S	M
03	Bradley 1	ł	5-11	2-3	4-4	7	2	16	6	5	0	3	40
32	Crawford 1	ł	8-14	3-7	2-3	2	1	21	2	2	0	0	37
34	Harris '	ł	0-0	0-0	0-0	1	0	0	0	0	0	0	4
42	Coury '	ł	0-1	0-0	0-0	1	0	0	0	0	0	0	3
54	Patterson '	ł	7-10	0-0	0-1	5	3	14	1	3	0	0	33
05	Jasper		2-4	0-1	2-2	7	3	6	3	2	0	0	34
15	Stewart		0-0	0-0	0-0	1	0	0	0	0	0	0	9
21	Stevenson		1-5	0-0	0-0	4	4	2	2	1	3	0	27
23	Meeks		2-5	2-3	0-0	1	0	6	2	0	0	0	12
43	Carter		1-1	0-0	0-0	0	0	2	0	0	0	0	1
	TEAM					2							
	Totals		26-51	7-14	8-10	31	13	67	16	13	3	3	200

										_	
LSU (9-15, 2-8)	FG	3FG	FT	R	F	Pts	Α	то	В	S	M
03 Randolph *	9-16	0-0	6-8	14	3	24	0	4	1	4	38
05 Thornton, M.*	4-14	1-4	0-0	5	3	9	1	1	0	1	36
14 Temple *	2-6	2-5	2-2	5	3	8	2	2	0	3	38
21 Johnson *	2-9	0-3	0-0	4	3	4	1	2	1	0	32
30 Farrer *	3-6	0-2	0-0	2	1	6	1	0	1	0	21
11 Spencer	0-0	0-0	0-0	0	2	0	0	0	0	0	5
13 Martin	5-10	2-4	0-0	0	0	12	2	0	0	0	21
20 Green	0-1	0-0	0-0	1	0	0	0	0	0	0	4
32 Thornton, Q.	0-0	0-0	0-0	0	1	0	0	1	0	0	5
TEAM	-	-	-	2							
Totals	25-62	5-18	8-10	33	16	63	7	10	3	8	200

 Kentucky
 28
 39
 67
 510
 500
 280
 28
 7
 8
 16

 LSU
 30
 33
 63
 403
 278
 800
 28
 7
 8
 16

 Officials:
 Karl Hess, Rick Crawford, Roger Ayers;
 Technicals:
 None.

24

Rupp Arena (22,271) Lexington, Ky. • Feb. 19, 2008

Georgia Kentucky

55 61

Joe Crawford scored 23 points and Patrick Patterson added 20 points and nine rebounds as Kentucky held off Georgia 61-55.

Ramel Bradley had eight points and 12 rebounds for the Wildcats, who swept the season series from the Bulldogs to keep a firm grip on second-place in the SEC's Eastern Division.

Terrance Woodbury led Georgia with 15 points and Sundiata Gaines had 10 points, 10 rebounds and six assists, but the Bulldogs shot just 32 percent from the floor and made just one field goal over the game's final six minutes.

Kentucky led by as many as 16, but the Bulldogs managed to hang around and got within three at 55-52 on a 3-pointer by Gaines with 6:22 to play. But Georgia couldn't quite make it all the way back. Six straight possessions the Bulldogs had the ball with a chance to cut the lead to one or tie.

It never happened. Bradley ended a four-minute drought for the Wildcats with a putback off a Patterson miss to push the lead to 57-52, and Kentucky's aggressive defense kept the Bulldogs from getting any closer.

Georgia center Dave Bliss, who knocked Bradley out of the game with a hard foul during Kentucky's win at Georgia on Feb. 2, was booed lustily by the crowd each time he touched the ball. Bradley said before the game that he was over the incident, claiming it was just something that happens during the course of a game.

Bradley's patience was tested again late, when he took an elbow from Billy Humphrey in the game's final minutes. Bradley went sprawling to the floor after the foul but popped back up and collected himself as Rupp Arena roared.

Kentucky's second half didn't seem like it would be necessary during a dizzying opening eight minutes.

Crawford wasted little time heating up, knocking down three 3-pointers in the game's first three minutes as Kentucky roared to a 20-4 lead and seemed ready to do to the Bulldogs what Vanderbilt did to the Wildcats in a 41-point rout last week.

Crawford, however, cooled off while Georgia steadied itself behind a steady dose of Woodbury. The Bulldogs eventually cut the gap to 33-30 before two free throws by Patterson and a layup by Bradley pushed the Wildcats to a 37-30 lead at the break.

Kentucky played without guard Jodie Meeks, who continues to struggle with a strained hip flexor.

Georgia (12-12	, 3-8) FG	3FG	FT	R	F	Pts	Α	TO	В	S	M
02 Gaines	*	4-14	1-6	1-2	10	4	10	6	3	0	0	39
05 Swansey	*	2-10	1-3	1-1	6	0	6	3	1	0	0	37
30 Woodbury	*	5-15	3-9	2-2	5	3	15	1	1	0	0	33
44 Bliss	*	5-12	0-0	1-2	2	3	11	0	0	2	0	28
50 Price	*	2-8	0-0	0-0	4	2	4	1	3	0	0	21
20 Brewer		0-0	0-0	0-0	0	0	0	0	0	0	0	0+
23 Butler		1-2	1-1	1-1	0	0	4	1	1	0	0	10
31 Humphrey		1-3	1-1	0-0	1	1	3	1	0	0	1	20
34 Jackson		1-1	0-0	0-0	4	3	2	0	0	1	0	12
TEAM					6				1			
Totals		21-65	7-20	6-8	38	16	55	13	10	3	1.	200
Totals UK (14-10, 8-3)		21-65 FG	7-20 3FG	6-8 FT	38 R	16 F	55 Pts	13 A	10 TO	3 B	S	200 M
	*									-		
UK (14-10, 8-3)		FG	3FG	FT	R	F	Pts	Α	то	В	s	M
UK (14-10, 8-3) 03 Bradley	*	FG 4-13	3FG 0-3	FT 0-2	R	F 2	Pts 8	A	TO 3	B	S	M
UK (14-10, 8-3) 03 Bradley 32 Crawford	*	FG 4-13 8-15	3FG 0-3 4-9	FT 0-2 3-4	R 12	F 2	Pts 8 23	A 3	TO 3	B 0	S 1 0	M 40 39
UK (14-10, 8-3) 03 Bradley 32 Crawford 34 Harris	* *	FG 4-13 8-15 2-3	3FG 0-3 4-9 0-0	FT 0-2 3-4 2-2	R 12 5 4	F 2 2 1	Pts 8 23 6	A 3 2 4	TO 3 2 1	B 0 1 0	\$ 1 0	M 40 39 20
UK (14-10, 8-3) 03 Bradley 32 Crawford 34 Harris 42 Coury	* * *	FG 4-13 8-15 2-3 0-2	3FG 0-3 4-9 0-0 0-0	FT 0-2 3-4 2-2 1-2	R 12 5 4	F 2 2 1 2	Pts 8 23 6 1	A 3 2 4	TO 3 2 1 0	B 0 1 0 0	\$ 1 0 1	M 40 39 20 11
UK (14-10, 8-3) 03 Bradley 32 Crawford 34 Harris 42 Coury 54 Patterson	* * *	FG 4-13 8-15 2-3 0-2 8-15	3FG 0-3 4-9 0-0 0-0 0-1	FT 0-2 3-4 2-2 1-2 4-4	R 12 5 4 1	F 2 2 1 2 2	Pts 8 23 6 1 20	A 3 2 4 1	TO 3 2 1 0 0	B 0 1 0 0 2	\$ 1 0 1 1	M 40 39 20 11 -40
UK (14-10, 8-3) 03 Bradley 32 Crawford 34 Harris 42 Coury 54 Patterson 5 Jasper	* * *	FG 4-13 8-15 2-3 0-2 8-15 0-2	3FG 0-3 4-9 0-0 0-0 0-1 0-1	FT 0-2 3-4 2-2 1-2 4-4 1-2	R 12 5 4 1 9	F 2 2 1 2 2 2	Pts 8 23 6 1 20 1	A 3 2 4 1 1	TO 3 2 1 0 0 0 0	B 0 1 0 0 2	\$ 1 0 1 1 0 0	M 40 39 20 11 -40 21
UK (14-10, 8-3) 03 Bradley 32 Crawford 34 Harris 42 Coury 54 Patterson 5 Jasper 15 Stewart	* * *	FG 4-13 8-15 2-3 0-2 8-15 0-2 0-0	3FG 0-3 4-9 0-0 0-0 0-1 0-1 0-0	9-10-10-10-10-10-10-10-10-10-10-10-10-10-	R 12 5 4 1 9 1	F 2 2 1 2 2 2 0	Pts 8 23 6 1 20 1 0	A 3 2 4 1 1 0	TO 3 2 1 0 0 0 0 0 0	B 0 1 0 0 2 1	\$ 1 0 1 1 0 0	M 40 39 20 11 -40 21

 Georgia
 30
 25
 55
 5323
 350
 750
 22
 13
 12
 9

 Kentucky
 37
 24
 61
 407
 286
 722
 34
 10
 16
 3

 Officials: Karl Hess, Jim Burr, Ed Corbett; Technicals: None.

22-54 4-14 13-18 40 13 61 12 8 8 3 200

25

Rupp Arena (24,371) Lexington, Ky. • Feb. 23, 2008

Arkansas Kentucky

58 63

Joe Crawford and Ramel Bradley had 18 points apiece as Kentucky spoiled the homecoming of Arkansas coach and former Wildcats standout John Pelphrey with a 63-58 victory over the Razorbacks.

Kentucky remained a perfect six-for-six in Southeastern Conference home games and sits two games behind No. 2 Tennessee for the top record in the East. Arkansas failed to make up ground on West-leading Mississippi State.

Pelphrey, a Kentucky native who was a fan favorite as a member of the "Unforgettables" team that lost to Christian Laettner and Duke in the 1992 NCAA regional final, returned to Rupp for the first time as a visiting head coach.

Moments after his players took the court to a scattering of boos, Pelphrey, wearing a Razorback red tie, received a standing ovation from the crowd as he made his entrance through the tunnel.

During team introductions, Pelphrey got an even more boisterous reception, with his retired No. 34 from his Kentucky playing days shown on the video screen.

And the Arkansas players nearly pulled this one out for their first-year coach.

Midway through the second half, Kentucky had trailed by as many as seven points, but the Wildcats clawed back to regain the lead down the stretch.

First, a fade jumper by Crawford tied the game at 55-55 with just over two minutes left. Then, another fade by Bradley a minute later gave the Wildcats the lead for good.

During long stretches, it seemed the Razorbacks' only hope was SEC player of the year candidate Sonny Weems, who had 26 points — two shy of his career high.

Down 29-28 early in the second half, Arkansas regained the lead with a 3-pointer by Weems, and he wasn't finished there. He chased down a loose ball just before it bounced out of bounds, then tiptoed the sideline and sprinted to the basket for a fastbreak dunk.

The Wildcats dominated the rebounding battle 37-24 behind freshman Patrick Patterson, who had 11 rebounds to go along with his 14 points for his sixth double-double of the season.

Arkansas (18-8	, 7-	5) FG	3FG	FT	R	F	Pts	Α	TO	В	S	M
00 Ervin	×	3-6	2-2	0-0	0	0	8	2	1	0	1	28
13 Weems	*	10-20	3-6	3-4	3	3	26	2	1	1	2	32
15 Washington	×	1-2	1-2	0-0	1	2	3	0	1	2	0	16
21 Beverley	*	1-8	1-5	1-2	6	4	4	4	4	0	0	37
51 Hill	*	0-0	0-0	1-2	3	3	1	0	0	1	1	18
03 Thomas		2-4	0-0	0-0	4	3	4	1	4	0	0	24
05 Townes		1-4	0-0	4-4	5	1	6	1	0	1	0	22
14 Welsh		2-3	1-2	0-0	0	4	5	0	0	0	0	17
33 Hunter		0-1	0-1	1-2	0	1	1	0	0	1	0	6
TEAM					1							
Totals		20-48	8-18	10-14	23	21	58	10	11	6	4:	200
UK (15-10, 9-3)		FG	3FG	FT	R	F	Pts	Α	TO	В	S	M
UK (15-10, 9-3) 03 Bradley	*	FG 4-12	3FG 0-3	FT 10-12	R	F	Pts 18	A	TO 2	B	S	M
	*											
03 Bradley		4-12	0-3	10-12	4	2	18	5	2	0	1	39 35 17
03 Bradley 32 Crawford	*	4-12 6-13	0-3 2-5	10-12 4-6	3	2	18 18	5	3	0	1	39 35
03 Bradley 32 Crawford 34 Harris	*	4-12 6-13 0-0	0-3 2-5 0-0	10-12 4-6 0-0	4 3 4	2 0	18 18 0	5 0	3 2	0	1 0 0	39 35 17
03 Bradley 32 Crawford 34 Harris 42 Coury	*	4-12 6-13 0-0 0-1	0-3 2-5 0-0 0-0	10-12 4-6 0-0 0-0	4 3 4 0	2 0 0	18 18 0	5 0 1	2 3 2 0	0 0 0	1 0 0	39 35 17 5 -40 29
03 Bradley 32 Crawford 34 Harris 42 Coury 54 Patterson	*	4-12 6-13 0-0 0-1 5-11	0-3 2-5 0-0 0-0 0-0	10-12 4-6 0-0 0-0 4-6	4 3 4 0 11	2 0 0 1	18 18 0 0 14	5 0 1 0	2 3 2 0 2	0 0 0 0	1 0 0 0	39 35 17 5 -40 29
03 Bradley 32 Crawford 34 Harris 42 Coury 54 Patterson 05 Jasper	*	4-12 6-13 0-0 0-1 5-11 2-6	0-3 2-5 0-0 0-0 0-0 1-1	10-12 4-6 0-0 0-0 4-6 0-1	4 3 4 0 11 5	2 0 0 1	18 18 0 0 14 5	5 0 1 0 0	2 3 2 0 2	0 0 0 0	1 0 0 0 1 2	39 35 17 5 -40 29
03 Bradley 32 Crawford 34 Harris 42 Coury 54 Patterson 05 Jasper 13 Porter 15 Stewart 21 Stevenson	*	4-12 6-13 0-0 0-1 5-11 2-6 0-0	0-3 2-5 0-0 0-0 0-0 1-1 0-0	10-12 4-6 0-0 0-0 4-6 0-1 0-0	4 3 4 0 11 5	2 0 0 1 0	18 18 0 0 14 5	5 0 1 0 0 1	2 3 2 0 2 1	0 0 0 0 0	1 0 0 0 1 2	39 35 17 5 -40 29
03 Bradley 32 Crawford 34 Harris 42 Coury 54 Patterson 05 Jasper 13 Porter 15 Stewart	*	4-12 6-13 0-0 0-1 5-11 2-6 0-0 0-1	0-3 2-5 0-0 0-0 0-0 1-1 0-0 0-0	10-12 4-6 0-0 0-0 4-6 0-1 0-0 0-0	4 3 4 0 11 5 0	2 2 0 0 1 0 0	18 18 0 0 14 5 0	5 0 1 0 0 1 0	2 3 2 0 2 1 0	0 0 0 0 0 0	1 0 0 0 1 2 1	39 35 17 5 -40 29 1

 Arkansas
 22
 36
 58
 .417
 .444
 .714
 16
 12
 1
 16
 12
 1
 16
 12
 1
 16
 12
 1
 16
 12
 1
 16
 12
 1
 16
 12
 1
 16
 12
 1
 16
 12
 1
 16
 12
 1
 16
 12
 1
 16
 12
 1
 16
 12
 1
 16
 12
 1
 16
 12
 1
 16
 12
 1
 16
 12
 1
 16
 12
 1
 16
 12
 1
 16
 12
 1
 16
 12
 1
 16
 12
 1
 16
 12
 1
 16
 12
 1
 16
 12
 1
 16
 12
 12
 13
 16
 12
 1
 16
 12
 1
 16
 12
 12
 13
 14
 12
 1
 16
 12
 12
 <th

26

Rupp Arena (23,330) Lexington, Ky. • Feb. 27, 2008

Ole Miss Kentucky

54 58

Joe Crawford and Patrick Patterson scored 15 points apiece as Kentucky held off Mississippi 58-54.

Ramel Bradley added 14 points and five rebounds for Kentucky, which moved to within one game of No. 1 Tennessee for first place in the SEC's Eastern Division.

Chris Warren led Ole Miss with 25 points and Dwayne Curtis had 12 points and 15 rebounds, but the Rebels remained winless on the road in the SEC and continued their precipitous fall from the Top 25 last month. Ole Miss shot just 31 percent from the floor and turned the ball over 19 times.

Still, the Rebels had a chance to win it after whittling a 23-point deficit to two in the final seconds. Bradley missed a pair of free throws with the Wildcats up 56-54, and Warren raced up the floor. He missed a contested layup, but Curtis grabbed the rebound and threw it out to a wide-open Trevor Gaskins.

Gaskins' 3-pointer, however, was long. Kentucky's Perry Stevenson collected the rebound and handed it to Bradley, who sank two free throws with 7.6 seconds remaining to seal it.

The last-second scare seemed improbable during a sloppy first half. Kentucky wasted little time taking control, racing to a 22-4 lead as the Wildcats easily disrupted one of the SEC's most potent offenses.

Perplexed and harried by Kentucky's halfcourt trap, the Rebels went through a seven-minute scoreless drought in which the simple act of getting off a shot proved troublesome.

Even when it was easy, it wasn't easy. Ole Miss' David Huertas seemed to have an easy layup after swiping the ball from Bradley but threw up a brick. Jermey Parnell grabbed the rebound but was of flustered he quickly shoveled the ball back to Huertas, who desperately dropped in a layup.

It didn't get much prettier from there for Ole Miss, who needed a late first-half run to end the half with more points (14) than turnovers (12). By then the Wildcats were in control 31-14 and appeared on their way to a rare breather.

Ole Miss (18-9	9, 4-9)	FG	3FG	FT	R	F	Pts	Α	TO	В	S	M
03 Smith	*	0-0	0-0	0-0	0	0	0	0	0	0	0	6
12 Warren	*	7-21	5-12	6-7	1	4	25	1	3	0	0	35
33 Huertas	*	2-10	0-4	2-2	3	3	6	1	3	0	2	35
44 Curtis	*	6-11	0-0	0-2	15	3	12	0	1	0	1	38
50 Williams	*	2-5	0-0	0-0	4	4	4	1	2	1	2	22
00 Parnell		0-2	0-0	1-2	3	1	1	0	0	2	0	15
14 Polynice		1-8	0-1	0-0	5	2	2	3	4	1	0	28
21 White		0-0	0-0	0-0	0	0	0	0	0	0	0	2
23 Gaskins		0-4	0-4	0-0	1	0	0	1	2	0	0	8
32 Graham		2-3	0-1	0-0	4	0	4	0	2	0	0	11
TEAM					6				2	_		
TEAM Totals		20-64	5-22	9-13	6 42	17	54	7	2 19	4	5	200
	-3)			9-13 FT	_	17 F	54 Pts	7 A		4 B	5 S	200 M
Totals	-3)	20-64	5-22		42			_	19	_		M 37
Totals		20-64 FG	5-22 3FG	FT	42 R	F	Pts	A	19 TO	В	S	M
Totals UK (16-10, 10- 03 Bradley	*	20-64 FG 3-9	5-22 3FG 2-5	FT 6-8	42 R 5	F 3	Pts 14	A 2	19 TO 5	B	S	M 37
Totals UK (16-10, 10- 03 Bradley 32 Crawford	*	20-64 FG 3-9 5-14	5-22 3FG 2-5 1-6	FT 6-8 4-5	42 R 5 4	F 3	Pts 14 15	A 2	19 TO 5 3	B 0	S 3	M 37 38
Totals UK (16-10, 10- 03 Bradley 32 Crawford 34 Harris	* *	FG 3-9 5-14 1-1	5-22 3FG 2-5 1-6 1-1	FT 6-8 4-5 0-0	42 R 5 4	F 3 4 1	Pts 14 15 3	A 2 4 0	19 TO 5 3	B 0 0 1	S 3 1 0	M 37 38 15
Totals UK (16-10, 10- 03 Bradley 32 Crawford 34 Harris 42 Coury	* * * * *	20-64 FG 3-9 5-14 1-1 0-0	5-22 3FG 2-5 1-6 1-1 0-0	FT 6-8 4-5 0-0 0-0	R 5 4 4 0	F 3 4 1 0	Pts 14 15 3	A 2 4 0	19 5 3 3 0 0	B 0 0 1 1 0	3 1 0	M 37 38 15 7 37 24
Totals UK (16-10, 10- 03 Bradley 32 Crawford 34 Harris 42 Coury 54 Patterson	* * * * *	20-64 FG 3-9 5-14 1-1 0-0 4-9	5-22 3FG 2-5 1-6 1-1 0-0 0-0	6-8 4-5 0-0 0-0 7-9	R 5 4 4 0 4	F 3 4 1 0 2	Pts 14 15 3 0 15	A 2 4 0 0	19 TO 5 3 3 0 0	B 0 0 1 0 1	\$ 3 1 0 0	M 37 38 15 7 37

0 0 2 0 2 6 15 Stewart 0-0 0-0 0 0 21 Stevenson 0-0 7 2 2 6 2 31 1-2 5 2 0-0 0 0 0 0 0 0 0 43 Carter TEAM Totals.. 17-41 4-14 20-26 26 15 58 12 18 11 9 200

 Ole Miss Nentucky
 1st 2nd 3
 7st 5G%3FG%
 FTM Paint P-TO 2nd Bnch Policy
 8st 2nd Policy

 Kentucky
 31 27 58 415 227 88 100 22 22 21 2 11
 22 2 12 2 11

 Officials: Mike Stuart, Bert Smith, Anthony Jordan; Technicals: None.
 None.

27

Thompson-Boling Arena (21,628) Knoxville, Tenn. • Mar. 2, 2008

Kentucky

60

Tennessee No. 1/1

63

Chris Lofton scored 14 points, including a jump shot with 1:15 left, and the Vols beat Kentucky 63-60 to stay atop the Southeastern Conference.

The Vols squandered a big early lead in this one, then hung on to avoid consecutive losses for the first time this season.

Derrick Jasper hit a 3-pointer to cut the Vols' lead to 63-60, but Jasper and Joe Crawford both missed 3-point shots in the final 20 seconds that would have sent the game to overtime.

Tennessee held a 34-27 halftime advantage after leading the entire first half, but Kentucky tied it at 41 when Ramon Harris hit a jumper while being fouled by Duke Crews.

Harris hit the free throw to put the Wildcats up 42-41 with 13:54 left.

The teams then traded the lead until Ramar Smith dunked the ball to put Tennessee up 58-57 with 4:24 left. The Vols held on to the lead for the rest of the game.

Tyler Smith finished with 15 points for the Vols.

Ramel Bradley led Kentucky with 17 points. Perry Stevenson added 13 points and grabbed 14 rebounds, and Harris finished with 12 points.

Always a bitter rivalry between bordering states, Tennessee added pomp and circumstance by honoring former All-American Ernie Grunfeld and retiring his No. 22 at halftime.

The rivalry between the Vols and Wildcats thrived when Grunfeld and fellow All-American Bernard King played in the late '70s, during the days of the so-called ``Ernie & Bernie Show."

The Vols also dubbed the Sunday game Lofton's senior night, and hung 408 tiny '3' signs around the rim of the upper deck at Thompson-Boling Arena to represent each of his career 3-pointers entering the game.

He hit his only 3 of the game on two attempts with 13:38 left in the first half.

Tennessee jumped out to a quick 11-2 lead, and the Vols built the advantage to 20-5 on a putback shot by Ramar Smith with 11:22 left before halftime.

Tennessee managed only two free throws in 3 1/2 minutes as Kentucky scored nine points.

Bradley hit a jumper with the shot clock expiring to cut Tennessee's lead to 32-27 with 1:16 left in the half.

The Wildcats were playing without freshman phenom Patrick Patterson, who scored 20 points in their 72-66 win over Tennessee in January.

X-rays revealed Friday that Patterson, who was averaging more than 16 points a game, had a stress fracture in his left ankle and will miss the rest of the season.

UK	(16-11, 10-	4)	FG	3FG	FT	R	F	Pts	Α	TO	В	S	M
03	Bradley	*	6-14	2-6	3-5	2	3	17	4	4	0	0	40
05	Jasper	*	3-8	2-3	1-3	8	4	9	8	5	0	1	-40
32	Crawford	*	4-10	1-5	0-0	2	4	9	0	1	0	0	24
34	Harris	*	4-5	1-1	3-3	5	4	12	1	3	1	3	40
42	Coury	*	0-0	0-0	0-2	0	1	0	0	0	0	0	3
13	Porter		0-1	0-0	0-0	1	1	0	0	1	0	0	16
15	Stewart		0-0	0-0	0-0	0	0	0	0	0	1	0	+0
21	Stevenson		4-8	0-0	5-6	14	1	13	1	1	2	0	37
43	Carter		0-0	0-0	0-0	0	1	0	0	0	0	0	+0
	TEAM					1				2			
	Totals		21-46	6-15	12-19	33	19	60	14	17	4	4:	200
UT	(26-3, 12-2)	FG	3FG	FT	R	F	Pts	Α	то	В	S	M
01	Smith, T.	*	6-14	0-1	3-3	5	2	15	2	0	2	1	34
02	Smith, J.	*	2-8	1-4	4-6	5	0	9	0	1	0	2	32
			20	1-4	4-0	J	0	J	U	- 1	U	_	02
04	Chism	*	4-6	1-1	0-0	8	3	9	0	3	1	1	27
04 05	Chism Lofton	*					•		_				
			4-6	1-1	0-0	8	3	9	0	3	1	1	27 25 32
05	Lofton	*	4-6 3-5	1-1	0-0 7-8	8	3	9	0	3	1	1	27 25 32 5
05	Lofton Smith, R.	*	4-6 3-5 3-8	1-1 1-2 0-1	0-0 7-8 0-1	8 1 5	3 3	9 14 6	0 1 6	3 3	1 1 0	1 0	27 25 32
05 12 15	Lofton Smith, R. Howell	*	4-6 3-5 3-8 0-1	1-1 1-2 0-1 0-1	0-0 7-8 0-1 0-1	8 1 5	3 3 3 0	9 14 6 0	0 1 6 0	3 3 1 0	1 0 0	1 0 1 0	27 25 32 5
05 12 15 25	Lofton Smith, R. Howell Tabb	*	4-6 3-5 3-8 0-1 0-3	1-1 1-2 0-1 0-1 0-1	0-0 7-8 0-1 0-1 0-0	8 1 5 1	3 3 3 0	9 14 6 0	0 1 6 0	3 3 1 0	1 1 0 0 0	1 0 1 0	27 25 32 5 10
05 12 15 25 30	Lofton Smith, R. Howell Tabb Prince	*	4-6 3-5 3-8 0-1 0-3 1-5	1-1 1-2 0-1 0-1 0-1 0-1	0-0 7-8 0-1 0-1 0-0 1-2	8 1 5 1 1 4	3 3 3 0 1	9 14 6 0 0 3	0 1 6 0 1 2	3 3 1 0 1	1 1 0 0 0	1 0 1 0 0	27 25 32 5 10 16
05 12 15 25 30 32	Lofton Smith, R. Howell Tabb Prince Crews	*	4-6 3-5 3-8 0-1 0-3 1-5 2-2	1-1 1-2 0-1 0-1 0-1 0-1 0-0	0-0 7-8 0-1 0-1 0-0 1-2 0-0	8 1 5 1 1 4 0	3 3 3 0 1 0 4	9 14 6 0 0 3 4	0 1 6 0 1 2	3 3 1 0 1 1	1 1 0 0 0 1	1 0 1 0 0 0	27 25 32 5 10 16

 Kentucky
 27
 33
 60
 457
 400
 632
 26
 10
 8
 13

 Tennessee
 34
 29
 63
 407
 250
 .727
 36
 21
 11
 10

 Officials: Doug Shows, Anthony Jordan, J.B. Cald well; Technicals: Douglast Shows

28

Colonial Center (13,324) Columbia, S.C. • Mar. <u>5, 2008</u>

Kentucky 71 South Carolina 63

Joe Crawford had a career-high 35 points as Kentucky continued its late charge to the NCAA tournament with a 71-63 victory over South Carolina.

The Wildcats have won 10 of their past 12 games after a 7-9 start under first-year coach Billy Gillispie left many in the Bluegrass State in shock. Since late January, though, Kentucky has played more like the team that takes a spot in the NCAA tournament for granted.

The win spoiled the final home game for South Carolina's retiring coach Dave Odom.

Kentucky seemed to have the game locked up with about 10 minutes left. Crawford hit two straight 3-pointers - one swished in from about 30 feet away - and followed with a jumper. When Ramel Bradley hit two foul shots with 9:09 left, the Wildcats were ahead 56-40.

The Gamecocks rallied to tighten things up. Brandis Raley-Ross and Zam Fredrick had 3s as South Carolina used a 17-6 run to trail 62-57 with 3:52 remaining.

But Bradley hit a 3-pointer, then broke free for a layup to restore control for Kentucky.

Bradley added 20 points for the Wildcats, who finish the regular season at home against defending national champion Florida.

Crawford surpassed his previous career best of 32 set in November against Texas Southern.

Fredrick led the way for the Gamecocks with 19 points.

Before the game, South Carolina honored Odom, who announced in January he would retire at season's end. Odom's wife, Lynn, his family and Terry Holland, his former boss at Virginia, joined the coach on court for a two-minute video tribute.

Afterward, the crowd at the Carolina Coliseum gave the sevenyear coach a standing ovation. Two fans held up a simple sign, "Thanks Dave."

Neither team looked particularly crisp at the beginning, each committing a shot-clock violation before the game was two minutes old.

But after Devan Downey's foul shot put the Gamecocks up 8-7, Kentucky went on a 12-3 run the next nine minutes to take control.

It didn't hurt that South Carolina went 8:42 seconds between field goals, enduring an 0-for-12 stretch before Dwayne Day's bucket ended the drought with 7:21 left in the half.

UK (17-11, 11-	4)	FG	3FG	FT	R	F	Pts	Α	TO	В	S	M
03 Bradley	*	6-11	3-6	5-6	2	2	20	3	4	0	3	40
05 Jasper	*	1-1	0-0	0-2	7	4	2	2	0	3	0	30
32 Crawford	*	10-19	4-7	11-12	3	0	35	1	5	0	1	39
34 Harris	*	2-2	0-0	2-6	4	4	6	2	4	1	0	38
42 Coury	*	1-2	0-0	2-2	2	0	4	1	0	1	0	6
13 Porter		0-0	0-0	0-0	0	2	0	0	1	0	0	11
15 Stewart		1-1	0-0	0-0	0	1	2	0	2	0	0	3
21 Stevenson		1-3	0-0	0-0	6	4	2	1	1	2	1	33
TEAM					6				1			
Totals		22-39	7-13	20-28	30	17	71	10	18	7	5	200
					_	_				_	_	
USC (13-16, 5-	10)	FG	3FG	FT	R	F	Pts	Α	TO	В	S	M
USC (13-16, 5- 02 Downey	10)	FG 3-9	3FG 1-2	2-3	2	F	Pts 9	A	4	0 B	S	M 37
	10)								_			
02 Downey	*	3-9	1-2	2-3	1 3	5 2 3	9 19 3	3	4	0	1	37 36 29
02 Downey 20 Fredrick	* * *	3-9 7-13	1-2 3-6	2-3 2-4	2	5	9	3	4	0	1	37 36
02 Downey 20 Fredrick 21 Archie 23 Day 24 Holmes	*	3-9 7-13 0-8	1-2 3-6 0-2	2-3 2-4 3-4	1 3	5 2 3 3	9 19 3	3 1 2	4 3 1	0 0 2 0	1 1 2 0	37 36 29 21 34
02 Downey 20 Fredrick 21 Archie 23 Day	* * * *	3-9 7-13 0-8 1-3	1-2 3-6 0-2 0-2	2-3 2-4 3-4 0-0	2 1 3 2	5 2 3	9 19 3 2	3 1 2 0	4 3 1 0	0 0 2 0	1 1 1 2	37 36 29 21 34 21
02 Downey 20 Fredrick 21 Archie 23 Day 24 Holmes	* * * *	3-9 7-13 0-8 1-3 7-15	1-2 3-6 0-2 0-2 0-0	2-3 2-4 3-4 0-0 2-2	2 1 3 2 10	5 2 3 3	9 19 3 2 16	3 1 2 0	4 3 1 0	0 0 2 0	1 1 2 0	37 36 29 21 34 21
02 Downey 20 Fredrick 21 Archie 23 Day 24 Holmes 5 Raley-Ross 12 Conrad 31 Baniulis	* * * *	3-9 7-13 0-8 1-3 7-15 3-7	1-2 3-6 0-2 0-2 0-0 1-4	2-3 2-4 3-4 0-0 2-2 1-2	2 1 3 2 10 0 0	5 2 3 3 2 1 0	9 19 3 2 16 8 0	3 1 2 0 0 0 0	4 3 1 0 0 0 0	0 0 2 0 1 0 0	1 1 2 0 0 0	37 36 29 21 34 21 1 3
02 Downey 20 Fredrick 21 Archie 23 Day 24 Holmes 5 Raley-Ross 12 Conrad	* * * *	3-9 7-13 0-8 1-3 7-15 3-7 0-0	1-2 3-6 0-2 0-2 0-0 1-4 0-0	2-3 2-4 3-4 0-0 2-2 1-2 0-0	2 1 3 2 10 0	5 2 3 3 2 1	9 19 3 2 16 8 0	3 1 2 0 0 0	4 3 1 0 0 0	0 2 0 1 0	1 1 2 0 0	37 36 29 21 34 21
02 Downey 20 Fredrick 21 Archie 23 Day 24 Holmes 5 Raley-Ross 12 Conrad 31 Baniulis	* * * *	3-9 7-13 0-8 1-3 7-15 3-7 0-0 0-0	1-2 3-6 0-2 0-2 0-0 1-4 0-0 0-0	2-3 2-4 3-4 0-0 2-2 1-2 0-0 0-0	2 1 3 2 10 0 0	5 2 3 3 2 1 0	9 19 3 2 16 8 0	3 1 2 0 0 0 0	4 3 1 0 0 0 0	0 0 2 0 1 0 0	1 1 2 0 0 0	37 36 29 21 34 21 1 3

 Kentucky
 34
 37
 71
 564
 538
 714
 26
 8
 7
 4

 S. Carolina
 25
 38
 63
 400
 313
 667
 28
 11
 11
 14

 Officials: Doug Sirmons, John Cahill, Anthony Jordan; Technicals: None

29

Rupp Arena (24,257) Lexington, Ky. • Mar. 9, 2008

Florida Kentucky

70 75

Kentucky snapped one streak in hopes of keeping alive another

Perry Stevenson had 18 points -- including the game-clinching free throws with 9.6 seconds remaining -- and 10 rebounds as the surging Wildcats held off Florida 75-70, bolstering Kentucky's once fading NCAA tournament hopes.

Joe Crawford added 16 points and fellow senior Ramel Bradley had 14 points and seven assists in their final game at Rupp Arena as Kentucky won for the sixth time in seven games and ended a seven-game losing streak to the Gators.

Marreese Speights led Florida with 20 points and eight rebounds and Nick Calathes had 16 points and six assists, but the two-time defending national champions lost for the seventh time in 10 games.

The Wildcats took control during a nine-minute barrage early in the second half in which they hardly resembled the offensively challenged squad that has risen from the ashes of a poor nonconference schedule on the strength of a suffocating defense.

Kentucky seemed to put the game away during the 27-11 deluge that featured six 3-pointers, a few of them coming from unlikely places.

Derrick Jasper (14 points), hardly the most confident 3-point shooter on the team, knocked down three triples during the run. The first was an awkward bank shot from the corner and the second a line-drive dagger from the top of the key, the result of a desperate heave as the shot clock expired.

By the time Jasper knocked down his third, a more conventional swish from the corner, Kentucky led 60-44 with 8:41 remaining.

Yet nothing has come easy for the Wildcats this season, who have made a habit of throwing away sizable leads at home. Sunday was no different, as Calathes and Speights brought the Gators back. Using fullcourt pressure to fluster the Wildcats, the Gators got to within 73-70 on a layup by Jai Lucas with 23 seconds remaining.

Kentucky burned two timeouts trying to inbound the ball and needed the Gators to knock a couple of balls out of bounds just to get to halfcourt. The ball eventually ended up in Stevenson's hands, and the sophomore who has played well in the absence of injured star Patrick Patterson calmly knocked down two free throws to seal it.

Florido /24 40												
Florida (21-10	, 8-8)	FG	3FG	FT	R	F	Pts	Α	TO	В	S	M
05 Lucas	*	4-9	2-5	3-5	4	2	13	0	0	0	0	35
15 Hodge	*	2-6	1-1	0-0	2	3	5	2	0	0	1	31
21 Werner	*	3-7	1-4	2-2	8	3	9	3	3	1	1	35
33 Calathes	*	5-7	2-4	4-7	0	4	16	6	2	0	1	23
34 Speights	*	8-11	0-0	4-5	8	4	20	0	2	1	0	29
00 Mitchell		2-3	0-1	0-1	3	3	4	0	1	0	0	12
14 Allen		0-1	0-1	0-0	1	0	0	0	0	0	0	7
23 Tyus		0-2	0-0	0-0	1	0	0	0	0	0	0	5
25 Parsons		1-6	0-1	1-2	6	2	3	2	4	0	1	23
TEAM					2							
Totals		25-52	6-17	14-22	35	21	70	13	12	2	4	200
UK (18-11, 12-	4)	FG	3FG	FT	R	F	Pts	Α	то	В	S	M
03 Bradley	*	5-12				-						
		J-12	2-5	2-5	2	4	14	7	4	0	1	40
05 Jasper	*	5-12	2-5 4-4	2-5 0-3	3	3	14	7	0	0	1	40 31
05 Jasper 32 Crawford	*								<u> </u>			
		5-5	4-4	0-3	3	3	14	1	0	0	0	31
32 Crawford	*	5-5 7-17	4-4 2-7	0-3 0-1	3	3	14	1 2	0	0	0	31
32 Crawford 34 Harris	*	5-5 7-17 3-5	4-4 2-7 2-2	0-3 0-1 1-1	3 2	3 0 5	14 16 9	1 2 2	1	0 0	0 0	31 38 25
32 Crawford 34 Harris 42 Coury	*	5-5 7-17 3-5 0-0	4-4 2-7 2-2 0-0	0-3 0-1 1-1 0-0	3 2 1 0	3 0 5	14 16 9	1 2 2 0	0 1 1 0	0 0 0	0 0 1 0	31 38 25 4
32 Crawford 34 Harris 42 Coury 13 Porter	*	5-5 7-17 3-5 0-0 0-0	4-4 2-7 2-2 0-0 0-0	0-3 0-1 1-1 0-0 0-0	3 2 1 0	3 0 5 0	14 16 9 0	1 2 2 0	0 1 1 0 0	0 0 0 0	0 0 1 0 0	31 38 25 4 15
32 Crawford 34 Harris 42 Coury 13 Porter 15 Stewart	*	5-5 7-17 3-5 0-0 0-0 2-3	4-4 2-7 2-2 0-0 0-0 0-0	0-3 0-1 1-1 0-0 0-0 0-2	3 2 1 0 1 3	3 0 5 0 1	14 16 9 0 0 4	1 2 2 0 1	0 1 1 0 0	0 0 0 0 0	0 0 1 0 0	31 38 25 4 15

30

Alexander Mem. Col. (1,458) Atlanta, Ga. • Mar. 15, 2008

Georgia Kentucky

OT

60 56

Zac Swansey scored five points in overtime, including an unlikely turnaround 3-pointer with 1.2 seconds left, and Georgia upset Kentucky to 60-56 to continue its surprising SEC tournament run.

The game was originally scheduled for late Friday night at the Georgia Dome. It was postponed after a tornado damaged the facility during Mississippi State's overtime win over Alabama Friday night.

The Southeastern Conference tournament shifted to Alexander Memorial Coliseum on the campus of Georgia Tech. The game was played before an estimated crowd of 1,500, as only a limited number of friends, family and school officials were allowed to attend.

Terrance Woodbury scored 17 points and Sundiata Gaines had 16 as Georgia took its first SEC tournament victory over Kentucky in nine tries.

Swansey, a freshmen who averages 4.2 points, was guarded by Ramon Harris as he drove the court before stopping, spinning and launching the 3-pointer in front of the Georgia bench, giving the Bulldogs a 57-56 lead.

Swansey, who did not score in regulation, had his chance after Gaines, a senior, fouled out with 1:33 left in regulation.

"It's something I dream for," Swansey said. "With Sundiatta out of the game, it was an opportunity for me to come in the game and show what I could so. I told Sundiatta I wasn't going to let his career end like this."

Ramel Bradley's jumper with 8.8 seconds left in overtime bounced around the rim before finally falling to give Kentucky a 56-54 lead

It was the third overtime of the tournament and the second for Georgia, which beat Mississippi 97-95 in overtime in its opener Thursday night.

Joe Crawford led the Wildcats with 24 points. Bradley added 12. Bliss made two free throws with 59.4 seconds left for a 50-50 tie. Bradley had three misses on Kentucky's final possession in regulation.


Approximately 1,000 Kentucky fans and about 100 Georgia fans were joined by each team's pep band, cheerleaders and dance teams in the unusually intimate setting.

The tornado also caused damage to other hotels and buildings in downtown Atlanta. One Kentucky fan held a sign "Send car. Mine is crushed."

Kentucky made only one of its first nine shots as Georgia took early leads of 8-0 and 14-3.

Kentucky's man-to-man defense began to wear on the Bulldogs, who committed eight turnovers in the half as the Wildcats rallied. Kentucky closed the half with a 21-6 run to lead 25-22 at the break.

orgia (15-16	6)	FG	3FG	FT	R	F	Pts	Α	TO	В	S	M
Gaines	*	5-9	0-1	6-10	4	5	16	2	4	0	1	33
Woodbury	*	7-12	3-5	0-0	6	3	17	1	4	1	1	33
Humphrey		0-6	0-2	1-2	4	1	1	2	1	0	3	40
Jackson		0-2	0-0	0-0	5	2	0	1	2	0	0	26
Bliss	*	3-6	0-0	2-3	7	3	8	2		1	0	28
Swansey		2-6	1-3	0-0	0	1	5	0	2	0	0	19
Brewer		0-0	0-0	0-0	0	1	0	0	0	0	0	0
Butler		2-5	0-2	4-4	4	3	8	0	0	0	1	30
Price		2-6	0-0	1-2	2	3	5	0	0	0	0	16
TEAM					3							
Totals		21-52	4-13	14-21	35	22	60	8	15	2	6	225
ntucky (18-	12)	FG	3FG	FT	R	F	Pts	Α	то	В	s	М
ntucky (18-	12)	FG 4-17	3FG 1-6	FT 3-4	R	F 2	Pts 12	A	TO 5	B	S	M
											_	
Bradley	*	4-17	1-6	3-4	3	2	12	1	5	1	1	45
Bradley Jasper	* * *	4-17 4-9	1-6 0-4	3-4 0-2	3 6	2	12	1	5	1	1	45 44
Bradley Jasper Crawford	* *	4-17 4-9 8-19	1-6 0-4 3-9	3-4 0-2 5-7	3 6 6	3	12 8 24	3	5 1 3	0 0	1 2 0	45 44 44 45 4
Bradley Jasper Crawford Harris	* * *	4-17 4-9 8-19 1-2	1-6 0-4 3-9 0-0	3-4 0-2 5-7 6-10	3 6 6 10	3 3	12 8 24 8	1 3 1	5 1 3 2	1 0 0 3	1 2 0 2	45 44 44 45 4
Bradley Jasper Crawford Harris Coury	* * *	4-17 4-9 8-19 1-2 0-1	1-6 0-4 3-9 0-0 0-0	3-4 0-2 5-7 6-10 0-0	3 6 6 10	2 3 3 0	12 8 24 8 0	1 3 1 1 0	5 1 3 2	1 0 0 3	1 2 0 2	45 44 45 4 1 5
Bradley Jasper Crawford Harris Coury Porter	* * *	4-17 4-9 8-19 1-2 0-1 0-0	1-6 0-4 3-9 0-0 0-0 0-0	3-4 0-2 5-7 6-10 0-0 0-0	3 6 6 10 0	2 3 3 0 0	12 8 24 8 0	1 3 1 1 0	5 1 3 2 0	1 0 0 3 0	1 2 0 2 0 1	45 44 44 45 4
Bradley Jasper Crawford Harris Coury Porter Stewart	* * *	4-17 4-9 8-19 1-2 0-1 0-0 0-0	1-6 0-4 3-9 0-0 0-0 0-0 0-0	3-4 0-2 5-7 6-10 0-0 0-0 0-0	3 6 6 10 0 0	2 3 3 3 0 0 2	12 8 24 8 0 0	1 3 1 1 0 0	5 1 3 2 0 1	1 0 0 3 0 0	1 2 0 2 0 1	45 44 45 4 1 5
	Gaines Woodbury Humphrey Jackson Bliss Swansey Brewer Butler Price TEAM	Gaines * Woodbury * Humphrey * Jackson * Bliss * Swansey Brewer Butler Price TEAM	Gaines * 5-9 Woodbury * 7-12 Humphrey * 0-6 Jackson * 0-2 Bliss * 3-6 Swansey 2-6 Brewer Debuter 2-5 Price 2-6 TEAM *	Gaines * 5-9 0-1 Woodbury * 7-12 3-5 Humphrey * 0-6 0-2 Jackson * 0-2 0-0 Bliss * 3-6 0-0 Swansey 2-6 1-3 Brewer 0-0 0-0 Butler 2-5 0-2 Price 2-6 0-0 TEAM	Gaines * 5-9 0-1 6-10 Woodbury * 7-12 3-5 0-0 Humphrey * 0-6 0-2 1-2 Jackson * 0-2 0-0 0-0 Bliss * 3-6 0-0 2-3 Swansey 2-6 1-3 0-0 Brewer 0-0 0-0 0-0 Butler 2-5 0-2 4-4 Price 2-6 0-0 1-2 TEAM TEAM 1-2 1-2	Gaines * 5-9 0-1 6-10 4 Woodbury * 7-12 3-5 0-0 6 Humphrey * 0-6 0-2 1-2 4 Jackson * 0-2 0-0 0-0 5 Bliss * 3-6 0-0 2-3 7 Swansey 2-6 1-3 0-0 0 Brewer 0-0 0-0 0-0 0 Butler 2-5 0-2 4-4 4 Price 2-6 0-0 1-2 2 TEAM 3 3 3 3	Gaines * 5-9 0-1 6-10 4 5 Woodbury * 7-12 3-5 0-0 6 3 Humphrey * 0-6 0-2 1-2 4 1 Jackson * 0-2 0-0 0-0 5 2 Bliss * 3-6 0-0 2-3 7 3 Swansey 2-6 1-3 0-0 0 1 Brewer 0-0 0-0 0-0 0 1 Butler 2-5 0-2 4-4 4 3 TEAM 3	Gaines * 5-9 0-1 6-10 4 5 16 Woodbury * 7-12 3-5 0-0 6 3 17 Humphrey * 0-6 0-2 1-2 4 1 1 Jackson * 0-2 0-0 0-0 5 2 0 Bliss * 3-6 0-0 2-3 7 3 8 Swansey 2-6 1-3 0-0 0 1 5 Brewer 0-0 0-0 0-0 0 1 0 Butler 2-5 0-2 4-4 4 3 8 Price 2-6 0-0 0-2 2 3 5	Gaines * 5-9 0-1 6-10 4 5 16 2 Woodbury * 7-12 3-5 0-0 6 3 17 1 Humphrey * 0-6 0-2 1-2 4 1 1 2 Jackson * 0-2 0-0 0-0 5 2 0 1 Bliss * 3-6 0-0 2-3 7 3 8 2 Swansey 2-6 1-3 0-0 0 1 5 0 Brewer 0-0 0-0 0-0 0 1 0 0 Butler 2-5 0-2 4-4 4 3 8 0 TEAM * * 2-6 0-0 1-2 3 5 0	Gaines * 5-9 0-1 6-10 4 5 16 2 4 Woodbury * 7-12 3-5 0-0 6 3 17 1 4 Humphrey * 0-6 0-2 1-2 4 1 1 2 1 2 Jackson * 0-2 0-0 0-0 5 2 0 1 2 Bliss * 3-6 0-0 2-3 7 3 8 2 2 Swansey 2-6 1-3 0-0 0 1 5 0 2 Brewer 0-0 0-0 0-0 0 1 0 0 0 Price 2-5 0-2 4-4 4 3 8 0 0 TEAM 3 8 0 0 0 0 0 0 0 0 0 0 0 0 0 <td>Gaines * 5-9 0-1 6-10 4 5 16 2 4 0 Woodbury * 7-12 3-5 0-0 6 3 17 1 4 1 Humphrey * 0-6 0-2 1-2 4 1 1 2 1 2 1 2 1 2 1 2 1 2 0 1 2 0 1 2 0 1 2 0 1 2 0 1 2 0 0 1 5 0 2 1 3 0 0 1 5 0 2 0</td> <td>Gaines * 5-9 0-1 6-10 4 5 16 2 4 0 1 Woodbury * 7-12 3-5 0-0 6 3 17 1 4 1 1 1 1 1 1 1 1 1 1 1 1 1 1 1 1 1 0 3 3 1 1 4 1 1 1 1 1 1 1 1 0 3 3 1 1 4 1 1 1 1 0 3 3 2 2 1 0 3 3 2 2 1 0 0 0 0 1 2 0</td>	Gaines * 5-9 0-1 6-10 4 5 16 2 4 0 Woodbury * 7-12 3-5 0-0 6 3 17 1 4 1 Humphrey * 0-6 0-2 1-2 4 1 1 2 1 2 1 2 1 2 1 2 1 2 0 1 2 0 1 2 0 1 2 0 1 2 0 1 2 0 0 1 5 0 2 1 3 0 0 1 5 0 2 0	Gaines * 5-9 0-1 6-10 4 5 16 2 4 0 1 Woodbury * 7-12 3-5 0-0 6 3 17 1 4 1 1 1 1 1 1 1 1 1 1 1 1 1 1 1 1 1 0 3 3 1 1 4 1 1 1 1 1 1 1 1 0 3 3 1 1 4 1 1 1 1 0 3 3 2 2 1 0 3 3 2 2 1 0 0 0 0 1 2 0







2007-08SEASON STATISTICS



KENTUCKY BASKETBALL

2007-08 Kentucky Basketball Kentucky Combined Team Statistics (as of Mar 17, 2008) All games

RECORD: ALL GAMES CONFERENCE NON-CONFERENCE	• • • •	OVERAL (18-1: (12-4 (6-8)	2)	_	-		AWA (4-6 (4-4 (0-2	;) :)		(EU 0 - 0 - 0 -	0)	L			
## Player GP-GS	MinAvg	TOTAL-	 Pct 3FG-			Pct	RE Off De			PF	FO	A 1	O B1	stl	Pts	Avg
32 Crawford, Joe 29-21	970 33.4	175-379 .	62 58-	165 .352	95-122	.779	30 7	4 104	3.6	76	1	62 7	9 5	17	503	17.3
54 Patterson, Patrick. 25-25			574 0-				71 12		7.7	69	4		2 31			16.4
03 Bradley, Ramel 29-27					138-167		17 10		4.2		1		7 6			15.8
23 Meeks, Jodie 11-5 01 Legion, Alex 6-2	255 23.2 105 17.5		307 16- 117 5-	50 .320 15 .333		.794 .556		1 29 9 11	2.6 1.8	19 11	1 0		.2 1 .0 1		97 40	8.8 6.7
21 Stevenson, Perry 30-1	722 24.1		570 O-			.768		9 153	5.1	79	5		4 45		173	5.8
05 Jasper, Derrick 19-5	548 28.8		46 16-			.360		8 102	5.4	51	0		6 14		83	4.4
34 Harris, Ramon 26-24	587 22.6	37-73	507 9-	25 .360	30-50	.600	24 7	0 94	3.6	45	1	31 4	8 14	23	113	4.3
20 Benson, Kerry 2-0	23 11.5		333 1-			1.000		1 2	1.0	4	0	0	0 2		5	2.5
15 Stewart, A.J 21-2	187 8.9		888 0-			.462		0 40	1.9	25	0		1 9		46	2.2
42 Coury, Mark 30-29	327 10.9 363 15.1		133 0- 13 13-			.529 .833		3 54 1 26	1.8 1.1	49 42	0 3		0 10 9 1		61 48	2.0 2.0
13 Porter, Michael 24-9 43 Carter, Jared 12-0	46 3.8		513 13- 571 0-			1.000		7 8	0.7	10	0	2/ 3	6 4		10	0.8
25 Williams, Morakinyo 5-0	30 6.0		333 0-			.000		3 5	1.0	3	0	1	2 (4	0.8
12 Krebs, Mark 4-0	3 0.8	1-1 1.0				.000		1 1	0.3	0	0	0	0 1		3	0.8
30 Perry, Dwight 7-0	17 2.4	0-3 .0	000 0-	2 .000	2-3	.667	0	0 0	0.0	0	0	0	1 (0	2	0.3
04 Mills, Dusty 4-0	5 1.3		000 0-			.000		0 0	0.0	2	0	2	0 (0	0.0
02 Scherbenske, Matt 3-0	4 1.3	0-3 .0	000 0-	1 .000	0-0	.000		1 2	0.7	0	0	0	0 (0	0	0.0
TEAM							31 3	5 66	2.3	2		1	.1			
Total 30	6100	712-1518	169 174-	473 . 368	 8 460-627	.734	292 72	0 1012	33.7	 564	16	382 47	8 144	202	2058	68.6
Opponents 30	6100	648-1643			485-690			4 956								
TEAM STATISTICS		UK	OPP	DAT	E	01	PPONENT					W/I		CORE	ATTE	ND
SCORING	20		1960		06/07		ENTRAL A		3			W		7-40	203	
Points per game	68		55.3		07/07 21/07		ARDNER-W	EBB				W W		8-84 80-54	198 212	
Scoring margin FIELD GOALS-ATT	+3 712-15				21/07		IBERTY EXAS SOU	THERN				W		3-35	214	
Field goal pct	.4		394		27/07		TONY BRO					W		2-52	192	
3 POINT FG-ATT	174-4		-552		01/07		ORTH CAR					I		77-86	242	
3-point FG pct	.3	68	324	12/	08/07	at I	ndiana					I	. 5	1-70	174	:10
<pre>3-pt FG made per game</pre>		.8	6.0		15/07	vs U	AB					I		6-79	142	
FREE THROWS-ATT	460-6		-690		18/07		ouston					I		9-83		17
Free throw pct	.7 10		.703 956		22/07		ENNESSEE					W		59-47 72-81	223 237	
Rebounds per game	33		31.9		'29/07 '31/07		AN DIEGO LA INTER		ΔТ.			W		2-61	191	
Rebounding margin	+1		-		05/08		OUISVILL					" [75-89	243	
ASSISTS		82	330		12/08		ANDERBIL					W		9-73	239	
Assists per game	12	.7	1.0		15/08	at M	ississip	pi Stat	te			I		4-69	98	62
TURNOVERS		78	399		19/08	at F	lorida					I		0-81	122	
Turnovers per game	15		13.3		22/08		ENNESSEE					W		2-66	234	
Turnover margin	-2		-		26/08		OUTH CAR	OLINA				W		8-70	239	
Assist/turnover ratio		.8 02	0.8 186		'02/08 '06/08		eorgia uburn					W W		3-58 6-63	103	513 552
Steals per game		.7	6.2		06/08		LABAMA					W		2-52	241	
BLOCKS		44	108		12/08		anderbil	t				1		2-93	143	
Blocks per game		.8	3.6		16/08	at L						w		7-63		70
WINNING STREAK		0	-		19/08		EORGIA					W		1-55	222	
Home win streak		8	-		23/08		RKANSAS					W		3-58	243	
ATTENDANCE	4059		3522		27/08		LE MISS					W		8-54	233	
Home games-Avg/Game	18-225				02/08		ennessee					I		0-63	216	
Neutral site-Avg/Game		- 2-	7850		05/08		outh Car	olina				W		71-63	133	
SCORE BY PERIODS:	1st 2nd	OT OT2	Total		'09/08 '15/08		LORIDA eorgia					W		75-70 56-60	242	57 58
SCORE DI FERTODS:	190 200				: Tournam		_	Memori	ial C	olise	eum-			,u-00	14	50
Kentucky	930 1099	22 7	- 2058		Sports C								,,			
Opponents	858 1064		- 1960		Conferenc	_					•					

2007-08 Kentucky Basketball Kentucky Combined Team Statistics (as of Mar 17, 2008) Conference games

RECORD:		OVER	ALL		HOI	ΜE		ΑV	VAY			N	ΕU	TRA	ΑL				
ALL GAMES		(12-	4)		(8-0	0)		(4-	-4)			(0 –	0)					
CONFERENCE		(12-	4)		(8-	0)		(4-	-4)			(0 –	0)					
NON-CONFERENCE		(0-0	-		(0-0	-		(0-	_			-	0 –	_					
NON-CONFERENCE	• • • •	(0-0	,		(0-0	<i>J</i> ,		(0 -	-0,			•	J –	0,					
		тота	L	3-P7	rsl				-REBO	UNDS-	1								
## Player GP-GS	MinAvg	•		3FG-FGA		FT-FTA	Pct	•		Tot		PF	FO	A	TO I	Blk s	Stl	Pts	Avg
32 Crawford, Joe 15-15	539 35.9	93-200	.465	35-86	.407	49-65	.754	15	36	51	3.4	36	0	30	41	1	9		18.0
03 Bradley, Ramel 15-15	570 38.0	76-182	.418	26-77	.338	76-94	.809	11	62	73	4.9	38	0	56	59	0	28		16.9
54 Patterson, Patrick. 13-13	506 38.9	80-150 41-75	.533	0-1	.000	50-70	.714	36	59	95 06	7.3	33	1	21	22	14	16		16.2
21 Stevenson, Perry 16-0 23 Meeks, Jodie 5-1	479 29.9 99 19.8	9-34	.547 .265	0-0 5-19	.000	33-40 9-11	.825 .818	33 4	63 8	96 12	6.0 2.4	54 7	4 1	15 8	23 5	36 1	16 1	115 32	7.2 6.4
05 Jasper, Derrick 15-4	431 28.7	22-50	.440	13-26	.500	8-19	.421	11	66	77	5.1	40	0	31	30	13	9	65	4.3
34 Harris, Ramon 16-16	367 22.9	22-42	.524	5-10	.500	16-27	.593	14	36	50	3.1	27	1	22	28	8	13	65	4.1
42 Coury, Mark 16-16	127 7.9	9-25	.360	0-0	.000	6-11	.545	6	12	18	1.1	18	0	8	5	3	4		1.5
13 Porter, Michael 11-0	98 8.9	4-10	.400	4-9	.444	1-2	.500	0	3	3	0.3	13	0	1	10	0	7	13	
15 Stewart, A.J 11-0	52 4.7	5-9	.556	0-0	.000	1-4	.250	2	9		1.0	6	0	0	6	3	1		1.0
43 Carter, Jared 5-0	5 1.0	1-1	1.000	0-0	.000	0-0	.000	0	0	0	0.0	4	0	0	0	0	0	2	0.4
12 Krebs, Mark 3-0	2 0.7	0-0	.000	0-0	.000	0-2	.000	0	1	1	0.3	0	0	0	0	0	0	0	0.0
TEAM								16	25	41	2.6	2			8				
Total16	3275	362-778	.465	88-228	.386	249-345	.722				33.0			192		79	94	1061	66.3
Opponents 16	3275	369-902	.409	100-305	.328	213-313	.681	193	310	503	31.4	302	-	178	187	71	83	1051	65.7
		_				_			_										
TEAM STATISTICS	UI	C.	OPP		DATE	s 		PONE							/L 		ORE	ATTI	
SCORING	1061	 1	1051		*01/1			NDERE							02		 -73	239	
Points per game	66.3		65.7		*01/1		at Mi			Stat	_			"	L		-69		362
Scoring margin	+0.6		-		*01/1		at Fl			Deac					LOT		-81	122	
FIELD GOALS-ATT	362-778		869-902		*01/2			NNESS						W			-66	234	
Field goal pct	.465		.409		*01/2			UTH (INA				W			-70		996
3 POINT FG-ATT	88-228		00-305		*02/0		at Ge							W			-58	103	
3-point FG pct	.386	5	.328		*02/0	06/08	at Au	burn						W		66-	-63	53	352
3-pt FG made per game	5.5	5	6.3		*02/0	09/08	AL	ABAMA	A					W		62-	-52	241	L90
FREE THROWS-ATT	249-345	5 2	213-313		*02/1	L2/08	at Va	nderk	oilt						L	52	-93	143	325
Free throw pct	.722	2	.681		*02/1	L6/08	at LS	U						W		67-	-63	98	370
REBOUNDS	528	3	503		*02/1	L9/08	GE	ORGIA	7					W		61.	-55	222	271
Rebounds per game	33.0)	31.4		*02/2			KANS						W			-58	243	
Rebounding margin	+1.6		-		*02/2			E MIS						W			-54	233	
ASSISTS	192		178		*03/0		at Te								L		-63		528
Assists per game	12.0		11.1		*03/0		at So			ına				W			-63	133	
TURNOVERS	237		187		*03/0			ORIDA			-1 0	-14		W -			-70	242	157
Turnovers per game	14.8 -3.1		11.7			Tourname Sports Co	•								recn);			
Turnover margin Assist/turnover ratio	0.8		1.0			onference	-	поора	CIA	SSIC	(Rup)	D ALE	ııa,	,					
STEALS	94		83		- 00	,,,,,,,,,,,,,,,,,,,,,,,,,,,,,,,,,,,,,,	game												
Steals per game	5.9		5.2																
BLOCKS	79		71																
Blocks per game	4.9		4.4																
WINNING STREAK		2	-																
Home win streak	8	3	-																
ATTENDANCE	189823	3	96896																
Home games-Avg/Game	8-23728	3 8	3-12112																
Neutral site-Avg/Game	-	-	0-0																
ddone ny pen	1 0 :	OT 5		1															
SCORE BY PERIODS:	1st 2nd	OT OI		otal 															
Kentucky	473 565	16		1061															
Opponents	471 552	27		1051															

2007-08 Kentucky Basketball Kentucky Team Game-by-Game (as of Mar 17, 2008) All games

TEAM STATISTICS

				TOTA	L	3-PTI	RS				-REBO	OUNDS-								
Opponent	Date	Score	W/L	FG-FGA	Pct	3FG-FGA	Pct	FT-FTA	Pct	Off	Def	Tot	Avg	PF	A	TO	Blk	stl	Pts-	Avg
CENTRAL ARKANSAS	11/06/07	67-40	 W	26-55	.473	4-10	.400	11-16	 .688	18	 26	44	44.0	20	11	16	3	10	 67	67.0
GARDNER-WEBB	11/07/07	68-84	L	22-62	.355	6-19	.316	18-20	.900	11	18		36.5	22		12	3	7	68	67.5
LIBERTY	11/21/07	80-54	W	29-53	.547	5-17	.294	17-20	.850	11	27		37.0	17	18	13	6	8	80	71.7
TEXAS SOUTHERN	11/24/07	83-35	W	33-54	.611	10-22	.455	7-13	.538	8	25	33	36.0	15	21	15	4	10	83	74.5
STONY BROOK	11/27/07	62-52	W	25-52	.481	1-10	.100	11-16	.688	14	26		36.8	17	11	23	7	11	62	72.0
NORTH CAROLINA	12/01/07	77-86	L	26-58	.448	7-17	.412	18-22	.818	10	21	31	35.8	25	11	19	5	7	77	72.8
at Indiana	12/08/07	51-70	L	19-49	.388	4-16	.250	9-16	.563	9	20	29	34.9	25	9	19	2	4	51	69.7
vs UAB	12/15/07	76-79	L	28-49	.571	12-25	.480	8-8	1.000	6	22	28	34.0	17	20	18	4	4	76	70.5
at Houston	12/18/07	69-83	L	25-50	.500	8-20	.400	11-16	.688	6	27	33	33.9	23	15	18	6	2	69	70.3
TENNESSEE TECH	12/22/07	69-47	W	26-49	.531	4-13	.308	13-19	.684	8	38	46	35.1	16	16	21	5	10	69	70.2
SAN DIEGO	12/29/07	72-81	L	25-50	.500	3-13	.231	19-24	.792	7	18	25	34.2	25	14	16	6	10	72	70.4
FLA INTERNATIONAL	12/31/07	92-49	W	25-52	.481	11-22	.500	31-40	.775	12	25	37	34.4	16	17	14	7	10	92	72.2
LOUISVILLE	01/05/08	75-89	L	23-56	.411	7-22	.318	22-27	.815	9	25	34	34.4	31	11	22	2	6	75	72.4
VANDERBILT	01/12/08	79-73	Wot	25-57	.439	5-15	.333	24-36	.667	17	28	45	35.1	21	11	23	3	12	79	72.9
at Mississippi State	01/15/08	64-69	L	23-60	.383	7-20	.350	11-12	.917	11	22	33	35.0	20	12	10	5	7	64	72.3
at Florida	01/19/08	70-81	Lot	24-59	.407	6-23	.261	16-18	.889	15	22	37	35.1	29	12	15	2	8	70	72.1
TENNESSEE	01/22/08	72-66	W	22-45	.489	4-15	.267	24-28	.857	9	27	36	35.2	19	16	12	9	3	72	72.1
SOUTH CAROLINA	01/26/08	78-70	W	26-51	.510	8-13	.615	18-23	.783	14	23	37	35.3	10	14	15	5	5	78	72.4
at Georgia	02/02/08	63-58	W	24-47	.511	6-12	.500	9-17	.529	5	26	31	35.1	14	13	8	4	4	63	71.9
at Auburn	02/06/08	66-63	W	26-39	.667	6-10	.600	8-12	.667	6	21	27	34.7	20	13	24	3	8	66	71.7
ALABAMA	02/09/08	62-52	W	19-39	.487	4-13	.308	20-26	.769	6	25	31	34.5	15	12	18	5	8	62	71.2
at Vanderbilt	02/12/08	52-93	L	17-52	.327	1-10	.100	17-25	.680	10	20	30	34.3	26	5	17	5	5	52	70.3
at LSU	02/16/08	67-63	W	26-51	.510	7-14	.500	8-10	.800	8	23	31	34.1	13	16	13	3	3	67	70.2
GEORGIA	02/19/08	61-55	W	22-54	.407	4-14	.286	13-18	.722	10	30	40	34.4	13	12	8	8	3	61	69.8
ARKANSAS	02/23/08	63-58	W	20-50	.400	3-9	.333	20-27	.741	13	25	38	34.5	10	7	12	0	6	63	69.5
OLE MISS	02/27/08	58-54	W	17-41	.415	4-14	.286	20-26	.769	2	24	26	34.2	15	12	18	11	9	58	69.1
at Tennessee	03/02/08	60-63	L	21-46	.457	6-15	.400	12-19	.632	10	23	33	34.1	19	14	17	4	4	60	68.7
at South Carolina	03/05/08	71-63	W	22-39	.564	7-13	.538	20-28	.714	6	24	30	34.0	17	10	18	7	5	71	68.8
FLORIDA	03/09/08	75-70	W	28-48	.583	10-18	.556	9-20	.450	6	17	23	33.6	17	13	9	5	4	75	69.0
vs Georgia	03/15/08	56-60	Lot	18-51	.353	4-19	.211	16-25	.640	15	22	37	33.7	17	8	15	5	9	56	68.6
Kentucky		2058		712-1518	.469	174-473	.368	460-627	.734	292	720	1012	33.7	564	382	478	144	202	2058	68.6
Opponents		1960		648-1643	.394	179-552	.324	485-690	.703	362	594	956	31.9	569	330	399	108	186	1960	65.3

Games played: 30 Points/game: 68.6 FG Pct: 46.9 3FG Pct: 36.8 FT Pct: 73.4 Rebounds/game: 33.7
Assists/game: 12.7
Turnovers/game: 15.9
Assist/turnover ratio: 0.8

Steals/game: 6.7 Blocks/game: 4.8

2007-08 Kentucky Basketball Kentucky Opponent Game-by-Game (as of Mar 17, 2008) All games

OPPONENT STATISTICS

				TOTA	L	3-PTI	RS				-REBO	OUNDS-								
Opponent	Date	Score	W/L	FG-FGA	Pct	3FG-FGA	Pct	FT-FTA	Pct	Off	Def	Tot	Avg	PF	A	TO	Blk	Stl	Pts-	Avg
CENTRAL ARKANSAS	11/06/07	67-40	w	10-50	.200	3-22	.136	17-21	.810	15	14	29	29.0	18	5	18	4	5	40	40.0
GARDNER-WEBB	11/07/07	68-84	L	26-49	.531	8-17	.471	24-31	.774	6	31	37	33.0	20	16	17	1	3	84	62.0
LIBERTY	11/21/07	80-54	W	19-57	.333	6-28	.214	10-17	.588	15	15	30	32.0	21	15	14	2	7	54	59.3
TEXAS SOUTHERN	11/24/07	83-35	W	10-48	.208	2-20	.100	13-19	.684	13	17	30	31.5	13	4	23	0	6	35	53.2
STONY BROOK	11/27/07	62-52	W	19-55	.345	3-7	.429	11-20	.550	15	16	31	31.4	17	5	19	0	8	52	53.0
NORTH CAROLINA	12/01/07	77-86	L	26-61	.426	7-14	.500	27-34	.794	16	26	42	33.2	19	13	13	5	12	86	58.5
at Indiana	12/08/07	51-70	L	22-47	.468	4-9	.444	22-32	.688	11	26	37	33.7	19	10	15	2	8	70	60.1
vs UAB	12/15/07	76-79	L	28-53	.528	9-22	.409	14-23	.609	8	15	23	32.4	13	20	9	2	9	79	62.5
at Houston	12/18/07	69-83	L	22-61	.361	11-29	.379	28-35	.800	16	22	38	33.0	18	13	9	2	8	83	64.8
TENNESSEE TECH	12/22/07	69-47	W	14-53	.264	4-17	.235	15-25	.600	8	17	25	32.2	18	7	13	2	8	47	63.0
SAN DIEGO	12/29/07	72-81	L	20-48	.417	9-16	.563	32-36	.889	13	21	34	32.4	17	11	16	4	10	81	64.6
FLA INTERNATIONAL	12/31/07	92-49	W	17-55	.309	3-13	.231	12-17	.706	12	15	27	31.9	27	10	17	4	5	49	63.3
LOUISVILLE	01/05/08	75-89	L	25-52	.481	6-20	.300	33-46	.717	8	27	35	32.2	25	15	14	7	8	89	65.3
VANDERBILT	01/12/08	79-73	Wot	24-54	.444	9-24	.375	16-25	.640	4	19	23	31.5	25	18	22	6	6	73	65.9
at Mississippi State	01/15/08	64-69	L	22-51	.431	8-22	.364	17-33	.515	14	26	40	32.1	13	13	13	15	2	69	66.1
at Florida	01/19/08	70-81	Lot	24-50	.480	5-10	.500	28-40	.700	13	22	35	32.2	18	18	14	5	5	81	67.0
TENNESSEE	01/22/08	72-66	W	22-57	.386	7-26	.269	15-21	.714	12	15	27	31.9	24	8	9	5	6	66	66.9
SOUTH CAROLINA	01/26/08	78-70	W	28-65	.431	12-30	.400	2-3	.667	14	14	28	31.7	21	9	9	4	5	70	67.1
at Georgia	02/02/08	63-58	W	22-64	.344	4-19	.211	10-12	.833	17	23	40	32.2	17	6	7	1	4	58	66.6
at Auburn	02/06/08	66-63	W	20-49	.408	5-18	.278	18-25	.720	11	9	20	31.6	14	9	12	4	15	63	66.4
ALABAMA	02/09/08	62-52	W	19-51	.373	4-17	.235	10-15	.667	8	17	25	31.2	21	8	13	2	4	52	65.8
at Vanderbilt	02/12/08	52-93	L	31-56	.554	7-16	.438	24-35	.686	7	28	35	31.4	23	20	6	2	4	93	67.0
at LSU	02/16/08	67-63	W	25-62	.403	5-18	.278	8-10	.800	15	18	33	31.5	16	7	10	3	8	63	66.8
GEORGIA	02/19/08	61-55	W	21-65	.323	7-20	.350	6-8	.750	15	23	38	31.8	16	13	10	3	1	55	66.3
ARKANSAS	02/23/08	63-58	W	20-48	.417	8-18	.444	10-14	.714	3	20	23	31.4	21	10	11	6	4	58	66.0
OLE MISS	02/27/08	58-54	W	20-64	.313	5-22	.227	9-13	.692	20	22	42	31.8	17	7	19	4	5	54	65.5
at Tennessee	03/02/08	60-63	L	22-54	.407	3-12	.250	16-22	.727	13	18	31	31.8	16	13	10	5	5	63	65.4
at South Carolina	03/05/08	71-63	W	24-60	.400	5-16	.313	10-15	.667	12	16	28	31.6	19	6	10	4	5	63	65.4
FLORIDA	03/09/08	75-70	W	25-52	.481	6-17	.353	14-22	.636	15	20	35	31.8	21	13	12	2	4	70	65.5
vs Georgia	03/15/08	56-60	Lot	21-52	.404	4-13	.308	14-21	.667	13	22	35	31.9	22	8	15	2	6	60	65.3
Opponents		1960		648-1643	.394	179-552	.324	485-690	.703	362	594	956	31.9	569	330	399	108	186	1960	65.3
Kentucky		2058		712-1518	.469	174-473	.368	460-627	.734	292	720	1012	33.7	564	382	478	144	202	2058	68.6

Games played: 30 Points/game: 65.3 FG Pct: 39.4 3FG Pct: 32.4 FT Pct: 70.3 Rebounds/game: 31.9
Assists/game: 11.0
Turnovers/game: 13.3
Assist/turnover ratio: 0.8

Steals/game: 6.2
Blocks/game: 3.6

2007-08 Kentucky Basketball Kentucky Team Game-by-Game Comparison (as of Mar 17, 2008) All games

Opponent	1st	2nd	Score	Mar	Total FG	FG Pct	3-Pointers	3FG Pct	Free Throws	FT Pct	Rebou				Block	Steal	
	,	,	/		/	,	/	,	/	,	/-		/	,	/	/	/
CENTRAL ARKANSAS				+27	26-55/10-50				11-16/17-21		44/29		11/5	16/18	3/4	10/5	20/18
GARDNER-WEBB	•	•		,	22-62/26-49				18-20/24-31			(8)		12/17	3/1	7/3	22/20
LIBERTY			80-54	+26	29-53/19-57				17-20/10-17			+8	18/15	13/14	6/2	8/7	17/21
TEXAS SOUTHERN	43/18	40/17	83-35	+48	33-54/10-48	.611/.208	10-22/ 2-20	.455/.100	7-13/13-19	.538/.684	33/30	+3	21/4	15/23	4/0	10/6	15/13
STONY BROOK	26/14	36/38	62-52	+10	25-52/19-55	.481/.345	1-10/ 3-7	.100/.429	11-16/11-20	.688/.550	40/31	+9	11/5	23/19	7/0	11/8	17/17
NORTH CAROLINA	32/37	45/49	77-86	(9)	26-58/26-61	.448/.426	7-17/ 7-14	.412/.500	18-22/27-34	.818/.794	31/42	(11)	11/13	19/13	5/5	7/12	25/19
Indiana	25/37	26/33	51-70	(19)	19-49/22-47	.388/.468	4-16/ 4-9	.250/.444	9-16/22-32	.563/.688	29/37	(8)	9/10	19/15	2/2	4/8	25/19
UAB	40/28	36/51	76-79	(3)	28-49/28-53	.571/.528	12-25/ 9-22	.480/.409	8-8 /14-23	1000/.609	28/23	+5	20/20	18/9	4/2	4/9	17/13
Houston	33/45	36/38	69-83	(14)	25-50/22-61	.500/.361	8-20/11-29	.400/.379	11-16/28-35	.688/.800	33/38	(5)	15/13	18/9	6/2	2/8	23/18
TENNESSEE TECH	29/21	40/26	69-47	+22	26-49/14-53	.531/.264	4-13/ 4-17	.308/.235	13-19/15-25	.684/.600	46/25	+21	16/7	21/13	5/2	10/8	16/18
SAN DIEGO	33/35	39/46	72-81	(9)	25-50/20-48	.500/.417	3-13/ 9-16	.231/.563	19-24/32-36	.792/.889	25/34	(9)	14/11	16/16	6/4	10/10	25/17
FLA INTERNATIONAL	43/21	49/28	92-49	+43	25-52/17-55	.481/.309	11-22/ 3-13	.500/.231	31-40/12-17	.775/.706	37/27	+10	17/10	14/17	7/4	10/5	16/27
LOUISVILLE	31/30	44/59	75-89	(14)	23-56/25-52	.411/.481	7-22/ 6-20	.318/.300	22-27/33-46	.815/.717	34/35	(1)	11/15	22/14	2/7	6/8	31/25
VANDERBILT	32/22	33/43	79-73	+6	25-57/24-54	.439/.444	5-15/ 9-24	.333/.375	24-36/16-25	.667/.640	45/23	+22	11/18	23/22	3/6	12/6	21/25
Mississippi State	27/32	37/37	64-69	(5)	23-60/22-51	.383/.431	7-20/ 8-22	.350/.364	11-12/17-33	.917/.515	33/40	(7)	12/13	10/13	5/15	7/2	20/13
Florida	25/30	36/31	70-81	(11)	24-59/24-50	.407/.480	6-23/ 5-10	.261/.500	16-18/28-40	.889/.700	37/35	+2	12/18	15/14	2/5	8/5	29/18
TENNESSEE	30/36	42/30	72-66	+6	22-45/22-57	.489/.386	4-15/ 7-26	.267/.269	24-28/15-21	.857/.714	36/27	+9	16/8	12/9	9/5	3/6	19/24
SOUTH CAROLINA	39/34	39/36	78-70	+8	26-51/28-65	.510/.431	8-13/12-30	.615/.400	18-23/ 2-3	.783/.667	37/28	+9	14/9	15/9	5/4	5/5	10/21
Georgia	30/29	33/29	63-58	+5	24-47/22-64	.511/.344	6-12/ 4-19	.500/.211	9-17/10-12	.529/.833	31/40	(9)	13/6	8/7	4/1	4/4	14/17
Auburn	34/34	32/29	66-63	+3	26-39/20-49	.667/.408	6-10/ 5-18	.600/.278	8-12/18-25	.667/.720	27/20	+7	13/9	24/12	3/4	8/15	20/14
ALABAMA	28/27	34/25	62-52	+10	19-39/19-51	.487/.373	4-13/ 4-17	.308/.235	20-26/10-15	.769/.667	31/25	+6	12/8	18/13	5/2	8/4	15/21
Vanderbilt	11/41	41/52	52-93	(41)	17-52/31-56	.327/.554	1-10/ 7-16	.100/.438	17-25/24-35	.680/.686	30/35	(5)	5/20	17/6	5/2	5/4	26/23
LSU	28/30	39/33	67-63	+4	26-51/25-62	.510/.403	7-14/ 5-18	.500/.278	8-10/ 8-10	.800/.800	31/33	(2)	16/7	13/10	3/3	3/8	13/16
GEORGIA			61-55	+6	22-54/21-65	.407/.323			13-18/ 6-8		40/38	+2	12/13	8/10	8/3	3/1	13/16
ARKANSAS			63-58	+5	20-50/20-48				20-27/10-14			+15	7/10	12/11	0/6	6/4	10/21
OLE MISS			58-54	+4	17-41/20-64		4-14/ 5-22		20-26/ 9-13		26/42	(16)	•	18/19	11/4	9/5	15/17
Tennessee	- •		60-63	(3)	21-46/22-54		6-15/ 3-12					+2	14/13	17/10	4/5	4/5	19/16
South Carolina				+8	22-39/24-60		7-13/ 5-16		20-28/10-15			+2	10/6	18/10	7/4	5/5	17/19
FLORIDA				+5	28-48/25-52		10-18/ 6-17		9-20/14-22		23/35	(12)		9/12	5/2	4/4	17/21
					18-51/21-52							` '		- •	- •	9/6	17/21
Georgia	45/44	45/48	30-00	(4)	10-21/21-22	.353/.404	4-19/ 4-13	.211/.308	16-25/14-21	.040/.007	31/35	+2	8/8	15/15	5/2	9/0	1// 22

Note: Game totals are displayed in the format TEAM/OPPONENT for each category

2007-08 Kentucky Basketball Kentucky Game-by-Game Points-Rebounds-Assists (as of Mar 17, 2008) All games

				01	02	03	04	05	12	13	15	20
Opponent	Date	Score	WL	LEGION, AL	SCHERBENS		MILLS,DUS	JASPER, DE	KREBS,MAR	PORTER,MI	STEWART,A	BENSON, KE
CENTRAL ARKANSAS	11/06/07	67-40	W	6- 2- 2	DNP	10- 6- 0	DNP	DNP	DNP	0- 4- 2	DNP	3- 1- 0
GARDNER-WEBB	11/07/07	68-84	L	13- 2- 1	DNP	24- 4- 3	DNP	DNP	DNP	0- 0- 0	0- 0- 0	DNP
LIBERTY	11/21/07	80-54	W	4- 3- 3 4- 1- 1	0- 1- 0 0- 0- 0	10- 5- 6 17- 7- 9	DNP 0- 0- 0	DNP	DNP	5- 3- 2 2- 2- 2	10- 4- 1 5- 6- 1	2- 1- 0
TEXAS SOUTHERN STONY BROOK	11/24/07 11/27/07	83-35 62-52	W W	6- 3- 1	DNP	4- 1- 2	DNP	DNP DNP	DNP DNP	2- 2- 2 0- 3- 4	DNP	DNP DNP
NORTH CAROLINA	12/01/07	77-86	".	7- 0- 0	DNP	19- 3- 2	DNP	DNP	DNP	3- 4- 4	6- 4- 1	DNP
at Indiana	12/08/07	51-70	L	DNP	DNP	5- 1- 0	DNP	DNP	DNP	3- 1- 0	1- 0- 1	DNP
vs UAB	12/15/07	76-79	L	DNP	DNP	23- 6- 2	DNP	DNP	DNP	9- 2- 7	DNP	DNP
at Houston	12/18/07	69-83	L	DNP	DNP	0- 4- 5	0- 0- 1	DNP	DNP	6- 1- 1	2- 4- 1	DNP
TENNESSEE TECH	12/22/07 12/29/07	69-47	W L	DNP	DNP	12- 1- 1 20- 2- 1	0- 0- 0	DNP 0- 2- 4	DNP DNP	5- 2- 3 0- 0- 0	9- 5- 1 2- 2- 0	DNP
SAN DIEGO FLA INTERNATIONAL	12/29/07	72-81 92-49	M	DNP DNP	DNP 0- 1- 0	22- 5- 4	DNP 0- 0- 1	4-10- 5	3- 0- 0	2- 1- 1	2- 2- 0 DNP	DNP DNP
LOUISVILLE	01/05/08	75-89	".	DNP	DNP	27- 2- 5	DNP	6- 7- 0	DNP	DNP	0- 2- 0	DNP
VANDERBILT	01/12/08	79-73	WO	DNP	DNP	20- 6- 5	DNP	6- 7- 1	DNP	0- 0- 0	DNP	DNP
at Mississippi State	01/15/08	64-69	L	DNP	DNP	22- 4- 4	DNP	DNP	0- 1- 0	3- 0- 0	0- 1- 0	DNP
at Florida	01/19/08	70-81	OL	DNP	DNP	23- 4- 2	DNP	3-10- 0	0- 0- 0	0- 0- 0	0- 0- 0	DNP
TENNESSEE SOUTH CAROLINA	01/22/08 01/26/08	72-66 78-70	W W	DNP DNP	DNP DNP	16- 6- 5 26-10- 4	DNP DNP	3- 6- 1 5- 5- 2	DNP DNP	DNP DNP	DNP DNP	DNP DNP
at Georgia	02/02/08	63-58	W	DNP	DNP	0- 3- 3	DNP	2- 6- 5	0- 0- 0	4- 0- 0	DNP	DNP
at Auburn	02/06/08	66-63	W	DNP	DNP	DNP	DNP	2- 2- 4	DNP	6- 1- 0	DNP	DNP
ALABAMA	02/09/08	62-52	W	DNP	DNP	19- 2- 1	DNP	3- 3- 0	DNP	0- 0- 0	0- 0- 0	DNP
at Vanderbilt	02/12/08	52-93	L	DNP	DNP	21- 4- 2	DNP	2- 3- 1	DNP	DNP	3- 6- 0	DNP
at LSU	02/16/08	67-63	W	DNP	DNP	16- 7- 6	DNP	6- 7- 3	DNP	DNP	0- 1- 0	DNP
GEORGIA	02/19/08 02/23/08	61-55 63-58	W W	DNP	DNP	8-12- 3 18- 4- 5	DNP	1- 1- 0 5- 5- 1	DNP DNP	DNP 0- 0- 0	0- 0- 0 0- 0- 0	DNP
ARKANSAS OLE MISS	02/23/08	58-54	W	DNP DNP	DNP DNP	14- 5- 2	DNP DNP	2- 4- 2	DNP	0- 0- 0	2- 0- 0	DNP DNP
at Tennessee	03/02/08	60-63	п.	DNP	DNP	17- 2- 4	DNP	9- 8- 8	DNP	0- 1- 0	0- 0- 0	DNP
at South Carolina	03/05/08	71-63	W	DNP	DNP	20- 2- 3	DNP	2- 7- 2	DNP	0- 0- 0	2- 0- 0	DNP
FLORIDA	03/09/08	75-70	W	DNP	DNP	14- 2- 7	DNP	14- 3- 1	DNP	0- 1- 1	4- 3- 0	DNP
vs Georgia	03/15/08	56-60	OL	DNP	DNP	12- 3- 1	DNP	8- 6- 3	DNP	0- 0- 0	0- 2- 0	DNP
				21	23	25	30	32	34	42	43	54
Opponent	Date	Score	WL					32 CRAWFORD,				
				STEVENSON	MEEKS, JOD	WILLIAMS,	PERRY,DWI	CRAWFORD,	HARRIS,RA	COURY, MAR	CARTER,JA	PATTERSON
		Score 67-40 68-84	WL W L									
CENTRAL ARKANSAS	 11/06/07	 67-40	 W	STEVENSON 2- 1- 0	MEEKS,JOD 5- 3- 1	WILLIAMS, 4- 5- 1	PERRY,DWI 0- 0- 0	CRAWFORD, 20- 2- 1	HARRIS,RA DNP	COURY,MAR 13-10- 3	CARTER,JA 	PATTERSON
CENTRAL ARKANSAS GARDNER-WEBB LIBERTY TEXAS SOUTHERN	11/06/07 11/07/07 11/21/07 11/24/07	67-40 68-84 80-54 83-35	 W L	STEVENSON 2- 1- 0 4- 3- 0 2- 4- 0 0- 1- 0	MEEKS,JOD 5- 3- 1 9- 2- 1	WILLIAMS, 	PERRY,DWI 0- 0- 0 DNP 0- 0- 0 0- 0- 0	CRAWFORD, 20- 2- 1 4- 1- 2 22- 7- 4 32- 6- 1	HARRIS,RA DNP DNP DNP DNP	COURY,MAR 13-10- 3 2- 4- 0 2- 0- 0 2- 1- 2	CARTER, JA 0- 0- 0 DNP 0- 0- 0 0- 0- 0	PATTERSON 4- 3- 1 12-12- 1 23-10- 2 21- 7- 5
CENTRAL ARKANSAS GARDNER-WEBB LIBERTY TEXAS SOUTHERN STONY BROOK	11/06/07 11/07/07 11/21/07 11/24/07 11/27/07	67-40 68-84 80-54 83-35 62-52	 W L W W	STEVENSON 2- 1- 0 4- 3- 0 2- 4- 0 0- 1- 0 18-10- 2	MEEKS, JOD 5-3-1 9-2-1 DNP DNP DNP	WILLIAMS, 4-5-1 DNP 0-0-0 0-0-0 DNP	PERRY, DWI 0- 0- 0 DNP 0- 0- 0 0- 0- 0 DNP	CRAWFORD, 20- 2- 1 4- 1- 2 22- 7- 4 32- 6- 1 11- 6- 0	DNP DNP DNP DNP DNP DNP DNP DNP DNP	COURY,MAR 13-10- 3 2- 4- 0 2- 0- 0 2- 1- 2 0- 2- 0	CARTER, JA 0- 0- 0 DNP 0- 0- 0 0- 0- 0 DNP	PATTERSON 4- 3- 1 12-12- 1 23-10- 2 21- 7- 5 19-12- 1
CENTRAL ARKANSAS GARDNER-WEBB LIBERTY TEXAS SOUTHERN STONY BROOK NORTH CAROLINA	11/06/07 11/07/07 11/21/07 11/24/07 11/27/07 12/01/07	67-40 68-84 80-54 83-35 62-52 77-86	 W L W W	STEVENSON 2- 1- 0 4- 3- 0 2- 4- 0 0- 1- 0 18-10- 2 2- 3- 0	MEEKS, JOD5-3-1 9-2-1 DNP DNP DNP DNP DNP	WILLIAMS, 4-5-1 DNP 0-0-0 0-0-0 DNP DNP	PERRY, DWI 0- 0- 0 DNP 0- 0- 0 0- 0- 0 DNP DNP	CRAWFORD, 20- 2- 1 4- 1- 2 22- 7- 4 32- 6- 1 11- 6- 0 21- 3- 2	DNP DNP DNP DNP DNP DNP DNP DNP 0- 0- 0- 0	COURY,MAR 13-10- 3 2- 4- 0 2- 0- 0 2- 1- 2 0- 2- 0 0- 4- 0	CARTER, JA 0- 0- 0 DNP 0- 0- 0 0- 0- 0 DNP DNP	PATTERSON 4- 3- 1 12-12- 1 23-10- 2 21- 7- 5 19-12- 1 19- 9- 2
CENTRAL ARKANSAS GARDNER-WEBB LIBERTY TEXAS SOUTHERN STONY BROOK NORTH CAROLINA at Indiana	11/06/07 11/07/07 11/21/07 11/24/07 11/27/07 12/01/07 12/08/07	67-40 68-84 80-54 83-35 62-52 77-86 51-70	W L L L	STEVENSON 2- 1- 0 4- 3- 0 2- 4- 0 0- 1- 0 18-10- 2 2- 3- 0 10- 6- 2	MEEKS, JOD 5- 3- 1 9- 2- 1 DNP DNP DNP DNP DNP DNP DNP	WILLIAMS, 4-5-1 DNP 0-0-0-0 0-0-0 DNP DNP DNP	PERRY, DWI 0- 0- 0 DNP 0- 0- 0 0- 0- 0 DNP DNP DNP 0- 0- 0	CRAWFORD, 20- 2- 1 4- 1- 2 22- 7- 4 32- 6- 1 11- 6- 0 21- 3- 2 10- 2- 2	DNP DNP DNP DNP DNP 4- 3- 1 0- 0- 0 5- 8- 2	COURY,MAR 13-10- 3 2- 4- 0 2- 0- 0 2- 1- 2 0- 2- 0 0- 4- 0 2- 3- 0	CARTER, JA 0- 0- 0 DNP 0- 0- 0 0- 0- 0 DNP DNP DNP 0- 0- 0	PATTERSON 4- 3- 1 12-12- 1 23-10- 2 21- 7- 5 19-12- 1 19- 9- 2 15- 5- 2
CENTRAL ARKANSAS GARDNER-WEBB LIBERTY TEXAS SOUTHERN STONY BROOK NORTH CAROLINA	11/06/07 11/07/07 11/21/07 11/24/07 11/27/07 12/01/07 12/08/07 12/15/07	67-40 68-84 80-54 83-35 62-52 77-86	 W L W W	STEVENSON 2- 1- 0 4- 3- 0 2- 4- 0 0- 1- 0 18-10- 2 2- 3- 0	MEEKS, JOD5-3-1 9-2-1 DNP DNP DNP DNP DNP	WILLIAMS, 4-5-1 DNP 0-0-0 0-0-0 DNP DNP	PERRY, DWI 0- 0- 0 DNP 0- 0- 0 0- 0- 0 DNP DNP	CRAWFORD, 20- 2- 1 4- 1- 2 22- 7- 4 32- 6- 1 11- 6- 0 21- 3- 2	DNP DNP DNP DNP DNP DNP DNP DNP 0- 0- 0- 0	COURY,MAR 13-10- 3 2- 4- 0 2- 0- 0 2- 1- 2 0- 2- 0 0- 4- 0	CARTER, JA 0- 0- 0 DNP 0- 0- 0 0- 0- 0 DNP DNP	PATTERSON
CENTRAL ARKANSAS GARDNER-WEBB LIBERTY TEXAS SOUTHERN STONY BROOK NORTH CAROLINA at Indiana vs UAB	11/06/07 11/07/07 11/21/07 11/24/07 11/27/07 12/01/07 12/08/07	67-40 68-84 80-54 83-35 62-52 77-86 51-70 76-79	W L W W W L L	STEVENSON 2- 1- 0 4- 3- 0 2- 4- 0 0- 1- 0 18-10- 2 2- 3- 0 10- 6- 2 4- 5- 1	MEEKS, JOD 5- 3- 1 9- 2- 1 DNP DNP DNP DNP DNP DNP DNP DNP DNP	WILLIAMS, 4-5-1 DNP 0-0-0 0-0-0 DNP DNP DNP DNP DNP	PERRY,DWI 0- 0- 0 DNP 0- 0- 0 0- 0- 0 DNP DNP DNP 0- 0- 0 DNP	CRAWFORD, 20- 2- 1 4- 1- 2 22- 7- 4 32- 6- 1 11- 6- 0 21- 3- 2 10- 2- 2 16- 4- 3	DNP DNP DNP DNP DNP DNP 4- 3- 1 0- 0- 0 5- 8- 2 2- 2- 1	COURY,MAR 13-10- 3 2- 4- 0 2- 0- 0 2- 1- 2 0- 2- 0 0- 4- 0 2- 3- 0 4- 2- 3	CARTER, JA 0- 0- 0 DNP 0- 0- 0 DNP DNP DNP 0- 0- 0 DNP	PATTERSON 4- 3- 1 12-12- 1 23-10- 2 21- 7- 5 19-12- 1 19- 9- 2 15- 5- 2 18- 7- 3
CENTRAL ARKANSAS GARDNER-WEBB LIBERTY TEXAS SOUTHERN STONY BROOK NORTH CAROLINA at Indiana vs UAB at Houston	11/06/07 11/07/07 11/21/07 11/24/07 11/27/07 12/01/07 12/08/07 12/15/07 12/18/07 12/22/07 12/29/07	67-40 68-84 80-54 83-35 62-52 77-86 51-70 76-79 69-83 69-47 72-81	W W W W L L L	STEVENSON 2- 1- 0 4- 3- 0 2- 4- 0 0- 1- 0 18-10- 2 2- 3- 0 10- 6- 2 4- 5- 1 0- 0- 0 4- 8- 3 6- 5- 0	MEEKS, JOD 5- 3- 1 9- 2- 1 DNP	WILLIAMS, 4-5-1 DNP 0-0-0 0-0-0 DNP	PERRY,DWI 0- 0- 0 DNP 0- 0- 0 0- 0- 0 DNP DNP 0- 0- 0 DNP 0- 0- 0 DNP 0- 0- 0 DNP	CRAWFORD, 20- 2- 1 4- 1- 2 22- 7- 4 32- 6- 1 11- 6- 0 21- 3- 2 10- 2- 2 16- 4- 3 28- 6- 4 5- 1- 5 10- 0- 3	HARRIS,RA DNP DNP DNP DNP 4- 3- 1 0- 0- 0 5- 8- 2 2- 2- 1 4- 4- 0	COURY,MAR 13-10- 3 2- 4- 0 2- 0- 0 2- 1- 2 0- 2- 0 0- 4- 0 2- 3- 0 4- 2- 3 2- 4- 2 0- 0- 0 6- 4- 0	CARTER, JA 0- 0- 0 DNP 0- 0- 0 DNP DNP DNP 0- 0- 0 DNP 0- 0- 0 DNP 6- 4- 0 2- 2- 1 DNP	PATTERSON 4- 3- 1 12-12- 1 23-10- 2 21- 7- 5 19-12- 1 19- 9- 2 15- 5- 2 18- 7- 3 DNP 24-15- 0 20- 5- 4
CENTRAL ARKANSAS GARDNER-WEBB LIBERTY TEXAS SOUTHERN STONY BROOK NORTH CAROLINA at Indiana vs UAB at Houston TENNESSEE TECH SAN DIEGO FLA INTERNATIONAL	11/06/07 11/07/07 11/21/07 11/24/07 11/27/07 12/01/07 12/08/07 12/15/07 12/18/07 12/22/07 12/29/07 12/31/07	67-40 68-84 80-54 83-35 62-52 77-86 51-79 69-83 69-47 72-81 92-49	W W W L L W W	STEVENSON 2- 1- 0 4- 3- 0 2- 4- 0 0- 1- 0 18-10- 2 2- 3- 0 10- 6- 2 4- 5- 1 0- 0- 0 4- 8- 3 6- 5- 0 0- 0- 0	MEEKS, JOD 5- 3- 1 9- 2- 1 DNP	WILLIAMS, 4-5-1 DNP 0-0-0 0-0-0 DNP	PERRY,DWI 0- 0- 0 DNP 0- 0- 0 DNP DNP 0- 0- 0 DNP 0- 0- 0 DNP 0- 0- 0 DNP 0- 0- 0 DNP 2- 0- 0	CRAWFORD, 20- 2- 1 4- 1- 2 22- 7- 4 32- 6- 1 11- 6- 0 21- 3- 2 10- 2- 2 16- 4- 3 28- 6- 4 5- 1- 5 10- 0- 3 11- 1- 1	HARRIS,RA DNP DNP DNP DNP 4- 3- 1 0- 0- 0 5- 8- 2 2- 2- 1 4- 4- 0 8-10- 2 6- 2- 2 3- 1- 0	COURY, MAR 13-10- 3 2- 4- 0 2- 0- 0 2- 1- 2 0- 2- 0 0- 4- 0 2- 3- 0 4- 2- 3 2- 4- 2 0- 0- 0 6- 4- 0 4- 2- 0	CARTER, JA 0- 0- 0 DNP 0- 0- 0 DNP DNP 0- 0- 0 DNP 0- 0- 0 DNP 6- 4- 0 2- 2- 1 DNP 0- 2- 1	PATTERSON
CENTRAL ARKANSAS GARDNER-WEBB LIBERTY TEXAS SOUTHERN STONY BROOK NORTH CAROLINA at Indiana vs UAB at Houston TENNESSEE TECH SAN DIEGO FLA INTERNATIONAL LOUISVILLE	11/06/07 11/07/07 11/21/07 11/24/07 11/27/07 12/01/07 12/08/07 12/15/07 12/15/07 12/22/07 12/29/07 12/31/07 01/05/08	67-40 68-84 80-54 83-35 62-52 77-86 51-70 76-79 69-83 69-47 72-81 92-49 75-89	W L L W L L W L	STEVENSON 2- 1- 0 4- 3- 0 2- 4- 0 0- 1- 0 18-10- 2 2- 3- 0 10- 6- 2 4- 5- 1 0- 0- 0 4- 8- 3 6- 5- 0 0- 0- 0 2- 1- 0	MEEKS, JOD 5- 3- 1 9- 2- 1 DNP DNP DNP DNP DNP DNP DNP DNP 21- 5- 1 DNP 2- 2- 0 21- 4- 3 7- 1- 2	WILLIAMS, 4-5-1 DNP 0-0-0-0 DNP	PERRY,DWI 0- 0- 0 DNP 0- 0- 0 DNP DNP DNP 0- 0- 0 DNP 0- 0- 0 DNP 0- 0- 0 DNP 2- 0- 0 DNP	CRAWFORD, 20- 2- 1 4- 1- 2 22- 7- 4 32- 6- 1 11- 6- 0 21- 3- 2 10- 2- 2 16- 4- 3 28- 6- 4 5- 1- 5 10- 0- 3 11- 1- 1 19- 8- 3	HARRIS,RA DNP DNP DNP DNP 4- 3- 1 0- 0- 0 5- 8- 2 2- 2- 1 4- 4- 0 8-10- 2 6- 2- 2 3- 1- 0 8- 4- 0	COURY, MAR 13-10- 3 2- 4- 0 2- 0- 0 2- 1- 2 0- 2- 0 0- 4- 0 2- 3- 0 4- 2- 3 2- 4- 2 0- 0- 0 6- 4- 0 4- 2- 0 0- 0- 1	CARTER, JA 0- 0- 0 DNP 0- 0- 0 DNP DNP 0- 0- 0 DNP 0- 0- 0 DNP 6- 4- 0 2- 2- 1 DNP 0- 2- 1 DNP	PATTERSON
CENTRAL ARKANSAS GARDNER-WEBB LIBERTY TEXAS SOUTHERN STONY BROOK NORTH CAROLINA at Indiana vs UAB at Houston TENNESSEE TECH SAN DIEGO FLA INTERNATIONAL LOUISVILLE VANDERBILT	11/06/07 11/07/07 11/21/07 11/24/07 11/27/07 12/01/07 12/08/07 12/15/07 12/18/07 12/22/07 12/29/07 12/31/07 01/05/08 01/12/08	67-40 68-84 80-54 83-35 62-52 77-86 51-70 76-78 69-83 69-47 72-81 92-49 75-89 79-73	W L L W L W W D	STEVENSON 2- 1- 0 4- 3- 0 2- 4- 0 0- 1- 0 18-10- 2 2- 3- 0 10- 6- 2 4- 5- 1 0- 0- 0 4- 8- 3 6- 5- 0 0- 0- 0 2- 1- 0 0- 3- 0	MEEKS, JOD 5- 3- 1 9- 2- 1 DNP DNP DNP DNP DNP DNP DNP 21- 5- 1 DNP 2- 2- 0 21- 4- 3 7- 1- 2 DNP	WILLIAMS, 4-5-1 DNP 0-0-0 0-0-0 DNP DNP DNP DNP DNP DNP DNP 0-0-0 DNP 0-0-0	PERRY,DWI 0- 0- 0 DNP 0- 0- 0 DNP DNP 0- 0- 0 DNP 0- 0- 0 DNP 0- 0- 0 DNP 2- 0- 0 DNP	CRAWFORD, 20- 2- 1 4- 1- 2 22- 7- 4 32- 6- 1 11- 6- 0 21- 3- 2 10- 2- 2 16- 4- 3 28- 6- 4 5- 1- 5 10- 0- 3 11- 1- 1 19- 8- 3 17- 4- 3	HARRIS,RA DNP DNP DNP DNP 4-3-1 0-0-0 5-8-2 2-2-1 4-4-0 8-10-2 6-2-2 3-1-0 8-4-0 4-5-0	COURY,MAR 13-10- 3 2- 4- 0 2- 0- 0 2- 1- 2 0- 2- 0 0- 4- 0 2- 3- 0 4- 2- 3 2- 4- 2 0- 0- 0 6- 4- 0 4- 2- 0 0- 0- 1 9- 5- 1	CARTER, JA 0- 0- 0 DNP 0- 0- 0 DNP DNP 0- 0- 0 DNP 0- 2- 1 DNP DNP 0- 2- 1 DNP DNP	PATTERSON 4- 3- 1 12-12- 1 23-10- 2 21- 7- 5 19-12- 1 19- 9- 2 15- 5- 2 18- 7- 3 DNP 24-15- 0 20- 5- 4 20- 5- 1 6- 7- 0 23-12- 1
CENTRAL ARKANSAS GARDNER-WEBB LIBERTY TEXAS SOUTHERN STONY BROOK NORTH CAROLINA at Indiana vs UAB at Houston TENNESSEE TECH SAN DIEGO FLA INTERNATIONAL LOUISVILLE	11/06/07 11/07/07 11/21/07 11/24/07 11/27/07 12/01/07 12/08/07 12/15/07 12/15/07 12/22/07 12/29/07 12/31/07 01/05/08	67-40 68-84 80-54 83-35 62-52 77-86 51-70 76-79 69-83 69-47 72-81 92-49 75-89	W L L W L WO L	STEVENSON 2- 1- 0 4- 3- 0 2- 4- 0 0- 1- 0 18-10- 2 2- 3- 0 10- 6- 2 4- 5- 1 0- 0- 0 4- 8- 3 6- 5- 0 0- 0- 0 2- 1- 0	MEEKS, JOD 5- 3- 1 9- 2- 1 DNP DNP DNP DNP DNP DNP DNP DNP 21- 5- 1 DNP 2- 2- 0 21- 4- 3 7- 1- 2	WILLIAMS, 4-5-1 DNP 0-0-0-0 DNP	PERRY,DWI 0- 0- 0 DNP 0- 0- 0 DNP DNP DNP 0- 0- 0 DNP 0- 0- 0 DNP 0- 0- 0 DNP 2- 0- 0 DNP	CRAWFORD, 20- 2- 1 4- 1- 2 22- 7- 4 32- 6- 1 11- 6- 0 21- 3- 2 10- 2- 2 16- 4- 3 28- 6- 4 5- 1- 5 10- 0- 3 11- 1- 1 19- 8- 3	HARRIS,RA DNP DNP DNP DNP 4- 3- 1 0- 0- 0 5- 8- 2 2- 2- 1 4- 4- 0 8-10- 2 6- 2- 2 3- 1- 0 8- 4- 0	COURY, MAR 13-10- 3 2- 4- 0 2- 0- 0 2- 1- 2 0- 2- 0 0- 4- 0 2- 3- 0 4- 2- 3 2- 4- 2 0- 0- 0 6- 4- 0 4- 2- 0 0- 0- 1	CARTER, JA 0- 0- 0 DNP 0- 0- 0 DNP DNP 0- 0- 0 DNP 0- 0- 0 DNP 6- 4- 0 2- 2- 1 DNP 0- 2- 1 DNP	PATTERSON
CENTRAL ARKANSAS GARDNER-WEBB LIBERTY TEXAS SOUTHERN STONY BROOK NORTH CAROLINA at Indiana vs UAB at Houston TENNESSEE TECH SAN DIEGO FLA INTERNATIONAL LOUISVILLE VANDERBILT at Mississippi State	11/06/07 11/07/07 11/21/07 11/24/07 11/24/07 12/01/07 12/08/07 12/15/07 12/18/07 12/22/07 12/29/07 12/31/07 01/05/08 01/12/08	67-40 68-84 80-54 83-35 62-52 77-86 51-70 76-79 69-83 69-47 72-81 92-49 75-89 79-73 64-69	M L WO L L WO L L OL	STEVENSON 2- 1- 0 4- 3- 0 2- 4- 0 0- 1- 0 18-10- 2 2- 3- 0 10- 6- 2 4- 5- 1 0- 0- 0 4- 8- 3 6- 5- 0 0- 0- 0 2- 1- 0 0- 3- 0 4- 7- 1	MEEKS, JOD 5- 3- 1 9- 2- 1 DNP DNP DNP DNP DNP DNP 21- 5- 1 DNP 2- 2- 0 21- 4- 3 7- 1- 2 DNP DNP	WILLIAMS,	PERRY,DWI 0- 0- 0 DNP 0- 0- 0 DNP DNP DNP 0- 0- 0 DNP 0- 0- 0 DNP 0- 0- 0 DNP 2- 0- 0 DNP DNP	CRAWFORD, 20- 2- 1 4- 1- 2 22- 7- 4 32- 6- 1 11- 6- 0 21- 3- 2 10- 2- 2 16- 4- 3 28- 6- 4 5- 1- 5 10- 0- 3 11- 1- 1 19- 8- 3 17- 4- 3 20- 5- 5	HARRIS,RA DNP DNP DNP DNP 4-3-1 0-0-0 5-8-2 2-2-1 4-4-0 8-10-2 6-2-2 3-1-0 8-4-0 4-5-0 2-4-1	COURY, MAR 13-10- 3 2- 4- 0 2- 0- 0 2- 1- 2 0- 2- 0 0- 4- 0 2- 3- 0 4- 2- 3 2- 4- 2 0- 0- 0 6- 4- 0 4- 2- 0 0- 0- 1 9- 5- 1 3- 3- 1	CARTER, JA 0- 0- 0 DNP 0- 0- 0 DNP DNP 0- 0- 0 DNP 0- 0- 0 DNP 6- 4- 0 2- 2- 1 DNP 0- 2- 1 DNP DNP	PATTERSON 4- 3- 1 12-12- 1 23-10- 2 21- 7- 5 19-12- 1 19- 9- 2 15- 5- 2 18- 7- 3 DNP 24-15- 0 20- 5- 4 20- 5- 1 6- 7- 0 23-12- 1 10- 3- 0
CENTRAL ARKANSAS GARDNER-WEBB LIBERTY TEXAS SOUTHERN STONY BROOK NORTH CAROLINA at Indiana vs UAB at Houston TENNESSEE TECH SAN DIEGO FLA INTERNATIONAL LOUISVILLE VANDERBILT at Mississippi State at Florida TENNESSEE SOUTH CAROLINA	11/06/07 11/07/07 11/21/07 11/24/07 11/27/07 12/01/07 12/15/07 12/15/07 12/18/07 12/22/07 12/29/07 12/29/07 12/31/07 01/05/08 01/12/08 01/15/08 01/19/08 01/22/08 01/26/08	67-40 68-84 80-54 83-35 62-52 77-86 51-70 76-79 69-83 69-47 72-81 92-49 75-89 79-73 64-66 78-70	W L L WO L L WO L L W W W	STEVENSON 2- 1- 0 4- 3- 0 2- 4- 0 0- 1- 0 18-10- 2 2- 3- 0 10- 6- 2 4- 5- 1 0- 0- 0 4- 8- 3 6- 5- 0 0- 0- 0 2- 1- 0 0- 3- 0 4- 7- 1 4- 2- 0 14- 7- 2 12- 5- 1	MEEKS, JOD 5- 3- 1 9- 2- 1 DNP DNP DNP DNP DNP DNP 21- 5- 1 DNP 2- 2- 0 21- 4- 3 7- 1- 2 DNP DNP 5- 4- 1 8- 0- 2 13- 5- 3	WILLIAMS, 4-5-1 DNP 0-0-0 0-0-0 DNP DNP DNP DNP DNP O-0-0 DNP 0-0-0 DNP DNP DNP DNP	PERRY,DWI 0- 0- 0 DNP 0- 0- 0 DNP DNP 0- 0- 0 DNP 0- 0- 0 DNP 0- 0- 0 DNP 2- 0- 0 DNP DNP DNP DNP DNP DNP DNP DNP DNP	CRAWFORD, 20- 2- 1 4- 1- 2 22- 7- 4 32- 6- 1 11- 6- 0 21- 3- 2 10- 2- 2 16- 4- 3 28- 6- 4 5- 1- 5 10- 0- 3 11- 1- 1 19- 8- 3 17- 4- 3 20- 5- 5 16- 2- 4 10- 3- 2 DNP	HARRIS, RA DNP DNP DNP DNP 4- 3- 1 0- 0- 0 5- 8- 2 2- 2- 1 4- 4- 0 8-10- 2 6- 2- 2 3- 1- 0 8- 4- 0 4- 5- 0 2- 4- 1 0- 1- 1 1- 3- 1 0- 1- 2	COURY, MAR 13-10- 3 2- 4- 0 2- 0- 0 2- 1- 2 0- 2- 0 0- 4- 0 2- 3- 0 4- 2- 3 2- 4- 2 0- 0- 0 6- 4- 0 4- 2- 0 0- 0- 1 9- 5- 1 3- 3- 1 4- 1- 1 0- 2- 0 0- 0- 0	CARTER, JA 0- 0- 0 DNP 0- 0- 0 DNP DNP 0- 0- 0 DNP 0- 2- 2- 1 DNP DNP DNP DNP DNP DNP DNP	PATTERSON
CENTRAL ARKANSAS GARDNER-WEBB LIBERTY TEXAS SOUTHERN STONY BROOK NORTH CAROLINA at Indiana vs UAB at Houston TENNESSEE TECH SAN DIEGO FLA INTERNATIONAL LOUISVILLE VANDERBILT at Mississippi State at Florida TENNESSEE SOUTH CAROLINA at Georgia	11/06/07 11/07/07 11/21/07 11/24/07 11/27/07 12/01/07 12/08/07 12/15/07 12/15/07 12/22/07 12/29/07 12/29/07 12/31/07 01/05/08 01/12/08 01/15/08 01/15/08 01/19/08 01/22/08 01/26/08 02/02/08	67-40 68-84 80-54 83-35 62-52 77-86 51-70 76-79 69-83 69-47 72-81 92-49 75-89 79-73 64-65 78-70 63-58	W L W W L L WO L W W W W	STEVENSON 2- 1- 0 4- 3- 0 2- 4- 0 0- 1- 0 18-10- 2 2- 3- 0 10- 6- 2 4- 5- 1 0- 0- 0 4- 8- 3 6- 5- 0 0- 0- 0 2- 1- 0 0- 3- 0 4- 7- 1 4- 2- 0 14- 7- 2 12- 5- 1 6- 3- 1	MEEKS, JOD 5- 3- 1 9- 2- 1 DNP DNP DNP DNP DNP DNP 21- 5- 1 DNP 2- 2- 0 21- 4- 3 7- 1- 2 DNP DNP DNP DNP DNP DNP DNP 2- 3- 0 21- 4- 3 7- 1- 2 DNP	WILLIAMS,	PERRY,DWI 0- 0- 0 DNP 0- 0- 0 DNP DNP 0- 0- 0 DNP 0- 0- 0 DNP 0- 0- 0 DNP 2- 0- 0 DNP	CRAWFORD, 20- 2- 1 4- 1- 2 22- 7- 4 32- 6- 1 11- 6- 0 21- 3- 2 10- 2- 2 16- 4- 3 28- 6- 4 5- 1- 5 10- 0- 3 11- 1- 1 19- 8- 3 17- 4- 3 20- 5- 5 16- 2- 4 10- 3- 2 DNP 26- 5- 1	HARRIS,RA DNP DNP DNP DNP 4- 3- 1 0- 0- 0 5- 8- 2 2- 2- 1 4- 4- 0 8-10- 2 6- 2- 2 3- 1- 0 8- 4- 0 4- 5- 0 2- 4- 1 0- 1- 3- 1 0- 1- 2 9- 3- 0	COURY, MAR 13-10- 3 2- 4- 0 2- 0- 0 2- 1- 2 0- 2- 0 0- 4- 0 2- 3- 0 4- 2- 3 2- 4- 2 0- 0- 0 6- 4- 0 4- 2- 0 0- 0- 1 9- 5- 1 3- 3- 1 4- 1- 1 0- 2- 0 0- 0- 0 0- 2- 1	CARTER, JA 0- 0- 0 DNP 0- 0- 0 DNP DNP 0- 0- 0 DNP 6- 4- 0 2- 2- 1 DNP 0- 2- 1 DNP	PATTERSON
CENTRAL ARKANSAS GARDNER-WEBB LIBERTY TEXAS SOUTHERN STONY BROOK NORTH CAROLINA at Indiana vs UAB at Houston TENNESSEE TECH SAN DIEGO FLA INTERNATIONAL LOUISVILLE VANDERBILT at Mississippi State at Florida TENNESSEE SOUTH CAROLINA at Georgia at Auburn	11/06/07 11/07/07 11/21/07 11/24/07 11/27/07 12/01/07 12/08/07 12/15/07 12/18/07 12/22/07 12/29/07 12/29/07 12/31/07 01/05/08 01/12/08 01/12/08 01/19/08 01/26/08 02/02/08 02/06/08	67-40 68-84 80-54 83-35 62-52 77-86 51-70 76-79 69-83 69-47 72-81 92-49 75-89 79-73 64-69 70-81 72-66 78-70 63-58 66-63	W W W W W W W W	STEVENSON 2- 1- 0 4- 3- 0 2- 4- 0 0- 1- 0 18-10- 2 2- 3- 0 10- 6- 2 4- 5- 1 0- 0- 0 4- 8- 3 6- 5- 0 0- 0- 0 2- 1- 0 0- 3- 0 4- 7- 1 4- 2- 0 14- 7- 2 12- 5- 1 6- 3- 1 10- 4- 2	MEEKS, JOD 5- 3- 1 9- 2- 1 DNP DNP DNP DNP DNP DNP 21- 5- 1 DNP 2- 2- 0 21- 4- 3 7- 1- 2 DNP DNP 5- 4- 1 8- 0- 2 13- 5- 3 DNP DNP	WILLIAMS, 4-5-1 DNP 0-0-0 DNP DNP DNP DNP DNP DNP DNP DNP O-0-0 DNP	PERRY,DWI 0- 0- 0 DNP 0- 0- 0 DNP DNP 0- 0- 0 DNP 0- 0- 0 DNP 2- 0- 0 DNP	CRAWFORD, 20- 2- 1 4- 1- 2 22- 7- 4 32- 6- 1 11- 6- 0 21- 3- 2 10- 2- 2 16- 4- 3 28- 6- 4 5- 1- 5 10- 0- 3 11- 1- 1 19- 8- 3 17- 4- 3 20- 5- 5 16- 2- 4 10- 3- 2 DNP 26- 5- 1 20- 5- 2	HARRIS,RA DNP DNP DNP DNP 4- 3- 1 0- 0- 0 5- 8- 2 2- 2- 1 4- 4- 0 8-10- 2 6- 2- 2 3- 1- 0 8- 4- 0 4- 5- 0 2- 4- 1 0- 1- 1 1- 3- 1 1- 3- 1 0- 1- 2 9- 3- 0 9- 4- 2	COURY, MAR 13-10- 3 2- 4- 0 2- 0- 0 2- 1- 2 0- 2- 0 0- 4- 0 2- 3- 0 4- 2- 3 2- 4- 2 0- 0- 0 6- 4- 0 4- 2- 0 0- 0- 1 9- 5- 1 3- 3- 1 4- 1- 1 0- 2- 0 0- 0- 0 0- 2- 1 0- 0- 0	CARTER, JA 0- 0- 0 DNP 0- 0- 0 DNP DNP 0- 0- 0 DNP 6- 4- 0 2- 2- 1 DNP 0- 2- 1 DNP	PATTERSON
CENTRAL ARKANSAS GARDNER-WEBB LIBERTY TEXAS SOUTHERN STONY BROOK NORTH CAROLINA at Indiana vs UAB at Houston TENNESSEE TECH SAN DIEGO FLA INTERNATIONAL LOUISVILLE VANDERBILT at Mississippi State at Florida TENNESSEE SOUTH CAROLINA at Georgia at Auburn ALABAMA	11/06/07 11/07/07 11/21/07 11/24/07 11/27/07 12/01/07 12/08/07 12/15/07 12/18/07 12/22/07 12/29/07 12/31/07 01/05/08 01/12/08 01/12/08 01/12/08 01/12/08 01/22/08 01/22/08 02/02/08 02/02/08 02/06/08 02/09/08	67-40 68-84 80-54 83-35 62-52 77-86 51-70 69-83 69-47 72-81 92-49 75-89 70-81 72-66 70-63-58 66-63 62-52	W W W W W W W W W	STEVENSON	MEEKS, JOD 5- 3- 1 9- 2- 1 DNP DNP DNP DNP DNP DNP 21- 5- 1 DNP 2- 2- 0 21- 4- 3 7- 1- 2 DNP DNP DNP 5- 4- 1 8- 0- 2 13- 5- 3 DNP DNP DNP	WILLIAMS, 4-5-1 DNP 0-0-0 DNP DNP DNP DNP DNP DNP DNP DNP 0-0-0 DNP	PERRY,DWI 0- 0- 0 DNP 0- 0- 0 DNP DNP 0- 0- 0 DNP 0- 0- 0 DNP 2- 0- 0 DNP	CRAWFORD, 20- 2- 1 4- 1- 2 22- 7- 4 32- 6- 1 11- 6- 0 21- 3- 2 10- 2- 2 16- 4- 3 28- 6- 4 5- 1- 5 10- 0- 3 11- 1- 1 19- 8- 3 17- 4- 3 20- 5- 5 16- 2- 4 10- 3- 2 DNP 26- 5- 1 20- 5- 2 13- 3- 2	HARRIS,RA DNP DNP DNP DNP 4-3-1 0-0-0 5-8-2 2-2-1 4-4-0 8-10-2 6-2-2 3-1-0 8-4-0 4-5-0 2-4-1 0-1-1 1-3-1 0-1-2 9-3-0 9-4-2 4-5-5	COURY, MAR 13-10- 3 2- 4- 0 2- 0- 0 2- 1- 2 0- 2- 0 0- 4- 0 2- 3- 0 4- 2- 3 2- 4- 2 0- 0- 0 6- 4- 0 0- 0- 1 9- 5- 1 3- 3- 1 4- 1- 1 0- 2- 0 0- 0- 0 0- 2- 1 0- 0- 0 3- 0- 1	CARTER, JA 0- 0- 0 DNP 0- 0- 0 DNP DNP 0- 0- 0 DNP 0- 2- 1 DNP	PATTERSON
CENTRAL ARKANSAS GARDNER-WEBB LIBERTY TEXAS SOUTHERN STONY BROOK NORTH CAROLINA at Indiana vs UAB at Houston TENNESSEE TECH SAN DIEGO FLA INTERNATIONAL LOUISVILLE VANDERBILT at Mississippi State at Florida TENNESSEE SOUTH CAROLINA at Georgia at Auburn	11/06/07 11/07/07 11/21/07 11/24/07 11/27/07 12/01/07 12/08/07 12/15/07 12/18/07 12/22/07 12/29/07 12/29/07 12/31/07 01/05/08 01/12/08 01/12/08 01/19/08 01/26/08 02/02/08 02/06/08	67-40 68-84 83-35 62-52 77-86 51-70 76-79 69-83 69-47 72-81 92-49 75-89 79-73 64-69 70-81 72-66 78-70 63-58 66-63 62-52 52-93	M W W W W W W W W W W W W W W W W W W W	STEVENSON 2- 1- 0 4- 3- 0 2- 4- 0 0- 1- 0 18-10- 2 2- 3- 0 10- 6- 2 4- 5- 1 0- 0- 0 4- 8- 3 6- 5- 0 0- 0- 0 2- 1- 0 0- 3- 0 4- 7- 1 4- 2- 0 14- 7- 2 12- 5- 1 6- 3- 1 10- 4- 2	MEEKS, JOD 5- 3- 1 9- 2- 1 DNP DNP DNP DNP DNP DNP 21- 5- 1 DNP 2- 2- 0 21- 4- 3 7- 1- 2 DNP DNP 5- 4- 1 8- 0- 2 13- 5- 3 DNP DNP	WILLIAMS, 4-5-1 DNP 0-0-0 DNP DNP DNP DNP DNP DNP DNP DNP O-0-0 DNP	PERRY,DWI 0- 0- 0 DNP 0- 0- 0 DNP DNP 0- 0- 0 DNP 0- 0- 0 DNP 2- 0- 0 DNP	CRAWFORD, 20- 2- 1 4- 1- 2 22- 7- 4 32- 6- 1 11- 6- 0 21- 3- 2 10- 2- 2 16- 4- 3 28- 6- 4 5- 1- 5 10- 0- 3 11- 1- 1 19- 8- 3 17- 4- 3 20- 5- 5 16- 2- 4 10- 3- 2 DNP 26- 5- 1 20- 5- 2	HARRIS,RA DNP DNP DNP DNP 4- 3- 1 0- 0- 0 5- 8- 2 2- 2- 1 4- 4- 0 8-10- 2 6- 2- 2 3- 1- 0 8- 4- 0 4- 5- 0 2- 4- 1 0- 1- 1 1- 3- 1 1- 3- 1 0- 1- 2 9- 3- 0 9- 4- 2	COURY, MAR 13-10- 3 2- 4- 0 2- 0- 0 2- 1- 2 0- 2- 0 0- 4- 0 2- 3- 0 4- 2- 3 2- 4- 2 0- 0- 0 6- 4- 0 4- 2- 0 0- 0- 1 9- 5- 1 3- 3- 1 4- 1- 1 0- 2- 0 0- 0- 0 0- 2- 1 0- 0- 0	CARTER, JA 0- 0- 0 DNP 0- 0- 0 DNP DNP 0- 0- 0 DNP 6- 4- 0 2- 2- 1 DNP 0- 2- 1 DNP	PATTERSON
CENTRAL ARKANSAS GARDNER-WEBB LIBERTY TEXAS SOUTHERN STONY BROOK NORTH CARCLINA at Indiana vs UAB at Houston TENNESSEE TECH SAN DIEGO FLA INTERNATIONAL LOUISVILLE VANDERBILT at Mississippi State at Florida TENNESSEE SOUTH CARCLINA at Georgia at Auburn ALABAMA at Vanderbilt	11/06/07 11/07/07 11/21/07 11/24/07 11/27/07 12/01/07 12/08/07 12/15/07 12/18/07 12/22/07 12/29/07 12/31/07 01/05/08 01/12/08 01/12/08 01/15/08 01/12/08 01/22/08 01/26/08 02/02/08 02/06/08 02/09/08 02/12/08	67-40 68-84 80-54 83-35 62-52 77-86 51-70 69-83 69-47 72-81 92-49 75-89 70-81 72-66 70-63-58 66-63 62-52	M W W W W W W W W W W W W W W W W W W W	STEVENSON	MEEKS, JOD 5- 3- 1 9- 2- 1 DNP DNP DNP DNP DNP 21- 5- 1 DNP 2- 2- 0 21- 4- 3 7- 1- 2 DNP DNP 5- 4- 1 8- 0- 2 13- 5- 3 DNP	WILLIAMS,	PERRY,DWI 0- 0- 0 DNP 0- 0- 0 DNP DNP 0- 0- 0 DNP 0- 0- 0 DNP 0- 0- 0 DNP 2- 0- 0 DNP	CRAWFORD, 20- 2- 1 4- 1- 2 22- 7- 4 32- 6- 1 11- 6- 0 21- 3- 2 10- 2- 2 16- 4- 3 28- 6- 4 5- 1- 5 10- 0- 3 11- 1- 1 19- 8- 3 17- 4- 3 20- 5- 5 16- 2- 4 10- 3- 2 DNP 26- 5- 1 20- 5- 2 13- 3- 2 11- 3- 0	HARRIS,RA DNP DNP DNP DNP 4-3-1 0-0-0 5-8-2 2-2-1 4-4-0 8-10-2 6-2-2 3-1-0 8-4-5-0 2-4-1 0-1-1 1-3-1 0-1-2 9-3-0 9-4-2 4-5-5 0-1-0	COURY, MAR 13-10- 3 2- 4- 0 2- 0- 0 2- 1- 2 0- 2- 3- 0 4- 2- 3 2- 4- 2 0- 0- 0 6- 4- 0 0- 0- 1 9- 5- 1 3- 3- 1 4- 1- 1 0- 2- 0 0- 2- 1 0- 0- 0 3- 0- 1 0- 1- 1	CARTER, JA 0- 0- 0 DNP 0- 0- 0 DNP DNP 0- 0- 0 DNP 6- 4- 0 2- 2- 1 DNP	PATTERSON
CENTRAL ARKANSAS GARDNER-WEBB LIBERTY TEXAS SOUTHERN STONY BROOK NORTH CAROLINA at Indiana vs UAB at Houston TENNESSEE TECH SAN DIEGO FLA INTERNATIONAL LOUISVILLE VANDERBILT at Mississippi State at Florida TENNESSEE SOUTH CAROLINA at Georgia at Auburn ALABAMA at Vanderbilt at LSU GEORGIA ARKANSAS	11/06/07 11/07/07 11/21/07 11/24/07 11/24/07 12/01/07 12/08/07 12/15/07 12/18/07 12/22/07 12/29/07 12/31/07 01/05/08 01/12/08 01/12/08 01/12/08 01/22/08 02/02/08 02/02/08 02/09/08 02/12/08 02/16/08 02/19/08 02/19/08 02/19/08	67-40 68-84 80-54 83-35 62-52 77-86 51-70 76-79 69-83 69-47 72-81 92-49 75-89 70-81 72-66 78-70 63-58 66-63 62-52 67-63 61-55 63-58	W W W W W W W W W W W W W W W W W W W	STEVENSON	MEEKS, JOD 5- 3- 1 9- 2- 1 DNP DNP DNP DNP DNP DNP 21- 5- 1 DNP 2- 2- 0 21- 4- 3 7- 1- 2 DNP DNP 5- 4- 1 8- 0- 2 13- 5- 3 DNP	WILLIAMS,	PERRY,DWI 0- 0- 0 DNP 2- 0- 0 DNP	CRAWFORD, 20- 2- 1 4- 1- 2 22- 7- 4 32- 6- 1 11- 6- 0 21- 3- 2 10- 2- 2 16- 4- 3 28- 6- 4 5- 1- 5 10- 0- 3 11- 1- 1 19- 8- 3 17- 4- 3 20- 5- 5 16- 2- 4 10- 3- 2 DNP 26- 5- 1 20- 5- 2 11- 3- 0 21- 2- 2 23- 5- 2 18- 3- 0	HARRIS,RA DNP DNP DNP 4- 3- 1 0- 0- 0 5- 8- 2 2- 2- 1 4- 4- 0 8-10- 2 6- 2- 2 3- 1- 0 8- 10- 1 1- 3- 1 0- 1- 1 1- 3- 1 0- 1- 2 9- 3- 0 9- 4- 2 4- 5- 5 0- 1- 0 6- 4- 4 0- 4- 1	COURY, MAR 13-10- 3 2- 4- 0 2- 0- 0 2- 1- 2 0- 2- 0 0- 4- 0 2- 3- 0 4- 2- 3 2- 4- 2 0- 0- 0- 0 6- 4- 0 4- 2- 0 0- 0- 1 9- 5- 1 3- 3- 1 4- 1- 1 0- 2- 0 0- 2- 1 0- 0- 0 3- 0- 1 0- 1- 1 0- 1- 0 1- 1- 0 1- 1- 0 0- 0- 0	CARTER, JA 0- 0- 0 DNP 0- 0- 0 DNP 0- 0- 0 DNP 0- 0- 0 DNP 6- 4- 0 2- 2- 1 DNP 0- 2- 1 DNP	PATTERSON
CENTRAL ARKANSAS GARDNER-WEBB LIBERTY TEXAS SOUTHERN STONY BROOK NORTH CAROLINA at Indiana vs UAB at Houston TENNESSEE TECH SAN DIEGO FLA INTERNATIONAL LOUISVILLE VANDERBILT at Mississippi State at Florida TENNESSEE SOUTH CAROLINA at Georgia at Auburn ALABAMA at Vanderbilt at LSU GEORGIA ARKANSAS OLE MISS	11/06/07 11/07/07 11/21/07 11/24/07 11/27/07 12/01/07 12/15/07 12/15/07 12/18/07 12/22/07 12/29/07 12/31/07 01/05/08 01/12/08 01/12/08 01/15/08 01/19/08 01/22/08 02/02/08 02/02/08 02/06/08 02/09/08 02/12/08 02/16/08 02/19/08 02/19/08 02/23/08 02/27/08	67-40 68-84 80-54 83-35 62-52 77-86 51-70 76-79 69-83 69-47 72-81 92-49 75-89 70-81 72-66 78-70 63-58 66-63 62-52 52-93 61-55 63-58 58-54	W L L W W W W W W W W W W W W W W W W W	STEVENSON	MEEKS, JOD 5- 3- 1 9- 2- 1 DNP DNP DNP DNP DNP DNP 21- 5- 1 DNP 2- 2- 0 21- 4- 3 7- 1- 2 DNP DNP 5- 4- 1 8- 0- 2 13- 5- 3 DNP	WILLIAMS,	PERRY, DWI 0- 0- 0 DNP 2- 0- 0 DNP	CRAWFORD, 20- 2- 1 4- 1- 2 22- 7- 4 32- 6- 1 11- 6- 0 21- 3- 2 10- 2- 2 16- 4- 3 28- 6- 4 5- 1- 5 10- 0- 3 11- 1- 1 19- 8- 3 17- 4- 3 20- 5- 5 16- 2- 4 10- 3- 2 DNP 26- 5- 1 20- 5- 2 13- 3- 2 11- 3- 0 21- 2- 2 23- 5- 2 18- 3- 0 15- 4- 4	HARRIS,RA DNP DNP DNP DNP 4- 3- 1 0- 0- 0 5- 8- 2 2- 2- 1 4- 4- 0 8-10- 2 6- 2- 2 3- 1- 0 8- 4- 0 4- 5- 0 1- 1 1- 3- 1 0- 1- 1 1- 3- 1 0- 1- 2 9- 3- 0 9- 4- 2 4- 5- 5 0- 1- 0	COURY, MAR 13-10- 3 2- 4- 0 2- 0- 0 2- 1- 2 0- 2- 0 0- 4- 0 2- 3- 0 4- 2- 3 2- 4- 2 0- 0- 0 6- 4- 0 4- 2- 0 0- 0- 1 9- 5- 1 3- 3- 1 4- 1- 1 0- 2- 0 0- 0- 0 3- 0- 1 0- 1- 1 0- 1- 0 1- 1- 1 0- 0- 0 0- 0- 0	CARTER, JA 0- 0- 0 DNP 0- 0- 0 DNP 0- 0- 0 DNP 0- 0- 0 DNP 6- 4- 0 2- 2- 1 DNP 0- 2- 1 DNP	PATTERSON
CENTRAL ARKANSAS GARDNER-WEBB LIBERTY TEXAS SOUTHERN STONY BROOK NORTH CAROLINA at Indiana vs UAB at Houston TENNESSEE TECH SAN DIEGO FLA INTERNATIONAL LOUISVILLE VANDERBILT at Mississippi State at Florida TENNESSEE SOUTH CAROLINA at Georgia at Auburn ALABAMA at Vanderbilt at LSU GEORGIA ARKANSAS OLE MISS at Tennessee	11/06/07 11/07/07 11/21/07 11/24/07 11/27/07 12/01/07 12/15/07 12/15/07 12/15/07 12/22/07 12/29/07 12/29/07 12/31/07 01/05/08 01/12/08 01/12/08 01/15/08 01/12/08 01/22/08 01/26/08 02/02/08 02/06/08 02/06/08 02/12/08 02/16/08 02/19/08 02/23/08 02/27/08 03/02/08	67-40 68-84 80-54 83-35 62-52 77-86 51-70 76-79 69-83 69-47 72-81 92-49 75-89 79-73 64-66 78-70 63-58 66-63 62-52 52-93 67-63 61-55 63-58 58-54 60-63	W W W W W W W W W W W W W W W W W W W	STEVENSON	MEEKS, JOD 5- 3- 1 9- 2- 1 DNP DNP DNP DNP DNP DNP 21- 5- 1 DNP 2- 2- 0 21- 4- 3 7- 1- 2 DNP DNP 5- 4- 1 8- 0- 2 13- 5- 3 DNP	WILLIAMS,	PERRY, DWI 0- 0- 0 DNP 0- 0- 0 DNP DNP 0- 0- 0 DNP 0- 0- 0 DNP 0- 0- 0 DNP 2- 0- 0 DNP	CRAWFORD, 20- 2- 1 4- 1- 2 22- 7- 4 32- 6- 1 11- 6- 0 21- 3- 2 10- 2- 2 16- 4- 3 28- 6- 4 5- 1- 5 10- 0- 3 11- 1- 1 19- 8- 3 17- 4- 3 20- 5- 5 16- 2- 4 10- 3- 2 DNP 26- 5- 1 20- 5- 2 13- 3- 2 11- 3- 0 21- 2- 2 23- 5- 2 18- 3- 0 15- 4- 4 9- 2- 0	HARRIS,RA DNP DNP DNP DNP 4- 3- 1 0- 0- 0 5- 8- 2 2- 2- 1 4- 4- 0 8-10- 2 6- 2- 2 3- 1- 0 8- 4- 0 4- 5- 0 4- 5- 0 1- 1 1- 3- 1 0- 1- 2 9- 3- 0 9- 4- 2 4- 5- 5 0- 1- 0 0- 1- 0 0- 1- 0 0- 1- 0 0- 4- 1 3- 4- 0 12- 5- 1	COURY, MAR 13-10- 3 2- 4- 0 2- 0- 0 2- 1- 2 0- 2- 0 0- 4- 0 2- 3- 0 4- 2- 3 2- 4- 2 0- 0- 0 6- 4- 0 4- 2- 0 0- 0- 1 3- 3- 1 4- 1- 1 0- 2- 0 0- 0- 0 3- 0- 1 0- 1- 1 0- 1- 1 0- 0- 0 0- 0- 0 0- 0- 0 0- 0- 0 0- 0- 0	CARTER, JA 0- 0- 0 DNP 0- 0- 0 DNP 0- 0- 0 DNP 0- 0- 0 DNP 6- 4- 0 2- 2- 1 DNP 0- 2- 1 DNP	PATTERSON
CENTRAL ARKANSAS GARDNER-WEBB LIBERTY TEXAS SOUTHERN STONY BROOK NORTH CAROLINA at Indiana vs UAB at Houston TENNESSEE TECH SAN DIEGO FLA INTERNATIONAL LOUISVILLE VANDERBILT at Mississippi State at Florida TENNESSEE SOUTH CAROLINA at Georgia at Auburn ALABAMA at Vanderbilt at LSU GEORGIA ARKANSAS OLE MISS at Tennessee at South Carolina	11/06/07 11/07/07 11/21/07 11/24/07 11/27/07 12/01/07 12/01/07 12/15/07 12/15/07 12/15/07 12/22/07 12/29/07 12/31/07 01/05/08 01/12/08 01/12/08 01/15/08 01/12/08 01/26/08 02/02/08 02/06/08 02/06/08 02/12/08 02/12/08 02/12/08 02/19/08 02/19/08 02/23/08 03/02/08 03/05/08	67-40 68-84 80-54 83-35 62-52 77-86 51-70 76-79 69-83 69-47 72-81 92-49 75-89 79-73 64-65 78-70 63-58 66-63 62-52 52-93 67-65 63-58 63-58 63-58 63-58 63-58 63-58 63-58 63-58	W W W W W W W W W W W W W W W W W W W	STEVENSON	MEEKS, JOD 5- 3- 1 9- 2- 1 DNP DNP DNP DNP DNP DNP 21- 5- 1 DNP 2- 2- 0 21- 4- 3 7- 1- 2 DNP DNP DNP DNP DNP DNP DNP DNP C- 2- 0 6- 1- 2 DNP	WILLIAMS,	PERRY, DWI 0- 0- 0 DNP 0- 0- 0 DNP DNP 0- 0- 0 DNP 0- 0- 0 DNP 0- 0- 0 DNP 0- 0- 0 DNP	CRAWFORD, 20- 2- 1 4- 1- 2 22- 7- 4 32- 6- 1 11- 6- 0 21- 3- 2 10- 2- 2 16- 4- 3 28- 6- 4 5- 1- 5 10- 0- 3 11- 1- 1 19- 8- 3 17- 4- 3 20- 5- 5 16- 2- 4 10- 3- 2 DNP 26- 5- 1 20- 5- 2 13- 3- 2 11- 3- 0 21- 2- 2 23- 5- 2 18- 3- 0 15- 4- 4 9- 2- 0 35- 3- 1	HARRIS,RA DNP DNP DNP DNP 4-3-1 0-0-0 5-8-2 2-2-1 4-4-0 8-10-2 6-2-2 3-1-0 8-4-0 4-5-0 2-4-1 0-1-1 1-3-1 0-1-2 9-3-0 9-4-2 4-5-5 0-1-0 0-1-0 6-4-4 0-4-1 3-4-6 12-5-1 6-4-2	COURY, MAR 13-10- 3 2- 4- 0 2- 0- 0 2- 1- 2 0- 2- 0 0- 4- 0 2- 3- 0 4- 2- 3 2- 4- 2 0- 0- 0 6- 4- 2- 0 0- 0- 1 9- 5- 1 3- 3- 1 4- 1- 1 0- 2- 0 0- 0- 0 0- 2- 1 0- 0- 0 3- 0- 1 0- 1- 1 0- 1- 0 1- 1- 0 1- 1- 0 0- 0- 0 0- 0- 0 0- 0- 0 0- 0- 0 0- 0- 0 0- 0- 0 0- 0- 0 0- 0- 0 0- 0- 0 0- 0- 0 0- 0- 0 0- 0- 0 0- 0- 0 0- 0- 0	CARTER, JA 0- 0- 0 DNP 0- 0- 0 DNP DNP 0- 0- 0 DNP 6- 4- 0 2- 2- 1 DNP	PATTERSON
CENTRAL ARKANSAS GARDNER-WEBB LIBERTY TEXAS SOUTHERN STONY BROOK NORTH CAROLINA at Indiana vs UAB at Houston TENNESSEE TECH SAN DIEGO FLA INTERNATIONAL LOUISVILLE VANDERBILT at Mississippi State at Florida TENNESSEE SOUTH CAROLINA at Georgia at Auburn ALABAMA at Vanderbilt at LSU GEORGIA ARKANSAS OLE MISS at Tennessee	11/06/07 11/07/07 11/21/07 11/24/07 11/27/07 12/01/07 12/15/07 12/15/07 12/15/07 12/22/07 12/29/07 12/29/07 12/31/07 01/05/08 01/12/08 01/12/08 01/15/08 01/12/08 01/22/08 01/26/08 02/02/08 02/06/08 02/06/08 02/12/08 02/16/08 02/19/08 02/23/08 02/27/08 03/02/08	67-40 68-84 80-54 83-35 62-52 77-86 51-70 76-79 69-83 69-47 72-81 92-49 75-89 79-73 64-66 78-70 63-58 66-63 62-52 52-93 67-63 61-55 63-58 58-54 60-63	W L W W W W W W W W W W W W W W W W W W	STEVENSON	MEEKS, JOD 5- 3- 1 9- 2- 1 DNP DNP DNP DNP DNP DNP 21- 5- 1 DNP 2- 2- 0 21- 4- 3 7- 1- 2 DNP DNP 5- 4- 1 8- 0- 2 13- 5- 3 DNP	WILLIAMS,	PERRY, DWI 0- 0- 0 DNP 0- 0- 0 DNP DNP 0- 0- 0 DNP 0- 0- 0 DNP 0- 0- 0 DNP 2- 0- 0 DNP	CRAWFORD, 20- 2- 1 4- 1- 2 22- 7- 4 32- 6- 1 11- 6- 0 21- 3- 2 10- 2- 2 16- 4- 3 28- 6- 4 5- 1- 5 10- 0- 3 11- 1- 1 19- 8- 3 17- 4- 3 20- 5- 5 16- 2- 4 10- 3- 2 DNP 26- 5- 1 20- 5- 2 13- 3- 2 11- 3- 0 21- 2- 2 23- 5- 2 18- 3- 0 15- 4- 4 9- 2- 0	HARRIS,RA DNP DNP DNP DNP 4- 3- 1 0- 0- 0 5- 8- 2 2- 2- 1 4- 4- 0 8-10- 2 6- 2- 2 3- 1- 0 8- 4- 0 4- 5- 0 4- 5- 0 1- 1 1- 3- 1 0- 1- 2 9- 3- 0 9- 4- 2 4- 5- 5 0- 1- 0 0- 1- 0 0- 1- 0 0- 1- 0 0- 4- 1 3- 4- 0 12- 5- 1	COURY, MAR 13-10- 3 2- 4- 0 2- 0- 0 2- 1- 2 0- 2- 0 0- 4- 0 2- 3- 0 4- 2- 3 2- 4- 2 0- 0- 0 6- 4- 0 4- 2- 0 0- 0- 1 3- 3- 1 4- 1- 1 0- 2- 0 0- 0- 0 3- 0- 1 0- 1- 1 0- 1- 1 0- 0- 0 0- 0- 0 0- 0- 0 0- 0- 0 0- 0- 0	CARTER, JA 0- 0- 0 DNP 0- 0- 0 DNP 0- 0- 0 DNP 0- 0- 0 DNP 6- 4- 0 2- 2- 1 DNP 0- 2- 1 DNP	PATTERSON

Kentucky - TEAM GAME HIGHS

DOTAMA	0.0		 FI.3. Technological (10/21/07)
POINTS	92 83		FLA International (12/31/07) Texas Southern (11/24/07)
	80		Liberty (11/21/07)
	79		Vanderbilt (01/12/08)
	7 <i>9</i> 78		South Carolina (01/26/08)
FIELD GOALS MADE	33		Texas Southern (11/24/07)
FIELD GOALS MADE	29		Liberty (11/21/07)
FIELD GOAL ATTEMPTS	62		Gardner-Webb (11/07/07)
FIELD GOAL ATTEMPTS	60		Mississippi State (01/15/08)
FIELD GOAL PERCENTAGE		(26-39)	Auburn (02/06/08)
FIEDD GOAD FERCENTAGE		•	Texas Southern (11/24/07)
3 PT FIELD GOALS MADE	12	(33-34)	UAB (12/15/07)
5 FI FIELD GOALS MADE	11		FLA International (12/31/07)
3 PT FG ATTEMPTS	25		UAB (12/15/07)
J FI FG AIIEMFIB	23		Florida (01/19/08)
3 PT FG PERCENTAGE	_	(8-13)	South Carolina (01/26/08)
J FI FG FERCENTAGE		-	Auburn (02/06/08)
FREE THROWS MADE	31	(0-10)	FLA International (12/31/07)
FREE THROWS FIADE	24		Tennessee (01/22/08)
	24		Vanderbilt (01/12/08)
FREE THROW ATTEMPTS	40		FLA International (12/31/07)
	36		Vanderbilt (01/12/08)
FREE THROW PERCENTAGE		(8-8)	UAB (12/15/07)
		-	Mississippi State (01/15/08)
REBOUNDS	46	(,	Tennessee Tech (12/22/07)
	45		Vanderbilt (01/12/08)
ASSISTS	21		Texas Southern (11/24/07)
	20		 UAB (12/15/07)
STEALS	12		Vanderbilt (01/12/08)
	11		Stony Brook (11/27/07)
BLOCKED SHOTS	11		Ole Miss (02/27/08)
	9		Tennessee (01/22/08)
TURNOVERS	24		Auburn (02/06/08)
	23		Vanderbilt (01/12/08)
	23		Stony Brook (11/27/07)
FOULS	31		Louisville (01/05/08)
	29		Florida (01/19/08)

POINTS	93		at	Vanderbilt (02/12/08)
	89			Louisville (01/05/08)
	86			North Carolina (12/01/07)
	84			Gardner-Webb (11/07/07)
	83			Houston (12/18/07)
FIELD GOALS MADE	31			Vanderbilt (02/12/08)
	28			South Carolina (01/26/08)
	28			UAB (12/15/07)
FIELD GOAL ATTEMPTS	65		vs	Georgia (02/19/08)
	65		vs	South Carolina (01/26/08)
FIELD GOAL PERCENTAGE	.554	(31-56)	at	Vanderbilt (02/12/08)
	.531	(26-49)	vs	Gardner-Webb (11/07/07)
3 PT FIELD GOALS MADE	12		vs	South Carolina (01/26/08)
	11		at	Houston (12/18/07)
3 PT FG ATTEMPTS	30		vs	South Carolina (01/26/08)
	29		at	Houston (12/18/07)
3 PT FG PERCENTAGE	.563	(9-16)	vs	San Diego (12/29/07)
	.500	(7-14)	vs	North Carolina (12/01/07)
	.500	(5-10)	at	Florida (01/19/08)
FREE THROWS MADE	33		vs	Louisville (01/05/08)
	32		vs	San Diego (12/29/07)
FREE THROW ATTEMPTS	46		vs	Louisville (01/05/08)
	40		at	Florida (01/19/08)
FREE THROW PERCENTAGE	.889	(32-36)	vs	San Diego (12/29/07)
	.833	(10-12)	at	Georgia (02/02/08)
REBOUNDS	42			Ole Miss (02/27/08)
	42			North Carolina (12/01/07)
ASSISTS	20		at	Vanderbilt (02/12/08)
	20			UAB (12/15/07)
STEALS	15			Auburn (02/06/08)
	12			North Carolina (12/01/07)
BLOCKED SHOTS	15			Mississippi State (01/15/08)
	7			Louisville (01/05/08)
TURNOVERS	23			Texas Southern (11/24/07)
	22			Vanderbilt (01/12/08)
FOULS	27			FLA International (12/31/07)
	25			Vanderbilt (01/12/08)
	25		vs	Louisville (01/05/08)

Kentucky - GAME LOWS

52
58
Tennessee (03/02/08) ### FIELD GOALS MADE
FIELD GOALS MADE
17
FIELD GOAL ATTEMPTS
39 vs Alabama (02/09/08) 39 at South Carolina (03/05/08) FIELD GOAL PERCENTAGE327 (17-52) at Vanderbilt (02/12/08) .353 (18-51) vs Georgia (03/15/08) 3 PT FIELD GOALS MADE 1 vs Stony Brook (11/27/07) 1 at Vanderbilt (02/12/08) 3 PT FG ATTEMPTS 9 vs Arkansas (02/23/08) 10 vs Central Arkansas (11/06/07) 10 vs Stony Brook (11/27/07)
39 at South Carolina (03/05/08) FIELD GOAL PERCENTAGE 327 (17-52) at Vanderbilt (02/12/08) .353 (18-51) vs Georgia (03/15/08) 3 PT FIELD GOALS MADE 1 vs Stony Brook (11/27/07)
FIELD GOAL PERCENTAGE 327 (17-52) at Vanderbilt (02/12/08) .353 (18-51) vs Georgia (03/15/08) 3 PT FIELD GOALS MADE 1 vs Stony Brook (11/27/07) 1 at Vanderbilt (02/12/08) 3 PT FG ATTEMPTS 9 vs Arkansas (02/23/08) 10 vs Central Arkansas (11/06/07) 10 vs Stony Brook (11/27/07)
.353 (18-51) vs Georgia (03/15/08) 3 PT FIELD GOALS MADE 1 vs Stony Brook (11/27/07) 1 at Vanderbilt (02/12/08) 3 PT FG ATTEMPTS 9 vs Arkansas (02/23/08) 10 vs Central Arkansas (11/06/07) 10 vs Stony Brook (11/27/07)
3 PT FIELD GOALS MADE 1 vs Stony Brook (11/27/07) 1 at Vanderbilt (02/12/08) 3 PT FG ATTEMPTS 9 vs Arkansas (02/23/08) 10 vs Central Arkansas (11/06/07) 10 vs Stony Brook (11/27/07)
1 at Vanderbilt (02/12/08) 3 PT FG ATTEMPTS 9 vs Arkansas (02/23/08) 10 vs Central Arkansas (11/06/07) 10 vs Stony Brook (11/27/07)
3 PT FG ATTEMPTS 9 vs Arkansas (02/23/08) 10 vs Central Arkansas (11/06/07) 10 vs Stony Brook (11/27/07)
10 vs Central Arkansas (11/06/07) 10 vs Stony Brook (11/27/07)
10 vs Stony Brook (11/27/07)
10 at Auburn (02/06/08)
10 at Vanderbilt (02/12/08)
3 PT FG PERCENTAGE
.100 (1-10) at Vanderbilt (02/12/08)
FREE THROWS MADE 7 vs Texas Southern (11/24/07)
8 vs UAB (12/15/07)
8 at Auburn (02/06/08)
8 at LSU (02/16/08)
FREE THROW ATTEMPTS 8 vs UAB (12/15/07)
10 at LSU (02/16/08)
FREE THROW PERCENTAGE450 (9-20) vs Florida (03/09/08)
.529 (9-17) at Georgia (02/02/08)
REBOUNDS 23 vs Florida (03/09/08)
25 vs San Diego (12/29/07)
ASSISTS 5 at Vanderbilt (02/12/08)
7 vs Arkansas (02/23/08)
STEALS 2 at Houston (12/18/07)
3 vs Tennessee (01/22/08)
3 at LSU (02/16/08)
3 vs Georgia (02/19/08)
BLOCKED SHOTS 0 vs Arkansas (02/23/08)
2 at Indiana (12/08/07)
2 vs Louisville (01/05/08)
2 at Florida (01/19/08)
TURNOVERS 8 at Georgia (02/02/08)
8 vs Georgia (02/19/08)
FOULS
10 vs Arkansas (02/23/08)

Opponent - GAME LOWS

POINTS	35		vs	Texas Southern (11/24/07)
TOTAL	40			Central Arkansas (11/06/07)
	47			Tennessee Tech (12/22/07)
	49			FLA International (12/31/07)
	52			Stony Brook (11/27/07)
	52			Alabama (02/09/08)
FIELD GOALS MADE	10			Central Arkansas (11/06/07)
TILLD COALD PADE	10			Texas Southern (11/24/07)
FIELD GOAL ATTEMPTS	47			Indiana (12/08/07)
TILLE COME ATTEM TO	48			Texas Southern (11/24/07)
	48			San Diego (12/29/07)
	48			Arkansas (02/23/08)
FIELD GOAL PERCENTAGE		(10-50)		Central Arkansas (11/06/07)
TIDD COMPTENCENTACE				Texas Southern (11/24/07)
3 PT FIELD GOALS MADE	2	(10 10)		Texas Southern (11/24/07)
3 II IIIID GOMID MADI	3			Central Arkansas (11/06/07)
	3			Stony Brook (11/27/07)
	3			FLA International (12/31/07)
	3			Tennessee (03/02/08)
3 PT FG ATTEMPTS	7			Stony Brook (11/27/07)
	9			Indiana (12/08/07)
3 PT FG PERCENTAGE	_	(2-20)		Texas Southern (11/24/07)
5 11 16 12NG2N111G2VVVVVV				Central Arkansas (11/06/07)
FREE THROWS MADE	2	(3 ==)		South Carolina (01/26/08)
	6			Georgia (02/19/08)
FREE THROW ATTEMPTS	3			South Carolina (01/26/08)
	8			Georgia (02/19/08)
FREE THROW PERCENTAGE	_	(17-33)		Mississippi State (01/15/08)
				Stony Brook (11/27/07)
REBOUNDS	20			Auburn (02/06/08)
	23			UAB (12/15/07)
	23			Vanderbilt (01/12/08)
	23			Arkansas (02/23/08)
ASSISTS	4			Texas Southern (11/24/07)
	5			Central Arkansas (11/06/07)
	5			Stony Brook (11/27/07)
STEALS	1			Georgia (02/19/08)
	2		at	Mississippi State (01/15/08)
BLOCKED SHOTS	0			Texas Southern (11/24/07)
	0			Stony Brook (11/27/07)
TURNOVERS	6			Vanderbilt (02/12/08)
	7			Georgia (02/02/08)
FOULS	13			Texas Southern (11/24/07)
	13		vs	UAB (12/15/07)
	13			Mississippi State (01/15/08)

Kentucky - INDIVIDUAL GAME HIGHS

		· - · - · · · · · · · · · · · · ·
POINTS	35	Crawford, Joe at South Carolina (03/05/08)
	32	Crawford, Joe vs Texas Southern (11/24/07)
	28	Crawford, Joe at Houston (12/18/07)
	27	Bradley, Ramel vs Louisville (01/05/08)
	26	Crawford, Joe at Georgia (02/02/08)
	26	Bradley, Ramel vs South Carolina (01/26/08)
FIELD GOALS MADE	12	Crawford, Joe vs Texas Southern (11/24/07)
	11	Patterson, Patrick vs Tennessee Tech (12/22/07)
FIELD GOAL ATT	19	Crawford, Joe vs Georgia (03/15/08)
	19	Crawford, Joe at South Carolina (03/05/08)
	19	Bradley, Ramel at Vanderbilt (02/12/08)
	19	Crawford, Joe at Mississippi State (01/15/08)
FG PCT (min 5 made)		Stevenson, Perry vs Florida (03/09/08)
•		Jasper, Derrick vs Florida (03/09/08)
3 PT FG MADE	5	Crawford, Joe at Georgia (02/02/08)
	5	Bradley, Ramel vs South Carolina (01/26/08)
	5	Meeks, Jodie vs FLA International (12/31/07)
	5	Bradley, Ramel vs UAB (12/15/07)
	5	Bradley, Ramel vs Texas Southern (11/24/07)
3 PT FG ATTEMPTS	10	Bradley, Ramel at Mississippi State (01/15/08)
	10	Bradley, Ramel vs UAB (12/15/07)
3-PT FG PCT (min 2 made)		Bradley, Ramel vs South Carolina (01/26/08)
		Jasper, Derrick vs Florida (03/09/08)
		Harris, Ramon vs Florida (03/09/08)
		Porter, Michael at Houston (12/18/07)
FREE THROWS MADE	14	Bradley, Ramel vs Gardner-Webb (11/07/07)
	11	Crawford, Joe at South Carolina (03/05/08)
FREE THROW ATT	14	Bradley, Ramel vs Gardner-Webb (11/07/07)
TIT DOM (13	Patterson, Patrick vs Vanderbilt (01/12/08)
FT PCT (min 3 made)		Bradley, Ramel vs Gardner-Webb (11/07/07)
		Bradley, Ramel vs Tennessee (01/22/08)
		Bradley, Ramel at Mississippi State (01/15/08)
		Stevenson, Perry vs South Carolina (01/26/08)
		Meeks, Jodie vs FLA International (12/31/07)
		Bradley, Ramel vs San Diego (12/29/07)
		Patterson, Patrick vs San Diego (12/29/07) Crawford, Joe at Florida (01/19/08)
		Crawford, Joe vs Central Arkansas (11/06/07)
		Patterson, Patrick vs Georgia (02/19/08)
		Bradley, Ramel at LSU (02/16/08)
		Bradley, Ramel at Vanderbilt (02/12/08)
		Bradley, Ramel at Florida (01/19/08)
		Meeks, Jodie vs Louisville (01/05/08)
		Stevenson, Perry at Indiana (12/08/07)
		Crawford, Joe vs Texas Southern (11/24/07)
		Bradley, Ramel vs Liberty (11/21/07)
		Harris, Ramon at Tennessee (03/02/08)
REBOUNDS	15	Patterson, Patrick vs Tennessee Tech (12/22/07)
MEDOURDS	14	Stevenson, Perry at Tennessee (03/02/08)
ASSISTS	9	Bradley, Ramel vs Texas Southern (11/24/07)
MDDIDID	8	Jasper, Derrick at Tennessee (03/02/08)
STEALS	5	Stevenson, Perry vs Vanderbilt (01/12/08)
OTHUMB	5	Patterson, Patrick vs Texas Southern (11/24/07)
	5	raccerson, raction vs texas southern (11/24/0/)

BLOCKED SHOTS	6	Stevenson, Perry vs Ole Miss (02/27/08)
	5	Stevenson, Perry vs Florida (03/09/08)
	5	Stevenson, Perry vs Tennessee (01/22/08)
TURNOVERS	7	Crawford, Joe vs Louisville (01/05/08)
	6	Crawford, Joe at Auburn (02/06/08)
	6	Bradley, Ramel vs Vanderbilt (01/12/08)
	6	Patterson, Patrick vs Louisville (01/05/08)
	6	Porter, Michael at Houston (12/18/07)
FOULS	5	Harris, Ramon vs Florida (03/09/08)
	5	Stevenson, Perry at Vanderbilt (02/12/08)
	5	Stevenson, Perry at Auburn (02/06/08)
	5	Patterson, Patrick at Florida (01/19/08)
	5	Stevenson, Perry at Florida (01/19/08)
	5	Meeks, Jodie at Florida (01/19/08)
	5	Stevenson, Perry at Mississippi State (01/15/08)
	5	Patterson, Patrick vs Louisville (01/05/08)
	5	Crawford, Joe vs San Diego (12/29/07)
	5	Porter, Michael at Houston (12/18/07)
	5	Patterson, Patrick vs UAB (12/15/07)
	5	Porter, Michael at Indiana (12/08/07)
	5	Bradley, Ramel at Indiana (12/08/07)
	5	Patterson, Patrick vs North Carolina (12/01/07)
	5	Stevenson, Perry vs North Carolina (12/01/07)
	5	Porter, Michael vs Gardner-Webb (11/07/07)

OPPONENT INDIVIDUAL GAME HIGHS

POINTS	33	Vaden, Robert vs UAB (12/15/07)
101M15	27	Johnson, Brandon vs San Diego (12/29/07)
	26	Weems, Sonny vs Arkansas (02/23/08)
	25	Warren, Chris vs Ole Miss (02/27/08)
	24	Randolph, Anthony at LSU (02/16/08)
	24	Downey, Devan vs South Carolina (01/26/08)
	24	Calathes, Nick at Florida (01/19/08)
	24	Gordon, Jamont at Mississippi State (01/15/08)
FIELD GOALS MADE	10	Weems, Sonny vs Arkansas (02/23/08)
	10	Downey, Devan vs South Carolina (01/26/08)
	10	Vaden, Robert vs UAB (12/15/07)
	10	Beauford, Mitchell vs Stony Brook (11/27/07)
FIELD GOAL ATT	22	Beauford, Mitchell vs Stony Brook (11/27/07)
	21	Warren, Chris vs Ole Miss (02/27/08)
FG PCT (min 5 made)	1.000 (5-5)	Ginty, Devin vs San Diego (12/29/07)
	.800 (8-10)	Foster, Shan at Vanderbilt (02/12/08)
3 PT FG MADE	7	Vaden, Robert vs UAB (12/15/07)
	5	Warren, Chris vs Ole Miss (02/27/08)
	5	Lofton, Chris vs Tennessee (01/22/08)
	5	Gordon, Jamont at Mississippi State (01/15/08)
3 PT FG ATTEMPTS	12	Warren, Chris vs Ole Miss (02/27/08)
	11	Vaden, Robert vs UAB (12/15/07)
3-PT FG PCT (min 2 made)		Ginty, Devin vs San Diego (12/29/07)
		Ervin, Gary vs Arkansas (02/23/08)
FREE THROWS MADE	13	Calathes, Nick at Florida (01/19/08)
	10	Johnson, Brandon vs San Diego (12/29/07)
	10	Hansbrough, Tyler vs North Carolina (12/01/07)
FREE THROW ATT	17	Calathes, Nick at Florida (01/19/08)
	12	Johnson, Brandon vs San Diego (12/29/07)
	12	Hansbrough, Tyler vs North Carolina (12/01/07)
FT PCT (min 3 made)		Jackson, DeJon vs San Diego (12/29/07)
		DOWELL, Dion at Houston (12/18/07)
		Vaden, Robert vs UAB (12/15/07)
		Butler, Corey vs Georgia (03/15/08)
		Townes, Darian vs Arkansas (02/23/08)
		Riley, Mykal vs Alabama (02/09/08) Robertson, Quantez at Auburn (02/06/08)
		Ginty, Devin vs San Diego (12/29/07)
		White, D.J. at Indiana (12/08/07)
		Ellington, Wayne vs North Carolina (12/01/07)
		Neto, Emanuel vs Stony Brook (11/27/07)
		Norwood, Sollie vs Texas Southern (11/24/07)
		Smith, Tyler at Tennessee (03/02/08)
		Woodbury, Terrance at Georgia (02/02/08)
		Lofton, Chris vs Tennessee (01/22/08)
		LEWIS, KELVIN at Houston (12/18/07)
		Nevels, Durrell vs Central Arkansas (11/06/07)
REBOUNDS	15	Curtis, Dwayne vs Ole Miss (02/27/08)
	14	Randolph, Anthony at LSU (02/16/08)
ASSISTS	9	Bannister, TeeJay vs Liberty (11/21/07)
	8	Calathes, Nick at Florida (01/19/08)
	8	SMITH, Lanny at Houston (12/18/07)
	8	Johnson, Aaron vs UAB (12/15/07)
STEALS	5	Reed, DeWayne at Auburn (02/06/08)
	4	Randolph, Anthony at LSU (02/16/08)

	4	Robertson, Quantez at Auburn (02/06/08)
	4	MALONE, Marcus at Houston (12/18/07)
	4	Vaden, Robert vs UAB (12/15/07)
BLOCKED SHOTS	10	Varnado, Jarvis at Mississippi State (01/15/08)
	5	Ogilvy, A.J. vs Vanderbilt (01/12/08)
TURNOVERS	7	Neltner, Ross vs Vanderbilt (01/12/08)
	7	Johnson, Brandon vs San Diego (12/29/07)
	7	Lucas, Ricky vs Stony Brook (11/27/07)
	7	Pillow, Marcus vs Central Arkansas (11/06/07)
FOULS	5	Gaines, Sundiata vs Georgia (03/15/08)
	5	Downey, Devan at South Carolina (03/05/08)
	5	Tolbert, Frank at Auburn (02/06/08)
	5	Werner, Dan at Florida (01/19/08)
	5	Neltner, Ross vs Vanderbilt (01/12/08)
	5	Palacios, Juan vs Louisville (01/05/08)
	5	Caracter, Derrick vs Louisville (01/05/08)
	5	Russell, Tremayne vs FLA International (12/31/07)
	5	Galindo, Alex vs FLA International (12/31/07)
	5	Ellis, Jamarcus at Indiana (12/08/07)
	5	Porter, Rell vs Liberty (11/21/07)
	5	Linn, Aaron vs Gardner-Webb (11/07/07)

THE GREATEST TRADITION IN THE HISTORY OF COLLEGE BASKETBALL





UK PLAYER CAREER
NCAA STATISTICS



KENTUCKY BASKETBALL

KENTUCKY CAREER NCAA TOURNAMENT STATS

THROUGH 2007 NCAA TOURNAMENT

3 - RAMEL BRADLEY • SENIOR • NEW YORK, N.Y.

	•	E0/E04	ВОТ	007/0074	ВОТ	/	ВОТ	0.0				´~=		-	D. 17		DTO
	Орр.	FG/FGA	PCI	3PT/3PTA	PCT	FT/FTA	PCT	OR	DR	TR	AS	ST	TO	PF	BLK	MIN	PTS
2005	EKU	0-1	.000	0-0	.000	0-0	.000	0	1	1	0	0	0	0	0	3	0
	Cincinnati	0-0	.000	0-0	.000	0-0	.000	0	0	0	0	0	1	0	0	2	0
	Utah	3-4	.750	0-1	.000	0-0	.000	0	1	1	2	0	0	2	0	14	6
	Michigan State	e 1-5	.200	0-2	.000	4-4	1.000	1	2	3	3	0	2	2	0	18	6
2006	UAB	3-9	.333	0-6	.000	2-2	1.000	1	1	2	2	0	1	1	1	21	8
	Connecticut	0-4	.000	0-2	.000	0-0	.000	0	2	2	1	1	3	0	0	12	0
2007	Villanova	2-5	.400	1-3	.333	6-8	.750	0	4	4	3	2	1	4	0	33	11
	Kansas	1-6	.167	1-5	.200	0-0	.000	2	4	6	9	1	0	4	0	29	3
	TOTALS	10-34	.294	2-19	.105	12-14	.857	4	15	19	20	4	8	13	1	132	34

In 8 Career NCAA Tournament Games: 4.3 ppg, 2.4 rpg, 2.5 apg

42 — MARK COURY • SOPHOMORE • WEST BLOOMFIELD, MI

Орр.	FG/FGA	A PCT	3PT/3PTA	PCT	FT/FTA	PCT	OR	DR	TR	AS	ST	TO	PF	BLK	MIN	PTS	
2007 Kansas	0-0	.000	0-0	.000	0-0	.000	0	0	0	0	0	0	0	0	0+	0	
TOTALS	0-0	000	0-0	000	0-0	000	0	0	0	0	0	0	0	0	0+	0	•

In 1 Career NCAA Tournament Game: 0.0 ppg, 0.0 rpg, 0.0 apg

32 — JOE CRAWFORD • SENIOR • DETROIT, MI

Орр.	FG/FGA	PCT	3PT/3PTA	PCT	FT/FTA	PCT	OR	DR	TR	AS	ST	TO	PF	BLK	MIN	PTS
EKU	0-2	.000	0-2	.000	0-0	.000	1	3	4	1	0	0	1	0	16	0
Cincinnati	0-0	.000	0-0	.000	0-0	.000	0	0	0	0	0	2	0	0	4	0
Utah	3-4	.750	1-2	.500	0-0	.000	1	2	3	0	0	0	1	0	11	7
Michigan Stat	e 2-8	.250	0-2	.000	1-1	1.000	3	1	4	0	1	0	1	0	17	5
UAB	1-8	.125	0-3	.000	1-2	.500	3	1	4	1	0	0	1	0	21	3
Connecticut	0-3	.000	0-2	.000	0-0	.000	0	1	1	1	0	1	3	0	13	0
Villanova	4-12	.333	1-4	.250	1-2	.500	3	0	3	1	0	3	1	0	36	10
Kansas	4-12	.333	2-7	.286	2-3	.667	2	1	3	4	2	2	4	0	36	12
TOTALS	14-49	.286	4-22	.182	5-8	.625	13	9	22	8	3	8	12	0	154	37
	EKU Cincinnati Utah Michigan Stat UAB Connecticut Villanova Kansas	EKU 0-2 Cincinnati 0-0 Utah 3-4 Michigan State 2-8 UAB 1-8 Connecticut 0-3 Villanova 4-12 Kansas 4-12	EKU 0-2 .000 Cincinnati 0-0 .000 Utah 3-4 .750 Michigan State 2-8 .250 UAB 1-8 .125 Connecticut 0-3 .000 Villanova 4-12 .333 Kansas 4-12 .333	EKU 0-2 .000 0-2 Cincinnati 0-0 .000 0-0 Utah 3-4 .750 1-2 Michigan State 2-8 .250 0-2 UAB 1-8 .125 0-3 Connecticut 0-3 .000 0-2 Villanova 4-12 .333 1-4 Kansas 4-12 .333 2-7	EKU 0-2 .000 0-2 .000 Cincinnati 0-0 .000 0-0 .000 Utah 3-4 .750 1-2 .500 Michigan State 2-8 .250 0-2 .000 UAB 1-8 .125 0-3 .000 Connecticut 0-3 .000 0-2 .000 Villanova 4-12 .333 1-4 .250 Kansas 4-12 .333 2-7 .286	EKU 0-2 .000 0-2 .000 0-0 Cincinnati 0-0 .000 0-0 .000 0-0 Utah 3-4 .750 1-2 .500 0-0 Michigan State 2-8 .250 0-2 .000 1-1 UAB 1-8 .125 0-3 .000 1-2 Connecticut 0-3 .000 0-2 .000 0-0 Villanova 4-12 .333 1-4 .250 1-2 Kansas 4-12 .333 2-7 .286 2-3	EKU 0-2 .000 0-2 .000 0-0 .000 Cincinnati 0-0 .000 0-0 .000 0-0 .000 Utah 3-4 .750 1-2 .500 0-0 .000 Michigan State 2-8 .250 0-2 .000 1-1 1.000 UAB 1-8 .125 0-3 .000 1-2 .500 Connecticut 0-3 .000 0-2 .000 0-0 .000 Villanova 4-12 .333 1-4 .250 1-2 .500 Kansas 4-12 .333 2-7 .286 2-3 .667	EKU 0-2 .000 0-2 .000 0-0 .000 1 Cincinnati 0-0 .000 0-0 .000 0-0 .000 0 Utah 3-4 .750 1-2 .500 0-0 .000 1 Michigan State 2-8 .250 0-2 .000 1-1 1.000 3 UAB 1-8 .125 0-3 .000 1-2 .500 3 Connecticut 0-3 .000 0-2 .000 0-0 .000 0 Villanova 4-12 .333 1-4 .250 1-2 .500 3 Kansas 4-12 .333 2-7 .286 2-3 .667 2	EKU 0-2 .000 0-2 .000 0-0 .000 1 3 Cincinnati 0-0 .000 0-0 .000 0-0 .000 0 0 0 Utah 3-4 .750 1-2 .500 0-0 .000 1 2 Michigan State 2-8 .250 0-2 .000 1-1 1.000 3 1 UAB 1-8 .125 0-3 .000 1-2 .500 3 1 Connecticut 0-3 .000 0-2 .000 0-0 .000 0 1 Villanova 4-12 .333 1-4 .250 1-2 .500 3 0 Kansas 4-12 .333 2-7 .286 2-3 .667 2 1	EKU 0-2 .000 0-2 .000 0-0 .000 1 3 4 Cincinnati 0-0 .000 0-0 .000 0-0 .000 1 1 1 0 0 0 0 0 0 0 0 0 0 0 0 0 0 0 0	EKU 0-2 .000 0-2 .000 0-0 .000 1 3 4 1 Cincinnati 0-0 .000 0-0 .000 0-0 .000 0 0 0 0 Utah 3-4 .750 1-2 .500 0-0 .000 1 2 3 0 Michigan State 2-8 .250 0-2 .000 1-1 1.000 3 1 4 0 UAB 1-8 .125 0-3 .000 1-2 .500 3 1 4 1 Connecticut 0-3 .000 0-2 .000 0-0 .000 0 1 1 1 Villanova 4-12 .333 1-4 .250 1-2 .500 3 0 3 1 Kansas 4-12 .333 2-7 .286 2-3 .667 2 1 3 4	EKU 0-2 .000 0-2 .000 0-0 .000 1 3 4 1 0 Cincinnati 0-0 .000 0-0 .000 0-0 .000 1 1 1 0 0 0 1 1 1 0 0 0 1 1 1 0 0 0 0 0 0 0	EKU 0-2 .000 0-2 .000 0-0 .000 1 3 4 1 0 0 Cincinnati 0-0 .000 0-0 .000 0-0 .000 1 0 0 0 0 0 1 1 1 0 0 0 0 0 0 0	EKU 0-2 .000 0-2 .000 0-0 .000 1 3 4 1 0 0 1 Cincinnati 0-0 .000 0-0 .000 0-0 .000 0 0 0 0 0 0 0 2 0 Utah 3-4 .750 1-2 .500 0-0 .000 1 2 3 0 0 0 0 0 1 1 0 0 1 1 0 1 0 0 1 0 0 1 0 0 1 1 0 0 0 0 0	EKU 0-2 .000 0-2 .000 0-0 .000 1 3 4 1 0 0 1 0 Cincinnati 0-0 .000 0-0 .000 0-0 .000 1 0 0 1 0 0 1 0 0 1 0 0 0 0 0 0	EKU 0-2 .000 0-2 .000 0-0 .000 1 3 4 1 0 0 1 0 1 0 1 0 0 1 0 1 0 0 1 0 1 0 1 0 1 0 1 0 1 0 1 0 1 0 0 1 0 0 1 0 1 1 0 0 1 0 1 1 0 0 1 1 0

In 8 Career NCAA Tournament Games: 4.6 ppg, 2.8 rpg, 1.0 apg

34 — RAMON HARRIS • SOPHOMORE • ANCHORAGE, AK

Орр.	FG/FGA PCT	3PT/3PTA	PCT	FT/FTA	PCT	OR	DR	TR	AS	ST	TO	PF	BLK	MIN	PTS
2007 Kansas	1-1 1.000	0-0	.000	0-0	.000	0	0	0	0	0	0	0	0	0+	2
TOTALS	1-1 1.000	0-0	.000	0-0	.000	0	0	0	0	0	0	0	0	0+	2

In 1 Career NCAA Tournament Game: 1.0 ppg, 0.0 rpg, 0.0 apg

5 — DERRICK JASPER • SOPHOMORE • PASO ROBLES, CALIF.

Орр.	FG/FGA	PCT	3PT/3PTA	PCT	FT/FTA	PCT	OR	DR	TR	AS	ST	TO	PF	BLK	MIN	PTS
2007 Villanova	0-2	.000	0-1	.000	0-0	.000	0	0	0	1	0	2	1	0	15	0
Kansas	0-1	.000	0-0	.000	0-0	.000	0	3	3	1	0	3	3	0	13	0
TOTALS	0-3	.000	0-1	.000	0-0	.000	0	3	3	2	0	5	4	0	28	0

In 2 Career NCAA Tournament Game: 0.0 ppg, 1.5 rpg, 1.0 apg

23 - JODIE MEEKS • SOPHOMORE • NORCROSS, GA

Орр.	FG/FGA	PCT	3PT/3PTA	PCT	FT/FTA	PCT	OR	DR	TR	AS	ST	TO	PF	BLK	MIN	PTS	
2007 Villanova	3-9	.333	2-8	.250	4-4	1.000	0	5	5	3	0	1	2	0	29	12	
Kansas	3-13	.231	2-6	.333	2-2	1.000	2	2	4	2	1	1	1	0	36	10	_
TOTALS	6-22	.273	4-14	.286	6-6	1.000	2	7	9	5	1	2	3	0	65	22	_

In 2 Career NCAA Tournament Game: 11.0 ppg, 4.5 rpg, 2.5 apg

30 — DWIGHT PERRY • SOPHOMORE • RALEIGH, N.C.

Орр.	FG/FGA	PCT	3PT/3PTA	PCT	FT/FTA	PCT	OR	DR	TR	AS	ST	TO	PF	BLK	MIN	PTS
2007 Kansas	0-0	.000	0-0	.000	0-0	.000	0	0	0	0	0	0	0	0	0+	
TOTALS	0-0	.000	0-0	.000	0-0	.000	0	0	0	0	0	0	0	0	0+	

In 1 Career NCAA Tournament Game: 0.0 ppg, 0.0 rpg, 0.0 apg

13 - MICHAEL PORTER • SOPHOMORE • MODESTO, CA


Орр.	FG/FGA	PCT	3PT/3PTA	PCT	FT/FTA	PCT	OR	DR	TR	AS	ST	TO	PF	BLK	MIN	PTS
2007 Kansas	0-0	.000	0-0	.000	0-0	.000	0	0	0	0	0	0	0	0	0+	0
TOTALS	0-0	.000	0-0	.000	0-0	.000	0	0	0	0	0	0	0	0	0+	0

In 1 Career NCAA Tournament Game: 0.0 ppg, 0.0 rpg, 0.0 apg

21 - PERRY STEVENSON • SOPHOMORE • LAFAYETTE, LA

Орр.	FG/FG	A PCT	3PT/3PTA	PCT	FT/FTA	PCT	OR	DR	TR	AS	ST	TO	PF	BLK	MIN	PTS
2007 Villanova	1-1	1.000	0-0	.000	0-0	.000	0	0	0	0	0	0	1	0	3	2
Kansas	0-0	.000	0-0	.000	0-0	.000	1	0	1	0	0	1	0	0	3	0
TOTALS	1-1	1.000	0-0	.000	0-0	.000	1	0	1	0	0	1	1	0	6	2

In 2 Career NCAA Tournament Game: 1.0 ppg, 0.5 rpg, 0.0 apg



TSEASON GUIDE



2007-08 SEASON IN CLIPS



KENTUCKY BASKETBALL