

# **2011-12 Kentucky Quick Facts**

#### **GENERAL**

OLIVI	
Location	Lexington, Ky.
Enrollment	28,000
Founded	1865
Colors	Blue & White
Nickname	Wildcats
Conference	Southeastern (Eastern Division)
Arena	Rupp Arena (23,500)
Arena Record	445-60, .881 (34 years)
NCAA Championships	7 (1948, '49, '51, '58, '78, '96, '98)
NCAA Runners-up	3 (1966, 1975, 1997)
NCAA Tournament Record	105-46
Last NCAA Tour. Appearance	2011, Final Four
Joe Craft Center Ticket Office	800.928.CATS
Rupp Arena Ticket Office	859.233.3535

### **ADMINISTRATION**

President	Dr. Eli Capilouto (Alabama '71)
Faculty Representative	Joseph L. Fink III
	(Philadelphia College of Pharmacy & Science, 1970)
Athletics Director	Mitch Barnhart (Ottawa '81)
Athletics Phone Number	859.257.8000

# **MEDIA INFORMATION**

Basketball Contact	DeWayne Peevy (Montevallo, '96)
Peevy's E-mail	dewayne.peevy@uky.edu
Peevy's Phone	859.227.1779
Asst. Basketball Contact	John Hayden (Alabama, '98)
Hayden's E-mail	john.hayden@uky.edu
Hayden's Phone	859.559.9399
Office Phone	859.257.3838
Office Fax	859.323.4310
Office Address	338 Lexington Ave., Joe Craft Center
	Lexington, KY 40506
Rupp Arena Press Row Phone	859.252.3602
Internet Site	UKathletics.com

# **BASKETBALL STAFF**

Head Coach	John Calipari (Clarion, '82)
Overall College Coaching Record	Total: 467-150 (19 years) .757
	On-Court Total: 509-152 (19 years) .770
	Kentucky: 64-12 (2 years) .842
NCAA Appearances (Record)	11 (23-11)
	On-court total: 13 (32-13)
Assistant Coaches	John Robic (Denison, '86)
	Orlando Antigua (Pittsburgh, '95)
	Kenny Payne (Louisville, '03)
Special Asst. to the Head Coach	Rod Strickland (DePaul)
Administrative Asst.: (Office Phone)	Lunetha Pryor (859.257.1916)
	Linda Carmack (859.257.1916)
Best Time To Contact Coach Calipar	i Coordinate through SID
Director of Basketball Operations	Chris Woolard (UCLA, '97)
Equipment Manager	Bo Rodriguez (Western Michigan, '98)
Strength Coach	Mike Malone (Mount Union College, '01)
Head Athletic Trainer	Chris Simmons (Memphis, '02)
Team Physicians	Dr. Scott Mair, Dr. James Jagger

### 2010-11 REVIEW

**Record:** 29-9 (10-6 SEC, 3rd Overall/2nd SEC East) Home: 15-0, Away: 4-7, Neutral: 10-2

SEC Postseason Record: 3-0

Defeated Ole Miss, 75-65 (Quarterfinals, Atlanta, Ga.) Defeated Alabama, 72-58 (Semifinals, Atlanta, Ga.) Defeated Florida 70-54 (Finals, Atlanta, Ga.)

NCAA Postseason Record: 4-1

Defeated Princeton, 59-57 (2nd Round, Tampa, Fla.)
Defeated West Virginia, 71-63 (3rd Round, Tampa, Fla.)
Defeated Ohio State, 62-60 (Sweet 16, Newark, N.J.)
Defeated North Carolina, 76-69 (Elite Eight, Newark, N.J.)
Lost to Connecticut, 56-55 (Final Four, Houston, Texas)

### **2011-12 PREVIEW**

Starters Returning: 3										
No.	Player	Pos.	Ht	CI	Ppg	Rpg				
3	Terrence Jones	F	6-9	So.	15.7	8.8				
20^	Doron Lamb	G	6-4	So.	12.3	2.0				
1	Darius Miller	G	6-8	Sr.	10.9	4.6				
Starte	rs Lost: 3									
55	Josh Harrellson	С	6-10	Sr.	7.6	8.7				
12	Brandon Knight	G	6-3	Fr.	17.3	*4.2				
34^	DeAndre Liggins	G	6-6	Jr.	8.6	4.0				
Other Lettermen Returning: 4										
4	Jon Hood	G	6-7	Jr.	1.2	0.7				
5	Jarrod Polson	G	6-2	So.	0.4	0.1				
22	Stacey Poole	G	6-4	So.	0.3	0.5				
30	Eloy Vargas	С	6-11	Sr.	1.5	2.0				
Newc	omers: 8									
10	Twany Beckham	G	6-5	Jr.	2.9	12.2				
12	Ryan Harrow	G	6-2	So.	9.3	2*3.3				
13	Sam Malone	G	5-11	Fr.	14.0	*9.0				
14	Michael Kidd-Gilchrist	F	6-7	Fr.	20.2	11.0				
23	Anthony Davis	F	6-10	Fr.	32.0	22.0				
25	Marquis Teague	G	6-2	Fr.	22.7	*5.9				
32	Brian Long	G	5-9	Fr.	9.6	*5.0				
33	Kyle Wiltjer	F	6-9	Fr.	19.6	7.8				
*Assis	ts per game; ^-shared time	starting	g; 1-Missis	sippi State	e; 2-Norti	h Carolina				

State

Starters Returning/Lost: 3/3^

Letterwinners Returning/Lost: 7/3

Top Returning Scorer: Terrence Jones - 15.7 ppg
Top Returning Rebounder: Terrence Jones - 8.8 rpg
Top Returning FG% (min. 100 FGA): Doron Lamb - 49.7%
Top Returning FT% (min. 30 FTA): Darius Miller - 85.3%

Pct. of Offense Returning: 55.2%

# **2011-12 Kentucky Basketball Roster**

Numerical						
No.	Name	Pos.	Ht.	Wt.	CI.	Hometown (Previous School)
1	Darius Miller	G	6-8	235	Sr.	Maysville, Ky. (Mason County)
3	Terrence Jones	F	6-9	252	So.	Portland, Ore. (Jefferson)
4	Jon Hood	G	6-7	215	Jr.	Madisonville, Ky. (North Hopkins)
5	Jarrod Polson	G	6-2	185	So.	Nicholasville, Ky. (West Jessamine)
10	Twany Beckham	G	6-5	205	Jr.	Louisville, Ky. (Mississippi State)
12	Ryan Harrow	G	6-2	175	So.	Marietta, Ga. (N.C. State)
13	Sam Malone	G	5-11	190	Fr.	Scituate, Mass. (Scituate)
14	Michael Kidd-Gilchrist	F	6-7	232	Fr.	Somerdale, N.J. (St. Patrick)
20	Doron Lamb	G	6-4	210	So.	Queens, N.Y. (Oak Hill Academy)
22	Stacey Poole, Jr.	G	6-4	200	So.	Jacksonville, Fla. (Providence)
23	Anthony Davis	F	6-10	220	Fr.	Chicago, III. (Perspectives Charter)
25	Marquis Teague	G	6-2	189	Fr.	Indianapolis, Ind. (Pike)
30	Eloy Vargas	F	6-11	244	Sr.	Moca, D.R. (Miami-Dade CC)
32	Brian Long	G	5-9	150	Fr.	Dumont, N.J. (River Dell)
33	Kyle Wiltjer	F	6-9	239	Fr.	Portland, Ore. (Jesuit)
Alphabetical						
No.	Name	Pos.	Ht.	Wt.	CI.	Hometown (Previous School)
<b>No.</b> 10	Twany Beckham	G	6-5	205	Jr.	Louisville, Ky. (Mississippi State)
<b>No.</b> 10 23	Twany Beckham Anthony Davis	G F	6-5 6-10	205 220	Jr. Fr.	Louisville, Ky. (Mississippi State) Chicago, Ill. (Perspectives Charter)
No. 10 23 12	Twany Beckham Anthony Davis Ryan Harrow	G F G	6-5 6-10 6-2	205 220 175	Jr. Fr. So.	Louisville, Ky. (Mississippi State) Chicago, Ill. (Perspectives Charter) Marietta, Ga. (N.C. State)
No. 10 23 12 4	Twany Beckham Anthony Davis Ryan Harrow Jon Hood	G F G G	6-5 6-10 6-2 6-7	205 220 175 215	Jr. Fr. So. Jr.	Louisville, Ky. (Mississippi State) Chicago, Ill. (Perspectives Charter) Marietta, Ga. (N.C. State) Madisonville, Ky. (North Hopkins)
No. 10 23 12 4 3	Twany Beckham Anthony Davis Ryan Harrow Jon Hood Terrence Jones	G F G G F	6-5 6-10 6-2 6-7 6-9	205 220 175 215 252	Jr. Fr. So. Jr. So.	Louisville, Ky. (Mississippi State) Chicago, Ill. (Perspectives Charter) Marietta, Ga. (N.C. State) Madisonville, Ky. (North Hopkins) Portland, Ore. (Jefferson)
No. 10 23 12 4 3 14	Twany Beckham Anthony Davis Ryan Harrow Jon Hood Terrence Jones Michael Kidd-Gilchrist	G F G G F	6-5 6-10 6-2 6-7 6-9 6-7	205 220 175 215 252 232	Jr. Fr. So. Jr. So. Fr.	Louisville, Ky. (Mississippi State) Chicago, Ill. (Perspectives Charter) Marietta, Ga. (N.C. State) Madisonville, Ky. (North Hopkins) Portland, Ore. (Jefferson) Somerdale, N.J. (St. Patrick)
No. 10 23 12 4 3 14 20	Twany Beckham Anthony Davis Ryan Harrow Jon Hood Terrence Jones Michael Kidd-Gilchrist Doron Lamb	G F G F F	6-5 6-10 6-2 6-7 6-9 6-7 6-4	205 220 175 215 252 232 210	Jr. Fr. So. Jr. So. Fr. So.	Louisville, Ky. (Mississippi State) Chicago, Ill. (Perspectives Charter) Marietta, Ga. (N.C. State) Madisonville, Ky. (North Hopkins) Portland, Ore. (Jefferson) Somerdale, N.J. (St. Patrick) Queens, N.Y. (Oak Hill Academy)
No. 10 23 12 4 3 14 20 32	Twany Beckham Anthony Davis Ryan Harrow Jon Hood Terrence Jones Michael Kidd-Gilchrist Doron Lamb Brian Long	G F G F F G	6-5 6-10 6-2 6-7 6-9 6-7 6-4 5-9	205 220 175 215 252 232 210 150	Jr. Fr. So. Jr. So. Fr. So. Fr.	Louisville, Ky. (Mississippi State) Chicago, Ill. (Perspectives Charter) Marietta, Ga. (N.C. State) Madisonville, Ky. (North Hopkins) Portland, Ore. (Jefferson) Somerdale, N.J. (St. Patrick) Queens, N.Y. (Oak Hill Academy) Dumont, N.J. (River Dell)
No. 10 23 12 4 3 14 20	Twany Beckham Anthony Davis Ryan Harrow Jon Hood Terrence Jones Michael Kidd-Gilchrist Doron Lamb Brian Long Sam Malone	G F G F G G G	6-5 6-10 6-2 6-7 6-9 6-7 6-4 5-9 5-11	205 220 175 215 252 232 210 150 190	Jr. Fr. So. Jr. So. Fr. So. Fr.	Louisville, Ky. (Mississippi State) Chicago, Ill. (Perspectives Charter) Marietta, Ga. (N.C. State) Madisonville, Ky. (North Hopkins) Portland, Ore. (Jefferson) Somerdale, N.J. (St. Patrick) Queens, N.Y. (Oak Hill Academy) Dumont, N.J. (River Dell) Scituate, Mass. (Scituate)
No. 10 23 12 4 3 14 20 32 13 1	Twany Beckham Anthony Davis Ryan Harrow Jon Hood Terrence Jones Michael Kidd-Gilchrist Doron Lamb Brian Long Sam Malone Darius Miller	G F G F F G G G	6-5 6-10 6-2 6-7 6-9 6-7 6-4 5-9 5-11 6-8	205 220 175 215 252 232 210 150 190 235	Jr. Fr. So. Jr. So. Fr. So. Fr. So. Fr. So.	Louisville, Ky. (Mississippi State) Chicago, Ill. (Perspectives Charter) Marietta, Ga. (N.C. State) Madisonville, Ky. (North Hopkins) Portland, Ore. (Jefferson) Somerdale, N.J. (St. Patrick) Queens, N.Y. (Oak Hill Academy) Dumont, N.J. (River Dell) Scituate, Mass. (Scituate) Maysville, Ky. (Mason County)
No. 10 23 12 4 3 14 20 32 13 1 5	Twany Beckham Anthony Davis Ryan Harrow Jon Hood Terrence Jones Michael Kidd-Gilchrist Doron Lamb Brian Long Sam Malone Darius Miller Jarrod Polson	G F G F G G G G G	6-5 6-10 6-2 6-7 6-9 6-7 6-4 5-9 5-11 6-8 6-2	205 220 175 215 252 232 210 150 190 235 185	Jr. Fr. So. Jr. So. Fr. So. Fr. So. Fr. So. Fr. So.	Louisville, Ky. (Mississippi State) Chicago, Ill. (Perspectives Charter) Marietta, Ga. (N.C. State) Madisonville, Ky. (North Hopkins) Portland, Ore. (Jefferson) Somerdale, N.J. (St. Patrick) Queens, N.Y. (Oak Hill Academy) Dumont, N.J. (River Dell) Scituate, Mass. (Scituate) Maysville, Ky. (Mason County) Nicholasville, Ky. (West Jessamine)
No. 10 23 12 4 3 14 20 32 13 1 5 22	Twany Beckham Anthony Davis Ryan Harrow Jon Hood Terrence Jones Michael Kidd-Gilchrist Doron Lamb Brian Long Sam Malone Darius Miller Jarrod Polson Stacey Poole, Jr.	G F G G F F G G G G	6-5 6-10 6-2 6-7 6-9 6-7 6-4 5-9 5-11 6-8 6-2 6-4	205 220 175 215 252 232 210 150 190 235 185 200	Jr. Fr. So. Fr. So. Fr. Fr. So. So. So. So.	Louisville, Ky. (Mississippi State) Chicago, Ill. (Perspectives Charter) Marietta, Ga. (N.C. State) Madisonville, Ky. (North Hopkins) Portland, Ore. (Jefferson) Somerdale, N.J. (St. Patrick) Queens, N.Y. (Oak Hill Academy) Dumont, N.J. (River Dell) Scituate, Mass. (Scituate) Maysville, Ky. (Mason County) Nicholasville, Ky. (West Jessamine) Jacksonville, Fla. (Providence)
No. 10 23 12 4 3 14 20 32 13 1 5 22 25	Twany Beckham Anthony Davis Ryan Harrow Jon Hood Terrence Jones Michael Kidd-Gilchrist Doron Lamb Brian Long Sam Malone Darius Miller Jarrod Polson Stacey Poole, Jr. Marquis Teague	G F G G F F G G G G G	6-5 6-10 6-2 6-7 6-9 6-7 6-4 5-9 5-11 6-8 6-2 6-4 6-2	205 220 175 215 252 232 210 150 190 235 185 200 189	Jr. Fr. So. Fr. So. Fr. Sr. So. Fr. Fr. Fr. Fr. Fr. Fr. Fr. Fr. Fr.	Louisville, Ky. (Mississippi State) Chicago, Ill. (Perspectives Charter) Marietta, Ga. (N.C. State) Madisonville, Ky. (North Hopkins) Portland, Ore. (Jefferson) Somerdale, N.J. (St. Patrick) Queens, N.Y. (Oak Hill Academy) Dumont, N.J. (River Dell) Scituate, Mass. (Scituate) Maysville, Ky. (Mason County) Nicholasville, Ky. (West Jessamine)
No. 10 23 12 4 3 14 20 32 13 1 5 22	Twany Beckham Anthony Davis Ryan Harrow Jon Hood Terrence Jones Michael Kidd-Gilchrist Doron Lamb Brian Long Sam Malone Darius Miller Jarrod Polson Stacey Poole, Jr.	G F G G F F G G G G	6-5 6-10 6-2 6-7 6-9 6-7 6-4 5-9 5-11 6-8 6-2 6-4	205 220 175 215 252 232 210 150 190 235 185 200	Jr. Fr. So. Fr. So. Fr. Fr. So. So. So. So.	Louisville, Ky. (Mississippi State) Chicago, Ill. (Perspectives Charter) Marietta, Ga. (N.C. State) Madisonville, Ky. (North Hopkins) Portland, Ore. (Jefferson) Somerdale, N.J. (St. Patrick) Queens, N.Y. (Oak Hill Academy) Dumont, N.J. (River Dell) Scituate, Mass. (Scituate) Maysville, Ky. (Mason County) Nicholasville, Ky. (West Jessamine) Jacksonville, Fla. (Providence)

Head Coach: John Calipari (Clarion, '82)

Assistant Coaches: Orlando Antigua (Pittsburgh, '95)

Kenny Payne (Louisville, '03) John Robic (Denison, '86)

Strength Coach: Mike Malone (Mount Union College, '01)

Athletic Trainer: Chris Simmons (Memphis, '02)

**Pronunciation Guide:** 

TWANY Beckham (TWON-ee) DORON Lamb (Duh-RON) MARQUIS Teague (MARK-iss) ELOY Vargas (EE-loy) Kyle WILTJER (WILT-jer)

# From the Notebook...

### **Four Cats Drafted**

Enes Kanter, Brandon Knight, Josh Harrellson, and DeAndre Liggins were all selected in the 2011 NBA Draft.

Kanter was selected third overall by the Utah Jazz. Knight went eighth overall to the Detroit Pistons. Harrellson and Liggins were both selected in the second round. Harrellson to the New Orleans Hornets 45th overall and Liggins to the Orlando Magic 53rd overall. UK has had nine players drafted in the past two years including seven first round picks.

### **UK Rookies Shine in NBA**

John Wall and DeMarcus Cousins finished their rookie seasons second and third in the NBA Rookie of the Year Voting.

Wall finished the season ranked second in scoring among all rookies with 16.4 ppg. He led all rookies, and finished eighth overall, in assists with 8.3 per game.

Cousins finished the season Detroi Piston third in scoring among all rookies with 14.1 ppg. His 8.6 rebounds per game was second most among rookies and 24th overall.

Wall and Cousins were both named 2010-11 T-Mobile NBA All-Rookie First Team, while Eric Bledsoe received second team honors. Patrick Patterson ranked 16th among rookies in scoring.

# Vargas in China

UK men's basketball player Eloy Vargas, along with other collegiate players, traveled with Reach USA to China May 17 through May 31 to compete against a Lithuanian club team and a Brazilian all-star squad.

Vargas finished with four double-doubles and scored in double-figures six times in eights games. He averaged 10.6 points, 9.4 rebounds, and 1.9 blocks throughout the tour.





For the second straight year, two Wildcats were selected among the top 10 of the NBA Draft. Enes Kanter (top) was picked third by the Utah Jazz and Brandon Knight (bottom) was selected eighth by the Detroi Pistons.

# Miller Travels to China with USA World University Games Team

Darius Miller was named to the 2011 USA Men's World University Games team roster. The selections were made by the USA Basketball Men's Junior National Team Committee.

The Maysville native averaged 5.6 points and 3.6 rebounds in the seven-game tournament.

Miller has previous experience with USA Basketball as a member of the USA U19 team that won a gold medal, going 9-0 at the 2009 FIBA U19 World Championship in New Zealand.

# **Top-Ranked Recruiting Class**

According to several recruiting experts, the Wildcats and Coach Calipari reeled in the top ranked recruiting class in the country for the third straight year.

ESPNU, Rivals.com and Scout.com all list the Wildcats at the top of their team rankings after UK signed four players in the top 25. The glorified class also includes the number one overall player,

Anthony Davis, according to ESPNU and Scout.com.

#### **Naismith Finalists**

Three incoming freshmen were finalists for the Naismith High School Player of the Year Award. Anthony Davis, Michael Kidd-Gilchrist and Marquis Teague were all included in the group of five finalists.

Davis averaged 32 points, 22 rebounds and seven blocked shots for Perspectives Charter High School in Chicago, Ill. Kidd-Gilchrist averaged 20.2 points and 11 rebounds per game en route to leading St. Patrick to a state runner-up finish.

Teague finished his senior year averaging 22.7 points, 5.9 assists, and 4.2 rebounds per game for Pike High School in Indianapolis, Indiana.

# Calipari Coaches the Best

For the fourth straight year, Calipari's point guard has been selected in the top 10 of the NBA Draft. Derrick Rose (No. 1, Chicago Bulls) and Tyreke Evans (No. 4, Sacramento Kings) both at Memphis followed by John Wall (No.1, Washington Wizards) and Brandon Knight (No. 8, Detroit Pistons) at UK.

In the past four NBA Drafts, Calipari has had 15 players drafted; including nine in the first rounds.

# **Calipari Coaches Dominican Republic**

UK head coach John Calipari accepted the offer to coach the Dominican Republic's National team. The mini-camp and training camps were held in Lexington at the beginning of August. On August 30, Coach Calipari and the D.R. National team headed to Argentina for FIBA Americas Championship for Men/Olympic Qualifying Tournament.

UK's own, Eloy Vargas, a native of the Dominican Republic, worked out with the team in Lexington.

He played in both exhibition games in Lexington and Louisville and traveled to Brazil with the team for a three-game exhibition schedule in preparation for the Olympic qualifying tournament.



Eloy Vargas got a double-dose of international play over the summer, traveling to China with Sports Reach and then training with the Dominican national team in August.

# Kentucky Basketball Head Coach

# John Calipari



Third-year Kentucky head coach John
Calipari kept the momentum going in his second year at the helm of the Wildcats, guiding Kentucky to its 14th Final Four. In doing so, he became only the second coach to lead three different schools to a Final Four (UMass-1996; Memphis-2008; Kentucky-2011).

In a season that was labeled as a "rebuilding effort" where Calipari and the Cats were supposed to struggle after losing an unprecedented five first round picks in the 2010 NBA

Draft, Kentucky instead reloaded as Calipari guided UK to its 27th SEC Tournament championship, kept his unbeaten record at Rupp Arena (33-0, tied for the longest such streak in Rupp Arena history) alive and collected his 500th career on-court win.

Upon being named head coach on April 1, 2009, Calipari continued to work his magic of resurrecting once proud programs, taking an NIT team in 2009 to the 2010 NCAA Elite Eight. Along the way he led the Wildcats to a No. 1 ranking (UK's first since 2003), the program's 44th SEC Championship and 26th SEC Tournament title.

The honors continued after the season as Calipari became the first coach in UK history to receive the Adolph Rupp National Coach of the Year award. He then watched as five of his players were selected in the first round of the 2010 NBA Draft, the first time a school has ever produced five first round picks. Among those picks was the first Wildcat ever taken as the No. 1 overall pick, John Wall.

In his inaugural season as head coach of the Wildcats, Calipari posted his fifth-straight 30-win season, the only coach in NCAA Division I history to do so. In addition to the Rupp National Coach of the Year, Calipari was also named the Associated Press SEC Coach of the Year.

When he led Kentucky back to the No. 1 spot in the country, Calipari became one of only two coaches (Frank McGuire) in NCAA history to lead three teams to a No. 1 ranking. He led UMass to a No. 1 ranking in 1995 and 1996 and he led Memphis to the No. 1 spot in the 2008 season.

Much like he did at UMass, when his players graduated at nearly 80 percent, Calipari has stressed academics. Fifteen of his last 18 seniors that came through the Memphis program have earned their bachelor's degrees and the four seniors under Cal at Kentucky have all earned their degrees.

The Wildcats posted a 3.14 grade-point-average (GPA) in the 2011 spring semester, the highest semester GPA in recent years, and an overall 3.015 GPA for the 2010-11 season.

Since the 2005-06 season, Coach Cal ranks as the winningest coach over the last six years.

After bringing the University of Massachusetts basketball program to national prominence in the '90s and resurrecting the Memphis basketball program in the 2000s, Calipari became the 22nd coach in UK history, and is the seventh in the last 80 years.

Following his second season at UK, Calipari's overall on-court record soared to 509-152 for an impressive 77.0 winning percentage. His 509 wins are the second-most in NCAA Division I history in the first 19 years, Roy Williams being the other.

Calipari's 77.0 winning percentage is the third-highest among active NCAA Division I coaches with 10 years experience at college basketball's Division I level, trailing only Mark Few and Roy Williams. On the NCAA Division I list for winning percentage for all coaches (minimum 10 years), Calipari is in 10th place and ahead of Krzyzewski, Jim Boeheim, Bob Huggins and Lute Olson.

With his five 30-win seasons, Calipari has seven for his career, which is fourth most for a head coach in NCAA Division I history. For his career (19 years), Calipari has 17 20-win seasons and 11 25-win campaigns.

In 1996, Calipari moved from UMass to the NBA after leading the Minutemen to the Final Four. For his efforts, Calipari was named Naismith National Coach of the Year.

Calipari led the Tigers to the 2008 NCAA title game, and Memphis' 38 wins in 2007-08 made him



the winningest coach for a single season in NCAA history. As a result, Calipari was named Naismith National Coach of the Year for a second time in his career. He is only the second coach to receive the honor multiple times since the award's inception in 1987. Duke's Mike Krzyzewski is the other to do so.

Calipari, the 2009 *Sports Illustrated* National Coach of the Year, led the Tigers to nine-straight 20-win campaigns and nine-consecutive postseason appearances, the only Memphis coach to do that. He posted 252 wins — 28 wins per season — as the Tigers' head coach, making him the winningest coach in school history.

Calipari compiled a 193-71 record (.731) during his eight-year career at Massachusetts, including a 108-44 mark (.684) in Atlantic 10 play. In addition to five-straight NCAA Tournaments, UMass also made two appearances in the NIT, advancing to the NIT final four in 1991. The 1990-91 season was the first of six-straight seasons in which the Minutemen won at least 20 games.



Calipari's personal 20-win streak has reached the 17-season mark after 35 wins in his first year at UK and 29 in his second. All nine of his Memphis clubs won 20-plus games, along with his last six teams at UMass. In his final season at UMass, Calipari was named the 1996 Naismith National Coach of the Year and *The Sporting News* National Coach of the Year. He was also named the Atlantic 10 Coach of the Year for the third time in four years, as well as *Basketball Times* East Region Coach of the

During the Minutemen's 35-2 season in 1995-96, UMass posted wins over Kentucky, Maryland, Wake Forest, Georgia Tech, Syracuse, Virginia Tech and Louisville. UMass ended the regular season ranked No. 1 in the nation in the final regular season poll after being the top-ranked team for nine weeks earlier in the year. The Minutemen also won their first 26 games of the season, setting a school record for most consecutive wins.

In addition to his National Coach of the Year honors in 1996, Calipari was a Naismith Coach of the Year finalist in 1994 and 1995. He was the USBWA District I Coach of the Year in 1993.

At 29, when he was named head coach, Calipari began to build a program from the ground up, going 10-18 his first season before posting a 17-14 record his second year (receiving a bid to the NIT).

The Minutemen won their first A-10 championship in 1992 with a 30-5 record, including a 13-3 mark in league play. With a 77-71 overtime win over Syracuse in an East Regional second-round game, UMass made its first NCAA Sweet 16 appearance.

Calipari left UMass in June of 1996 to become Executive Vice President of Basketball Operations and Head Coach of the New Jersey Nets. He led the Nets to a second-place finish in the NBA's Atlantic Division and the playoffs in 1998, ending a five-year postseason drought for the franchise. The Nets' 17-game turnaround from the previous year was the best that season in the NBA.

He became a member of the Philadelphia 76ers coaching staff in 1999, rejoining Philadelphia coach Larry Brown, for whom Calipari was an assistant at Kansas.

Calipari began his coaching career at Kansas as a volunteer assistant under Ted Owens. In 1983, he was hired as the recruiting coordinator at the University of Vermont, but was swayed back to the nation's heartland when Brown was hired as head coach at KU. He spent three seasons at Kansas (1982-85) before another three-year stint as an assistant coach to Paul Evans at Pittsburgh (1985-88).

The 52-year-old lettered two years at North Carolina-Wilmington before transferring to Clarion State. He played point guard at Clarion during the 1981 and 1982 seasons, leading the team in assists and free throw percentage. The Eagles were ranked in the Division II Top 20 both years and participated in the 1981 NCAA Division II Tournament.

Calipari and his wife, Ellen, have two daughters, Erin and Megan and a son, Bradley. Erin graduated from UMass and is now in grad school at Wake Forest, while Megan is pursuing her undergraduate degree at UMass. Brad is a freshman at Lexington Christian Academy.



# Biographical Information

Date of Birth: Feb. 10, 1959

Wife - Ellen

Children - Erin Sue, Megan Rae, Bradley Vincent

#### Education

Clarion State (1982)

# Head Coaching Experience

University of Massachusetts (1989 - 96) New Jersey Nets (NBA) (1997 - 99) University of Memphis (2001 - 09) University of Kentucky (2010 - pres.)

# Coaching Awards

- 2010 Adolph Rupp National Coach of the Year
- · 2010 Naismith National Coach of the Year Finalist
- 2010 SEC Coach of the Year (AP)
- 2010 Sporting News SEC Coach of the Year
- 2010 Yahoo! Sports SEC Coach of the Year
- 2010 USBWA District IV Coach of the Year
- 2009 Sports Illustrated National Coach of the Year
- 2009 Iba National Coach of the Year Finalist
- · 2009 C-USA Coach of the Year
- 2008 Naismith National Coach of the Year
- 2008 C-USA Coach of the Year
- 2008 Phelan and Iba National Coach of the Year Finalist
- 2007 Phelan National Coach of the Year Finalist
- · 2007 USBWA District 4 Coach of the Year
- 2007 Basketball Times South Region Coach of the Year
- 2006 C-USA Coach of the Year
- 2004 NABC District 7 Coach of the Year
- 1996 Naismith National Coach of the Year
- 1996 The Sporting News National Coach of the Year
- 1996 Atlantic 10 Coach of the Year
- 1995 Naismith National Coach of the Year Finalist
- 1994 Naismith National Coach of the Year Finalist
- 1994 Atlantic 10 Coach of the Year
- 1993 USBWA District I Coach of the Year
- 1993 Atlantic 10 Coach of the Year
- 1992 Eastern Basketball Coach of the Year



# Kentucky Basketball Head Coach

# John Calipari

# Miscellaneous On-Court Records

Overall Record: 509-152 (.770) March/April Record: 111-30 (.787) NCAA Record: 32-13 (.711)

Record in Conference Games: 232-74 (.758) Record in Conference Tournament: 40-9 (.816)

# NCAA Division-I Active Winningest Coaches

(On-Court By Percentage - Min. 10 yrs. at Division I level)

No.	Coach/Team	Yrs.	Pct.
1.	Roy Williams/UNC	23	.798
2.	Mark Few/Gonzaga	12	.792
3.	John Calipari/Kentucky	19	.770
4.	Bo Ryan/Wisconsin	27	.764
5.	Mike Krzyzewski/Duke	36	.760

# NCAA Division-I All-Time

# Winningest Coaches

(On-Court By Percentage - Min. 10 yrs. at Division I level)

1011	ocart by r or comage	 	o. a. b.
No.	Coach	Yrs.	Pct.
1.	Clair Bee	21	.824
2.	Adolph Rupp	41	.822
3.	John Wooden	29	.804
4.	Roy Williams*	23	.798
5.	John Kresse	23	.797
6.	Jerry Tarkanian	31	.793
7.	Mark Few*	12	.792
8.	Francis Schmidt	17	.782
9.	Dean Smith	36	.776
10.	John Calipari*	19	.770

<sup>\*</sup> only active coaches in top 10 on all-time list


# Head Coaching Record

Season	Team	W-L	Pct.	Accomplishments
1988-89	UMass	10-18	.357	
1989-90	UMass	17-14	.548	NIT
1990-91	UMass	20-13	.606	NIT Final Four
1991-92	UMass	30-5	.857	A-10 Champ (R/T); NCAA Sweet 16
1992-93	UMass	24-7	.774	A-10 Champ (R/T); NCAA 2nd Rd.
1993-94	UMass	28-7	.800	A-10 Champ (R/T); NCAA 2nd Rd.
1994-95	UMass	29-5	.853	A-10 Champ (R/T); NCAA Elite 8
1995-96	UMass*	31-1	.969	A-10 Champ (R/T); NCAA Final Four
1996-97	NJ Nets	26-56	.317	
1997-98	NJ Nets	43-39	.524	NBA Playoffs
1998-99	NJ Nets	3-17	.150	
2000-01	Memphis	21-15	.583	NIT Final Four
2001-02	Memphis	27-9	.750	C-USA Div. Champ; NIT Champ
2002-03	Memphis	23-7	.767	C-USA Nat'l Div. Champ; NCAA
2003-04	Memphis	22-8	.733	C-USA Champ (R); NCAA 2nd Rd.
2004-05	Memphis	22-16	.579	NIT Final Four
2005-06	Memphis	33-4	.892	C-USA Champ (R/T); NCAA Reg. Finals
2006-07	Memphis	33-4	.892	C-USA Champ (R/T); NCAA Reg. Finals
2007-08	Memphis*	0-1	.000	C-USA Champ (R/T); NCAA Finals
2008-09	Memphis	33-4	.892	C-USA Champ (R/T); NCAA Sweet 16
2009-10	Kentucky	35-3	.921	SEC Champ (R/T); NCAA Reg. Finals
2010-11	Kentucky	29-10	.743	SEC Champ (T); NCAA Final Four
NCAA To	tals	467-150	.757	

\*-season includes games later vacated due to NCAA sactions; actual on-court records were 35-2 in 1995-96 and 38-2 in 2007-08. NCAA Tournament appearances were also vacated in 1996 and 2008. Actual on-court won-lost record overall is 509-152 for a .770 winning percentage.

Cal in Conference									
SEC Coaches	Conference Championships		Conference Coach of the Year						
Anthony Grant, Alabama	3	2	1						
John Pelphrey, Arkansas	1	1	1						
Tony Barbee, Auburn	1	0	1						
Billy Donovan, Florida	4	3	2						
Mark Fox, Georgia	4	1	3						
John Calipari, Kentucky	11	11	6						
Trent Johnson, LSU	2	1	3						
Andy Kennedy, Ole Miss	0	0	2						
Rick Stansbury, Mississippi	State 1	2	1						
Bruce Pearl, Tennessee	3	2	5						
Darrin Horn, South Carolina	0	1	0						
Kevin Stallings, Vanderbilt	2	2	3						
TOTALS	32	26	28						

# **Jon Hood**



6-7 • 215
Junior • Guard
Madisonville, Ky.
North Hopkins

Played in 33 of 38 games, averaging 0.8 points and 0.7 rebounds ... Grabbed a rebound and a steal vs. Ole Miss in the SEC Tournament ... Hit his only shot attempt at Florida, a jumper as time expired in the first half that brought UK within two ... Had a career-day against LSU by playing a careerhigh 20 minutes, pulling down a career-high four

2010-11

rebounds, dishing out a career-high three assists, and scoring two points to go with one steal ... Had two rebounds in six minutes of action against Auburn ... Had one rebound in four minutes against Georgia ... Was a perfect 1-for-1 from the field against Penn with two points and one rebound ... Totaled career-highs with seven points and one block in 14 minutes vs. Coppin State ... Logged nine minutes against Winthrop ... Played two minutes against both MVSU and Indiana ... Played four minutes against Notre Dame and connected on his only 3-point field goal attempt ... Played two minutes on the road against North Carolina ... Scored two points against Boston in nine minutes of action ... His two points against Boston came from a dunk, the first of his career ... Logged 10 minutes vs. UConn at the EA Sports Maui Invitational, making his first 3-pointer of the season ... Grabbed two key late rebounds in only three minutes vs. Oklahoma ... Pulled down three rebounds against Portland to tie a career-high ... Played a career-high 12 minutes and attempted a career-high four free throws ... Scored two points and pulled down one

rebound in six minutes of action against East Tennessee State ... Scored 18 points on 7-of-9 shooting from the floor and 4-of-6 shooting beyond the arc in the exhibition against Dillard.

### 2009-10

Played in 17 games, averaging 1.2 points ... Totaled two points and a season-high three rebounds in UK's 2nd Round win over Wake Forest in New Orleans ... Grabbed two rebounds and made 2-of-2 free throws vs. ETSU at the NCAA Tournament ... Made 2-of-2 free throws and grabbed one rebound vs. Tennessee at the SEC Tournament ... Scored three points in three minutes at LSU ... Earned his first minutes in SEC play, nailing a three-pointer vs. Arkansas ... Totaled a season-high five points and two rebounds in the win over Drexel ... Nailed his first three-pointer and had two assists vs. Cleveland State in Cancun ... Earned a career-high 10 minutes in the win vs. Rider ... Totaled one rebound and one assist in eight minutes vs. Sam Houston State ... Scored seven points with four rebounds in UK's second exhibition win over Clarion

# **High School**

Averaged 29.4 points, 12.9 rebounds, 3.3 assists and 3.1 blocked shots per game his senior season ... Posted 18 double-doubles in 22 games as a senior ... Named 2009 Kentucky Mr. Basketball ... 2009 Gatorade Kentucky Player of the Year ... Participated in the 2009 Wazoo Sports Derby Festival Basketball Classic, where he scored 13 points ... Averaged 29.4 points, 12.9 rebounds, 3.3 assists and 3.1 blocked shots as a junior ... Ranked the 40th best recruit by Rivals.com.

# Personal

Son of Brian and Kelly Hood ... Chose Kentucky over Ole Miss, Tennessee and Georgia.

# **SEASON/CAREER HIGHS**

Points

Season 7 vs. Coppin State (12/28/10) Career 7 vs. Coppin State (12/28/10)

Rebounds

Season 4 vs. LSU (1/15/11) Career 4 vs. LSU (1/15/11)

Field Goals

Season 2 vs. Coppin State (12/28/10)

Career 2, twice Field Goal Attempts

Season 7 vs. Coppin State (12/28/10) Career 7 vs. Coppin State (12/28/10)

Three-Point Field Goals

Season 1, three times
Career 1, seven times

Three-Point Attempts

Season 4 vs. Coppin State (12/28/10) Career 4 vs. Coppin State (12/28/10)

Free Throws

Season 2, twice Career 2, four times

Free Throw Attempts

 Season
 4 at Portland (11/19/10

 Career
 4 at Portland (11/19/10

Assists

Season 3 vs. LSU (1/15/11) Career 3 vs. LSU (1/15/11)

Steals

Season 1, twice
Career 1, three times

Blocked Shots
Season 1, two times
Career 1, two times

Career 1, t

Season 20 vs. LSU (1/15/11) Career 20 vs. LSU (1/15/11)

MISCELLANEOUS	2010-11	CAR
Dunks	2	2
Double-Figure		
Scoring Games	0	0
Double-Figure		
Rebounding Games	0	0
Games With		
Double-Double	0	0
Games Led UK		
in Scoring	0	0
Games Led UK		
in Rebounding	0	0
Games Led UK		
in Assists	0	0
Games With		
3+ Assists	1	1
Games With		
3+ Blocks	0	0
Games With		
3+ Steals	0	0
Games With		
3+ Three-Pointers	0	0


# **HOOD'S Career Stats**

Year	GP-S	MinAvg.	FG-A	Pct.	3FG-A	Pct.	FT-A	Pct	RebAvg.	PF-D	Α	TO	Blk	Stl	PtsAvg.
2009-10	17-0	74-4.4	6-19	.316	4-11	.364	4-4	1.000	12-0.7	6-0	6	4	0	1	20-1.2
2010-11	33-0	158-4.8	9-37	.243	3-19	.158	5-9	.556	2207	11-0	4	2	2	3	268
Total	50-0	232-4.6	15-56	.268	7-30	.233	9-13	.692	34-0.7	17-0	10	6	2	4	469

### HOOD'S Career SEC Stats

Year	GP-S	MinAvg.	FG-A	Pct.	3FG-A	Pct.	FT-A	Pct	RebAvg.	PF-D	Α	TO	Blk	Stl	PtsAvg.
2009-10	3-0	11-3.7	2-5	.400	2-3	.667	0-0	.000	1-0.3	2-0	1	0	0	0	6-2.0
2010-11	13-0	62-4.8	2-12	.167	0-6	.000	0-0	.000	8-0.6	4-0	0	0	1	1	4-0.3
Total	16-0	73-4.6	4-17	.235	2-9	.222	0-0	.000	9-0.6	6-0	1	0	1	1	10-0.6

# **Terrence Jones**



6-9 • 252
Sophomore • Forward
Portland, Ore.
Jefferson

2010-11 Started 35 of 38 games, averaging 15.7 ppg and 8.8 rpg ... Had 11 points, 15 rebounds and four steals in the Final Four vs. UConn ... Had eight points and eight rebounds vs. Ohio St. ... Recorded 12th double-double in NCAA Tournament game vs. West Va., with 12 points and 10 rebounds ... Scored 16 points in SEC Champ. game vs. Florida ... Had 15

points, and 12 rebounds at Tenn. ... Earned his fifth SEC Freshman of the Week honor after home wins over USC and MSU ... Recorded fourth double-double in last six games vs. USC at home with 19 points and 12 rebounds ... Had double-double vs. Miss. State w/ 17 points and 10 boards ... Led UK with 25 points and nine rebounds at Vanderbilt ... Led team with doubledouble of 22 points, 12 rebounds, and four blocks at Ole Miss ... Broke teammate Doron Lamb's UK freshman scoring record with 35 pts vs. Auburn ... Tied career highs for 3-pointers made (four) and steals (three) against Auburn ... Earned his third SEC Freshman of the Week honors after UK's wins over Auburn and LSU ... Led UK with 24 points and grabbed 10 rebounds at Georgia ... Tied a career-high of five assists at Louisville ... Scored a game-high 27 points and tied a career-high 17 rebounds vs. Notre Dame ... Earned SEC Freshman of the Week honors after his performance in the Maui Invitational ... Led

UK with 24 points, including 4-of-4 from 3-point range, vs. UConn ... Earned All-Tournament honors at Maui Invitational, avg. 23.0 points, 11.3 rebounds and 3.3 blocks ... Posted double-double with 16 pts, 17 rebs and four blocks vs. Washington ... Led UK with 29 points, 13 rebounds and four blocks vs. Oklahoma ... Scored 25 points and grabbed 12 rebounds against ETSU, both team-highs, earning SEC Freshman of the Week ... First UK freshman to begin career with a double-double since Jules Camara in 1998-99 ... Joined Sam Bowie as only freshman in UK history with 20-10 game in debut ... Along with Lamb, became first freshman duo in UK history to score 20 points in a debut.

# **High School**

Averaged 30.0 points, 14.0 rebounds and 6.0 assists as a senior, leading Jefferson High School to its third consecutive state championship, a feat no other 5A or 6A Oregon school had ever accomplished ... One of only three players to twice be named The Oregonian newspaper's Class 5A Player of the Year (UCLA's Kevin Love and Oregon's Fred Jones) ... Ranked ninth on the ESPNU's Top 100, 13th overall by Rivals.com and eighth by Scout.com ... Received 2010 McDonald's All-American Honors ... Scored 14 points in 14 minutes at the 2010 McDonald's All-American game and posted 17 points and nine rebounds in the 2010 Jordan Brand Classic All-American game ... Averaged 32 points, 13 rebounds, five assists, three blocks and three steals as a junior...Named to 2010 USA Junior National Select Team.

# Personal

Son of Linda Mashia-Jones and Dennis Jones ... Chose Kentucky over Kansas, Oklahoma, UCLA and Washington.

# **SEASON/CAREER HIGHS**

SEAS	UN/ CAREER HIGHS
Points	
Season	35 vs. Auburn (1/11/11)
Career	35 vs. Auburn (1/11/11)
Rebounds	3
Season	17, twice
Career	17, twice
Field Goa	ls
Season	12 vs. Oklahoma (11/22/10)
Career	12 vs. Oklahoma (11/22/10)
Field Goa	I Attempts
Season	19 vs. East Tenn St (11/12/10)
Career	19 vs. East Tenn St (11/12/10)
Three-Poi	nt Field Goals
Season	4, twice
Career	4, twice
Three-Poi	nt Attempts
Season	5, three times
Career	5, three times
Free Thro	ws
Season	11 vs. LSU (1/15/11)
Career	11 vs. LSU (1/15/11)
Free Thro	w Attempts
Season	15, at Tennessee (3/6/11)
Career	15, at Tennessee (3/6/11)
Assists	, ,
Season	5, twice
Career	5, twice
Steals	
Season	4 vs. UConn (4/2/11)
Career	4 vs. UConn (4/2/11)
Blocked S	
Season	4, five times
Career	4, five times
Minutes P	
Season	39 at Arkansas (2/23/11)

MISCELLANEOUS	2009-10	CAR
Dunks	36	36
Double-Figure		
Scoring Games	32	32
Double-Figure		
Rebounding Games	13	13
Games With		
Double-Double	13	13
Games Led UK		
in Scoring	11	11
Games Led UK		
in Rebounding	16	16
Games Led UK		
in Assists	3	3
Games With		
3+ Assists	8	8
Games With		
3+ Blocks	9	9
Games With		
3+ Steals	5	5
Games With		
3+ Three-Pointers	2	2

39 at Arkansas (2/23/11)

Career


# **JONES' Career Stats**

Year	GP-S	MinAvg.	FG-A	Pct.	3FG-A	Pct.	FT-A	Pct	RebAvg.	PF-D	Α	TO	Blk	Stl	PtsAvg.
2010-11	38-35	1196-31.5	206-466	.442	26-79	.329	157-243	.646	336-8.8	91-1	60	75	72	43	595-15.7
Total	38-35	1196-31.5	206-466	.442	26-79	.329	157-243	.646	336-8.8	91-1	60	75	72	43	595-15.7

# **JONES' Career SEC Stats**

Year	GP-S	MinAvg.	FG-A	Pct.	3FG-A	Pct.	FT-A	Pct	RebAvg.	PF-D	Α	TO	Blk	Stl	PtsAvg.
2010-11	16-13	527-32.9	91-209	.435	10-34	.294	81-116	.698	147-9.2	34-0	26	40	31	18	273-17.1
Total	16-13	527-32.9	91-209	.435	10-34	.294	81-116	.698	147-9.2	34-0	26	40	31	18	273-17.1

# **Doron Lamb**



6-4 • 210 Sophomore • Guard Queens, N.Y. Oak Hill Academy

2010-11 Played in all 38 games, starting 14, averaging 12.3 ppg ... Connected on three-of-five 3-point attempts vs. UConn in the Final Four ... Nailed his only two 3-point attempts vs. UNC ... Hit two 3pointers vs. Ohio St. in NCAA Tournament ... Led UK for the second straight game with 15 points vs. Alabama in the SEC Tourney semis ... Led UK with 19 points vs.

Ole Miss in the SEC Tourney quarterfinals ... Scored 18 points vs. South Carolina at home ... Totaled 20 pt.s on 7-of-8 shooting vs. Miss. State ... Had a career high three steals at Florida ... Had 20 points and three assists against Ole Miss ... Scored a team-high 19 points in home win over Georgia ... Sealed win at South Carolina by hitting four-straight free throws ... Started his third-straight game at Alabama, logging a career-high 39 minutes ... Started his second-straight game against LSU, logging a team-high five assists ... Averages 4.7 apg when starting ... Dished out a career-high seven assists against Auburn, his first collegiate start ... Scored 18 points against Georgia ... Scored 17 points vs. Coppin State ... Set a then-UK freshman record with 32 points on 11-of-12 shots from the field and 7-of-8 from behind the arc against Winthrop ... Scored 16 points against MVSU ...

Scored a career-high 24 points on the road against North Carolina ... Hit 3-of-4 3-pointers against UNC and was 7-of-12 from the field ... Shot a career-high eight free throws against UNC and made seven of them, also a career best ... Shot 5-of-9 from the field against Boston with two 3-pointers ... Scored 13 points and pulled down three rebounds while tying Darius Miller with a game-high three 3-pointers against Portland ... Was the first sub off the bench against Portland ... Scored 20 points in his collegiate debut, shooting 7-of-10 from the field against ETSU, including 3-of-5 shooting on 3-pointers, three assists and five rebounds ... Along with Terrence Jones. became the first freshman duo in UK history to score 20 points in a debut

# **High School**

Averaged 23 points, six rebounds, four assists his senior season ... Played two years at renowned Oak Hill Academy in Mouth of Wilson, Va. ... Received McDonald's All-American and Jordan Brand Classic All-American honors ... Scored 12 points in McDonald's All-American game in helping lead the West to 107-104 win ... Scored 11 points in helping lead the West to a 129-125 win at the 2010 Jordan Brand Classic All-American game ... Ranked as the third best shooting guard and No. 21 overall prospect of 2010 by Rivals.com.

#### Personal

Son of Calvin Lamb and Brigitte Grant ... Chose Kentucky over Arizona, Connecticut, Kansas, Oklahoma and West Virginia.

SEAS	ON/CAREER HIGHS
Points	-
Season	32 vs. Winthrop (12/22/10)
Career	32 vs. Winthrop (12/22/10)
Rebounds	<b>3</b>
Season	5, twice
Career	5, twice
Field Goa	ls
Season	11 vs. Winthrop (12/22/10)
Career	11 vs. Winthrop (12/22/10)
Field Goa	I Attempts
Season	18 at Georgia (1/8/11)
Career	18 at Georgia (1/8/11)
Three-Poi	nt Field Goals
Season	7 vs. Winthrop (12/22/10)
Career	7 vs. Winthrop (12/22/10)
Three-Poi	nt Attempts
Season	8 vs. Winthrop (12/22/10)
Career	8 vs. Winthrop (12/22/10)
Free Thro	ws
Season	7, twice
Career	7, twice
Free Thro	w Attempts
Season	8, twice
Career	8, twice
Assists	
Season	7 vs. Auburn (1/11/11)
Career	7 vs. Auburn (1/11/11)
Steals	
Season	3 at Florida (2/5/11)
Career	3 at Florida (2/5/11)
Blocked S	
Season	1, six times
Career	1, six times

MISCELLANEOUS	2009-10	CAR
Dunks	0	0
Double-Figure		
Scoring Games	20	20
Double-Figure		
Rebounding Games	0	0
Games With		
Double-Double	0	0
Games Led UK		
in Scoring	5	5
Games Led UK		
in Rebounding	0	0
Games Led UK		
in Assists	2	2
Games With		
3+ Assists	8	8
Games With		
3+ Blocks	0	0
Games With		
3+ Steals	1	1
Games With		
3+ Three-Pointers	9	9

Minutes Played

39, twice 39. twice

Season

Career

# **LAMB'S Career Stats**

Year	GP-S	MinAvg.	FG-A	Pct.	3FG-A	Pct.	FT-A	Pct	RebAvg.	PF-D	Α	TO	Blk	Stl	PtsAvg.
2010-11	38-14	1078-28.4	161-324	.497	68-140	.486	79-100	.790	75-2.0	85-2	62	50	6	22	469-12.3
Total	38-14	1078-28.4	161-324	.497	68-140	.486	79-100	.790	75-2.0	85-2	62	50	6	22	469-12.3

# LAMB'S Career SEC Stats

Year	GP-S	MinAvg.	FG-A	Pct.	3FG-A	Pct.	FT-A	Pct	RebAvg.	PF-D	Α	TO	Blk	Stl	PtsAvg.
2010-11	16-9	468-29.3	65-139	.468	25-59	.424	36-44	.818	29-1.8	42-2	31	25	2	14	191-11.9
Total	16-9	468-29.3	65-139	.468	25-59	.424	36-44	.818	29-1.8	42-2	31	25	2	14	191-11.9

# **Darius Miller**



6-8 • 235
Senior • Guard
Maysville, Ky.
Mason County

2011 Summer Represented United States at World University Games in China ... Averaged 5.6 ppg, 3.6 rpg in the seven-game tournament.

2010-11
Started 37 of 38
games, averaging
10.9 ppg and 4.6
rebounds. ... Hit a
3-pointer in 36 of
38 games ...
Averaged 15.6 ppg
during his 10game streak of at
least 10 points ...
Scored 11 points

vs. UNC to help UK advance to Final Four ... Scored 15 of game-high 17 points in first half of NCAA Tournament opening game vs. Princeton ... Named the SEC Tournament MVP after averaging 13.3 points and 5.6 rebounds during the three-game run ... Posted 10 points, four rebounds and four assists vs. Alabama in the SEC Tournament semifinals ... Totaled 15 points and seven rebounds vs. Ole Miss in the SEC Tournament quarterfinals ... Scored a career high 24 points against Florida to go with three assists and three blocks ... Had 13 points and eight boards at Arkansas ... Scored 22 points vs. South Carolina, including a career-high six 3-pointers made, nine rebounds, and three blocks ... Had 14 points and seven rebounds. in win over UGA ... Scored a season-high 18 points at South Carolina while playing a career-high 39 minutes ... Was 5-of-8 from the field against Alabama ... Scored 15 points against LSU on 7-of-11 shooting from the field ... Tied a career high with seven made field goals against LSU ... Filled the stat sheet against Penn with 11 points, seven rebounds., six assists, two blocks and two steals ... Posted seven first-half points to help UK stake an 11point halftime lead at Louisville ... Totaled 14 points, including 5-of-5 from the charity stripe, along with five assists and three blocks vs. MVSU ... Tied for a teamhigh seven rebounds against North Carolina ... Scored 13 points on 4-of-8 shooting from the field against UNC ... Scored a then-season-high 15 points vs. UConn in Maui Invitational championship game, including 13 in the second half ... Recorded careerhighs of five steals and four blocks at Portland ... Scored 15 points on a sharp 6-of-7 shooting from the field, including 3-of-4 from beyond the arc, and dished

out a game-high four assists ... Grabbed a career-high 11 rebounds in UK's season opener against ETSU. **2009-10** 

Started 32 of 38 games, averaging 6.5 points ... Totaled nine points, four assists and three steals vs. Cornell in the NCAA Tournament ... Scored a careerhigh 20 points, shooting 7-of-9 from the field with a team-leading nine rebounds vs. Wake Forest in the NCAA 2nd Round in New Orleans ... Led UK with 14 points, shooting 3-of-5 from behind the arc vs. Florida ... Key scorer during the comeback attempt at Tennessee, finishing with seven points, four rebounds, two blocks and two steals ... Finished with seven points, eight rebounds and two blocks in win over South Carolina ... Scored nine points with two blocks in the overtime win at Mississippi State ... Posted a career-high 18 points, including four three-pointers vs. Arkansas ... Totaled nine points, four rebounds and two assists at Florida ... Scored a season-high 16 points, including a career-high four three-pointers and dished out a season-high five assists vs. Hartford ... Scored 11 points vs. Austin Peay ... Dished out a season-high four assists at Indiana ... Totaled a seasonhigh three steals vs. UConn ... Scored all eight points in UK's 28-2 run vs. North Carolina ... Recorded his second straight game with three 3-pointers vs UNC Asheville ... Totaled 13 points and three assists, tying a career high with three 3-point baskets ... Posted a near double-double with nine points and a team-leading eight rebounds vs. Cleveland State in Cancun ... Scored 15 points, including 3-of-6 from three-point range with three assists in the win over Sam Houston State ... Posted nine points and five rebounds in UK's win over Miami-Ohio.

### 2008-09

Played in 36 games, starting two in his first season as a Wildcat ... Averaged 8.1 ppg over the last nine contests ... Recorded 12 points and eight rebounds in his collegiate debut against VMI ... Totaled a careerhigh 13 points and four assists vs. Delaware State ... Earned his first career start vs. Longwood ... Logged 32 minutes vs. West Virginia, totaling six rebounds and three assists ... Scored six points in 25 minutes vs. Lamar ... Earned his second career start, totaling a career-high 10 rebounds, five assists and two blocks in a career-high 34 minutes vs. Miami ... Totaled four assists and a season-high two steals vs. Appalachian State ... Tied a career high with five assists against Tennessee State ... Scored seven points with three rebounds and two blocks in 21 minutes at Tennessee ... Logged 15 minutes, with four points and two rebounds at Georgia ... Played 20 minutes in the second half, totaling seven rebounds, three blocks, two steals and two assists in 33 minutes at Alabama ... Posted the third double-figure scoring game of his

# **SEASON/CAREER HIGHS**

Points	., .,
Season	24 vs. Florida (2/26/11)
Career	24 vs. Florida (2/26/11))
Rebounds	( ) ( )
Season	11 vs. East Tenn St. (11/12/10)
Career	11 vs. East Tenn St. (11/12/10
Field Goals	,
Season	9 vs. Florida (2/26/11)
Career	9 vs. Florida (2/26/11)
Field Goal	Attempts
Season	15 vs. Florida (2/26/11)
Career	15 vs. Florida (2/26/11)
Three-Poin	t Field Goals
Season	6 vs. South Carolina (2/19/11)
Career	6 vs. South Carolina (2/19/11)
Three-Poin	t Attempts
Season	8 vs. South Carolina (2/19/11)
Career	8 vs. South Carolina (2/19/11)
Free Throw	rs,
Season	5, twice
Career	5, Four times
Free Throw	
Season	7 vs. Georgia (1/29/11)
Career	7 vs. Georgia (1/29/11)
Assists	
Season	6, twice
Career	6, twice
Steals	
Season	5 at Portland (11/19/10)
Career	5 at Portland (11/19/10)
Blocked Sh	
Season	4 at Portland (11/19/10)
Career	4 at Portland (11/19/10)
Minutes Pla	•
Season	44 vs. Arkansas (2/23/11)
Career	44 vs. Arkansas (2/23/11)

MISCELLANEOUS	2009-10	CAR
Dunks	2	11
Double-Figure		
Scoring Games	21	33
Double-Figure		
Rebounding Games	1	2
Games With		
Double-Double	0	0
Games Led UK		
in Scoring	3	6
Games Led UK		
in Rebounding	2	5
Games Led UK		
in Assists	5	10
Games With		
3+ Assists	10	29
Games With		
3+ Blocks	4	5
Games With		
3+ Steals	1	5
Games With		
3+ Three-Pointers	4	12

career, totaling 12 points, nine rebounds, five assists in 31 minutes at Ole Miss ... In 31 minutes vs. Mississippi State, totaled seven points, five assists and three steals ... Made two clutch free throws down the stretch vs. Florida ... Totaled eight points, six rebounds and three steals at Arkansas ... Had his best day as a Wildcat, setting career-highs with 17 points and six assists to go along with two blocks vs. Tennessee ... Miller was also perfect from the field (6for-6), from behind the arc (3-for-3) and from the charity stripe (2-for-2) ... Was 2-of-2 from behind the arc vs. LSU, tying the game at 70-70 with 27 seconds remaining ... Scored 12 points vs. Ole Miss in the SEC Chose Kentucky over Cincinnati, Florida, Illinois, Tourney

Ranked the seventh best small forward in the country and 38th overall by Scout.com ... Averaged 20 points, nine rebounds, four assists and four blocked shots his junior season. ... Played in 11-straight games ... Scored four points and grabbed three boards in 11 minutes against Florida ... Had a key block late in the game at Tennessee ... Played nine first-half minutes at LSU ... Had three points and a team-high six rebounds in 21 minutes at

#### Personal

Born March 21 ... Son of Brian and Nicole Miller ... Indiana, Kansas State, Louisville, Miami, Tennessee, Xavier.

# **High School**

Averaged 19.9 points per game, grabbing 7.9 boards 3.6 assists 2.9 steals and shooting 51 percent in his senior ... Shot 34 percent from three-point range.... Helped lead Mason County to 2008 State Championship ... Named 2008 Mr. Basketball ... Scored over 2,000 points in high school career ...

# **MILLER'S Career Stats**

Season	G-S	Min-Avg	FG-A	Pct	3PT-A	Pct	FT-A	Pct	Reb-Avg	PF-D	Α	TO	BS	ST	Pts-Avg
2008-09	36-2	764-21.2	66-161	.410	18-54	.333	41-51	.804	111-3.1	92-5	72	64	22	27	191-5.3
2009-10	38-32	804-21.2	86-215	.400	43-128	.336	31-39	.795	95-2.5	72-2	58	35	22	22	246-6.5
2010-11	38-37	1178-31.0	149-312	.478	58-131	.443	58-68	.853	173-4.6	100-2	66	57	43	32	414-10.9
Total	112-71	2746-24.5	301-688	.438	119-313	.380	130-158	.823	379-3.4	264-9	196	156	87	81	851-7.6

# MILLER'S Career SEC Stats

Season	G-S	Min-Avg	FG-A	Pct	3PT-A	Pct	FT-A	Pct	Reb-Avg	PF-D	Α	TO	BS	ST	Pts-Avg
2008-09	16-0	359-22.4	31-68	.456	11-26	.423	22-26	.846	55-3.4	35-2	33	34	13	15	95-5.9
2009-10	16-10	281-17.6	32-78	.410	14-47	.298	8-12	.667	36-2.3	22-0	20	15	13	8	86-5.4
2010-11	16-15	518-32.4	73-153	.477	27-61	.443	28-32	.875	68-4.3	38-1	15	23	18	12	201-12.6
Total	48-25	1158-24.1	136-299	.455	52-134	.388	58-70	.829	159-3.3	95-3	68	72	44	35	382-8.0

# **Jarrod Polson**



6-2 • 185
Sophomore • Guard
Nicholasville, Ky.
West Jessamine

2010-11 Played in 17 of 38 games, including six of 16 SEC games ... Played three minutes on the road in hostile Memorial Gymnasium against Vanderbilt ... Played one minute in the first half at Florida, pulling down one rebound and taking two shot attempts ... Played three minutes in first half win at South Carolina, tying an SECcareer high ...

Logged three minutes against LSU ... Scored two points on two-of-two shooting from the free-throw line against Penn ... Grabbed his first rebound of the season, playing three minutes vs. Coppin State ... Logged three minutes, making his first basket of the season against Winthrop ... Played one minute against Indiana ... Played one minute on the road against North Carolina ... Scored his first two points of his career against Boston by converting on both his free-throw attempts ... Played a season-high four minutes against Boston ... Played two minutes on the road against Portland ... Played one minute in UK's season opener against East Tennessee State ...

Registered two minutes in the exhibition against Pikeville ... Scored one point, grabbed one rebound and dished out one assist in five minutes of UK's exhibition win over Dillard.

### **High School**

Averaged 18.2 points, 6.4 assists and 4.9 rebounds as a senior at West Jessamine High School, leading the squad to the second round of the Sweet 16 state tournament ... Scored 40 of the team's 60 points in the regional semifinals and 31 of the squad's 51 points in the regional finals to help West Jessamine advance to the Sweet 16 state tournament ... Finished his career as the school's all-time leader scorer with 1,884 points ... Named First Team All-State by a number of publications.

#### Personal

Son of George and Chrisi Polson ... Walk-on earned scholarship ... Chose Kentucky over Liberty.

# SEASON/CAREER HIGHS

SEAS	ON/CAREER HIGHS
Points	
Season	2, three times
Career	2, three times
Rebounds	•
Season	1, twice
Career	1, twice
Field Goal	ls
Season	1 vs. Wintrhop (12/22/10)
Career	1 vs. Wintrhop (12/22/10)
Field Goal	Attempts
Season	2 at Florida (2/5/11)
Career	2 at Florida (2/5/11)
Three-Poil	nt Field Goals
Season	0
Career	0
Three-Poil	nt Attempts
Season	1 at Portland (11/19/10)
Career	1 at Portland (11/19/10)
Free Throv	ws
Season	2, twice
Career	2, twice
Free Throv	w Attempts
Season	2, twice
Career	2, twice
Assists	
Season	0
Career	0
Steals	
Season	0
Career	0
Blocked S	hots
Season	0
Career	0
Minutes P	layed
Season	4 vs Boston (11/30/11)
_	

MISCELLANEOUS	2009-10	CAR
Dunks	0	0
Double-Figure		
Scoring Games	0	0
Double-Figure		
Rebounding Games	0	0
Games With		
Double-Double	0	0
Games Led UK		
in Scoring	0	0
Games Led UK		
in Rebounding	0	0
Games Led UK		
in Assists	0	0
Games With		
3+ Assists	0	0
Games With		
3+ Blocks	0	0
Games With		
3+ Steals	0	0
Games With		
3+ Three-Pointers	0	0

4 vs Boston (11/30/11)


# **POLSON'S Career Stats**

Year	GP-S	MinAvg.	FG-A	Pct.	3FG-A	Pct.	FT-A	Pct	RebAvg.	PF-D	Α	TO	Blk	Stl	PtsAvg.
2010-11	17-0	31-1.8	1-7	.143	0-1	.000	4-4	1.000	2-0.1	2-0	0	3	0	0	6-0.4
Total	17-0	31-1.8	1-7	.143	0-1	.000	4-4	1.000	2-0.1	2-0	0	3	0	0	6-0.4

# **POLSON'S Career SEC Stats**

Year	GP-S	MinAvg.	FG-A	Pct.	3FG-A	Pct.	FT-A	Pct	RebAvg.	PF-D	Α	TO	Blk	Stl	PtsAvg.
2010-11	6-0	12-2.0	0-3	.000	0-0	.000	0-0	.000	1-0.2	1-0	0	1	0	0	0-0.0
Total	6-0	12-2.0	0-3	.000	0-0	.000	0-0	.000	1-0.2	1-0	0	1	0	0	0-0.0

# **Stacey Poole, Jr.**



6-4 • 200
Sophomore • Guard
Jacksonville, Fla.
Providence

# 2010-11

Played in 16 of 38 games ... Saw action in UK's home win over South Carolina ... Logged four minutes against LSU ... Posted two rebounds for the second straight game vs. Coppin State ... Grabbed a season-best two rebounds in three minutes against Winthrop ... Pulled down one rebound in seven minutes of action against Indiana ... Hit his

first 3-point basket of his career against Notre Dame ... Shot a perfect 1-for-1 from the field and from 3-point range against Notre Dame and also grabbed an important offensive rebound to keep the possession alive ... UK would later score on that possession with a layup from Brandon Knight ... 3-point basket against Notre Dame helped key a 13-2 run to close out the half ... Recorded the first assist of his career against Boston ... Logged a season-high eight minutes vs. Washington in the EA Sports Maui Invitational ... Played two minutes on the road against Portland ...

Had one rebound in first collegiate outing ... Played one minute against East Tennessee State ... Scored three points in UK's exhibition win against Pikeville ... Scored five points, grabbed six rebounds and passed out three assists in eight minutes of play in the exhibition against Dillard.

# **High School**

Averaged 16 points, eight rebounds and four assists as a senior ... Participated in Kentucky Derby Festival Basketball Classic, where he scored 10 points and grabbed five rebounds ... Scored in double figures in 19 of his final 23 games his senior season ... Averaged 17.3 points per game as a junior ... First signee of class of 2010 ... Ranked as the fourth best small forward and No. 33 overall prospect of 2010 by Rivals.com, the No. 51 overall prospect by ESPNU and 12th best small forward by Scout.com

#### Personal

Born Oct. 24, 1991 ... Son of Stacey and Shelley Poole ... Father, Stacey, was a standout at the University of Florida who ranks as the Gators' No. 4 all-time scorer with 1,678 points ... Chose Kentucky over South Carolina

# **SEASON/CAREER HIGHS**

3 vs. Notre Dame (12/08/10) 3 vs. Notre Dame (12/08/10)  2, twice 2, twice 1 vs. Notre Dame (12/08/10)
3 vs. Notre Dame (12/08/10)  2, twice 2, twice 3 1 vs. Notre Dame (12/08/10)
2, twice 2, twice 3 1 vs. Notre Dame (12/08/10)
2, twice s 1 vs. Notre Dame (12/08/10)
2, twice s 1 vs. Notre Dame (12/08/10)
1 vs. Notre Dame (12/08/10)
1 vs. Notre Dame (12/08/10)
,
1 vs. Notre Dame (12/08/10)
Attempts
3 vs. Indiana (12/11/10)
3 vs. Indiana (12/11/10)
t Field Goals
1 vs. Notre Dame (12/08/10)
1 vs. Notre Dame (12/08/10)
t Attempts
1, four times
1, four times
/S
1 vs. Coppin State (12/28/10)
1 vs. Coppin State (12/28/10)
/ Attempts
2 vs. Coppin State (12/28/10)
2 vs. Coppin State (12/28/10)
1 vs. Boston (11/30/10)
1 vs. Boston (11/30/10)
0
0
nots
0
0
ayed

MISCELLANEOUS	2009-10	CAR
Dunks	0	0
Double-Figure		
Scoring Games	0	0
Double-Figure		
Rebounding Games	0	0
Games With		
Double-Double	0	0
Games Led UK		
in Scoring	0	0
Games Led UK		
in Rebounding	0	0
Games Led UK		
in Assists	0	0
Games With		
3+ Assists	0	0
Games With		
3+ Blocks	0	0
Games With		
3+ Steals	0	0
Games With		
3+ Three-Pointers	0	0

8 vs. Washington (11/23/10)

8 vs. Washington (11/23/10)

Season

Career


# **POOLE'S Career Stats**

Year	GP-S	MinAvg.	FG-A	Pct.	3FG-A	Pct.	FT-A	Pct	RebAvg.	PF-D	Α	TO	Blk	Stl	PtsAvg.
2010-11	16-0	45-2.8	1-9	.111	1-4	.250	1-2	.500	3-0.5	4-0	1	1	0	0	4-0.3
Total	16-0	45-2.8	1-9	.111	1-4	.250	1-2	.500	3-0.5	4-0	1	1	0	0	4-0.3

# **POOLE'S Career SEC Stats**

Year	GP-S	MinAvg.	FG-A	Pct.	3FG-A	Pct.	FT-A	Pct	RebAvg.	PF-D	Α	TO	Blk	Stl	PtsAvg.
2010-11	4-0	9-2.3	0-2	.000	0-1	.000	0-0	.000	1-0.3	2-0	0	0	0	0	0-0.0
Total	4-0	9-2.3	0-2	.000	0-1	.000	0-0	.000	1-0.3	2-0	0	0	0	0	0-0.0

# **Eloy Vargas**



6-11 • 244
Senior • Forward
Moca, D.R.
Miami-Dade CC

2011 Summer
Traveled to China
with Sports Reach
USA ... Was also a
finalist with the
Dominican Republic
national team.

2010-11
Played in all 38
games, averaging
1.5 ppg and 2.0 rpg.
... Pulled down five
rebounds in the Final
Four vs. UConn ...
Made impact in win
over Florida in the
SEC Tournament
championship with
two points and four
rebounds in 10 mins.
of action ... Grabbed
two rebounds in six

mins, vs. Ole Miss in the SEC Tournament quarterfinals ... Blocked two shots against Florida at home ... Had two points and two rebounds against South Carolina at home ... Finished with two points, four rebounds, and one assist in 14 mins., against Florida ... Played 14 mins. against LSU, pulling down four rebounds ... Played nine mins. against Auburn, pulling down three rebounds and blocking one shot ... Posted his second-straight game with three blocks vs. Coppin State ... Totaled a career-high eight points and three blocks in win over Winthrop ... Tied a career-high with six rebounds in 10 mins. of action vs. Miss. Valley State ... Played 10 minutes, logging two points, three rebounds, one block and one steal against Indiana ... Played nine minutes on the road against North Carolina, pulling down two rebounds ... Scored four points and pulled down four rebounds in 17 minutes of play against Boston ... Totaled career highs with six points and six rebounds vs. UConn in the Maui Invitational championship game ... Also was a perfect 4-for-4 from the charity stripe and blocked two shots ... Made two crucial free throws down the stretch vs. Washington, scoring four points ... Logged a season-high 16 minutes, grabbing four rebounds vs. Oklahoma ... Scored four points on perfect 2-for-2 shooting from the field against Portland ... Totaled four rebounds and one blocked shot while playing a season-high 14 minutes against Portland ... Grabbed four rebounds, blocked one shot and dished out one assist in 13 minutes of action vs. ETSU.

# **High School**

Ranked as the No. 10 prospect in the nation according to Rivals.com and No. 30 according to Scout.com ... Averaged 21 points, 14 rebounds and four blocks while leading American Heritage High School to an 18-9 record as a senior during the 2007-08 season ... Achieved two program milestones during his stay, scoring a single-game record 40 points during the 2007 season and registering a triple-double with 20 points, 15 rebounds and 11 blocks in a contest during the 2008 campaign ... Claimed First-Team All-County and Second-Team All-State as a junior ... Averaged 21.0 points, 14.0 rebounds and four blocks during his junior season at American Heritage High School in Plantation, Fla. ... Won 2007 AAU National Championship as a member of Team Breakdown ... Participated in multiple elite showcase games, including the Elite 24 All-Star game in New York and the Reebok 4 All-Star game in Philadelphia ... Named to the Reebok Summer Championships First Team ... Played prep career at Chaminade Madonna Prep for two seasons before attending American Heritage.

#### College

Miami-Dade College (2009-10): Averaged 21.1 points and 14.1 rebounds while shooting 47 percent from the field and 77 percent from the free-throw line during the 2009-10 season ... Received All-America honors and conference player of the year accolades.

Florida (2008-09): Averaged 0.6 points and 0.7 rebounds with five blocks in nine appearances as a Gator ... Missed first 11 games of the season while recovering from off-season ankle surgery ... Played a career-high 11 minutes against Jacksonville in first round of the NIT, recording one rebound and a block ... Made two free-throws and grabbed two rebounds in two minutes against Auburn.

#### Personal

Son of Ana Julia Vargas and Eloy Camacho Lantigua ... Chose Kentucky over Arizona, North Carolina and Seattle.

### SEASON/CAREER HIGHS

	SEAS	ON/CAREER HIGHS
	Points	•
	Season	8 vs. Wintrhop (12/22/10)
)	Career	8 vs. Wintrhop (12/22/10)
	Rebounds	;
	Season	6, twice
	Career	6, twice
	Field Goal	ls
	Season	4 vs. Wintrhop (12/22/10)
	Career	4 vs. Wintrhop (12/22/10)
	Field Goal	Attempts
	Season	7 vs. Wintrhop (12/22/10)
	Career	7 vs. Wintrhop (12/22/10)
	Three-Poir	nt Field Goals
	Season	0
	Career	0
	Three-Poir	nt Attempts
	Season	0
	Career	0
	Free Throv	ws
	Season	4, twice
	Career	4, twice
	Free Throv	w Attempts
	Season	6 vs. Boston (11/30/10)
	Career	6 vs. Boston (11/30/10)
	Assists	
	Season	1, four times
	Career	1, four times
	Steals	
	Season	1, five times
	Career	1, five times
	Blocked S	hots
	Season	3, twice
	Career	3, twice

MISCELLANEOUS	2009-10	CAR
Dunks	7	7
Double-Figure		
Scoring Games	0	0
Double-Figure		
Rebounding Games	0	0
Games With		
Double-Double	0	0
Games Led UK		
in Scoring	0	0
Games Led UK		
in Rebounding	1	1_
Games Led UK		
in Assists	0	0
Games With		
3+ Assists	0	0
Games With		
3+ Blocks	2	2
Games With		
3+ Steals	0	0
Games With		
3+ Three-Pointers	0	0

19, UConn (11/24/10)

19, UConn (11/24/10)

Minutes Played

Season

Career

# **VARGAS' Career Stats**

Year	GP-S	MinAvg.	FG-A	Pct.	3FG-A	Pct.	FT-A	Pct	RebAvg.	PF-D	Α	TO	Blk	Stl	PtsAvg.
2008-09	9-0	34-3.78	0-10	.000	0-2	.000	5-9	.556	6-0.7	9-0	0	3	3	1	5-0.6
2010-11	38-0	292-7.7	19-43	.442	0-0	.000	19-31	.613	77-2.0	39-1	4	12	23	5	57-1.5
Total	17-0	74-4 4	6-19	316	Δ-11	364	4.4	1 000	12-0.7	6-0	6	4	<u> </u>	1	20-1 2

# **VARGAS' Career SEC Stats**

Year	GP-S	MinAvg.	FG-A	Pct.	3FG-A	Pct.	FT-A	Pct	RebAvg.	PF-D	Α	TO	Blk	Stl	PtsAvg.
2010-11	16-0	99-6.2	5-13	.385	0-0	.000	3-6	.500	21-1.3	13-0	1	6	7	0	13-0.8
Total	16-0	99-6.2	5-13	.385	0-0	.000	3-6	.500	21-1.3	13-0	1	6	7	0	13-0.8

# Twany Beckham



 $6-5 \cdot 205$ Junior • Guard Louisville, Ky. Mississippi State

2010-11 Mississippi State Played in 14 games as a sophomore for Mississippi State before transferring to UK after the fall semester ... Started 5 of the 14 games he played ... Had a career-high nine points against detroit ... Careerbest seven assists vs. Appalachian State

2009-10 Redshirted entire year after having hip surgery to remove bone spurs

### 2008-09

Due to a foot injury, did not play the first three games ... Saw first action against Fairleigh Dickinson and responded with four points on 2-of-2 shooting ... He also had two rebounds, two assists and two steals against the Knights ... Had his most productive outing at St. Bonaventure, scoring a career-high eight points on 2-of-3 shooting from the floor and 4-of-6 shooting at the foul line in 20 minutes ... He also dished out three assists, had one steal and just one turnover ... Played in the last 32 games and was one of MSU's first players off the bench ... Averaged 1.6 points and 1.5 rebounds ... Logged a total of 33 minutes in the SEC Tournament and averaged 1.5 points, 2.0 rebounds and dished out three assists ... Best game was against Georgia, where he tallied three points and was credited with two assists ... Played seven minutes against Washington in the NCAA Tournament and did not score.

### 2007-08

Averaged 15.0 points, 6.0 rebounds and 8.0 assists as a fifth-year player for coach Pete Hutchins at the New Hampton School in the highly competitive Class Adivision of the New England Preparatory School Athletic council ... Led the Huskies in Assists ... Ranked as the team's second-leading scorer.

Three-year starter for coach Chris Renner at Ballard High School in Louisville, Ky., where he helped pace the Bruins to a three-year composite mark of 86-16 (.843) and a pair of Sweet 16 state tournament appearances. ... Averaged 16.1 points, 8.1 rebounds, 4.2 assists and 2.3 steals per game to earn fi rst-team all-state honors. ... Chosen the 7th Region Player of the Year in 2006-07. ... Capped his Ballard High School career by representing his home state (along with State sophomore guard Riley Benock) in the Indiana Kentucky All-Star series. ... Recorded 11 double-doubles in 2006-07, including a triple-double with 12 points, 11 assists and 10 rebounds in only 18 minutes against Manual in the regional tournament. ... Posted 10 games with 20 or more points in 2006-07, including a season-high 31 points, 11 boards, seven steals and fi ve assists versus St. Xavier. ... Named MVP of the prestigious 2007 Louisville Invitational Tournament (LIT), averaging 22.5 points on 65-percent shooting (39-60 FGs) during the four-game tourney. ... Tipped off the LIT with a 29-point perfor-mance (13-18 FGs) against Pleasure Ridge Park. ... Capped a mid-season, six-game stretch, ir which he averaged 24.0 points on 62.6 percent shooting (57-91 FGs), with a 28-point effort versus Waggener. ... Credited with double-digit rebounds 12 times in 2006-07, including 20 and 16 boards (22 of the 36 rebounds were offensive) his first two outings of the year. ... Named to the 2007 Kentucky High School Athletic Association (KHSAA) Sweet 16 All-Tournament Team after leading the Bruins to a 35-3 record and a state runner-up fi nish. ... Averaged 14.3 points, 6.6 rebounds, 4.9 assists and 2.2 steals per contest as a junior to earn third-team allstate laurels from the Courier- Journal newspaper and help pace the 2005-06 Ballard club to a 22-10 mark. ... Averaged 6.9 points, 4.0 assists, 3.4 rebounds and 2.1 steals an outing as a sophomore starter for the Bruins' 29-3 Sweet 16 ballclub in 2004-05. ... Originally signed with Indiana-Purdue-Indianapolis (IUPUI) after high school.

# Personal

Antiquam Beckham was born November 14, 1988, in Louisville, Ky. ... Majoring in business ... The son of Debra Beckham.

### Did You Know?

Besides basketball, Twany's favorite activity is shopping. He chose his number because he grew up on 10th Street.

SEAS	SON/CAREER HIGHS
Points	•
Season	9 vs. Detroit (11/22/10)
Career	9 vs. Detroit (11/22/10)
Rebound	S
Season	5, three times
Career	5, three times
Field Goa	als
Season	4 vs. Detroit (11/22/10)
Career	4 vs. Detroit (11/22/10)
Field Goa	al Attempts
Season	8 vs. Detroit (11/22/10)
Career	8 vs. Detroit (11/22/10)
Three-Po	int Field Goals
Season	1 vs. Washington St. (12/22/10)
Career	1 vs. Washington St. (12/22/10)
Three-Po	int Attempts
Season	2 vs. Washington St. (12/22/10)
Career	2 vs. Washington St. (12/22/10)
Free Thro	ows
Season	4, twice
Career	4, twice
Free Thro	ow Attempts
Season	6 at St. Bonaventure (11/25/08)
Career	6 at St. Bonaventure (11/25/08)
Assists	
Season	7 vs. Appalachian St. (11/19/10)
Career	7 vs. Appalachian St. (11/19/10)
Steals	
Season	3, twice
Career	3, twice
Blocked \$	Shots
Season	1, twice
Career	1, twice
Minutes F	•
Season	26 vs. Appalachian St (11/19/10)
_	00 1 1 1 0 (4444040)

MISCELLANEOUS	2010-11	CAR
Dunks	0	0
Double-Figure		
Scoring Games	0	0
Double-Figure		
Rebounding Games	0	0
Games With		
Double-Double	0	0
Games Led UK		
in Scoring	0	0
Games Led UK		
in Rebounding	0	0
Games Led UK		
in Assists	0	0
Games With		
3+ Assists	4	10
Games With		
3+ Blocks	0	0
Games With		
3+ Steals	2	2
Games With		
3+ Three-Pointers	0	0

26 vs. Appalachian St (11/19/10)

Career

# **High School**

# **BECKHAM'S Career Stats**

Year	GP-S	MinAvg.	FG-A	Pct.	3FG-A	Pct.	FT-A	Pct	RebAvg.	PF-D	Α	TO	Blk	Stl	PtsAvg.
2008-09 (MSU)	33-0	277-8.4	19-52	.365	0-6	.000	16-32	.500	48-1.5	23-0	39	37	1	13	54-1.6
2010-11 (MSU)	14-5	220-15.7	18-52	.346	1-7	.143	3-6	.500	31-2.2	21-0	29	23	1	16	40-2.9
Total	17-0	74-4.4	6-19	.316	4-11	.364	4-4	1.000	12-0.7	6-0	6	4	0	1	20-1.2

# Ryan Harrow



6-2 • 175
Sophomore • Guard
Marietta, Ga.
N.C. State

2010-11 N.C. State Started seven of the final eight games of the season at point guard, and 10 of the last 15 overall ... He came off the bench in the first 16 games of the season ... Returned to action at Duke on Feb. 5 after missing two games due to illness ... In the nine games since he came back he averaged 5.7 points, compared

to 11.4 points in

the five games before he got sick ... Tied for fourth on the team in scoring (9.3) and second with 3.3 assists per game ... Ranked seventh in the ACC in assist/turnover ratio (1.9) ... Would have led the ACC in free throw percentage, but he did not have enough made free throws (2.5 per game) ... Has hit 87.0 percent (67-77) from the line ... Scored 12 points in the ACC Tournament against Maryland ... Earned his first career start at Florida State, scoring 17 points in 21 minutes ... Named the ACC Rookie of the Week on Dec. 15 after his performance against USC Upstate ... Came off the bench to score a career-best 20 points on 10-of-13 shooting ... Also dished out five assists to zero turnovers and added three steals ... Recorded his first career double-double when he had 11 points and 10 assists against East Carolina at the Charleston Classic.

### **High School**

A third-team Parade All-America selection ... Played at Walton High School in Marietta, Ga. ... Coached by Joe Goydish ... Named the Georgia Gatorade Player of the Year as a senior ... Was the Georgia 5A Player of the Year ... Named Mr. Cobb County Basketball as well ... Finished with over 2,000 career points in just three years at Walton ... Averaged a county-high 31.4 points as a senior ... Also named Georgia 5A all-state first-team selection and Mr. Cobb County Basketball as a junior ... Averaged 27.8 points, 6.0 assists, 3.1 steals as a junior ... Played part of his sophomore season at Concord (N.C.) Cannon School ... Was leading the team with 16 points and five assists a game, before transferring back to Walton High School ... After his senior season, played in the Derby Festival Classic and the Capital Classic ... Played in the Adidas Nations Tournament in France in the summer of 2009 ... Ranked the 25th-best overall prospect by Scout.com and the No. 8 point guard and a fivestar prospect ... The No. 19 player nationally and No. 7 point guard according to Rivals. com ... Ranked No. 39 on the ESPNU 100 list ... No. 19 nationally according to PrepStars.com.

### Personal

Ryan Harrow was born April 22, 1991, in Ft. Lauderdale, Fla. ... The son of Fern Matthews and Mark Harrow.

### Did You Know?

Ryan says the true definition of a hero is his mother, Fern Matthews. His favorite activity outside of basketball is relaxing and watching movies.

# **SEASON/CAREER HIGHS**

SEAS	UN/CAREER HIGHS
Points	
Season	20 vs. USC Upstate (12/21/10)
Career	20 vs. USC Upstate (12/21/10)
Rebounds	<b>3</b>
Season	5 vs. Florida St. (3/6/11)
Career	5 vs. Florida St. (3/6/11)
Field Goa	ls
Season	10 vs. USC Upstate (12/21/10)
Career	10 vs. USC Upstate (12/21/10)
Field Goa	I Attempts
Season	13, twice
Career	13, twice
Three-Poi	nt Field Goals
Season	1, 12 times
Career	1, 12 times
Three-Poi	nt Attempts
Season	4, three times
Career	4, three times
Free Thro	ws
Season	2, twice
Career	2, twice
Free Thro	w Attempts
Season	9 vs. Youngstown St. (12/16/10)
Career	9 vs. Youngstown St. (12/16/10)
Assists	
Season	10 vs. East Carolina (11/18/10)
Career	10 vs. East Carolina (11/18/10)
Steals	
Season	3, three times
Career	3, three times
Blocked S	
Season	1, four times
Career	1, four times
Minutes P	,
Season	34, two times

MISCELLANEOU	JS 2010-11	CAR
Dunks	2	2
Double-Figure		
Scoring Games	13	13
Double-Figure		
Rebounding Games	0	0
Games With		
Double-Double	1	1
Games Led UK		
in Scoring	0	0
Games Led UK		
in Rebounding	0	0
Games Led UK		
in Assists	0	0
Games With		
3+ Assists	17	17
Games With		
3+ Blocks	0	0
Games With		
3+ Steals	3	3
Games With		
3+ Three-Pointers	0	0

34, two times

Career

# **HARROW'S Career Stats**

Year	GP-S	MinAvg.	FG-A	Pct.	3FG-A	Pct.	FT-A	Pct	RebAvg.	PF-D	Α	TO	Blk	Stl	PtsAvg.
2010-11(NCSU)	29-10	666-23	96-246	.390	12-54	.222	67-77	.870	54-1.9	40-0	96	51	4	22	271-9.3
Total	29-10	666-23	96-246	.390	12-54	.222	67-77	.870	54-1.9	40-0	96	51	4	22	271-9.3

# **Anthony Davis**





# **High School**

Averaged 32 points, 22 rebounds, and seven blocked shots as a senior at Perspectives Charter High School in Chicago, Illinois ... One of four finalists for the Morgan Wootten National Player of the Year Award ... One of five finalists for the Naismith Award for the national high school player of the year ... Named All-Conference three consecutive years ... Parade first team All-American ... Has been on the Honor Roll since his freshman year of high school ... Ranked first on

ESPNU's Top 100, first overall by Scout.com, and second by Rivals.com ... Received 2011 McDonald's All-American Honors ... Scored 16 points with 10 rebounds for the USA team in the Nike Hoops Summit ... Scored 14 points with six rebounds and four blocks in the McDonald's All American Game ... Named Co-MVP of the Jordan Brand Classic All-American Game with 29 points, 11 rebounds, and four blocks


#### Personal

Son of Anthony and Erainer Davis ... Chose Kentucky over Depaul, Ohio State, and Syracuse

### Did You Know?

Anthony defines the word hero as someone who looks out for other people; someone who thinks of other people not themselves. Something few people know about Anthony is that he is scared of the dark.

# **Michael Kidd-Gilchrist**





# **High School**

Averaged 20.2 points and 11 rebounds for a St. Patrick High School team that had an undefeated record until losing in the New Jersey State championship ... One of four finalists for the Morgan Wootten National Player of the Year Award... One of five finalists for the Naismith Award for the national high school player of the year ... Parade fourth team All-American ... Ranked third by ESPNU's Top

100, fifth overall by Scout.com, and third by Rivals.com ... Received 2011 McDonald's All-American Honors ... Scored 16 points with 12 rebounds and four assists in the McDonald's All-American Game ... Scored 12 points with seven rebounds in the Jordan Brand Classic All-American Game ... Scored 16 points, five rebounds, and five assists for the USA team in the Nike Hoops Summit ... 2009 New Jersey Gatorade Player of the Year ... A three-time New Jersey All State Selection

### Personal


Son of Cindy and Vincent Richardson ... Chose Kentucky over Connecticut, Florida State, Indiana, Memphis, Rutgers and Villanova.

### Did You Know?

The reason Michael chose the number 14 is because it means a lot to him, his dad's birthday is April 14.

During his down time, Michael enjoys video games and watching Disney movies.

# **Brian Long**





# Personal

Son of Brian and Patricia Long ... Has two brothers, Keith and Travis, that played college basketball, Keith at UNLV and Travis at Memphis ... Father played basketball at Creighton

# Did You Know?

Brian is still a big fan of cartoons and lists spiders as his biggest fear. He chose his jersey number because he likes Jimmer Fredette.

# **High School**

Averaged 9.6 pts. and 5.0 assists per game in senior season at River Dell High School ... Named First Team All- Conference Big North ... Honorable Mention All-County (Bergen County) ... Helped lead team to state playoffs ... As a junior, averaged 9.0 pts. and 4.0 assists per game ... Named Second Team All-League (Bergen County scholastic League)

# **Sam Malone**





### Personal

Son of Joe and Linda Malone ... Has two brothers, Joe Jr. and Charlie and a sister, Carolyn


# Did You Know?

Sam's most prized possession is his cell phone and when he's not playing basketball, he enjoys cooking, golfing and going to the beach. His favorite basketball memory is winning the Eastern Massachusetts championship at the Boston Garden his sophomore year.

# **High School**

Averaged 14.0 pts, 9.0 assists and 4.0 steals as a senior at Scituate HS ... Named a 2011 League All-Star ... Helped lead The Tilton School (N.H.) to a 2009 National Prep title ... 2008 state finalist with Tilton High School

# **Marquis Teague**





# **High School**

Averaged 22.7 points, 5.9 assists, and 4.2 rebounds for Pike High School ... One of five finalists for the Naismith Award for the national high school player of the year ... Parade fourth team All-American ... Ranked seventh by ESPNU's Top 100, seventh overall by Scout.com, and fifth by Rivals.com ... Received 2011 McDonald's All-American Honors ... Scored nine points

with three assists in the McDonald's All-American Game ... Scored 14 points with seven assists in the Jordan Brand Classic All-American Game ... Scored six points with three assists and four rebounds for the USA team in the Nike Hoops Summit ... Scored 18 points with five assists in the Kentucky-Indiana All-Star Game including the game winning jump shot with 0.9 seconds left


#### Personal

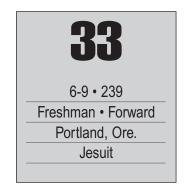
Son of Shawn and Carol Teague ... Chose Kentucky over Cincinnati, Indiana, Louisville, Ohio State, and Purdue ... His brother Jeff is currently on the Atlanta Hawks roster and starred at Wake Forest ... Father played collegiately at Boston U.

# Did You Know?

Marquis' most prized possession is his USA Gold medal. His greatest fear is not being successful. The reason he wears the number 25 is because a close friend of his died from cancer and he wore the number 25.

# **Kyle Wiltjer**





# **High School**

Averaged 19.6 points, 7.8 rebounds, and 2.5 assists as a senior for Jesuit High School ... Received 2011 McDonald's All-American Honors ... Ranked 18th by ESPNU's Top 100, 22nd overall by Scout.com, and 22nd by Rivals.com ... Scored 11 points with two

rebounds in the McDonald's All-American Game ... Scored eight points with five rebounds in the Jordan Brand Classic All-American Game ... Scored 12 points for the World Team in the Nike Hoops Summit ... 2011 Oregon Gatorade Player of the Year ... Three time Oregon 6A State Champion ... Oregon Class 6A Player of the Year

# Personal

Son of Greg and Carol Wiltjer ... Father, Greg, was a member of the Canadian national basketball team in the 1984 Summer Olympics ... Chose Kentucky over California, Georgia Tech, Gonzaga, Kansas, Texas, and Wake Forest.

### Did You Know?

One of Kyle's most memorable moments was hitting a game-winner in the FIBA world qualifiers in the bronze medal game. Wiltjer, who stands at 6-9, has a couple big fears, including tall heights and the dark.



# NO. 11/3 KENTUCKY (29-9) FINAL SEASON NOTES

2011 SEC Tournament Champions • 2011 East Regional Champions 2011 Final Four Participants

UK Media Relations • 859.257.3838 (o) • UKathletics.com Basketball Contacts: DeWayne Peevy (DeWayne.Peevy@uky.edu), John Hayden (John.Hayden@uky.edu) • Metz Camfield (Metz.Camfield@uky.edu)

# SCHEDULE/RESULTS (29-9, 10-6 SEC)

N. 1         PIKEVILLE (Exh.) [FSS]         W, 97-66           N. 5         DILLARD (Exh.) [FSS]         W, 122-54           N. 12         EAST TENNESSEE STATE [FSS]         W, 88-65           N. 19 ¹ at Portland [ESPNU]         W, 76-64           N. 22 ² vs. Oklahoma [ESPN2]         W, 76-64           N. 23 ² vs. 13/11 Washington [ESPN]         W, 74-67           N. 24 ² vs. UConn [ESPN]         L, 84-67           N. 30         BOSTON UNIV. [FSS]         W, 91-57           D. 4         at North Carolina [CBS]         L, 75-73           D. 8 ³ vs. 23/23 Notre Dame [ESPN]         W, 72-58           D. 11         INDIANA [ESPN]         W, 81-62           D. 18         MISSISSIPPI VALLEY STATE [CSS]         W, 85-60           D. 22         WINTHROP [FSS]         W, 99-52           D. 28         COPPIN STATE [FSS]         W, 91-61           D. 31         at 22/20 Louisville [CBS]         W, 78-63           J. 3         PENNSYLVANIA [ESPNU]         W, 86-62           J. 8 * at Georgia [SEC Network]         L, 77-70           J. 11 * AUBURN [ESPNU]         W, 78-54           J. 15 * LSU [SEC NETWORK]         W, 82-44           J. 18 * at Alabama [ESPN]         L, 68-66           J. 29 * GEORGIA [ESPN]	Date	Opponent	Result/Time
N. 5         DILLARD (Exh.) [FSS]         W, 122-54           N. 12         EAST TENNESSEE STATE [FSS]         W, 88-65           N. 19 ¹ at Portland [ESPNU]         W, 76-64           N. 22 ² vs. Oklahoma [ESPN2]         W, 76-64           N. 23 ² vs. 13/11 Washington [ESPN]         W, 74-67           N. 24 ² vs. UConn [ESPN]         L, 84-67           N. 30         BOSTON UNIV. [FSS]         W, 91-57           D. 4         at North Carolina [CBS]         L, 75-73           D. 8 ³ vs. 23/23 Notre Dame [ESPN]         W, 72-58           D. 11         INDIANA [ESPN]         W, 81-62           D. 12         WINTHROP [FSS]         W, 85-60           D. 22         WINTHROP [FSS]         W, 85-60           D. 23         COPPIN STATE [FSS]         W, 91-61           D. 31         at 22/20 Louisville [CBS]         W, 78-63           J. 3         PENNSYLVANIA [ESPNU]         W, 86-62           J. 8 * at Georgia [SEC Network]         L, 77-70           J. 11 * AUBURN [ESPNU]         W, 78-54           J. 15 * LSU [SEC NETWORK]         W, 82-44           J. 18 * at Alabama [ESPN]         L, 68-66           J. 29 * GEORGIA [ESPN]         W, 66-60           F. 1 * at Ole Miss [ESPNU]         L, 71-69	N. 1	PIKEVILLE (Exh.) [FSS/BBSN]	W, 97-66
N. 19 ¹ at Portland [ESPNU] W, 79-48 N. 22 ² vs. Oklahoma [ESPN2] W, 76-64 N. 23 ² vs. 13/11 Washington [ESPN] W, 74-67 N. 24 ² vs. UConn [ESPN] L, 84-67 N. 30 BOSTON UNIV. [FSS] W, 91-57 D. 4 at North Carolina [CBS] L, 75-73 D. 8 ³ vs. 23/23 Notre Dame [ESPN] W, 81-62 D. 11 INDIANA [ESPN] W, 81-62 D. 18 MISSISSIPPI VALLEY STATE [CSS] W, 85-60 D. 22 WINTHROP [FSS] W, 91-61 D. 31 at 22/20 Louisville [CBS] W, 78-63 J. 3 PENNSYLVANIA [ESPNU] W, 86-62 J. 8 * at Georgia [SEC Network] L, 77-70 J. 11 * AUBURN [ESPNU] W, 82-44 J. 15 * LSU [SEC NETWORK] W, 82-44 J. 15 * LSU [SEC NETWORK] W, 66-60 F. 1 * at Ole Miss [ESPNU] L, 71-69 F. 5 * at rv/24 Florida [ESPN] L, 70-68 F. 8 * TENNESSEE [ESPN] W, 78-54 F. 12 * at 23/24 Vanderbilt [CBS] L, 81-77 F. 15 * MISSISSIPPI STATE [ESPN] W, 85-79 F. 19 * SOUTH CAROLINA [SEC Network] L, 77-76 (ot) F. 26 * 13/13 FLORIDA [CBS] W, 76-68 M. 1 * 21/20 VANDERBILT [ESPN] W, 68-66 M. 6 * at Tennessee [CBS] W, 64-58 M. 13 * 4 12/13 Florida [ABC] W, 75-64 M. 19 * 5 22/rv West Virginia [CBS] W, 59-57 M. 19 * 5 22/rv West Virginia [CBS] W, 76-69 M. 27 * 6 7/7 North Carolina [CBS] W, 76-69 M. 27 * 6 7/7 North Carolina [CBS] W, 76-69 M. 27 * 6 7/7 North Carolina [CBS] W, 76-69 M. 27 * 6 7/7 North Carolina [CBS] W, 76-69	N. 5		W, 122-54
N. 22 2 vs. Oklahoma [ESPN2] W, 76-64 N. 23 2 vs. 13/11 Washington [ESPN] W, 74-67 N. 24 2 vs. UConn [ESPN] L, 84-67 N. 30 BOSTON UNIV. [FSS] W, 91-57 D. 4 at North Carolina [CBS] L, 75-73 D. 8 3 vs. 23/23 Notre Dame [ESPN] W, 72-58 D. 11 INDIANA [ESPN] W, 81-62 D. 18 MISSISSIPPI VALLEY STATE [CSS] W, 85-60 D. 22 WINTHROP [FSS] W, 91-61 D. 31 at 22/20 Louisville [CBS] W, 78-63 J. 3 PENNSYLVANIA [ESPNU] W, 86-62 J. 8 * at Georgia [SEC Network] L, 77-70 J. 11 * AUBURN [ESPNU] W, 82-44 J. 15 * LSU [SEC NETWORK] W, 82-44 J. 15 * LSU [SEC NETWORK] W, 66-60 F. 1 * at Ole Miss [ESPNU] L, 71-69 F. 5 * at rv/24 Florida [ESPN] L, 70-68 F. 8 * TENNESSEE [ESPN] W, 73-61 F. 12 * at 23/24 Vanderbilt [CBS] L, 81-77 F. 15 * MISSISSIPPI STATE [ESPN] W, 85-79 F. 19 * SOUTH CAROLINA [SEC Network] L, 77-76 (ot) F. 26 * 13/13 FLORIDA [CBS] W, 76-68 M. 1 * 21/20 VANDERBILT [ESPN] W, 68-66 M. 6 * at Tennessee [CBS] W, 75-56 M. 12 * Alabama [ABC] W, 75-56 M. 13 * 4 12/13 Florida [ABC] W, 75-57 M. 19 * 5 22/rv West Virginia [CBS] W, 71-63 M. 25 * 6/1/1 Ohio State [CBS] W, 59-57 M. 19 * 5 22/rv West Virginia [CBS] W, 76-69 M. 27 * 6/7/7 North Carolina [CBS] W, 76-69 M. 27 * 6/7/7 North Carolina [CBS] W, 76-69 M. 27 * 6/7/7 North Carolina [CBS] W, 76-69	N. 12	EAST TENNESSEE STATE [FS	SS] W, 88-65
N. 23 2 vs. 13/11 Washington [ESPN] N. 24 2 vs. UConn [ESPN] N. 30 BOSTON UNIV. [FSS] D. 4 at North Carolina [CBS] D. 4 at North Carolina [CBS] D. 5 vs. 23/23 Notre Dame [ESPN] D. 6 vs. 23/23 Notre Dame [ESPN] D. 11 INDIANA [ESPN] D. 12 WINTHROP [FSS] D. 13 MISSISSIPPI VALLEY STATE [CSS] D. 14 COPPIN STATE [FSS] D. 15 W, 91-61 D. 16 V, 78-62 D. 17 V, 78-63 D. 18 WISSISIPPI VALLEY STATE [CSS] D. 19 WINTHROP [FSS] D. 20 WINTHROP [FSS] D. 21 WINTHROP [FSS] D. 22 WINTHROP [FSS] D. 23 COPPIN STATE [FSS] D. 24 COPPIN STATE [FSS] D. 25 COPPIN STATE [FSS] D. 26 COPPIN STATE [FSS] D. 27 V, 78-63 D. 27 V, 78-64 D. 31 At 22/20 Louisville [CBS] D. 31 At 22/20 Louisville [CBS] D. 31 At 26/20 Louisville [CBS] D. 32 V, 78-63 D. 34 * TENNEV [TSPNU] D. 37 V, 78-54 D. 38 * AT Alabama [ESPN] D. 38 * AT SOUTH CAROLINA [ESPNU] D. 39 * GEORGIA [ESPN] D. 40 W, 66-60 D. 41 * AT OLD MISS [ESPNU] D. 41 * AUBURN [TSPNU] D. 42 * AT SOUTH CAROLINA [TSPN] D. 43 * AT Alabama [TSPN] D. 44 Vanderbilt [CBS] D. 45 * COPPIN TATE [TSPN] D. 46 * TENNESSEE [TSPN] D. 47-76 (ot) D. 47 VANDERBILT [TSPN] D. 48 VANDERBILT [TSPN] D. 49 VANDERBILT [TSPN] D. 40 W, 75-66 D. 41 * Alabama [ABC] D. 41 * Alabama [ABC] D. 40 W, 75-57 D. 41 * Alabama [ABC] D. 42 * Alabama [ABC] D. 43 * Alabama [ABC] D. 44 * Alabama [ABC] D. 55 * Alabama [ABC] D. 75 * Princeton [CBS] D. 76-69 D. 50 * 77 * North Carolina [CBS] D. 77-69 D. 76-69 D. 76 * 77 * North Carolina [CBS] D. 77-69 D. 76-69 D. 76-69 D. 76 * 77 * North Carolina [CBS] D. 77-69 D. 76-69 D. 76-69 D. 77-70 * North Carolina [CBS] D. 77-69 D. 77-70 * North Carolina [CBS] D. 77-69 D. 77-70 * North Carolina [CBS] D. 77-69 D. 77-70 * North Carolina [CBS] D. 77-76-70 D. 77-70 * North Carolina [CBS] D. 77-76-70 D. 77-70 * North Carolina [CBS] D. 77-76-70 D. 77-70	N. 19 <sup>1</sup>	at Portland [ESPNU]	
N. 24			
N. 30   BOSTON UNIV. [FSS]   W, 91-57			W, 74-67
D. 4         at North Carolina [CBS]         L, 75-73           D. 8         3 vs. 23/23 Notre Dame [ESPN]         W, 72-58           D. 11         INDIANA [ESPN]         W, 81-62           D. 18         MISSISSIPPI VALLEY STATE [CSS]         W, 85-60           D. 22         WINTHROP [FSS]         W, 99-52           D. 28         COPPIN STATE [FSS]         W, 91-61           D. 31         at 22/20 Louisville [CBS]         W, 78-63           J. 3         PENNSYLVANIA [ESPNU]         W, 86-62           J. 8         * at Georgia [SEC Network]         L, 77-70           J. 11         * AUBURN [ESPNU]         W, 78-53           J. 15         * LSU [SEC NETWORK]         W, 82-44           J. 18         * at Alabama [ESPN]         L, 68-66           J. 29         * GEORGIA [ESPN]         W, 67-58           J. 29         * GEORGIA [ESPN]         W, 66-60           F. 1         * at Ole Miss [ESPNU]         L, 71-69           F. 5         * at rv/24 Florida [ESPN]         W, 73-61           F. 12         * at 23/24 Vanderbilt [CBS]         L, 81-77           F. 15         * MISSISSIPPI STATE [ESPN]         W, 75-61           F. 23         * at Arkansas [SEC Network]         L, 77-76 (ot)			
D. 8         3 vs. 23/23 Notre Dame [ESPN]         W, 72-58           D. 11         INDIANA [ESPN]         W, 81-62           D. 18         MISSISSIPPI VALLEY STATE [CSS]         W, 85-60           D. 22         WINTHROP [FSS]         W, 99-52           D. 28         COPPIN STATE [FSS]         W, 91-61           D. 31         at 22/20 Louisville [CBS]         W, 78-63           J. 3         PENNSYLVANIA [ESPNU]         W, 86-62           J. 8         * at Georgia [SEC Network]         L, 77-70           J. 11         * AUBURN [ESPNU]         W, 78-54           J. 15         * LSU [SEC NETWORK]         W, 82-44           J. 18         * at Alabama [ESPN]         L, 68-66           J. 22         * at South Carolina [ESPN]         W, 67-58           J. 29         * GEORGIA [ESPN]         W, 67-58           J. 29         * GEORGIA [ESPN]         L, 71-69           F. 5         * at rv/24 Florida [ESPN]         L, 70-68           F. 8         * TENNESSEE [ESPN]         W, 73-61           F. 12         * at 23/24 Vanderbilt [CBS]         L, 81-77           F. 15         * MISSISSIPPI STATE [ESPN]         W, 85-79           F. 19         * SOUTH CAROLINA [SEC Network]         W, 76-68			
D. 11         INDIANA [ESPN]         W, 81-62           D. 18         MISSISSIPPI VALLEY STATE [CSS]         W, 85-60           D. 22         WINTHROP [FSS]         W, 89-52           D. 28         COPPIN STATE [FSS]         W, 91-61           D. 31         at 22/20 Louisville [CBS]         W, 78-63           J. 3         PENNSYLVANIA [ESPNU]         W, 86-62           J. 8         * at Georgia [SEC Network]         L, 77-70           J. 11         * AUBURN [ESPNU]         W, 78-54           J. 15         * LSU [SEC NETWORK]         W, 82-44           J. 18         * at Alabama [ESPN]         L, 68-66           J. 29         * GEORGIA [ESPN]         W, 67-58           J. 29         * GEORGIA [ESPN]         W, 66-60           F. 1         * at Ole Miss [ESPNU]         L, 71-69           F. 5         * at rv/24 Florida [ESPN]         L, 70-68           F. 8         * TENNESSEE [ESPN]         W, 73-61           F. 12         * at 23/24 Vanderbilt [CBS]         L, 81-77           F. 15         * MISSISSIPPI STATE [ESPN]         W, 85-79           F. 19         * SOUTH CAROLINA [SEC Network]         W, 70-59           F. 23         * at Arkansas [SEC Network]         L, 77-76 (ot)			
D. 18 MISSISSIPPI VALLEY STATE [CSS] W, 85-60 D. 22 WINTHROP [FSS] W, 99-52 D. 28 COPPIN STATE [FSS] W, 91-61 D. 31 at 22/20 Louisville [CBS] W, 78-63 J. 3 PENNSYLVANIA [ESPNU] W, 86-62 J. 8 * at Georgia [SEC Network] L, 77-70 J. 11 * AUBURN [ESPNU] W, 78-54 J. 15 * LSU [SEC NETWORK] W, 82-44 J. 18 * at Alabama [ESPN] L, 68-66 J. 22 * at South Carolina [ESPN] W, 67-58 J. 29 * GEORGIA [ESPN] W, 66-60 F. 1 * at Ole Miss [ESPNU] L, 71-69 F. 5 * at rv/24 Florida [ESPN] W, 73-61 F. 12 * at 23/24 Vanderbilt [CBS] L, 81-77 F. 15 * MISSISSIPPI STATE [ESPN] W, 85-79 F. 19 * SOUTH CAROLINA [SEC Network] W, 90-59 F. 23 * at Arkansas [SEC Network] L, 77-76 (ot) F. 26 * 13/13 FLORIDA [CBS] W, 76-68 M. 1 * 21/20 VANDERBILT [ESPN] W, 68-66 M. 6 * at Tennessee [CBS] W, 64-58 M. 11 * 4 Ole Miss [SEC Network] W, 75-66 M. 12 * 4 Alabama [ABC] W, 75-54 M. 19 * 5 22/rv West Virginia [CBS] W, 59-57 M. 19 * 5 22/rv West Virginia [CBS] W, 76-69 M. 27 * 6 7/7 North Carolina [CBS] W, 76-69 M. 27 * 6 7/7 North Carolina [CBS] W, 76-69 M. 27 * 6 7/7 North Carolina [CBS] W, 76-69 M. 27 * 6 7/7 North Carolina [CBS] W, 76-69			
D. 22         WINTHROP [FSS]         W, 89-52           D. 28         COPPIN STATE [FSS]         W, 91-61           D. 31         at 22/20 Louisville [CBS]         W, 78-63           J. 3         PENNSYLVANIA [ESPNU]         W, 86-62           J. 8         * at Georgia [SEC Network]         L, 77-70           J. 11         * AUBURN [ESPNU]         W, 78-54           J. 15         * LSU [SEC NETWORK]         W, 82-44           J. 18         * at Alabama [ESPN]         L, 68-66           J. 29         * GEORGIA [ESPN]         W, 66-60           F. 1         * at Ole Miss [ESPNU]         L, 71-69           F. 3         * at riv/24 Florida [ESPN]         L, 70-68           F. 8         * TENNESSEE [ESPN]         W, 73-61           F. 12         * at 23/24 Vanderbilt [CBS]         L, 81-77           F. 15         * MISSISSIPPI STATE [ESPN]         W, 85-79           F. 19         * SOUTH CAROLINA [SEC Network]         W, 90-59           F. 23         * at Arkansas [SEC Network]         L, 77-76 (ot)           F. 26         * 13/13 FLORIDA [CBS]         W, 76-68           M. 1         * 21/20 VANDERBILT [ESPN]         W, 68-66           M. 6         * at Tennessee [CBS]         W, 64-58 <td></td> <td></td> <td></td>			
D. 28         COPPIN STATE [FSS]         W, 91-61           D. 31         at 22/20 Louisville [CBS]         W, 78-63           J. 3         PENNSYLVANIA [ESPNU]         W, 86-62           J. 8         * at Georgia [SEC Network]         L, 77-70           J. 11         * AUBURN [ESPNU]         W, 78-54           J. 15         * LSU [SEC NETWORK]         W, 82-44           J. 18         * at Alabama [ESPN]         L, 68-66           J. 22         * at South Carolina [ESPN]         W, 66-58           J. 29         * GEORGIA [ESPN]         W, 66-60           F. 1         * at Ole Miss [ESPNU]         L, 71-69           F. 5         * at rv/24 Florida [ESPN]         L, 70-68           F. 8         * TENNESSEE [ESPN]         W, 73-61           F. 12         * at 23/24 Vanderbilt [CBS]         L, 81-77           F. 15         * MISSISSIPPI STATE [ESPN]         W, 85-79           F. 19         * SOUTH CAROLINA [SEC Network]         W, 90-59           F. 23         * at Arkansas [SEC Network]         L, 77-76 (ot)           F. 26         * 13/13 FLORIDA [CBS]         W, 76-68           M. 1         * 21/20 VANDERBILT [ESPN]         W, 68-66           M. 6         * at Tennessee [CBS]         W, 64-58 <td></td> <td></td> <td></td>			
D. 31         at 22/20 Louisville [CBS]         W, 78-63           J. 3         PENNSYLVANIA [ESPNU]         W, 86-62           J. 8         * at Georgia [SEC Network]         L, 77-70           J. 11         * AUBURN [ESPNU]         W, 78-54           J. 15         * LSU [SEC NETWORK]         W, 82-44           J. 18         * at Alabama [ESPN]         L, 68-66           J. 22         * at South Carolina [ESPN]         W, 67-58           J. 29         * GEORGIA [ESPN]         W, 67-58           J. 29         * GEORGIA [ESPN]         L, 71-69           F. 1         * at Ole Miss [ESPNU]         L, 71-69           F. 5         * at rv/24 Florida [ESPN]         L, 70-68           F. 8         * TENNESSEE [ESPN]         W, 73-61           F. 10         * at 23/24 Vanderbilt [CBS]         L, 81-77           F. 10         * at 23/24 Vanderbilt [CBS]         L, 81-77           F. 11         * at 23/24 Vanderbilt [CBS]         W, 85-79           F. 12         * at 23/24 Vanderbilt [CBS]         W, 85-79           F. 13         * SOUTH CAROLINA [SEC Network]         W, 90-59           F. 23         * at Arkansas [SEC Network]         W, 76-68           M. 1         * 21/20 VANDERBILT [ESPN]         W,	D. 22		
J. 3         PENNSYLVANIA [ESPNU]         W, 86-62           J. 8         * at Georgia [SEC Network]         L, 77-70           J. 11         * AUBURN [ESPNU]         W, 78-54           J. 15         * LSU [SEC NETWORK]         W, 82-44           J. 18         * at Alabama [ESPN]         L, 68-66           J. 29         * at South Carolina [ESPN]         W, 67-58           J. 29         * GEORGIA [ESPN]         W, 66-60           F. 1         * at Ole Miss [ESPNU]         L, 71-69           F. 5         * at rv/24 Florida [ESPN]         L, 70-68           F. 8         * TENNESSEE [ESPN]         W, 73-61           F. 12         * at 23/24 Vanderbilt [CBS]         L, 81-77           F. 15         * MISSISSIPPI STATE [ESPN]         W, 85-79           F. 19         * SOUTH CAROLINA [SEC Network]         W, 90-59           F. 23         * at Arkansas [SEC Network]         L, 77-76 (ot)           F. 26         * 13/13 FLORIDA [CBS]         W, 76-68           M. 1         * 21/20 VANDERBILT [ESPN]         W, 68-66           M. 6         * at Tennessee [CBS]         W, 64-58           M. 11         4 Ole Miss [SEC Network]         W, 75-66           M. 12         4 Alabama [ABC]         W, 75-66			W, 91-61
J. 8			VV, 78-63
J. 11 * AUBURN [ESPNU]         W, 78-54           J. 15 * LSU [SEC NETWORK]         W, 82-44           J. 18 * at Alabama [ESPN]         L, 68-66           J. 22 * at South Carolina [ESPN]         W, 67-58           J. 29 * GEORGIA [ESPN]         W, 66-60           F. 1 * at Ole Miss [ESPNU]         L, 71-69           F. 5 * at rv/24 Florida [ESPN]         L, 70-68           F. 8 * TENNESSEE [ESPN]         W, 73-61           F. 12 * at 23/24 Vanderbilt [CBS]         L, 81-77           F. 15 * MISSISSIPPI STATE [ESPN]         W, 85-79           F. 19 * SOUTH CAROLINA [SEC Network]         W, 90-59           F. 23 * at Arkansas [SEC Network]         L, 77-76 (ot)           F. 26 * 13/13 FLORIDA [CBS]         W, 76-68           M. 1 * 21/20 VANDERBILT [ESPN]         W, 68-66           M. 6 * at Tennessee [CBS]         W, 64-58           M. 11 * 4 Ole Miss [SEC Network]         W, 75-66           M. 12 * 4 Alabama [ABC]         W, 75-56           M. 13 * 12/13 Florida [ABC]         W, 70-54           M. 17 * 5 Princeton [CBS]         W, 59-57           M. 19 * 5 22/rv West Virginia [CBS]         W, 71-63           M. 25 * 1/1 Ohio State [CBS]         W, 62-60           M. 27 * 6 7/7 North Carolina [CBS]         W, 76-69			
J. 15 * LSU [SEC NETWORK]         W, 82-44           J. 18 * at Alabama [ESPN]         L, 68-66           J. 22 * at South Carolina [ESPN]         W, 67-58           J. 29 * GEORGIA [ESPN]         W, 66-60           F. 1 * at Ole Miss [ESPNU]         L, 71-69           F. 5 * at rv/24 Florida [ESPN]         L, 70-68           F. 8 * TENNESSEE [ESPN]         W, 73-61           F. 12 * at 23/24 Vanderbilt [CBS]         L, 81-77           F. 15 * MISSISSIPPI STATE [ESPN]         W, 85-79           F. 19 * SOUTH CAROLINA [SEC Network]         W, 90-59           F. 23 * at Arkansas [SEC Network]         L, 77-76 (ot)           F. 26 * 13/13 FLORIDA [CBS]         W, 76-68           M. 1 * 21/20 VANDERBILT [ESPN]         W, 68-66           M. 6 * at Tennessee [CBS]         W, 64-58           M. 11 * 4 Ole Miss [SEC Network]         W, 75-66           M. 12 * 4 Alabama [ABC]         W, 72-58           M. 13 * 12/13 Florida [ABC]         W, 70-54           M. 19 * 5 22/rv West Virginia [CBS]         W, 71-63           M. 25 * 1/1 Ohio State [CBS]         W, 62-60           M. 27 * 6 7/7 North Carolina [CBS]         W, 76-69			L, //-/0
J. 18 * at Alabama [ESPN]       L, 68-66         J. 22 * at South Carolina [ESPN]       W, 67-58         J. 29 * GEORGIA [ESPN]       W, 66-60         F. 1 * at Ole Miss [ESPNU]       L, 71-69         F. 5 * at rv/24 Florida [ESPN]       L, 70-68         F. 8 * TENNESSEE [ESPN]       W, 73-61         F. 12 * at 23/24 Vanderbilt [CBS]       L, 81-77         F. 15 * MISSISSIPPI STATE [ESPN]       W, 85-79         F. 19 * SOUTH CAROLINA [SEC Network]       W, 90-59         F. 23 * at Arkansas [SEC Network]       L, 77-76 (ot)         F. 26 * 13/13 FLORIDA [CBS]       W, 76-68         M. 1 * 21/20 VANDERBILT [ESPN]       W, 68-66         M. 6 * at Tennessee [CBS]       W, 64-58         M. 11 * 4 Ole Miss [SEC Network]       W, 75-66         M. 12 * Alabama [ABC]       W, 72-58         M. 13 * 12/13 Florida [ABC]       W, 70-54         M. 19 * 5 22/rv West Virginia [CBS]       W, 59-57         M. 19 * 5 22/rv West Virginia [CBS]       W, 71-63         M. 25 * 6 1/1 Ohio State [CBS]       W, 62-60         M. 27 * 6 7/7 North Carolina [CBS]       W, 76-69			
J. 22 * at South Carolina [ESPN]       W, 67-58         J. 29 * GEORGIA [ESPN]       W, 66-60         F. 1 * at Ole Miss [ESPNU]       L, 71-69         F. 5 * at rv/24 Florida [ESPN]       L, 70-68         F. 8 * TENNESSEE [ESPN]       W, 73-61         F. 12 * at 23/24 Vanderbilt [CBS]       L, 81-77         F. 15 * MISSISSIPPI STATE [ESPN]       W, 85-79         F. 19 * SOUTH CAROLINA [SEC Network]       L, 77-76 (ot)         F. 23 * at Arkansas [SEC Network]       L, 77-76 (ot)         F. 26 * 13/13 FLORIDA [CBS]       W, 76-68         M. 1 * 21/20 VANDERBILT [ESPN]       W, 68-66         M. 6 * at Tennessee [CBS]       W, 64-58         M. 11 * 4 Ole Miss [SEC Network]       W, 75-66         M. 12 * Alabama [ABC]       W, 72-58         M. 13 * 12/13 Florida [ABC]       W, 70-54         M. 17 * Princeton [CBS]       W, 59-57         M. 19 * 5 22/rv West Virginia [CBS]       W, 71-63         M. 25 * 6 1/1 Ohio State [CBS]       W, 62-60         M. 27 * 6 7/7 North Carolina [CBS]       W, 76-69			
J. 29 * GEORGIA [ESPN]         W, 66-60           F. 1 * at Ole Miss [ESPNU]         L, 71-69           F. 5 * at rv/24 Florida [ESPN]         L, 70-68           F. 8 * TENNESSEE [ESPN]         W, 73-61           F. 12 * at 23/24 Vanderbilt [CBS]         L, 81-77           F. 15 * MISSISSIPPI STATE [ESPN]         W, 85-79           F. 19 * SOUTH CAROLINA [SEC Network]         W, 90-59           F. 23 * at Arkansas [SEC Network]         L, 77-76 (ot)           F. 26 * 13/13 FLORIDA [CBS]         W, 76-68           M. 1 * 21/20 VANDERBILT [ESPN]         W, 68-66           M. 6 * at Tennessee [CBS]         W, 64-58           M. 11 * 4 Ole Miss [SEC Network]         W, 75-66           M. 12 * Alabama [ABC]         W, 72-58           M. 13 * 12/13 Florida [ABC]         W, 70-54           M. 17 * Princeton [CBS]         W, 59-57           M. 19 * 5 22/rv West Virginia [CBS]         W, 71-63           M. 25 * 6 1/1 Ohio State [CBS]         W, 62-60           M. 27 * 6 7/7 North Carolina [CBS]         W, 76-69			
F. 1       * at Ole Miss [ESPNU]       L, 71-69         F. 5       * at rv/24 Florida [ESPN]       L, 70-68         F. 8       * TENNESSEE [ESPN]       W, 73-61         F. 12       * at 23/24 Vanderbilt [CBS]       L, 81-77         F. 15       * MISSISSIPPI STATE [ESPN]       W, 85-79         F. 19       * SOUTH CAROLINA [SEC Network]       W, 90-59         F. 23       * at Arkansas [SEC Network]       L, 77-76 (ot)         F. 26       * 13/13 FLORIDA [CBS]       W, 76-68         M. 1       * 21/20 VANDERBILT [ESPN]       W, 68-66         M. 6       * at Tennessee [CBS]       W, 64-58         M. 11       * Ole Miss [SEC Network]       W, 75-66         M. 12       * Alabama [ABC]       W, 72-58         M. 13       * 12/13 Florida [ABC]       W, 70-54         M. 17       * Princeton [CBS]       W, 59-57         M. 19       * 22/rv West Virginia [CBS]       W, 71-63         M. 25       * 1/1 Ohio State [CBS]       W, 62-60         M. 27       * 67/7 North Carolina [CBS]       W, 76-69			
F. 5 * at rv/24 Florida [ESPN] L, 70-68 F. 8 * TENNESSEE [ESPN] W, 73-61 F. 12 * at 23/24 Vanderbilt [CBS] L, 81-77 F. 15 * MISSISSIPPI STATE [ESPN] W, 85-79 F. 19 * SOUTH CAROLINA [SEC Network] W, 90-59 F. 23 * at Arkansas [SEC Network] L, 77-76 (ot) F. 26 * 13/13 FLORIDA [CBS] W, 76-68 M. 1 * 21/20 VANDERBILT [ESPN] W, 68-66 M. 6 * at Tennessee [CBS] W, 64-58 M. 11 * 4 Ole Miss [SEC Network] W, 75-66 M. 12 * 4 Alabama [ABC] W, 72-58 M. 13 * 4 12/13 Florida [ABC] W, 70-54 M. 17 * 5 Princeton [CBS] W, 59-57 M. 19 * 5 22/rv West Virginia [CBS] W, 62-60 M. 27 * 6 7/7 North Carolina [CBS] W, 76-69			
F. 8 * TENNESSEE [ESPN] W, 73-61 F. 12 * at 23/24 Vanderbilt [CBS] L, 81-77 F. 15 * MISSISSIPPI STATE [ESPN] W, 85-79 F. 19 * SOUTH CAROLINA [SEC Network] W, 90-59 F. 23 * at Arkansas [SEC Network] L, 77-76 (ot) F. 26 * 13/13 FLORIDA [CBS] W, 76-68 M. 1 * 21/20 VANDERBILT [ESPN] W, 68-66 M. 6 * at Tennessee [CBS] W, 64-58 M. 11 * 4 Ole Miss [SEC Network] W, 75-66 M. 12 * 4 Alabama [ABC] W, 72-58 M. 13 * 4 12/13 Florida [ABC] W, 70-54 M. 17 * 5 Princeton [CBS] W, 59-57 M. 19 * 5 22/rv West Virginia [CBS] W, 71-63 M. 25 * 6 1/1 Ohio State [CBS] W, 62-60 M. 27 * 6 7/7 North Carolina [CBS] W, 76-69			
F. 12 * at 23/24 Vanderbilt [CBS] L, 81-77 F. 15 * MISSISSIPPI STATE [ESPN] W, 85-79 F. 19 * SOUTH CAROLINA [SEC Network] W, 90-59 F. 23 * at Arkansas [SEC Network] L, 77-76 (ot) F. 26 * 13/13 FLORIDA [CBS] W, 76-68 M. 1 * 21/20 VANDERBILT [ESPN] W, 68-66 M. 6 * at Tennessee [CBS] W, 64-58 M. 11 * 4 Ole Miss [SEC Network] W, 75-66 M. 12 * 4 Alabama [ABC] W, 72-58 M. 13 * 4 12/13 Florida [ABC] W, 70-54 M. 17 * 5 Princeton [CBS] W, 59-57 M. 19 * 5 22/rv West Virginia [CBS] W, 71-63 M. 25 * 6 1/1 Ohio State [CBS] W, 62-60 M. 27 * 6 7/7 North Carolina [CBS] W, 76-69			
F. 15 * MISSISSIPPI STATE [ESPN]       W, 85-79         F. 19 * SOUTH CAROLINA [SEC Network]       W, 90-59         F. 23 * at Arkansas [SEC Network]       L, 77-76 (ot)         F. 26 * 13/13 FLORIDA [CBS]       W, 76-68         M. 1 * 21/20 VANDERBILT [ESPN]       W, 68-66         M. 6 * at Tennessee [CBS]       W, 64-58         M. 11 * Ole Miss [SEC Network]       W, 75-66         M. 12 * Alabama [ABC]       W, 72-58         M. 13 * 12/13 Florida [ABC]       W, 70-54         M. 17 * Princeton [CBS]       W, 59-57         M. 19 * 22/rv West Virginia [CBS]       W, 71-63         M. 25 * 1/1 Ohio State [CBS]       W, 62-60         M. 27 * 7/7 North Carolina [CBS]       W, 76-69			I 81-77
F. 19 * SOUTH CAROLINA [SEC Network] W, 90-59 F. 23 * at Arkansas [SEC Network] L, 77-76 (ot) F. 26 * 13/13 FLORIDA [CBS] W, 76-68 M. 1 * 21/20 VANDERBILT [ESPN] W, 68-66 M. 6 * at Tennessee [CBS] W, 64-58 M. 11 * 4 Ole Miss [SEC Network] W, 75-66 M. 12 * 4 Alabama [ABC] W, 72-58 M. 13 * 4 12/13 Florida [ABC] W, 70-54 M. 17 * 5 Princeton [CBS] W, 59-57 M. 19 * 5 22/rv West Virginia [CBS] W, 71-63 M. 25 * 6 1/1 Ohio State [CBS] W, 62-60 M. 27 * 6 7/7 North Carolina [CBS] W, 76-69			
F. 23 * at Arkansas [SEC Network]       L, 77-76 (ot)         F. 26 * 13/13 FLORIDA [CBS]       W, 76-68         M. 1 * 21/20 VANDERBILT [ESPN]       W, 68-66         M. 6 * at Tennessee [CBS]       W, 64-58         M. 11 * 4 Ole Miss [SEC Network]       W, 75-66         M. 12 * Alabama [ABC]       W, 72-58         M. 13 * 12/13 Florida [ABC]       W, 70-54         M. 17 * Princeton [CBS]       W, 59-57         M. 19 * 5 22/rv West Virginia [CBS]       W, 71-63         M. 25 * 1/1 Ohio State [CBS]       W, 62-60         M. 27 * 6 7/7 North Carolina [CBS]       W, 76-69			
F. 26 * 13/13 FLORIDA [CBS]       W, 76-68         M. 1 * 21/20 VANDERBILT [ESPN]       W, 68-66         M. 6 * at Tennessee [CBS]       W, 64-58         M. 11 * Ole Miss [SEC Network]       W, 75-66         M. 12 * Alabama [ABC]       W, 72-58         M. 13 * 12/13 Florida [ABC]       W, 70-54         M. 17 * Princeton [CBS]       W, 59-57         M. 19 * 22/rv West Virginia [CBS]       W, 71-63         M. 25 * 1/1 Ohio State [CBS]       W, 62-60         M. 27 * 7/7 North Carolina [CBS]       W, 76-69			
M. 1       * 21/20 VANDERBILT [ESPN]       W, 68-66         M. 6       * at Tennessee [CBS]       W, 64-58         M. 11       * Ole Miss [SEC Network]       W, 75-66         M. 12       * Alabama [ABC]       W, 72-58         M. 13       * 12/13 Florida [ABC]       W, 70-54         M. 17       * Princeton [CBS]       W, 59-57         M. 19       * 5 22/rv West Virginia [CBS]       W, 71-63         M. 25       * 1/1 Ohio State [CBS]       W, 62-60         M. 27       * 7/7 North Carolina [CBS]       W, 76-69			W, 76-68
M.11       4 Ole Miss [SEC Network]       W, 75-66         M. 12       4 Alabama [ABC]       W, 72-58         M. 13       4 12/13 Florida [ABC]       W, 70-54         M. 17       5 Princeton [CBS]       W, 59-57         M. 19       5 22/rv West Virginia [CBS]       W, 71-63         M. 25       6 1/1 Ohio State [CBS]       W, 62-60         M. 27       7/7 North Carolina [CBS]       W, 76-69			W, 68-66
M. 12 <sup>4</sup> Alabama [ABC]       W, 72-58         M. 13 <sup>4</sup> 12/13 Florida [ABC]       W, 70-54         M. 17 <sup>5</sup> Princeton [CBS]       W, 59-57         M. 19 <sup>5</sup> 22/rv West Virginia [CBS]       W, 71-63         M. 25 <sup>6</sup> 1/1 Ohio State [CBS]       W, 62-60         M. 27 <sup>6</sup> 7/7 North Carolina [CBS]       W, 76-69	M. 6	* at Tennessee [CBS]	W, 64-58
M. 13 4 12/13 Florida [ABC]       W, 70-54         M. 17 5 Princeton [CBS]       W, 59-57         M. 19 5 22/rv West Virginia [CBS]       W, 71-63         M. 25 6 1/1 Ohio State [CBS]       W, 62-60         M. 27 6 7/7 North Carolina [CBS]       W, 76-69	M.11 4	<sup>4</sup> Ole Miss [SEC Network]	W, 75-66
M. 17 <sup>5</sup> Princeton [CBS]       W, 59-57         M. 19 <sup>5</sup> 22/rv West Virginia [CBS]       W, 71-63         M. 25 <sup>6</sup> 1/1 Ohio State [CBS]       W, 62-60         M. 27 <sup>6</sup> 7/7 North Carolina [CBS]       W, 76-69	M. 12 4	<sup>4</sup> Alabama [ABC]	W, 72-58
M. 19 5 22/rv West Virginia [CBS]       W, 71-63         M. 25 6 1/1 Ohio State [CBS]       W, 62-60         M. 27 6 7/7 North Carolina [CBS]       W, 76-69	M. 13 '	<sup>4</sup> 12/13 Florida [ABC]	W, 70-54
M. 25 <sup>6</sup> 1/1 Ohio State [CBS] W, 62-60 M. 27 <sup>6</sup> 7/7 North Carolina [CBS] W, 76-69	M. 17 <sup>5</sup>	<sup>5</sup> Princeton [CBS]	W, 59-57
M. 27 <sup>6</sup> 7/7 North Carolina [CBS] W, 76-69	M. 19 <sup>5</sup>	5 22/rv West Virginia [CBS]	W, 71-63
			W, 62-60
A. 2 7 9/8 Connecticut [CBS] L, 56-55	M. 27	<sup>6</sup> 7/7 North Carolina [CBS]	W, 76-69
	A. 2	7 9/8 Connecticut [CBS]	L, 56-55

<sup>1</sup> Rose Garden (Portland, Ore.); <sup>2</sup> EA Sports Maui Invitational (Lahaina Civic Center, Maui, Ha.); <sup>3</sup> DirecTV SEC/Big East Invitational (Freedom Hall, Louisville, Ky.); <sup>4</sup> SEC Tournament (Georgia Dome, Atlanta, Ga.); <sup>5</sup> NCAA Tournament (St. Pete Times Forum, Tampa,

# **KENTUCKY ENDS 2010-11 SEASON ON HIGH NOTE**

For the second consecutive year the University of Kentucky men's basketball team relied on a bevy of freshmen and inexperienced players en route to its 27th Southeastern Conference Tournament championship and a strong run through the NCAA Tournament capped off by its 14th Final Four appearance.

The Wildcats, entering what many believed to be somewhat of a rebuilding year following an unprecedented 2010 NBA Draft where five Kentucky players were drafted in the first round, turned heads by winning 29 games in head coach John Calipari's second year at the helm.

The Wildcats faced a grueling regular season schedule where they faced the eventual national champion and three of the top eight seeds in the NCAA Tournament. Similar to Calipari's first season, the Wildcats found great success at home, going a perfect 15-0 in Rupp Arena to bring Calipari's record to 33-0 in Rupp as head coach of the Cats.

After finishing the conference regular season with a 10-6 mark and entering the SEC Tournament as the No. 2 seed in the East division, UK avenged previous losses to Ole Miss and Alabama before taking down Florida in the championship. Freshman guard Brandon Knight and senior forward Josh Harrellson were named to the all-SEC Tournament team along with junior forward Darius Miller who was named the SEC Tournament Most Valuable Player.

After taking down Princeton and avenging their loss to West Virginia in last season's tournament, the Wildcats advanced to face the top overall seed in the NCAA Tournament, Ohio State. Against the Buckeyes, the Cats used a staunch defense, hot shooting and a game-winning basket from Knight to move on to their second consecutive Elite Eight.

In a battle of two of the premier teams in college basketball, Kentucky took down North Carolina and moved into a tie for first place all-time with the Tar Heels with 105 NCAA Tournament wins.

In its 14th Final Four appearance, UK faced a cold shooting night and fell to UConn for the second time in the season, shooting just 33.9 percent from the field and 33.3 percent from the free-throw line and from beyond the arc.

UK finished with a 29-9 record and is 64-12 in two years under Calipari.

# CAT SCRATCHES

# Final Rankings: Associated Press - 11th; ESPN/USA Today Coaches' Poll - 3rd Final RPI - 5th

- Kentucky completed its 108th season of basketball.
- Kentucky is the all-time NCAA leader in wins with 2,052.
- UK made its 14th appearance in the Final Four, fourth most in NCAA history.
- · John Calipari is one of only two coaches (Rick Pitino) to lead three different schools to a Final Four.
- The Cats made their national-record 51 NCAA Tournament appearance this season and have played in a record 151 NCAA Tournament games.
- UK is tied for first (North Carolina) with 105 NCAA Tournament wins.
- Kentucky won its league-leading 27th SEC Tournament title this season.
- The Wildcats tallied their 55th 20-win season.
- Brandon Knight was named the East Region Most Outstanding Player, while Josh Harrellson and DeAndre Liggins were named to the East Region All-Tournament team.
- Darius Miller was named SEC Tournament MVP, while he, Josh Harrellson and Brandon Knight were named All-Tournament team.
- Terrence Jones was named Third Team All-America by Yahoo!, while Brandon Knight received honorable mention honors.
- Doron Lamb was named Yahoo! Sports' National Sixth Man of the Year.
- Terrence Jones and Brandon Knight were named Freshman All-Americans by several outlets.
- DeAndre Liggins received Lefty Driesell Defensive All-America honors.
- Terrence Jones was named SEC Freshman/Newcomer of the Year by league coaches and the Associated Press. Brandon Knight was named SEC Freshman of the Year by Yahoo!
- Terrence Jones and Brandon Knight were named First Team All-SEC performers by league coaches, while Doron Lamb was voted Freshman All-SEC by coaches.
- Josh Harrellson finished his senior season averaging 7.6 ppg, 8.6 rpg and 1.5 bpg, while shooting an SEC best 61.1 pct. from the field. Harrellson entered his final season averaging 2.7 ppg, 2.0 rpg and 0.5 bpg.
- UK shot a school record 39.7 pct. (281-707) from 3-point range.
- The Wildcats shot 40 percent (38-95) from 3-point range in the NCAA Tournament.
- Brandon Knight averaged 20.1 ppg and shooting 42.1 pct. (32-76) from 3-point range vs. top 25 teams.

# **2010-11 Kentucky Basketball Results**

Overall 29-9 • Home 15-0 • Away 4-7 • Neutral 10-2 • SEC 10-6 • SEC Home 8-0 • SEC Away 2-6

Date	Opponent	W/L	Result	Att.	High Scorer	High Rebounder
11/12/10	East Tennessee State	W	88-65	23740	(25) Jones	(12) Jones
11/19/10	at Portland	W	79-48	10216	(21) Knight	(12) Harrellson
11/22/10	#vs. Oklahoma	W	76-64	2400	(29) Jones	(13) Jones
11/23/10	#vs. Washington	W	74-67	2400	(24) Knight	(17) Jones
11/24/10	#vs. Connecticut	L	67-84	2400	(24) Jones	(6) Harrellson, Vargas
11/30/10	Boston	W	91-57	21684	(23) Knight	(11) Harrellson
12/04/10	at North Carolina	L	73-75	20695	(24) Lamb	(7) Harrellson, Miller
12/08/10	%vs Notre Dame	W	72-58	17404	(27) Jones	(17) Jones
12/11/10	Indiana	W	81-62	24337	(19) Liggins	(12) Harrellson
12/18/10	Miss. Valley State	W	85-60	23341	(19) Jones	(12) Harrellson
12/22/10	Winthrop University	W	89-52	22698	(32) Lamb	(10) Harrellson
12/28/10	Coppin State	W	91-61	24329	(18) Jones	(8) Liggins
12/31/10	at Louisville	W	78-63	22803	(25) Knight	(14) Harrellson
1/03/11	Penn	W	86-62	21681	(22) Knight	(11) Harrellson
01/08/11	*at Georgia	L	70-77	10523	(24) Jones	(11) Harrellson
01/11/11	*Auburn	W	78-54	23065	(35) Jones	(8) Jones
01/15/11	*LSU	W	82-44	24330	(19) Knight	(14) Harrellson
01/18/11	*at Alabama	L	66-68	14859	(17) Jones	(9) Harrellson, Jones
01/22/11	*at South Carolina	W	67-58	18000	(23) Knight	(7) Jones, Knight, Liggins
01/29/11	*Georgia	W	66-60	24352	(19) Lamb	(8) Harrellson
02/01/11	*at Ole Miss	L	69-71	8243	(22) Jones	(12) Jones
02/05/11	*at Florida	L	68-70	12633	(24) Knight	(7) Jones
02/08/11	*Tennessee	W	73-61	24334	(19) Liggins	(11) Jones
02/12/11	*at Vanderbilt	L	77-81	14316	(25) Jones	(10) Harrellson
02/15/11	*Mississippi State	W	85-79	23196	(24) Knight	(10) Jones
02/19/11	*South Carolina	W	90-59	24338	(22) Miller	(12) Jones
02/23/11	*Arkansas	L(ot)	76-77	13472	(26) Knight	(14) Harrellson
02/26/11	*Florida	W	76-68	24346	(24) Miller	(12) Harrellson
03/01/11	*Vanderbilt	W	68-66	24275	(17) Knight	(9) Harrellson, Jones
03/06/11	*at Tennessee	W	64-58	21678	(19) Knight	(12) Jones
03/11/11	\$vs. Ole Miss	W	75-66	21875	(19) Lamb	(7) Harrellson, Jones, Miller
03/12/11	\$vs. Alabama	W	72-58	21728	(15) Lamb	(10) Harrellson
03/13/11	\$vs. Florida	W	70-54	21409	(17) Knight	(8) Harrellson
03/17/11	^vs. Princeton	W	59-57	14835	(17) Miller	(10) Harrellson
03/19/11	^vs. West Virginia	W	71-63	17771	(30) Knight	(10) Jones
03/25/11	&vs. Ohio State	W	62-60	18343	(17) Harrellson	(10) Harrellson
03/27/11	&vs. Onlo State  &vs. North Carolina	W	76-69	18278	(22) Knight	(8) Harrellson
04/02/11	@vs. Connecticut	VV L	55-56	75421	. , -	( )
U <del>4</del> /UZ/ I I	wvs. Connecticut	L	55-50	13421	(17) Knight	(15) Jones

<sup>#-</sup> EA Sports Maui Invitational (Lahaina, Hawaii); %- SEC/Big East Invitational (Louisville, Ky.); \$- SEC Tournament (Atlanta Ga.-Georgia Dome); ^-NCAA Tournament (Tampa, Fla.-St. Pete Times Forum); &-NCAA Tournament (Newark, N.J.-Prudential Center); @-Final Four (Houston, Texas-Reliant Stadium); \*-SEC game

Attendance Summary	Games	<b>Totals</b>	Avg./Game
HOME	15	354,046	23,603
AWAY	11	167,442	15,222
NEUTRAL	12	234,264	19,522
TOTAL	38	755,752	19,888



# Kentucky Basketball 2010-11 Kentucky Combined Team Statistics (as of Sep 04, 2011) All games

Overall record: 29-9 Conf: 10-6 Home: 15-0 Away: 4-7 Neutral: 10-2

					Total		3-Poir	nt	F-Thro	W		Rebou	ınds									
##	Player	gp-gs	min	avg	fg-fga	fg%	3fg-fga	3fg%	ft-fta	ft%	off	def	tot	avg	pf	dq	a	to	blk	stl	pts	avg
12	Brandon Knight	38-38	1363	35.9	217-513	.423	87-231	.377	136-171	.795	25	128	153	4.0	83	1	159	120	8	25	657	17.3
03	Terrence Jones	38-35	1196	31.5	206-466	.442	26-79	.329	157-243	.646	92	244	336	8.8	91	1	60	75	72	43	595	15.7
20	Doron Lamb	38-14	1078	28.4	161-324	.497	68-140	.486	79-100	.790	19	56	75	2.0	85	2	62	50	6	22	469	12.3
01	Darius Miller	38-37	1178	31.0	149-312	.478	58-131	.443	58-68	.853	51	122	173	4.6	100	2	66	57	43	32	414	10.9
34	Deandre Liggins	38-28	1201	31.6	112-264	.424	36-92	.391	68-105	.648	22	131	153	4.0	94	2	96	55	28	46	328	8.6
55	Josh Harrellson	38-38	1083	28.5	127-208	.611	2-10	.200	33-56	.589	140	189	329	8.7	91	2	30	28	57	35	289	7.6
30	Eloy Vargas	38-0	292	7.7	19-43	.442	0-0	.000	19-31	.613	35	42	77	2.0	39	1	4	12	23	5	57	1.5
04	Jon Hood	33-0	158	4.8	9-37	.243	3-19	.158	5-9	.556	9	13	22	0.7	11	0	4	2	2	3	26	0.8
05	Jarrod Polson	17-0	31	1.8	1-7	.143	0-1	.000	4-4	1.000	0	2	2	0.1	2	0	0	3	0	0	6	0.4
02	Stacey Poole	16-0	45	2.8	1-9	.111	1-4	.250	1-2	.500	3	5	8	0.5	4	0	1	1	0	0	4	0.3
	Team										49	43	92		1			3				
	Total	38	7625		1002-2183	.459	281-707	.397	560-789	.710	445	975	1420	37.4	601	11	482	406	239	211	2845	74.9
	Opponents	38	7625		863-2188	.394	210-649	.324	476-658	.723	431	854	1285	33.8	695	9	419	458	132	201	2412	63.5

Date Opponent

TEAM STATISTICS	UK	OPP
SCORING	2845	2412
Points per game	74.9	63.5
Scoring margin	+11.4	-
FIELD GOALS-ATT	1002-2183	863-2188
Field goal pct	.459	.394
3 POINT FG-ATT	281-707	210-649
3-point FG pct	.397	.324
3-pt FG made per game	7.4	5.5
FREE THROWS-ATT	560-789	476-658
Free throw pct	.710	.723
F-Throws made per game	14.7	12.5
REBOUNDS	1420	1285
Rebounds per game	37.4	33.8
Rebounding margin	+3.6	-
ASSISTS	482	419
Assists per game	12.7	11.0
TURNOVERS	406	458
Turnovers per game	10.7	12.1
Turnover margin	+1.4	-
Assist/turnover ratio	1.2	0.9
STEALS	211	201
Steals per game	5.6	5.3
BLOCKS	239	132
Blocks per game	6.3	3.5
ATTENDANCE	354046	401702
Home games-Avg/Game	15-23603	11-15222
Neutral site-Avg/Game	-	12-19522

Score by Periods	1st 2nd	OT	Totals
Kentucky	1396 1443	6	2845
Opponents	1185 1220	7	2412

Date		Орропсии		30010	711.
11/1	2/10	EAST TENNESSEE STATE	W	88-65	23740
11/1	9/10	at Portland	W	79-48	10216
^ 11/2	2/10	vs OKLAHOMA	W	76-64	2400
^ 11/2	23/10	vs WASHINGTON	W	74-67	2400
^ 11/2	24/10	vs CONNECTICUT	L	67-84	2400
11/3	30/10	BOSTON	W	91-57	21684
12/0	04/10	at North Carolina	L	73-75	20695
# 12/0	8/10	vs Notre Dame	W	72-58	17404
12/1	1/10	INDIANA	W	81-62	24337
12/1	8/10	MISS. VALLEY ST.	W	85-60	23341
12/2	2/10	WINTHROP UNIVERSITY	W	89-52	22698
12/2	28/10	COPPIN STATE	W	91-61	24329
12/3	31/10	at LOUISVILLE	W	78-63	22803
01/0	3/11	PENN	W	86-62	21681
* 01/0	8/11	at Georgia	L	70-77	10523
* 01/1	1/11	AUBURN	W	78-54	23065
* 01/1	5/11	LSU	W	82-44	24330
* 01/1	8/11	at Alabama	L	66-68	14859
* 01/2	2/11	at South Carolina	W	67-58	18000
* 01/2	9/11	GEORGIA	W	66-60	24352
	)1/11	at Ole Miss	L	69-71	8243
* 02/0	)5/11	at Florida	L	68-70	12633
* 02/0	8/11	TENNESSEE	W	73-61	24334
* 02/1	2/11	at Vanderbilt	L	77-81	14316
* 02/1	5/11	MISSISSIPPI STATE	W	85-79	23196
* 02/1	9/11	SOUTH CAROLINA	W	90-59	24338
* 02/2	23/11	at Arkansas	Lot	76-77	13472
* 02/2	26/11	FLORIDA	W	76-68	24346
* 03/0	)1/11	VANDERBILT	W	68-66	24275
* 03/0	)6/11	at Tennessee	W	64-58	21678
@ 03/1	1/11	vs Ole Miss	W	75-66	21875
	2/11	vs Alabama	W	72-58	21728
@ 03/1	3/11	vs Florida	W	70-54	21409
	7/11	vs Princeton	W	59-57	14835
	9/11	vs West Virginia	W	71-63	17771
	25/11	vs Ohio State	W	62-60	18343
	27/11	vs North Carolina	W	76-69	18278
. 04/0	)2/11	vs CONNECTICUT	L	55-56	75421

Score

Att.

 $<sup>\</sup>verb|^-EA Sports Maui Invitational (Lahaina, Hawaii)|; \#-SEC/Big East Invit. (Louisville, Ky.)|;$ @-SEC Tournament (Atlanta, Ga.); &-NCAA 2nd & 3rd Rds. (Tampa, Fla.); \$-NCAA Regional Finals (Newark, NJ); !-Final Four (Houston, Texas);

<sup>\*-</sup>Conference game



# Kentucky Basketball 2010-11 Kentucky Combined Team Statistics (as of Sep 04, 2011) Conference games

RECORD:	OVERALL	HOME	AWAY	NEUTRAL
ALL GAMES	10-6	8-0	2-6	0-0
CONFERENCE	10-6	8-0	2-6	0-0
NON-CONFERENCE	0-0	0-0	0-0	0-0

					Total		3-Poir	nt	F-Thro	W		Rebou	ınds									
##	Player	gp-gs	min	avg	fg-fga	fg%	3fg-fga	3fg%	ft-fta	ft%	off	def	tot	avg	pf	dq	a	to	blk	stl	pts	avg
12	Brandon Knight	16-16	592	37.0	90-208	.433	36-87	.414	59-73	.808	11	62	73	4.6	38	0	65	46	3	8	275	17.2
03	Terrence Jones	16-13	527	32.9	91-209	.435	10-34	.294	81-116	.698	46	101	147	9.2	34	0	26	40	31	18	273	17.1
01	Darius Miller	16-15	518	32.4	73-153	.477	27-61	.443	28-32	.875	22	46	68	4.3	38	1	15	23	18	12	201	12.6
20	Doron Lamb	16-9	468	29.3	65-139	.468	25-59	.424	36-44	.818	10	19	29	1.8	42	2	31	25	2	14	191	11.9
34	Deandre Liggins	16-11	477	29.8	47-108	.435	12-32	.375	19-32	.594	7	48	55	3.4	46	2	29	17	8	17	125	7.8
55	Josh Harrellson	16-16	461	28.8	42-81	.519	0-6	.000	9-19	.474	55	77	132	8.3	45	1	15	11	27	17	93	5.8
30	Eloy Vargas	16-0	99	6.2	5-13	.385	0-0	.000	3-6	.500	11	10	21	1.3	13	0	1	6	7	0	13	0.8
04	Jon Hood	13-0	62	4.8	2-12	.167	0-6	.000	0-0	.000	2	6	8	0.6	4	0	3	0	1	1	4	0.3
05	Jarrod Polson	6-0	12	2.0	0-3	.000	0-0	.000	0-0	.000	0	1	1	0.2	1	0	0	1	0	0	0	0.0
02	Stacey Poole	4-0	9	2.3	0-2	.000	0-1	.000	0-0	.000	0	1	1	0.3	2	0	0	0	0	0	0	0.0
	Team										26	22	48					2				
	Total	16	3225		415-928	.447	110-286	.385	235-322	.730	190	393	583	36.4	263	6	185	171	97	87	1175	73.4
	Opponents	16	3225		366-920	.398	94-271	.347	225-300	.750	197	366	563	35.2	287	3	177	198	58	87	1051	65.7

TEAM STATISTICS	UK	OPP
SCORING	1175	1051
Points per game	73.4	65.7
Scoring margin	+7.8	-
FIELD ĞOALS-ATT	415-928	366-920
Field goal pct	.447	.398
3 POINT FG-ATT	110-286	94-271
3-point FG pct	.385	.347
3-pt FG made per game	6.9	5.9
FREE THROWS-ATT	235-322	225-300
Free throw pct	.730	.750
F-Throws made per game	14.7	14.1
REBOUNDS	583	563
Rebounds per game	36.4	35.2
Rebounding margin	+1.3	-
ASSISTS	185	177
Assists per game	11.6	11.1
TURNOVERS	171	198
Turnovers per game	10.7	12.4
Turnover margin	+1.7	-
Assist/turnover ratio	1.1	0.9
STEALS	87	87
Steals per game	5.4	5.4
BLOCKS	97	58
Blocks per game	6.1	3.6
ATTENDANCE	192236	113724
Home games-Avg/Game	8-24030	8-14216
Neutral site-Avg/Game	-	0-0

Score by Periods	1st	2nd	OT	Totals
Kentucky	583	586	6	1175
Opponents	494	550	7	1051

	Date	Opponent		Score	Att.
	Date	Орропен		30016	Att.
*	01/08/11	at Georgia	L	70-77	10523
*	01/11/11	AUBURN	W	78-54	23065
*	01/15/11	LSU	W	82-44	24330
*	01/18/11	at Alabama	L	66-68	14859
*	01/22/11	at South Carolina	W	67-58	18000
*	01/29/11	GEORGIA	W	66-60	24352
*	02/01/11	at Ole Miss	L	69-71	8243
*	02/05/11	at Florida	L	68-70	12633
*	02/08/11	TENNESSEE	W	73-61	24334
*	02/12/11	at Vanderbilt	L	77-81	14316
*	02/15/11	MISSISSIPPI STATE	W	85-79	23196
*	02/19/11	SOUTH CAROLINA	W	90-59	24338
*	02/23/11	at Arkansas	Lot	76-77	13472
*	02/26/11	FLORIDA	W	76-68	24346
*	03/01/11	VANDERBILT	W	68-66	24275
*	03/06/11	at Tennessee	W	64-58	21678

<sup>^-</sup>EA Sports Maui Invitational (Lahaina, Hawaii); #-SEC/Big East Invit. (Louisville, Ky.); @-SEC Tournament (Atlanta, Ga.); &-NCAA 2nd & 3rd Rds. (Tampa, Fla.); \$-NCAA Regional Finals (Newark, NJ); !-Final Four (Houston, Texas);

<sup>\*-</sup>Conference game