FIVE STRAIGHT NCAA TOURNAMENTS

FIVE STRAIGHT 25-PLUS WIN SEASONS

FOUR SWEET 16 AND THREE ELITE EIGHT APPEARANCES IN THE LAST FIVE SEASONS

2014-15 SCHEDULE

PIKEVILLE (EXH) 11/6 SFCN+ W 141-63 11/14 APPALACHIAN STATE SECN+ W, 111-74 11/17 #8/9 BAYLOR (Pack the House)! ESPN2 N, 74-64 11/19 MOREHEAD (Terry Hall Memorial) SECN+W, 91-62 11/22 at Central Michigan ESPN3 W. 71-68 11/27 vs. Illinois Paradisejam.com L, 71-77 11/28 vs. Oklahoma Paradisejam.com OT W, 92-88 11/29 vs. South Florida Paradisejam.com W, 61-57 12/3 NORTHERN KENTUCKY SECN+W. 82-64 12/7 at #7/7 Louisville ESPN3 W, 77-68 12/12 MTSU SEC Network ^ W, 78-62 SEC Network ^ W, 71-55 12/14 BELMONT ESPN2 ^ L, 68-89 12/21 at #13/13 Duke 12/28 TENNESSEE STATE SECN+W. 87-75 at Alabama* SECN+W, 78-66 1/2 1/4 OLF MISS SEC Network ^ W, 64-58 SECN+W, 78-57 1/8 **AUBURN** ESPN2 ^ L. 60-68 1/11 at #1/1 South Carolina **FLORIDA** SEC Network ^ W, 62-56 1/15 ESPNU ^ L,79-84 1/18 at LSU 1/25 at Missouri SEC Network ^ W, 83-69 #6/6 TENNESSEE SEC Network ^ L, 72-73 1/29 SEC Network ^ W, 80-72 2/1 #21/20 GEORGIA 2/8 SEC Network ^ W, 82-68 at Vanderbilt 2/12 #13/15 MISS. STATE SEC Network 20T ^W, 92-90 ESPN2 ^ 2/15 at #6/6 Tennessee 3 p.m. 2/19 TEXAS A&M (Play4Kay) SECN+ 7 p.m. SEC Network ^ 2/23 at Ole Miss 7 p.m. 2/26 at Arkansas SECN+ 8 p.m. SOUTH CAROLINA (Senior Day) ESPN2 ^ 5 p.m. 3/1 SEC Tournament (N2) SEC Network/ESPNU/ESPN

SECN+ (SEC Network +) - Games are available only on WatchESPN via computers, smartphones and tablets

- ^ Denotes games included in the ESPN package (ESPN, ESPNU) and the SEC Network will be available through WatchESPN, accessible online at WatchESPN.com, on smartphones and tablets via the WatchESPN app, and streamed on televisions through Amazon Fire TV, Apple TV, Chromecast, Roku, Xbox 360 or Xbox One to fans who receive their video subscription from an affiliated provider.
- Games listed as "ESPNU/2" are considered net flex and will be determined 7-10 days out.
- All game times are EASTERN STANDARD TIME
- All home games will be played in Memorial Coliseum except for Nov. 17 vs. Baylor

FOLLOW #UKHOOPS

INTERNET - SEC NETWORK

Play-by-play Beth Mowins Color Analyst Carolyn Peck

RADIO - UK SPORTS NETWORK

Play-by-Play Neil Price

Sirius 92, XM 190

LIVE STREAM - ESPN3 / WatchESPN

LIVE GAME STATS ON YOUR LAPTOP!

Just open a web browser to - kentucky.statbroadcast.com (home games only)

TICKETS

Tickets are available on www.ukathletics.com



No. 10/10 Kentucky Wildcats (19-5, 8-3 SEC) vs. No. 6/6 Tennessee Lady Vols (21-3, 11-0 SEC) Feb. 15, 2015 • UK Radio Network • ESPN2 • WatchESPN Knoxville, Tenn. • Thompson-Boling Arena (21,678)

UK Media Relations • (859) 257-3838 • (859) 608-5019 (cell) • www.UKAthletics.com Women's Basketball Contacts: Susan Lax (slax0@uky.edu) and Chris Shoals (christopher.shoals@uky.edu)

CATS TAKE THREE-GAME WINNING STREAK ON THE ROAD TO NO. 6/6 TENNESSEE

After a game sophomore guard Makayla Epps called "complete craziness," Kentucky returns to the hardwood with another test vs. a nationally-ranked opponent when it travels to No. 6/6 Tennessee for a rematch with the Lady Vols.

The Wildcats, who have climbed to the No. 3 spot in the Southeastern Conference standings, are coming off a thrilling 92-90 double-overtime win over Mississippi State on Thursday. Epps had a career night, scoring 42 points and the game-winning basket with 0.4 remaining in the contest to put Kentucky up 92-90 in the second overtime. She became just the second player in the SEC in the last five years to have a 40-point game, joining teammate Jennifer O'Neill, who scored 43 points against Baylor in a quadruple overtime thriller a season ago.

Epps scored 15 of Kentucky's 18 points in the two overtime periods, leading the way to her seventh double-figure scoring game in a row, and 20th in UK's 24 games this season. She tied UK's single-game record for most field goals made (18) with Valerie Still (18 vs. Florida on Feb. 20, 1982) — while her 30 FG attempts were the second-most in a single game in school history.

Overall this season, the guard trio of O'Neill, Epps and Linnae Harper are three of the SEC's top scorers in league play. Epps currently leads the league in scoring with 17.3 ppg, while O'Neill is tied for fifth with 14.0 ppg. Harper is 13th with 12.6 ppg and the trio makes up 52.4 percent of UK's overall scoring.

Harper should be considered one of the most versatile players in the SEC as she is the only player to rank in the league's top 10 (SEC games only) in rebounding (T7th) and steals (2nd). Standing at just 5-foot-8, Harper is the only player under 5-foot-10 in the top 10 of SEC rebounding statistics and is one of only six players in the NCAA to stand at 5-8 or under and average at least 7.0 rebounds per game.

GAME CENTER

@UKHOOPCATS

Overall Record: 19-5, 8-3 SEC

Home Record: 12-1 (11-1 in Memorial, 1-0 in Rupp Arena)

Away Record: 5-3 Neutral Record: 2-1

RPI/SOS: No. 9 / No. 10

Ranking: No. 10 AP / 10 USA Today Coaches' Poll

Last game: W, 92-90, 2OT Missisippi State (H) Coach: Matthew Mitchell (Miss. State, '95) Overall: 219-105 (.676) (10th season)

at UK: 189-76 (.713) (Eighth season) SEC: 79-40 (.664)

Mitchell vs. Tennessee: 4-10

UK vs. UT: UT leads 51-10, 21-3 in Knoxville

@LadyVol_Hoops Overall Record: 21-3, 11-0 SEC

Home Record: 13-0 Away Record: 8-3 Neutral Record: 0-0 RPI/SOS: No. 2 / No. 1

Ranking: No. 6 AP / 6 USA Today Coaches' Poll

Last game: W. 69-49, Ole Miss (H) Coach: Holly Warlick (Tennessee '81) Overall: 77-17 (.819) (Third season) at UT: Same

SEC: 37-5 (.880) Warlick vs. UK: 2-2

QUICK NOTES

- UK is 79-40 in SEC games under Matthew Mitchell, including 33-26 on the road.
- The Wildcats are 4-3 vs. the ranked this season with wins over No. 8/9 Baylor, No. 7/7 Louisville, No. 21/20 Georgia and No. 13/15 Mississippi State. The losses came at No. 13/13 Duke, No. 1/1 South Carolina and vs. No. 6/6 Tennessee in Lexington.
- This is the 62nd meeting between Kentucky and Tennessee. UK has met UT more times than any other rival. The Lady Vols lead the all-time series 51-10, including 21-3 in Knoxville.
- The last three matchups between the teams have been decided by a combined six points. UK defeated the Lady Vols last season in Knoxville, 75-71, marking the Wildcats' first win in Knoxville, Tenn., since a 76-72 win in the Stokely Athletics Center in 1985 and first-ever win in Thompson-Boling Arena. The Cats then fell to the Lady Vols in the finals of the SEC Tournament, 71-70.
- In the first meeting against the Lady Vols this season in Lexington, Tennessee escaped Memorial Coliseum with a 73-72 win. UK had four tries at the game-winning basket in the final 16 seconds but couldn't connect. The loss snapped UK's 13-game home winning streak. Sophomore Makayla Epps scored 20 of her game-high 23 points in the second half, including UK's final 10 points.
- Against Vanderbilt, UK went 21-of-23 from the free-throw line for a season-best .913 percent. It





BY THE BIG BLUE NUMBERS
22,075 Season-high attendance vs. Baylor, 2nd highest in school history
1,311 Number of total career points for Jennifer O'Neill
1,216
731Number of wins in UK Hoops history
219Career wins for Matthew Mitchell
189 Wins at UK for Matthew Mitchell
98 Consecutive weeks in the AP poll
10 Consecutive years UK has participated in postseason play
7 Number of High School All-Americans on the 2014-15 roster
5 Consecutive NCAA Tournament appearances
4

marked UK's best performance from the line (20 or more attempts) since the 2011-12 season when the Wildcats hit 21-of-22 (.955) against UConn in the 2012 Elite Eight.

- Sophomore Makayla Epps, who's on the Nancy Lieberman Award watch list for the nation's top point guard, has been a key cog in UK's success since the loss of starting point guard Janee Thompson. Since becoming the starting point guard vs. Florida on Jan. 15, Epps is averaging a team-high 21.0 points to go along with 4.9 rebounds and 3.3 assists per game.
- Seven of UK's 11 SEC games have been decided by eight points or less with the Cats going 4-3 in those close calls.
- Senior guard Bria Goss was named to the Allstate WBCA Good Works Team, becoming the second straight UK Hoops player to join the prestigious team. Kastine Evans was named one of the five Division I women's basketball player last season.
- Senior Jennifer O'Neill currently leads the SEC in 3-point field goal percentage in conference play, hitting .393 percent (24-of-61). That's a vast improvement from her 3-point shooting percentage during non-conference play when she hit just .254 percent (17-of-67).
- The Wildcats are fifth nationally and second in the SEC in offensive rebounds, grabbing 17.4 per game. Sophomore guard Linnae Harper is the leader with 3.1 per game (75).
- UK is No. 9 in the current RPI poll. UK is the only school in the nation with both its men's and women's basketball team in the top 10 of the RPI. The UK men are No. 2.
- UK is No. 10 in both the AP poll and USA Today Coaches' Poll. UK has been ranked in the national polls for 98 consecutive weeks. UK is one of three programs (the others are Louisville and Notre Dame) to currently have both its men's and women's basketball teams ranked in top 10 of the AP poll.
- UK's schedule currently ranks as the nation's sixth toughest. The Cats are 4-3 vs. ranked teams and are set to face four other teams currently ranked in the Top 25 AP poll, including No. 1 South Carolina and No. 6/6 Tennessee for the second time this season.
- UK has used nine different starting lineups this season.
- Senior center Azia Bishop ranks fourth in the SEC in blocks per game (1.6) and has 137 in her career which ranks fourth on the all-time list. She needs 19 more to move up to No. 3 with Valerie Still (156 from 1979-83).
- Kentucky's 367-game streak with a 3-pointer came to an end vs. Illinois (0-of-6) on Nov. 27, 2014. The last time the Wildcats went without a trey was Nov. 29, 2003 against San Francisco. The current streak is now 19.
- UK ranks in the top five of eight SEC statistical categories. The Cats are second in scoring offense (77.7), second in turnover margin (+6.4) and offensive rebounds (17.4), fourth in blocked shots (4.3) and fifth in scoring margin (+8.3), steals (10.5), offensive rebounding percentage (.388) and rebounding offense (42.0).
- After 22,075 fans, the second-highest in school history, attended UK's "Pack the House" game vs. Baylor in Rupp Arena on Nov. 17, UK currently ranks seventh nationally in average attendance with 6,832 fans per game. UK Hoops has ranked in the top 25 nationally in average attendance 11 straight years.
- Head coach Matthew Mitchell is UK's all-time winningest coach with a 189-76 (.713) record in eight seasons at Kentucky.
- Since 2009-10, the Wildcats have charted a 157-44 (.781) record, including an impressive 89-8 (.917) mark at home, won an average of 27.4 games per season, advanced to a school-record five straight NCAA Tournaments, including four Sweet 16s and three Elite Eights, won the SEC regular-season championship and played in four SEC Tournament championship games.
- A win Sunday would mark UK's school-record sixth straight 20-win season, give UK its fifth win over a ranked opponent, including third over a top-10 team this season ... Mark Matthew Mitchell's 190th win at UK, including 80th SEC win ... Give UK its second straight win in Thompson-Boling Arena ... Extend UK's overall winning streak to four.

2014-15 SEC STANDINGS Team SEC Pct. All Pct. South Carolina 1.000 23-1 .958 11-0 Tennessee 11-0 1.000 21-3 .875 Kontucky 0 2 727 10.5 701

Kentucky	8-3	./2/	19-5	./91	
Mississippi State	8-4	.667	23-4	.851	
LSU	8-4	.667	14-10	.583	
Texas A&M	7-4	.636	19-6	.760	
Georgia	5-7	.454	17-8	.680	
Arkansas	4-7	.363	14-9	.608	
Ole Miss	4-7	.363	14-10	.583	
Vanderbilt	4-7	.363	13-11	.541	
Florida	4-7	.363	12-12	.500	
Missouri	3-9	.250	13-12	.520	
Alabama	2-9	.181	13-13	.500	
Auburn	0-11	.000	9-15	.375	

QUICK FACTS

Location: Lexington, Ky. Founded: 1865 Enrollment: 29,928 Nickname: Wildcats

Colors: Blue (PMS 286) and White

Conference: Southeastern (Eastern Division)

Arena: Memorial Coliseum (8,000) President: Dr. Eli Capilouto Athletics Director: Mitch Barnhart

Faculty Representative: Dr. Joseph L. Fink III

COACHING STAFF

Head Coach: Matthew Mitchell Assistant Coaches: Adeniyi Amadou, Tamika Williams

MEDIA RELATIONS

Assoc. Media Relations Dir./WBB Contact

Susan Lax 859-608-5019 - cell slax0@uky.edu Twitter: slax0

Media Relations Assistant (No. 2 WBB Contact)

Chris Shoals 513-312-2489 - cell christopher.shoals@uky.edu Twitter: @ukchris7

WHO'S UP NEXT?



No. 15/16 Texas A&M
Memorial Coliseum
(8,000)
Feb. 19, 2015
7 p.m. ET
SEC Network+
WatchESPN
UK Radio Network

(Radio)

Tickets available on www.ukathletics.com

COMPARISON VS. TENNESSEE

Coach	Matthew Mitchell / Holly Warlick
Top Scorer	Epps (15.2) / Harrison (13.2)
Top Rebounder	Harper (7.0) / Harrison (9.2)
Top FG%	Bishop (.560) / Moore (.564)
Top 3FG%	KGR (.327) / Burrdick (.455)
Top FT%	Jennings (.769) / Massengale (.857)
Min. Per Game	Epps (32.0) / Carter (29.4)

	UK	UT
2014-15 Record	19-5	21-3
Conference Record	8-3	11-0
Points Per Game	77.3	72.4
Points Allowed	69.3	54.7
Scoring Margin	+8.3	+17.7
FG Percentage	.400	.430
Opp. FG	.412	.367
3FG Percentage	.285	.331
Opp. 3FG%	.297	.303
FT Percentage	.665	.742
Opp. FT%	.679	.638
Rebounds	42.0	42.8
Opp. Rebounds	41.0	34.0
Rebound Margin	+0.9	+8.8
Assists	11.7	14.9
Opp. Assists	12.1	10.8
Turnovers	17.3	14.4
Opp. Turnovers	23.7	18.1
TO Margin	+6.4	+3.7
Steals	10.5	10.1
Opp. Steals	7.1	7.0
Blocks	4.3	3.8
Opp. Blocks	5.0	3.4

KENTUCKY VS. THE SEC

All-time SEC Record: 174-228 (.433) (regular-season games only, 1983-current) SEC Championships: 2: 1982, 2012 SEC Tournament Championships: 1: 1982 Overall (includes postseason): Mitchel

zveran (includes post	ocaoviij.	MILCHEI
Alabama:	25-17	8-2
Arkansas:	18-13	8-1
Auburn:	19-25	9-2
Florida:	27-24	9-3
Georgia:	15-36	6-7
LSU:	12-32	5-8
Mississippi:	16-20	7-1
Mississippi State:	23-17	8-1
Missouri:	3-1	2-0
South Carolina:	32-22	9-7
Tennessee:	10-51	4-10
Texas A&M:	3-1	3-1
Vanderbilt:	21-27	9-3

INJURY UPDATE

- Junior Ivana Jacubcova is out indefinitely with a right fibula stress fracture. She has not seen action this season.
- Junior Janee Thompson is out for the season with a broken left fibula.

KENTUCKY/TENNESSEE CONNECTIONS

- UK Coach Matthew Mitchell began his collegiate coaching career as a graduate assistant at Tennessee under Hall of Fame Coach Pat Summitt during the Lady Vols' run to the Final Four in 2000. UT advanced to the National Championship game before losing to top-ranked Connecticut.
- Lady Vol assistant coach Kyra Elzy served five seasons as the associate head coach and recruiting coordinator under Coach Mitchell at Kentucky from 2008-12.
- Kentucky has one player on its roster from the state of Tennessee in freshman guard Jaycee Coe of Gainesville, Tenn.

KENTUCKY VS. TENNESSEE

- This is the 62nd meeting between Kentucky and Tennessee. UK has met UT more times than any other rival. The Lady Vols lead the all-time series 51-10, including 21-3 in Knoxville.
- The last three matchups between the teams have been decided by a combined six points. UK defeated the Lady Vols last season in Knoxville, 75-71, marking the Wildcats' first win in Knoxville, Tenn., since a 76-72 win in the Stokely Athletics Center in 1985 and first-ever win in Thompson-Boling Arena. The Cats then fell to the Lady Vols in the finals of the SEC Tournament, 71-70.
- In the first meeting against the Lady Vols this season in Lexington, Tennessee escaped Memorial Coliseum with a 73-72 win. UK had four tries at the game-winning basket in the final 16 seconds but couldn't connect. The loss snapped UK's 13-game home winning streak. Sophomore Makayla Epps scored 20 of her gamehigh 23 points in the second half, including UK's final 10 points.

KENTUCKY VS. RANKED OPPONENTS

- UK has played in 281 all-time games against opponents ranked in the AP poll. The Wildcats own a 74-207 record in those games.
- UK is 4-3 vs. the ranked this season.
 No. 8 Baylor Nov. 17 (H) W, 74-64
 No. 7 Louisville Dec. 7 (A) W, 77-68
 No. 9 Duke Dec. 21 (A) L, 89-68
 No. 1 South Carolina Jan. 11 (A) L, 59-50
 No. 6 Tennessee Jan. 29 (H) L, 72-73
 No. 20 Georgia Feb. 1 (H) W, 80-72
 No. 18 Mississippi St. Feb. 12 (H) W, 92-90
- Matthew Mitchell is 34-40 all-time vs. ranked teams.
- UK's last win over a top-10 team was at No. 7 Louisville on Dec. 7 (77-68).
- UK's last win over a top-10 team on the road was last season vs. No. 8 Tennessee in Knoxville (75-71).
- UK is 3-16 all-time vs. the AP's sixth-ranked team. The last win came against Tennessee on Jan. 2, 2012 in Lexington, Ky., 61-60.
- UK is 9-45 all-time against the Lady Vols when they are ranked in the AP poll.

SERIES RECORD VS. UT

	Tennessee at Lexington: UT	leads 22-7	10-51 at Knoxville: UT leads 21-3
ı			all Streak: UT has won two
ı			6 - UT 82, 1/24/86 (H)
ı) - UK 38, 1/21/01 (H)
ı	1/23/76	67-70	L(A)
ı	11/13/76	53-107	L(A)
ı	1/7/77	57-82	L(H)
ı	1/28/78 2/25/78	90-92 66-99	L2OT(H)
ı	3/10/78	60-76	L(A) L(N)
ı	1/20/79	66-64	W(H)
ı	2/17/79	51-89	L(A)
ı	2/2/80	83-91	LOT(H)
ı	2/6/81	65-81	L(A)
ı	3/13/81	49-58	L(N)
ı	1/28/82	76-81	L(A)
ı	2/18/82	61-65	L(H)
ı	2/28/82	80-74	W(H)
ı	2/9/83	85-95	L(H)
ı	2/27/83	81-69 62.75	W(A)
	1/25/84 2/12/84	63-75 65-67	L(H) L(A)
	1/23/85	76-72	WOT(A)
ı	2/13/85	66-77	L(H)
ı	1/24/86	96-82	W(H)
ı	1/11/87	64-76	L(À)
ı	2/18/88	75-99	L(H)
ı	3/5/88	66-100	L(N)
ı	1/21/89	57-101	L(A)
ı	1/22/90	60-76	L(H)
ı	1/12/91	70-80	L(A)
ı	2/8/92 3/8/92	52-77 80-94	L(H)
ı	2/6/93	61-85	L(N) L(A)
ı	2/18/94	89-95	LOT(H)
ı	2/19/95	41-67	L(A)
ı	3/4/95	62-74	L(N)
ı	1/14/96	45-60	L(H)
ı	1/12/97	61-84	L(A)
ı	1/18/98	65-93	L(H)
ı	1/17/99	60-98	L(A)
ı	1/23/2000 1/30/2000	65-71 48-77	L(H)
ı	1/21/01	38-110	L(A) L(H)
ı	1/27/01	39-83	L(A)
ı	2/24/02	64-89	L(A)
ı	3/2/03	69-84	L(H)
ı	1/29/04	72-81	L(H)
ı	1/23/05	49-67	L(A)
ı	1/26/06 !	66-63	W(H)
ı	2/11/07	62-84	L(A)
ı	1/17/08 2/3/08	40-65 51-79	L(H) L(A)
ı	1/8/09	64-69	L(A)
ı	2/19/09	66-56	W(H)
ı	2/25/10	65-81	L(A)
	3/7/10	62-70	L(N)
	2/7/11	67-73	L(H)
	3/6/11	65-90	L(N)
	1/12/12	61-60	W(H)
	2/13/12	54-91 78 65	L(A)
	3/3/13 2/16/14	78-65 75-71	W(H) W(A)
	3/9/14	70-71	L(N)
	1/29/15	72-73	L(H)
	1		. ,

MILESTONES TO WATCH FOR

- Senior Jennifer O'Neill ranks 16th on the all-time scoring list with 1,311 points. She needs 28 more to move up to No. 15 with Belitta Croley (1984-88 1,339).
- O'Neill ranks second on UK's career 3-point field goals made list with 184 and needs 87 more to move up to a tie at No. 1 with Sara Potts (271, 2001-05).
- Senior Azia Bishop ranks fourth on the career blocks list with 137 and needs 19 more to tie Valerie Still (1979-83, 156) at No. 3.
- Senior Bria Goss has 1,216 career points for No. 17 on the all-time scoring list. She needs 95 more to move up to No. 16 with Jennifer O'Neill (1,311)
- Goss has hit 364 career free throws for No. 6 on the all-time list and needs four more to tie Samantha Mahoney (2005-08, 368) at No. 5.

PROBABLE STARTERS QUICK NOTES



MAKAYLA EPPS

G 5-10 So. Lebanon, Ky. Major: Undergraduate Studies

- UK's leading scorer with 15.2 points per game (2nd overall in the SEC) ... Leads team in assists (73) and is third in rebounds (4.8).
- Came off the bench in first 12 games ... Has started the last 12, including seven at the point guard position.
- Since moving into the starting PG role, is averaging a team-high 21.0 points to go along with 4.9 rebounds and 3.3 assists per game.
- In SEC-games only, averages a league-high 17.3 ppg, ranks third in field goal percentage (.440), fourth in assists (3.4), 10th in FT percentage (.765), and third in assist/turnover ratio (1.4).
- Has attempted a team-high 122 free throws, hitting .697 percent (85-122) and .765 (39-of-51) in SEC play.
- Has scored in double digits in 11 of her 12 games, including seven straight ... Scored a career-high 42 points in UK's last game vs. Miss. State ... Named to the Nancy Lieberman Award watch list for the nation's top point guard.



BRIA GOSS

G 5-10 Sr. Indianapolis, Ind. Major: Communications

- Averaging 8.7 ppg and 3.4 rpg ... Returned to action vs. Florida on Jan. 15 after missing six games due to a broken left thumb ... Averaging 10.9 points and 3.9 rebounds since her return ... Also hitting .839 percent (26-of-31) from the free-throw line since Jan. 15.
- Has 1,216 career points for No. 17 on UK's all-time scoring list ... Needs 95 more to move up to No. 16 with Jen O'Neill (1,311).
- Has started in 108 of 122 career games played, including 24 straight ... Double-digit points in three straight games with a season-high tying 16 points vs. Mississippi State in UK's last game.
- One of five Division I women's basketball players chosen to the Allstate WBCA Good Works Team ... Traveled to Ethiopia last summer on a week-long service trip with UK Athletics ... Set to graduate in May with a degree in communications.



LINNAE HARPER

G 5-8 So. Chicago, III. Major: Pre-Communications

- · Leads the team in rebounding (7.0) and steals (51) ... Third on the team in scoring (11.5) in 26.1 minutes per game.
- Ranks 8th in the SEC in rebounding (all games) and 7th in SEC play ... Only player under 5-foot-10 to rank in the top 10.
- · Only player in the SEC to rank in the top 10 in rebounding (8th) and steals (2nd).
- · All five career double-doubles have come this season, including three in SEC play.
- Ranks second in the SEC in steals per game in league contests only (2.5) ... Has at least one steal in eight straight games.
- Earned a starting spot in the last 13 games ... Has scored in double figures 16 times this season, including five of the last seven.
- UK's highest ranked recruit at No. 5 ... One of seven high school All-Americans on the team ... Only lefty on the team.



JELLÉAH SIDNEY

F 6-2 Sr. Queens Village, N.Y. Major: Social Work

- Averaging 2.3 points and 3.9 rebounds in 11.0 minutes per game.
- Earned first season and third career start at Missouri (1/25/15) to add energy and physicality to the lineup and has remained in the starting lineup since ... Missed 13 games with soreness in both knees and returned to action vs. Florida on Jan. 15 ... Averaging 2.6 points and 5.3 rpg in her return ... Grabbed a career-high 13 rebounds and had the game-winning assist to Epps vs. Miss. State.
- Over the last four games has totaled 32 rebounds in 77 minutes of play, an outstanding ratio.
- Had in impressive performance against No. 6/6/ Tennessee, netting a season-high seven points (all in the first half) and pulling down a career-high tying nine rebounds in just 13 minutes of action ... Set to graduate in May with a degree in social work.



ALYSSA RICE

C 6-3 Fr. Reynoldsburg, Ohio Major: Undergraduate studies

- · Averaging 3.1 points and 2.9 rebounds per game ... Started in eight games this season, including three straight.
- · Scored a career-high nine points on 3-of-5 shooting and swatted a career-best three blocks in UK's last game vs. Vanderbilt
- Earned first career start vs. Middle Tennessee (12/12/14), charting three points, five rebounds, two blocks and a steal in 19 minutes.
- Grabbed a career-high eight rebounds vs. Oklahoma (11/28/14).
- · One of seven high school All-Americans on the team.
- Rated the No. 3 post player in the country and 20th overall player according to ESPN.com.
- Holds the scoring (1,433) and rebounding (904) all-time record at Reynoldsburg High School.

PLAYERS OFF THE BENCH QUICK NOTES



JENNIFER O'NEILL

PG 5-6 Sr. Bronx, N.Y. Major: Kinesiology

- Averaging 14.6 ppg (2nd on the team and 6th in the SEC), 1.8 3-pointers per game (7th in the SEC) ... Started in first 12 games of the season but has come off the bench in the last 11 (since the SEC opener on Jan. 2).
- · Has scored in double figures in 19 of 23 games played ... Has three games with 20 or more points.
- Ranks second on UK's all-time 3-pointers made list with 184 ... Needs 87 more to tie Sara Potts (2001-05) at No. 1.
- Became the 30th member of UK's 1,000-point club vs. Baylor (11/17/14) ... Has 1,311 pts for No. 16 on UK's career list ... Needs 28 more to tie Belitta Croley (1984-86) at No. 15.
- · Preseason All-SEC First Team by the league's coaches ... Naismith Trophy Watch List ... 2014 Paradise Jam All-Tournament Team.
- Completed undergraduate work in December but will graduate in May.



ALEXIS JENNINGS

F 6-2 Fr. Madison, Ala. Major: Integrated Strategic Communications

- Averaging 8.2 points per game and 3.8 rebounds per game overall and 9.7 ppg and 4.5 rpg in SEC play.
- Scored in double figures in six of the last nine games, including first career double-double at LSU (13 pts/11 rbs).
- · Started in three games this season.
- · Two-time SEC Freshman of the Week.
- Had back-to-back 20-point games after scoring 27 vs. Tennessee State and 21 vs. Alabama ... First UK freshman to accomplish that feat since A'dia Mathies in 2010.



KYVIN GOODIN-ROGERS

F 6-1 So. Lebanon, Ky. Major: Integrated Strategic Communications

- Averaging 4.6 points and 3.6 caroms per game ... Has hit 16 3-pointers this season (second on the team behind O'Neill) ... Hit two 3s in a key run in the second half at Alabama (1/2/15).
- · Has started in all 15 of 24 games this season.
- Posted a career-high 19 points, four rebounds, a career-best three steals and a block in just 16 minutes of action vs. NKU (12/3/14) ...
- Returns with a clean bill of health after missing last season with a pulmonary embolism ... Cleared to play on April 28, 2014.
- Scored 2,401 career points and grabbed 1,663 rebounds at Marion County High School ... Finalist for the Kentucky Miss Basketball Award ... Ranked as the nation's 19th-best post player by ESPN.com.



AZIA BISHOP

C 6-3 Sr. Toledo, Ohio Major: Social Work

- Has played in all 24 games with 17 starting assignments ... Averaging 5.9 points and 5.5 rpg (second on the team).
- Fourth in the SEC in blocks per game (1.7) ... Has a team-high 37 blocks this season.
- Ranks fourth on UK's career blocks list with 137 ... Needs 19 more to tie Valerie Still (1979-83, 156) at No. 3.
- Has 534 career rebounds, the only Wildcat on the team with 500 or more in her career.
- Has pulled down double-digit rebounds in four games, including a game-high 10 vs. Auburn (1/8/14).
- Has five career double-doubles, two this season vs. Morehead State (11/19/14) and Belmont (12/14/14).
- Set to graduate in May with a degree in social work.



JAYCEE COE

G 5-11 Fr. Gainesboro, Tenn. Major: Undergraduate Studies

- · Has seen action in 13 of UK's 24 games this season.
- Averaging 0.8 ppg and 0.3 rpg in 5.5 minutes per game.
- · Netted a career-high 7 points in just 14 minutes of action vs. Florida

Top Home Game Attendances (Includes Rupp)

1.	23,706	Duke!	12/22/13
2.	22,075	Baylor !	11/17/14
3.	18,488	DePaul!	12/7/12
4.	14,508	Duke!	12/8/11
5.	13,689	Tennessee!	1/26/06
6.	10,622	Old Dominion	2/05/83
7.	10,390	Rutgers!	1/12/80
8.	10,192	Louisville!	12/28/05
9.	9,120	Alabama !	2/26/06
10.	8,429	Tennessee	1/29/04
11.	8,335	LSU!	1/27/08
12.	8,223	Auburn	2/18/83
13.	8,200	Tennessee	2/09/83
! - Games played in Rupp Arena			

Top 10 Memorial Coliseum Attendances

83
04
83
83
00
13
13
12
11
12

Home Court Winning Streaks (includes Rupp)

	<u>Gms</u>	<u>Began</u>	Ended
1.	34	Feb. 13, 2011	Feb. 3, 2013
2.	30	Feb. 12, 1980	Jan. 31, 1982
3.	25	March 19, 2009	Jan. 9, 2010
4.	19	Feb. 23, 1982	Feb. 9, 1983
5.	14	Jan. 31, 1990	Jan. 27, 1991
6.	13	Jan. 30, 1984	Jan. 13, 1985
	13	Feb. 27, 2014	Jan. 29, 2015
8.	11	Feb. 7, 1987	Jan. 7, 1988
	11	Feb. 10, 1979	Feb. 2, 1980
10.	10	Nov. 19, 2004	Jan. 27, 2005
11.	8	Nov. 18, 2005	Dec. 18, 2005
	8	Feb. 14, 2013	Dec. 22, 2013

Total Attendance Averages Last 11 Years

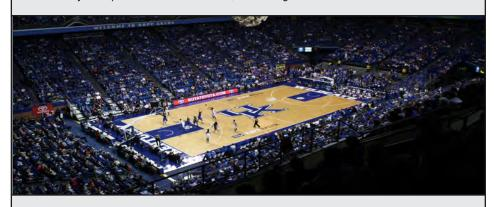
2003-04	72,533	(14 games) 16th	5,182
2004-05	90,663	(19 games) 20th	4,772
2005-06	77,411	(15 games) 20th	5,161
2006-07	87,943	(15 games) 13th	5,863
2007-08	85,769	(18 games) 23rd	4,765
2008-09	75,194	(17 games) 21st	4,423
2009-10	95,615	(17 games) 14th	5,624
2010-11	95,453	(15 games) 11th	6,364*
2011-12	113,068	(18 games) 13th	6,282
2012-13	104,447	(17 games) 11th	6,144
2013-14	121,089*	(18 games) 9th	6,727

* - SCHOOL RECORD



Memorial Coliseum (8,000)

- The Cats own a 397-145 (73.2) mark in Memorial Coliseum, including a 107-17 (86.3) record under Coach Matthew Mitchell.
- UK's 13-game home winning streak (the sixth-longest in school history) was snapped on Jan. 29 vs. Tennessee.
- The Cats are 92-8 (92.0) at home over the last six seasons (including three games in Rupp Arena).
- UK has won 50 consecutive regular season non-conference games in Memorial Coliseum, dating back to Dec. 19, 2008 vs. Alabama A&M.
- The Cats have ranked in the top 25 nationally, and in the SEC's top four, in average attendance 11 straight seasons. UK currently ranks seventh in the nation in average attendance with 6,976 fans per game.
- UK averaged a school-record 6,727 fans per game last season, a mark that ranked ninth nationally.
- UK drew 121,089 fans for its 18 home games last season, the highest total attendance in school history. The previous record was 113,068 in 18 games of the 2011-12 season.



Rupp Arena (23,000)

- The Cats are 23-13 all-time in Rupp Arena (63.8), including a 4-5 mark under Matthew Mitchell.
- The second-highest attendance mark in school history was set on Nov. 17, 2014 when 22,075

fans witnessed UK's upset of No. 8/9 Baylor, 74-64.

• For the first time since the women's basketball Final Four in 1986, Rupp Arena and the University of Kentucky have been selected to host the NCAA regional tournament in 2016, 2017 and 2018 for women's basketball.

2014-15 - NATIONAL ATTENDANCE LEADERS

21 11,852	2 10
	10
26 10,456	3 13
51 9,210	15
20 8,966	14
6 8,914	10
46 8,843	15
7 6,976	12
1 6,242	13
3 6,165	13
4 6,017	14
֡	51 9,210 20 8,966 6 8,914 46 8,843 7 6,976 1 6,242 3 6,165

NATIONAL POLLS THE ASSOCIATED PRESS POLL (WEEK 14) South Carolina (26) 22-0 842 Connecticut (8) 824 **Baylor** 777 Notre Dame 751 Maryland 698 Tennessee 20-3 690 Florida St 630 21-2 Oregon St 578 **20-3** 18-5 Louisville 566 536 **488** 10 Kentucky Duke 18-6 Arizona St 21-3 12 470 **23-3** 19-4 **18-6** 21-0 19-5 13 Mississippi St 432 404 **331** 327 307 lowa Texas A&M 15 16 Princeton 17 North Carolina 18-5 17-7 277 239 148 145 18 Rutgers 19 Stanford George Washington 20 21-2 20-3 17-6 17-7 21 Chattanooga 123 122 22 Nebraska 23 Syracuse Georgia 92 South Florida 19-4

Other UK opps receiving votes: Oklahoma 27, LSU 8

USA TODAY COACHES' POLL (WEEK 14)

Connecticut (32)	23-1	800
		757
		741
		685
	21-2	671
Tennessee	20-3	643
Florida St	22-2	601
Louisville	20-3	561
Oregon St	21-2	533
Kentucky	18-5	499
Duke	18-6	440
Arizona St	21-3	424
lowa		395
North Carolina		387
Mississippi St		347
		333
Rutgers		251
Princeton		229
		171
		148
		145
		143
		103
		100
South Florida	19-4	64
	Florida St Louisville Oregon St Kentucky Duke Arizona St Iowa North Carolina	South Carolina 22-1 Baylor 22-1 Notre Dame 23-2 Maryland 21-2 Tennessee 20-3 Florida St 22-2 Louisville 20-3 Oregon St 21-2 Kentucky 18-5 Duke 18-6 Arizona St 21-3 lowa 19-4 North Carolina 19-5 Mississispipi St 23-3 Texas A&M 18-6 Rutgers 18-5 Princeton 21-0 Stanford 17-7 Nebraska 17-6 George Washington 21-2 Syracuse 17-7 Texas 15-7 Seton Hall 21-3

Other UK opps receiving votes: Georgia 37, LSU 8, Oklahoma 7

2014-15 UK Opponents in Bold

WEEK-BY-WEEK		
DATE	AP	COACHES
Preseason	11	10
Week 1	11	10
Week 2	13	9
Week 3	9	10
Week 4	13	13
Week 5	8 8	8
Week 6		
Week 7	12	13
Week 8	11	11
Week 9	10	11
Week 10	10	11
Week 11	14	14
Week 12	10	10
Week 13	11	12
Week 14	10	10

	ZU14-1	.o ur	N HOUPS RUSIER
PG	Sr3L	5-6	Bronx, N.Y./Saint Michael Academy
С	JrJC	6-6	Bratislava, Slovakia/Caney HS/Murray State College
PG	Jr2L	5-7	Chicago, III./Whitney Young HS
F	SoRS	6-1	Lebanon, Ky./Marion Co. HS
F	Sr2L	6-2	Queens Village, N.Y./Saint Michael Academy/Chipola JC
G	Sr3L	5-10	Indianapolis, Ind./Ben Davis HS

Toledo, Ohio/Start HS

15 Linnae Harper So.-1L Chicago, III./Whitney Young HS G 5-8 Jaycee Coe G Fr.-HS 5-11 Gainesboro, Tenn./Jackson County HS 25 Lebanon, Ky./Marion Co. HS Makayla Epps G So.-1L 5-10 35 Alexis Jennings F/C Fr.-HS 6-2 Madison, Ala./Sparkman HS Alyssa Rice С Fr.-HS Reynoldsburg, Ohio/Reynoldsburg HS 45 6-3

Head Coach: Matthew Mitchell (Mississippi State, 1995) – 8th Year

Sr.-3L

Assistant Coaches: Adeniyi Amadou (Indiana University of Pennsylvania, 2008) – 5th Overall, 1st at UK Tamika Williams (Connecticut, 2002) – 8th Overall, 1st at UK

Pronunciation Guide:

Jennifer O'Neill

! Janee Thompson

Jelléah Sidney

13 Bria Goss

50 Azia Bishop

Kyvin Goodin-Rogers

2 # Ivana Jakubcova

n

3

12

Adeniyi (AD-knee) Amadou (AHM-uh-doo)
Azia (Asia) Bishop
Makayla (ma-KAY-lah) Epps
Jelléah (Ja-LAY-uh) Sidney
Janee (Ja-NAY) Thompson
Ivana (e-VON-ah) Jakubcova (YAK-ub-SOV-AH)

Bria (BREE-ah) Goss Linnae (La-NAY) Harper Kyvin (KYE-vin) Goodin-Rogers

- # Out indefinitely with a right fibular stress fracture
- Out for the season with a broken left fibula

2014-15 GAME NOTES

KENTUCKY NO. 9 IN THE RPI / PLAYING NATION'S SIXTH-TOUGHEST SCHEDULE

The NCAA currently lists Kentucky at No. 9 in the Rating Percentage Index (RPI). The RPI (is a measure of strength of schedule and how a team does against that schedule. It does not consider things like margin of victory, only whether or not a team won and where the game was played. It is used by the NCAA as one of its factors in deciding which teams to invite to the NCAA Tournament and where to seed them.

The basic formula is 25% team winning percentage (WP), 50% opponents' average winning percentage (OWP), and 25% opponents' opponents' average winning percentage (OOWP).

UK is the only school in the nation with both its men's and women's basketball team in the top 10 of the RPI. The UK men are No. 2.

UK's schedule currently ranks sixth nationally and the Wildcats are set to face three more teams currently ranked in the Top 25 AP poll (South Carolina, Tennessee and Texas A&M).

CATS IN THE NATIONAL POLLS

UK is No. 10 in both this week's *The Associated Press* poll and the 31-member Board of Coaches' poll this week.

The Wildcats have appeared in the AP poll 192 times in the poll's 39-year history. Since the middle of 2009-10, Kentucky has been ranked in both polls a school-record 98 consecutive weeks.

The highest ranking was No. 4 set in the 1982-83 season.

EPPS NAMED SPORTSCENTER STAR OF THE NIGHT, AND SLOT IN TOP 10

After scoring a career-high 42 points in No. 10 Kentucky's thrilling double overtime win over No. 13 Mississippi State on Thursday night, UK sophomore guard Makayla Epps earned national attention, being named one of ESPN's SportsCenter Top-3 Stars of the Night, as well as the No. 10 position in "SportsCenter Top 10", the network's flagship countdown of the night's best plays in all of sports.

Included in Epps' 42 points was the game-winning basket with 0.4 remaining in the contest to put Kentucky up 92-90 in the second overtime. The Lebanon, Ky., native became just the second player in the SEC in the last five years to have a 40-point game, joining teammate Jen O'Neill, who scored 43 points against Baylor in a quadruple overtime thriller a season ago.

Epps scored 15 of Kentucky's 18 points in the two overtime periods, leading the way to her seventh double-figure scoring game in a row, and 20th this season in UK's 24 games this season. She tied UK's single-game record for most field goals made (18) with Valerie Still (18 vs. Florida on Feb. 20, 1982) – while her 30 FG attempts were the second-most in a single game in school history.

THOMPSON OUT FOR SEASON WITH BROKEN LEFT FIBULA

Starting point guard Janee Thompson suffered a dislocated left ankle which resulted in a broken fibula against top-ranked South Carolina on Jan. 11 in Columbia, S.C., and will miss the remainder of the season. She went through a successful surgery on Monday, Jan. 12 at UK Hospital.

KENTUCKY'S RECORD WHEN...

KENTUCKY'S RECORD		
Leading or tied at halftime	<u>ALL</u> 12-2	
Trailing at halftime	6-3	6-2 2-1
Shoot 50 percent or higher	1-0	0-0
Shoot 60 percent or higher	0-0	0-0
Shoot less than 50 percent	18-5 10-0	8-3 5-0
Shoot higher percentage than opp. Shoot lower percentage than opp	8-5	3-3
Opp. shoot worse than 50 percent	18-3	8-3
Opp. shoot 50 percent or higher	0-2	0-0
Opp. shoot 60 percent or higher	0-0	0-0
Score less than 60 points	0-0 10.5	0-0 8-3
Score 60 or more points Score 70 or more points	19-5 16-3	6-2
Score 80 or more points	9-0	4-0
Score 90 or more points	4-0	1-0
Score 100 or more points	1-0	0-0
Opp. score 30 or less points Opp. score 40 or less points	0-0 0-0	0-0 0-0
Opp. score 50 or less points	0-0	0-0
Opp. score 60 or less points	3-0	2-0
Opp. score 70 or less points	12-0	5-0
Opp. score 80 or less points	16-2 14-5	7-1 5-3
Opp. score 60 or more points Opp. score 70 or more points	5-4	2-2
Opp. score 80 or more points	2-2	1-1
Opp. score 90 or more points	1-0	1-0
Outrebound or same as opponent	9-3	3-2
Outrebounded by opponent Commit fewer turnovers than opp.	9-2 16-4	5-1 8-2
Commit same turnovers than opp.	0-0	0-2
Commit more turnovers than opp.	2-1	0-1
Commit single digit turnovers	0-0	0-0
Force 20 or more turnovers	18-3 11-2	8-1 6-0
Force 25 or more turnovers Force 30 or more turnovers	11-2	0-0
Force 40 or more turnovers	0-0	0-0
Make 6 or more 3-pointers	8-2	4-2
Make 5 or fewer 3-pointers	10-3	4-1
Opp. make 6 or more 3-pointers	5-1 13-4	2-0 6-3
Opp. make 5 or fewer 3-pointers	9-4	0-3 4-3
Game decided by 10 pts or less: Game decided by 1-5 pts:	4-2	1-2
Game decided by 6-10 pts: Game decided by 11-15 pts:	5-2	3-1
Game decided by 11-15 pts:	4-0	3-0
Game decided by 16+ pts: Overtime games:	5-1 2-0	1-0 1-0
Televised games:	14-4	8-3
Televised games: SEC Network+	6-0	2-0
ESPNU	0-1	0-1
ESPN ESPN2	0-0 1 - 2	0-0 0-1
SEC Network	7-1	6-1
Games vs. AP ranked opponents:	4-3	2-2
Games vs. AP Top 10	2-2	0-2
Games following a loss:	5-0	3-0
Games following a win: More points in the paint than opp.:	13-5 11-0	5-3 5-0
Fewer points in the paint than opp.:	5-4	2-3
Same points in the paint than opp.:	2-1	1-0
More points off turnovers:	15-4	8-2
Fewer points off turnovers:	3-1 0-0	0-1 0-0
Same points off turnovers: More bench points than opp.:	18-3	0-0 8-2
Fewer bench points than opp.:	1-1	0-1
Same bench points as opp.:	0-0	0-0
More 2nd-chance points than opp.:	11-2	5-1
Fewer 2nd-chance points than opp.:	6-3 1-0	2-2 1-0
Same 2nd-chance points as opp.: One UK player scores 10+:	0-0	0-0
Two UK players score 10+:	2-1	2-1
Three UK players score 10+	4-3	0-1
Four UK players score 10+:	8-0	4-0
Five UK players score 10+: Six UK players score 10+:	3-1 0-0	2-1 0-0
Seven UK players score 10+:	1-0	0-0
Eight UK players score 10+:	0-0	0-0
On Monday:	1-0	0-0
On Tuesday:	0-0 2-0	0-0 0-0
On Wednesday: On Thursday:	2-0 3-2	3-1
On Friday:	4-0	1-0
On Saturday:	2-0	0-0
On Sunday:	6-3	4-2
In November:	6-1 4-1	0-0 0-0
In December: In January:	4-1 5-3	0-0 5-3
In February:	3-0	3-0
In March:	0-0	0-0
In April:	0-0	0-0

Thompson, a 5-foot-7 junior, sustained the injury at the 4:06 mark of the second half, scrambling for a loose ball. She left the game with nine points, a team-high tying five rebounds and three assists in 31 minutes of action. She had started in 50 of 86 career games, including a team-high 31 consecutive.

The team will use the hashtag of #OURB3ST to honor Thompson the remainder of the season.

GOSS NAMED TO ALLSTATE WBCA GOOD WORKS TEAM

Senior guard Bria Goss has been named to the Allstate Women's Basketball Coaches Association Good Works Team.

The Allstate WBCA Good Works Teams® is comprised of 10 student-athletes; five from the NCAA® Division I and five from NCAA Divisions II, III and the NAIA. A total of 93 WBCA nominees were submitted by sports information directors across the nation on behalf of their colleges and universities. The final team rosters were chosen by prestigious voting panels comprised of former coaches, student-athletes and media members.

Throughout her Wildcat career, Goss has been an active in the Lexington community, but in the summer of 2014, she took it to a different level, traveling to Ethiopia for a week-long service trip. Goss distributed necessities to victims of leprosy, accomplished minor home repairs to impoverished families, served food to prisoners, and played games with orphans. Additionally, Bria delivered beds and mattresses and bedding to several widows, most of whom had been sleeping on dirt floors on piles of straw.

Goss has also volunteered locally, packing lunches for underprivileged students in the Lexington school systems for God's Pantry, and hand-delivering them to schools. She has volunteered to stock clothes at Goodwill for countries with limited clothing and she helped make blankets for sick children at Kentucky Children's Hospital.

Along with her community service, Goss has received academic awards in the classroom and is on track to graduate in May with a degree in communications. She was recently named to UK's prestigious Society of Character which recognizes Wildcat student-athletes who have shown an extraordinary commitment to academic excellence, athletic participation, personal development, career preparation and serving as a role model.

This marks the second straight season a UK Hoops player has been named to the Allstate WBCA Good Works Team*. Kastine Evans was one of the five Division I women's basketball student-athletes chosen last year.

GOSS FLOURISHING IN RETURN

Senior guard Bria Goss returned to action on Jan. 15 vs. Florida and is flourishing in her return. In seven games back, she is averaging 10.9 points, 3.9 rebounds and 1.9 steals per game. She also is 26-of-31 (.839) from the free-throw line.

Goss missed six games from Dec. 14-Jan. 11 with a broken left thumb sustained in shoot around vs. Belmont on Dec. 14.

Prior to the Duke game on Dec. 21, Goss had never missed a game in her Wildcat career.

IN THE MATTHEW MITCHELL ERA

(2007-Present)	T . (.)
Home Games	10tal
Memorial Coliseum	107-17
Rupp Arena	4-5
Road Games	
Neutral Sites	22-14
SEC Games: Home	
Road	
Regular season, non-conference	83-22
Home	58-6
Road	19-13
Neutralvs. ranked teams in non-conference	ხ-პ Q 10
SEC Tournament	10-7
NCAA Tournament	12-5
VNIT	3-2
_eading or tied at halftime	149-17
Frailing at halftimeShoot 50 percent or higher	39-59
Shoot less than 50 percent	27-0 161 ₋ 73
Shoot higher percentage than opp.	132-9
Shoot lower percentage than opp	54-66
Shooting same percentage as opp.	2-0
Opp. shoots worse than 50 percent	177-51
Opp. shoots 50 percent or higher	/-25 15 ₋ 36
Score 60 or more points	168-37
Score 70 or more points	123-16
Score 80 or more points	74-3
Score 90 or more points	34-0
Score 100 or more points	15-0
Opp. scores 30 or less points Opp. scores 40 or less points	
Opp. scores 50 or less points	41-1
Opp. scores 60 or less points	100-11
Opp. scores 70 or less points	155-32
Opp. scores 80 or less points	177-53
Opp. scores 60 or more points Opp. scores 70 or more points	81-49
Opp. scores 80 or more points	20-34 5-19
Opp. scores 90 or more points	2-5
Outrebounds or same as opponent	126-28
Outrebounded by opponent	61-47
Commits fewer turnovers than opp	157-40
Commits same turnovers as opp	28_31
Force 30 or more turnovers	29-1
Makes 6 or more 3-pointers	96-18
Makes 5 or fewer 3-pointers	91-57
Game decided by 10 pts or less:	77-45
Game decided by 1-5 pts:	38-21
Same decided by 11-13 pts	80-14
Overtime games	8-2
elevised games	102-49
Games vs. ranked opponents	34-40
Games vs. top 10 ranked opponents	14-22
Games following a ioss	129-58
More points in the paint than opp.	
ewer points in the paint than opp	52-52
Same points in the paint than opp	5-7
More bench points than opp.	149-35
Fewer bench points than opp	30-40 1 ₋ 1
More 2nd-chance points than opp.	125-41
Fewer 2nd-chance points than opp	47-27
Same 2nd-chance points as opp	16-8
On Monday	8-6
On Tuesday	10-5
On Wednesday On Thursday	43-24
On Friday	26-4
On Saturday	22-7
On Sunday	68-28
n November	44-7
n Decembern January	36-13
n Januaryn N February	31-21
n March	28-14
n April	
•	

STAT SUPERLATIVES

Here are some UK career statistical superlatives among current players:

Most Games Played: 125 by Azia Bishop, 124 by Bria

Most Games Started: 109 by Bria Goss

Consecutive Games Started: 24 by Bria Goss, 13 by

Linnae Harper

Games with Double-Figure Scoring:

	2014-15	Career
Makayla Epps	20	25
Linnae Harper	22	30
Jennifer O'Neill	19	66
Alexis Jennings	12	12
Janee Thompson	8	25
Bria Goss	8	67
Azia Bishop	5	19
Kyvin Goodin-Rogers	2	2

Consecutive Games with Double-Figure Scoring: 7 by Makayla Epps; 3 by Bria Goss

Games with Double-Figure Rebounding:

	<u>2014-15</u>	Career
Linnae Harper	5	5
Azia Bishop	4	8
Makayla Epps	2	2

Consecutive Games with Double-Figure Rebounding: n/a

Games with a Double-Double:

	2014-15	Career
Linnae Harper	5	5
Azia Bishop	2	5
Makyala Epps	2	2
Janee Thompson (pt/assist	ts)1	1

Consecutive Games with Double-Double: n/a

40-point games:

Makayla Epps Jennifer O'Neill	2014-15 1 -	Career 1 1
30-point games:	2014 15	Caraar
Makayla Epps Jennifer O'Neill	<u>2014-15</u> 1 -	Career 1 1
20-point games:	0044.45	•
Jennifer O'Neill Makayla Epps	2014-15 4 5	Career 11 5

Makayla Epps	5	5
Alexis Jennings	2	2
Linnae Harper	2	2
Bria Goss	-	4
Janee Thompson	-	1

Consecutive 20-point games: n/a

Games with a 3-pointer: 88 by Jennifer O'Neill; 70 by Bria Goss; 28 by Janee Thompson; 22 by Makayla Epps; 12 by Azia Bishop; 12 by Kyvin Goodin-Rogers; 11 by Linnae Harper; 7 by Jelléah Sidney; 5 by Alexis Jennings; 2 by Jaycee Coe

Consecutive Games with a 3-pointer: 14 by Jennifer O'Neill; 6 by Makayla Epps; 3 by Bria Goss

Consecutive Games with at least one steal: 8 by Linnae Harper; 3 by Jelléah Sidney; 2 by Jennifer O'Neill

Consecutive free-throws made: 10 by Alexis Jennings; 8 by Bria Goss; 7 by Jennifer O'Neill; 6 by Makayla Epps; 3 by Jelléah Sidney, Kyvin Goodin-Rogers; 4 by Linnae Harper

She had played in 117 contests with 102 starts, including 17 straight.

EPPS SHINING IN POINT GUARD SPOT/NAMED TO NANCY LIEBERMAN AWARD WATCH LIST

Becoming the starting point guard didn't happen exactly the way she envisioned it but sophomore Makayla Epps is taking advantage of her opportunity.

After Janee Thompson went down with a season-ending injury, Epps moved to her natural position against Florida on Jan. 15 and in seven games is averaging a team-high 21.0 points to go along with 4.9 rebounds and 3.3 assists per game.

Because of her impressive play, Epps has been named to the Nancy Lieberman Award watch list which is given to the nation's top point guard.

EPPS SHARING AND CARING

Sophomore point guard Makayla Epps currently ranks third in the SEC in assist/turnover ratio at +1.6

Overall, Epps has dished out a team-high 73 assists with just 47 turnovers, including 37 and 27 in 11 SEC games.

CATS SECOND IN NATION IN FT ATTEMPTS

Kentucky is looking to be the fastest and most disruptive team in the country this season and through the 24 games, the Wildcats seem to be doing just that. The Cats rely on their inside play, dribble penetration, offensive rebounding and transition basketball to get them to the free throw line. Kentucky has attempted 668 free throws, which ranks second nationally, for an average of 27.8 trips per game.

School	FTA	FT%
1. Mississippi State	699	.710 (2nd)
2. Kentucky	668	.665 (6th)
3. Alabama	632	.622 (12th)
SEC Play		
1. Mississippi State	295	.681 (4th)
2. South Carolina	259	.680 (8th)
3. Kentucky	242	.715 (2nd)

HARPER HANDLES THE GLASS

Sophomore Linnae Harper is a rebounding machine. The 5-foot-8 guard, who has the second-highest vertical leap on the team at 24.5 inches, leads the UK in rebounding with 7.0 rebounds per game (eighth in the SEC), including 7.5 in SEC play (tied for seventh in the SEC). She has grabbed a team-high 75 offensive boards and a team-best 93 defensive rebounds.

HARPER'S DOUBLE-DOUBLES

It was a good start to SEC play for Linnae Harper, as she posted three of her five double-doubles against league opponents (Ole Miss, LSU and Missouri). Against Florida, she missed a double-double by one rebound.

Harper has pulled down at least seven rebounds in 12 of 24 games played. Her 15 rebounds vs. LSU were the most by a Wildcat since 6-3 forward DeNesha Stallworth had 20 vs. Mississippi State on Feb. 27, 2014 and the most by a player under 6-0 since BeBe Croley also had 15 vs. Tennessee State on Jan. 30,

DOUBLE-DOUBLES

AZIA BISHOP: 5 CAREER

2014-15 (2)

11 pts - 11 rbs vs. Morehead State, 11-19-14 15 pts - 12 rbs vs. Belmont, 12-14-14

2013-14 (2)

10 pts - 12 rbs vs. Georgia Southern, 11-13-13 12 pts - 11 rbs vs. South Carolina, 1-9-14

2011-12 (1)

12 pts - 11 rbs vs. Duke, 12-8-11

LINNAE HARPER: 5 CAREER

13 pts - 10 rbs vs. Morehead State, 11-19-14 22 pts - 12 rbs vs. Oklahoma, 11-28-14

12 pts - 14 rbs vs. Ole Miss, 1-4-15

16 pts - 15 rbs vs. LSU, 1-18-15

15 pts - 11 rbs vs. Missouri, 1-25-15

MAKAYLA EPPS: 2 CAREER

2014-15 (2)

29 pts - 10 rbs vs. Oklahoma, 11-19-14 18 pts - 10 rbs vs. Missouri, 1-25-15

ALEXIS JENNINGS: 1 CAREER

2014-15 (1)

13 pts - 11 rbs vs. LSU, 1-18-15

JANEE THOMPSON: 1 CAREER 2014-15 (1)

12 pts - 10 assists vs. Alabama, 1-2-15

CAREER 20-POINT GAMES

O A	ILLIN 201 OINT	GAITLE
Jennifer O'	Neill	11
21	vs. Marist	12/30/12
43	vs. Baylor	12/6/13
21	vs. Arkansas	1/26/14
20	at Florida	2/9/14
27	vs. Ole Miss	2/13/14
24	at Tennessee	2/16/14
21	vs. Wright State	3/22/14
20	vs. Appalachian State	11/14/14
22	vs. Baylor	11/17/14
22	vs. Middle Tennessee	12/12/14
21	vs. Georgia	2/1/15
Bria Goss		4
22	at Georgia	1/19/12
23	vs. Grambling State	12/29/13
20	vs. Missouri	1/12/14
20	at Mississippi State	2/27/14
Makayla Ep	pps	5
20	vs. Illinois	11/27/14
29	vs. Oklahoma	11/28/14
20	vs. Florida	1/15/15
23	vs. Tennessee	1/29/15
42	vs. Mississippi State	2/12/15
		_
Linnae Har		2
22	vs. Oklahoma	11/28/14
22	at Vanderbilt	2/8/15
Alexis Jeni	nings	2
27	vs. Tennessee State	12/28/14
21	at Alabama	1/2/15
Janee Tho	mnson	1
20	vs. Baylor	12/6/13
20	vo. Dayloi	12/0/10

#SOCIALMEDIA



FOLLOW UK HOOPS ON TWITTER

UK Hoops	@UKHoopCats
UK Athletics	@UKAthleticsnews
Matthew Mitchell	@UKCoachMitchell
Adeniyi Amadou	@CoachAmadou
Tamika Williams	@Twms34
2 - Ivana Jakubcova	@IvanaJakubcova
3 - Janee Thompson	n/a
5 - Kyvin Goodin-Rogers	@_kyvinn
13 - Bria Goss	@goss_theboss13
12 - Jelléah Sidney	@Jaybeautie23
15 - Linnae Harper	@Nae_2smoove
24 - Jaycee Coe	@JCbball24
25 - Makayla Epps	@ThatEppsKidd_
35 - Alexis Jennings	@lexissjanay3
45 - Alyssa Rice	@lyss_45
50 - Azia Bishop	@abishop50_



FOLLOW UK HOOPS ON INSTAGRAM

UK Hoops	@UKHoopCats
UK Athletics	@UKAthletics
Matthew Mitchell	@UKCoachMitchell
Adeniyi Amadou	@CoachAmadou
Tamika Williams	@Twms34
0 - Jennifer O'Neill	@concretejungle_0
2 - Ivana Jakubcova	@IvanaJakubcova
3 - Janee Thompson	@Houdini_3
5 - Kyvin Goodin-Rogers	@_kyvinn
12 - Jelléah Sidney	@french_jamaican_beaut
13 - Bria Goss	@goss_theboss13
15 - Linnae Harper	@that_harperkid
24 - Jaycee Coe	@_jace24
25 - Makayla Epps	@eppsanity
35 - Alexis Jennings	@lexxxxx3
45 - Alyssa Rice	@lyss_45
50 - Azia Bishop	@_capriab

#OURSEASON

Kentucky women's basketball is one of the most popular programs on Twitter. UK's account ranks second nationally, while head coach Matthew Mitchell has the third-most followers among Division I women's basketball coaches.

@ukhoopcats - 2nd Nationally with 23,912 followers @UKCoachMitchell - 3rd Nationally with 26,825 followers

1988. Here's a look at Harper's double-doubles:

- vs. Morehead State (13 points/10 rebounds)
- vs. Oklahoma (23 points/12 rebounds)
- vs. Ole Miss (12 points/14 rebounds)
- vs. LSU (16 points/career-high 15 rebounds)
- vs. Missouri (15 points/11 rebounds)

HARPER'S HEIGHT NOT AN ISSUE

Linnae Harper, at just 5-foot-8, currently ranks eighth in the SEC in rebounding (all games) and is the only player in the top 10 under 5-10.

She also is one of just six players in the NCAA to stand at 5-8 or under and average at least 7.0 rebounds per game.

Linnae Harper 5-8 (Kentucky)	7.0
Zuri White 5-8 (Morgan State)	7.1
Stacey Barr 5-8 (Idaho)	7.3
Naqaiyyah Teague 5-7 (UNCW)	7.8
Leah Fechko 5-8 (St. Francis – Brooklyn)	7.9
Courtney Williams 5-8 (USF)	8.1

Harper is on pace to become the shortest Wildcat to lead UK in rebounding since 5-7 guard Stacey Reed (6.8) in the 1994-95 season and the shortest player ever to average more than 6.8 rebounds per game in school history.

LINNAE OF ALL TRADES

Linnae Harper should be considered one of the most versatile players in the conference as she is the only player in the SEC (league games only) to rank in the top 10 rebounding (8th) and steals (2nd).

She also ranks in the top 10 in field goal percentage (6th), offensive rebounds (T6th) and defensive rebounds (T10th).

JENNINGS MAKING A MARK

Freshman forward Alexis Jennings began the season averaging 6.9 points and 3.2 rebounds per game, but started making her mark right when UK needed it most, in SEC play.

In the last 10 games, Jennings has upped her averages to 8.6 points per game and 4.4 rebounds, while shooting .471 percent from the field and .941 percent from the free-throw line.

Jennings has been named the SEC Freshman of the Week twice this season and overall, averages 8.2 points per game and 3.8 rebounds per game.

TWO CATS IN 1,000-POINT CLUB

Seniors Bria Goss and Jennifer O'Neill are both members of UK's elite 1,000-point club. In 41 years of varsity basketball, only 30 players have accomplished the feat.

Goss scored her 1,000th point last season vs. Florida in the last year's SEC Tournament and currently ranks 17th on the all-time scoring list with 1,216 points. O'Neill reached the mark on Nov. 17 vs. Baylor and has 1,311 career points for No. 16 on the list.

DOUBLE-DOUBLE TROUBLE

Four different Wildcats have posted double-doubles this season:

Azia Bishop (11 pts, 11 reb vs. Morehead), Linnae Harper (13 pts, 10 reb vs. Morehead; 22 pts, 12 reb vs. Oklahoma; 12 pts, 14 reb vs.

DID YOU KNOW?

SENIOR JENNIFER O'NEILL

- · UK's first McDonald's All-American.
- First UK player to wear No. 0.
- Played for the Puerto Rican National Team in May of 2012. O'Neill's mother, Maritza Robles, is full Puerto Rican and her maternal grandmother is a former native of Rio Piedras, Puerto Rico which qualified O'Neill to be eligible for its National Team.

SENIOR BRIA GOSS

- Named Indiana Miss Basketball as a senior in high school.
- Won two state high school championships and led Ben Davis to an impressive 105-3 record in her four seasons.
- 2012 SEC Freshman of the Year.

SENIOR JELLEAH SIDNEY

- High school and AAU teammates with Jennifer O'Neill at now defunct Saint Michael Academy.
- Did not get her driver's license until the summer of her sophomore year in college.

JUNIOR JANEE THOMPSON

 High school teammates with Linnae Harper at Whitney Young HS in Chicago.

JUNIOR IVANA JAKUBCOVA

- Speaks four languages (Slovakian, English, Czech and German).
- Will have two years of eligibility remaining.

SOPHOMORE LINNAE HARPER

- High school teammates with Janee Thompson at Whitney Young HS in Chicago.
- Gold medalist with the 2013 FIBA U19 Women's Championship team.
- · Team's only left hander.
- · Highest ranked recruit in UK Hoops history (No. 5).

SOPHOMORE MAKAYLA EPPS

- · 2013 Kentucky Miss Basketball.
- Daughter of former Wildcat Anthony Epps who was the starting point guard on the 1996 National Championship team.
- Wearing No. 25, the same jersey number as her father at UK.

FRESHMAN JAYCEE COE

- Mom, Kelly, played basketball at Eastern Kentucky and father, Joey, played at Samford and Tennessee Tech.
- Two-time Class A Tennessee Miss Basketball.

FRESHMAN ALEXIS JENNINGS

 Mother, Tracy McCall, was a four-year starter at the University of North Alabama and was inducted into the UNA Hall of Fame in 2003. Her father, Bennie Jennings, played football at UNA from 1985-90 and was inducted into the Hall of Fame in 2009.

Ole Miss; 16 pts, 15 rbs vs. LSU; 15 pts, 11 rbs vs. Missouri)

Makayla Epps (29 pts, 10 reb vs. Oklahoma; 18 pts, 10 rbs vs. Missouri)

Janee Thompson (12 pts, 11 assists vs. Alabama).

LIKE FATHER, LIKE DAUGHTER

Sophomore guard Makayla Epps, daughter of former UK and All-SEC point guard Anthony Epps (1993-97), has provided a huge spark for the Cats this season. Epps has scored in double figures in 20 of 24 games, including seven straight.

• With the season-ending injury to point guard Janee Thompson, Epps, who can play all five

positions, moved back into her natural position at the point. In seven games as the floor general, Epps is averaging a team-high 21.0 points per game to go along with 4.9 boards, 3.3 assists and 1.3 steals per game.

• Overall, she is UK's leading scorer with 15.2 ppg and has dished out a team-high 73 assists. In conference play, Epps leads the league in scoring with 17.3 ppg.

CATS SCORING BIG

The Cats currently rank second in the SEC and 20th nationally in scoring offense, averaging 77.7 points per game.

UK is 16-3 this season when scoring 70 points or more, including 6-2 in SEC play.

THE MAGIC "80"

- The Wildcats hold a remarkable 321-21 (.938) record since 1974 when scoring 80 points or more. The last loss came against at Florida on Feb. 9, 2014 when the Cats fell 86-80 in Gainesville, Fla.
- UK is 75-3 (.961) under Coach Mitchell when scoring 80 points or more, including 8-0 this season
- In the last three seasons, UK is 69-2 (.972) when it has exceeded the 80-point mark.

O'NEILL HITTING THE MARK IN SEC PLAY

Senior guard Jennifer O'Neill has shown a vast improvement in her 3-point shooting percentage in SEC play compared to nonconference. During the 13 games in nonconference, she hit 17-of-67 from beyond the arc for .254 percent. Eleven games into the SEC slate, O'Neill has increased her percentage to .393, hitting 24-of-61. Why the improvement? O'Neill says she's working on the "quality" of shots she's taking instead of the "quantity."

O'NEILL ON UK'S 3-POINT CAREER LISTS

Senior Jennifer O'Neill is in position to end her career as one of the most prolific 3-point shooters in school history. In 123 career games, O'Neill ranks second on UK's career 3-point field goals made list with 184 and ninth on the 3-point field goal percentage list, hitting .352 percent (184-of-517).

3-point Field Goals Made

	Player	Seasons	Pct	3FGA	3FG
1.	Sara Potts	2001-05	.377	719	271
2.	Jennifer O'Neill	2011-present	.350	525	184
3.	A'dia Mathies	2010-13	.368	481	177
4.	Kevla Snowden	2010-2012	.369	477	176

3-pt Field Goal Percentage (min. 200 att.)

_					,
	Player	Seasons	3FG	3FGA	Pct
1.	Kristi Cushenberry	1988-92	110	277	39.7
2.	Sara Potts	2001-05	271	719	37.7
3.	Keyla Snowden	2010-2012	176	477	36.9
4.	Jodie Whitaker	1985-89	80	217	36.8
	A'dia Mathies	2010-13	177	481	36.8
6.	Shaunda Roberts	1994-96	103	284	36.2
7.	Tiffany Wait	1995-2000	115	319	36.1
8.	Mia Daniel	1989-93	90	253	35.5
9.	Jennifer O'Neill	2011-present	184	524	35.0
10.	Jenny Pfeiffer	2003-07	162	467	35.1

GOSS MOVES UP FREE THROW CAREER LISTS

Senior guard Bria Goss ranks sixth on UK's career free-throws made list with 364 and needs four more to move up to No. 5 with Samantha Mahoney (368 from 2005-08). She also ranks third in the FT percentage at .819.

Free Throws Made

	Player	Seasons	G	PCT.	FTA	FTM
1.	Valerie Still	1979-83	119	.704	748	527
2.	Victoria Dunlap	2008-11	133	.623	714	445
3.	A'dia Mathies	2010-13	140	.700	590	413
4.	Tiffany Wait	1996-2000	122	.792	500	396
5.	Sam Mahoney	2005-08	132	.675	545	368
6.	Bria Goss	2012-present	124	.816	446	364
7.	Kristi Cushenberry	1989-92	118	.780	407	318
8.	Elisabeth Lukschu	1978-81	119	.687	460	316
9.	Stacy McIntyre	1989-92	116	.710	416	296
10.	Selia Helm	2001-04	108	.789	369	291

Free Throw Percentage (min. 200 att.)

	Player	Seasons	FTM	FTA	PCT.
1.	Jenny Pfeiffer	2003-07	247	287	.861
2.	Amani Franklin	2007-10	192	233	.824
3.	Bria Goss	2012-present	364	446	.816

BISHOP BRINGS THE BLOCKS

Senior center Azia Bishop ranks fourth in the SEC with 1.6 blocks per game this season. She has 137 in her Wildcat career which ranks fourth on UK's all-time list. She needs 19 more to tie Valerie Still at No. 3 (156 from 1979-83).

Against Tennessee State, Bishop blocked a career-high six blocks, including five in the first half. It marked the most blocks since De'Nesha Stallworth had seven last season vs. Texas A&M.

Blocks

	Player	Seasons	G	Avg	BIKS
1.	Sarah Elliott	2005-08	132	1.47	195
2.	Victoria Dunlap	2008-11	133	1.34	178
3.	Valerie Still	1979-83	119	1.31	156
4.	Azia Bishop	2012-present	124	1.10	137

UK IN OVERTIME

UK is 27-24 all-time in overtime games, including an 8-2 mark under Matthew Mitchell.

Mitchell is 10-3 in his 10-year career as a head coach in extra minutes.

UK is 2-0 this season with a 92-88 win over Oklahoma in OT and a 92-90 double overtime win over Mississippi State.

(see page 126 of the UK Hoops facts book for more info).

HIGH SCHOOL TEAMMATES

Kentucky's roster features three pairs of high school teammates. Seniors Jennifer O'Neill and Jelléah Sidney played together at now defunct Saint Michael Academy in New York City. They helped St. Michael's claim its first Class AA championship title in 2009.

Junior Janee Thompson and sophomore Linnae Harper played together at Whitney Young High School in Chicago where they led the Dolphins to a Class 4A state title and a No. 2 national ranking in 2012

Sophomores Makayla Epps and Kyvin Goodin-Rogers were teammates at Marion County High School in Lebanon, Ky., where they led the Lady Knights to a 39-0 record and the state championship in 2013, the first undefeated state champ since Marshall County in 1984.

2014-15 HONORS

Jennifer O'Neill

- Preseason All-SEC First Team (Coaches)
- · Paradise Jam Reef Division All-Tournament Team
- Naismith Trophy Watch List

Makayla Epps

- · Paradise Jam Reef Division MVP
- · Nancy Leiberman Award Watch List

Bria Goss

- · Preseason All-SEC Second Team (Coaches)
- · Allstate WBCA Good Works Team

Alexis Jennings

- SEC Freshman of the Week (Dec. 15)
- SEC Freshman of the Week (Dec. 29)

Janee Thompson

- SEC Player of the Week (Dec. 8)
- SEC Player of the Week (Jan. 5)

KENTUCKY ALL-TIME

Kentucky is 731-491 (.598) in 41 years of varsity women's basketball, including 189-76 (.713) in eight seasons under Matthew Mitchell.

CATS EARN HIGHEST GRADE-POINT AVERAGE IN MITCHELL ERA

Kentucky has not only been excelling on the court this season but in the classroom as well. The Wildcats earned a 3.335 grade-point average in the 2014 fall semester, the highest mark in the Matthew Mitchell era and the third straight semester with a 3.0 GPA or better.

Overall, 10 of UK's 12 players had a 3.0 GPA or better, including two Wildcats, freshman Alyssa Rice and senior Jelléah Sidney, with a perfect 4.0.

In eight seasons under Mitchell, 16 Wildcats have been named to the SEC Academic Honor Roll and 100 percent of his players in their final season of eligibility have received their degree. Four more players, Azia Bishop, Bria Goss, Jennifer O'Neill and Sidney, are set to graduate in May.

UK's scholarship student-athletes across all 22 varsity sports had a cumulative GPA of 3.112 for the fall semester of 2014.

O'NEILL ON NAISMITH TROPHY WATCH LIST

Senior guard Jennifer O'Neill was selected to the prestigious 2014-15 Naismith Trophy preseason watch list.

The 50-player watch list was compiled by the Atlanta Tipoff Club's Board of Selectors, which based its criteria on player performances from the previous year and expectations for the 2014-2015 college basketball season. The Naismith Women's College Player of the Year presented by AT&T will be awarded on April 6, 2015, in Tampa, Fla.

O'Neill currently ranks second on the team in scoring with 14.6 points per game, which ranks sixth in the SEC. She has 17 games with double-figure scoring this season, including three with 20 or more.

"40 MINUTES OF DREAD"

Since Coach Mitchell implemented the "40

COMEBACK CATS

Kentucky's mantra this season could be the "Comeback Cats" as UK has had to battle back from at least nine-point deficits five times and double-digit second half deficits in three games.

The Cats are 77-45 (.628) in "close games" (games decided by 10 points or less) under Matthew Mitchell, including 9-4 this season. UK is outscoring its opponent 987-865 in the second half and OT periods.

- UK trailed Oklahoma by nine in the first half (11-2) and dug itself into an eight-point deficit (78-70) with just 1:20 to go in regulation before mounting what would be one of the most remarkable turnarounds in school history. UK outscored the Sooners 9-1 in the final 1:20 of regulation to tie the game at 79. The Cats went on to score eight of the first 10 points in extra minutes, outscoring OU 13-9 in the overtime period to hang on for the 92-88 win.
- UK trailed South Florida for the first 32:45 of the game before taking its first lead with 6:25 to play. The Cats' largest deficit was nine points (21-12) with 10:13 left in the first half.
- UK clawed back from a 14-point second-half deficit (40-26) vs. No. 8/9 Baylor, tying the 10th largest comeback in school history and the second-largest in the Matthew Mitchell Era.
- UK fell behind by as many as 16 points in the first half at No. 7/7 Louisville and was down 15 with 18:01 to play in the second half before mounting what would tie the largest comeback in the Matthew Mitchell era. UK outscored the Cards 48-26 in the second half by shooting 55.6 percent from the field. With the game tied at 66 with 3:30 to go, junior Janee Thompson hit a crucial 3-pointer to give UK a lead it would not relinquish.

UK trailed Alabama by 10 points in the second half before using an 18-0 run to take a 56-54 lead with 9:00 minutes to go.

Biggest Comebacks

2.

- Miami (Ohio), 53-34, 16:27 in second half, (won, 77-71) 11/21/00
 - Miami (Ohio), 14:35 in second half, (won, 108-102, OT) 12/21/02
- Middle Tenn., 31-13, 3:54 in first half (also down 46-29, 14:29 in second half) (won, 68-66) 1/8/89
- Oregon State, 38-21, 2:29 in first half (won 73-70) 11/25/04 4.
 - WKU, 30-47, 17:09 in second half, (won 76-63) 12/22/03
 - Villanova, 19-2, 11:52 in first half (won 63-54) 12/29/96 -17
- Louisville, 32-16, 6:44 in first half (won 77-68) 12/7/14 7. -16
- South Carolina, 30-46 in second half, (won, 78-74) 2/14/13 -16
 - Vanderbilt, 53-37, 11:19 in second half (won, 74-68) 1/6/89 -16
 - Ole Miss, 24-8, 6:51 in first half (won, 69-61) 2/8/07 -16
- 10. -14
- Baylor, 40-26, 18:31 in the second half (won, 74-64) 11/17/14 Louisville, 21-7, 11:16 in first half (won 69-64) 12/1/13 Louisville, 35-21, 15:08 in second half (won, 48-47) 2/2/12 -14
 - -14
 - Florida, 20-6, 12:46 in first half (won, 71-67) 3/2/12 -14
 - Mississippi St., 40-26, 18:52 in second half, (won, 76-65) 3/6/10 -14
 - -14
 - Xavier, 40-26, 18:49 in second half (won, 67-62) 3/24/05 Toledo, 32-18, 5:43 in second half (won, 85-76) 3/24/90 -14

 - Auburn, 22-8, 8:36 in first half (won 91-90 2OT) 2/2/86 -14

Biggest Comebacks in the Mitchell Era

- Louisville, 32-16, 6:44 in first half (won 77-68) 12/7/14
 - -16
- South Carolina, 30-46 in second half, (won, 78-74) 2/14/13 Baylor, 40-26, 18:31 in the second half (won, 74-64) 11/17/14 2. -14
 - -14 Louisville, 21-7, 11:16 in first half (won 69-64) 12/1/13
 - -14 Louisville, 35-21, 15:08 in second half, (won, 48-47) 12/2/12
 - Florida, 20-6, 12:46 in first half, (won, 71-67) 3/2/12
- -14 Mississippi St., 40-26, 18:52 in second half, (won, 76-65) 3/6/10 Auburn, 25-12, 9:52 in first half, (won, 73-71) 1/19/14
- -12 Cincinnati, 18-6, 13:18 in first half, (won, 58-55) 11/17/08
- -11 Middle Tenn., 52-41, 15:41 in second half, (won 81-72) 12/29/10
 - -11
 - Ole Miss, 36-25, 00:27 in first half, (won 74-68) 1/27/11 Middle Tenn., 23-12, 9:54 in first half (won, 68-66 OT) 3/21/08 Arkansas, 30-19 in first half (won, 80-74 OT) 2/7/13 -11
 - -11
 - DePaul, 21-10 in first half (won, 96-85) 12/12/13

minutes of dread" style of play before the 2009-10 season, UK has had quite a remarkable run:

- Recorded an impressive 156-44 overall record, including an 89-8 mark at home.
- Won 25-plus games, averaging 27.4 wins per season over the last five years.
- Advanced to a school-record five straight NCAA Tournaments, including Elite Eight appearances in three of the last four.
- · Finished in the top four of the SEC standings five straight seasons, including winning the SEC regular season title in 2012, its first in 30 years.
- Advanced to the SEC Tournament championship game four of the last five years.
- Ranked in the top five nationally four of the last five seasons in turnover margin.
- · Forced 800 or more turnovers four of the last five seasons.
- Been ranked in the AP top 25 poll 98 straight weeks, including a stretch of 34 straight weeks in the top 10.

A WINNING INSTITUTION

The University of Kentucky is one of just six institutions in the nation that has seen both its men's and women's basketball programs tally 20 or more wins in FIVE consecutive seasons. UK joins BYU, Duke, Gonzaga, Notre Dame and Syracuse in that elite category.

UK has tallied a 323-80 combined record between its two programs. That record includes an 183-12 mark in Lexington in Rupp Arena (men) and Memorial Coliseum (women).

25-WIN SEASONS

The Wildcats have charted a school-record five straight 25-win seasons. UK is one of just 10 women's basketball programs in the country to accomplish that feat. The others are Duke, Baylor, UConn, Gonzaga, James Madison, Marist, Notre Dame, Stanford and Tennessee.

Overall, UK has totaled 15 20-win seasons with seven of those coming in the last nine seasons.

COMEBACK CATS WIN PARADISE JAM; EPPS NAMED MVP, O'NEILL ALL-TOURNEY

Kentucky won the 2014 Paradise Jam Reef Division with wins over Oklahoma and South Florida over the Thanksgiving Break.

Against Oklahoma, UK rallied from a 78-70 deficit with 1:31 left in the game to pull within one, 79-78, on an Epps' layup with 23 seconds to play. Junior Janee Thompson's go-ahead layup with five seconds left rattled around the rim and fell out before OU's Nicole Kornet grabbed the rebound and was intentionally fouled by Harper. Here's where the drama ensued. Kornet was charged with a technical foul for slamming the ball in frustration, her fifth foul of the game. Epps, who hit 11-of-15 from the stripe for the game, went to the line for the technical foul free throws, missing the first, but tying the game with the second foul shot with just 1.1 seconds on the clock. Because Kornet had fouled out, Oklahoma chose Derica Wyatt to shoot the free throws for Harper's foul but she missed them both. OU had one last chance to win the game as they inbound-

STARTING LINEUP RECORDS							
Team	F	F	PG	G	G	Result	
Appalachian St. Baylor Morehead St. Central Michigan Illinois Oklahoma South Florida Northern Kentucky Louisville Middle Tennessee Belmont Duke Tennessee State Alabama Ole Miss Auburn South Carolina Florida LSU Missouri Tennessee Georgia Vanderbilt Mississippi State	Goodin-Rogers Goodin-Rogers Goodin-Rogers Goodin-Rogers Goodin-Rogers Goodin-Rogers Goodin-Rogers Goodin-Rogers Goodin-Rogers	Bishop Bi	Thompson Tho	O'Neill Epps Epps Epps Epps Epps Epps Epps Harper Harper Harper Harper	Goss Goss Goss Goss Goss Goss Goss Goss	W, 111-74 W, 74-64 W, 91-62 W, 71-68 L, 77-71 W, 92-88 W, 61-57 W, 82-64 W, 77-68 W, 78-62 W, 71-55 L, 89-68 W, 87-75 W, 78-66 W, 64-58 W, 78-57 L, 60-68 W, 62-56 L, 79-84 W, 83-69 L, 72-73 W, 80-72 W, 82-68 W, 92-90 20	(H)
Record by Lineup: 1. 2. 3. 4. 5. 6. 7. 8. 9.	Goodin-Rogers Goodin-Rogers Goodin-Rogers Goodin-Rogers Jennings Jennings Rice Rice Bishop	Bishop Rice Rice Bishop Bishop Bishop Bishop Sidney Sidney	Thompson Thompson Thompson Thompson Thompson Epps Epps Epps Epps	O'Neill O'Neill Epps Epps Harper Harper Harper	Goss Goss Harper Harper Goss Goss Goss		8-1 2-0 0-1 3-0 1-1 1-0 0-1 4-0 0-1
Bold - Lineup in U	K's last game						

ed the ball, but Sharane Campbell's jumper hit the rim as time expired in regulation.

- In OT, UK scored eight of the first 10 points to go up 87-81 on Azia Bishop's layup with 2:42 left. Epps had nine of her 29 points in the extra minutes as UK held on the for the 92-88 victory.
- Against USF, UK trailed for the first 32:45 of the game, and by as many as nine in the first half, before taking a 51-49 lead with 5:36 to play
- Kentucky went on a 17-7 run to take its first lead and did not relinquish the lead the final 5:29.
- Epps, named MVP of the Jam, came off the bench to score 12 points, including 11 in the decisive second half.
- O'Neill, who was named to the All-Tournament team, posted a team-high 17 points, including 13 in the second half.
- Junior Janee Thompson scored a season-high tying 15 points, including a team-high 10 in the first half.

UK DEFEATS NO. 7/7 LOUISVILLE ON THE ROAD

Despite trailing 16 points in the first half and by as many as 15 points in the second half, the Wildcats kept their composure and mounted what would tie the largest comeback in the Matthew Mitchell era and seventh-largest comeback in school history when UK upset instate rival and seventh-ranked Louisville in the KFC Yum! Center on Dec. 7.

UK outscored the Cards 48-26 in the second half by shooting 55.6 percent from the field and with the help of the UK guards. With the game tied at 66 with 3:30 to go, junior point guard Janee Thompson hit a crucial 3-pointer to give UK a lead it would not relinquish. Overall, Thompson netted 16 of her season- and gamehigh 19 points in the second half, while also grabbing a game-high four steals. Senior guard Jennifer O'Neill added 17 points, while sophomore guard Linnae Harper added 12 points, senior guard Bria Goss 11 and sophomore guard Makalya Epps 10. The UK guards accounted for 69 of 77 points in the game (89 percent), giving UK its fourth straight win over the Cardinals and second win over a top-10 opponent this season.

CATS UPSET NO. 8/9 BAYLOR IN RUPP ARENA

After being down by 14 points early in the second half, No. 13/10 Kentucky clawed back for one of the largest comebacks in school history by upsetting No. 8/9 Baylor on Monday, Nov. 17 in front of 22,075 fans in Rupp Arena.

The Wildcats trailed 40-26 early in the second half before using a 10-0 run to cut the lead to 40-36 with 16:49 to go in the game. Senior Bria Goss hit a 3-pointer with 7:29 to play, giving UK its first lead, 57-56, since early in the contest. Baylor would fight back to tie the game at 64 with 2:28 to go but senior Jennifer

O'Neill, who had struggled from behind the arc all night at 0-of-10, hit a free throw and her lone 3-pointer of the night to give UK a four-point, 68-64, lead with 1:17 left. The Cats would hang on for the 10-point win in what would tie as the 10th largest comeback in school history and the second-largest in the Matthew Mitchell Era.

O'Neill finished with a team-high 22 points, including 18 in the second half, while sophomore guards Makayla Epps and Linnae Harper added 12 and 11 points, respectively.

The attendance was the second largest in school history behind last season's school record of 23,706 vs. No. 2 Duke in Rupp Arena.

FOUR FORMER WILDCATS PLAYING OVERSEAS

Recent UK Hoops graduates Kastine Evans, DeNesha Stallworth and Samarie Walker signed professional contracts to continue their playing careers overseas.

Evans is playing for the Leicester Riders in Leicester, England while also working on a master's degree in applied finance and banking at Loughborough University.

Stallworth signed to play with Universitario de Ferrol in Spain and Walker also is in Spain, playing for Stadium Casablanca.

Former Wildcat A'dia Mathies is currently playing with Ramat Hasharon in Israel.

SEVEN HIGH SCHOOL ALL-AMERICANS DON THE BLUE AND WHITE

A school-record tying seven high school All-Americans are on this year's squad (Makayla Epps, Bria Goss, Linnae Harper, Jennifer O'Neill, Janee Thompson, Alexis Jennings and Alyssa Rice). Last year's squad also had seven prep All-Americans.

MATTHEW AND JENNA MITCHELL DONATE \$1 MILLION TO UK ATHLETICS

In June of 2014, Coach Matthew Mitchell and his wife, Jenna, pledged \$1 million over the next 10 years to the University of Kentucky Athletics Department. The donation will provide UK Athletics \$100,000 per year over the next 10 years to be used for a variety of capital projects, including updates and renovations for football. The donation is the largest ever given by a UK athletics employee to the athletics department.

KENTUCKY SIGNS SIXTH STRAIGHT TOP-20 RECRUITING CLASS

Four of the nation's top-rated recruits in Batouly Camara, No. 2 power forward, (Blair Academy in Blairstown, N.J./New York), Maci Morris, No. 10 shooting guard, (Bell County High School/Pineville, Ky.), Taylor Murray (Annapolis Area Christian/Odenton, Md.), No. 15 overall player, and Morgan Rich (Allen County-Scottsville High School/Scottsville, Ky.) have inked National Letters of Intent to play for Kentucky, giving head coach Matthew Mitchell his sixth straight top-20 recruiting class. The class is ranked seventh nationally by Blue Star Basketball and 13th by Collegiate Girls Basketball Report and espnW hoopgurlz.

MITCHELL VS. THE SEC

SEC Record Under Mitchell: 79-40 (66.4) Home: 46-14 Away: 33-26

SEC Standings in the Mitchell Era:

2008: 4th (8-6) 4-3 (H) - 4-3 (A) 2009: 10th (5-9) 3-4 (H) - 2-5 (A)

2010: 2nd (11-5) 8-0 (H) - 3-5 (A) 2011: 2nd (11-5) 6-2 (H) - 5-3 (A)

2012: 1st (13-3) 8-0 (H) - 5-3 (A) 2013: 2nd (13-3) 7-1 (H) - 6-2 (A)

2013: 2nd (13-3) 7-1 (H) - 6-2 (A) 2014: 4th (10-6) 5-3 (H) - 5-3 (A)

SEC Championships: 2012 SEC Coach of the Year: 2010, 2012

SEC Player of the Year:

Victoria Dunlap: 2010, 2011 & A'dia Mathies: 2012, 2013

SEC Freshman of the Year:A'dia Mathies: 2010 & Bria Goss: 2012

SEC Defensive Player of the Year: Victoria Dunlap: 2011

SEC 6th Woman of the Year: Keyla Snowden: 2012 (Co-player)

Jen O'Neill: 2014 (Co-player)

All-SEC First Team Members: Victoria Dunlap: 2010, 2011 Adia Mathies: 2012, 2013

DeNesha Stallworth: 2013 **All-SEC Second Team Members:**

Sarah Elliott: 2008 Samantha Mahoney: 2008 Victoria Dunlap: 2009

A'dia Mathies: 2010 Samarie Walker: 2013 Jennifer O'Neill: 2014

DeNesha Stallworth: 2014 All-SEC Freshman Team:

Victoria Dunlap: 2008 & Amber Smith: 2008

A'dia Mathies: 2010 & A' A'dia Mathies: 2010 Bernisha Pinkett: 2011 Bria Goss: 2012 Linnae Harper: 2014 SEC All-Defensive Team:

Victoria Dunlap: 2010, 2011 & A'dia Mathies: 2011, 2012

RUPP ARENA CHOSEN FOR THREE STRAIGHT NCAA REGIONAL TOURNAMENTS

For the first time since the women's basket-ball Final Four in 1986, Rupp Arena and the University of Kentucky have been selected to host the NCAA regional tournament in 2016, 2017 and 2018 for women's basketball, the NCAA Division I Women's Basketball Committee has announced.

In 2016, Bridgeport, Conn. (Webster Bank Arena), Dallas, Texas (American Airlines Center), Lexington (Rupp Arena) and Sioux Falls, S.D. (Denny Sanford Premier Center) will serve as the four regional sites March 25-28.

In 2017, Bridgeport (Webster Bank Arena) and Lexington (Rupp Arena) will again host, joined by Oklahoma City (Chesapeake Energy Arena) and Stockton (Stockton Arena) March 24-27.

In 2018, Lexington will again play host at Rupp Arena, joined by Albany, N.Y. (Times Union Center), Kansas City, Mo. (Sprint Center) and Spokane, Wash. (Spokane Veterans Memorial Arena), with regional play taking place March 23-26.

KENTUCKY ADDS OREGON TRANSFER CHRISHAE ROWE

Former Oregon women's basketball standout Chrishae Rowe has transferred to play at Kentucky. Per NCAA transfer rules, the 5-foot10 Rowe will be permitted to practice but will not be able to participate in games or travel with the team. She will be eligible for games following the fall semester of the 2015-16 season.

The native of Corona, Calif., was named the Pac-12 Freshman of the Year and earned All-Pac 12 honors after leading the Ducks in scoring last season with 21.6 points in 32 games. Rowe's 690 total points were the most by a freshman in Oregon history and the 12th most in Pac-12 single-season history. She was just four points shy of breaking the Oregon single-season scoring record of 693, set by Alison Lang in 1982-83. She also set the Oregon record for most points in a single game when she poured in 41 vs. Seattle University on Dec. 4, 2013 with 41, totaling three 35+ point games. She also posted four double-doubles.

At Santiago High School, Rowe averaged a team-high 19.9 points per game to go along with 4.9 rebounds, 3.4 steals and 2.7 assists per game as a senior. She led Santiago to No. 7 national ranking and a 29-3 overall record, including a 10-0 mark in league play. She will have three years of eligibility remaining, beginning at the conclusion of the fall semester in December 2015.

UK IN THE SEC/NCAA STATS

Team (as of Feb. 13) Category Scoring Offense Scoring Defense Scoring Margin Free Throw % Field Goal % Field Goal % Def. 3-Pt. FG Made 3-Pt. FG % 3-Pt. FG % Def. Rebounding Defense Rebounding Defense Rebounding Margin Blocked Shots Assists Steals Turnover Margin Assist/TO Ratio Offensive Rebounds Defensive Rebounds Defensive Rebounds Defensive Rebound % Offensive Rebound % Offensive Rebound % Offensive Rebound % Sth (.370)	NCAA 38th 120th 68th 182nd 122nd 229th 72nd 132nd 29th 51st 61st 89th 201st 88th 23rd 166th 19th 619th	Overall 2nd (77.7) 14th (69.3) 5th (+8.3) 6th (.665) 9th (.400) 14th (.412) 10th (.285) 11th (.297) 5th (42.0) 12th (+0.9) 4th (4.1.8) 12th (11.8) 5th (10.5) 2nd (+6.4) 10th (0.7) 2nd (17.4) 9th (24.5) 12th (.643) 88th	SEC Only 2nd (75.5) 14th (69.2) 3rd (+6.3) 4th (.704) 6th (.391) 10th (.405) 2nd (56) 6th (.306) 9th (.289) 3rd (40.8) 14th (43.3) 12th (-2.5) 4th (3.9) 5th (11.8) 2nd (10.4) 1st (+6.5) 5th (0.7) 1st (16.5) 6th (24.3) 12th (.617) 5th (.388)
Category	Individ	lual Overall	SEC Only
Jennifer O'Neill Scoring Assists 3-pt FG's made 3-pt FG % Free Throw % Assist/Turnover	39th - - - -	6th (14.6) -7th (1.8) -12th (.714)	5th (14.0) 6th (3.1) 2nd (2.2) 1st (.415) 9th (.769) 5th (1.1)
Makayla Epps Scoring Assists Assist/Turnover Minutes Played Free Throw % Steals Field Goal %	78th - 61st - - -	2nd (15.2) 10th (3.0) 3rd (1.6) 5th (32.0) 14th (.697) - 4th (.455)	1st (17.3) 4th (3.2) 3rd (1.4) 5th (33.9) 10th (.765) 12th (1.8) 4th (.440)
Azia Bishop Blocked Shots Rebounds Per Game Offensive Rebounds Steals	88th - -	4th (1.6) 18th (6.0) 14th (2.6)	8th (1.2) - - -
Linnae Harper Scoring Rebounding Field Goal % Defensive Rebounds Steals Offensive Rebounds	- - - - - 64th	16th (11.5) 8th (7.0) - 5th (2.1) 8th (3.1)	13th (12.5) 7th (7.5) 6th (.373) 10th (4.5) 2nd (2.5) 6th (3.0)
Alexis Jennings Scoring Blocked Shots	-	-	29th (9.7) 15th (0.8)
Bria Goss Free Throw %	-	7th (.768)	.5 (5.5)

WHEN WAS THE LAST TIME ...

Individuals

SCORING

A player score 40+ points: 42, Makayla Epps vs. Mississippi State, 1-12-13
A player score 30+ points: 42, Makayla Epps vs. Mississippi State, 1-12-13
A player score 25+ points: 42, Makayla Epps vs. Mississippi State, 1-12-13
A player score 20+ points: 42, Makayla Epps vs. Mississippi State, 1-12-13
Player came off the bench and score 20 or more points:

21, Jennifer O'Neill vs. Georgia, 2-1-15

Two players score 20 or more points in a game: vs. Oklahoma, 11-28-14 (29, Makayla Epps and 22, Linnae Harper)

Three players had 20 or more points in a game: vs. Alabama-Birmingham, 2-5-88 (23, Pam Shrum; 20, Bebe Croley and 20, Jodie Whitaker)

Two players score 30 points or more in a game: n/a

A player record four or more consecutive 20-plus point games:

4 by Sara Potts (22 vs. Butler, 11/19/04, 21 vs. Florida A&M, 11/21/04; 27 vs. Oregon State, 11/25/04; 24 vs. South Dakota State, 11/26/04)

A player record three or more consecutive 20-plus point games: 3 by Jennifer O'Neill (20 at Florida, 2-9-14; 27 vs. Ole Miss, 2-13-14; 24 at Tennessee, 2-16-14)

A player record back-to-back 20-plus point games: 2 by Alexis Jennings (27 vs. Tennessee State, 12-28-14; 21 vs. Alabama, 1-2-15)

A player record back-to-back 30-plus point games: Sara Potts (32 vs. UTC, 3/20/05) and (31 vs. Xavier, 3/24/05)

A player score 15 or more points in the 1st half: 17, Makayla Epps vs. Mississippi State, 1-12-13

A player score 15+ points in the 2nd half and OT: 25, Makayla Epps vs. Mississippi State, 1-12-13

A player score 20+ points in the 1st half: 20, Amani Franklin vs. UCSB, 12-21-08 A player score 20+ points in the 2nd half and OT: 25, Makayla Epps vs. Mississippi State, 1-12-13

A player hit a last-second shot to win the game: Makayla Epps vs. Mississippi State, 1-12-15 (hit the game-winning basket with 0.4 remaining in the contest to put Kentucky up 92-90 in the second overtime)

A freshman score 25 points or more: 27, Alexis Jennings vs. Tennessee St., 12-28-14

All five starters in double figures: vs. Missouri, 1-12-14 No player scored in double figures: vs. LSU, 1-16-03

DOUBLE-DOUBLES

A player record a double-double:

Linnae Harper (15 pts/11 rbs) and Makayla Epps (18 pts/10 rbs) vs. Missouri, 1-25-15

10-20 Game: DeNesha Stallworth (16 pts/20 rbs) at Mississippi State, 2-27-14

20-20 Game: Valerie Still (42 pts/20 rbs) vs. Charleston, 12-19-82

20-10 Game: Makayla Epps (29 pts/10 rbs) and Linnae Harper (22 pts/12 rbs) vs. Oklahoma, 11-28-14

30-10 Game: Victoria Dunlap (33 pts/18 rbs) vs. Butler, 11-15-09 More than one player with a double-double in the same game:

Linnae Harper (15 pts/11 rbs) and Makayla Epps (18 pts/10 rbs) vs. Missouri, 1-25-15

Three players with a double-double in the same game: Jodie Whitaker (16/14 assists), Pam Shrum (20/11), Bebe Croley (25/15) vs. East Carolina, 11-28-89

A player record back-to-back double-doubles: Linnae Harper (16 pts/15 rbs) vs. LSU, 1-18-25 and (15 pts/11 rbs) vs. Missouri, 1-25-15

More than one player record back-to-back double-doubles:

Victoria Dunlap (11 pts/12 rbs) and Eleia Roddy (13 pts/10 rbs) vs. NCAT, 1-1-09; Victoria Dunlap (20 pts/15 rbs) and Eleia Roddy (11 pts/10 rbs) vs. Miami (Ohio), 1-3-09

Double-Double in Points and Rebs: Linnae Harper (15 pts/11 rbs) and Makayla Epps (18 pts/10 rbs) vs. Missouri, 1-25-15

Double-Double in Points and Assists: Janee Thompson (12 pts/10 assists) vs. Alabama 1-2-15

Double-Double in Points and Blocks: n/a

Double-Double in Points and Steals: Leslie Nichols (18 pts/11 steals)

vs. Louisville, 2-14-86

A player record four or more consecutive double-doubles: 4 straight Victoria Dunlap (16 pts/12 rbs) vs. Alabama, 1/15/09; (12 pts/13 rbs) vs. Miss. State, 1-18-09; vs. LSU (10 pts/11 rbs, 1/25/09; (16 pts/12 rbs) vs. Florida, 1-29-09; 7 straight - Eleia Roddy vs. ETSU (13 pts/11 rbs) 12/12/08; vs. Louisville (13 pts/15 rbs) 12-14-08; vs. Alabama A&M, 12-19-08 (17 pts/12 rbs); vs. UC Santa Barbara,12-21-08 (14 pts/10 rbs); vs. IUPUI (15 pts/10 rbs) 12-30-08; vs. NCAT (13 pts/10 rbs) 1-1-09; vs. Miami (Ohio) (11 pts/10 rbs), 1-3-09

A player record a triple-double in a game: (only one in school history) Leslie Nichols vs. Louisville, 2-14-86 (18 points, 13 rebounds, 11 steals)

A player record a perfect game (at least five FGs made): Makayla Epps vs. Middle Tennessee, 12-12-14 (6-of-6 FGs)

Five or more players score in double figures: 5 vs. Missouri (1-25-15) - O'Neill (19), Epps (18), Goss (16), Harper (15), Jennings (10)

Six or more players score in double figures: 6 vs. Grambling (12-29-13) - Goss (23), Harper (15), Thompson (13), Evans (11), Walker (11), Epps (10)

Seven or more players score in double figures: 8 vs. Lipscomb (11-21-13) - Stallworth (14), Walker (10), Thompson (16), Goss (18), Evans (12), O'Neill (11), Pinkett (15), Harper (12)

FIELD GOALS

Made 12 FG in a game: 18, Makayla Epps vs. Mississippi State, 1-12-15

Made 13 FG in a game: 18, Makayla Epps vs. Mississippi State, 1-12-15

Made 14 FG in a game: 18, Makayla Epps vs. Mississippi State, 1-12-15

Made 15 FG in a game: 18, Makayla Epps vs. Mississippi State, 1-12-15

Made 16 FG in a game: 18, Makayla Epps vs. Mississippi State, 1-12-15

Made 17 FG in a game: 18, Makayla Epps vs. Mississippi State, 1-12-15

Made 18 FG in a game: 18, Makayla Epps vs. Mississippi State, 1-12-15

FIELD GOALS ATTEMPTED

Attempted 29 FG in a game: 30, Makayla Epps vs. Mississippi State, 1-12-15 Attempted 28 FG in a game: 30, Makayla Epps vs. Mississippi State, 1-12-15 Attempted 25 FG in a game: 30, Makayla Epps vs. Mississippi State, 1-12-15 Attempted 24 FG in a game: 30, Makayla Epps vs. Mississippi State, 1-12-15 Attempted 23 FG in a game: 30, Makayla Epps vs. Mississippi State, 1-12-15 Attempted 22 FG in a game: 30, Makayla Epps vs. Mississippi State, 1-12-15 Attempted 21 FG in a game: 30, Makayla Epps vs. Mississippi State, 1-12-15 Attempted 20 FG in a game: 30, Makayla Epps vs. Mississippi State, 1-12-15

THREE-POINTERS

A player with five in a game: 5, Jennifer O'Neill vs. Auburn, 1-8-15
A player with six in a game: 6, A'dia Mathies vs. Dayton, 3-26-13 (6-of-7)
A player with seven in a game: *7, Sara Potts vs. Chattanooga, 3-20-05 (7-of-14)
Attempted 10 or more in a game: 11, Jennifer O'Neill vs. Auburn, 1-8-15

FREE THROWS

Made 10 FT in a game: 10, Bria Goss vs. Northern Kentucky, 12-3-14
Made 11 FT in a game: 11, Makayla Epps vs. Oklahoma, 11-28-14
Made 12 FT or more in a game: 12, Bria Goss vs. Grambling State, 12-29-13
Attempted 10 FT in a game: 10, Bria Goss vs. Mississippi State, 2-12-15
Attempted 11 FT in a game: 11, Jennifer O'Neill vs. LSU, 1-18-15
Attempted 12 FT in a game: 12, Harper and Jennings vs. TSU, 12-28-14
Attempted 15 or more FTs in a game: 15, Makayla Epps vs. Oklahoma, 11-28-14
Hit 100% (10 or more attempts): Bria Goss vs. Missouri, 1-12-14 (10-10)

REBOUNDS

A player with 10+ rebounds: 11, Linnae Harper and 10, Makayla Epps vs. Missouri, 1-25-15

A player with 11+ rebounds: 11, Linnae Harper vs. Missouri, 1-25-15 A player with 12+ rebounds: 15, Linnae Harper vs. LSU, 1-18-15 A player with 13+ rebounds: 15, Linnae Harper vs. LSU, 1-18-15 A player with 14+ rebounds: 15, Linnae Harper vs. LSU, 1-18-15 A player with 15+ rebounds: 15, Linnae Harper vs. LSU, 1-18-15

WHEN WAS THE LAST TIME ...

A player with 16+ rebounds: 20, DeNesha Stallworth at Miss. State, 2-27-14 A player with 17+ rebounds: 20, DeNesha Stallworth at Miss. State, 2-27-14 A player with 18+ rebounds: 20, DeNesha Stallworth at Miss. State, 2-27-14 A player with 19+ rebounds: 20, DeNesha Stallworth at Miss. State, 2-27-14 A player with 20+ rebounds: 20, DeNesha Stallworth at Miss. State, 2-27-14 A player with 21+ rebounds: 23, Victoria Dunlap vs. Louisville, 12-05-10 A player with 25+ rebounds: *27, Valerie Still vs. National College, 2-9-82 A player with back-to-back games with 15+ rebounds: Victoria Dunlap 18 vs. Butler (11-15-09) and 16 vs. Morehead State (11-17-09) 10+ Rebs in three consecutive games: 4, Victoria Dunlap (2009)

10+ Rebs in four consecutive games: 4, Victoria Dunlap (2009)

10+ Rebs in five consecutive games: 7, Eleia Roddy (2008)

10+ Rebs in six consecutive games: 7, Eleia Roddy (2008)

Two players grab 10+ rebounds in a game: 11, Linnae Harper and 10, Makayla Epps vs. Missouri, 1-25-15

Three players grab 10+ rebounds in a game: 13, Samarie Walker, 10, Azia Bishop and DeNesha Stallworth vs. Morehead State, 11-23-12

ASSISTS

A player with 8 or more assists in a game: 10, Janee Thompson vs. Alabama, 1-2-15

A player with 9 or more assists in a game: 10, Janee Thompson vs. Alabama, 1-2-15

A player with 10 or more assists in a game: 10, Janee Thompson vs. Alabama, 1-2-15

A player with 11 or more assists in a game: 11, Carly Ormerod vs. Ball St., 3-19-07 A player with 12 or more assists in a game: 12, Stacey Reed vs. Detroit, 12-1-93

BLOCKS

A player with 5 or more blocks in a game: 5, Azia Bishop vs. Auburn, 1-8-15

A player with 6 or more blocks in a game: 6, Azia Bishop vs. Tennessee State, 12-28-14

A player with 7 or more blocks in a game: *7, DeNesha Stallworth vs. Texas A&M, 2-18-13

STEALS

A player with 5 steals in a game: 5, Jennifer O'Neill vs. Mississippi St., 2-12-15
A player with 6 steals in a game: 6, Linnae Harper vs. Florida, 1-15-15
A player with 7 steals in a game: 7, Janee Thompson vs. TSU, 12-28-14
A player with 8 steals in a game: 9, A'dia Mathies vs. Nebraska-Omaha, 11-23-11
A player with 9 steals in a game: 9, A'dia Mathies vs. Nebraska-Omaha, 11-23-11
A player with 10 steals in a game: 10, Erica Jackson vs. Eastern Kentucky, 2-16-99
A player with 11 or more steals in a game: *11, Leslie Nichols vs. Louisville, 2-14-86

MINUTES

Played every minute of a game: 40, Victoria Dunlap vs. Chattanooga, 3-19-09 Played over 40 minutes: 44, Makayla Epps and 40 Jennifer O'Neill vs. Mississippi State, 2-12-15

Played over 45 minutes: vs. Baylor, 12-6-13 (Goss 49; Evans 51; O'Neill 46) Played over 50 minutes: 51, Kastine Evans vs. Baylor - 4OT, 12-6-13

FOULS

Four or more UK players foul out in a game: Jennifer Humphrey, Sarah Elliott, Chanté Bowman, Brittany Edelen vs. Louisville, 12-3-06

TEAM

THE LAST TIME KENTUCKY...

Won a game by 20 or more points: +21 (78-57) vs. Auburn, 1-8-15 Won an SEC game by 20 or more points: +30 (108-78) vs. Ole Miss, 2-13-14 Won a game by 30 or more points: +37 (111-74) vs. Appalachian St., 11-14-14 Won an SEC game by 30 or more points: +30 (108-78) vs. Ole Miss, 2-13-14 Won a game by 40 or more points: +46 (106-60) vs. Wright State, 3-22-14

Won an SEC game by 40 or more points: +44 (97-53) vs. Auburn, 1-20-13 Won a game by 50 or more points: +63 (109-49) vs. Grambling St., 12-29-13 Won an SEC game by 50 or more points: *+53 (100-47) vs. Mississippi State, 1-17-13 Won a game by 60 or more points: +63 (109-49) vs. Grambling St., 12-29-13 Won a game by 70 or more points: +75 (100-25) vs. Jacksonville State, 11-15-11 Scored 100 pts or more in a game: 111 vs. Appalachian St., 11-14-14 Scored 100 pts or more in a regular-season game: 111 vs. App. St., 11-14-14 Scored 100 pts or more in an SEC game: 108 vs. Ole Miss, 2-13-14 Scored 90 points or more in three straight games: 96 vs. Wagner, 11-10-13; 103 vs. Georgia Southern, 11-13-13; 96 vs. Central Michigan, 11-17-13 Scored 90 points or more in four straight games: 4 - 96 vs. Wagner, 11-10-13; 103 vs. Georgia Southern, 11-13-13; 96 vs. Central Michigan, 11-17-13, 116 vs. Lipscomb 11-12-13

Scored 80 points or more in a game: 92 vs. Mississippi State, 2-12-15
Scored 50 points or more in the first half: 58 vs. Appalachian St., 11-14-14
Scored 50 points or more in the second half: 50 vs. Alabama, 1-2-15
Scored 60 points or more in first half: 60 vs. Grambling, 12-29-13
Scored 60 points or more in second half: 60 vs. Ole Miss, 2-13-14
Lost a game by 20 or more points: -21 (89-68) vs. Duke, 12-21-2014
Lost a game by 30 or more points: -34 (51-85) vs. Baylor, 11-13-2012
Lost a game by 40 or more points: -44 (39-83) vs. Tennessee, 1-27-2001
Lost an SEC game by 40 or more points: -44 (39-83) vs. Tennessee, 1-27-2001

Lost a game by 50 or more points: -72 (38-110) vs. Tennessee, 1-21-2001 Lost a game by 60 or more points: -72 (38-110) vs. Tennessee, 1-21-2001 Lost a game by 70 or more points: -72 (38-110) vs. Tennessee, 1-21-2001

Allowed 100 points: 130 by Baylor, 12-6-13

Allowed 90 or more points: 90 by Mississippi State, 2-12-15 Scored less than 50 points: 48 vs. Louisville, 12-2-12 Scored less than 40 points: 36 vs. LSU, 12-18-2005

Scored less than 25 points in a half: 24 (2nd half) vs. Central Michigan, 11-22-14 Scored less than 20 points in a half: 19 (1st half) vs. Georgia, 3-9-13

Held an opponent to 50 points or less: 46 by Grambling, 12-29-13 Held an opponent to 40 points or less: 38 by Georgia Southern, 11-13-13 Held an opponent to 30 points or less: 23 by Alcorn State, 12-28-12

Held an opponent to 20 points or less in the first half: 19 by Grambling, 12-29-13

Held an opponent to 20 points or less in the second half: 20 by Lipscomb, 11-21-13

Held an SEC opponent to 20 points or less in the first half: 13 by Ole Miss, 2-25-13

Held an opponent to 10 points or less in the first half: *9 by Charleston Southern, 12-10-04

Held an opponent to 10 points or less in the second half: 10 by Florida A&M, 12-13-09

Won a game after trailing at the half: vs. Ole Miss, 1-4-15 (27-25) Won an SEC game after trailing at the half: vs. Ole Miss, 1-4-15 (27-25) Won a game after trailing at the half at home: vs. Ole Miss, 1-4-15 (27-25) Won a game after trailing at the half on the road: vs. Alabama, 1-2-15 (36-28)

Scored 100 or more points and lost: n/a

Scored 80 points or more and lost: at Florida, 2-9-14 (80-86) Scored 50 points or fewer and won: 48 vs. Louisville, 12-2-12

Game decided by one point: vs. Tennessee, 1-29-15 (72-73)
Game decided by two points: vs. Mississippi State, 2-12-15 (92-90) 2 OT
Game decided by three points: vs. Central Michigan, 11-22-14 (71-68)

Shot 50 percent or better vs. non-conference opponent: 52.0 % (39-of-75)

WHEN WAS THE LAST TIME ...

vs. Appalachian St., 11-14-14

Shot 50 percent or better vs. SEC opponent: 50.0 vs. Mississippi State, 1-17-13 Shot 50 percent or better in consecutive games: Three - Lipscomb (.523)

11-21-13; Middle Tennessee (.500) 11-24-13; Bradley (.506) 11-27-13 **Shot 55 percent or better:** 55.0 % (44-of-80) vs. Wright State, 3-22-14

Shot 60 percent or better: 60.7 vs. Arkansas, 2-18-07

Shot higher 70 percent or higher in a half: 72.2 (2nd half) vs. Liberty, 3-20-10

Shot 30 percent or lower: 30.6 vs. UConn, 4-1-13 (19-of-62) **Shot 20 percent or lower:** 20.0 vs. Georgia, (12-of-60), 3-02-07

Shot 15 percent or lower in a half: 13.6 (1st half) vs. USC (3-of-22), 3-2-08

Held an opponent to lower than 30 percent: 22.9 % (19-of-83) by Wright State, 3-22-14

Held an opponent to lower than 20 percent: 18.0 by Stetson (9-of-50), 11-22-05 Held an opponent to lower than 15 percent in a half: 13.3 (1st half) vs. Alcorn State, 12-28-12

Opponent shot 50 percent or better: 55.8 by Duke (29-of-52), 12-21-14 Opponent shot 60 percent or better: 61.5 by Oklahoma (32-of-52), 3-30-10 Opponent shot 50 percent or better in consecutive games: Four straight - LSU (.567) 2-5-12; Tennessee (.590) 2-13-12; Alabama (.537) 2-16-12; Vanderbilt (.535) 2-20-12

Did not hit a 3-pointer: vs. Illinois, 11-27-14 (0-of-6)
Held opponent without a 3-pointer: Louisville, 12-7-14 (0-5)
Held consecutive opponents without a 3-pointer: Delaware State, 11-10-12 (0-of-0) and Baylor, 11-13-12 (0-3)

Opponent hit 10 or more three-pointers: 13 by Missouri, 1-25-15 (13-of-35)

Hit 10 or more 3-pointers: 10 vs. Alabama, 1-2-13 Hit 11 or more 3-pointers: 12 vs. Auburn, 1-20-13 Hit 12 or more 3-pointers: 12 vs. Auburn, 1-20-13

Hit 13 or more 3-pointers: *14 vs. Mississippi State, 1-8-12 (14-of-30)

Pulled down 60 or more rebounds: *67 vs. Wright State, 3-22-14
Pulled down 65 or more rebounds: *67 vs. Wright State, 3-22-14
Outrebounded by 20 or more rebounds: 25 by South Carolina, 2-20-14 (44-19)

Had 30 or more assists in a game: *34 vs. Western Kentucky (2/16/81) Had 20 or more assists in a game: 24 vs. Appalachian St., 11-14-14 Had 20 or more assists in three straight games: 4 - 25 vs. Wagner, 11-10-13; 26 vs. Georgia Southern, 11-13-13; 21 vs. Central Michigan, 11-17-13; 22 vs. Lipscomb, 11-21-13

Had 20 or more assists in four straight games: 25 vs. Wagner, 11-10-13; 26 vs. Georgia Southern, 11-13-13; 21 vs. Central Michigan, 11-17-13; 22 vs. Lipscomb, 11-21-13

Had 20 or more assists in five straight games: 26 vs. Louisville (2/23/82); 25 vs. Alabama (2/26/82); 29 vs. LSU (2/27/82), 27 vs. Tennessee (2/28/82) and 24 vs. Illinois (3/14/82)

Had 19 or more blocks in a game: *19 vs. North Carolina A&T, 12-6-05 Had 10 or more blocks in a game: 12 vs. Wright State, 3-22-14 Opponent had 10 or more blocks in a game: 16 by South Carolina, 1-9-14

Had 10 or more steals in a game: 11 vs. Mississippi State, 2-12-15
Had 20 or more steals in a game: 24 vs. Georgia Southern, 11-13-13
Had 25 or more steals in a game: *28 vs. West Virginia, 12-12-93
Opponent had 10 or more steals in a game: 10 by Vanderbilt, 2-8-15

Forced 30 or more turnovers in a game: 31 vs. Appalachian St., 11-14-14 Forced 30 or more turnovers in an SEC game: 31 vs. Tennessee, 3-3-13 Forced 40 or more turnovers in a game: *49 vs. Arkansas-Pine Bluff, 12-11-11

Committed 30 or more turnovers in a game: 34 vs. Green Bay, 3-19-12 Committed 30 or more turnovers and won a game: 34 vs. Green Bay, 3-19-12 Committed five turnovers or less: 5 vs. South Carolina, 3-8-14

Committed 10 turnovers or less in a non-conference game: 8 vs. Baylor, 3-29-14 Committed 10 turnovers or less in an SEC game: 9 vs. South Carolina, 2-20-14 Committed more turnovers than the opponent: vs. LSU, 1-18-15 (26 compared to 17)

Opponent committed less than 10 turnovers: 9 by Baylor, 3-29-14

Attempted 40 FT: 43 vs. Tennessee State, 12-28-14 Attempted less than five FT: 4 vs. South Carolina, 1-13-11

Made 30 FT: 34 vs. Oklahoma, 11-28-14 Made 40 FT: 49* vs. Baylor, 12-6-13

Hit 100 percent from the free-throw line (min. 10 made): *12-of-12 vs. Missouri, 1-13-13

Won an overtime game: vs. Mississippi State, 2-12-15 (92-90) (H) 2 OT

Lost an overtime game: vs. Georgia, 1-7-10 (61-60) (A)

Played a double-overtime game: vs. Mississippi State, 2-12-15 (92-90) (H) Played a triple-overtime game: vs. Baylor, 12-6-13 (133-130) (N) 4OT Played a quadruple-overtime game: vs. Baylor, 12-6-13 (133-130) (N) 4OT

Started three freshmen in a game: (Evans, Conwright, Drake) vs. UTC, 12-11-10 Started four freshmen in a game: (Mendeng, Helm, Hawthorne, Stoglin) vs. Tennessee, 1-27-2001

Defeated a Top-5 opponent: 3-8-14 - UK 68 - #5/7 South Carolina 58 (N)
Defeated a Top-10 opponent: 12-7-14 - UK 77 - #7/7 Louisville 68 (A)
Defeated a Top-25 opponent: 2-12-15 - UK 92 - #13/15 Miss. State 90 (H)
Defeated a Top-25 non-conference opponent at home: 11-17-14 - UK
74 - #8/9 Baylor 64 (H) Rupp Arena

Defeated a Top-25 non-conference opponent on the road: 12-7-14 - UK 77 - #7/7 Louisville 68 (A)

Defeated a Top-25 opponent at a neutral site: 3-8-14 - UK 68 - #5/7 South Carolina 58 (N) - SEC Tournament Semifinals

Defeated a Top-10 SEC opponent at home: 3-3-13 - #8/8 Tennessee (78-65)
Defeated a Top-25 SEC opponent at home: 2-12-15 - UK 92 - #13/15
Miss. State 90 (H) 2OT

Defeated a Top-25 opponent on the road: 2-23-14 - UK 83 - #16/13 TAMU 74 (A)
Defeated a Top-25 SEC opponent on the road: 2-23-14 - UK 83 - #16/13 TAMU 74 (A)
Defeated a Top-10 opponent on the road: 12-7-14 - UK 77 - #7/7 Louisville 68 (A)
Defeated a Top-10 SEC opponent on the road: 2-16-14 - UK 75 - #8/8 Tennessee 71 (A)

Was defeated by an unranked opponent (while ranked) at home: vs. Alabama (55-57), 1-23-14 (#9/8 in both polls)

Was defeated by an unranked opponent (while ranked) on the road: at LSU (79-84), 1-18-15 (#10/11)

Was defeated by an unranked opponent (while ranked) at a neutral site: vs. Illinois (77-71), 11-27-14 (#9/10)

Was ranked in the AP Poll: No. 10 (2-9-15)
Was ranked in the USA Today/ESPN Coaches poll: No. 10 (2-10-15)

* Denotes a school record

Head Coach Matthew Mitchell

UK's All-Time Winningest Coach 8th Season at Kentucky

- Became UK's all-time winningest coach on March 3, 2013 with 139 wins in just six seasons.
- Two-time AP SEC Coach of the Year (2010 & 2012).
- Has led UK to a postseason tournament in each of his seven seasons.
 (2 WNIT, 5 NCAA)
- · School-record five consecutive NCAA Tournament appearances.
- Three NCAA Elite Eight finishes. (2010, 2012 and 2013)
- Three straight Sweet 16 appearances. (2012, 2013 and 2014)
- Led UK to its first SEC Regular Season Championship in 30 years during the 2011-12 season.
- Five consecutive top-four finishes in the SEC. (2010, 2011, 2012, 2013, 2014).
- Four SEC Tournament title game appearances in the last five years, including two straight. (2010, 2011, 2013, 2014)
- 98 consecutive appearances in the AP Top 25 poll.
- · School-record five straight 25-win seasons.
- Compiled an impressive 111-22 (83.4) mark at home (includes Rupp Arena), including a 92-8 (92.0) record over the last six seasons.
- Led UK to a school-record 30 wins in 2012-13.
- Led UK to a school-record 13 SEC wins in 2011-12 and 2012-13.
- · Twelve NCAA Tournament wins.
- Thirty-four wins over ranked opponents, including 14 over the top 10.
- · Six consecutive top-20 recruiting classes, including the nation's fifth-ranked

class in 2009-10 and 2012-13.

- Has coached 12 All-Conference Performers, including two who were named SEC Player of the Year in Victoria Dunlap (twice) and A'dia Mathies (twice), two who were SEC Freshman of the Year winners in A'dia Mathies and Bria Goss, and two SEC (Co) 6th Women of the Year winners in Keyla Snowden and Jennifer O'Neill.
- A UK player won the AP SEC Player of the Year four straight seasons, the first SEC school to accomplish that feat.
- Under his leadership, 16 different players have been named to the SEC Academic Honor Roll, six have been All-SEC Freshmen honorees, two were named All-Americans, including just the second State Farm/WBCA All-American in school history in Victoria Dunlap and one player (Chelsea Chowning) was named an Academic All-American, the first in school history. The Cats also have posted three straight semesters with a 3.0 grade-point average or better.
- Three WNBA draft picks, including two in the first round Dunlap was UK's first WNBA first round draft pick when she
 was chosen as the 11th overall pick in the 2011 WNBA Draft and A'dia Mathies became UK's highest draft pick in school
 history when she was selected 10th overall by the Los Angeles Sparks in the 2013 draft.

DID YOU KNOW?

- Coach Mitchell implemented UK's "40 minutes of dread" defense in 2009-10.
- · Coach Mitchell and his three brothers (David, Mark, Stephen) are all Eagle Scouts.
- Named an honorary Rotarian in the Lexington chapter in 2011.
- Has three daughters, Lacy Lea Arant, Saylor Rose and Presley Blue ... Lacy is a 2012 graduate of Mississippi State ... Daughter, Saylor Rose, is named after former Wildcat, Victoria Essence Rose Dunlap.
- Used to be the lead singer of a band called "Coach Mitchell and the B Team."
- Gave \$100,000 of his new seven-year contract (May, 2012) back to the University of Kentucky for academic purposes.
- Pledged \$1 million over the next 10 years to UK Athletics through the Mitchell Family Foundation.

Year	School	Pos.	Record	SEC	Postseason
14-15	Kentucky	Head Coach	19-5	8-3	•
13-14	Kentucky	Head Coach	26-9	10-6	NCAA Sweet 16/SEC Tournament Finals
12-13	Kentucky	Head Coach	30-6	13-3	NCAA Elite Eight/SEC Tournament Finals
11-12	Kentucky	Head Coach	28-7	13-3	NCAA Elite Eight/SEC Regular Season Champions
10-11	Kentucky	Head Coach	25-9	11-5	NCAA Second Round/SEC Tournament Finals
09-10	Kentucky	Head Coach	28-8	11-5	NCAA Elite Eight/SEC Tournament Finals
08-09	Kentucky	Head Coach	16-16	5-9	WNIT Second Round
07-08	Kentucky	Head Coach	17-16	8-6	WNIT Quarterfinals/SEC Tournament Semifinals
06-07	Morehead St.	Head Coach	14-16		Third-place OVC finish
05-06	Morehead St.	Head Coach	16-13		OVC Tournament Semifinals
04-05	Kentucky	Asst. Coach	18-16		WNIT final four
03-04	Kentucký	Asst. Coach	11-17		-
02-03	Florida	Asst. Coach	9-19		-
01-02	Florida	Asst. Coach	18-11		NCAA Tournament
2000-01	Florida	Asst. Coach	24-6		NCAA Tournament
1999-00	Tennessee	Grad. Asst.	33-4		NCAA Runner-up

Mitchell vs. All Opponents

Alekana	UK	Overall
Alabama	8-2 2-0	8-2 2-0
Alcorn State	1-0	1-0
Appalachian State	1-0 8-1	1-0 8-1
Arkansas	2-0	2-0
Auburn	9-2	9-2 4-1
Austin Peay	2-2	4-1 2-2
Belmont	1-0	1-0
Binghamton		1-0 1-0
Boston	1-0	1-0
Butler		1-0 1-0
Central Michigan	2-0	2-0
Chattanooga	1-0 2-0	1-0 2-0
College of Charleston		1-0
Connecticut	0-2	0-2 1-0
Deĺaware	1-0	1-0
Delaware State	1-0	1-0
DePaul Duke	1-3	2-0 1-3
East Tennessee State	1-1	1-1
Eastern Illinois		3-1 3-1
Eastern Kentucky		0-1
Evansville		0-1 9-4
Florida Atlantic	1-0	1-0
Florida A&M Furman	1-0	1-0 1-0
Georgia	6-7	6-7
Georgia Southern	1-0	1-0
George Washington	1-1	1-1 1-0
Gonzaga	1-0	2-0
Green Bay	1-0	1-0 1-0
High Point	1-0	1-0
Illinois	0-1 1-0	0-1 1-1
Jacksonville State	1-0	4-1
James Madison		1-0 1-0
Liberty	1-0	1-0
Lipscomb	2-0	2-0
Long Island		1-0 5-8
Louisville	5-3	5-3
Marist	2-0	2-0 0-2
Marquette	0-1	0-1
McNeese State		2-0 4-0
Michigan	0-2	0-2
Michigan State		1-0 4-2
Minnesota	0_1	0-1
Mississippi State	9-1	9-2 2-0
Missouri	3-0	3-0
Morehead State		5-0 2-3
Navy	1-0	1-0 1-0
Nebraska	1-0	1-0 1-0
Northeastern	1-0	1-0
Northern Kentucky	1-0 0-1	1-0 0-1
North Carolina A&T	1-0	1-0
Notre Dame		1-1 1-1
Ole Miss	7-1	7-1
Old Dominion	U-1 1-0	0-1 1-0
Pikeville College		1-0
SamfordSam Houston State	1-0	2-3 1-0
South Alabama	1-0	1-0
South CarolinaSouth Carolina-Upstate	9-7 2-0	9-7 2-0
South Florida	1-0	1-0
Southeast Missouri		1-3 2-0
Syracuse	1-0	1-0
Ténnessee Tennessee-Chattanooga		4-10 2-0
Tennessee-Martin	2-0	5-2
Tennessee State	1-0	5-0 2-4
Texas	0-1	2-4 0-1
Texas A&M	3-1	3-1
UC Santa Barbara	3-0 9-3	3-0 9-3
Virginia Tech		0-1
Wagner	1-0 0-2	1-0 0-3
William & Mary	1-0	1-0
Wisconsin	0-1 1-0	0-1 1-0
Wofford	1-0	1-0
Xavier		0-3 1-0
Total	189-76	219-105

CATS ON THE RECORDS LISTS

CAREER LISTS

Games Played

	Player	Years	G
1.	A'dia Mathies (G)	2010-13	140
2.	Kastine Evans (G)	2011-14	139
3.	Brittany Henderson (F)	2010-13	136
4.	Victoria Dunlap (F)	2008-11	133
5.	Sam Mahoney (G)	2005-08	132
	Sarah Elliott (C)	2005-08	132
	Bernisha Pinkett (G)	2011-14	132
8.	Chante Bowman (G)	2005-08	128
9.	Amani Franklin (G)	2007-10	127
10.	Azia Bishop (C)	2012-present	125
	Bria Goss (G)	2012-present	124
	Amber Smith (G)	2008-12	123

Scoring

	.ormy				
	Player	Seasons	G	Avg.	Points
1.	Valerie Still (C)	1979-83	119	23.2	2,763
2.	A'dia Mathies (G)	2010-2013	140	14.4	2,014
3.	Victoria Dunlap (F)	2008-2011	133	13.9	1,846
4.	Leslie Nichols (F)	1982-86	111	18.2	1,797
5.	Sam Mahoney (G)	2005-2008	132	12.1	1,601
6.	Pam Browning (C)	1974-78	107	14.9	1,598
7.	Sara Potts (G/F)	2001-2005	117	13.4	1,563
8.	Sarah Elliott (C)	2005-2008	132	11.4	1,502
9.	Elisabeth Lukschu (C)	1977-81	119	12.5	1,488
<u>10.</u>	Selia Helm (C)	2000-2004	108	13.8	1,487
<u>11.</u>	Stacey Reed (G)	1991-95	114	13.0	1,482
12.	Tiffany Wait (G)	1995-2000	122	11.8	1,445
<u>13.</u>	Jodie Whitaker (G)	1985-89	111	12.9	1,433
14.	Kristi Cushenberry (G)	1988-92	118	11.5	1,358
15.	Belitta Croley (F)	1984-88	94	14.2	1,339
16.	Jennifer O'Neill (G)	2011-Present	123	10.7	1,311
17.	Bria Goss (G)	2012-Present	124	9.8	1,216
<u>18.</u>	Stacy McIntyre (F)	1988-92	116	10.5	1,215
19.	Maria Donhoff (G)	1977-81	121	9.8	1,187
20.	LaTonya McDole (F)	1998-2002	117	10.1	1,180
<u>21.</u>	Lea Wise (G)	1979-83	120	9.8	1,179
22.	Patty Jo Hedges (G)	1979-83	120	9.8	1,176
23.	Jocelyn Mills (C)	1989-93	103	11.4	1,170
24.	Karen Mosley (F)	1982-86	109	10.4	1,135
25.	Janet Timperman (G)	1975-79	N/A	N/A	1,080
26.	Tedra Eberhart (G)	1990-94	113	9.5	1,071
27.	Kim Denkins (C)	1994-98	107	9.9	1,057
28.	Debbie Miller (G)	1983-87	109	8.5	1,031
29.	Laura Meadows (F)	1997-2000	89	11.5	1,024
30.	Sandy Harding (G)	1983-87	111	9.2	1,023
	,				

3-point Field Goals Made

Player	Seasons	Pct	3FGA	3FG
Sara Potts	2001-05	.377	719	271
Jennifer O'Neill	2011-present	.350	525	184
A'dia Mathies	2010-13	.368	481	177
Keyla Snowden	2010-2012	.369	477	176
Stacey Reed	1991-95	.320	548	175
Jenny Pfeiffer	2003-07	.347	467	162
Tiffany Wait	1995-2000	.361	319	115
Sam Mahoney	2005-08	.318	355	113
Kristi Cushenberry	1988-92	.397	277	110
Carly Morrow	2008-11	.273	395	108
Bria Goss	2012-present	.318	333	106
	Sara Potts Jennifer O'Neill A'dia Mathies Keyla Snowden Stacey Reed Jenny Pfeiffer Tiffany Wait Sam Mahoney Kristi Cushenberry Carly Morrow	Sara Potts 2001-05 Jennifer O'Neill 2011-present A'dia Mathies 2010-13 Keyla Snowden 2010-2012 Stacey Reed 1991-95 Jenny Pfeiffer 2003-07 Tiffany Wait 1995-2000 Sam Mahoney 2005-08 Kristi Cushenberry 1988-92 Carly Morrow 2008-11	Sara Potts 2001-05 .377 Jennifer O'Neill 2011-present .350 A'dia Mathies 2010-13 .368 Keyla Snowden 2010-2012 .369 Stacey Reed 1991-95 .320 Jenny Pfeiffer 2003-07 .347 Tiffany Wait 1995-2000 .361 Sam Mahoney 2005-08 .318 Kristi Cushenberry 1988-92 .397 Carly Morrow 2008-11 .273	Sara Potts 2001-05 .377 719 Jennifer O'Neill 2011-present .350 525 A'dia Mathies 2010-13 .368 481 Keyla Snowden 2010-2012 .369 477 Stacey Reed 1991-95 .320 548 Jenny Pfeiffer 2003-07 .347 467 Tiffany Wait 1995-2000 .361 319 Sam Mahoney 2005-08 .318 355 Kristi Cushenberry 1988-92 .397 277 Carly Morrow 2008-11 .273 395

3-pt Field Goal Percentage (min. 200 att.)

	Player	Seasons	3FG	3FGA	Pct
1.	Kristi Cushenberry	1988-92	110	277	39.7
2.	Sara Potts	2001-05	271	719	37.7
3.	Keyla Snowden	2010-2012	176	477	36.9
4.	Jodie Whitaker	1985-89	80	217	36.8
	A'dia Mathies	2010-13	177	481	36.8
6.	Shaunda Roberts	1994-96	103	284	36.2
7.	Tiffany Wait	1995-2000	115	319	36.1
8.	Mia Daniel	1989-93	90	253	35.5
9.	Jennifer O'Neill	2011-present	182	517	35.2
10.	Jenny Pfeiffer	2003-07	162	467	34.7

Free Throws Made

Player	Seasons	G	PCT.	FTA	FTM
Valerie Still	1979-83	119	.704	748	527

2.	Victoria Dunlap	2008-11	133	.623	714	445
3.	A'dia Mathies	2010-13	140	.700	590	413
4.	Tiffany Wait	1996-2000	122	.792	500	396
5.	Sam Mahoney	2005-08	132	.675	545	368
6.	Bria Goss	2012-present	124	.816	446	364
7.	Kristi Cushenberry	1989-92	118	.780	407	318
8.	Elisabeth Lukschu	1978-81	119	.687	460	316
9.	Stacy McIntyre	1989-92	116	.710	416	296
10.	Selia Helm	2001-04	108	.789	369	291

Free Throws Attempted

	Player	Seasons	G	PCT.	FTM	FTA
1.	Valerie Still	1979-83	119	.861	527	748
2	Victoria Dunlap	2008-11	133	.623	445	714
3.	A'dia Mathies	2010-13	140	.700	413	590
4.	Sam Mahoney	2005-08	132	.675	368	545
5.	Tiffany Wait	1996-2000	122	.792	396	500
6.	Liz Lukschu	1978-81	119	.687	316	460
7.	Bria Goss	2012-present	124	.816	364	446
8.	Stacy McIntyre	1989-92	116	.710	296	416
9.	Kristi Cushenberry	1989-92	118	.780	318	407
10.	LaTonya McDole	1999-2002	117	.571	232	406

Free Throw Percentage (min. 200 att.)

	Player	Seasons	FTM	FTA	PCT.	
1.	Jenny Pfeiffer	2003-07	247	287	.861	_
2.	Amani Franklin	2007-10	192	233	.824	_
3.	Bria Goss	2012-present	364	446	.816	_
4.	Jodie Whitaker	1986-89	211	259	.810	_
5.	Tiffany Wait	1996-2000	396	500	.792	_
6.	Debbie Miller	1984-87	300	239	.790	_
7.	Selia Helm	2001-04	291	369	.789	_
8.	Sara Potts	2002-05	117	240	.783	_
9.	Kristi Cushenberry	1989-92	318	407	.780	_
10.	Sandy Harding	1984-87	173	224	.770	_

Blocks

	Player	Seasons	G	Avg	Blks	
1.	Sarah Elliott	2005-08	132	1.47	195	_
2.	Victoria Dunlap	2008-11	133	1.34	178	
3.	Valerie Still	1979-83	119	1.31	156	
4.	Azia Bishop	2012-present	125	1.10	137	
5.	Jennifer Humphrey	2003-07	129	0.83	107	
6.	Leslie Nichols	1982-86	111	0.92	102	
7.	Samarie Walker	2012-14	96	1.00	96	
8.	Laura Meadows	1997-2000	89	1.17	95	_
9.	Rita Adams	1999-2003	110	0.74	81	_
	Shantia Owens	1998-2000	61	1.33	81	

Blocks Per Game (min. 50 blocks)

	Player	Seasons	G	Blks	Avg
1.	Sarah Elliott	2005-08	132	195	1.47
2.	DeNesha Stallworth	2012-14	65	87	1.34
3.	Shantia Owens	1998-2000	61	81	1.33
	Victoria Dunlap	2008-11	133	178	1.33
5.	Valerie Still	1979-83	119	156	1.31
6.	Victoria Dunlap	2008-11	100	129	1.29
7.	Laura Meadows	1997-2000	89	95	1.17
8.	Lisa Ellis	1988-90	59	68	1.15
9.	Azia Bishop	2012-present	125	137	1.10
10.	Samarie Walker	2012-14	96	96	1.00

SINGLE GAME

Points

- 1. 133 vs. Baylor (12/6/13)
 - 121 vs. Kentucky State (11/24/89) 117 vs. Bradley (11/27/13) 116 vs. Lipscomb (11/21/13)
- 3.
- 114 vs. Kent State (11/23/90)
 112 vs. Florida Atlantic (12/30/2000)
- 111 vs. Charleston (1/31/86)
 - 111 vs. Appalachian State (11/14/2014)
- 8. 109 vs. Grambling (12/29/13)
- 109 vs. National College (2/22/84) 10. 108 vs. Ole Miss (2/13/14)
 - 108 vs. Miami (Fla.) (2/8/86)

FG	Attempts
1	101 vs. Marshall (2/1/78)
2.	93 vs. Baylor (12/6/13)
3.	90 vs. Jacksonville State (11/15/11)
4	89 vs. Bradley (11/27/13)
5.	89 vs. Southern Miss (11/19/11)
6.	87 vs. Mississippi State (2/12/15)
7	86 vs. Lipscomb (11/21/13)
8	86 vs. Morris Brown (12/23/02)
9.	85 vs. Alabama (3/8/92)
10.	84 vs. Ole Miss (2/18/13)

84 vs. Sam Houston State (11/25/11)

Scoring

	Player, Opponent (Date)	PTS
1.	Jennifer O'Neill vs. Baylor (12/6/13)	43
2.	Valerie Still vs. Charleston (12/19/82)	42
	Makayla Epps vs. Mississippi State (2/12/15)	42
4.	Valerie Still vs. Florida (2/20/82)	41
5.	Bebe Croley vs. Morehead State (12/20/87)	40
6.	Valerie Still vs. Indiana (12/6/80)	39
7.	Valerie Still vs. Indiana (12/15/79)	38
	Valerie Still vs. Ohio State (12/2/82)	38
	Valerie Still @ Rutgers (2/16/83)	38
10.	Valerie Still vs. Indiana State (1/17/81)	37

Field Goals Made

	Player, Opponent (Date)	FGM
1.	Valerie Still @ Florida (2/20/82)	18
	Makayla Epps vs. Mississippi State (2/12/15)	18
3.	Valerie Still @ Rutgers (2/16/83)	16
	Valerie Still vs. Seton Hall (12/5/81)	16
	Valerie Still @ Georgia (2/6/82)	16
	Valerie Still @ Murray State (12/10/80)	16
7.	Jocelyn Mills vs. Florida (2/28/93)	15
	Lisa Collins vs. Vanderbilt (2/20/84)	15
	Lea Wise vs. Illinois (3/14/82)	15
	Valerie Still vs. Indiana State (1/17/81)	15
	Valerie Still vs. Indiana (12/15/79)	15

Field Goals Attempted

	Player, Opponent (Date)	FGA
1.	Jennifer O'Neill vs. Baylor (12/6/13)	31
2.	Makayla Epps vs. Mississippi State (2/12/15)	30
3.	Pam Browning @ Central Missouri (12/18/76)	29
4.	Stacey Reed @ Florida (1/4/94)	28
	Stacey Reed @ Ohio State (12/4/94)	28
6.	Valerie Still vs. Rutgers (1/12/80)	27
7.	Stacey Reed vs. Mississippi State (1/16/94)	26
	Jodie Whitaker vs. Tennessee (3/5/88)	26
9.	Sara Potts vs. Tennessee (1/29/04)	25
	Valerie Still @ Murray State (12/10/80)	25

SINGLE SEASON

Blocks

	Player	Seasons	G	Avg	Blks
1.	Victoria Dunlap	2009-10	35	1.885	66
2.	Sarah Elliott	2007-08	33	1.696	56
	Samarie Walker	2012-13	36	1.555	56
4.	Valerie Still	1980-81	31	1.709	53
5.	DeNesha Stallworth	2012-13	35	1.486	52
6.	Sarah Elliott	2006-07	34	1.471	50
7.	Sarah Elliott	2004-05	34	1.484	49
	Victoria Dunlap	2010-11	33	1.484	49
9.	Valerie Still	1979-80	29	1.586	46
10.	Pattresa Leaonard	1990-91	29	1.517	44
-	Azia Bishop	2014-15	27	1.407	38

MISCELLANEOUS STATS

LEADING SCORER	20-PLUS REBOUNDING GAM	LO			SPECIALITY	STATS						
Jen O'Neill 1	1 None		PP - Points in the pa	int: DOT - Do								
Makayla Epps	5		2nd - Second-chance	nni, i Oi - Fl	East brook D	D Dointo off 4	ho honoh					
Alexis Jennings	3 SEASON DOUBLE-DOUBLES		zna - Secona-chance				me bench					
Janee Thompson	3 Linnae Harper				ENTUCKY-OI							
Janee Hompson	3 Lilliae Halpel	5	Opponent	PP	POT	2nd	FB	BP				
	1 Azia Bishop	2	vs. Appalachian St.	50/24	43/24	26/10	10/6	50/23				
innae Harper	1 Makayla Epps	2	vs. No. 8/9 Baylor	14/28	20/13	9/12	0/6	25/27				
(yvin Goodin-Rogers	1 Janee Thompson	1	vs. Morehead State	50/34	35/5	30/5	8/4	39/21				
,	Alexis Jennings	1	at Central Michigan	34/34	21/22	15/14	17/7	29/26				
EADING REBOUNDER	7 tickle definings	<u> </u>	vs. Illinois	38/38	23/15	8/4	12/8	24/1				
	TEOLINICAL FOLIA		vs. Oklahoma	40/46	30/24	10/13	29/20	56/34				
innae Harper	9 TECHNICAL FOULS		vs. South Florida	18/14	2/6	3/7	12/10	18/14				
zia Bishop	8 Kentucky	2	vs. NKU	38/24	29/9	15/10	10/0	28/14				
lakayla Epps	4 Opponents	5		34/36	27/13	4/16	8/10	22/11				
elleah Sidney	3		at No. 7 Louisville					22/11				
yvin Goodin-Rogers	UK'S FIRST SUBSTITUTION		vs. MTSU	36/42	17/30	16/11	8/10	31/10				
yviii Goodiii-Rogers		40	vs. Belmont	30/30	25/4	9/4	4/4	44/24				
	Jen O'Neill	10	at No. 12 Duke	38/42	21/14	12/13	12/4	40/26				
EADER IN ASSISTS	Makayla Epps	7	vs. Tennessee State		36/11	22/15	12/6	32/28				
akayla Epps 1	3 Alyssa Rice	5	at Alabama*	36/28	39/13	16/22	14/8	34/15				
	6 Linnae Harper	4	vs. Ole Miss*	32/30	22/16	14/16	4/0	22/11				
			vs. Auburn*	34/28	23/6	12/10	8/0	28/18				
	6 Azia Bishop	4	at South Carolina*	28/36	19/9	4/18	18/10	20/15				
	5 Alexis Jennings	3	vs. Florida*	30/34	21/15	8/8	10/4	19/15				
nnae Harper	3 Jaycee Coe	2	at LSU*	32/36	25/27	13/24	6/6	41/35				
zia Bishop	1	_	at Missouri*	20/8	23/6	11/8	12/5	32/21				
214 2101100	FIRST TO SCORE		vs. No. 6 Tennessee									
					14/12	12/14	4/4	24/11				
HARGES DRAWN	Jennifer O'Neill	4	vs. Georgia*	26/38	18/15	20/14	2/2	34/12				
entucky 6	Makayla Epps	4	at Vanderbilt*	44/28	29/17	12/8	18/8	16/12				
	7 Kyvin Goodin-Rogers	3	vs. No. 13 Miss. St.	44/44	33/14	15/14	6/0	19/17				
	3 Bria Goss	3	TOTALS	830/788	595/340	327/279	244/142	722/445				
			AVERAGES	34.6/32.8	24.8/14.2	13.6/11.6	10.2/5.9	30.1/18.5				
	0 Azia Bishop	3										
Kyvin Goodin-Rogers	9 Linnae Harper	3	CLUT	U EDEE TU	DOME INDI	VIDUAL SEAS	INTOT NO	c				
Janee Thompson	5 Aylssa Rice	2										
Alexis Jennings	4 Janee Thompson	2	(final 3	minutes of re		overtime in a s	ix-point gam					
			Player		FT-FTA			Pct.				
Azia Bishop	1 Alexis Jennings	1	Jennifer O'Neill		14-15			.933				
Jaycee Coe	1		Makayla Epps		19-28			.677				
Makayla Epps	1 JUMP BALLS CONTROLLED	(AND OT)										
			Bria Goss		4-4			1.000				
урропопів		8	Aylssa Rice		1-2			.500				
	Opponent	18	Azia Bishop		2-5			.400				
			Azia Bishop									
ORCED FIVE-SECOND CALLS			Azia Bishop Jelléah Sidney		2-5 1-2			.400 .500				
ORCED FIVE-SECOND CALLS entucky	Opponent RUNS OF 10-0 OR BETTER	18	Azia Bishop		2-5			.400				
ORCED FIVE-SECOND CALLS entucky	Opponent RUNS OF 10-0 OR BETTER UK	18	Azia Bishop Jelléah Sidney		2-5 1-2			.400 .500				
ORCED FIVE-SECOND CALLS entucky pponents	Opponent RUNS OF 10-0 OR BETTER UK Opponent	18	Azia Bishop Jelléah Sidney		2-5 1-2			.400 .500				
ORCED FIVE-SECOND CALLS entucky pponents 0-SECOND BACKCOURT VIOLATION	Opponent RUNS OF 10-0 OR BETTER UK Opponent I	18	Azia Bishop Jelléah Sidney		2-5 1-2			.400 .500				
ORCED FIVE-SECOND CALLS entucky pponents D-SECOND BACKCOURT VIOLATION	Opponent RUNS OF 10-0 OR BETTER UK Opponent	18	Azia Bishop Jelléah Sidney		2-5 1-2			.400 .500				
ORCED FIVE-SECOND CALLS entucky pponents D-SECOND BACKCOURT VIOLATION entucky	Opponent RUNS OF 10-0 OR BETTER UK Opponent LARGEST HALFTIME LEAD	18	Azia Bishop Jelléah Sidney		2-5 1-2			.400 .500				
ORCED FIVE-SECOND CALLS entucky pponents D-SECOND BACKCOURT VIOLATION entucky	Opponent RUNS OF 10-0 OR BETTER UK Opponent I	18	Azia Bishop Jelléah Sidney		2-5 1-2			.400 .500				
ORCED FIVE-SECOND CALLS entucky 1 pponents D-SECOND BACKCOURT VIOLATION entucky pponent	Opponent RUNS OF 10-0 OR BETTER UK Opponent LARGEST HALFTIME LEAD +19, 45-24 vs. Morehead St. (1)	18 14 3 1/19/14)	Azia Bishop Jelléah Sidney		2-5 1-2			.400 .500				
ORCED FIVE-SECOND CALLS entucky pponents D-SECOND BACKCOURT VIOLATION entucky pponent HOT CLOCK VIOLATIONS FORCED	Opponent RUNS OF 10-0 OR BETTER UK Opponent LARGEST HALFTIME LEAD +19, 45-24 vs. Morehead St. (1) LARGEST HALFTIME LEAD (5)	18 14 3 1/19/14)	Azia Bishop Jelléah Sidney TOTAL	E DOMITO	2-5 1-2 50-74	ADOEST OF	DUAL F DEF	.400 .500 .675				
ORCED FIVE-SECOND CALLS entucky 1 pponents D-SECOND BACKCOURT VIOLATION entucky pponent HOT CLOCK VIOLATIONS FORCED	Opponent RUNS OF 10-0 OR BETTER UK Opponent LARGEST HALFTIME LEAD +19, 45-24 vs. Morehead St. (1)	18 14 3 1/19/14)	Azia Bishop Jelléah Sidney TOTAL MOST CONSECUTIV		2-5 1-2 50-74	ARGEST 2ND		.400 .500 .675				
ORCED FIVE-SECOND CALLS entucky opponents 0-SECOND BACKCOURT VIOLATION entucky opponent HOT CLOCK VIOLATIONS FORCED entucky	Opponent RUNS OF 10-0 OR BETTER UK Opponent LARGEST HALFTIME LEAD +19, 45-24 vs. Morehead St. (1) LARGEST HALFTIME LEAD (5)	18 14 3 1/19/14)	Azia Bishop Jelléah Sidney TOTAL		2-5 1-2 50-74	_ARGEST 2NL 14, 40-26 vs. Ba		.400 .500 .675				
ORCED FIVE-SECOND CALLS entucky opponents 0-SECOND BACKCOURT VIOLATION entucky opponent HOT CLOCK VIOLATIONS FORCED entucky	Opponent RUNS OF 10-0 OR BETTER UK Opponent LARGEST HALFTIME LEAD +19, 45-24 vs. Morehead St. (1) LARGEST HALFTIME LEAD (5) +12, 37-25 vs. Auburn 1/8/15	14 3 1/19/14) SEC)	Azia Bishop Jelléah Sidney TOTAL MOST CONSECUTIV		2-5 1-2 50-74			.400 .500 .675				
ORCED FIVE-SECOND CALLS entucky ipponents 0-SECOND BACKCOURT VIOLATION entucky ipponent HOT CLOCK VIOLATIONS FORCED entucky ipponents	Opponent RUNS OF 10-0 OR BETTER UK Opponent LARGEST HALFTIME LEAD +19, 45-24 vs. Morehead St. (1) LARGEST HALFTIME LEAD (\$ +12, 37-25 vs. Auburn 1/8/15 LARGEST HALFTIME DEFICI	14 3 1/19/14) SEC)	Azia Bishop Jelléah Sidney TOTAL MOST CONSECUTIV +18 at Alabama (1/2/1	5)	2-5 1-2 50-74	14, 40-26 vs. Ba	ylor, 18:31, (11	.400 .500 .675				
ORCED FIVE-SECOND CALLS entucky 1 poponents 0-SECOND BACKCOURT VIOLATION entucky poponent HOT CLOCK VIOLATIONS FORCED entucky poponents 0-POINT SCORING GAMES	Opponent RUNS OF 10-0 OR BETTER UK Opponent LARGEST HALFTIME LEAD +19, 45-24 vs. Morehead St. (1 LARGEST HALFTIME LEAD (\$ +12, 37-25 vs. Auburn 1/8/15 LARGEST HALFTIME DEFICI -23, 49-26 at Duke (12/21/14)	14 3 1/19/14) SEC)	Azia Bishop Jelléah Sidney TOTAL MOST CONSECUTIV +18 at Alabama (1/2/1	(5) E POINTS (2-5 1-2 50-74 L	14, 40-26 vs. Ba ARGEST 1ST H	iylor, 18:31, (1 ²	.400 .500 .675				
ORCED FIVE-SECOND CALLS entucky Opponents O-SECOND BACKCOURT VIOLATION entucky Opponent HOT CLOCK VIOLATIONS FORCED entucky Opponents O-POINT SCORING GAMES lakayla Epps	Opponent RUNS OF 10-0 OR BETTER UK Opponent LARGEST HALFTIME LEAD +19, 45-24 vs. Morehead St. (1' LARGEST HALFTIME LEAD (\$ +12, 37-25 vs. Auburn 1/8/15 LARGEST HALFTIME DEFICI -23, 49-26 at Duke (12/21/14)	18 14 3 1/19/14) SEC) T	Azia Bishop Jelléah Sidney TOTAL MOST CONSECUTIV +18 at Alabama (1/2/1	(5) E POINTS (2-5 1-2 50-74 L	14, 40-26 vs. Ba	iylor, 18:31, (1 ²	.400 .500 .675				
ORCED FIVE-SECOND CALLS entucky 1 poponents D-SECOND BACKCOURT VIOLATION entucky poponent HOT CLOCK VIOLATIONS FORCED entucky poponents D-POINT SCORING GAMES lakayla Epps	Opponent RUNS OF 10-0 OR BETTER UK Opponent LARGEST HALFTIME LEAD +19, 45-24 vs. Morehead St. (1 LARGEST HALFTIME LEAD (\$ +12, 37-25 vs. Auburn 1/8/15 LARGEST HALFTIME DEFICI -23, 49-26 at Duke (12/21/14)	18 14 3 1/19/14) SEC) T	Azia Bishop Jelléah Sidney TOTAL MOST CONSECUTIV +18 at Alabama (1/2/1 MOST CONSECUTIV +18 at Alabama (1/2/1	(E POINTS (2-5 1-2 50-74 L SEC) L	14, 40-26 vs. Ba ARGEST 1ST F 8 at Alabama	ylor, 18:31, (1 ² HALF DEFICIT (1/2/15)	.400 .500 .675 CIT IN WIN 1/17/14) IN SEC WIN				
ORCED FIVE-SECOND CALLS entucky ipponents 0-SECOND BACKCOURT VIOLATION entucky ipponent HOT CLOCK VIOLATIONS FORCED entucky ipponents 0-POINT SCORING GAMES lakayla Epps ennifer O'Neill	Opponent RUNS OF 10-0 OR BETTER UK Opponent LARGEST HALFTIME LEAD +19, 45-24 vs. Morehead St. (1 LARGEST HALFTIME LEAD (\$ +12, 37-25 vs. Auburn 1/8/15 LARGEST HALFTIME DEFICI -23, 49-26 at Duke (12/21/14) LARGEST HALFTIME DEFICI	18 14 3 1/19/14) SEC) T	Azia Bishop Jelléah Sidney TOTAL MOST CONSECUTIV +18 at Alabama (1/2/1	(E POINTS (2-5 1-2 50-74 L SEC) L	14, 40-26 vs. Ba ARGEST 1ST H	ylor, 18:31, (1 ² HALF DEFICIT (1/2/15)	.400 .500 .675 CIT IN WIN 1/17/14) IN SEC WIN				
ORCED FIVE-SECOND CALLS entucky ipponents 0-SECOND BACKCOURT VIOLATION entucky ipponent HOT CLOCK VIOLATIONS FORCED entucky ipponents 0-POINT SCORING GAMES lakayla Epps ennifer O'Neill lexis Jennings	Opponent RUNS OF 10-0 OR BETTER UK Opponent LARGEST HALFTIME LEAD +19, 45-24 vs. Morehead St. (1: LARGEST HALFTIME LEAD (8: +12, 37-25 vs. Auburn 1/8/15 LARGEST HALFTIME DEFICIT-23, 49-26 at Duke (12/21/14) LARGEST HALFTIME DEFICIT-12, 36-28, at Alabama (1/2/15)	18 14 3 1/19/14) SEC) T	AZia Bishop Jelléah Sidney TOTAL MOST CONSECUTIV +18 at Alabama (1/2/1 MOST CONSECUTIV +18 at Alabama (1/2/1	(5) (E POINTS (5) (5) (E OPP. POI	2-5 1-2 50-74 I = I	14, 40-26 vs. Ba ARGEST 1ST H 8 at Alabama ARGEST 2ND H	nylor, 18:31, (1 ² HALF DEFICIT (1/2/15) HALF DEFICIT	.400 .500 .675 CIT IN WIN 1/17/14) IN SEC WIN				
ORCED FIVE-SECOND CALLS entucky ipponents 0-SECOND BACKCOURT VIOLATION entucky ipponent HOT CLOCK VIOLATIONS FORCED entucky ipponents 0-POINT SCORING GAMES lakayla Epps ennifer O'Neill lexis Jennings	Opponent RUNS OF 10-0 OR BETTER UK Opponent LARGEST HALFTIME LEAD +19, 45-24 vs. Morehead St. (1) LARGEST HALFTIME LEAD (5) +12, 37-25 vs. Auburn 1/8/15 LARGEST HALFTIME DEFICIT-23, 49-26 at Duke (12/21/14) LARGEST HALFTIME DEFICIT-12, 36-28, at Alabama (1/2/15)	18 14 3 1/19/14) SEC) T	Azia Bishop Jelléah Sidney TOTAL MOST CONSECUTIV +18 at Alabama (1/2/1 MOST CONSECUTIV +18 at Alabama (1/2/1	(5) (E POINTS (5) (5) (E OPP. POI	2-5 1-2 50-74 I = I	14, 40-26 vs. Ba ARGEST 1ST F 8 at Alabama	nylor, 18:31, (1 ² HALF DEFICIT (1/2/15) HALF DEFICIT	.400 .500 .675 CIT IN WIN 1/17/14) IN SEC WIN				
ORCED FIVE-SECOND CALLS entucky ipponents 0-SECOND BACKCOURT VIOLATION entucky ipponent HOT CLOCK VIOLATIONS FORCED entucky ipponents 0-POINT SCORING GAMES lakayla Epps ennifer O'Neill lexis Jennings innae Harper	Opponent RUNS OF 10-0 OR BETTER UK Opponent LARGEST HALFTIME LEAD +19, 45-24 vs. Morehead St. (1) LARGEST HALFTIME LEAD (5) +12, 37-25 vs. Auburn 1/8/15 LARGEST HALFTIME DEFICI -23, 49-26 at Duke (12/21/14) LARGEST HALFTIME DEFICI -12, 36-28, at Alabama (1/2/15) LARGEST UK LEAD	18 14 3 1/19/14) SEC) T (SEC)	Azia Bishop Jelléah Sidney TOTAL MOST CONSECUTIV +18 at Alabama (1/2/1 MOST CONSECUTIV +18 at Alabama (1/2/1 MOST CONSECUTIV -12 at Duke (12/21/14	(S) (E POINTS (S) (S) (E OPP. POI	2-5 1-2 50-74 L SEC) L STS L	ARGEST 1ST H 8 at Alabama ARGEST 2ND H 10 at Alabama	HALF DEFICIT (1/2/15) HALF DEFICIT (1/2/15)	.400 .500 .675 CIT IN WIN 1/17/14) IN SEC WIN				
ORCED FIVE-SECOND CALLS entucky pponents D-SECOND BACKCOURT VIOLATION entucky pponent HOT CLOCK VIOLATIONS FORCED entucky pponents D-POINT SCORING GAMES lakayla Epps ennifer O'Neill lexis Jennings nnae Harper	Opponent RUNS OF 10-0 OR BETTER UK Opponent LARGEST HALFTIME LEAD +19, 45-24 vs. Morehead St. (1) LARGEST HALFTIME LEAD (5) +12, 37-25 vs. Auburn 1/8/15 LARGEST HALFTIME DEFICIT-23, 49-26 at Duke (12/21/14) LARGEST HALFTIME DEFICIT-12, 36-28, at Alabama (1/2/15)	18 14 3 1/19/14) SEC) T (SEC)	MOST CONSECUTIV +18 at Alabama (1/2/1 MOST CONSECUTIV +18 at Alabama (1/2/1 MOST CONSECUTIV -12 at Duke (12/21/14 MOST CONSECUTIVE	(S) (E POINTS (S) (S) (E OPP. POI	2-5 1-2 50-74	ARGEST 1ST H 8 at Alabama ARGEST 2ND H 10 at Alabama	NING STRI	.400 .500 .675 CIT IN WIN (7/17/14) IN SEC WIN				
ORCED FIVE-SECOND CALLS entucky pponents D-SECOND BACKCOURT VIOLATION entucky pponent HOT CLOCK VIOLATIONS FORCED entucky pponents D-POINT SCORING GAMES leakayla Epps ennifer O'Neill lexis Jennings nnae Harper D-POINT SCORING GAMES	Opponent RUNS OF 10-0 OR BETTER UK Opponent LARGEST HALFTIME LEAD 6 +19, 45-24 vs. Morehead St. (1) LARGEST HALFTIME LEAD (5) +12, 37-25 vs. Auburn 1/8/15 LARGEST HALFTIME DEFICI -23, 49-26 at Duke (12/21/14) LARGEST HALFTIME DEFICI -12, 36-28, at Alabama (1/2/15) LARGEST UK LEAD +40, 111-71 vs. Appalachian Stat	18 14 3 1/19/14) SEC) T (SEC)	Azia Bishop Jelléah Sidney TOTAL MOST CONSECUTIV +18 at Alabama (1/2/1 MOST CONSECUTIV +18 at Alabama (1/2/1 MOST CONSECUTIV -12 at Duke (12/21/14	(S) (E POINTS (S) (S) (E OPP. POI	2-5 1-2 50-74	ARGEST 1ST H 8 at Alabama ARGEST 2ND H 10 at Alabama	NING STRI	.400 .500 .675 CIT IN WIN (7/17/14) IN SEC WIN				
ORCED FIVE-SECOND CALLS entucky pponents D-SECOND BACKCOURT VIOLATION entucky pponent HOT CLOCK VIOLATIONS FORCED entucky pponents D-POINT SCORING GAMES leakayla Epps ennifer O'Neill lexis Jennings nnae Harper D-POINT SCORING GAMES	Opponent RUNS OF 10-0 OR BETTER UK Opponent LARGEST HALFTIME LEAD +19, 45-24 vs. Morehead St. (1) LARGEST HALFTIME LEAD (5) +12, 37-25 vs. Auburn 1/8/15 LARGEST HALFTIME DEFICI -23, 49-26 at Duke (12/21/14) LARGEST HALFTIME DEFICI -12, 36-28, at Alabama (1/2/15) LARGEST UK LEAD	18 14 3 1/19/14) SEC) T (SEC)	MOST CONSECUTIV +18 at Alabama (1/2/1 MOST CONSECUTIV +18 at Alabama (1/2/1 MOST CONSECUTIV -12 at Duke (12/21/14 MOST CONSECUTIVE	(S) (E POINTS (S) (S) (E OPP. POI	2-5 1-2 50-74	ARGEST 1ST H 8 at Alabama ARGEST 2ND H 10 at Alabama	NING STRI	.400 .500 .675 CIT IN WIN (7/17/14) IN SEC WIN				
ORCED FIVE-SECOND CALLS entucky pponents D-SECOND BACKCOURT VIOLATION entucky pponent HOT CLOCK VIOLATIONS FORCED entucky pponents D-POINT SCORING GAMES lakayla Epps ennifer O'Neill lexis Jennings nnae Harper D-POINT SCORING GAMES lakayla Epps	Opponent RUNS OF 10-0 OR BETTER UK Opponent LARGEST HALFTIME LEAD +19, 45-24 vs. Morehead St. (1 LARGEST HALFTIME LEAD (\$ +12, 37-25 vs. Auburn 1/8/15 LARGEST HALFTIME DEFICI -23, 49-26 at Duke (12/21/14) LARGEST HALFTIME DEFICI -12, 36-28, at Alabama (1/2/15) LARGEST UK LEAD +40, 111-71 vs. Appalachian Stat Half (11/14/14)	18 14 3 1/19/14) SEC) T (SEC)	MOST CONSECUTIV +18 at Alabama (1/2/1 MOST CONSECUTIV +18 at Alabama (1/2/1 MOST CONSECUTIV -12 at Duke (12/21/14 MOST CONSECUTIVE -8 at LSU 1/8/15	5) E POINTS (: 5) E OPP. POIN OPP. POIN	2-5 1-2 50-74 SEC) L	ARGEST 1ST H 8 at Alabama ARGEST 2ND H 10 at Alabama ONGEST WII	NIOR, 18:31, (12) HALF DEFICIT (1/2/15) HALF DEFICIT (1/2/15) NNING STRI 8-14-12/21/1	.400 .500 .675 CIT IN WIN I/17/14) IN SEC WIN				
ORCED FIVE-SECOND CALLS entucky pponents D-SECOND BACKCOURT VIOLATION entucky pponent HOT CLOCK VIOLATIONS FORCED entucky pponents D-POINT SCORING GAMES akayla Epps ennifer O'Neill lexis Jennings nnae Harper D-POINT SCORING GAMES akayla Epps akayla Epps D-POINT SCORING GAMES akayla Epps	Opponent RUNS OF 10-0 OR BETTER UK Opponent LARGEST HALFTIME LEAD +19, 45-24 vs. Morehead St. (1 LARGEST HALFTIME LEAD (\$ +12, 37-25 vs. Auburn 1/8/15 LARGEST HALFTIME DEFICIT -23, 49-26 at Duke (12/21/14) LARGEST HALFTIME DEFICIT -12, 36-28, at Alabama (1/2/15) LARGEST UK LEAD +40, 111-71 vs. Appalachian Statt Half (11/14/14) LARGEST UK WIN	18 14 3 1/19/14) SEC) T (SEC) te, 0:54 2nd	MOST CONSECUTIV +18 at Alabama (1/2/1 MOST CONSECUTIV +18 at Alabama (1/2/1 MOST CONSECUTIV -12 at Duke (12/21/14 MOST CONSECUTIVE -8 at LSU 1/8/15 LARGEST LEAD IN 1	E POINTS (5) E OPP. POINTS COPP. POINTS E OPP. POINTS	2-5 1-2 50-74 SEC) I SEC) I SSEC) I SSEC) I SSEC) I SSEC) I SSEC) I SSEC) I SSEC) I SSEC	14, 40-26 vs. Ba ARGEST 1ST I- 8 at Alabama ARGEST 2ND I- 10 at Alabama ONGEST WII 6 games (11/28 ONGEST SE	NJOR, 18:31, (17 HALF DEFICIT (1/2/15) HALF DEFICIT (1/2/15) NNING STRI 8-14-12/21/1	.400 .500 .675 CIT IN WIN I/17/14) IN SEC WIN EAK 4) STREAK				
ORCED FIVE-SECOND CALLS entucky pponents D-SECOND BACKCOURT VIOLATION entucky pponent HOT CLOCK VIOLATIONS FORCED entucky pponents D-POINT SCORING GAMES akayla Epps ennifer O'Neill lexis Jennings nnae Harper D-POINT SCORING GAMES akayla Epps akayla Epps D-POINT SCORING GAMES akayla Epps	Opponent RUNS OF 10-0 OR BETTER UK Opponent LARGEST HALFTIME LEAD +19, 45-24 vs. Morehead St. (1 LARGEST HALFTIME LEAD (\$ +12, 37-25 vs. Auburn 1/8/15 LARGEST HALFTIME DEFICIT -23, 49-26 at Duke (12/21/14) LARGEST HALFTIME DEFICIT -12, 36-28, at Alabama (1/2/15) LARGEST UK LEAD +40, 111-71 vs. Appalachian Statt Half (11/14/14) LARGEST UK WIN	18 14 3 1/19/14) SEC) T (SEC) te, 0:54 2nd	MOST CONSECUTIV +18 at Alabama (1/2/1 MOST CONSECUTIV +18 at Alabama (1/2/1 MOST CONSECUTIV -12 at Duke (12/21/14 MOST CONSECUTIVE -8 at LSU 1/8/15	E POINTS (5) E OPP. POINTS COPP. POINTS E OPP. POINTS	2-5 1-2 50-74 SEC) I SEC) I SSEC) I SSEC) I SSEC) I SSEC) I SSEC) I SSEC) I SSEC) I SSEC	14, 40-26 vs. Ba ARGEST 1ST I- 8 at Alabama ARGEST 2ND I- 10 at Alabama ONGEST WII 6 games (11/28)	NJOR, 18:31, (17 HALF DEFICIT (1/2/15) HALF DEFICIT (1/2/15) NNING STRI 8-14-12/21/1	.400 .500 .675 CIT IN WIN I/17/14) IN SEC WIN EAK 4) STREAK				
ORCED FIVE-SECOND CALLS entucky pponents D-SECOND BACKCOURT VIOLATION entucky pponent HOT CLOCK VIOLATIONS FORCED entucky pponents D-POINT SCORING GAMES akayla Epps ennifer O'Neill lexis Jennings nnae Harper D-POINT SCORING GAMES akayla Epps akayla Epps D-POINT SCORING GAMES akayla Epps	Opponent RUNS OF 10-0 OR BETTER UK Opponent LARGEST HALFTIME LEAD +19, 45-24 vs. Morehead St. (1 LARGEST HALFTIME LEAD (\$ +12, 37-25 vs. Auburn 1/8/15 LARGEST HALFTIME DEFICI -23, 49-26 at Duke (12/21/14) LARGEST HALFTIME DEFICI -12, 36-28, at Alabama (1/2/15) LARGEST UK LEAD +40, 111-71 vs. Appalachian Stat Half (11/14/14) LARGEST UK WIN	18 14 3 1/19/14) SEC) T (SEC) te, 0:54 2nd	MOST CONSECUTIV +18 at Alabama (1/2/1 MOST CONSECUTIV +18 at Alabama (1/2/1 MOST CONSECUTIV -12 at Duke (12/21/14 MOST CONSECUTIVE -8 at LSU 1/8/15 LARGEST LEAD IN 1	E POINTS (5) E OPP. POIN E OPP. POIN E OPP. POIN	2-5 1-2 50-74 SEC) I SEC) I SSEC) I SSEC) I SSEC) I SSEC) I SSEC) I SSEC) I SSEC) I SSEC	14, 40-26 vs. Ba ARGEST 1ST I- 8 at Alabama ARGEST 2ND I- 10 at Alabama ONGEST WII 6 games (11/28 ONGEST SE	NJOR, 18:31, (17 HALF DEFICIT (1/2/15) HALF DEFICIT (1/2/15) NNING STRI 8-14-12/21/1	.400 .500 .675 CIT IN WIN I/17/14) IN SEC WIN EAK 4) STREAK				
ORCED FIVE-SECOND CALLS entucky pponents D-SECOND BACKCOURT VIOLATION entucky pponent HOT CLOCK VIOLATIONS FORCED entucky pponents D-POINT SCORING GAMES lakayla Epps ennifer O'Neill lexis Jennings nnae Harper D-POINT SCORING GAMES lakayla Epps lakayla Epps D-POINT SCORING GAMES	Opponent RUNS OF 10-0 OR BETTER UK Opponent LARGEST HALFTIME LEAD +19, 45-24 vs. Morehead St. (1: LARGEST HALFTIME LEAD (8: +12, 37-25 vs. Auburn 1/8/15 LARGEST HALFTIME DEFICIT-23, 49-26 at Duke (12/21/14) LARGEST HALFTIME DEFICIT-12, 36-28, at Alabama (1/2/15) LARGEST UK LEAD +40, 111-71 vs. Appalachian Stat Half (11/14/14) LARGEST UK WIN +37, 111-74 vs. Appalachian Stat	18 14 3 1/19/14) SEC) T (SEC) te, 0:54 2nd	MOST CONSECUTIV +18 at Alabama (1/2/1 MOST CONSECUTIV +18 at Alabama (1/2/1 MOST CONSECUTIV -12 at Duke (12/21/14 MOST CONSECUTIVE -8 at LSU 1/8/15 LARGEST LEAD IN 1 +25, vs. Morehead St., (4	E POINTS (5) E OPP. POINTS OPP. POINTS OPP. POINTS ST HALF	2-5 1-2 50-74 SEC) L SEC) L SIS (SEC) L S	14, 40-26 vs. Ba ARGEST 1ST I- 8 at Alabama ARGEST 2ND I- 10 at Alabama CONGEST WII 6 games (11/28 CONGEST SE 8 games (1/2/1	ALF DEFICIT (1/2/15) HALF DEFICIT (1/2/15) NNING STRI 8-14-12/21/1 C WINNING 5-1/11/15, 2/	.400 .500 .675 CIT IN WIN 1/17/14) IN SEC WIN EAK 4) STREAK (1/15-present)				
ORCED FIVE-SECOND CALLS entucky ipponents 0-SECOND BACKCOURT VIOLATION entucky ipponent HOT CLOCK VIOLATIONS FORCED entucky ipponents 0-POINT SCORING GAMES lakayla Epps ennifer O'Neill lexis Jennings innae Harper 0-POINT SCORING GAMES lakayla Epps O-POINT SCORING GAMES	Opponent RUNS OF 10-0 OR BETTER UK Opponent LARGEST HALFTIME LEAD +19, 45-24 vs. Morehead St. (1: LARGEST HALFTIME LEAD (5: +12, 37-25 vs. Auburn 1/8/15 LARGEST HALFTIME DEFICIT-23, 49-26 at Duke (12/21/14) LARGEST HALFTIME DEFICIT-12, 36-28, at Alabama (1/2/15) LARGEST UK LEAD +40, 111-71 vs. Appalachian Stat Half (11/14/14) LARGEST UK WIN +37, 111-74 vs. Appalachian Stat Half (11/14/14) LARGEST UK WIN (SEC)	18 14 3 1/19/14) SEC) T (SEC) te, 0:54 2nd	MOST CONSECUTIV +18 at Alabama (1/2/1 MOST CONSECUTIV +18 at Alabama (1/2/1 MOST CONSECUTIV -12 at Duke (12/21/14 MOST CONSECUTIVE -8 at LSU 1/8/15 LARGEST LEAD IN 1 +25, vs. Morehead St., (4	E POINTS (: 5) E OPP. POINTS OPP. POINTS ST HALF 15-20, 1:46) (1:46)	2-5 1-2 50-74 SEC)	14, 40-26 vs. Ba ARGEST 1ST H 8 at Alabama ARGEST 2ND H 10 at Alabama CONGEST WII 6 games (11/28 CONGEST SE 8 games (1/2/1 CONGEST LO	Nor, 18:31, (17 HALF DEFICIT (1/2/15) HALF DEFICIT (1/2/15) NNING STRI 8-14-12/21/1 C WINNING 5-1/11/15, 2/ SING STRE	.400 .500 .675 CIT IN WIN 1/17/14) IN SEC WIN EAK 4) STREAK 1/15-present)				
ORCED FIVE-SECOND CALLS entucky ipponents 0-SECOND BACKCOURT VIOLATION entucky ipponent HOT CLOCK VIOLATIONS FORCED entucky ipponents 0-POINT SCORING GAMES lakayla Epps ennifer O'Neill lexis Jennings innae Harper 0-POINT SCORING GAMES lakayla Epps O-POINT SCORING GAMES	Opponent RUNS OF 10-0 OR BETTER UK Opponent LARGEST HALFTIME LEAD +19, 45-24 vs. Morehead St. (1: LARGEST HALFTIME LEAD (8: +12, 37-25 vs. Auburn 1/8/15 LARGEST HALFTIME DEFICIT-23, 49-26 at Duke (12/21/14) LARGEST HALFTIME DEFICIT-12, 36-28, at Alabama (1/2/15) LARGEST UK LEAD +40, 111-71 vs. Appalachian Stat Half (11/14/14) LARGEST UK WIN +37, 111-74 vs. Appalachian Stat	18 14 3 1/19/14) SEC) T (SEC) te, 0:54 2nd	MOST CONSECUTIV +18 at Alabama (1/2/1 MOST CONSECUTIV +18 at Alabama (1/2/1 MOST CONSECUTIV -12 at Duke (12/21/14 MOST CONSECUTIVE -8 at LSU 1/8/15 LARGEST LEAD IN 1 +25, vs. Morehead St., (4	E POINTS (: 5) E OPP. POINTS OPP. POINTS ST HALF 15-20, 1:46) (1:46)	2-5 1-2 50-74 I	14, 40-26 vs. Ba ARGEST 1ST H 8 at Alabama ARGEST 2ND H 10 at Alabama CONGEST WII 6 games (11/28 CONGEST SE 9 games (1/2/1 CONGEST LO 1 game (11/27)	Note: 18:31, (17:4) HALF DEFICIT (1/2/15) HALF DEFICIT (1/2/15) NNING STRI (1/2/15) C WINNING (5-1/11/15, 2/2) SING STRE (1/4, 12/2/1/14)	.400 .500 .675 CIT IN WIN 1/17/14) IN SEC WIN EAK 4) STREAK 1/15-present)				
ORCED FIVE-SECOND CALLS entucky ipponents 0-SECOND BACKCOURT VIOLATION entucky ipponent HOT CLOCK VIOLATIONS FORCED entucky ipponents 0-POINT SCORING GAMES lakayla Epps ennifer O'Neill lexis Jennings innae Harper 0-POINT SCORING GAMES lakayla Epps 0-POINT SCORING GAMES lakayla Epps 0-POINT SCORING GAMES lakayla Epps 0-POINT SCORING GAMES	Opponent RUNS OF 10-0 OR BETTER UK Opponent LARGEST HALFTIME LEAD 1 +19, 45-24 vs. Morehead St. (1) LARGEST HALFTIME LEAD (5) 1 +12, 37-25 vs. Auburn 1/8/15 LARGEST HALFTIME DEFICITION -23, 49-26 at Duke (12/21/14) LARGEST HALFTIME DEFICITION -12, 36-28, at Alabama (1/2/15) LARGEST UK LEAD +40, 111-71 vs. Appalachian Statt Half (11/14/14) LARGEST UK WIN 1 +37, 111-74 vs. Appalachian Statt Half (11/14/14) LARGEST UK WIN (SEC) 9 +21 vs. Auburn 1/8/15	18 14 3 1/19/14) SEC) T (SEC) te, 0:54 2nd	MOST CONSECUTIV +18 at Alabama (1/2/1 MOST CONSECUTIV +18 at Alabama (1/2/1 MOST CONSECUTIV -12 at Duke (12/21/14 MOST CONSECUTIVE -8 at LSU 1/8/15 LARGEST LEAD IN 1 +25, vs. Morehead St., (4	E POINTS (: 5) E OPP. POINTS OPP. POINTS ST HALF 15-20, 1:46) (1:46)	2-5 1-2 50-74	14, 40-26 vs. Ba ARGEST 1ST H 8 at Alabama ARGEST 2ND H 10 at Alabama CONGEST WII 6 games (11/28 CONGEST SE 8 games (1/2/1 CONGEST LO	Note: 18:31, (17:4) HALF DEFICIT (1/2/15) HALF DEFICIT (1/2/15) NNING STRI (1/2/15) C WINNING (5-1/11/15, 2/2) SING STRE (1/4, 12/2/1/14)	.400 .500 .675 CIT IN WIN 1/17/14) IN SEC WIN EAK 4) STREAK 1/15-present)				
ORCED FIVE-SECOND CALLS entucky pponents D-SECOND BACKCOURT VIOLATION entucky pponent HOT CLOCK VIOLATIONS FORCED entucky pponents D-POINT SCORING GAMES lakayla Epps ennifer O'Neill lexis Jennings nnae Harper D-POINT SCORING GAMES lakayla Epps O-POINT SCORING GAMES lakayla Epps O-POINT SCORING GAMES lakayla Epps O-POINT SCORING GAMES lakayla Epps OUBLE-FIGURE SCORING GAMES ennifer O'Neill lakayla Epps	Opponent RUNS OF 10-0 OR BETTER UK Opponent LARGEST HALFTIME LEAD +19, 45-24 vs. Morehead St. (1) LARGEST HALFTIME LEAD (5) +12, 37-25 vs. Auburn 1/8/15 LARGEST HALFTIME DEFICITION -23, 49-26 at Duke (12/21/14) LARGEST HALFTIME DEFICITION -12, 36-28, at Alabama (1/2/15) LARGEST UK LEAD +40, 111-71 vs. Appalachian Statt Half (11/14/14) LARGEST UK WIN +37, 111-74 vs. Appalachian Statt Half (11/14/14) LARGEST UK WIN (SEC) +21 vs. Auburn 1/8/15	18 14 3 1/19/14) SEC) T (SEC) te, 0:54 2nd	MOST CONSECUTIV +18 at Alabama (1/2/1 MOST CONSECUTIV +18 at Alabama (1/2/1 MOST CONSECUTIV -12 at Duke (12/21/14 MOST CONSECUTIV -8 at LSU 1/8/15 LARGEST LEAD IN 1 +25, vs. Morehead St., (4 LARGEST DEFICIT II -24, 49-25 (00:47, 1st H),	E POINTS (: 5) E OPP. POIN OPP. POIN ST HALF 15-20, 1:46) (1:46) (1:46) N 1ST HALF at Duke, 12/2:	2-5 1-2 50-74	14, 40-26 vs. Ba ARGEST 1ST H 8 at Alabama ARGEST 2ND H 10 at Alabama CONGEST WII 6 games (11/28 CONGEST SE 9 games (1/2/1 CONGEST LO 1 game (11/27)	Note: 18:31, (17:4) HALF DEFICIT (1/2/15) HALF DEFICIT (1/2/15) NNING STRI (1/2/15) C WINNING (5-1/11/15, 2/2) SING STRE (1/4, 12/2/1/14)	.400 .500 .675 CIT IN WIN 1/17/14) IN SEC WIN EAK 4) STREAK 1/15-present)				
ORCED FIVE-SECOND CALLS entucky ipponents 0-SECOND BACKCOURT VIOLATION entucky ipponent HOT CLOCK VIOLATIONS FORCED entucky ipponents 0-POINT SCORING GAMES lakayla Epps ennifer O'Neill lexis Jennings innae Harper 0-POINT SCORING GAMES lakayla Epps 0-POINT SCORING GAMES	Opponent RUNS OF 10-0 OR BETTER UK Opponent LARGEST HALFTIME LEAD +19, 45-24 vs. Morehead St. (1 LARGEST HALFTIME LEAD (\$ +12, 37-25 vs. Auburn 1/8/15 LARGEST HALFTIME DEFICI -23, 49-26 at Duke (12/21/14) LARGEST HALFTIME DEFICI -12, 36-28, at Alabama (1/2/15) LARGEST UK LEAD +40, 111-71 vs. Appalachian Stat Half (11/14/14) LARGEST UK WIN +37, 111-74 vs. Appalachian St LARGEST UK WIN (SEC) +21 vs. Auburn 1/8/15 LARGEST UK DEFICIT	18 14 3 1/19/14) SEC) T (SEC) te, 0:54 2nd t. (11/14/14)	MOST CONSECUTIV +18 at Alabama (1/2/1 MOST CONSECUTIV +18 at Alabama (1/2/1 MOST CONSECUTIV -12 at Duke (12/21/14 MOST CONSECUTIV -28 at LSU 1/8/15 LARGEST LEAD IN 1 +25, vs. Morehead St., (4 LARGEST DEFICIT II -24, 49-25 (00:47, 1st H), LARGEST LEAD IN 2	E POINTS (: 5) E OPP. POIN OPP. POIN ST HALF 15-20, 1:46) (1:46) (1:46) N 1ST HALF at Duke, 12/2:20D HALF	2-5 1-2 50-74 L SEC) L TS (SEC) L (7/19/14) L (7/19/1	14, 40-26 vs. Ba ARGEST 1ST H 8 at Alabama ARGEST 2ND H 10 at Alabama ONGEST WII 6 games (11/28 ONGEST SE 9 games (1/2/1 ONGEST LO 1 game (11/27/1/18/15), 1/29/1/18/15)	Nor, 18:31, (17 HALF DEFICIT (1/2/15) HALF DEFICIT (1/2/15) NNING STRI 8-14-12/21/1- C WINNING 5-1/11/15, 2/ SING STRE //14, 12/21/14 15)	.400 .500 .675 CIT IN WIN (/17/14) IN SEC WIN EAK (4) STREAK (1/15-present) AK				
ORCED FIVE-SECOND CALLS entucky opponents 0-SECOND BACKCOURT VIOLATION entucky opponent HOT CLOCK VIOLATIONS FORCED entucky opponents 0-POINT SCORING GAMES lakayla Epps ennifer O'Neill lexis Jennings innae Harper 0-POINT SCORING GAMES lakayla Epps lakayla Epps o-POINT SCORING GAMES lakayla Epps o-POINT SCORING GAMES lakayla Epps 0-POINT SCORING GAMES lakayla Epps 0-POINT SCORING GAMES lakayla Epps OUBLE-FIGURE SCORING GAMES ennifer O'Neill lakayla Epps 10 lakayla Epps 11 lakayla Epps 12 lakayla Epps 13 lakayla Epps 14 lakayla Epps 15 lakayla Epps 16 lakayla Epps 17 lakayla Epps 18 lakayla Epps 18 lakayla Epps 19 lakayla Epps 10 lakayla Epps 10 lakayla Epps 11 lakayla Epps 11 lakayla Epps 11 lakayla Epps 11 lakayla Epps 12 lakayla Epps 11 lakayla Epps 12 lakayla Epps 13 lakayla Epps 14 lakayla Epps 16 lakayla Epps 17 lakayla Epps 18 lakayla Epps	Opponent RUNS OF 10-0 OR BETTER UK Opponent LARGEST HALFTIME LEAD +19, 45-24 vs. Morehead St. (1) LARGEST HALFTIME LEAD (5) +12, 37-25 vs. Auburn 1/8/15 LARGEST HALFTIME DEFICITION -23, 49-26 at Duke (12/21/14) LARGEST HALFTIME DEFICITION -12, 36-28, at Alabama (1/2/15) LARGEST UK LEAD +40, 111-71 vs. Appalachian Statt Half (11/14/14) LARGEST UK WIN +37, 111-74 vs. Appalachian Statt Half (11/14/14) LARGEST UK WIN (SEC) +21 vs. Auburn 1/8/15	18 14 3 1/19/14) SEC) T (SEC) te, 0:54 2nd t. (11/14/14)	MOST CONSECUTIV +18 at Alabama (1/2/1 MOST CONSECUTIV +18 at Alabama (1/2/1 MOST CONSECUTIV -12 at Duke (12/21/14 MOST CONSECUTIVE -8 at LSU 1/8/15 LARGEST LEAD IN 1 +25, vs. Morehead St., (4 LARGEST DEFICIT II -24, 49-25 (00:47, 1st H), LARGEST LEAD IN 2 +40, 111-71 vs. Appala	E POINTS (: 5) E OPP. POIN OPP. POIN ST HALF 15-20, 1:46) (1:46) (1:46) N 1ST HALF at Duke, 12/2:20D HALF	2-5 1-2 50-74 Colored	14, 40-26 vs. Ba ARGEST 1ST H 8 at Alabama ARGEST 2ND H 10 at Alabama ONGEST WII 6 games (11/28 ONGEST SE 2 games (1/2/1 ONGEST LO 1 game (11/27) //18/15), 1/29/ ARGEST MEN	Nor, 18:31, (17 HALF DEFICIT (1/2/15) HALF DEFICIT (1/2/15) NNING STRI 8-14-12/21/14 C WINNING 5-1/11/15, 2/ SING STRE /14, 12/21/14 15) MORIAL COL					
ORCED FIVE-SECOND CALLS entucky ipponents D-SECOND BACKCOURT VIOLATION entucky ipponent HOT CLOCK VIOLATIONS FORCED entucky ipponents D-POINT SCORING GAMES lakayla Epps ennifer O'Neill lexis Jennings innae Harper D-POINT SCORING GAMES lakayla Epps O-POINT SCORING GAMES lakayla Epps OUBLE-FIGURE SCORING GAMES ennifer O'Neill lakayla Epps innae Harper lexis Jennings	Opponent RUNS OF 10-0 OR BETTER UK Opponent LARGEST HALFTIME LEAD +19, 45-24 vs. Morehead St. (1 LARGEST HALFTIME LEAD (\$ +12, 37-25 vs. Auburn 1/8/15 LARGEST HALFTIME DEFICI -23, 49-26 at Duke (12/21/14) LARGEST HALFTIME DEFICI -12, 36-28, at Alabama (1/2/15) LARGEST UK LEAD +40, 111-71 vs. Appalachian Stat Half (11/14/14) LARGEST UK WIN +37, 111-74 vs. Appalachian St LARGEST UK WIN (SEC) +21 vs. Auburn 1/8/15 LARGEST UK DEFICIT	18 14 3 1/19/14) SEC) T (SEC) te, 0:54 2nd t. (11/14/14)	MOST CONSECUTIV +18 at Alabama (1/2/1 MOST CONSECUTIV +18 at Alabama (1/2/1 MOST CONSECUTIV -12 at Duke (12/21/14 MOST CONSECUTIV -28 at LSU 1/8/15 LARGEST LEAD IN 1 +25, vs. Morehead St., (4 LARGEST DEFICIT II -24, 49-25 (00:47, 1st H), LARGEST LEAD IN 2	E POINTS (: 5) E OPP. POIN OPP. POIN ST HALF 15-20, 1:46) (1:46) (1:46) N 1ST HALF at Duke, 12/2:20D HALF	2-5 1-2 50-74 Colored	14, 40-26 vs. Ba ARGEST 1ST H 8 at Alabama ARGEST 2ND H 10 at Alabama ONGEST WII 6 games (11/28 ONGEST SE 9 games (1/2/1 ONGEST LO 1 game (11/27/1/18/15), 1/29/1/18/15)	Nor, 18:31, (17 HALF DEFICIT (1/2/15) HALF DEFICIT (1/2/15) NNING STRI 8-14-12/21/14 C WINNING 5-1/11/15, 2/ SING STRE /14, 12/21/14 15) MORIAL COL					
ORCED FIVE-SECOND CALLS entucky Opponents 0-SECOND BACKCOURT VIOLATION entucky Opponent HOT CLOCK VIOLATIONS FORCED entucky Opponents 0-POINT SCORING GAMES flakayla Epps ennifer O'Neill lexis Jennings innae Harper 0-POINT SCORING GAMES flakayla Epps flakayla Epps 0-POINT SCORING GAMES flakayla Epps 0-POINT SCORING GAMES flakayla Epps	Opponent RUNS OF 10-0 OR BETTER UK Opponent LARGEST HALFTIME LEAD +19, 45-24 vs. Morehead St. (1 LARGEST HALFTIME LEAD (\$ +12, 37-25 vs. Auburn 1/8/15 LARGEST HALFTIME DEFICIT -23, 49-26 at Duke (12/21/14) LARGEST HALFTIME DEFICIT -12, 36-28, at Alabama (1/2/15) LARGEST UK LEAD +40, 111-71 vs. Appalachian Statt Half (11/14/14) LARGEST UK WIN +37, 111-74 vs. Appalachian Statt Half (11/14/14) LARGEST UK WIN (SEC) +21 vs. Auburn 1/8/15 LARGEST UK DEFICIT -24, 49-25 (00:47, 1st H), at Duke, (18)	18 14 3 1/19/14) SEC) T (SEC) te, 0:54 2nd t. (11/14/14)	MOST CONSECUTIV +18 at Alabama (1/2/1 MOST CONSECUTIV +18 at Alabama (1/2/1 MOST CONSECUTIV -12 at Duke (12/21/14 MOST CONSECUTIVE -8 at LSU 1/8/15 LARGEST LEAD IN 1 +25, vs. Morehead St., (4 LARGEST DEFICIT II -24, 49-25 (00:47, 1st H), LARGEST LEAD IN 2 +40, 111-71 vs. Appala	E POINTS (: 5) E OPP. POIN OPP. POIN ST HALF 15-20, 1:46) (1:46) (1:46) N 1ST HALF at Duke, 12/2:20D HALF	2-5 1-2 50-74 Colored	14, 40-26 vs. Ba ARGEST 1ST H 8 at Alabama ARGEST 2ND H 10 at Alabama ONGEST WII 6 games (11/28 ONGEST SE 2 games (1/2/1 ONGEST LO 1 game (11/27) //18/15), 1/29/ ARGEST MEN	Nor, 18:31, (17 HALF DEFICIT (1/2/15) HALF DEFICIT (1/2/15) NNING STRI 8-14-12/21/14 C WINNING 5-1/11/15, 2/ SING STRE /14, 12/21/14 15) MORIAL COL					
CORCED FIVE-SECOND CALLS (entucky) Opponents O-SECOND BACKCOURT VIOLATION (entucky) Opponent SHOT CLOCK VIOLATIONS FORCED (entucky) Opponents O-POINT SCORING GAMES Makayla Epps ennifer O'Neill (lexis Jennings innae Harper O-POINT SCORING GAMES Makayla Epps OOUBLE-FIGURE SCORING GAMES ennifer O'Neill Makayla Epps Ininae Harper Jexis Jennings Ininae Harper Jexis Jennings Ininae Thompson Bria Goss	Opponent RUNS OF 10-0 OR BETTER UK Opponent LARGEST HALFTIME LEAD +19, 45-24 vs. Morehead St. (1 LARGEST HALFTIME LEAD (\$ +12, 37-25 vs. Auburn 1/8/15 LARGEST HALFTIME DEFICIT -23, 49-26 at Duke (12/21/14) LARGEST HALFTIME DEFICIT -12, 36-28, at Alabama (1/2/15) LARGEST UK LEAD +40, 111-71 vs. Appalachian Statt Half (11/14/14) LARGEST UK WIN +37, 111-74 vs. Appalachian Statt Half (11/14/14) LARGEST UK WIN (SEC) +21 vs. Auburn 1/8/15 LARGEST UK DEFICIT -24, 49-25 (00:47, 1st H), at Duke, (18) LARGEST UK DEFICIT (SEC)	18 14 3 1/19/14) SEC) T (SEC) te, 0:54 2nd t. (11/14/14)	MOST CONSECUTIV +18 at Alabama (1/2/1 MOST CONSECUTIV +18 at Alabama (1/2/1 MOST CONSECUTIV -12 at Duke (12/21/14 MOST CONSECUTIVE -8 at LSU 1/8/15 LARGEST LEAD IN 1 +25, vs. Morehead St., (4 LARGEST DEFICIT II -24, 49-25 (00:47, 1st H), LARGEST LEAD IN 2 +40, 111-71 vs. Appala (11/14/14)	E POINTS (5) E POINTS (5) E OPP. POINTS E OPP. POINTS ST HALF 5-20, 1:46) (1:40) N 1ST HALF at Duke, 12/2:20 END HALF chian State, 0	2-5 1-2 50-74 SEC) L SEC) L SEC) 1719/14) 1714 1714	14, 40-26 vs. Ba ARGEST 1ST I- 8 at Alabama ARGEST 2ND I- 10 at Alabama ONGEST WII 6 games (11/28 ONGEST SE: 8 games (11/27) I-ONGEST LO I game (11/27) I/18/15), 1/29/ ARGEST MEN I/407 vs. Tenn	Nor, 18:31, (17 HALF DEFICIT (1/2/15) HALF DEFICIT (1/2/15) NNING STRI (8-14-12/21/14 C WINNING (5-1/11/15, 2/ SING STRE (1/14, 12/21/14 15) WORIAL COL	.400 .500 .675 CIT IN WIN I/17/14) IN SEC WIN EAK 4) STREAK 1/15-present) AK I, 1/11/15,				
FORCED FIVE-SECOND CALLS Kentucky Deponents 10-SECOND BACKCOURT VIOLATION Kentucky Deponent SHOT CLOCK VIOLATIONS FORCED Kentucky Deponents 20-POINT SCORING GAMES Makayla Epps Jennifer O'Neill Alexis Jennings Linnae Harper 80-POINT SCORING GAMES Makayla Epps JO-POINT SCORING GAMES Makayla Epps JO-POINT SCORING GAMES Makayla Epps JO-POINT SCORING GAMES Makayla Epps JO-POINT SCORING GAMES Makayla Epps JO-POINT SCORING GAMES Makayla Epps JO-POINT SCORING GAMES Makayla Epps JO-POINT GRAPPER Makayla Epps Makayla Epps JO-POINT GRAPPER MAKAYLA EPPS MAKAYLA EPP	Opponent RUNS OF 10-0 OR BETTER UK Opponent LARGEST HALFTIME LEAD +19, 45-24 vs. Morehead St. (1 LARGEST HALFTIME LEAD (\$ +12, 37-25 vs. Auburn 1/8/15 LARGEST HALFTIME DEFICIT -23, 49-26 at Duke (12/21/14) LARGEST HALFTIME DEFICIT -12, 36-28, at Alabama (1/2/15) LARGEST UK LEAD +40, 111-71 vs. Appalachian Statt Half (11/14/14) LARGEST UK WIN +37, 111-74 vs. Appalachian Statt Half (11/14/14) LARGEST UK WIN (SEC) +21 vs. Auburn 1/8/15 LARGEST UK DEFICIT -24, 49-25 (00:47, 1st H), at Duke, (18)	18 14 3 1/19/14) SEC) T (SEC) te, 0:54 2nd t. (11/14/14)	MOST CONSECUTIV +18 at Alabama (1/2/1 MOST CONSECUTIV +18 at Alabama (1/2/1 MOST CONSECUTIV -12 at Duke (12/21/14 MOST CONSECUTIVE -8 at LSU 1/8/15 LARGEST LEAD IN 1 +25, vs. Morehead St., (4 LARGEST DEFICIT II -24, 49-25 (00:47, 1st H), LARGEST LEAD IN 2 +40, 111-71 vs. Appala	E POINTS (5) E POINTS (5) E OPP. POIN E OPP. POIN ST HALF 5-20, 1:46) (1:40) N 1ST HALF at Duke, 12/2:20 N 2ND HALF chian State, 0	2-5 1-2 50-74 SEC) L SEC) ITS (SEC) L IT/19/14) IT/19/14 IT/14	14, 40-26 vs. Ba ARGEST 1ST H 8 at Alabama ARGEST 2ND H 10 at Alabama ONGEST WII 6 games (11/28 ONGEST SE 2 games (1/2/1 ONGEST LO 1 game (11/27) //18/15), 1/29/ ARGEST MEN	Nor, 18:31, (17 HALF DEFICIT (1/2/15) HALF DEFICIT (1/2/15) NNING STRI (8-14-12/21/1 C WINNING (5-1/11/15, 2/ SING STRE (1/4, 12/21/14 (15) WORIAL COL Tessee (129/7 ME CROWD	.400 .500 .675 CIT IN WIN 1/17/14) IN SEC WIN EAK 4) STREAK 11/15-present) AK I, 1/11/15, LISEUM CROW				

LARGEST LEAD IN LOSS

LARGEST 1ST HALF DEFICIT IN WIN

-12 vs. Baylor, 3:28 1st H (11/17/14)

+8 vs. Illinois (11/27/14)

LARGEST UK LOSS -21, at Duke, (12/21/14)

LARGEST UK LOSS (SEC) -8 at South Carolina 1/11/15

4

DOUBLE-FIGURE REBOUND GAMES

Azia Bishop Linnae Harper

Jelleah Sidney

Makayla Epps

LARGEST ROAD CROWD

17,156 at South Carolia (1/11/15)

LARGEST NEUTRAL CROWD

2,347 vs. USF 11/29/14

Jennifer O'Neill • 5-6 • Point Guard • RS-Senior

Bronx, N.Y. (Saint Michael Academy)



2014-15 (Senior)

- Ranks second on the team and sixth in the SEC in scoring with 14.6 points per game.
- Did not play against Tennessee State due to a strained patella tendon ... Has come off the bench in the last 11 games.
- · Has scored in double figures in 19 of 23 games this season, including 10 of the last 12 and five of the last six.
- Has 11 20-point career games, including four this season.
 Has drawn a team-high 17 charges this season, including three against Florida.
- With a team-high 22 against Baylor, became the 30th member of UK's 1,000-point club ... Currently ranks No. 16 on UK's all-time scoring list with 1,311 points ... Needs 28 more to move to tie Belitta Croley at No. 15 (1985-88, 1,339).
- Has made 28 of her last 32 free throws, hitting all seven attempts under the three-minute mark in games decided by six points or less.
- Ranks second on UK's career list for 3-point field goals made with $184 \dots$ Needs 87 more to tie Sara Potts as the all-time 3-point leader (271, 2001-05).
- Swiped a career-high tying five steals in the double OT win over Mississippi State.
- Made a career-high tying five 3-pointers against Auburn (1/8/15).
- Named to the 2014 Paradise Jam All-Tournament Team with 15.3 points per game.
- Has led UK in scoring in eight games this season.
- Named to the Naismith Watch List.
- Tied her season high with 22 points on 8-of-14 shooting vs. MTSU (12/12/14).
- Led Kentucky in scoring (18.7 ppg) and 3-point field goals made (56) and was second on the team in field goals made (138) and assists (2.8 apg) in 24.0 minutes per game last season.
- Named to the preseason All-SEC First Team by the league's coaches.
- UK's first McDonald's All-American and is one of seven high school All-Americans on the team.
- Played for the Puerto Rican National Team in May of 2012. O'Neill's mother, Maritza Robles, is full Puerto Rican and her maternal grandmother is a former native of Rio Piedras, Puerto Rico which qualified O'Neill to be eligible for its National Team.
- Has finished her core requirements for a bachelor's degree in kinseology and is currently working on a second degree ... Will graduate in May.

Opponent	Min	FG-A	3PT-A	FT-A	O-D-T	PF	Α	то	BS	ST	PTS
APPALACHIAN STATE*	31	6-12	3-5	5-11	2-6-8	3	5	2	0	4	20
BAYLOR*	33	6-19	1-11	9-11	1-2-3	3	2	1	0	1	22
MOREHEAD STATE*	23	6-14	1-5	1-4	2-4-6	2	2	1	0	1	14
at Central Michigan*	27	7-21	5-15	0-0	2-0-2	3	2	5	0	1	19
vs. Illinois*	27	5-11	0-3	7-8	0-2-2	5	2	2	0	0	17
vs. Oklahoma*	20	2-10	2-5	6-8	1-1-2	5	0	1	0	1	12
vs. South Florida*	28	7-17	0-0	3-3	0-1-1	2	1	2	0	0	17
NORTHERN KENTUCKY*	15	1-4	0-0	0-0	0-0-0	4	0	3	0	3	2
at Louisville*	37	6-16	0-1	5-10	1-4-5	4	1	3	1	1	17
MIDDLE TENNESSEE STATE*	33	8-14	2-4	4-4	1-3-4	1	1	6	0	2	22
BELMONT*	26	1-7	1-6	0-0	0-1-1	3	2	2	0	0	3
at Duke*	36	5-21	2-12	5-8	0-1-1	1	3	2	0	4	17
TENNESSEE STATE				Did	not play (Inju	ıry)					
at Alabama	38	4-8	2-6	2-4	0-3-3	2	1	1	0	0	12
OLE MISS	33	3-10	2-4	5-7	2-2-4	1	3	3	1	3	13
AUBURN	27	5-14	5-11	2-4	0-1-1	3	4	2	0	3	17
at South Carolina	35	5-14	1-4	2-2	1-2-3	2	2	1	1	2	13
FLORIDA	22	2-11	2-7	1-2	0-1-1	3	2	4	0	0	7
at LSU	32	4-13	3-5	8-11	1-3-4	5	3	3	0	1	19
at Missouri	30	6-12	1-1	6-6	0-2-2	4	2	2	0	1	19
TENNESSEE	32	4-15	2-6	2-2	1-2-3	2	5	6	0	1	12
GEORGIA	29	6-8	3-4	6-7	1-5-6	3	4	2	0	0	21
at Vanderbilt	28	3-16	1-5	5-5	1-4-5	3	5	4	0	1	12
MISSISSIPPI STATE	40	3-14	2-8	1-2	0-4-4	2	3	3	1	5	9
at Tennessee											
TEXAS A&M											
at Ole Miss											
at Arkaneae											

at Arkansas

SOUTH CAROLINA

201	14-15	Seas	on H	lig	h

Points:	22, twice, last vs. MTSU 12/12/14
FGM:	8 vs. MTSU 12/12/14
FGA:	21, twice, last vs. Duke 12/21/14
FTM:	9 vs. Baylor 11/17/14
FTA:	11, twice, last vs. Baylor 11/17/14
3FGM:	5, twice, last vs. Auburn 1/8/15
3FGA:	15 vs. Central Michigan 11/22/14
O-Rebounds:	2, six times, last vs. Ole Miss 1/4/15
D-Rebounds:	6 vs. Appalachian State 11/14/14
Total Rebounds:	8 vs. Appalachian State 11/14/14
Assists:	5, three times, last vs. Vanderbilt 2/8/15
Blocks:	1, twice, last at South Carolina 1/11/15
Steals:	5 vs. Mississippi State 2/12/15
Minutes:	40 vs. Mississippi State 2/12/15

	Career Highs
Points:	43 vs. Baylor 12/6/13
FGM:	14 vs. Baylor 12/6/13
FGA:	31 vs. Baylor 12/6/13
FTM:	13 vs. Baylor 12/6/13
FTA:	19 vs. Baylor 12/6/13
3FGM:	5, five times, last vs. Auburn 1/8/15
3FGA:	15 vs. Central Michigan 11/22/14
O-Rebounds:	4 vs. Arkansas-Pine Bluff 12/21/10
D-Rebounds:	6, twice, last vs. Appalachian State 11/14/14
Total Rebounds:	8, twice. last vs. Appalachian State 11/14/14
Assists:	8 vs. Texas A&M 1/10/13
Blocks:	1, seven times, last at South Carolina 1/11/15
Steals:	5, twice, last vs. Mississippi State 2/12/15
Minutes:	46 vs. Baylor 12/6/13

2014-15 Honors

Preseason All-SEC First Team (Coaches) Paradise Jam All-Tournament Team Nasmith Watch List

	Ŀ	xtra	5	
Scored 10+ Scored 15+ Scored 20+ Made 3+ 3F Had 5+ Ass Had 3+ Ste: Led UK in S Led UK in S	Points Points G ists als coring assists	13-14 20 11 6 8 7 3 10 16	14-15 19 12 4 6 3 5 11 6	Career 66 34 11 25 17 15 27 41



	Jennifer O'Neill's Career Stats															
Year	GP-GS	MIN	FG-FGA	PCT	3FG-FGA	PCT	FT-FTA	PCT	OFF-DEF	TOT-AVG	PF-FO	Α	TO	BLK	ST	PTS-AVG
2010-11	30-3	373-12.4	49-146	.336	21-58	.362	34-46	.739	12-27	39-1.3	42-1	26	41	1	14	153-5.1
2011-12)						OUT	WITH INJ	IURY							
2012-13	35-32	871-24.9	132-335	.394	67-188	.356	50-70	.714	13-69	82-2.3	78-1	99	103	2	47	381-10.9
2013-14	35-3	840-24.0	138-358	.385	55-151	.364	110-157	.701	21-63	84-2.4	66-1	99	79	2	35	441-12.6
2014-15	23-12	682-29.7	105-301	.349	41-128	.320	85-119	.714	17-54	71-3.1	66-3	55	61	4	35	336-14.6
TOTAL	123-50	2766-22.5	424-1140	.372	184-525	.350	279-392	.712	63-213	276-2.2	252-6	279	284	9	131	1311-10.7

^{*} Started game



Ivana Jakubcova • 6-6 • Center • Junior

Bratislava, Slovakia [Murray State College]



2014-15 (Junior)

- Out indefinitely with a right fibular stress fracture
 Possesses great size and speed and has the ability to make outside shots
 Transferred to Kentucky after two seasons at Murray State College in Tishomingo, Okla.
 UK's first player from Slovakia and first international player since Melissa Langelier of Quebec, Canada in 2000
 At 6-foot-6, she is the tallest Wildcat since 6-7 Anna Cole in 2010
 Will have two years of eligibility remaining.
 Ranked as the No. 20 overall junior college player, including fourth-ranked post player
 Played on Slovakia's U16 National Team in 2010

2014-15 Season Highs
Points: -
FGM:
FGA: -
FTM: -
FTA: -
3FGM: -
3FGA:
O-Rebounds:
D-Rebounds: -
Total Rebounds:
Assists: -
Blocks: -
Steals: -
Minutes: -

Jakubcova's 2014-15 Game-by-Game Statistics											
Opponent	Min	FG-A	3PT-A	FT-A	O-D-T	PF	Α	то	BS	ST	PTS
APPALACHIAN STATE					Did r	not play (Injur	y)				
BAYLOR					Did r	not play (Injur	y)				
MOREHEAD STATE					Did r	ot play (Injur	/)				
at Central Michigan					Did r	ot play (Injur	/)				
vs. Illinois					Did r	ot play (Injur	/)				
vs. Oklahoma					Did r	ot play (Injur	/)				
vs. South Florida					Did r	ot play (Injur	/)				
NORTHERN KENTUCKY					Did r	ot play (Injur	/)				
at Louisville					Did r	ot play (Injur	/)				
MIDDLE TENNESSEE STATE					Did r	ot play (Injur	/)				
BELMONT					Did r	ot play (Injur	/)				
at Duke					Did r	ot play (Injur	/)				
TENNESSEE STATE					Did r	ot play (Injur	/)				
at Alabama					Did r	ot play (Injur	/)				
OLE MISS					Did r	ot play (Injur	/)				
AUBURN					Did r	ot play (Injur	/)				
at South Carolina					Did r	ot play (Injur	/)				
FLORIDA					Did r	ot play (Injur	/)				
at LSU					Did r	ot play (Injur	/)				
at Missouri					Did r	ot play (Injur	/)				
TENNESSEE					Did r	ot play (Injur	/)				
GEORGIA					Did r	ot play (Injur	/)				
at Vanderbilt					Did r	ot play (Injur	/)				
MISSISSIPPI STATE					Did r	ot play (Injur	/)				
at Tennessee											
TEXAS A&M											
at Ole Miss											
at Arkansas											
SOUTH CAROLINA											

Career Highs	
Points:	-
FGM:	
FGA:	-
FTM:	
FTA:	
3FGM:	-
3FGA:	
O-Rebounds:	
D-Rebounds:	-
Total Rebounds:	_
Assists:	-
Blocks:	-
Steals:	
Minutes:	-

Extras								
Scored 10+ Points Scored 15+ Points Scored 20+ Points Made 3+ 3FG Double-figure Rebounds 5+ Assists 3+ Steals Led UK in Scoring Led UK in Assists Led UK in Steals	14-15 n/a n/a n/a n/a n/a n/a n/a n/a	Career						

	Ivana Jakubcova's Career Stats															
Year	GP-GS	MIN	FG-FGA	PCT	3FG-FGA	PCT	FT-FTA	PCT	OFF-DEF	TOT-AVG	PF-FO	Α	TO	BLK	ST	PTS-AVG
2014-1	5 0-0	0	0-0	.000	0-0	.000	0-0	.000	0-0	0-0.0	0-0	0	0	0	0	0-0.00
TOTAL	0-0	0	0-0	.000	0-0	.000	0-0	.000	0-0	0-0.0	0-0	0	0	0	0	0-0.00

Janee Thompson • 5-7 • Point Guard • Junior

CHICAGO, ILL. (WHITNEY YOUNG HS)



2014-15 (Junior)

- Suffered a dislocated ankle and broken fibula against South Carolina and will miss the rest of the season.
- Averaged 10.1 points (fourth on the team and 27th in the SEC) at time of injury.
- Started in 50 of 86 career games, including a team-high 31 consecutive before her injury.
- Dished out a team-leading 58 assists.
- Recorded 3+ steals in three of the last five games.
- Played 35+ minutes in the four of the last four games since Bria Goss' injury.

 Had a career-high 10 assists to go along with 12 points in the SEC opener at Alabama, marking UK's first points/assists double-double since Carly Ormerod vs. Ball State on March 19, 2007 ... Scored all 12 points in the second half.
- SEC Player of the Week (1/5/15) after averaging 14.5 points and a team-high 6.5 assists in helping UK begin SEC play at 2-0 for the first time since 2012-13 ... Combined for 27 of her 29 points all

- in the decisive second halves at Alabama and vs. Ole Miss.

 SEC Player of the Week (12/8/14) after scoring a season-high 19 points, including 8-of-10 from the free throw line, and a clutch 3-pointer late in the second half in the win at No. 7 Louisville.

 Hit 50-of-64 from the free-throw line and ranks fourth in the SEC and leads the team with a .781 percent clip.
- Averaged 10.3 points per game in the Paradise Jam (third on the team). One of seven high school All-Americans on the squad.
- Teammates with Linnae Harper at Whitney Young High School in Chicago.

Thompson's 2014-15 Game-by-Game Statistics											
Opponent	Min	FG-A	3PT-A	FT-A	O-D-T	PF	Α	то	BS	ST	PTS
APPALACHIAN STATE*	25	4-5	1-2	1-2	1-4-5	1	4	4	0	3	10
BAYLOR*	30	3-6	1-1	2-2	1-5-6	3	2	4	0	1	9
MOREHEAD STATE*	28	5-12	1-5	4-4	0-0-0	2	3	0	0	0	15
at Central Michigan*	25	1-6	1-3	0-0	1-1-2	3	4	2	0	2	4
vs. Illinois*	34	2-9	0-2	1-2	1-1-2	5	2	6	1	1	5
vs. Oklahoma*	38	3-14	1-5	4-5	0-0-0	3	0	3	0	0	11
vs. South Florida*	32	4-7	0-0	7-10	0-2-2	3	1	0	0	0	15
NORTHERN KENTUCKY*	33	2-8	0-2	2-2	0-3-3	1	4	5	0	5	8
at Louisville*	33	5-10	1-1	8-10	2-3-5	2	0	6	0	4	19
MIDDLE TENNESSEE STATE*	24	4-10	0-0	1-1	0-0-0	5	3	5	0	1	9
BELMONT*	29	5-12	1-2	1-1	0-2-2	1	4	3	0	1	12
at Duke*	17	2-4	0-0	2-4	1-3-4	5	0	3	0	0	6
TENNESSEE STATE*	35	2-7	0-2	4-4	1-6-7	0	5	5	0	7	8
at Alabama*	36	5-15	2-4	0-0	0-1-1	2	10	2	0	1	12
OLE MISS*	36	4-11	0-1	9-11	1-2-3	2	3	4	0	2	17
AUBURN*	36	1-4	0-1	1-2	0-5-5	1	4	4	0	0	3
at South Carolina*	31	3-9	0-0	3-4	0-5-5	1	3	2	2	1	9

^{*} Started game

2014-15 Season Highs

Points:	19 vs. Louisville 12/7/14
FGM:	5, three times, last vs. Belmont 12/14/14
FGA:	15 at Alabama 1/2/15
FTM:	9 vs. Ole Miss 1/4/15
FTA:	11 vs. Ole Miss 1/4/15
3FGM:	1, six times, last vs. Belmont 12/14/14
3FGA:	5, twice, last vs. Oklahoma 11/28/14
O-Rebounds:	2 vs. Louisville 12/7/14
D-Rebounds:	6 vs. Tennessee State 12/28/14
Total Rebounds:	7 vs. Tennessee State 12/28/14
Assists:	10 at Alabama 1/2/15
Blocks:	2 at South Carolina 1/11/15
Steals:	7 vs. Tennessee State 12/28/14
Minutes:	38 vs. Oklahoma 11/28/14

				-
Ca	re	r	<i>i I</i>	115

Points:	20 vs. Baylor 12/6/13
FGM:	7 vs. Baylor 12/6/13
FGA:	16 vs. Baylor 12/6/13
FTM:	9 vs. Ole Miss 1/4/15
FTA:	11 vs. Ole Miss 1/4/15
3FGM:	3 vs. Miami (Ohio) 11/28/12
3FGA:	5, THREE TIMES, LAST VS. MOREHEAD STATE 11/19/14
O-REBOUNDS:	3 vs. Florida 3/7/14
D-Rebounds:	6 vs. Tennessee State 12/28/14
TOTAL REBOUND	os: 7, TWICE, LAST VS. TENNESSEE STATE 12/28/14
Assists:	10 at Alabama 1/2/15
Blocks:	2 at South Carolina 1/11/15
Steals:	7 vs. Tennessee State 12/28/14
Minutes:	38 vs. Oklahoma 11/28/14

Extras

Scored 10+ Points Scored 15+ Points Scored 20+ Points Made 3+ 3FG 3+ Assists 2+ Steals Led UK in Scoring	13-14 19 5 1 0 18 12 3	14-15 8 4 - - 8 5	Career 34 9 1 1 21 6	
Led UK in Scoring Led UK in Assists	3 17	3 5	6 25	
Led UK in Steals	0	4	13	

2014-15 Honors

SEC Player of the Week (12/8/14) SEC Player of the Week (1/5/15)



					J	anee	: Thom	pson	's Caree	er Stats						
Year	GP-GS	MIN	FG-FGA	PCT	3FG-FGA	PCT	FT-FTA	PCT	OFF-DEF	TOT/AVG	PF-FO	Α	TO	BLK	ST	PTS/AVG
2012-1	3 34-0	365-10.7	47-136	.346	12-40	.300	30-42	.714	9-24	33-1.0	46-2	31	38	1	21	136-4.0
2013-1	4 35-33	715-20.4	107-270	.396	15-58	.259	71-108	.657	22-51	73-2.1	84-1	107	105	1	39	300-8.6
2014-1	5 17-17	522-30.7	56-149	.376	9-31	.290	50-64	.781	8-40	48-2.8	40-2	52	58	3	29	171-10.1
TOTAL	86-50	1602-18.6	210-555	.378	36-129	.279	151-214	.706	39-115	154-1.8	170-5	190	201	5	89	607-7.1



Kyvin Goodin-Rogers • 6-1 • Forward • Freshman

LEBANON, KY. [MARION COUNTY HS]



2014-15 (Sophomore)

- Averaging 4.6 points (eighth on the team) and 3.6 rebounds per game (sixth on the team).
- · Missed her freshman season due to a pulmonary embolism.
- Has made a 3-pointer in four of the last nine SEC games.
- Started the first 15 games of the season before coming off the bench for the first time vs. Auburn (1/8/15).
- Has made 16 3-pointers, third most on the team behind Jennifer O'Neill and Makayla Epps.
- Scored a career-high 19 points in just 16 minutes vs. Northern Kentucky (12/3/14), including 16
- points in 10 minutes of the first half.
- Played a career-high 25 minutes against Tennessee State (12/28/14).
- Earned first career start vs. Appalachian State (11/14/14) and scored 11 points in her collegiate debut which ties for the 10th-most points in a Wildcat debut.
- Scored UK's first six points on back-to-back 3s to open the season, as part of career-opening performance which included 11 points and six rebounds vs. Appalachian State.

Goodin-Roger's 2014-15 Game-by-Game Statistics

- Led Marion Co. to a perfect 39-0 record as a senior and first state tournament title in eight appearances.
- Averaged 12.1 points, 7.8 rebounds, 3.1 steals and 2.4 blocks per game as a high school senior.
- Ranked as the nation's 59th-best player by Blue Star Basketball out of high school.
- High school teammates with Makayla Epps at Marion County.
- Daughter of former Louisville Cardinals star Tick Rogers who was Kentucky's Mr. Basketball at Hart County in 1992.
- Finalist for the 2013 Kentucky Miss Basketball Award.

Opponent	Min	FG-A	3PT-A	FT-A	O-D-T	PF	Α	TO	BS	ST	PTS
APPALACHIAN STATE*	17	2-5	2-4	5-6	1-5-6	4	1	1	4	0	11
BAYLOR*	24	1-4	1-4	4-6	1-4-5	4	0	3	1	1	7
MOREHEAD STATE*	17	2-8	1-3	0-0	6-3-9	5	0	1	0	1	5
at Central Michigan*	23	2-9	1-4	3-4	2-5-7	1	0	1	0	1	8
vs. Illinois*	22	2-5	0-0	4-6	3-3-6	2	0	1	1	0	8
vs. Oklahoma*	3	0-1	0-1	1-2	1-1-2	2	0	0	1	0	1
vs. South Florida*	21	0-1	0-0	0-0	0-8-8	4	1	4	0	0	0
NORTHERN KENTUCKY	16	7-12	2-2	3-4	4-0-4	3	0	2	1	3	19
at Louisville*	20	1-4	0-2	4-4	0-5-0	5	1	2	0	2	6
MIDDLE TENNESSEE STATE*	11	1-2	1-1	1-2	2-2-4	1	0	1	0	1	4
BELMONT*	10	3-4	2-3	0-2	1-0-1	3	0	0	0	0	8
at Duke*	13	0-8	0-4	3-4	4-2-6	3	0	0	0	0	3
TENNESSEE STATE*	25	4-14	0-5	0-0	3-3-6	1	0	2	0	2	8
at Alabama*	11	2-6	2-2	0-0	0-1-1	2	0	0	1	0	6
OLE MISS*	7	0-2	0-1	0-0	0-1-1	0	0	0	0	0	0
AUBURN	14	1-3	1-2	2-3	0-2-2	2	0	0	0	1	5
at South Carolina	17	1-5	1-2	0-0	1-0-1	3	0	1	0	2	3
FLORIDA	10	0-2	0-1	0-1	2-1-3	1	0	1	0	0	0
at LSU	11	1-2	1-1	0-0	1-2-3	2	0	1	0	2	3
at Missouri	3	1-2	1-1	0-0	0-0-0	1	0	0	0	0	3
TENNESSEE	10	0-1	0-1	0-0	0-3-3	2	0	0	0	1	0
GEORGIA	16	0-5	0-4	3-4	1-2-3	1	0	0	0	1	3
at Vanderbilt	3	0-1	0-1	0-0	0-0-0	0	0	2	0	0	0
MISSISSIPPI STATE	3	0-0	0-0	0-0	0-0-0	1	0	0	0	0	0
at Tennessee											
TEXAS A&M											
at Ole Miss											
at Arkansas											
SOUTH CAROLINA											
* Started game											

* Started game

2014-15 Season Highs

FGM: 7 vs. NKU 1: FGA: 14 vs. Tennessee State 12: FTM: 5 vs. Appalachian State 11. FTA: 6, three times, last vs. Illinois 11. 3FGM: 2, four times, last at Alabama 3FGA: 4, three times, last vs. Duke 12. O-Rebounds: 6 vs. Morehead State 11.	2/3/14
FTM: 5 vs. Appalachian State 11. FTA: 6, three times, last vs. Illinois 11. 3FGM: 2, four times, last at Alabama 3FGA: 4, three times, last vs. Duke 12.	2/3/14
FTA: 6, three times, last vs. Illinois 11, 3FGM: 2, four times, last at Alabama 3FGA: 4, three times, last vs. Duke 12	/28/14
3FGM: 2, four times, last at Alabama 3FGA: 4, three times, last vs. Duke 12	/14/14
3FGA: 4, three times, last vs. Duke 12	/27/14
	1/2/15
O-Rebounds: 6 vs. Morehead State 11	/21/14
	/19/14
D-Rebounds: 8 vs. USF 11	/29/14
Total Rebounds: 9 vs. Morehead State 11	/19/14
Assists: 1, three times, last vs. Louisville 1:	2/7/14
Blocks: 4 vs. Appalachian State 11	/14/14
Steals: 3 vs. NKU 1:	2/3/14
Minutes: 25 vs. Tennessee State 12	/28/14

Cā	areer Highs
Points:	19 vs. NKU 12/3/14
FGM:	7 vs. NKU 12/3/14
FGA:	14 vs. Tennessee State 12/28/14
FTM:	5 vs. Appalachian State 11/14/14
FTA:	6, three times, last vs. Illinois 11/27/14
3FGM:	2, four times, last at Alabama 1/2/15
3FGA:	4, three times, last vs. Duke 12/21/14
O-Rebounds:	6 vs. Morehead State 11/19/14
D-Rebounds:	8 vs. USF 11/29/14
Total Rebounds:	9 vs. Morehead State 11/19/14
Assists:	1, three times, last vs. Louisville 12/7/14
Blocks:	4 vs. Appalachian State 11/14/14
Steals:	3 vs. NKU 12/3/14
Minutes:	25 vs. Tennessee State 12/28/14

E	xtra	5	
Scored 10+ Points Scored 15+ Points Scored 20+ Points Made 3+ 3FG Double-figure Rebounds 5+ Assists 3+ Steals Led UK in Scoring Led UK in Assists Led UK in Steals Led UK in Blocks	14-15 2 1 n/a n/a n/a 1 1 1 n/a 1	Career 2 1 1 1 1 1 1	

	Kyvin Goodin-Rogers' Career Stats															
Year	GP-GS	MIN	FG-FGA	PCT	3FG-FGA	PCT	FT-FTA	PCT	OFF-DEF	TOT-AVG	PF-FO	Α	TO	BLK	ST	PTS-AVG
2013-1	4					DNP	(Pulmonary	Embolism	1)							
2014-1	5 24-15	327-13.6	31-106	.292	16-49	.327	33-48	.688	33-53	86-3.6	50-1	3	22	9	18	111-4.6
TOTAL	L 24-15	327-13.6	31-106	.292	16-49	.327	33-48	.688	33-53	86-3.6	50-1	3	22	9	18	111-4.6



Jelléah Sidney • 6-2 • Forward/Center • Senior

QUEENS VILLAGE, N.Y. (CHIPOLA JC)



2014-15 (Senior)

- Returned to action vs. Florida after missing 13 games with soreness in both knees.
- Had a career-high 13 rebounds in double overtime win vs. No. 13 Mississippi State in a new career high 27 minutes on the floor.
- Over the last four games has totaled 32 rebounds in 77 minutes of play, an outstanding ratio.
- Earned a starting spots in the last five SEC games.
- Led UK in rebounding with seven at Vanderbilt ... Also had four points, an assist and a steal.
- Started first game of the season and third of career vs. Mizzou (1/25/15), playing a season-high
- Had a team- and career-high tying nine rebounds vs. No. 6 Tennessee (1/29/15) ... Also set a new season best with seven points in just 13 minutes of playing time.
- Tied for second on the team in steals with 41 despite averaging just 10.6 minutes per game in 2013-14.
- Third on the team in blocks with 25 in 2013-14.
- Majoring in social work and is set to graduate in May.

 Transferred to Kentucky after one season at Chipola Junior College, where she led the team in scoring (11.8 ppg) and was second on the squad in rebounds (8.3 rpg) and steals (2.0 spg).

		Sidne	ey's 201	4-15 0	Same-by-	Game S	Statisti	cs						
Opponent Min FG-A 3PT-A FT-A O-D-T PF A TO BS ST PTS ADPRAIGNEDIAN STATE 4 1.3 0.0 0.0 0.0 3 1 1 0 0 2														
APPALACHIAN STATE	4	1-3	0-0	0-0	0-0-0	3	1	1	0	0	2			
BAYLOR	3	0-0	0-0	0-0	1-0-1	1	0	2	0	1	0			
MOREHEAD STATE	11	2-3	0-1	1-2	3-1-4	1	1	2	1	2	5			
at Central Michigan	2	0-1	0-0	0-0	0-1-1	0	0	0	0	0	1			
vs. Illinois				Did	l not play (Inju	ry)								
vs. Oklahoma Did not play (Injury)														
vs. South Florida Did not play (Injury)														
NORTHERN KENTUCKY				Dio	l not play (Inju	ıry)								
at Louisville				Dio	l not play (Inju	ıry)								
MIDDLE TENNESSEE STATE				Did	l not play (Inju	ry)								
BELMONT				Did	l not play (Inju	ry)								
at Duke				Did	l not play (Inju	ry)								
TENNESSEE STATE				Did	l not play (Inju	ry)								
at Alabama				Did	l not play (Inju	ry)								
OLE MISS				Did	not play (Inju	ry)								
AUBURN				Did	not play (Inju	ry)								
at South Carolina				Did	not play (Inju	ry)								
FLORIDA	5	0-3	0-1	0-0	1-1-2	1	0	0	0	1	0			
at LSU	4	0-0	0-0	0-0	0-1-1	2	0	2	0	1	0			
at Missouri*	15	0-1	0-1	0-0	1-1-1	4	1	0	0	2	0			
TENNESSEE*	13	3-6	0-0	1-3	5-4-9	3	0	1	1	0	7			
GEORGIA*	20	0-3	0-1	2-2	1-2-3	4	1	1	0	1	2			
at Vanderbilt*	17	2-4	0-0	0-0	2-5-7	3	1	1	0	1	4			
MISSISSIPPI STATE*	27	2-6	0-0	1-2	4-9-13	3	1	1	0	2	5			
at Tennessee														
TEXAS A&M														
at Ole Miss														
at Arkansas														
SOUTH CAROLINA														
* Started game														

2014-15 Season Highs

	Points:	7 vs. Tennessee 1/29/15
	FGM:	3 vs. Tennessee 1/29/15
	FGA:	6, twice, last vs. Mississippi State 2/12/15
	FTM:	2 vs. Georgia 2/1/15
	FTA:	2, four times, last vs. Mississippi State 2/12/15
	3FGM:	-
	3FGA:	1, three times, last vs. Georgia 2/1/15
	O-Rebounds:	5 vs. Tennessee 1/29/15
	D-Rebounds:	9 vs. Mississippi State 2/12/15
	Total Rebounds:	13 vs. Mississippi State 2/12/15
	Assists:	1, six times, last vs. Mississippi State 2/12/15
	Blocks:	1, two times, last vs. Tennessee 1/29/15
	Steals:	2, three times, last vs. Mississippi State 2/12/15
	Minutes:	27 vs. Mississippi State 2/12/15
ı		

	Career Highs
Points:	9 vs. Bradley 11/27/13
FGM:	4 vs. Bradley 11/27/13
FGA:	9 vs. Ole Miss 2/13/14
FTM:	4 at Wagner 11/10/13
FTA:	6 vs. Ole Miss 2/13/14
3FGM:	1, seven times, last vs. Bradley 11/27/13
3FGA:	3, three times, last vs. Georgia Southern 11/13/13
O-Rebounds:	5, two times, last vs. Tennessee 1/29/15
D-Rebounds:	9 vs. Mississippi State 2/12/15
Total Rebound	ds: 13 vs. Mississippi State 2/12/15
Assists:	3, four times, last vs. Wright State 3/22/14
Blocks:	3 vs. ETSU 12/15/13
Steals:	4, twice, last vs. Lipscomb 11/21/13
Minutes:	27 vs. Mississippi State 2/12/15

E	xtra	15		
Scored 10+ Points Scored 15+ Points Scored 20+ Points Made 3+ 3FG Double-Figure Rebounds 5+ Rebounds 2+ Blocks 2+ Steals Led UK in Scoring Led UK in Rebounds Led UK in Blocks	13-14 0 0 0 0 0 0 7 7 11 0 2 7	14-15 - - - 1 1 1 - 2 - 3	Career 0 0 0 0 1 1 8 8 18 0 5 9	



						Jellé	ah Sid	ney's	Career	Stats						
Year	GP-GS	MIN	FG-FGA	PCT	3FG-FGA	PCT	FT-FTA	PCT	OFF-DEF	TOT/AVG	PF-FO	Α	TO	BLK	ST	PTS/AVG
2012-13	3 22-0	127-5.8	16-43	.372	6-19	.316	4-9	.444	16-12	28-1.3	23-0	10	13	6	12	42-1.9
2013-14	4 35-2	371-10.6	44-112	.393	1-13	.077	20-38	.526	37-67	104-3.0	72-1	22	41	25	41	109-3.1
2014-1	5 11-5	121-11.0	10-30	.333	0-4	.000	5-9	.556	18-25	43-3.9	26-0	6	11	2	11	25-2.3
TOTAL	68-7	619-9.1	70-185	.378	7-36	.194	29-56	.518	71-104	175-2.6	121-1	38	65	33	64	176-2.6

Bria Goss • 5-10 • Guard • Senior

Indianapolis, Ind. (Ben Davis)



2014-15 (Senior)

- Returned to action vs. Florida (1/15/15) after missing six games due to a broken left thumb sustained in shoot around before UK's game with Belmont on Dec. 14.
- Became the 29th Wildcat to score 1,000 career points vs. Florida in the SEC Tournament last season and now ranks 17th on UK's all-time scoring list with 1,216 career points ... Needs 95 more to move up to No. 16 with Jennifer O'Neill.
- Has netted double figures in five of UK's last six games, including a season-high tying 16 points
- in double-overtime win over No. 13 Mississippi State.

 Ranks sixth on UK's career list for free throws made (364) and is fourth in FT percentage (.816)
- Has started in 109 of 124 career games, including 23 straight.
- Has taken 13 charges this season, second on the team behind Jennifer O'Neill (17).
- Scored a season-high tying 16 points at Missouri (1/25/15) in 29 minutes, the most since returning from her thumb injury.
- Swiped a season-high four steals at LSU (1/18/15).
- UK's third-leading returning scorer from last season with 10.0 points per game.
- Went on a service trip to Ethiopia over the summer with UK Athletics and was named to the Allstate WBCA Good Works Team because of her stellar good works efforts.
- Is set to graduate in May with a degree in communications.
- Led the SEC and ranked seventh nationally in free throw percentage (.901) last season.
- Her free throw percentage of 90.1 set a new school mark for free throw percentage in a single season in 2013-14.
- Coach Mitchell says, "Bria is the epitome of what we want a Kentucky basketball player to be. She is of highest character, she has the greatest work ethic, she cares about people, cares about this program, cares about Kentucky and winning.'
- One of seven high school All-Americans on the squad.

Goss' 2014-15 Game-by-Game Statistics													
Opponent	Min	FG-A	3PT-A	FT-A	O-D-T	PF	Α	то	BS	ST	PTS		
APPALACHIAN STATE*	21	2-5	0-1	2-2	1-1-2	3	5	3	1	3	6		
BAYLOR*	19	1-6	1-2	2-4	1-5-6	3	1	1	0	1	5		
MOREHEAD STATE*	18	2-8	1-3	2-3	2-3-5	1	7	2	1	2	7		
at Central Michigan*	28	1-3	0-2	4-5	0-4-4	2	2	4	0	2	6		
vs. Illinois*	18	2-5	0-0	0-0	1-0-1	4	3	2	0	0	4		
vs. Oklahoma*	33	1-6	0-3	6-12	2-2-4	2	1	3	0	2	8		
vs. South Florida*	30	3-7	1-2	3-4	3-2-5	2	0	1	1	0	10		
NORTHERN KENTUCKY*	28	4-5	1-2	7-10	2-2-4	1	0	0	0	2	16		
at Louisville*	35	5-6	1-2	0-0	1-0-1	3	2	2	1	1	11		
MIDDLE TENNESSEE STATE*	27	3-7	1-2	2-2	1-1-2	2	1	3	0	1	9		
BELMONT*	3	0-0	0-0	0-0	0-0-0	1	0	0	0	0	0		
at Duke				Did	not play (Inju	ıry)							
TENNESSEE STATE Did not play (Injury)													
at Alabama				Did	not play (Inju	ıry)							
OLE MISS				Did	not play (Inju	ıry)							
AUBURN				Did	not play (Inju	ry)							
at South Carolina				Did	not play (Inju	ry)							
FLORIDA*	23	1-3	0-2	0-0	2-0-2	2	0	3	0	2	2		
at LSU*	23	2-8	1-4	7-7	3-2-5	4	0	1	1	4	12		
at Missouri*	29	6-13	1-5	3-3	0-3-3	1	1	1	1	3	16		
TENNESSEE*	33	3-7	0-2	1-2	4-2-6	2	0	0	0	1	7		
GEORGIA*	30	4-7	2-3	0-1	3-2-5	3	4	0	1	0	10		
at Vanderbilt*	31	2-6	1-3	8-8	1-4-5	2	0	5	0	1	13		
MISSISSIPPI STATE*	38	4-9	1-2	7-10	1-0-1	3	1	1	0	2	16		
at Tennessee													
TEXAS A&M													
at Ole Miss													
at Arkansas													
SOUTH CAROLINA													
* Started game													

2014-15 Season Highs

	Points:	16, three times, last vs. Mississippi State 2/12/15
	FGM:	6 at Missouri 1/25/15
	FGA:	13 at Missouri 1/25/15
	FTM:	8 at Vanderbilt 2.8.15
	FTA:	12 vs. Oklahoma 11/28/14
	3FGM:	1, nine times, last vs. Mississippi State 2/12/15
	3FGA:	5 at Missouri 1/25/15
	O-Rebounds:	4 vs. Tennessee 1/29/15
	D-Rebounds:	5 vs. Baylor 11/17/14
	Total Rebounds	6, twice, last vs. Tennessee 1/29/15
	Assists:	7 vs. Morehead State 11/19/14
	Blocks:	1, three times, last vs. Louisville 12/7/14
	Steals:	4 vs. LSU 1/18/15
	Minutes:	38 vs. Mississippi State 2/12/15
ı		

Career Highs

Points:	23 vs. Grambling State 12/29/13
FGM:	8 at Georgia 1/18/12
FGA:	17, twice, last at Georgia 1/18/12
FTM:	12 vs. Grambling State 12/29/13
FTA:	12, four times, last vs. Oklahoma 11/28/14
3FGM:	3, seven times, last vs. Lipscomb 11/21/13
3FGA:	7 vs. Miami (Ohio) 11/28/12
O-Rebounds:	5, four times, last vs. Grambling State 12/29/13
D-Rebounds:	6 vs. Wright State 3/22/14
Total Rebounds:	9 vs. Florida 1/22/12
Assists:	7 vs. Morehead State 11/19/14
Blocks:	2 vs. Baylor 12/6/13
Steals:	6 vs. Arkansas-Pine Bluff 12/11/11
Minutes:	49 vs. Baylor 12/6/13

Extras

Scored 10+ Points Scored 15+ Points Scored 20+ Points Made 3+ 3FG 5+ Rebounds 3+ Assists 3+ Steals	13-14 19 8 3 1 16 0	14-15 8 4 - - 6 5 2	Career 66 21 4 6 42 24 23
Led UK in Scoring	8	-	15
Led UK in Assists Led UK in Steals	0	3 -	14 18

2014-15 Honors

Allstate WCBA Good Works Team



	Bria Goss' Career Stats															
Year	GP-GS	MIN	FG-FGA	PCT	3FG-FGA	PCT	FT-FTA	PCT	OFF-DEF	TOT-AVG	PF-FO	Α	TO	BLK	ST	PTS-AVG
2011-1	2 35-35	928-26.5	126-339	.372	34-103	.330	98-134	.731	64-77	141-4.0	75-1	52	62	2	50	384-11.0
2012-1	3 36-22	883-24.5	102-265	.385	28-100	.280	86-102	.843	54-51	105-2.9	65-0	44	55	4	57	318-8.8
2013-1	4 35-34	949-27.1	99-250	.396	32-90	.356	127-141	.901	50-93	143-4.1	72-2	46	39	10	39	357-10.2
2014-1	5 18-18	467-25.9	46-111	.414	12-40	.300	53-69	.768	28-33	61-3.4	42-1	25	32	7	27	157-8.7
TOTAL	. 124-109	3227-26.0	373-965	.387	106-333	.318	364-446	.816	196-254	450-3.6	254-4	167	188	23	173	1216-9.8

15

Linnae Harper • 5-8 • Guard • Sophomore

CHICAGO, ILL. (WHITNEY YOUNG HS)



2014-15 (Sophomore)

- Team's third-leading scorer (11.5 ppg) ... Double-figure points in five of last seven games.
- Has started the last 13 games, earning first career start at Duke (12/21).
- Loves to rebound and has a knack for crashing the boards ... Leads the team in rebounds, averaging 7.0 per game ... Has a team-high 75 offensive boards and 93 defensive ... Shortest player in the SEC to average at least 7.0 rebounds per game and one of just six players in the NCAA to stand at 5-foot-8 or under and average at least 7.0 rpg.
- Only player to rank in the top 10 in SEC games only in rebounding (7th) and steals (2nd).
- Three of her five double-doubles have come in SEC play this season.
- · Has pulled down eight or more rebounds in five of 11 SEC games.
- Leads the team in steals with 51, which is 16 more than any other player.
- Swiped a career-high six steals, the most by a UK player since Janee Thompson had seven vs.

Tennessee State on 12/28/14 ... Has 2+ steals in 11 games this season.

• Second in the SEC in league-games only with 2.5 steals per game.

- Scored a season and career-high tying 22 points in win at Vanderbilt (2/8/15) ... Marked her second-career 20+ point
- Scored a season and career-high tying 22 points in win at Vanderbilt (2/8/15) ... Marked her second-career 20+ point scoring game ... Marked the first time this season she led UK in scoring in a game.
- Had fourth career and season double-double at LSU (1/18/15) with 16 points and a career-high 15 rebounds ... Most rebounds by a Wildcat under 5-foot-8 since Bebe Croley also had 15 vs. Tennessee State on Jan. 30, 1988.
- Scored 12 points and grabbed a career-high 14 rebounds vs. Ole Miss (1/4/15) ... A career-high eight of her 14 boards were offensive ... Also played a career-high 36 minutes in the win.
- Averaged 9.3 points per game in the Paradise Jam.
- Set new career highs in field goals made (10), field goals attempted (21), points (22), minutes played (28) and rebounds (12) against Oklahoma.
- Charted her second career double-double vs. the Sooners (22/12) ... Also grabbed one vs. Morehead on Nov 19.
- · Named to the 2014 SEC All-Freshman Team by the league's coaches.
- · One of seven high school All-Americans on the squad.
- · Rated as the No. 5 recruit in the country as a senior, which makes her the highest-ranked recruit in UK Hoops history.

Harnor's 2014 15 Come by Come Statistics

- High school teammates with Janee Thompson at powerhouse Whitney Young HS.
- The only left-handed player on the team.

* Started game

		Harpe	er's 201	4-15 G	iame-by-	Game S	statistic	cs			
Opponent	Min	FG-A	3PT-A	FT-A	O-D-T	PF	Α	то	BS	ST	PTS
APPALACHIAN STATE	21	8-16	1-3	0-0	2-5-7	0	4	4	2	0	17
BAYLOR	19	4-10	1-2	2-4	1-5-6	0	0	0	0	0	11
MOREHEAD STATE	25	6-12	0-1	1-4	5-5-10	3	1	1	0	1	13
at Central Michigan	22	5-11	0-1	0-1	5-1-6	1	0	3	0	5	10
vs. Illinois	27	0-5	0-1	2-2	0-2-2	4	1	3	0	3	4
vs. Oklahoma	28	10-21	1-3	1-4	7-5-12	4	2	5	0	4	22
vs. South Florida	17	1-6	0-0	1-2	2-1-3	1	1	2	0	0	3
NORTHERN KENTUCKY	24	5-10	0-0	3-7	3-0-3	2	4	1	0	1	13
at Louisville	17	5-9	1-1	1-3	0-8-8	3	2	2	0	1	12
MIDDLE TENNESSEE STATE	19	2-11	0-0	0-0	3-5-8	1	0	4	1	2	4
BELMONT	30	6-14	0-1	0-0	5-2-7	3	2	0	0	0	12
at Duke*	25	1-8	0-0	0-0	3-2-5	4	2	1	0	2	2
TENNESSEE STATE*	33	5-12	0-1	7-12	6-2-8	3	6	4	0	4	17
at Alabama*	24	3-9	0-1	1-3	1-4-5	3	0	4	1	4	7
OLE MISS*	36	6-16	0-0	0-4	8-6-14	3	1	5	0	4	12
AUBURN*	31	7-15	0-1	1-3	1-4-5	1	2	3	1	0	15
at South Carolina*	21	3-10	1-2	2-2	2-2-4	4	0	2	0	2	9
FLORIDA*	32	7-15	0-4	0-2	2-7-9	0	0	3	1	6	14
at LSU*	31	6-16	0-0	4-4	7-8-15	2	2	8	0	2	16
at Missouri*	25	6-14	0-0	3-8	4-7-11	3	0	0	0	4	15
TENNESSEE*	21	3-11	1-4	2-2	0-1-1	2	2	2	0	1	9
GEORGIA*	33	5-18	0-3	1-1	3-5-8	1	1	6	0	2	11
at Vanderbilt*	26	9-17	0-0	4-5	4-1-5	2	3	2	0	1	22
MISSISSIPPI STATE*	34	4-17	0-2	0-0	1-5-6	3	3	4	1	1	8
at Tennessee											
TEXAS A&M											
at Ole Miss											
at Arkansas											
SOUTH CAROLINA											

2014-15 Season Highs

22, twice, last at Vanderbilt 2/8/15
10 vs. Oklahoma 11/28/14
21 vs. Oklahoma 11/28/14
7 vs. Tennessee State 12/28/14
12 vs. Tennessee State 12/28/14
1, five times, last at Alabama 1/2/15
4 vs. Florida 1/15/15
8 vs. Ole Miss 1/4/15
8, two times, last vs. LSU 1/18/15
16 vs. LSU 1/18/15
6 vs. Tennessee State 12/28/14
1, three times, last vs. Mississippi State 2/12/15
6 vs. Florida 1/15/15
36 vs. Ole Miss 1/4/15

Cal	rel	er		yh:	5
		22	twice.	last a	ıt \

Points:	22, twice, last at Vanderbilt 2/8/15
FGM:	10 vs. Oklahoma 11/28/14
FGA:	21 vs. Oklahoma 11/28/14
FTM:	7 vs. Tennessee State 12/28/14
FTA:	12 vs. Tennessee State 12/28/14
3FGM:	2 vs. Baylor 3/29/14
3FGA:	4 vs. Florida 1/15/15
O-Rebounds:	8 vs. Ole Miss 1/4/15
D-Rebounds:	8 vs. Louisville 12/7/14
Total Rebounds:	16 vs. LSU 1/18/15
Assists:	6 vs. Tennessee State 12/28/14
Blocks:	1, four times, last vs. Mississippi State 2/12/15
Steals:	6 vs. Florida 1/15/15
Minutes:	36 vs. Ole Miss 1/4/15

Extras

Scored 10+ Points Scored 15+ Points Scored 20+ Points Double-figure rebounds Double-doubles Made 3+ 3FG 5+ Rebounds 3+ Assists 2+ Steals Led UK in Scoring Led UK in Assists Led UK in Steals	13-14 14 3 n/a n/a n/a n/a 8 2 7 1 n/a 2	14-15 15 6 2 5 1 16 5 10 1 3 6	Career 29 9 2 5 5 5 1 24 7 17 2 3 8
---	--	---	-------------------------------------



						Linna	ae Har	per's	Career	Stats						
Year	GP-GS	MIN	FG-FGA	PCT	3FG-FGA	PCT	FT-FTA	PCT	OFF-DEF	TOT-AVG	PF-FO	Α	TO	BLK	ST	PTS-AVG
2013-14	35-0	498-14.2	105-224	.469	6-25	.240	27-48	.563	45-52	97-2.8	52-0	27	37	2	25	243-6.9
2014-15	24-13	626-26.1	117-303	.386	6-31	.194	37-75	.493	75-93	168-7.0	53-0	39	67	5	51	277-11.5
TOTAL	59-13	1124-19.1	222-527	.421	12-56	.214	64-123	.520	120-145	265-4.5	105-0	66	104	7	76	520-8.8

Jaycee Coe • 5-11 • Guard • Freshman

GAINESBORD, TENN. (JACKSON CO.)



2014-15 (Freshman)

- Drew first career charge at Missouri (1/25/15).
- Posted a career-high seven points against Florida (1/15/15), including nailing her second career
- Scored first career points on a 3-point FG in the first half against Morehead State (11/19/14).
- Collected first career rebounds (3) against Tennessee St. (12/28/14) in a career high 14 minutes.
- Saw first-career SEC playing time vs. Auburn (1/8/15). Had a slight setback in October when she was involved in a car crash with teammate Ivana Saw first-career playing time in the second half against Appalachian State (11/14/14).
 Played a career-high 11 minutes at Duke (12/21/14).
 Comes from a family of athletes as her mom played basketball and Eastern Kentucky and father played a career for the company of the career for the career f

Coe's 2014-15 Game-by-Game Statistics

- played at Samford and Tennessee Tech.
- Rated the 25th-best shooting guard in the country by ESPN.com

		COE	S 2014	-15 Ga	ime-by-c	ame St	ausuc	5			
Opponent	Min	FG-A	3PT-A	FT-A	O-D-T	PF	Α	то	BS	ST	PTS
APPALACHIAN STATE	3	0-0	0-0	0-0	0-0-0	0	0	0	0	0	0
BAYLOR				Did N	Not Play (Coa	ch's Decision	n)				
MOREHEAD STATE	3	1-3	1-3	0-0	0-0-0	0	0	0	0	0	3
at Central Michigan				Did N	Not Play (Coa	ch's Decision	n)				
vs. Illinois	0	0-0	0-0	0-0	0-0-0	0	0	0	0	1	0
vs. Oklahoma				Did N	Not Play (Coa	ch's Decision	n)				
vs. South Florida				Did N	Not Play (Coa	ch's Decision	n)				
NORTHERN KENTUCKY				Did N	Not Play (Coa	ch's Decision	n)				
at Louisville				Did N	Not Play (Coa	ch's Decision	n)				
MIDDLE TENNESSEE STATE				Did N	Not Play (Coa	ch's Decision	n)				
BELMONT	8	0-2	0-2	0-0	0-0-0	1	0	0	0	0	0
at Duke	11	0-4	0-4	0-0	0-0-0	1	1	1	1	0	0
TENNESSEE STATE	14	0-3	0-3	0-0	0-3-3	0	2	0	0	0	0
at Alabama				Did N	Not Play (Coa	ch's Decision	n)				
OLE MISS				Did N	Not Play (Coa	ch's Decision	n)				
AUBURN	1	0-0	0-0	0-0	0-0-0	0	0	0	0	0	0
at South Carolina				Did N	Not Play (Coa	ch's Decision	n)				
FLORIDA	14	3-8	1-4	0-0	1-0-1	0	0	1	0	0	7
at LSU	2	0-1	0-1	0-0	0-0-0	1	0	1	0	0	0
at Missouri	4	0-1	0-1	0-0	0-0-0	0	1	0	0	0	0
TENNESSEE				Did N	Not Play (Coa	ch's Decision	n)				
GEORGIA	4	0-3	0-2	0-0	0-0-0	0	0	0	1	0	0
at Vanderbilt	5	0-0	0-0	0-0	0-0-0	0	0	0	0	0	0
MISSISSIPPI STATE	1	0-0	0-0	0-0	0-0-0	1	0	0	0	0	0
at Tennessee											
TEXAS A&M											
at Ole Miss											
at Arkansas											
SOUTH CAROLINA											
+ 01 1 1											

* Started game

2014-15 Season Highs

Points:	7 vs. Florida 1/15/15
FGM:	3 vs. Florida 1/15/15
FGA:	8 vs. Florida 1/15/15
FTM:	-
FTA:	-
3FGM:	1, two times, last vs. Florida 1/15/15
3FGA:	4, two times, last vs. Florida 1/15/15
O-Rebounds:	1 vs. Florida 1/15/15
D-Rebounds:	3 vs. Tennessee State 12/28/14
Total Rebounds:	3 vs. Tennessee State 12/28/14
Assists:	2 vs. Tennessee State 12/28/14
Blocks:	1, twice, last vs. Georgia 2/1/15
Steals:	1 vs. Illinois 11/27/14
Minutes:	14, two times, last vs. Florida 1/15/15

Career Highs

Points:	7 vs. Florida 1/15/15
FGM:	3 vs. Florida 1/15/15
FGA:	8 vs. Florida 1/15/15
FTM:	-
FTA:	-
3FGM:	1, two times, last vs. Florida 1/15/15
3FGA:	4, two times, last vs. Florida 1/15/15
O-Rebounds:	1 vs. Florida 1/15/15
D-Rebounds:	3 vs. Tennessee State 12/28/14
Total Rebounds:	3 vs. Tennessee State 12/28/14
Assists:	2 vs. Tennessee State 12/28/14
Blocks:	1, twice, last vs. Georgia 2/1/15
Steals:	1 vs. Illinois 11/27/14
Minutes:	14, two times, last vs. Florida 1/15/15

	ALIU		
	14-15	Career	
Scored 10+ Points	-	-	
Scored 15+ Points	-	-	
Scored 20+ Points	-	-	
Made 3+ 3FG	-	-	
Double-figure Rebounds	-	-	
5+ Assists	-	-	
3+ Steals	-	-	
Led UK in Scoring	-	-	
Led UK in Assists	-	-	
Led UK in Steals	-	-	



						Jay	jcee Co	e's t	Career S	itats						
Year	GP-GS	MIN	FG-FGA	PCT	3FG-FGA	PCT	FT-FTA	PCT	OFF-DEF	TOT-AVG	PF-FO	Α	TO	BLK	ST	PTS-AVG
2014-1	5 13-0	71-5.5	4-25	.160	2-20	.100	0-0	.000	1-3	4-0.3	4-0	4	3	2	1	10-0.8
TOTAL	_ 13-0	71-5.5	4-25	.160	2-20	.100	0-0	.000	1-3	4-0.3	4-0	4	3	2	1	10-0.8



Makayla Epps • 5-10 • Guard • Sophomore

LEBANON, Ky. (MARION COUNTY HS)



* Started game

2014-15 (Sophomore)

Leads the team and second in the SEC in scoring with 15.2 ppg ... Leads the SEC in league games only, averaging 17.3 ppg.

• Scored a career-high 42 points, including 15 of UK's 18 overtime points in win over Mississippi State ... First player to score 40+ points in an SEC game since Jen O'Neill's 43 vs. Baylor last year ... Set career highs in points (42) FGM (18), FGA (30) and minutes (44).

Entered the starting lineup vs. Tennessee State (12/28/14) and has 12 consecutive starts.

Since becoming the starting point guard vs. Florida on Jan. 15, has averaged a team-high 21.0 points to go along with 4.9 rebounds and 3.3 assists per game.

One of 30 point guards named to the Nancy Lieberman Award watch list.

Leads the team with 73 assists, including a season-high six vs. Middle Tennessee (12/12/14) and Auburn (1/8/15) ... Third in the SEC in league games only in assist/turnover ratio (1.4).

Has 25 career games in double-digit points, including 20 this season and 11 of the last 12.

Has played 30+ minutes in 15 of the last 17 games.

- Scored 23 points, including 20 in the second half against No. 6 Tennessee (1/29/15), her fourth 20-point game of the season ... Her three 3-pointers were a career high ... Added a career-high four steals and four assists.
 Has attempted 122 free throws, the most on the team ... Shooting .697 percent (85-of-122) from the line.
 Averaged a Paradise Jam-high 20.3 points per game in three-game tournament.

- Named the MVP of the 2014 Paradise Jam's Reef Division.
- Scored a career-high 29 points vs. Oklahoma (11/28/14), including nine in the overtime period ... Also charted new career bests in field goals made (9), attempted (14), minutes (41), free throws made (11), and rebounds (10).
- Came off the bench for 12 points vs. No. 8/9 Baylor (11/17/14), hitting 7-of-8 free throws and grabbing a then career-high eight rebounds.
- Charted 46 assists with just 18 turnovers last season.
- One of seven high school All-Americans on the squad.

Was the first Lady Knight to be named a McDonald's All-American.

- Daughter of former Wildcat Anthony Epps, who was the starting PG for the 1996 National Championship team.
- Named the 2013 Kentucky Gatorade Player of the Year.

Epps' 2014-15 Game-by-Game Statistics											
Opponent	Min	FG-A	3PT-A	FT-A	O-D-T	PF	Α	то	BS	ST	PTS
APPALACHIAN STATE	24	6-11	2-6	2-3	3-1-4	3	3	3	0	3	16
BAYLOR	28	2-5	1-1	7-8	1-7-8	2	2	1	0	1	12
MOREHEAD STATE	23	4-9	1-3	0-0	1-3-4	0	4	2	0	0	9
at Central Michigan	30	6-12	0-2	0-1	1-3-4	0	4	2	0	2	12
vs. Illinois	32	7-11	0-0	6-9	1-4-5	2	2	0	0	2	20
vs. Oklahoma	41	9-14	0-1	11-15	3-7-10	3	4	2	1	3	29
vs. South Florida	29	3-8	0-0	6-13	1-1-2	3	2	1	0	0	12
NORTHERN KENTUCKY	32	4-11	1-2	2-4	0-0-6	0	1	0	0	0	11
at Louisville	30	4-11	0-0	2-3	1-3-4	0	2	2	0	2	10
MIDDLE TENNESSEE STATE	32	6-6	0-0	0-2	2-3-5	0	6	3	0	0	12
BELMONT	30	2-8	1-3	2-2	1-2-3	1	2	1	0	0	7
at Duke	31	3-9	0-1	2-3	4-1-5	2	2	2	0	3	8
TENNESSEE STATE*	34	5-14	0-4	6-8	2-1-3	2	2	1	1	1	16
at Alabama*	32	5-11	0-1	4-7	4-3-7	3	3	0	0	3	14
OLE MISS*	35	3-17	0-3	6-6	3-3-6	0	0	1	0	0	12
AUBURN*	25	4-9	1-3	3-4	1-3-4	1	6	1	0	1	12
at South Carolina*	35	2-8	1-4	0-0	0-2-2	0	5	2	0	2	5
FLORIDA*	32	6-10	0-2	8-8	1-4-5	0	4	2	0	3	20
at LSU*	36	4-13	1-4	1-2	0-4-4	0	5	4	0	0	10
at Missouri*	37	7-18	1-5	3-4	3-7-10	1	2	1	0	1	18
TENNESSEE*	35	8-19	3-3	4-7	1-1-2	2	4	2	0	4	23
GEORGIA*	25	5-10	1-4	5-6	1-5-6	2	1	5	0	0	16
at Vanderbilt*	37	8-14	1-1	1-1	0-1-1	0	2	5	1	0	18
MISSISSIPPI STATE*	44	18-30	2-3	4-6	1-5-6	4	5	4	1	1	42
at Tennessee											
TEXAS A&M											
at Ole Miss											
at Arkansas											
SOUTH CAROLINA											

Makayla Epps' Career Stats **GP-GS** FG-FGA **PCT** 3FG-FGA PCT FT-FTA PCT **OFF-DEF** TOT-AVG PF-FO TO **BLK** ST PTS-AVG MIN Year Α 2013-14 34-1 391-11.5 56-116 31-46 .483 12-41 .293 .674 10-37 47-1.4 32-0 46 21 0 11 155-4.6 2014-15 24-12 769-32.0 131-288 455 17-56 .304 85-122 .697 36-80 116-4.8 29-0 73 47 4 32 364-15.2 TOTAL 58-13 1160-20.0 187-404 .463 29-97 .299 116-168 .690 46-117 163-2.8 61-0 119 68 4 43 519-8.9

2014-15 Season Highs

Points:	42 vs. Mississippi State 2/12/15
FGM:	18 vs. Mississippi State 2/12/15
FGA:	30 vs. Mississippi State 2/12/15
FTM:	11 vs. Oklahoma 11/28/14
FTA:	15 vs. Oklahoma 11/28/14
3FGM:	3 vs. Tennessee 1/29/15
3FGA:	5 at Missouri 1/25/15
O-Rebounds:	4 at Alabama 1/2/15
D-Rebounds:	7, three times, last at Missouri 1/25/15
Total Rebounds:	10, two times, last at Missouri 1/25/15
Assists:	6, twice, vs. Auburn 1/8/15
Blocks:	1, three times, last vs. Mississippi State 2/12/15
Steals:	4 vs. Tennessee 1/29/15
Minutes:	44 vs. Mississippi State 2/12/15

Career Highs

Points:	42 vs. Mississippi State 2/12/15
FGM:	18 vs. Mississippi State 2/12/15
FGA:	30 vs. Mississippi State 2/12/15
FTM:	11 vs. Oklahoma 11/28/14
FTA:	15 vs. Oklahoma 11/28/14
3FGM:	3 vs. Tennessee 1/29/15
3FGA:	5 at Missouri 1/25/15
O-Rebounds:	4, two times, last at Alabama 1/2/15
D-Rebounds:	7, three times, last at Missouri 1/25/15
Total Rebounds:	10, two times, last at Missouri 1/25/15
Assists:	7 vs. Wright State 3/22/14
Blocks:	1, twice, last vs. Tennessee State 12/28/14
Steals:	4 vs. Tennessee 1/29/15
Minutes:	44 vs. Mississippi State 2/12/15

Extras

2014-15 Honors

Paradise Jam Tournament MVP Paradise Jam All-Tournament Team Nancy Lieberman Award Watch List SportsCenter Star of the Night (2/12/15) SportsCenter Top-10 Plays, No. 10 (2/12/15)



Alexis Jennings • 6-2• Forward/Center • Freshman

Madison, Ala. (Sparkman HS)



2014-15 (Freshman)

- Averaging 8.2 points per game and 3.8 rebounds per game in 17.0 minutes per game.
- In SEC play, has upped her average to 9.7 ppg (fourth on the team) to go along with 4.5 rpg, while shooting .500 (42-of-84) from the field and .826 (19-of-23) from the free-throw line.
- Has hit nine 3-pointers (tied for fifth on the team).
- Has scored in double figures 12 times this season, including four of the last six games.
- Has hit 10 consecutive free throws.
- Started in three SEC games, her first against Auburn (1/8/15).
- Earned SEC Freshman of the Week honors for the second time this season after scoring a careerhigh 27 points vs. Tennessee State ... Also had career highs in minutes (29), field goals made (8), 3-pointers (3) and rebounds (8) ... The 27 points marked the second-highest single-game output by a UK player this season (Epps, 29, vs. Oklahoma).
- Collected her first career double-double at LSU (1/18/15) with 13 points and 11 rebounds,
- including a career-high seven offensive boards.

 Had back-to-back 20-point games after scoring 27 vs. Tennessee State and 21 vs. Alabama ... First UK freshman to accomplish that feat since A'dia Mathies in 2010.
- Named SEC Freshman of the Week on Dec. 15 after setting career highs in points, rebounds, blocks, and recording her first back-to-back double-figure games.
- Scored a then career-high 17 points at Duke (12/21/14), for her third-straight double-figure scoring game.
- Finished with 2,594 career points for Sparkman HS, who retired her jersey in April of 2014.
- Mother, Tracy McCall, was a four-year starter at the University of North Alabama and was inducted in the UNA Hall of Fame in 2003 ... Father, Bennie Jennings, played football at UNA from 1985-90 and was inducted into the Hall of Fame in 2009.
- Named Gatorade Alabama Player of the Year and 6A Player of the Year after averaging 22.5 points, 10.5 rebounds, 3.9 blocks, 3.2 steals per game and shooting 81 percent from the free throw line during the Senators' run to the state championship game last season.

		Jennin	ıgs' s 20	14-15	Game-by	-Game	Statist	ics			
Opponent	Min	FG-A	3PT-A	FT-A	O-D-T	PF	Α	то	BS	ST	PTS
APPALACHIAN STATE	14	2-3	0-0	6-8	1-3-4	4	1	3	0	1	10
BAYLOR	4	0-0	0-0	0-0	0-0-0	0	0	1	0	1	0
MOREHEAD STATE	15	3-9	0-1	0-0	1-0-1	0	0	0	0	0	6
at Central Michigan	9	1-3	1-1	2-2	1-1-2	4	0	1	0	0	2
vs. Illinois	6	0-2	0-0	0-0	1-1-2	0	0	1	0	0	0
vs. Oklahoma	12	0-2	0-1	3-4	0-1-1	4	0	4	1	0	3
vs. South Florida	9	0-0	0-0	0-0	2-1-3	1	0	1	1	0	0
NORTHERN KENTUCKY	18	0-3	0-1	1-4	0-4-4	2	0	1	0	0	1
at Louisville	3	0-0	0-0	0-0	0-0-0	1	0	1	0	0	0
MIDDLE TENNESSEE STATE	18	3-6	1-1	4-4	3-4-7	1	0	2	2	0	11
BELMONT	14	3-7	0-2	4-4	2-3-5	2	0	0	1	0	10
at Duke	24	7-13	0-3	3-4	1-2-3	4	0	1	1	1	17
TENNESSEE STATE	29	8-15	3-4	8-12	5-3-8	1	0	0	1	1	27
at Alabama	26	9-14	0-0	3-6	4-1-5	3	0	1	1	2	21
OLE MISS	17	4-6	0-1	1-1	0-2-2	5	0	2	0	1	9
AUBURN*	26	5-9	0-1	1-2	1-0-1	2	0	0	0	1	12
at South Carolina*	29	4-15	0-3	2-2	0-4-4	4	1	1	2	0	10
FLORIDA*	19	2-4	0-1	0-0	0-3-3	3	1	1	0	0	4
at LSU	30	4-9	0-1	5-6	7-4-11	1	0	1	2	2	13
at Missouri	22	3-7	2-5	2-2	2-4-6	2	1	2	0	1	10
TENNESSEE	22	5-8	2-3	0-0	2-5-7	4	0	3	0	1	12
GEORGIA	14	3-8	0-2	4-4	3-1-4	4	0	2	1	0	10
at Vanderbilt	15	2-2	0-0	0-0	2-1-3	4	0	0	0	2	4
MISSISSIPPI STATE	14	1-2	0-1	0-0	2-1-3	2	1	1	0	0	2
at Tennessee											
TEXAS A&M											
at Ole Miss											
at Arkansas											
SOUTH CAROLINA											

* Started game

2014-15 Season Highs

Points:	27 vs. Tennessee State 12/28/14
FGM:	9 at Alabama 1/2/15
FGA:	15 vs. Tennessee State 12/28/14
FTM:	8 vs. Tennessee State 12/28/14
FTA:	12 vs. Tennessee State 12/28/14
3FGM:	3 vs. Tennessee State 12/28/14
3FGA:	4 vs. Tennessee State 12/28/14
O-Rebounds:	7 vs. LSU 1/18/15
D-Rebounds:	4, three times, last vs. LSU 1/18/15
Total Rebounds:	11 vs. LSU 1/18/15
Assists:	1 vs. Appalachian State 11/14/14
Blocks:	2 vs. LSU 1.18/15
Steals:	2, two times, last vs. LSU 1/18/15
Minutes:	30 vs. LSU 1/18/15

Career Highs

Points:	27 vs. Tennessee State 12/28/14
FGM:	9 at Alabama 1/2/15
FGA:	15 vs. Tennessee State 12/28/14
FTM:	8 vs. Tennessee State 12/28/14
FTA:	12 vs. Tennessee State 12/28/14
3FGM:	3 vs. Tennessee State 12/28/14
3FGA:	4 vs. Tennessee State 12/28/14
O-Rebounds:	7 vs. LSU 1/18/15
D-Rebounds:	4, three times, last vs. LSU 1/18/15
Total Rebounds:	11 vs. LSU 1/18/15
Assists:	1 vs. Appalachian State 11/14/14
Blocks:	2 vs. LSU 1.18/15
Steals:	2, two times, last vs. LSU 1/18/15
Minutes:	30 vs. LSU 1/18/15

Extras

Scored 10+ Points Scored 15+ Points Scored 20+ Points Made 3+ 3FG Double-figure Rebounds 5+ Assists	14-15 12 3 2 1 1 n/a	Career 12 3 2 1
	2	2
	1	1
	n/o	1
3+ Steals	n/a	-
Led UK in Scoring	11/a 2	2
Led UK in Assists	n/a	_
Led UK in Steals	n/a	-

2014-15 Honors

SEC Freshman of the Week (12/15/14) SEC Freshman of the Week (12/29/14)



Alexis Jenning's Career Stats																
Year	GP-GS	MIN	FG-FGA	PCT	3FG-FGA	PCT	FT-FTA	PCT	OFF-DEF	TOT-AVG	PF-FO	Α	TO	BLK	ST	PTS-AVG
2014-15	5 24-3	409-17.0	69-147	.469	9-32	.281	50-65	.769	41-49	90-3.8	56-1	5	31	13	14	197-8.2
TOTAL	24-3	409-17.0	69-147	.469	9-32	.281	50-65	.769	41-49	90-3.8	56-1	5	31	13	14	197-8.2

Alyssa Rice • 6-3 • Center • Freshman

REYNOLDSBURG, OHIO (REYNOLDSBURG HS)



2014-15 (Freshman)

- Has played in all 24 games with eight starting assignments, including three in a row.

 Averaging 3.1 points per game, while grabbing 2.9 boards per game.

 Tallied a career-high nine points at Vanderbilt (2/8/15), while also grabbing two rebounds and recording a career-high three blocks.
- Scored a then career-high seven points vs. Georgia going 2-of-2 from the floor and 3-of-4 from the free throw line ... Also had four rebounds, an assist and a steal in the game.
- Started three straight games from 12/28/14 vs. MTSU to 12/21/14 at Duke.
- Earned her first career start vs. Middle Tennessee State (12/12/14) and swatted away a career-high two blocks in 19 minutes.
- Has scored at least one point in every game but two this season (at Duke and vs. Ole Miss).
- Grabbed a career-high eight rebounds vs. Oklahoma (11/28/14).
 - Led UK with two steals in just 18 minutes of action in the win over No. 8/9 Baylor in Rupp

- One of seven high school All-Americans on the team.
- Ranked the No. 3 post player in the country and 20th overall player according to ESPN.com.
- Holds the scoring (1433) and rebounding all-time record (904) at Reynoldsburg High School ... Led the Raiders to a 96-11 record during her four seasons.
- Averaged 19.1 points per game as a senior.
- Named Associated Press first-team All-Ohio and The Columbus Dispatch All-Metro team player of the year after averaging 19.1 points per game as a senior

Rice's 2014-15 Game-by-Game Statistics											
Opponent	Min	FG-A	3PT-A	FT-A	O-D-T	PF	Α	то	BS	ST	PTS
APPALACHIAN STATE	21	2-5	0-0	1-2	2-1-3	3	0	1	0	0	5
BAYLOR	18	1-3	0-0	0-0	1-0-1	3	0	1	0	2	2
MOREHEAD STATE	16	1-2	0-2	1-2	2-0-2	3	1	1	1	1	3
at Central Michigan	10	1-3	0-0	0-0	1-1-2	2	0	1	0	0	4
vs. Illinois	6	1-3	0-0	0-0	1-1-2	2	0	3	1	0	2
vs. Oklahoma	21	0-4	0-0	2-2	1-7-8	5	0	2	1	0	2
vs. South Florida	19	1-5	0-0	1-2	2-3-5	3	1	2	1	0	3
NORTHERN KENTUCKY	13	0-1	0-0	3-4	1-2-3	5	1	1	0	0	3
at Louisville	15	0-3	0-0	0-0	2-1-3	4	0	1	0	1	4
MIDDLE TENNESSEE STATE*	19	1-3	0-0	1-2	2-3-5	1	0	2	2	1	3
BELMONT*	21	1-3	0-0	2-2	0-2-2	1	0	2	1	0	4
at Duke*	16	0-4	0-0	0-2	3-0-3	2	0	2	0	0	0
TENNESSEE STATE	11	1-1	0-0	3-6	1-2-3	2	0	1	1	0	5
at Alabama	6	0-0	0-0	1-2	0-1-1	4	1	1	0	0	1
OLE MISS	12	0-2	0-0	0-0	2-3-5	2	0	0	0	0	0
AUBURN	12	3-4	0-0	0-0	0-1-1	4	0	1	0	0	6
at South Carolina	14	1-2	0-0	2-2	1-3-4	4	0	1	0	0	4
FLORIDA	17	2-2	0-0	1-2	0-1-1	3	0	0	0	0	5
at LSU*	16	1-3	0-0	2-2	1-0-1	4	0	1	0	1	4
at Missouri*	17	1-3	0-0	0-0	2-2-4	4	1	1	0	0	2
TENNESSEE	11	0-1	0-0	0-0	0-1-1	2	0	1	2	0	0
GEORGIA*	21	2-2	0-0	3-4	3-1-4	3	1	3	1	0	7
at Vanderbilt*	17	3-5	0-0	3-4	2-0-2	5	1	0	3	0	9
MISSISSIPPI STATE*	21	1-4	0-0	0-2	1-2-3	4	0	1	1	0	2
at Tennessee											
TEXAS A&M											
at Ole Miss											
at Arkansas											

SOUTH CAROLINA * Started game

2014-15 Season Highs

Points:	9 at Vanderbilt 2/8/15
FGM:	3, twice, last vs. Vanderbilt 2/8/15
FGA:	5 twice, last vs. Vanderbilt 2/8/15
FTM:	3, four times, twice, last vs. Vanderbilt 2/8/15
FTA:	6 vs. Tennessee State 12/28/14
3FGM:	-
3FGA:	2 vs. Morehead State 11/19/14
O-Rebounds:	3, twice, last vs. Georgia 2/1/15
D-Rebounds:	7 vs. Oklahoma 11/28/14
Total Rebounds:	8 vs. Oklahoma 11/28/14
Assists:	1, six times, last vs. Vanderbilt 2/8/15
Blocks:	3 vs. Vanderbilt 2/8/15
Steals:	2 vs.Baylor 11/17/14
Minutes:	21, four times, last vs. Mississippi State 2/12/15

Career Highs

Points:	9 at Vanderbilt 2/8/15
FGM:	3, twice, last vs. Vanderbilt 2/8/15
FGA:	5 twice, last vs. Vanderbilt 2/8/15
FTM:	3, four times, twice, last vs. Vanderbilt 2/8/15
FTA:	6 vs. Tennessee State 12/28/14
3FGM:	-
3FGA:	2 vs. Morehead State 11/19/14
O-Rebounds:	3, twice, last vs. Georgia 2/1/15
D-Rebounds:	7 vs. Oklahoma 11/28/14
Total Rebounds:	8 vs. Oklahoma 11/28/14
Assists:	1, six times, last vs. Vanderbilt 2/8/15
Blocks:	3 vs. Vanderbilt 2/8/15
Steals:	2 vs.Baylor 11/17/14
Minutes:	21, four times, last vs. Mississippi State 2/12/15

Extras

	14-15	Career	
Scored 10+ Points	-	-	
Scored 15+ Points	-	-	
Scored 20+ Points	-	-	
Made 3+ 3FG	-	-	
Double-figure Rebounds	-	-	
5+ Assists	-	-	
3+ Steals	-	-	
Led UK in Scoring	-	-	
Led UK in Blocks	2	2	
Led UK in Steals	1	1	



						Aly	ssa Ric	ce's l	Career 9	Stats						
Year	GP-GS	MIN	FG-FGA	PCT	3FG-FGA	PCT	FT-FTA	PCT	OFF-DEF	TOT-AVG	PF-FO	Α	TO	BLK	ST	PTS-AVG
2014-15	24-8	370-15.4	24-68	.353	0-0	.000	26-42	.619	31-38	69-2.9	77-3	7	30	15	6	74-3.1
TOTAL	24-8	370-15.4	24-68	.353	0-0	.000	26-42	.619	31-38	69-2.9	77-3	7	30	15	6	74-3.1



Azia Bishop • 6-3 • Forward/Center • Senior

TOLEDO, OHIO (START HS)



2014-15 (Senior)

- Averaging 5.9 points per game and is second on the team with 5.5 rebounds per game.
- Leads the team and ranks fourth in the SEC with 1.6 blocks per game (38).
- Swatted a career-high six blocks vs. Tennessee State (12/28/14), five coming in the first half.
- Ranks No. 4 on UK's all-time blocks list with 138 ... Needs 18 more to tie for third all-time.
- Has played in 125 career games with 23 starting assignments.
- Played in her 124th career game vs. Vanderbilt (2/8/15), moving her to 10th on UK's all-time games played list.

 • Eclipsed the 500-rebound mark vs. Auburn (1/8/15) with 10.
- Has five double-figure scoring games this season.
- Collected her second double-double of the season with a season-high 15 points and career-high tying 12 rebounds vs. Belmont (12/14/14) ... Also had a team-high four blocks and three steals.
- Recorded her first double-double of the season and fourth of her career against Morehead State (11/19/14), finishing the game with 11 points and 11 rebounds.

•Started vs. Appalachian State (11/14/14) in the season opener and scored 14 points while also collecting nine rebounds in

- · Has five career double-doubles, two this season.
- Played in all 35 games last season with five starts ... Averaged 5.3 points, 5.3 rebounds and 1.2 blocks per game.
- Led the team with 41 blocks last season.
- · Majoring in social work and is on track to graduate in May ... Is inspired to help children by her six-year-old brother who

		Bisho	p's 201	4-15 G	ame-by-	Game S	Statistic	CS			
Opponent	Min	FG-A	3PT-A	FT-A	O-D-T	PF	Α	то	BS	ST	PTS
APPALACHIAN STATE*	19	6-10	0-1	2-4	5-4-9	5	0	2	2	1	14
BAYLOR*	22	3-6	0-0	0-0	2-1-3	2	2	4	4	0	6
MOREHEAD STATE*	21	5-9	0-1	2-2	6-5-11	1	0	1	0	2	11
at Central Michigan*	24	3-5	0-0	00	4-7-1	4	0	1	3	0	6
vs. Illinois*	27	6-7	0-0	1-6	4-3-7	2	0	2	1	1	13
vs. Oklahoma*	24	2-5	0-0	0-1	1-3-4	2	0	2	1	1	4
vs. South Florida*	15	0-2	0-0	1-2	2-8-10	4	0	0	2	1	4
NORTHERN KENTUCKY*	21	4-6	0-0	1-8	5-1-6	2	3	3	0	2	9
at Louisville*	10	1-1	0-0	0-0	0-1-1	5	0	2	0	0	2
MIDDLE TENNESSEE STATE	17	2-3	0-0	0-1	1-3-4	2	0	2	1	0	4
BELMONT	29	7-12	0-0	1-2	5-7-12	1	0	3	4	3	15
at Duke	27	7-9	0-0	1-2	4-1-5	3	1	2	1	2	15
TENNESSEE STATE*	19	3-5	0-0	0-1	1-3-4	5	3	3	6	2	6
at Alabama*	27	2-3	0-0	1-2	1-3-4	4	3	4	0	2	5
OLE MISS*	24	0-2	0-0	1-3	2-3-5	2	1	0	0	1	1
AUBURN*	28	2-7	0-0	4-9	4-3-10	3	1	0	5	4	8
at South Carolina*	18	3-4	0-0	1-2	2-3-5	4	0	1	3	1	7
FLORIDA*	26	0-0	0-0	3-7	2-3-5	3	0	2	0	1	3
at LSU*	15	1-5	0-0	0-0	1-2-3	2	0	4	0	0	2
at Missouri*	18	0-0	0-0	0-0	0-1-4	5	0	2	3	0	0
TENNESSEE*	23	1-2	0-0	0-0	3-0-3	3	1	4	0	1	2
GEORGIA	8	0-0	0-0	0-0	0-0-0	2	0	1	0	1	0
at Vanderbilt	21	0-1	0-0	0-0	1-3-4	2	0	1	1	1	0
MISSISSIPPI STATE	28	3-5	0-0	2-3	1-4-5	4	0	2	1	0	8
at Tennessee											
TEXAS A&M											
at Ole Miss											
at Arkansas											

SOUTH CAROLINA * Started game

- 2014-15 Season High			
		con l	! Ima

Points:	15, twice, last at Duke 12/21/14
FGM:	7, twice, last at Duke 12/21/14
FGA:	12 vs. Belmont 12/14/14
FTM:	4 vs. Auburn 1/8/15
FTA:	9 vs. Auburn 1/8/15
3FGM:	-
3FGA:	1, three times, last vs. MTSU 12/12/14
O-Rebounds:	6 vs. Morehead State 11/19/14
D-Rebounds:	8 vs. USF 11/29/14
Total Rebounds:	12 vs. Belmont 12/14/14
Assists:	3, three times, last at Alabama 1/2/15
Blocks:	6 vs. Tennessee State 12/28/14
Steals:	4 vs. Auburn 1/8/15
Minutes:	29 vs. Belmont 12/14/14

	Lareer Higns
Points:	17 vs. LSU 1/27/13
FGM:	7, three times, last at Duke 12/21/14
FGA:	12 vs. Belmont 12/14/14
FTM:	6 vs. Northeastern 11/17/11
FTA:	10 vs. Northeastern 11/17/11
3FGM:	2 vs. Central Michigan 11/17/13
3FGA:	2, seven times, last at Georgia 1/30/14
O-Rebounds:	7, twice, last vs. Georgia Southern 11/13/13
D-Rebounds:	8 vs. USF 11/29/14

12, twice, last vs. Belmont 12/14/14

3, four times, last at Alabama 1/2/15

6 vs. Tennessee State 12/28/14

5 vs. Jacksonville State 11/15/11

29 vs. Belmont 12/14/14

Total Rebounds:

Assists:

Blocks:

Steals

Minutes:

E	xtra	5		
Scored 10+ Points Scored 15+ Points Scored 20+ Points Made 3+ 3FG Double-figure Rebounds Double-doubles 5+ Assists 3+ Steals Led UK in Scoring	13-14 5 1 n/a n/a 4 2 n/a 1	14-15 5 2 - - 4 2 - 2	Career 10 4 n/a n/a 11 5 n/a 7	
Led UK in Blocks	-	12	42	
	- n/a	12 1	42 1	



						Azi	a Bishe	op's l	Career !	Stats						
Year	GP-GS	MIN	FG-FGA	PCT	3FG-FGA	PCT	FT-FTA	PCT	OFF-DEF	TOT-AVG	PF-FO	Α	TO	BLK	ST	PTS-AVG
2011-12	32-1	362-11.3	63-133	.474	3-10	.300	27-64	.422	54-54	108-3.4	79-2	8	40	31	23	156-4.9
2012-13	34-0	404-11.9	48-129	.372	4-20	.200	25-55	.455	52-56	108-3.2	72-3	15	39	27	15	125-3.7
2013-14	35-5	552-15.8	72-166	.434	6-16	.375	34-84	.405	85-101	186-5.3	87-2	16	31	41	18	184-5.3
2014-15	24-17	511-21.3	61-109	.560	0-2	.000	20-55	.364	60-72	132-5.5	73-4	15	48	38	27	142-5.9
TOTAL	125-23	1829-14.6	244-537	.454	13-48	.271	106-258	.411	251-283	534-4.3	311-11	54	158	137	83	607-4.9

#11/10 KENTUCKY 111, APPALACHIAN STATE 74

NOV. 14, 2014 • LEXINGTON, KY. (MEMORIAL COLISEUM)



Official Basketball Box Score -- Game Totals -- Final Statist Appalachian State vs #11/10 Kentucky 11/14/14 7:02 pm at Memorial Coliseum, Lexington, KY



# 3 4 2 0	palachian State 74 • (0-1													
3 4 2	Player	-													
3 4 2	Player		Total	3-Ptr			ounc								
4 2 D			FG-FGA	FG-FGA	FT-FTA	Off	Def '	Tot	PF	TP	Α	TO	Blk	Stl	Mir
2	Cooper, KeKe	f	0-1	0-0	0-0	0	0	0	4	0	0	0	0	0	11
)	Sydnor, Maryah	f	12-23	2-4	7-8	2	5	7	2	33	0	4	1	1	35
	Marshall, Mia	f	0-1	0-0	2-5	2	4	6	5	2	0	2	0	2	14
	Mallow, Katie	9	3-11	1-6	6-7	0	3	3	2	13	4	4	0	1	28
	Story, Madi	9	1-4	0-0	1-2	2	1	3	2	3	0	3	0	0	13
	Wood, Farrahn		0-0	0-0	0-0	0	2	2	0	0	0	2	0	1	11
	Carter, Bria		0-3	0-0	3-4	1	2	3	2	3	0	6	0	1	2
	Huffman, Bria		1-6	0-1	2-2	1	3	4	3	4	1	6	0	0	20
)	Jones, Joi		3-5	0-0	3-3	0	0	0	2	9	1	2	0	1	20
2	Smith, Peggy		0-0	0-0	0-0 1-2	0	0	0	0	0	0	0	0	0	3
	Hinnant, Vernessa		0-0 1-2	0-0	2-2	1	0	1	0	4	0	1	0	0	-
	Doub, Katelyn Bassett-Smith, A.		1-2	0-0	0-0	6	0	0	3	2	0	0	0	0	1
)	Team		1-4	0-0	0-0	2	1	3	3	- 4	U	U	U	U	
_	Totals		22-60	3-11	27-35				25	74	6	31	1	7	200
1	1/10 Kentucky 111 •	1-0													
	Player		Total	3-Ptr FG-FGA	LET ETA		ound Def		PF	TP	Α	то	DIL	StI	Mi
	Goodin-Rogers, Kyvin	f	2-5	2-4	5-6	1	5	6	4	11	1	0	4	0	1
	Bishop, Azia	ċ	6-10	0-1	2-4	5	4	9	5	14	ó	2	2	1	19
,	O'Neill, Jennifer	a	6-12	3-5	5-11	2	6	8	3	20	5	2	0	4	3
	Thompson, Janee	g	4-5	1-2	1-2	1	4	5	1	10	4	4	0	3	2
	Goss, Bria	9	2-5	0-1	2-2	1	1	2	3	6	5	3	1	3	21
2	Sidney, Jelleah		1-3	0-0	0-0	0	0	0	3	2	- 1	1	0	0	4
5	Harper, Linnae		8-16	1-3	0-0	2	5	7	0	17	4	2	0	1	21
	Coe, Jaycee		0-0	0-0	0-0	0	0	0	0	0	0	0	0	0	3
	Epps, Makayla		6-11	2-6	2-3	3	1	4	3	16	3	3	0	3	24
	Jennings, Alexis		2-3	0-0	6-8	1	3	4	4	10	1	3	0	1	14
	Rice. Alvssa		2-5	0-0	1-2	2	1	3	3	5	0	1	0	0	21
						19	1	2 50				21	7		200
	Team		20 75				31			111				16	
	Team Totals		39-75	9-22	24-38					,					
FG	Totals % 1st Half: 19-36 52.8%		half: 20	-39 51.3	1% Gan	ne: 3	9-75	52.	0%						Deadb
G	Totals % 1st Half: 19-36 52.8% % 1st Half: 3-11 27.3%	2no	half: 20 half: 6	-39 51.3 -11 54.5	i% Gan	ne: 3 ne: 9	9-75 9-22	52.	0% 9%	,					Deadb
FG FT	Totals % 1st Half: 19-36 52.8% % 1st Half: 3-11 27.3% % 1st Half: 17-24 70.8%	2nd	half: 20 half: 6 half: 7	-39 51.3 -11 54.5 -14 50.0	i% Gan	ne: 3	9-75 9-22	52.	0% 9%	,					Deadb
FG FT fic	Totals: % 1st Half: 19-36 52.8% % 1st Half: 3-11 27.3% % 1st Half: 17-24 70.8% ials: Scott Yarbrough, Dawn	2nd 2nd Mars	half: 20 half: 6 half: 7 h, Dougla	39 51.3 11 54.5 14 50.0 s Knight	1% Gan 1% Gan 1% Gan	ne: 3 ne: 9	9-75 9-22	52.	0% 9%	·					Deadb
G G FT fic	Totals % 1st Half: 19-36 52.8% % 1st Half: 3-11 27.3% % 1st Half: 17-24 70.8%	2nd 2nd Mars	half: 20 half: 6 half: 7 h, Dougla	39 51.3 11 54.5 14 50.0 s Knight	1% Gan 1% Gan 1% Gan	ne: 3 ne: 9	9-75 9-22	52.	0% 9%						Deadb
G FG FT ch	Totals % 1st Half: 19-36 52.8% % 1st Half: 3-11 27.3% % 1st Half: 17-24 70.8% iais: Scott Yarbrough, Dawn inical fouls: Appalachian Stat ndance: 4887	2nd 2nd Mars e-No	half: 20 half: 6 half: 7 h, Dougla ne. #11/	-39 51.3 -11 54.5 -14 50.0 s Knight IO Kentuc	1% Gan 1% Gan 1% Gan	ne: 3 ne: 9	9-75 9-22	52.	0% 9% 2%					R	Deadb
FG FT fic ter	Totals 96 1st Half: 19-36 52.8% 96 1st Half: 3-11 27.3% 96 1st Half: 17-24 70.8% ials: Scott Yarbrough, Dawn inical fouls: Appalachian Stathdance: 4887 re by periods	2nd 2nd Mars e-No	i half: 20 i half: 6 i half: 7 h, Dougla ne. #11/	39 51.3 11 54.5 14 50.0 s Knight	1% Gan 1% Gan 1% Gan	ne: 3 ne: 9 ne: 2	9-75 9-22	52. 40. 63.	0% 9%	OI T// 2/	0 0	2nd Chanco	Fa Bre	st sak	Deadb

Notables: UK won its sixth straight season opener and sixth straight home opener ... Goodin-Rogers earned her first collegiate start after missing last season with a blood clot in her lung ... Bishop's first start since Feb. 2, 2014 ... UK scored the first 10 points, going the first 2:11 of the game before allowing a point ... O'Neill scored 14 of her team-high 20 points in the second half ... Epps tied her career high with 16 points.

Last FG - APP 2nd-02:22, UK 2nd-00:54. Largest lead - APP None, UK by 40 2nd-00:54. APP led for 00:00. UK led for 39:48. Game was tied for 00:12.

#13/9 KENTUCKY 91, MOREAHEAD STATE 62

Score tied - 0 times. Lead changed - 0 times.

NOV. 19, 2014 • LEXINGTON, KY. (MEMORIAL COLISEUM)



Official Basketball Box Score -- Game Totals -- Final Statistics Morehead State vs #13/9 Kentucky 11/19/14 11:02 am at Memorial Coliseum, Lexington, KY



Morehead	State	62 •	2-1	

			Total	3-Ptr		Rel	oour	ıds							
##	Player		FG-FGA	FG-FGA	FT-FTA	Off	Def	Tot	PF	TP	Α	TO	Blk	Stl	Min
14	STEELE, Shay	f	2-8	0-0	2-2	2	- 1	3	5	6	0	3	2	0	16
45	ARLEDGE, Mackenzie	f	0-2	0-0	0-0	1	4	5	2	0	0	- 1	1	0	20
04	JONES, Almesha	g	3-10	0-4	1-5	0	3	3	2	7	8	6	0	- 1	38
23	VIELA, Maiki	g	7-14	3-5	2-2	0	4	4	4	19	1	10	1	0	32
34	WELLS, Aaliyah	g	4-8	1-1	0-0	1	5	6	4	9	0	2	0	- 1	29
01	RYANS, Casey		5-9	0-1	1-2	2	3	5	2	11	0	0	1	0	31
02	BROOKS, Ja'lyn		0-0	0-0	0-0	0	0	0	0	0	0	0	0	0	0+
20	TODD, Brooke		0-2	0-0	0-0	0	0	0	0	0	0	0	0	- 1	13
21	GREENWELL, Natalie		5-5	0-0	0-0	0	4	4	2	10	1	2	1	0	21
	Team					3	2	5							
	Totals		26-58	4-11	6-11	9	26	35	21	62	10	24	6	3	200
3FC	6 % 1st Half: 11-34 32.4% 6 % 1st Half: 0-3 0.0% 7 % 1st Half: 2-5 40.0%	2nc	half: 4	-24 62.5 -8 50.0 -6 66.7	% Gan	ne:	26-58 4-11 6-11	36	.8% .4%						Deadball ebounds 2,2

#13/9 Kentucky 91 • 3-0 Total 3-Ptr Rebounds

			· IOtai	3-1-11		. Ker	Journ	ius ,							
##	Player		FG-FGA	FG-FGA	FT-FTA	Off	Def	Tot	PF	TP	Α	TO	Blk	StI	Min
05	Goodin-Rogers, Kyvin	f	2-8	1-3	0-0	6	3	9	2	5	0	1	0	- 1	17
50	Bishop, Azia	c	5-9	0-1	1-2	6	5	11	1	11	0	- 1	0	2	21
00	O'Neill, Jennifer	g	6-14	1-5	1-4	2	4	6	2	14	2	- 1	0	1	23
03	Thompson, Janee	g	5-12	1-5	4-4	0	0	0	2	15	3	0	0	0	28
13	Goss, Bria	g	2-8	1-3	2-3	2	3	5	1	7	4	2	1	2	18
12	Sidney, Jelleah		2-3	0-1	1-2	3	1	4	1	5	1	2	1	2	11
15	Harper, Linnae		6-12	0-1	1-4	5	5	10	3	13	1	1	0	- 1	25
24	Coe, Jaycee		1-3	1-3	0-0	0	0	0	0	3	0	0	0	0	3
25	Epps, Makayla		4-9	1-3	0-0	1	3	4	0	9	4	2	0	0	23
35	Jennings, Alexis		3-9	0-1	0-0	1	0	- 1	0	6	0	0	0	0	15
45	Rice, Alyssa		1-2	0-0	1-2	2	0	2	3	3	1	1	1	- 1	16
	Team					2	- 1	3							
	Totals		37-89	6-26	11-21	30	25	55	15	91	16	11	3	10	200
3FC	6 % 1st Half: 16-45 35.6% 6 % 1st Half: 4-16 25.0% 7 % 1st Half: 9-14 64.3%	2nc	half: 2	-44 47.7 -10 20.0	% Gan	ne:	7-89 6-26 1-21	23	.6% 1.1% 1.4%						Deadball ebounds 4,1

Officials: Laura Morris, Roy Gulbeyan, Eric Brewton Technical fouls: Morehead State-None. #13/9 Kentucky-None. Attendance: 5923

Score by periods	1st	2nd	Total
Morehead State	24	38	62
			91
#13/9 Kentucky	45	46	91

Notables: Cats won its 10th straight game vs. Morehead, including 15th in Memorial Coliseum ... Bishop recorded her fourth career double-double, while Harper charted her first career double-double ... Coe scored her first career points with a 3-pointer.

#11/10 KENTUCKY 74, #8/9 BAYLOR 64

NOV. 17, 2014 • LEXINGTON, KY. (RUPP ARENA)



Official Basketball Box Score -- Game Totals -- Final Statistics #8/9 Baylor vs #11/10 Kentucky 11/17/14 7:02 pm at Rupp Arena, Lexington, KY



		Total	3-PU		Re	boui	ius .							
##	Player	FG-FGA	FG-FGA	FT-FTA	Off	Def	Tot	PF	TP	Α	TO	Blk	StI	Min
13	Davis, Nina f	6-16	0-1	6-7	1	12	13	4	18	1	4	1	0	39
44	Higgins, Kristina f	1-2	0-0	0-2	1	4	5	0	2	0	2	0	1	11
02	Johnson, Niya g	3-8	0-1	0-0	2	2	4	4	6	3	8	0	2	40
04	Wallace, Kristy g	2-5	0-2	2-2	0	1	1	5	6	2	5	0	1	16
12	Prince, Alexis g	2-8	1-1	0-0	0	1	1	3	5	1	0	1	0	27
03	Fuqua', Chardonae	0-0	0-0	0-0	0	0	0	1	0	0	0	0	0	0
20	Wright, Imani	4-11	2-7	0-0	0	0	0	2	10	0	3	0	1	31
22	Agbuke, Sune	0-1	0-0	0-0	1	2	3	2	0	0	1	0	1	10
55	Cave, Khadijiah	7-13	0-0	3-6	8	1	9	4	17	1	1	1	1	26
	Team				1	5	6							
	Totals	25-64	3-12	11-17	14	28	42	25	64	8	24	3	7	200
3F	G % 1st Half: 1-4 25.0% 2nd	half: 2	-34 32.4 -8 25.0 -7 85.7	% Gan	ne:	25-64 3-12 11-17	25	.1% .0% .7%						Deadball ebounds 3,1

#11/10 Kentucky 74 • 2-0

			Total	3-Ptr		Rel	ooun	ds							
##	Player		FG-FGA	FG-FGA	FT-FTA	Off	Def	Tot	PF	TP	Α	TO	Blk	StI	Min
05	Goodin-Rogers, Kyvin	f	1-4	1-4	4-6	1	4	5	4	7	0	3	1	1	24
50	Bishop, Azia	С	3-6	0-0	0-0	2	1	3	2	6	2	4	4	0	22
00	O'Neill, Jennifer	g	6-19	1-11	9-11	1	2	3	3	22	2	1	0	1	33
03	Thompson, Janee	g	3-6	1-1	2-2	0	2	2	3	9	2	4	0	1	30
13	Goss, Bria	g	1-6	1-2	2-2	1	5	6	3	5	1	1	0	1	19
12	Sidney, Jelleah		0-0	0-0	0-0	1	0	1	1	0	0	2	0	1	3
15	Harper, Linnae		4-10	1-2	2-4	1	5	6	0	11	0	0	0	0	19
25	Epps, Makayla		2-5	1-1	7-8	1	7	8	2	12	2	1	0	1	28
35	Jennings, Alexis		0-0	0-0	0-0	0	0	0	0	0	0	2	0	1	4
45	Rice, Alyssa		1-3	0-0	0-0	1	0	1	3	2	0	1	0	2	18
	Team					3	2	5							
	Totals		21-59	6-21	26-33	12	28	40	21	74	9	19	5	9	200
3FC	6 % 1st Half: 9-30 30.0% 6 % 1st Half: 2-11 18.2% 6 % 1st Half: 4-4 100.0	2nd	half: 4	-29 41.4 -10 40.0 -29 75.9	% Gan	ne:	21-59 6-21 26-33	28	.6% .6% .8%						Deadball ebounds 4

Officials: Dee Kantner, Bryan Enterline, Jesse Dickerson Technical fouls: #8/9 Baylor-None. #11/10 Kentucky-None.

ore by periods	1st	2nd	Total
#8/9 Baylor	34	30	64
#11/10 Kentucky	24	50	74

Largest lead - BU by 14 2nd-18:31, UK by 10 2nd-00:07. BU led for 24:08. UK led for 10:51. Game was tied for 04:44.

Notables: UK improved to 23-13 in Rupp Arena ... Cats clawed back from a 14-

point second-half deficit to tie the 10th-largest comeback in school history and second-largest in the Mitchell era ... O'Neill scored 18 of her team-high 22 points in the second half ... O'Neill went 0-of-10 from the 3-point line before hitting her first trey with 1:04 left in the game ... Epps and O'Neill scored 13 of Cats' final 14 points.

#13/9 KENTUCKY 71, CENTRAL MICHIGAN 68

NOV. 22, 2014 • MT. PLEASANT, MICH. (MCGUIRK ARENA)



Official Basketball Box Score -- Game Totals -- Final Statistics #13/9 Kentucky vs Central Michigan 11/22/14 8:00 p.m. at Mount Pleasant, Mich. (McGuirk Arena)



#13/9 Kentucky 71 • 4-0

			Total	3-Ptr		Rel	oour	ıds							
22	Player		FG-FGA	FG-FGA	FT-FTA	Off	Def	Tot	PF	TP	Α	TO	Blk	StI	Min
05	Goodin-Rogers, Kyvin	f	2-9	1-4	3-4	2	5	7	1	8	0	- 1	0	- 1	23
50	Bishop, Azia	с	3-5	0-0	0-0	4	7	11	4	6	0	- 1	3	0	24
00	O'Neill, Jennifer	g	7-21	5-15	0-0	2	0	2	3	19	2	5	0	1	27
03	Thompson, Janee	g	1-6	1-3	0-0	1	- 1	2	4	3	4	2	0	2	25
13	Goss, Bria	g	1-3	0-2	4-5	0	4	4	2	6	2	4	0	2	28
12	Sidney, Jelleah		0-1	0-0	0-0	0	1	- 1	1	0	0	0	0	0	2
15	Harper, Linnae		5-11	0-1	0-1	5	- 1	6	1	10	0	3	0	5	22
25	Epps, Makayla		6-12	0-2	0-1	1	3	4	0	12	4	2	0	2	30
35	Jennings, Alexis		1-3	1-1	2-2	2	1	3	2	5	0	1	0	0	9
45	Rice, Alyssa		1-3	0-0	0-0	1	1	2	4	2	0	- 1	0	0	10
	Team					3	- 1	4							
	Totals		27-74	8-28	9-13	21	25	46	22	71	12	20	3	13	200
3FG	6 % 1st Half: 19-45 42.2% 6 % 1st Half: 5-14 35.7% 6 % 1st Half: 4-5 80.0%	2nc	half: 3-	29 27.6 14 21.4 -8 62.5	% Gan	ne:	27-74 8-28 9-13	28	.5% l.6% l.2%						Deadball ebounds 1

Central Michigan 68 • 1-1 Total 3-Ptr

			Total	3-Ptr		Ret	oour	ıds							
##	Player		FG-FGA	FG-FGA	FT-FTA	Off	Def	Tot	PF	TP	Α	TO	Blk	Stl	Min
20	COTTON, Jewel	f	3-7	0-0	2-4	2	3	5	3	8	3	3	2	2	25
32	BRACEY, Jas'Mine	f	3-7	0-0	3-6	8	2	10	2	9	0	4	4	0	22
03	GREEN, Jessica	g	7-20	1-6	1-2	3	1	4	1	16	2	- 1	0	2	29
12	TAMM, Kerby	g	1-3	1-3	0-0	0	- 1	- 1	1	3	2	0	0	1	26
23	BRADFORD, Crystal	g	2-12	0-3	2-2	0	6	6	4	6	4	5	1	0	30
01	TURNER, Da'Jourie		0-2	0-0	0-0	1	3	4	0	0	0	2	0	0	13
02	JONES, Lorreal		3-8	0-0	6-9	5	5	10	1	12	0	2	1	3	28
10	BREEN, Cassandra		3-4	3-3	2-2	0	4	4	2	11	0	2	0	0	15
14	CORLEY, Amani		1-1	0-0	0-0	0	2	2	0	2	0	2	0	0	11
15	LYNN, Chelsea		0-0	0-0	1-2	0	0	0	0	1	0	1	0	0	1
	Team					1	- 1	2							
	Totals		23-64	5-15	17-27	20	28	48	14	68	11	22	8	8	200
3FC	6 % 1st Half: 1-7 14.3%	2nc	half: 4	-29 44.8 -8 50.0 -17 58.8	% Gan		3-64 5-15 7-27	33	.9% .3% .0%						Deadball ebounds 6,1

Officials: Barb Smith, Bob Enterline, Mark Berger Technical fouls: #13/9 Kentucky-None. Central Michigan-None. Attendance: 2361

nts in	41				nulled	_
CMU	34	22	14	7	26	
UK	34	21	15	17	29	

Notables: The Cats led by as many as 20 points in the game ... CMU pulled as close as three points twice, the final time with 40 seconds to go in the game ... CMU outscored UK 40-24 in the second half ... O'Neill hit a career-high tying five 3s ... Marked UK's eight straight road win in the regular season vs. a non-conference foe.

ILLINOIS 77, #9/10 KENTUCKY 71

NOV. 27, 2014 • ST. THOMAS, V.I. (UVI SPORTS & FITNESS CENTER)



Official Basketball Box Score -- Game Totals -- Final Statistics
Illinois vs Kentucky
11/27/14 7:00 p.m.AST at St. Thomas, U.S. Virgin Islands



Illinois 77 • 5-0

			Total	3-Ptr		Rel	oour	ıds							
##	Player		FG-FGA	FG-FGA	FT-FTA	Off	Def	Tot	PF	TP	Α	TO	Blk	StI	Min
32	WHITE, Chatrice	f	10-13	1-1	2-2	0	4	4	4	23	0	3	3	2	37
34	GRANT, Jacqui	f	4-10	1-4	0-0	1	5	6	5	9	1	3	2	0	36
15	SIMMONS, Kyley	g	2-7	2-6	11-12	0	1	- 1	2	17	1	4	0	0	36
20	CARTER, Brittany	g	2-7	1-3	0-0	0	5	5	5	5	8	2	1	5	30
22	CRAWFORD, Ivory	g	7-10	0-0	8-12	1	2	3	4	22	1	5	0	3	35
05	ODEN, Nia		0-0	0-0	0-0	0	0	0	1	0	0	0	0	0	1
10	COLEMAN, Amarah		0-0	0-0	1-2	1	3	4	3	1	6	6	0	0	17
12	McCONNELL, Ashley		0-0	0-0	0-1	0	0	0	0	0	0	0	0	0	5
25	CATTENHEAD, Kennedy		0-0	0-0	0-1	0	0	0	3	0	0	2	0	0	3
	Team					2	5	7							
	Totals		25-47	5-14	22-30	5	25	30	27	77	17	25	6	10	200
3FC	% 1st Half: 2-7 28.6%	no	half: 3	-24 54.2 -7 42.9 -16 87.5	% Gan	ne:	25-4 5-14 22-30	35	1.2% 1.7% 1.3%						Deadball Sebounds 4,1

Kentucky 71 • 4-1

			IUtai	3-PU		Rei	Jour	ius							
##	Player		FG-FGA	FG-FGA	FT-FTA	Off	Def	Tot	PF	TP	Α	TO	Blk	Stl	Min
05	Goodin-Rogers, Kyvin	f	2-5	0-0	4-6	3	3	6	2	8	0	- 1	- 1	0	22
50	Bishop, Azia	с	6-7	0-0	1-6	4	3	7	2	13	0	2	- 1	1	27
00	O'Neill, Jennifer	g	5-11	0-3	7-8	0	2	2	5	17	2	2	0	0	27
03	Thompson, Janee	g	2-9	0-2	1-2	1	1	2	4	5	2	6	1	1	34
13	Goss, Bria	g	2-5	0-0	0-0	1	0	1	5	4	3	2	0	0	18
15	Harper, Linnae		0-5	0-1	2-2	0	2	2	4	2	1	3	0	3	27
24	Coe, Jaycee		0-0	0-0	0-0	0	0	0	0	0	0	0	0	1	1
25	Epps, Makayla		7-11	0-0	6-9	1	4	5	2	20	2	0	0	2	32
35	Jennings, Alexis		0-2	0-0	0-0	1	1	2	0	0	0	1	0	0	6
45	Rice, Alyssa		1-3	0-0	0-0	1	1	2	2	2	0	3	1	0	6
	Team					2	3	5				- 1			
	Totals		25-58	0-6	21-33	14	20	34	26	71	10	21	4	8	200
3FG	6 % 1st Half: 13-31 41.9% 6 % 1st Half: 0-2 0.0% 6 % 1st Half: 7-13 53.8%	2nd	half: 0	-27 44.4 -4 0.0 -20 70.0	% Gan	ne:	0-6 21-33	C	1.1% 1.0% 1.6%						Deadball ebounds 5,1

Attendance. 2014 ezybonds Global Payments,U.S. Virgin Islands Paradise Jam Women's Basketball Tournament Presented by Basketball Travelers

]		I in	
			In Off 2nd
	Points ILL		

Notables: UK fell in the opening game of the Paradise Jam, its first loss to an unranked opponent since falling at Florida on Feb. 9, 2014 ... UK's 367-game streak of hitting at least one 3-pointer was snapped ... Epps' 20 points were a career-high ... O'Neill scored 14 of her 17 points in the second half ... It marked UK's fourth straight loss to Illinois in the all-time series.

#9/10 KENTUCKY 61, SOUTH FLORIDA 57

NOV. 29 2014 • ST. THOMAS, V.I. (UVI SPORTS & FITNESS CENTER)





		5	1	<u>_</u> ,	
K	ent	uc	kv	61	

Official Basketball Box Score – Game Totals – Final Statistics **Kentucky vs USF** 11/29/14 9:15 p.m.AST at St. Thomas, U.S. Virgin Islands

ky 61 • 6-1 | Total | 3-Ptr | Rebounds | FG-FGA | FG-FGA | FT-FTA | Off Def Tot | PF | O-1 | O-2 | O-2 | O-3 | R | R | A | O-2 | O-3 | R | A | O-2 | O-3 | R | A | O-3 | O-3 | A | O-3 | O Player Goodin-Rogers, Kyvin Bishop, Azia O'Neill, Jennifer Thompson, Janee Goss, Bria Harper, Linnae Epps, Makayla Jennings, Alexis Rice, Alyssa Team TP A TO BIK 0 1 4 0 1 0 0 2 17 1 2 0 15 1 0 0 10 0 1 1 3 1 2 0 12 2 1 0 0 0 1 1 3 1 2 1 1 200 FG % 1st Half: 9-27 33.3% 2nd half: 10-26 38.5% Game: 19-53 35.8% 3FG % 1st Half: 1-2 50.0% 2nd half: 0-0 0.0% Game: 1-2 50.0% FT % 1st Half: 7-12 58.3% 2nd half: 15-24 62.5% Game: 22-36 61.1%

USF 57 • 5-2

			Total	3-Ptr		Rel	ooun	ids .							
**	Player		FG-FGA	FG-FGA	FT-FTA	Off	Def	Tot	PF	TP	Α	TO	Blk	Stl	Min
20	FERREIRA, Laura	f	1-5	1-4	4-7	3	2	5	3	7	0	0	0	- 1	23
24	JENKINS, Alisia	f	2-9	0-0	2-2	1	4	5	4	6	0	2	1	0	35
45	WEBER, Katelyn	С	0-0	0-0	0-2	0	- 1	1	4	0	0	0	0	0	11
10	WILLIAMS, Courtney	g	10-27	0-3	3-4	0	5	5	1	23	2	1	1	2	34
23	STRINGFIELD, Shaleth	g	3-4	0-0	1-2	0	3	3	4	7	1	1	0	0	15
03	TAYLOR, Tamara		3-7	2-5	0-0	1	1	2	4	8	1	1	0	0	20
13	MARCOS CANEDO, Laur		0-4	0-1	0-0	1	2	3	2	0	1	1	0	0	26
14	CASHIN, Paige		0-0	0-0	0-0	0	0	0	0	0	0	0	0	0	2
15	NAYLOR, Shavontae		2-4	0-0	2-4	3	3	6	4	6	0	0	0	0	18
22	FLORES, Laia		0-0	0-0	0-1	0	0	0	0	0	1	0	0	0	4
32	JESPERSEN, Maria		0-1	0-0	0-0	0	3	3	0	0	0	0	0	0	12
	Team					3	2	5				- 1			
	Totals		21-61	3-13	12-22	12	26	38	26	57	6	7	2	3	200

FG % 1st Half: 13-34 38.2% 2nd half: 8-27 29.6% Game: 21-61 34.4% 3FG % 1st Half: 2-9 22.2% 2nd half: 14-4 25.0% Game: 3-13 23.1% FT % 1st Half: 1-4 25.0% 2nd half: 11-18 61.1% Game: 12-22 54.5%

Officials: Dee Kantner, Mark Merritt, Fatou Clsoke-Stevens
Officials: Dee Kantner, Mark Merritt, Fatou Clsoke-Stevens
Altendance: 2347
Livy-None. USF-None.
Altendance: 2347
Livy-None. USF-None.
Altendance: 2347
Livy-None.
Alte

		2nd	Total
Kentucky	26	35	61
USF	29	28	57

Score tied - 2 times. Lead changed - 1 time

Notables: UK won the Reef Division of the Paradise Jam ... Epps was named MVP, while O'Neill was named to the All-Tournament team ... UK trailed for the first 32:45 of the game before taking its first lead at 5:36 to go ... Epps had 11 points in the second half.

#9/10 KENTUCKY 92, OKLAHOMA 88 OT

NOV. 28, 2014 • ST. THOMAS, V.I. (UVI SPORTS & FITNESS CENTER)



Official Basketball Box Score -- Game Totals -- Final Statistics **Kentucky vs Oklahoma** 11/28/14 7:00 p.m.AST at St. Thomas, U.S. Virgin Islands



**	Player		FG-FGA	FG-FGA	FT-FTA	Off	Def	Tot	PF	TP	Α	TO	Blk	Stl	Min
05	Goodin-Rogers, Kyvin	r	0-1	0-1	1-2	1	1	2	2	1	0	0	1	0	3
50	Bishop, Azia	r	2-5	0-0	0-1	1	3	4	2	4	0	2	- 1	- 1	24
00	O'Neill, Jennifer	9 l	2-10	2-5	6-8	1	- 1	2	5	12	0	- 1	0	- 1	20
03	Thompson, Janee	9 l	3-14	1-5	4-5	0	0	0	3	11	0	3	0	0	38
13	Goss, Bria	9 l	1-6	0-3	5-10	2	2	4	2	7	- 1	3	0	2	33
15	Harper, Linnae		10-21	1-3	2-6	7	5	12	4	23	2	5	0	4	33
25	Epps, Makayla		9-14	0-1	11-15	3	7	10	3	29	4	2	- 1	3	41
35	Jennings, Alexis		0-2	0-1	3-4	0	- 1	1	4	3	0	4	- 1	0	12
45	Rice, Alyssa		0-4	0-0	2-2	1	7	8	5	2	0	2	- 1	0	21
	Team					1	2	3							
	Totals	٦	27-77	4-19	34-53	17	29	46	30	92	7	22	5	11	225
FC	6 % 1st Half: 10-29 34.5% 2r	nd	half: 12	-39 30.8	1% OT:	5-9		55.69		ame:	27-	77	35.19	6 1	Deadball
				10 20.0		0-1		0.09		ame:	4-1		21.19		ebounds 18.1
FI	「% 1st Half: 13-21 61.9% 2r	nd	half: 18	-24 75.0	1% OT:	3-8	3	37.59	6 G	ame:	34-	53	64.29	6	10,1

OF	dahoma 88 • 3-2														
			Total	3-Ptr		Reb	oun	ds							
**	Player		FG-FGA	FG-FGA	FT-FTA	Off	Def	Tot	PF	TP	Α	TO	Blk	Stl	Min
24	CAMPBELL, Sharane	f	7-12	2-2	7-11	1	5	6	1	23	3	6	0	3	40
32	WILLIAMS, Lanesia	f	4-10	0-0	0-0	1	1	2	5	8	1	0	1	0	21
42	WILLIAMS, Kaylon	с	2-4	0-0	1-2	3	5	8	5	5	0	3	0	0	19
10	LITTLE, Peyton	9	5-9	0-1	1-2	0	3	3	5	11	0	4	0	1	25
21	ORTIZ, Gabbi	9	4-8	1-4	0-4	3	4	7	5	9	4	7	0	1	41
01	KORNET, Nicole		7-14	3-6	4-5	0	7	7	5	21	1	2	0	- 1	27
02	EDWARDS, T'ona		0-2	0-1	2-2	0	0	0	2	2	0	0	0	0	3
11	WYATT, Derica		0-1	0-1	0-2	0	0	0	0	0	2	0	0	1	9
13	RITCHIE, Whitney		0-0	0-0	0-0	0	0	0	0	0	0	0	0	0	0+
23	MANNING, Maddie		1-3	0-1	1-2	0	0	0	4	3	0	4	0	0	5
25	CARTER, Gioya		1-4	0-0	0-0	2	1	3	5	2	1	- 1	0	0	13
30	TREECE, McKenna		1-4	0-1	2-3	2	6	8	3	4	0	2	1	0	22
	Team					2	1	3							
	Totals		32-71	6-17	18-33	14	33	47	40	88	12	29	2	7	225
F	3 % 1st Half: 14-39 35.9%	2nd	half: 15	-24 62.5	% OT:	3-8	3	7.5%	6 0	ame:	32-	71	45.19	6	Deadball
				-5 60.0		1-5		0.0%		Same:	6-		35.39		tebounds

Officials. Carla Fountain, Barb Smith, T. Cruise Technical Toulls: Kentucky-None. Oklahoma-KORNET, Nicole. Attendance: 1988 2014 ezybonds Global Payments, U.S. Virgin Islands Paradise Jam Presented by Basketball Travelers

Score by periods	1st	2nd	ОТ	Total
Kentucky	35	44	13	92
Oklahoma	38	41	9	88
Last FG - UK OT-00:42, OU OT-00: Largest lead - UK by 9 2nd-07:14,		0.1-1	17:07	
UK led for 13:04. OU led for 28:47.				03:00.

Notables: Epps charted a career-high in points and rebounds and recorded her first career double-double ... Harper inked her second double-double of the season ... UK clawed back from an eight-point deficit with just 1:20 to go in the game to force overtime ... Rice grabbed a career-high eight rebounds in the win ... Marked UK's first win over Oklahoma in school history.

#13/13 KENTUCKY 82, NORTHERN KENTUCKY 64

DEC. 3 2014 • LEXINGTON, KY. (MEMORIAL COLISEUM)



Official Basketball Box Score -- Game Totals -- Final Statistic: Northern Kentucky vs #13/13 Kentucky 12/3/14 7:02 pm at Memorial Coliseum, Lexington, KY



Northern Kentucky 64 • 4-4

Total 3-Ptr

		Iotai	3-PU		Ret	ouri	ius .							
**	Player	FG-FGA	FG-FGA	FT-FTA	Off	Def	Tot	PF	TP	Α	TO	Blk	Stl	Min
31	DOSS, Melody f	4-6	1-2	2-3	0	3	3	5	11	2	3	0	0	16
32	GERRETY, Kaitlyn c	6-10	1-3	0-0	0	7	7	5	13	0	3	- 1	- 1	26
00	DAVIS, Shar'Rae g	1-7	0-5	2-2	2	4	6	1	4	2	7	- 1	- 1	24
10	ROUSH, Christine g	4-9	3-6	2-2	2	0	2	4	13	1	3	0	- 1	19
22	WIEGMAN, Kelley g	2-5	1-2	4-4	3	1	4	2	9	2	2	0	- 1	38
01	SANDERS, Faith	0-1	0-0	0-0	0	0	0	1	0	О	- 1	0	0	3
04	TERRY, Mikayla	0-0	0-0	0-0	0	0	0	0	0	0	- 1	0	0	6
05	GAYHEART, Rianna	0-2	0-1	0-1	1	3	4	4	0	3	4	0	0	29
15	KINCH, Sarah	0-0	0-0	0-0	0	0	0	1	0	0	0	0	0	5
23	UETRECHT, Kasey	0-4	0-3	2-2	0	5	5	1	2	0	0	- 1	0	14
44	FRANSON, Molly	4-6	0-1	4-4	1	2	3	5	12	0	2	0	- 1	20
	Team				0	2	2							
	Totals	21-50	6-23	16-18	9	27	36	29	64	10	26	3	5	200
E (6 % 1st Half: 10-23 43.5% 2n	half: 11	-27 40 7	% Gan	ne: 3	1-50	1 42	.0%						Deadb
			10 20.0			6-23		.1%						ebour
F	Г % 1st Half: 10-11 90.9% 2n	d half: 6	-7 85.7	% Gan	ne: 1	6-18	88	.9%						2
	3/13 Kentucky 82 • 7-1													
	3/13 Kelltucky 62 4 7-1	Total	3-Ptr		Dok	ooun	de							
	Player		FG-FGA	ET ETA				PF	TP	Α	то	BIK	Sti	Mir
05	Goodin-Rogers, Kyvin f	7-12	2-2	3-4	4	0	4	3	19	- ô	2	1	3.1	16
50		4-6	0-0	1-8	5	1	6	2	9	3	3	ò	2	21
00		1-4	0-0	0-0	6	ó	ő	4	2	Ö	3	Ö	3	15
03		3-8	0-2	2-2	lő	3	3	1	8	4	5	0	5	33
		4-5	1-2	7-10	2	2	4	- 1	16	0	0	0	2	
13	Goss, Bria g													
13 15 25	Goss, Bria g Harper, Linnae Epps, Makayla	5-10 4-11	0-0 1-2	3-7 2-4	3	0	3	2	13	4	1	0	1	28 24 32

0-3 0-1 1-4 0 4 4 2 1 0 1 0 0 0 18 0-1 0-0 3-4 1 2 3 5 3 1 1 0 0 0 13 0-1 28-60 4-9 22-43 18 20 38 20 82 13 16 1 16 200 FG % 1st Half: 15-29 51.7% 2nd half: 13-31 41.9% Game: 28-60 46.7% 3FG % 1st Half: 4-8 50.0% 2nd half: 0-1 0.0% Game: 4-9 44.4% FT % 1st Half: 11-17 64.7% 2nd half: 11-26 42.3% Game: 22-43 51.2%

Officials: Jesse Dickerson, Jennifer Rezac, Erica Bradley Technical fouls: Northern Kentucky-None. #13/13 Kentucky-None.

by periods	1st	2nd	Total		Lin.	Off	
orthern Kentucky	34	30	64	Points	Paint	T/O	CH
13/13 Kentucky	45	37	82	NKU	24	9	10
				UK	38		15

Notables: Goodin-Rogers scored 16 of her career-high 19 points in 10 minutes of play in the first half ... Goss' 16 points were a season high ... Marked UK's 47th regular-season non-conference win in Memorial Coliseum.

#13/13 KENTUCKY 77, #7/7 LOUISVILLE 68

DEC.7, 2014 • LOUISVILLE, KY. (KFC YUM! CENTER)



Official Basketball Box Score -- Game Totals -- Final Statistics
KENTUCKY vs LOUISVILLE
12/7/14 2:02PM at KFC Yum! Center, Louisville, KY



KENTUCKY 77 • 8-1

			· IOtai	3-1-11		. Kei	Jour	ius .							
22	Player		FG-FGA	FG-FGA	FT-FTA	Off	Def	Tot	PF	TP	Α	TO	Blk	StI	Min
05	Goodin-Rogers, Kyvin	f	1-4	0-2	4-4	0	5	5	5	6	1	2	0	2	20
50	Bishop, Azia	f	1-1	0-0	0-0	0	1	1	5	2	0	2	0	0	10
00	O'Neill, Jennifer	g	6-16	0-1	5-10	1	4	5	4	17	1	3	1	1	37
03	Thompson, Janee	g	5-10	1-1	8-10	2	3	5	2	19	0	6	0	4	33
13	Goss, Bria	g	5-6	1-2	0-0	1	0	1	3	11	2	2	1	1	35
15	Harper, Linnae		5-9	1-1	1-3	0	8	8	3	12	2	2	0	1	17
25	Epps, Makayla		4-11	0-0	2-3	1	3	4	0	10	2	2	0	2	30
35	Jennings, Alexis		0-0	0-0	0-0	0	0	0	1	0	0	1	0	0	3
45	Rice, Alyssa		0-3	0-0	0-0	2	1	3	4	0	0	1	0	1	15
	Team					2	0	2							
	Totals		27-60	3-7	20-30	9	25	34	27	77	8	21	2	12	200
3FG	6 % 1st Half: 12-33 36.4% 6 % 1st Half: 1-4 25.0% 6 % 1st Half: 4-11 36.4%	2nc	half: 2	-27 55.6 -3 66.7	% Gan	ne:	27-60 3-7 20-30	42	.0% .9%						Deadball ebounds 4.1

LOUISVILLE 68 • 8-1

			Total	3-Ptr		Ret	ooun	ıds .							
22	Player		FG-FGA	FG-FGA	FT-FTA	Off	Def	Tot	PF	TP	Α	TO	Blk	StI	Min
00	HAMMOND, Sara	f	3-6	0-2	5-6	1	4	5	4	11	0	3	0	- 1	27
02	HINES-ALLEN, Myisha	f	7-15	0-0	3-6	1	8	9	4	17	0	5	1	- 1	27
04	MOORE, Mariya	f	4-9	0-2	6-9	2	4	6	3	14	2	3	0	2	36
21	SMITH, Bria	g	3-6	0-1	9-10	0	4	4	4	15	2	6	1	2	29
22	SCHIMMEL, Jude	g	0-6	0-0	0-0	0	2	2	5	0	4	4	1	3	26
11	CARTER, Arica		2-6	0-0	0-0	1	1	2	2	4	0	2	0	0	14
12	DYER, Shawnta'		1-3	0-0	1-2	4	1	5	1	3	1	0	0	0	15
15	DEINES, Megan		0-1	0-0	0-0	0	1	1	0	0	0	2	1	0	16
32	HENDERSON, Emmonni		2-6	0-0	0-0	4	5	9	3	4	0	2	0	0	10
	Team					3	0	3				1			
	Totals		22-58	0-5	24-33	16	30	46	26	68	9	28	4	9	200
3FC	% 1st Half: 0-2 0.0%	2nc	half: 0	-29 24.1 -3 0.0 -17 70.6	% Gan		2-58 0-5 24-33	0	.9% .0% .7%						Deadball ebounds 3

Officials: Dee Kantner, Denise Brooks, Daryl Humphrey Technical fouls: KENTUCKY-None. LOUISVILLE-None.

Score by periods	1st	2nd	Total
KENTUCKY	29	48	77
LOUISVILLE	42	26	68

Last FG - UK 2nd-01:01, LOU 2nd-00:19. Largest lead - UK by 9 2nd-00:29, LOU by 16 1st-06:44. UK led for 02:40, LOU led for 35:29, Game, was tied for 01:21.

Points	In Paint 34	Off T/O 27	2nd Chance 4	Fast Break 8	Bench 22
LOU	36	13	16	10	11
	Scr	are tied	- 2 times		

Notables: UK won its fourth straight game over Louisville, including second in the KFC Yum! Center ... UK came back from a 16-point first half deficit to win, tying the largest comeback in the Mitchell era and seventh-largest in school history ... Thompson netted a season-high 19 points and hit a crucial 3-pointer with 3:30 to play, giving UK a lead it would not relinquish ... All five guards netted double figures.

#8/8 KENTUCKY 71, BELMONT 55

DEC. 14 2014 • LEXINGTON, KY. (MEMORIAL COLISEUM)



Official Basketball Box Score -- Game Totals -- Final Statistics **Belmont vs #8/8 Kentucky**12/14/14 6:02 pm at Memorial Coliseum, Lexington, KY



Belmont	55	•	2-

Be	mont 55 • 2-7													
		Total	3-Ptr		Reb	oun	ds							
00	Player	FG-FGA	FG-FGA	FT-FTA	Off [Def	Tot	PF	TP	Α	TO	Blk	Stl	Min
03	JOUBRAN, Frankie 1	3-11	0-0	0-0	3	4	7	1	6	0	2	0	0	31
14	THOMPSON, Lauren	1-6	0-0	2-4	2	0	2	0	4	0	2	0	0	18
01	TARRENCE, Adrienne	0-1	0-0	1-2	0	5	5	1	1	3	2	0	0	19
12	JONES, Sierra	4-6	0-1	2-2	1	1	2	4	10	2	8	1	- 1	31
13	LUFFMAN-HARTSFIELD, g	3-9	1-3	3-4	2	4	6	2	10	2	2	0	0	31
00	PERRY, Kia	0-0	0-0	0-0	0	0	0	0	0	0	1	0	0	1
02	MILLS, Taylor	3-5	1-3	6-7	0	0	0	3	13	2	2	0	2	28
10	CARROLL, Katie	0-2	0-1	0-0	0	0	0	0	0	0	0	0	1	11
11	BUNDY, Katelin	0-0	0-0	0-0	0	0	0	0	0	0	0	0	0	1
22	COHLMEYER, Natalie	0-0	0-0	0-0	0	0	0	0	0	0	0	0	0	1
30	BRYCE, Blair	1-2	0-0	1-2	1	0	1	1	3	0	0	1	0	5
50	McCABE, Sally	4-8	0-2	0-0	0	4	4	2	8	- 1	0	2	0	23
	Team				2	5	7				2			
	Totals	19-50	2-10	15-21	11	23	34	14	55	10	21	4	4	200
FG	% 1st Half: 10-26 38 5% 2r	d half- 9	-24 37 5	5% Gan	ne 1	9-50	38	0%						Deadball
3FG	% 1st Half: 2-5 40.0% 2r	d half: (0.0	0% Gan	ne: 2	-10	20	.0%					R	ebounds
FT	% 1st Half: 5-8 62.5% 2r	d half: 10	0-13 76.9	9% Gan	ne: 1	5-21	71	.4%						3,1
#8	/8 Kentucky 71 • 10-1													
		Total	3-Ptr		Reb	oun	ds .							
00	Player	FG-FGA	FG-FGA	FT-FTA	Off [Def	Tot	PF	TP	Α	TO	Blk	Stl	Min
05	Goodin-Rogers, Kyvin	3-4	2-3	0-2	1	0	1	3	8	0	0	0	0	10

00	Player		FG-FGA	FG-FGA	FT-FTA	Off	Def	Tot	PF	TP	Α	TO	Blk	Stl	Min
05	Goodin-Rogers, Kyvin	f	3-4	2-3	0-2	1	0	1	3	8	0	0	0	0	10
45	Rice, Alyssa	С	1-3	0-0	2-2	0	2	2	1	4	0	2	1	0	21
00	O'Neill, Jennifer	g	1-7	1-6	0-0	0	1	1	3	3	2	2	0	0	26
03	Thompson, Janee	g	5-12	1-2	1-1	0	2	2	1	12	4	3	0	- 1	29
13	Goss, Bria	g	0-0	0-0	0-0	0	0	0	1	0	0	0	0	0	3
15	Harper, Linnae		6-14	0-1	0-0	5	2	7	3	12	2	0	0	0	30
24	Coe, Jaycee		0-2	0-2	0-0	0	0	0	1	0	0	0	0	0	8
25	Epps, Makayla		2-8	1-3	2-2	1	2	3	1	7	2	1	0	0	30
35	Jennings, Alexis		3-7	0-2	4-4	2	3	5	2	10	0	0	1	0	14
50	Bishop, Azia		7-12	0-0	1-2	5	7	12	1	15	0	3	4	3	29
	Team					4	3	7							
	Totals		28-69	5-19	10-13	18	22	40	17	71	10	11	6	4	200

Score by periods	1st	2nd	Total
Belmont	27	28	55
#8/8 Kentucky	34	37	71

Last FG - BEL 2nd-00:56, UK 2nd-00:39. Largest lead - BEL by 1 1st-17:21, UK by 16 2nd-02:40. BEL led for 00:52. UK led for 37:19. Game was tied for 01:36

FG % 1st Half: 13-34 38.2% 2nd half: 15-35 42.9% Game: 28-69 40.6% 3FG % 1st Half: 2-10 20.0% 2nd half: 3-9 33.3% Game: 5-19 26.3% FT % 1st Half: 6-6 100.0 2nd half: 4-7 57.1% Game: 10-13 76.9%

Notables: UK won its ninth straight home game ... With UK holding a slight 43-38 lead, the Cats held Belmont scoreless for 3:18 and went on a 9-2 run to take a 12point lead at 52-40 ... Bishop charted her second double-double of the season.

#8/8 KENTUCKY 78, MIDDLE TENNESSEE 62

DEC. 12, 2014 • LEXINGTON, KY. (MEMORIAL COLISEUM)



Official Basketball Box Score -- Game Totals -- Final Statistics Middle Tennessee Sta vs #8/8 Kentucky 12/12/14 9:06 pm at Memorial Coliseum, Lexington, KY



8 17 200

| Total | 3-Pt | Rebounds | Fort | 3-Pt | Rebounds | FG-FGA| FT-FFA| Off Def Tot | PF | FT-FGA| FT-FGA Player PARKER, Cheyenne JONES, Olivia PETTY, Jivi DOW, China WARDEN, Caroline SISSOM, Abbey CASON, Shanice EDWARDS, Brea REUTER, Rebecca LYON, Gabby PORTER, Tianna Team 28 25 31 9 12 2 7 8 7 5

Team Totals

#8/8 Kentucky 78 • 9-1

		· IUtai	3-1-11		Kepc	Julius							
Player		FG-FGA	FG-FGA	FT-FTA	Off D	ef To	t PF	TP	Α	TO	Blk	Stl	Min
Goodin-Rogers, Kyvin	f	1-2	1-1	1-2	2	2 4	1 1	4	0	1	0	1	11
Rice, Alyssa	с	1-3	0-0	1-2	2	3 5	5 1	3	0	2	2	1	19
O'Neill, Jennifer	g	8-14	2-4	4-4	1	3 4	1 1	22	1	6	0	2	33
Thompson, Janee	g	4-10	0-0	1-1	0	0 0	5	9	3	5	0	1	24
Goss, Bria	g	3-7	1-2	2-2	1	1 2	2 2	9	1	3	0	1	27
Harper, Linnae		2-11	0-0	0-0	3	5 8	3 1	4	0	4	1	2	19
Epps, Makayla		6-6	0-0	0-2	2	3 5	0	12	6	3	0	0	32
Jennings, Alexis		3-6	1-1	4-4	3	4 7	1 1	11	0	2	2	0	18
Bishop, Azia		2-3	0-0	0-1	1	3 4	1 2	4	0	2	1	0	17
Team					3		3						
Totals		30-62	5-8	13-18	18 2	29 47	1 14	78	11	28	6	8	200
3 % 1st Half: 3-4 75.0%	2nd	half: 2	-4 50.C	1% Gan	ne: 5	-8 6	2.5%						Deadball ebounds 3
	Goodin-Rogers, Kyvin Rice, Alyssa O'Neill, Jennifer Thompson, Janee Goss, Bria Harper, Linnae Epps, Makayla Jennings, Alexis Bishop, Alexis Bishop, Alexis 7 totals 3% 1st Half: 16-31 51.6% 3% 1st Half: 3-4 75.0%	Goodin-Rogers, Kyvin r Rice, Alyssa O'Neill, Jennifer g Thompson, Janee g Goss, Bria Harper, Linnae Epps, Makayla Jennings, Alexis Bishop, Azla Team 7 Totals 51.6% 2nc % 1st Half: 16-31 51.6% 2nc % 1st Half: 3-4 75.0% 2nc	Player FG-FCA	Player FG-FGA FG-FGA G-FGA G-FGA	Player FG-FGA FG-FGA FT-FTA FT-FTA FT-FTA FG-FGA FT-FTA FT-FTA	Player FG-FGA FG-FGA FG-FGA FT-TA Off D	Player FG-FGA FG-FGA FG-FGA FG-FTA Off Def TO GOOdin-Rogers, Kyvin 1-2 1-1 1-2 2 2 2 4 4 4 3 4 5 4 4 4 4 3 4 4 4 4 4	Player FG-FGA FG-FGA FT-FTA OFF Def Tot PG-GOOdin-Rogers, Kyvin 1 -2 1-1 1-2 2 2 4 1 1 1-2 2 2 3 5 1 1 1 1 1 1 2 2 2 4 1 1 1 1 1 1 1 1 1	Player FG-FGA FG-FGA FT-FTA Off Def Tot PF TP	Player FG-FGA FC-FGA T-1-FTA OFF Def TOF TO	Player	Player	Player FG-FGA FG-FGA FT-FTA Off Def Tot PF TP A TO BIK StI

Officials: Bob Trammell, Dee Kantner, Michael McConnell Technical fouls: Middle Tennessee Sta-None. #8/8 Kentucky-None Attendance: 4761

	2nd	Total
26	36	62
41	37	78
		26 36 41 37

| In Off 2nd Fast | Points Paint T/O Chance Break Bench | MT 42 30 11 10 10 UK 36 17 16 8 31

Notables: UK won its eighth straight home game ... UK went on an 18-2 run to give UK an 11-point lead at 27-16 after trailing 14-9 ... Alyssa Rice earned her first career start ... Alexis Jennings came off the bench for a career-high 11 points all in the first half ... O'Neill charted her third 20-point scoring game of the season ... The Cats committed a season-high 28 turnovers.

#13/13 DUKE 89, #8/8 KENTUCKY 68

DEC. 21, 2014 • DURHAM, N.C. (CAMERON INDOOR STADIUM)



Official Basketball Box Score -- Game Totals -- Final Statistics #8/8 Kentucky vs #13/13 Duke 12-21-14 3:00 PM at Durham, N.C. (Cameron Indoor Stadium)



#8/8 Kentucky 68 • 10-2

			Total	3-Ptr		Re	bour	nds							
00	Player		FG-FGA	FG-FGA	FT-FTA	Off	Def	Tot	PF	TP	Α	TO	Blk	Stl	Min
05	Goodin-Rogers, Kyvin	f	0-8	0-4	3-4	4	2	6	3	3	0	0	0	0	13
45	Rice, Alyssa	С	0-4	0-0	0-2	3	0	3	2	0	0	2	0	0	16
00	O'Neill, Jennifer	g	5-21	2-12	5-8	0	1	1	1	17	3	2	0	4	36
03	Thompson, Janee	g	2-4	0-0	2-4	1	3	4	5	6	0	3	0	0	17
15	Harper, Linnae	g	1-8	0-0	0-0	3	2	5	4	2	2	1	0	2	25
24	Coe, Jaycee		0-4	0-4	0-0	0	0	0	1	0	1	1	1	0	11
25	Epps, Makayla		3-9	0-1	2-3	4	1	5	2	8	2	2	0	3	31
35	Jennings, Alexis		7-13	0-3	3-4	1	2	3	4	17	0	1	1	- 1	24
50	Bishop, Azia		7-9	0-0	1-2	4	1	5	3	15	1	2	1	2	27
	Team					6	2	8							
	Totals		25-80	2-24	16-27	26	14	40	25	68	9	14	3	12	200
3FG	% 1st Half: 9-39 23.1% % 1st Half: 1-13 7.7% % 1st Half: 7-13 53.8%	2nd	half: 1	-41 39.0 -11 9.1	% Gan	ne:	25-80 2-24 16-27		.3% 1.3%						Deadball ebound 5

			Total	3-Ptr		Rel	oour	ids							
00	Player		FG-FGA	FG-FGA	FT-FTA	Off	Def	Tot	PF	TP	Α	TO	Blk	Stl	Min
11	Azura Stevens	f	6-10	1-2	4-6	3	6	9	4	17	0	1	2	0	18
23	Rebecca Greenwell	f	5-8	2-4	1-2	1	4	5	2	13	4	3	1	2	36
01	Elizabeth Williams	С	5-9	0-0	3-5	2	8	10	3	13	3	6	3	- 1	31
04	Sierra Calhoun	g	3-9	1-5	6-6	2	5	7	2	13	2	3	0	2	36
14	Ka'lia Johnson	g	1-4	1-2	4-5	1	2	3	2	7	6	3	1	2	33
12	Mercedes Riggs		1-1	0-0	2-2	0	1	1	0	4	0	0	0	- 1	4
21	Kendall Cooper		0-0	0-0	1-2	0	1	1	0	1	0	1	1	0	1
22	Oderah Chidom		4-6	0-0	2-2	0	2	2	4	10	1	4	0	1	15
30	Amber Henson		4-5	1-1	2-4	1	3	4	2	11	3	2	2	1	25
32	Erin Mathias		0-0	0-0	0-0	0	0	0	1	0	0	0	0	0	1
35	Jenna Frush		0-0	0-0	0-0	0	0	0	0	0	0	0	0	0	1
	Team					3	3	6	1			2			
	Totals		29-52	6-14	25-34	13	35	48	21	89	19	25	10	10	201
3F	G % 1st Half: 17-28 60.7% G % 1st Half: 5-8 62.5% T % 1st Half: 10-13 76.9%	2nc	half: 1	-24 50.0 -6 16.7 -21 71.4	% Gan		6-14	42	.8% .9%						Deadball Sebounds

Score by periods	1st	2nd	Total	1
#8/8 Kentucky	26	42	68]
#13/13 Duke	49	40	89	1
#13/13 Duke	49	40	89	J
Last FG - UK 2nd-04:22, DUKE 2				
Largest lead - UK None, DUKE b				

	In	Off	2nd	Fast	
Points	Paint 38	T/O	Chance 12	Break 12	Bench 40
DUKE	42	14	13	4	26
DUKE	42	14	13	4	20
			- 0 times		
	Lea	id chan	ged - 0 ti	mes.	

Notables: Freshman Alexis Jennings came off the bench to score 16 of her career-high 17 points in the second half ... UK shot a season-low 31.3 percent from the floor ... UK forced 20-plus turnovers for the fifth straight game.

#12/13 KENTUCKY 87, TENNESSEE STATE 75

DEC.28, 2014 • LEXINGTON, KY. (MEMORIAL COLISEUM)



Official Basketball Box Score -- Game Totals -- Final Statistics

Tennessee State vs #12/13 Kentucky
12/28/14 2:02 pm at Memorial Collseum, Lexington, KY



			Total	3-Ptr		Reb	ooun	ıds							
##	Player		FG-FGA	FG-FGA	FT-FTA	Off	Def	Tot	PF	TP	Α	TO	Blk	StI	Min
05	MORROW, Briana	f	2-3	0-0	0-0	0	3	3	4	4	0	2	0	1	16
11	WOOTEN, Tia	f	1-4	0-0	0-0	0	0	0	2	2	0	5	0	1	11
30	HUDSON, Chelsea	f	6-14	0-1	4-6	5	4	9	2	16	2	0	0	0	26
12	ALLEN,Rachel	g	3-9	0-0	0-0	0	5	5	2	6	8	6	0	0	32
20	LAWRENCE, Brianna	g	6-10	4-6	3-3	2	1	3	4	19	1	1	2	1	33
02	BEATTY, Diamond		0-0	0-0	0-0	0	1	1	1	0	0	0	0	0	1
03	DAVIS,Imani		3-9	1-3	6-6	4	7	11	5	13	2	5	0	2	26
04	LEONARD, Jemilah		1-1	0-0	0-0	0	0	0	2	2	1	6	0	0	17
15	COX,Michelle		0-0	0-0	0-0	0	0	0	0	0	0	0	0	0	0+
23	PALMA, Samantha		1-3	0-0	0-0	0	3	3	1	2	0	1	1	0	11
25	JOHNSON, Jayda		4-7	1-2	0-1	0	2	2	3	9	1	1	0	1	21
42	HILL,LaTeasha		1-2	0-0	0-0	0	1	1	0	2	0	1	0	0	6
_	Team					_1_	3	4				1			
	Totals		28-62	6-12	13-16	12	30	42	26	75	15	29	3	6	200
3FC	6 % 1st Half: 13-32 40.6% 6 % 1st Half: 3-7 42.9% 6 % 1st Half: 6-6 100.0	2nd	half: 3	-30 50.0 -5 60.0	1% Gan	ne:	8-62 6-12 3-16	50	.2% .0% .3%						Deadball ebounds 1

	% 1st Half: 6-6 100.0 2/13 Kentucky 87 ● 1			-10 70.0	l% Gan	ne: I	3-10	81.	.376						
			Total	3-Ptr			oun	ids .							
##	Player		FG-FGA	FG-FGA	FT-FTA	Off	Def	Tot	PF	TP	Α	TO	Blk	Stl	Min
05	Goodin-Rogers, Kyvin	f	4-14	0-5	0-0	3	3	6	1	8	0	2	0	2	25
50	Bishop, Azia	C	3-5	0-0	0-1	1	3	4	5	6	3	3	6	2	19
03	Thompson, Janee	g	2-7	0-2	4-4	1	6	7	0	8	5	5	0	7	35
15	Harper, Linnae	g	5-12	0-1	7-12	6	2	8	3	17	6	4	0	4	33
25	Epps, Makayla	g	5-14	0-4	6-8	2	1	3	2	16	2	1	1	1	34
24	Coe, Jaycee		0-3	0-3	0-0	0	3	3	0	0	2	0	0	0	14
35	Jennings, Alexis		8-15	3-4	8-12	5	3	8	1	27	0	0	1	1	29
45	Rice, Alyssa		1-1	0-0	3-6	1	2	3	2	5	0	1	1	0	11
	Team					2	0	2							
	Totals		28-71	3-19	28-43	21	23	44	14	87	18	16	9	17	200
3FC	6 % 1st Half: 16-39 41.0% 6 % 1st Half: 2-10 20.0% 7 % 1st Half: 13-19 68.4%	2nd	half: 1	-32 37.5 -9 11.1 -24 62.5	% Gan	ne:	8-71 3-19 8-43	15	.4% .8% .1%						Deadball tebounds 7,1

Officials: Metta Roberts, Douglas Knight, Jules Gallien Technical fouls: Tennessee State-None. #12/13 Kentucky-None. Attendance: 5810

Score by periods	1st	2nd	Total
Tennessee State	35	40	75
#12/13 Kentucky	47	40	87

Points	In Paint	Off T/O	2nd Chance	Fast Break	Bench
TSU	40	11	15	6	28
UK	50	36	22	12	32

Notables: Jennings' career-high 27 points were the most by a UK freshman since A'dia Mathies had 32 vs. Liberty on March 20, 2010 ... Thompson recorded a career-high seven steals, while Bishop charted a career-high six blocks ... UK won its 50th straight regular season nonconference game in Memorial Coliseum and ended nonconference play with at least 11 wins for the sixth straight season.

#11/11 KENTUCKY 64, OLE MISS 58

JAN. 4, 2015 • LEXINGTON, KY. (MEMORIAL COLISEUM)



Official Basketball Box Score -- Game Totals -- Final Statistics
Ole Miss vs #11/11 Kentucky
01/04/15 2:02 pm at Lexington, KY (Memorial Coliseum)



Ole Miss 58 • 11-4, 1-1

			Total	3-Ptr		. Rel	bour	ıds							
##	Player		FG-FGA	FG-FGA	FT-FTA	Off	Def	Tot	PF	TP	Α	TO	Blk	Stl	Min
22	Mccray, Danielle	f	4-5	1-1	0-1	0	0	0	5	9	1	3	0	0	15
32	Faleru, Tia	f	8-18	0-1	5-7	3	10	13	4	21	0	3	3	3	39
03	Hayes, A'Queen	g	3-5	0-0	4-4	1	3	4	1	10	4	4	0	3	40-
05	Sisk,Erika	g	1-8	0-3	0-0	1	2	3	4	2	1	3	0	2	28
23	Sessom, Shandricka	g	2-6	0-2	1-2	3	2	5	5	5	1	1	0	0	17
11	Joseph, Shequila		2-9	0-4	4-4	2	2	4	3	8	1	- 1	3	0	22
12	Frizzell,Gracie		1-7	1-6	0-0	0	3	3	3	3	1	2	0	0	30
15	Briggs, Kelsey		0-1	0-0	0-0	0	0	0	2	0	0	2	0	0	4
20	Singletary, Amber		0-0	0-0	0-0	0	0	0	0	0	0	- 1	0	0	5
	Team					4	3	7							
	Totals		21-59	2-17	14-18	14	25	39	27	58	9	20	6	8	200
3FG	% 1st Half: 0-7 0.0%	2nd	half: 2-	-32 31.3 -10 20.0	% Gan	ne:	21-59 2-17 14-18	11	.6% .8%						Deadball ebounds 1,2

#11/11 Kentucky 64 • 13-2, 1-0

			Total	3-Ptr		Rel	oour	nds							
##	Player		FG-FGA	FG-FGA	FT-FTA	Off	Def	Tot	PF	TP	Α	TO	Blk	StI	Min
05	Goodin-Rogers, Kyvin	f	0-2	0-1	0-0	0	1	1	0	0	0	0	0	0	7
50	Bishop, Azia	с	0-2	0-0	1-3	2	3	5	2	1	1	0	0	1	24
03	Thompson, Janee	g	4-11	0-1	9-11	1	2	3	2	17	3	4	0	2	36
15	Harper, Linnae	g	6-16	0-0	0-4	8	6	14	3	12	1	5	0	4	36
25	Epps, Makayla	g	3-17	0-3	6-6	3	3	6	0	12	0	1	0	0	35
00	O'Neill, Jennifer		3-10	2-4	5-7	2	2	4	1	13	3	3	1	3	33
35	Jennings, Alexis		4-6	0-1	1-1	0	2	2	5	9	0	2	0	- 1	17
45	Rice, Alyssa		0-2	0-0	0-0	2	3	5	2	0	0	0	0	0	12
	Team					4	2	6							
	Totals		20-66	2-10	22-32	22	24	46	15	64	8	15	1	11	200
3FC	% 1st Half: 0-6 0.0%	2nc	half: 2	-34 32.4 -4 50.0 -23 65.2	% Gan	ne:	20-66 2-10 22-32	20	0.3% 0.0% 1.8%						Deadball tebounds 7,3

Officials: Bob Trammell, Denise Brooks, Roy Gulbeyan Technical fouls: Ole Miss-None. #11/11 Kentucky-None. Attendance: 6162

Score by periods	1st	2nd	Total
Ole Miss	27	31	58
#11/11 Kentucky	25	39	64

Last FG - OM 2nd-03:46, UK 2nd-01:13. Largest lead - OM by 6 2nd-15:53, UK by 6 2nd-00:47. OM led for 25:59. UK led for 09:08. Game was tied for 04:52.

	In	Off	2nd	Fast	
Points	Paint	T/O	Chance	Break	Bench
OM	30	16	16	0	11
UK	32	22	14	4	22

Notables: Thompson scored 15 of her team-high 17 points in the second half, including the go-ahead jumper with 2:22 to play ... Harper grabbed her third career double-double with 12 points and a career-high 14 rebounds ... Cats won 11th straight at home.

#11/11 KENTUCKY 78, ALABAMA 66

JAN. 2, 2015 • TUSCALOOSA, ALA. (FOSTER AUDITORIUM)



Kentucky vs Alabama
01/02/15 2 p.m. at Tuscaloosa, Ala. (Foster Auditorium)



Kentucky 78 • 12-2, 1-0 SEC

			lotai	. 3-PTF		Re	bour	ias .							
##	Player		FG-FGA	FG-FGA	FT-FTA	Off	Def	Tot	PF	TP	Α	TO	Blk	StI	Min
05	Goodin-Rogers, Kyvin	f	2-6	2-2	0-0	0	1	1	2	6	0	0	1	0	11
50	Bishop, Azia	c	2-3	0-0	1-2	1	3	4	4	5	3	4	0	2	27
03	Thompson, Janee	g	5-15	2-4	0-0	0	1	1	2	12	10	2	0	1	36
15	Harper, Linnae	g	3-9	0-1	1-3	1	4	5	3	7	0	4	1	4	24
25	Epps, Makayla	g	5-11	0-1	4-7	4	3	7	3	14	3	0	0	3	32
00	O'Neill, Jennifer		4-8	2-6	2-4	0	3	3	2	12	1	1	0	0	38
35	Jennings, Alexis		9-14	0-0	3-6	4	1	5	3	21	0	1	1	2	26
45	Rice, Alyssa		0-0	0-0	1-2	0	1	1	4	1	1	1	0	0	6
	Team					6	0	6							
	Totals		30-66	6-14	12-24	16	17	33	23	78	18	13	3	12	200
3FC	6 % 1st Half: 12-29 41.4% 6 % 1st Half: 0-3 0.0% 6 % 1st Half: 4-8 50.0%	2nd	half: 6	-37 48.6 -11 54.5 -16 50.0	% Gan	ne:	30-66 6-14 12-24	42	.5% !.9% !.0%						Deadball ebounds 3

MIC	ibailia 66 • 11-5, 0-1	SEC													
			Total	3-Ptr		Re	bour	ids							
##	Player		FG-FGA	FG-FGA	FT-FTA	Off	Def	Tot	PF	TP	Α	TO	Blk	StI	Min
13	Hegstetter, Nikki	f	2-7	0-0	2-2	6	8	14	3	6	3	5	1	1	31
20	Williams, Ashley	f	6-10	0-0	1-3	4	3	7	1	13	0	5	0	0	30
25	Hutchen, Briana	f	1-5	1-4	0-0	1	2	3	1	3	1	0	0	0	24
11	Cook, Hannah	g	6-14	3-7	3-4	0	1	1	5	18	1	1	0	0	24
22	Middlebrook, Karyla	q	2-7	0-3	7-10	4	2	6	2	11	5	7	0	0	32
01	Bolton, Quanetria		1-2	0-0	1-2	0	3	3	2	3	3	0	1	0	11
05	Hayden, Breanna		3-5	0-1	0-3	1	5	6	3	6	1	5	1	1	18
15	Knight, Meoshonti		2-5	0-2	2-2	1	3	4	1	6	2	2	0	3	20
33	Rivers, Sharin		0-0	0-0	0-0	0	0	0	0	0	1	0	0	0	5
34	Hamilton, Oceana		0-2	0-0	0-0	0	0	0	0	0	0	0	0	0	5
	Team					4	2	6				2			
	Totals		23-57	4-17	16-26	21	29	50	18	66	17	27	3	5	200
3FC	% 1st Half: 15-36 41.7% % 1st Half: 1-8 12.5% % 1st Half: 5-10 50.0%	2nd	half: 3	-21 38.1 -9 33.3 -16 68.8	3% Gan	ne:	23-57 4-17 16-26	23	.4% .5% .5%						Deadbal tebound 6

Officials: Tina Napier, Billy Smith, Carla Fountain Technical fouls: Kentucky-None. Alabama-None. Attendance: 2654

Score by periods	1st	2nd	Total
Kentucky	28	50	78
Alabama	36	30	66

Notables: Jennings led the Cats for the second straight game ... Thompson posted her first career double-double and UK's first points/assists double-double since Carly Ormerod in 2007 ... Thompson scored all 12 of her points in the second half ... UK won its fourth straight SEC opener ... Trailing by 10 points in the second half, UK

outscored the Tide, 36-14, and used an 18-0 run to win their third straight at UA.

#10/11 KENTUCKY 78, AUBURN 57

JAN. 8, 2015 • LEXINGTON, KY. (MEMORIAL COLISEUM)



Official Basketball Box Score -- Game Totals -- Final Statistics **Auburn vs Kentucky**01/08/15 7:02 pm at Lexington, KY (Memorial Coliseum)



uburn 57 • 9-7, 0-3

			Total	3-Ptr		Rel	ooun	ıds							
44	Player		FG-FGA	FG-FGA	FT-FTA	Off	Def	Tot	PF	TP	A	TO	Blk	Stl	Min
44	Tra'Cee Tanner	f	9-16	0-0	5-8	3	3	6	3	23	1	2	3	1	31
00	Hasina Muhammad	g	4-9	0-0	4-5	1	5	6	3	12	3	3	5	0	29
13	Katie Frerking	g	0-2	0-1	0-0	0	3	3	3	0	1	0	0	0	14
25	Neydja Petithomme	g	2-8	0-1	0-0	1	2	3	2	4	5	6	1	0	24
40	Khady Dieng	g	0-4	0-1	0-2	3	1	4	1	0	3	1	0	0	18
02	Bria Johnson		0-0	0-0	0-0	0	0	0	0	0	0	1	0	0	1
10	Brandy Montgomery		4-13	0-1	1-2	0	5	5	2	9	1	3	0	1	29
15	Jazmine Jones		0-1	0-0	0-0	0	0	0	2	0	0	0	0	1	4
22	Kiani Parker		1-2	1-1	0-0	0	2	2	1	3	2	3	0	0	15
23	Jessica Jones		1-1	0-0	0-0	0	1	1	1	2	0	0	0	0	5
35	Asia Robeson		0-2	0-0	1-2	0	1	1	0	1	0	0	0	1	11
50	Cabriana Capers		1-1	0-0	1-2	3	3	6	5	3	1	4	0	0	19
	Team					5	3	8				2			
	Totals		22-59	1-5	12-21	16	29	45	23	57	17	25	9	4	200
3FC	6 % 1st Half: 12-36 33.3% 6 % 1st Half: 0-2 0.0% f % 1st Half: 1-4 25.0%	2nd	half: 1	-23 43.5 -3 33.3 -17 64.7	1% Gan	ne:	2-59 1-5 12-21	20	.3% 0.0% 1.1%						Deadball ebounds 6,2

Kentucky 78 • 14-2, 3-0

			TOtal	3-1-11		Ker	Jour	ius .							
44	Player		FG-FGA	FG-FGA	FT-FTA	Off	Def	Tot	PF	TP	Α	TO	Blk	Stl	Min
35	Jennings, Alexis	f	5-9	0-1	2-2	1	0	1	2	12	0	0	0	1	26
50	Bishop, Azia	С	2-7	0-0	4-9	7	3	10	3	8	1	0	5	4	28
03	Thompson, Janee	g	1-4	0-1	1-2	0	5	5	1	3	4	4	0	0	36
15	Harper, Linnae	g	7-15	0-1	1-3	1	4	5	1	15	2	3	1	0	31
25	Epps, Makayla	g	4-9	1-3	3-4	1	3	4	1	12	6	1	0	1	25
00	O'Neill, Jennifer		5-14	5-11	2-4	0	1	1	3	17	4	2	0	3	27
05	Goodin-Rogers, Kyvin		1-3	1-2	2-3	0	2	2	2	5	0	0	0	1	14
24	Coe, Jaycee		0-0	0-0	0-0	0	0	0	0	0	0	0	0	0	1
45	Rice, Alyssa		3-4	0-0	0-0	0	1	1	4	6	0	1	0	0	12
	Team					2	4	6				1			
	Totals		28-65	7-19	15-27	12	23	35	17	78	17	12	6	10	200
3FC	6 % 1st Half: 14-30 46.7% 6 % 1st Half: 3-8 37.5% 6 % 1st Half: 6-8 75.0%	2nd	half: 4	-35 40.0 -11 36.4 -19 47.4	% Gan	ne:	8-65 7-19 5-27	36	.1% .8% .6%						Deadball ebounds 6,1

Officials: Lisa Mattingly, Kevin Pethtel, Rod Creech Technical fouls: Auburn-None. Kentucky-None. Attendance: 4587

Score by periods	1st	2nd	Total
Auburn	25	32	57
Kentucky	37	41	78

In Off 2nd Fast
Paint T/O Chance Break Bench
28 6 10 0 18
34 23 12 8 28

Last FG - AU 2nd-00:30, UK 2nd-02:08. Largest lead - AU None, UK by 23 2nd-00:49. AU led for 00:00. UK led for 38:53. Game was tied for 01:07.

Notables: O'Neill's five 3-pointers tied her career high ... UK starts SEC play at 3-0 for the third time in the Matthew Mitchell era ... Marked UK's seventh straight win over Auburn and 12th consecutive win at home.

2014-15 GAME REVIEWS

#1/1 SOUTH CAROLINA 68, #10/11 KENTUCKY 60

JAN. 11, 2015 • COLUMBIA, S.C. (COLONIAL LIFE ARENA)



Official Basketball Box Score -- Game Totals -- Final Statistic: #10/11 Kentucky vs #1/1 South Carolina 01/11/15 1 p.m. at Columbia, S.C./Colonial Life Arena



#10/11	Kentucky	60	•	14-3	(3-1	SEC)
					Tested	2 04-

##	Player		FG-FGA	FG-FGA	FT-FTA	Off	Def	Tot	PF	TP	Α	TO	Blk	Stl	Min
35	Jennings, Alexis	f	4-15	0-3	2-2	0	4	4	4	10	1	1	2	0	29
50	Bishop, Azia	С	3-4	0-0	1-2	2	3	5	4	7	0	1	3	1	18
03	Thompson, Janee	g	3-9	0-0	3-4	0	5	5	1	9	3	2	2	1	31
15	Harper, Linnae	g	3-10	1-2	2-2	2	2	4	4	9	0	2	0	2	21
25	Epps, Makayla	g	2-8	1-4	0-0	0	2	2	0	5	5	2	0	2	35
00	O'Neill, Jennifer		5-14	1-4	2-2	1	2	3	2	13	2	1	1	2	35
05	Goodin-Rogers, Kyvin		1-5	1-2	0-0	1	0	1	3	3	0	1	0	2	17
45	Rice, Alyssa		1-2	0-0	2-2	1	3	4	4	4	0	1	0	0	14
	Team					6	3	9							
	Totals		22-67	4-15	12-14	13	24	37	22	60	11	11	8	10	200
3FC	6 % 1st Half: 14-33 42.4% 6 % 1st Half: 2-6 33.3% 6 % 1st Half: 8-10 80.0%	2nd	half: 2	34 23.5 -9 22.2 -4 100	% Gan	ne:	22-67 4-15	26	.8% .7%						Deadball ebounds

#1/1 South Carolina 68 • 16-0 (4-0 SEC)

	, i boutil culturing oo														
			Total	3-Ptr		Ret	oun	ds .							
00	Player		FG-FGA	FG-FGA	FT-FTA	Off	Def	Tot	PF	TP	Α	TO	Blk	StI	Min
24	WELCH, Aleighsa	f	4-9	0-0	1-2	4	7	11	1	9	2	4	3	1	36
33	IBIAM, Elem	С	3-4	0-0	2-2	1	3	4	2	8	0	0	0	0	16
05	SESSIONS, Khadijah	g	4-9	3-6	1-4	0	5	5	1	12	2	4	0	1	29
25	MITCHELL, Tiffany	g	4-13	0-5	11-12	3	2	5	2	19	4	1	0	0	33
31	DOZIER, Asia	g	2-7	1-4	0-0	0	4	4	2	5	2	2	1	0	16
01	CUEVAS, Bianca		1-3	0-0	0-0	0	0	0	1	2	0	1	0	0	5
15	DAVIS, Tiffany		0-0	0-0	0-0	0	0	0	0	0	0	0	0	0	. 1
22	WILSON, A'ja		3-13	0-0	2-4	4	5	9	1	8	1	0	3	0	28
23	ROY, Tina		1-4	0-1	0-0	0	1	1	1	2	1	2	0	0	10
40	WHITE, Jatarie		0-1	0-0	0-0	3	0	3	0	0	0	1	1	0	5
41	COATES, Alaina		1-5	0-0	1-2	3	3	6	2	3	0	1	2	1	21
	Team					4	3	7							
	Totals		23-68	4-16	18-26	22	33	55	13	68	12	16	10	3	200
FG % 1st Half: 14-36 38.9% 2nd half: 9-32 28.1% Game: 23-68 33.8% Deadba 3FG % 1st Half: 2-9 22.2% 2nd half: 2-7 28.6% Game: 4-16 25.0% Rebunn: FT% 1st Half: 5-6 83.3% 2nd half: 13-20 65.0% Game: 18-26 69.2% 6											Deadball Sebounds 6				

Officials: Dee Kantner, Bryan Enterline, Brian Garland Technical fouls: #10/11 Kentucky-TEAM 2. #1/1 South Carolina-None. Attendance: 17156

Score by periods	1st	2nd	Total
#10/11 Kentucky	38	22	60
#1/1 South Carolina	35	33	68

Last FG - UK 2nd-00:27, SC 2nd-00:59. Largest lead - UK by 7 1st-04:58, SC by 12 2nd-02:15. UK led for 12:01. SC led for 23:43, Same, was tied for 04:16.

	In	Off	2nd	Fast	
Points	Paint	T/O	Chance	Break	Bench
UK	28	19	4	18	20
SC	36	9	18	10	15

Score tied - 3 times. Lead changed - 8 times.

Notables: Junior point guard Janee Thompson suffered a season-ending injury by breaking her left fibula with 4:06 remaining in the game ... UK held the Gameocks to a season-low 33.8 percent shooting after entering the game leading the SEC in FG percentage at .501 percent ... Marked UK's third straight loss to the Gamecocks in Columbia.

LSU 84, #10/11 KENTUCKY 79

JAN. 18, 2015 • BATON ROUGE, LA. (PETE MARAVICH CENTER)



Official Basketball Box Score -- Game Totals -- Final Statistics #10 Kentucky vs LSU 01/18/15 1:05 p.m. at Baton Rouge, La. (Maravich Center)



#10 Kentucky 79 • 15-4 (4-2 SEC)

44	Player		FG-FGA	FG-FGA	FT-FTA	Off	Def	Tot	PF	TP	Α	TO	Blk	Stl	Min
50	Bishop, Azia	f	1-5	0-0	0-0	1	2	3	3	2	0	4	0	0	15
45	Rice, Alyssa	c	1-3	0-0	2-2	1	0	1	4	4	0	1	0	1	16
13	Goss, Bria	g	2-8	1-4	7-7	3	2	5	4	12	0	1	1	4	23
15	Harper, Linnae	g	6-16	0-0	4-4	7	8	15	2	16	2	8	0	2	31
25	Epps, Makayla	g	4-13	1-4	1-2	0	4	4	0	10	5	4	0	0	36
00	O'Neill, Jennifer		4-13	3-5	8-11	1	3	4	5	19	3	3	0	1	32
05	Goodin-Rogers, Kyvin		1-2	1-1	0-0	1	2	3	2	3	0	1	0	2	11
12	Sidney, Jelleah		0-0	0-0	0-0	0	1	1	2	0	0	2	0	1	4
24	Coe, Jaycee		0-1	0-1	0-0	0	0	0	1	0	0	1	0	0	2
35	Jennings, Alexis		4-9	0-1	5-6	7	4	11	1	13	0	1	2	2	30
	Team					5	2	7							
	Totals		23-70	6-16	27-32	26	28	54	24	79	10	26	3	13	200
FG % 1st Half: 11-31 35.5% 2nd half: 12-39 30.8% Game: 23-70 32.9% Deadbal 3FG % 1st Half: 4-9 44.4% 2nd half: 2-7 28.6% Game: 6-16 37.5% Rebound FT % 1st Half: 12-13 92.3% 2nd half: 15-19 78.9% Game: 27-32 84.4% 2										ebounds					

LSU 84 • 10-8 (4-2 SEC)

LS	J 84 • 10-8 (4-2 SEC)														
			Total	3-Ptr		Rel	bour	nds							
44	Player		FG-FGA	FG-FGA	FT-FTA	Off	Def	Tot	PF	TP	Α	TO	Blk	Stl	Min
04	PEDERSEN, Anne	f	2-5	0-1	0-0	0	0	0	4	4	1	2	1	0	21
42	BOYKIN, Sheila	f	6-9	0-0	2-2	5	6	11	5	14	1	3	1	1	30
11	MONCRIEF, Raigyne	g	4-9	0-1	7-8	2	5	7	5	15	1	4	1	0	27
13	HILL, Rina	g	1-3	0-0	4-5	0	0	0	2	6	1	2	0	0	18
24	HARDEN, DaSHAWN	g	2-7	0-3	0-0	0	0	0	2	4	0	1	0	0	16
01	DEEMER, Jenna		2-6	2-4	0-0	0	3	3	1	6	2	0	1	1	14
03	BETHEL, Akilah		1-2	0-0	0-0	2	2	4	2	2	1	0	2	2	21
10	RHODES, Jasmine		4-7	0-0	0-1	1	2	3	0	8	1	0	0	0	13
23	AMICHIA, Stephanie		0-1	0-0	0-0	1	0	1	2	0	0	0	1	0	5
31	JONES, Ann		0-0	0-0	0-0	0	0	0	0	0	0	1	0	0	3
32	BALLARD, Danielle		9-20	0-3	7-8	0	4	4	1	25	5	3	1	5	32
	Team					2	2	4				1			
	Totals		31-69	2-12	20-24	13	24	37	24	84	13	17	8	9	200

Officials: Michael McConnell, Laura C. Morris, Kevin Pethtel Technical fouls: #10 Kentucky-None. LSU-None. Attendance: 3820

FG % 1st Half: 17-38 44.7% 2nd half: 14-31 45.2% Game: 31-69 44.9% 3FG % 1st Half: 2-8 25.0% 2nd half: 0-4 0.0% Game: 2-12 16.7% FT % 1st Half: 7-8 87 5% 2nd half: 13-16 81 3% Game: 20-24 83 3%

core by periods	1st	2nd	Total		In	Off	2nd	Fast	
10 Kentucky	38	41	79	Points UK	Paint 32	T/O 25	Chance 24		В
SU	43	41	84	LSU	36	27	13	6	
sst FG - UK 2nd-00:09, LSU 2nd ergest lead - UK by 4 1st-16:55, K led for 11:13. LSU led for 23:2	LSU by	10 2n					l - 11 time iged - 5 ti		

Notables: With the game knotted 62 with 7:17 to play, LSU went on a 13-1 run to win its second straight over UK ... The 26 turnovers were the second-highest total of the season ... Harper grabbed a career-high 15 rebounds ... Jennings' first career double-double.

#10/11 KENTUCKY 62, FLORIDA 56

JAN. 15, 2015 · LEXINGTON, KY. (MEMORIAL COLISEUM)



Official Basketball Box Score -- Game Totals -- Final Statistics Florida vs #10/11 Kentucky 01/15/15 7:02 pm at Lexington, KY (Memorial Coliseum)

Tested 2 Die



			rotai	3-Ptr		Re	DOUL	ıas							
##	Player		FG-FGA	FG-FGA	FT-FTA	Off	Def	Tot	PF	TP	A	TO	Blk	StI	Min
23	Copeland, Brooke	f	3-7	1-4	0-2	2	3	5	4	7	4	2	2	1	38
44	Lorenzen, Haley	f	4-6	0-0	0-0	2	2	4	3	8	1	2	2	0	26
11	Anderson, Dyandria	g	2-6	0-0	0-0	0	2	2	0	4	0	2	0	1	18
13	Peoples, Cassie	g	4-15	3-8	1-1	- 1	3	4	0	12	5	7	0	3	37
22	Lewis, Kayla	g	5-9	0-0	0-0	3	5	8	4	10	1	5	0	0	28
01	Williams, Ronni		3-8	0-0	2-4	0	1	1	4	8	1	5	0	0	18
03	Miller, January		2-6	1-2	0-2	3	4	7	4	5	0	2	0	0	26
15	Dimaite, Viktorija		0-0	0-0	0-0	0	0	0	0	0	0	1	0	0	1
32	Batchelor, Carla		1-1	0-0	0-0	0	0	0	2	2	0	1	0	1	8
	Team					2	6	8							
	Totals		24-58	5-14	3-9	13	26	39	21	56	12	27	4	6	200
3FC	6 % 1st Half: 11-27 40.7% 6 % 1st Half: 3-7 42.9% 7 % 1st Half: 3-7 42.9%	2nd	half: 2	-31 41.9 -7 28.6 -2 0.0	% Gan	ne:	24-58 5-14 3-9	35	.4% .7% .3%						Deadba ebound 4,2

#10/11 Kentucky 62 • 15-3, 4-1

			Total	3-Ptr		Re	bour	nds							
##	Player		FG-FGA	FG-FGA	FT-FTA	Off	Def	Tot	PF	TP	Α	TO	Blk	StI	Min
35	Jennings, Alexis	f	2-4	0-1	0-0	0	3	3	3	4	1	1	0	0	19
50	Bishop, Azia	С	0-0	0-0	3-7	2	3	5	3	3	0	2	0	1	26
13	Goss, Bria	g	1-3	0-2	0-0	2	0	2	2	2	0	3	0	2	23
15	Harper, Linnae	g	7-15	0-4	0-2	2	7	9	0	14	0	3	1	6	32
25	Epps, Makayla	g	6-10	0-2	8-8	1	4	5	0	20	4	2	0	3	32
00	O'Neill, Jennifer		2-11	2-7	1-2	0	1	1	3	7	2	4	0	0	22
05	Goodin-Rogers, Kyvin		0-2	0-1	0-1	2	1	3	1	0	0	1	0	0	10
12	Sidney, Jelleah		0-3	0-1	0-0	1	1	2	1	0	0	0	0	1	5
24	Coe, Jaycee		3-8	1-4	0-0	- 1	0	1	0	7	0	1	0	0	14
45	Rice, Alyssa		2-2	0-0	1-2	0	1	1	3	5	0	0	0	0	17
	Team					2	1	3							
	Totals		23-58	3-22	13-22	13	22	35	16	62	7	17	1	13	200
3FG	6 % 1st Half: 12-32 37.5% 6 % 1st Half: 0-8 0.0% 7 % 1st Half: 5-10 50.0%	2nd	half: 3-	-26 42.3 14 21.4 12 66.7	% Gan	ne:	23-58 3-22 13-22	13	.7% .6% .1%						Deadball ebound: 3,1

Officials: Beverly Roberts, Michael Price, Brian Hall Technical fouls: Florida-None. #10/11 Kentucky-None.

1st	2nd	Total		In	Off	2nd	Fast
28	28	56	Points	Paint	T/O	Chance	Break
29	33	62	UF	34 30	15 21	8	10
	28		28 28 56	28 28 56 Points UF	28 28 56 Points Paint UF 34	28 28 56 Points Paint T/O UF 34 15	28 28 56 Points Paint T/O Chance UF 34 15 8

Last FG - UF 2nd-00:26, UK 2nd-03:52. Largest lead - UF by 7 1st-07:39, UK by 6 2nd-02:15. UF led for 16:05. UK led for 17:07. Game was tied for 06:29.

Notables: Senior guard Bria Goss returned to the starting lineup for the first time in six games ... Harper swiped a career-high six steals ... Epps scored 14 of her game-high 20 points in the second half ... Florida led 51-50 with 4:17 remaining, but O'Neill hit a 3-pointer during a 7-0 run that put the Wildcats ahead for good ... UK made seven of 10 free throws, including six from Epps, in the final two minutes in a game that had 17 lead changes.

#14/14 KENTUCKY 83, MISSOURI 69

JAN. 25, 2015 · COLUMBIA, MO. (MIZZOU ARENA)



Official Basketball Box Score -- Game Totals -- Final Statistics
Kentucky vs Mizzou
1/25/15 3 p.m. at Mizzou Arena



Kentucky 83 • 16-4, 5-2 SEC

			Total	3-Ptr		Rel	oour	ıds							
44	Player		FG-FGA	FG-FGA	FT-FTA	Off	Def	Tot	PF	TP	Α	TO	Blk	Stl	Min
12	Sidney, Jelleah	f	0-1	0-1	0-0	1	1	2	4	0	1	0	0	2	15
45	Rice, Alyssa	с	1-3	0-0	0-0	2	2	4	4	2	1	1	0	0	17
13	Goss, Bria	g	6-13	1-5	3-3	0	3	3	1	16	1	1	1	3	29
15	Harper, Linnae	g	6-14	0-0	3-8	4	7	11	3	15	0	0	0	4	25
25	Epps, Makayla	g	7-18	1-5	3-4	3	7	10	1	18	2	1	0	1	37
00	O'Neill, Jennifer		6-12	1-1	6-6	0	2	2	4	19	2	2	0	1	30
05	Goodin-Rogers, Kyvin		1-2	1-1	0-0	0	0	0	1	3	0	0	0	0	3
24	Coe, Jaycee		0-1	0-1	0-0	0	0	0	0	0	1	0	0	0	4
35	Jennings, Alexis		3-7	2-5	2-2	2	4	6	2	10	1	2	0	1	22
50	Bishop, Azia		0-0	0-0	0-0	0	1	1	5	0	0	2	3	0	18
	Team					2	3	5				2			
	Totals		30-71	6-19	17-23	14	30	44	25	83	9	11	4	12	200
FG % 1st Half: 16-40 40.0% 2nd half: 14-31 45.2% Game: 30-71 42.3% Deadbal 3FG % 1st Half: 4-12 33.3% 2nd half: 2-7 28.6% Game: 6-19 31.6% Rebound FT % 1st Half: 7-9 77.8% 2nd half: 10-14 71.4% Game: 6-17-23 73.9% 1															

00	Player		FG-FGA	FG-FGA	FT-FTA	Off	Def	Tot	PF	TP	Α	TO	Blk	Stl	Min
22	Frericks, Jordan	f	1-7	0-0	8-14	6	7	13	2	10	1	4	1	2	33
03	Fowler, Bree	g	1-5	1-4	0-0	0	3	3	4	3	1	2	1	0	13
11	Cunningham, Lindsey	g	1-4	1-3	3-5	2	1	3	3	6	3	5	0	0	35
24	Michaelis, Sierra	g	5-12	3-6	3-4	2	5	7	1	16	6	7	1	1	29
30	Eye, Morgan	g	3-12	3-10	4-4	1	6	7	5	13	1	0	0	2	33
02	Stock, Morgan		1-3	1-3	0-0	1	0	1	0	3	1	0	1	0	16
10	Stock, Maddie		5-10	4-9	0-0	0	2	2	1	14	2	2	0	0	26
12	Hudyn, Michelle		1-2	0-0	2-3	0	2	2	0	4	0	0	0	0	7
23	Robinson, Juanita		0-0	0-0	0-0	0	0	0	1	0	1	1	0	0	8
	Team					2	6	8				1			
	Totals		18-55	13-35	20-30	14	32	46	17	69	16	22	4	5	200
3F	G % 1st Half: 12-26 46.2% G % 1st Half: 9-18 50.0% T % 1st Half: 7-9 77.8%	2nd	half: 4	29 20.7 17 23.5 -21 61.9	% Gan		18-55 13-35 20-30	37	.7% .1% .7%						Deadball ebounds 3

Officials: Amy Bonner, Cameron Inouye, Eric Kock Technical fouls: Kentucky-None. Mizzou-TEAM. Attendance: 2471

Score by periods	1st	2nd	Total		In	Off
entucky	43	40	83	Points	Paint	T/O
lizzou	40	29	69	UK MU-W	20 8	23 6
st FG - UK 2nd-01:18, MU rgest lead - UK by 15 2nd led for 32:26, MU-W led	-02:04, MU-V	by 6				ore tied

Notables: UK won its third straight over MU ... With the score knotted at 50 apiece in the second half, UK went on an 11-0 run and would lead the rest of the way ... O'Neill scored 14 of her team-high 19 points in the second half ... Harper's second straight double-double.

2014-15 GAME REVIEWS

21

#6/6 TENNESSEE 73, #10/10 KENTUCKY 72

JAN. 29, 2015 • LEXINGTON, KY. (MEMORIAL COLISEUM)



Official Basketball Box Score -- Game Totals -- Final Statistics #6/6 Tennessee vs #10/10 Kentucky 01/29/15 7:02 pm at Lexington, KY (Memorial Coliseum)



#6/6 Tennessee 73 • 18-3, 8-0 Total 3-Ptr

ø.	Player		FG-FGA	FG-FGA	FT-FTA	Off	Def	Tot	PF	TP	Α	то	Blk	StI	Min
11	Burdick, Cierra	f	7-13	0-0	2-4	2	2	4	3	16	1	5	0	0	24
12	Graves, Bashaara	f	3-4	0-0	5-5	2	5	7	1	11	2	1	2	0	32
20	Harrison, Isabelle	c	8-12	0-0	3-6	4	6	10	3	19	0	4	2	1	29
00	Reynolds, Jordan	9	4-15	0-2	0-0	0	3	3	3	8	3	4	1	2	34
14	Carter, Andraya	9	3-6	1-2	1-2	2	1	3	3	8	3	0	1	1	35
0	Moore, Nia	- 1	0-0	0-0	0-0	0	0	0	1	0	0	0	0	0	5
05	Massengale, Ariel	- 1	2-6	1-4	2-2	1	4	5	1	7	4	5	0	1	27
3	Nared, Jaime	- 1	2-3	0-0	0-0	1	1	2	1	4	1	3	0	3	12
33	Middleton, Alexa	- 1	0-1	0-0	0-0	0	0	0	1	0	0	0	0	0	2
	Team					2	2	4							
	Totals	Т	29-60	2-8	13-19	14	24	38	17	73	14	22	6	8	200
3	FG % 1st Half: 0-5 0.0% 2	nd	half: 2	-30 60.0 -3 66.7 -13 76.9	% Gan	ne:	29-60 2-8 13-1	25	.3% .0% i.4%						Deadbal ebound 2,1

#10/10 Kentucky 72 • 16-5, 5-3 Total 3-Ptr

	Player		FG-FGA	FG-FGA	FT-FTA	Off	Def	Tot	PF	TP	Α	то	Blk	StI	Min
12	Sidney, Jelleah	f	3-6	0-0	1-3	5	4	9	3	7	0	1	1	0	13
50	Bishop, Azia	С	1-2	0-0	0-0	3	0	3	3	2	1	4	0	1	23
13	Goss, Bria	g	3-7	0-2	1-2	4	2	6	2	7	0	0	0	1	33
15	Harper, Linnae	g	3-11	1-4	2-2	0	1	1	2	9	2	2	0	1	21
25	Epps, Makayla	g	8-19	3-3	4-7	1	1	2	0	23	4	2	0	4	35
00	O'Neill, Jennifer		4-15	2-6	2-2	1	2	3	2	12	5	6	0	1	32
05	Goodin-Rogers, Kyvin		0-1	0-1	0-0	0	3	3	2	0	0	0	0	1	10
35	Jennings, Alexis		5-8	2-3	0-0	2	5	7	4	12	0	3	0	1	22
45	Rice, Alyssa		0-1	0-0	0-0	0	1	1	2	0	0	1	2	0	11
	Team					3	1	4							
	Totals		27-70	8-19	10-16	19	20	39	20	72	12	19	3	10	200
3FC	6 % 1st Half: 13-35 37.1% 6 % 1st Half: 4-10 40.0% 6 % 1st Half: 1-3 33.3%	2nd	half: 4	-35 40.0 -9 44.4 13 69.2	% Gan	ne:	27-70 8-19 10-16	42	.6% .1%						Deadball ebounds 5,1

Officials: Mark Zentz, Roy Gulbeyan, Troy Winders Technical fouls: #6/6 Tennessee-None. #10/10 Kentucky-None. Attendance: 7407

Score by periods	1st	2nd	Total
#6/6 Tennessee	25	48	73
#10/10 Kentucky	31	41	72

Last FG - UT 2nd-01:24, UK 2nd-01:16. Largest lead - UT by 5 1st-04:59, UK by 6 1st-00:52. UT led for 16:49. UK led for 19:29. Game was tied for 02:37.

Points UT UK	In Paint 46 34	Off T/O 12 14	2nd Chance 14 12	Fast Break 4 4	Bench 11 24
			- 7 times ged - 12		

Notables: UK had four tries at the game-winning basket in the final 16 seconds ... The loss snapped UK's 13-game home winning streak ... Epps scored 20 of her game-high 23 points in the second half, including UK's final 10 points ... Marked UK's second straight loss to UT by a one-point margin ... Sidney's seven points were a season high and her nine rebounds tied her career best.

23

#11/12 KENTUCKY 82, VANDERBILT 68

FEB. 8, 2015 • NASHVILLE, TENN. (MEMORIAL GYM)



Official Basketball Box Score -- Game Totals -- Final Statistics **Kentucky vs Vanderbilt** 02/08/15 12 p.m. at Nashville, Tenn. (Memorial Gym)



Kentucky 82 • 18-5, 7-3 SEC

			Total	3-Ptr			oour								
00	Player		FG-FGA	FG-FGA	FT-FTA	Off	Def	Tot	PF	TP	Α	TO	Blk	Stl	Min
12	Sidney, Jelleah	f	2-4	0-0	0-0	2	5	7	3	4	- 1	1	0	1	17
45	Rice, Alyssa	С	3-5	0-0	3-4	2	0	2	5	9	1	0	3	0	17
13	Goss, Bria	g	2-6	1-3	8-8	1	4	5	2	13	0	5	0	1	31
15	Harper, Linnae	g	9-17	0-0	4-5	4	1	5	2	22	3	2	0	1	26
25	Epps, Makayla	g	8-14	1-1	1-1	0	1	1	0	18	2	5	1	0	37
00	O'Neill, Jennifer		3-16	1-5	5-5	1	4	5	3	12	5	4	0	1	28
05	Goodin-Rogers, Kyvin		0-1	0-1	0-0	0	0	0	0	0	0	2	0	0	3
24	Coe, Jaycee		0-0	0-0	0-0	0	0	0	0	0	0	0	0	0	5
35	Jennings, Alexis		2-2	0-0	0-0	2	1	3	4	4	0	0	0	2	15
50	Bishop, Azia		0-1	0-0	0-0	1	3	4	2	0	0	1	1	1	21
	Team					1	4	5							
	Totals		29-66	3-10	21-23	14	23	37	21	82	12	20	5	7	200

00	Player	FG-FGA	FG-FGA	FT-FTA	Off	Def	Tot	PF	TP	Α	TO	Blk	Stl	Min
21	Heather Bowe	5-8	0-0	2-2	2	3	5	2	12	1	3	0	1	25
22	Marqu'es Webb	0-2	0-0	3-4	0	3	3	3	3	0	2	0	1	13
01	Rebekah Dahlman	5-13	3-5	7-8	2	0	2	3	20	0	4	0	1	31
15	Jasmine Jenkins	4-8	0-1	1-2	1	1	2	4	9	3	2	0	2	29
25	Morgan Batey	5-10	0-0	2-3	0	4	4	3	12	2	2	0	3	27
03	Rachel Bell	3-10	1-7	1-2	0	6	6	2	8	1	5	0	0	33
13	A. Caron-Goudreau	0-0	0-0	0-0	1	4	5	3	0	0	1	2	1	19
24	Kristen Gaffney	0-1	0-0	0-0	1	2	3	0	0	0	0	0	0	4
41	Paris Kea	2-3	0-0	0-0	0	0	0	1	4	5	6	0	1	19
	Team				2	2	4							
	Totals	24-55	4-13	16-21	9	25	34	21	68	12	25	2	10	200

FG % 1st Half: 12-25 48.0% 2nd half: 12-30 40.0% Game: 24-55 43.6% 615 % 1st Half: 1-6 16.7% 2nd half: 3-7 4.29% Game: 4-13 30.8% FF % 1st Half: 6-7 85.7% 2nd half: 10-14 71.4% Game: 16-21 76.2% Officials: Lisa Mattingly, Mark Zenz, Ed Sidlasby Technical fouls: Kentucky-None: Vanderbill-None.

Last FG - UK 2nd-01:10, VANDY 2nd-00:13. Largest lead - UK by 16 2nd-00:34, VANDY by 7 1st-13:53. UK led for 30:02. VANDY led for 07:29. Game was tied for 02:29. Points Paint T/O Chance Break Bench UK 44 29 12 18 16 VANDY 28 17 8 8 12

Score tied - 3 times. Lead changed - 2 times.

Notables: Marked UK's eighth straight win over VU, including third straight in Nashville ... Harper charted a career-high tying 22 points, scoring 16 in the 2nd half ... Rice had a career-high nine points/three blocks ... UK hit a season-best .913 percent from the FT line.

22

#10/10 KENTUCKY 80, #21/20 GEORGIA 72

FEB. 2, 2015 • LEXINGTON, KY. (MEMORIAL COLISEUM)



Official Basketball Box Score -- Game Totals -- Final Statistics #21/20 Georgia vs #10/10 Kentucky 02/01/15 1:02 pm at Lexington, KY (Memorial Colliseum)



#21/20 Georgia 72 • 17-5, 5-4 Total 3-Ptr

00	Player		FG-FGA	FG-FGA	FT-FTA	Off	Def	Tot	PF	TP	Α	TO	Blk	Stl	Min
15	Krista Donald	f	4-8	0-1	6-7	0	4	4	1	14	3	1	0	3	25
03	Tiaria Griffin	g	8-15	4-9	3-3	3	2	5	4	23	1	3	0	0	37
13	Merritt Hempe	g	3-6	0-1	0-1	3	1	4	3	6	0	1	0	0	22
24	Marjorie Butler	g	5-9	0-0	3-4	0	3	3	4	13	1	6	0	1	37
31	Erika Ford	g	2-8	0-2	0-0	0	1	1	1	4	0	2	0	1	17
11	Pachis Roberts		2-5	0-1	1-6	1	3	4	2	5	1	1	1	1	26
12	Haley Clark		0-0	0-0	0-0	0	1	1	0	0	1	3	0	0	3
23	Halle Washington		1-2	0-0	0-0	0	1	1	4	2	0	4	0	0	16
33	Mackenzie Engram		2-5	1-1	0-1	2	3	5	4	5	3	2	1	2	17
	Team					4	4	8	1			2			
	Totals		27-58	5-15	13-22	13	23	36	24	72	10	25	2	8	200
3FC	% 1st Half: 2-8 25.0%	2nc	half: 3	-27 55.6 -7 42.9 -12 66.7	% Gan	ne:	27-58 5-15 13-22	33	0.6% 3.3% 9.1%						Deadba ebound 2

10/10 Kantusky 20 a 17-E 6-3

# 1	#10/10 Rentucky 80 • 17-5, 6-3 Total 3-Ptr Rebounds														
			Total	3-Ptr		Re	boun	ids							
##	Player		FG-FGA	FG-FGA	FT-FTA	Off	Def	Tot	PF	TP	Α	TO	Blk	Stl	Min
12	Sidney, Jelleah	f	0-3	0-1	2-2	1	2	3	4	2	1	1	0	1	20
45	Rice, Alyssa	с	2-2	0-0	3-4	3	1	4	3	7	1	3	1	0	21
13	Goss, Bria	g	4-7	2-3	0-1	3	2	5	3	10	4	0	1	0	30
15	Harper, Linnae	g	5-18	0-3	1-1	3	5	8	1	11	1	6	0	2	33
25	Epps, Makayla	g	5-10	1-4	5-6	1	5	6	2	16	1	5	0	0	25
00	O'Neill, Jennifer		6-8	3-4	6-7	1	5	6	3	21	4	2	0	0	29
05	Goodin-Rogers, Kyvin		0-5	0-4	3-4	1	2	3	1	3	0	0	0	1	16
24	Coe, Jaycee		0-3	0-2	0-0	0	0	0	0	0	0	0	1	0	4
35	Jennings, Alexis		3-8	0-2	4-4	3	1	4	4	10	0	2	1	0	14
50	Bishop, Azia		0-0	0-0	0-0	0	0	0	2	0	0	1	0	1	8
	Team					3	1	4			1				ı
	Totals		25-64	6-23	24-29	19	24	43	23	80	12	20	4	5	200
3FC	6 % 1st Half: 12-31 38.7% 6 % 1st Half: 4-14 28.6% 6 % 1st Half: 10-13 76.9%	2nd	half: 2	-33 39.4 -9 22.2 -16 87.5	2% Gan	ne:	25-64 6-23 24-29	26	.1% .1% .8%						Deadball ebounds 2,1

Officials: Brian Enterline, Brian Hall, Rod Creech Technical fouls: #21/20 Georgia-TEAM. #10/10 Kentucky-None.

Score by periods	1st	2nd	Total		In	Off	2nd
21/20 Georgia	31	41	72	Points	Paint	T/O	Chance
₹10/10 Kentucky	38	42	80	UGA UK	38 26	15 18	14 20

Last FG - UGA 2nd-02:50, UK 2nd-01:03. Largest lead - UGA by 4 2nd-07:40, UK by 17 1st-05:18. UGA led for 03:35. UK led for 35:30. Game was tied for 00:55. 38 15 14 2 12 26 18 20 2 34 Score tied - 4 times. Lead changed - 6 times.

Notables: The win snapped a two-game losing skid to UGA in Memorial ... O'Neill scored 13 of her 21 points in the second half, hitting the go-ahead 3-pointer with 1:37 to play ... UK led by as many as 17 points in the first half ... Epps scored 15 of her 16 points in the decisive second half, after playing just six first-half minutes with two fouls.

24

#10/10 KENTUCKY 92, #13/15 MISSISSIPPI ST. 90

FEB. 12, 2015 • LEXINGTON, KY. (MEMORIAL COLISEUM)



Official Baskelball Box Score -- Game Totals -- Final Statistics #13/15 Mississippi State vs #10/10 Kentucky 02/12/15 7:02 pm at Lexington, KY (Memorial Coliseum)



#13/15 Mississippi State 90 • 23-4, 8-4

			Total	3-Ptr		Rel	bour	ıds							
00	Player		FG-FGA	FG-FGA	FT-FTA	Off	Def	Tot	PF	TP	Α	TO	Blk	Stl	Min
03	Richardson, Breanna	f	3-4	0-0	1-3	2	5	7	3	7	1	5	0	0	26
35	Vivians, Victoria	f	13-29	5-10	8-11	5	3	8	2	39	0	3	2	2	49
10	Alwal, Martha	:	8-12	0-0	5-6	0	8	8	4	21	0	1	2	0	32
00	Dillingham, Dominique	9	1-9	1-2	1-5	4	8	12	2	4	3	2	1	3	43
21	James, Jerica	, l	1-6	0-0	0-1	1	1	2	2	2	2	4	0	2	15
02	William, Morgan		3-8	0-2	7-8	1	3	4	4	13	6	8	1	1	34
13	Chapel, Ketara		0-4	0-0	2-2	2	1	3	2	2	3	1	1	0	24
45	Okorie, Chinwe		0-1	0-0	0-0	1	7	8	2	0	0	1	0	1	18
51	Carter, Savannah		1-1	0-0	0-0	0	1	1	1	2	0	1	0	0	9
	Team					1	3	4	1			- 1			
	Totals		30-74	6-14	24-36	17	40	57	23	90	15	27	7	9	250
	0/ 4-4-11-15 40 00 0/ 40/ 0				O/ OT						20				

FG % Ist Half: 12-33 36.4% 2nd half: 13-32 40.6% OT: 5-9 55.6% Garne: 30-74 40.5% Deadstall STG % Ist Half: 3-6 50.0% 2nd half: 2-6 33.3% OT: 1-2 50.0% Garne: 6-14 42.9% Rebounds FT % 1st Half: 9-12 75.0% 2nd half: 10-16 62.5% OT: 5-8 62.5% Garne: 24-36 66.7% 6-2

#10/10 Kentucky 92 • 19-5, 8-3

			Total	3-PU		Rebounds									
00	Player		FG-FGA	FG-FGA	FT-FTA	Off	Def	Tot	PF	TP	Α	TO	Blk	Stl	Min
12	Sidney, Jelleah	f	2-6	0-0	1-2	4	9	13	3	5	1	1	0	2	27
45	Rice, Alyssa	С	1-4	0-0	0-2	1	2	3	4	2	0	1	1	0	21
13	Goss, Bria	g	4-9	1-2	7-10	1	0	1	3	16	1	1	0	2	38
15	Harper, Linnae	g	4-17	0-2	0-0	1	5	6	3	8	3	4	1	1	34
25	Epps, Makayla	g	18-30	2-3	4-6	1	5	6	4	42	5	4	1	1	44
00	O'Neill, Jennifer		3-14	2-8	1-2	0	4	4	2	9	3	3	1	5	40
05	Goodin-Rogers, Kyvin		0-0	0-0	0-0	0	0	0	1	0	0	0	0	0	3
24	Coe, Jaycee		0-0	0-0	0-0	0	0	0	1	0	0	0	0	0	1
35	Jennings, Alexis		1-2	0-1	0-0	2	1	3	2	2	1	1	0	0	14
50	Bishop, Azia		3-5	0-0	2-3	1	4	5	4	8	0	2	1	0	28
	Team					3	2	5				1			
	Totals		36-87	5-16	15-25	14	32	46	27	92	14	18	5	11	250

FG % 1st Half: 21-35 60.0% 2nd half: 7-33 21.2% OT: 8-19 42.1% Game: 36-87 41.4% Deadball 3FG % 1st Half: 3-5 60.0% 2nd half: 1-8 12.5% OT: 1-3 33.3% Game: 5-16 31.3% Rebounds FT% 1st Half: 3-7 42.9% 2nd half: 11-16 68.8% OT: 1-2 50.0% Game: 15-25 60.0% 5.1

Officials: Bryan Enterline, Amy Bonner, Carla Fountain Technical fouls: #13/15 Mississippi State-TEAM. #10/10 Kentucky-None. Attendance: 5100

Score by periods	1st	2nd	ОТ	OT2	Total	1	In	Off	2nd	Fast	
#13/15 Mississippi State	36	38	9	7	90	Points	Paint	T/O	Chance	Break	Benc
#10/10 Kentucky	48	26	9	9	92	MS UK	44	33	15	6	19

Last FG - MS 072-00:35, UK 072-00:01. Largest lead - MS by 2 07-00:25, UK by 14 1st-00:27. MS led for 01:33. UK led for 42:36. Game was tied for 05:50. Score tied - 7 times.

Notables: On the last possession of the game, Epps drove the lane but missed. The ball was batted around, then Sidney saved the ball inbounds. Epps wound up with the ball and netted her career-high 42nd point of the game with a layup with 00.4 remaining.



#10/10 Kentucky Combined Team Statistics (as of Feb 12, 2015) All games



RECORD:	OVERALL	HOME	AWAY	NEUTRAL
ALL GAMES	19-5	12-1	5-3	2-1
CONFERENCE	8-3	5-1	3-2	0-0
NON-CONFERENCE	11-2	7-0	2-1	2-1

					Total		3-Poir	nt	F-Thro	W		Rebou	ınds									
##	Player	gp-gs	min	avg	fg-fga	fg%	3fg-fga	3fg%	ft-fta	ft%	off	def	tot	avg	pf	dq	a	to	blk	stl	pts	avg
25	Epps, Makayla	24-12	769	32.0	131-288	.455	17-56	.304	85-122	.697	36	80	116	4.8	29	0	73	47	4	32	364	15.2
00	O'Neill, Jennifer	23-12	682	29.7	105-301	.349	41-128	.320	85-119	.714	17	54	71	3.1	66	3	55	61	4	35	336	14.6
15	Harper, Linnae	24-13	626	26.1	117-303	.386	6-31	.194	37-75	.493	75	93	168	7.0	53	0	39	67	5	51	277	11.5
03	Thompson, Janee	17-17	522	30.7	56-149	.376	9-31	.290	50-64	.781	8	40	48	2.8	40	2	52	58	3	29	171	10.1
13	Goss, Bria	18-18	467	25.9	46-111	.414	12-40	.300	53-69	.768	28	33	61	3.4	42	1	25	32	7	27	157	8.7
35	Jennings, Alexis	24-3	409	17.0	69-147	.469	9-32	.281	50-65	.769	41	49	90	3.8	56	1	5	31	13	14	197	8.2
50	Bishop, Azia	24-17	511	21.3	61-109	.560	0-2	.000	20-55	.364	60	72	132	5.5	73	4	15	48	38	27	142	5.9
05	Goodin-Rogers, Kyvin	24-15	327	13.6	31-106	.292	16-49	.327	33-48	.688	33	53	86	3.6	50	1	3	22	9	18	111	4.6
45	Rice, Alyssa	24-8	370	15.4	24-68	.353	0-0	.000	26-42	.619	31	38	69	2.9	77	3	7	30	15	6	74	3.1
12	Sidney, Jelleah	11-5	121	11.0	10-30	.333	0-4	.000	5-9	.556	18	25	43	3.9	26	0	6	11	2	11	25	2.3
24	Coe, Jaycee	13-0	71	5.5	4-25	.160	2-20	.100	0-0	.000	1	3	4	0.3	4	0	4	3	2	1	10	8.0
	Team										70	49	119					6				
	Total	24	4875		654-1637	.400	112-393	.285	444-668	.665	418	589	1007	42.0	516	15	284	416	102	251	1864	77.7
	Opponents	24	4876		591-1436	.412	101-340	.297	381-561	.679	327	658	985	41.0	540	-	291	569	121	171	1664	69.3

TEAM STATISTICS	UK	OPP
SCORING	1864	1664
Points per game	77.7	69.3
Scoring margin	+8.3	-
FIELD ĞOALŠ-ATT	654-1637	591-1436
Field goal pct	.400	.412
3 POINT FG-ATT	112-393	101-340
3-point FG pct	.285	.297
3-pt FG made per game	4.7	4.2
FREE THROWS-ATT	444-668	381-561
Free throw pct	.665	.679
F-Throws made per game	18.5	15.9
REBOUNDS	1007	985
Rebounds per game	42.0	41.0
Rebounding margin	+0.9	-
ASSISTS	284	291
Assists per game	11.8	12.1
TURNOVERS	416	569
Turnovers per game	17.3	23.7
Turnover margin	+6.4	-
Assist/turnover ratio	0.7	0.5
STEALS	251	171
Steals per game	10.5	7.1
BLOCKS	102	121
Blocks per game	4.3	5.0
ATTENDANCE	88817	59915
Home games-Avg/Game	13-6832	8-6700
Neutral site-Avg/Game	-	3-2104

Score by Periods	IST	zna	UI	012	Totals
#10/10 Kentucky	877	956	22	9	1864
Opponents	799	840	18	7	1664

	Date	Opponent		Score	Att.
	11/14/14	APPALACHIAN STATE	W	111-74	4887
	11/17/14	#8/9 BAYLOR	W	74-64	22075
	11/19/14	MOREHEAD STATE	W	91-62	5923
	11/22/14	at Central Michigan	W	71-68	2361
1	11/27/14	vs Illinois	L	71-77	1978
1	11/28/14	vs Oklahoma	Wot	92-88	1988
1	11/29/14	vs USF	W	61-57	2347
	12/3/14	NORTHERN KENTUCKY	W	82-64	4615
	12/7/14	at #7/7 Louisville	W	77-68	14862
	12/12/14	MIDDLE TENNESSEE	W	78-62	4761
	12/14/14	BELMONT	W	71-55	5365
	12/21/14	at #13/13 Duke	L	68-89	6043
	12/28/14	TENNESSEE STATE	W	87-75	5810
*	01/02/15	at Alabama	W	78-66	2654
*	01/04/15	OLE MISS	W	64-58	6162
*	01/08/15	AUBURN	W	78-57	4587
*	01/11/15	at #1/1 South Carolina	L	60-68	17156
*	01/15/15	FLORIDA	W	62-56	5134
*	01/18/15	at LSU	L	79-84	3820
*	01/25/15	at Mizzou	W	83-69	2471
*	01/29/15	#6/6 TENNESSEE	L	72-73	7407
*	02/01/15	#21/20 GEORGIA	W	80-72	6991
*	02/08/15	at Vanderbilt	W	82-68	4235
*	02/12/15	#13/15 MISSISSIPPI STATE	Wo2	92-90	5100

^{* =} Conference game

^{1 -} Paradise Jam - St. Thomas, Virgin Islands (UVI Sports and Fitness Center)



#10/10 Kentucky Combined Team Statistics (as of Feb 12, 2015) Conference games



RECORD:	OVERALL	HOME	AWAY	NEUTRAL
ALL GAMES	8-3	5-1	3-2	0-0
CONFERENCE	8-3	5-1	3-2	0-0
NON-CONFERENCE	0-0	0-0	0-0	0-0

					Total		3-Poi	nt	F-Thro	W		Rebou	nds									
##	Player	gp-gs	min	avg	fg-fga	fg%	3fg-fga	3fg%	ft-fta	ft%	off	def	tot	avg	pf	dq	a	to	blk	stl	pts	avg
25	Epps, Makayla	11-11	373	33.9	70-159	.440	11-33	.333	39-51	.765	15	38	53	4.8	11	0	37	27	2	15	190	17.3
00	O'Neill, Jennifer	11-0	346	31.5	45-135	.333	24-61	.393	40-52	.769	7	29	36	3.3	30	1	34	31	3	17	154	14.0
15	Harper, Linnae	11-11	314	28.5	59-158	.373	2-17	.118	18-34	.529	33	50	83	7.5	24	0	14	39	4	27	138	12.5
13	Goss, Bria	7-7	207	29.6	22-53	.415	6-21	.286	26-31	.839	14	13	27	3.9	17	0	6	11	3	13	76	10.9
03	Thompson, Janee	4-4	139	34.8	13-39	.333	2-6	.333	13-17	.765	1	13	14	3.5	6	0	20	12	2	4	41	10.3
35	Jennings, Alexis	11-3	234	21.3	42-84	.500	4-18	.222	19-23	.826	23	26	49	4.5	34	1	4	14	6	10	107	9.7
45	Rice, Alyssa	11-5	164	14.9	14-28	.500	0-0	.000	12-18	.667	12	15	27	2.5	39	1	4	10	7	1	40	3.6
50	Bishop, Azia	11-7	236	21.5	12-29	.414	0-0	.000	12-26	.462	20	25	45	4.1	35	1	6	21	13	12	36	3.3
12	Sidney, Jelleah	7-5	101	14.4	7-23	.304	0-3	.000	4-7	.571	14	23	37	5.3	20	0	4	6	1	8	18	2.6
05	Goodin-Rogers, Kyvin	11-2	105	9.5	6-29	.207	6-16	.375	5-8	.625	5	12	17	1.5	15	0	0	5	1	7	23	2.1
24	Coe, Jaycee	7-0	31	4.4	3-13	.231	1-8	.125	0-0	.000	1	0	1	0.1	2	0	1	2	1	0	7	1.0
	Team										37	23	60					4				
	Total	11	2250		293-750	.391	56-183	.306	188-267	.704	182	267	449	40.8	233	4	130	182	43	114	830	75.5
	Opponents	11	2250		272-672	.405	48-166	.289	169-252	.671	166	310	476	43.3	228	-	147	253	61	75	761	69.2

TEAM STATISTICS	UK	OPP
SCORING	830	761
Points per game	75.5	69.2
Scoring margin	+6.3	-
FIELD ĞOALŠ-ATT	293-750	272-672
Field goal pct	.391	.405
3 POINT FG-ATT	56-183	48-166
3-point FG pct	.306	.289
3-pt FG made per game	5.1	4.4
FREE THROWS-ATT	188-267	169-252
Free throw pct	.704	.671
F-Throws made per game	17.1	15.4
REBOUNDS	449	476
Rebounds per game	40.8	43.3
Rebounding margin	-2.5	-
ASSISTS	130	147
Assists per game	11.8	13.4
TURNOVERS	182	253
Turnovers per game	16.5	23.0
Turnover margin	+6.5	-
Assist/turnover ratio	0.7	0.6
STEALS	114	75
Steals per game	10.4	6.8
BLOCKS	43	61
Blocks per game	3.9	5.5
ATTENDANCE	35381	30336
Home games-Avg/Game	6-5897	5-6067
Neutral site-Avg/Game	-	0-0

Score by Periods	1st	2nd	OT	OT2	Totals
#10/10 Kentucky	387	425	9	9	830
Opponents	357	388	9	7	761

_	Date	Opponent		Score	Att.
*	01/02/15	at Alabama	W	78-66	2654
*	01/04/15	OLE MISS	W	64-58	6162
*	01/08/15	AUBURN	W	78-57	4587
*	01/11/15	at #1/1 South Carolina	L	60-68	17156
*	01/15/15	FLORIDA	W	62-56	5134
*	01/18/15	at LSU	L	79-84	3820
*	01/25/15	at Mizzou	W	83-69	2471
*	01/29/15	#6/6 TENNESSEE	L	72-73	7407
*	02/01/15	#21/20 GEORGIA	W	80-72	6991
*	02/08/15	at Vanderbilt	W	82-68	4235
*	02/12/15	#13/15 MISSISSIPPI STATE	Wo2	92-90	5100

^{* =} Conference game

^{1 -} Paradise Jam - St. Thomas, Virgin Islands (UVI Sports and Fitness Center)



#10/10 Kentucky Combined Team Statistics (as of Feb 12, 2015) Last Seven Games



RECORD:	OVERALL	HOME	AWAY	NEUTRAL
ALL GAMES	5-2	3-1	2-1	0-0
CONFERENCE	5-2	3-1	2-1	0-0
NON-CONFERENCE	0-0	0-0	0-0	0-0

					Total		3-Poi	nt	F-Thro	W		Rebou	ınds									
##	Player	gp-gs	min	avg	fg-fga	fg%	3fg-fga	3fg%	ft-fta	ft%	off	def	tot	avg	pf	dq	a	to	blk	stl	pts	avg
25	Epps, Makayla	7-7	246	35.1	56-114	.491	9-22	.409	26-34	.765	7	27	34	4.9	7	0	23	23	2	9	147	21.0
00	O'Neill, Jennifer	7-0	213	30.4	28-89	.315	14-36	.389	29-35	.829	4	21	25	3.6	22	1	24	24	1	9	99	14.1
15	Harper, Linnae	7-7	202	28.9	40-108	.370	1-13	.077	14-22	.636	21	34	55	7.9	13	0	11	25	2	17	95	13.6
13	Goss, Bria	7-7	207	29.6	22-53	.415	6-21	.286	26-31	.839	14	13	27	3.9	17	0	6	11	3	13	76	10.9
35	Jennings, Alexis	7-1	136	19.4	20-40	.500	4-13	.308	11-12	.917	18	19	37	5.3	20	0	3	10	3	6	55	7.9
45	Rice, Alyssa	7-5	120	17.1	10-20	.500	0-0	.000	9-14	.643	9	7	16	2.3	25	1	3	7	7	1	29	4.1
12	Sidney, Jelleah	7-5	101	14.4	7-23	.304	0-3	.000	4-7	.571	14	23	37	5.3	20	0	4	6	1	8	18	2.6
50	Bishop, Azia	7-3	139	19.9	5-13	.385	0-0	.000	5-10	.500	8	13	21	3.0	22	1	1	16	5	4	15	2.1
05	Goodin-Rogers, Kyvin	7-0	56	8.0	2-13	.154	2-9	.222	3-5	.600	4	8	12	1.7	8	0	0	4	0	4	9	1.3
24	Coe, Jaycee	6-0	30	5.0	3-13	.231	1-8	.125	0-0	.000	1	0	1	0.2	2	0	1	2	1	0	7	1.2
	Team										19	14	33					3				
	Total	7	1450		193-486	.397	37-125	.296	127-170	.747	119	179	298	42.6	156	3	76	131	25	71	550	78.6
	Opponents	7	1450		183-429	.427	37-111	.333	109-161	.677	93	194	287	41.0	147	-	92	165	33	55	512	73.1

TEAM STATISTICS	UK	OPP
SCORING	550	512
Points per game	78.6	73.1
Scoring margin	+5.4	-
FIELD GOALS-ATT	193-486	183-429
Field goal pct	.397	.427
3 POINT FG-ATT	37-125	37-111
3-point FG pct	.296	.333
3-pt FG made per game	5.3	5.3
FREE THROWS-ATT	127-170	109-161
Free throw pct	.747	.677
F-Throws made per game	18.1	15.6
REBOUNDS	298	287
Rebounds per game	42.6	41.0
Rebounding margin	+1.6	-
ASSISTS	76	92
Assists per game	10.9	13.1
TURNOVERS	131	165
Turnovers per game	18.7	23.6
Turnover margin	+4.9	-
Assist/turnover ratio	0.6	0.6
STEALS	71	55
Steals per game	10.1	7.9
BLOCKS	25	33
Blocks per game	3.6	4.7
ATTENDANCE	24632	10526
Home games-Avg/Game	4-6158	3-3509
Neutral site-Avg/Game	-	0-0

Score by Periods	1st	2nd	OT	OT2	Totals
#10/10 Kentucky	259	273	9	9	550
Opponents	234	262	9	7	512

<u>Date</u>		Opponent		Score	Att.
* 01/15/	15	FLORIDA	W	62-56	5134
* 01/18/	15	at LSU	L	79-84	3820
* 01/25/	15	at Mizzou	W	83-69	2471
* 01/29/	15	#6/6 TENNESSEE	L	72-73	7407
* 02/01/	15	#21/20 GEORGIA	W	80-72	6991
* 02/08/	15	at Vanderbilt	W	82-68	4235
* 02/12/	15	#13/15 MISSISSIPPI STATE	Wo2	92-90	5100

^{* =} Conference game

^{1 -} Paradise Jam - St. Thomas, Virgin Islands (UVI Sports and Fitness Center)



THE STAT CREW SYSTEM #10/10 Kentucky Points-Rebounds-Assists (as of Feb 14, 2015) All games



				00	03	05	12	13	15	24
Opponent	Date	Score		O'NEILL,JE	THOMPSON,J	GOODIN-ROG	SIDNEY,JEL	GOSS,BRIA	HARPER,LIN	COE,JAYCEE
APPALACHIAN STATE	11/14/14	111-74	W	20-8-5	10-5-4	11-6-1	2-0-1	6-2-5	17-7-4	0-0-0
#8/9 BAYLOR	11/17/14	74-64	W	22-3-2	9-2-2	7-5-0	0-1-0	5-6-1	11-6-0	DNP
MOREHEAD STATE	11/19/14	91-62	W	14-6-2	15-0-3	5-9-0	5-4-1	7-5-4	13-10-1	3-0-0
at Central Michigan	11/22/14	71-68	W	19-2-2	3-2-4	8-7-0	0-1-0	6-4-2	10-6-0	DNP
vs Illinois	11/27/14	71-77	L	17-2-2	5-2-2	8-6-0	DNP	4-1-3	2-2-1	0-0-0
vs Oklahoma	11/28/14	92-88	W	12-2-0	11-0-0	1-2-0	DNP	7-4-1	23-12-2	DNP
vs USF	11/29/14	61-57	W	17-1-1	15-2-1	0-8-1	DNP	10-5-0	3-3-1	DNP
NORTHERN KENTUCKY	12/3/14	82-64	W	2-0-0	8-3-4	19-4-0	DNP	16-4-0	13-3-4	DNP
at #7/7 Louisville	12/7/14	77-68	W	17-5-1	19-5-0	6-5-1	DNP	11-1-2	12-8-2	DNP
MIDDLE TENNESSEE	12/12/14	78-62	W	22-4-1	9-0-3	4-4-0	DNP	9-2-1	4-8-0	DNP
BELMONT	12/14/14	71-55	W	3-1-2	12-2-4	8-1-0	DNP	0-0-0	12-7-2	0-0-0
at #13/13 Duke	12/21/14	68-89	L	17-1-3	6-4-0	3-6-0	DNP	DNP	2-5-2	0-0-1
TENNESSEE STATE	12/28/14	87-75	W	DNP	8-7-5	8-6-0	DNP	DNP	17-8-6	0-3-2
at Alabama	01/02/15	78-66	W	12-3-1	12-1-10	6-1-0	DNP	DNP	7-5-0	DNP
OLE MISS	01/04/15	64-58	W	13-4-3	17-3-3	0-1-0	DNP	DNP	12-14-1	DNP
AUBURN	01/08/15	78-57	W	17-1-4	3-5-4	5-2-0	DNP	DNP	15-5-2	0-0-0
at #1/1 South Carolina	01/11/15	60-68	L	13-3-2	9-5-3	3-1-0	DNP	DNP	9-4-0	DNP
FLORIDA	01/15/15	62-56	W	7-1-2	DNP	0-3-0	0-2-0	2-2-0	14-9-0	7-1-0
at LSU	01/18/15	79-84	L	19-4-3	DNP	3-3-0	0-1-0	12-5-0	16-15-2	0-0-0
at Mizzou	01/25/15	83-69	W	19-2-2	DNP	3-0-0	0-2-1	16-3-1	15-11-0	0-0-1
#6/6 TENNESSEE	01/29/15	72-73	L	12-3-5	DNP	0-3-0	7-9-0	7-6-0	9-1-2	DNP
#21/20 GEORGIA	02/01/15	80-72	W	21-6-4	DNP	3-3-0	2-3-1	10-5-4	11-8-1	0-0-0
at Vanderbilt	02/08/15	82-68	W	12-5-5	DNP	0-0-0	4-7-1	13-5-0	22-5-3	0-0-0
#13/15 MISSISSIPPI STAT	02/12/15	92-90	W	9-4-3	DNP	0-0-0	5-13-1	16-1-1	8-6-3	0-0-0

				25	35	45	50
Opponent	Date	Score		EPPS,MAKAY	JENNINGS,A	RICE,ALYSS	BISHOP,AZI
APPALACHIAN STATE	11/14/14	111-74	W	16-4-3	10-4-1	5-3-0	14-9-0
#8/9 BAYLOR	11/17/14	74-64	W	12-8-2	0-0-0	2-1-0	6-3-2
MOREHEAD STATE	11/19/14	91-62	W	9-4-4	6-1-0	3-2-1	11-11-0
at Central Michigan	11/22/14	71-68	W	12-4-4	5-3-0	2-2-0	6-11-0
vs Illinois	11/27/14	71-77	L	20-5-2	0-2-0	2-2-0	13-7-0
vs Oklahoma	11/28/14	92-88	W	29-10-4	3-1-0	2-8-0	4-4-0
vs USF	11/29/14	61-57	W	12-2-2	0-3-0	3-5-1	1-10-0
NORTHERN KENTUCKY	12/3/14	82-64	W	11-6-1	1-4-0	3-3-1	9-6-3
at #7/7 Louisville	12/7/14	77-68	W	10-4-2	0-0-0	0-3-0	2-1-0
MIDDLE TENNESSEE	12/12/14	78-62	W	12-5-6	11-7-0	3-5-0	4-4-0
BELMONT	12/14/14	71-55	W	7-3-2	10-5-0	4-2-0	15-12-0
at #13/13 Duke	12/21/14	68-89	L	8-5-2	17-3-0	0-3-0	15-5-1
TENNESSEE STATE	12/28/14	87-75	W	16-3-2	27-8-0	5-3-0	6-4-3
at Alabama	01/02/15	78-66	W	14-7-3	21-5-0	1-1-1	5-4-3
OLE MISS	01/04/15	64-58	W	12-6-0	9-2-0	0-5-0	1-5-1
AUBURN	01/08/15	78-57	W	12-4-6	12-1-0	6-1-0	8-10-1
at #1/1 South Carolina	01/11/15	60-68	L	5-2-5	10-4-1	4-4-0	7-5-0
FLORIDA	01/15/15	62-56	W	20-5-4	4-3-1	5-1-0	3-5-0
at LSU	01/18/15	79-84	L	10-4-5	13-11-0	4-1-0	2-3-0
at Mizzou	01/25/15	83-69	W	18-10-2	10-6-1	2-4-1	0-1-0
#6/6 TENNESSEE	01/29/15	72-73	L	23-2-4	12-7-0	0-1-0	2-3-1
#21/20 GEORGIA	02/01/15	80-72	W	16-6-1	10-4-0	7-4-1	0-0-0
at Vanderbilt	02/08/15	82-68	W	18-1-2	4-3-0	9-2-1	0-4-0
#13/15 MISSISSIPPI STAT	02/12/15	92-90	W	42-6-5	2-3-1	2-3-0	8-5-0



#10/10 Kentucky Team Game-by-Game Comparison (as of Feb 14, 2015) All games



Opponent	1st 2	2nd	Score	Mar	Total FG	FG Pct	3-Pointers	3FG Pct	Free Throws	FT Pct	Rebo	unds	Assist	T/Over	Block	Steal	Fouls
APPALACHIAN STATE	58/42 5	3/32	111-74	+37	39-75/22-60	.520/.367	9-22/3-11	.409/.273	24-38/27-35	.632/.771	50/32	+18	24/6	21/31	7/1	16/7	29/25
#8/9 BAYLOR	24/34 50	0/30	74-64	+10	21-59/25-64	.356/.391	6-21/3-12	.286/.250	26-33/11-17	.788/.647	40/42	(2)	9/8	19/24	5/3	9/7	21/25
MOREHEAD STATE	45/24 4	6/38	91-62	+29	37-89/26-58	.416/.448	6-26/4-11	.231/.364	11-21/6-11	.524/.545	55/35	+20	16/10	11/24	3/6	10/3	15/21
Central Michigan	47/28 2	4/40	71-68	+3	27-74/23-64	.365/.359	8-28/5-15	.286/.333	9-13/17-27	.692/.630	46/48	(2)	12/11	20/22	3/8	13/8	22/14
Illinois	33/34 38	8/43	71-77	(6)	25-58/25-47	.431/.532	0-6/5-14	.000/.357	21-33/22-30	.636/.733	34/30	+4	10/17	21/25	4/6	8/10	26/27
Oklahoma	35/38 4	4/41	92-88	+4	27-77/32-71	.351/.451	4-19/6-17	.211/.353	34-53/18-33	.642/.545	46/47	(1)	7/12	22/29	5/2	11/7	30/40
USF	26/29 3	5/28	61-57	+4	19-53/21-61	.358/.344	1-2/3-13	.500/.231	22-36/12-22	.611/.545	44/38	+6	7/6	14/7	5/2	1/3	23/26
NORTHERN KENTUCKY	45/34 3	7/30	82-64	+18	28-60/21-50	.467/.420	4-9/6-23	.444/.261	22-43/16-18	.512/.889	38/36	+2	13/10	16/26	1/3	16/5	20/29
#7/7 Louisville	29/42 48	8/26	77-68	+9	27-60/22-58	.450/.379	3-7/0-5	.429/.000	20-30/24-33	.667/.727	34/46	(12)	8/9	21/28	2/4	12/9	27/26
MIDDLE TENNESSEE	41/26 3	7/36	78-62	+16	30-62/26-67	.484/.388	5-8/4-17	.625/.235	13-18/6-12	.722/.500	47/31	+16	11/11	28/25	6/8	8/17	14/18
BELMONT	34/27 3	7/28	71-55	+16	28-69/19-50	.406/.380	5-19/2-10	.263/.200	10-13/15-21	.769/.714	40/34	+6	10/10	11/21	6/4	4/4	17/14
#13/13 Duke	26/49 42	2/40	68-89	(21)	25-80/29-52	.313/.558	2-24/6-14	.083/.429	16-27/25-34	.593/.735	40/48	(8)	9/19	14/25	3/10	12/10	25/21
TENNESSEE STATE	47/35 40	0/40	87-75	+12	28-71/28-62	.394/.452	3-19/6-12	.158/.500	28-43/13-16	.651/.813	44/42	+2	18/15	16/29	9/3	17/6	14/26
Alabama	28/36 50	0/30	78-66	+12	30-66/23-57	.455/.404	6-14/4-17	.429/.235	12-24/16-26	.500/.615	33/50	(17)	18/17	13/27	3/3	12/5	23/18
OLE MISS	25/27 3	9/31	64-58	+6	20-66/21-59	.303/.356	2-10/2-17	.200/.118	22-32/14-18	.688/.778	46/39	+7	8/9	15/20	1/6	11/8	15/27
AUBURN	37/25 4	1/32	78-57	+21	28-65/22-59	.431/.373	7-19/1-5	.368/.200	15-27/12-21	.556/.571	35/45	(10)	17/17	12/25	6/9	10/4	17/23
#1/1 South Carolina	38/35 22	2/33	60-68	(8)	22-67/23-68	.328/.338	4-15/4-16	.267/.250	12-14/18-26	.857/.692	37/55	(18)	11/12	11/16	8/10	10/3	22/13
FLORIDA	29/28 3	3/28	62-56	+6	23-58/24-58	.397/.414	3-22/5-14	.136/.357	13-22/3-9	.591/.333	35/39	(4)	7/12	17/27	1/4	13/6	16/21
LSU	38/43 4	1/41	79-84	(5)	23-70/31-69	.329/.449	6-16/2-12	.375/.167	27-32/20-24	.844/.833	54/37	+17	10/13	26/17	3/8	13/9	24/24
Mizzou	43/40 40	0/29	83-69	+14	30-71/18-55	.423/.327	6-19/13-35	.316/.371	17-23/20-30	.739/.667	44/46	(2)	9/16	11/22	4/4	12/5	25/17
#6/6 TENNESSEE	31/25 4	1/48	72-73	(1)	27-70/29-60	.386/.483	8-19/2-8	.421/.250	10-16/13-19	.625/.684	39/38	+1	12/14	19/22	3/6	10/8	20/17
#21/20 GEORGIA	38/31 42	2/41	80-72	+8	25-64/27-58	.391/.466	6-23/5-15	.261/.333	24-29/13-22	.828/.591	43/36	+7	12/10	20/25	4/2	5/8	23/24
Vanderbilt	32/31 50	0/37	82-68	+14	29-66/24-55	.439/.436	3-10/4-13	.300/.308	21-23/16-21	.913/.762	37/34	+3	12/12	20/25	5/2	7/10	21/21
#13/15 MISSISSIPPI STATE	48/36 20	6/38	92-90	+2	36-87/30-74	.414/.405	5-16/6-14	.313/.429	15-25/24-36	.600/.667	46/57	(11)	14/15	18/27	5/7	11/9	27/23

Note: Game totals are displayed in the format TEAM/OPPONENT for each category



#10/10 Kentucky Team High/Low Analysis (as of Feb 14, 2015) Conference games



#10/10 Kentucky - TEAM GAME HIGHS

POINTS	92 83 82 80		#13/15 MISSISSIPPI STATE (02/12/15) at Mizzou (01/25/15) at Vanderbilt (02/08/15) #21/20 GEORGIA (02/01/15)
FIELD GOALS MADE	79 36 30 30		at LSU (01/18/15) #13/15 MISSISSIPPI STATE (02/12/15) at Mizzou (01/25/15) at Alabama (01/02/15)
FIELD GOAL ATTEMPTS	87 71		#13/15 MISSISSIPPI STATE (02/12/15) at Mizzou (01/25/15)
FIELD GOAL PERCENTAGE	.455 .439	(30-66) (29-66)	at Alabama (01/02/15) at Vanderbilt (02/08/15)
3 PT FIELD GOALS MADE	8 7	(27 00)	#6/6 TENNESSEE (01/29/15) AUBURN (01/08/15)
3 PT FG ATTEMPTS	23 22		#21/20 GEORGIA (02/01/15) FLORIDA (01/15/15)
3 PT FG PERCENTAGE	.429 .421	(6-14) (8-19)	at Alabama (01/02/15) #6/6 TENNESSEE (01/29/15)
FREE THROWS MADE	27 24	` ,	at LSU (01/18/15) #21/20 GEORGIA (02/01/15)
FREE THROW ATTEMPTS	32 32		at LSU (01/18/15) OLE MISS (01/04/15)
FREE THROW PERCENTAGE	.913 .857	(21-23) (12-14)	at Vanderbilt (02/08/15) at #1/1 South Carolina (01/11/15)
REBOUNDS	54 46 46	,	at LSU (01/18/15) #13/15 MISSISSIPPI STATE (02/12/15) OLE MISS (01/04/15)
ASSISTS	18 17		at Alabama (01/02/15) AUBURN (01/08/15)
STEALS	13 13		at LSU (01/18/15) FLORIDA (01/15/15)
BLOCKED SHOTS	8		at #1/1 South Carolina (01/11/15) AUBURN (01/08/15)
TURNOVERS	26 20 20		at LSU (01/18/15) at Vanderbilt (02/08/15) #21/20 GEORGIA (02/01/15)
FOULS	27 25		#13/15 MISSISSIPPI STATE (02/12/15) at Mizzou (01/25/15)




#10/10 Kentucky High/Low Analysis (as of Feb 14, 2015) Conference games



Opponent - GAME HIGHS

POINTS	90 84 73 72		#13/15 MISSISSIPPI STATE (02/12/15) at LSU (01/18/15) #6/6 TENNESSEE (01/29/15) #21/20 GEORGIA (02/01/15)
FIELD GOALS MADE	69 31 30		at Mizzou (01/25/15) at LSU (01/18/15) #13/15 MISSISSIPPI STATE (02/12/15)
FIELD GOAL ATTEMPTS	74 69		#13/15 MISSISSIPPI STATE (02/12/15) at LSU (01/18/15)
FIELD GOAL PERCENTAGE	.483 .466	(29-60) (27-58)	#6/6 TENNESSEE (01/29/15) #21/20 GEORGIA (02/01/15)
3 PT FIELD GOALS MADE	13	(= , , , ,	at Mizzou (01/25/15) #13/15 MISSISSIPPI STATE (02/12/15)
3 PT FG ATTEMPTS	35 17		at Mizzou (01/25/15) OLE MISS (01/04/15)
3 PT FG PERCENTAGE	17 .429 .371	(6-14) (13-35)	at Alabama (01/02/15) #13/15 MISSISSIPPI STATE (02/12/15) at Mizzou (01/25/15)
FREE THROWS MADE	24 20	(10 00)	#13/15 MISSISSIPPI STATE (02/12/15) at Mizzou (01/25/15)
FREE THROW ATTEMPTS	20 36 30		at LSU (01/18/15) #13/15 MISSISSIPPI STATE (02/12/15) at Mizzou (01/25/15)
FREE THROW PERCENTAGE	.833 .778	(20-24) (14-18)	at LSU (01/18/15) OLE MISS (01/04/15)
REBOUNDS	57 55	(,	#13/15 MISSISSIPPI STATE (02/12/15) at #1/1 South Carolina (01/11/15)
ASSISTS	17 17		AUBURN (01/08/15) at Alabama (01/02/15)
STEALS	10 9		at Vanderbilt (02/08/15) #13/15 MISSISSIPPI STATE (02/12/15) at LSU (01/18/15)
BLOCKED SHOTS	10 9		at #1/1 South Carolina (01/11/15) AUBURN (01/08/15)
TURNOVERS	27 27		#13/15 MISSISSIPPI STATE (02/12/15) FLORIDA (01/15/15)
FOULS	27 27 24 24		at Alabama (01/02/15) OLE MISS (01/04/15) #21/20 GEORGIA (02/01/15) at LSU (01/18/15)








#10/10 Kentucky - GAME LOWS

POINTS	60 62 64 72 78 78		at #1/1 South Carolina (01/11/15) FLORIDA (01/15/15) OLE MISS (01/04/15) #6/6 TENNESSEE (01/29/15) at Alabama (01/02/15) AUBURN (01/08/15)
FIELD GOALS MADE	20 22		OLE MISS (01/04/15) at #1/1 South Carolina (01/11/15)
FIELD GOAL ATTEMPTS	58 64		FLORIDA (01/15/15) #21/20 GEORGIA (02/01/15)
FIELD GOAL PERCENTAGE	.303	(20-66) (22-67)	OLE MISS (01/04/15) at #1/1 South Carolina (01/11/15)
3 PT FIELD GOALS MADE	2 3	(==,	OLE MISS (01/04/15) FLORIDA (01/15/15) at Vanderbilt (02/08/15)
3 PT FG ATTEMPTS	10 10		OLE MISS (01/04/15) at Vanderbilt (02/08/15)
3 PT FG PERCENTAGE	.136 .200	(3-22) (2-10)	FLORIDA (01/15/15) OLE MISS (01/04/15)
FREE THROWS MADE	10 12 12	(-,	#6/6 TENNESSEE (01/29/15) at Alabama (01/02/15) at #1/1 South Carolina (01/11/15)
FREE THROW ATTEMPTS	14 16		at #1/1 South Carolina (01/11/15) #6/6 TENNESSEE (01/29/15)
FREE THROW PERCENTAGE	.500 .556	(12-24) (15-27)	at Alabama (01/02/15) AUBURN (01/08/15)
REBOUNDS	33 35 35		at Alabama (01/02/15) AUBURN (01/08/15) FLORIDA (01/15/15)
ASSISTS	7 8		FLORIDA (01/15/15) FLORIDA (01/15/15) OLE MISS (01/04/15)
STEALS	5 7		#21/20 GEORGIA (02/01/15) at Vanderbilt (02/08/15)
BLOCKED SHOTS	, 1 1		OLE MISS (01/04/15) FLORIDA (01/15/15)
TURNOVERS	11 11 11		at #1/1 South Carolina (01/11/15) at Mizzou (01/25/15)
FOULS	15 16		OLE MISS (01/04/15) FLORIDA (01/15/15)







Opponent - GAME LOWS

POINTS	56 57 58 66 68 68		FLORIDA (01/15/15) AUBURN (01/08/15) OLE MISS (01/04/15) at Alabama (01/02/15) at #1/1 South Carolina (01/11/15) at Vanderbilt (02/08/15)
FIELD GOALS MADE	18 21		at Warder Birt (02/08/15) at Mizzou (01/25/15) OLE MISS (01/04/15)
FIELD GOAL ATTEMPTS	55 55		at Mizzou (01/25/15) at Vanderbilt (02/08/15)
FIELD GOAL PERCENTAGE	.327 .338	(18-55) (23-68)	at Mizzou (01/25/15) at #1/1 South Carolina (01/11/15)
3 PT FIELD GOALS MADE	1 2 2	(== ==)	AUBURN (01/08/15) OLE MISS (01/04/15) at LSU (01/18/15)
3 PT FG ATTEMPTS	2 5 8		#6/6 TENNESSEE (01/29/15) AUBURN (01/08/15) #6/6 TENNESSEE (01/29/15)
3 PT FG PERCENTAGE	.118 .167	(2-17) (2-12)	OLE MISS (01/04/15) at LSU (01/18/15)
FREE THROWS MADE	3 12	(= :=)	FLORIDA (01/15/15) AUBURN (01/08/15)
FREE THROW ATTEMPTS	9 18		FLORIDA (01/15/15) OLE MISS (01/04/15)
FREE THROW PERCENTAGE	.333 .571	(3-9) (12-21)	FLORIDA (01/15/15) AUBURN (01/08/15)
REBOUNDS	34 36	, ,	at Vanderbilt (02/08/15) #21/20 GEORGIA (02/01/15)
ASSISTS	9 10		OLE MISS (01/04/15) #21/20 GEORGIA (02/01/15)
STEALS	3 4		at #1/1 South Carolina (01/11/15) AUBURN (01/08/15)
BLOCKED SHOTS	2 2		#21/20 GEORGIA (02/01/15) at Vanderbilt (02/08/15)
TURNOVERS	16 17		at #1/1 South Carolina (01/11/15) at LSU (01/18/15)
FOULS	13 17 17		at #1/1 South Carolina (01/11/15) at Mizzou (01/25/15) #6/6 TENNESSEE (01/29/15)



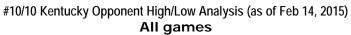
#10/10 Kentucky Player High/Low Analysis (as of Feb 14, 2015) All games



#10/10 Kentucky - INDIVIDUAL GAME HIGHS

Points	42 29 27 23 23		Epps, Makayla vs #13/15 Mississippi State (02/12/15) Epps, Makayla vs Oklahoma (11/28/14) Jennings, Alexis vs Tennessee State (12/28/14) Epps, Makayla vs #6/6 Tennessee (01/29/15) Harper, Linnae vs Oklahoma (11/28/14)
Field Goals Made	18 10		Epps, Makayla vs #13/15 Mississippi State (02/12/15) Harper, Linnae vs Oklahoma (11/28/14)
Field Goal Att.	30 21 21 21		Epps, Makayla vs #13/15 Mississippi State (02/12/15) O'Neill, Jennifer at #13/13 Duke (12/21/14) Harper, Linnae vs Oklahoma (11/28/14) O'Neill, Jennifer at Central Michigan (11/22/14)
FG Pct (min 5 made)	1.000 .857	(6-6) (6-7)	Epps, Makayla vs Middle Tennessee (12/12/14) Bishop, Azia vs Illinois (11/27/14)
3-Point FG Made	5 5		O'Neill, Jennifer vs Auburn (01/08/15) O'Neill, Jennifer at Central Michigan (11/22/14)
3-Point FG Att.	15 12		O'Neill, Jennifer at Central Michigan (11/22/14) O'Neill, Jennifer at #13/13 Duke (12/21/14)
3-Pt FG Pct (min 2 made)	1.000 1.000 1.000	(3-3) (2-2) (2-2)	Epps, Makayla vs #6/6 Tennessee (01/29/15) Goodin-Rogers, Kyvin at Alabama (01/02/15) Goodin-Rogers, Kyvin vs Northern Kentucky (12/3/14)
Free Throws Made	11 9 9		Epps, Makayla vs Oklahoma (11/28/14) Thompson, Janee vs Ole Miss (01/04/15) O'Neill, Jennifer vs #8/9 Baylor (11/17/14)
Free Throw Att.	15 13		Epps, Makayla vs Oklahoma (11/28/14) Epps, Makayla vs USF (11/29/14)
FT Pct (min 3 made)	1.000 1.000 1.000 1.000 1.000 1.000 1.000 1.000 1.000 1.000 1.000 1.000 1.000	(8-8) (8-8) (7-7) (6-6) (6-6) (5-5) (4-4) (4-4) (4-4) (4-4) (4-4) (4-4) (4-4) (3-3) (3-3)	Goss, Bria at Vanderbilt (02/08/15) Epps, Makayla vs Florida (01/15/15) Goss, Bria at LSU (01/18/15) O'Neill, Jennifer at Mizzou (01/25/15) Epps, Makayla vs Ole Miss (01/04/15) O'Neill, Jennifer at Vanderbilt (02/08/15) Jennings, Alexis vs #21/20 Georgia (02/01/15) Harper, Linnae at LSU (01/18/15) Thompson, Janee vs Tennessee State (12/28/14) Jennings, Alexis vs Belmont (12/14/14) Jennings, Alexis vs Middle Tennessee (12/12/14) O'Neill, Jennifer vs Middle Tennessee (12/12/14) Goodin-Rogers, Kyvin at #7/7 Louisville (12/7/14) Thompson, Janee vs Morehead State (11/19/14) Goss, Bria at Mizzou (01/25/15) O'Neill, Jennifer vs USF (11/29/14)
Rebounds	15 14		Harper, Linnae at LSU (01/18/15) Harper, Linnae vs Ole Miss (01/04/15)
Assists	10 6 6 6		Thompson, Janee at Alabama (01/02/15) Epps, Makayla vs Auburn (01/08/15) Harper, Linnae vs Tennessee State (12/28/14) Epps, Makayla vs Middle Tennessee (12/12/14)
Steals	7 6		Thompson, Janee vs Tennessee State (12/28/14) Harper, Linnae vs Florida (01/15/15)
Blocked Shots	6 5		Bishop, Azia vs Tennessee State (12/28/14) Bishop, Azia vs Auburn (01/08/15)
Turnovers	8 6		Harper, Linnae at LSU (01/18/15) Harper, Linnae vs #21/20 Georgia (02/01/15)







OPPONENT INDIVIDUAL GAME HIGHS

Points Field Goals Made	39 33 25 23 23 23 23 23		Vivians, Victoria vs #13/15 Mississippi State (02/12/15) Sydnor, Maryah vs Appalachian State (11/14/14) BALLARD, Danielle at LSU (01/18/15) Tiaria Griffin vs #21/20 Georgia (02/01/15) Tra'Cee Tanner vs Auburn (01/08/15) WILLIAMS, Courtney vs USF (11/29/14) CAMPBELL, Sharane vs Oklahoma (11/28/14) WHITE, Chatrice vs Illinois (11/27/14) Vivians, Victoria vs #13/15 Mississippi State (02/12/15)
Field Goal Att.	12 29		Sydnor, Maryah vs Appalachian State (11/14/14) Vivians, Victoria vs #13/15 Mississippi State (02/12/15)
	27		WILLIAMS, Courtney vs USF (11/29/14)
FG Pct (min 5 made)	1.000 .769	(5-5) (10-13)	GREENWELL, Natalie vs Morehead State (11/19/14) WHITE, Chatrice vs Illinois (11/27/14)
3-Point FG Made	5 4 4 4		Vivians, Victoria vs #13/15 Mississippi State (02/12/15) Tiaria Griffin vs #21/20 Georgia (02/01/15) Stock, Maddie at Mizzou (01/25/15) LAWRENCE, Brianna vs Tennessee State (12/28/14)
3-Point FG Att.	10 10		Vivians, Victoria vs #13/15 Mississippi State (02/12/15) Eye, Morgan at Mizzou (01/25/15)
3-Pt FG Pct (min 2 made)	1.000 1.000	(3-3) (2-2)	BREEN, Cassandra at Central Michigan (11/22/14) CAMPBELL, Sharane vs Oklahoma (11/28/14)
Free Throws Made	11 11		MITCHELL, Tiffany at #1/1 South Carolina (01/11/15) SIMMONS, Kyley vs Illinois (11/27/14)
Free Throw Att.	14 12 12 12		Frericks, Jordan at Mizzou (01/25/15) MITCHELL, Tiffany at #1/1 South Carolina (01/11/15) CRAWFORD, Ivory vs Illinois (11/27/14) SIMMONS, Kyley vs Illinois (11/27/14)
FT Pct (min 3 made)	1.000 1.000 1.000 1.000 1.000 1.000 1.000 1.000 1.000	(6-6) (6-6) (5-5) (4-4) (4-4) (4-4) (4-4) (4-4) (3-3) (3-3)	DAVIS,Imani vs Tennessee State (12/28/14) Sierra Calhoun at #13/13 Duke (12/21/14) Graves, Bashaara vs #6/6 Tennessee (01/29/15) Eye, Morgan at Mizzou (01/25/15) Hayes,A'Queen vs Ole Miss (01/04/15) Joseph,Shequila vs Ole Miss (01/04/15) WIEGMAN, Kelley vs Northern Kentucky (12/3/14) FRANSON, Molly vs Northern Kentucky (12/3/14) Tiaria Griffin vs #21/20 Georgia (02/01/15) LAWRENCE,Brianna vs Tennessee State (12/28/14)
Rebounds	1.000 14 13 13	(3-3)	Jones, Joi vs Appalachian State (11/14/14) Hegstetter, Nikki at Alabama (01/02/15) Frericks, Jordan at Mizzou (01/25/15) Faleru, Tia vs Ole Miss (01/04/15) Davis, Nina vs #8/9 Baylor (11/17/14)
Assists	8 8 8		ALLEN,Rachel vs Tennessee State (12/28/14) CARTER, Brittany vs Illinois (11/27/14) JONES, Almesha vs Morehead State (11/19/14)
Steals	5 5		BALLARD, Danielle at LSU (01/18/15) CARTER, Brittany vs Illinois (11/27/14)
Blocked Shots	6 5		PARKER, Cheyenne vs Middle Tennessee (12/12/14) Hasina Muhammad vs Auburn (01/08/15)
Turnovers	10 8 8		VIELA, Maiki vs Morehead State (11/19/14) William, Morgan vs #13/15 Mississippi State (02/12/15) JONES, Sierra vs Belmont (12/14/14)




#10/10 Kentucky Team High/Low Analysis (as of Feb 11, 2015) Conference games



#10/10 Kentucky - TEAM GAME HIGHS

POINTS	83 82 80 79 78 78		at Mizzou (01/25/15) at Vanderbilt (02/08/15) #21/20 GEORGIA (02/01/15) at LSU (01/18/15) AUBURN (01/08/15) at Alabama (01/02/15)
FIELD GOALS MADE	30 30		at Mizzou (01/25/15) at Alabama (01/02/15)
FIELD GOAL ATTEMPTS	71 70 70		at Mizzou (01/25/15) #6/6 TENNESSEE (01/29/15) at LSU (01/18/15)
FIELD GOAL PERCENTAGE	.455 .439	(30-66) (29-66)	at Alabama (01/02/15)
3 PT FIELD GOALS MADE	8 7	(#6/6 TENNESSEE (01/29/15) AUBURN (01/08/15)
3 PT FG ATTEMPTS	23 22		#21/20 GEORGIA (02/01/15) FLORIDA (01/15/15)
3 PT FG PERCENTAGE	.429 .421	(6-14) (8-19)	at Alabama (01/02/15) #6/6 TENNESSEE (01/29/15)
FREE THROWS MADE	27 24	, ,	at LSU (01/18/15) #21/20 GEORGIA (02/01/15)
FREE THROW ATTEMPTS	32 32		at LSU (01/18/15) OLE MISS (01/04/15)
FREE THROW PERCENTAGE	.913 .857	(21-23) (12-14)	at Vanderbilt (02/08/15)
REBOUNDS	54 46	` ,	at LSU (01/18/15) OLE MISS (01/04/15)
ASSISTS	18 17		at Alabama (01/02/15) AUBURN (01/08/15)
STEALS	13 13		at LSU (01/18/15) FLORIDA (01/15/15)
BLOCKED SHOTS	8		at #1/1 South Carolina (01/11/15) AUBURN (01/08/15)
TURNOVERS	26 20 20		at LSU (01/18/15) at Vanderbilt (02/08/15) #21/20 GEORGIA (02/01/15)
FOULS	25 24		at Mizzou (01/25/15) at LSU (01/18/15)








Opponent - GAME HIGHS

POINTS	84 73 72 69 68 68		at LSU (01/18/15) #6/6 TENNESSEE (01/29/15) #21/20 GEORGIA (02/01/15) at Mizzou (01/25/15) at Vanderbilt (02/08/15) at #1/1 South Carolina (01/11/15)
FIELD GOALS MADE	31 29		at LSU (01/18/15) #6/6 TENNESSEE (01/29/15)
FIELD GOAL ATTEMPTS	69 68		at LSU (01/18/15) at #1/1 South Carolina (01/11/15)
FIELD GOAL PERCENTAGE	.483 .466	(29-60) (27-58)	#6/6 TENNESSEE (01/29/15) #21/20 GEORGIA (02/01/15)
3 PT FIELD GOALS MADE	13 5 5	(27 00)	at Mizzou (01/25/15) #21/20 GEORGIA (02/01/15) FLORIDA (01/15/15)
3 PT FG ATTEMPTS	35 17 17		at Mizzou (01/25/15) OLE MISS (01/04/15) at Alabama (01/02/15)
3 PT FG PERCENTAGE	.371 .357	(13-35) (5-14)	at Mizzou (01/25/15) FLORIDA (01/15/15)
FREE THROWS MADE	20 20	(,	at Mizzou (01/25/15) at LSU (01/18/15)
FREE THROW ATTEMPTS	30 26 26		at Mizzou (01/25/15) at #1/1 South Carolina (01/11/15) at Alabama (01/02/15)
FREE THROW PERCENTAGE	.833 .778	(20-24) (14-18)	at LSU (01/18/15)
REBOUNDS	55 50	, ,	at #1/1 South Carolina (01/11/15) at Alabama (01/02/15)
ASSISTS	17 17		AUBURN (01/08/15) at Alabama (01/02/15)
STEALS	10		at Vanderbilt (02/08/15) at LSU (01/18/15)
BLOCKED SHOTS	10 9		at #1/1 South Carolina (01/11/15) AUBURN (01/08/15)
TURNOVERS	27 27		FLORIDA (01/15/15) at Alabama (01/02/15)
FOULS	27 24 24		OLE MISS (01/04/15) #21/20 GEORGIA (02/01/15) at LSU (01/18/15)








#10/10 Kentucky - GAME LOWS

POINTS	60 62 64 72 78 78		at #1/1 South Carolina (01/11/15) FLORIDA (01/15/15) OLE MISS (01/04/15) #6/6 TENNESSEE (01/29/15) at Alabama (01/02/15) AUBURN (01/08/15)
FIELD GOALS MADE	20 22		OLE MISS (01/04/15) at #1/1 South Carolina (01/11/15)
FIELD GOAL ATTEMPTS	58 64		FLORIDA (01/15/15) #21/20 GEORGIA (02/01/15)
FIELD GOAL PERCENTAGE	.303 .328	(20-66) (22-67)	OLE MISS (01/04/15) at #1/1 South Carolina (01/11/15)
3 PT FIELD GOALS MADE	2 3 3	, ,	OLE MISS (01/04/15) FLORIDA (01/15/15) at Vanderbilt (02/08/15)
3 PT FG ATTEMPTS	10 10		OLE MISS (01/04/15) at Vanderbilt (02/08/15)
3 PT FG PERCENTAGE	.136 .200	(3-22) (2-10)	FLORIDA (01/15/15) OLE MISS (01/04/15)
FREE THROWS MADE	10 12 12	,	#6/6 TENNESSEE (01/29/15) at Alabama (01/02/15) at #1/1 South Carolina (01/11/15)
FREE THROW ATTEMPTS	14 16		at #1/1 South Carolina (01/11/15) #6/6 TENNESSEE (01/29/15)
FREE THROW PERCENTAGE	.500 .556	(12-24) (15-27)	at Alabama (01/02/15) AUBURN (01/08/15)
REBOUNDS	33 35 35	, ,	at Alabama (01/02/15) AUBURN (01/08/15) FLORIDA (01/15/15)
ASSISTS	7 8		FLORIDA (01/15/15) FLORIDA (01/15/15) OLE MISS (01/04/15)
STEALS	5 7		#21/20 GEORGIA (02/01/15) at Vanderbilt (02/08/15)
BLOCKED SHOTS	, 1 1		OLE MISS (01/04/15) FLORIDA (01/15/15)
TURNOVERS	11 11		at #1/1 South Carolina (01/11/15) at Mizzou (01/25/15)
FOULS	15 16		OLE MISS (01/04/15) FLORIDA (01/15/15)







Opponent - GAME LOWS

POINTS	56 57 58 66 68 68		FLORIDA (01/15/15) AUBURN (01/08/15) OLE MISS (01/04/15) at Alabama (01/02/15) at #1/1 South Carolina (01/11/15) at Vanderbilt (02/08/15)
FIELD GOALS MADE	18 21		at Warder Birt (02/08/15) at Mizzou (01/25/15) OLE MISS (01/04/15)
FIELD GOAL ATTEMPTS	55 55		at Mizzou (01/25/15) at Vanderbilt (02/08/15)
FIELD GOAL PERCENTAGE	.327 .338	(18-55) (23-68)	at Mizzou (01/25/15) at #1/1 South Carolina (01/11/15)
3 PT FIELD GOALS MADE	1 2 2	(== ==)	AUBURN (01/08/15) OLE MISS (01/04/15) at LSU (01/18/15)
3 PT FG ATTEMPTS	2 5 8		#6/6 TENNESSEE (01/29/15) AUBURN (01/08/15) #6/6 TENNESSEE (01/29/15)
3 PT FG PERCENTAGE	.118 .167	(2-17) (2-12)	OLE MISS (01/04/15) at LSU (01/18/15)
FREE THROWS MADE	3 12	(= :=)	FLORIDA (01/15/15) AUBURN (01/08/15)
FREE THROW ATTEMPTS	9 18		FLORIDA (01/15/15) OLE MISS (01/04/15)
FREE THROW PERCENTAGE	.333 .571	(3-9) (12-21)	FLORIDA (01/15/15) AUBURN (01/08/15)
REBOUNDS	34 36	, ,	at Vanderbilt (02/08/15) #21/20 GEORGIA (02/01/15)
ASSISTS	9 10		OLE MISS (01/04/15) #21/20 GEORGIA (02/01/15)
STEALS	3 4		at #1/1 South Carolina (01/11/15) AUBURN (01/08/15)
BLOCKED SHOTS	2 2		#21/20 GEORGIA (02/01/15) at Vanderbilt (02/08/15)
TURNOVERS	16 17		at #1/1 South Carolina (01/11/15) at LSU (01/18/15)
FOULS	13 17 17		at #1/1 South Carolina (01/11/15) at Mizzou (01/25/15) #6/6 TENNESSEE (01/29/15)



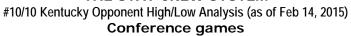
#10/10 Kentucky Player High/Low Analysis (as of Feb 14, 2015) Conference games



#10/10 Kentucky - INDIVIDUAL GAME HIGHS

Points	42 23 22 21		Epps, Makayla vs #13/15 Mississippi State (02/12/15) Epps, Makayla vs #6/6 Tennessee (01/29/15) Harper, Linnae at Vanderbilt (02/08/15) O'Neill, Jennifer vs #21/20 Georgia (02/01/15)
Field Goals Made	21 18 9 9		Jennings, Alexis at Alabama (01/02/15) Epps, Makayla vs #13/15 Mississippi State (02/12/15) Harper, Linnae at Vanderbilt (02/08/15) Jennings, Alexis at Alabama (01/02/15)
Field Goal Att.	30 19		Epps, Makayla vs #13/15 Mississippi State (02/12/15) Epps, Makayla vs #6/6 Tennessee (01/29/15)
FG Pct (min 5 made)	.750 .643	(6-8) (9-14)	O'Neill, Jennifer vs #21/20 Georgia (02/01/15) Jennings, Alexis at Alabama (01/02/15)
3-Point FG Made	5 3 3		O'Neill, Jennifer vs Auburn (01/08/15) O'Neill, Jennifer vs #21/20 Georgia (02/01/15) Epps, Makayla vs #6/6 Tennessee (01/29/15)
3-Point FG Att.	3 11 8		O'Neill, Jennifer at LSU (01/18/15) O'Neill, Jennifer vs Auburn (01/08/15) O'Neill, Jennifer vs #13/15 Mississippi State (02/12/15)
3-Pt FG Pct (min 2 made)	1.000 1.000	(3-3) (2-2)	Epps, Makayla vs #6/6 Tennessee (01/29/15) Goodin-Rogers, Kyvin at Alabama (01/02/15)
Free Throws Made	9 8 8 8		Thompson, Janee vs Ole Miss (01/04/15) Goss, Bria at Vanderbilt (02/08/15) O'Neill, Jennifer at LSU (01/18/15) Epps, Makayla vs Florida (01/15/15)
Free Throw Att.	11 11		O'Neill, Jennifer at LSU (01/18/15) Thompson, Janee vs Ole Miss (01/04/15)
FT Pct (min 3 made)	1.000 1.000 1.000 1.000 1.000 1.000 1.000	(8-8) (8-8) (7-7) (6-6) (6-6) (5-5) (4-4) (4-4)	Goss, Bria at Vanderbilt (02/08/15) Epps, Makayla vs Florida (01/15/15) Goss, Bria at LSU (01/18/15) O'Neill, Jennifer at Mizzou (01/25/15) Epps, Makayla vs Ole Miss (01/04/15) O'Neill, Jennifer at Vanderbilt (02/08/15) Jennings, Alexis vs #21/20 Georgia (02/01/15) Harper, Linnae at LSU (01/18/15)
Rebounds	1.000 15	(3-3)	Goss, Bria at Mizzou (01/25/15) Harper, Linnae at LSU (01/18/15)
Assists	14 10 6		Harper, Linnae vs Ole Miss (01/04/15) Thompson, Janee at Alabama (01/02/15) Epps, Makayla vs Auburn (01/08/15)
Steals	6 5		Harper, Linnae vs Florida (01/15/15) O'Neill, Jennifer vs #13/15 Mississippi State (02/12/15)
Blocked Shots	5 3 3		Bishop, Azia vs Auburn (01/08/15) Rice, Alyssa at Vanderbilt (02/08/15) Bishop, Azia at Mizzou (01/25/15) Bishop, Azia at #1/1 South Carolina (01/11/15)
Turnovers	8 6 6		Harper, Linnae at LSU (01/18/15) Harper, Linnae vs #21/20 Georgia (02/01/15) O'Neill, Jennifer vs #6/6 Tennessee (01/29/15)
Fouls	5 5 5		Rice, Alyssa at Vanderbilt (02/08/15) Bishop, Azia at Mizzou (01/25/15) O'Neill, Jennifer at LSU (01/18/15)
Minutes	5 44		Jennings, Alexis vs Ole Miss (01/04/15) Epps, Makayla vs #13/15 Mississippi State (02/12/15)







OPPONENT INDIVIDUAL GAME HIGHS

Points	39		Vivians, Victoria vs #13/15 Mississippi State (02/12/15)
	25		BALLARD, Danielle at LSU (01/18/15)
	23		Tiaria Griffin vs #21/20 Georgia (02/01/15)
	23		Tra'Cee Tanner vs Auburn (01/08/15)
	21		Alwal, Martha vs #13/15 Mississippi State (02/12/15)
	21		Faleru, Tia vs Ole Miss (01/04/15)
Field Goals Made	13		Vivians, Victoria vs #13/15 Mississippi State (02/12/15)
	9		BALLARD, Danielle at LSU (01/18/15)
	9		Tra'Cee Tanner vs Auburn (01/08/15)
Field Goal Att.	29		Vivians, Victoria vs #13/15 Mississippi State (02/12/15)
	20		BALLARD, Danielle at LSU (01/18/15)
FG Pct (min 5 made)	.667	(8-12)	Alwal, Martha vs #13/15 Mississippi State (02/12/15)
,	.667	(8-12)	Harrison, Isabelle vs #6/6 Tennessee (01/29/15)
	.667	(6-9)	BOYKIN, Sheila at LSU (01/18/15)
3-Point FG Made	5		Vivians, Victoria vs #13/15 Mississippi State (02/12/15)
	4		Tiaria Griffin vs #21/20 Georgia (02/01/15)
	4		Stock, Maddie at Mizzou (01/25/15)
3-Point FG Att.	10		Vivians, Victoria vs #13/15 Mississippi State (02/12/15)
	10		Eye, Morgan at Mizzou (01/25/15)
3-Pt FG Pct (min 2 made)	.600	(3-5)	Rebekah Dahlman at Vanderbilt (02/08/15)
	.500	(5-10)	Vivians, Victoria vs #13/15 Mississippi State (02/12/15)
	.500	(3-6)	Michaelis, Sierra at Mizzou (01/25/15)
	.500	(3-6)	SESSIONS, Khadijah at #1/1 South Carolina (01/11/15)
	.500	(2-4)	DEEMER, Jenna at LSU (01/18/15)
Free Throws Made	11		MITCHELL, Tiffany at #1/1 South Carolina (01/11/15)
	8		Vivians, Victoria vs #13/15 Mississippi State (02/12/15)
	8		Frericks, Jordan at Mizzou (01/25/15)
Free Throw Att.	14		Frericks, Jordan at Mizzou (01/25/15)
	12		MITCHELL, Tiffany at #1/1 South Carolina (01/11/15)
FT Pct (min 3 made)	1.000	(5-5)	Graves, Bashaara vs #6/6 Tennessee (01/29/15)
	1.000	(4-4)	Eye, Morgan at Mizzou (01/25/15)
	1.000	(4-4)	Joseph, Shequila vs Ole Miss (01/04/15)
	1.000	(4-4)	Hayes, A'Queen vs Ole Miss (01/04/15)
	1.000	(3-3)	Tiaria Griffin vs #21/20 Georgia (02/01/15)
Rebounds	14		Hegstetter, Nikki at Alabama (01/02/15)
	13		Frericks, Jordan at Mizzou (01/25/15)
	13		Faleru, Tia vs Ole Miss (01/04/15)
Assists	6		William, Morgan vs #13/15 Mississippi State (02/12/15)
	6		Michaelis, Sierra at Mizzou (01/25/15)
Steals	5		BALLARD, Danielle at LSU (01/18/15)
	3		Dillingham, Dominique vs #13/15 Mississippi State (02/12/15)
	3		Morgan Batey at Vanderbilt (02/08/15)
	3		Krista Donald vs #21/20 Georgia (02/01/15)
	3		Nared, Jaime vs #6/6 Tennessee (01/29/15)
	3		Peoples, Cassie vs Florida (01/15/15)
	3 3		Hayes,A'Queen vs Ole Miss (01/04/15) Faleru,Tia vs Ole Miss (01/04/15)
	3		·
Blocked Shots	3 5		Knight, Meoshonti at Alabama (01/02/15) Hasina Muhammad vs Auburn (01/08/15)
BIOCRCU SHOES	3		WELCH, Aleighsa at #1/1 South Carolina (01/11/15)
	3		WILSON, A'ja at #1/1 South Carolina (01/11/15)
	3		Tra'Cee Tanner vs Auburn (01/08/15)
	3		Joseph, Shequila vs Ole Miss (01/04/15)
	J		3335 (370 17 TO)