

FOUR SWEET 16 AND THREE ELITE EIGHT APPEARANCES IN THE LAST FIVE SEASONS

@UKHOOPCATS

Overall Record: 23-8, 10-6 SEC

RPI/SOS: No. 9 / No. 5

SEC: 81-43 (.653)

Away Record: 6-5 Neutral Record: 4-1

Coach: Matthew Mitchell (Miss. State, '95)

UK in the SEC Tournament: 31-35 (.469) vs. Tennessee: 1-6, 0-3 in MM era

Overall: 223-108 (.673) (10th season)

Series vs. UT: UT leads 52-10

at UK: 193-79 (.709) (Eighth season)

2014-15 SCHEDULE

11/6 11/14 11/17 11/19 11/22 11/27	PIKEVILLE (EXH) APPALACHIAN STATE #8/9 BAYLOR (Pack the H MOREHEAD (Terry Hall Me at Central Michigan vs. Illinois Paradisejam	SECN+ House) ! ESPN2 ^ emorial) SECN+ ESPN3	W, 141-63 W, 111-74 W, 74-64 W, 91-62 W, 71-68 L, 71-77
11/28	vs. Oklahoma Paradise		W. 92-88
11/29	vs. South Florida Parad		W, 61-57
12/3	NORTHERN KENTUCH		W, 82-64
12/7	at #7/7 Louisville		W, 77-68
12/12	MTSU	SEC Network ^	W, 78-62
12/14	BELMONT	SEC Network ^	W, 71-55
12/21	at #13/13 Duke	ESPN2 ^	L, 68-89
12/28	TENNESSEE STATE	SECN+	W, 87-75
1/2	at Alabama*	SECN+	W, 78-66
1/4	OLE MISS	SEC Network ^	W, 64-58
1/8	AUBURN	SECN+	W, 78-57
1/11	at #1/1 South Carolina	ESPN2 ^	L, 60-68
1/15	FLORIDA	SEC Network ^	
1/18	at LSU	ESPNU ^	L,79-84
1/25	at Missouri	SEC Network ^	
1/29	#6/6 TENNESSEE	SEC Network ^	,
2/1	#21/20 GEORGIA	SEC Network ^	,
2/8	at Vanderbilt	SEC Network ^	'
2/12		EC Network 20T /	,
2/15	at #6/6 Tennessee		L, 58-72
2/19	#15/15 TEXAS A&M (P	,	
2/23	at Ole Miss	SEC Network ^	,
2/26	at Arkansas		W, 56-51
3/1	#2/2 SOUTH CAROLINA	A ESPN2	W, 67-56
3/5	vs. Vanderbilt		W, 67-61
3/6	vs. #11/13 Mississippi S	State	W, 76-67
3/7	vs. #5/5 Tennessee		7:30 p.m.

^ - Denotes games included in the ESPN package (ESPN, ESPN2, ESPNU) and the SEC Network will be available through WatchESPN, accessible online at WatchESPN.com, on smartphones and tablets via the WatchESPN app, and streamed on televisions through Amazon Fire TV, Apple TV, Chromecast, Roku. Xbox 360 or Xbox One to fans who receive their video subscription from an affiliated provider.

All game times are EASTERN STANDARD TIME

FOLLOW #UKHOOPS

INTERNET - ESPNU Paul Sunderland Play-by-play Carolyn Peck Color Analyst Sideline Cara Capuano

RADIO - UK SPORTS NETWORK Play-by-Play Neil Price

LIVE STREAM - ESPN3 / WatchESPN

LIVE GAME STATS ON YOUR LAPTOP! Just open a web browser to statbroadcast.com

TICKETS

Tickets are available on www.secsports.com.



#6 Seed - No. 12/11 Kentucky Wildcats (23-8, 10-6 SEC) vs. #2 Seed - No. 5/5 Tennessee Lady Vols (26-4, 15-1 SEC) March 7, 2015 • UK Radio Network • ESPNU • WatchESPN Little Rock, Ark. • Verizon Arena (18,000)

UK Media Relations • (859) 257-3838 • (859) 608-5019 (cell) • www.UKAthletics.com Women's Basketball Contacts: Susan Lax (slax0@uky.edu) and Chris Shoals (christopher.shoals@uky.edu)

GAME CENTER

@LadyVol_Hoops Overall Record: 26-4, 15-1 SEC Home Record: 13-2 (12-2 in Memorial, 1-0 in Rupp Arena) Home Record: 16-0 Away Record: 9-4 Neutral Record: 1-0 RPI/SOS: No. 2 / No. 1 Ranking: No. 12 AP / 11 USA Today Coaches' Ranking: No. 5 AP / 5 USA Today Coaches' Poll Last game: W, 76-67, #11/13 Mississippi State (N) Last game: W, 75-41, Georgia (N) Coach: Holly Warlick (Tennessee '81) Overall: 82-18 (.820) (Third season) at UT: Same SEC: 41-6 (.872) Warlick vs. UK: 3-2

NO. 12/11 KENTUCKY ADVANCES TO SEMIFINALS WITH COMEBACK WIN OVER MSU

· The Wildcats earned their sixth consecutive trip to the semifinals of the SEC Tournament with a thrilling come-from-behind, 76-67, win over No. 11/13 Mississippi State on Friday. Sophomore point guard and All-SEC first-team selection, Makayla Epps, put on another impressive showing vs. the Bulldogs, netting a game-high 31 points on 12-of-21 shooting. It's the second-most points by a UK player in the SEC Tournament, behind Valerie Still's 34 points in 1982 vs. LSU. Epps now owns two of the SEC's top three single-game scoring performances this season after netting a career-high 42 points in the regular-season matchup vs. the Bulldogs in Lexington.

• UK clawed back from a 15-point second-half deficit in the game, the 10th-largest comeback in school history and the third-largest in the Matthew Mitchell era. It marks the fourth time this season UK has had to battle back from double-digit second-half deficits to win. UK also trailed by double digits in the second half in wins over No. 8/9 Baylor, No. 7/7 Louisville and Alabama.

• This marks UK's 13th all-time appearance in the semifinals, including eighth in the last 10 years. UK and Tennessee are the only SEC programs to accomplish that feat.

• Since Epps became the starting point guard vs. Florida on Jan. 15, she is averaging a team-high 16.9 points to go along with 4.7 rebounds and 2.9 assists per game.

• UK is looking to snap a three-game losing skid to the Lady Vols. The teams met in last season's SEC Tournament title game with UT winning, 71-70. UT won both regular-season matchups this season with Kentucky, escaping Lexington with a 73-72 win and defeating UK, 72-58, in Knoxville.

• UK is 1-6 overall, 0-3 in the Matthew Mitchell era vs. the Lady Vols in the SEC Tournament. The lone win came in 1982 when the Wildcats defeated UT, 80-74, in Lexington, Ky., to win their only SEC Tournament championship.

• Since dropping three straight SEC games at No. 6/6 Tennessee, at Ole Miss and vs. No. 15/15 Texas A&M, the Wildcats have been on an impressive run, winning four in a row, including upsets over No. 2/2 South Carolina and No. 11/13 Mississippi State. In the winning streak, UK is out-shooting the opponent 41.4 to 34.0 percent and out-rebounding them 41.0 to 36.5. The Cats also have found their way to the free-throw line 93 times, compared to the opponents' 70.

• UK's four seniors (Azia Bishop, Bria Goss, Jennifer O'Neill and Jelleah Sidney) are the winningest class in school history with 107 wins.

• Guard play leads the way for Kentucky this season. The Cats' top four scorers are sophomore guard Makayla Epps (14.6), senior guard Jennifer O'Neill (14.5), sophomore guard Linnae Harper (11.3) and senior guard Bria Goss (8.7). UK guards make up 62.8 percent of the overall scoring.

• UK leads the nation in free-throw attempts with 814 which averages to 26.2 attempts per game for the Cats. Sophomore Makayla Epps and senior Jennifer O'Neill lead the team with 150 and 149 attempts, respectively. The next closest player is senior Bria Goss with 91.

· Speaking of Bria Goss and free throws, after going 8-of-8 from the charity stripe vs. MSU, Goss has hit a school-record 30 consecutive free throws over the last eight games. She currently leads the team and ranks fourth in the SEC in free-throw percentage, hitting a .824 percent clip (75-91).





BY THE BIG BLUE NUMBERS

22,075 Season-high attendance vs. Baylor, 2nd highest in school history
1,409 Number of total career points for Jennifer O'Neill
1,277 Number of total career points for Bria Goss
735
223
193
101 Consecutive weeks in the AP poll
10 Consecutive years UK has participated in postseason play
7 Number of High School All-Americans on the 2014-15 roster
5 Consecutive NCAA Tournament appearances
4Azia Bishop's ranking on UK's all-time blocks list (151)

• Senior center Azia Bishop was a huge part of UK's last two regular-season wins as she led the Cats with 12 points at Arkansas and 11 points vs. South Carolina. Overall, she averages 6.4 points per game, to go along with 5.7 rebounds and a team-high 1.7 blocks per game (second in the SEC).

• The Cats ended SEC play in a three-way tie for fourth place with LSU and Texas A&M at 10-6. UK has finished in the top four of the SEC standings six straight seasons and seven times in eight seasons of the Matthew Mitchell era. UK has advanced to the SEC Tournament championship game in four of the last five seasons, including two straight. UK is looking for its first SEC Tournament title since 1982.

• Four Wildcats earned SEC postseason awards as senior guard Jennifer O'Neill was SEC Sixth Woman of the Year for the second straight season, and was named to the All-SEC Second Team. Sophomore point guard Makayla Epps was an All-SEC First Team selection, while fellow sophomore Linnae Harper was named to the All-SEC Defensive Team. Freshman forward/center Alexis Jennings was named to the SEC All-Freshman Team.

• UK has won 20 or more games 16 times in 41 years of varsity basketball, including a school-record six in a row. It's important to note that UK had just 10 20-win seasons in its first 33 years of varsity women's basketball but has six in eight seasons of the Matthew Mitchell era.

• UK is No. 9 in the current RPI poll. UK is one of two schools (Maryland is the other) in the nation with both its men's and women's basketball team in the top 10 of the RPI. The UK men are No. 1.

• UK is No. 12 in this week's AP poll and No. 11 in the USA Today Coaches' Poll. UK has been ranked in the national polls for 101 consecutive weeks. UK is one of four programs (the others are Louisville, Maryland and Notre Dame) to currently have both its men's and women's basketball teams ranked in top 15 of the AP poll.

• UK has the nation's fifth-toughest schedule having played 11 games vs. ranked teams, including six vs. the top 10. The Cats are 6-5 vs. ranked teams, 3-3 vs. the top 10.

• Seventeen games this season, including five straight, have been decided by 10 points or less with the Cats going 12-5 (4-1 in the last five) in those close calls. Only two went into extra minutes - vs. Oklahoma and No. 13/15 Mississippi State in 20T.

• SEC All-Defensive Team selection, Linnae Harper, is one of the most versatile players in the SEC. She is the only player to rank in the league's top 10 in rebounding (8th) and steals (9th). Standing at just 5-foot-8, Harper is the only player in the SEC to stand at 5-8 or under and average at least 6.9 rebounds per game.

• UK ranks 19th nationally and second in the SEC in turnover margin (+5.0) by forcing 21.6 miscues per game, while committing just 16.6 per game.

• The Cats have forced at least 20 turnovers in 22 of 31 games this season and are 19-3 overall, 9-1 in SEC play when doing so. Those forced turnovers are turning into points for the Wildcats as well. UK averages 22.9 points per game off forced turnovers, compared to the opponents' 13.9 ppg.

• Kentucky's 367-game streak with a 3-pointer came to an end vs. Illinois (0-of-6) on Nov. 27, 2014. The last time the Wildcats went without a trey was Nov. 29, 2003 against San Francisco. The current streak is now 26.

• Since 2009-10, the Wildcats have charted a 160-47 (.772) record, including an impressive 89-9 (.908) mark at home, won an average of 27.4 games per season, advanced to a school-record five straight NCAA Tournaments, including four Sweet 16s and three Elite Eights, won the SEC regular-season championship and played in four SEC Tournament championship games.

2014-15 SEC STANDINGS

Team	SEC	Pct.	All	Pct.
South Carolina [^]	15-1	.937	28-2	.933
Tennessee [^]	15-1	.937	26-4	.867
Mississippi State	11-5	.687	26-6	.812
LSU	10-6	.625	17-12	.586
Texas A&M	10-6	.625	23-9	.718
Kentucky	10-6	.625	23-8	.741
Missouri	7-9	.437	17-13	.567
Ole Miss	7-9	.437	17-13	.567
Arkansas	6-10	.375	17-13	.567
Georgia	6-10	.375	19-12	.612
Vanderbilt	5-11	.312	14-15	.482
Florida	5-11	.312	13-17	.433
Auburn	3-13	.187	13-18	.419
Alabama	2-14	.125	13-19	.406

^SEC Co-Champions

MILESTONES TO WATCH FOR

On the UK Career Lists...

• Senior Jennifer O'Neill ranks 15th on the all-time scoring list with 1,409 points. She needs 24 more to move up to No. 13 with Jodie Whitaker (1985-89 - 1,433).

• O'Neill ranks second on UK's career 3-point field goals made list with 193 and needs 78 more to move up to a tie at No. 1 with Sara Potts (271, 2001-05).

• Senior Azia Bishop ranks fourth on the career blocks list with 151 and needs five more to tie Valerie Still (1979-83, 156) at No. 3.

• Senior Bria Goss has 1,277 career points for No. 17 on the all-time scoring list. She needs 62 more to move up to No. 16 with Belitta Croley (1,339).

• Goss has hit 386 career free throws for No. 5 on the all-time list and needs 10 more to tie Tiffany Wait (1996-00, 396) at No. 4.

On the UK Single-Season Lists...

• Senior Azia Bishop has 52 blocks this season which ranks tied for fifth on the single-season list with DeNe-sha Stallworth (2012-13). She needs one more to tie Valerie Still at No. 4 (53 in 1980-81).

• Senior Bria Goss has hit 30 consecutive free throws (over eight games) and ranks is a new school record.

• Sophomore Makayla Epps has 454 points and needs 43 more to move into the top 10 list for scoring and tie Leslie Nichols (497 in 1984-85) at No. 10.

• Epps' 454 points ranks as the third-highest point total for a sophomore in UK history. She needs 42 more to tie Leslie Nichols (496 in 1983-84) as the second-highest sophomore scorer.

On the UK Team Single-Season Lists...

• UK has hit 545 free throws which ranks fifth on the single-season free throws list. The Cats need 15 more to move up to No. 4 with the 1989-90 team (560).

• UK has 136 blocks this season which sixth on the single-season list. The Cats need five more to move up to No. 4 (141) with the 2007-08 and 2013-14 teams.

INJURY UPDATE

• Junior Ivana Jacubcova is out indefinitely with a right fibula stress fracture. She has not seen action this season.

• Junior Janee Thompson is out for the season with a broken left fibula.

STAT	\mathbf{v}		ICO	NIC
JIAL		ЛГАЛ	130	113

UK UT 2014-15 Record 23-8 26-4 Conference Record 10-6 15-1 Points Per Game 74.7 72.5 Points Allowed 68.4 54.9	
Conference Record10-615-1Points Per Game74.772.5	
Points Per Game 74.7 72.5	
Points Allowed 68.4 54.9	
Scoring Margin +6.4 +17.7	
FG Percentage .397 .436	
Opp. FG .402 .367	
3FG Percentage .280 .339	
Opp. 3FG% .300 .296	
FT Percentage .670 .748	
Opp. FT% .677 .648	
Rebounds 41.6 42.2	
Opp. Rebounds 41.1 33.8	
Rebound Margin +0.5 +8.4	
Assists 10.8 15.3	
Opp. Assists 12.1 10.8	
Turnovers 16.6 14.3	
Opp. Turnovers 21.6 17.4	
TO Margin +5.0 +3.1	
Steals 9.5 9.5	
Opp. Steals 6.7 7.2	
Blocks 4.4 3.9	
Opp. Blocks 5.1 3.3	

SEC TOURNAMENT TIDBITS

• This is the 36th SEC Tournament.

• Kentucky is 31-35 overall in the SEC Tournament.

• Coach Matthew Mitchell is 12-7 in the SEC Tournament.

• UK has finished in the top four of the SEC standings six out of Matthew Mitchell's eight seasons.

• UK has advanced to at least the semifinals in six of the last seven tournaments, including five straight.

• UK has appeared in the SEC Tournament Championship game four out of the last five years, including two in a row.

• UK is 3-3 all-time when the tournament is in North Little Rock. The Cats went 0-1 in 2003, 1-1 in 2006 and 0-1 in 2009.

• UK's lone SEC Tournament title came in 1982.

UK'S SEC LEGEND



Former UK Hoops standout Victoria Dunlap is the Wildcats' SEC Basketball Legend this season. Dunlap, a native of Nashville, Tenn., is ranked in the top 10 on numerous UK career lists, including No. 1 in games played (133) and No. 2 in scoring (1,846), rebounding (1,099), blocks (178), steals (307), free-throws made

KENTUCKY IN	INE SE			
SEC Tournament Record: 31-35 (.469) In the Matthew Mitchell Era: 12-7 (.631) First Round Games: 11-11 (.500) Second Round Games: 1-0 (1.000 Quarterfinal Games: 13-12 (.520) Semifinal Games: 5-7 (.417) Consolation Game: 0-1 Championship Games: 1-4 (.200) SEC Championship Titles: 1 - 1982 (UK 80, UT 74)				
UK vs. SEC Tournament Field MM ERA vs. Alabama: 4-0 n/a vs. Arkansas: 2-1 n/a vs. Arkansas: 2-1 n/a vs. Auburn: 2-5 1-0 vs. Florida: 5-2 2-0 vs. Georgia: 2-6* 2-1 vs. LSU: 3-8 1-2 vs. Ole Miss: 1-1 n/a vs. South Carolina: 2-0 1-0 vs. Tennessee: 1-6 0-3 vs. Texas A&M: 0-1 0-1 vs. Vanderbilt: 4-3 3-0				

KENTLOKY IN THE SEC TOUDNEY

KENTUCKY VS. THE SEC

All-time SEC Record: 176-231 (.432) (regular-season games only, 1983-current) SEC Championships: 2: 1982, 2012 SEC Tournament Championships: 1: 1982 Overall (includes postseason):Mitchell Era:

Alabama:	25-17	8-2	
Arkansas:	19-13	9-1	
Auburn:	19-25	9-2	
Florida:	27-24	9-3	
Georgia:	15-36	6-7	
LSU:	12-32	5-8	
Mississippi:	16-21	7-2	
Mississippi State:	23-17	8-1	
Missouri:	3-1	2-0	
South Carolina:	33-22	10-7	
Tennessee:	10-52	4-11	
Texas A&M:	3-2	3-2	
Vanderbilt:	22-27	10-3	

(445), free-throws attempted (714) and double-doubles (31).

She was a two-time AP SEC Player of the Year and SEC All-Defensive Team member (2010 and 2011), and also was the 2011 SEC Defensive Player of the Year (Coaches) and a two-time All-SEC first team (AP & Coaches) selection.

In 2010 Dunlap was named as a State Farm/ WBCA Coaches' All-American, just the second in program history. She was also named in to the 2011 State Farm Coaches' All-America Team and was a two-time AP All-American (third team).

She was the 11th overall selection in the 2011 WNBA Draft by the Washington Mystics, becoming the highest draft pick in UK Hoops history.

SERIES RECORDS

	SERIES REU	JRDS	
Tennessee		10-52	
	UT leads 22-7 at	Knoxville: UT leads 22-3	-
		Streak: UT has won three	
	n of Victory: +14, UK 96		
	n of Defeat: -72, UT 110 -		
1/23/76	67-70	L(A)	-
11/13/76	53-107	L(A)	
1/7/77	57-82	L(H)	
1/28/78	90-92	L2OT(H)	
2/25/78	66-99	L(A)	
3/10/78 1/20/79	60-76	L(N) W(H)	
2/17/79	66-64 51-89	L(A)	
2/2/80	83-91	LOT(H)	
2/6/81	65-81	L(A)	
3/13/81	49-58	L(N)	
1/28/82	76-81	L(A)	
2/18/82	61-65	L(H)	
2/28/82	80-74	Ŵ(Ĥ)	
2/9/83	85-95	L(H)	
2/27/83	81-69	W(A)	
1/25/84	63-75	L(H)	
2/12/84	65-67	L(A)	
1/23/85	76-72	WOT(A)	
2/13/85 1/24/86	66-77 96-82	L(H)	
1/24/80	90-82 64-76	W(H) L(A)	
2/18/88	75-99	L(H)	
3/5/88	66-100	L(N)	
1/21/89	57-101	L(A)	
1/22/90	60-76	L(H)	
1/12/91	70-80	L(A)	
2/8/92	52-77	L(H)	
3/8/92	80-94	L(N)	
2/6/93	61-85	L(A)	
2/18/94	89-95	LOT(H)	
2/19/95	41-67	L(A)	
3/4/95 1/14/96	62-74 45-60	L(N) L(H)	
1/12/97	61-84	L(H) L(A)	
1/18/98	65-93	L(H)	
1/17/99	60-98	L(A)	
1/23/2000	65-71	L(H)	
1/30/2000	48-77	L(A)	
1/21/01	38-110	L(H)	
1/27/01	39-83	L(A)	
2/24/02	64-89	L(A)	
3/2/03	69-84	L(H)	
1/29/04	72-81	L(H)	
1/23/05	49-67	L(A)	
1/26/06 !	66-63	W(H) L(A)	
2/11/07 1/17/08	62-84 40-65	L(A) L(H)	
2/3/08	51-79	L(A)	
1/8/09	64-69	L(A)	
2/19/09	66-56	W(H)	
2/25/10	65-81	L(A)	
3/7/10	62-70	L(N)	
2/7/11	67-73	L(H)	
3/6/11	65-90	L(N)	
1/12/12	61-60	W(H)	
2/13/12	54-91	L(A)	
3/3/13	78-65	W(H)	
2/16/14	75-71 70-71	W(A) L(N)	
3/9/14 1/29/15	70-71 72-73	L(N) L(H)	
2/15/15	58-72	L(A)	
2110/10	JU-12	-(<i>\\</i>)	

PROBABLE STARTERS QUICK NOTES



G

MAKAYLA EPPS

5-10 So. Lebanon, Ky.

Major: Undergraduate Studies

- · Leads UK and ranks fifth in the SEC in scoring with 14.6 points per game ... Fourth in the SEC in FG percentage (.444) ... Leads team in assists (90) and is third in rebounds (4.8) ... Averages a team-high 17.5 ppg vs. ranked opponents.
- In SEC-games only, averaged a league-high 15.1 ppg and was named an SEC First Team selection.
- Came off the bench in first 12 games ... Has started the last 19, including 14 at the point guard position.
- Since moving into the starting PG role, is averaging a team-high 16.9 points to go along with 4.7 rebounds and 2.9 assists per game.
- · 24 of her 29 career double-digit scoring games have come this season ... Owns two of the SEC's top three scoring performances of the
- season, both vs. Mississippi State 42 points on Feb. 12 (10th-highest scoring game in the NCAA and tied for second in school history) and 31 points on March 6 (second-most points by a UK player in the SEC Tourney) ... Named to the Nancy Lieberman Award watch list.
- Currently ranks as UK's third-highest scoring sophomore in school history behind former greats Valerie Still and Leslie Nichols.



BRIA GOSS G 5-10

Sr. Indianapolis, Ind.

Major: Communications

· Averaging 8.7 ppg and 3.8 rpg ... Returned to action vs. Florida on Jan. 15 after missing six games due to a broken left thumb ... Averaging 9.8 points and 4.3 rebounds since her return ... Hitting a league-high .906 percent (48-of-53) from the free-throw line since Jan. 15, including a school-record 30 straight free throws (over a span of eight games).

• Has 1,277 career points for No. 17 on UK's all-time scoring list ... Needs 62 more to move up to No. 16 with Bebe Croley (1,339).

· Has started in 116 of 131 career games played, including 31 straight ... Double-digit points in six of last 10 games ... One of five Division I women's basketball players chosen to the Allstate WBCA Good Works Team ... SEC Community Service Team ... Traveled to Ethiopia last summer on a week-long service trip with UK Athletics ... Set to graduate in May with a degree in communications.



JELLÉAH SIDNEY F 6-2

Sr. Queens Village, N.Y.

 Has played in 18 games with 10 starting nods, including three in a row ... Averaging 1.7 points and 3.6 rebounds in 11.2 minutes per game. · Earned first season and third career start at Missouri (1/25/15) to add energy and physicality to the lineup and started in seven straight games ... Missed 13 games with soreness in both knees and returned to action vs. Florida on Jan. 15 ... Averaging 1.7 points and 4.1 rpg in her return ... Grabbed a career-high 13 rebounds and had the game-winning assist to Epps vs. Miss. State on Feb. 12.

• Over the last 11 games has totaled 53 rebounds in 158 minutes of play, an outstanding ratio.

· Had in impressive performance against No. 6/6 Tennessee in Lexington on Jan. 29, netting a season-high seven points (all in the first half) and pulling down a nine rebounds in just 13 minutes of action ... Set to graduate in May with a degree in social work.



JENNIFER O'NEILL PG

Bronx, N.Y. 5-6 Sr.

• Averaging 14.5 ppg (2nd on the team and 7th in the SEC), 1.7 3-pointers per game (t7th in the SEC) ... Started in first 12 games of the season, came off the bench in 13 straight (beginning with the SEC opener on Jan. 2) before earning a starting spot in last five games.

Major: Kinesiology

Major: Social Work

- · Has scored in double figures in 26 of 30 games played, including seven straight ... Has three games with 20 or more points.
- Ranks second on UK's all-time 3-pointers made list with 193 ... Needs 78 more to tie Sara Potts (2001-05) at No. 1.
- Became the 30th member of UK's 1,000-point club vs. Baylor (11/17/14) ... Has 1,409 pts for No. 14 on UK's career list ... Needs 24 more points to tie Jodie Whitaker (1.433 - 1986-89) at No. 13.
- SEC Sixth Woman of the Year ... All-SEC Second Team ... Naismith Trophy Watch List ... 2014 Paradise Jam All-Tournament Team.
- · Completed undergraduate work in December but will graduate in May.



AZIA BISHOP С 6-3

Sr. Toledo, Ohio

- · Has played in all 31 games with 22 starting assignments, including five straight.
- Averaging 6.5 points and 5.6 rpg (second on the team) ... Grabbed a season-high tying six offensive rebounds vs. Vanderbilt (3/6/15).
- Led UK in scoring in UK's last two regular-season games with 12 points at Arkansas and 11 points vs. No. 2 South Carolina.
- · Leads the team and ranks second in the SEC in blocks per game with 1.8 (52) ... Her 52 blocks are tied for fifth on UK's single-season list with DeNesha Stallworth (2012-13) ... Needs one more to tie Valerie Still (1980-81) at No. 4.
- Ranks fourth on UK's career blocks list with 151 ... Needs five more to tie Valerie Still (1979-83, 156) at No. 3.
- · Has pulled down double-digit rebounds in four games, including a game-high 10 vs. Auburn (1/8/14).
- Has five career double-doubles, two this season vs. Morehead State (11/19/14) and Belmont (12/14/14).
- · Set to graduate in May with a degree in social work.

Major: Social Work

PLAYERS OFF THE BENCH QUICK NOTES



LINNAE HARPER

G

5-8 So. Chicago, III.

Major: Pre-Communications

Major: Integrated Strategic Communications

Major: Integrated Strategic Communications

- SEC All-Defensive Team ... Leads the team in rebounding (6.9) and steals (59) ... Third on the team in scoring (11.3).
- Earned a starting spot in 17 of 31 games played ... Has scored in double figures 20 times this season, including four of last seven.
- Ranks eighth in the SEC in rebounding and ninth in steals (1.9) ... The only player in the SEC to rank in the top 10 in both of these categories.
- · Scored 18 points and grabbed a team-high seven rebounds in UK's win over Vanderbilt in the second round of the SEC Tournament.
- · All six career double-doubles have come this season, including four in SEC play.
- UK's highest ranked recruit at No. 5 ... One of seven high school All-Americans on the team ... Only lefty on the team.

ALEXIS JENNINGS

6-2 Fr. Madison, Ala.

- · Named to All-SEC Freshman Team.
- Averaging 7.7 points per game and 3.8 rebounds per game overall and 8.4 ppg and 4.6 rpg in SEC play.
- Scored in double figures in seven of the last 15 games, including first career double-double at LSU (13 pts/11 rbs).
- Recorded nine points, a block and a steal in just 14 minutes of action vs. Vanderbilt in her SEC Tournament debut (3/5/15).
- Started in three games this season ... Has scored in 27 of 31 games play this season.

· Had back-to-back 20-point games after scoring 27 vs. Tennessee State and 21 vs. Alabama ... First UK freshman to accomplish that feat since A'dia Mathies in 2010.



KYVIN GOODIN-ROGERS

6-1 So. Lebanon, Ky.

- Averaging 4.1 points and 3.1 caroms per game.
- · Has hit 19 3-pointers this season (third on the team behind O'Neill and Epps).
- Hit two 3s in the crucial second half against No. 2/2 South Carolina and hit the go-ahead 3-pointer vs. No. 11/13 Mississippi State in the quarterfinals of the SEC Tournament.
- · Has started in 15 of 31 games this season.
- Posted a career-high 19 points, four rebounds, a career-best three steals and a block in just 16 minutes of action vs. NKU (12/3/14) ...
- Returns with a clean bill of health after missing last season with a pulmonary embolism ... Cleared to play on April 28, 2014.
- · Scored 2,401 career points and grabbed 1,663 rebounds at Marion County High School ... Finalist for the Kentucky Miss Basketball Award ... Ranked as the nation's 19th-best post player by ESPN.com.



ALYSSA RICE С 6-3

Reynoldsburg, Ohio Fr.

- Major: Undergraduate studies
- · Averaging 2.6 points and 2.6 rebounds per game ... Started in 10 games this season.
- Scored a career-high nine points on 3-of-5 shooting and swatted a career-best three blocks vs. Vanderbilt in Nashville (2/8/15).
- Earned first career start vs. Middle Tennessee (12/12/14), charting three points, five rebounds, two blocks and a steal in 19 minutes.
- Grabbed a career-high eight rebounds vs. Oklahoma (11/28/14).
- · One of seven high school All-Americans on the team.
- Rated the No. 3 post player in the country and 20th overall player according to ESPN.com.
- Holds the scoring (1,433) and rebounding (904) all-time record at Reynoldsburg High School.



G

JAYCEE COE 5-11 Fr. Gainesboro, Tenn.

- · Has seen action in 15 of UK's 31 games this season.
- Averaging 0.7 ppg and 0.3 rpg in 5.1 minutes per game.
- · Netted a career-high seven points in just 14 minutes of action vs. Florida.
- · Two-time Class A Tennessee Miss Basketball.
- · Compiled over 2,000 points in her career at Jackson County High School.

Major: Undergraduate Studies

Top Home Game Attendances (Includes Rupp)

1.	23,706	Duke !	12/22/13	
2.	22,075	Baylor !	11/17/14	
3.	18,488	DePaul !	12/7/12	
4.	14,508	Duke !	12/8/11	
5.	13,689	Tennessee !	1/26/06	
6.	10,622	Old Dominion	2/05/83	
7.	10,390	Rutgers !	1/12/80	
8.	10,192	Louisville !	12/28/05	
9.	9,120	Alabama !	2/26/06	
10.	8,429	Tennessee	1/29/04	
11.	8,335	LSU !	1/27/08	
12.	8,223	Auburn	2/18/83	
13.	8,200	Tennessee	2/09/83	
I - Games played in Rupp Arena				

! - Games played in Rupp Arena

8.

9.

10.

7,961

7.951

7,888

Top 10 Memorial Coliseum Attendances				
1.	10,622	Old Dominion	2/05/83	
2.	8,429	Tennessee	1/29/04	
3.	8,223	Auburn	2/18/83	
4.	8,200	Tennessee	2/09/83	
5.	8,130	Tennessee	1/23/00	
6.	7,965	Tennessee	3/3/13	
7.	7,963	Louisville	12/11/13	

Tennessee

Louisville

Florida

1/12/12

12/4/11

1/22/12

Home Court Winning Streaks (includes Rupp)				
	<u>Gms</u>	Began	Ended	
1.	34	Feb. 13, 2011	Feb. 3, 2013	
2.	30	Feb. 12, 1980	Jan. 31, 1982	
3.	25	March 19, 2009	Jan. 9, 2010	
4.	19	Feb. 23, 1982	Feb. 9, 1983	
5.	14	Jan. 31, 1990	Jan. 27, 1991	
6.	13	Jan. 30, 1984	Jan. 13, 1985	
	13	Feb. 27, 2014	Jan. 29, 2015	
8.	11	Feb. 7, 1987	Jan. 7, 1988	
	11	Feb. 10, 1979	Feb. 2, 1980	
10.	10	Nov. 19, 2004	Jan. 27, 2005	
11.	8	Nov. 18, 2005	Dec. 18, 2005	
	8	Feb. 14, 2013	Dec. 22, 2013	

Total Attendance Averages Last 11 Years

2003-04	72,533	(14 games) 16th	5,182		
2004-05	90,663	(19 games) 20th	4,772		
2005-06	77,411	(15 games) 20th	5,161		
2006-07	87,943	(15 games) 13th	5,863		
2007-08	85,769	(18 games) 23rd	4,765		
2008-09	75,194	(17 games) 21st	4,423		
2009-10	95,615	(17 games) 14th	5,624		
2010-11	95,453	(15 games) 11th	6,364		
2011-12	113,068	(18 games) 13th	6,282		
2012-13	104,447	(17 games) 11th	6,144		
2013-14	121,089*	(18 games) 9th	6,727*		
2014-15	101,893	(15 games) 7th	6,793		
* - SCHOOL RECORD					



Memorial Coliseum (8,000)

• The Cats own a 398-146 (73.1) mark in Memorial Coliseum, including a 108-18 (85.7) record under Coach Matthew Mitchell.

• UK's 13-game home winning streak (the sixth-longest in school history) was snapped on Jan. 29 vs. Tennessee.

• The Cats are 89-9 (90.8) at home over the last six seasons (including three games in Rupp Arena).

• UK has won 50 consecutive regular season non-conference games in Memorial Coliseum, dating back to Dec. 19, 2008 vs. Alabama A&M.

• The Cats have ranked in the top 25 nationally, and in the SEC's top four, in average attendance 11 straight seasons. UK currently ranks seventh in the nation in average attendance with 6,793 fans per game.

• UK averaged a school-record 6,727 fans per game last season, a mark that ranked ninth nationally.

• UK drew 121,089 fans for its 18 home games last season, the highest total attendance in school history. The previous record was 113,068 in 18 games of the 2011-12 season.



Rupp Arena (23,000)

The Cats are 23-13 all-time in Rupp Arena (63.8), including a 4-5 mark under Matthew Mitchell.
The second-highest attendance mark in school history was set on Nov. 17, 2014 when 22,075

fans witnessed UK's upset of No. 8/9 Baylor, 74-64.

• For the first time since the women's basketball Final Four in 1986, Rupp Arena and the University of Kentucky have been selected to host the NCAA regional tournament in 2016, 2017 and 2018 for women's basketball.

2014-15 - NATIONAL ATTENDANCE LEADERS						
	Team	Total	Avg	Games		
1	USC	175,555	12,540	14		
2	Tennessee	174,603	10,913	16		
3	Louisville	161,754	9,515	17		
4	lowa St.	157,916	9,289	17		
5	UConn	116,095	8,930	13		
6	Notre Dame	159,026	8,835	18		
7	Kentucky	101,893	6,793	15		
8	Baylor	104,109	6,507	16		
9	Purdue	100,458	6,279	16		
10	Michigan St.	97,906	6,119	16		

NATIONAL POLLS

THE ASSOCIATED PRESS POLL (WEEK 17)

	(• • •	ER 17)	
1 2	Connecticut (35) Notre Dame	28-1 28-2	875 832
2 3 4	South Carolina	27-2	796
4	Maryland	27-2	774
5	Tennessee	25-4	722
5 6	Baylor	26-3	687
7	Florida St	27-3	673
8	Oregon St	26-3	622
9	Arizona St	26-4	577
10	Louisville	24-5	540
11	Mississippi St	26-5	508
12	Kentucky	21-8	500
13	Princeton	27-0	458
14	lowa	23-6	381
15	North Carolina	23-7	358
16	Duke	20-9	351
17	Chattanooga	26-3	290
18	Texas A&M	22-8	261
19	Stanford	21-9	218
20	Florida Gulf Coast	27-2	177
21	George Washington	26-3	145
22	Syracuse	21-8	115
23		21-8	107
24	Northwestern	22-7	99
25	Seton Hall	26-4	69

Other UK opps receiving votes: South Florida 43, Oklahoma 9

USA TODAY COACHES' POLL (WEEK 17)

1	Connecticut (32)	29-1	800
	Notre Dame	28-2	764
2 3	Maryland	27-2	724
Ă	South Carolina	27-2	713
	Tennessee	25-4	673
5 6	Florida St	27-3	626
7	Baylor	27-3	610
8	Arizona St	26-4	550
9	Oregon St	26-3	545
10	Louisville	24-5	481
11	Kentucky	21-8	449
12	North Carolina	23-7	409
13	Mississippi St	26-5	391
14	Princeton	27-0	388
15	lowa	23-6	384
16	Duke	20-9	298
17	Texas A&M	22-8	277
18	Chattanooga	26-3	225
19	George Washington	26-3	172
20	Stanford	21-9	164
21	Florida Gulf Coast	27-2	159
22	Rutgers	21-8	130
23	Seton Hall	26-4	117
24	Syracuse	21-8	55
25	Nebraska	20-9	53

Other UK opps receiving votes: South Florida 44, Oklahoma 14

2014-15 UK Opponents in Bold

DATE Preseason Week 1 Week 2 Week 3 Week 3 Week 4 Week 5 Week 6 Week 7 Week 8 Week 9	WEEK-BY-WEEK AP 11 13 9 13 8 8 8 12 11 10	COACHES 10 9 10 13 8 8 8 13 11
		11
Week 10	10	11
Week 11	14	14
Week 12	10	10
Week 13	11	12
Week 14	10	10
Week 15	11	10
Week 16	13	15
Week 17	12	11

2014-15 UK HOOPS ROSTER

 Jennifer O'Neill # Ivana Jakubcova ! Janee Thompson Kyvin Goodin-Rogers Jelléah Sidney Bria Goss Linnae Harper Jaycee Coe Makayla Epps Alexis Jennings Alexa Pise 	PG C PG F F G G G F/C	Sr3L JrJC Jr2L SoRS Sr2L Sr3L So1L FrHS So1L FrHS	5-6 6-6 5-7 6-1 6-2 5-10 5-8 5-11 5-10 6-2	Bronx, N.Y./Saint Michael Academy Bratislava, Slovakia/Caney HS/Murray State College Chicago, III./Whitney Young HS Lebanon, Ky./Marion Co. HS Queens Village, N.Y./Saint Michael Academy/Chipola JC Indianapolis, Ind./Ben Davis HS Chicago, III./Whitney Young HS Gainesboro, Tenn./Jackson County HS Lebanon, Ky./Marion Co. HS Madison, Ala./Sparkman HS
2 11	-			

Head Coach: Matthew Mitchell (Mississippi State, 1995) - 8th Year

Assistant Coaches: Adeniyi Amadou (Indiana University of Pennsylvania, 2008) – 5th Overall, 1st at UK Tamika Williams (Connecticut, 2002) – 8th Overall, 1st at UK

Pronunciation Guide:

A UK WIN WOULD

Adeniyi (AD-knee) Amadou (AHM-uh-doo) Azia (Asia) Bishop Makayla (ma-KAY-lah) Epps Bria (BREE-ah) Goss Linnae (La-NAY) Harper Kyvin (KYE-vin) Goodin-Rogers Jelléah (Ja-LAY-uh) Sidney Janee (Ja-NAY) Thompson Ivana (e-VON-ah) Jakubcova (YAK-ub-SOV-AH)

Out indefinitely with a right fibular stress fracture

Out for the season with a broken left fibula

2014-15 GAME NOTES

- Improve UK's record to 24-8 overall.
- Improve UK to 32-35 in the SEC Tournament, including 13-7 in the Matthew Mitchell era.

• Advance UK to the finals of the SEC Tournament for the third straight season and fifth time in the last six seasons.

• Increase UK's winning streak to five.

• Snap a three-game losing skid to Tennessee and give the Wildcats their first win over the Lady Vols in the SEC Tournament since 1982.

· Give UK its seventh win over a ranked team, including fourth over the top 10.

KENTUCKY VS. TENNESSEE

• This is the 63rd meeting between Kentucky and Tennessee, the eighth in the SEC Tournament. UK has met UT more times than any other rival. The Lady Vols lead the all-time series 52-10, including 6-1 in the SEC Tournament. UK is 0-1 vs. the Lady Vols in the semifinals.

• Three of the last four matchups between the teams have been decided by a combined six points. UK defeated the Lady Vols last season in Knoxville, 75-71, marking the Wildcats' first win in Knoxville, Tenn., since a 76-72 win in the Stokely Athletics Center in 1985 and first-ever win in Thompson-Boling Arena. The Cats then fell to the Lady Vols in the finals of the 2014 SEC Tournament, 71-70.

• In the first meeting against the Lady Vols this season in Lexington, Tennessee escaped Memorial Coliseum with a 73-72 win. UK had four tries at the game-winning basket in the final 16 seconds but couldn't connect. The loss snapped UK's 13-game home winning streak. Sophomore Makayla Epps scored 20 of her game-high 23 points in the second half, including UK's final 10 points.

KENTUCKY/TENNESSEE CONNECTIONS

• UK Coach Matthew Mitchell began his collegiate coaching career as a graduate assistant at Tennessee under Hall of Fame Coach Pat Summitt during the Lady Vols' run to the Final Four in 2000. UT advanced to the National Championship game before losing to top-ranked Connecticut.

• Lady Vol assistant coach Kyra Elzy served five seasons as the associate head coach and recruiting coordinator under Coach Mitchell at Kentucky from 2008-12.

• Kentucky has one player on its roster from the state of Tennessee in freshman guard Jaycee Coe of Gainesville, Tenn.

KENTUCKY VS. RANKED OPPONENTS

- UK is 6-5 vs. the ranked this season, 3-3 vs. the top 10.
 - No. 8 Baylor Nov. 17 (H) W, 74-64

No. 7 Louisville - Dec. 7 (A) - W, 77-68

No. 9 Duke - Dec. 21 (A) - L, 89-68

No. 1 South Carolina - Jan. 11 (A) - L, 59-50

KENTUCKY'S RECORD WHEN...

RENTUCKT S RECORD		
Leading or tied at halftime	<u>ALL</u> 15-4	<u>SEC</u> 8-4
Trailing at halftime	7-4	
Shoot 50 percent or higher	1-0	
Shoot 60 percent or higher	0-0 22-8	0-0
Shoot less than 50 percent Shoot higher percentage than opp.	12-0	
Shoot lower percentage than opp	10-7	4-6
Opp. shoot worse than 50 percent	22-6	
Opp. shoot 50 percent or higher Opp. shoot 60 percent or higher	0-2 0-0	
Score less than 60 points	1-2	
Score 60 or more points	22-6	
Score 70 or more points	17-3 9-0	
Score 80 or more points Score 90 or more points	9-0 4-0	4-0 1-0
Score 100 or more points	1-0	0-0
Opp. score 30 or less points	0-0	
Opp. score 40 or less points Opp. score 50 or less points	0-0 0-0	0-0 0-0
Opp. score 60 or less points	5-0	
Opp. score 70 or less points	16-1	
Opp. score 80 or less points	20-4	
Opp. score 60 or more points Opp. score 70 or more points	16-8 5-6	
Opp. score 80 or more points	2-3	
Opp. score 90 or more points	1-0	1-0
Outrebound or same as opponent Outrebounded by opponent	13-3 9-5	
Commit fewer turnovers than opp.	20-5	
Commit same turnovers as opp.	0-0	0-0
Commit more turnovers than opp.	3-2	
Commit single digit turnovers	0-0 19-3	
Force 20 or more turnovers Force 25 or more turnovers	19-3	
Force 30 or more turnovers	1-0	
Force 40 or more turnovers	0-0	
Make 6 or more 3-pointers	8-3 15-4	4-3 7-2
Make 5 or fewer 3-pointers Opp. make 6 or more 3-pointers	8-2	4-1
Opp. make 5 or fewer 3-pointers	14-6	
Game decided by 10 pts or less: Game decided by 1-5 pts:	12-5	
Game decided by 1-5 pts: Game decided by 6-10 pts:	5-2 7-3	
Game decided by 0-10 pts:	5-2	
Game decided by 11-15 pts: Game decided by 16+ pts:	5-1	1-0
Overtime games:	2-0	1-0
Televised games: SEC Network+	18-7 7-1	
ESPNU	0-1	
ESPN	0-0	0-0
ESPN2	2-3	
SEC Network Games vs. AP ranked opponents:	9-2 6-5	
Games vs. AP Top 10	3-3	
Games following a loss:	6-2	
Games following a win:	16-6	6-4 6-1
More points in the paint than opp.: Fewer points in the paint than opp.:	15-1 5-6	2-5
Same points in the paint than opp.:	3-1	2-0
More points off turnovers:	17-6	9-4
Fewer points off turnovers: Same points off turnovers:	5-2 0-0	1-2 0-0
More bench points than opp.:	21-6	9-4
Fewer bench points than opp.:	2-2	1-2
Same bench points as opp.:	0-0	0-0
More 2nd-chance points than opp.: Fewer 2nd-chance points than opp.:	15-3 7-5	7-2 2-4
Same 2nd-chance points as opp.:	1-0	1-0
One UK player scores 10+:	0-0	0-0
Two UK players score 10+:	4-1	2-1
Three UK players score 10+ Four UK players score 10+:	6-4 8-1	2-2 4-1
Five UK players score 10+:	3-2	2-2
Six UK players score 10+:	0-0	0-0
Seven UK players score 10+:	1-0	0-0
Eight UK players score 10+: On Monday:	0-0 1-1	0-0 0-1
On Tuesday:	0-0	0-0
On Wednesday:	2-0	0-0
On Thursday:	5-3 5-0	4-2 1-0
On Friday: On Saturday:	5-0 2-0	0-0
On Sunday:	7-4	5-3
In November:	6-1	0-0
In December:	4-1 5-3	0-0 5-3
In January: In February:	5-3 4-3	5-3 4-3
In March:	3-0	1-0
In April:	0-0	0-0

No. 6 Tennessee - Jan. 29 (H) - L, 72-73 No. 20 Georgia - Feb. 1 (H) - W, 80-72 No. 18 Mississippi St. - Feb. 12 (H) - W, 92-90 No. 6 Tennessee - Feb. 15 - L, 58-72 (A) No. 15/15 Texas A&M - Feb. 19 - L, 69-81 No. 2/2 South Carolina - March 1 - W, 67-56 No. 11/13 Miss. State - March 6 - W, 76-67 Matthew Mitchell is 36-42 all-time vs. ranked

teams, 15-23 vs. the top 10. • UK's last win over a top-10 team was March

1, 2015 in Lexington over No. 2 South Carolina, 67-56.

• UK is 3-6 all-time vs. the AP's fifth-ranked team. The last win came against No. 5 South Carolina last season (March 8, 2014) in the semifinals of the SEC Tournament, 68-58.

• UK is 9-46 all-time against the Lady Vols when they are ranked in the AP poll.

UK'S SENIOR CLASS IS WINNINGEST CLASS

UK's four seniors (Azia Bishop, Bria Goss, Jennifer O'Neill and Jelleah Sidney) have won 106 games (and counting) in their careers and are the winningest class in school history. With Bishop, Goss, O'Neill and Sidney, the Cats have compiled a 107-27 record (.798), claimed an SEC regular-season title and advanced to the NCAA Tournament three straight seasons, including two appearances in the Elite Eight and one Sweet 16 finish. They have also combined to chart a 61-7 (.895) record at home.

Ranking the Senior Classes:

1. 2012-15	107-27 (.798)
2. 2010-13	105-28 (.789)
3. 2011-14	104-29 (.781)
3. 2009-12	97-40 (.708)

SENIORS HELP CATS GET BACK ON WINNING TRACK

After dropping three straight games (at No. 6/6 Tennessee, vs. No. 15/15 Texas A&M and at Ole Miss) for the first time since 2011-12, UK's four seniors (Azia Bishop, Bria Goss, Jennifer O'Neill and Jelléah Sidney) had seen enough. O'Neill made the call to head coach Matthew Mitchell and the foursome showed up at his home less than 24 hours after returning from Ole Miss ready for a heart to heart.

"I was happy to hear because I knew something was missing there and as a coach you try to evolve, Mitchell said. "Maybe give the players a little bit more responsibility here and there, not control everything because when you start out you control everything, you just have to control the culture and the kids don't know what to do. You're hoping that you can transfer that responsibility to them and basically what they sat down and told me they said you've got to go back to when we were freshmen. You've got to go back five years ago and you have got to get this group under control from a focus stand point."

"We got away from the things that have made us successful, things that helped us get to Elite Eights and Sweet Sixteens and we've drifted away from that as a program," O'Neill said.

"We just all got together and went in there and told him what we thought this program meant and that it needs to continue to be like that for

IN THE MATTHEW MITCHELL ERA

(2007-Present)	-
Home Games	Total
Memorial Coliseum	108-18
Rupp Arena	
Road Games Neutral Sites	
SEC Games:	81-43
Home	
Road Regular season, non-conference	
Home	
Road	
Neutralvs. ranked teams in non-conference	
SEC Tournament	
NCAA Tournament	12-5
WNIT	3-2
Leading or tied at halftime Trailing at halftime	40-60
Shoot 50 percent or higher	27-0
Shoot less than 50 percent	165-76
Shoot higher percentage than opp.	.134-9
Shoot lower percentage than opp Shooting same percentage as opp	2-0
Opp. shoots worse than 50 percent	181-54
Opp. shoots 50 percent or higher	7-25
Score less than 60 points Score 60 or more points	. 16-38 171-38
Score 70 or more points	124-16
Score 80 or more points	74-3
Score 90 or more points	
Score 100 or more points Opp. scores 30 or less points	15-0 1-0
Opp. scores 40 or less points	11-0
Opp. scores 50 or less points	41-1
Opp. scores 60 or less points Opp. scores 70 or less points	102-11
Opp. scores 80 or less points	
Opp. scores 60 or more points	.83-52
Opp. scores 70 or more points	.28-36
Opp. scores 80 or more points Opp. scores 90 or more points	5-20 2-5
Outrebounds or same as opponent	130-29
Outrebounded by opponent	.61-49
Commits fewer turnovers than opp Commits same turnovers as opp	158-42
Commits more turnovers than opp	
Force 30 or more turnovers	29-1
Makes 6 or more 3-pointers	.96-19
Makes 5 or fewer 3-pointers Game decided by 10 pts or less	.94-39
Game decided by 10 pts or less: Game decided by 1-5 pts:	. 39-21
Game decided by 11-15 pts:	. 30-11
Game decided by 16+ pts: Overtime games	.80-14 8-2
Televised games	106-52
Games vs. ranked opponents	36-42
Games vs. top 10 ranked opponents Games following a loss	15-23
Games following a win	
More points in the paint than opp	133-18
Fewer points in the paint than opp	
Same points in the paint than opp More bench points than opp	0-7 152-37
Fewer bench points than opp	. 39-41
Same bench points as opp.	1-1
More 2nd-chance points than opp Fewer 2nd-chance points than opp	128-42
Same 2nd-chance points as opp.	
On Monday	8-7
On Tuesday	
On Wednesday On Thursday	
On Friday	
On Saturday	22-7
On Sunday	
In November In December	
In January	.49-20
In February	. 32-24
In March In April	
···· · ·	

STAT SUPERLATIVES

Here are some UK career statistical superlatives among current players:

Most Games Played: 132 by Azia Bishop, 131 by Bria Goss, 130 Jennifer O'Neill

Most Games Started: 116 by Bria Goss

Consecutive Games Started: 31 by Bria Goss

Games with Double-Figure Scoring:

	2014-15	Career
Makayla Epps	24	29
Linnae Harper	26	34
Jennifer O'Neill	26	73
Alexis Jennings	13	13
Bria Goss	11	70
Janee Thompson	8	25
Azia Bishop	8	22
Kvvin Goodin-Rogers	2	2

Consecutive Games with Double-Figure Scoring: 7 by Jen O'Neill

Games with Double-Figure Rebounding:

	2014-15	Career	
Linnae Harper	6	6	
Azia Bishop	4	8	
Makayla Epps	2	2	

 $\begin{array}{l} \textbf{Consecutive Games with Double-Figure Rebounding:} \\ n/a \end{array}$

Games with a Double-Double:

	2014-15	Career		
Linnae Harper	6	6		
Azia Bishop	2	5		
Makyala Epps	2	2		
Janee Thompson (pt/as	sists)1	1		

Consecutive Games with Double-Double: n/a

40-point games:

40-point games.	2014-15	Career
Makayla Epps Jennifer O'Neill	1 -	1 1
30-point games:	2014-15	Career
Makayla Epps Jennifer O'Neill	2014-13 2 -	2 1
20-point games:	2014-15	Coroor
Jennifer O'Neill Makayla Epps Alexis Jennings Linnae Harper Bria Goss Janee Thompson	4 6 2 2 -	Career 11 6 2 2 4 1

Consecutive 20-point games: n/a

Games with a 3-pointer: 93 by Jennifer O'Neill; 72 by Bria Goss; 28 by Janee Thompson; 25 by Makayla Epps; 14 by Kyvin Goodin-Rogers; 12 by Azia Bishop and Linnae Harper; 8 by Jelléah Sidney; 6 by Alexis Jennings; 2 by Jaycee Coe

Consecutive Games with a 3-pointer: 2 by Jennifer O'Neill

Consecutive Games with at least one steal: 6 by Linnae Harper; 5 by Bria Goss; 3 by Jelleah Sidney; 2 by Alexis Jennings

Consecutive free-throws made: 30 by Bria Goss; 3 by Kyvin Goodin-Rogers; 2 by Makayla Epps

the future, so it wasn't just only about us in that moment," Bishop said. "It's just for everybody, and I think from there on out he understood that, and we came together." Since the talk, the Wildcats have won four straight, including two over ranked teams.

KENTUCKY NO. 9 IN THE RPI/PLAYING NATION'S FIFTH-TOUGHEST SCHEDULE

The NCAA currently lists Kentucky at No. 9 in the Rating Percentage Index (RPI). The RPI (is a measure of strength of schedule and how a team does against that schedule. It does not consider things like margin of victory, only whether or not a team won and where the game was played. It is used by the NCAA as one of its factors in deciding which teams to invite to the NCAA Tournament and where to seed them.

The basic formula is 25% team winning percentage (WP), 50% opponents' average winning percentage (OWP), and 25% opponents' opponents' average winning percentage (OOWP).

UK is one of two schools in the nation with both its men's and women's basketball team in the top 15 of the RPI (Maryland is the other). The UK men are No. 1.

CATS IN THE NATIONAL POLLS

UK is No. 12 in this week's *The Associated Press* poll and No. 11 in the 31-member Board of Coaches' poll this week.

The Wildcats have appeared in the AP poll 195 times in the poll's 39-year history. Since the middle of 2009-10, Kentucky has been ranked in both polls a school-record 101 consecutive weeks.

HIGHLIGHTS FROM THE REGULAR SEASON

• UK finished the regular season at 21-8 overall and 10-6 in SEC play.

• UK won 20-plus games for a school-record sixth straight season.

• The Wildcats won 10-plus SEC games for the sixth consecutive season.

• The Wildcats finished in the top four of the SEC standings for the sixth straight season.

• UK played 10 games vs. ranked teams and was 5-5 overall, including 3-3 vs. the top 10. The highlights were wins over No. 8/9 Baylor in Rupp Arena in front of 22,075 fans, a fourthstraight victory over intrastate rival, including second straight over seventh-ranked Louisville in the KFC Yum! Center, and a 67-56 win over No. 2/2 South Carolina on Senior Night in a sold-out Memorial Coliseum.

• UK went 13-2 at home and 6-5 on the road.

MITCHELL IN MARCH MADNESS

In eight seasons under Coach Matthew Mitchell, the Wildcats are 29-15 during the month of March and April, including 12-7 in the SEC Tournament. UK has advanced to the championship game of the SEC Tournament four of the last five years, including two straight.

FOUR CATS EARN ALL-SEC HONORS

Four Wildcats were honored by the Southeastern Conference, as sophomore point guard Makayla Epps was named First-Team All-SEC, senior guard Jennifer O'Neill was named Second-Team All-SEC and Sixth Woman of the Year, sophomore guard Linnae Harper was

DOUBLE-DOUBLES

AZIA BISHOP: 5 CAREER 2014-15 (2) 11 pts - 11 rbs vs. Morehead State, 11-19-14 15 pts - 12 rbs vs. Belmont, 12-14-14

<u>2013-14 (2)</u>

10 pts - 12 rbs vs. Georgia Southern, 11-13-13 12 pts - 11 rbs vs. South Carolina, 1-9-14

<u>2011-12 (1)</u>

12 pts - 11 rbs vs. Duke, 12-8-11

LINNAE HARPER: 6 CAREER

2014-15 (6) 13 pts - 10 rbs vs. Morehead State, 11-19-14 22 pts - 12 rbs vs. Oklahoma, 11-28-14 12 pts - 14 rbs vs. Ole Miss, 1-4-15 16 pts - 15 rbs vs. LSU, 1-18-15 15 pts - 11 rbs vs. Missouri, 1-25-15 16 pts - 10 rbs vs. Ole Miss, 2-23-15

MAKAYLA EPPS: 2 CAREER

2014-15 (2) 29 pts - 10 rbs vs. Oklahoma, 11-19-14 18 pts - 10 rbs vs. Missouri, 1-25-15

ALEXIS JENNINGS: 1 CAREER

2014-15 (1) 13 pts - 11 rbs vs. LSU, 1-18-15

JANEE THOMPSON: 1 CAREER

2014-15 (1) 12 pts - 10 assists vs. Alabama, 1-2-15

z pis - 10 assists vs. Alabama, 1-z-1

CAREER 20-POINT GAMES

Jennifer C)'Neill	11	
21	vs. Marist	12/30/12	
43	vs. Baylor	12/6/13	
21	vs. Arkansas	1/26/14	
20	at Florida	2/9/14	
27	vs. Ole Miss	2/13/14	
24	at Tennessee	2/16/14	
21	vs. Wright State	3/22/14	
20	vs. Appalachian State	11/14/14	
22	vs. Baylor	11/17/14	
22	vs. Middle Tennessee	12/12/14	
21	vs. Georgia	2/1/15	
Bria Goss		4	
22	at Georgia	1/19/12	
23	vs. Grambling State	12/29/13	
20	vs. Missouri	1/12/14	
20	at Mississippi State	2/27/14	
Makayla E	Makayla Epps 6		
20	vs. Illinois	11/27/14	
29	vs. Oklahoma	11/28/14	
20	vs. Florida	1/15/15	
23	vs. Tennessee	1/29/15	
	Mississioni Otata		
42	vs. Mississippi State	2/12/15	
42 31	vs. Mississippi State	2/12/15 3/6/15	
31 Linnae Ha	vs. Mississippi State	3/6/15 2	
31 Linnae Ha	vs. Mississippi State	3/6/15 2 11/28/14	
31 Linnae Ha	vs. Mississippi State	3/6/15 2	
31 Linnae Ha	vs. Mississippi State rper vs. Oklahoma at Vanderbilt mings	3/6/15 2 11/28/14 2/8/15 2	
31 Linnae Ha 22 22	vs. Mississippi State rper vs. Oklahoma at Vanderbilt	3/6/15 2 11/28/14 2/8/15	
31 Linnae Ha 22 22 Alexis Jer	vs. Mississippi State rper vs. Oklahoma at Vanderbilt mings	3/6/15 2 11/28/14 2/8/15 2	
31 Linnae Ha 22 22 22 Alexis Jen 27	vs. Mississippi State rper vs. Oklahoma at Vanderbilt mings vs. Tennessee State at Alabama	3/6/15 2 11/28/14 2/8/15 2 12/28/14	
31 Linnae Ha 22 22 Alexis Jer 27 21	vs. Mississippi State rper vs. Oklahoma at Vanderbilt mings vs. Tennessee State at Alabama	3/6/15 2 11/28/14 2/8/15 2 12/28/14 1/2/15	

#SOCIALMEDIA

FOLLOW UK HOOPS ON TWITTER

@UKHoopCats
@UKAthleticsnews
@UKCoachMitchell
@CoachAmadou
@Twms34
@lvanaJakubcova
n/a
@_kyvinn
@goss_theboss13
@Jaybeautie23
@Nae_2smoove
@JCbball24
<pre>@ThatEppsKidd_</pre>
@lexissjanay3
@lyss_45
@abishop50_

FOLLOW UK HOOPS ON INSTAGRAM

UK Hoops	@UKHoopCats
UK Athletics	@UKAthletics
Matthew Mitchell	@UKCoachMitchell
Adeniyi Amadou	@CoachAmadou
Tamika Williams	@Twms34
0 - Jennifer O'Neill	@concretejungle_0
2 - Ivana Jakubcova	@lvanaJakubcova
3 - Janee Thompson	@Houdini_3
5 - Kyvin Goodin-Rogers	@_kyvinn
12 - Jelléah Sidney	@french_jamaican_beaute
13 - Bria Goss	@goss_theboss13
15 - Linnae Harper	@that_harperkid
24 - Jaycee Coe	@_jace24
25 - Makayla Epps	@eppsanity
35 - Alexis Jennings	@lexxxx3
45 - Alyssa Rice	@lyss_45
50 - Azia Bishop	@_capriab

#OURSEASON

Kentucky women's basketball is one of the most popular programs on Twitter. UK's account ranks second nationally, while head coach Matthew Mitchell has the third-most followers among Division I women's basketball coaches.

@ukhoopcats - 2nd Nationally with 23,912 followers @UKCoachMitchell - 3rd Nationally with 26,825 followers named to the SEC All-Defensive Team, and freshman forward Alexis Jennings was named to the SEC All-Freshman Team.

O'Neill is the first player in SEC history to earn the Sixth Woman of the Year award in backto-back seasons.

GOSS FLOURISHING IN RETURN

Senior guard Bria Goss returned to action on Jan. 15 vs. Florida and has flourished in her return. In 14 games back, she is averaging 9.8 points, 4.3 rebounds and 1.6 steals per game. She also is 48-of-53 (.906) from the free-throw line.

Goss missed six games from Dec. 14-Jan. 11 with a broken left thumb sustained in shoot around vs. Belmont on Dec. 14.

Prior to the Duke game on Dec. 21, Goss had never missed a game in her Wildcat career. She had played in 117 contests with 102 starts.

GOSS SETS SCHOOL RECORD FOR CONSECUTIVE FREE THROWS MADE

After hitting all eight attempts from the charity stripe vs. Mississippi State in the quarterfinals of the SEC Tournament, senior guard Bria Goss set a new school record for consecutive free throws made with 30. The previous record was 27 by Jennifer Pfeiffer (2005-06 over nine games) and Goss (2013-14 over 10 games).

EPPS SHINING IN POINT GUARD SPOT/NAMED TO NANCY LIEBERMAN AWARD WATCH LIST

Becoming the starting point guard didn't happen exactly the way she envisioned it but sophomore Makayla Epps is taking advantage of her opportunity.

After Janee Thompson went down with a season-ending injury, Epps moved to her natural position against Florida on Jan. 15 and in 14 games is averaging a team-high 16.9 points to go along with 4.7 rebounds and 2.9 assists per game.

Because of her impressive play, Epps has been named to the Nancy Lieberman Award watch list which is given to the nation's top point guard.

EPPS OWNS TWO OF SEC'S TOP SCORING PERFORMANCES

With 31 points vs. Mississippi State in the quarterfinals of the SEC Tournament, sophomore guard Makayla Epps owns two of the SEC's top three single-game scoring performances this season:

- 1. 42 Makayla Epps vs MSU (02/12/15)
- 2. 39 Victoria Vivians (MSU) at UK (02/12/15)
- 3. 31 Makayla Epps vs MSU (03/06/15)

31 Tra'Cee Tanner (Auburn) vs. Grambling (11/17/14)

Epps' 42 points vs. the Bulldogs in the regular reason is the 10th-highest scoring game in the NCAA this year.

EPPS IS THIRD-HIGHEST SCORING SOPHOMORE IN SCHOOL HISTORY

Sophomore point guard Makayla Epps has netted a team-high 454 points this season, a total that currently ranks third on UK's single-season scoring list for sophomores.

DID YOU KNOW?

SENIOR JENNIFER O'NEILL

- UK's first McDonald's All-American.
- First UK player to wear No. 0.

• Played for the Puerto Rican National Team in May of 2012. O'Neill's mother, Maritza Robles, is full Puerto Rican and her maternal grandmother is a former native of Rio Piedras, Puerto Rico which qualified O'Neill to be eligible for its National Team.

SENIOR BRIA GOSS

Named Indiana Miss Basketball as a senior in high school.

- · Won two state high school championships and led Ben
- Davis to an impressive 105-3 record in her four seasons.
- 2012 SEC Freshman of the Year.

SENIOR JELLEAH SIDNEY

• High school and AAU teammates with Jennifer O'Neill at now defunct Saint Michael Academy.

 Did not get her driver's license until the summer of her sophomore year in college.

JUNIOR JANEE THOMPSON

• High school teammates with Linnae Harper at Whitney Young HS in Chicago.

JUNIOR IVANA JAKUBCOVA

• Speaks four languages (Slovakian, English, Czech and German).

· Will have two years of eligibility remaining.

SOPHOMORE LINNAE HARPER

• High school teammates with Janee Thompson at Whitney Young HS in Chicago.

- Gold medalist with the 2013 FIBA U19 Women's Championship team.
- Team's only left hander.
- · Highest ranked recruit in UK Hoops history (No. 5).

SOPHOMORE MAKAYLA EPPS

- 2013 Kentucky Miss Basketball.
- · Daughter of former Wildcat Anthony Epps who was the
- starting point guard on the 1996 National Championship team. • Wearing No. 25, the same jersey number as her father
- at UK.

FRESHMAN JAYCEE COE

Mom, Kelly, played basketball at Eastern Kentucky and father, Joey, played at Samford and Tennessee Tech.
Two-time Class A Tennessee Miss Basketball.

FRESHMAN ALEXIS JENNINGS

• Mother, Tracy McCall, was a four-year starter at the University of North Alabama and was inducted into the UNA Hall of Fame in 2003. Her father, Bennie Jennings, played football at UNA from 1985-90 and was inducted into the Hall of Fame in 2009.

1.	Valerie Still	628 (1980-81)
2.	Leslie Nichols	496 (1983-84)
•	141 1 1	(= ((201 (15)

Makayla Epps 454 (2014-15)

Epps needs just 43 more points to move into UK top 10 list for points in a single season.

HARPER HANDLES THE GLASS

Sophomore Linnae Harper is a rebounding machine. The 5-foot-8 guard, who has the second-highest vertical leap on the team at 24.5 inches, leads the UK in rebounding with 6.9 rebounds per game (ninth in the SEC), having grabbed a team-high 89 offensive boards and a team-best 124 defensive rebounds.

HARPER'S DOUBLE-DOUBLES

Sophomore Linnae Harper has posted four of her six double-doubles this season against league opponents (Ole Miss, LSU, Missouri and Ole Miss). Against Florida, she missed a double-double by one rebound.

Harper has pulled down at least seven rebounds in 15 of 30 games played. Her 15 rebounds vs. LSU were the most by a Wildcat since 6-3 forward DeNesha Stallworth had 20 vs. Mississippi State on Feb. 27, 2014 and the most by a player under 6-0 since BeBe Croley also had 15 vs. Tennessee State on Jan. 30, 1988. Here's a look at Harper's double-doubles:

- vs. Morehead State (13 points/10 rebounds) vs. Oklahoma (23 points/12 rebounds)
- vs. Ole Miss (12 points/14 rebounds)
- vs. LSU (16 points/career-high 15 rebounds)
- vs. Missouri (15 points/taited high 19 rebounds)
- vs. Ole Miss (16 points/10 rebounds)

HARPER'S HEIGHT NOT AN ISSUE

Linnae Harper, at just 5-foot-8, currently ranks ninth in the SEC in rebounding with 6.9 rpg and is the only player in the top 10 under 5-10.

Harper is on pace to become the shortest Wildcat to lead UK in rebounding since 5-7 guard Stacey Reed (6.8) in the 1994-95 season and the shortest player ever to average more than 6.8 rebounds per game in school history.

JENNINGS MAKING A MARK

Freshman forward Alexis Jennings began the season averaging 6.9 points and 3.2 rebounds per game, but started making her mark right when UK needed it most, in SEC play.

In SEC play, Jennings upped her averages to 8.4 points per game and 4.6 rebounds, while shooting .464 percent from the field and .750 percent from the free-throw line.

Overall, Jennings averages 7.7 points per game and 3.8 rebounds per game.

DOUBLE-DOUBLE TROUBLE

Four different Wildcats have posted double-doubles this season:

Azia Bishop (11 pts, 11 reb vs. Morehead),

Linnae Harper (13 pts, 10 reb vs. Morehead; 22 pts, 12 reb vs. Oklahoma; 12 pts, 14 reb vs. Ole Miss; 16 pts, 15 rbs vs. LSU; 15 pts, 11 rbs vs. Missouri; 16 pts, 10 rbs vs. Ole Miss)

<u>Makayla Epps</u> (29 pts, 10 reb vs. Oklahoma; 18 pts, 10 rbs vs. Missouri)

Janee Thompson (12 pts, 11 assists vs. Alabama).

LIKE FATHER, LIKE DAUGHTER

Sophomore guard Makayla Epps, daughter of former UK and All-SEC point guard Anthony Epps (1993-97), has provided a huge spark for the Cats this season. Epps has scored in double figures in 24 of 31 games, including 11 of the last 14.

Overall, she is UK's leading scorer with 14.6 ppg, while dishing out a team-high 90 assists. In conference play, Epps led the league in scoring with 15.1 ppg.

CATS LEAD NATION IN FT ATTEMPTS

The Cats rely on their inside play, dribble penetration, offensive rebounding and transition basketball to get them to the free-throw line. Kentucky has attempted a nation-high 814 free throws for an average of 26.2 trips per game.

School	FTA	FT%
1. Kentucky	814	.670
2. Mississippi State	796	.712
3. UNLV	762	.680

CATS SCORING BIG

The Cats currently rank second in the SEC and 26th nationally in scoring offense, averaging 74.6 points per game.

UK is 17-3 this season when scoring 70 points or more, 8-0 when exceeding the 80-point mark.

O'NEILL HITTING THE MARK IN SEC PLAY

Senior guard Jennifer O'Neill has shown a vast improvement in her 3-point shooting percentage in SEC play compared to nonconference. During the 13 games in nonconference, she hit 17-of-67 from beyond the arc for .254 percent. In 16 SEC games, O'Neill increased her percentage to .351, hitting 27-of-77. Why the improvement? O'Neill says she's working on the "quality" of shots she's taking instead of the "quantity."

O'NEILL ON UK'S 3-POINT CAREER LISTS

Senior Jennifer O'Neill is in position to end her career as one of the most prolific 3-point shooters in school history. In 130 career games, O'Neill ranks second on UK's career 3-point field goals made list with 193 and 10th on the 3-point field goal percentage list, hitting .348 percent (193-of-555).

3-point Field Goals Made

	Player	Seasons	Pct	3FGA	3FG
1.	Sara Potts	2001-05	.377	719	271
2.	Jennifer O'Neill	2011-present	.348	555	193
3.	A'dia Mathies	2010-13	.368	481	177
4.	Keyla Snowden	2010-2012	.369	477	176

3-pt Field Goal Percentage (min. 200 att.)

					-		
	Player	Seasons	3FG	3FGA	Pct		
1.	Kristi Cushenberry	1988-92	110	277	39.7		
2.	Sara Potts	2001-05	271	719	37.7		
3.	Keyla Snowden	2010-2012	176	477	36.9		
4.	Jodie Whitaker	1985-89	80	217	36.8		
	A'dia Mathies	2010-13	177	481	36.8		
6.	Shaunda Roberts	1994-96	103	284	36.2		
7.	Tiffany Wait	1995-2000	115	319	36.1		
8.	Mia Daniel	1989-93	90	253	35.5		
9.	Jenny Pfeiffer	2003-07	162	467	35.1		
10.	Jennifer O'Neill	2011-present	193	555	34.8		

GOSS MOVES UP FREE THROW CAREER LISTS

Senior guard Bria Goss ranks fifth on UK's career free-throws made list with 386 and needs 10 more to move up to No. 4 with Tiffany Wait (396 from 1996-00). She also ranks second in FT percentage at .825.

Free Throws Made

	Player	Seasons	G	PCT.	FTA	FTM
1.	Valerie Still	1979-83	119	.704	748	527
2.	Victoria Dunlap	2008-11	133	.623	714	445
3.	A'dia Mathies	2010-13	140	.700	590	413
4.	Tiffany Wait	1996-2000	122	.792	500	396
5.	Bria Goss	2012-present	131	.825	468	386

2014-15 HONORS

Jennifer O'Neill

- SEC Sixth Woman of the Year
- All-SEC Second Team (Coaches)
- Preseason All-SEC First Team (Coaches)
- Paradise Jam Reef Division All-Tournament Team
 Naismith Trophy Watch List
- Naismith Trophy Watch List

Makayla Epps

- All-SEC First Team (Coaches)
- SEC Co-Player of the Week (Feb. 16)
- Paradise Jam Reef Division MVP
- Nancy Leiberman Award Watch List

Bria Goss

- Preseason All-SEC Second Team (Coaches)
- Allstate WBCA Good Works Team
- SEC Community Service Team

Linnae Harper

· All-SEC Defensive Team

Alexis Jennings

- All-SEC Freshman Team
- SEC Freshman of the Week (Dec. 15)
- SEC Freshman of the Week (Dec. 29)

Janee Thompson

- SEC Player of the Week (Dec. 8)
- SEC Player of the Week (Jan. 5)

Free Throw Percentage (min. 200 att.)

	Player	Seasons	FTM	FTA	PCT.
1.	Jenny Pfeiffer	2003-07	247	287	.861
2.	Bria Goss	2012-present	386	468	.825
3.	Amani Franklin	2007-10	192	233	.824

BISHOP BRINGS THE BLOCKS

Senior center Azia Bishop ranks second in the SEC with 1.7 blocks per game this season. She has 149 in her Wildcat career which ranks fourth on UK's all-time list. She needs seven more to tie Valerie Still at No. 3 (156 from 1979-83).

Against Tennessee State, Bishop blocked a career-high six blocks, including five in the first half. It marked the most blocks since De'Nesha Stallworth had seven last season vs. Texas A&M.

B	Blocks					
	Player	Seasons	G	Avg	Blks	
1.	Sarah Elliott	2005-08	132	1.47	195	-
2.	Victoria Dunlap	2008-11	133	1.34	178	_
3.	Valerie Still	1979-83	119	1.31	156	-
4.	Azia Bishop	2012-present	131	1.14	149	_

THE MAGIC "80"

• The Wildcats hold a remarkable 321-21 (.938) record since 1974 when scoring 80 points or more. The last loss came against at Florida on Feb. 9, 2014 when the Cats fell 86-80 in Gainesville, Fla.

UK is 75-3 (.961) under Mitchell when scoring 80 points or more, including 8-0 this season.
In the last three seasons, UK is 69-2 (.972) when it has exceeded the 80-point mark.

TWO CATS IN 1,000-POINT CLUB

Seniors Bria Goss and Jennifer O'Neill are both members of UK's elite 1,000-point club. In 41 years of varsity basketball, only 30 players have accomplished the feat.

Goss scored her 1,000th point last season vs. Florida in the last year's SEC Tournament and

COMEBACK CATS

Kentucky's mantra this season could be the "Comeback Cats" as UK has had to battle back from at least nine-point deficits six times and double-digit second half deficits in four games (Baylor, Louisville, Alabama and Mississippi State).

The Cats are 80-46 (.632) in "close games" (games decided by 10 points or less) under Matthew Mitchell, including 12-5 this season. UK is outscoring its opponent 1230-1110 in the second half and OT periods.

• UK trailed Oklahoma by nine in the first half (11-2) and dug itself into an eight-point deficit (78-70) with just 1:20 to go in regulation before mounting what would be one of the most remarkable turnarounds in school history. UK outscored the Sooners 9-1 in the final 1:20 of regulation to tie the game at 79. The Cats went on to score eight of the first 10 points in extra minutes, outscoring OU 13-9 in the overtime period to hang on for the 92-88 win.

• UK trailed South Florida for the first 32:45 of the game before taking its first lead with 6:25 to play. The Cats' largest deficit was nine points (21-12) with 10:13 left in the first half.

UK clawed back from a 14-point second-half deficit (40-26) vs. No. 8/9 Baylor, tying the 10th largest comeback in school history and the second-largest in the Matthew Mitchell Era.

• UK fell behind by as many as 16 points in the first half at No. 7/7 Louisville and was down 15 with 18:01 to play in the second half before mounting what would tie the largest comeback in the Matthew Mitchell era. UK outscored the Cards 48-26 in the second half by shooting 55.6 percent from the field. With the game tied at 66 with 3:30 to go, junior Janee Thompson hit a crucial 3-pointer to give UK a lead it would not relinquish. ● UK trailed Alabama by 10 points in the second half before using an 18-0 run to take a 56-54 lead with 9:00 minutes to go.

• UK used a 30-6 run after trailing by 15 points with 15:08 to play in the second half vs. Mississippi State in the quarterfinals of the SEC Tourney.

Biggest Comebacks

- Miami (Ohio), 53-34, 16:27 in second half, (won, 77-71) 11/21/00 -19
- 2. -18 Miami (Ohio), 14:35 in second half, (won, 108-102, OT) 12/21/02
- Middle Tenn., 31-13, 3:54 in first half (also down 46-29, 14:29 in second half) (won, 68-66) 1/8/89 -18
- 4. -17 Oregon State, 38-21, 2:29 in first half (won 73-70) 11/25/04
- WKU, 30-47, 17:09 in second half, (won 76-63) 12/22/03 -17
- Villanova, 19-2, 11:52 in first half (won 63-54) 12/29/96 -17
- 7. Louisville, 32-16, 6:44 in first half (won 77-68) 12/7/14 -16
- -16 South Carolina, 30-46 in second half, (won, 78-74) 2/14/13
- Vanderbilt, 53-37, 11:19 in second half (won, 74-68) 1/6/89 -16
- Ole Miss, 24-8, 6:51 in first half (won, 69-61) 2/8/07 -16
- Mississippi State, 54-39, 15:18 in second half (won, 76-67) 3/6/15 10. -15
 - Baylor, 40-26, 18:31 in the second half (won, 74-64) 11/17/14 Louisville, 21-7, 11:16 in first half (won 69-64) 12/1/13 -14
 - -14
 - Louisville, 35-21, 15:08 in second half (won, 48-47) 2/2/12 Florida, 20-6, 12:46 in first half (won, 71-67) 3/2/12 -14
 - -14
 - Mississippi St., 40-26, 18:52 in second half, (won, 76-65) 3/6/10 -14
 - Xavier, 40-26, 18:49 in second half (won, 67-62) 3/24/05 Toledo, 32-18, 5:43 in second half (won, 85-76) 3/24/90 -14
 - -14 -14
 - Auburn, 22-8, 8:36 in first half (won 91-90 2OT) 2/2/86

Bigges	t Comebacks in the Mitchell Era
-16	Louisville, 32-16, 6:44 in first half (won 77-68) 12/7/14
-16	South Carolina, 30-46 in second half, (won, 78-74) 2/14/13
-15	Mississippi State, 54-39, 15:18 in second half (won, 76-67) 3/6/15
-14	Baylor, 40-26, 18:31 in the second half (won, 74-64) 11/17/14
-14	Louisville, 21-7, 11:16 in first half (won 69-64) 12/1/13
-14	Louisville, 35-21, 15:08 in second half, (won, 48-47) 12/2/12
-14	Florida, 20-6, 12:46 in first half, (won, 71-67) 3/2/12
-14	Mississippi St., 40-26, 18:52 in second half, (won, 76-65) 3/6/10
-13	Auburn, 25-12, 9:52 in first half, (won, 73-71) 1/19/14
)12	Cincinnati, 18-6, 13:18 in first half, (won, 58-55) 11/17/08
11	Middle Tenn., 52-41, 15:41 in second half, (won 81-72) 12/29/10
	-16 -16 -15 -14 -14 -14 -14 -14 -14 -13 012

currently ranks 17th on the all-time scoring list with 1,277 points. O'Neill reached the mark on Nov. 17 vs. Baylor and has 1,409 career points for No. 14 on the list.

UK IN OVERTIME

UK is 27-24 all-time in overtime games, including an 8-2 mark under Matthew Mitchell. Mitchell is 10-3 in his 10-year career as a head

coach in extra minutes. UK is 2-0 this season with a 92-88 win over

Oklahoma in OT and a 92-90 double overtime win over Mississippi State.

EPPS NAMED SPORTSCENTER STAR OF THE NIGHT, AND SLOT IN TOP 10

After scoring a career-high 42 points in Kentucky's thrilling double overtime win over No. 13 Mississippi State on Feb. 12, UK sophomore guard Makayla Epps earned national attention, being named one of ESPN's SportsCenter Top-3 Stars of the Night, as well as the No. 10 position in "SportsCenter Top 10", the network's

flagship countdown of the night's best plays in all of sports.

Included in Epps' 42 points was the game-winning basket with 0.4 remaining in the contest to put Kentucky up 92-90 in the second overtime. The Lebanon, Ky., native became just the second player in the SEC in the last five years to have a 40-point game, joining teammate Jen O'Neill, who scored 43 points against Baylor in a quadruple overtime thriller a season ago.

Epps scored 15 of UK's 18 points in the two overtime periods, leading the way to her seventh double-figure scoring game in a row, and 20th this season in UK's 24 games this season. She tied UK's single-game record for most field goals made (18) with Valerie Still (18 vs. Florida on Feb. 20, 1982) - while her 30 FG attempts were the second-most in a single game in school history.

GOSS NAMED TO ALLSTATE WBCA GOOD WORKS TEAM

Senior guard Bria Goss has been named to the Allstate Women's Basketball Coaches Association Good Works Team.

The Allstate WBCA Good Works Teams® is comprised of 10 student-athletes; five from the NCAA® Division I and five from NCAA Divisions II, III and the NAIA. A total of 93 WBCA nominees were submitted by sports information directors across the nation on behalf of their colleges and universities. The final team rosters were chosen by prestigious voting panels comprised of former coaches, student-athletes and media members.

Throughout her Wildcat career, Goss has been an active in the Lexington community, but in the summer of 2014, she took it to a different level, traveling to Ethiopia for a week-long service trip. Goss distributed necessities to victims of leprosy, accomplished minor home repairs to impoverished families, served food to prisoners, and played games with orphans. Additionally, Bria delivered beds and mattresses and bedding to several widows, most of whom had been sleeping on dirt floors on piles of straw.

Goss has also volunteered locally, packing lunches for underprivileged students in the Lexington school systems for God's Pantry, and hand-de-

STARTING LINEUP RECORDS

	011						
Team	F	F	PG	G	G	Result	
Appalachian St.	Goodin-Rogers	Bishop	Thompson	O'Neill	Goss	W, 111-74	(H)
Baylor	Goodin-Rogers	Bishop	Thompson	O'Neill	Goss	W, 74-64	(H)
Morehead St.	Goodin-Rogers	Bishop	Thompson	O'Neill	Goss	W, 91-62	(H)
Central Michigan	Goodin-Rogers	Bishop	Thompson	O'Neill	Goss	W, 71-68	(A)
Illinois	Goodin-Rogers	Bishop	Thompson	O'Neill	Goss	L, 77-71	(N)
Oklahoma	Goodin-Rogers	Bishop	Thompson	O'Neill	Goss	W, 92-88	(N)
South Florida	Goodin-Rogers	Bishop	Thompson	O'Neill	Goss	W, 61-57	(N)
Northern Kentucky	Goodin-Rogers	Bishop	Thompson	O'Neill	Goss	W, 82-64	(H)
Louisville	Goodin-Rogers	Bishop	Thompson	O'Neill	Goss	W, 77-68	(A)
Middle Tennessee	Goodin-Rogers	Rice	Thompson	O'Neill	Goss	W, 78-62	(Η)
Belmont	Goodin-Rogers	Rice	Thompson	O'Neill	Goss	W, 71-55	(Η)
Duke	Goodin-Rogers	Rice	Thompson	O'Neill	Harper	L, 89-68	(A)
Tennessee State	Goodin-Rogers	Bishop	Thompson	Epps	Harper	W, 87-75	(Η)
Alabama	Goodin-Rogers	Bishop	Thompson	Epps	Harper	W, 78-66	(A)
Ole Miss	Goodin-Rogers	Bishop	Thompson	Epps	Harper	W, 64-58	(Η)
Auburn	Jennings	Bishop	Thompson	Epps	Harper	W, 78-57	ÌΗ)
South Carolina	Jennings	Bishop	Thompson	Epps	Harper	L, 60-68	ÌΑ)
Florida	Jennings	Bishop	Epps	Harper	Goss	W, 62-56	ÌΗ)
LSU	Rice	Bishop	Epps	Harper	Goss	L, 79-84	ÌΑ)
Missouri	Rice	Sidney	Epps	Harper	Goss	W, 83-69	ÌΑ)
Tennessee	Bishop	Sidney	Epps	Harper	Goss	L, 72-73	ÌΗ)
Georgia	Rice	Sidney	Epps	Harper	Goss	W, 80-72	ÌΗ)
Vanderbilt	Rice	Sidney	Epps	Harper	Goss	W, 82-68	ÌΑ)
Mississippi State	Rice	Sidney	Epps	Harper	Goss	W, 92-90 20	
Tennessee	Rice	Sidney	Epps	Harper	Goss	L, 58-72	(À)
Texas A&M	Rice	Sidney	Epps	Harper	Goss	L, 59-67	ÌΗ)
Ole Miss	Bishop	O'Neill	Epps	Harper	Goss	L, 69-81	(A)
Arkansas	Bishop	O'Neill	Epps	Harper	Goss	W, 56-51	(A)
South Carolina	Bishop	O'Neill	Epps	Sidney	Goss	W, 67-56	(H)
Vanderbilt	Bishop	O'Neill	Epps	Sidney	Goss	W, 67-61	(N)
Mississippi State	Bishop	O'Neill	Epps	Sidney	Goss	W, 76-67	(N)
Record by Lineup	e'						
	Goodin-Rogers	Bishop	Thompson	O'Neill	Goss		8-1
2.	Goodin-Rogers	Rice	Thompson	O'Neill	Goss		2-0
3.	Goodin-Rogers	Rice	Thompson	O'Neill	Harper		0-1
4.	Goodin-Rogers	Bishop	Thompson	Epps	Harper		3-0
5.	Jennings	Bishop	Thompson	Epps	Harper		3-0 1-1
6.	Jennings	Bishop		Harper	Goss		1-0
o. 7.	Rice	Bishop	Epps	Harper	Goss		0-1
7. 8.	Rice	Sidney	Epps Epps	Harper	Goss		0-1 4-2
o. 9.			Epps		Goss		4-2 0-1
	Bishop Bishop	Sidney O'Noill	Epps	Harper			0-1 1-1
10. 11.	Bishop Bishop	O'Neill O'Neill	Epps Epps	Harper	Goss Goss		3-0
11.	ызпор	O Nelli	Epps	Sidney	0055		3-0

Bold - Lineup in UK's last game

livering them to schools. She has volunteered to stock clothes at Goodwill for countries with limited clothing and she helped make blankets for sick children at Kentucky Children's Hospital.

This marks the second straight season a UK Hoops player has been named to the Allstate WBCA Good Works Team[®]. Kastine Evans was one of the five Division I women's basketball student-athletes chosen last year.

THOMPSON OUT FOR SEASON WITH BROKEN LEFT FIBULA

Starting point guard Janee Thompson suffered a dislocated left ankle which resulted in a broken fibula against top-ranked South Carolina on Jan. 11 in Columbia, S.C., and is out for the season. She went through a successful surgery on Monday, Jan. 12 at UK Hospital.

Thompson, a 5-foot-7 junior, sustained the injury at the 4:06 mark of the second half, scrambling for a loose ball. She left the game with nine points, a team-high tying five rebounds and three assists in 31 minutes of action. She had started in

50 of 86 career games, including a team-high 31 consecutive.

The team will use the hashtag of #OURB3ST to honor Thompson the remainder of the season.

HIGH SCHOOL TEAMMATES

Kentucky's roster features three pairs of high school teammates. Seniors Jennifer O'Neill and Jelléah Sidney played together at now defunct Saint Michael Academy in New York City. They helped St. Michael's claim its first Class AA championship title in 2009.

Junior Janee Thompson and sophomore Linnae Harper played together at Whitney Young High School in Chicago where they led the Dolphins to a Class 4A state title and a No. 2 national ranking in 2012.

Sophomores Makayla Epps and Kyvin Goodin-Rogers were teammates at Marion County High School in Lebanon, Ky., where they led the Lady Knights to a 39-0 record and the state championship in 2013, the first undefeated state champ since Marshall County in 1984.

KENTUCKY ALL-TIME

Kentucky is 735-494 (.598) in 41 years of varsity women's basketball, including 193-79 (.709) in eight seasons under Matthew Mitchell.

CATS EARN HIGHEST GRADE-POINT AVERAGE IN MITCHELL ERA

Kentucky has not only been excelling on the court this season but in the classroom as well. The Wildcats earned a 3.335 grade-point average in the 2014 fall semester, the highest mark in the Matthew Mitchell era and the third straight semester with a 3.0 GPA or better.

Overall, 10 of UK's 12 players had a 3.0 GPA or better, including two Wildcats, freshman Alyssa Rice and senior Jelléah Sidney, with a perfect 4.0.

In eight seasons under Mitchell, 16 Wildcats have been named to the SEC Academic Honor Roll and 100 percent of his players in their final season of eligibility have received their degree. Four more players, Azia Bishop, Bria Goss, Jennifer O'Neill and Sidney, are set to graduate in May.

UK's scholarship student-athletes across all 22 varsity sports had a cumulative GPA of 3.112 for the fall semester of 2014.

"40 MINUTES OF DREAD"

Since Coach Mitchell implemented the "40 minutes of dread" style of play before the 2009-10 season, UK has had quite a remarkable run:

• Recorded an impressive 159-47 overall record, including a 89-9 mark at home.

• Won 25-plus games, averaging 27.4 wins per season over the last five years.

• Advanced to a school-record five straight NCAA Tournaments, including Elite Eight appearances in three of the last four.

• Finished in the top four of the SEC standings six straight seasons, including winning the SEC regular season title in 2012, its first in 30 years.

• Advanced to the SEC Tournament championship game four times.

• Ranked in the top five nationally four of the last five seasons in turnover margin.

• Forced 800 or more turnovers four of the last five seasons.

• Been ranked in the AP top 25 poll 101 straight weeks, including a stretch of 34 straight weeks in the top 10.

FOUR FORMER WILDCATS PLAYING OVERSEAS

Last season's UK Hoops graduates Kastine Evans, DeNesha Stallworth and Samarie Walker signed professional contracts to continue their playing careers overseas.

Evans is playing for the Leicester Riders in Leicester, England while also working on a master's degree in applied finance and banking at Loughborough University.

Stallworth signed to play with Universitario de Ferrol in Spain and Walker also is in Spain, playing for Stadium Casablanca.

Former Wildcat A'dia Mathies is currently playing with Ramat Hasharon in Israel.

MITCHELL VS. THE SEC

SEC Record Under Mitchell: 81-43 (.653) Home: 47-15 Away: 34-28 SEC Standings in the Mitchell Era: 2008: 4th (8-6) 4-3 (H) - 4-3 (A) 2009: 10th (5-9) 3-4 (H) - 2-5 (A) 2010: 2nd (11-5) 8-0 (H) - 3-5 (A) 2011: 2nd (11-5) 6-2 (H) - 5-3 (A) 2012: 1st (13-3) 8-0 (H) - 5-3 (A) 2013: 2nd (13-3) 7-1 (H) - 6-2 (A) 2014: 4th (10-6) 5-3 (H) - 5-3 (A) 2015: t4th (10-6) 6-2 (H) - 4-4 (A) SEC Championships: 2012 SEC Coach of the Year: 2010, 2012 SEC Player of the Year: Victoria Dunlap: 2010 and 2011 A'dia Mathies: 2012 and 2013 SEC Freshman of the Year: A'dia Mathies: 2010 Bria Goss: 2012 SEC Defensive Player of the Year: Victoria Dunlap: 2011 SEC 6th Woman of the Year: Keyla Snowden: 2012 (Co-player) Jen O'Neill: 2015 and 2014 (Co-player) All-SEC First Team Members: Victoria Dunlap: 2010 and 2011 Adia Mathies: 2012 and 2013 DeNesha Stallworth: 2013 Makayla Epps: 2015 All-SEC Second Team Members: Sarah Elliott: 2008 Samantha Mahoney: 2008 Victoria Dunlap: 2009 A'dia Mathies: 2010 Samarie Walker: 2013 Jennifer O'Neill: 2014 DeNesha Stallworth: 2014 Linnae Harper: 2015 All-SEC Freshman Team: Victoria Dunlap: 2008 Amber Smith: 2008 A'dia Mathies: 2010 Bernisha Pinkett: 2011 Bria Goss: 2012 Linnae Harper: 2014 Alexis Jennings: 2015 SEC All-Defensive Team: Victoria Dunlap: 2010 and 2011 A'dia Mathies: 2011 and 2012 Linnae Harper: 2015

SEVEN HIGH SCHOOL ALL-AMERICANS DON THE BLUE AND WHITE

A school-record tying seven high school All-Americans are on this year's squad (Makayla Epps, Bria Goss, Linnae Harper, Jennifer O'Neill, Janee Thompson, Alexis Jennings and Alyssa Rice). Last year's squad also had seven prep All-Americans.

MATTHEW AND JENNA MITCHELL DONATE \$1 MILLION TO UK ATHLETICS

In June of 2014, Coach Matthew Mitchell and his wife, Jenna, pledged \$1 million over the next 10 years to the University of Kentucky Athletics Department. The donation will provide UK Athletics \$100,000 per year over the next 10 years to be used for a variety of capital projects, including updates and renovations for football. The donation is the largest ever given by a UK athletics employee to the athletics department.

KENTUCKY SIGNS SIXTH STRAIGHT TOP-20 RECRUITING CLASS

Four of the nation's top-rated recruits in Batouly Camara, No. 2 power forward, (Blair Academy in Blairstown, N.J./New York), Maci Morris, No. 10 shooting guard, (Bell County High School/Pineville, Ky.), Taylor Murray (Annapolis Area Christian/Odenton, Md.), No. 15 overall player, and Morgan Rich (Allen County-Scottsville High School/Scottsville, Ky.) have inked National Letters of Intent to play for Kentucky, giving head coach Matthew Mitchell his sixth straight top-20 recruiting class. The class is ranked seventh nationally by Blue Star Basketball and 13th by Collegiate Girls Basketball Report and espnW hoopgurlz.

RUPP ARENA CHOSEN FOR THREE STRAIGHT NCAA REGIONAL TOURNAMENTS

For the first time since the women's basketball Final Four in 1986, Rupp Arena and the University of Kentucky have been selected to host the NCAA regional tournament in 2016, 2017 and 2018 for women's basketball, the NCAA Division I Women's Basketball Committee has announced.

In 2016, Bridgeport, Conn. (Webster Bank Arena), Dallas, Texas (American Airlines Center), Lexington (Rupp Arena) and Sioux Falls, S.D. (Denny Sanford Premier Center) will serve as the four regional sites March 25-28.

In 2017, Bridgeport (Webster Bank Arena) and Lexington (Rupp Arena) will again host, joined by Oklahoma City (Chesapeake Energy Arena) and Stockton (Stockton Arena) March 24-27.

In 2018, Lexington will again play host at Rupp Arena, joined by Albany, N.Y. (Times Union Center), Kansas City, Mo. (Sprint Center) and Spokane, Wash. (Spokane Veterans Memorial Arena), with regional play taking place March 23-26.

KENTUCKY ADDS OREGON TRANSFER CHRISHAE ROWE

Former Oregon women's basketball standout Chrishae Rowe has transferred to play at Kentucky. Per NCAA transfer rules, the 5-foot-10 Rowe will be permitted to practice but will not be able to participate in games or travel with the team. She will be eligible for games following the fall semester of the 2015-16 season.

The native of Corona, Calif., was named the Pac-12 Freshman of the Year and earned All-Pac 12 honors after leading the Ducks in scoring last season with 21.6 points in 32 games. Rowe's 690 total points were the most by a freshman in Oregon history and the 12th most in Pac-12 single-season history. She was just four points shy of breaking the Oregon single-season scoring record of 693, set by Alison Lang in 1982-83. She also set the Oregon record for most points in a single game when she poured in 41 vs. Seattle University on Dec. 4, 2013 with 41, totaling three 35+ point games. She also posted four double-doubles.

At Santiago High School, Rowe averaged a team-high 19.9 points per game to go along with

UK IN THE SEC/NCAA STATS

	· · · ·		
Team (as of March 2 <u>Category</u> Scoring Offense Scoring Defense Scoring Margin Free Throw % Field Goal % Field Goal % Def. 3-Pt. FG Made 3-Pt. FG % 3-Pt. FG % 3-Pt. FG % 3-Pt. FG % 3-Pt. FG % 3-Pt. FG % 3-Pt. FG % 3-Pt. FG % 3-Pt. FG % 3-Pt. FG % 3-Pt. FG % 3-Pt. FG % 3-Pt. FG % 3-Pt. FG % 3-Pt	NCAA 35th 126th 64th 182nd 123rd 215th 92nd 76th 132nd 30th 56th 69th 74th 201st 81st 17th 168th 14th 75th	Overall 2nd (74.9) 14th (68.1) 5th (+6.3) 8th (.667) 10th (.394) 11th (.403) 9th (128) 11th (.277) 10th (.295) 3rd (41.8) 14th (41.8) 13th (+0.0) 3rd (4.4) 13th (10.9) 7th (9.8) 2nd (+5.5) 10th (0.7) 2nd (16.9) 8th (24.9) 14th (.637) 6th (.380)	SEC Only 2nd (71.2) 14th (68.0) 5th (+3.2) 3rd (.699) 7th (.383) 6th (72) 7th (.286) 11th (298) 2nd (40.8) 12th (-3.1) 3rd (4.4) 12th (-3.1) 3rd (9.2) 1st (+4.9) 9th (0.6) 1st (15.8) 5th (25.0) 14th (43.5) 14th (45.5) 15t (+5.8) 5th (25.0) 14th (614) 6th (.359)
	ndivid	ual	
Category		<u>Overall</u>	SEC Only
Jennifer O'Neill Scoring Assists 3-pt FG's made 3-pt FG % Free Throw % Assist/Turnover	41st - - -	9th (14.2) - 12th (1.6) - 9th (.728)	9th (13.4) 15th (2.6) 8th (1.7) 8th (.783) 5th (1.1)
Makayla Epps Scoring Assists Assist/Turnover Minutes Played	78th - 61st -	8th (14.3) 10th (2.9) - 5th (32.2)	1st (15.1) 8th (2.9) - 6th (33.6)
Free Throw % Steals Field Goal %	-	11th (.698) - 6th (.436)	9th (.750) 2nd (2.1`) 2nd (.413)
Azia Bishop Blocked Shots Rebounds Per Game Offensive Rebounds Steals	88th - - -	2nd (1.7) - 11th (2.6) -	4th (1.6) - -
Linnae Harper Scoring Rebounding Field Goal % Defensive Rebounds Steals Offensive Rebounds	- - - 64th -	14th (11.4) 7th (7.1) - 8th (2.0) 9th (2.9)	16th (12.0) 6th (7.6) 8th (.365) 8th (4.9) 2nd (2.1) 7th (2.7)
Bria Goss Free Throw %	-	5th (.802)	1st (.884)

4.9 rebounds, 3.4 steals and 2.7 assists per game as a senior. She led Santiago to No. 7 national ranking and a 29-3 overall record, including a 10-0 mark in league play. She will have three years of eligibility remaining, beginning at the conclusion of the fall semester in December 2015.

WHEN WAS THE LAST TIME ...

Individuals SCORING A player score 40+ points: 42, Makayla Epps vs. Mississippi State, 1-12-13 A player score 30+ points: 31, Makayla Epps vs. Mississippi State, 3-7-15 A player score 25+ points: 31, Makayla Epps vs. Mississippi State, 3-7-15 A player score 20+ points: 31, Makayla Epps vs. Mississippi State, 3-7-15 Player came off the bench and score 20 or more points: 21, Jennifer O'Neill vs. Georgia, 2-1-15 Two players score 20 or more points in a game: vs. Oklahoma, 11-28-14 (29, Makayla Epps and 22, Linnae Harper) Three players had 20 or more points in a game: vs. Alabama-Birmingham, 2-5-88 (23, Pam Shrum; 20, Bebe Croley and 20, Jodie Whitaker) Two players score 30 points or more in a game: n/a A player record four or more consecutive 20-plus point games: 4 by Sara Potts (22 vs. Butler, 11/19/04, 21 vs. Florida A&M, 11/21/04; 27 vs. Oregon State, 11/25/04; 24 vs. South Dakota State, 11/26/04) A player record three or more consecutive 20-plus point games: 3 by Jennifer O'Neill (20 at Florida, 2-9-14; 27 vs. Ole Miss, 2-13-14; 24 at Tennessee, 2-16-14) A player record back-to-back 20-plus point games: 2 by Alexis Jennings (27 vs. Tennessee State, 12-28-14; 21 vs. Alabama, 1-2-15) A player record back-to-back 30-plus point games: Sara Potts (32 vs. UTC, 3/20/05) and (31 vs. Xavier, 3/24/05)

- A player score 15 or more points in the 1st half: 16, Makayla Epps vs. Mississippi State, 3-7-15
- A player score 15 or more points in the 2nd half and OT: 15, Makayla Epps vs. Mississippi State, 3-7-15
- A player score 20+ points in the 1st half: 20, Amani Franklin vs. UCSB, 12-21-08
- A player score 20+ points in the 2nd half and OT: 25, Makayla Epps vs. Mississippi State, 1-12-13
- A player hit a last-second shot to win the game: Makayla Epps vs. Mississippi State, 1-12-15 (hit the game-winning basket with 0.4 remaining in the contest to put Kentucky up 92-90 in the second overtime)
- A freshman score 25 points or more: 27, Alexis Jennings vs. Tennessee St., 12-28-14
- All five starters in double figures: vs. Missouri, 1-12-14 No player scored in double figures: vs. LSU, 1-16-03

DOUBLE-DOUBLES

A player record a double-double:

Linnae Harper (16 pts/10 rbs) vs. Ole Miss, 2-23-15

10-20 Game: DeNesha Stallworth (16 pts/20 rbs) at Mississippi State, 2-27-14

20-20 Game: Valerie Still (42 pts/20 rbs) vs. Charleston, 12-19-82

20-10 Game: Makayla Epps (29 pts/10 rbs) and Linnae Harper (22 pts/12 rbs) vs. Oklahoma, 11-28-14

30-10 Game: Victoria Dunlap (33 pts/18 rbs) vs. Butler, 11-15-09

More than one player with a double-double in the same game:

Linnae Harper (15 pts/11 rbs) and Makayla Epps (18 pts/10 rbs) vs. Missouri, 1-25-15

Three players with a double-double in the same game: Jodie Whitaker (16/14 assists), Pam Shrum (20/11), Bebe Croley (25/15) vs. East Carolina, 11-28-89 A player record back-to-back double-doubles: Linnae Harper (16 pts/15 rbs) vs. LSU, 1-18-25 and (15 pts/11 rbs) vs. Missouri, 1-25-15

More than one player record back-to-back double-doubles:

Victoria Dunlap (11 pts/12 rbs) and Eleia Roddy (13 pts/10 rbs) vs. NCAT, 1-1-09; Victoria Dunlap (20 pts/15 rbs) and Eleia Roddy (11 pts/10 rbs)

vs. Miami (Ohio), 1-3-09

Double-Double in Points and Rebs: Linnae Harper (16 pts/10 rbs) vs. Ole Miss, 2-23-15

Double-Double in Points and Assists: Janee Thompson (12 pts/10 assists) vs. Alabama 1-2-15

Double-Double in Points and Blocks: n/a

Double-Double in Points and Steals: Leslie Nichols (18 pts/11 steals) vs. Louisville, 2-14-86

A player record four or more consecutive double-doubles: 4 straight <u>Victoria Dunlap</u> (16 pts/12 rbs) vs. Alabama, 1/15/09; (12 pts/13 rbs) vs. Miss. State, 1-18-09; vs. LSU (10 pts/11 rbs, 1/25/09; (16 pts/12 rbs) vs. Florida, 1-29-09; 7 straight - <u>Eleia Roddy</u> vs. ETSU (13 pts/11 rbs) 12/12/08; vs. Louisville (13 pts/15 rbs) 12-14-08; vs. Alabama A&M, 12-19-08 (17 pts/12 rbs); vs. UC Santa Barbara,12-21-08 (14 pts/10 rbs); vs. IUPUI (15 pts/10 rbs) 12-30-08; vs. NCAT (13 pts/10 rbs) 1-1-09; vs. Miami (Ohio) (11 pts/10 rbs), 1-3-09

A player record a triple-double in a game: (only one in school history) Leslie Nichols vs. Louisville, 2-14-86 (18 points, 13 rebounds, 11 steals)

A player record a perfect game (at least five FGs made): Makayla Epps vs. Middle Tennessee, 12-12-14 (6-of-6 FGs)

Five or more players score in double figures: 5 vs. Missouri (1-25-15) - O'Neill (19), Epps (18), Goss (16), Harper (15), Jennings (10)

Six or more players score in double figures: 6 vs. Grambling (12-29-13) -Goss (23), Harper (15), Thompson (13), Evans (11), Walker (11), Epps (10) Seven or more players score in double figures: 8 vs. Lipscomb (11-21-13) -Stallworth (14), Walker (10), Thompson (16), Goss (18), Evans (12), O'Neill (11), Pinkett (15), Harper (12)

FIELD GOALS

Made 12 FG in a game: 12, Makayla Epps vs. Mississippi State, 3-6-15 Made 13 FG in a game: 18, Makayla Epps vs. Mississippi State, 1-12-15 Made 14 FG in a game: 18, Makayla Epps vs. Mississippi State, 1-12-15 Made 15 FG in a game: 18, Makayla Epps vs. Mississippi State, 1-12-15 Made 16 FG in a game: 18, Makayla Epps vs. Mississippi State, 1-12-15 Made 17 FG in a game: 18, Makayla Epps vs. Mississippi State, 1-12-15 Made 17 FG in a game: 18, Makayla Epps vs. Mississippi State, 1-12-15 Made 18 FG in a game: 18, Makayla Epps vs. Mississippi State, 1-12-15

FIELD GOALS ATTEMPTED

Attempted 29 FG in a game: 30, Makayla Epps vs. Mississippi State, 1-12-15 Attempted 28 FG in a game: 30, Makayla Epps vs. Mississippi State, 1-12-15 Attempted 25 FG in a game: 30, Makayla Epps vs. Mississippi State, 1-12-15 Attempted 24 FG in a game: 30, Makayla Epps vs. Mississippi State, 1-12-15 Attempted 23 FG in a game: 30, Makayla Epps vs. Mississippi State, 1-12-15 Attempted 23 FG in a game: 30, Makayla Epps vs. Mississippi State, 1-12-15 Attempted 22 FG in a game: 30, Makayla Epps vs. Mississippi State, 1-12-15 Attempted 22 FG in a game: 30, Makayla Epps vs. Mississippi State, 1-12-15 Attempted 21 FG in a game: 21, Makayla Epps vs. Mississippi State, 3-6-15 Attempted 20 FG in a game: 21, Makayla Epps vs. Mississippi State, 3-6-15

THREE-POINTERS

A player with five in a game: 5, Jennifer O'Neill vs. Auburn, 1-8-15 A player with six in a game: 6, A'dia Mathies vs. Dayton, 3-26-13 (6-of-7) A player with seven in a game: *7, Sara Potts vs. Chattanooga, 3-20-05 (7-of-14) Attempted 10 or more in a game: 10, Jennifer O'Neill vs. Vanderbilt, 3-5-15

FREE THROWS

Made 10 FT in a game: 10, Bria Goss vs. Northern Kentucky, 12-3-14 Made 11 FT in a game: 11, Makayla Epps vs. Oklahoma, 11-28-14 Made 12 FT or more in a game: 12, Bria Goss vs. Grambling State, 12-29-13 Attempted 10 FT in a game: 10, Bria Goss vs. Mississippi State, 2-12-15 Attempted 11 FT in a game: 11, Makayla Epps vs. South Carolina, 3-1-15 Attempted 12 FT in a game: 12, Harper and Jennings vs. TSU, 12-28-14 Attempted 15 or more FTs in a game: 15, Makayla Epps vs. Oklahoma, 11-28-14 Hit 100% (10 or more attempts): Bria Goss vs. Missouri, 1-12-14 (10-10)

REBOUNDS

A player with 10+ rebounds: 10, Linnae Harper vs. Ole Miss, 2-23-15 A player with 11+ rebounds: 11, Linnae Harper vs. Missouri, 1-25-15 A player with 12+ rebounds: 15, Linnae Harper vs. LSU, 1-18-15 A player with 13+ rebounds: 15, Linnae Harper vs. LSU, 1-18-15 A player with 14+ rebounds: 15, Linnae Harper vs. LSU, 1-18-15 A player with 15+ rebounds: 15, Linnae Harper vs. LSU, 1-18-15 A player with 15+ rebounds: 20, DeNesha Stallworth at Miss. State, 2-27-14 A player with 17+ rebounds: 20, DeNesha Stallworth at Miss. State, 2-27-14

WHEN WAS THE LAST TIME ...

- A player with 18+ rebounds: 20, DeNesha Stallworth at Miss. State, 2-27-14
- A player with 19+ rebounds: 20, DeNesha Stallworth at Miss. State, 2-27-14
- A player with 20+ rebounds: 20, DeNesha Stallworth at Miss. State, 2-27-14
- A player with 21+ rebounds: 23, Victoria Dunlap vs. Louisville, 12-05-10
- A player with 25+ rebounds: *27, Valerie Still vs. National College, 2-9-82 A player with back-to-back games with 15+ rebounds: Victoria Dunlap 18
- vs. Butler (11-15-09) and 16 vs. Morehead State (11-17-09)
- 10+ Rebs in three consecutive games: 4, Victoria Dunlap (2009)
- **10+ Rebs in four consecutive games:** 4, Victoria Dunlap (2009)
- 10+ Rebs in five consecutive games: 7, Eleia Roddy (2008)
- 10+ Rebs in six consecutive games: 7, Eleia Roddy (2006)
- Two players grab 10+ rebounds in a game: 11, Linnae Harper and 10, Makayla Epps vs. Missouri, 1-25-15
- Three players grab 10+ rebounds in a game: 13, Samarie Walker,
- 10, Azia Bishop and DeNesha Stallworth vs. Morehead State, 11-23-12

ASSISTS

- A player with 8 or more assists in a game: 10, Janee Thompson vs. Alabama, 1-2-15
- A player with 9 or more assists in a game: 10, Janee Thompson vs. Alabama, 1-2-15
- A player with 10 or more assists in a game: 10, Janee Thompson vs. Alabama, 1-2-15
- A player with 11 or more assists in a game: 11, Carly Ormerod vs. Ball St., 3-19-07
- A player with 12 or more assists in a game: 12, Stacey Reed vs. Detroit, 12-1-93

BLOCKS

- A player with 5 or more blocks in a game: 5, Azia Bishop vs. Auburn, 1-8-15
- A player with 6 or more blocks in a game: 6, Azia Bishop vs. Tennessee State, 12-28-14
- A player with 7 or more blocks in a game: *7, DeNesha Stallworth vs. Texas A&M, 2-18-13

STEALS

- A player with 5 steals in a game: 5, Jennifer O'Neill vs. Mississippi St., 2-12-15
- A player with 6 steals in a game: 6, Linnae Harper vs. Florida, 1-15-15
- A player with 7 steals in a game: 7, Janee Thompson vs. TSU, 12-28-14
- A player with 8 steals in a game: 9, A'dia Mathies vs. Nebraska-Omaha, 11-23-11
- A player with 9 steals in a game: 9, A'dia Mathies vs. Nebraska-Omaha, 11-23-11
- A player with 10 steals in a game: 10, Erica Jackson vs. Eastern Kentucky, 2-16-99
- A player with 11 or more steals in a game: *11, Leslie Nichols vs. Louisville, 2-14-86

MINUTES

Played every minute of a game: 40, Victoria Dunlap vs. Chattanooga, 3-19-09 Played over 40 minutes: 44, Makayla Epps and 40 Jennifer O'Neill vs. Mississippi State, 2-12-15

Played over 45 minutes: vs. Baylor, 12-6-13 (Goss 49; Evans 51; O'Neill 46) Played over 50 minutes: 51, Kastine Evans vs. Baylor - 4OT, 12-6-13

FOULS

Four or more UK players foul out in a game: Jennifer Humphrey, Sarah Elliott, Chanté Bowman, Brittany Edelen vs. Louisville, 12-3-06

TEAM

THE LAST TIME KENTUCKY...

Won a game by 20 or more points: +21 (78-57) vs. Auburn, 1-8-15 Won an SEC game by 20 or more points: +30 (108-78) vs. Ole Miss, 2-13-14 Won a game by 30 or more points: +37 (111-74) vs. Appalachian St., 11-14-14 Won an SEC game by 30 or more points: +30 (108-78) vs. Ole Miss, 2-13-14 Won a game by 40 or more points: +46 (106-60) vs. Wright State, 3-22-14 Won an SEC game by 40 or more points: +44 (97-53) vs. Auburn, 1-20-13 Won a game by 50 or more points: +63 (109-49) vs. Grambling St., 12-29-13 Won an SEC game by 50 or more points: *+53 (100-47) vs. Mississippi State, 1-17-13 Won a game by 60 or more points: +63 (109-49) vs. Grambling St., 12-29-13 Won a game by 70 or more points: +75 (100-25) vs. Jacksonville State, 11-15-11 Scored 100 pts or more in a game: 111 vs. Appalachian St., 11-14-14 Scored 100 pts or more in a regular-season game: 111 vs. App. St., 11-14-14 Scored 100 pts or more in an SEC game: 108 vs. Ole Miss, 2-13-14 Scored 90 points or more in a game: 92 vs. Mississippi State, 2-12-15 Scored 90 points or more in three straight games: 96 vs. Wagner, 11-10-13; 103 vs. Georgia Southern, 11-13-13; 96 vs. Central Michigan, 11-17-13 Scored 90 points or more in four straight games: 4 - 96 vs. Wagner, 11-10-13; 103 vs. Georgia Southern, 11-13-13; 96 vs. Central Michigan, 11-17-13, 116 vs. Lipscomb 11-12-13

Scored 80 points or more in a game: 92 vs. Mississippi State, 2-12-15 Scored 50 points or more in the first half: 58 vs. Appalachian St., 11-14-14 Scored 50 points or more in the second half: 50 vs. Alabama, 1-2-15 Scored 60 points or more in first half: 60 vs. Grambling, 12-29-13 Scored 60 points or more in second half: 60 vs. Ole Miss, 2-13-14 Lost a game by 20 or more points: -21 (89-68) vs. Duke, 12-21-2014 Lost a game by 30 or more points: -34 (51-85) vs. Baylor, 11-13-2012 Lost a game by 40 or more points: -44 (39-83) vs. Tennessee, 1-27-2001 Lost an SEC game by 40 or more points: -44 (39-83) vs. Tennessee, 1-27-2001

Lost a game by 50 or more points: -72 (38-110) vs. Tennessee, 1-21-2001 Lost a game by 60 or more points: -72 (38-110) vs. Tennessee, 1-21-2001 Lost a game by 70 or more points: -72 (38-110) vs. Tennessee, 1-21-2001

Allowed 100 points: 130 by Baylor, 12-6-13

Allowed 90 or more points: 90 by Mississippi State, 2-12-15 Scored less than 50 points: 48 vs. Louisville, 12-2-12 Scored less than 40 points: 36 vs. LSU, 12-18-2005 Scored less than 25 points in a half: 24 (2nd half) vs. Central Michigan, 11-22-14 Scored less than 20 points in a half: 19 (1st half) vs. Georgia, 3-9-13

Held an opponent to 50 points or less: 46 by Grambling, 12-29-13 Held an opponent to 40 points or less: 38 by Georgia Southern, 11-13-13 Held an opponent to 30 points or less: 23 by Alcorn State, 12-28-12

- Held an opponent to 20 points or less in the first half: 19 by Grambling, 12-29-13
- Held an opponent to 20 points or less in the second half: 20 by Lipscomb, 11-21-13
- Held an SEC opponent to 20 points or less in the first half: 13 by Ole Miss, 2-25-13

Held an opponent to 10 points or less in the first half: *9 by Charleston Southern, 12-10-04

Held an opponent to 10 points or less in the second half: 10 by Florida A&M, 12-13-09

Won a game after trailing at the half: vs. Miss State, 3-6-15 (37-41) Won an SEC game after trailing at the half: vs. Ole Miss, 1-4-15 (27-25) Won a game after trailing at the half at home: vs. Ole Miss, 1-4-15 (27-25) Won a game after trailing at the half on the road: vs. Alabama, 1-2-15 (36-28)

Scored 100 or more points and lost: n/a Scored 80 points or more and lost: at Florida, 2-9-14 (80-86) Scored 50 points or fewer and won: 48 vs. Louisville, 12-2-12

Game decided by one point: vs. Tennessee, 1-29-15 (72-73) Game decided by two points: vs. Mississippi State, 2-12-15 (92-90) 2 OT Game decided by three points: vs. Central Michigan, 11-22-14 (71-68)

Shot 50 percent or better vs. non-conference opponent: 52.0 % (39-of-75) vs. Appalachian St., 11-14-14

Shot 50 percent or better vs. SEC opponent: 50.0 vs. Mississippi State, 1-17-13

WHEN WAS THE LAST TIME ...

Shot 50 percent or better in consecutive games: Three - Lipscomb (.523) 11-21-13; Middle Tennessee (.500) 11-24-13; Bradley (.506) 11-27-13 Shot 55 percent or better: 55.0 % (44-of-80) vs. Wright State, 3-22-14 Shot 60 percent or better: 60.7 vs. Arkansas, 2-18-07 Shot higher 70 percent or higher in a half: 72.2 (2nd half) vs. Liberty, 3-20-10 Shot 30 percent or lower: 30.6 vs. UConn, 4-1-13 (19-of-62) Shot 20 percent or lower: 20.0 vs. Georgia, (12-of-60), 3-02-07 Shot 15 percent or lower in a half: 13.6 (1st half) vs. USC (3-of-22), 3-2-08 Held an opponent to lower than 30 percent: 26.8 % (19-of-71) by Arkansas, 2-26-15 Held an opponent to lower than 20 percent: 18.0 by Stetson (9-of-50), 11-22-05 Held an opponent to lower than 15 percent in a half: 13.3 (1st half) vs. Alcorn State, 12-28-12 Opponent shot 50 percent or better: 55.8 by Duke (29-of-52), 12-21-14 Opponent shot 60 percent or better: 61.5 by Oklahoma (32-of-52), 3-30-10 Opponent shot 50 percent or better in consecutive games: Four straight -LSU (.567) 2-5-12; Tennessee (.590) 2-13-12; Alabama (.537) 2-16-12; Vanderbilt (.535) 2-20-12 Did not hit a 3-pointer: vs. Illinois, 11-27-14 (0-of-6) Held opponent without a 3-pointer: Texas A&N, 2-19-15 (0-0) Held consecutive opponents without a 3-pointer: Delaware State, 11-10-12 (0-of-0) and Baylor, 11-13-12 (0-3) Opponent hit 10 or more three-pointers: 13 by Missouri, 1-25-15 (13-of-35) Hit 10 or more 3-pointers: 10 vs. Alabama, 1-2-13 Hit 11 or more 3-pointers: 12 vs. Auburn, 1-20-13 Hit 12 or more 3-pointers: 12 vs. Auburn, 1-20-13 Hit 13 or more 3-pointers: *14 vs. Mississippi State, 1-8-12 (14-of-30) Pulled down 60 or more rebounds: *67 vs. Wright State, 3-22-14 Pulled down 65 or more rebounds: *67 vs. Wright State, 3-22-14 Outrebounded by 20 or more rebounds: 25 by South Carolina, 2-20-14 (44-19) Had 30 or more assists in a game: *34 vs. Western Kentucky (2/16/81) Had 20 or more assists in a game: 24 vs. Appalachian St., 11-14-14 Had 20 or more assists in three straight games: 4 - 25 vs. Wagner, 11-10-13; 26 vs. Georgia Southern, 11-13-13; 21 vs. Central Michigan, 11-17-13; 22 vs. Lipscomb, 11-21-13 Had 20 or more assists in four straight games: 25 vs. Wagner, 11-10-13; 26 vs. Georgia Southern, 11-13-13; 21 vs. Central Michigan, 11-17-13; 22 vs. Lipscomb, 11-21-13 Had 20 or more assists in five straight games: 26 vs. Louisville (2/23/82); 25 vs. Alabama (2/26/82); 29 vs. LSU (2/27/82), 27 vs. Tennessee (2/28/82) and 24 vs. Illinois (3/14/82) Had 19 or more blocks in a game: *19 vs. North Carolina A&T, 12-6-05 Had 10 or more blocks in a game: 12 vs. Wright State, 3-22-14 Opponent had 10 or more blocks in a game: 12 by South Carolina, 3-1-15 Had 10 or more steals in a game: 11 vs. Mississippi State, 2-12-15 Had 20 or more steals in a game: 24 vs. Georgia Southern, 11-13-13 Had 25 or more steals in a game: *28 vs. West Virginia, 12-12-93 Opponent had 10 or more steals in a game: 10 by Texas A&M, 2-19-15 Forced 30 or more turnovers in a game: 31 vs. Appalachian St., 11-14-14 Forced 30 or more turnovers in an SEC game: 31 vs. Tennessee, 3-3-13 Forced 40 or more turnovers in a game: *49 vs. Arkansas-Pine Bluff, 12-11-11 Committed 30 or more turnovers in a game: 34 vs. Green Bay, 3-19-12 Committed 30 or more turnovers and won a game: 34 vs. Green Bay, 3-19-12

Committed five turnovers or less: 5 vs. South Carolina, 3-8-14

Committed 10 turnovers or less in a non-conference game: 8 vs. Baylor, 3-29-14 Committed 10 turnovers or less in an SEC game: 9 vs. South Carolina, 2-20-14 Committed more turnovers than the opponent: vs. Arkansas, 2-26-15 (16 compared to 12)

Opponent committed less than 10 turnovers: 9 by Baylor, 3-29-14

Attempted 40 FT: 43 vs. Tennessee State, 12-28-14 Attempted less than five FT: 4 vs. South Carolina, 1-13-11 Made 30 FT: 34 vs. Oklahoma, 11-28-14 Made 40 FT: 49* vs. Baylor, 12-6-13 Hit 100 percent from the free-throw line (min. 10 made): *12-of-12 vs. Missouri, 1-13-13

Won an overtime game: vs. Mississippi State, 2-12-15 (92-90) (H) 2 OT Lost an overtime game: vs. Georgia, 1-7-10 (61-60) (A) Played a double-overtime game: vs. Mississippi State, 2-12-15 (92-90) (H) Played a triple-overtime game: vs. Baylor, 12-6-13 (133-130) (N) 4OT Played a quadruple-overtime game: vs. Baylor, 12-6-13 (133-130) (N) 4OT

Started three freshmen in a game: (Evans, Conwright, Drake) vs. UTC, 12-11-10 Started four freshmen in a game: (Mendeng, Helm, Hawthorne, Stoglin) vs. Tennessee, 1-27-2001

Defeated a Top-5 opponent: 3-1-15 - #13/15 UK 67 - #2/2 South Carolina 56 (H) Defeated a Top-10 opponent: 3-1-15 - #13/15 UK 67 - #2/2 South Carolina 56 (H) Defeated a Top-25 opponent: 3-6-15 - #12/11 UK 67 - #11/13 Miss. State 67 (N) Defeated a Top-25 non-conference opponent at home: 11-17-14 - UK 74 - #8/9 Baylor 64 (H) Rupp Arena

Defeated a Top-25 non-conference opponent on the road: 12-7-14 - UK 77 - #7/7 Louisville 68 (A)

Defeated a Top-25 opponent at a neutral site: 3-6-15 - UK 76 - #11/13 Mississippi State 67 (N) - SEC Tournament Quarterfinals

Defeated a Top-10 SEC opponent at home: 3-1-15 - #13/15 UK 67 - #2/2 South Carolina 56 (H)

Defeated a Top-25 SEC opponent at home: 3-1-15 - #13/15 UK 67 - #2/2 South Carolina 56 (H)

Defeated a Top-25 opponent on the road: 2-23-14 - UK 83 - #16/13 TAMU 74 (A) Defeated a Top-25 SEC opponent on the road: 2-23-14 - UK 83 - #16/13 TAMU 74 (A) Defeated a Top-10 opponent on the road: 12-7-14 - UK 77 - #7/7 Louisville 68 (A) Defeated a Top-10 SEC opponent on the road: 2-16-14 - UK 75 - #8/8 Tennessee 71 (A) Was defeated by an unranked opponent (while ranked) at home: vs. Alabama (55-57), 1-23-14 (#9/8 in both polls)

Was defeated by an unranked opponent (while ranked) on the road: at Ole Miss (67-59), 2-23-15 (#13/10)

Was defeated by an unranked opponent (while ranked) at a neutral site: vs. Illinois (77-71), 11-27-14 (#9/10)

Was ranked in the AP Poll: No. 12 (3-2-15) Was ranked in the USA Today/ESPN Coaches poll: No. 11 (3-3-15)

* Denotes a school record

Head Coach Matthew Mitchell

Sth Sth

UK's All-Time Winningest Coach 8th Season at Kentucky

- Became UK's all-time winningest coach on March 3, 2013 with 139 wins in just six seasons.
- Two-time AP SEC Coach of the Year (2010 & 2012).
- Has led UK to a postseason tournament in each of his seven seasons. (2 WNIT, 5 NCAA)
- · School-record five consecutive NCAA Tournament appearances.
- Three NCAA Elite Eight finishes. (2010, 2012 and 2013)
- Three straight Sweet 16 appearances. (2012, 2013 and 2014)
- Led UK to its first SEC Regular Season Championship in 30 years during the 2011-12 season.
- Seven top-four finishes in the SEC in his eight seasons.
- Four SEC Tournament title game appearances in the last five years, including two straight. (2010, 2011, 2013, 2014)
- 101 consecutive appearances in the AP Top 25 poll.
- · School-record six straight 20-win seasons.
- · Compiled an impressive 112-23 (82.9) mark at home (includes Rupp Arena),
- including an 89-9 (90.8) record over the last six seasons.
- · Led UK to a school-record 30 wins in 2012-13.
- Led UK to a school-record 13 SEC wins in 2011-12 and 2012-13.
- Twelve NCAA Tournament wins.
- Thirty-six wins over ranked opponents, including 15 over the top 10.
- Six consecutive top-20 recruiting classes, including the nation's fifth-ranked

class in 2009-10 and 2012-13.

• Has coached 15 All-Conference Performers, including two who were named SEC Player of the Year in Victoria Dunlap (twice) and A'dia Mathies (twice), two who were SEC Freshman of the Year winners in A'dia Mathies and Bria Goss, and two SEC (Co) 6th Women of the Year winners in Keyla Snowden and Jennifer O'Neill (2014 and 2015).

A UK player won the AP SEC Player of the Year four straight seasons, the first SEC school to accomplish that feat.
 Under his leadership, 16 different players have been named to the SEC Academic Honor Roll, seven have been All-SEC Freshmen honorees, two were named All-Americans, including just the second State Farm/WBCA All-American in school history in Victoria Dunlap and one player (Chelsea Chowning) was named an Academic All-American, the first in school history. The Cats also have posted three straight semesters with a 3.0 grade-point average or better.

• Three WNBA draft picks, including two in the first round - Dunlap was UK's first WNBA first round draft pick when she was chosen as the 11th overall pick in the 2011 WNBA Draft and A'dia Mathies became UK's highest draft pick in school history when she was selected 10th overall by the Los Angeles Sparks in the 2013 draft.

DID YOU KNOW?

- · Coach Mitchell implemented UK's "40 minutes of dread" defense in 2009-10.
- Coach Mitchell and his three brothers (David, Mark, Stephen) are all Eagle Scouts.
- Named an honorary Rotarian in the Lexington chapter in 2011.
- Has three daughters, Lacy Lea Arant, Saylor Rose and Presley Blue ... Lacy is a 2012 graduate of Mississippi State
- ... Daughter, Saylor Rose, is named after former Wildcat, Victoria Essence Rose Dunlap.
- Used to be the lead singer of a band called "Coach Mitchell and the B Team."
- Gave \$100,000 of his new seven-year contract (May, 2012) back to the University of Kentucky for academic purposes.
- Pledged \$1 million over the next 10 years to UK Athletics through the Mitchell Family Foundation.

Year	School	Pos.	Record	SEC	Postseason
14-15	Kentucky	Head Coach	23-8	10-6	-
13-14	Kentucky	Head Coach	26-9	10-6	NCAA Sweet 16/SEC Tournament Finals
12-13	Kentucky	Head Coach	30-6	13-3	NCAA Elite Eight/SEC Tournament Finals
11-12	Kentucky	Head Coach	28-7	13-3	NCAA Elite Eight/SEC Regular Season Champions
10-11	Kentucky	Head Coach	25-9	11-5	NCAA Second Round/SEC Tournament Finals
09-10	Kentucky	Head Coach	28-8	11-5	NCAA Elite Eight/SEC Tournament Finals
08-09	Kentucky	Head Coach	16-16	5-9	WNIT Second Round
07-08	Kentucky	Head Coach	17-16	8-6	WIIT Quarterfinals/SEC Tournament Semifinals
06-07	Morehead St.	Head Coach	14-16		Third-place OVC finish
05-06	Morehead St.	Head Coach	16-13		OVC Tournament Semifinals
04-05	Kentucky	Asst. Coach	18-16		WNIT final four
03-04 02-03 01-02 2000-01 1999-00	Kentucký Florida Florida Florida Tennessee	Asst. Coach Asst. Coach Asst. Coach Asst. Coach Grad. Asst.	11-17 9-19 18-11 24-6 33-4		- NCAA Tournament NCAA Tournament NCAA Runner-up

Mitchell vs. All Opponents

	UK	Overall
Alabama	.8-2	8-2 2-0
Alcorn State	. 1-0	1-0
Appalachian State	.1-0	1-0 9-1
Arkansas Pine-Bluff	. 2-0	2-0
Auburn	.9-2	9-2 4-1
Baylor	. 2-2	2-2
Belmont		1-0 1-0
Bradley	. 1-0	1-0
Boston		1-0 1-0
Centenary . Central Michigan		1-0
Central Michigan	.2-0	2-0 1-0
Cincinnati	. 2-0	2-0
College of Charleston		1-0 0-2
Dayton	. 1-0	1-0
Delaware	. 1-0 . 1-0	1-0 1-0
DePaul	. 2-0	2-0
Duke		1-3 1-1
Eastern Illinois		3-1 3-1
astern Kentucky		0-1
vansville. Iorida Iorida Atlantic.	 0_3	0-1 9-4
Florida Atlantic.	. 1-0	1-0
Florida A&M	. 1-0	1-0 1-0
Seorgia	6-7	6-7
Georgia Southern	. 1-0	1-0 1-1
Gonzaga	.1-0	1-0
Grambling State	.1-0	2-0 1-0
Hampton	. 1-0	1-0
ligh Point		1-0 0-1
UPUI	. 1-0	1-1
lacksonville State	.1-0	4-1 1-0
lames Madison		1-0
ibertyipscomb		1-0 2-0
ong Island	. 1-0	1-0
.SU		5-8 5-3
Marist	. 2-0	2-0
Marshall		0-2 0-1
AcNeese State	. 2-0	2-0 4-0
Ліаті Оһіо Лісhigan	.0-2	4-0 0-2
Aichigan State	. 1-0	1-0 4-2
Ainnesota Aississippi State		0-1
Aississippi State	.10-1 2-0	10-2 2-0
Aissouri	. 3-0	3-0
Norehead State	.5-0	5-0 2-3
lavy	. 1-0	1-0
Vebraska	.1-0	1-0 1-0
Northeastern	.1-0	1-0
Northern Kentucky	. 1-0 . 0-1	1-0 0-1
North Carolina A&T		1-0 1-1
Notre Dame	.1-1	1-1
Dle Miss	.7-2	7-2 0-1
Pepperdine	. 1-0	1-0
Pikeville College	 1-0	1-0 2-3
Sam Houston State	. 1-0	1-0
South AlabamaSouth Carolina	.1-0 10-7	1-0 10-7
South Carolina-Upstate	. 2-0	2-0
South Florida		1-0 1-3
Southern Miss	. 2-0	2-0
Syracuse		1-0 4-11
Fennessee-Chattanooga	. 2-0	2-0 5-2
Fennessee-Martin Fennessee State Fennessee Tech	.1-0	5-0
Tennessee Tech	.1-0	2-4 0-1
Texas	. 3-2	3-2
JC Santa Barbara	. 3-0	3-0 10-3
/irginia Tech		0-1
Vagner	.1-0	1-0 0-3
Villiam & Mary	. 1-0	1-0
Visconsin	. 0-1 . 1-0	0-1 1-0
Vofford	. 1-0	1-0
Kavier		0-3 1-0
	. 193-79	223-108

CATS ON THE RECORDS LISTS

CAREER LISTS

G	ames Played	1	
	Player	Years	G
1.	A'dia Mathies (G)	2010-13	140
2.	Kastine Evans (G)	2011-14	139
3.	Brittany Henderson (F)	2010-13	136
4.	Victoria Dunlap (F)	2008-11	133
5.	Sam Mahoney (G)	2005-08	132
	Sarah Elliott (C)	2005-08	132
	Bernisha Pinkett (G)	2011-14	132
_	Azia Bishop (C)	2012-present	132
9.	Bria Goss (G)	2012-present	131
10.	Jennifer O'Neill (G)	2011-present	130

Scoring

Player	Seasons	G	Avg.	Points
 Valerie Still (C) 	1979-83	119	23.2	2,763
2. A'dia Mathies (G)	2010-2013	140	14.4	2,014
 Victoria Dunlap (F) 	2008-2011	133	13.9	1,846
4. Leslie Nichols (F)	1982-86	111	18.2	1,797
5. Sam Mahoney (G)	2005-2008	132	12.1	1,601
6. Pam Browning (C)	1974-78	107	14.9	1,598
7. Sara Potts (G/F)	2001-2005	117	13.4	1,563
Sarah Elliott (C)	2005-2008	132	11.4	1,502
9. Elisabeth Lukschu (C)	1977-81	119	12.5	1,488
10. Selia Helm (C)	2000-2004	108	13.8	1,487
11. Stacey Reed (G)	1991-95	114	13.0	1,482
12. Tiffany Wait (G)	1995-2000	122	11.8	1,445
13. Jodie Whitaker (G)	1985-89	111	12.9	1,433
14. Jennifer O'Neill (G)	2011-Present	130	10.8	1,409
15. Kristi Cushenberry (G)	1988-92	118	11.5	1,358
16. Belitta Croley (F)	1984-88	94	14.2	1,339
17. Bria Goss (G)	2012-Present	131	9.7	1,277
18. Stacy McIntyre (F)	1988-92	116	10.5	1,215
19. Maria Donhoff (G)	1977-81	121	9.8	1,187
20. LaTonya McDole (F)	1998-2002	117	10.1	1,180
21. Lea Wise (G)	1979-83	120	9.8	1,179
22. Patty Jo Hedges (G)	1979-83	120	9.8	1,176
23. Jocelyn Mills (C)	1989-93	103	11.4	1,170
24. Karen Mosley (F)	1982-86	109	10.4	1,135
25. Janet Timperman (G)	1975-79	N/A	N/A	1,080
26. Tedra Eberhart (G)	1990-94	113	9.5	1,071
27. Kim Denkins (C)	1994-98	107	9.9	1,057
28. Debbie Miller (G)	1983-87	109	8.5	1,031
29. Laura Meadows (F)	1997-2000	89	11.5	1,024
30. Sandy Harding (G)	1983-87	111	9.2	1,023

3-point Field Goals Made

	Player	Seasons	Pct	3FGA	3FG
1.	Sara Potts	2001-05	.377	719	271
2.	Jennifer O'Neill	2011-present	.348	555	193
3.	A'dia Mathies	2010-13	.368	481	177
4.	Keyla Snowden	2010-2012	.369	477	176
5.	Stacey Reed	1991-95	.320	548	175
6.	Jenny Pfeiffer	2003-07	.347	467	162
7.	Tiffany Wait	1995-2000	.361	319	115
8.	Sam Mahoney	2005-08	.318	355	113
9.	Kristi Cushenberry	1988-92	.397	277	110
10.	Bria Goss	2012-present	.311	351	109

3-	pt Field Goal I	Percentag	e (min	n. 200	att.)
	Player	Seasons	3FG	3FGA	Pct
1.	Kristi Cushenberry	1988-92	110	277	39.7
2.	Sara Potts	2001-05	271	719	37.7
3.	Keyla Snowden	2010-2012	176	477	36.9
4.	Jodie Whitaker	1985-89	80	217	36.8
	A'dia Mathies	2010-13	177	481	36.8
6.	Shaunda Roberts	1994-96	103	284	36.2
7.	Tiffany Wait	1995-2000	115	319	36.1
8.	Mia Daniel	1989-93	90	253	35.5
9.	Jennifer O'Neill	2011-present	193	555	34.8
10.	Jenny Pfeiffer	2003-07	162	467	34.7

Free Throws Made

	Player	Seasons	G	PCT.	FTA	FTM
1.	Valerie Still	1979-83	119	.704	748	527
2.	Victoria Dunlap	2008-11	133	.623	714	445
3.	A'dia Mathies	2010-13	140	.700	590	413
4.	Tiffany Wait	1996-2000	122	.792	500	396
5.	Bria Goss	2012-present	131	.825	468	386
6.	Sam Mahoney	2005-08	132	.675	545	368
7.	Kristi Cushenberry	1989-92	118	.780	407	318
8.	Elisabeth Lukschu	1978-81	119	.687	460	316
9.	Stacy McIntyre	1989-92	116	.710	416	296

Selia Helm	2001-04	108	.789	369	291
Free Throws	Attemp	ted			
Player	Seasons	G	PCT.	FTM	FTA
1. Valerie Still	1979-83	119	.861	527	748
2. Victoria Dunlap	2008-11	133	.623	445	714
3. A'dia Mathies	2010-13	140	.700	413	590
4. Sam Mahoney	2005-08	132	.675	368	545
5. Tiffany Wait	1996-2000	122	.792	396	500
6. Bria Goss	2012-present	131	.825	386	468
7. Liz Lukschu	1978-81	119	.687	316	460
8. Stacy McIntyre	1989-92	116	.710	296	416
9. Kristi Cushenberrv	1989-92	118	.780	318	407
10. LaTonya McDole	1999-2002	117	.571	232	406
Froe Throw D	orcontac	l o (m	in 2	nn ⇒	# 1

Fi	ee Throw P	ercentage	2 (min.	200	att.)
	Player	Seasons	FTM	FTA	PCT.
	Jenny Pfeiffer	2003-07	247	287	.861
2.	Bria Goss	2012-present	386	468	.825
	Amani Franklin	2007-10	192	233	.824
	Jodie Whitaker	1986-89	211	259	.810
	Tiffany Wait	1996-2000	396	500	.792
	Debbie Miller	1984-87	300	239	.790
7.	Selia Helm	2001-04	291	369	.789
8.	Sara Potts	2002-05	117	240	.783
9.	Kristi Cushenberry	1989-92	318	407	.780
10.	Sandy Harding	1984-87	173	224	.770

Blocks							
Player	Seasons	G	Avg	Blks			
Sarah Elliott	2005-08	132	1.47	195			
Victoria Dunlap	2008-11	133	1.34	178			
Valerie Still	1979-83	119	1.31	156			
Azia Bishop	2012-present	132	1.14	151			
Jennifer Humphrey	2003-07	129	0.83	107			
Leslie Nichols	1982-86	111	0.92	102			
	2012-14	96	1.00	96			
	1997-2000	89	1.17	95			
Rita Adams	1999-2003	110	0.74	81			
Shantia Owens	1998-2000	61	1.33	81			
	Player Sarah Elliott Victoria Dunlap Valerie Still Azia Bishop Jennifer Humphrey	Player Seasons Sarah Elliott 2005-08 Victoria Dunlap 2008-11 Valerie Still 1979-83 Azia Bishop 2012-present Jennifer Humphrey 2003-07 Leslie Nichols 1982-86 Samarie Walker 2012-14 Laura Meadows 1997-2000 Rita Adams 1999-2003	Player Seasons G Sarah Elliott 2005-08 132 Victoria Dunlap 2008-11 133 Valerie Still 1979-83 119 Azia Bishop 2012-present 132 Jennifer Humphrey 2003-07 129 Leslie Nichols 1982-86 111 Samarie Walker 2012-14 96 Laura Meadows 1997-2000 89 Rita Adams 1999-2003 110	Player Seasons G Avg Sarah Elliott 2005-08 132 1.47 Victoria Dunlap 2008-11 133 1.34 Valerie Still 1979-83 119 1.31 Azia Bishop 2012-present 132 1.14 Jennifer Humphrey 2003-07 129 0.83 Leslie Nichols 1982-86 111 0.92 Samarie Walker 2012-14 96 1.00 Laura Meadows 1997-2000 89 1.17 Rita Adams 1999-2003 110 0.74			

Blocks Per Game (min. 50 blocks)

SINGLE GAME

Poi	ints	
1	133 vs	F

POINTS
1. 133 vs. Baylor (12/6/13)
2. 121 vs. Kentucky State (11/24/89)
3. 117 vs. Bradley (11/27/13)
4. 116 vs. Lipscomb (11/21/13)
5. 114 vs. Kent State (11/23/90)
6. 112 vs. Florida Atlantic (12/30/2000)
7. 111 vs. Charleston (1/31/86)
111 vs. Appalachian State (11/14/2014)
8. 109 vs. Grambling (12/29/13)
109 vs. National College (2/22/84)
10. 108 vs. Ole Miss (2/13/14)
108 vs. Miami (Fla.) (2/8/86)
FG Attempts

1	101 vs. Marshall (2/1/78)
2.	93 vs. Baylor (12/6/13)
3.	90 vs. Jacksonville State (11/15/11)
4.	89 vs. Bradley (11/27/13)
5.	89 vs. Southern Miss (11/19/11)
6.	87 vs. Mississippi State (2/12/15)
7.	86 vs. Lipscomb (11/21/13)
8.	86 vs. Morris Brown (12/23/02)
9.	85 vs. Alabama (3/8/92)
10.	84 vs. Ole Miss (2/18/13)
	84 vs. Sam Houston State (11/25/11)
	. ,

Scoring

	Player, Opponent (Date)	PTS
1	Jennifer O'Neill vs. Baylor (12/6/13)	43
2	Valerie Still vs. Charleston (12/19/82)	42
	Makayla Epps vs. Mississippi State (2/12/15)	42
4	Valerie Still vs. Florida (2/20/82)	41
5	Bebe Croley vs. Morehead State (12/20/87)	40
Fie	eld Goals Made	
Fie	eld Goals Made Player, Opponent (Date)	FGM
Fie		FGM 18
	Player, Opponent (Date)	
	Player, Opponent (Date) Valerie Still @ Florida (2/20/82)	18
1.	Player, Opponent (Date) Valerie Still @ Florida (2/20/82) Makayla Epps vs. Mississippi State (2/12/15)	18 18
1.	Player, Opponent (Date) Valerie Still @ Florida (2/20/82) Makayla Epps vs. Mississippi State (2/12/15) Valerie Still @ Rutgers (2/16/83)	18 18 16

Field Goals Attempted

	Player, Opponent (Date)	FGA
1.	Jennifer O'Neill vs. Baylor (12/6/13)	31
2.	Makayla Epps vs. Mississippi State (2/12/15)	30
3.	Pam Browning @ Central Missouri (12/18/76)	29
4.	Stacey Reed @ Florida (1/4/94)	28
	Stacey Reed @ Ohio State (12/4/94)	28

INDIVIDUAL SINGLE SEASON

Blocks

DIOCKS				
Player	Seasons	G	Avg	Blks
Victoria Dunlap	2009-10	35	1.885	66
Sarah Elliott	2007-08	33	1.696	56
Samarie Walker	2012-13	36	1.555	56
Valerie Still	1980-81	31	1.709	53
DeNesha Stallworth	2012-13	35	1.486	52
Azia Bishop	2014-15	30	1.733	52
Sarah Elliott	2006-07	34	1.471	50
Sarah Elliott	2004-05	34	1.484	49
Victoria Dunlap	2010-11	33	1.484	49
Valerie Still	1979-80	29	1.586	46
	Player Victoria Dunlap Sarah Elliott Samarie Walker Valerie Still DeNesha Stallworth Azia Bishop Sarah Elliott Sarah Elliott Victoria Dunlap	Player Seasons Victoria Dunlap 2009-10 Sarah Elliott 2007-08 Samarie Walker 2012-13 Valerie Still 1980-81 DeNesha Stallworth 2012-13 Azia Bishop 2014-15 Sarah Elliott 2006-07 Sarah Elliott 2004-05 Victoria Dunlap 2010-11	Player Seasons G Victoria Dunlap 2009-10 35 Sarah Elliott 2007-08 33 Samarie Walker 2012-13 36 Valerie Still 1980-81 31 DeNesha Stallworth 2012-13 35 Azia Bishop 2014-15 30 Sarah Elliott 2006-07 34 Sarah Elliott 2004-05 34 Victoria Dunlap 2010-11 33	Player Seasons G Avg Victoria Dunlap 2009-10 35 1.885 Sarah Elliott 2007-08 33 1.696 Samarie Walker 2012-13 36 1.555 Valerie Still 1980-81 31 1.709 DeNesha Stallworth 2012-13 35 1.486 Azia Bishop 2014-15 30 1.733 Sarah Elliott 2006-07 34 1.471 Sarah Elliott 2004-05 34 1.484 Victoria Dunlap 2010-11 33 1.484

Consecutive Free Throws Made

Player (Seasons)		FT
	Bria Goss (over eight games) 2014-15	30
2.	Jenny Pfeiffer (over nine games) 2005-06	27
	Bria Goss (over 10 games) 2013-14	27
4.	Debbie Miller (over seven games)1986-87	26
	Jenny Pfeiffer (over five games) 2005-06	26
	Diane Stephens (over 14 games) 1982-83	23
7.	Sara Potts (over 15 games) 2004-05	22
	Jenny Pfeiffer (over 11 games) 2006-07	22
9.	Amani Franklin (over nine games) 2008-09	21
	Stacy McIntyre (over four games) 1991-92	21

TEAM SINGLE SEASON

Free Throws Made

		ng maac	
	Made	Year	
1.	631	2009-10	
2.	595	2013-14	
3.	572	2010-11	
4.	560	1989-90	
5.	545	2014-15	
6.	543	1991-92	
7.	541	1977-78	
8.	528	2011-12	
9.	514	1998-99	
10.	486	1980-81	
RIc	ncke		

BIOCKS Made Year 1 181 2012-13 2. 152 2006-07 <u>3.</u> 145 2009-10 4. 141 2007-08 141 2013-14 6. 136 2014-15 135 2005-06 Ζ. 8. 130 1999-00 129 2011-12 9. 10. 125 2004-05

MISCELLANEOUS STATS

2

6

15

5

LEADING SCORER

Jen O'Neill	13
Makayla Epps	8
Alexis Jennings	3
Janee Thompson	3
Linnae Harper	2
Azia Bishop	2
Kyvin Goodin-Rogers	1

LEADING REBOUNDER

Linnae Harper	13
Azia Bishop	9
Makayla Epps	5
Jelleah Sidney	3
Linnae Harper	2
Bria Goss	1

LEADER IN ASSISTS

Makayla Epps	18
Jennifer O'Neill	8
Janee Thompson	6
Bria Goss	6
Linnae Harper	4
Azia Bishop	1

CHARGES DRAWN

ONANOLO DIVANIN	
Kentucky	74
Jennifer O'Neill	23
Bria Goss	19
Alyssa Rice	11
Kyvin Goodin-Rogers	10
Janee Thompson	5
Alexis Jennings	4
Azia Bishop	1
Jaycee Coe	1
Makayla Epps	2
Opponents	28

FORCED	FIVE-SECOND CALLS
Kentucky	

rtoritaiong	
Opponents	

10-SECOND BACKCOURT VIOLATION	
Kentucky	1
Opponent	6

SHOT CLOCK VIOLATIONS FORC	ED
Kentucky	17

Rentucky	17
Opponents	2

20-POINT SCORING GAMES

Makayla Epps	6
Jennifer O'Neill	4
Alexis Jennings	2
Linnae Harper	2

30-POINT SCORING GAMES	
Makayla Epps	

40-POINT SCORING GAMES	
Makayla Epps	

DOUBLE-FIGURE SCORING GAMES

Jennifer O'Neill	26
Makayla Epps	21
Linnae Harper	19
Alexis Jennings	12
Bria Goss	11
Janee Thompson	8
Azia Bishop	8
Kyvin Goodin-Rogers	5

DOUBLE-FIGURE REBOUND GAMES

Azia Bishop
Linnae Harper
Jelleah Sidney
Makayla Epps

20-PLUS REBOUNDING GAMES

None

7

SEASON DOUBLE-DOUBLES

_innae Harper	6
Azia Bishop	2
Vakayla Epps	2
Janee Thompson	1
Alexis Jennings	1

TECHNICAL FOULS

Kentucky		
Opponents		

UK'S FIRST SUBSTITUTION

Jen O'Neill	12
Makayla Epps	7
Alexis Jennings	7
Alyssa Rice	6
Linnae Harper	4
Azia Bishop	4
Javcee Coe	2

FIRST TO SCORE

Makayla Epps	6
Jennifer O'Neill	5
Bria Goss	5
Azia Bishop	4
Kyvin Goodin-Rogers	3
Linnae Harper	3
Aylssa Rice	2
Janee Thompson	2
Alexis Jennings	2

JUMP BALLS CONTROLLED (AND OT) Kentucky 10 Opponent 23

RUNS OF 10-0 OR BETTER

11

4

2

1

5

5

1

UK Opponent

LARGEST HALFTIME LEAD

+19, 45-24 vs. Morehead St. (11/19/14) LARGEST HALFTIME LEAD (SEC)

+12, 37-25 vs. Auburn 1/8/15

LARGEST HALFTIME DEFICIT -23, 49-26 at Duke (12/21/14)

LARGEST HALFTIME DEFICIT (SEC) -7, 38-31 vs. Texas A&M (2/19/15)

LARGEST UK LEAD +40, 111-71 vs. Appalachian State, 0:54 2nd Half (11/14/14)

LARGEST UK WIN +37, 111-74 vs. Appalachian St. (11/14/14)

LARGEST UK WIN (SEC) +21 vs. Auburn 1/8/15

LARGEST UK DEFICIT -24, 49-25 (00:47, 1st H), at Duke, (12/21/14)

LARGEST UK DEFICIT (SEC) -23, 66-43, 8:25, 2nd H) vs. Texas A&M (2/19/15)

LARGEST UK LOSS -21, at Duke, (12/21/14)

LARGEST UK LOSS (SEC) -14 at Tennessee (2/15/15)

SPECIALITY STATS PP - Points in the paint; POT - Points off turnovers							
PP - Points in the pai	Int; POI - POI	nts off turnove	rs Dointo off th	- honoh			
2nd - Second-chance	e points, ro-r	-ast break, br	- Points on tr	le bench			
	KF	NTUCKY-OP	PONENT				
Opponent	PP	POT	2nd	FB	BP		
vs. Appalachian St.	50/24	43/24	26/10	10/6	50/23		
vs. No. 8/9 Baylor	14/28	20/13	9/12	0/6	25/27		
vs. Morehead State		35/5	30/5	8/4	39/21		
at Central Michigan	34/34	21/22	15/14	17/7	29/26		
vs. Illinois	38/38	23/15	8/4	12/8	24/1		
vs. Oklahoma	40/46	30/24	10/13	29/20	56/34		
vs. South Florida	18/14	2/6	3/7	12/10	18/14		
vs. NKU	38/24	29/9	15/10	10/0	28/14		
at No. 7 Louisville	34/36	27/13	4/16	8/10	22/11		
vs. MTSU	36/42	17/30	16/11	8/10	31/10		
vs. Belmont	30/30	25/4	9/4	4/4	44/24		
at No. 12 Duke	38/42	21/14	12/13	12/4	40/26		
vs. Tennessee State	50/40	36/11	22/15	12/6	32/28		
at Alabama*	36/28 32/30	39/13	16/22	14/8	34/15		
vs. Ole Miss*	32/30	22/16	14/16	4/0	22/11		
vs. Auburn*	34/28	23/6	12/10	8/0	28/18		
at South Carolina*	28/36	19/9	4/18	18/10	20/15		
vs. Florida*	30/34	21/15	8/8	10/4	19/15		
at LSU*	32/36	25/27	13/24	6/6	41/35		
at Missouri*	20/8	23/6	11/8	12/5	32/21		
vs. No. 6 Tennessee		14/12	12/14	4/4	24/11		
vs. Georgia*	26/38	18/15	20/14	2/2	34/12		
at Vanderbilt*	44/28	29/17	12/8	18/8	16/12		
vs. No. 13 Miss. St.	44/44	33/14	15/14	6/0	19/17		
at No. 6 Tennessee*	22/36	11/10	15/20	4/10	25/28		
vs. No. 15 Texas A&M	*32/52	22/17	14/20	0/0	25/12		
at Ole Miss*	27/24	10/13	17/10	2/2	14/9		
at Arkansas*	38/18	10/11	14/9	10/0	10/0		
vs. No. 2 S. Carolina*		19/7	15/14	8/0	20/39		
vs. Vanderbilt&	36/28	22/19	11/7	4/0	31/7		
vs. Mississippi St.&	35/20	12/15	5/13	4/4	10/9		
TOTALS	1044/988	711/432	418/372	276/158	857/591		
AVERAGES	33.7/31.9	22.9/13.9	13.5/12.0	8.9/5.1	27.7/19.1		

SPECIALITY STATS

CLUTCH FREE THROWS - INDIVIDUAL SEASON TOTALS

(final 3 minutes of regulation and overtime in a six-point game)

Player	ĔT-FTA	Pct.
Bria Goss	5-5	1.000
Jennifer O'Neill	16-17	.941
Makayla Epps	20-30	.677
Aylssa Rice	1-2	.500
Jelléah Sidney	1-2	.500
Azia Bishop	2-5	.400
Linnae Harper	0-1	.000
TOTAL	55-80	.686

MOST CONSECUTIVE POINTS +18 at Alabama (1/2/15)

MOST CONSECUTIVE POINTS (SEC) +18 at Alabama (1/2/15)

MOST CONSECUTIVE OPP. POINTS -12 at Duke (12/21/14)

MOST CONSECUTIVE OPP. POINTS (SEC) -11 vs. Texas A&M (2/19/15)

LARGEST LEAD IN 1ST HALF +25, vs. Morehead St., (45-20, 1:46) (11/19/14)

LARGEST DEFICIT IN 1ST HALF -24, 49-25 (00:47, 1st H), at Duke, 12/21/14

LARGEST LEAD IN 2ND HALF +40, 111-71 vs. Appalachian State, 0:54 (11/14/14)

LARGEST DEFICIT IN 2ND HALF -23, 66-43, 8:25, 2nd H) vs. Texas A&M (2/19/15)

LARGEST LEAD IN LOSS +8 vs. Illinois (11/27/14), vs. Texas A&M (2/19/15)

LARGEST 1ST HALF DEFICIT IN WIN -12 vs. Baylor, 3:28 1st H (11/17/14) LARGEST 2ND HALF DEFICIT IN WIN -15, 54-39 vs. Mississippi St., 15:39, (3/6/15)

LARGEST 1ST HALF DEFICIT IN SEC WIN -8 at Alabama (1/2/15)

LARGEST 2ND HALF DEFICIT IN SEC WIN -10 at Alabama (1/2/15)

LONGEST WINNING STREAK 6 games (11/28-14-12/21/14)

LONGEST SEC WINNING STREAK 3 games (1/2/15-1/11/15, 2/1/15-2/15/15)

LONGEST LOSING STREAK 3 games (2/17/15-2/23/15)

LARGEST MEMORIAL COLISEUM CROWD 7,560 vs. South Carolina (3/1/15)

LARGEST HOME CROWD 22,075 vs. Baylor (11/17/14)

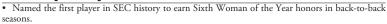
LARGEST ROAD CROWD 17,156 at South Carolia (1/11/15)

LARGEST NEUTRAL CROWD 4,189 vs. Mississippi State (3/6/15



BRONX, N.Y. (SAINT MICHAEL ACADEMY)

2014-15 (Senior)



- Earned Second-Team All-SEC by the league's coaches.
- Second-leading scorer and ranks seventh in the SEC in scoring with 14.5 points per game.
- In league games only, ranked ninth in scoring (13.4), eighth in free-throw percentage (.783), eighth in 3-pointers made (1.7) and 15th in assists (2.7).
- Averaging 18.5 ppg in two SEC Tournament games.
- Did not play against Tennessee State due to a strained patella tendon ... Came off the bench in the next 13 games before earning starts in the last five games.
- Has scored in double figures in 26 of 30 games this season, including seven in a row.
- Has 11 20-point career games, including four this season.
 Has drawn a team-high 23 charges this season, including three against Vandy in the SEC Tourney.

With a team-high 22 against Baylor, became the 30th member of UK's 1,000-point club ... Currently ranks No. 14 on UK's all-time scoring list with 1,409 points ... Needs 24 more points to tie Jodie Whitaker (1986-89, 1,433) for 13th all-time. Has made 52 of her last 61 free throws, hitting all nine attempts under the three-minute mark in games decided by six • points or less.

Ranks second on UK's career list for 3-point field goals made with 193 ... Needs 78 more to tie Sara Potts as the all-time 3-point leader (271, 2001-05).

- Has led UK in scoring in 13 games this season, including two of the last three.
- Swiped a career-high tying five steals in the double OT win over Mississippi State. (2/12/15).
- Made a career-high tying five 3-pointers against Auburn (1/8/15).
- Named to the 2014 Paradise Jam All-Tournament Team with 15.3 points per game.
- Tied her season high with 22 points on 8-of-14 shooting vs. MTSU (12/12/14).
- . Led Kentucky in scoring (18.7 ppg) and 3-point field goals made (56) last season.
- UK's first McDonald's All-American and is one of seven high school All-Americans on the team. •

. Played for the Puerto Rican National Team in May of 2012. O'Neill's mother, Maritza Robles, is full Puerto Rican and

her maternal grandmother is a former native of Rio Piedras, Puerto Rico which qualified O'Neill to be eligible for its National Team.

Has finished her core requirements for a bachelor's degree in kinesiology and is currently working on a second degree ... Will graduate in May.

O'Neill's 2014-15 Game-by-Game Statistics

		O Nei	111 3 201	4-10 0	ame-by-	Came C	ກີ່ສະຫຼັ	<i>,</i> ,,			
Opponent	Min	FG-A	3PT-A	FT-A	O-D-T	PF	Α	то	BS	ST	PTS
APPALACHIAN STATE*	31	6-12	3-5	5-11	2-6-8	3	5	2	0	4	20
BAYLOR*	33	6-19	1-11	9-11	1-2-3	3	2	1	0	1	22
MOREHEAD STATE*	23	6-14	1-5	1-4	2-4-6	2	2	1	0	1	14
at Central Michigan*	27	7-21	5-15	0-0	2-0-2	3	2	5	0	1	19
vs. Illinois*	27	5-11	0-3	7-8	0-2-2	5	2	2	0	0	17
vs. Oklahoma*	20	2-10	2-5	6-8	1-1-2	5	0	1	0	1	12
vs. South Florida*	28	7-17	0-0	3-3	0-1-1	2	1	2	0	0	17
NORTHERN KENTUCKY*	15	1-4	0-0	0-0	0-0-0	4	0	3	0	3	2
at Louisville*	37	6-16	0-1	5-10	1-4-5	4	1	3	1	1	17
MIDDLE TENNESSEE STATE*	33	8-14	2-4	4-4	1-3-4	1	1	6	0	2	22
BELMONT*	26	1-7	1-6	0-0	0-1-1	3	2	2	0	0	3
at Duke*	36	5-21	2-12	5-8	0-1-1	1	3	2	0	4	17
TENNESSEE STATE				Did	not play (Inju	ry)					
at Alabama	38	4-8	2-6	2-4	0-3-3	2	1	1	0	0	12
OLE MISS	33	3-10	2-4	5-7	2-2-4	1	3	3	1	3	13
AUBURN	27	5-14	5-11	2-4	0-1-1	3	4	2	0	3	17
at South Carolina	35	5-14	1-4	2-2	1-2-3	2	2	1	1	2	13
FLORIDA	22	2-11	2-7	1-2	0-1-1	3	2	4	0	0	7
at LSU	32	4-13	3-5	8-11	1-3-4	5	3	3	0	1	19
at Missouri	30	6-12	1-1	6-6	0-2-2	4	2	2	0	1	19
TENNESSEE	32	4-15	2-6	2-2	1-2-3	2	5	6	0	1	12
GEORGIA	29	6-8	3-4	6-7	1-5-6	3	4	2	0	0	21
at Vanderbilt	28	3-16	1-5	5-5	1-4-5	3	5	4	0	1	12
MISSISSIPPI STATE	40	3-14	2-8	1-2	0-4-4	2	3	3	1	5	9
at Tennessee	28	4-12	1-5	3-4	0-3-3	1	0	1	1	1	12
TEXAS A&M	32	5-10	0-2	0-0	0-0-0	4	1	2	1	1	10
at Ole Miss*	36	4-10	1-3	4-5	0-2-2	5	3	4	0	2	13
at Arkansas*	40	5-14	1-4	0-0	0-7-7	1	0	4	1	0	11
SOUTH CAROLINA*	29	4-9	0-2	7-8	0-8-8	4	3	3	0	2	15
vs. Vanderbilt*	36	6-17	4-10	3-5	1-3-4	1	1	5	0	0	19
vs. Mississippi State*	29	5-10	2-4	6-8	0-4-4	4	2	1	0	0	18
* Started game											

2014-15 Season Highs

Points:	22, twice, last vs. MTSU 12/12/14
FGM:	8 vs. MTSU 12/12/14
FGA:	21, twice, last vs. Duke 12/21/14
FTM:	9 vs. Baylor 11/17/14
FTA:	11, twice, last vs. Baylor 11/17/14
3FGM:	5, twice, last vs. Auburn 1/8/15
3FGA:	15 vs. Central Michigan 11/22/14
O-Rebounds:	2, six times, last vs. Ole Miss 1/4/15
D-Rebounds:	8 vs. South Carolina 3/1/15
Total Rebounds:	8, twice, last vs. South Carolina 3/1/15
Assists:	5, three times, last vs. Vanderbilt 2/8/15
Blocks:	1, three times, last at Arkansas 2/26/15
Steals:	5 vs. Mississippi State 2/12/15
Minutes:	40, two times, last vs. Arkansas 2/27/15

Career Highs

Points:	43 vs. Baylor 12/6/13
FGM:	14 vs. Baylor 12/6/13
FGA:	31 vs. Baylor 12/6/13
FTM:	13 vs. Baylor 12/6/13
FTA:	19 vs. Baylor 12/6/13
3FGM:	5, five times, last vs. Auburn 1/8/15
3FGA:	15 vs. Central Michigan 11/22/14
O-Rebounds:	4 vs. Arkansas-Pine Bluff 12/21/10
D-Rebounds:	8 vs. South Carolina 3/1/15
Total Rebounds:	8, three times, last vs. South Carolina 3/1/15
Assists:	8 vs. Texas A&M 1/10/13
Blocks:	1, eight times, last at Arkansas 2/26/15
Steals:	5, twice, last vs. Mississippi State 2/12/15
Minutes:	46 vs. Baylor 12/6/13

2014-15 Honors

Preseason All-SEC First Team (Coaches) Paradise Jam All-Tournament Team Naismith Watch List Second-Team All-SEC SEC Sixth Woman of the Year

E	xtra	5	
Scored 10+ Points Scored 15+ Points Scored 20+ Points Made 3+ 3FG Had 5+ Assists Had 3+ Steals Led UK in Assists Led UK in Assists Led UK in Steals	13-14 20 11 6 8 7 3 10 16	14-15 26 15 4 7 3 5 13 8 5	Career 71 37 11 26 17 15 29 43 11



						lenni	fer O'A	Veill's	s Careel	r Stats						
Year	GP-GS	MIN	FG-FGA	PCT	3FG-FGA	PCT	FT-FTA	PCT	OFF-DEF	TOT-AVG	PF-FO	Α	то	BLK	ST	PTS-AVG
2010-11	30-3	373-12.4	49-146	.336	21-58	.362	34-46	.739	12-27	39-1.3	42-1	26	41	1	14	153-5.1
2011-12							OUT	WITH INJ	IURY							
2012-13	35-32	871-24.9	132-335	.394	67-188	.356	50-70	.714	13-69	82-2.3	78-1	99	103	2	47	381-10.9
2013-14	35-3	840-24.0	138-358	.385	55-151	.364	110-157	.701	21-63	84-2.4	66-1	99	79	2	35	441-12.6
2014-15	30-17	911-30.4	138-383	.360	50-158	.316	108-149	.725	18-81	99-3.3	86-4	65	81	7	41	434-14.5
TOTAL	130-55	2995-23.0	457-1222	.374	193-555	.348	302-422	.716	64-240	304-2.3	272-7	289	304	12	137	1409-10.8





Ivana Jakubcova • 6-6 • Center • Junior

BRATISLAVA, SLOVAKIA [MURRAY STATE COLLEGE]

2014-15 Season Highs

Points: -
FGM: -
FGA: -
FTM: -
FTA: -
3FGM: -
3FGA: -
O-Rebounds: -
D-Rebounds: -
Total Rebounds:
Assists: -
Blocks: -
Steals: -
Minutes: -

2014-15 (Junior)

- Out indefinitely with a right fibular stress fracture
 Out indefinitely with a right fibular stress fracture
 Possesses great size and speed and has the ability to make outside shots
 Transferred to Kentucky after two seasons at Murray State College in Tishomingo, Okla.
 UK's first player from Slovakia and first international player since Melissa Langelier of Quebec, Canada in 2000
 At 6-foot-6, she is the tallest Wildcat since 6-7 Anna Cole in 2010
 Will have two years of eligibility remaining.
 Ranked as the No. 20 overall junior college player, including fourth-ranked post player
 Played on Slovakia's U16 National Team in 2010

- . Played on Slovakia's U16 National Team in 2010

Career Highs
Points: -
FGM: -
FGA: -
FTM: -
FTA: -
3FGM: -
3FGA: -
O-Rebounds: -
D-Rebounds: -
Total Rebounds: -
Assists: -
Blocks: -
Steals: -
Minutes: -

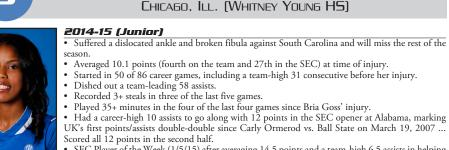
14-15 Career Scored 10+ Points n/a - Scored 15+ Points n/a - Scored 20+ Points n/a - Made 3+ 3FG n/a - Double-figure Rebounds n/a -	Ĺ	Extra	5	
A Steals n/a - Led UK in Scoring n/a - Led UK in Assists n/a - Led UK in Steals n/a -	Scored 15+ Points Scored 20+ Points Made 3+ 3FG Double-figure Rebounds 5+ Assists 3+ Steals Led UK in Scoring Led UK in Assists	n/a n/a n/a n/a n/a n/a n/a n/a	Career - - - - - - - - - -	

Jakubcova's 2014-15	Game-by-Gam	ne Statistics
---------------------	-------------	---------------

Opponent	Min	FG-A	3PT-A	FT-A	O-D-T	PF	Α	то	BS	ST	PTS
APPALACHIAN STATE	Did not play (Injury)										
BAYLOR					Did n	ot play (Injury)					
MOREHEAD STATE					Did n	ot play (Injury)					
at Central Michigan					Did n	ot play (Injury)					
vs. Illinois					Did n	ot play (Injury)					
vs. Oklahoma					Did n	ot play (Injury)					
vs. South Florida					Did n	ot play (Injury)					
NORTHERN KENTUCKY					Did n	ot play (Injury)					
at Louisville					Did n	ot play (Injury)					
MIDDLE TENNESSEE STATE						ot play (Injury)					
BELMONT					Did n	ot play (Injury)					
at Duke					Did n	ot play (Injury)					
TENNESSEE STATE					Did n	ot play (Injury)					
at Alabama					Did n	ot play (Injury)					
OLE MISS					Did n	ot play (Injury)					
AUBURN					Did n	ot play (Injury)					
at South Carolina					Did n	ot play (Injury)					
FLORIDA					Did n	ot play (Injury)					
at LSU					Did n	ot play (Injury)					
at Missouri					Did n	ot play (Injury)					
TENNESSEE					Did n	ot play (Injury)					
GEORGIA					Did n	ot play (Injury)					
at Vanderbilt					Did n	ot play (Injury)					
MISSISSIPPI STATE					Did n	ot play (Injury)					
at Tennessee					Did n	ot play (Injury)					
TEXAS A&M					Did n	ot play (Injury)					
at Ole Miss					Did n	ot play (Injury)					
at Arkansas					Did n	ot play (Injury)					
SOUTH CAROLINA					Did n	ot play (Injury)					
vs. Vanderbilt					Did n	ot play (Injury)					
vs. Mississippi State					Did n	ot play (Injury)					

-	 	-	3	

					/1	vana	Jakub	cova	's Caree	r Stats						
Year	GP-GS	MIN	FG-FGA	PCT	3FG-FGA	PCT	FT-FTA	PCT	OFF-DEF	TOT-AVG	PF-FO	Α	TO	BLK	ST	PTS-AVG
2014-15	5 0-0	0	0-0	.000	0-0	.000	0-0	.000	0-0	0-0.0	0-0	0	0	0	0	0-0.00
TOTAL	0-0	0	0-0	.000	0-0	.000	0-0	.000	0-0	0-0.0	0-0	0	0	0	0	0-0.00



SEC Player of the Week (1/5/15) after averaging 14.5 points and a team-high 6.5 assists in helping UK begin SEC play at 2-0 for the first time since 2012-13 ... Combined for 27 of her 29 points all

JANEE THOMPSON • 5-7 • POINT GUARD • JUNIOR

in the decisive second halves at Alabama and vs. Ole Miss.
SEC Player of the Week (12/8/14) after scoring a season-high 19 points, including 8-of-10 from the free throw line, and a clutch 3-pointer late in the second half in the win at No. 7 Louisville.
Hit 50-of-64 from the free-throw line and ranks fourth in the SEC and leads the team with a .781 percent clip.

- Averaged 10.3 points per game in the Paradise Jam (third on the team). One of seven high school All-Americans on the squad.
- Teammates with Linnae Harper at Whitney Young High School in Chicago. ٠

		Thomps	son's 2	014-15	Game-b	y-Game	e Statis	tics			
Opponent	Min	FG-A	3PT-A	FT-A	O-D-T	PF	Α	то	BS	ST	PTS
APPALACHIAN STATE*	25	4-5	1-2	1-2	1-4-5	1	4	4	0	3	10
BAYLOR*	30	3-6	1-1	2-2	1-5-6	3	2	4	0	1	9
MOREHEAD STATE*	28	5-12	1-5	4-4	0-0-0	2	3	0	0	0	15
at Central Michigan*	25	1-6	1-3	0-0	1-1-2	3	4	2	0	2	4
vs. Illinois*	34	2-9	0-2	1-2	1-1-2	5	2	6	1	1	5
vs. Oklahoma*	38	3-14	1-5	4-5	0-0-0	3	0	3	0	0	11
vs. South Florida*	32	4-7	0-0	7-10	0-2-2	3	1	0	0	0	15
NORTHERN KENTUCKY*	33	2-8	0-2	2-2	0-3-3	1	4	5	0	5	8
at Louisville*	33	5-10	1-1	8-10	2-3-5	2	0	6	0	4	19
MIDDLE TENNESSEE STATE*	24	4-10	0-0	1-1	0-0-0	5	3	5	0	1	9
BELMONT*	29	5-12	1-2	1-1	0-2-2	1	4	3	0	1	12
at Duke*	17	2-4	0-0	2-4	1-3-4	5	0	3	0	0	6
TENNESSEE STATE*	35	2-7	0-2	4-4	1-6-7	0	5	5	0	7	8
at Alabama*	36	5-15	2-4	0-0	0-1-1	2	10	2	0	1	12
OLE MISS*	36	4-11	0-1	9-11	1-2-3	2	3	4	0	2	17
AUBURN*	36	1-4	0-1	1-2	0-5-5	1	4	4	0	0	3
at South Carolina*	31	3-9	0-0	3-4	0-5-5	1	3	2	2	1	9

* Started game

2014-15 Season Highs

19 vs. Louisville 12/7/14
5, three times, last vs. Belmont 12/14/14
15 at Alabama 1/2/15
9 vs. Ole Miss 1/4/15
11 vs. Ole Miss 1/4/15
1, six times, last vs. Belmont 12/14/14
5, twice, last vs. Oklahoma 11/28/14
2 vs. Louisville 12/7/14
6 vs. Tennessee State 12/28/14
7 vs. Tennessee State 12/28/14
10 at Alabama 1/2/15
2 at South Carolina 1/11/15
7 vs. Tennessee State 12/28/14
38 vs. Oklahoma 11/28/14

Career Highs

POINTS:	20 vs. Baylor 12/6/13
POINTS:	20 VS. BAYLOR 12/0/13
FGM:	7 vs. Baylor 12/6/13
FGA:	16 vs. Baylor 12/6/13
FTM:	9 vs. Ole Miss 1/4/15
FTA:	11 vs. Ole Miss 1/4/15
3FGM:	3 vs. Міамі (Оніо) 11/28/12
3FGA: 5, T	HREE TIMES, LAST VS. MOREHEAD STATE 11/19/14
O-REBOUNDS:	3 vs. Florida 3/7/14
D-Rebounds:	6 vs. Tennessee State 12/28/14
TOTAL REBOUNDS:	7, TWICE, LAST VS. TENNESSEE STATE 12/28/14
Assists:	10 at Alabama 1/2/15
Blocks:	2 at South Carolina 1/11/15
Steals:	7 vs. Tennessee State 12/28/14
Minutes:	38 vs. Oklahoma 11/28/14

	Extra	5	
Scored 10+ Points Scored 15+ Points Scored 20+ Points Made 3+ 3FG 3+ Assists 2+ Steals Led UK in Scoring Led UK in Assists Led UK in Steals	13-14 19 5 1 0 18 12 3 17 0	14-15 8 - - 8 5 3 5 4	Career 34 9 1 1 31 21 6 25 13

2014-15 Honors

SEC Player of the Week (12/8/14) SEC Player of the Week (1/5/15)



	Janee Thompson's Career Stats															
Year	GP-GS	MIN	FG-FGA	PCT	3FG-FGA	PCT	FT-FTA	PCT	OFF-DEF	TOT/AVG	PF-FO	А	TO	BLK	ST	PTS/AVG
2012-13	3 34-0	365-10.7	47-136	.346	12-40	.300	30-42	.714	9-24	33-1.0	46-2	31	38	1	21	136-4.0
2013-14	35-33	715-20.4	107-270	.396	15-58	.259	71-108	.657	22-51	73-2.1	84-1	107	105	1	39	300-8.6
2014-15	5 17-17	522-30.7	56-149	.376	9-31	.290	50-64	.781	8-40	48-2.8	40-2	52	58	3	29	171-10.1
TOTAL	86-50	1602-18.6	210-555	.378	36-129	.279	151-214	.706	39-115	154-1.8	170-5	190	201	5	89	607-7.1



Kyvin Goodin-Rogers • 6-1 • Forward • Freshman

LEBANON, KY. [MARION COUNTY HS]



2014-15 (Sophomore)

- Has played in all 31 games with 15 starts.
- Started the first 15 games of the season before coming off the bench for the first time vs. Auburn (1/8/15).
- Averaging 4.1 points (eighth on the team) and 3.1 rebounds per game (sixth on the team).
- Has made at least one 3-pointer in 14 games, including two crucial 3s in the second half of UK's 67-56 upset of No. 2/2 South Carolina (3/1/15) and the go-ahead 3-pointer in UK's comeback over
- Mississippi State in the quarterfinals of the SEC Tournament.
- Played 20 minutes vs. Mississippi St. in the SEC Tournament, the most since playing 25 vs. Tennessee State (12/28/14).
- Came off the bench for an SEC-high nine points vs. the Gamecocks (3/1/15), the most since netting 19 vs. Northern Kentucky (12/3/14).
- Her 19 3-pointers are the third most on the team behind Jennifer O'Neill and Makayla Epps.
- Double-figure points in two games (11 vs. App. State and 19 vs. Northern Kentucky).

• Scored a career-high 19 points in just 16 minutes vs. Northern Kentucky (12/3/14), including 16 points in 10 minutes of the first half.

• Earned first career start vs. Appalachian State (11/14/14) and scored 11 points in her collegiate debut which ties for the 10th most in a Wildcat debut.

- Missed her freshman season due to a pulmonary embolism.
- Led Marion Co. to a perfect 39-0 record as a senior and first state tournament title in eight appearances.
- Averaged 12.1 points, 7.8 rebounds, 3.1 steals and 2.4 blocks per game as a high school senior.
- Ranked as the nation's 59th-best player by Blue Star Basketball out of high school.
- High school teammates with Makayla Epps at Marion County.
- Daughter of former Louisville Cardinals star Tick Rogers who was Kentucky's Mr. Basketball at Hart County in 1992.
- Finalist for the 2013 Kentucky Miss Basketball Award.

Goodin-Roger's 2014-15 Game-by-Game Statistics

Opponent	Min	FG-A	3PT-A	FT-A	O-D-T	PF	Α	то	BS	ST	PTS
APPALACHIAN STATE*	17	2-5	2-4	5-6	1-5-6	4	1	1	4	0	11
BAYLOR*	24	1-4	1-4	4-6	1-4-5	4	0	3	1	1	7
MOREHEAD STATE*	17	2-8	1-3	0-0	6-3-9	5	0	1	0	1	5
at Central Michigan*	23	2-9	1-4	3-4	2-5-7	1	0	1	0	1	8
vs. Illinois*	22	2-5	0-0	4-6	3-3-6	2	0	1	1	0	8
vs. Oklahoma*	3	0-1	0-1	1-2	1-1-2	2	0	0	1	0	1
vs. South Florida*	21	0-1	0-0	0-0	0-8-8	4	1	4	0	0	0
NORTHERN KENTUCKY	16	7-12	2-2	3-4	4-0-4	3	0	2	1	3	19
at Louisville*	20	1-4	0-2	4-4	0-5-0	5	1	2	0	2	6
MIDDLE TENNESSEE STATE*	11	1-2	1-1	1-2	2-2-4	1	0	1	0	1	4
BELMONT*	10	3-4	2-3	0-2	1-0-1	3	0	0	0	0	8
at Duke*	13	0-8	0-4	3-4	4-2-6	3	0	0	0	0	3
TENNESSEE STATE*	25	4-14	0-5	0-0	3-3-6	1	0	2	0	2	8
at Alabama*	11	2-6	2-2	0-0	0-1-1	2	0	0	1	0	6
OLE MISS*	7	0-2	0-1	0-0	0-1-1	0	0	0	0	0	0
AUBURN	14	1-3	1-2	2-3	0-2-2	2	0	0	0	1	5
at South Carolina	17	1-5	1-2	0-0	1-0-1	3	0	1	0	2	3
FLORIDA	10	0-2	0-1	0-1	2-1-3	1	0	1	0	0	0
at LSU	11	1-2	1-1	0-0	1-2-3	2	0	1	0	2	3
at Missouri	3	1-2	1-1	0-0	0-0-0	1	0	0	0	0	3
TENNESSEE	10	0-1	0-1	0-0	0-3-3	2	0	0	0	1	0
GEORGIA	16	0-5	0-4	3-4	1-2-3	1	0	0	0	1	3
at Vanderbilt	3	0-1	0-1	0-0	0-0-0	0	0	2	0	0	0
MISSISSIPPI STATE	3	0-0	0-0	0-0	0-0-0	1	0	0	0	0	0
at Tennessee	4	0-2	0-1	0-0	0-1-1	1	0	0	0	0	0
TEXAS A&M	8	0-2	0-1	0-0	0-0-0	0	0	1	0	0	0
at Ole Miss	5	0-1	0-1	0-0	0-0-0	0	0	0	0	0	0
at Arkansas	5	0-1	0-1	0-2	1-0-1	1	0	2	0	0	0
SOUTH CAROLINA	19	2-6	2-4	3-4	1-2-3	0	0	1	0	1	9
vs. Vanderbilt	11	1-1	0-0	0-0	0-1-1	4	0	0	0	0	2
vs. Mississippi State	20	2-5	1-2	0-0	2-1-3	3	0	0	1	0	5

2014-15 Season Highs

Points:	19 vs. NKU 12/3/14
FGM:	7 vs. NKU 12/3/14
FGA:	14 vs. Tennessee State 12/28/14
FTM:	5 vs. Appalachian State 11/14/14
FTA:	6, three times, last vs. Illinois 11/27/14
3FGM:	2, five times, last vs. South Carolina 3/1/15
3FGA:	4, four times, last vs. South Carolina 3/1/15
O-Rebounds:	6 vs. Morehead State 11/19/14
D-Rebounds:	8 vs. USF 11/29/14
Total Rebounds:	9 vs. Morehead State 11/19/14
Assists:	1, three times, last vs. Louisville 12/7/14
Blocks:	4 vs. Appalachian State 11/14/14
Steals:	3 vs. NKU 12/3/14
Minutes:	25 vs. Tennessee State 12/28/14

Career Highs

Points:	19 vs. NKU 12/3/14
FGM:	7 vs. NKU 12/3/14
FGA:	14 vs. Tennessee State 12/28/14
FTM:	5 vs. Appalachian State 11/14/14
FTA:	6, three times, last vs. Illinois 11/27/14
3FGM:	2, five times, last vs. South Carolina 3/1/15
3FGA:	4, four times, last vs. South Carolina 3/1/15
O-Rebounds:	6 vs. Morehead State 11/19/14
D-Rebounds:	8 vs. USF 11/29/14
Total Rebounds:	9 vs. Morehead State 11/19/14
Assists:	1, three times, last vs. Louisville 12/7/14
Blocks:	4 vs. Appalachian State 11/14/14
Steals:	3 vs. NKU 12/3/14
Minutes:	25 vs. Tennessee State 12/28/14

E	xtra	5	
Scored 10+ Points Scored 15+ Points Scored 20+ Points Made 3+ 3FG Double-figure Rebounds 5+ Assists 3+ Steals Led UK in Scoring Led UK in Steals Led UK in Steals Led UK in Blocks	14-15 2 n/a n/a n/a 1 1 n/a 1 1	Career 2 1 - - 1 1 1 1 1 1	

					Ky	ivin (Goodin	-Rogi	ers' Car	eer Stat	ts					
Year	GP-GS	MIN	FG-FGA	PCT	3FG-FGA	PCT	FT-FTA	PCT	OFF-DEF	TOT-AVG	PF-FO	Α	то	BLK	ST	PTS-AVG
2013-14						DNP	(Pulmonary	Embolism)							
2014-15	31-15	399-12.9	36-124	.290	19-59	.322	36-54	.667	37-58	95-3.1	59-1	3	26	10	19	127-4.1
TOTAL	31-15	399-12.9	36-124	.290	19-59	.322	36-54	.667	37-58	95-3.1	59-1	3	26	10	19	127-4.1



Jelléah Sidney • 6-2 • Forward/Center • Senior

QUEENS VILLAGE, N.Y. (CHIPOLA JC)

2014-15 (Senior)

- Has played in 18 games this season with nine starting assignments, including three in a row.
- Missed 13 games with soreness in both knees. ٠
- . Returned to action vs. Florida on Jan. 15.
- Had a career-high 13 rebounds in double overtime win vs. No. 13 Mississippi State (2/12/15) in a new career high 27 minutes on the floor.
- Over the last 11 games has totaled 53 rebounds in 158 minutes of play, an outstanding ratio (.355 per minute).
- Led UK in rebounding with seven at Vanderbilt (2/8/15) ... Also had four points, an assist and a steal.

• Started first game of the season and third of career vs. Mizzou (1/25/15), playing a season-high 15 minutes.

• Had a team- and career-high tying nine rebounds vs. No. 6 Tennessee (1/29/15) ... Also set a new

- season best with seven points in just 13 minutes of playing time.
- Tied for second on the team in steals with 41 despite averaging just 10.6 minutes per game in 2013-14. •
- Third on the team in blocks with 25 in 2013-14.
- Majoring in social work and is set to graduate in May.

Transferred to Kentucky after one season at Chipola Junior College, where she led the team in scoring (11.8 ppg) and was • second on the squad in rebounds (8.3 rpg) and steals (2.0 spg).

Sidney's 2014-15 Game-by-Game Statistics

2014-15 Season Highs

Points:	7 vs. Tennessee 1/29/15
FGM:	3 vs. Tennessee 1/29/15
FGA:	6, twice, last vs. Mississippi State 2/12/15
FTM:	2 vs. Georgia 2/1/15
FTA:	2, four times, last vs. Mississippi State 2/12/15
3FGM:	1 at Ole Miss 2/23/15
3FGA:	1, four times, last at Ole Miss 2/23/15
O-Rebounds:	5 vs. Tennessee 1/29/15
D-Rebounds:	9 vs. Mississippi State 2/12/15
Total Rebounds:	13 vs. Mississippi State 2/12/15
Assists:	1, six times, last vs. Mississippi State 2/12/15
Blocks:	1, two times, last vs. Tennessee 1/29/15
Steals:	2, three times, last vs. Mississippi State 2/12/15
Minutes:	27 vs. Mississippi State 2/12/15

Career Highs

Points:	9 vs. Bradley 11/27/13
FGM:	4 vs. Bradley 11/27/13
FGA:	9 vs. Ole Miss 2/13/14
FTM:	4 at Wagner 11/10/13
FTA:	6 vs. Ole Miss 2/13/14
3FGM:	1, eight times, last at Ole Miss 2/23/15
3FGA:	3, three times, last vs. Georgia Southern 11/13/13
O-Rebounds:	5, two times, last vs. Tennessee 1/29/15
D-Rebounds:	9 vs. Mississippi State 2/12/15
Total Rebound	ls: 13 vs. Mississippi State 2/12/15
Assists:	3, four times, last vs. Wright State 3/22/14
Blocks:	3 vs. ETSU 12/15/13
Steals:	4, twice, last vs. Lipscomb 11/21/13
Minutes:	27 vs. Mississippi State 2/12/15

E	xtras	5	
Cored 10+ Points Scored 15+ Points Scored 20+ Points Made 3+ 3FG	13-14 0 0 0 0	14-15 - - -	Career 0 0 0 0
Double-Figure Rebounds 5+ Rebounds 2+ Blocks 2+ Steals Led UK in Scoring Led UK in Rebounds Led UK in Blocks	0 7 7 11 0 2 7	1 2 - 3 -	1 9 8 18 0 5 9



						Jellé	ah Sid	ney's	; Career	• Stats						
Year	GP-GS	MIN	FG-FGA	PCT	3FG-FGA	PCT	FT-FTA	PCT	OFF-DEF	TOT/AVG	PF-FO	А	TO	BLK	ST	PTS/AVG
2012-13	22-0	127-5.8	16-43	.372	6-19	.316	4-9	.444	16-12	28-1.3	23-0	10	13	6	12	42-1.9
2013-14	35-2	371-10.6	44-112	.393	1-13	.077	20-38	.526	37-67	104-3.0	72-1	22	41	25	41	109-3.1
2014-15	18-10	202-11.2	12-47	.255	1-7	.143	6-12	.500	24-40	64-3.6	38-0	11	17	5	15	31-1.7
TOTAL	75-12	700-9.3	72-202	.356	8-39	.205	30-59	.508	77-119	196-2.6	133-1	43	71	36	68	182-2.4

Opponent	Min	FG-A	3PT-A	FT-A	O-D-T	PF	Α	то	BS	ST	PTS
APPALACHIAN STATE	4	1-3	0-0	0-0	0-0-0	3	1	1	0	0	2
BAYLOR	3	0-0	0-0	0-0	1-0-1	1	0	2	0	1	0
MOREHEAD STATE	11	2-3	0-1	1-2	3-1-4	1	1	2	1	2	5
at Central Michigan	2	0-1	0-0	0-0	0-1-1	0	0	0	0	0	1
vs. Illinois				Did	not play (Inju	ry)					
vs. Oklahoma				Did	not play (Inju	ry)					
vs. South Florida				Did	not play (Inju	ry)					
NORTHERN KENTUCKY				Dic	l not play (Inju	ry)					
at Louisville				Dic	l not play (Inju	ry)					
MIDDLE TENNESSEE STATE				Did	not play (Inju	ry)					
BELMONT				Did	not play (Inju	ry)					
at Duke				Did	not play (Inju	ry)					
TENNESSEE STATE				Did	not play (Inju	ry)					
at Alabama				Did	not play (Inju	ry)					
OLE MISS				Did	not play (Inju	у)					
AUBURN				Did	not play (Inju	y)					
at South Carolina	Did not play (Injury)										
FLORIDA	5	0-3	0-1	0-0	1-1-2	1	0	0	0	1	0
at LSU	4	0-0	0-0	0-0	0-1-1	2	0	2	0	1	0
at Missouri*	15	0-1	0-1	0-0	1-1-1	4	1	0	0	2	0
TENNESSEE*	13	3-6	0-0	1-3	5-4-9	3	0	1	1	0	7
GEORGIA*	20	0-3	0-1	2-2	1-2-3	4	1	1	0	1	2
at Vanderbilt*	17	2-4	0-0	0-0	2-5-7	3	1	1	0	1	4
MISSISSIPPI STATE*	27	2-6	0-0	1-2	4-9-13	3	1	1	0	2	5
at Tennessee*	21	0-3	0-0	0-0	1-2-3	2	2	1	1	0	0
TEXAS A&M*	14	1-6	0-1	0-1	1-2-3	1	1	1	0	1	2
at Ole Miss	3	1-4	1-2	0-0	1-0-1	0	0	1	0	0	3
at Arkansas	3	0-0	0-0	0-0	0-1-0	1	0	0	0	0	0
SOUTH CAROLINA*	10	0-1	0-0	1-2	2-1-3	2	0	1	1	1	1
vs. Vanderbilt*	16	0-2	0-0	0-0	1-4-5	3	1	2	0	1	0
vs. Mississippi State*	14	0-1	0-0	0-0	0-5-5	3	1	0	1	1	0



Bria Goss • 5-10 • Guard • Senior

INDIANAPOLIS, IND. (BEN DAVIS)

2014-15 (Senior)

13

•

.

- Has started in 116 of 131 career games, including 30 straight.
 Ranks eighth on UK's career list for games played.

Averaging 8.7 points overall and upped her average to 10.1 points per game in SEC play.
Returned to action vs. Florida (1/15/15) after missing six games due to a broken left thumb sustained in shoot around before UK's game with Belmont on Dec. 14.

• Has netted double figures in eight of the 14 games since her return, including a season-high tying 16 in double overtime win over No. 13 Mississippi State (2/12/15) ... Is 48-of-53 (.906) from the free-throw line in the last 14 games.

• Became the 29th Wildcat to score 1,000 career points vs. Florida in the SEC Tournament last season and now ranks 17th on UK's all-time scoring list with 1,277 career points ... Needs 62 more to move up to No. 16 with Belitta Croley (1,339, 1984-88).

• Ranks fifth on UK's career list for free throws made (386) and is second in FT percentage (.825). Has hit 30 consecutive free throws (over eight games) which is the longest streak in school history.

- Has taken 19 charges this season, second on the team behind Jennifer O'Neill (23).
- Scored 16 points at Missouri (1/15/15) in 29 minutes, the most since returning from her thumb injury.
- Grabbed a career-high tying nine rebounds at Ole Miss (2/24/15).

Went on a service trip to Ethiopia over the summer with UK Athletics and was named to the Allstate WBCA Good Works Team and the SEC Community Service Team because of her stellar good works efforts.

Is set to graduate in May with a degree in communications.

- . Led the SEC and ranked seventh nationally in free throw percentage (.901) last season.
- Her free throw percentage of 90.1 set a new school mark for free throw percentage in a single season in 2013-14.
- Coach Mitchell'says, "Bria is the epitome of what we want a Kentucky basketball player to be. She is of highest character,
- she has the greatest work ethic, she cares about people, cares about this program, cares about Kentucky and winning.

One of seven high school All-Americans on the squad.

					into by c		anonot	•				
Opponent	Min	FG-A	3PT-A	FT-A	O-D-T	PF	А	то	BS	ST	PTS	
APPALACHIAN STATE*	21	2-5	0-1	2-2	1-1-2	3	5	3	1	3	6	
BAYLOR*	19	1-6	1-2	2-4	1-5-6	3	1	1	0	1	5	
MOREHEAD STATE*	18	2-8	1-3	2-3	2-3-5	1	7	2	1	2	7	
at Central Michigan*	28	1-3	0-2	4-5	0-4-4	2	2	4	0	2	6	
vs. Illinois*	18	2-5	0-0	0-0	1-0-1	4	3	2	0	0	4	
vs. Oklahoma*	33	1-6	0-3	6-12	2-2-4	2	1	3	0	2	8	
vs. South Florida*	30	3-7	1-2	3-4	3-2-5	2	0	1	1	0	10	
NORTHERN KENTUCKY*	28	4-5	1-2	7-10	2-2-4	1	0	0	0	2	16	
at Louisville*	35	5-6	1-2	0-0	1-0-1	3	2	2	1	1	11	
MIDDLE TENNESSEE STATE*	27	3-7	1-2	2-2	1-1-2	2	1	3	0	1	9	
BELMONT*	3	0-0	0-0	0-0	0-0-0	1	0	0	0	0	0	
at Duke				Did	not play (Inju	ury)						
TENNESSEE STATE				Did	not play (Inju	ury)						
at Alabama	Did not play (Injury)											
OLE MISS		Did not play (Injury)										
AUBURN	Did not play (Injury)											
at South Carolina				Did	not play (Inju	ıry)						
FLORIDA*	23	1-3	0-2	0-0	2-0-2	2	0	3	0	2	2	
at LSU*	23	2-8	1-4	7-7	3-2-5	4	0	1	1	4	12	
at Missouri*	29	6-13	1-5	3-3	0-3-3	1	1	1	1	3	16	
TENNESSEE*	33	3-7	0-2	1-2	4-2-6	2	0	0	0	1	7	
GEORGIA*	30	4-7	2-3	0-1	3-2-5	3	4	0	1	0	10	
at Vanderbilt*	31	2-6	1-3	8-8	1-4-5	2	0	5	0	1	13	
MISSISSIPPI STATE*	38	4-9	1-2	7-10	1-0-1	3	1	1	0	2	16	
at Tennessee*	32	4-8	2-4	0-0	1-2-3	2	1	0	0	0	10	
TEXAS A&M*	31	1-4	0-1	8-8	0-1-1	4	1	0	0	0	10	
at Ole Miss*	30	3-9	0-2	2-2	4-5-9	2	0	1	0	1	8	
at Arkansas*	34	5-9	1-4	0-0	2-4-6	0	0	1	0	4	11	
SOUTH CAROLINA*	37	2-10	0-4	2-2	0-2-2	3	2	1	0	2	6	
vs. Vanderbilt*	36	3-9	0-3	2-2	0-5-5	2	1	2	0	1	8	
vs. Mississippi State.	35	0-3	0-2	8-8	2-5-7	2	2	4	0	1	8	
* Started game												

tarted game

						B	ria Gos	s' Ca	reer St	ats						
Year	GP-GS	MIN	FG-FGA	PCT	3FG-FGA	PCT	FT-FTA	PCT	OFF-DEF	TOT-AVG	PF-FO	Α	TO	BLK	ST	PTS-AVG
2011-12	2 35-35	928-26.5	126-339	.372	34-103	.330	98-134	.731	64-77	141-4.0	75-1	52	62	2	50	384-11.0
2012-13	36-22	883-24.5	102-265	.385	28-100	.280	86-102	.843	54-51	105-2.9	65-0	44	55	4	57	318-8.8
2013-14	35-34	949-27.1	99-250	.396	32-90	.356	127-141	.901	50-93	143-4.1	72-2	46	39	10	39	357-10.2
2014-15	5 25-25	701-28.0	64-163	.393	15-60	.250	75-91	.824	37-57	94-3.8	57-1	32	41	7	36	218-8.7
TOTAL	131-116	3461-26.4	391-1017	.384	109-353	.309	386-468	.825	205-278	483-3.7	269-4	174	197	23	182	1277-9.7

2014-15 Season Highs

6, three times, last vs. Mississippi State 2/12/15 6 at Missouri 1/25/15
6 at Missouri 1/25/15
13 at Missouri 1/25/15
8, three times, last vs. Mississippi State 3/6/15
12 vs. Oklahoma 11/28/14
2, twice, last at Tennessee 1/29/15
5 at Missouri 1/25/15
4, twice, last at Ole Miss 2/23/15
5 vs. Mississippi State 3/6/15
9 at Ole Miss 2/23/15
7 vs. Morehead State 11/19/14
1, three times, last vs. Louisville 12/7/14
4, twice, last at Arkansas 2/26/15
38 vs. Mississippi State 2/12/15

Career Highs

23 vs. Grambling State 12/29/13
8 at Georgia 1/18/12
17, twice, last at Georgia 1/18/12
12 vs. Grambling State 12/29/13
12, four times, last vs. Oklahoma 11/28/14
3, seven times, last vs. Lipscomb 11/21/13
7 vs. Miami (Ohio) 11/28/12
5, four times, last vs. Grambling State 12/29/13
6 vs. Wright State 3/22/14
9, two times, last at Ole Miss 2/23/15
7 vs. Morehead State 11/19/14
2 vs. Baylor 12/6/13
6 vs. Arkansas-Pine Bluff 12/11/11
49 vs. Baylor 12/6/13

E	xtras	7	
Scored 10+ Points Scored 15+ Points Scored 20+ Points Made 3+ 3FG 5+ Rebounds 3+ Assists 3+ Steals Led UK in Scoring Led UK in Assists Led UK in Steals	13-14 19 8 3 1 16 0 6 8 1 0	14-15 11 - - 8 5 2 - 4 1	Career 69 21 4 6 44 24 23 15 15 15 19

2014-15 Honors

Allstate WCBA Good Works Team 2014-15 SEC Community Service Team





LINNAE HARPER • 5-8 • GUARD • SOPHOMORE

CHICAGO, ILL. (WHITNEY YOUNG HS)



2014-15 (Sophomore)

- Named to the SEC All-Defensive Team.
- Has played in all 31 games with 17 starts, with her first career nod coming at Duke (12/21).
- Loves to rebound and has a knack for crashing the boards ... Leads the team and ranks eighth in the SEC in rebounding, averaging 6.9 per game ... Has grabbed at least seven rebounds in five of the last six games.
- Team's third-leading scorer (11.3 ppg) ... Double-figure points in four of the last seven, including
- 18 vs. Vanderbilt (3/5/15) in the second round of the SEC Tournament.
- Four of her six double-doubles were in SEC play.
- Leads the team and ranks ninth in the SEC in steals with 59, 18 more than any other player. Swiped a career-high six steals, the most by a UK player since Janee Thompson had seven vs. Tennessee State (12/28/14).
- Is the only player in the SEC to rank in the top 10 in rebounding and steals.

Scored a season and career-high tying 22 points in win at Vanderbilt (2/8/15) ... Marked her second-career 20+ point scoring game ... Marked the first time this season she led UK in scoring in a game.

Had fourth career and season double-double at LSU (1/18/15) with 16 points and a career-high 15 rebounds ... Most rebounds by a Wildcat under 5-foot-8 since Bebe Croley also had 15 vs. Tennessee State on Jan. 30, 1988.

• Scored 12 points and grabbed a career-high 14 rebounds vs. Ole Miss (1/4/15) ... A career-high eight of her 14 boards were offensive ... Also played a career-high 36 minutes in the win.

Averaged 9.3 points per game in the Paradise Jam.

Set new career highs in field goals made (10), field goals attempted (21), points (22), minutes played (28) and rebounds (12) against Oklahoma.

- Charted her second career double-double vs. the Sooners (22/12) ... Also grabbed one vs. Morehead on Nov 19.
- Named to the 2014 SEC All-Freshman Team by the league's coaches.
- One of seven high school All-Americans on the squad.
- Rated as the No. 5 recruit in the country as a senior, which makes her the highest-ranked recruit in UK Hoops history.
- High school teammates with Janee Thompson at powerhouse Whitney Young HS. ٠

Harper's 2014-15 Game-by-Game Statistics

APPALACHIAN STATE 21 8-16 1.3 0.0 2-5-7 0 4 4 2 0 11 BAYLOR 19 4-10 1-2 2-4 1-5-6 0 0 0 0 0 11 MOREHEAD STATE 25 6-12 0-1 1-4 5-5-10 3 1 1 0 1 13 at Central Michigan 22 5-11 0-1 5-1-6 1 0 3 0 5 10 s.llinois 27 0-5 0-1 2-2 0-2-2 4 1 3 0 3 4 2 5 0 4 22 vs. South Florida 17 1-6 0-0 1-2 2-1-3 1 1 2 0 0 3 3 1 1 0 1 13 1 2 0 0 13 3 1 1 0 1 13 1 0			Haipt			anno ay	ounio o	turio tre				
BAYLOR 19 4-10 1-2 2-4 1-5-6 0 0 0 0 0 11 MOREHEAD STATE 25 6-12 0-1 1-4 5-5-10 3 1 1 0 1 13 at Central Michigan 22 5-11 0-1 0-1 5-1-6 1 0 3 0 5 10 vs. Oklahoma 28 10-21 1.3 1.4 7-5-12 4 2 5 0 4 22 vs. South Florida 17 1-6 0-0 1-2 2-1-3 1 1 2 0 0 3 NORTHERN KENTUCKY 24 5-10 0-0 3-7 3-0-3 2 4 1 0 1 13 at Lousiville 17 5-9 1-1 1-3 0-45-8 3 2 0 0 0 12 at Lousiville 17 5-9 1-1 1-3 <	Opponent	Min	FG-A	3PT-A	FT-A	O-D-T	PF	Α	то	BS	ST	PTS
MOREHEAD STATE 25 6-12 0-1 1-4 5-5-10 3 1 1 0 1 13 at Central Michigan 22 5-11 0-1 0-1 5-1-6 1 0 3 0 5 10 vs. Illinois 27 0-5 0-1 2-2 0-2-2 4 1 3 0 3 4 vs. Okthoma 28 10-21 1-3 1-4 7-5-12 4 2 5 0 4 22 vs. South Florida 17 1-6 0-0 1-2 2-1-3 1 1 2 0 0 3 at Louisville 17 5-9 1-1 1-3 0-8-8 3 2 2 0 1 12 4 BELMONT 30 6-14 0-1 0-0 3-2-5 4 2 1 0 2 2 MIDDLE TENNESSEE STATE 19 2-11 0-0 0-0 3-2-5 4 2 1 0 2 2 2 1	APPALACHIAN STATE	21	8-16	1-3	0-0	2-5-7	0	4	4	2	0	17
at Central Michigan 22 5-11 0-1 5-1-6 1 0 3 0 5 10 vs. Oklahoma 28 10-21 1.3 1.4 7-5-12 4 2 5 0 4 22 vs. Oklahoma 28 10-21 1.3 1.4 7-5-12 4 2 5 0 4 22 vs. South Florida 17 1-6 0-0 1-2 2-1-3 1 1 2 0 0 3 4 vs. South Florida 17 5-9 1-1 1-3 0-8-8 3 2 2 0 1 12 MIDDLE TENNESSEE STATE 19 2-11 0-0 0-0 3-5-8 1 0 4 1 2 4 BELMONT 30 6-14 0-1 0-0 5-2-7 3 2 0 0 0 2 2 2 1 0 2 2 2 1 0 2 2 2 1 0 1 4 7 <	BAYLOR	19	4-10	1-2	2-4	1-5-6	0	0	0	0	0	11
Normany 2 0-5 0-1 2-2 0-2 4 1 3 0 3 4 vs. Sllinois 28 10-21 1-3 1-4 7-5-12 4 2 5 0 4 22 vs. South Florida 17 1-6 0-0 3-7 3-0-3 2 4 1 0 1 13 at Louisville 17 5-9 1-1 1-3 0-8-8 3 2 2 0 1 12 MDDLE TENNESSEE STATE 19 2-11 0-0 0-0 3-2-5 4 2 0 0 0 12 2 at Louisville 17 5-18 0-0 0-0 3-2-5 4 2 1 0 2 2 2 1 14 7 0 14 14 7 0 14 14 1 4 7 0 14 14 1 1 1 4 17 14 13 1-4-5 3 0 4 11 4 1 <td>MOREHEAD STATE</td> <td>25</td> <td>6-12</td> <td>0-1</td> <td>1-4</td> <td>5-5-10</td> <td>3</td> <td>1</td> <td>1</td> <td>0</td> <td>1</td> <td>13</td>	MOREHEAD STATE	25	6-12	0-1	1-4	5-5-10	3	1	1	0	1	13
vs. Oklahoma 28 10-21 1-3 1-4 7-5-12 4 2 5 0 4 22 vs. South Florida 17 1-6 0-0 1-2 2-1-3 1 1 2 0 0 3 NORTHERN KENTUCKY 24 5-10 0-0 3-7 3-0-3 2 4 1 0 1 13 at Louisville 17 5-9 1-1 1-3 0-8-8 3 2 2 0 1 12 MIDDLE TENNESSEE STATE 19 2-11 0-0 0-3-5-8 1 0 4 1 2 4 BELMONT 30 6-14 0-1 0-0 3-2-5 4 2 1 0 2 2 1 0 2 2 1 14 4 7 7 3 2 0 0 0 12 14 14 17 1 1 3 1 4 17 1 1 1 1 1 1 1 1 1	at Central Michigan	22	5-11	0-1	0-1	5-1-6	1	0	3	0	5	10
vs. South Florida 17 1-6 0-0 1-2 2-1-3 1 1 2 0 0 3 NORTHERN KENTUCKY 24 5-10 0-0 3-7 3-0-3 2 4 1 0 1 13 at Louisville 17 5-9 1-1 1-3 0-8-8 3 2 2 0 1 12 MIDDLE TENNESSEE STATE 19 2-11 0-0 0-0 3-5-8 1 0 4 1 2 4 BELMONT 30 6-14 0-1 0-0 5-2-7 3 2 0 0 0 12 at Abama* 25 1-8 0-0 0-0 3-2-5 4 2 1 0 2 2 2 1 14 7 0 2 2 2 2 2 1 14 1 4 7 0 14 1 14 1 1 1 1 1 1 1 1 1 1 1 1 1 <	vs. Illinois	27	0-5	0-1	2-2	0-2-2	4	1	3	0	3	4
NORTHERN KENTUCKY 24 5-10 0-0 3-7 3-0-3 2 4 1 0 1 13 at Louisville 17 5-9 1-1 1-3 0-8-8 3 2 2 0 1 12 MIDDLE TENNESSEE STATE 19 2-11 0-0 0-0 3-5-8 1 0 4 1 2 4 BELMONT 30 6-14 0-1 0-0 5-2-7 3 2 0 0 0 12 at Duke* 25 1-8 0-0 0-0 3-2-5 4 2 1 0 2 2 2 2 1 1 4 17 3 1.45 3 0 4 1 4 7 0 2 2 2 2 2 2 2 3 1 0 15 3 1 15 0 4 12 AUBUN* 31 7-15 0-1	vs. Oklahoma	28	10-21	1-3	1-4	7-5-12	4	2	5	0	4	22
at Louisville 17 5-9 1-1 1-3 0-8-8 3 2 2 0 1 12 MIDDLE TENNESSEE STATE 19 2-11 0-0 0-0 3-5-8 1 0 4 1 2 4 BELMONT 30 6-14 0-1 0-0 5-2-7 3 2 0 0 0 12 at Duke* 25 1-8 0-0 0-0 3-2-5 4 2 1 0 2 2 TENNESSEE STATE* 33 5-12 0-1 7-12 6-2-8 3 6 4 0 4 1 4 7 Alabama* 24 3-9 0-1 1-3 1-4-5 3 0 4 12 4 12 AUBURN* 31 7-15 0-1 1-3 1-4-5 1 2 3 1 0 15 at South Carolina* 21 3-10 1-2 2-2 2-2-4 4 0 2 0 1 15 TENNES	vs. South Florida	17	1-6	0-0	1-2	2-1-3	1	1	2	0	0	3
MIDDLE TENNESSEE STATE 19 2-11 0-0 0-0 3-5-8 1 0 4 1 2 4 BELMONT 30 6-14 0-1 0-0 5-2-7 3 2 0 0 0 12 at Duke* 25 1-8 0-0 0-0 3-2-5 4 2 1 0 2 2 TENNESSEE STATE* 33 5-12 0-1 7-12 6-2-8 3 6 4 0 4 17 at Alabama* 24 3-9 0-1 1-3 1-4-5 3 0 4 1 4 7 OLE MISS* 36 6-16 0-0 0-4 8-6-14 3 1 5 0 4 12 AUBURN* 31 7-15 0-1 1-3 1-4-5 1 2 3 1 0 16 at South Carolina* 21 3-10 1-2 2-2 2-7-9 0 0 3 1 6 14 15 14 12 2 <td>NORTHERN KENTUCKY</td> <td>24</td> <td>5-10</td> <td>0-0</td> <td>3-7</td> <td>3-0-3</td> <td>2</td> <td>4</td> <td>1</td> <td>0</td> <td>1</td> <td>13</td>	NORTHERN KENTUCKY	24	5-10	0-0	3-7	3-0-3	2	4	1	0	1	13
BELMONT 30 6-14 0-1 0-0 5-2-7 3 2 0 0 0 12 at Duke* 25 1-8 0-0 0-0 3-2-5 4 2 1 0 2 2 TENNESSEE STATE* 33 5-12 0-1 7-12 6-2-8 3 6 4 0 4 17 at Alabama* 24 3-9 0-1 1-3 14-5 3 0 4 1 4 7 OLE MISS* 36 6-16 0-0 0-4 8-6-14 3 1 5 0 4 12 AUBURN* 31 7-15 0-1 1-3 1-4-5 1 2 3 1 0 15 at South Carolina* 21 3-10 1-2 2-2 2-2-79 0 0 3 1 6 14 15 TENNESDE* 31 6-16 0-0 2-4-77 7<	at Louisville	17	5-9	1-1	1-3	0-8-8	3	2	2	0	1	12
Albuke* 25 1.8 0.0 0.0 3.2.5 4 2 1 0 2 2 TENNESSEE STATE* 33 5-12 0.1 7-12 6-2.8 3 6 4 0 4 1 4 7 at Alabama* 24 3-9 0.1 1.3 1.4-5 3 0 4 1 4 7 OLE MISS* 36 6-16 0-0 0.4 8-6-14 3 1 5 0 4 12 AUBURN* 31 7-15 0.1 1-3 1.4-5 1 2 3 1 0 15 at South Carolina* 21 3-10 1-2 2-2 2-2 2-24 4 0 2 0 2 9 9 FLORIDA* 32 7-15 0.4 0-2 2-7-9 0 0 3 1 6 14 at LSU* 31 6-16 0-0 4-4 7-8-15 2 2 8 0 3 1 16 <td>MIDDLE TENNESSEE STATE</td> <td>19</td> <td>2-11</td> <td>0-0</td> <td>0-0</td> <td>3-5-8</td> <td>1</td> <td>0</td> <td>4</td> <td>1</td> <td>2</td> <td>4</td>	MIDDLE TENNESSEE STATE	19	2-11	0-0	0-0	3-5-8	1	0	4	1	2	4
TENNESSEE STATE* 33 5-12 0-1 7-12 6-2.8 3 6 4 0 4 17 at Alabama* 24 3-9 0-1 1-3 1-4-5 3 0 4 1 4 7 OLE MISS* 36 6-16 0-0 0-4 8-6-14 3 1 5 0 4 12 AUBURN* 31 7-15 0-1 1-3 1-4-5 1 2 3 1 0 15 at South Carolina* 21 3-10 1-2 2-2 2-24 4 0 2 0 2 9 FLORIDA* 32 7-15 0-4 0-2 2-7-9 0 0 3 1 6 14 at LSU* 31 6-16 0-0 4-4 7-8-15 2 8 0 2 16 at Missoun* 25 6-14 0-0 3-8 4-7-11 3 0 0 0 4 15 GEORGIA* 33 5-18 0-3	BELMONT	30	6-14	0-1	0-0	5-2-7	3	2	0	0	0	12
at Alabama* 24 3-9 0-1 1-3 1-4-5 3 0 4 1 4 7 OLE MISS* 36 6-16 0-0 0-4 8-6-14 3 1 5 0 4 12 AUBURN* 31 7-15 0-1 1-3 1-4-5 1 2 3 1 0 15 at South Carolina* 21 3-10 1-2 2-2 2-24 4 0 2 0 2 9 FLORIDA* 32 7-15 0-4 0-2 2-7.9 0 0 3 1 6 14 at LSU* 31 6-16 0-0 4-4 7-8-15 2 2 8 0 2 16 at Missouri* 25 6-14 0-0 3-8 4-7-11 3 0 0 0 4 15 GEORGIA* 33 5-18 0-3 1-1 3-5-8 1 1 6 0 2 11 at Vanderbilt* 26 9-17 <td>at Duke*</td> <td>25</td> <td>1-8</td> <td>0-0</td> <td>0-0</td> <td>3-2-5</td> <td>4</td> <td>2</td> <td>1</td> <td>0</td> <td>2</td> <td>2</td>	at Duke*	25	1-8	0-0	0-0	3-2-5	4	2	1	0	2	2
OLE MISS* 36 6-16 0-0 0-4 8-6-14 3 1 5 0 4 12 AUBURN* 31 7-15 0-1 1-3 1-4-5 1 2 3 1 0 15 at South Carolina* 21 3-10 1-2 2-2 2-24 4 0 2 0 2 9 FLORIDA* 32 7-15 0-4 0-2 2-7.9 0 0 3 1 6 14 at LSU* 31 6-16 0-0 4-4 7-8-15 2 2 8 0 2 16 at Missouri* 25 6-14 0-0 3-8 4-7-11 3 0 0 0 4 15 GEORGIA* 33 5-18 0-3 1-1 3-5-8 1 1 6 0 2 11 22 0 1 22 0 1 22 0 1 <td>TENNESSEE STATE*</td> <td>33</td> <td>5-12</td> <td>0-1</td> <td>7-12</td> <td>6-2-8</td> <td>3</td> <td>6</td> <td>4</td> <td>0</td> <td>4</td> <td>17</td>	TENNESSEE STATE*	33	5-12	0-1	7-12	6-2-8	3	6	4	0	4	17
AUBURN* 31 7-15 0-1 1-3 1-4-5 1 2 3 1 0 15 at South Carolina* 21 3-10 1-2 2-2 2-24 4 0 2 0 2 9 FLORIDA* 32 7-15 0-4 0-2 2-7-9 0 0 3 1 6 144 at LSU* 31 6-16 0-0 4-4 7-8-15 2 2 8 0 2 16 at Missouri* 25 6-14 0-0 3-8 4-7-11 3 0 0 0 4 15 TENNESSEE* 21 3-11 1-4 2-2 0-1-1 2 2 0 1 9 GEORGIA* 33 5-18 0-3 1-1 3-5-8 1 1 6 0 2 11 at Vanderbilt* 26 9-17 0-0 4-5 4-1-5 2 3 2 0 1 22 11 3 0 10 10 <td< td=""><td>at Alabama*</td><td>24</td><td>3-9</td><td>0-1</td><td>1-3</td><td>1-4-5</td><td>3</td><td>0</td><td>4</td><td>1</td><td>4</td><td>7</td></td<>	at Alabama*	24	3-9	0-1	1-3	1-4-5	3	0	4	1	4	7
at South Carolina* 21 3-10 1-2 2-2 2-24 4 0 2 0 2 9 FLORIDA* 32 7-15 0-4 0-2 2-7-9 0 0 3 1 6 14 at LSU* 31 6-16 0-0 4-4 7-8-15 2 2 8 0 2 16 at Missouri* 25 6-14 0-0 3-8 4-7-11 3 0 0 0 4 15 TENNESSEE* 21 3-11 1-4 2-2 0-1-1 2 2 0 1 9 GEORGIA* 33 5-18 0-3 1-1 3-5-8 1 1 6 0 2 11 at Vanderbilt* 26 9-17 0-0 4-5 4-1-5 2 3 2 0 1 22 MISSISSIPPI STATE* 34 4-17 0-2 0-0 1-5-6 3 3 4 1 1 8 at Tennessee* 31 4-13	OLE MISS*	36	6-16	0-0	0-4	8-6-14	3	1	5	0	4	12
FLORIDA* 32 7-15 0-4 0-2 2-7-9 0 0 3 1 6 14 at LSU* 31 6-16 0-0 4-4 7-8-15 2 2 8 0 2 16 at Missouri* 25 6-14 0-0 3-8 4-7-11 3 0 0 0 4 15 TENNESSEE* 21 3-11 1-4 2-2 0-1-1 2 2 0 1 9 GEORGIA* 33 5-18 0-3 1-1 3-5-8 1 1 6 0 2 11 at Vanderbilt* 26 9-17 0-0 4-5 4-1-5 2 3 2 0 1 22 MISSISIPI STATE* 34 4-17 0-2 0-0 1-5-6 3 3 4 1 1 8 at Tennessee* 31 4-13 0-1 2-2 1-5-6 1 1 3 0 10 10 TEXAS A&M** 29 5-15 <t< td=""><td>AUBURN*</td><td>31</td><td>7-15</td><td>0-1</td><td>1-3</td><td>1-4-5</td><td>1</td><td>2</td><td>3</td><td>1</td><td>0</td><td>15</td></t<>	AUBURN*	31	7-15	0-1	1-3	1-4-5	1	2	3	1	0	15
at LSU* 31 6-16 0-0 4-4 7-8-15 2 2 8 0 2 16 at Missouri* 25 6-14 0-0 3-8 4-7-11 3 0 0 0 4 155 TENNESSEE* 21 3-11 1-4 2-2 0-1-1 2 2 2 0 1 9 GEORGIA* 33 5-18 0-3 1-1 3-5-8 1 1 6 0 2 11 at Vanderbilt* 26 9-17 0-0 4-5 4-1.5 2 3 2 0 1 22 MISSISDIPI STATE* 34 4-17 0-2 0-0 1-5-6 3 3 4 1 1 8 at Tennessee* 31 4-13 0-1 2-2 1-5-6 1 1 3 0 0 10 10 TEXAS A&M* 29 5-15 0-2 3-4 2-5-7 2 2 0 2 16 at Arkansa* 25 <	at South Carolina*	21	3-10	1-2	2-2	2-2-4	4	0	2	0	2	9
at Missouri* 25 6-14 0-0 3-8 4-7-11 3 0 0 0 4 15 TENNESSEE* 21 3-11 1-4 2-2 0-1-1 2 2 0 1 9 GEORGIA* 33 5-18 0-3 1-1 3-5-8 1 1 6 0 2 11 at Vanderbilt* 26 9-17 0-0 4-5 4-1-5 2 3 2 0 1 22 MISSISSIPPI STATE* 34 4-17 0-2 0-0 1-5-6 3 3 4 1 1 8 at Tennessee* 31 4-13 0-1 2-2 1-5-6 1 1 3 0 0 10 TEXAS A&M* 29 5-15 0-2 3-4 2-5-7 2 2 0 2 13 at Che Miss* 38 6-18 2-4 2-5-7 1 1 3 0 1 8 SOUTH CAROLINA 23 3-10 0-1 1-2-5-	FLORIDA*	32	7-15	0-4	0-2	2-7-9	0	0	3	1	6	14
TENNESSEE* 21 3-11 1-4 2-2 0-1-1 2 2 0 1 9 GEORGIA* 33 5-18 0-3 1-1 3-5-8 1 1 6 0 2 11 at Vanderbilt* 26 9-17 0-0 4-5 4-1-5 2 3 2 0 1 22 MISSISSIPPI STATE* 34 4-17 0-2 0-0 1-5-6 3 3 4 1 1 8 at Tennessee* 31 4-13 0-1 2-2 1-5-6 1 1 3 0 0 10 TEXAS A&M* 29 5-15 0-2 3-4 2-5-7 2 2 0 2 13 at Ole Miss* 38 6-18 2-4 2-7.10 2 0 2 16 at Arkansa* 25 4-8 0-1 0-1 2-5.77 1 1 3 0 1 8 SOUTH CAROLINA 23 3-10 0-1 1-2 2-6-8 1	at LSU*	31	6-16	0-0	4-4	7-8-15	2	2	8	0	2	16
GEORGIA* 33 5-18 0-3 1-1 3-5-8 1 1 6 0 2 11 at Vanderbilt* 26 9-17 0-0 4-5 4-1-5 2 3 2 0 1 22 MISSISSIPPI STATE* 34 4-17 0-2 0-0 1-5-6 3 3 4 1 1 8 at Tennessee* 31 4-13 0-1 2-2 1-5-6 1 1 3 0 0 10 TEXAS A&M* 29 5-15 0-2 3-4 2-5-7 2 2 0 2 13 at Ole Miss* 38 6-18 2-4 2-4 3-7-10 2 0 2 16 at Arkansa* 25 4-8 0-1 0-1 2-5-7 1 1 3 0 1 8 SOUTH CAROLINA 23 3-10 0-1 1-2 2-6-8 1 0 0	at Missouri*	25	6-14	0-0	3-8	4-7-11	3	0	0	0	4	15
at Vanderbilt* 26 9-17 0-0 4-5 4-15 2 3 2 0 1 22 MISSISSIPPI STATE* 34 4-17 0-2 0-0 1-5-6 3 3 4 1 1 8 at Tennessee* 31 4-13 0-1 2-2 1-5-6 1 1 3 0 0 10 TEXAS A&M* 29 5-15 0-2 3-4 2-5-7 2 2 0 2 13 at Ole Miss* 38 6-18 2-4 2-4 3-7-10 2 0 2 0 2 16 at Arkansas* 25 4-8 0-1 0-1 2-5-7 1 1 3 0 1 8 SOUTH CAROLINA 23 3-10 0-1 1-2 2-6-8 1 0 0 0 1 7 vs. Vanderbilt 26 9-15 0-0 0-1 4-3-7 1 2 3 0 1 18 vs. Mississipipi State. 12	TENNESSEE*	21	3-11	1-4	2-2	0-1-1	2	2	2	0	1	9
MISSISSIPPI STATE* 34 4-17 0-2 0-0 1-5-6 3 3 4 1 1 8 at Tennessee* 31 4-13 0-1 2-2 1-5-6 1 1 3 0 0 10 TEXAS A&M* 29 5-15 0-2 3-4 2-5-7 2 2 0 2 13 at Ole Miss* 38 6-18 2-4 2-4 3-7-10 2 0 2 0 2 16 at Arkansas* 25 4-8 0-1 0-1 2-5-7 1 1 3 0 1 8 SOUTH CAROLINA 23 3-10 0-1 1-2 2-6-8 1 0 0 0 1 7 vs. Vanderbilt 26 9-15 0-0 0-1 4-3-7 1 2 3 0 1 18 vs. Mississipipi State. 12 0-1 0-0 0-0 0-0 3 0 1 0	GEORGIA*	33	5-18	0-3	1-1	3-5-8	1	1	6	0	2	11
at Tennessee* 31 4-13 0-1 2-2 1-5-6 1 1 3 0 0 10 TEXAS A&M* 29 5-15 0-2 3-4 2-5-7 2 2 0 2 13 at Ole Miss* 38 6-18 2-4 2-4 3-7-10 2 0 2 0 2 16 at Arkansas* 25 4-8 0-1 0-1 2-5-7 1 1 3 0 1 8 SOUTH CAROLINA 23 3-10 0-1 1-2 2-6-8 1 0 0 0 1 7 vs. Vanderbilt 26 9-15 0-0 0-1 4-3-7 1 2 3 0 1 18 vs. Mississipipi State. 12 0-1 0-0 0-0-0 4 0 3 0 1 0	at Vanderbilt*	26	9-17	0-0	4-5	4-1-5	2	3	2	0	1	22
TEXAS A&M* 29 5-15 0-2 3-4 2-5-7 2 2 2 0 2 13 at Ole Miss* 38 6-18 2-4 2-4 3-7-10 2 0 2 0 2 16 at Arkansas* 25 4-8 0-1 0-1 2-5-7 1 1 3 0 1 8 SOUTH CAROLINA 23 3-10 0-1 1-2 2-6-8 1 0 0 0 1 7 vs. Vanderbilt 26 9-15 0-0 0-1 4-3-7 1 2 3 0 1 18 vs. Mississippi State. 12 0-1 0-0 0-0-0 4 0 3 0 1 0	MISSISSIPPI STATE*	34	4-17	0-2	0-0	1-5-6	3	3	4	1	1	8
at Ole Miss* 38 6-18 2-4 2-7-10 2 0 2 0 2 16 at Arkansas* 25 4-8 0-1 0-1 2-5-7 1 1 3 0 1 8 SOUTH CAROLINA 23 3-10 0-1 1-2 2-6-8 1 0 0 0 1 7 vs. Vanderbilt 26 9-15 0-0 0-1 4-3-7 1 2 3 0 1 18 vs. Mississippi State. 12 0-1 0-0 0-0-0 4 0 3 0 1 0	at Tennessee*	31	4-13	0-1	2-2	1-5-6	1	1	3	0	0	10
at Arkansas* 25 4-8 0-1 0-1 2-5-7 1 1 3 0 1 8 SOUTH CAROLINA 23 3-10 0-1 1-2 2-6-8 1 0 0 0 1 7 vs. Vanderbilt 26 9-15 0-0 0-1 4-3-7 1 2 3 0 1 18 vs. Mississippi State. 12 0-1 0-0 0-0-0 4 0 3 0 1 0	TEXAS A&M*	29	5-15	0-2	3-4	2-5-7	2	2	2	0	2	13
SOUTH CAROLINA 23 3-10 0-1 1-2 2-6-8 1 0 0 1 7 vs. Vanderbilt 26 9-15 0-0 0-1 4-3-7 1 2 3 0 1 18 vs. Vanderbilt 12 0-1 0-0 0-0 0-0-0 4 0 3 0 1 0	at Ole Miss*	38	6-18	2-4	2-4	3-7-10	2	0	2	0	2	16
vs. Vanderbilt 26 9-15 0-0 0-1 4-3-7 1 2 3 0 1 18 vs. Mississippi State. 12 0-1 0-0 0-0 0-0-0 4 0 3 0 1 0	at Arkansas*	25	4-8	0-1	0-1	2-5-7	1	1	3	0	1	8
vs. Mississippi State. 12 0-1 0-0 0-0 0-0-0 4 0 3 0 1 0	SOUTH CAROLINA	23	3-10	0-1	1-2	2-6-8	1	0	0	0	1	7
	vs. Vanderbilt	26	9-15	0-0	0-1	4-3-7	1	2	3	0	1	18
	vs. Mississippi State.	12	0-1	0-0	0-0	0-0-0	4	0	3	0	1	0
* Started game	* Started game											

FGM: 10 vs. Oklahoma 11/28/14 FGA: 21 vs. Oklahoma 11/28/14 FTM: 7 vs. Tennessee State 12/28/14 FTA: 12 vs. Tennessee State 12/28/14 3FGM: 2 at Ole Miss 2/23/15 4 vs. Florida 1/15/15 3FGA:

O-Rebounds:	8 vs. Ole Miss 1/4/15
D-Rebounds:	8, two times, last vs. LSU 1/18/15
Total Rebounds:	16 vs. LSU 1/18/15
Assists:	6 vs. Tennessee State 12/28/14
Blocks:	1, three times, last vs. Mississippi State 2/12/15
Steals:	6 vs. Florida 1/15/15
Minutes:	38 vs. Ole Miss 2/23/15

Career Highs

Points:	22, twice, last at Vanderbilt 2/8/15
FGM:	10 vs. Oklahoma 11/28/14
FGA:	21 vs. Oklahoma 11/28/14
FTM:	7 vs. Tennessee State 12/28/14
FTA:	12 vs. Tennessee State 12/28/14
3FGM:	2, twice, last vs. Ole Miss 2/23/15
3FGA:	4 vs. Florida 1/15/15
O-Rebounds:	8 vs. Ole Miss 1/4/15
D-Rebounds:	8 vs. Louisville 12/7/14
Total Rebounds:	16 vs. LSU 1/18/15
Assists:	6 vs. Tennessee State 12/28/14
Blocks:	1, four times, last vs. Mississippi State 2/12/15
Steals:	6 vs. Florida 1/15/15
Minutes:	38 vs. Ole Miss 2/23/15

E	xtra	S	
Scored 10+ Points Scored 15+ Points Double-figure rebounds Double-doubles Made 3+ 3FG 5+ Rebounds 3+ Assists 2+ Steals Led UK in Scoring Led UK in Assists Led UK in Steals	13-14 14 3 n/a n/a n/a 2 7 1 n/a 2	14-15 18 2 6 6 1 20 5 11 2 3 7	Career 32 11 2 6 6 1 28 7 7 18 3 9

2014-15 Honors

SEC All-Defensive Team



Linnae Harper's Career Stats															
GP-GS	MIN	FG-FGA	PCT	3FG-FGA	PCT	FT-FTA	PCT	OFF-DEF	TOT-AVG	PF-FO	Α	TO	BLK	ST	PTS-AVG
35-0	498-14.2	105-224	.469	6-25	.240	27-48	.563	45-52	97-2.8	52-0	27	37	2	25	243-6.9
31-17	811-26.2	148-383	.386	8-40	.200	45-89	.506	89-124	213-6.9	65-0	45	83	5	59	349-11.3
66-17	1309-19.8	253-607	.417	14-65	.215	72-137	.526	134-176	310-4.7	117-0	72	120	7	84	592-9.0
3	35-0 31-17	35-0498-14.231-17811-26.2		35-0 498-14.2 105-224 .469 31-17 811-26.2 148-383 .386	FP-GS MIN FG-FGA PCT 3FG-FGA 35-0 498-14.2 105-224 .469 6-25 31-17 811-26.2 148-383 .386 8-40	FG-GS MIN FG-FGA PCT 3FG-FGA PCT 35-0 498-14.2 105-224 .469 6-25 .240 31-17 811-26.2 148-383 .386 8-40 .200	FP-GS MIN FG-FGA PCT 3FG-FGA PCT FT-FTA 35-0 498-14.2 105-224 .469 6-25 .240 27-48 31-17 811-26.2 148-383 .386 8-40 .200 45-89	P-GS MIN FG-FGA PCT 3FG-FGA PCT FT-FTA PCT 35-0 498-14.2 105-224 .469 6-25 .240 27-48 .563 31-17 811-26.2 148-383 .386 8-40 .200 45-89 .506	P-GS MIN FG-FGA PCT 3FG-FGA PCT FT-FTA PCT OFF-DEF 35-0 498-14.2 105-224 .469 6-25 .240 27-48 .563 45-52 31-17 811-26.2 148-383 .386 8-40 .200 45-89 .506 89-124	P-GS MIN FG-FGA PCT 3FG-FGA PCT FT-FTA PCT OFF-DEF TOT-AVG 35-0 498-14.2 105-224 .469 6-25 .240 27-48 .563 45-52 97-2.8 31-17 811-26.2 148-383 .386 8-40 .200 45-89 .506 89-124 213-6.9	BP-GS MIN FG-FGA PCT 3FG-FGA PCT FT-FTA PCT OFF-DEF TOT-AVG PF-FO 35-0 498-14.2 105-224 .469 6-25 .240 27-48 .563 45-52 97-2.8 52-0 31-17 811-26.2 148-383 .386 8-40 .200 45-89 .506 89-124 213-6.9 65-0	FP-GS MIN FG-FGA PCT 3FG-FGA PCT FT-FTA PCT OFF-DEF TOT-AVG PF-FO A 35-0 498-14.2 105-224 .469 6-25 .240 27-48 .563 45-52 97-2.8 52-0 27 31-17 811-26.2 148-383 .386 8-40 .200 45-89 .506 89-124 213-6.9 65-0 45	BP-GS MIN FG-FGA PCT 3FG-FGA PCT FT-FTA PCT OFF-DEF TOT-AVG PF-FO A TO 35-0 498-14.2 105-224 .469 6-25 .240 27-48 .563 45-52 97-2.8 52-0 27 37 31-17 811-26.2 148-383 .386 8-40 .200 45-89 .506 89-124 213-6.9 65-0 45 83	P-GS MIN FG-FGA PCT 3FG-FGA PCT FT-FTA PCT OFF-DEF TOT-AVG PF-FO A TO BLK 35-0 498-14.2 105-224 .469 6-25 .240 27-48 .563 45-52 97-2.8 52-0 27 37 2 31-17 811-26.2 148-383 .386 8-40 .200 45-89 .506 89-124 213-6.9 65-0 45 83 5	P-GS MIN FG-FGA PCT 3FG-FGA PCT FT-FTA PCT OFF-DEF TOT-AVG PF-FO A TO BLK ST 35-0 498-14.2 105-224 .469 6-25 .240 27-48 .563 45-52 97-2.8 52-0 27 37 2 25 31-17 811-26.2 148-383 .386 8-40 .200 45-89 .506 89-124 213-6.9 65-0 45 83 5 59

2014-15 Season Highs

22, twice, last at Vanderbilt 2/8/15

Points:



Jaycee Coe • 5-11 • Guard • Freshman

GAINESBORD, TENN. (JACKSON CO.)

2014-15 Season Highs

Points:	7 vs. Florida 1/15/15
FGM:	3 vs. Florida 1/15/15
FGA:	8 vs. Florida 1/15/15
FTM:	-
FTA:	-
3FGM:	1, two times, last vs. Florida 1/15/15
3FGA:	4, two times, last vs. Florida 1/15/15
O-Rebounds:	1 vs. Florida 1/15/15
D-Rebounds:	3 vs. Tennessee State 12/28/14
Total Rebounds:	3 vs. Tennessee State 12/28/14
Assists:	2 vs. Tennessee State 12/28/14
Blocks:	1, twice, last vs. Georgia 2/1/15
Steals:	1 vs. Illinois 11/27/14
Minutes:	14, two times, last vs. Florida 1/15/15



2014-15 (Freshman) Has seen action in 15 games this season.

- Drew first career charge at Missouri (1/25/15).
- Posted a career-high seven points against Florida (1/15/15), including nailing her second career . 3-pointer.
- Scored first career points on a 3-point FG in the first half against Morehead State (11/19/14). Collected first career rebounds (3) against Tennessee St. (12/28/14) in a career high 14 minutes.
- Saw first-career SEC playing time vs. Auburn (1/8/15). Had a slight setback in October when she was involved in a car crash with teammate Ivana
- Jakubcova ... Both players suffered concussions and missed Big Blue Madness.
 Saw first-career playing time in the second half against Appalachian State (11/14/14).
 Played a career-high 11 minutes at Duke (12/21/14).

Comes from a family of athletes as her mom played basketball and Eastern Kentucky and father

played at Samford and Tennessee Tech.

Rated the 25th-best shooting guard in the country by ESPN.com Two-time Class A Tennessee Miss Basketball ... Compiled over 2,300 points in her career at Jackson County High School.

• •						Same St							
Opponent APPALACHIAN STATE	Min	FG-A	3PT-A	FT-A	0-D-T	PF	A	то	BS	ST	PTS		
	3	0-0	0-0	0-0	0-0-0	0	0	0	0	0	0		
BAYLOR					lot Play (Coa								
MOREHEAD STATE	3	1-3	1-3	0-0	0-0-0	0	0	0	0	0	3		
at Central Michigan Did Not Play (Coach's Decision)													
vs. Illinois	0	0-0	0-0	0-0	0-0-0	0	0	0	0	1	0		
vs. Oklahoma													
vs. South Florida	Did Not Play (Coach's Decision)												
NORTHERN KENTUCKY													
at Louisville					lot Play (Coa								
MIDDLE TENNESSEE STATE					lot Play (Coa	ch's Decision	'						
BELMONT	8	0-2	0-2	0-0	0-0-0	1	0	0	0	0	0		
at Duke	11	0-4	0-4	0-0	0-0-0	1	1	1	1	0	0		
TENNESSEE STATE	14	0-3	0-3	0-0	0-3-3	0	2	0	0	0	0		
at Alabama				Did N	lot Play (Coa	ch's Decisio	n)						
OLE MISS				Did N	lot Play (Coa	ch's Decisio	n)						
AUBURN	1	0-0	0-0	0-0	0-0-0	0	0	0	0	0	0		
at South Carolina				Did N	lot Play (Coa	ch's Decisio	n)						
FLORIDA	14	3-8	1-4	0-0	1-0-1	0	0	1	0	0	7		
at LSU	2	0-1	0-1	0-0	0-0-0	1	0	1	0	0	0		
at Missouri	4	0-1	0-1	0-0	0-0-0	0	1	0	0	0	0		
TENNESSEE				Did N	lot Play (Coa	ch's Decisio	n)						
GEORGIA	4	0-3	0-2	0-0	0-0-0	0	0	0	1	0	0		
at Vanderbilt	5	0-0	0-0	0-0	0-0-0	0	0	0	0	0	0		
MISSISSIPPI STATE	1	0-0	0-0	0-0	0-0-0	1	0	0	0	0	0		
at Tennessee				Did N	lot Play (Coa	ch's Decisio	n)						
TEXAS A&M				Did N	lot Play (Coa	ch's Decisio	n)						
at Ole Miss	6	0-1	0-1	0-0	0-1-1	1	0	0	0	0	0		
at Arkansas				Did N	lot Play (Coa	ch's Decisio	n)						
SOUTH CAROLINA	0+	0-0	0-0	0-0	0-0-0	0	0	0	0	0	0		
vs. Vanderbillt				Did N	lot Play (Coa	ch's Decisio	n)						
vs. Mississippi State				Did N	lot Play (Coa	ch's Decisio	n)						

Career Highs

Points:	7 vs. Florida 1/15/15
FGM:	3 vs. Florida 1/15/15
FGA:	8 vs. Florida 1/15/15
FTM:	-
FTA:	-
3FGM:	1, two times, last vs. Florida 1/15/15
3FGA:	4, two times, last vs. Florida 1/15/15
O-Rebounds:	1 vs. Florida 1/15/15
D-Rebounds:	3 vs. Tennessee State 12/28/14
Total Rebounds:	3 vs. Tennessee State 12/28/14
Assists:	2 vs. Tennessee State 12/28/14
Blocks:	1, twice, last vs. Georgia 2/1/15
Steals:	1 vs. Illinois 11/27/14
Minutes:	14, two times, last vs. Florida 1/15/15

	Extras												
Scored 10+ Points Scored 15+ Points Scored 20+ Points Made 3+ 3FG Double-figure Rebounds 5+ Assists 3+ Steals Led UK in Scoring Led UK in Scoring	14-15 - - - - - - - - -	Career - - - - - - -											
	- - -	- - -											



	Jaycee Coe's Career Stats															
Year	GP-GS	MIN	FG-FGA	PCT	3FG-FGA	PCT	FT-FTA	PCT	OFF-DEF	TOT-AVG	PF-FO	Α	TO	BLK	ST	PTS-AVG
2014-1	5 15-0	77-5.1	4-26	.154	2-21	.095	0-0	.000	1-4	5-0.3	5-0	4	3	2	1	10-0.7
TOTAL	15-0	77-5.1	4-26	.154	2-21	.095	0-0	.000	1-4	5-0.3	5-0	4	3	2	1	10-0.7



Yea

201 201

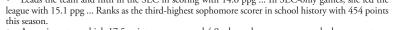
TO

Makayla Epps • 5-10 • Guard • Sophomore

LEBANON, KY, (MARION COUNTY HS)

2014-15 (Sophomore)

- Named First-Team All-SEC. Has played in all 31 games with 19 straight starting assignments.
- Leads the team and fifth in the SEC in scoring with 14.6 ppg ... In SEC-only games, she led the



- Averaging a team-high 17.5 points per game and 4.9 rebounds per game vs. ranked opponents. One of 30 point guards on the Nancy Lieberman Award watch list.
- Since becoming the starting point guard vs. Florida on Jan. 15, has averaged a team-high 16.9 points to go along with 4.7 rebounds and 2.9 assists per game.
- Has a +1.42 assist/turnover ratio (90 assists to 63 turnovers).
- Leads the team with 90 assists ... Dished out a season-high six vs. Middle Tennessee (12/12/14) and Auburn (1/8/15).
- Has attempted a team-high 150 free throws and is shooting .693 percent (104-of-150) from the charity stripe.

Has 29 career games in double-digit points, including 24 this season and 15 of the last 19. Scored a career-high 42 points, including 15 of UK's 18 overtime points in win over Mississippi State (2/12/15) ... First player to score 40+ points in an SEC game since Jen O'Neill's 43 vs. Baylor last year ... Set career highs in points (42) FGM (18), FGA (30) and minutes (44).

Scored 31 points in UK's rematch with the Bulldogs in the SEC Tournament quarterfinals, for a total of 73 points in the

two games ... Now owns two of the SEC's top three scoring performances of the season.
Scored 23 points, including 20 in the second half against No. 6 Tennessee (1/29/15), her fourth 20-point game of the season ... Her three 3-pointers were a career high ... Added a career-high four steals and four assists.

- Averaged a Paradise Jam-high 20.3 points per game in three Jame to uname the NVP of the 2014 Paradise Jam's Reef Division.

• Scored a career-high 29 points vs. Oklahoma (11/28/14), including nine in the overtime period ... Also charted new career bests in field goals made (9), attempted (14), minutes (41), free throws made (11), and rebounds (10).

Came off the bench for 12 points vs. No. 8/9 Baylor (11/17/14), hitting 7-of-8 free throws and grabbing a then career-high eight rebounds.

- Charted 46 assists with just 18 turnovers last season.
- One of seven high school All-Americans on the squad.
- Was the first Lady Knight to be named a McDonald's All-American.

Daughter of former Wildcat Anthony Epps, who was the starting PG for the 1996 National Championship team.

Named the 2013 Kentucky Gatorade Player of the Year.

Epps' 2014-15 Game-by-Game Statistics

		- 44					anono	•			
Opponent	Min	FG-A	3PT-A	FT-A	O-D-T	PF	А	то	BS	ST	PTS
APPALACHIAN STATE	24	6-11	2-6	2-3	3-1-4	3	3	3	0	3	16
BAYLOR	28	2-5	1-1	7-8	1-7-8	2	2	1	0	1	12
MOREHEAD STATE	23	4-9	1-3	0-0	1-3-4	0	4	2	0	0	9
at Central Michigan	30	6-12	0-2	0-1	1-3-4	0	4	2	0	2	12
vs. Illinois	32	7-11	0-0	6-9	1-4-5	2	2	0	0	2	20
vs. Oklahoma	41	9-14	0-1	11-15	3-7-10	3	4	2	1	3	29
vs. South Florida	29	3-8	0-0	6-13	1-1-2	3	2	1	0	0	12
NORTHERN KENTUCKY	32	4-11	1-2	2-4	0-0-6	0	1	0	0	0	11
at Louisville	30	4-11	0-0	2-3	1-3-4	0	2	2	0	2	10
MIDDLE TENNESSEE STATE	32	6-6	0-0	0-2	2-3-5	0	6	3	0	0	12
BELMONT	30	2-8	1-3	2-2	1-2-3	1	2	1	0	0	7
at Duke	31	3-9	0-1	2-3	4-1-5	2	2	2	0	3	8
TENNESSEE STATE*	34	5-14	0-4	6-8	2-1-3	2	2	1	1	1	16
at Alabama*	32	5-11	0-1	4-7	4-3-7	3	3	0	0	3	14
OLE MISS*	35	3-17	0-3	6-6	3-3-6	0	0	1	0	0	12
AUBURN*	25	4-9	1-3	3-4	1-3-4	1	6	1	0	1	12
at South Carolina*	35	2-8	1-4	0-0	0-2-2	0	5	2	0	2	5
FLORIDA*	32	6-10	0-2	8-8	1-4-5	0	4	2	0	3	20
at LSU*	36	4-13	1-4	1-2	0-4-4	0	5	4	0	0	10
at Missouri*	37	7-18	1-5	3-4	3-7-10	1	2	1	0	1	18
TENNESSEE*	35	8-19	3-3	4-7	1-1-2	2	4	2	0	4	23
GEORGIA*	25	5-10	1-4	5-6	1-5-6	2	1	5	0	0	16
at Vanderbilt*	37	8-14	1-1	1-1	0-1-1	0	2	5	1	0	18
MISSISSIPPI STATE*	44	18-30	2-3	4-6	1-5-6	4	5	4	1	1	42
at Tennessee*	33	6-14	1-1	0-0	1-3-4	1	1	2	0	3	13
TEXAS A&M*	35	7-19	2-4	3-4	4-5-9	0	0	4	0	0	19
at Ole Miss*	28	0-5	0-3	1-2	1-2-3	1	5	3	0	1	1
at Arkansas*	35	2-7	0-1	0-0	1-2-3	0	4	0	0	0	4
SOUTH CAROLINA*	36	3-9	0-1	8-11	1-2-3	0	0	1	0	1	14
vs. Vanderbilt*	28	3-6	0-0	2-4	0-5-5	0	5	1	0	0	8
vs. Mississippi State*	38	12-21	2-5	5-7	0-5-5	1	2	5	0	1	31
* Started game							-				51

						Mak	ayla E	pps'	Career	Stats						
ear	GP-GS	MIN	FG-FGA	PCT	3FG-FGA	PCT	FT-FTA	PCT	OFF-DEF	TOT-AVG	PF-FO	Α	то	BLK	ST	PTS-AVG
013-14	1 34-1	391-11.5	56-116	.483	12-41	.293	31-46	.674	10-37	47-1.4	32-0	46	21	0	11	155-4.6
014-15	5 31-19	1000-32.3	164-369	.444	22-71	.310	104-150	.693	44-104	148-4.8	32-0	90	63	4	38	454-14.6
OTAL	65-20	1391-21.4	220-485	.454	34-112	.304	135-196	.689	54-141	195-3.0	64-0	136	84	4	49	609-9.4

2014-15 Season Highs

Points:	42 vs. Mississippi State 2/12/15
FGM:	18 vs. Mississippi State 2/12/15
FGA:	30 vs. Mississippi State 2/12/15
FTM:	11 vs. Oklahoma 11/28/14
FTA:	15 vs. Oklahoma 11/28/14
3FGM:	3 vs. Tennessee 1/29/15
3FGA:	5 at Missouri 1/25/15
O-Rebounds:	4, twice, last vs. Texas A&M 2/19/15
D-Rebounds:	7, three times, last at Missouri 1/25/15
Total Rebounds:	10, two times, last at Missouri 1/25/15
Assists:	6, twice, vs. Auburn 1/8/15
Blocks:	1, three times, last vs. Mississippi State 2/12/15
Steals:	4 vs. Tennessee 1/29/15
Minutes:	44 vs. Mississippi State 2/12/15

Career Highs

Points:	42 vs. Mississippi State 2/12/15
FGM:	18 vs. Mississippi State 2/12/15
FGA:	30 vs. Mississippi State 2/12/15
FTM:	11 vs. Oklahoma 11/28/14
FTA:	15 vs. Oklahoma 11/28/14
3FGM:	3 vs. Tennessee 1/29/15
3FGA:	5 at Missouri 1/25/15
O-Rebounds:	4, three times, last vs. Texas A&M 2/19/15
D-Rebounds:	7, three times, last at Missouri 1/25/15
Total Rebounds:	10, two times, last at Missouri 1/25/15
Assists:	7 vs. Wright State 3/22/14
Blocks:	1, twice, last vs. Tennessee State 12/28/14
Steals:	4 vs. Tennessee 1/29/15
Minutes:	44 vs. Mississippi State 2/12/15

E	xtras		
Scored 10+ Points Scored 15+ Points Double-Doubles Made 3+ 3FG 5+ Assists 4+ Rebounds 3+ Steals Led UK in Scoring Led UK in Assists Led UK in Steals	13-14 5 1 n/a n/a 3 4 1 1 3 1	14-15 24 11 6 2 1 4 17 6 8 8 15 5	Career 29 12 6 2 1 7 21 7 9 18 6

2014-15 Honors

Paradise Jam Tournament MVP Paradise Jam All-Tournament Team Nancy Lieberman Award Watch List SportsCenter Star of the Night (2/12/15) SportsCenter Top-10 Plays, No. 10 (2/12/15) SEC Co-Player of the Week (2/16/15) First Team All-SEC





(ENTUCK

Alexis Jennings • 6-2• Forward/Center • Freshman

MADISON, ALA. (SPARKMAN HS)

2014-15 (Freshman)

- Named to the SEC All-Freshman Team.
- Averaging 7.7 points per game and 3.8 rebounds per game in 17.4 minutes per game.
- In SEC play, upped her average to 8.4 ppg (sixth on the team) to go along with 4.6 rpg, while shooting .464 (51-of-110) from the field and .750 (27-of-36) from the free-throw line.
- Has hit 10 3-pointers (fifth on the team).
- Has scored in double figures 13 times this season, and has at least one point in 27 of 31 games. Has hit 24 of her last 31 free throw attempts.
- Started in three SEC games, her first against Auburn (1/8/15). Blocked a career-high three shots vs. South Carolina (3/1/15).
- Earned SEC Freshman of the Week honors for the second time this season after scoring a career-

high 27 points vs. Tennessee State ... Also had career highs in minutes (29), field goals made (8), 3-pointers (3) and rebounds (8) ... The 27 points marked the second-highest single-game output by

a UK player this season (Epps, 29, vs. Oklahoma).

Collected her first career double-double at LSU (1/18/15) with 13 points and 11 rebounds, including a career-high seven offensive boards.

• Had back-to-back 20-point games after scoring 27 vs. Tennessee State and 21 vs. Alabama ... First UK freshman to accomplish that feat since A'dia Mathies in 2010.

Named SEC Freshman of the Week on Dec. 15 after setting career highs in points, rebounds, blocks, and recording her first back-to-back double-figure games.

Scored a then career-high 17 points at Duke (12/21/14), for her third-straight double-figure scoring game.

Finished with 2,594 career points for Sparkman HS, who retired her jersey in April of 2014.

Mother, Tracy McCall, was a four-year starter at the University of North Alabama and was inducted in the UNA Hall of Fame in 2003 ... Father, Bennie Jennings, played football at UNA from 1985-90 and was inducted into the Hall of Fame in 2009.

Named Gatorade Alabama Player of the Year and 6A Player of the Year after averaging 22.5 points, 10.5 rebounds, 3.9 blocks, 3.2 steals per game and shooting 81 percent from the free throw line during the Senators' run to the state championship game last season.

Jennings's 2014-15 Game-by-Game Statistics

Opponent	Min	FG-A	3PT-A	FT-A	O-D-T	PF	Α	то	BS	ST	PTS
APPALACHIAN STATE	14	2-3	0-0	6-8	1-3-4	4	1	3	0	1	10
BAYLOR	4	0-0	0-0	0-0	0-0-0	0	0	1	0	1	0
MOREHEAD STATE	15	3-9	0-1	0-0	1-0-1	0	0	0	0	0	6
at Central Michigan	9	1-3	1-1	2-2	1-1-2	4	0	1	0	0	2
vs. Illinois	6	0-2	0-0	0-0	1-1-2	0	0	1	0	0	0
vs. Oklahoma	12	0-2	0-1	3-4	0-1-1	4	0	4	1	0	3
vs. South Florida	9	0-0	0-0	0-0	2-1-3	1	0	1	1	0	0
NORTHERN KENTUCKY	18	0-3	0-1	1-4	0-4-4	2	0	1	0	0	1
at Louisville	3	0-0	0-0	0-0	0-0-0	1	0	1	0	0	0
MIDDLE TENNESSEE STATE	18	3-6	1-1	4-4	3-4-7	1	0	2	2	0	11
BELMONT	14	3-7	0-2	4-4	2-3-5	2	0	0	1	0	10
at Duke	24	7-13	0-3	3-4	1-2-3	4	0	1	1	1	17
TENNESSEE STATE	29	8-15	3-4	8-12	5-3-8	1	0	0	1	1	27
at Alabama	26	9-14	0-0	3-6	4-1-5	3	0	1	1	2	21
OLE MISS	17	4-6	0-1	1-1	0-2-2	5	0	2	0	1	9
AUBURN*	26	5-9	0-1	1-2	1-0-1	2	0	0	0	1	12
at South Carolina*	29	4-15	0-3	2-2	0-4-4	4	1	1	2	0	10
FLORIDA*	19	2-4	0-1	0-0	0-3-3	3	1	1	0	0	4
at LSU	30	4-9	0-1	5-6	7-4-11	1	0	1	2	2	13
at Missouri	22	3-7	2-5	2-2	2-4-6	2	1	2	0	1	10
TENNESSEE	22	5-8	2-3	0-0	2-5-7	4	0	3	0	1	12
GEORGIA	14	3-8	0-2	4-4	3-1-4	4	0	2	1	0	10
at Vanderbilt	15	2-2	0-0	0-0	2-1-3	4	0	0	0	2	4
MISSISSIPPI STATE	14	1-2	0-1	0-0	2-1-3	2	1	1	0	0	2
at Tennessee	26	1-5	0-1	3-4	1-4-5	4	0	2	1	1	5
TEXAS A&M	11	2-4	0-1	0-0	1-1-2	2	0	2	0	0	4
at Ole Miss	24	3-6	2-3	2-5	2-6-8	4	1	1	1	0	10
at Arkansas	21	2-6	0-1	3-4	0-4-4	3	0	1	1	0	7
SOUTH CAROLINA	13	1-5	0-1	0-0	2-3-5	4	1	1	3	0	2
vs. Vanderbilt	14	2-4	0-2	5-7	0-0-0	2	0	0	1	1	9
vs. Mississippi State	23	2-4	0-0	1-2	0-4-4	2	0	1	1	2	5

	Alexis Jenning's Career Stats															
Year	GP-GS	MIN	FG-FGA	PCT	3FG-FGA	PCT	FT-FTA	PCT	OFF-DEF	TOT-AVG	PF-FO	Α	то	BLK	ST	PTS-AVG
2014-15	31-3	539-17.4	82-181	.453	11-41	.268	64-87	.736	47-71	118-3.8	77-1	7	39	21	18	239-7.7
TOTAL	31-3	539-17.4	82-181	.453	11-41	.268	64-87	.736	47-71	118-3.8	77-1	7	39	21	18	239-7.7

2014-15 Season Highs

Points:	27 vs. Tennessee State 12/28/14
FGM:	9 at Alabama 1/2/15
FGA:	15 vs. Tennessee State 12/28/14
FTM:	8 vs. Tennessee State 12/28/14
FTA:	12 vs. Tennessee State 12/28/14
3FGM:	3 vs. Tennessee State 12/28/14
3FGA:	4 vs. Tennessee State 12/28/14
O-Rebounds:	7 vs. LSU 1/18/15
D-Rebounds:	6, at Ole Miss 2/24/15
Total Rebounds:	11 vs. LSU 1/18/15
Assists:	1 vs. Appalachian State 11/14/14
Blocks:	3 vs. South Carolina 3/1/15
Steals:	2, two times, last vs. LSU 1/18/15
Minutes:	30 vs. LSU 1/18/15

Career Highs

Points:	27 vs. Tennessee State 12/28/14
FGM:	9 at Alabama 1/2/15
FGA:	15 vs. Tennessee State 12/28/14
FTM:	8 vs. Tennessee State 12/28/14
FTA:	12 vs. Tennessee State 12/28/14
3FGM:	3 vs. Tennessee State 12/28/14
3FGA:	4 vs. Tennessee State 12/28/14
O-Rebounds:	7 vs. LSU 1/18/15
D-Rebounds:	6, at Ole Miss 2/24/15
Total Rebounds:	11 vs. LSU 1/18/15
Assists:	1 vs. Appalachian State 11/14/14
Blocks:	3 vs. South Carolina 3/1/15
Steals:	2, two times, last vs. LSU 1/18/15
Minutes:	30 vs. LSU 1/18/15

E	xtra	15	
Scored 10+ Points Scored 15+ Points Scored 20+ Points Made 3+ 3FG Double-figure Rebounds 5+ Assists 3+ Steals Led UK in Scoring Led UK in Steals Led UK in Steals	14-15 13 2 1 1 n/a n/a 2 n/a	Career 13 2 1 1 - - 2 -	

2014-15 Honors

SEC Freshman of the Week (12/15/14) SEC Freshman of the Week (12/29/14) SEC All-Freshman Team





Alyssa Rice • 6-3 • Center • Freshman

REYNOLDSBURG, OHIO (REYNOLDSBURG HS)



•

2014-15 (Freshman)

- Has played in all 31 games with 10 starting assignments. Averaging 2.6 points per game, while grabbing 2.6 boards per game. Averaged 2.9 ppg and 2.1 rpg in SEC play.

- Tallied a career-high nine points at Vanderbilt (2/8/15), while also grabbing two rebounds and recording a career-high three blocks.
- Scored a then career-high seven points vs. Georgia (2/1/15), going 2-of-2 from the floor and
- 3-of-4 from the free throw line ... Also had four rebounds, an assist and a steal in the game. • Earned her first career start vs. Middle Tennessee State (12/12/14) and swatted away a career-high
- two blocks in 19 minutes.
- · Has scored at least one point in every game but five this season (at Duke, vs. Ole Miss, at Tennessee , vs. Texas A&M and vs. Mississippi State).
- Grabbed a career-high eight rebounds vs. Oklahoma (11/28/14).
- Led UK with two steals in just 18 minutes of action in the win over No. 8/9 Baylor (11/17/14) in Rupp Arena.
- . One of seven high school Áll-Americans on the team.
- Ranked the No. 3 post player in the country and 20th overall player according to ESPN.com.
- Holds the scoring (1433) and rebounding all-time record (904) at Reynoldsburg High School ... Led the Raiders to a 96-11
- record during her four seasons. Averaged 19.1 points per game as a senior.
- Named Associated Press first-team All-Ohio and The Columbus Dispatch All-Metro team player of the year after averaging 19.1 points per game as a senior

ale 2014 dE Come hu Come Ctatistics

		Rice	e's 2014	-15 Ga	me-by-G	iame St	atistics	5			
Opponent	Min	FG-A	3PT-A	FT-A	O-D-T	PF	Α	то	BS	ST	PTS
APPALACHIAN STATE	21	2-5	0-0	1-2	2-1-3	3	0	1	0	0	5
BAYLOR	18	1-3	0-0	0-0	1-0-1	3	0	1	0	2	2
MOREHEAD STATE	16	1-2	0-2	1-2	2-0-2	3	1	1	1	1	3
at Central Michigan	10	1-3	0-0	0-0	1-1-2	2	0	1	0	0	4
vs. Illinois	6	1-3	0-0	0-0	1-1-2	2	0	3	1	0	2
vs. Oklahoma	21	0-4	0-0	2-2	1-7-8	5	0	2	1	0	2
vs. South Florida	19	1-5	0-0	1-2	2-3-5	3	1	2	1	0	3
NORTHERN KENTUCKY	13	0-1	0-0	3-4	1-2-3	5	1	1	0	0	3
at Louisville	15	0-3	0-0	0-0	2-1-3	4	0	1	0	1	4
MIDDLE TENNESSEE STATE*	19	1-3	0-0	1-2	2-3-5	1	0	2	2	1	3
BELMONT*	21	1-3	0-0	2-2	0-2-2	1	0	2	1	0	4
at Duke*	16	0-4	0-0	0-2	3-0-3	2	0	2	0	0	0
TENNESSEE STATE	11	1-1	0-0	3-6	1-2-3	2	0	1	1	0	5
at Alabama	6	0-0	0-0	1-2	0-1-1	4	1	1	0	0	1
OLE MISS	12	0-2	0-0	0-0	2-3-5	2	0	0	0	0	0
AUBURN	12	3-4	0-0	0-0	0-1-1	4	0	1	0	0	6
at South Carolina	14	1-2	0-0	2-2	1-3-4	4	0	1	0	0	4
FLORIDA	17	2-2	0-0	1-2	0-1-1	3	0	0	0	0	5
at LSU*	16	1-3	0-0	2-2	1-0-1	4	0	1	0	1	4
at Missouri*	17	1-3	0-0	0-0	2-2-4	4	1	1	0	0	2
TENNESSEE	11	0-1	0-0	0-0	0-1-1	2	0	1	2	0	0
GEORGIA*	21	2-2	0-0	3-4	3-1-4	3	1	3	1	0	7
at Vanderbilt*	17	3-5	0-0	3-4	2-0-2	5	1	0	3	0	9
MISSISSIPPI STATE*	21	1-4	0-0	0-2	1-2-3	4	0	1	1	0	2
at Tennessee*	11	0-3	0-0	0-0	1-2-3	4	0	1	1	0	0
TEXAS A&M*	10	0-1	0-0	0-1	0-0-0	0	1	1	1	1	0
at Ole Miss	6	0-1	0-0	1-2	0-0-0	1	0	0	0	0	1
at Arkansas	12	1-1	0-0	1-1	0-3-3	2	0	0	2	1	3
SOUTH CAROLINA	8	1-1	0-0	0-0	0-0-0	2	0	1	0	0	2
vs. Vanderbilt	15	1-5	0-0	0-0	1-3-4	3	0	1	1	0	2
vs. Mississippi State	12	0-0	0-0-	0-0	0-2-2	0	0	0	0	0	0
* Started name											

* Started game

2014-15 Season Highs

9 at Vanderbilt 2/8/15
3, twice, last vs. Vanderbilt 2/8/15
5 twice, last vs. Vanderbilt 2/8/15
3, four times, twice, last vs. Vanderbilt 2/8/15
6 vs. Tennessee State 12/28/14
-
2 vs. Morehead State 11/19/14
3, twice, last vs. Georgia 2/1/15
7 vs. Oklahoma 11/28/14
8 vs. Oklahoma 11/28/14
1, six times, last vs. Vanderbilt 2/8/15
3 vs. Vanderbilt 2/8/15
2 vs.Baylor 11/17/14
21, four times, last vs. Mississippi State 2/12/15

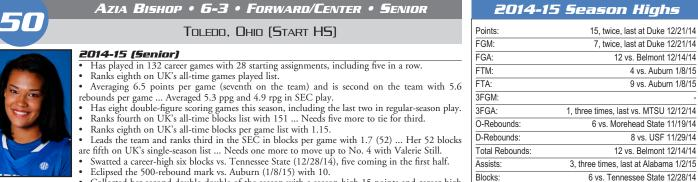
Career Highs

Points:	9 at Vanderbilt 2/8/15
FGM:	3, twice, last vs. Vanderbilt 2/8/15
FGA:	5 twice, last vs. Vanderbilt 2/8/15
FTM:	3, four times, twice, last vs. Vanderbilt 2/8/15
FTA:	6 vs. Tennessee State 12/28/14
3FGM:	-
3FGA:	2 vs. Morehead State 11/19/14
O-Rebounds:	3, twice, last vs. Georgia 2/1/15
D-Rebounds:	7 vs. Oklahoma 11/28/14
Total Rebounds:	8 vs. Oklahoma 11/28/14
Assists:	1, six times, last vs. Vanderbilt 2/8/15
Blocks:	3 vs. Vanderbilt 2/8/15
Steals:	2 vs.Baylor 11/17/14
Minutes:	21, four times, last vs. Mississippi State 2/12/15

E	xtra	15
Scored 10+ Points Scored 15+ Points Scored 20+ Points Made 3+ 3FG Double-figure Rebounds 5+ Assists 3+ Steals Led UK in Scoring Led UK in Blocks Led UK in Steals	14-15	Career - - - - - - - - - - - - - - - - - -
Leu UK III Steals		I



						Aly	ssa Ri	ce's l	Career §	Stats						
Year	GP-GS	MIN	FG-FGA	PCT	3FG-FGA	PCT	FT-FTA	PCT	OFF-DEF	TOT-AVG	PF-FO	Α	TO	BLK	ST	PTS-AVG
2014-1	5 31-10	444-14.3	27-80	.338	0-0	.000	28-46	.609	33-48	81-2.6	93-3	7	34	20	8	82-2.6
TOTAL	. 31-10	444-14.3	27-80	.338	0-0	.000	28-46	.609	33-48	81-2.6	93-3	7	34	20	8	82-2.6



Eclipsed the 500-rebound mark vs. Auburn (1/8/15) with 10.
 Collected her second double-double of the season with a season-high 15 points and career-high tying 12 rebounds vs. Belmont (12/14/14) ... Also had a team-high four blocks and three steals.

Recorded her first double-double of the season and fourth of her career against Morehead State (11/19/14), finishing the game with 11 points and 11 rebounds.
 Screen Angelein State (11/16/16) in the sense game and enced 16 gainst while the caller and an enced in the sense of the

• Started vs. Appalachian State (11/14/14) in the season opener and scored 14 points while also collecting nine rebounds in the win.

• Has five career double-doubles, two this season.

• Averaged 5.3 points, 5.3 rebounds and 1.2 blocks per game ... Led the team with 41 blocks last season.

• Majoring in social work and is on track to graduate in May ... Is inspired to help children by her six-year-old brother who is autistic.

		Bisho	p′ s 201	4-15 G	iame-by-	Game S	Statistic	s			
Opponent	Min	FG-A	3PT-A	FT-A	O-D-T	PF	А	то	BS	ST	PTS
APPALACHIAN STATE*	19	6-10	0-1	2-4	5-4-9	5	0	2	2	1	14
BAYLOR*	22	3-6	0-0	0-0	2-1-3	2	2	4	4	0	6
MOREHEAD STATE*	21	5-9	0-1	2-2	6-5-11	1	0	1	0	2	11
at Central Michigan*	24	3-5	0-0	00	4-7-1	4	0	1	3	0	6
vs. Illinois*	27	6-7	0-0	1-6	4-3-7	2	0	2	1	1	13
vs. Oklahoma*	24	2-5	0-0	0-1	1-3-4	2	0	2	1	1	4
vs. South Florida*	15	0-2	0-0	1-2	2-8-10	4	0	0	2	1	4
NORTHERN KENTUCKY*	21	4-6	0-0	1-8	5-1-6	2	3	3	0	2	9
at Louisville*	10	1-1	0-0	0-0	0-1-1	5	0	2	0	0	2
MIDDLE TENNESSEE STATE	17	2-3	0-0	0-1	1-3-4	2	0	2	1	0	4
BELMONT	29	7-12	0-0	1-2	5-7-12	1	0	3	4	3	15
at Duke	27	7-9	0-0	1-2	4-1-5	3	1	2	1	2	15
TENNESSEE STATE*	19	3-5	0-0	0-1	1-3-4	5	3	3	6	2	6
at Alabama*	27	2-3	0-0	1-2	1-3-4	4	3	4	0	2	5
OLE MISS*	24	0-2	0-0	1-3	2-3-5	2	1	0	0	1	1
AUBURN*	28	2-7	0-0	4-9	4-3-10	3	1	0	5	4	8
at South Carolina*	18	3-4	0-0	1-2	2-3-5	4	0	1	3	1	7
FLORIDA*	26	0-0	0-0	3-7	2-3-5	3	0	2	0	1	3
at LSU*	15	1-5	0-0	0-0	1-2-3	2	0	4	0	0	2
at Missouri*	18	0-0	0-0	0-0	0-1-4	5	0	2	3	0	0
TENNESSEE*	23	1-2	0-0	0-0	3-0-3	3	1	4	0	1	2
GEORGIA	8	0-0	0-0	0-0	0-0-0	2	0	1	0	1	0
at Vanderbilt	21	0-1	0-0	0-0	1-3-4	2	0	1	1	1	0
MISSISSIPPI STATE	28	3-5	0-0	2-3	1-4-5	4	0	2	1	0	8
at Tennessee	14	4-5	0-0	0-0	2-1-3	5	1	1	1	2	8
TEXAS A&M	30	5-8	0-0	1-2	3-6-9	4	0	2	3	0	11
at Ole Miss*	24	3-7	0-0	1-3	4-2-6	3	0	3	4	0	7
at Arkansas*	30	6-8	0-0	0-2	2-4-6	5	0	5	2	0	12
SOUTH CAROLINA*	25	3-9	0-0	5-6	4-5-9	4	1	2	2	1	11
vs. Vanderbilt*	18	0-3	0-0	1-2	6-0-6	4	1	2	2	0	1
vs. Mississippi State*	17	4-6	0-0	1-2	1-2-3	2	0	2	0	0	9
* Started game											

Career Highs

4 vs. Auburn 1/8/15

30 vs. Texas A&M 2/19/15

Steals:

Points:	17 vs. LSU 1/27/13
FGM:	7, three times, last at Duke 12/21/14
FGA:	12 vs. Belmont 12/14/14
FTM:	6 vs. Northeastern 11/17/11
FTA:	10 vs. Northeastern 11/17/11
3FGM:	2 vs. Central Michigan 11/17/13
3FGA:	2, seven times, last at Georgia 1/30/14
O-Rebounds:	7, twice, last vs. Georgia Southern 11/13/13
D-Rebounds:	8 vs. USF 11/29/14
Total Rebounds:	12, twice, last vs. Belmont 12/14/14
Assists:	3, four times, last at Alabama 1/2/15
Blocks:	6 vs. Tennessee State 12/28/14
Steals:	5 vs. Jacksonville State 11/15/11
Minutes:	30 vs. Texas A&M 2/19/15

				_
	Extra	s		
Scored 10+ Points Scored 15+ Points Scored 20+ Points Made 3+ 3FG Double-figure Rebounds Double-doubles 5+ Assists 3+ Steals Led UK in Scoring Led UK in Blocks Led UK in Steals	13-14 5 1 n/a 4 2 n/a 1 1 - n/a	14-15 8 2 - 4 2 2 2 17 1	Career 13 4 n/a 11 5 n/a 7 4 47 1	



						Azi	a Bishi	p's	Career !	Stats						
Year	GP-GS	MIN	FG-FGA	PCT	3FG-FGA	PCT	FT-FTA	PCT	OFF-DEF	TOT-AVG	PF-FO	Α	то	BLK	ST	PTS-AVG
2011-12	2 32-1	362-11.3	63-133	.474	3-10	.300	27-64	.422	54-54	108-3.4	79-2	8	40	31	23	156-4.9
2012-13	3 34-0	404-11.9	48-129	.372	4-20	.200	25-55	.455	52-56	108-3.2	72-3	15	39	27	15	125-3.7
2013-14	4 35-5	552-15.8	72-166	.434	6-16	.375	34-84	.405	85-101	186-5.3	87-2	16	31	41	18	184-5.3
2014-15	5 31-22	669-21.6	86-155	.555	0-2	.000	29-72	.403	82-92	174-5.6	100-6	18	65	52	30	201-6.5
TOTAL	132-28	1987-15.1	269-583	.461	13-48	.271	115-275	.418	273-303	576-4.4	338-13	57	175	151	86	666-5.0

#11/10 KEI	NTU	CK۱	11 /	.1, /	AP	PA	۱L	ACI	HIA	AN S'	ΓΑΤΕ	E 74	1
NOV. 14, 2014	• L	EXI	NGT	ON	, K ì	ſ . (M	EM	OR	RIAL C	OLI	Seu	M)
App App	alachia	n State	e Game e vs #1 orial Colis	1/10 8	Centu	cky	s			SED			
Appalachian State 74 • 0-1	Total	3-Ptr		Rebo									
## Player	FG-FGA		FT-FTA			PF	TP	Α ΤΟ	Blk	Stl Min			
23 Cooper, KeKe r	0-1	0-0	0-0		0 0	4	0	0 0		Stl Min 0 11			
24 Sydnor, Maryah r	12-23	2-4	7-8		5 7	2	33	0 4	1	1 35			
42 Marshall. Mia r	0-1	0-0	2-5		4 6	5	2	0 2		2 14			
20 Mallow, Katie g	3-11	1-6	6-7		3 3	2	13	4 4	ō	1 28			
34 Story, Madi g	1-4	0-0	1-2		1 3	2	3	0 3	ō	0 13			
2 Wood, Farrahn	0-0	0-0	0-0	0 :	2 2	0	0	0 2	0	1 11			
3 Carter, Bria	0-3	0-0	3-4		2 3	2	3	0 6		1 23			
4 Huffman, Bria	1-6	0-1	2-2		3 4	3	-4	1 6		0 26			
o Jones, Joi	3-5	0-0	3-3		D O	2	9	1 2		1 20			
2 Smith, Peggy	0-0	0-0	0-0		D O	0	0	0 0		0 3			
Binnant, Vernessa	0-0	0-0	1-2		0 0	0	1	0 1	0	0 3			
5 Doub, Katelyn	1-2	0-0	2-2		D 1	0	4	0 1	0	0 7			
Bassett-Smith, A.	1-4	0-0	0-0		0 0	3	2	0 0	0	0 6			
Team Totals	22-60	3-11	27-35			25	74	6 31	1	7 200			
	d half: 17	-4 25.0 -22 77.3 3-Ptr		ne: 3-1 ne: 27- Rebou	35 77.					Rebounds 3,4			
## Player	FG-FGA	FG-FGA	FT-FTA	Off De	f Tot	PF	TP	Α ΤΟ	Blk	Stl Min			
05 Goodin-Rogers, Kyvin r	2-5	2-4	5-6		56	4	11	1 0	4	0 17			
o Bishop, Azia c	6-10	0-1	2-4		49	5	14	0 2		1 19			
O'Neill, Jennifer g	6-12	3-5	5-11		6 8	3	20	5 2		4 31			
3 Thompson, Janee g	4-5 2-5	1-2	1-2		4 5 1 2	1	10	4 4 5 3	0	3 25			
g Goss, Bria g Sidney, Jelleah	2-5	0-1	0-0		1 2 D 0	3	6	5 3	1	3 21			
2 Sidney, Jelleah 5 Harper, Linnae	8-16	1-3	0-0		5 7	3	17	4 2		1 21			
5 Harper, Linnae 4 Coe, Jaycee	0-0	0-0	0-0			0	6	4 2 0 0		0 3			
5 Epps, Makayla	6-11	2-6	2-3		1 4	3	16	3 3	ö	3 24			
5 Jennings, Alexis	2-3	0-0	6-8		3 4	4	10	1 3	ŏ	1 14			
5 Rice, Alyssa	2-5	0-0	1-2		1 3	3	5	0 1	ŏ	0 21			
Team					1 2								
Totals	39-75	9-22	24-38	19 3	1 50	29 1	111	24 21	7	16 200			
FG % 1st Half: 3-11 27.3% 2ni	d half: 20 d half: 6 d half: 7	11 54.5	5% Gan	ne: 39- ne: 9-2 ne: 24-	2 40.	9%				Deadball Rebounds 6,1			
Officials: Scott Yarbrough, Dawn Mars Fechnical fouls: Appalachian State-No Attendance: 4887			ky-None.										
		otal				In Paint	Off T/O	2nd	Fas				
ppalachian State 42		14		Po		Paint 24	T/0 24	Chana 10	e Brea 6	ak Bench 23			
F11/10 Kentucky 58	53 1	11		UR	c	50	43	26	10	50			
ast FG - APP 2nd-02:22, UK 2nd-00:54. argest lead - APP None, UK by 40 2nd-00 APP led for 00:00. UK led for 39:48. Gam):54. e was tied	for 00:12.						d - 0 tim nged - 0					

Notables: UK won its sixth straight season opener and sixth straight home opener ... Goodin-Rogers earned her first collegiate start after missing last season with a blood clot in her lung ... Bishop's first start since Feb. 2, 2014 ... UK scored the first 10 points, going the first 2:11 of the game before allowing a point ... O'Neill scored 14 of her team-high 20 points in the second half ... Epps tied her career high with 16 points.

1	NOV. 19, 2	ficial	Basketbal	LEXII Box Score	e Game	Totals	Fi	nal S	tatisti		DR	IAI	_ C		ISEU
		11/19	0/14 11:02	am at Merr	orial Coli:	seum,	Lexi	ngtor	n, KY					2	LK
Мо	orehead State 62 • 2-1	1	Total	3-Ptr		Reb	oun	ds							
##	Player		FG-FGA	FG-FGA	FT-FTA	Off	Def	Tot	PF	TP	А	то	Blk	Stl	Min
14	STEELE, Shay	f	2-8	0-0	2-2	2	1	3	5	6	0	3	2	0	16
45	ARLEDGE, Mackenzie	f	0-2	0-0	0-0	1	4	5	2	ŏ	ŏ	1	ĩ	ŏ	20
04	JONES, Almesha	g	3-10	0-4	1-5	0	з	3	2	7	8	6	0	1	38
23	VIELA, Maiki	g	7-14	3-5	2-2	0	4	4	4	19	1	10	1	0	32
34	WELLS, Aaliyah	g	4-8	1-1	0-0	1	5	6	4	9	0	2	0	1	29
01	RYANS, Casey		5-9	0-1	1-2	2	3	5	2	11	0	0	1	0	31
02	BROOKS, Ja'lyn		0-0	0-0	0-0	0	0	0	0	0	0	0	0	0	0+
20	TODD, Brooke		0-2	0-0	0-0	0	0	0	0	0	0	0	0	1	13
21	GREENWELL, Natalie		5-5	0-0	0-0	0	4	4	2	10	1	2	1	0	21
	Team Totals		26-58	4-11	6-11	3	2	5 35	21	62	10	24	6	3	200
F	3 % 1st Half: 0-3 0.0% Γ % 1st Half: 2-5 40.0% 3/9 Kentucky 91 ● 3-	2nd 2nd	half: 4	5-24 62.5 I-8 50.0 I-6 66.7	0% Gar		6-58 4-11 5-11	36	.8% .4% .5%						Deadball tebounds 2,2
F #1	『% 1st Half: 2-5 40.0% .3/9 Kentucky 91 ● 3-	2nd 2nd	i half: 4 i half: 4 Total	I-8 50.0	1% Gar 1% Gar	ne: 4 ne: 6 Reb	4-11 5-11	36 54 ds	.4%	тр		TO	DIL	R	2,2
F #1		2nd 2nd	thalf: 4 thalf: 4 Total FG-FGA	-8 50.0 -6 66.7 3-Ptr FG-FGA	9% Gar 9% Gar FT-FTA	ne: 4 ne: 6 Reb	4-11 5-11 ooun Def	36 54 ds Tot	.4% .5%	TP	<u>A</u>	<u>T0</u>		Stl	2,2 Min
F #1	 ⁷ % 1st Half: 2-5 40.0% 3/9 Kentucky 91 ● 3- Player Goodin-Rogers, Kyvin 	2nd 2nd -0	i half: 4 i half: 4 Total	I-8 50.0	9% Gar 9% Gar FT-FTA 0-0	ne: 4 ne: 6 Reb Off 1	4-11 5-11 Doun Def 3	36 54 ds <u>Tot</u> 9	.4% .5% PF 2	5	0	1	0	Stl	Min 17
F" #1	 Ist Half: 2-5 40.0% 3/9 Kentucky 91 • 3- Player Goodin-Rogers, Kyvin Bishop, Azia 	2nc 2nc -0	Total FG-FGA	-8 50.0 -6 66.7 3-Ptr FG-FGA 1-3	9% Gar 9% Gar FT-FTA	ne: 4 ne: 6 Reb	4-11 5-11 ooun Def	36 54 ds <u>Tot</u> 9 11	PF 2 1		0		0	Stl	2,2 Min
F #1 ## 05 50	 ⁷ % 1st Half: 2-5 40.0% 3/9 Kentucky 91 ● 3- Player Goodin-Rogers, Kyvin 	2nd 2nd -0	Total FG-FGA 2-8 5-9	8 50.0 6 66.7 3-Ptr FG-FGA 1-3 0-1	9% Gar 9% Gar 9% FT-FTA 0-0 1-2	ne: 4 ne: 6 Reb 0ff 1 6 6	4-11 5-11 00un <u>Def</u> 3 5	36 54 ds <u>Tot</u> 9	.4% .5% PF 2	5 11	0	1 1	0	Sti 1	Min 17 21
F #1 	f % 1st Half: 2-5 40.0% 3/9 Kentucky 91 • 3- Player Goodin-Rogers, Kyvin Bishop, Azia O'Neill, Jennifer	2nc 2nc -0	Total FG-FGA 2-8 5-9 6-14	8 50.0 6 66.7 	9% Gar 9% Gar 90-0 1-2 1-4	ne: 4 ne: 6 Off 1 6 6 2	4-11 5-11 00un <u>Def</u> 3 5 4	36 54 ds <u>Tot</u> 9 11 6	PF 2 1 2	5 11 14	0 0 2	1 1 1	0 0 0	5tl 1 2 1	Min 17 23
F #1 05 50 00 03	r % 1st Half: 2-5 40.0% 3/9 Kentucky 91 • 3- Player Goodin-Rogers, Kyvin Bishop, Azia O'Neill, Jennifer Thompson, Janee	2nd 2nd -0 f c g g	Total FG-FGA 2-8 5-9 6-14 5-12	3-Ptr FG-FGA 1-3 0-1 1-5 1-5	% Gar % Gar <u>FT-FTA</u> 0-0 1-2 1-4 4-4	ne: 4 ne: 6 Off 1 6 6 2 0	4-11 5-11 Def 3 5 4 0	36 54 ds <u>Tot</u> 9 11 6 0	PF 2 1 2 2	5 11 14 15	0 0 2 3	1 1 1 0	0 0 0	5 Stl 1 2 1 0	Min 17 21 23 28
F #1 05 50 00 03 13	f % 1st Half: 2-5 40.0% 3/9 Kentucky 91 • 3- Player Goodin-Rogers, Kyvin Bishop, Azia O'Neill, Jennifer Thompson, Janee Goss, Bria	2nd 2nd -0 f c g g	Total FG-FGA 2-8 5-9 6-14 5-12 2-8	3-Ptr FG-FGA 1-3 0-1 1-5 1-5 1-3	% Gar % Gar <u>FT-FTA</u> 0-0 1-2 1-4 4-4 2-3	ne: 4 ne: 6 Off 6 6 2 0 2	4-11 5-11 00un <u>Def</u> 3 5 4 0 3	36 54 ds <u>Tot</u> 9 11 6 0 5	PF 2 1 2 1 2	5 11 14 15 7 5 13	0 0 2 3 4	1 1 0 2	0 0 0 1	5tl 1 2 1 0 2 1	Min 17 21 23 28 18
F #1 05 50 00 03 13 12	7 % 1st Half: 2-5 40.0% 3/9 Kentucky 91 • 3- Player Goodin-Rogers, Kyvin Bishop, Azia O'Neilli, Jennifer Thompson, Janee Goss, Bria Sidney, Jelleah Harper, Linnae Coe, Jaycee	2nd 2nd -0 f c g g	Total FG-FGA 2-8 5-9 6-14 5-12 2-8 2-3 6-12 1-3	8 50.0 6 66.7 6 66.7 	6 Gar 6 Gar 6 Gar 6 -0 1 -2 1 -4 4 -4 2 -3 1 -2 1 -4 0 -0 1 -2	ne: 4 ne: 6 0ff 1 6 6 2 0 2 3 5 0	4-11 5-11 00un <u>Def</u> 3 5 4 0 3 1 5 0	36 54 ds <u>Tot</u> 9 11 6 0 5 4 10 0	PF 2 1 2 2 1 3 0	5 11 14 15 7 5 13 3	0 2 3 4 1 1 0	1 1 0 2 2 1 0	0 0 0 1 1 0	5tl 1 2 1 0 2 2 1 0	Min 2,2 Min 17 21 23 28 18 11 25 3
F #1 05 50 00 03 13 12 15 24 25	7 % tst Half: 2-5 40.0%. 3/9 Kentucky 91 • 3- Player Goodin-Rogers, Kyvin Bishop, Azia O'Nelil, Jennifer Thosm, Sn, Janee Gosm, Jalnee Sidney, Jelleah Harper, Linnae Coe, Jaycee Epps, Makayla	2nd 2nd -0 f c g g	Total FG-FGA 2-8 5-9 6-14 5-12 2-8 2-3 6-12 2-8 2-3 6-12 1-3 4-9	3-Ptr FG-FGA 1-3 0-1 1-5 1-5 1-5 1-3 0-1 0-1 1-3 1-3 1-3	% Gar % Gar 0-0 1-2 1-4 4-4 2-3 1-2 1-4 0-0 0-0	ne: 4 ne: 6 0ff 6 6 2 0 2 3 5 0 1	4-11 5-11 00un 0 3 5 4 0 3 1 5 0 3	36 54 10 9 11 6 0 5 4 10 0 4	PF 2 1 2 2 1 3 0 0	5 11 14 15 7 5 13 3 9	0 2 3 4 1 1 0 4	1 1 2 2 1 0 2	0 0 0 1 1 0 0	5tl 1 2 1 0 2 2 1 0 0	Min 2,2 Min 17 23 28 18 11 25 3 23
F #1 05 50 00 03 13 12 15 24 25 35	1% 1st Half: 2-5 40.0% 3/9 Kentucky 91 • 3- Player Goodin-Rogers, Kyvin Bishop, Azia O'Neili, Jennifer Thompson, Janee Goss, Bria Sidney, Jelleah Harper, Linnae Coe, Jaycce Epps, Makayla Jennings, Alexis	2nd 2nd -0 f c g g	Total FG-FGA 2-8 5-9 6-14 5-12 2-8 2-3 6-12 1-3 4-9 3-9	I-8 50.0 I-6 66.7 I-3 0-1 I-5 1-5 I-5 1-3 0-1 0-1 I-3 1-3 I-3 0-1	% Gar FT-FTA 0-0 1-2 1-4 4-4 2-3 1-2 1-4 0-0 0-0 0-0 0-0 0-0 0-0	ne: 4 ne: 6 Reb 0 ff 6 6 6 2 0 2 3 5 0 1 1	4-11 5-11 00un 0 1 5 4 0 3 1 5 0 3 0 3 0	36 54 ds <u>Tot</u> 9 11 6 0 5 4 10 0 4 1	PF 2 1 2 2 1 3 0 0 0	5 11 14 15 7 5 13 3 9 6	0 2 3 4 1 1 0 4 0	1 1 2 2 1 0 2 0	0 0 0 1 1 0 0 0	5tt 1 2 1 0 2 2 1 0 0 0 0	Min 17 21 23 28 18 11 25 3 23 15
F #1 05 50 00 03 13 12 15 24 25	7 % 1st Half: 2-5 40.0%. 3/9 Kentucky 91 • 3- Player Goodin-Rogers, Kyvin Bishop, Azia O'Neill, Jennifer Thompson, Janee Goss, Brianee Goss, Brianee Goss, Junae Harper, Linnae Coe, Jaycee Epps, Makayla Jennings, Alexis Rice, Alyssa	2nd 2nd -0 f c g g	Total FG-FGA 2-8 5-9 6-14 5-12 2-8 2-3 6-12 2-8 2-3 6-12 1-3 4-9	3-Ptr FG-FGA 1-3 0-1 1-5 1-5 1-5 1-3 0-1 0-1 1-3 1-3 1-3	% Gar % Gar 0-0 1-2 1-4 4-4 2-3 1-2 1-4 0-0 0-0	ne: 4 ne: 6 0ff 6 6 2 0 2 3 5 0 1 1 2	4-11 5-11 0000 0 0 1 5 4 0 3 1 5 0 3 0 0 0 0	36 54 54 ds 70t 9 11 6 0 5 4 10 0 4 1 2	PF 2 1 2 2 1 3 0 0	5 11 14 15 7 5 13 3 9	0 2 3 4 1 1 0 4	1 1 2 2 1 0 2	0 0 0 1 1 0 0	5tl 1 2 1 0 2 2 1 0 0	Min 2,2 Min 17 23 28 18 11 25 3 23
F #1 05 50 00 03 13 12 15 24 25 35	1% 1st Half: 2-5 40.0% 3/9 Kentucky 91 • 3- Player Goodin-Rogers, Kyvin Bishop, Azia O'Neill, Jonnifer Thompson, Janee Goss, Bria Sidney, Jelleah Harper, Linnae Coe, Jaycee Epps, Makayla Jennings, Alexis Rice, Alyssa Team	2nd 2nd -0 f c g g	t half: 4 t half: 4 FG-FGA 2-8 5-9 6-14 5-12 2-8 6-12 1-3 4-9 3-9 1-2	I-8 50.0 -6 66.7 3-Ptr FG-FGA 1-3 0-1 1-5 1-5 1-5 1-3 0-1 1-3 0-1 1-3 1-3 0-1 0-0	% Gar FT-FTA 0-0 1-2 1-4 4-4 2-3 1-2 1-4 0-0 0-0 0-0 0-0 0-0 1-2	ne: 4 ne: 6 0ff 6 6 2 0 2 3 5 0 1 1 2 2 3 5 0 1 2 2 3 5 0 1 2 2 2 3 5 0 1	4-11 5-11 Def 3 5 4 0 3 1 5 0 3 1 5 0 3 0 0 1	36 54 ds Tot 9 11 6 0 5 4 10 0 4 10 0 4 1 2 3	PF 2 1 2 2 1 3 0 0 3	5 11 14 15 7 5 13 3 9 6 3	0 2 3 4 1 1 0 4 0	1 1 2 2 1 0 2 0 1	0 0 0 1 1 0 0 0 1	5tl 1 2 1 0 2 2 1 0 0 0 1	Min 17 21 23 28 18 11 25 3 23 15 16
F #1 05 50 00 03 13 12 24 25 35 45	F % tst Haif: 2-5 40.0%. 3/9 Kentucky 91 • 3- Player Goodin-Rogers, Kyvin Bishop, Azia O'Neill, Jennifer Thompson, Janee Goss, Bria Sidney, Jelleah Harper, Linnae Coe, Jaycee Epps, Makayla Jennings, Alexis Rice, Alyssa Team Totals	2nc 2nc •0	Total FG-FGA 2-8 5-9 6-14 5-12 2-8 2-3 6-12 2-8 2-3 6-12 1-3 4-9 3-9 1-2 37-89	1-8 50.0 3-Ptr 66.7 FG-FGA 1-3 0-1 1-5 1-3 0-1 0-1 1-3 0-1 0-1 1-3 0-1 0-1 0-2	FT-FTA 0-0 1-2 1-4 2-3 1-2 1-4 0-0 1-2 1-4 0-0 1-2 1-4 0-0 0-0 0-10 0-2 1-2 1-2 1-2 1-2 1-2	ne: 4 ne: 6 0ff 6 6 2 0 2 3 5 0 1 1 2 2 3 5 0 1 1 2 2 3 0 1 3 0	4-11 5-11 0000 0 0 1 25	36 54 ds Tot 9 11 6 0 5 4 10 0 4 10 0 4 12 3 55	PF 2 1 2 2 1 3 0 0 3 15	5 11 14 15 7 5 13 3 9 6 3	0 2 3 4 1 1 0 4 0	1 1 2 2 1 0 2 0	0 0 0 1 1 0 0 0 1	5 5 1 2 1 0 2 2 1 0 0 0 1	Min 17 21 23 28 18 11 25 3 23 15 16 200
F #1 05 50 00 03 12 15 24 25 35 45 FC 3FC	1% 1st Half: 2-5 40.0% 3/9 Kentucky 91 • 3- Player Goodin-Rogers, Kyvin Bishop, Azia O'Neill, Jonnifer Thompson, Janee Goss, Bria Sidney, Jelleah Harper, Linnae Coe, Jaycee Epps, Makayla Jennings, Alexis Rice, Alyssa Team	2nc 2nc •0 •0 •1 •0 •1 •0 •0 •0 •0 •0 •0 •0 •0 •0 •0 •0 •0 •0	Total FG-FGA 2-8 5-9 6-14 5-12 2-8 2-3 6-12 2-8 2-3 6-12 1-3 4-9 3-9 1-2 37-89 9 half: 21 half: 21	1-8 50.0 3-Ptr 66.7 FG-FGA 1-3 0-1 1-5 1-3 0-1 0-1 1-3 0-1 0-1 1-3 0-1 0-1 0-2	% Gar FT-FTA 0-0 1-2 1-4 2-3 1-2 1-4 0-0 0-0 0-0 0-1 1-2 1-4 1-2 1-4 1-2 1-2 1-4 0-0 0-0 0-1 1-2 11-21 '% '% Gar '% Gar	ne: 4 ne: 6 0ff 6 6 2 0 2 3 5 0 1 1 2 2 3 5 0 1 2 2 3 5 0 1 2 2 2 3 5 0 1	4-11 5-11 0000 3 5 4 0 3 1 5 0 3 0 0 1 25 7-89 5-26	36 54 ds Tot 9 11 6 0 5 4 10 0 4 10 0 4 12 3 55 2 41 23	PF 2 1 2 2 1 1 3 0 0 0 3 15 .6% .1%	5 11 14 15 7 5 13 3 9 6 3	0 2 3 4 1 1 0 4 0	1 1 2 2 1 0 2 0 1	0 0 0 1 1 0 0 0 1	Stil 1 2 1 0 2 2 1 0 0 0 1 10 10	Min 17 21 23 28 18 11 25 3 23 15 16
F #1 05 50 00 03 13 12 15 24 25 35 45 FC 3FC F Offlit Tecl	% 1st Half: 2-5 40.0% 3/9 Kentucky 91 • 3- 3- Player Goodin-Rogers, Kyvin Bishop, Azia 0'Neill, Jennifer Thompson, Janee Goss, Bria Sidney, Jelleah Harper, Linnae Coe, Jaycee Epps, Makayla Jennings, Alexis Team Totals 3% 1st Half: 16-45 3% 1st Half: 16-42 35.6%	2nc 2nc -0 -0 -0 -0 -0 -0 -0 -0 -0 -0 -0 -0 -0	t half: 4 d half: 4 Total FG-FGA 2-8 5-9 6-14 5-12 2-8 6-14 5-12 2-8 6-12 1-3 4-9 3-9 1-2 37-89 t half: 21 half: 2 t half: 2 t half: 2 t half: 4	1-8 50.0 1-6 66.7 3-Ptr FG-FGA 1-3 0-1 1-5 1-5 1-5 1-3 0-1 0-1 0-3 1-3 0-1 0-0 6-26 -44 -7 28.6 von -7	% Gar FT-FTA 0-0 1-2 1-4 4-4 2-3 1-2 1-4 0-0 0-0 1-2 1-4 0-0 0-0 1-2 3 1-2 1-2 11-21 3 '% Gar '% Gar	ne: 4 ne: 6 0ff 6 6 6 2 0 2 3 5 0 1 1 2 2 30 ne: 3 ne: 6	4-11 5-11 0000 3 5 4 0 3 1 5 0 3 0 0 1 25 7-89 5-26	36 54 ds Tot 9 11 6 0 5 4 10 0 4 10 0 4 12 3 55 2 41 23	PF 2 1 2 2 1 1 3 0 0 0 3 15 .6% .1%	5 11 14 15 7 5 13 3 9 6 3	0 2 3 4 1 1 0 4 0	1 1 2 2 1 0 2 0 1	0 0 0 1 1 0 0 0 1	Stil 1 2 1 0 2 2 1 0 0 0 1 10 10	Min 17 21 23 28 18 11 25 3 23 15 16 200 Deadball
F #1 05 50 00 03 13 12 15 24 25 35 45 FC 3FC FC Official Attention	% 1st Haif: 2-5 40.0% 3/9 Kentucky 91 • 3- 3- Player Goodin-Rogers, Kyvin Bishop, Azla O'Nelli, Jennifer Thompson, Janee Goss, Bria Sidney, Jelleah Harper, Linnae Cops, Janeeyla Jennings, Alexis Jennings, Alexis Rice, Alyssa Totals 32.0% % 1st Haif: 1-45 36.0% % 1st Haif: 1-45 36.0% % 1st Haif: 1-46 38.0%	2nc 2nc -0 -0 -0 -0 -0 -0 -0 -0 -0 -0 -0 -0 -0	t haif: 4 thaif: 4 Total FG-FGA 2-8 5-9 6-14 5-12 2-8 2-3 6-12 1-3 4-9 3-9 1-2 37-89 1 haif: 2 1 haif: 2 1 haif: 2 1 haif: 2 5 thaif: 4 2-8 2-8 2-8 2-8 2-8 2-8 2-8 2-8 2-9 6-14 1-2 1-2 1-2 1-2 1-2 2-8 2-8 2-8 2-8 2-8 2-8 2-8 2-8 2-8 2	1-8 50.0 1-6 66.7 3-Ptr FG-FGA 1-3 0-1 1-5 1-5 1-5 1-3 0-1 0-1 0-3 1-3 0-1 0-0 6-26 -44 -7 28.6 von -7	% Gar FT-FTA 0-0 1-2 1-4 4-4 2-3 1-2 1-4 0-0 0-0 1-2 1-4 0-0 0-0 1-2 3 1-2 1-2 11-21 3 '% Gar '% Gar	ne: 4 Reb Off 1 6 6 2 0 2 3 5 0 1 1 2 2 30 ne: 3 30 ne: 1	4-11 5-11 0000 0 5 4 0 3 5 4 0 3 1 5 0 3 1 5 0 3 0 0 0 1 25 7-89 5-26 1-21	36 54 ds Tot 9 11 6 0 5 4 10 0 4 11 2 3 55 2 52	PF 2 1 2 2 1 1 3 0 0 0 3 15 .6%	5 11 14 15 7 5 13 3 9 6 3 91	0 2 3 4 1 1 0 4 0 1 1 16	1 1 0 2 2 1 0 2 0 1 1 11	0 0 0 0 1 1 0 0 0 0 1 1 3	F Stil 2 1 0 2 2 1 0 0 0 1 10 10	Min 17 21 23 28 18 11 25 3 23 15 16 200 Decedball tebounds 4,1
F #1 05 50 03 13 15 24 25 35 45 FC 3FC F Offic Tecle Atter Sco	% 1st Half: 2-5 40.0% 3/9 Kentucky 91 • 3- Player Goodin-Rogers, Kyvin Bishop, Azia O'Neill, Jennifer Thompson, Janee Goss, Brianee Goss, Brianee Cos, Janee Coe, Jaycee Epps, Makayla Jennifer, Alexa Totals 3% 1st Half: 16-45 3% 1st Half: 16-16 16-18 16-18 16-18 16-18 16-18 17 16-18 16-18 16-18 17 18 18 19-10 19-11 19-12 18 18 18 19-18 18 18 18 <t< td=""><td>2nc 2nc -0 f c g g g g g g g g g g g g g g g g g s nc 2nc exection 2nc 2nc exection 2nc 2nc exection 2nc 2nc exection 2nc 2nc 2nc 2nc 2nc 2nc 2nc 2nc 2nc 2n</td><td>Total FG-FGA 2-8 5-9 6-14 5-12 2-8 2-3 6-14 5-12 2-8 2-3 6-14 5-12 2-8 2-3 6-14 5-12 2-8 2-3 6-12 1-3 4-9 3-9 1-2 37-89 5 half: 21 6 half: 21 6 half: 21 6 half: 21 6 half: 21 6 half: 21 7 half: 21 7</td><td>I-8 50.0 I-6 66.7 3-Ptr FG-FGA 1-3 0-1 1-5 1-5 1-5 1-3 0-1 1-3 0-1 1-3 0-1 0-0 6-26 I-44 47.7 -10 20.0 2-7 28.6 vton centucky-1</td><td>% Gar FT-FTA 0-0 1-2 1-4 4-4 2-3 1-2 1-4 0-0 0-0 1-2 1-4 0-0 0-0 1-2 3 1-2 1-2 11-21 3 '% Gar '% Gar</td><td>ne: 4 Reb Off 6 2 0 2 3 0 1 1 2 2 3 0 1 1 2 2 3 0 1 1 2 2 3 0 1 1 2 2 3 0 1 1 1 2 2 3 0 1 1 1 1 1 1 1 1 1 1 1 1 1</td><td>4-11 5-11 0000 3 5 4 0 3 1 5 0 3 0 0 1 25 7-89 5-26</td><td>36 54 ds Tot 9 11 6 0 5 4 10 0 4 1 2 3 55 2 41 223 52</td><td>PF 2 1 2 2 1 1 2 2 1 1 3 0 0 0 3 1 5 .6% .4%</td><td>5 11 14 15 7 5 13 3 9 6 3 9 91</td><td>0 2 3 4 1 0 4 0 1 16</td><td>1 1 0 2 2 1 0 2 0 1 1 11</td><td>0 0 0 1 1 0 0 0 1 3</td><td>F Stil 2 1 0 2 2 1 0 0 0 1 10 10</td><td>Min 17 21 23 28 18 11 25 3 23 15 16 200 Deadball</td></t<>	2nc 2nc -0 f c g g g g g g g g g g g g g g g g g s nc 2nc exection 2nc 2nc exection 2nc 2nc exection 2nc 2nc exection 2nc 2nc 2nc 2nc 2nc 2nc 2nc 2nc 2nc 2n	Total FG-FGA 2-8 5-9 6-14 5-12 2-8 2-3 6-14 5-12 2-8 2-3 6-14 5-12 2-8 2-3 6-14 5-12 2-8 2-3 6-12 1-3 4-9 3-9 1-2 37-89 5 half: 21 6 half: 21 6 half: 21 6 half: 21 6 half: 21 6 half: 21 7	I-8 50.0 I-6 66.7 3-Ptr FG-FGA 1-3 0-1 1-5 1-5 1-5 1-3 0-1 1-3 0-1 1-3 0-1 0-0 6-26 I-44 47.7 -10 20.0 2-7 28.6 vton centucky-1	% Gar FT-FTA 0-0 1-2 1-4 4-4 2-3 1-2 1-4 0-0 0-0 1-2 1-4 0-0 0-0 1-2 3 1-2 1-2 11-21 3 '% Gar '% Gar	ne: 4 Reb Off 6 2 0 2 3 0 1 1 2 2 3 0 1 1 2 2 3 0 1 1 2 2 3 0 1 1 2 2 3 0 1 1 1 2 2 3 0 1 1 1 1 1 1 1 1 1 1 1 1 1	4-11 5-11 0000 3 5 4 0 3 1 5 0 3 0 0 1 25 7-89 5-26	36 54 ds Tot 9 11 6 0 5 4 10 0 4 1 2 3 55 2 41 223 52	PF 2 1 2 2 1 1 2 2 1 1 3 0 0 0 3 1 5 .6% .4%	5 11 14 15 7 5 13 3 9 6 3 9 91	0 2 3 4 1 0 4 0 1 16	1 1 0 2 2 1 0 2 0 1 1 11	0 0 0 1 1 0 0 0 1 3	F Stil 2 1 0 2 2 1 0 0 0 1 10 10	Min 17 21 23 28 18 11 25 3 23 15 16 200 Deadball

Notables: Cats won its 10th straight game vs. Morehead, including 15th in Memorial Coliseum ... Bishop recorded her fourth career double-double, while Harper charted her first career double-double ... Coe scored her first career points with a 3-pointer.

	#11/	10 K	ENT	UCK	Υ 7·	4, #	8/9) B	3A)	YL(OF	86	54
_	NOV. 17	, 20 1	L 4 •	LEXI	NG	TON	, K)	/. (I	RU	PF	Α	R	EN
1		Basketball #8/9 Ba 4 7:02	ylor vs	#11/1	O Ke	ntuck	У					5	E
#8	8/9 Baylor 64 • 1-1												
	Discor	Total	3-Ptr	FT-FTA		ounds Def Tot	PF	тр	А	то	DII.	Sti	Mir
##	Player Davis, Nina f	6-16	0-1	6-7		12 13	4	18	 1	4	1	0	39
44	Higgins, Kristina f	1-2	0-0	0-2	l i	4 5	ö	2	ò	2	ò	1	11
02	Johnson, Niya g	3-8	0-1	0-0	2	2 4	4	6	3	8	ō	2	40
04	Wallace, Kristy g	2-5	0-2	2-2	0	1 1	5	6	2	5	0	1	16
12	Prince, Alexis g	2-8	1-1	0-0	0	1 1	3	5	1	0	1	0	27
03	Fuqua', Chardonae	0-0	0-0	0-0		0 0	1	10	0	0	0	0	31
20	Wright, Imani Aqbuke, Sune	4-11	0-0	0-0		0 0 2 3	2	10 0	0	3	0	1	10
55	Cave, Khadijiah	7-13	0-0	3-6	8	1 9	4	17	1	1	1	1	26
55	Team	/-13	0-0	5-0		5 6	4	- ' '				1	20
	Totals	25-64	3-12	11-17	14	28 42	25	64	8	24	3	7	200
	3 % 1st Half: 14-30 46.7% 2nd	d half: 11 d half: 2	-34 32.4 -8 25.0	' I% Gar	ne: 25 ne: 3		2.1% 5.0%						Deadb
3FC F	3 % 1st Half: 14-30 46.7% 2nd 3 % 1st Half: 1-4 25.0% 2nd	d half: 2		' I% Gar 0% Gar	ne: 25 ne: 3		2.1% 5.0%	,					Deadb
3FC F	G % 1st Half: 14-30 46.7% 2m G % 1st Half: 1-4 25.0% 2m T % 1st Half: 5-10 50.0% 2m	d half: 2 d half: 6 Total	-8 25.0 -7 85.7 3-Ptr	' Gar 1% Gar 1% Gar	, ne: 25 ne: 3 ne: 1'	-12 25 1-17 64 ounds	0.1% 5.0% 1.7%	,				R	Deadb tebour 3,1
3FC F	G % 1st Half: 14-30 46.7% 2n G % 1st Half: 1-4 25.0% 2n T % 1st Half: 5-10 50.0% 2n L1/10 Kentucky 74 ● 2-0 Player	d half: 2 d half: 6 Total	-8 25.0 -7 85.7 3-Ptr FG-FGA	I% Gar I% Gar I% Gar	' ne: 25 ne: 3 ne: 1' Reb	-12 25 1-17 64 ounds Def Tot	0.1% 5.0% 1.7%	тр	A	то		R	Deadb ebour 3,1
3FC F #1	5 % 1st Half: 14-30 46.7% 2n 5 % 1st Half: 1-4 25.0% 2n 7% 1st Half: 5-10 50.0% 2n 1/10 Kentucky 74 • 2-0 Player Goodin-Rogers, Kyvin f	d half: 2 d half: 6 Total FG-FGA 1-4	-8 25.0 -7 85.7 3-Ptr FG-FGA 1-4	9% Gar 9% Gar 9% Gar <u>FT-FTA</u> 4-6	ne: 25 ne: 3 ne: 1 Reb Off E	-12 25 1-17 64 ounds <u>Def Tot</u> 4 5	0.1% 0.0% 0.7% PF 4	7	0	3	1	R Stl	Deadb ebour 3,1 Mir 24
3F0 F #1 	5 % 1st Half: 14-30 46.7% 2nn 5 % 1st Half: 1-4 25.0% 2nn T % 1st Half: 5-10 50.0% 2nn L1/10 Kentucky 74 • 2-0 Player Goodin-Rogers, Kyvin f Bishop, Azla c c c	Total FG-FGA 1-4 3-6	-8 25.0 -7 85.7 3-Ptr FG-FGA 1-4 0-0	1% Gar 1% Gar 1% Gar 1% FT-FTA 4-6 0-0	ne: 25 ne: 3 ne: 1' Reb Off E 1 2	ounds 0 0 0 0 0 0 0 0 0 0 0 0 0 0 0 0 0 0 0	P.1% 5.0% 1.7% PF 4 2	7	0	3 4	1 4	R Stl 1 0	Mir 24 22
3F0 F #1 05 50 00	5 % 1st Half: 14-30 46.7% 2nr 3 % 1st Half: 1-4 25.0% 2nr 1% 1st Half: 5-10 50.0% 2nr 1/10 Kentucky 74 • 2-0 Player Goodin-Rogers, Kyvin r Bishop, Azia c O'Neill, Jennifer g	Total FG-FGA 1-4 3-6 6-19	8 25.0 7 85.7 <u>FG-FGA</u> 1-4 0-0 1-11	FT-FTA 4-6 9-11	ne: 25 ne: 3 ne: 1' Reb Off E 1 2 1	ounds 0 0 0 0 0 0 0 0 0 0 0 0 0 0 0 0 0 0 0	PF 4 2 3	7 6 22	0 2 2	3 4 1	1 4 0	R Stl 1 0 1	2eadb 2ebour 3,1 Mir 24 22 33
3F0 F #1 	5% 1st Half: 14-30 46.7% 2nn 3% 1st Half: 1-4 25.0% 2nn 1% 1st Half: 1-5 15.00% 2nn 11/10 Kentucky 74 • 2-0 Player Goodin-Rogers, Kyvin f f Bishop, Azia c o O'Neill, Jennifer g g	Total FG-FGA 1-4 3-6	-8 25.0 -7 85.7 3-Ptr FG-FGA 1-4 0-0	1% Gar 1% Gar 1% Gar 1% FT-FTA 4-6 0-0	ne: 25 ne: 3 ne: 1' Reb Off E 1 2	ounds 0 0 0 0 0 0 0 0 0 0 0 0 0 0 0 0 0 0 0	P.1% 5.0% 1.7% PF 4 2	7	0	3 4	1 4	R Stl 1 0	Mir 24 22 33 30
3F0 F ¹ ## 05 50 00 03	5% 1st Half: 14-30 46.7% 2nn 5% 1st Half: 1-4 25.0% 2nn 1% 1st Half: 1-5 15.0% 2nn 11/10 Kentucky 74 • 2-0 Player Goodin-Rogers, Kyvin f f f Bishop, Azia c O'Neill, Jennifer g Thompson, Janee g g f	Total FG-FGA 1-4 3-6 6-19 3-6	3-Ptr 5-7 85.7 3-Ptr FG-FGA 1-4 0-0 1-11 1-1	FT-FTA FT-FTA 4-6 0-0 9-11 2-2	ne: 25 ne: 3 ne: 1' Reb Off E 1 2 1 0	ounds Def Tot 4 5 1 3 2 3 2 2	PF 4 3 3 3	7 6 22 9	0 2 2 2	3 4 1 4	1 4 0 0	R Stl 1 0 1	Mir 24 22 33 30 19
3F0 F [*] ## 05 50 00 03 13	2 % 151 Half: 14-30 46.7% pr 3 % 151 Half: 1-4 25.0% pr 7 % 151 Half: 5-10 50.0% pr 1 % 151 Half: 5-10 50.0% pr 1 (J/10 Kentucky 74 • 2-0 Player Goodin-Rogers, Kyvin r Bishop, Azia 0'Neili, Jennfer 9 Thompson, Janee 9 Sidney, Jelleah Harper, Linnae	Total FG-FGA 1-4 3-6 6-19 3-6 1-6 0-0 4-10	8 25.0 7 85.7 FG-FGA 1-4 0-0 1-11 1-1 1-2 0-0 1-2	FT-FTA 4-6 0-0 9-11 2-2 2-2 0-0 2-4	me: 25 me: 3 me: 1	ounds Def Tot 4 5 1 3 2 2 5 6 0 1 5 6	PF 4 2 3 3 1 0	7 6 22 9 5 0 11	0 2 2 2 1 0	3 4 1 4 1 2 0	1 4 0 0 0 0	Stl 1 0 1 1 1 0	Mir 24 22 33 30 19 31
3F0 F #1 05 50 00 03 13 12 15 25	5% 1st Half: 14-30 46.7% 2nn 5% 1st Half: 1-4 25.0% 2nn 1% 1st Half: 1-5 15.0% 2nn 15 15 15 15.0% 2nn 11/10 Kentucky 74 • 2-0 Player 9 13 14 Bishop, Azia c 0 O'Neill, Jennifer 9 Gostin, Janee g Gost, Bria 9 3 Sidney, Jelleah Harper, Linnae Epps, Makayla 10	Total FG-FGA 1-4 3-6 6-19 3-6 1-6 0-0 4-10 2-5	8 25.0 7 85.7 FG-FGA 1-4 0-0 1-11 1-1 1-2 0-0 1-2 1-1	FT-FTA 4-6 0-0 9-11 2-2 0-0 2-4 7-8	Reb 0 0 0 0 0 0 0 0 0 0 0 0 0 0 0 0 0 0 0	ounds Def Tot 4 5 1 3 2 3 2 5 6 0 1 5 6 7 8	PF 4 2 3 3 1 0 2	7 22 9 5 0 11 12	0 2 2 1 0 2	3 4 1 4 1 2 0 1	1 4 0 0 0 0 0 0	Stl 1 1 1 1 1 1	24 22 33 30 19 28
3F0 F 41 05 50 00 03 13 12 15 25 35	2 % 151 Half: 14-30 46.7% 20 7% 151 Half: 1-4 25.0% 20 7% 151 Half: 5-10 50.0% 20 11/10 Kentucky 74 • 2-0 Player Goodin-Rogers, Kyvin r Bishop, Azia 0'Neili, Jennifer g Thompson, Janee g Goss, Bria g Sidney, Jelleah Harper, Linnae Epps, Makayla Jennings, Alexis	Total FG-FGA 1-4 3-6 6-19 3-6 1-6 0-0 4-10 2-5 0-0	8 25.0 7 85.7 -7 85.7 -7 85.7 -7 85.7 -7 85.7 -1-4 0-0 1-11 1-1 1-2 0-0 1-2 1-1 0-0	FT-FTA 4-6 0-0 9-11 2-2 2-2 0-0 2-4 7-8 0-0	Reb 0 0 0 0 0 0 0 0 0 0 0 0 0 0 0 0 0 0 0	ounds Def Tot 4 5 1 3 2 3 2 5 6 0 1 5 6 7 8 0 0	PF 4 2 3 3 1 0 2 0	7 6 22 9 5 0 11 12 0	0 2 2 2 1 0 2 0 2 0	3 4 1 4 1 2 0 1 2	1 4 0 0 0 0 0 0	StI 1 1 1 1 1 1 1 1 1 1	Mir 3,1 24 22 33 30 19 3 19 28 4
3F0 F #1 05 50 00 03 13 12 15 25	3 % 151 Half: 14-30 46.7% 20 % 151 Half: 1-4 25.0% 20 7 % 151 Half: 5-10 50.0% 20 IL/10 Kentucky 74 • 2-0 Player Goodin-Rogers, Kyvin r Bishop, Azia c O'Neill, Jane 3 Sidney, Jelleah Harper, Linnae Epps, Makayla Jennings, Alexis Rice, Alyssa	Total FG-FGA 1-4 3-6 6-19 3-6 1-6 0-0 4-10 2-5	8 25.0 7 85.7 FG-FGA 1-4 0-0 1-11 1-1 1-2 0-0 1-2 1-1	FT-FTA 4-6 0-0 9-11 2-2 0-0 2-4 7-8	Reb 0 ff E 1 2 1 2 1 0 1 1 1 1 1 0 1 1 1 0 1	ounds Def Tot 4 5 1 3 2 3 2 2 5 6 0 1 5 6 7 8 0 0 1 5 0 0 1	PF 4 2 3 3 1 0 2	7 22 9 5 0 11 12	0 2 2 1 0 2	3 4 1 4 1 2 0 1	1 4 0 0 0 0 0 0	Stl 1 1 1 1 1 1	Mir 3,1 24 22 33 30 19 3 19 28 4
3F0 F 41 05 50 00 03 13 12 15 25 35	2 % 151 Half: 14-30 46.7% 20 7% 151 Half: 1-4 25.0% 20 7% 151 Half: 5-10 50.0% 20 11/10 Kentucky 74 • 2-0 Player Goodin-Rogers, Kyvin r Bishop, Azia 0'Neili, Jennifer g Thompson, Janee g Goss, Bria g Sidney, Jelleah Harper, Linnae Epps, Makayla Jennings, Alexis	Total FG-FGA 1-4 3-6 6-19 3-6 1-6 0-0 4-10 2-5 0-0	8 25.0 7 85.7 -7 85.7 -7 85.7 -7 85.7 -7 85.7 -1-4 0-0 1-11 1-1 1-2 0-0 1-2 1-1 0-0	FT-FTA 4-6 0-0 9-11 2-2 2-2 0-0 2-4 7-8 0-0	Reb 0 0 0 0 1 2 1 0 1 1 1 1 1 0 1 3 1 0 1 3 1 1 1 1 1 1 1 1 1 1 1 1 1	ounds Def Tot 4 5 1 3 2 3 2 5 6 0 1 5 6 7 8 0 0	PF 4 2 3 3 1 0 2 0 3	7 6 22 9 5 0 11 12 0	0 2 2 2 1 0 2 0 2 0	3 4 1 4 1 2 0 1 2	1 4 0 0 0 0 0 0	StI 1 1 1 1 1 1 1 1 1 1	Mir 3,1 24 22 33 30 19 28 4 18
## ## 05 50 00 03 12 15 25 35 45	3 % 1st Half: 14-30 42.7% 2n % 1st Half: 1-4 25.0% 2m % 1st Half: 1-4 25.0% 2m 11/10 Kentucky 74 • 2-0 Player Goodin-Rogers, Kyvin r Bishop, Azia 0 Nielii, Lennáer 9 Thompson, Janee 9 Sidney, Jelleah 9 Sidney, Jelleah 9 Sidney, Jelleah 9 Karper, Linnae Epps, Makayla Jennings, Alexis Rice, Alyssa Team Totals	Total FG-FGA 1-4 3-6 6-19 3-6 1-6 1-6 0-0 4-10 2-5 0-0 1-3 21-59	7 85.7 3-Ptr FG-FGA 0-0 1-11 1-1 1-2 0-0 1-2 1-1 0-0 0-0 6-21	FT-FTA 4-6 0-0 9-11 2-2 2-2 2-2 0-0 2-4 7-8 0-0 0-0 26-33	Reb 0 0 ff E 1 2 1 0 1 1 1 1 1 1 1 1 1 1 1 1 1	i-12 25 ounds Def Tot 4 5 1 3 2 2 5 6 0 1 5 6 7 8 0 0 0 1 2 5 28 40	PF 4 2 3 3 1 0 2 0 3 21	7 6 22 9 5 0 11 12 0 2	0 2 2 2 1 0 2 0 2 0	3 4 1 4 1 2 0 1 2 1	1 4 0 0 0 0 0 0 0	Stl 1 0 1 1 1 1 1 2 9	Mir 3,1 24 22 33 30 19 28 28 24 18 200
3FC F ## 05 50 00 03 13 12 15 25 35 45 FC 3FC	3% 151 Half: 14-30 46.7% 20.7% 3% 151 Half: 5-10 50.0% 2m 1% 151 Half: 5-10 50.0% 2m IL/100 Kentucky 774 2-0 2m Player Goodin-Rogers, Kyvin r Bishop, Azia c r O'Neill, Jennifer 9 1000000000000000000000000000000000000	Total FG-FGA 1-4 3-6 6-19 3-6 1-6 0-0 4-10 2-5 0-0 1-3 21-59 5 half: 12	7 85.7 3-Ptr FG-FGA 1-4 0-0 1-11 1-1 1-2 0-0 1-2 1-1 0-0 0-0 6-21 -29 41.4 10 40.0	FT-FTA 4-6 0-0 9-11 2-2 2-2 0-0 2-4 7-8 0-0 2-4 7-8 0-0 0-0 26-33 1% Gar	re: 25 ne: 25 ne: 17 Reb Off I 1 2 1 2 1 0 1 1 1 1 1 3 12 1 3 12 1 2 1 1 1 2 1 1 1 1	i-12 2: i-12 2: i-17 6' ounds Def Tot 4 5 1 3 2 3 2 2 5 6 0 1 5 6 7 8 0 0 0 1 2 5 28 40 1-59 3: 0 1-59	PF 4 2 3 3 1 0 2 0 3 21 5.6%	7 6 22 9 5 0 11 12 0 2	0 2 2 2 1 0 2 0 2 0	3 4 1 4 1 2 0 1 2 1	1 4 0 0 0 0 0 0 0	Stil 1 1 1 1 1 2 9	Deadb tebour 3,1 24 22 33 30 19 28 4 18 200 0eadb
3FC F ^{***} 05 50 00 313 12 25 35 45 F ^{***} 75 6 7 7 7 7 7 7 7 7 7 7 7 7 7 7 7 7 7	3% 151 Half: 14-30 46.7% 20.7% 3% 151 Half: 5-10 50.0% 2m 1X/10 Kentucky 74 • 2-0 Player 20.7% 2m Blackor Roger 6 2m O'Nelli, Jennifer 9 7 Thompson, Janee 9 Sidney, Azia 6 9 9 9 Sidney, Acialean 9 9 9 9 Harper, Linnae 2 9 9 9 Harper, Linnae Eps, Makayla Jennings, Alexis 7 101/95/36 Totals 2% 151 Half: 9.30 0.0% 2% 11 18.2% 2m	Total FG-FGA 1-4 3-6 6-19 3-6 1-6 0-0 4-10 2-5 0-0 1-3 21-59 21-59 2 half: 12 2 half: 22 2 half: 22 2 half: 22 2 half: 22 2 half: 22 2 half: 4		1% Gar 1% Gar 1% Gar 4-6 0-0 9-11 2-2 2-2 0-0 2-4 7-8 7-8 0-0 2-4 33 1% Gar 26-333 1% 1% Gar 1% Gar	re: 25 ne: 25 ne: 17 Reb Off I 1 2 1 2 1 0 1 1 1 1 1 3 12 1 3 12 1 2 1 1 1 2 1 1 1 1	-12 2: -1-17 6' ounds Def Tot 4 5 1 3 2 2 5 6 0 1 5 6 7 8 0 0 0 1 5 5 6 7 8 0 0 0 1 2 5 2 8 40 0 1 2 5 2 8 40 0 1 2 5 2 8 40 0 1 2 9 2 9 2 9 3 1 2 9 5 6 7 8 0 0 1 1 2 9 2 9 5 6 7 8 0 0 1 1 5 6 7 8 0 0 1 1 2 9 2 9 5 6 7 8 0 0 0 0 1 1 2 9 2 9 5 6 7 8 0 0 0 0 0 0 1 2 9 2 9 2 9 2 9 2 9 2 9 2 9 2 9	PF 4 2 3 3 1 0 2 0 3 21 5.6%	7 6 22 9 5 0 11 12 0 2	0 2 2 2 1 0 2 0 2 0	3 4 1 4 1 2 0 1 2 1	1 4 0 0 0 0 0 0 0	Stil 1 1 1 1 1 2 9	Desidb tebour 3,1 24 22 33 19 28 4 18 2000 Decadb 2000
3FC F #1 50 00 03 13 12 55 45 50 00 03 13 12 55 45 50 00 03 13 12 55 55 00 03 13 15 55 05 05 05 05 05 05 05 05 0	3 % 151 Half: 14-30 48-3% 5m 3 % 151 Half: 5-10 50.0% 2m 1 % 151 Half: 5-10 50.0% 2m 1 % 151 Half: 5-10 50.0% 2m I % 151 Half: 5-10 50.0% 2m O'Neill, Jennifer 9 10 9 10 Goss, Bria 9 9 Sidney, Jelleah 4 Harper, Linnae 14 100.0 2m 16 Jennings, Alexis Rice, Alyssa Team 76 18 Totals 5 5 18 18.2% 2m S % 151 Half: 2-10 00.0% 2m 36 5 % 151 Half: 2-11 18.2% 2m 16 10 5 16 4% 100.0 2m <td< td=""><td>t half: 2 d half: 2 d half: 6 Total FG-FGA 1-4 3-6 6-19 3-6 6-19 3-6 6-19 3-6 6-19 3-6 0-0 0-0 4-10 2-5 0-0 1-3 2-5 0-0 1-3 2-5 0-0 0-1-3 2-5 0-0 0-1-3 2-5 0-1-3 2-5 2-5 2-5 2-5 2-5 2-5 2-5 2-5 2-5 2-5</td><td></td><td>1% Gar 1% Gar 1% Gar 4-6 0-0 9-11 2-2 2-2 0-0 2-4 7-8 7-8 0-0 2-4 33 1% Gar 26-333 1% 1% Gar 1% Gar</td><td>rene: 21 ne: 3 ne: 1' Rebu Off <u>I</u> 2 1 1 2 1 1 1 1 1 1 1 1 1 1 1 1 1 1 1</td><td>(-12) 21 (-17) 64 (-17) 64 (-17</td><td>PF 4 2 3 3 1 0 2 0 3 21 66% 6.6% 6.8%</td><td>7 6 22 9 5 0 11 12 0 2 74</td><td>0 2 2 2 2 1 0 0 2 0 0 9</td><td>3 4 1 4 1 2 0 1 2 1 1 9 2nd</td><td>1 4 0 0 0 0 0 0 0 5</td><td>StI 1 0 1 1 1 1 0 1 1 2 9 1 FR</td><td>Mir 3,1 24 22 33 19 28 4 200 Deadb Deadb</td></td<>	t half: 2 d half: 2 d half: 6 Total FG-FGA 1-4 3-6 6-19 3-6 6-19 3-6 6-19 3-6 6-19 3-6 0-0 0-0 4-10 2-5 0-0 1-3 2-5 0-0 1-3 2-5 0-0 0-1-3 2-5 0-0 0-1-3 2-5 0-1-3 2-5 2-5 2-5 2-5 2-5 2-5 2-5 2-5 2-5 2-5		1% Gar 1% Gar 1% Gar 4-6 0-0 9-11 2-2 2-2 0-0 2-4 7-8 7-8 0-0 2-4 33 1% Gar 26-333 1% 1% Gar 1% Gar	rene: 21 ne: 3 ne: 1' Rebu Off <u>I</u> 2 1 1 2 1 1 1 1 1 1 1 1 1 1 1 1 1 1 1	(-12) 21 (-17) 64 (-17) 64 (-17	PF 4 2 3 3 1 0 2 0 3 21 66% 6.6% 6.8%	7 6 22 9 5 0 11 12 0 2 74	0 2 2 2 2 1 0 0 2 0 0 9	3 4 1 4 1 2 0 1 2 1 1 9 2nd	1 4 0 0 0 0 0 0 0 5	StI 1 0 1 1 1 1 0 1 1 2 9 1 FR	Mir 3,1 24 22 33 19 28 4 200 Deadb Deadb
3FC F #1 50 00 03 13 12 55 45 50 00 03 13 12 55 45 50 00 03 13 12 55 45 55 00 00 03 13 12 55 55 00 00 03 13 15 55 05 05 05 05 05 05 05 05 0	2 % 15 Half: 14-30 48.7% 20 5 % 15 Half: 1-4 25.0% 20 7 % 15 Half: 5-10 50.0% 20 17 % 15 Half: 5-10 50.0% 20 Player Goodin-Rogers, Kyvin r Bishop, Azia c O'Neill, Jennifer g Thompson, Janee g Goss, Bria g Sidney, Jelleah g Harper, Linnae Epps, Makayla Jennings, Alexis Rice, Alyssa Team Totals 3% 15 Half: 2-11 18.2% 20 3% 15 Half: 2-11 18.2% 20 5% 15 Half: 2-20 20 20 5% 15 Half: 2-20 20 5	Total FG-FGA 1-4 3-6 6-19 3-6 1-6 0-0 4-10 2-5 0-0 1-3 21-59 21-59 21-59 21-59 21-59 21-6 11/10 Ker 11/10 Ker 11/10 Ker		1% Gar 1% Gar 1% Gar 4-6 0-0 9-11 2-2 2-2 0-0 2-4 7-8 7-8 0-0 2-4 33 1% Gar 26-333 1% 1% Gar 1% Gar	ne: 22 ne: 3 ne: 1 Reb Off [1 2 1 1 2 1 1 1 1 1 1 1 1 1 1 1 1 1 1	-12 2: -1-17 6' ounds Def Tot 4 5 1 3 2 2 5 6 0 1 5 6 7 8 0 0 0 1 5 5 6 7 8 0 0 0 1 2 5 2 8 40 0 1 2 5 2 8 40 0 1 2 5 2 8 40 0 1 2 9 2 9 2 9 3 1 2 9 5 6 7 8 0 0 1 1 2 9 2 9 5 6 7 8 0 0 1 1 5 6 7 8 0 0 1 1 2 9 2 9 5 6 7 8 0 0 0 0 1 1 2 9 2 9 5 6 7 8 0 0 0 0 0 0 1 2 9 2 9 2 9 2 9 2 9 2 9 2 9 2 9	PF 4 2 3 3 1 0 2 0 3 21 5.6% 8.8%	7 6 22 9 5 0 11 12 0 2 74	0 2 2 2 1 0 0 2 0 0 9	3 4 1 4 1 2 0 1 2 1 1 9 2nd	1 4 0 0 0 0 0 0 0 0 5	Stl 1 0 1 1 1 1 0 1 1 2 9 1 R R Stak	Desidb tebour 3,1 24 22 33 19 28 4 18 2000 Decadb 2000

Notables: UK improved to 23-13 in Rupp Arena ... Cats clawed back from a 14point second-half deficit to tie the 10th-largest comeback in school history and second-largest in the Mitchell era ... O'Neill scored 18 of her team-high 22 points in the second half ... O'Neill went 0-of-10 from the 3-point line before hitting her first trey with 1:04 left in the game ... Epps and O'Neill scored 13 of Cats' final 14 points.

	NOV. 22, 2	201	14•	MT. F	PLEAS	San	ΝT,	Μ	IICH	- . (1	MC	GI	UIF	RK	ARE
1		#1	Basketball 3/9 Ke 4 8:00 p.m	ntucky	vs Cen	ntral	Mic	hig	an					5	EC
#1	3/9 Kentucky 71 • 4-	0	Total	3-Ptr		Reb	ooun	ds							
##	Player		FG-FGA	FG-FGA	FT-FTA	Off I	Def	Tot	PF	TP	А	то	Blk	StI	Min
05	Goodin-Rogers, Kyvin	f	2-9	1-4	3-4	2	5	7	1	8	0	1	0	1	23
50	Bishop, Azia	с	3-5	0-0	0-0	4	7	11	4	6	0	1	3	0	24
00	O'Neill, Jennifer	g	7-21	5-15	0-0	2	0	2	3	19	2	5	0	1	27
03	Thompson, Janee	g	1-6	1-3	0-0	1	1	2	4	3	4	2	0	2	25
13	Goss, Bria	g	1-3	0-2	4-5	0	4	4	2	6	2	4	0	2	28
12	Sidney, Jelleah Harper, Linnae		0-1 5-11	0-0	0-0	0	1	1	1	0 10	0	0	0	0	2 22
15 25	Epps, Makayla		6-12	0-1	0-1	1	3	4	0	10	4	3	0	2	30
25	Jennings, Alexis		1-3	1-1	2-2	2	1	3	2	5	4	1	0	ő	30
3D 45	Rice, Alyssa		1-3	0-0	0-0		1	2	4	2	0	1	0	0	10
40	Team		1-3	0-0	0-0	3	1	4	- 4	~	U		0	~	10
3FC	Totals 5 % 1st Half: 19-45 42.2% 6 % 1st Half: 5-14 35.7% 6 % 1st Half: 4-5 80.0%	2nd	half: 3-	8-28 -29 27.6 -14 21.4 -8 62.5	4% Gan	21 ne: 2 ne: 8	25 ?7-74 8-28 9-13	28	22 .5% .6% .2%	71	12	20	3		200 Deadball tebounds 1
3FC F1	% 1st Half: 19-45 42.2% % 1st Half: 5-14 35.7%	2nd 2nd	i half: 8- i half: 3- i half: 5	-29 27.6 -14 21.4 -8 62.5	5% Gan 4% Gan	21 ne: 2 ne: 8 ne: 9	9-13	36 28 69	.5% .6%	71	12	20	3		Deadball
3FC F1	6 % 1st Half: 19-45 42.2% 6 % 1st Half: 5-14 35.7% 6 % 1st Half: 4-5 80.0% 6 mtral Michigan 68 • 1-	2nd 2nd	i half: 8- i half: 3- i half: 5 Total	-29 27.6 -14 21.4 -8 62.5 3-Ptr	5% Gan 4% Gan 5% Gan	21 me: 2 me: 8 me: 9	9-13	36 28 69 ds	.5% .6% .2%	,				R	Deadball tebounds 1
3F0 F1 Ce	6 % 1st Half: 19-45 42.2% 6 % 1st Half: 5-14 35.7% 7 % 1st Half: 4-5 80.0% ntral Michigan 68 • 1- Player	2nd 2nd	i half: 8- i half: 3- i half: 5 Total	-29 27.6 -14 21.4 -8 62.5 3-Ptr	5% Gan 4% Gan	21 me: 2 me: 8 me: 9	9-13	36 28 69 ds Tot	.5% .6% .2%	71 TP 8	12 A 3		Bik	Sti	Deadball
3F0 F1 Ce	6 % 1st Half: 19-45 42.2% 6 % 1st Half: 5-14 35.7% 6 % 1st Half: 4-5 80.0% 6 mtral Michigan 68 • 1-	2nd 2nd -1	i half: 8- i half: 3- i half: 5 Total FG-FGA	-29 27.6 -14 21.4 -8 62.5 3-Ptr FG-FGA	5% Gan 4% Gan 5% Gan FT-FTA	21 me: 2 me: 8 me: 9 Reb	9-13	36 28 69 ds	.5% .6% .2%	ТР	А	то		R	Deadball tebounds 1 Min
3F0 F1 Ce ## 20	*** 1st Half: 19-45 42.2% *** 1st Half: 5-14 35.7% *** 1st Half: 4-5 80.0% ntral Michigan 68 1- Player COTTON, Jewel	2nd 2nd -1	half: 8- half: 3- half: 5 Total FG-FGA 3-7	29 27.6 -14 21.4 -8 62.5 3-Ptr FG-FGA 0-0	5% Gan 4% Gan 5% Gan FT-FTA 2-4	21 me: 2 me: 8 me: 9 Reb 0ff 1 2	9-74 8-28 9-13 00un Def 3	36 28 69 ds <u>Tot</u>	.5% .6% .2% PF 3	TP 8	<u>A</u>	<u>то</u> 3	Blk 2	sti	Min 25
3FG F1 Ce ## 20 32	% 1st Half: 19-45 42.2% % 1st Half: 5-14 35.7% % 1st Half: 4-5 80.0% ntral Michigan 68 • 1- Player COTTON, Jewel BRACEY, Jas'Mine	2nd 2nd -1	Total FG-FGA 3-7 3-7	29 27.6 -14 21.4 -8 62.5 3-Ptr FG-FGA 0-0 0-0	5% Gan 4% Gan 5% Gan FT-FTA 2-4 3-6	21 me: 2 me: 8 me: 9 Reb 0ff 2 8	27-74 8-28 9-13 00un Def 3 2	36 28 69 ds Tot 5 10	.5% .6% .2% PF 3 2	ТР 8 9	A 3 0	<u>то</u> 3 4	Blk 2 4 0 0	Stl 2	Min 25 22
3FG F1 Ce ## 20 32 03	% 1st Half: 19-45 42.2% % 1st Half: 5-14 35.7% % 1st Half: 4-5 80.0% ntral Michigan 68 • 1- Player COTTON, Jewel BRACEY, Jas'Mine GREEN, Jessica TAMM, Kerby BRADFORD, Crystal	2nd 2nd -1 f f g	thaif: 8- thaif: 3- thaif: 5 Total <u>FG-FGA</u> 3-7 7-20 1-3 2-12	29 27.6 -14 21.4 -8 62.5 <u>FG-FGA</u> 0-0 0-0 1-6 1-3 0-3	FT-FTA 2-4 3-6 1-2 0-0 2-2	21 me: 2 me: 8 me: 9 Reb Off 2 8 3 0 0	27-74 8-28 9-13 00un Def 3 2 1 1 6	36 28 69 ds <u>Tot</u> 5 10 4 1 6	PF 3 2 1 4	TP 8 9 16 3 6	A 3 0 2 2 4	TO 3 4 1 0 5	Blk 2 4 0 1	Stl 2 2 2 1 0	Min 25 22 29 26 30
3FG F1 Ce 20 32 03 12	:% 1st Half: 19-45 42.2% % 1st Half: 5-14 35.7% % ist Half: 4-5 80.0% ntral Michigan 68 • 1- Player COTTON, Jewel BRACEY, Jas'Mine GREEN, Jessica TAMM, Kerby BRADFORD, Crystal TURNER, Da'Jourie	2nd 2nd -1 f f g g	thaif: 8- thaif: 3- thaif: 5- Total FG-FGA 3-7 7-20 1-3 2-12 0-2	29 27.6 -14 21.4 -8 62.5 	FT-FTA 6% Gan 5% Gan	21 me: 2 me: 8 me: 9 Reb Off 1 2 8 3 0 0 1	27-74 8-28 9-13 Def 3 2 1 1 6 3	ds Tot 5 10 4 1 6	PF 3 2 1 4 0	TP 8 9 16 3 6 0	A 3 0 2 2 4 0	TO 3 4 1 0 5 2	Blk 2 4 0 1 0	Stl 2 2 1 0 0	Min 25 22 29 26 30 13
3FG F1 20 32 03 12 23 01 02	36 ist Half. 19.45 42.266 56 ist Half. 5.14 35.766 76 ist Half. 4-5 80.076 ntral Michigan 68 • 1- Player COTTON. Jewel BRACEY, Jas'Mine GREEN, Jessica TAMM, Kerby BRADFORD, Crystal TURNER, Da'Jourie JONES, Lorreal	2nd 2nd -1 f f g g	thalf: 8- half: 3- half: 5 Total FG-FGA 3-7 3-7 7-20 1-3 2-12 0-2 3-8	29 27.6 -14 21.4 -8 62.5 3-Ptr FG-FGA 0-0 0-0 1-6 1-3 0-3 0-0 0-0 0-0	FT-FTA 676 677 678 678 678 678 679 679 679 679 679 679 679 679	21 me: 2 me: 8 me: 9 Reb 0 ff 2 8 3 0 0 1 5	27-74 8-28 9-13 Def 3 2 1 1 6 3 5	ds Tot 5 10 4 1 6 4 10	PF 3 2 1 4 0	TP 8 9 16 3 6 0 12	A 3 0 2 4 0 0	TO 3 4 1 0 5 2 2	Blk 2 4 0 1 0 1	Stl 2 2 2 1 0 3	Min 25 22 29 26 30 13 28
3FC F1 20 32 03 12 23 01 02 10	36 1st Half: 19-45 42.2% 36 1st Half: 5-14 35.7% 36 1st Half: 4-5 80.0% ntral Michigan 68 • 1- Player COTTON, Jewel BRACEY, Jas'Mine GREEN, Jessica TAMM, Kerby BRADFORD, Crystal TURNER, Da'Jourie JONES, Lorreal BREEN, Cassandra	2nd 2nd -1 f f g g	Total FG-FGA 3-7 7-20 1-3 2-12 0-2 3-8 3-4	29 27.6 14 21.4 -8 62.5 G-FGA 0-0 0-0 1-6 1-3 0-3 0-0 0-0 0-0 3-3	FT-FTA Gan 5% Gan 5% Gan FT-FTA 2-4 3-6 1-2 0-0 2-2 0-0 6-9 2-2	21 me: 2 me: 8 me: 9 Reb 0 ff 2 8 3 0 0 1 5 0	27-74 8-28 9-13 Def 3 2 1 1 6 3 5 4	36 28 69 ds <u>Tot</u> 5 10 4 1 6 4 10 4	PF 3 2 1 4 0 1 2	TP 8 9 16 3 6 0 12 11	A 3 2 2 4 0 0 0	TO 3 4 1 0 5 2 2 2 2	Blk 2 4 0 1 0 1 0	Sti 2 2 2 2 1 0 3 0 3 0	Min 25 22 29 26 30 13 28 15
3FG FT 20 32 03 12 23 01 02 10 14	36 ist Half 19.48 42.36 36 ist Half 5.14 35.7% 76 ist Half 5.14 35.7% 76 ist Half 5.14 35.7% 76 ist Half 4.5 80.0% ntral Michigan 68 • 1 - Player COTTON, Jewel BRACEV, Jas'Mine GREEN, Jessica TAMM, Kerby BRADFORD, Crystal TURNER, Da'Jourie JONES, Lorreal BREEN, Cassandra CORLEY, Amani	2nd 2nd -1 f f g g	d half: 8. d half: 3- d half: 5 FG-FGA 3-7 7-20 1-3 2-12 0-2 3-8 3-4 1-1	29 27.6 -14 21.4 -8 62.5 FG-FGA 0-0 0-0 1-6 1-3 0-3 0-0 0-0 0-0 0-0 0-0 0-0 0-0 0-0 0	FT-FTA 3% Gan 3% Gan 2-4 3-6 1-2 0-0 2-2 0-0 6-9 2-2 0-0	21 me: 2 me: 8 me: 9 Reb 0 ff 2 8 3 0 0 1 5 0 0 1 5 0 0	27-74 8-28 9-13 Def 3 2 1 3 2 1 6 3 5 4 2	ds 10 4 10 4 10 4 10 4 2	PF 3 2 1 1 4 0 1 2 0	TP 8 9 16 3 6 0 12 11 2	A 3 2 2 4 0 0 0 0	TO 3 4 1 5 2 2 2 2 2	Blk 2 4 0 1 0 1 0 0	Stl 2 2 0 2 1 0 0 3 0 0	Min 25 22 29 26 30 13 28 15 11
3FC F1 20 32 03 12 23 01 02 10	36 1st Half: 19-45 42.2% 36 1st Half: 5-14 35.7% 36 1st Half: 4-5 80.0% ntral Michigan 68 + 1- Player COTTON, Jewel BRACEY, Jas'Mine GREEN, Jessica TAMM, Kerby BRADFORD, Crystal TURNER, Da'Jourie JONES, Lorreal BREEN, Cassandra CORLEY, Amani LYNN, Chelsea	2nd 2nd -1 f f g g	Total FG-FGA 3-7 7-20 1-3 2-12 0-2 3-8 3-4	29 27.6 14 21.4 -8 62.5 G-FGA 0-0 0-0 1-6 1-3 0-3 0-0 0-0 0-0 3-3	FT-FTA Gan 5% Gan 5% Gan FT-FTA 2-4 3-6 1-2 0-0 2-2 0-0 6-9 2-2	21 me: 2 me: 8 0ff 2 8 3 0 1 2 8 3 0 0 1 5 0 0 0 0	27-74 8-28 9-13 Def 3 2 1 1 6 3 5 4 2 0	ds Tot 5 10 4 10 4 10 4 20 0	PF 3 2 1 4 0 1 2	TP 8 9 16 3 6 0 12 11	A 3 2 2 4 0 0 0	TO 3 4 1 0 5 2 2 2 2	Blk 2 4 0 1 0 1 0	Sti 2 2 2 2 1 0 3 0 3 0	Min 25 22 29 26 30 13 28 15
3FG FT 20 32 03 12 23 01 02 10 14	36 ist Half 19.48 42.36 36 ist Half 5.1 43.57% 76 ist Half 5.1 43.57% 76 ist Half 5.1 43.57% 76 ist Half 5.1 43.57% 76 ist Half 4.5 80.0% ntral Michigan 68 • 1- Player COTTON, Jewel BRACFCND, Jewel BRACFCND, Crystal TURNER, Da'Jourie JONES, Lorreal BREEN, Cassandra CORLEY, Amani LYNN, Chelsea Team	2nd 2nd -1 f f g g	t half: 8- t half: 3- t half: 5- Total FG-FGA 3-7 7-20 1-3 2-12 0-2 3-8 3-4 1-1 0-0	29 27.6 -14 21.4 -8 62.5 3-Ptr FG-FGA 0-0 0-0 1-6 1-3 0-0 0-0 3-3 0-0 0-0 3-3 0-0	5% Gan 4% Gan 5% Gan 5% Gan 2-4 3-6 1-2 0-0 2-2 0-0 6-9 2-2 0-0 1-2	21 me: 2 me: 8 0ff 2 8 3 0 0 1 5 0 0 1 5 0 0 1	27-74 8-28 9-13 0000n 000 1 3 2 1 1 6 3 2 1 1 6 3 5 4 2 0 1	ds Tot 5 10 4 10 4 10 4 10 4 20 2 0 2	PF 3 2 1 1 2 0 1 2 0 0	TP 8 9 16 3 6 0 12 11 2 1	A 3 2 2 4 0 0 0 0 0 0	TO 3 4 1 0 5 2 2 2 2 2 2 1	Blk 2 4 0 1 0 1 0 0 0 0	Stil 2 0 2 1 0 0 3 0 0 0 0 0 0	Min 25 22 29 26 30 13 28 15 11 1 1
3FG F1 20 32 03 12 23 01 02 10 14 15	36 1st Half: 19-45 42.2% 36 1st Half: 5-14 35.7% wist Half: 4-5 60.0% Intral Michigan 68 • 1 - Player COTTON, Jewel BRACEY, Jas'Mine GREEN, Jessica TAMM, Kerby BRADFGRD, Crystal URNER, Da'Jourie JONES, Lorreal BREEN, Cassandra CORLEY, Amani LYNN, Chelsea Team Totals	2nc 2nc -1	d half: 8- d half: 3- d half: 3- d half: 5 Total FG-FGA 3-7 7-20 1-3 2-12 0-2 3-8 3-4 1-1 0-0 23-64	2-9 27.6 -14 21.4 -8 62.5 G-FGA 0-0 0-0 1-6 1-3 0-0 0-0 3-3 0-0 0-0 3-3 0-0 0-0 5-15	Gan 3% Gan 3% Gan 2-4 3-6 1-2 0-0 2-2 0-0 6-9 2-2 0-0 1-2 17-27	21 me: 2 me: 8 0 0 1 5 0 0 0 1 5 0 0 1 5 0 0 0 1 2 2 8 3 0 0 0 1 5 0 0 0 1 2 2 0 0 0 1 2 0 0 0 1 1 5 0 0 0 1 1 1 1 1 1 1 1 1 1 1	27-74 8-28 9-13 0000 0 0 1 1 6 3 2 1 1 6 3 5 4 2 0 1 28	ds Tot 5 10 4 10 4 10 4 10 4 20 2 48	PF 3 2 1 1 2 0 0 1 2 1 2 1 1 2 0 1 2 1 1 2 0 1 2 1 1 2 0 0	TP 8 9 16 3 6 0 12 11 2	A 3 2 2 4 0 0 0 0 0 0	TO 3 4 1 5 2 2 2 2 2	Blk 2 4 0 1 0 1 0 0	Stil 2 0 2 1 0 0 3 0 0 0 8	Min 25 22 29 26 300 13 28 15 11 1 200
3FC F1 20 32 23 12 23 01 02 10 14 15 FC 3FC F1	3% 151 Half 19.45 42.2%, 5% 151 Half 5.14 35.7%, 7% 151 Half 4.5 80.0%, httal Michigan 68 • 1 - Player COTTON, Jewell BRACEV, Jas'Mine GREEN, Jessica TAMM, Kerby BRADFCRD, Crystal TURNER, Da'Jourie JONES, Lorreal BREEN, Cassandra CORLEY, Asmandra LINN, Chelsea Team Totals % 151 Half 10-35 28.6%, % 151 Half 1-7 11.3%	2nc 2nc -1	i half: 8. i half: 3. i half: 5. FG-FGA 3.7 7-20 1.3 1-3 2.12 0-2 3.8 3.4 1.1 0-0 2.3-8 3.4 1.1 0-10 2.3-64 i half: 13 i half: 10	2-29 27.6 1-14 21.4 -8 62.5 3-Ptr FG-FGA 0-0 1-6 1-3 0-0 0-0 3-3 0-0 0-0 5-15 -29 44.6 -8 50.0 -17 58.8	Gam 5% Gam 1% Gam 5% Gam 1% Gam 2-4 3-6 1-2 0-0 2-2 0-0 2-2 0-0 2-2 0-0 2-2 0-0 1-2 1-2 17-27 3% 3% Gan	21 me: 2 me: 8 0ff 2 8 3 0 0 1 5 0 0 1 5 0 0 1	27-74 8-28 9-13 00000 0000 3 2 1 1 6 3 2 1 1 6 3 5 4 2 0 1 28 3-64 5-15	36 28 69 ds Tot 5 10 4 1 6 4 10 4 2 0 2 48 35 33	.5% .6% .2% PF 3 2 1 1 4 0 1 2 0 0 1 1 4 3% 3%	TP 8 9 16 3 6 0 12 11 2 1	A 3 2 2 4 0 0 0 0 0 0	TO 3 4 1 0 5 2 2 2 2 2 2 1	Blk 2 4 0 1 0 1 0 0 0 0	Stil 2 0 2 1 0 0 0 0 0 0 0 0 0 0 0 0 0	Min 25 22 29 26 30 13 28 15 11 1 1
3FC FT 20 32 03 12 23 01 02 10 14 15 FC 3FC FT 00ffic Tech	% 1st Half: 19-45 42.2% % 1st Half: 5-14 35.7% % 1st Half: 4-5 80.0% ntral Michigan 68 1- Player COTTON, Jewel BRACEY, Jas'Mine GREEN, Jessica COTTON, Jewel BRADFORD, Crystal TURNER, Da'Jourie JONES, Lorreal BREEN, Cassandra DREEN, Cassandra CORLEY, Amani LYNN, Chelsea Team Totals 1-7 14.3%	2nc 2nc -1 f f g g g g 2nc 2nc 2nc 2nc	i half: 6 i half: 3 i half: 5 Total FG-FGA 3-7 7-20 1-3 2-12 0-2 3-8 3-4 1-1 0-0 23-64 i half: 13 i half: 4 j half: 13 j half: 4	2-29 27.6 -14 21.4 -8 62.5 3-Ptr FG-FGA 0-0 0-0 1-6 1-3 0-0 0-0 1-6 1-3 0-0 0-0 0-0 5-15 -29 44.8 -8 50.0 -17 58.8 er	Gar 5% Gar 6	21 ne: 2 ne: 6 off 2 8 3 0 0 1 5 0 0 1 20 ne: 2	27-74 8-28 9-13 00000 0000 3 2 1 1 6 3 2 1 1 6 3 5 4 2 0 1 28 3-64 5-15	36 28 69 ds Tot 5 10 4 1 6 4 10 4 2 0 2 48 35 33	.5% .6% .2% PF 3 2 1 1 4 0 1 2 0 0 1 1 4 3% 3%	TP 8 9 16 3 6 0 12 11 2 1	A 3 2 2 4 0 0 0 0 0 0	TO 3 4 1 0 5 2 2 2 2 2 2 1	Blk 2 4 0 1 0 1 0 0 0 0	Stil 2 0 2 1 0 0 0 0 0 0 0 0 0 0 0 0 0	Min 25 22 29 26 30 1<
3FG F1 20 32 03 12 23 01 02 10 14 15 FG 3FG F1 Office Atte	3 % 151 Half 10-45 42.2% 5% 151 Half 5-14 35.7% 7% 151 Half 5-14 35.7% 7% 151 Half 5-14 35.7% For the second s	2nc 2nc -1 f f g g g g 2nc 2nc 2nc 2nc	t half: 8 t half: 3 t half: 3 t half: 5 Total FG-FGA 3-7 7-20 1-3 2-12 0-2 3-8 3-4 1-1 0-0 23-64 t half: 13 t half: 10 t	2-29 27.6 -14 21.4 -8 62.5 3-Ptr FG-FGA 0-0 0-0 1-6 1-3 0-0 0-0 1-6 1-3 0-0 0-0 0-0 5-15 -29 44.8 -8 50.0 -17 58.8 er	Gar 5% Gar 6	21 ne: 2 ne: 6 off 2 8 3 0 0 1 5 0 0 1 20 ne: 2	27-74 8-28 9-13 0000 000 1 2 3 2 1 1 3 2 1 1 6 3 5 4 2 0 1 2 8 3-64 4 5-15 7-27	ds Tot 5 10 4 10 4 10 4 10 4 10 4 20 2 48 33 33 63	.5% .6% .2% PF 3 2 1 1 4 0 1 2 0 0 0 1 1 4 0 1 2 0 0 0 1 1 4 0 0 0 0	TP 8 9 16 3 6 0 12 11 2 1 1 68	A 3 0 2 2 2 4 0 0 0 0 0 0	TO 3 4 1 0 5 2 2 2 2 1 22 2nd	Blk 2 4 0 0 1 0 1 0 0 0 8 8	Stil 2 0 2 1 0 0 3 0 0 0 8 1 8	Min 25 22 26 30 13 28 15 11 200 Deschall 200 Deschall bebounds 6.1
3FG F1 20 32 03 12 23 01 22 30 10 10 10 11 15 FC 3FG 3FG 7F1 00 ffid Tech Atte	% 1st Half 19.45 42.2% % 1st Half 5.14 35.7% % 1st Half 5.14 35.7% % 1st Half 5.40 35.7% mtral Michigan 68 • 1- Player COTTON, Jewel BRACCY, Jas'Mine GREEN, Jessica TAMM, Kerby BRADFORD, Crystal URAPCRD, Crystal URAPCRD, Crystal JONES, Lorreal BREEN, Cassandra CORLEY, Amani LYNN, Chelsea Team Totals % 1st Half 1.7 16.3% 36.1st Half 1.7 10.0% 36.1st Half 1.7 16.3% 131: Barb Smith, Bob Enterlininal (JOLIS: #13/9 Kentucky- Mannee: 236 131: Barb Smith, Bob Enterlininal (JOLIS: #13/9 Kentucky- 1.9% Yo Kentucky 1 Yo Kentucky	2nc 2nc -1 f f g g g g 2nc 2nc 2nc 2nc 2nc	i half: 3: i half: 3: Total FG-FGA 3.7 7.20 1-3 2-12 0-2 3:8 3-4 1-1 0-0 23-64 i half: 10 23-64 i half: j half: 10 za-64 j half: j half: 10 23-64 j half: j half: 10 2a-64 j half: j half: 2 2. Central 2 2. Malf: 10	2-9 27.6 14 21.4 -8 62.5 3-Ptr FG-FGA 0-0 0-0 1-6 1-3 0-3 0-0 0-0 3-3 0-0 0-0 5-15 -29 44.8 -8 50.0 -17 58.8 ar Michigan-	Gar 5% Gar 6	21 me: 2 me: 8 me: 9 me: 9 me: 9 me: 9 me: 9 me: 9 me: 1 me:	27-74 8-28 9-13 00000 0000 3 2 1 1 6 3 2 1 1 6 3 5 4 2 0 1 28 3-64 5-15	ds Tot 5 10 4 10 4 10 4 10 4 10 4 20 2 48 33 33 63	55% 56% 22% PF 3 2 1 1 4 0 0 1 2 0 0 0 14 .0%	TP 8 9 16 3 6 0 12 11 2 1 1 68	A 3 0 2 2 4 0 0 0 0 0 0 11	TO 3 4 1 0 5 2 2 2 2 1 22 22 1	Blk 2 4 0 0 1 0 1 0 0 0 8 8	Stil 2 0 2 1 0 0 3 0 0 0 8 1 8	Min 25 22 29 26 30 1<

Notables: The Cats led by as many as 20 points in the game ... CMU pulled as close as three points twice, the final time with 40 seconds to go in the game ... CMU outscored UK 40-24 in the second half ... O'Neill hit a career-high tying five 3s ... Marked UK's eight straight road win in the regular season vs. a non-conference foe.



ILLINOIS 77, #9/10 KENTUCKY 71

NOV. 27, 2014 • ST. THOMAS, V.I. (UVI SPORTS & FITNESS CENTER)

TK		Basketball I 1/14 7:00 p.	llinois	vs Kent	ucky			s				EC
Illinois 77 • 5-0												
		Total	3-Ptr			ounds						1
## Player				FT-FTA		Def Tot	PF	TP		ОВ		
32 WHITE, Chatrice	f	10-13	1-1	2-2	0	4 4	4	23	0	3	3 2	
34 GRANT, Jacqui	f	4-10	1-4	0-0	1	56	5	.9	1	3	2 0	
15 SIMMONS, Kyley	g	2-7	2-6	11-12	0	1 1	2	17	1		0 0	
20 CARTER, Brittany	g	2-7	1-3	0-0	0	55 23	4	5 22	8 1	2	1 5 0 3	
22 CRAWFORD, Ivory 05 ODEN, Nia	g	7-10	0-0	8-12		2 3	4	22	0		0 0	
		0-0	0-0	1-2	1	3 4	3	1	6	6	0 0	
		0-0	0-0	0-1		3 4	0	ö	õ	õ	0 0	
 McCONNELL, Ashley CATTENHEAD, Kenne 		0-0	0-0	0-1	Ö	0 0	3	ö	0	2	0 0	
25 CATTENHEAD, Kenne Team	ay	0-0	0-0	0-1	2	5 7	3	9	0	2	0 0	3
Totals		25-47	5-14	22-30		25 30	27	77	17 3	25	6 10	200
FG % 1st Half: 12-23 52.25 3FG % 1st Half: 2-7 28.69 FT % 1st Half: 8-14 57.19 Kentucky 71 • 4-1	6 2n	d half: 13 d half: 3 d half: 14	-7 42.9	9% Gar	ne: 25 ne: 5 ne: 23		1.2% 1.7% 1.3%					Deadball Rebounds 4,1
		Total	3-Ptr			ounds						
## Player				FT-FTA		Def Tot	PF	TP		ОВ		
05 Goodin-Rogers, Kyvir	l f	2-5	0-0	4-6	3	3 6	2	8	0	1	1 0	
50 Bishop, Azia	с	6-7	0-0	1-6	4	3 7	2	13	0	2	1 1	
oo O'Neill, Jennifer	g	5-11	0-3	7-8	0	2 2	5	17	2	2	0 0	
03 Thompson, Janee	g	2-9	0-2	1-2	1	1 2	4	5	2 3	6	1 1	
13 Goss, Bria	g	2-5	0-0	0-0	1	0 1 2 2	5	4	3	2	0 0	
15 Harper, Linnae		0-5	0-1	2-2	0		4	2		3	0 3	
 24 Coe, Jaycee 25 Epps, Makayla 		0-0	0-0	0-0	0	0 0 4 5	0	20	0	0	0 1	
 25 Epps, Makayla 35 Jennings, Alexis 		0-2	0-0	0-0	1	4 5	ő	20	õ	1	0 2	
45 Rice, Alyssa		1-3	0-0	0-0	1	1 2	2	2	0	3	1 0	
Team		1-5	0-0	0-0	2	3 5	~	-	0	1		
Totals		25-58	0-6	21-33		20 34	26	71	10 2	21	4 8	200
FG % 1st Half: 13-31 41.9 3FG % 1st Half: 0-2 0.0 FT % 1st Half: 7-13 53.8 Officials: Denise Brooks, Bryan Technical fouls: Illinois-None. k Attendance:	6 2n 6 2n Brune entucl	d half: 14 tte, Linda ky-None.	-4 0.0 -20 70.0 Miles	0% Gan 0% Gan			.1% .0% .6%					Deadball Rebounds 5,1
2014 ezybonds Global Payment Women's Basketball Tourname					s							
Score by periods	1st 34		otal 77			Points	In Paint	Of T/0		nd ance	Fast Break	Bench

Notables: UK fell in the opening game of the Paradise Jam, its first loss to an unranked opponent since falling at Florida on Feb. 9, 2014 ... UK's 367-game streak of hitting at least one 3-pointer was snapped ... Epps' 20 points were a career-high ... O'Neill scored 14 of her 17 points in the second half ... It marked UK's fourth straight loss to Illinois in the all-time series.

	#9/3 NOV. 29 203) KEN • ST.												
U	100		Basketball /14 9:15 p.	Kentu	cky vs l	JSF				cs				5	ED
Ker	ntucky 61 • 6-1														
			Total	3-Ptr			oun			rel		-		ايتم	
##	Player Goodin-Rogers, Kyvin	r	FG-FGA 0-1	FG-FGA 0-0	FT-FTA O-O	Off	Def 8	Tot 8	PF 4	TP	A 1	<u>то</u> 4	Blk O	StI	<u>Min</u> 21
05 50	Bishop, Azia	f	0-1	0-0	1-2	2	8	10	4	1	ò	4	2	1	15
00	O'Neill, Jennifer	g	7-17	0-0	3-3	ō	1	1	2	17	1	2	ō	ó	28
03	Thompson, Janee	g	4-7	0-0	7-10	0	2	2	3	15	1	0	0	0	32
3	Goss, Bria	g	3-7	1-2	3-4	3	2	5	2	10	0	1	1	0	30
5	Harper, Linnae		1-6	0-0	1-2	2	1	3	1	3	1	2	0	0	17
25	Epps, Makayla Jennings, Alexis		3-8	0-0	6-13 0-0	1	1	2	3	12	2	1	0	0	29
45	Rice, Alyssa		1-5	0-0	1-2	2	3	5	3	3	1	2	1	ő	19
5	Team		1-5	0-0	1-2	1	4	5	5	3		1		~	1.7
	Totals		19-53	1-2	22-36	13	31	44	23	61	7	14	5	1	200
	F 57 • 5-2 Player		Total	3-Ptr	FT-FTA		ooun Def		PF	трІ	А	то	BIK	Sti	Min
20	FERREIRA, Laura	r	1-5	1-4	4-7	3	2	5	3	7	0	0	0	1	23
24	JENKINS, Alisia	f	2-9	0-0	2-2	1	4	5	4	6	0	2	1	0	35
15	WEBER, Katelyn	с	0-0	0-0	0-2	0	1	1	4	0	0	0	0	0	11
0	WILLIAMS, Courtney	9	10-27	0-3	3-4	0	5	5	1	23	2	1	1	2	34
23	STRINGFIELD, Shaleth TAYLOR, Tamara	9	3-4	2-5	1-2 0-0	0	3 1	3	4	7	1 1	1	0	0	15 20
3	MARCOS CANEDO, Laur		0-4	0-1	0-0		2	- 3	2	ő	1	1	0	0	26
4	CASHIN, Paige		0-0	0-0	0-0	ó	ō	ŏ	õ	ŏ	ò	ò	ŏ	ŏ	2
5	NAYLOR, Shavontae		2-4	0-0	2-4	3	з	6	4	6	0	0	0	0	18
22	FLORES, Laia		0-0	0-0	0-1	0	0	0	0	0	1	0	0	0	4
12	JESPERSEN, Maria		0-1	0-0	0-0	0	3	3	0	0	0	0	0	0	12
	Team Totals		21-61	3-13	12-22	12	26	38	26	57	6	7	2	3	200
FG	% 1st Half: 13-34 38.2% % 1st Half: 2-9 22.2% % 1st Half: 1-4 25.0%	2nd 2nd	i half: 8 i half: 1 i half: 11	27 29.6 -4 25.0 -18 61.1	5% Gar 0% Gar 1% Gar	ne: 2	1-61 3-13	34 23	.4%	571	0		-		eadball bounds 6
ech Atter 2014 Prese Cent REEF	ials: Dee Kantner, Mark Merri nical fouls: Kentucky-None. U dance: 2347 ezybonds Global Payments S nited by Basketball Travelers ucky wins the REEF DIVISION Division	SF- yst	None. ems, U.S.	Virgin Isl		idise .	lam								
		st 6		otal 51			Point	s	In Paint	Off T/C		2nd hance		ak I	Bench
JSF		8		57			UK		18	2		3	1	2	18
	-G - UK 2nd-00:33, USF 2nd-00: st lead - UK by 5 2nd-00:08, US	D1.					USF		s	core tie ad cha	id - 2	· 2 time		0	1.4

Notables: UK won the Reef Division of the Paradise Jam ... Epps was named MVP, while O'Neill was named to the All-Tournament team ... UK trailed for the first 32:45 of the game before taking its first lead at 5:36 to go ... Epps had 11 points in the second half.



#9/10 KENTUCKY 92, OKLAHOMA 88 OT

SFC

NOV. 28, 2014 • ST. THOMAS, V.I. (UVI SPORTS & FITNESS CENTER)

Official Basketball Box Score – Game Totals – Final Statistics Kentucky vs Oklahoma 11/28/14 7:00 p.m.AST at St. Thomas, U.S. Virgin Islands

Kentucky 92

			Total	3-Ptr		Reb	ounds							
**	Player			FG-FGA			Def To			A		Blk		Min
05	Goodin-Rogers, Kyvin	f	0-1	0-1	1-2	1			2 1	0	0	1	0	3
50	Bishop, Azia	f	2-5	0-0	0-1	1			2 4	0	2	1	1	24
00	O'Neill, Jennifer	9	2-10	2-5	6-8	1			5 12	0	1	0	1	20
03	Thompson, Janee	9	3-14	1-5	4-5	0			3 11	0	3	0	0	38
13	Goss, Bria	9	1-6	0-3	5-10	2			2 7	1	з	0	2	33
15	Harper, Linnae		10-21	1-3	2-6	7	5 1		1 23	2	5	0	- 4	33
25	Epps, Makayla		9-14	0-1	11-15	3	71		3 29	4	2	1	3	41
35	Jennings, Alexis		0-2	0-1	3-4	0			1 3	0	4	1	0	12
45	Rice, Alyssa		0-4	0-0	2-2	1			5 2	0	2	1	0	21
	Team					1		3						
	Totals		27-77	4-19	34-53	17	29 4	6 30	92	7	22	5	11	225
FG	% 1st Half: 10-29 34.5%	2nc	half: 12	-39 30.8	3% OT:	5-9	55.	5%	Game:	27-	77 :	35.19	6 1	Deadb
3FG	% 1st Half: 2-8 25.0%			10 20.0		0-1	0.0	2%	Game:	4-1	19 3	21.19	6 R	tebour
FT	% 1st Half: 13-21 61.9%	2nc	i half: 18	-24 75.0	0% OT:	3-8	37.	5%	Game:	34-	53 6	54.29	6	18,1
~ .	lahoma 88 • 3-2													
U R	ianoma 88 • 3-2		Total	3-Ptr			ounds							
													1	
##	Player			FG-FGA			Def To			A		Blk	Stl	Mir
24	CAMPBELL, Sharane	f	7-12	2-2	7-11	1			23	3	6	0	3	40
32	WILLIAMS, Lanesia	f	4-10	0-0	0-0	1		2 !		1	0	1	0	21
42	WILLIAMS, Kaylon	С	2-4	0-0	1-2	3			5 5	0	3	0	0	19
10	LITTLE, Peyton	9	5-9	0-1	1-2	0			5 11	0	4	0	1	25
21	ORTIZ, Gabbi	9	4-8	1-4	0-4	3			59	4	7	0	1	41
01	KORNET, Nicole		7-14	3-6	4-5	0			5 21	1	2	0	1	27
02	EDWARDS, T'ona		0-2	0-1	2-2	0			2 2	0	0	0	0	3
11	WYATT, Derica		0-1	0-1	0-2	0			0 0		0	0		- 9
13	RITCHIE, Whitney		0-0	0-0	0-0	0			0 0	0	0	0	0	0+
23	MANNING, Maddie		1-3	0-1	1-2	0			1 3	0	4	0	0	5
25	CARTER, Gioya		1-4	0-0	0-0	2			52	1	1	0	0	13
30	TREECE, McKenna		1-4	0-1	2-3	2			34	0	2	1	0	22
	Team					2		3					_	
	Totals		32-71	6-17	18-33	14	33 4	7 40) 88	12	29	2	7	225
				-24 62.5		3-8	37.		Game:					Deadb
				-5 60.0		1-5	20.		Game: Game:	6-		35.39		tebour 10.1
FI	% IST Hair: 8-10 80.0%	2nc	i nair: 8	42.1	1% 01:	2-4	50.0	1%	Game:	18-	33 5	54.57	6	10,1
	ials: Carla Fountain, Barb Smi													
	nical fouls: Kentucky-None. O	klał	noma-KOP	RNET, Nice	ole.									
	ndance: 1988 4 ezybonds Global Payments .		Manda I.											
	ented by Basketball Travelers	0.5	. virgin is	sianus Par	auise Jan									
	F DIVISION													
					_									
REEF			2nd OT	Total			Points		n O		2nd Chanc	Fa e Bro		Bencl
REEF Sco	re by periods 1:													
REEF Sco Ken	tucky 3	5	44 13		_		UK		0 3		10	2		57
REEF Sco Ken		5		92 88				4		0			9	

Notables: Epps charted a career-high in points and rebounds and recorded her first career double-double ... Harper inked her second double-double of the season ... UK clawed back from an eight-point deficit with just 1:20 to go in the game to force overtime ... Rice grabbed a career-high eight rebounds in the win ... Marked UK's first win over Oklahoma in school history.

\mathbf{O}	#13/13	3 K	ENTU	JCKY	82,	NO	R	۲H	ER	NI	٨E	NT	UC	K	Y 64
C	DEC.	32	014•	LEXI	NGTON	N, K	Y. (I	ME	MO	RIA	AL C	201	ISI	EUI	VI)
Y	\leq	Nort 12/3	Basketball : hern K 8/14 7:02 p	entucky	/ vs #1	3/1:	3 Ke	ntu	ucky	s				5	ED
Northerr	N Kentucky 64	• 4-4													
			Total	3-Ptr			ound								
## Player				FG-FGA			Def		PF	TP	A	то		Stl	Min
	, Melody	r	4-6	1-2	2-3	0	3	3	5	11	2	3	0	0	16
	ETY, Kaitlyn	с	6-10	1-3	0-0	0	7	7	5	13	0	3	1	1	26
	S, Shar'Rae	9	1-7	0-5	2-2	2	4	6	1	4	2 1	7	1	1	24
	H, Christine	9	2-5	3-6	2-2	2	0	2	4	13	2	3	0	1	19 38
	MAN, Kelley ERS, Faith	9	0-1	0-0	4-4 0-0	0	ò	- 6	1	ő	ő	1	ő	ő	38
	Y, Mikayla		0-0	0-0	0-0	Ö	ő	ŏ	ò	ŏ	ŏ	1	ő	ő	6
	EART. Rianna		0-2	0-1	0-1	1	3	4	4	ŏ	3	4	ő	ő	29
	H. Sarah		0-0	0-0	0-0	l ċ	ŏ	ō	1	ŏ	ŏ	ō	ŏ	ŏ	5
	ECHT, Kasey		0-4	0-3	2-2	ŏ	5	5	i	2	ŏ	ŏ	1	ŏ	14
	SON, Molly		4-6	0-1	4-4	1	2	3	5	12	õ	2	ò	1	20
Team						0	2	2							
Totals	5		21-50	6-23	16-18	9	27	36	29	64	10	26	3	5	200
	Half: 4-13 30.8% Half: 10-11 90.9% Kentucky 82 ●	2nd		-10 20.0 -7 85.7 3-Ptr		ne: (ne: 1		88	.1% .9%					R	ebounds 2
## Player				FG-FGA	FT-FTA		Def		PF	тр	А	то	Blk	Stil	Min
	in-Rogers, Kyvin	r	7-12	2-2	3-4	4	0	4	3	19	0	2	1	3	16
	p, Azia	c .	4-6	0-0	1-8	5	1	6	2	ģ.	3	3	ò	2	21
	I, Jennifer	g	1-4	0-0	0-0	١ŏ	ò	ŏ	4	ź	ŏ	3	ŏ	3	15
	pson, Janee	g	3-8	0-2	2-2	0	з	3	1	8	4	5	0	5	33
13 Goss,		g	4-5	1-2	7-10	2	2	4	1	16	0	0	0	2	28
	er, Linnae		5-10	0-0	3-7	3	0	3	2	13	4	1	0	1	24
	Makayla		4-11	1-2	2-4	0	6	6	0	11	1	0	0	0	32
	ngs, Alexis		0-3	0-1	1-4	0	4	4	2	1	0	1	0	0	18
45 Rice,	Alyssa		0-1	0-0	3-4	1	2	3	5	3	1	1	0	0	13
T			28-60	4-9	22-43	3	2	38	20	82	13	16	1	16	200
Team			ı ∠o-o0	4-9	22-43					o∠	13	10		10	200
Totals									.7%						Deadball
FG % 1st 3FG % 1st 3FG % 1st FT % 1st Officials: Jes Technical fo	Half: 15-29 51.7% Half: 4-8 50.0% Half: 11-17 64.7% sse Dickerson, Jennil uls: Northern Kentuc	2nd 2nd er Re	i half: 11 zac, Erica	-1 0.0 -26 42.3 Bradley	1% Gan 1% Gan		8-60 4-9 2-43	44	.4%						
FG % 1st 3FG % 1st 3FG % 1st FT % 1st Officials: Jes Technical fo	Half: 15-29 51.7% Half: 4-8 50.0% Half: 11-17 64.7% sse Dickerson, Jennil uls: Northern Kentuc	2nd 2nd er Re	i half: C i half: 11 zac, Erica	-1 0.0 -26 42.3 Bradley	1% Gan 1% Gan	ne:	4-9	44	.4%						ebounds
Totals FG % 1st 3FG % 1st FT % 1st Officials: Jes Technical fo Attendance: Score by p	Half: 15-29 51.7% Half: 4-8 50.0% Half: 11-17 64.7% ise Dickerson, Jennil uls: Northern Kentuc 4615 eriods	2nd 2nd er Re ky-No 1st	i half: C i half: 11 zac, Erica one. #13/ 2nd Te	-1 0.0 -26 42.3 Bradley 13 Kentuc	1% Gan 1% Gan	ne: 2	4-9 2-43	44 51	.4% .2% In	0		2nd	Fa	R	ebounds 8
Totals FG % 1st 3FG % 1st FT % 1st Officials: Jes Technical fo Attendance: Score by p Northern Ke	Half: 15-29 51.7% Half: 4-8 50.0% Half: 11-17 64.7% sse Dickerson, Jennil uls: Northern Kentuc 4615 eriods entucky	2nd 2nd er Re :ky-No 1st 34	i half: 0 i half: 11 zac, Erica one. #13/ <u>2nd To</u> <u>30 6</u>	-1 0.0 -26 42.3 Bradley 13 Kentuc	1% Gan 1% Gan	ne: 2	4-9	44 51	.4% .2%	0 T/	o c	2nd hance		R	ebounds
Totals FG % 1st 3FG % 1st FT % 1st Officials: Jes Technical fo Attendance: Score by p	Half: 15-29 51.7% Half: 4-8 50.0% Half: 11-17 64.7% sse Dickerson, Jennil uls: Northern Kentuc 4615 eriods entucky	2nd 2nd er Re ky-No 1st	i half: 0 i half: 11 zac, Erica one. #13/ <u>2nd To</u> <u>30 6</u>	-1 0.0 -26 42.3 Bradley 13 Kentuc	1% Gan 1% Gan	ne: 2	4-9 2-43 Point	44 51	.4% .2% In Paint	т/	0 0	hance	a Bro	st sak	ebounds 8 Bench

Notables: Goodin-Rogers scored 16 of her career-high 19 points in 10 minutes of play in the first half ... Goss' 16 points were a season high ... Marked UK's 47th regular-season non-conference win in Memorial Coliseum.

#13/13 KENTUCKY 77, #7/7 LOUISVILLE 68

DEC.7, 2014 • LOUISVILLE, KY. (KFC YUM! CENTER)

12/7/	14.												
KENTUCKY 77 • 8-1													
		Total	3-Ptr			ounds							
## Player			FG-FGA			Def To		TP	A	TO		StI	Min
05 Goodin-Rogers, Kyvin	f	1-4	0-2	4-4	0		5 5	6	1	2	0	2	20
50 Bishop, Azia 00 O'Neill, Jennifer	f	1-1	0-0	0-0	0		1 5 5 4	2 17	0	2 3	1	1	10 37
00 O'Neill, Jennifer 03 Thompson, Janee	g	5-10	1-1	8-10	2		5 2	19	ò	6	0	4	33
	g		1-1	0-0	1		5 2 1 3	11	2	2	1	4	35
 Goss, Bria Harper, Linnae 	g	5-6	1-2	1-3	0		1 3	12	2	2	0	-1	35
25 Epps, Makayla		4-11	0-0	2-3	1		4 0	10	2	2	0	2	30
35 Jennings, Alexis		0-0	0-0	0-0	ö			0	0	1	0	ő	30
45 Rice, Alyssa		0-3	0-0	0-0	2		3 4	0	0	1	0	1	15
Team		0-5	0-0	0-0	2		2		0		0	· 'I	15
Totals		27-60	3-7	20-30	9	25 3		77	8	21	2	12	200
			-3 66.7				42.9%					R	
FT % 1st Half: 4-11 36.4%		d half: 16	-19 84.2		ne: 2	0-30	56.7%					R	4,1
LOUISVILLE 68 • 8-1		d half: 16 Total	-19 84.2 3-Ptr	2% Gan	ne: 2 Reb	ounds	56.7%	трl		10	DIL		
LOUISVILLE 68 • 8-1	200	Total	-19 84.2 3-Ptr FG-FGA	2% Gan	Reb	ounds	56.7%	TP 11		<u>T0</u>		StI	4,1 Min
LOUISVILLE 68 • 8-1 ## Player 00 HAMMOND, Sara	2nd	Total FG-FGA 3-6	3-19 84.2 3-Ptr FG-FGA 0-2	FT-FTA	Reb Off I	o-30 ounds Def To 4	56.7% ot PF 5 4	11	0	3	0	Sti 1	4,1 <u>Min</u> 27
LOUISVILLE 68 • 8-1	2nd f f	Total FG-FGA 3-6 7-15	3-Ptr <u>FG-FGA</u> 0-2 0-0	9% Gan FT-FTA 5-6 3-6	Reb Off I 1	0-30 (ounds <u>Def To</u> 4	ot PF 5 4 9 4	11 17	0	3 5	0 1	StI 1	4,1 <u>Min</u> 27 27
LOUISVILLE 68 • 8-1 ## Player 00 HAMMOND, Sara 02 HINES-ALLEN, Myisha 04 MOORE, Mariya	2nd f f	Total FG-FGA 3-6 7-15 4-9	3-Ptr FG-FGA 0-2 0-0 0-2	FT-FTA 5-6 3-6 6-9	Reb 0ff 1 1 2	o-30 ounds Def To 4 4 8 4	ot PF 5 4 9 4 6 3	11 17 14	0 0 2	3 5 3	0 1 0	Stl 1 1 2	4,1 Min 27 27 36
LOUISVILLE 68 • 8-1 <i>**</i> Player 00 HAMMOND, Sara 14 HINES-ALLEN, Myisha 14 MOORE, Mariya 15 SMITH, Bria	2nd f f g	Total FG-FGA 3-6 7-15	3-Ptr <u>FG-FGA</u> 0-2 0-0	9% Gan FT-FTA 5-6 3-6	Reb Off I 1	ounds Def To 4 4 4 4	ot PF 5 4 9 4 6 3 4 4	11 17	0	3 5	0 1	StI 1	4,1 <u>Min</u> 27 27
LOUISVILLE 68 • 8-1 ## Player 00 HAMMOND, Sara 14 HINES-ALLEN, Myisha MOORE, Mariya 21 SMITH, Bria 22 SCHIMMEL, Jude	2nd f f	Total FG-FGA 3-6 7-15 4-9 3-6	3-Ptr FG-FGA 0-2 0-0 0-2 0-2 0-1	FT-FTA 5-6 3-6 6-9 9-10	Reb 0ff I 1 2 0	0-30 ounds Def To 4 4 4 4 2	ot PF 5 4 9 4 6 3	11 17 14 15	0 0 2 2	3 5 3 6	0 1 0 1	Stl 1 1 2 2	4,1 Min 27 27 36 29
LOUISVILLE 68 • 8-1 ## Player MAMMOND, Sara HAMMOND, Sara HINES-ALLEN, Myisha MOORE, Mariya SMITH, Bria SMITH, Bria 22 SCHIMMEL, Jude 11 CARTER, Arica	2nd f f g	Total FG-FGA 3-6 7-15 4-9 3-6 0-6	3-Ptr FG-FGA 0-2 0-0 0-2 0-1 0-0	FT-FTA 5-6 3-6 6-9 9-10 0-0	Reb Off I 1 2 0 0	0-30 0 ounds Def To 4 4 4 2 1	ot PF 5 4 9 4 6 3 4 4 2 5	11 17 14 15 0	0 2 2 4	3 5 3 6 4	0 1 0 1 1	Stl 1 2 2 3	4,1 27 27 36 29 26
LOUISVILLE 68 • 8-1 Playor HAMMOND, Sara HINES-ALLEN, Myisha MOORE, Mariya SMITH, Bria 2 SCHIMMEL, Jude 11 CARTER, Arica 12 DVER, Shawnta'	2nd f f g	Total FG-FGA 3-6 7-15 4-9 3-6 0-6 2-6	3-Ptr FG-FGA 0-2 0-0 0-2 0-1 0-0 0-0 0-0	FT-FTA 5-6 3-6 6-9 9-10 0-0 0-0	Reb Off I 1 2 0 0 1	0-30 0 ounds Def To 4 4 4 4 2 1	ot PF 5 4 9 4 6 3 4 4 2 5 2 2	11 17 14 15 0 4	0 2 2 4 0	3 5 3 6 4 2	0 1 0 1 1 0	Sti 1 2 2 3 0	4,1 27 27 36 29 26 14
LOUISVILLE 68 • 8-1 Player Di HAMMOND, Sara Di HINES-ALLEN, Myisha MOORE, Mariya 21 SMITH, Bria 22 SOLHIMHEL, Jude 11 CARTER, Arica 12 DVER, Shawnta' 15 DEIINES, Megan	2nd f f g g	Total FG-FGA 3-6 7-15 4-9 3-6 0-6 2-6 1-3	3-Ptr FG-FGA 0-2 0-0 0-2 0-1 0-0 0-0 0-0 0-0	FT-FTA 5-6 3-6 6-9 9-10 0-0 0-0 0-0 1-2	Reb Off I 1 2 0 0 1 4 0 4	ounds Def Tc 4 4 4 2 1 1 1 5	bt PF 5 4 9 4 6 3 4 5 2 2 5 1 1 0 9 3	11 17 14 15 0 4 3	0 2 2 4 0 1	3 5 3 4 2 0	0 1 0 1 1 0 0	Sti 1 2 2 3 0 0	4,1 27 27 36 29 26 14 15
LOUISVILLE 68 • 8-1 ## Player D0 HAMMOND, Sara D0 HAMMOND, Sara D0 HINES-ALEN, Myisha D4 MOORE, Mariya SMITH, Bria 22 SCHIMMEL, Jude 11 CARTER, Arica 12 DYER, Shawnta' 15 DEINES, Megan 24 HENDERSON, Emmonr Team	2nd f f g g	Total FG-FGA 3-6 7-15 4-9 3-6 0-6 2-6 1-3 0-1 2-6	3-Ptr FG-FGA 0-2 0-2 0-2 0-1 0-0 0-0 0-0 0-0 0-0 0-0 0-0	FT-FTA 5-6 3-6 6-9 9-10 0-0 0-0 1-2 0-0 0-0 0-0	Reb Off 1 1 2 0 1 4 0 4 3	ounds Def Tc 4 4 4 2 1 1 5 0	ot PF 5 4 9 4 6 3 42 5 22 2 25 1 1 0 9 3	11 17 14 15 0 4 3 0 4	0 2 2 4 0 1 0 0	3 5 3 6 4 2 0 2 2 1	0 1 0 1 0 0 1 0	Sti 1 2 3 0 0 0	4,1 27 27 36 29 26 14 15 16 10
LOUISVILLE 68 • 8-1 ## Player DHAMMOND, Sara HINES-ALLEN, Myisha MORE, Mariya SMITH, Bria 22 SCHIMMEL, Jude 11 CARTER, Arica 12 DYER, Shawnta' 15 DEINES, Megan 21 HENDERSON, Emmonri Team Totals FG % tal Haff: 15-29 51.7%	2nd f f g g	Total FG-FGA 3-6 7-15 4-9 3-6 0-6 2-6 1-3 0-1 2-6 22-58	3-Ptr FG-FGA 0-2 0-0 0-2 0-1 0-0 0-0 0-0 0-0 0-0 0-0	FT-FTA 5-6 3-6 6-9 9-10 0-0 0-0 1-2 0-0 0-0 24-33	Reb Off I 1 2 0 0 1 4 0 4	0-30 0 ounds Def To 4 4 4 2 1 1 5 0 30 4	ot PF 5 4 9 4 6 3 42 5 22 2 25 1 1 0 9 3	11 17 14 15 0 4 3 0	0 2 2 4 0 1 0	3 5 3 6 4 2 0 2 2	0 1 0 1 1 0 0 1	Sti 1 2 3 0 0 0 0 9	4,1 27 27 36 29 26 14 15 16 10 200
LOUISVILLE 68 • 8-1 ## Player DHAMMOND, Sara HINES-ALEN, Myisha MORE, Mariya SMITH, Bria 22 SCHIMMEL, Jude 11 CARTER, Arica 12 DYER, Shawnta' 15 DEINES, Megan 21 HENDERSON, Emmonri Team Totals FG % talt Hafr: 15-29 51.7%	2nd f f g g g hi 2nd 2nd	Total FG-FGA 3-6 7-15 4-9 3-6 0-6 2-6 0-6 2-6 1-3 0-1 2-6 22-58 chalf: 7 dhalf: 7 dhalf: 7	3-Ptr FG-FGA 0-2 0-0 0-2 0-1 0-0 0-0 0-0 0-0 0-0 0-0 0-0 0-0	FT-FTA 5-6 3-6 6-9 9-10 0-0 0-0 1-2 0-0 0-0 1-2 0-0 0-0 24-33 1% Gan	Reb Off I 1 2 0 1 2 0 1 4 0 4 3 16 ne: 2 ne: 2	0-30 0 ounds Def To 4 4 4 2 1 1 5 0 30 4	ot PF 5 4 9 4 6 3 4 4 2 2 5 1 0 9 3 3 6 26 37.9% 0.0%	11 17 14 15 0 4 3 0 4	0 2 2 4 0 1 0 0	3 5 3 6 4 2 0 2 2 1	0 1 0 1 0 0 1 0	Stil 1 2 2 3 0 0 0 0 0 9	4,1 27 27 36 29 26 14 15 16 10 200 200
LOUISVILLE 68 • 8-1 ## Player 00 HAMMOND, Sara 00 HINES-ALLEN, Myisha 04 MOORE, Mariya 04 SMITH, Bria 12 SKITH, Bria 12 DYER, Shawnta' 15 DEINES, Megan 11 CARTER, Arica 12 DYER, Shawnta' 15 DEINES, Megan 14 CARTER, Arica 12 DYER, Shawnta' 15 DEINES, Megan 14 CARTER, Arica 15 DEINES, 15 J. 76 % 1st Hait: 15-29 51.7% 376 % 1st Hait: 15-29 51.7% 377 % 1st Hait: 15-29 51.7% 376 % 1st Hait: 15-20 51.7% 376 % 1st Hait: 15-20 51.7% 376 % 1st Hait: 15-20 51.7%	2nd f f f f g g hi 2nd 2nd 2nd 2nd 2nd	Total FG-FGA 3-6 7-15 4-9 3-6 0-6 2-6 1-3 0-1 2-6 22-58 d half: 7 d half: 2 d half: 12	3-Ptr FG-FGA 0-2 0-0 0-2 0-1 0-0 0-0 0-0 0-0 0-0 0-0 0-0 0-0 0-0	FT-FTA 5-6 3-6 6-9 9-10 0-0 0-0 1-2 0-0 0-0 1-2 0-0 0-0 24-33 1% Gan	Reb Off I 1 2 0 1 2 0 1 4 0 4 3 16 ne: 2 ne: 2	0-30 0 ounds Def To 4 4 4 2 1 1 5 0 30 4 2-58 0-5	ot PF 5 4 9 4 6 3 4 4 2 2 5 1 0 9 3 3 6 26 37.9% 0.0%	11 17 14 15 0 4 3 0 4	0 2 2 4 0 1 0 0	3 5 3 6 4 2 0 2 2 1	0 1 0 1 0 0 1 0	Stil 1 2 2 3 0 0 0 0 0 9	4,1 27 27 36 29 26 14 15 16 10 200 Decadbal
LOUISYILLE 68 • 8-1 ## Player 00 HAMMOND, Sara 00 HAMMOND, Sara 00 HINES-ALLEN, Myisha 04 MOORE, Mariya 04 SMITH, Bria 22 SCHIMMEL, Jude 11 CARTER, Arica 12 DYER, Shawnta' 15 DEINES, Megan 14 CARTER, Arica 15 DEINES, Megan 16 G % 134 Half: 15-39 51.7% 376 % 134 Half: 15-39 51.7%	2nd f f f f g g g hi 2nd 2nd 2nd 2nd 2nd	Total FG-FGA 3-6 7-15 4-9 3-6 0-6 2-6 1-3 0-1 2-6 2 half: 7 4 half: 12 1 half: 12 1 half: 12	3-Ptr FG-FGA 0-2 0-0 0-2 0-1 0-0 0-0 0-0 0-0 0-0 0-0 0-0 0-0 0-0	FT-FTA 5-6 3-6 6-9 9-10 0-0 0-0 1-2 0-0 0-0 1-2 0-0 0-0 24-33 1% Gan	Reb Off I 1 2 0 0 1 4 0 4 3 1 16 2 0 0 1 1 4 0 0 1 4 0 1 1 2 0 0 0 1 1 1 2 0 0 0 1 1 1 2 0 0 0 1 1 1 2 0 0 0 1 1 1 2 0 0 0 1 1 1 1	0-30 d ounds Def Tc 4 4 4 2 1 1 1 5 0 30 4 2-58 0-5 4-33	st PF 5 4 6 3 4 4 2 2 5 1 0 9 3 0 9 3 3 0.0% 72.7% In	11 17 14 15 0 4 3 0 4 68	0 2 2 4 0 1 0 0 9	3 5 3 6 4 2 2 2 1 28 20	0 1 0 1 1 0 1 0 4	Stl 1 1 2 2 3 0 0 0 0 0 0 0 0 0 0 0 0 0	4,1 Min 27 27 26 14 15 16 10 200 Deadbal 200 Deadbal
LOUISVILLE 68 • 8-1 ## Player 00 HAMMOND, Sara 00 HINES-ALLEN, Myisha 04 MOORE, Mariya 04 MOORE, Mariya 05 SINI, Bria 02 SCHIMMEL, Jude 11 CARTER, Arica 12 DYER, Shawnta' 15 DEINES, Megan 11 CARTER, Arica 12 DYER, Shawnta' 15 DEINES, Megan 16 Sinita Sinita Sinita 16 Sinita Sinita Sinita Sinita 16 Sinita Sinita Sinita Sinita 17 Sinita Sinita Sinita Sinita 17 Sinita Sinita Sinita Sinita Sinita 17 Sinita Sinita Sinita Sinita Sinita Sinita 18 Sinita S	f f f g g and 2no 2no 2no 2no 2no 2no 2no 2no 2no 2no	Total FG-FGA 3-6 7-15 4-9 3-6 0-6 2-6 1-3 0-1 2-6 22-58 d half: 7 d half: 12 j SviLLE- Jaryi Hu JISVILLE-	3-Ptr FG-FGA 0-2 0-0 0-2 0-1 0-0 0-0 0-0 0-0 0-0 0-0 0-0 0-0 0-0	FT-FTA 5-6 3-6 6-9 9-10 0-0 0-0 1-2 0-0 0-0 1-2 0-0 0-0 24-33 1% Gan	Reb Off 1 1 1 2 0 0 1 4 0 4 3 16 ne: 2 2	0-30 0 ounds Def To 4 4 4 2 1 1 5 0 30 4 2-58 0-5	tt PF 5 4 6 3 4 4 2 2 2 2 2 2 3 3 6 26 37.9% 0.0% 72.7%	11 17 14 15 0 4 3 0 4 68	0 2 2 4 0 1 0 0 9	3 5 3 6 4 2 0 2 2 1 28	0 1 0 1 1 0 1 0 4	Stil 1 1 2 2 3 0 0 0 0 0 0 0 0 0 0 0 0 0	4,1 27 27 36 29 26 14 15 16 10 200 Decadbal

Notables: UK won its fourth straight game over Louisville, including second in the KFC Yum! Center ... UK came back from a 16-point first half deficit to win, tying the largest comeback in the Mitchell era and seventh-largest in school history ... Thompson netted a season-high 19 points and hit a crucial 3-pointer with 3:30 to play, giving UK a lead it would not relinquish ... All five guards netted double figures.

L	Official	Basketball											
	12/1		ont vs	#8/8 k	Centu	JCKY		cs				S	Ð
Be	lmont 55 • 2-7	Total	3-Ptr		Pob	ounds							
	Player		FG-FGA	FT-FTA		Def To	PF	TP	А	то	Blk	Stil	Min
03	JOUBRAN, Frankie f	3-11	0-0	0-0	3	4 7		6	0	2	0	0	31
14	THOMPSON, Lauren f	1-6	0-0	2-4	2	0 2		4	õ	2	ō	ō	18
01	TARRENCE, Adrienne g	0-1	0-0	1-2	0	5 5	1	1	3	2	0	0	19
12	JONES, Sierra g	4-6	0-1	2-2	1	1 2		10	2	8	1	1	31
13	LUFFMAN-HARTSFIELD, g	3-9	1-3	3-4	2	4 6		10	2	2	0	0	31
00	PERRY, Kia	0-0	0-0	0-0	0	0 0		0	0	1	0	0	1
02	MILLS, Taylor CARROLL, Katie	3-5 0-2	1-3	6-7 0-0	0	0 0		13 0	2 0	2 0	0	2	28 11
10	BUNDY, Katelin	0-2	0-0	0-0	0	0 0		0	ő	o	0	ö	1
22	COHLMEYER, Natalie	0-0	0-0	0-0	lő	0 0		o	ŏ	ŏ	ŏ	ŏ	1
30	BRYCE, Blair	1-2	0-0	1-2	1	0 1		3	ŏ	ŏ	1	ŏ	5
50	McCABE, Sally	4-8	0-2	0-0	Ó	4 4		8	1	ō	2	ō	23
	Team				2	5 7				2			
FT	3 % 1st Half: 2-5 40.0% 2n 5 % 1st Half: 5-8 62.5% 2n 5 /8 Kentucky 71 ● 10-1	d half: C d half: 1C	-5 0.0		ne: 1 ne: 1	5-21 7	0.0% 1.4%						3,1
		Total	3-Ptr	L ET ET A		ounds	loc	тр		то	DIF	e#1	Mir
	Player	FG-FGA	FG-FGA		Off I	Def To		TP	<u>A</u>	TO		Stl	Min 10
## 05	Player Goodin-Rogers, Kyvin f	FG-FGA 3-4	FG-FGA 2-3	0-2	Off I	Def To 0 1	3	8	0	0	0	0	10
	Player	FG-FGA	FG-FGA		Off I	Def To	3						
## 05 45	Player Goodin-Rogers, Kyvin f Rice, Alyssa c	FG-FGA 3-4 1-3	FG-FGA 2-3 0-0 1-6 1-2	0-2 2-2 0-0 1-1	0ff 1 0 0 0	Def To 0 1 2 2 1 1 2 2	3 1 3 1	8 4 3 12	0 0 2 4	0 2 2 3	0 1 0 0	0 0 0 1	10 21 26 29
05 45 00 03 13	Player Goodin-Rogers, Kyvin f Rice, Alyssa c O'Neill, Jennifer g Thompson, Janee g Goss, Bria g	FG-FGA 3-4 1-3 1-7 5-12 0-0	FG-FGA 2-3 0-0 1-6 1-2 0-0	0-2 2-2 0-0 1-1 0-0	0ff 1 0 0 0	Def To 0 1 2 2 1 1 2 2 0 0	3 1 3 1	8 4 3 12 0	0 0 2 4 0	0 2 2 3 0	0 1 0 0	0 0 1 0	10 21 26 29 3
## 05 45 00 03 13 15	Player Goodin-Rogers, Kyvin r Rice, Alyssa c O'Neill, Jennifer g Thompson, Janee g Goss, Bria g Harper, Linnae	FG-FGA 3-4 1-3 1-7 5-12 0-0 6-14	FG-FGA 2-3 0-0 1-6 1-2 0-0 0-1	0-2 2-2 0-0 1-1 0-0 0-0	0ff 1 0 0 0 0 5	Def To 0 1 2 2 1 1 2 2 0 0 2 7	3 1 3 1 1 3	8 4 3 12 0 12	0 2 4 0 2	0 2 2 3 0 0	0 1 0 0 0	0 0 1 0	10 21 26 29 3 30
05 45 00 13 15 24	Player Goodin-Rogers, Kyvin f Rice, Alyssa c O'Neill, Jennifer g Thompson, Janee g Goss, Bria g Harper, Linnae Coe, Jaycee	FG-FGA 3-4 1-3 1-7 5-12 0-0 6-14 0-2	FG-FGA 2-3 0-0 1-6 1-2 0-0 0-1 0-2	0-2 2-2 0-0 1-1 0-0 0-0 0-0	0ff 1 0 0 0 5 0	Def To 0 1 2 2 1 1 2 2 0 0 2 7 0 0	3 1 3 1 1 3 1 3	8 4 12 0 12 0	0 2 4 0 2 0	0 2 2 3 0 0	0 1 0 0 0 0	0 0 1 0 0 0	10 21 26 29 3 30 8
05 45 00 03 13 15 24 25	Player Goodin-Rogers, Kyvin r Rice, Alyssa c O'Neill, Jennfer g Thompson, Janee g Goss, Bria g Harper, Linnae Coe, Jaycee Epps, Makayla	FG-FGA 3-4 1-3 1-7 5-12 0-0 6-14 0-2 2-8	FG-FGA 2-3 0-0 1-6 1-2 0-0 0-1 0-2 1-3	0-2 2-2 0-0 1-1 0-0 0-0 0-0 2-2	Off I 1 0 0 0 5 0 1	Def To 0 1 2 2 1 1 2 2 0 0 2 7 0 0 2 3	3 1 3 1 3 1 3 1 1 3 1	8 4 3 12 0 12 0 7	0 2 4 0 2 0 2	0 2 3 0 0 0	0 1 0 0 0 0 0	0 0 1 0 0 0 0	10 21 26 29 3 30 8 30
05 45 00 13 15 24	Player Goodin-Rogers, Kyvin r Rice, Alyssa c O'Neill, Jennifer g Thompson, Janee g Goss, Bria g Harper, Linnae Coe, Jaycce Epps, Makayla Jennings, Alexis	FG-FGA 3-4 1-3 1-7 5-12 0-0 6-14 0-2 2-8 3-7	FG-FGA 2-3 0-0 1-6 1-2 0-0 0-1 0-2 1-3 0-2	0-2 2-2 0-0 1-1 0-0 0-0 0-0 2-2 4-4	Off I 0 0 0 5 0 1 2	Def Tor 0 1 2 2 1 1 2 2 0 0 2 7 0 0 2 3 3 5	3 1 3 1 3 1 3 1 1 3 1 2	8 4 3 12 0 12 0 7 10	0 2 4 0 2 0 2 0 2 0	0 2 3 0 0 1 0	0 1 0 0 0 0	0 0 1 0 0 0 0 0	10 21 26 29 3 30 8 30 14
05 45 00 03 13 15 24 25 35	Player Goodin-Rogers, Kyvin r Rice, Alyssa c O'Neill, Jennfer g Thompson, Janee g Goss, Bria g Harper, Linnae Coe, Jaycee Epps, Makayla	FG-FGA 3-4 1-3 1-7 5-12 0-0 6-14 0-2 2-8	FG-FGA 2-3 0-0 1-6 1-2 0-0 0-1 0-2 1-3	0-2 2-2 0-0 1-1 0-0 0-0 0-0 2-2	Off I 1 0 0 0 5 0 1	Def To 0 1 2 2 1 1 2 2 0 0 2 7 0 0 2 3	3 1 3 1 1 3 1 1 2 1	8 4 3 12 0 12 0 7	0 2 4 0 2 0 2	0 2 3 0 0 0	0 1 0 0 0 0 0 1	0 0 1 0 0 0 0	10 21 26 29 3 30 8 30
05 45 00 03 13 15 24 25 35	Player Goodin-Rogers, Kyvin r Rice, Alyssa c O'Neill, Jennifer g Thompson, Janee g Goss, Bria g Harper, Linnae Coe, Jaycee Epps, Makayla Jennings, Alexis Bishop, Azia	FG-FGA 3-4 1-3 1-7 5-12 0-0 6-14 0-2 2-8 3-7	FG-FGA 2-3 0-0 1-6 1-2 0-0 0-1 0-2 1-3 0-2 0-0	0-2 2-2 0-0 1-1 0-0 0-0 0-0 2-2 4-4	Off 1 0 0 0 5 0 1 2 5 4	Def To 0 1 2 2 1 1 2 2 0 0 2 7 0 0 2 3 3 5 7 12	3 1 3 1 1 3 1 1 2 1	8 4 3 12 0 12 0 7 10 15	0 2 4 0 2 0 2 0 2 0	0 2 3 0 0 1 3	0 1 0 0 0 0 0 1	0 0 1 0 0 0 0 3	10 21 26 29 3 30 8 30 14
88 05 45 00 13 15 24 25 35 50 FC 3FC FT Offic Tech	Player Goodin-Rogers, Kyvin r Rice, Alyssa c O'Neill, Jennifer g Thompson, Janee g Goss, Bria g Harper, Linnae g Coe, Jaycee g Eps, Makayla g Bishop, Azla g Totals s % 1st Hait 13.00% 2m % 1st Hait 6-00.00 2m "ats Hait 6-00.00 3m Tatas Laray Morris, Frank Sterator Tatas Laray Morris, Frank Sterator	FG-FGA 3-4 1-3 1-7 5-12 0-0 6-14 0-2 2-8 3-7 7-12 28-69 5 half: 15 3 half: 3 4 half: 4 9 half: 4 9 half: 4 9 half: 5 1 half: 5	FG-FGA 2-3 0-0 1-6 1-2 0-0 0-1 0-2 0-0 5-19 5-19 5-19 2-35 42.5 -7 57.1 vethtel	0-2 2-2 0-0 1-1 0-0 0-0 2-2 4-4 1-2 10-13 9% Gan	Off 1 0 0 5 0 1 2 5 4 18 ne: 2 ne: 5	Def To 0 1 2 2 1 1 2 2 0 0 2 7 0 0 2 3 3 5 7 12 3 7 22 40 8-69 4	3 1 3 1 1 3 1 1 2 1 1 0 17 0.6% 6.3%	8 4 3 12 0 12 0 7 10 15	0 2 4 0 2 0 2 0 0	0 2 3 0 0 1 3	0 1 0 0 0 0 1 4	0 0 1 0 0 0 0 3 4	10 21 26 29 3 30 8 30 14 29
66 05 45 00 13 15 24 25 35 50 FG 3FG FT Offic Tech	Player Goodin-Rogers, Kyvin r Rice, Alyssa c O'Neill, Jennifer g Thompson, Janee g Goss, Bria g Harper, Linnae Coe, Jaycee Epps, Makayla Jennings, Alexis Bishop, Azia Team Totals % 1st Haft: 3-10 20.0% an % 1st Haft: 2-10 20.0% an % 1st Haft: 6-6 100.0 2n ibais: Laura Moris, Frank Sterato	FG-FGA 3-4 1-3 1-7 5-12 0-0 6-14 0-2 2-8 3-7 7-12 28-69 5 half: 15 3 half: 3 4 half: 4 9 half: 4 9 half: 4 9 half: 5 1 half: 5	FG-FGA 2-3 0-0 1-6 1-2 0-0 0-1 0-2 0-0 5-19 5-19 5-19 2-35 42.5 -7 57.1 vethtel	0-2 2-2 0-0 1-1 0-0 0-0 2-2 4-4 1-2 10-13 9% Gan	Off 1 0 0 5 0 1 2 5 4 18 ne: 2 ne: 5	Def To 0 1 2 2 1 1 2 2 0 0 2 7 0 0 2 3 3 5 7 12 3 7 22 40 8-69 4 5-19 2	3 1 3 1 1 3 1 1 2 1 1 0 17 0.6% 6.3%	8 4 3 12 0 12 0 7 10 15	0 2 4 0 2 0 2 0 0	0 2 3 0 0 1 3	0 1 0 0 0 0 1 4	0 0 1 0 0 0 0 3 4	10 21 26 29 3 30 8 30 14 29 200 ecadbail abound
60 05 45 00 03 13 15 24 25 35 50 FG 3FG 50 FG 3FG Atte	Player Goodin-Rogers, Kyvin r Rice, Alyssa c O'Neill, Jennifer g Thompson, Janee g Goss, Bria g Harper, Linnae g Coe, Jaycee g Eps, Makayla g Bishop, Azla g Totals s % 1st Hait 13.00% 2m % 1st Hait 6.00.00 % 2m % 1st Hait 6.00.00 % 2m Mata Mark Steratomical fours. Bernon-thome #80 Steratomical fours. Bernon-thome #80	FG-FGA 3-4 1-3 1-7 5-12 0-0 6-14 0-2 2-8 3-7 7-12 28-69 1 half: 4 half: 4 half: 4 half: 4 ketucky	FG-FGA 2-3 0-0 1-6 1-2 0-0 0-1 0-2 0-0 5-19 5-19 5-19 2-35 42.5 -7 57.1 vethtel	0-2 2-2 0-0 1-1 0-0 0-0 2-2 4-4 1-2 10-13 9% Gan	Off 1 1 0 0 0 5 0 1 2 5 4 18 ne: 2 ne: 1	Def To 0 1 2 2 1 1 2 2 0 0 2 7 0 0 2 7 0 0 3 5 3 7 22 40 8-69 4 5-19 2 0-13 7	3 1 3 1 1 3 1 1 2 1 1 2 1 1 0.6% 6.9%	8 4 3 12 0 12 0 7 10 15 71	0 2 4 0 2 0 0 0 10	0 2 3 0 0 1 3	0 1 0 0 0 0 0 0 1 4 6	0 0 0 0 0 0 0 0 0 0 0 0 0 0 0 0 0 0 0	10 21 26 29 3 30 8 30 14 29 200 ecadbail abound
	Player Goodin-Rogers, Kyvin r Rice, Alyssa c O'Neill, Jennifer g Thompson, Jane g Goss, Bria g Harper, Linnae Cee, Jaycee Epps, Makayla Jennings, Alexis Bishop, Azla Team Team Sishop, Azla Team % 1st Hair: 13-34 38.2% 2m % 1st Hair: 2-01 20.0% 2m % 2m % 2m % 2m % 2m % 2m % 2m % 2m	FG-FGA 3-4 1-3 1-7 5-12 0-0 6-14 0-2 2-8 3-7 7-12 28-69 1 half: 4 half: 4 half: 4 half: 2.8 2.8	FG-FGA 2-3 0-0 1-6 1-2 0-0 0-1 0-2 1-3 0-2 1-3 0-2 0-0 5-19 5-19 5-19 5-19 5-19 1-7 57.1 20 20 0-0	0-2 2-2 0-0 1-1 0-0 0-0 2-2 4-4 1-2 10-13 9% Gan	Off 1 1 0 0 0 0 5 0 1 2 5 4 18 ne: 2 ne: 1	Def To 0 1 2 2 1 1 2 2 0 0 2 7 0 0 2 3 3 5 7 12 3 7 22 40 8-69 4 5-19 2	3 1 3 1 1 3 1 1 2 1 1 0 17 0.6% 6.9%	8 4 3 12 0 12 0 7 10 15 71	0 2 4 0 2 0 0 0 10	0 2 3 0 0 1 0 3 1	0 1 0 0 0 0 0 0 1 4 6	0 0 0 0 0 0 0 0 3 4 4	10 21 26 29 3 30 8 30 14 29 200 ecadbail abound

Notables: UK won its ninth straight home game ... With UK holding a slight 43-38 lead, the Cats held Belmont scoreless for 3:18 and went on a 9-2 run to take a 12point lead at 52-40 ... Bishop charted her second double-double of the season.



#8/8 KENTUCKY 78, MIDDLE TENNESSEE 62

DEC. 12, 2014 • LEXINGTON, KY. (MEMORIAL COLISEUM)

Debauarda

1	
9	55
c	5 22.

	Official Basketball Box Score Game Totals Final Statistics
	Middle Tennessee Sta vs #8/8 Kentucky
n	12/12/14 9:06 pm at Memorial Coliseum, Lexington, KY

SEC

Middle Tennessee Sta 62 • 4-3 Total 3-Ptr

	Total	3-Ptr		Reb	ounds							
## Player	FG-FGA	FG-FGA	FT-FTA	Off I	Def To	ot PF	TP	А	то	Blk	Stl	Min
11 PARKER, Chevenne f	7-15	0-1	1-1	8	4 1	2 0	15	0	2	6	4	26
34 JONES, Olivia f	5-21	1-6	1-3	3	5	8 3	12	3	5	1	4	40-
20 PETTY, Ty g	7-15	0-1	0-0	1	0	1 3	14	3	3	0	2	28
24 DOW, China g	2-3	0-1	1-2	Ó	1	1 4	5	3	5	õ	4	25
32 WARDEN, Caroline	2-5	1-3	1-2	lõ		ol 3	6	1	3	õ	3	31
02 SISSOM. Abbey	1-2	1-2	0-0	Ö		1 0	3	ò	ő	õ	ő	9
05 CASON, Shanice	1-1	0-0	0-0	Ö		1 2	2	1	2	õ	ŏ	12
10 SELLS, MacKenzie	0-0	0-0	0-0	Ö		οĺδ	ó	ò	1	õ	ŏ	2
	1-4	1-3	1-2	1		3 0	4	ő	ò	0	0	7
	0-1	0-0	0-0			1 1	ő	0	3	1	0	8
	0-0						1	0	0	0	0	7
23 LYON, Gabby		0-0	1-2									
31 PORTER, Tianna	0-0	0-0	0-0	0		0 1	0	0	1	0	0	5
Team				1		1						
Totals	26-67	4-17	6-12	15	16 3	1 18	62	11	25	8	17	200
FG % 1st Half: 11-34 32.4% 2nd	i half: 15	-33 45.5	i% Gar	ne: 2	6-67	38.8%					ſ	Deadbal
		-8 25.0				23.5%						ebound
FT % 1st Half: 2-4 50.0% 2nd	i half: 4	-8 50.0	1% Gar	ne: é	5-12	50.0%						3
#8/8 Kentucky 78 • 9-1												
	Total	3-Ptr		Reb	ounds							
## Player	FG-FGA	FG-FGA	FT-FTA	Off I	Def To	ot PF	TP	Α	то	Blk	Stl	Min
5 Goodin-Rogers, Kyvin f	1-2	1-1	1-2	2	2	4 1	4	0	1	0	1	11
45 Rice, Alyssa c	1-3	0-0	1-2	2	3	5 1	3	0	2	2	1	19
o O'Neill, Jennifer g	8-14	2-4	4-4	1		4 1	22	1	6	ō	2	33
3 Thompson, Janee g	4-10	0-0	1-1	l ò		0 5	- 6	3	5	õ	ĩ	24
13 Goss, Bria g	3-7	1-2	2-2	1		2 2	ó	1	3	õ	1	27
15 Harper, Linnae	2-11	0-0	0-0	3		8 1	4	ò	4	1	2	19
25 Epps, Makayla	6-6	0-0	0-2	2		5 0	12	6	3	ò	6	32
				3			11		2	2	0	
35 Jennings, Alexis	3-6	1-1	4-4					0				18
50 Bishop, Azia	2-3	0-0	0-1	1		4 2	- 4	0	2	1	0	17
Team				3		8						
Totals	30-62	5-8	13-18	18	29 4	7 14	78	11	28	6	8	200
FG % 1st Half: 16-31 51.6% 2nd	i half: 14	-31 45.2	% Gar	ne: 3	0-62	48.4%					(Deadba
3FG % 1st Half: 3-4 75.0% 2nd	half: 2	-4 50.0	% Gar	ne:	5-8	52.5%					R	ebound
FT % 1st Half: 6-8 75.0% 2nd	i half: 7	10 70.0	% Gar	ne: 1	3-18	72.2%						3
Officials: Bob Trammell, Dee Kantner, Fechnical fouls: Middle Tennessee Sta												
Attendance: 4761	"None. #1	5/6 Kentu	cky-wone									
Score by periods 1st		otal				In	0		2nd	Fa		
Middle Tennessee Sta 26	36 6	52			Points	Paint	T/		hance			Bench
#8/8 Kentucky 41	37 7	78			MT UK	42	3		11	1		10 31
					U.S.	20		,	.0		·	51
ast FG - MT 2nd-00:17, UK 2nd-02:27.									5 time			
argest lead - MT by 5 1st-18:23, UK by 2						Lo	ad ch	ange	d - 3 1	times		
MT led for 03:47. UK led for 32:37. Game	was tied f	ui U3:36.										

Notables: UK won its eighth straight home game ... UK went on an 18-2 run to give UK an 11-point lead at 27-16 after trailing 14-9 ... Alyssa Rice earned her first career start ... Alexis Jennings came off the bench for a career-high 11 points all in the first half ... O'Neill charted her third 20-point scoring game of the season ... The Cats committed a season-high 28 turnovers.

	ficial f	lackatha	Box Scor		Totolo	Fie		atioti						
12	# 2-21-14	¥8/8⊧	entuck at Durhan	y vs #1	3/1	3 D.	Jke						S	Ę
#8/8 Kentucky 68 • 10-	-2													
	1	Total	3-Ptr	ler er:		ound		-				~	اسم	
## Player			FG-FGA				Tot	PF	TP	A	TO		Stl	Min
05 Goodin-Rogers, Kyvin	f	0-8	0-4	3-4	4	2	6	3	3	0	0	0	0	13
45 Rice, Alyssa	c	0-4	0-0	0-2	3	0	3	2	0	0	2	0	0	16 36
00 O'Neill, Jennifer 03 Thompson, Janee	9	5-21 2-4	2-12	2-4	0	1	1	1 5	17	3	2	0	4	36
 Thompson, Janee Harper, Linnae 	9	2-4	0-0	0-0		2	4	4	2	2	3	0	2	25
15 Harper, Linnae 24 Coe, Javcee	9	0-4	0-0	0-0		0	ő	4	ő	2	1	1	ő	25
25 Epps, Makayla		3-9	0-4	2-3	4	1	5	2	8	2	2	ò	3	31
35 Jennings, Alexis		7-13	0-3	3-4		2	3	4	17	ó	1	1	1	24
50 Bishop, Azia		7-13	0-3	1-2		1	5	3	15	1	2	1	2	24
Team				· -	6	2	8	5			~	•	~	11
Totals	1	25-80	2-24	16-27	26	14	40	25						
FT % 1st Half: 7-13 53.8%			6-41 39.0 -11 9.1 -14 64.3	1% Gar	ne: 2 ne: 2 ne: 1	2-24	31 8	25 .3% .3% .3%	68	9	14	3		eadball bounds 5
#13/13 Duke 89 • 8-3		half: 1 half: 9 Total	-11 9.1 -14 64.3 3-Ptr	1% Gar 3% Gar	ne: 1 ne: 1 Reb	2-24 6-27	31 8 59	.3% .3% .3%		-			Di Re	eadball bounds 5
#13/13 Duke 89 • 8-3	2nd	half: 1 half: 9 Total FG-FGA	-11 9.1 -14 64.3 3-Ptr FG-FGA	FT-FTA	ne: 2 ne: 1 Reb	2-24 6-27 oound	31 8 59 ds Tot	3% 3% 3% PF	ТР	A	то	Bik	Di Re Stl	eadball bounds 5 <u>Min</u>
#13/13 Duke 89 • 8-3 <i>••</i> Player 11 Azura Stevens	2nd	half: 1 half: 9 Total <u>FG-FG</u> 6-10	-11 9.1 -14 64.3 3-Ptr FG-FGA 1-2	FT-FTA	ne: 2 ne: 1 Reb Off 3	2-24 6-27 oound <u>Def</u>	31 8 59 ds Tot 9	.3% .3% .3% PF 4	<u>тр</u> 17	<u>A</u>	<u>TO</u>	Blk 2	Di Re Stl	eadball bounds 5 <u>Min</u> 18
#13/13 Duke 89 • 8-3	2nd f f	half: 1 half: 9 Total FG-FG/ 6-10 5-8	-11 9.1 -14 64.3 3-Ptr FG-FGA 1-2 2-4	FT-FTA 4-6 1-2	ne: 2 ne: 1 Reb 0ff 3 1	2-24 6-27 oound <u>Def</u>	31 59 ds Tot 9 5	.3% .3% .3% PF 4 2	тр 17 13	A 0 4	TO 1 3	Bik 2 1	Sti 2	eadball bounds 5 <u>Min</u> 18 36
#13/13 Duke 89 • 8-3 Player Azura Stevens Rebecca Greenwell Elizabeth Williams	2nd f f c	half: 1 half: 9 Total <u>FG-FG</u> 6-10 5-8 5-9	-11 9.1 -14 64.3 3-Ptr FG-FGA 1-2 2-4 0-0	6ar 6% Gar 7% FT-FTA 4-6 1-2 3-5	ne: 1 Reb 0ff 3 1 2	2-24 6-27 oound <u>Def</u> 6 4 8	31 59 ds Tot 9 5 10	.3% .3% .3% PF 4 2 3	TP 17 13 13	A 0 4 3	TO 1 3 6	Bik 2 1 3	Di Re Stil 0 2 1	Min 18 36 31
#13/13 Duke 89 • 8-3 Player 11 Azura Stevens 23 Rebecca Greenwell 01 Elizabeth Williams 03 Sierra Calhoun	f f g	half: 1 half: 9 FG-FG/ 6-10 5-8 5-9 3-9	-11 9.1 -14 64.3 3-Ptr FG-FGA 1-2 2-4 0-0 1-5	6ar 6ar 64-6 1-2 3-5 6-6	ne: 1 Reb Off 3 1 2 2	2-24 6-27 00und Def 4 8 5	31. 8 59 ds Tot 9 5 10 7	3% 3% 3% PF 4 2 3 2	TP 17 13 13 13	A 0 4 3 2	TO 1 3 6 3	Blk 2 1 3 0	Di Re Stl 0 2 1 2	Min 18 36 31 36
#13/13 Duke 89 • 8-3 ## Player 11 Azura Stevens 23 Rebecca Greenwell 01 Elizabeth Williams 04 Sierra Calhoun 14 Ka'lia Johnson	2nd f f c	half: 1 half: 9 FG-FG/ 6-10 5-8 5-9 3-9 1-4	-11 9.1 -14 64.3 3-Ptr FG-FGA 1-2 2-4 0-0 1-5 1-2	6 Gar 6 Gar 7 Gar	ne: 1 ne: 1 Off 3 1 2 2 1	2-24 6-27 00und Def 4 8 5 2	31 8 59 1s Tot 9 5 10 7 3	3% 3% 3% 9F 4 2 3 2 2	TP 17 13 13 13 7	A 0 4 3 2 6	TO 1 3 6 3 3	Bik 2 1 3 0	Di Re Stl 0 2 1 2 2	Min 18 36 31 36 33
#13/13 Duke 89 • 8-3	f f g	half: 1 half: 9 FG-FG# 6-10 5-8 5-9 3-9 1-4 1-1	-11 9.1 -14 64.3 3-Ptr FG-FGA 1-2 2-4 0-0 1-5	6ar 6ar 64-6 1-2 3-5 6-6	ne: 1 ne: 1 Off 3 1 2 2 1 0	2-24 6-27 00und Def 4 8 5	31 8 59 ds <u>Tot</u> 9 5 10 7 3 1	3% 3% 3% PF 4 2 3 2	TP 17 13 13 13 7 4	A 0 4 3 2	TO 1 3 6 3	Bik 2 1 3 0 1 0	Di Re Stl 0 2 1 2	Min 18 36 31 36
#13/13 Duke 89 • 8-3 ## Player 11 Azura Stevens 22 Rebecca Greenwell 05 Elizabeth Williams 04 Sierra Calhoun 14 Ka'lla Johnson 12 Mercedes Riggs 21 Kendall Cooper	f f g	half: 1 half: 9 FG-FG# 6-10 5-8 5-9 3-9 1-4 1-1 0-0	-11 9.1 3-Ptr FG-FGA 1-2 2-4 0-0 1-5 1-2 0-0 0-0 0-0	% Gar 3% Gar 4-6 1-2 3-5 6-6 4-5 2-2 1-2 1-2	ne: 1 Reb Off 3 1 2 2 1 0 0	2-24 6-27 00und Def 4 8 5 2 1 1	31 8 59 10 7 5 10 7 3 1 1	3% 3% 3% 2 2 2 0 0	TP 17 13 13 13 7 4 1	A 0 4 3 2 6 0 0	TO 1 3 6 3 3 0 1	Blk 2 1 3 0 1 0	Stl 0 2 1 2 2 1 0	Min 18 36 31 36 33 4 1
#13/13 Duke 89 • 8-3 # Player 11 Azura Stevens 23 Rebecca Greenwell 01 Elizabeth Williams 04 Sierra Calhoun 14 Ka'ila Johnson 12 Mercedes Riggs	f f g	half: 1 half: 9 FG-FG# 6-10 5-8 5-9 3-9 1-4 1-1	-11 9.1 -14 64.3 3-Ptr FG-FGA 1-2 2-4 0-0 1-5 1-2 0-0	64-5 2-2 2-2 64-5 2-2 2-2	ne: 1 ne: 1 Off 3 1 2 2 1 0	2-24 6-27 00und Def 4 8 5 2 1	31 8 59 ds <u>Tot</u> 9 5 10 7 3 1	3% 3% 3% PF 4 2 3 2 2 0	TP 17 13 13 13 7 4	A 0 4 3 2 6 0	TO 1 3 6 3 3 0	Bik 2 1 3 0 1 0	Di Re Stl 0 2 1 2 2 1 2 1	Min 18 36 31 36 33 4
#13/13 Duke 89 • 8-3 ## Player 11 Azura Stevens 23 Rebecca Greenwell 01 Elizabeth Williams 04 Sierra Calhoun 14 Ka'lia Johnson 12 Mercedes Riggs 21 Kendall Cooper 22 Oderah Chidom	f f g	half: 1 half: 9 FG-FG# 6-10 5-8 5-9 3-9 1-4 1-1 0-0 4-6	-11 9.1 -14 64.3 3-Ptr FG-FGA 1-2 2-4 0-0 1-5 1-2 0-0 0-0 0-0 0-0	% Gar 3% Gar 4-6 1-2 3-5 6-6 4-5 2-2 1-2 1-2	ne: 1 Reb 0ff 3 1 2 2 1 0 0 0	2-24 6-27 00und 0 6 4 8 5 2 1 1 2	31 59 59 50 10 7 3 1 1 2	3% 3% 3% 2 2 0 4	TP 17 13 13 13 7 4 1 10	A 0 4 3 2 6 0 0	TO 1 3 6 3 3 0 1 4	Blk 2 1 3 0 1 0 1 0	Stl 0 2 1 2 2 1 0 1 0	Min 18 36 31 36 33 4 1 15
#13/13 Duke 89 • 8-3 # Player 1 Azura Stevens 2 Rebecca Greenwell 1 Elizabet Williams 4 Silra Calhoun 14 Ka'lia Johnson 12 Mercedes Riggs 2 Kendall Cooper 2 Oderah Chidom 3 Amber Henson	f f g	half: 1 half: 9 6-10 5-8 5-9 3-9 1-4 1-1 0-0 4-6 4-5	-11 9.1 3-Ptr FG-FGA 1-2 2-4 0-0 1-5 1-2 0-0 0-0 0-0 0-0 1-1	9% Gar 3% Gar 4-6 1-2 3-5 6-6 4-5 2-2 1-2 2-2 2-4	ne: 1 Reb 0ff 3 1 2 2 1 0 0 0 1	2-24 6-27 00und 0 6 4 8 5 2 1 1 2 3	31 8 59 59 510 7 3 1 1 2 4	3% 3% 3% 2 2 0 4 2 0 4 2	TP 17 13 13 13 7 4 1 10 11	A 0 4 3 2 6 0 0 1 3	TO 1 3 6 3 3 0 1 4 2	Blk 2 1 3 0 1 0 1 0 2	Stl 0 2 1 2 2 1 0 1 1 1	Min 18 36 31 36 33 4 1 15 25
#13/13 Duke 89 • 8-3 Player 11 Azura Stevens 22 Rebecca Greenwell 01 Elizabeth Williams 04 Sierra Calhoun 14 Karlia Johnson 15 Mercedes Riggs 21 Mercedes Riggs 21 Coderah Chidom 20 Oderah Chidom 20 Oderah Chidom 20 Trin Mathias	f f g	half: 1 half: 5 FG-FG# 6-10 5-8 5-9 3-9 1-4 1-1 0-0 4-6 4-5 0-0 0-0	-11 9.1 -14 64.3 3-Ptr FG-FGA 1-2 2-4 0-0 1-5 1-2 0-0 0-0 0-0 0-0 1-1 0-0	% Gar 8% Gar 4-6 1-2 3-5 6-6 4-5 2-2 1-2 2-2 1-2 2-2 2-2 2-4 0-0 0-0	ne: 2 ne: 1 Reb 0ff 3 1 2 2 1 0 0 0 1 0 0 3	2-24 6-27 00Und 0 6 4 8 5 2 1 1 2 3 0	31 8 59 59 5 10 7 5 10 7 3 1 1 2 4 0	3% 3% 3% 2 2 0 4 2 2 0 4 2 1	TP 17 13 13 13 7 4 1 10 11 0	A 0 4 3 2 6 0 0 1 3 0	TO 1 3 6 3 0 1 4 2 0	Blk 2 1 3 0 1 0 1 0 2 0	Stl Re Stl 0 2 1 2 2 1 0 1 1 0 0	Min 18 36 31 36 33 4 1 15 25 1 1
#13/13 Duke 89 • 8-3 ## Player 11 Azura Stevens 22 Rebecca Greenwell 01 Elizabeth Williams 03 Sierra Cathoun 14 Milliams 16 Milliams 16 Milliams 17 Milliams 18 Kendall Cooper 20 Oderah Chidom 20 Amber Henson 21 Fin Mathias 3 Jenna Frush	f f g	half: 1 half: 9 6-10 5-8 5-9 3-9 1-4 1-1 0-0 4-6 4-5 0-0	-11 9.1 -14 64.3 3-Ptr FG-FGA 1-2 2-4 0-0 1-5 1-2 0-0 0-0 0-0 0-0 1-1 0-0	% Gar 8% Gar 4-6 1-2 3-5 6-6 4-5 2-2 1-2 2-2 2-4 0-0	ne: 1 Reb Off 3 1 2 2 1 0 0 0 1 0 0 0	2-24 6-27 00uno 0ef 4 8 5 2 1 1 2 3 0 0 3	31 8 59 10 7 5 10 7 3 1 1 2 4 0 0	3% 3% 3% 2 3 2 2 0 4 2 1 0	TP 17 13 13 13 7 4 1 10 11 0	A 0 4 3 2 6 0 0 1 3 0	TO 1 3 6 3 0 1 4 2 0 0	Blk 2 1 3 0 1 0 1 0 2 0	Stl Re Stl 0 2 1 2 2 1 0 1 1 0 0	Min 18 36 31 36 33 4 15 25 1
#13/13 Duke 89 • 8-3 ** Player 11 Azura Stevens 22 Rebecca Greenwell 01 Elizabeth Williams 04 Sierra Galhoun 14 Ka'lia Johnson 15 Mercedes Riggs 21 Kendall Cooper 20 Oderah Chidom 20 Amber Henson 22 Frin Mathilas 23 Jenna Frush Team Totals TG % 1s1 Haff: 5-8 40.7% 3G % 1s1 Haff: 5-8 40.7%	f f f g g g 2nd 2nd 2nd	half: 1 half: 5 FG-FG/ 6-10 5-8 5-9 3-9 1-4 1-1 0-0 4-6 4-5 0-0 0-0 29-52 half: 1 half: 1	-11 9.1 -14 64.3 3-Ptr FG-FGA 1-2 2-4 0-0 1-5 1-2 0-0 0-0 0-0 0-0 0-0 0-0 0-0 0	% Gar FT-FTA 4-6 1-2 3-5 6-6 4-5 2-2 1-2 2-2 2-4 0-0 0-0 25-34 9% % Gar	ne: 2 ne: 1 Reb 0 ff 3 1 2 2 1 0 0 0 1 0 0 1 0 0 1 0 0 3 13 me: 2	2-24 6-27 000000 6 4 8 5 2 1 1 2 3 0 0 3 3 5 9-52 5-14	311 8 59 59 50 7 5 10 7 3 1 1 2 4 0 6 48 55 42	3% 3% 3% 3% 4 2 2 2 0 0 4 2 2 0 0 4 2 1 0 1 21 8% 9%	TP 17 13 13 13 7 4 1 10 11 0 0	A 0 4 3 2 6 0 0 1 3 0 0	TO 1 3 6 3 3 0 1 4 2 0 0 2	Blk 2 1 3 0 1 0 1 0 2 0 0	Stl Re Stl 0 2 1 2 2 1 0 1 1 0 0 1 1 0 0 0	Min 18 36 31 36 33 4 1 15 25 1 1
#13/13 Duke 89 • 8-3 ## Player 11 Azura Stevens 28 Rebecca Greenwell 05 Elizabeth Williams 05 Elizabeth Williams 05 Karso Schnboon 12 Mercedes Riggs 14 Kendal Cooper 20 Gerah Chidom 30 Amber Henson 25 Jenna Frush Totals 76 % tai Hait: 10-13 76.9% 97 (Snickas: Rya Brunnette, Pualar 10 Jait Hait: 10-13 76.9% 00 Ticuis: Kya Brun Brunnette, Pualar 16 Kendal Foult: ##78 Menutoy-N 18 Kendal Foult: ##78 Menutoy-N	f f f c g g g g g 2nd	half: 1 half: 1 half: 3 6-10 5-8 5-9 3-9 1-4 1-1 0-0 4-6 4-5 0-0 0-0 29-52 half: 1 half: 1 half: 1 rrlock, E #13/13	-11 9.1 -14 64.3 3-Ptr FG-FGA 1-2 2-4 0-0 1-5 1-2 0-0 0-0 0-0 0-0 0-0 0-0 0-0 0	9% Gar 3% Gar 4-6 1-2 3-5 6-6 4-5 2-2 1-2 2-4 0-0 0-0 25-34 9% Gar 9% Gar asky	ne: 2 ne: 1 0ff 3 1 2 2 1 0 0 0 0 1 0 0 0 1 0 0 3 1 3 ne: 2 2 1 0 0 0 1 0 0 0 1 0 0 0 1 0 0 0 1 0 0 0 1 0 1 0 1 0 1 0 1 0 1 0 1 0 1 0 1 0 1 0 1 0 1 0 0 1 0 0 1 0 0 1 0 0 1 0 0 0 1 0 0 0 1 0 0 1 0 0 0 1 0 0 0 1 0 0 0 1 0	2-24 6-27 000000 6 4 8 5 2 1 1 2 3 0 0 3 3 5 9-52 5-14	311 8 59 59 50 7 5 10 7 3 1 1 2 4 0 6 48 55 42	3% 3% 3% 3% 4 2 2 0 0 4 2 1 0 1 21 8% 5%	TP 17 13 13 13 13 7 4 1 10 11 00 89	A 043260013000 19	TO 1 3 6 3 3 0 1 4 2 0 0 2 25	Blk 2 1 3 0 1 0 2 0 0 1 0 2 0 0	Stil 0 2 1 2 2 1 0 1 0 1 0 0 0 0 0 0 0 0 0 0	Min 18 36 31 36 33 4 1 5 255 1 201 1 1 201 1 201 1 201 1 201 20
#13/13 Duke 89 • 8-3 ## Player 11 Azura Stovens 13 Azura Stovens 14 Azura Stovens 15 Dirac Stovens 16 Eizabet Williams 12 Biera Calhoun 14 Kallia Johnson 12 Mercedes Riggs 12 Kendall Cooper 20 Oderah Chidom 3 Ambor Henson 21 Kendall Cooper 22 Oderah Chidom 3 Ambor Henson 23 Erin Mathias 16 Ga 11 Half: 17-28 e0.7% 76 % 13 Half: 15-13 76.9% 76 % 13 Half: 15-13 76.9% 77 % 13 Half: 15-13 76.9% 767 % 13 Half: 16-13 76.9% 768 manuel & e80 kenucky.h Mitendance: 6043	f f f c g g g g g 2nd	half: 1 half: 1	-11 9.1 -14 64.3 3-Ptr FG-FGA 1-2 2-4 0-0 1-2 2-4 0-0 0-0 0-0 1-1 0-0 0-0 0-0 1-1 0-0 0-0	9% Gar 3% Gar 4-6 1-2 3-5 6-6 4-5 2-2 1-2 2-4 0-0 0-0 25-34 9% Gar 9% Gar asky	ne: 2 ne: 1 0ff 3 1 2 2 1 0 0 0 0 1 0 0 0 1 0 0 1 3 13 ne: 2 2	2-24 6-27 000000 6 4 8 5 2 1 1 2 3 0 0 3 3 5 9-52 5-14	311. 8 59. 59. 59. 59. 59. 7 510 7 3 1 1 2 4 0 0 6 48. 55. 42. 73.	3% 3% 3% 3% 4 2 2 2 0 0 4 2 2 0 0 4 2 1 0 1 21 8% 9%	TP 17 13 13 13 7 4 1 10 11 0 0	A 043260013300 19	TO 1 3 6 3 3 0 1 4 2 0 0 2	Bik 2 1 3 0 1 0 2 0 0 0 10	Stil 0 2 1 2 2 1 0 1 0 0 1 0 0 0 0 0 0 0 0 0	Min 18 36 31 36 33 4 1 5 255 1 201 1 1 201 1 201 1 201 1 201 20

Notables: Freshman Alexis Jennings came off the bench to score 16 of her career-high 17 points in the second half ... UK shot a season-low 31.3 percent from the floor ... UK forced 20-plus turnovers for the fifth straight game.

#11/11 KENTUCKY 78, ALABAMA 66

JAN. 2, 2015 • TUSCALOOSA, ALA. (FOSTER AUDITORIUM)

SFC

200

Deadball Rebounds

۳ ب	Тег	Basketball nnessee 8/14 2:02 p	State	vs #12	/13 K	entu	кy	s				5	EC
Tennessee State 75 • 3	-8												
		Total	3-Ptr		Rebo	unds							
## Player		FG-FGA	FG-FGA	FT-FTA	Off De	ef Tot	PF	TP	А	то і	Blk	StI	Min
05 MORROW, Briana	f	2-3	0-0	0-0	0	3 3	4	4	0	2	0	1	16
11 WOOTEN, Tia	f	1-4	0-0	0-0	0	0 0	2	2	0	5	0	1	11
30 HUDSON, Chelsea	f	6-14	0-1	4-6		4 9	2	16	2	0	0	0	26
12 ALLEN, Rachel	g	3-9	0-0	0-0		55	2	6	8	6	0	0	32
20 LAWRENCE, Brianna	g	6-10	4-6	3-3		1 3	4	19	1	1	2	1	33
02 BEATTY, Diamond		0-0	0-0	0-0		1 1	1	0	0	0	0	0	1
03 DAVIS,Imani		3-9	1-3	6-6		7 11	5	13	2	5	0	2	26
04 LEONARD, Jemilah		1-1	0-0	0-0		0 0	2	2	1	6	0	0	17
15 COX,Michelle		0-0	0-0	0-0		0 0	0	0	0	0	0	0	0+
23 PALMA, Samantha		1-3 4-7	0-0 1-2	0-0		33 22	1	2	0	1	1	0	11 21
 JOHNSON, Jayda HILL.LaTeasha 		4-7	0-0	0-1		2 2	0	2	0	1	0	d	21
Team		1-2	0-0	0-0		3 4	0	- 1	0	1	0	9	0
Totals		28-62	6-12	13-16	12 3		26	75	15	29	3	6	200
FT % 1st Half: 6-6 100.0		2 Total	10 70.0 3-Ptr		Rebo	16 81 unds							
## Player		FG-FGA	FG-FGA	FT-FTA	Off De	ef Tot	PF	TP	Α	то і	Blk	StI	Min
05 Goodin-Rogers, Kyvin	f	4-14	0-5	0-0		3 6	1	8	0	2		2	
50 Bishop, Azia	с	3-5	0-0								0		25
				0-1	1	3 4	5	6	3	3	6	2	19
03 Thompson, Janee	g	2-7	0-2	4-4	1	34 67	ō	6 8	3 5	3 5	6 0	2 7	19 35
15 Harper, Linnae	9	5-12	0-2 0-1	4-4 7-12	1 1 6	34 67 28	03	6 8 17	3 5 6	3 5 4	6 0 0	2 7 4	19 35 33
 Harper, Linnae Epps, Makayla 		5-12 5-14	0-2 0-1 0-4	4-4 7-12 6-8	1 1 6 2	3 4 6 7 2 8 1 3	0 3 2	6 8 17 16	3 5 6 2	3 5 4 1	6 0 0 1	2 7 4 1	19 35 33 34
15 Harper, Linnae 25 Epps, Makayla 24 Coe, Jaycee	9	5-12 5-14 0-3	0-2 0-1 0-4 0-3	4-4 7-12 6-8 0-0	1 6 2 0	3 4 6 7 2 8 1 3 3 3	0 3 2 0	6 8 17 16 0	3 5 6 2 2	3 5 4 1 0	6 0 1 0	2 7 4 1 0	19 35 33 34 14
 Harper, Linnae Epps, Makayla Coe, Jaycee Jennings, Alexis 	9	5-12 5-14 0-3 8-15	0-2 0-1 0-4 0-3 3-4	4-4 7-12 6-8 0-0 8-12	1 6 2 0 5	3 4 6 7 2 8 1 3 3 3 3 8	0 3 2 0 1	6 8 17 16 0 27	3 5 2 2 0	3 5 4 1 0	6 0 1 0 1	2 7 4 1 0 1	19 35 33 34 14 29
 Harper, Linnae Epps, Makayla Coe, Jaycee Jennings, Alexis Rice, Alyssa 	9	5-12 5-14 0-3	0-2 0-1 0-4 0-3	4-4 7-12 6-8 0-0	1 6 2 0 5	3 4 6 7 2 8 1 3 3 3 3 8 2 3	0 3 2 0	6 8 17 16 0	3 5 6 2 2	3 5 4 1 0	6 0 1 0	2 7 4 1 0	19 35 33 34 14
 Harper, Linnae Epps, Makayla Coe, Jaycee Jennings, Alexis 	9	5-12 5-14 0-3 8-15	0-2 0-1 0-4 0-3 3-4	4-4 7-12 6-8 0-0 8-12	1 6 2 0 5	3 4 6 7 2 8 1 3 3 3 3 8 2 3 0 2	0 3 2 0 1	6 8 17 16 0 27	3 5 2 2 0	3 5 4 1 0	6 0 1 0 1	2 7 4 1 0 1	19 35 33 34 14 29
15 Harper, Linnae 25 Epps, Makayla 24 Coe, Jaycee 35 Jennings, Alexis 45 Rice, Alyssa <u>Team</u> Totals	9	5-12 5-14 0-3 8-15 1-1 28-71	0-2 0-1 0-4 0-3 3-4 0-0 3-19	4-4 7-12 6-8 0-0 8-12 3-6 28-43	1 6 2 0 5 1 2 21 2	3 4 6 7 2 8 1 3 3 3 3 8 2 3 0 2 3 44	0 3 2 0 1 2	6 8 17 16 0 27 5	3 5 2 2 0 0	3 5 4 1 0 1	6 0 1 0 1 1	2 7 4 1 0 1 0	19 35 33 34 14 29 11 200
 Harper, Linnae Epps, Makayla Coe, Jaycee Jennings, Alexis Rice, Alyssa Team 	g g 5 2nd 5 2nd	5-12 5-14 0-3 8-15 1-1 28-71 shalf: 12	0-2 0-1 0-4 0-3 3-4 0-0 3-19 -32 37.5 -9 11.1	4-4 7-12 6-8 0-0 8-12 3-6 28-43 % Gan % Gan	1 6 2 0 5 1 21 2 ne: 28-	3 4 6 7 2 8 1 3 3 3 3 8 2 3 0 2 3 44 71 39 19 15	0 3 2 0 1 2	6 8 17 16 0 27 5	3 5 2 2 0 0	3 5 4 1 0 1	6 0 1 0 1 1	2 7 4 1 0 1 0	19 35 33 34 14 29 11
15 Harper, Linnae 25 Epps, Makayla 24 Coe, Jaycee 35 Jennings, Alexis 45 Rice, Alyssa Team Totals FG % 1st Haff: 16-39 41.0% 3FG % 1st Haff: 2-10 20.0%	9 9 5 2nd 5 2nd 5 2nd 5 2nd 5 Knig	5-12 5-14 0-3 8-15 1-1 28-71 5 half: 12 5 half: 15 half: 15 half: 15	0-2 0-1 0-4 0-3 3-4 0-0 3-19 -32 37.5 -9 11.1 -24 62.5 Sallien	4-4 7-12 6-8 0-0 8-12 3-6 28-43 % Gan % Gan	1 6 2 0 5 1 2 21 2 ne: 28- ne: 3-	3 4 6 7 2 8 1 3 3 3 3 8 2 3 0 2 3 44 71 39 19 15	0 3 2 0 1 2 14 .4% .8%	6 8 17 16 0 27 5	3 5 2 2 0 0	3 5 4 1 0 1	6 0 1 0 1 1	2 7 4 1 0 1 0	19 35 33 34 14 29 11 200 Decadball ebounds
15 Harper, Linnae 25 Epps, Makayla 24 Coe, Jaycee 35 Jennings, Alexis 45 Rice, Alyssa Totals FG FG % 13t Half: 10-39 FT % 13t Half: 12-10 PG % 13t Half: 2-10 PG % 13t Half: 13-19 FG % 14t Half: 13-19 FG % 14t Half: 13-19 FG % 14t Half: 13-19	9 9 5 2nd 5 2nd 5 2nd 5 2nd 5 Knig	5-12 5-14 0-3 8-15 1-1 28-71 5 half: 12 5 half: 15 half: 15 half: 15 half: 12 5 half: 15	0-2 0-1 0-4 0-3 3-4 0-0 3-19 -32 37.5 -9 11.1 -24 62.5 Sallien	4-4 7-12 6-8 0-0 8-12 3-6 28-43 % Gan % Gan	1 6 2 0 5 1 2 21 2 21 2 ne: 28- ne: 3- ne: 28-	3 4 6 7 2 8 1 3 3 3 3 8 2 3 3 8 2 3 2 2 3 44 71 39 19 15 43 65	0 3 2 0 1 2 14 .4% .8%	6 8 17 16 0 27 5 87	3 5 6 2 0 0	3 5 4 1 0 1 1 16	6 0 1 0 1 1 9	2 7 4 1 0 1 0 17	19 35 33 34 14 29 11 200 Decadball ebounds
15 Harper, Linnae 25 Epps, Makayla 24 Coe, Jaycee 35 Jennings, Alexis 36 Rice, Alyssa Totals 76 % tist Half: 16-39 41.08 346 % tist Half: 13-19 68.4% 97 % 1st Half: 13-19 68.4% Officials: Mitts Roberts, Dougla Technical fouls: Tomessee Statal Attendance: 5810	9 9 5 2nd 5	5-12 5-14 0-3 8-15 1-1 28-71 5 half: 12 5 half: 15 half: 15 half: 15 half: 15 half: 15 half: 12 7 half: 15 half: 12 half: 15 half: 12 half: 15 half: 12 half: 15 half: 15 half	0-2 0-1 0-4 0-3 3-4 0-0 3-19 -32 37.5 -9 11.1 -24 62.5 Sallien Kentucky	4-4 7-12 6-8 0-0 8-12 3-6 28-43 % Gan % Gan	1 6 2 0 5 1 2 21 2 ne: 28- ne: 3- ne: 28-	3 4 6 7 2 8 1 3 3 3 3 8 2 3 0 2 3 44 71 39 19 15 43 65	0 3 2 0 1 2 14 .4% .8% .1%	6 8 17 16 0 27 5 87	3 5 6 2 0 0 18	3 5 4 1 0 1 1 16	6 0 1 0 1 1 1 9	2 7 4 1 0 1 0 17 R	19 35 33 34 14 29 11 200 Desdball ebounds 7,1
15 Harper, Linnae 25 EppS, Makayla 24 Coe, Jaycee 35 Jannings, Alexis 15 Rein, Silves, Alexis 16 Rice, Alyssa Team Totals 17 Ist Half: 16-39 17% Ist Half: 13-19 18 Genery periods	9 9 5 2nd 5	5-12 5-14 0-3 8-15 1-1 28-71 5 half: 12 5 half: 12 5 half: 15 ht, Jules 0 e. #12/13 2nd To 40	0-2 0-1 0-4 0-3 3-4 0-0 -32 37.5 -9 11.1 -24 62.5 Sallien Kentucky	4-4 7-12 6-8 0-0 8-12 3-6 28-43 % Gan % Gan	1 6 2 0 5 1 2 21 2 ne: 28- ne: 3- ne: 28-	3 4 6 7 2 8 1 3 3 3 3 8 2 3 3 8 2 3 3 4 4 71 39 15 43 65 50	0 3 2 0 1 2 14 .4% .8% .1%	6 8 17 16 0 27 5 87	3 5 6 2 0 0 0	3 5 4 1 0 1 1 16	6 0 1 0 1 1 9	2 7 4 1 0 1 0 17	19 35 33 34 14 29 11 200 beadball ebounds 7,1

#12/13 KENTUCKY 87, TENNESSEE STATE 75

DEC.28, 2014 • LEXINGTON, KY. (MEMORIAL COLISEUM)

Notables: Jennings' career-high 27 points were the most by a UK freshman since A'dia Mathies had 32 vs. Liberty on March 20, 2010 ... Thompson recorded a career-high seven steals, while Bishop charted a career-high six blocks ... UK won its 50th straight regular season nonconference game in Memorial Coliseum and ended nonconference play with at least 11 wins for the sixth straight season.

	,		• LEXI		,	`							
		Ole M	I Box Scor iss vs # m at Lexin	11/11	Kentu	icky		cs				5	ED
Ole Miss 58 • 11-4, 1-1													
		Total	3-Ptr		Rebo								1
## Player		FG-FGA		FT-FTA			PF	TP	A		Blk	Stl	Min
22 Mccray, Danielle 32 Faleru, Tia	f f	4-5 8-18	1-1	0-1	0 3 1	00	5	9 21	1 0	3	0	0	15 39
32 Faleru, Tia 03 Haves, A'Queen	r g	3-18	0-1	4-4		3 4	1	10	4	4	0	3	40-
05 Sisk.Erika	g	1-8	0-3	0-0		2 3	4	2	1	3	ő	2	28
23 Sessom, Shandricka	g	2-6	0-2	1-2	3	2 5	5	5	1	1	0	0	17
11 Joseph, Shequila		2-9	0-4	4-4		24	3	8	1	1	3	0	22
12 Frizzell,Gracie		1-7	1-6	0-0		3 3	3	3	1	2	0	0	30
15 Briggs, Kelsey		0-1	0-0	0-0	0	0 0	2	0	0	2	0	0	4
			0.0	0.0	l ò			0	ò	1	0		1 6
20 Singletary, Amber		0-0	0-0	0-0		0037	0	0	0	1	0	0	5
	2nc	21-59 half: 10	2-17 -32 31.3 -10 20.0	14-18 3% Gar 0% Gar		3 7 5 39 59 35	27 5.6%	0 58	9	1 20	6	8	
20 Singletary,Amber Team Totals FG % 1st Half: 11-27 40.7% 3FG % 1st Half: 0-7 0.0% FT % 1st Half: 5-7 71.4%	2nd 2nd	21-59 half: 10 half: 2- half: 9- 2, 1-0	2-17 0-32 31.3 -10 20.0 -11 81.8	14-18 3% Gar 0% Gar	4 14 2 ne: 21- ne: 2- ne: 14-	3 7 5 39 59 35 17 11 18 77	27 5.6%					8	200 Deadball
20 Singletary, Amber Team Totals FG % 1st Half: 11-27 FG % 1st Half: 0-7 0.0% FT % 1st Half: 5-7 71.4% #11/11 Kentucky 64 •	2nd 2nd	21-59 i half: 10 i half: 2- i half: 9-	2-17 0-32 31.3 -10 20.0 -11 81.8 3-Ptr	14-18 3% Gar 0% Gar	4 14 2 ne: 21- ne: 2- ne: 14-	3 7 5 39 59 35 17 11 18 77 unds	27 .6% .8% 7.8%				6	8	200 Deadball Rebounds 1,2
20 Singletary,Amber Team Totals FG % 1st Haff: 11-27 40.7% FG % 1st Haff: 0-7 0.0% FT % 1st Haff: 5-7 71.4% #11/11 Kentucky 64 • ## Player	2nd 2nd	21-59 half: 10 half: 2- half: 9- 2, 1-0 Total	2-17 0-32 31.3 -10 20.0 -11 81.8 3-Ptr	14-18 3% Gar 3% Gar 3% Gar	4 14 2 ne: 21- ne: 2-' ne: 14- Reboi	3 7 5 39 59 35 17 11 18 77 unds	27 .6% .8% 7.8%	58	9	20	6	8 8 8	200 Deadball Rebounds 1,2
20 Singletary, Amber Team Totals FG %, 1st Half, 11-27 40.7% 3FG %, 1st Half, 11-27 70.7% FT %, 1st Half, 5-7 71.4% #11/11 Kentucky 64 • *** Player 05 Goodin-Rogers, Kyvin 05 Bishop, Azia ***	2nd 2nd 13-2	21-59 half: 10 half: 2- half: 9- 2, 1-0 Total <u>FG-FGA</u> 0-2 0-2	2-17 -32 31.3 -10 20.0 -11 81.8 3-Ptr FG-FGA 0-1 0-0	14-18 3% Gar 0% Gar 3% Gar FT-FTA 0-0 1-3	4 14 2 ne: 21- ne: 14- Reboi Off De 0 2	3 7 5 39 59 35 17 11 18 77 unds <u>ef Tot</u> 1 1 3 5	27 6% 8% PF 0 2	58 TP 0 1	9 9 A 0 1	20 TO 0	6 Blk 0 0	8 R Stl 0 1	200 Deadball Rebounds 1,2 Min 7 24
20 Singletary, Amber Team Totals FG % 1st Haft 11-27 40.7% FG % 1st Haft 5-7 0.0% FT % 1st Haft 5-7 71.4% #11/11 Kentucky 64 # ## Player 5 Goodin-Rogers, Kyvin 50 Goodin-Rogers, Jane 3 Thompson, Janee	2nd 2nd 13-2	21-59 half: 10 half: 2 half: 9 2, 1-0 Total <u>FG-FGA</u> 0-2 0-2 4-11	2-17 -32 31.3 -10 20.0 -11 81.8 3-Ptr FG-FGA 0-1 0-0 0-1	14-18 3% Gar 3% Gar 5% Gar 5% Gar 0-0 1-3 9-11	4 14 2 ne: 21- ne: 14- Reboo Off De 0 2 1	3 7 5 39 59 35 17 11 18 77 unds af Tot 1 1 3 5 2 3	27 	58 TP 0 1 17	9 9 0 1 3	20 TO 0 4	6 Blk 0 0	8 8 5tl 0 1 2	200 Deadball Rebounds 1,2 Min 7 24 36
20 Singletary, Amber Team Totals FG % 13 Haff 1-27 40.7% FG % 13 Haff 0-7 0.0% FT % 13 Haff 5-7 71.4% #11/11 Kentucky 64 • # #2 Player 05 Goodin-Rogers, Kyvin 05 Bishop, Azia 03 Bishop, Azia 03 Hompson, Janee 15 Harper, Linnae	f g g	21-59 half: 10 half: 2 half: 9 2, 1-0 Total <u>FG-FGA</u> 0-2 0-2 4-11 6-16	2-17 2-17 -10 20.0 -11 81.8 3-Ptr FG-FGA 0-1 0-0 0-1 0-0	14-18 3% Gar 3% Gar 3% Gar 3% Gar 1-3 -0 1-3 -11 0-4 -4	4 14 2 ne: 21- ne: 2- ne: 14- Reboi Off De 0 2 1 8	3 7 5 39 59 35 17 11 18 77 unds <u>af Tot</u> 1 1 3 5 2 3 6 14	27 5.6% .8% .8% PF 0 2 2 3	58 TP 0 1 17 12	9 9 0 1 3 1	20 <u>TO</u> 0 4 5	Blk 0 0 0	8 R Stl 0 1 2 4	200 Deadball Rebounds 1,2 Min 7 24 36 36
20 Singletary, Amber Team Totals FG % 1st Haft: 11-27 40.7% FG % 1st Haft: 5-7 0.0% FT % 1st Haft: 5-7 71.4% #11/11 Kentucky 64 # ## Player 6 Goodin-Rogers, Kyvin 50 Biohop, Azla 30 Thompson, Janee 15 Epps, Makayla	2nd 2nd 13-2	21-59 half: 10 half: 2 half: 9 2, 1-0 Total <u>FG-FGA</u> 0-2 0-2 4-11 6-16 3-17	2-17 -32 31.3 -10 20.0 -11 81.8 3-Ptr FG-FGA 0-1 0-0 0-1	14-18 3% Gar 3% Gar 5% Gar 5% Gar 0-0 1-3 9-11	4 14 2 ne: 21- ne: 2- ne: 14- Rebox Off De 0 2 1 8 3	3 7 5 39 59 35 17 11 18 77 unds <u>af Tot</u> 1 1 3 5 2 3 6 14 3 6	27 5.6% .8% .8% PF 0 2 2 3 0	58 TP 0 1 17 12 12	9 9 0 1 3	20 TO 0 4 5 1	Blk 0 0 0 0	8 8 5tl 0 1 2	200 Deadball Rebounds 1,2 Min 7 24 36
20 Singletary, Amber Team Tean Formation Totals FG % 1st Half 1-27 40.7% FG % 1st Half 0-7 0.0% 17 5 1st Half 5-7 71.4% #11/11 Kentucky 64 • ## ## 15-7 71.4% ## 1000000000000000000000000000000000000	f g g	21-59 half: 10 half: 2 half: 9 2, 1-0 Total <u>FG-FGA</u> 0-2 0-2 4-11 6-16	2-17 -32 31.3 -10 20.0 -11 81.8 3-Ptr FG-FGA 0-1 0-0 0-1 0-0 0-3	FT-FTA 0-0 1-3 0-0 1-3 9-11 0-4 6-6	4 14 2 ne: 21- ne: 2- ne: 14- Reboi Off De 0 2 1 8 3 2	3 7 5 39 59 35 17 11 18 77 unds <u>af Tot</u> 1 1 3 5 2 3 6 14	27 5.6% .8% .8% PF 0 2 2 3	58 TP 0 1 17 12	9 9 0 1 3 1 0	20 <u>TO</u> 0 4 5	Blk 0 0 0	8 R Stl 0 1 2 4 0	200 Deadball Rebounds 1,2 Min 7 24 36 36 35
20 Singletary, Amber Team Totals FG % 151 Haff: 01-27 0.7% FG % 151 Haff: 0-7 0.0% FT % 151 Haff: 0-7 0.7% #11/11 Kentucky 64 • ## #9 Bayer 5 Go Goodin-Rogers, Kyvin 5 50 Bishop, Azla 30 Thompson, Janee 52 Epps, Makayla 30 Jennings, Alexis 30 Jennings, Alexis	f g g	21-59 half: 10 half: 2 half: 9 2, 1-0 Total <u>FG-FGA</u> 0-2 0-2 0-2 4-11 6-16 3-17 3-10	2-17 -32 31.3 -10 20.0 -11 81.6 3-Ptr FG-FGA 0-1 0-0 0-1 0-0 0-3 2-4	14-18 3% Gar 3% Gar 3% Gar 9-11	4 14 2 ne: 21- ne: 2- ne: 14- 0 0 2 1 8 3 2 0 2 0 2	3 7 5 39 5 39 17 11 18 77 unds ef Tot 1 1 3 5 2 3 4 3 6 14 3 6 2 4 2 2 3 5	27 5.6% .8% .8% PF 0 2 2 3 0 1	58 TP 0 1 17 12 12 12 13	9 A 0 1 3 1 0 3	20 TO 0 4 5 1 3	Blk 0 0 0 0 1	8 R Stl 0 1 2 4 0 3	200 Deadball tebounds 1,2 Min 7 24 36 36 35 33
20 Singletary, Amber Team Totals FG % 1st Haft: 11-27 40.7% FG % 1st Haft: 5-7 0.7% FT % 1st Haft: 5-7 1.4% #11/11 Kentucky 64 # #9 Bayer 5 Goodin-Rogers, Kyvin 50 Biohop, Azla 3 10 Thompson, Janee 5 25 Epps, Makayla 3 00 Oheili, Jennifer 3 3 Jennings, Alexis 4 45 Rice, Alyssa Team	f g g	21-59 half: 10 half: 2 half: 9 7 , 1-0 Total FG-FGA 0-2 0-2 4-11 6-16 3-17 3-10 4-6 0-2	2-17 	FT-FTA 0-0 1-3 9-11 0-4 6-6 5-7 1-1 0-0	4 14 2 ne: 21- ne: 2- ne: 14- Off De 0 2 1 8 3 2 0 2 4	3 7 5 39 59 35 17 11 18 77 unds af Tott 1 1 32 3 6 14 2 3 4 2 2 3 5 5 2 3 5 3 6 14 2 3 3 5 2 6	27 6% 8% 8% 8% 8% 	58 TP 0 17 12 12 13 9 0	9 9 0 1 3 1 0 3 0 0	20 TO 0 4 5 1 3 2 0	6 Blk 0 0 0 0 0 1 0 0	8 8 5tl 0 1 2 4 0 3 1 0	200 Deadball Rebounds 1,2 1,2 7 24 36 36 36 35 33 17 12
20 Singletary, Amber Team Totals FG % 13 Haff 1-27 40.7% FG % 13 Haff 0-7 0.0% FT % 13 Haff 5-7 71.4% #11/11 Kentucky 64 • # ## 00000000000000000000000000000000000	f g g	21-59 half: 10 half: 2 half: 9 2, 1-0 Total FG-FGA 0-2 0-2 4-11 6-16 3-10 4-6	2-17 2-17 -10 20.0 -11 81.8 3-Ptr FG-FGA 0-1 0-0 0-1 0-0 0-3 2-4 0-1	14-18 3% Gar 3% Gar 3% Gar 1-1 Gar	4 14 2 ne: 21- ne: 2- ne: 14- 0 0 2 1 8 3 2 0 2 0 2	3 7 5 39 59 35 17 11 18 77 unds af Tott 1 1 32 3 6 14 2 3 4 2 2 3 5 5 2 3 5 3 6 14 2 3 3 5 2 6	27 6% 8% 8% 8% 8% 	58 TP 0 1 17 12 12 13 9	9 A 0 1 3 1 0 3 0	20 TO 0 4 5 1 3 2	6 Blk 0 0 0 0 0 0 1 0	8 8 5tl 0 1 2 4 0 3 1	200 Deadball Rebounds 1,2 1,2 7 7 24 36 36 35 33 17 12
20 Singletary, Amber Team Totals FC % 13 Half: 1-7 0.0% FG % 13 Half: 5-7 0.0% FT % 13 Half: 5-7 7.1.4% #11/11 Kentucky 64 • ## #11/11 Kentucky 64 • ## Player 6 Goodin-Rogers, Kyvin 65 Bishop, Azia ## 7 Thompson, Janee ## 5 Harper, Linnae ## 6 Goddin-Rogers, Kexis # 7 Jennifes, Alexis # 8 Rice, Alyssa Team Totals F 56 % 13 Half: 9-32	f c g g g 2nc	21-59 half: 10 half: 2 half: 2 half: 2 half: 9 2, 1-0 Total <u>FG-FGA</u> 0-2 0-2 0-2 4-11 6-16 3-17 3-10 4-6 0-2 20-66 half: 11	2-17 -32 31.3 -10 20.0 -11 81.8 3-Ptr FG-FGA 0-1 0-0 0-1 0-0 0-1 0-0 0-3 2-4 0-1 0-0 2-10 -34 32.4	14-18 3% Gar 9% Gar 3% Gar 9% Gar 9% Gar 9% Gar 9% Gar 9% Gar 9-11 0-4 6-5 5-7 1-1 0-0 22-32 % 1% Gar	4 14 2 ne: 21- ne: 2- ne: 14-	3 7 5 39 59 35 17 11 18 77 unds af Tot af Tot 1 1 1 3 5 2 3 4 3 2 4 4 46 66 30	27 .6% .8% .8% .8% .8% .8% .8% .8% .8	58 TP 0 17 12 12 13 9 0	9 9 0 1 3 1 0 3 0 0	20 TO 0 4 5 1 3 2 0	6 Blk 0 0 0 0 0 1 0 0	8 8 5 5 1 0 1 2 4 0 3 1 0 11 11	200 Deadball tebounds 1,2 Min 7 24 36 35 33 17 12 200 Deadball
20 Singletary, Amber Team Totals FG % 1st Half 11-27 40.7% FG % 1st Half 0-7 0.0% FT % 1st Half 0-7 0.0% Totals FG % 1st Half 0-6 0.0%	f 9 9 9 2nd 13-2	21-59 haif: 10 haif: 22 haif: 9 2, 1-0 Total FG-FGA 0-2 0-2 4-11 6-16 3-17 3-10 4-6 0-2 20-66 haif: 11 haif: 11 haif: 11 haif: 20 haif: 9 haif: 11 haif: 11	2-17 -32 31.3 -10 20.0 -11 81.8 3-Ptr FG-FGA 0-1 0-0 0-3 2-4 0-1 0-0 2-10 -34 32.4 -34 32.4	FT-FTA 0-0 14-18 3% Gar	4 14 2 ne: 21- ne: 14- Reboi Off De 0 2 1 8 3 2 0 2 4 2 2 4 2 2 2 2 2 2 2 4	3 7 5 39 59 35 17 11 18 77 unds af af Tot 1 1 3 5 2 3 4 46 4 46 66 30 10 20	27 5.6% .8% .8% PF 0 2 2 3 0 1 5 2 15 .3% .0%	58 TP 0 17 12 12 13 9 0	9 9 0 1 3 1 0 3 0 0	20 TO 0 4 5 1 3 2 0	6 Blk 0 0 0 0 0 1 0 0	8 8 5 5 1 0 1 2 4 0 3 1 0 11 11	200 Deadball Rebounds 1,2 Min 7 24 36 36 35 33 31 7 12 200
20 Singletary, Amber Team Totals FG % 1st Haft 1-27 40.7% FG % 1st Haft 0-7 0.0% FT % 1st Haft 5-7 71.4% #11/11 Kentucky 64 • • ## Ocodin-Rogers, Kyvin 50 Bishop, Azia 03 Bishop, Azia • 04 FH, StatHaft • 15 Harper, Linnae • 25 Epps, Makayla • 05 O'Neill, Jennifer • 26 Rice, Alyssa Team Totals FG % 1st Haft • 0-40% 76 % 1st Haft • 0-40% FT %. 76 % 1st Haft 7-32 28.1% 9-7.3%	2 2nc 2 2nc 13-2 f c g g g g g 2 nc 2 nc 2 nc 2 nc 2 nc 2 nc 2 nc 2 nc	21-59 haif: 10 haif: 2 haif: 2 haif: 9 2, 1-0 Total FG-FGA 0-2 0-2 4-11 6-16 3-17 3-10 4-6 0-2 20-66 haif: 11 haif: 2 s, Roy Gu	2-17 -32 21.2 -10 20.0 -11 81.8 3-Ptr FG-FGA 0-1 0-0 0-1 0-0 0-3 2-4 0-1 0-0 0-3 2-4 0-1 0-0 0-3 2-4 0-1 0-0 0-3 2-4 0-1 0-0 0-3 2-4 0-1 0-0 0-3 2-4 0-1 0-0 0-3 2-4 0-1 0-0 0-1 0-0 0-3 2-4 0-1 0-0 0-1 0-2 0-1 0-2 0-2 0-2 0-2 0-2 0-1 0-2 0-2 0-2 0-2 0-2 0-2 0-1 0-2 0-2 0-2 0-2 0-2 0-2 0-2 0-2	FT-FTA 0-0 14-18 3% Gar	4 14 2 ne: 21- ne: 2- ne: 14-	3 7 5 39 59 35 17 11 18 77 unds af af Tot 1 1 3 5 2 3 4 46 4 46 66 30 10 20	27 5.6% .8% .8% PF 0 2 2 3 0 1 5 2 15 .3% .0%	58 TP 0 17 12 12 13 9 0	9 9 0 1 3 1 0 3 0 0	20 TO 0 4 5 1 3 2 0	6 Blk 0 0 0 0 0 1 0 0	8 8 5 5 1 0 1 2 4 0 3 1 0 11 11	Min 7 24 36 35 33 1.2 200
20 Singletary, Amber Team Totals FG % 13 Half, 10-7 0.0% FG % 13 Half, 10-7 0.0% FT % 13 Half, 5-7 71.4% #11/11 Kentucky 64 • ####################################	2 2nc 2 2nc 13-2 f c g g g g g 2 nc 2 nc 2 nc 2 nc 2 nc 2 nc 2 nc 2 nc	21-59 haif: 10 haif: 2 haif: 2 haif: 9 2, 1-0 Total FG-FGA 0-2 0-2 4-11 6-16 3-17 3-10 4-6 0-2 20-66 haif: 11 haif: 2 s, Roy Gu	2-17 -32 21.2 -10 20.0 -11 81.8 3-Ptr FG-FGA 0-1 0-0 0-1 0-0 0-3 2-4 0-1 0-0 0-3 2-4 0-1 0-0 0-3 2-4 0-1 0-0 0-3 2-4 0-1 0-0 0-3 2-4 0-1 0-0 0-3 2-4 0-1 0-0 0-3 2-4 0-1 0-0 0-1 0-0 0-3 2-4 0-1 0-0 0-1 0-2 0-1 0-2 0-2 0-2 0-2 0-2 0-1 0-2 0-2 0-2 0-2 0-2 0-2 0-1 0-2 0-2 0-2 0-2 0-2 0-2 0-2 0-2	FT-FTA 0-0 14-18 3% Gar	4 14 2 ne: 21- ne: 14- Reboi Off De 0 2 1 8 3 2 0 2 4 2 2 4 2 2 2 2 2 2 2 4	3 7 5 39 59 35 17 11 18 77 unds af af Tot 1 1 3 5 2 3 4 46 4 46 66 30 10 20	27 5.6% .8% .8% PF 0 2 2 3 0 1 5 2 15 .3% .0%	58 TP 0 17 12 12 13 9 0	9 9 0 1 3 1 0 3 0 0	20 TO 0 4 5 1 3 2 0	6 Blk 0 0 0 0 0 1 0 0	8 8 5 5 1 0 1 2 4 0 3 1 0 11 11	Min 7 24 36 35 33 1.2 200
20 Singletary, Amber Team Totals FG % 151 Half 1-27 40.7% FG % 151 Half 0-7 0.0% FT % 151 Half 5-7 71.4% #11/11 Kentucky 64 • • ##11/11 Kentucky 64 • • ## 00000000000000000000000000000000000	2 2nc 2 2nc 13-2 f c g g g g g 2 nc 2 nc 2 nc 2 nc 2 nc 2 nc 2 nc 2 nc	21-59 21-59 half: 10 half: 2 half: 2 half: 2 half: 2 half: 2 half: 9 Colored half: 11 half: 12 half: 9 Colored half: 11 half: 12 half: 15 s, Roy Gu 1 Kentucl 2nd 1 Kentucl	2-17 -32 21.2 -10 20.0 -11 81.8 3-Ptr FG-FGA 0-1 0-0 0-1 0-0 0-3 2-4 0-1 0-0 0-3 2-4 0-1 0-0 0-3 2-4 0-1 0-0 0-3 2-4 0-1 0-0 0-3 2-4 0-1 0-0 0-3 2-4 0-1 0-0 0-3 2-4 0-1 0-0 0-1 0-0 0-3 2-4 0-1 0-0 0-1 0-2 0-1 0-2 0-2 0-2 0-2 0-2 0-1 0-2 0-2 0-2 0-2 0-2 0-2 0-1 0-2 0-2 0-2 0-2 0-2 0-2 0-2 0-2	FT-FTA 0-0 14-18 3% Gar	4 14 2 ne: 21- ne: 21- ne: 14- Reboi Off Do 2 1 8 3 2 0 2 4 22 2 ne: 22- ne: 22-	3 7 5 39 59 35 17 11 18 77 unds af af Tot 1 1 3 5 2 3 4 46 4 46 66 30 10 20	27 5.6% .8% .8% PF 0 2 2 3 0 1 5 2 15 .3% .0%	58 58 0 1 17 12 12 12 13 9 0 64	9 A 0 1 3 1 0 3 0 0 8	20 TO 0 4 5 1 3 2 0	6 0 0 0 0 0 0 1 0 0 1 55	8 1 8 1 1 1 1 1 1 1 1 1 1 1 1 1	Min 7 24 36 35 33 1.2 200

Notables: Thompson scored 15 of her team-high 17 points in the second half, including the go-ahead jumper with 2:22 to play ... Harper grabbed her third career double-double with 12 points and a career-high 14 rebounds ... Cats won 11th straight at home.

525	7
Y	2

Goodin-Rogers, Ky Bishop, Azia Thompson, Janee Harper, Linnae Epps, Makayla O'Neill, Jennifer Jennings, Alexis Rice, Alyssa Team

84

50 03

Official Basketball Box Score -- Game Totals -- Final Statistics Kentucky vs Alabama 01/02/15 2 p.m. at Tuscaloosa, Ala. (Foster Auditorium) Kentucky 78 • 12-2, 1-0 SEC Total Player Goodin-Rogers, Kyvin Off Def Tot 0 1 1 TP 6 5 12 7 14 12 21 21 1 3 10 3 1 0 3 1 0 4 2 3 3 2 3 4 4 2 4 0 1 1 1 0 1 4 0 4 0 3 1 4 3 3 1 4 1 7 3 5 1 0 1 0 1 0 30-66 6-14 12-24 18 FG % 1st Half: 12-29 41.4% 2nd half: 18-37 48.6% Game: 30-66 45.5% 3FG % 1st Half: 0-3 0.0% 2nd half: 6-11 54.5% Game: 12-24 50.0% FT % 1st Half: 4-8 50.0% 2nd half: 6-16 50.0% Game: 12-24 50.0%

	ibama 66 • 11-5, 0-1		Total	3-Ptr		Rel	าดมก	ds							
	Player			FG-FGA	FT-FTA		Def		PF	TP	А	то	Blk	StI	Min
3	Hegstetter, Nikki	f	2-7	0-0	2-2	6	8	14	3	6	3	5	1	1	31
0	Williams, Ashley	f	6-10	0-0	1-3	4	3	7	1	13	0	5	0	0	30
5	Hutchen, Briana	f	1-5	1-4	0-0	1	2	3	1	3	1	0	0	0	24
1	Cook, Hannah	q	6-14	3-7	3-4	0	1	1	5	18	1	1	0	0	24
2	Middlebrook, Karyla	g	2-7	0-3	7-10	4	2 3	6	2	11	5	7	0	0	32
1	Bolton, Quanetria		1-2	0-0	1-2	0	3	3	2	3	3	0	1	0	11
5	Hayden, Breanna		3-5	0-1	0-3	1	5	6	3	6	1	5 2	1	1	18
5	Knight, Meoshonti		2-5	0-2	2-2	1	3	4	1	6	2		0	3	20
3	Rivers, Sharin		0-0	0-0	0-0	0	0	0	0	0	1	0	0	0	Ę
1	Hamilton, Oceana		0-2	0-0	0-0	0	0	0	0	0	0	0	0	0	Ę
	Team					4	2	6				2			
	Totals		23-57	4-17	16-26	21	29	50	18	66	17	27	3	5	200
FG	% 1st Half: 15-36 41.7% % 1st Half: 1-8 12.5% % 1st Half: 5-10 50.0%	2nd 2nd	i half: 3 i half: 11	-21 38.1 8-9 33.3 1-16 68.8	% Gan	ne:	23-57 4-17 16-26	23	.4% .5% .5%						Deadb tebour 6
te	ials: Tina Napier, Billy Smith nical fouls: Kentucky-None. ndance: 2654 re by periods		ama-None						In	0	ff	2nd	Fa	st	
	tucky	28		78			Poin	ts	Paint	Τ/	0 0	hance	e Bre	ak	Bench
lat	ama	36	30	56			UK		36 28	3		16 22	1		34 15
ast	FG - UK 2nd-04:08, UA 2nd-00 est lead - UK by 19 2nd-04:08.	: 19.					UM.		Sc	ore ti	ied -	6 time d - 3	·s.		15

Notables: Jennings led the Cats for the second straight game ... Thompson posted her first career double-double and UK's first points/assists double-double since Carly Ormerod in 2007 ... Thompson scored all 12 of her points in the second half ... UK won its fourth straight SEC opener ... Trailing by 10 points in the second half, UK outscored the Tide, 36-14, and used an 18-0 run to win their third straight at UA.

		Raskothall	Box Scor	e Game	Totals	Final	Statisti	~6				4	Ph
2522		A	uburn	vs Kent gton, KY (ucky	,						2	Đ
Auburn 57 • 9-7, 0-3		T											
## Player		Total	3-Ptr	FT-FTA		ounds Def Tot	PF	TP	А	то	DIF	Sti	Min
44 Tra'Cee Tanner	f	9-16	0-0	5-8	3	3 6	-	23	1	2	3	1	31
00 Hasina Muhammad	9	4-9	0-0	4-5		5 6		12	3	3	5	ò	29
13 Katie Frerking	9	0-2	0-1	0-0	o	3 3		0	1	ō	ō	ō	14
25 Neydja Petithomme	9	2-8	0-1	0-0	1	2 3		4	5	6	1	õ	24
40 Khady Dieng	9	0-4	0-1	0-2	3	1 4		0	3	1	0	0	18
02 Bria Johnson		0-0	0-0	0-0	0	0 0		0	0	1	0	0	1
10 Brandy Montgomery		4-13	0-1	1-2	0	5 5		9	1	3	0	1	29
15 Jazmine Jones		0-1	0-0	0-0	0	0 0		0	0	0	0	1	4
22 Kiani Parker 23 Jessica Jones		1-2 1-1	1-1	0-0	0	2 2		3 2	2 0	0	0	0	15 5
35 Asia Robeson		0-2	0-0	1-2		1 1		1	0	0	0	1	11
50 Cabriana Capers		1-1	0-0	1-2	3	3 6		3	1	4	ő	ò	19
Team		1-1	0-0	1-2	5	3 8		3		2	0	0	17
Totals		22-59	1-5	12-21	16	29 45		57	17	25	9	4	200
FG % 1st Half: 12-36 33.3% 3FG % 1st Half: 0-2 0.0% FT % 1st Half: 1-4 25.0%	2nd	half: 10 half: 1 half: 11		% Gan			7.3%						Deadball ebound:
Kentucky 78 • 14-2, 3-0)				ne: 12	2-21 5	7.176						6,2
	•	Total	3-Ptr		Reb	ounds						1	
## Player		Total FG-FGA	3-Ptr FG-FGA	FT-FTA	Reb	ounds Def Tot	PF	TP	A	TO		Stl	Min
Player Jennings, Alexis	f	Total FG-FGA 5-9	3-Ptr FG-FGA 0-1	FT-FTA 2-2	Reb Off E	ounds Def Tot 0 1	PF 2	12	0	0	0	1	Min 26
 Player Jennings, Alexis Bishop, Azia 	fc	Total FG-FGA 5-9 2-7	3-Ptr FG-FGA 0-1 0-0	FT-FTA 2-2 4-9	Reb Off E 1 7	ounds Def Tot 0 1 3 10	PF 2 3	12 8	0 1	0 0	0 5	1 4	Min 26 28
 Player Jennings, Alexis Bishop, Azia Thompson, Janee 	f c g	Total FG-FGA 5-9 2-7 1-4	3-Ptr FG-FGA 0-1	FT-FTA 2-2	Reb Off E 1 7 0	ounds Def Tot 0 1 3 10 5 5	PF 2 3	12 8 3	0 1 4	0 0 4	0	1 4 0	Min 26 28 36
 Player Jennings, Alexis Bishop, Azia Thompson, Janee Harper, Linnae 	f c g	Total FG-FGA 5-9 2-7	3-Ptr FG-FGA 0-1 0-0 0-1	FT-FTA 2-2 4-9 1-2	Reb Off E 1 7	ounds Def Tot 0 1 3 10	PF 2 3 1	12 8	0 1	0 0	0 5 0	1 4	Min 26 28
 Player Jennings, Alexis Bishop, Azia Thompson, Janee Harper, Linnae 	f c g	Total FG-FGA 5-9 2-7 1-4 7-15	3-Ptr FG-FGA 0-1 0-0 0-1 0-1 0-1	FT-FTA 2-2 4-9 1-2 1-3	Reb Off I 1 7 0 1	ounds Def Tot 0 1 3 10 5 5 4 5	PF 2 3 1 1	12 8 3 15	0 1 4 2	0 0 4 3	0 5 0 1	1 4 0 0	Min 26 28 36 31
 Player Jennings, Alexis Bishop, Azia Thompson, Janee Harper, Linnae Eps, Makayla 	f c g	Total <u>FG-FGA</u> 5-9 2-7 1-4 7-15 4-9 5-14 1-3	3-Ptr FG-FGA 0-1 0-0 0-1 0-1 1-3 5-11 1-2	FT-FTA 2-2 4-9 1-2 1-3 3-4 2-4 2-3	Reb Off E 1 7 0 1 1 0 0 0	ounds Def Tot 0 1 3 10 5 5 4 5 3 4 1 1 2 2	PF 2 3 1 1 3 2	12 8 15 12 17 5	0 1 4 2 6 4 0	0 4 3 1 2 0	0 5 0 1 0 0	1 4 0 1 3 1	Min 26 28 36 31 25 27 14
 Player Jennings, Alexis Bishop, Azia Thompson, Janee Harper, Linnae Epps, Makayia O'Neill, Jennifer Goodin-Rogers, Kyvin Coe, Jaycee 	f c g	Total <u>FG-FGA</u> 5-9 2-7 1-4 7-15 4-9 5-14 1-3 0-0	3-Ptr FG-FGA 0-1 0-0 0-1 1-3 5-11 1-2 0-0	FT-FTA 2-2 4-9 1-2 1-3 3-4 2-4 2-3 0-0	Reb Off E 1 7 0 1 1 0 0 0 0	ounds Def Tot 0 1 3 10 5 5 4 5 3 4 1 1 2 2 0 0	PF 2 3 1 1 1 3 2 0	12 8 3 15 12 17 5 0	0 1 4 2 6 4 0 0	0 4 3 1 2 0	0 5 0 1 0 0 0	1 4 0 1 3 1 0	Min 26 28 36 31 25 27 14 1
Player Jennings, Alexis Jeshop, Azia Thompson, Janee Thompson, Janee Harper, Linnae Zepps, Makayla O'Neill, Jennifer Goodin-Rogers, Kyvin Coe, Jaycee Rice, Alyssa	f c g	Total <u>FG-FGA</u> 5-9 2-7 1-4 7-15 4-9 5-14 1-3	3-Ptr FG-FGA 0-1 0-0 0-1 0-1 1-3 5-11 1-2	FT-FTA 2-2 4-9 1-2 1-3 3-4 2-4 2-3	Reb Off I 7 0 1 1 0 0 0 0 0	ounds Def Tot 3 10 5 5 4 5 3 4 1 1 2 2 0 0 1 1	PF 2 3 1 1 3 2 0 4	12 8 15 12 17 5	0 1 4 2 6 4 0	0 4 3 1 2 0 0	0 5 0 1 0 0	1 4 0 1 3 1	Min 26 28 36 31 25 27 14
Player Johnings, Alexis Bishop, Azia Thompson, Janee Harper, Linnae Epps, Makayia O'Nielli, Jennifer Goodin-Rogers, Kyvin Coe, Alysea Team	f c g	Total FG-FGA 5-9 2-7 1-4 7-15 4-9 5-14 1-3 0-0 3-4	3-Ptr FG-FGA 0-1 0-1 0-1 1-3 5-11 1-2 0-0 0-0	FT-FTA 2-2 4-9 1-2 1-3 3-4 2-4 2-3 0-0 0-0	Reb Off I 7 0 1 1 0 0 0 0 2	ounds Def Tot 3 10 5 5 4 5 3 4 1 1 2 2 0 0 1 1 4 6	PF 2 3 1 1 3 2 0 4	12 8 3 15 12 17 5 0 6	0 1 4 2 6 4 0 0	0 4 3 1 2 0 1 1	0 5 0 1 0 0 0 0	1 4 0 1 3 1 0	Min 26 28 36 31 25 27 14 1 12
Player Jennings, Alexis Bishop, Azla Thompson, Janee Harper, Linnae Epps, Makayla O'Neili, Jennifer Goodin-Rogers, Kyvin Coe, Jaycee Rice, Alyssa	f c g	Total <u>FG-FGA</u> 5-9 2-7 1-4 7-15 4-9 5-14 1-3 0-0	3-Ptr FG-FGA 0-1 0-0 0-1 1-3 5-11 1-2 0-0	FT-FTA 2-2 4-9 1-2 1-3 3-4 2-4 2-3 0-0	Reb Off I 7 0 1 1 0 0 0 0 2	ounds Def Tot 3 10 5 5 4 5 3 4 1 1 2 2 0 0 1 1	PF 2 3 1 1 3 2 0 4	12 8 3 15 12 17 5 0	0 1 4 2 6 4 0 0	0 4 3 1 2 0 0	0 5 0 1 0 0 0	1 4 0 1 3 1 0	Min 26 28 36 31 25 27 14 1 12
Player Jennings, Alexis Bishop, Azia Thompson, Janee Harper, Linnae Epps, Makayia O'Neill, Jennifer Goodin-Rogers, Kyvin Coe, Alysea Team Team	f c g g g g 2nd 2nd 2nd 2nd 2nd	Total <u>FG-FGA</u> 5-9 2-7 1-4 7-15 4-9 5-14 1-3 0-0 3-4 28-65 half: 14 half: 9 Rod Cree	3-Ptr FG-FGA 0-1 0-0 0-1 1-3 5-11 1-2 0-0 0-0 7-19 -35 40.0 11 36.4 19 47.4	FT-FTA 2-2 4-9 1-2 1-3 3-4 2-4 2-3 0-0 0-0 15-27 % Gan	Reb Off E 1 7 0 1 1 0 0 0 2 12 ne: 28 ne: 28 ne: 28 	Ounds Def Toi 0 1 3 10 5 5 4 5 3 4 1 1 2 2 0 0 1 1 4 6 23 35 8-65 4	PF 2 3 1 1 3 2 0 4 17 3.1% 6.8%	12 8 3 15 12 17 5 0 6	0 1 4 2 6 4 0 0	0 4 3 1 2 0 1 1	0 5 0 1 0 0 0 0	1 4 0 1 3 1 0 0	Min 26 28 36 31 25 27 14 1 12
## Player 35 Jennings, Alexis 35 Dishop, Azia 03 Thompson, Janee 15 Harper, Linnae 25 Epps, Makayla 26 Epps, Makayla 05 Goodin-Rogers, Kyvin 05 Goodin-Rogers, Kyvin 04 Coo, Jaycee 15 Rice, Alyssa Totals List Matri 76 % tist Hair. 1.4-30 76 % tist Hair. 1.4-30 76 % tist Hair. 1.4-30 76 % tist Hair. 1.8-37.5% 76 % tist Hair. 1.8-37.5% 70 ficitias: List Amonte Matingly, Kevin Perfering Lingayla 2.5.0% 70 ficitias: List Amonte Matingly, Kevin Perfering Lingayla 2.5.0%	f c g g g 2na 2na 2na 2na 2na 2na	Total FG-FGA 5-9 2-7 1-4 7-15 5-14 1-3 0-0 3-4 28-65 half: 14 half: 4- half: 9- Rod Cree cy-None.	3-Ptr FG-FGA 0-1 0-0 0-1 1-3 5-11 1-2 0-0 0-0 7-19 -35 40.0 -1 36.4 19 47.4 ech	FT-FTA 2-2 4-9 1-2 1-3 3-4 2-4 2-3 0-0 0-0 15-27 % Gan	Reb Off E 1 7 0 1 1 0 0 0 2 12 ne: 28 ne: 28 ne: 28 	Def Tot 0 1 3 10 5 5 3 4 1 1 2 2 0 0 1 1 4 6 23 35 8-65 4 -19 3	PF 2 3 1 1 3 2 0 4 17 3.1% 6.8% 5.6%	12 8 3 15 12 17 5 0 6 78	0 1 4 2 6 4 0 0 0	0 4 3 1 2 0 0 1 1 12	0 5 0 1 0 0 0 0 6	1 4 0 1 3 1 0 0	Min 26 28 36 31 25 27 14 1 220 200 200
Player Jennings, Alexis Jennings, Alexis Bishop, Azia Thompson, Janee Harper, Linnae Epps, Makayla O'Neill, Jennifer Goddin-Rogers, Kyvin Ac Coe, Jaycee Alce, Alyssa Team Totals FG % 1st Haif: 14-30 46.7% JFK Haif: 14-30 45.7% JFK Haif: 14-30 45.7% JFK Haif: 14-30 45.7% JFK Lish Mattingly, Kevin Perchnical folds: Abuern-None, Ke Nendance: 4887	f c g g g g 2nd 2nd 2nd 2nd 2nd	Total FG-FGA 5-9 2-7 1-4 7-15 4-9 5-14 1-3 0-0 3-4 28-65 haif: 14 haif: 4- haif: 4- haif: 4- haif: 4- haif: 9- Rod Cree cy-None.	3-Ptr FG-FGA 0-1 0-0 0-1 1-3 5-11 1-2 0-0 0-0 7-19 -35 40.0 11 36.4 19 47.4	FT-FTA 2-2 4-9 1-2 1-3 3-4 2-4 2-3 0-0 0-0 15-27 % Gan	Rebo Off [1 7 0 1 1 0 0 0 0 2 12 	Def Tot 0 1 3 10 5 5 3 4 1 1 2 2 0 0 1 1 4 6 23 35 8-65 4 -19 3	PF 2 3 1 1 3 2 0 4 17 3.1% 6.8%	12 8 3 15 12 17 5 0 6	0 1 4 2 6 4 0 0 0 17 for c	0 4 3 1 2 0 1 1	0 5 0 1 0 0 0 0 0 6	1 4 0 1 3 1 0 0 10	Min 26 28 36 31 25 27 14 1 220 200 200

Notables: O'Neill's five 3-pointers tied her career high ... UK starts SEC play at 3-0 for the third time in the Matthew Mitchell era ... Marked UK's seventh straight win over Auburn and 12th consecutive win at home.

#1/1 SOUTH CAROLINA 68, #10/11 KENTUCKY 60

JAN. 11, 2015 • COLUMBIA, S.C. (COLONIAL LIFE ARENA)

Official Basketball Box Score -- Game Totals -- Final Statistic: #10/11 Kentucky vs #1/1 South Carolina 01/11/15 1 p.m. at Columbia, S.C./Colonial Life Arena SFC #10/11 Kentucky 60 • 14-3 (3-1 SEC) FG-FGA FG-FGA FT-FTA Player Jennings, Alexis Bishop, Azla Thompson, Janee Harper, Linnae Epps, Makayla O'Neill, Jennifer Goodin-Rogers, Kyvin Rice, Alyssa Team Rebounds Off Def Tot 0 4 4 2 3 5 0 5 5 2 2 4 0 2 2 1 2 3 1 0 1 1 3 4 6 3 9 TO BI Min 29 18 31 21 35 35 17 14 TP 10 7 9 5 13 3 4 4 4 5 4 5 1 4 4 2 0 3 2 1 3 4 9 9 37 22 4-15 3-4 3-9 3-10 2-8 5-14 1-5 1-2 2-2 1-2 3-4 2-2 0-0 2-2 0-0 2-2 35 50 0-3 0-0 1-2 1-4 1-4 1-2 0-0 0 1 2 2 2 2 0 0305200 1 2 2 2 1 1 3 2 0 0 1 0 0 45 Team Totals 6 3 13 24 22-67 4-15 12-14 10 200 0 FG % 1st Half: 14-33 42.4% 2nd half: 8-34 23.5% Game: 22-67 32.8% 3FG % 1st Half: 2-6 33.3% 2nd half: 2-9 22.2% Game: 4-15 26.7% FT % 1st Half: 8-10 80.0% 2nd half: 4-4 100.0 Game: 12-14 85.7% Deadball Rebounds 1,1 #1/1 South Carolina 68 • 16-0 (4-0 SEC) Tota 3-Pti Rebounds
 A
 TO
 Bik
 Stil
 Min.

 2
 4
 3
 1
 36

 0
 0
 0
 1
 1
 36

 2
 4
 0
 1
 29
 1
 1
 29

 4
 1
 0
 0
 33
 1
 22
 1
 0
 1
 1
 0
 0
 32
 2
 1
 0
 1
 1
 0
 0
 0
 0
 0
 0
 0
 0
 0
 0
 0
 0
 0
 1
 1
 0
 0
 28
 1
 2
 0
 0
 1
 1
 0
 5
 0
 1
 1
 0
 5
 0
 1
 1
 0
 5
 0
 1
 1
 0
 5
 0
 1
 1
 1
 1
 1
 1
 1
 1
 1
 1
 1
 1
 1
 1
 1
 1
 1
 Player WELCH, Aleighsa IBIAM, Elem SESSIONS, Khadijah MITCHELL, Tilfany DOZIER, Asia CUEVAS, Bianca DAVIS, Tiffany WILSON, A'ja ROY, Tina WHITE, Jatarie COATES, Alaina Team TP 9 12 19 5 2 0 8 2 0 3 24 33 05 25 31 4 2 5 1 5 2 4 2 0 1 0 0 9 1 1 1 3 0 6 2 7 55 13 Team Totals 4 3 22 33 23-68 4-16 18-26 68 12 16 10 3 200
 FG % 1st Half:
 14-36
 38.9%
 2nd half:
 9-32
 28.1%
 Game:
 23-68
 33.8%

 3FG % 1st Half:
 2-9
 22.2%
 2nd half:
 2-7
 28.6%
 Game:
 4-16
 25.0%

 FT % 1st Half:
 5-6
 83.3%
 2nd half:
 3-20
 65.0%
 Game:
 18-26.6
 69.2%
 Deadball Rebounds Officials: Dee Kantner, Bryan Enterline, Brian Garland Technical fouls: #10/11 Kentucky-TEAM 2. #1/1 South Carolina-None Attendance: 17156 Score by periods
 1st
 2nd
 Total

 38
 22
 60

 35
 33
 68
 Points Paint UK 28 SC 36 Off 2nd Fast T/O Chance Break Bench 19 4 18 20 9 18 10 15 #10/11 Kentucky #1/1 South Carolina Last FG - UK 2nd-00:27, SC 2nd-00:59. Largest lead - UK by 7 1st-04:58, SC by 12 2nd-02:15. UK led for 12:01. SC led for 23:43. Game was tied for 04: Score tied 3 times.

Notables: Junior point guard Janee Thompson suffered a season-ending injury by breaking her left fibula with 4:06 remaining in the game ... UK held the Gameocks to a season-low 33.8 percent shooting after entering the game leading the SEC in FG percentage at .501 percent ... Marked UK's third straight loss to the Gamecocks in Columbia.

	# 18/15 1:05 p	10 Ken		s LS	U			s				S	Ð
#10 Kentucky 79 • 15-4 (
	Total	3-Ptr	I		ooun			1				I	
## Player		FG-FGA			Def		PF	TP		то		Stl	Min
	f 1-5	0-0	0-0	1	2	3	3	2	0	4	0	0	15
	c 1-3 a 2-8	0-0	2-2	1	0	1	4	4	0	1	0	1	16 23
		0-0	4-4	3	8	15	4	16	2	8	ò	4	23
	g 6-16 g 4-13	1-4	1-2	Ιó	4	4	õ	10	5	4	ő	õ	36
00 O'Neill, Jennifer	4-13	3-5	8-11		3	4	5	19	3	3	ŏ	1	32
05 Goodin-Rogers, Kyvin	1-2	1-1	0-0	l i	2	3	2	3	ŏ	1	ŏ	2	11
12 Sidney, Jelleah	0-0	0-0	0-0	l o	1	1	2	ō	õ	2	õ	1	4
24 Coe, Jaycee	0-1	0-1	0-0	0	0	0	1	0	0	1	0	0	2
35 Jennings, Alexis	4-9	0-1	5-6	7	4	11	1	13	0	1	2	2	30
Team				5	2	7							
LSU 84 • 10-8 (4-2 SEC)							%					100	2 2
	Total	3-Ptr			ooun		%						
## Player		3-Ptr FG-FGA	FT-FTA	Ret		ds .	~% >F	ТР	А	то	Bik	Stl	
## Player			FT-FTA 0-0	Ret	ooun	ds .		TP 4	<u>A</u>	<u>то</u> 2	Bik 1		2
## Player	FG-FG/ f 2-5 f 6-9	FG-FGA 0-1 0-0	0-0 2-2	Rel Off 0 5	ooun Def	ds Tot I	PF 4 5			2 3	1 1	Stl	2 Min 21 30
Player PEDERSEN, Anne BOYKIN, Sheila	FG-FG/	FG-FGA	0-0	Ret Off 0	ooun Def 0	ds Tot I O	PF 4 5 5	4	1	2 3 4	1	Stl 0	2 <u>Min</u> 21
Player PEDERSEN, Anne PEDERSEN, Anne MONCRIEF, Raigyne	FG-FG/ f 2-5 f 6-9 g 4-9 g 1-3	FG-FGA 0-1 0-0 0-1 0-0	0-0 2-2 7-8 4-5	Ret Off 0 5 2 0	00000 0000 00000 000000000000000000000	ds Tot I 0 11 7 0	PF 4 5 5 2	4 14 15 6	1 1 1 1	2 3 4 2	1 1 1 0	Sti 0 1 0	2 Min 21 30 27 18
Player PEDERSEN, Anne BOYKIN, Sheila MONCRIEF, Raigyne HILL, Rina HADEN, DaSHAWN	FG-FG/ f 2-5 f 6-9 g 4-9 g 1-3 g 2-7	FG-FGA 0-1 0-0 0-1 0-0 0-3	0-0 2-2 7-8 4-5 0-0	Ret Off 0 5 2 0 0	00un Def 0 6 5 0 0	ds Tot I 0 11 7 0 0	9F 4 5 2 2	4 14 15 6 4	1 1 1 1 0	2 3 4 2 1	1 1 0 0	Sti 0 1 0 0	2 Min 21 30 27 18 16
Player PEDERSEN, Anne DEVKIN, Sheila MONCRIEF, Raigyne HILL, Rina HILL, Rina HARDEN, DASHAWN DEEMER, Jenna	FG-FG/ f 2-5 f 6-9 g 4-9 g 1-3 g 2-7 2-6	FG-FGA 0-1 0-0 0-1 0-0 0-3 2-4	0-0 2-2 7-8 4-5 0-0 0-0	Ref 0ff 5 2 0 0	00000 0000 00000 000000 00000000000000	ds Tot I 11 7 0 0 3	9F 4 5 2 2 1	4 14 15 6 4 6	1 1 1 0 2	2 3 4 2 1 0	1 1 0 0	Stl 0 1 0 0 0	2 Min 21 30 27 18 16 14
Player PEDERSEN, Anne PEDERSEN, Anne BOYKIN, Sheila MONCRIEF, Raigyne HARDEN, DaSHAWN DEEMER, Jenna BETHEL, Akilah	FG-FG/ f 2-5 f 6-9 g 4-9 g 1-3 g 2-7 2-6 1-2	FG-FGA 0-1 0-0 0-1 0-0 0-3 2-4 0-0	0-0 2-2 7-8 4-5 0-0 0-0 0-0 0-0	Rel 0 5 2 0 0 0 2	00000 0000 00000 000000 00000000000000	ds Tot I 0 11 7 0 0 3 4	PF 4 5 2 2 1 2	4 14 15 6 4 6 2	1 1 1 0 2 1	2 3 4 2 1 0 0	1 1 0 1 2	Stl 0 1 0 0 0 1 2	2 Min 21 30 27 18 16 14 21
 Player PEDERSEN, Anne PEDERSEN, Anne BOYKIN, Sheila MONCRIEF, Raigyne HILL, Rina HARDEN, DaSHAWN DEEMER, Jenna BETHEL, Akilah RHODES, Jasmine 	FG-FG/ f 2-5 f 6-9 g 4-9 g 1-3 g 2-7 2-6 1-2 4-7	FG-FGA 0-1 0-0 0-1 0-0 0-3 2-4 0-0 0-0 0-0	0-0 2-2 7-8 4-5 0-0 0-0 0-0 0-0 0-1	Ret 0 5 2 0 0 0 2 1	0 0 6 5 0 3 2 2	ds Tot I 0 11 7 0 0 3 4 3	9F 4 5 2 2 1 2 0	4 14 15 6 4 6 2 8	1 1 1 0 2 1	2 3 4 2 1 0 0 0	1 1 0 0 1 2 0	Stl 0 1 0 0 1 2 0	2 Min 21 30 27 18 16 14 21 13
Player PEDERSEN, Anne PEDERSEN, Anne DYKIN, Sheila ImONCRIEF, Raigyne HARDEN, DaSHAWN DEEMER, Jenna BETHEL, Akilah RHODES, Jasmine AMICHIA, Stephanie	FG-FG/ f 2-5 f 6-9 g 4-9 g 1-3 g 2-7 2-6 1-2 4-7 0-1	FG-FGA 0-1 0-0 0-1 0-0 0-3 2-4 0-0 0-0 0-0 0-0	0-0 2-2 7-8 4-5 0-0 0-0 0-0 0-1 0-0	Ref 0 5 2 0 0 2 1 1	0 0 6 5 0 3 2 2 0	ds Tot I 0 11 7 0 0 3 4 3 1	PF 4 5 2 2 1 2 0 2	4 14 15 6 4 6 2 8 0	1 1 1 2 1 1 0	2 3 4 2 1 0 0 0 0	1 1 0 1 2 0 1	Stl 0 1 0 0 1 2 0 0	2 Min 21 30 27 18 16 14 21 13 5
Player Player PEDERSEN, Anne BOYKIN, Shelia BOYKIN, Shelia MONCRIEF, Raigyne HILL, Rina HILL, Rina BETHEL, Jenna BETHEL, Jenna BETHEL, Akilah RHODES, Jasmine JONES, Jasnine JONES, Ann	FG-FG/ f 2-5 f 6-9 g 4-9 g 1-3 g 2-7 2-6 1-2 4-7 0-1 0-0	FG-FGA 0-1 0-0 0-1 0-0 0-3 2-4 0-0 0-0 0-0 0-0 0-0 0-0	0-0 2-2 7-8 4-5 0-0 0-0 0-0 0-1 0-0 0-0	Rel Off 5 2 0 0 2 1 1 0	0 0 6 5 0 3 2 2 0 0 0	ds <u>Tot</u> 1 11 7 0 3 4 3 1 0	PF 4 5 2 2 1 2 0 2 0	4 14 15 6 4 6 2 8 0 0	1 1 1 2 1 1 0 0	2 3 4 2 1 0 0 0 1	1 1 0 1 2 0 1 0	Stl 0 1 0 0 1 2 0 0 0	2 Min 21 30 27 18 16 14 21 13 5 3
 Player PEDERSEN, Anne BOYKIN, Sheila MONCRIEF, Raigyne HILL, Rinz, ASHAWN HARDEN, JoshAWN HARDEN, JoshAWN BETHEL, Akilah BETHEL, Akilah RHODES, Jasmine AMICHIA, Stephanie DOISE, Ann BALLARD, Danielle 	FG-FG/ f 2-5 f 6-9 g 4-9 g 1-3 g 2-7 2-6 1-2 4-7 0-1	FG-FGA 0-1 0-0 0-1 0-0 0-3 2-4 0-0 0-0 0-0 0-0	0-0 2-2 7-8 4-5 0-0 0-0 0-0 0-1 0-0	Rel Off 5 2 0 0 2 1 1 0 0 0 2 1 0 0 0 0 0 0 0 0 0	Def 0 6 5 0 3 2 2 0 0 4	ds <u>Tot</u> I 0 11 7 0 3 4 3 1 0 4 3 1 0 4	PF 4 5 2 2 1 2 0 2	4 14 15 6 4 6 2 8 0	1 1 1 2 1 1 0	2 3 4 2 1 0 0 0 1 3	1 1 0 1 2 0 1	Stl 0 1 0 0 1 2 0 0	2 Min 21 30 27 18 16 14 21 13 5
Player Player Player PEDERSEN, Anne BOYKIN, Shelia MONCRIEF, Raigyne HILL, Rina HILL, Rina HILL, Rina DEEMER, Jenna BETHEL, Akilah IDEKMER, Jasmine AMICHIA, Stephanie JONES, Ann BALLARD, Danielle Team	FG-FG/ f 2-5 f 6-9 g 4-9 g 2-7 2-6 1-2 4-7 0-1 0-0 9-20	FG-FGA 0-1 0-0 0-1 0-0 0-3 2-4 0-0 0-0 0-0 0-0 0-0 0-3	0-0 2-2 7-8 4-5 0-0 0-0 0-0 0-1 0-0 0-0 7-8	Ret 0ff 2 0 0 2 1 1 0 0 2 1 2 0 0 2 1 2 0 0 2 1 2	Def 0 6 5 0 3 2 2 0 4 2	ds Tot I 11 7 0 3 4 3 1 0 4 4 4 4	PF 4 5 5 2 2 1 2 0 2 0 1	4 14 15 6 4 6 2 8 0 25	1 1 1 2 1 0 5	2 3 4 2 1 0 0 0 1 3 1	1 1 0 1 2 0 1 0	Stl 0 1 0 0 1 2 0 0 5	2 Min 21 30 27 18 16 14 21 13 5 3 32
Player Player Player PoteRSEN, Anne 20VKIN, Shelia MONCRIEF, Raigyne JillL, Rina, ShaWa Hitz, Rina, ShaWa Botter, Jenna BETHEL, Akiah DRETHEL, Akiah DRETHEL, Akiah JONES, Ann JONES, Ann Za AMICHIA, Shephanie Teala Totals	FG-FG/ f 2-5 f 6-9 g 4-9 g 1-3 g 2-7 2-6 1-2 4-7 0-1 0-0 9-20 31-69	FG-FGA 0-1 0-0 0-1 0-0 0-3 2-4 0-0 0-0 0-0 0-0 0-3 2-12	0-0 2-2 7-8 4-5 0-0 0-0 0-0 0-1 0-0 0-0 7-8 20-24	Ret Off 2 0 0 0 2 1 1 0 0 2 1 1 0 0 2 1 1 3	Def 0 6 5 0 3 2 2 0 4 2 2 4 2 4	ds Tot I 0 11 7 0 0 3 4 3 1 0 4 3 3 2 3 7 2	PF 4 5 2 2 1 2 0 2 0 1	4 14 15 6 4 6 2 8 0 0	1 1 1 2 1 0 5	2 3 4 2 1 0 0 0 1 3	1 1 0 1 2 0 1 0	Stl 0 1 0 0 0 1 2 0 0 0 5 9	2 Min 21 30 27 18 16 14 21 13 5 32 200
Player PEDERSEN, Anne 2 BOYKIN, Shelia 11 MONCRIEF, Raigyne 31 HLL, Rins, Jenna 31 HLL, Rins, Jenna 31 HLL, Rins, Jenna 30 HODES, Jenna 31 HLL, Rins, Stephanie 32 AMICHIA, Stephanie 33 AMICHIA, Danielle Totals F.a. 4.3 76% 1st Haif: 17.38 44,7% 76% 1st Haif: 2.8 2.5%,2% 77% 1st Haif: 2.8 2.5%,2% 77% 1st Haif: 3.8 4.40	FG-FG/ f 2-5 f 6-9 g 4-9 g 2-7 2-6 1-2 4-7 0-1 0-0 9-20 31-69 31-69 md half: 1nd half: nd half: 1.5 Morris, F 5	FG-FGA 0-1 0-0 0-1 0-0 0-1 0-0 0-1 0-0 0-1 0-0 0-0 0-0 0-0 0-0 0-0 0-0 0-0 0-3 2-12 4-31 4-31 3-16 3-16 Sevin Peth	0-0 2-2 7-8 4-5 0-0 0-0 0-0 0-0 0-0 0-0 7-8 20-24 2% Gar 3% Gar	Ret Off 0 5 2 0 0 0 2 1 1 0 0 2 1 1 3 me: 3 me: 3	Doun Def 0 6 5 0 0 3 2 2 0 0 4 2 2 4 1-69 2-12	ds Tot I 11 7 0 3 4 3 1 0 4 4 4 4	PF 4 5 5 2 2 1 2 0 2 0 1 24 %%	4 14 15 6 4 6 2 8 0 25	1 1 1 2 1 0 5	2 3 4 2 1 0 0 0 1 3 1	1 1 0 1 2 0 1 0	Stl 0 1 0 0 1 2 0 0 0 5 5 9	2 Min 21 30 27 18 16 14 21 13 5 32 200 eeadbal
Player Player Player Port PEDERSEN, Anne 20 POYKIN, Shelia MONCRIEF, Raigyne 11 MUD, Rins, Shelia MADEN, DaSHAWN DEEMER, Jenna BEITHEL, Akliah DEEMER, Jasmine MODES, Jasmine MOLCHA, Stephanie JOHES, And	FG-FG/ f 2-5 f 6-9 g 4-9 g 2-7 2-6 1-2 4-7 0-1 0-0 9-20 31-69 31-69 md half: 1nd half: nd half: 1.5 Morris, F 5	FG-FGA 0-1 0-0 0-1 0-0 0-1 0-0 0-1 0-0 0-1 0-0 0-0 0-0 0-0 0-0 0-0 0-0 0-0 0-3 2-12 4-31 4-31 3-16 3-16 Sevin Peth	0-0 2-2 7-8 4-5 0-0 0-0 0-0 0-0 0-0 0-0 7-8 20-24 2% Gar 3% Gar	Ret Off 0 5 2 0 0 0 2 1 1 0 0 2 1 1 3 me: 3 me: 3	Doun Def 0 6 5 0 0 3 2 2 0 0 4 2 2 4 1-69 2-12	ds <u>Tot</u> I 0 11 7 0 0 3 4 3 1 0 4 4 3 7 2 4 4 9 16.7	PF 4 5 5 2 2 1 2 0 2 0 1 24 %%	4 14 15 6 4 6 2 8 0 25	1 1 1 2 1 0 5	2 3 4 2 1 0 0 0 1 3 1	1 1 0 1 2 0 1 0	Stl 0 1 0 0 1 2 0 0 0 5 5 9	2 Min 21 30 27 18 16 14 21 13 5 32 200 esadball
Player Player Player Port PEDERSEN, Anne 28 DOYKIN, Sholia MONCRIEF, Raigyne Jai HLL, Rina HADEN, DaSHAWN DEEMER, Jenna BHOLES, Jenna BHOLES, Jeasmine Additional Statement Totals For sist Hair: 2-8 25.0% Tris taitar: 7-8 81.5% Tris taitar: 7-8 81.5% Ziffciais: Michael McComel, Laura Hiendarce: 2820 Michael Accounter: 2820	FG-FG/ f 2-5 g 2-5 g 4-9 g 1-3 g 2-7 2-6 1-2 4-7 0-1 0-0 9-20 31-69 31-69 md half: 1md half: ndh alf: 1.5 S. Morris, F LSU-Non	FG-FGA 0-1 0-0 0-1 0-0 0-1 0-0 0-1 0-0 0-1 0-0 0-0 0-0 0-0 0-0 0-0 0-0 0-0 0-3 2-12 4-31 4-31 3-16 3-16 Sevin Peth	0-0 2-2 7-8 4-5 0-0 0-0 0-0 0-0 0-0 0-0 7-8 20-24 2% Gar 3% Gar	Ret Off 0 5 2 0 0 0 2 1 1 0 0 2 1 1 3 me: 3 me: 3	Def 0 6 5 0 3 2 2 0 0 4 2 24 11-69 2-12 20-24	ds Tot I 0 111 7 0 0 3 4 4 3 7 2 4 4 9 16.7 83.3	PF 4 5 5 2 2 1 2 0 2 0 1 24 %%% In	4 14 15 6 4 6 2 8 0 0 25 84	1 1 1 0 2 1 1 0 5 13	2 3 4 2 1 0 0 0 1 3 1	1 1 0 1 2 0 1 0	Sti 0 0 0 0 0 0 0 5 9 0 0 0 0 0 0 0 0 0 0 0	2 Min 21 30 27 18 16 14 21 13 5 32 200 esadball
Player P	FG-FG/ f 2-5 f 2-5 g 2-5 g 4-9 g 1-3 g 2-6 1-2 4-7 0-1 0-0 9-200 31-69 and half: 1 1 nd half: 1 2. Morris, F a. LSU-Non 4. LSU-Non	FG-FGA 0-1 0-0 0-1 0-0 0-1 0-0 0-1 0-0 0-1 0-0 0-1 0-0 0-0 0-0 0-0 0-0 0-0 0-0 0-0 0-1 0-2 0-3 2-12 4-31 4-31 0-4 0-5 0-6 0-7 0-7 0-8 <td>0-0 2-2 7-8 4-5 0-0 0-0 0-0 0-0 0-0 0-0 7-8 20-24 2% Gar 3% Gar</td> <td>Ret Off 0 5 2 0 0 0 2 1 1 0 0 2 1 1 3 me: 3 me: 3</td> <td>Doun Def 0 6 5 0 0 3 2 2 0 0 4 2 2 4 1-69 2-12</td> <td>ds Tot I 0 111 7 0 0 3 4 4 3 7 2 4 4 9 16.7 83.3</td> <td>PF 45522120201 44 %%%</td> <td>4 14 15 6 4 6 2 8 0 0 25 84</td> <td>1 1 1 0 2 1 1 0 5 13</td> <td>2 3 4 2 1 0 0 0 1 3 1 17</td> <td>1 1 0 1 2 0 1 0 1 8</td> <td>StI 0 1 0 0 0 0 0 5 5 9 0 0 0 5 5 8 8 8</td> <td>2 Min 21 30 27 18 16 14 21 13 5 32 200 esadball</td>	0-0 2-2 7-8 4-5 0-0 0-0 0-0 0-0 0-0 0-0 7-8 20-24 2% Gar 3% Gar	Ret Off 0 5 2 0 0 0 2 1 1 0 0 2 1 1 3 me: 3 me: 3	Doun Def 0 6 5 0 0 3 2 2 0 0 4 2 2 4 1-69 2-12	ds Tot I 0 111 7 0 0 3 4 4 3 7 2 4 4 9 16.7 83.3	PF 45522120201 44 %%%	4 14 15 6 4 6 2 8 0 0 25 84	1 1 1 0 2 1 1 0 5 13	2 3 4 2 1 0 0 0 1 3 1 17	1 1 0 1 2 0 1 0 1 8	StI 0 1 0 0 0 0 0 5 5 9 0 0 0 5 5 8 8 8	2 Min 21 30 27 18 16 14 21 13 5 32 200 esadball

Notables: With the game knotted 62 with 7:17 to play, LSU went on a 13-1 run to win its second straight over UK ... The 26 turnovers were the second-highest total of the season ... Harper grabbed a career-high 15 rebounds ... Jennings' first career double-double.

۳ الله		Florid	la vs #	e Game 1 0/11 Igton, KY (Kent	uck	y		s				5	ED
lorida 56 • 9-9, 1-4														
21		Total	3-Ptr			ound			Tol		т.		oul	
# Player			FG-FGA			Def 1		PF	TP 7	A 4		Blk	Stl	Min
Copeland, Brooke Lorenzen, Haley	f	3-7	1-4	0-2	2	3 2	5	4 3	8	4	2 2	2	1	38 26
1 Anderson, Dyandria	q	2-6	0-0	0-0	ó	2	2	0	4	ò	2	õ	1	18
3 Peoples.Cassie	9	4-15	3-8	1-1	1	3	4	ŏ	12	5	7	ŏ	3	37
2 Lewis,Kayla	g	5-9	0-0	0-0	3	5	8	4	10	1	5	ŏ	ő	28
1 Williams, Ronni	5	3-8	0-0	2-4	0	1	1	4	8	1	5	0	0	18
3 Miller, January		2-6	1-2	0-2	3	4	7	4	5	0	2	0	0	26
5 Dimaite, Viktorija		0-0	0-0	0-0	0	0	0	0	0	0	1	0	0	1
2 Batchelor,Carla		1-1	0-0	0-0	0	0	0	2	2	0	1	0	1	8
Team Totals		24-58	5-14	3-9	2	6 26	8 39	21	56	12	27	4		200
			-7 28.6			5-14	35.	4% 7%					R	ebounds 4 2
FT % 1st Half: 3-7 42.9%	5 2nd	i half: C 3, 4-1 Total	-2 0.0)% Gar	ne: Ret	3-9 oound	35. 33.	7% 3%	то	•	то	DIL		4,2
FT % 1st Half: 3-7 42.9% #10/11 Kentucky 62 •	5 2nd 15-3	half: C 3, 4-1 Total FG-FGA	-2 0.0 3-Ptr FG-FGA	9% Gar	Ret Off	3-9 ound Def 1	35. 33. Is Fot	7% 3% PF	TP	<u>A</u>		Blk	StI	4,2 Min
FT % 1st Half: 3-7 42.9% #10/11 Kentucky 62 • # Player 5 Jennings, Alexis	5 2nd 15-3	i half: C 3, 4-1 Total	-2 0.0)% Gar	Ret Off O	3-9 oound Def 1 3	35. 33. Is Fot 3	7% 3% PF 3	4	1	1	0		4,2 <u>Min</u> 19
FT % 1st Half: 3-7 42.9% #10/11 Kentucky 62 • <i>Player</i> <i>Is Jennings, Alexis</i> o Bishop, Azla	5 2nd 15-3	i half: C 3, 4-1 Total <u>FG-FGA</u> 2-4	-2 0.0 3-Ptr FG-FGA 0-1	FT-FTA	Ret Off	3-9 ound Def 1	35. 33. Is Fot	7% 3% PF					StI	4,2 Min
FT % 1st Half: 3-7 42.9% # 10/11 Kentucky 62 • Player Is Jennings, Alexis 0 Bishop, Azia 3 Goss, Bria	5 2nd 15-3	3, 4-1 Total FG-FGA 2-4 0-0	3-Ptr FG-FGA 0-1 0-0 0-2 0-4	0% Gan FT-FTA 0-0 3-7	Ret Off 0 2 2 2	3-9 ound Def 1 3 3	35. 33. is fot 3 5 2 9	PF 3% 3% 2 0	4 3 2 14	1 0 0	1 2 3 3	0 0 0 1	Stl 0 1 2 6	4,2 Min 19 26
FT % 1st Half: 3-7 42.9% # Player Is Jennings, Alexis 0 Bishop, Azia 3 Goss, Bria 5 Harper, Linnae 5 Epps, Makayia	5 2nd 15-3	5, 4-1 Total FG-FGA 2-4 0-0 1-3 7-15 6-10	3-Ptr FG-FGA 0-1 0-0 0-2 0-4 0-2	FT-FTA 0-0 3-7 0-0 0-2 8-8	Ret Off 0 2 2 2 1	3-9 00und 00ef 1 3 3 0 7 4	35. 33. fot 3 5 2 9 5	PF 3% 3% 9 7% 3% 2 0 0 0	4 3 2 14 20	1 0 0 4	1 2 3 3 2	0 0 1 0	Stl 0 1 2 6 3	4,2 Min 19 26 23 32 32 32
FT % 1st Hair: 3-7 42.9% *10/11 Kentucky 62 • * Player is Jennings, Alexis 0 Bishop, Azia 3 Goss, Bria 5 Harper, Linnae 5 Epps, Makayia 0 O'Neilli, Jennifer	5 2nd 15-3 f c g g	5, 4-1 Total FG-FGA 2-4 0-0 1-3 7-15 6-10 2-11	3-Ptr FG-FGA 0-1 0-0 0-2 0-4 0-2 2-7	FT-FTA 0-0 3-7 0-0 0-2 8-8 1-2	Ret Off 0 2 2 2 1 0	3-9 Def 1 3 3 0 7 4 1	35. 33. fot 3 5 2 9 5 1	7% 3% PF 3 2 0 0 3	4 3 2 14 20 7	1 0 0 4 2	1 2 3 2 4	0 0 1 0	Stl 0 1 2 6 3 0	4,2 Min 19 26 23 32 32 32 22
FT % 1st Hair: 3-7 42.9% \$10/11 Kentucky 62 • a Player 5 Jennings, Alexis 6 Bishop, Azia 3 Goss, Bria 5 Harper, Linnae 5 Epps, Makayla 0 O'Neill, Jennifer 6 Goodin-Rogers, Kyvin	5 2nd 15-3 f c g g	5, 4-1 Total FG-FGA 2-4 0-0 1-3 7-15 6-10 2-11 0-2	3-Ptr FG-FGA 0-1 0-0 0-2 0-2 0-2 0-2 2-7 0-1	FT-FTA 0-0 3-7 0-0 0-2 8-8 1-2 0-1	Ret Off 0 2 2 2 1 0 2	3-9 Def 1 3 3 0 7 4 1 1	35. 33. fot 3 5 2 9 5 1 3	7% 3% PF 3 2 0 0 3 1	4 3 2 14 20 7 0	1 0 0 4 2 0	1 2 3 2 4 1	0 0 1 0 0	Stl 0 1 2 6 3 0 0	4,2 Min 19 26 23 32 32 32 22 10
FT % 1st Hair: 3-7 42.9% * 10/11 Kentucky 62 • * Payer 6 Jennings, Alexis 0 Bishop, Azia 3 Goss, Bria 5 Harper, Linnae 5 Harper, Linnae 5 Harper, Jennifer 10 O'Neill, Jennifer 10 O'Neill, Jennifer	5 2nd 15-3 f c g g	5, 4-1 Total FG-FGA 2-4 0-0 1-3 7-15 6-10 2-11 0-2 0-3	3-Ptr FG-FGA 0-1 0-0 0-2 0-2 0-2 2-7 0-1 0-1	FT-FTA 0-0 3-7 0-0 0-2 8-8 1-2 0-1 0-0	Ret Off 0 2 2 2 1 0 2 1	3-9 Def 1 3 3 0 7 4 1 1 1	35. 33. fot 3 5 2 9 5 1 3 2	7% 3% PF 3 2 0 0 3 1 1	4 3 2 14 20 7 0 0	1 0 0 4 2 0 0	1 2 3 2 4 1 0	0 0 1 0 0 0	Stl 0 1 2 6 3 0 0 1	4,2 Min 19 26 23 32 32 32 22 10 5
FT % 1st Hair. 3-7 42.9% # 10/11 Kentucky 62 • # Dayer • is Jennings, Alexis • 0 Bishop, Azia • 0 Goss, Bria • 5 Harper, Linnae • 6 Epps, Makayla • 0 O'Neill, Jennifer • 6 Goodin-Rogers, Kyvin 2 Sidney, Jelleah 4 Coe, Jaycee •	5 2nd 15-3 f c g g	i half: C 7, 4-1 Total FG-FGA 2-4 0-0 1-3 7-15 6-10 2-11 0-2 0-3 3-8	3-Ptr FG-FGA 0-1 0-0 0-2 0-4 0-2 2-7 0-1 0-1 1-4	FT-FTA 0-0 3-7 0-0 0-2 8-8 1-2 0-1 0-0 0-0 0-0	Ret Off 0 2 2 2 1 0 2 1 1	3-9 Def 1 3 0 7 4 1 1 0	35. 33. fot 35 29 5 1 32 1 32 1	7% 3% PF 3 2 0 0 3 1 1 0	4 3 2 14 20 7 0 0 7	1 0 0 4 2 0 0 0	1 2 3 2 4 1 0	0 0 1 0 0 0 0	Stl 0 1 2 6 3 0 0 1 0	4,2 Min 19 26 23 32 32 32 22 10 5 14
FT%1 st Hair. 3-7 42.9% \$10/11 Kentuck92 • <i>5 Jennings</i> , Alexis 0 Bishop, Azia 0 Divelil, Jennifer 16 OOMeil, Jennifer 16 OOMeil, Jelleah 17 Sidney, Jelleah 16 Occ, Jaycee 5 Rice, Alyssa	5 2nd 15-3 f c g g	5, 4-1 Total FG-FGA 2-4 0-0 1-3 7-15 6-10 2-11 0-2 0-3	3-Ptr FG-FGA 0-1 0-0 0-2 0-2 0-2 2-7 0-1 0-1	FT-FTA 0-0 3-7 0-0 0-2 8-8 1-2 0-1 0-0	Ret Off 0 2 2 2 1 0 2 1 0 2 1 0 2 0	3-9 000000 00000 0 7 4 1 1 0 1 0 1	35. 33. fot 3 5 2 9 5 1 3 2 1 3 2 1	7% 3% PF 3 2 0 0 3 1 1	4 3 2 14 20 7 0 0	1 0 0 4 2 0 0	1 2 3 2 4 1 0	0 0 1 0 0 0	Stl 0 1 2 6 3 0 0 1	4,2 Min 19 26 23 32 32 32 22 10 5
FT % 1st Hair: 3-7 42.9% # 10/11 Kentucky 62 • <i>#</i> Player 16 Jennings, Alexis 16 Bishop, Azia 13 Goss, Bria 15 Harper, Linnae 15 Epps, Makayla 00 O'Neill, Jennifer 16 Goodin-Rogers, Kyvin 12 Sidney, Jelleah 4 Coe, Jaycee	5 2nd 15-3 f c g g	i half: C 7, 4-1 Total FG-FGA 2-4 0-0 1-3 7-15 6-10 2-11 0-2 0-3 3-8	3-Ptr FG-FGA 0-1 0-0 0-2 0-4 0-2 2-7 0-1 0-1 1-4	FT-FTA 0-0 3-7 0-0 0-2 8-8 1-2 0-1 0-0 0-0 0-0	Ret Off 0 2 2 2 1 0 2 1 1	3-9 Def 1 3 0 7 4 1 1 0 1 1 1 1	35. 33. fot 3 5 2 9 5 1 3 2 1 3 2 1 3 2 1 3	7% 3% PF 3 2 0 0 3 1 1 0	4 3 2 14 20 7 0 0 7	1 0 0 4 2 0 0 0	1 2 3 2 4 1 0	0 0 1 0 0 0 0	Stl 0 1 2 6 3 0 0 1 0 0	4,2 Min 19 26 23 32 32 32 22 10 5 14
FT % 1st Hait: 3-7 42.9% # 10/11 Kentucky 62 • ## Diager • 16 Jennings, Alexis • 10 Bishop, Azla • 13 Goss, Bria • 15 Harnings, Alexis • 16 Bishop, Azla • 16 Harper, Linnae • 16 Gost, Bria • 17 Gost, Bria • 16 Cos, Jaycee • 16 Regers, Kyvin • 17 G % tst Hait: 0-32.37.5% 17 % tst Hait: 0-32.37.5% 17 % tst Hait: 0-32.37.5% 17 % tst Hait: 0-12.37.5% 17 % tst Hait: 0-12.37.5% 17 % tst Hait: 0-16 0.0% 17 % tst Hait: 1-15 0.0%	5 2nd 15-3 f c g g g g g s 5 2nd 5 2nd 6 2nd 6 2nd	Italf: C 5, 4-1 Total FG-FGA 2-4 0-0 1-3 7-15 6-10 2-11 0-2 0-3 3-8 2-2 2-3 1 half: 3 1 half: 3 1 half: 3 6-10 2-2	-2 0.0 3-Ptr FG-FGA 0-1 0-0 0-2 0-4 0-2 2-7 0-1 1-4 0-0 3-22 -26 42.3 -14 21.4 1-2 6.5 -14 6.5	% Gan FT-FTA 0-0 3-7 0-0 0-2 8-8 1-2 0-1 0-0 0-0 1-2 13-22 13-22 3% Gar 3%	Ret Off 0 2 2 2 2 2 1 0 2 1 1 0 2 1 1 0 2 1 1 0 2 1 1 0 2 1 1 0 2 1 1 0 2 2 1 0 1 0	3-9 Def 1 3 0 7 4 1 1 1 0 1 22	35. 33. Fot 3 5 2 9 5 1 3 2 1 3 3 5 2 9 5 1 3 2 1 3 3 5 1 3 3 5 1 3 3 5 1 3 3 5 1 3 2 9 5 1 3 3 5 2 9 5 1 3 3 5 5 2 9 5 1 3 3 5 5 2 9 5 5 1 3 5 5 5 1 3 5 5 5 5 5 5 5 5 5 5 5	7% 3% PF 3 2 0 0 3 1 1 0 3 1 1 6 %	4 3 2 14 20 7 0 0 7 5	1 0 4 2 0 0 0	1 2 3 2 4 1 0 1 0	0 0 1 0 0 0 0	Stl 0 1 2 6 3 0 0 1 0 0 1 1 3	4,2 Min 19 26 23 32 32 22 10 5 14 17
FT % 151 Hait: 3-7 42.9% #10/11 Kentucky 62 • - #10/11 Kentucky 61 • - #11 Kentucky 61 • - <td>5 2nd 15-3 f c g g g g g s 5 2nd 5 2nd 6 2nd 6 2nd</td> <td>Interfer Control FG-FGA 2-4 O-O 1-3 7-15 6-10 2-11 0-2 0-3 3-8 2-2 23-58 1 half: 13 1 half: 11 1 half: 13 1 half: 14 Kentucky 14</td> <td>-2 0.0 3-Ptr FG-FGA 0-1 0-0 0-2 0-4 0-2 2-7 0-1 1-4 0-0 3-22 -26 42.3 -14 21.4 1-2 6.5 -14 6.5</td> <td>% Gan FT-FTA 0-0 3-7 0-0 0-2 8-8 1-2 0-1 0-0 0-0 1-2 13-22 13-22 3% Gar 3%</td> <td>Ret Off 0 2 2 2 2 2 1 0 2 1 1 0 2 1 1 0 2 1 1 0 2 1 1 0 2 1 1 0 2 1 1 0 2 2 1 0 1 0</td> <td>3-9 Def 1 3 0 7 4 1 1 0 1 1 22 3-58 3-22</td> <td>35. 33. Fot 3 5 2 9 5 1 3 2 1 3 3 5 2 9 5 1 3 2 1 3 3 5 1 3 3 5 1 3 3 5 1 3 3 5 1 3 2 9 5 1 3 3 5 2 9 5 1 3 3 5 5 2 9 5 1 3 3 5 5 2 9 5 5 1 3 5 5 5 1 3 5 5 5 5 5 5 5 5 5 5 5</td> <td>7% 3% PF 3 2 0 0 3 1 1 0 3 1 1 6 %</td> <td>4 3 2 14 20 7 0 0 7 5</td> <td>1 0 0 4 2 0 0 0 0 7</td> <td>1 2 3 2 4 1 0 1 0</td> <td>0 0 1 0 0 0 0</td> <td>Stl 0 1 2 6 3 0 0 1 0 0 1 3 0 0 1 1 3</td> <td>4,2 Min 19 26 23 32 22 10 5 14 17 200 Desadball debounds</td>	5 2nd 15-3 f c g g g g g s 5 2nd 5 2nd 6 2nd 6 2nd	Interfer Control FG-FGA 2-4 O-O 1-3 7-15 6-10 2-11 0-2 0-3 3-8 2-2 23-58 1 half: 13 1 half: 11 1 half: 13 1 half: 14 Kentucky 14	-2 0.0 3-Ptr FG-FGA 0-1 0-0 0-2 0-4 0-2 2-7 0-1 1-4 0-0 3-22 -26 42.3 -14 21.4 1-2 6.5 -14 6.5	% Gan FT-FTA 0-0 3-7 0-0 0-2 8-8 1-2 0-1 0-0 0-0 1-2 13-22 13-22 3% Gar 3%	Ret Off 0 2 2 2 2 2 1 0 2 1 1 0 2 1 1 0 2 1 1 0 2 1 1 0 2 1 1 0 2 1 1 0 2 2 1 0 1 0	3-9 Def 1 3 0 7 4 1 1 0 1 1 22 3-58 3-22	35. 33. Fot 3 5 2 9 5 1 3 2 1 3 3 5 2 9 5 1 3 2 1 3 3 5 1 3 3 5 1 3 3 5 1 3 3 5 1 3 2 9 5 1 3 3 5 2 9 5 1 3 3 5 5 2 9 5 1 3 3 5 5 2 9 5 5 1 3 5 5 5 1 3 5 5 5 5 5 5 5 5 5 5 5	7% 3% PF 3 2 0 0 3 1 1 0 3 1 1 6 %	4 3 2 14 20 7 0 0 7 5	1 0 0 4 2 0 0 0 0 7	1 2 3 2 4 1 0 1 0	0 0 1 0 0 0 0	Stl 0 1 2 6 3 0 0 1 0 0 1 3 0 0 1 1 3	4,2 Min 19 26 23 32 22 10 5 14 17 200 Desadball debounds
FT % 13t Hait: 3-7 42.9% #10/11 Kentucky 62. *** #10/13 Kentucky 62. *** #0 payr *** #5 Jennings, Alexis *** Biasy *** Flayer	5 2nd 15-3 f c g g g g g g g g g g g g g	Inaff: C 3, 4-1 Total Total 7-15 6-100 2-11 0-2 0-3 3-8 2-4 20-3 3-8 2-358 half: 11 half: 11 11 half: 14 8 23-58 half: 8 23-58 half: 14 24 23-58 14 23-58 14 17 24 23 14	-2 0.0 -3-Ptr FG-FGA 0-1 0-0 0-2 0-4 0-2 2-7 0-1 0-1 1-4 0-0 -2 -26 42.5 -14 21.4 -12 66.7 +all -1 -2 -2 -4 0-1 0-2 -1 0-2 -1 0-4 0-1 0-1 0-2 -1 0-4 0-1 0-2 -1 0-4 0-1 0-1 0-2 -1 0-4 0-1 0-1 0-2 -1 0-4 0-1 0-1 0-2 -1 0-4 0-1 0-2 -1 0-1 0-2 -1 0-1 0-2 -1 0-1 0-2 -1 0-1 0-2 -1 0-1 0-2 -1 0-1 0-1 0-2 -1 0-1 0-2 -1 0-1 0-1 0-1 0-1 0-2 -1 0-1 0-1 0-1 0-1 0-1 0-1 0-2 -1 0-1 1-4 0-0 0-2 -2 -2 -2 -1 0-1 1-4 0-2 -2 -2 -2 -1 0-1 1-2 -1 -1 -2 -2 -2 -2 -2 -2 -2 -2 -2 -2	% Gan FT-FTA 0-0 3-7 0-0 0-2 8-8 1-2 0-1 0-0 0-0 1-2 13-22 13-22 3% Gar 3%	Ret Off 0 2 2 2 2 2 1 0 2 1 1 0 2 1 1 0 2 1 1 0 2 1 1 0 2 1 1 0 2 1 1 0 2 2 1 0 1 0	3-9 Def 1 3 0 7 4 1 1 0 1 1 22 3-58 3-22	35. 33. 50t 352 951 3295 1322 11335 39. 1335	7% 3% 9F 3 2 0 0 3 1 1 0 3 1 1 0 3 1 1 6% 1%	4 3 2 14 20 7 0 0 7 5 62	1 0 0 4 2 0 0 0 0 0 0 7	1 2 3 2 4 1 0 1 0 17	0 0 0 0 0 0 0 0 0 0 0 0 0 0 0 0 0 0 0	StI 0 1 2 6 3 0 0 1 0 0 1 0 0 1 2 6 3 0 0 1 0 0 1 2 8 8	4,2 Min 19 26 23 32 22 10 5 14 17 200 Desadball debounds

Notables: Senior guard Bria Goss returned to the starting lineup for the first time in six games ... Harper swiped a career-high six steals ... Epps scored 14 of her game-high 20 points in the second half ... Florida led 51-50 with 4:17 remaining, but O'Neill hit a 3-pointer during a 7-0 run that put the Wildcats ahead for good ... UK made seven of 10 free throws, including six from Epps, in the final two minutes in a game that had 17 lead changes.

Ken		-			y vs Mi 1. at Mi			ena						JE
	tucky 83 • 16-4, 5-2	SEC	2											
	21	Б	Total	3-Ptr	FT-FTA		ound Def 1		PF	тр		то		Stil Min
	Player Sidney, Jelleah	f	0-1	0-1	0-0	1	Der 1	2	4	0	A 1	0	0	2 15
	Rice. Alvssa	ć	1-3	0-0	0-0	2	2	4	4	2	1	1	ő	0 17
	Goss. Bria	g	6-13	1-5	3-3	ó	3	3	1	16	1	1	1	3 29
	Harper, Linnae	9	6-14	0-0	3-8	4	7	11	3	15	ò	ò	ò	4 25
	Epps, Makayla	9	7-18	1-5	3-4	3		10	1	18	2	1	0	1 37
	D'Neill, Jennifer		6-12	1-1	6-6	0	2	2	4	19	2	2	0	1 30
	Goodin-Rogers, Kyvin		1-2	1-1	0-0	0	0	0	1	3	0	0	0	0 3
	Coe, Jaycee Jennings, Alexis		0-1 3-7	0-1 2-5	0-0	0	0	0	0 2	0 10	1	0	0	0 4
	Bishop, Azia		3-7	2-5	0-0	ó	4	1	5	0	ò	2	3	0 18
50 1	Team		0-0	0-0	0-0									
FG S	Fotals % 1st Half: 16-40 40.0%	2nd		6-19 -31 45.2		2 14 ne: 3	0-71	5 44 42.		83		2		12 200 Deadbal
FG S 3FG S FT S	Fotals % 1st Half: 16-40 40.0% % 1st Half: 4-12 33.3%	2nd 2nd 2nd	half: 14 half: 2		9% Gan 9% Gan	14	30 0-71 5-19	5 44 42. 31.	3% 6%			2		12 200
FG S 3FG S FT S Mizz	Totals % 1st Half: 16-40 40.0% % 1st Half: 4-12 33.3% % 1st Half: 7-9 77.8% cou 69 • 11-9, 1-6 SE	2nd 2nd 2nd EC	half: 14 half: 2 half: 10 Total	-31 45.2 -7 28.6 -14 71.4 3-Ptr	!% Gan !% Gan !% Gan	14 ne: 3 ne: 6 ne: 1 Reb	30 0-71 5-19 7-23	5 44 42. 31. 73.	.3% .6% .9%	83	9	2	4	12 200 Deadbai Rebound 1
FG S 3FG S FT S Mizz	Totals % 1st Half: 16-40 40.0% % 1st Half: 4-12 33.3% % 1st Half: 7-9 77.8% zcou 69 • 11-9, 1-6 SE Player	2nd 2nd 2nd EC	half: 14 half: 2 half: 10 Total FG-FGA	-31 45.2 -7 28.6 -14 71.4 3-Ptr FG-FGA	% Gan % Gan % Gan	14 ne: 3 ne: 4 ne: 1 Reb	30 0-71 5-19 7-23 00und	5 44 42. 31. 73. is	.3% .6% .9% PF	83 TP	9 A	2 11 TO	4 SIK	12 200 Deadbai Rebound 1 Stil Min
FG 9 3FG 9 FT 9 Mizz	Totals % 1st Haif: 16-40 40.0% % 1st Haif: 4-12 33.3% % 1st Haif: 7-9 77.8% cou 69 ● 11-9, 1-6 SE Player Frericks, Jordan	2nd 2nd 2nd EC	half: 14 half: 2 half: 10 Total FG-FGA 1-7	-31 45.2 -7 28.6 -14 71.4 3-Ptr FG-FGA 0-0	9% Gan 9% Gan 9% Gan 9% Gan FT-FTA 8-14	14 ne: 3 ne: 6 ne: 1 Reb Off 6	30 0-71 5-19 7-23 00und Def 1 7	5 44 42. 31. 73. is Tot 13	3% 6% 9% PF 2	83 TP 10	9 A 1	2 11 TO 4	4 Blk 1	12 200 Deadbal Rebound 1 Stl Min 2 33
FG 9 3FG 9 FT 9 Mizz ## F 22 F 03 F	Totals % 1st Half: 16-40 40.0% % 1st Half: 4-12 33.3% % 1st Half: 7-9 77.8% cou 69 • 11-9, 1-6 SE Player Trefricks, Jordan -owler, Bree	2nd 2nd 2nd EC	half: 14 half: 2 half: 10 Total FG-FGA 1-7 1-5	-31 45.2 -7 28.6 -14 71.4 3-Ptr FG-FGA 0-0 1-4	% Gan % Gan % Gan <u>FT-FTA</u> 8-14 0-0	14 ne: 3 ne: 4 ne: 1 Reb Off 6 0	30 0-71 5-19 7-23 00unc Def 1 7 3	5 44 42. 31. 73. ds Tot 13 3	.3% .6% .9% PF 2 4	83 TP 10 3	9 A 1 1	2 11 TO 4 2	4 -	12 200 Deadbal Rebound 1 Stl Min 2 33 0 13
FG 5 3FG 5 FT 5 Mizz 22 F 03 F 11 (Totals % 1st Half: 16-40 40.0% % 1st Half: 4-12 33.3% % 1st Half: 7-9 77.8% rou 69 • 11-9, 1-6 SE Player Frericks, Jordan Fowler, Bree Zunningham, Lindsey	2nd 2nd 2nd 2nd EC 9 9	half: 14 half: 2 half: 10 Total <u>FG-FGA</u> 1-7 1-5 1-4	-31 45.2 -7 28.6 -14 71.4 3-Ptr FG-FGA 0-0	 "% Gan % Gan % Gan FT-FTA 8-14 0-0 3-5 	14 ne: 3 ne: 4 ne: 1 Reb 0ff 6 0 2	30 0-71 5-19 7-23 5-00 00 00 00 00 0 0 1 7 3 1	5 44 42. 31. 73. is Fot 13 3 3	.3% .6% .9% PF 2 4 3	83 TP 10 3 6	9 A 1 3	2 11 TO 4 2 5	4	12 200 Deadbai Rebound 1 Sti Min 2 33 0 13 0 35
FG 9 3FG 9 FT 9 Mizz 22 F 03 F 11 (24 P	Totals % 1st Haff: 16-40 40.0% % 1st Haff: 4-12 33.3% % 1st Haff: 7-9 77.8% Ecou 69 • 11-9, 1-6 SE Player Frericks, Jordan Fowler, Bree Zunningham, Lindsey Michaelis, Sierra	2nd 2nd 2nd 2nd EC I g g g	half: 14 half: 2 half: 10 Total <u>FG-FGA</u> 1-7 1-5 1-4 5-12	-31 45.2 -7 28.6 -14 71.4 3-Ptr FG-FGA 0-0 1-4 1-3	% Gan % Gan % Gan <u>FT-FTA</u> 8-14 0-0	14 ne: 3 ne: 4 ne: 1 Reb Off 6 0	30 0-71 5-19 7-23 00unc Def 1 7 3 1 5	5 44 42. 73. 73. 15 Tot 13 3 3 7	.3% .6% .9% PF 2 4 3 1	83 TP 10 3 6 16	9 A 1 3 6	2 11 TO 4 2 5 7	4	12 200 Deadbal Rebound 1 2 33 0 13 0 35 1 29
FG 9 3FG 9 FT 9 Mizz 03 F 11 0 24 P 30 E	Totals % 1st Half: 16-40 40.0% % 1st Half: 4-12 33.3% % 1st Half: 7-9 77.8% rou 69 • 11-9, 1-6 SE Player Frericks, Jordan Fowler, Bree Zunningham, Lindsey	2nd 2nd 2nd 2nd EC 9 9	half: 14 half: 2 half: 10 Total <u>FG-FGA</u> 1-7 1-5 1-4	-31 45.2 -7 28.6 -14 71.4 3-Ptr FG-FGA 0-0 1-4 1-3 3-6	FT-FTA 8-14 0-0 3-5 3-4	14 ne: 3 ne: 6 ne: 1 Reb 0ff 6 0 2 2 2	30 0-71 5-19 7-23 5-00 00 00 00 00 0 0 1 7 3 1	5 44 42. 31. 73. is Fot 13 3 3	.3% .6% .9% PF 2 4 3	83 TP 10 3 6	9 A 1 3	2 11 TO 4 2 5	4 -	12 200 Deadbai Rebound 1 2 33 0 13 0 35 1 29
FG 9 3FG 9 FT 9 Mizz ## F 22 F 03 F 11 0 24 P 30 E 02 9	Totals % 1st Haff: 16-40 40.0% % 1st Haff: 4-12 33.3% % 1st Haff: 7-9 77.8% rou 69 • 11-9, 1-6 SE Payer Payer Proricks, Jordan Cowler, Bree Zunningham, Lindsey Michaelis, Sierra Sye, Morgan	2nd 2nd 2nd 2nd EC I g g g	half: 14 half: 2 half: 10 Total <u>FG-FGA</u> 1-7 1-5 1-4 5-12 3-12	-31 45.2 -7 28.6 -14 71.4 <u>FG-FGA</u> 0-0 1-4 1-3 3-6 3-10	FT-FTA 8-14 0-0 3-5 3-4 4-4	14 ne: 3 ne: 6 ne: 1 Reb 0 6 0 2 2 2 1	30 0-71 5-19 7-23 00Unc Def 1 7 3 1 5 6	5 44 42. 31. 73. is Tot 13 3 7 7 7 1 2	.3% .6% .9% PF 2 4 3 1 5	83 TP 10 3 6 16 13	9 A 1 3 6 1	2 11 4 2 5 7 0	Blk : Blk : 1 1 0 1 0 1 0	Sti Min 2 33 0 13 0 35 1 29 2 33 0 35 1 29 2 33 0 35 1 29 2 33 0 16
FG S 3FG S FT S Mizz 4# F 22 F 03 F 11 C 24 F 20 F 10 S 12 F 12 F	Totals * 191 Hulf. 16-40 40 0% * 191 Hulf. 16-12 33.3% * 191 Hulf. 17-9 77.8% Coul 69 • 11-9, 1-6 SE Player Frericks, Jordan -owler, Bree Zunningham, Lindsey Unningham, Lindsey Stock, Morgan Stock, Morgan Stock, Maddlie Ludyn, Michelle	2nd 2nd 2nd 2nd EC I g g g	half: 14 half: 2 half: 10 Total <u>FG-FGA</u> 1-7 1-5 1-4 5-12 3-12 1-3 5-10 1-2	-31 45.2 -7 28.6 -14 71.4 G-FGA-FGA 0-0 1-4 1-3 3-6 3-10 1-3 4-9 0-0	6 Gan % Gar % Gar % Gan % Gan 8-14 0-0 3-5 3-4 4-4 0-0 0-0 0-0 0-0 2-3	14 ne: 3 ne: 6 ne: 1 Reb 0 ff 6 0 2 2 1 1 0 0 0	30 0-71 5-19 7-23 00Unc Def 1 7 3 1 5 6 0 2 2	5 44 42. 31. 73. ds Tot 13 3 7 7 1 2 2	2 4 3 1 5 0 1 0	83 TP 10 3 6 16 13 3 14 4	9 A 1 1 3 6 1 1 2 0	2 11 4 2 5 7 0 2 0	4 1 1 0 1 0 1 0 0	Stil Min 2 33 0 15 1 2 33 0 1 2 2 33 0 35 1 29 2 33 0 16 0 26 0 27
FG S 3FG S FT S Mizz 03 F 11 C 22 F 03 F 11 C 24 F 02 S 10 S 12 F 23 F	Totals % 151 Haif: 10-40 40.0%, % 151 Haif: 4-12 33.3%, kto 169 • 11-9, 1-6 SE 20ayer rerricke, Jordan Zunningham, Lindsey Vichaels, Sterra Stock, Morgan Stock, Morgan Stock, Morgan	2nd 2nd 2nd 2nd EC I g g g	half: 14 half: 2 half: 10 FG-FGA 1-7 1-5 1-4 5-12 3-12 1-3 5-10	-31 45.2 -7 28.6 -14 71.4 3-Ptr FG-FGA 0-0 1-4 1-3 3-6 3-10 1-3 4-9	FT-FTA FT-FTA 8-14 0-0 3-5 3-4 4-4 0-0 0-0	14 ne: 3 ne: 4 ne: 1 Reb 0 ff 6 0 2 2 1 1 0 0 0 0 0	30 0-71 5-19 7-23 00unc Def 1 7 3 1 5 6 0 2 2 0	5 44 42. 31. 73. 5 5 6 6 7 1 2 2 0	.3% .6% .9% PF 2 4 3 1 5 0 1	83 TP 10 3 6 16 13 3 14	9 A 1 3 6 1 1 2	2 11 4 2 5 7 0 0 2 0 1	Blk : 1 1 0 1 0 1 0	Sti Min 2 33 0 13 0 35 1 29 2 33 0 35 1 29 2 33 0 35 1 29 2 33 0 16
FG S 3FG S FT S Mizz 03 F 11 C 22 F 03 F 11 C 24 P 30 E 02 S 12 F 23 F	Totals % 1st Hait: 4-12 33.3% % 1st Hait: 4-7 77.8% total Hait: 4-7 77.8% total Hait: 4-7 77.8% total Hait: 4-7 77.8% total Hait: 4-7 4 Total Hait: 4-6 Sec Hait: 4	2nd 2nd 2nd 2nd EC	half: 14 half: 2 half: 10 FG-FGA 1-7 1-5 1-4 5-12 3-12 1-3 5-10 1-2 0-0	-31 45.2 -7 28.6 -14 71.4 FG-FGA 0-0 1-4 1-3 3-6 3-10 1-3 4-9 0-0 0-0	FT-FTA 8-14 0-0 3-5 3-4 4-4 0-0 0-0 2-3 0-0	14 ne: 3 ne: 4 ne: 1 Reb 0 ff 6 0 2 2 1 1 0 0 2 2 1 1 0 0 2 2	30 0-71 5-19 7-23 00Unc Def 1 7 3 1 5 6 0 2 2 0 6	5 44 42. 31. 73. 5 fot 13 3 7 7 1 2 2 0 8	2 9% 9% PF 2 4 3 1 5 0 1 0 1	83 TP 10 3 6 16 13 3 14 4 0	9 A 1 1 3 6 1 1 2 0 1	2 11 4 2 5 7 0 2 0 1 1	Blk 3 1 1 0 1 0 0 0 0	Stl Min 2 33 0 35 1 29 2 33 0 35 1 29 2 33 0 35 1 29 2 33 0 16 0 26 0 26 0 7 0 8
FG 9 3FG 9 FT 9 Mizz 03 F 11 0 24 P 02 9 10 9 12 F 23 F 23 F	Totals % 151 Haif: 10-40 % 151 Haif: 4-12 33.3% totu 69 • 11-9, 1-6 SE Nave: Torricks, Jordan Towler, Bree Zunningham, Lindsey Vichaelis, Sierra Stock, Morgan Stock, Morgan Stock, Morgan Stock, Morgan Stock, Morgan Stock, Madelie +udyn, Michelle Robinson, Juanita Team	2nd 2nd 2nd 2nd 9 9 9 9	half: 14 half: 2 half: 10 Total FG-FGA 1-7 1-5 1-4 5-12 1-3 5-10 1-2 0-0 18-55	-31 45.2 -7 28.6 +14 71.4 3-Ptr FG-FGA 1-4 1-3 3-6 3-10 1-3 4-9 0-0 1-3 1-3 4-9 0-0 13-35	FT-FTA 8-14 0-0 3-5 3-4 4-4 0-0 2-3 0-0 2-30	14 ne: 3 ne: 1 Reb 0 0ff 6 0 2 1 1 0 0 2 1 1 0 0 2 14 14	30 0-71 5-19 000000 000000 000000 000000 000000	5 44 42. 31. 73. ds Fot 13 3 7 7 1 2 2 0 8 8 46	.3% .6% .9% PF 2 4 3 1 5 0 1 0 1 17	83 TP 10 3 6 16 13 3 14 4	9 A 1 1 3 6 1 1 2 0 1	2 11 4 2 5 7 0 0 2 0 1	4 1 1 0 1 0 1 0 0	Stl Min 2 33 0 35 1 2 33 0 5 200 5 200
FG 9 3FG 9 FT 9 Mizz ## F 22 F 03 F 11 (24 P 30 E 23 F 23 F 23 F 30 E 23 F 30 E 30 E 30 E 30 E 30 E 30 E 30 E 30 E	Totals % 1st Hait: 4-12 33.3% % 1st Hait: 4-7 77.8% total Hait: 4-7 77.8% total Hait: 4-7 77.8% total Hait: 4-7 77.8% total Hait: 4-7 4 Total Hait: 4-6 Sec Hait: 4	2nd 2nd 2nd 2nd 2nd 9 9 9 9 9 9	half: 14 half: 2 half: 10 FG-FGA 1-7 1-5 1-4 5-12 3-12 1-3 5-10 1-2 0-0	-31 45.2 -7 28.6 -14 71.4 3-Ptr FG-FGA 0-0 1-4 1-3 3-6 3-10 1-3 3-6 3-10 1-3 3-6 3-10 1-3 3-6 3-10 1-3 3-2 0-0 0-0 13-35 29 20.7	6 Gar % Gar % Gar FT-FTA 8-14 0-0 3-5 3-4 4-4 0-0 2-3 0-0 20-30 % Gar	14 ne: 3 ne: 4 ne: 1 Reb 0 ff 6 0 2 2 1 1 0 0 2 2 1 1 0 0 2 2	30	5 44 42. 31. 73. 5 fot 13 3 7 7 1 2 2 0 8	.3% .6% .9% PF 2 4 3 1 5 0 1 0 1 0 1 17 .7%	83 TP 10 3 6 16 13 3 14 4 0	9 A 1 1 3 6 1 1 2 0 1	2 11 4 2 5 7 0 2 0 1 1	Blk 3 1 1 0 1 0 0 0 0	Stl Min 2 33 0 35 1 29 2 33 0 35 1 29 2 33 0 35 1 29 2 33 0 16 0 26 0 26 0 7 0 8

Notables: UK won its third straight over MU ... With the score knotted at 50 apiece in the second half, UK went on an 11-0 run and would lead the rest of the way ... O'Neill scored 14 of her team-high 19 points in the second half ... Harper's second straight double-double.

#10/11 KENTUCKY 62, FLORIDA 56

#6/6 TENNESSEE 73, #10/10 KENTUCKY 72

JAN. 29, 2015 • LEXINGTON, KY. (MEMORIAL COLISEUM)

#6/6 Tennessee 73 •	18-3,													
		Total	3-Ptr			oune							ſ	
# Player			FG-FGA			Def		PF	TP	A	TO		StI	Min
1 Burdick, Cierra	f	7-13	0-0	2-4 5-5	2	2 5	4	3 1	16	1	5 1	0	0	24 32
2 Graves, Bashaara	f	3-4	0-0	5-5	2		7	1	11 19	2	4	2 2	0	32 29
 Harrison, Isabelle Reynolds, Jordan 	c g	4-15	0-0	0-0	4	6	3	3	8	3	4	1	2	34
4 Carter, Andraya	g	3-6	1-2	1-2	2	1	3	3	8	3	ō	1	1	35
1 Moore, Nia	а	0-0	0-0	0-0	õ	ò	ŏ	1	ő	ő	ő	ò	ò	5
5 Massengale, Ariel		2-6	1-4	2-2	1	4	5	1	7	4	5	ŏ	1	27
1 Nared, Jaime		2-3	0-0	0-0	1	1	2	1	4	1	3	0	3	12
3 Middleton, Alexa		0-1	0-0	0-0	0	0	0	1	0	0	0	0	0	2
Team					2	2	4						_	
Totals		29-60	2-8	13-19	14	24	38	17	73	14	22	6	8	200
FT % 1st Half: 3-6 50.09	% 2nd	d half: 10		7% Gar 9% Gar	ne: 1	2-8 3-19		.0% .4%					н	2,1
*10/10 Kentucky 72 •	% 2nd	d half: 10 5 , 5-3 Total)-13 76.9	9% Gar	ne: 1 Ret	3-19	68 ds	.4%	трІ	۵	то	Bik		
#10/10 Kentucky 72 •	% 2nd	d half: 10 5 , 5-3 Total)-13 76.9	9% Gar	ne: 1 Ret	3-19	68 ds		TP 7	<u>A</u>	<u>то</u> 1	Bik 1		2,1
# 10/10 Kentucky 72 • # Player 2 Sidney, Jelleah	% 2nd 16-!	half: 10 5, 5-3 Total FG-FGA	3-Ptr FG-FGA	% Gar	ne: 1 Ret	3-19 ound Def 4 0	68 ds Tot	PF 3 3	7			1 0	Sti 0	2,1 Min
# 10/10 Kentucky 72 • # Player 2 Sidney, Jelleah 0 Bishop, Azla 3 Goss, Bria	% 2nd 16-1	5, 5-3 Total FG-FGA 3-6 1-2 3-7	3-Ptr FG-FGA 0-0 0-0 0-2	FT-FTA 1-3 0-0 1-2	Ret Off 5 3 4	3-19 bound Def 4 0 2	68 Tot 9 3 6	PF 3 3 2	7 2 7	0 1 0	1 4 0	1 0 0	Stl 0 1	2,1 Min 13 23 33
 # Player 2 Sidney, Jelleah 0 Bishop, Azia 3 Goss, Bria 5 Harper, Linnae 	6 2nd 16-9 f c g g	5, 5-3 Total FG-FGA 3-6 1-2 3-7 3-11	3-Ptr FG-FGA 0-0 0-0 0-2 1-4	FT-FTA 1-3 0-0 1-2 2-2	Ret Off 5 3 4 0	3-19 bound Def 4 0 2 1	68 Tot 9 3 6 1	PF 3 3 2 2	7 2 7 9	0 1 0 2	1 4 0 2	1 0 0	Stl 0 1 1	2,1 Min 13 23 33 21
 # 10/10 Kentucky 72 • # Player 2 Sidney, Jelleah 0 Bishop, Azia 3 Goss, Bria 5 Harper, Linnae 5 Epps, Makayia 	6 2nd 16-9 f c g	5, 5-3 Total FG-FGA 3-6 1-2 3-7 3-11 8-19	3-Ptr FG-FGA 0-0 0-0 0-2 1-4 3-3	FT-FTA 1-3 0-0 1-2 2-2 4-7	Ret Off 5 3 4 0 1	3-19 00und 0 4 0 2 1 1	68 Tot 9 3 6 1 2	PF 3 3 2 2 0	7 2 7 9 23	0 1 0 2 4	1 4 0 2 2	1 0 0 0	Stl 0 1 1 4	2,1 Min 13 23 33 21 35
F10/10 Kentucky 72 • Player 2 Sidney, Jelleah 0 Bishop, Azia 3 Goss, Bria 5 Harper, Linnae 5 Epps, Makayia 0 C'Neill, Jennifer	% 2nd • 16-! f c g g g g	5, 5-3 Total FG-FGA 3-6 1-2 3-7 3-11 8-19 4-15	3-Ptr FG-FGA 0-0 0-2 1-4 3-3 2-6	FT-FTA 1-3 0-0 1-2 2-2 4-7 2-2	Ret Off 5 3 4 0 1	3-19 bound Def 4 0 2 1 1 2	68 Tot 9 3 6 1 2 3	PF 3 3 2 2 0 2	7 2 7 9 23 12	0 1 0 2 4 5	1 4 0 2 2 6	1 0 0 0 0	Stl 0 1 1 4 1	2,1 Min 13 23 33 21 35 32
 *10/10 Kentucky 72 • * Player Sidney, Jelleah Bishop, Azla Goss, Bria Harper, Linnae Epps, Makayla O'Neill, Jennifer Goodin-Rogers, Kyvir 	% 2nd • 16-! f c g g g g	5, 5-3 Total FG-FGA 3-6 1-2 3-7 3-11 8-19	3-Ptr FG-FGA 0-0 0-0 0-2 1-4 3-3	FT-FTA 1-3 0-0 1-2 2-2 4-7	Ret Off 5 3 4 0 1	3-19 00und 0 4 0 2 1 1	68 Tot 9 3 6 1 2	PF 3 3 2 2 0	7 2 7 9 23	0 1 0 2 4	1 4 0 2 2	1 0 0 0	Stl 0 1 1 4	2,1 Min 13 23 33 21 35
Player Sidney, Jelleah Bishop, Azla Goss, Bria Harper, Linnae Sprs, Makayla O'Neill, Jennifer Goodin-Rogers, Kyvir Jennings, Alexis	% 2nd • 16-! f c g g g g	5, 5-3 Total FG-FGA 3-6 1-2 3-7 3-11 8-19 4-15 0-1	3-Ptr FG-FGA 0-0 0-0 0-2 1-4 3-3 2-6 0-1	FT-FTA 1-3 0-0 1-2 2-2 4-7 2-2 0-0	Ret Off 5 3 4 0 1 1 0	3-19 00und Def 4 0 2 1 1 2 3	68 Tot 9 3 6 1 2 3 3	PF 3 2 2 0 2 2	7 2 7 9 23 12 0	0 1 2 4 5 0	1 4 0 2 2 6 0	1 0 0 0 0 0	Stl 0 1 1 4 1	2,1 Min 13 23 33 21 35 32 10
Player Player Sidney, Jelleah Bishop, Azia Goss, Bria Farper, Linnae Epps, Makayia O'Neili, Jennifer Goodin-Rogers, Alexis	% 2nd • 16-! f c g g g g	5, 5-3 Total FG-FGA 3-6 1-2 3-7 3-11 8-19 4-15 0-1 5-8	3-Ptr FG-FGA 0-0 0-2 1-4 3-3 2-6 0-1 2-3	FT-FTA 1-3 0-0 1-2 2-2 4-7 2-2 0-0 0-0	Reb Off 5 3 4 0 1 1 0 2 0 3	3-19 bound Def 4 0 2 1 2 3 5	68 Tot 9 3 6 1 2 3 7 1 4	PF 3 2 2 0 2 2 4	7 2 7 9 23 12 0 12 0	0 1 2 4 5 0 0	1 4 2 2 6 0 3	1 0 0 0 0 0 0 0	Stl 0 1 1 4 1 1	2,1 Min 13 23 33 21 35 32 10 22
 F10/10 Kentucky 72 • Player Sidney, Jelleah Bishop, Azia Goss, Bria Harper, Linnae Epps, Makayla O'Neill, Jennifer Goodin-Rogers, Kyvir Jennings, Alexis Rice, Alyssa 	% 2nd • 16-! f c g g g g	5, 5-3 Total FG-FGA 3-6 1-2 3-7 3-11 8-19 4-15 0-1 5-8	3-Ptr FG-FGA 0-0 0-2 1-4 3-3 2-6 0-1 2-3	FT-FTA 1-3 0-0 1-2 2-2 4-7 2-2 0-0 0-0	Ret Off 5 3 4 0 1 1 0 2 0	3-19 00und <u>Def</u> 4 0 2 1 2 3 5 1	68 Tot 9 3 6 1 2 3 7 1	PF 3 2 2 0 2 2 4	7 2 7 9 23 12 0 12	0 1 2 4 5 0 0	1 4 2 2 6 0 3	1 0 0 0 0 0 0 0	Stl 0 1 1 4 1 1	2,1 Min 13 23 33 21 35 32 10 22 11
Player Sidney, Jelleah Bishop, Azia Goss, Bria Harper, Linnae Epps, Makayia O'Neill, Jennifer Goodin-Rögers, Kyvir Sendings, Alexis Rice, Alyssa Team Totals To % 1st Haff, 13-35 37,1"	% 2nd f c g g g n % 2nd	d half: 10 5, 5-3 Total FG-FGA 3-6 1-2 3-7 3-11 8-19 4-15 0-1 5-8 0-1 5-8 0-1 27-70	3-Ptr FG-FGA 0-0 0-0 0-2 1-4 3-3 2-6 0-1 2-3 0-0 8-19 8-19	FT-FTA 1-3 0-0 1-2 2-2 4-7 0-0 0-0 10-16 % Gar	Reb Off 5 3 4 0 1 1 0 2 0 3 19 ne: 2	3-19 00000 4 0 2 1 2 3 5 1 2 2 3 5 1 2 0 7-70	68 ds Tot 9 3 6 1 2 3 6 1 2 3 7 1 4 39 38	PF 3 3 2 2 0 2 2 4 2 2 4 2 0 2 2 4 2 0 2 2 4 2 0 2 2 4 2 0 2 2 4 2 0 2 2 0 2 2 4 5 2 0 2 2 0 0 2 4 5 0 0 5 0 0 2 0 0 0 0 0 0 0 0 0 0 0 0 0	7 2 7 9 23 12 0 12 0	0 1 2 4 5 0 0	1 4 0 2 2 6 0 3 1	1 0 0 0 0 0 2	Stl 0 1 1 1 4 1 1 0 10	2,1 Min 13 23 33 21 35 32 10 22 11 200 Decadball
Player Sidney, Jelleah Bishop, Azia Goss, Bria Harper, Linnae Harper, Linnae Epps, Makana Epps, Makana Goodin-Rogers, Kyur Jennings, Alexis Goodin-Rogers, Kyur Jennings, Alexis Team Totals Fc % 1st Hair 13-35 37.1 Fc % 1st Hair 4-10 400	% 2nd 16-5 f c g g g g n % 2nd % 2nd	d half: 10 5, 5-3 Total FG-FGA 3-6 1-2 3-7 3-11 8-19 4-15 0-1 5-8 0-1 27-70 d half: 14 5 half: 4	3-Ptr FG-FGA 0-0 0-0 0-2 1-4 3-3 2-6 0-1 2-3 0-0 8-19 1-35 40.0	FT-FTA 1-3 0-0 1-2 2-2 4-7 2-2 0-0 0-0 0-0 0-0 10-16 0% Gar	Reb Off 5 3 4 0 1 1 0 2 0 3 19 ne: 2 ne: 1	3-19 Dound Def 4 0 2 1 1 2 3 5 1 1 20 	68 ds Tot 9 3 6 1 2 3 6 1 2 3 7 1 4 39 38 42	PF 3 3 2 2 0 2 2 4 2 2 4 2 2 4 2 2 4 2 2 4 2 2 4 2 2 4 2 2 0 2 2 4 2 2 0 2 2 4 2 2 0 2 2 4 5 2 2 4 5 2 4 5 2 4 5 2 4 5 2 2 2 2	7 2 7 9 23 12 0 12 0	0 1 2 4 5 0 0	1 4 0 2 2 6 0 3 1	1 0 0 0 0 0 2	Stl 0 1 1 1 4 1 1 0 10	2,1 <u>Min</u> 13 23 33 21 35 32 10 22 11 200 Desadball
Player Sidney, Jelleah Bishop, Azla Goss, Bria Harper, Linnae Epps, Makayla O'Neill, Jennifer Goodin-Roger, Kyvir Jennings, Afexis Rice, Alyssa Team Totals Fo% 1st Hair: 1-3 35: 37.11 F6% 1st Hair: 1-3 35: 37.11 F6% 1st Hair: 1-3	% 2nd f c g g g g n % 2nd % 2nd % 2nd % 2nd	d half: 10 5, 5-3 Total FG-FGA 3-6 3-6 1-2 3-7 3-71 3-11 8-19 4-15 0-1 5-8 0-1 27-70 4 5 half: 14 5 half: 14	3-Ptr FG-FGA 0-0 0-2 1-4 3-3 2-6 0-1 2-3 0-0 8-19 8-19 1-35 40.0 1-9 44.4 -13 69.2	FT-FTA 1-3 0-0 1-2 2-2 4-7 2-2 0-0 0-0 0-0 0-0 10-16 0% Gar	Reb Off 5 3 4 0 1 1 0 2 0 3 19 ne: 2	3-19 Dound Def 4 0 2 1 1 2 3 5 1 1 20 	68 ds Tot 9 3 6 1 2 3 6 1 2 3 7 1 4 39 38 42	PF 3 3 2 2 0 2 2 4 2 2 4 2 2 4 2 2 4 2 2 4 2 2 4 2 2 4 2 2 0 2 2 4 2 2 0 2 2 4 2 2 0 2 2 4 5 2 2 4 5 2 4 5 2 4 5 2 2 2 2 5 2 2 2 3 2 2 2 2 2 3 2 2 2 2	7 2 7 9 23 12 0 12 0	0 1 2 4 5 0 0	1 4 0 2 2 6 0 3 1	1 0 0 0 0 0 2	Stl 0 1 1 1 4 1 1 0 10	2,1 Min 13 23 33 21 35 32 10 22 11 200 Decadball
# 10/10 Kentucky 72 • # Player 2 Sidney, Jelleah 0 Bishop, Azia 3 Goss, Bria 5 Harper, Linnae 5 Epps, Makayia 0 O'Neill, Jennifer 5 Goodin-Rögers, Kyvir 5 Jennings, Alexis 6 Rice, Alyssa Team Totals F6 % 1st Haif: 1-3 35 37,11 F6 % 1st Haif: 1-3 35 37,11 F1 % 1st Haif: 1-3 35 47,000	% 2nd f c g g g n % 2nd % 2nd % 2nd % 2nd % 2nd	d half: 10 5, 5-3 Total FG-FGA 3-6 1-2 3-7 3-11 8-19 4-15 0-1 27-70 d half: 14 d half: 4 j half: 9 roy Wind	3-Ptr FG-FGA 0-0 0-0 0-2 1-4 3-3 2-6 0-1 2-3 0-0 8-19 1-35 40.0 1-35 40.0 1-35 40.2 1-36 9.2 ers	FT-FTA 1-3 0-0 1-2 2-2 2-2 0-0 0-0 0-0 0-0 0-0 10-16 1% Gar 1% Gar 6	Reb Off 5 3 4 0 1 1 0 2 0 3 19 ne: 2 ne: 1	3-19 Dound Def 4 0 2 1 1 2 3 5 1 1 20 	68 ds Tot 9 3 6 1 2 3 6 1 2 3 7 1 4 39 38 42	PF 3 3 2 2 0 2 2 4 2 2 4 2 2 4 2 2 4 2 2 4 2 2 4 2 2 4 2 2 0 2 2 4 2 2 0 2 2 4 2 2 0 2 2 4 5 2 2 4 5 2 4 5 2 4 5 2 2 2 2 5 2 2 2 3 2 2 2 2 2 3 2 2 2 2	7 2 7 9 23 12 0 12 0	0 1 2 4 5 0 0	1 4 0 2 2 6 0 3 1	1 0 0 0 0 0 2	Stl 0 1 1 1 4 1 1 0 10	2,1 <u>Min</u> 13 23 33 21 35 32 10 22 11 200 Desadball
# 10/10 Kentucky 72 • # Player 2 Sidney, Jelleah 0 Bishop, Azia 3 Goss, Bria 5 Harper, Linnae 5 Epps, Makayia 0 O'Neill, Jennifer 5 Goodin-Rögers, Kyvir 5 Jennings, Alexis 6 Rice, Alyssa Team Totals F6 % 1st Haif: 1-3 35 37,11 F6 % 1st Haif: 1-3 35 37,11 F1 % 1st Haif: 1-3 35 47,000	% 2nd f c g g g n % 2nd % 2nd % 2nd % 2nd % 2nd	d half: 10 5, 5-3 Total FG-FGA 3-6 1-2 3-7 3-11 8-19 4-15 0-1 27-70 d half: 14 d half: 4 j half: 9 roy Wind	3-Ptr FG-FGA 0-0 0-0 0-2 1-4 3-3 2-6 0-1 2-3 0-0 8-19 1-35 40.0 1-35 40.0 1-35 40.2 1-36 9.2 ers	FT-FTA 1-3 0-0 1-2 2-2 2-2 0-0 0-0 0-0 0-0 0-0 10-16 1% Gar 1% Gar 6	Reb Off 5 3 4 0 1 1 0 2 0 3 19 ne: 2 ne: 1	3-19 Dound Def 4 0 2 1 1 2 3 5 1 1 20 	68 ds Tot 9 3 6 1 2 3 6 1 2 3 7 1 4 39 38 42	PF 3 3 2 2 0 2 2 4 2 2 4 2 2 4 2 2 4 2 2 4 2 2 4 2 2 4 2 2 0 2 2 4 2 2 0 2 2 4 2 2 0 2 2 4 5 2 2 4 5 2 4 5 2 4 5 2 2 2 2 5 2 2 2 3 2 2 2 2 2 3 2 2 2 2	7 2 7 9 23 12 0 12 0	0 1 2 4 5 0 0	1 4 0 2 2 6 0 3 1	1 0 0 0 0 0 2	Stl 0 1 1 1 4 1 1 0 10	2,1 <u>Min</u> 13 23 33 21 35 32 10 22 11 200 Desadball
# Joly 10 Kentucky 72 • # Player Sidney, Jelleah Bishop, Azia Goss, Bria Harper, Linnae Harper, Linnae Sps, Makana Sps, Makanaa Sps, Makanaaa Sps, Makanaaaaaaaaaaaaaaaaaaaaaaaaaaaaaaaaaa	% 2nd f c g g g n % 2nd % 2nd % 2nd % 2nd % 2nd	d half: 10 5, 5-3 Total FG-FGA 3-6 1-2 3-71 8-19 4-15 0-1 27-70 d half: 14 d half: 9- Troy Wind a. #10/10 2nd Total 2nd Total 100 -	3-Ptr FG-FGA 0-0 0-0 0-2 1-4 3-3 2-6 0-1 2-3 0-0 8-19 1-35 40.0 1-35 40.0 1-35 40.2 1-36 9.2 ers	FT-FTA 1-3 0-0 1-2 2-2 2-2 0-0 0-0 0-0 0-0 0-0 10-16 1% Gar 1% Gar 6	Reb Off 5 3 4 0 1 1 0 2 0 3 19 ne: 2 ne: 1	3-19 Dound Def 4 0 2 1 1 2 3 5 1 1 20 	68 Tot 9 3 6 1 2 3 3 7 1 4 39 38 42 62	PF 3 3 2 2 0 2 2 4 2 2 4 2 2 4 2 2 4 2 2 4 2 2 4 2 2 4 2 2 0 2 2 4 2 2 0 2 2 4 2 2 0 2 2 4 5 2 2 4 5 2 4 5 2 4 5 2 2 2 2 5 2 2 2 3 2 2 2 2 2 3 2 2 2 2	7 2 7 9 23 12 0 12 0	0 1 2 4 5 0 0 0 0 12	1 4 0 2 2 6 0 3 1	1 0 0 0 0 0 0 2 3	Stl 0 1 1 1 1 1 1 1 0 0 0 0 0 0 0 0 0 0 0	2,1 <u>Min</u> 13 23 33 21 35 32 10 22 11 200 Desadball

Notables: UK had four tries at the game-winning basket in the final 16 seconds ... The loss snapped UK's 13-game home winning streak ... Epps scored 20 of her game-high 23 points in the second half, including UK's final 10 points ... Marked UK's second straight loss to UT by a one-point margin ... Sidney's seven points were a season high and her nine rebounds tied her career best.

	12/08/15		ntucky	vs Van nville, Ten		ilt			.5				3	[]
Kentucky 82 • 18-5, 7-3 S	EC													
		otal	3-Ptr FG-FGA	er erel		ound		-	Tal		T 0		ايرم	
## Player					Off I	5		PF	TP		TO		Stl 1	Min
		-4	0-0	0-0	2	0	7	3 5	4	1	1	0	0	17 17
		-5	1-3	3-4	1	4	5	2	13	ò	5	0	1	31
		17	0-0	4-5	4	1	5	2	22	3	2	ŏ	il	26
		14	1-1	1-1	ō	i	1	õ	18	2	5	1	ö	37
oo O'Neill, Jennifer		16	1-5	5-5	1	4	5	3	12	5	4	0	1	28
os Goodin-Rogers, Kyvin		-1	0-1	0-0	0	0	0	0	0	0	2	0	0	3
24 Coe, Jaycee		-0	0-0	0-0	0	0	0	0	0	0	0	0	0	5
35 Jennings, Alexis		-2	0-0	0-0	2	1	3	4	4	0	0	0	2	15
50 Bishop, Azia	0	-1	0-0	0-0	1	3	4	2	0	0	1	1	1	21
Team Totals	- 20	-66	3-10	21-23				21	82	12	20	5	7	200
		f: 19-	7 42.9		ne: 3 ne: 2	8-10	43.9 30.0 91.3	0%						eadball ebounds 0
Vanderbilt 68 • 13-11, 4-7	7 SEC	f: 19-			ne: 2	8-10	30.0 91.3	0%						ebounds
	7 SEC	r: 19- tal	20 95.0 3-Ptr		ne: 2 Reb	8-10 1-23	30.0 91.3 Is Fot	0% 3% PF	ТР	А	то	Blk		ebounds
Player 21 Heather Bowe	7 SEC To FG-I	f: 19- otal FGA -8	3-Ptr <u>FG-FGA</u> 0-0	% Gan FT-FTA 2-2	Reb 0ff 1 2	8-10 1-23 ound Def 1 3	30.0 91.3 Is Fot	0% 3% PF 2	12	1	3	0	Sti 1	Min 25
Player Heather Bowe Marqu'es Webb	7 SEC To FG-I f 5- f 0-	r: 19- otal -FGA -8 -2	3-Ptr <u>FG-FGA</u> 0-0 0-0	% Gan FT-FTA 2-2 3-4	Reb 0ff 1 2 0	8-10 1-23 ound Def 1 3 3	30.0 91.3 Is Tot 5 3	0% 3% PF 2 3	12 3	1 0	3 2	0 0	Rt Stl	Min 25 13
Player Heather Bowe Zo Marqu'es Webb Rebekah Dahlman	7 SEC To FG-I f 5- f 0- g 5-	r: 19- otal -FGA -8 -2 -13	3-Ptr FG-FGA 0-0 0-0 3-5	% Gan FT-FTA 2-2 3-4 7-8	Reb 0ff 1 2 0 2	8-10 1-23 ounc Def 1 3 3 0	30.0 91.3 Is Tot 5 3 2	0% 3% PF 2 3 3	12 3 20	1 0 0	3 2 4	0 0 0	Re Stl 1 1	Min 25 13 31
Player Heather Bowe Marqu'es Webb Rebekah Dahlman Jasmine Jenkins	7 SEC To FG-I f 5- f 0- g 5- g 4-	r: 19- otal -FGA -8 -2 -13 -8	3-Ptr FG-FGA 0-0 0-0 3-5 0-1	% Gan FT-FTA 2-2 3-4 7-8 1-2	Reb Off I 2 0 2 1	8-10 1-23 ounc Def 1 3 3 0 1	30.0 91.3 Is Fot 5 3 2 2 2	0% 3% PF 2 3 4	12 3 20 9	1 0 0 3	3 2 4 2	0 0 0	Stl 1 1 2	Min 25 13 31 29
Player Heather Bowe Marqu'es Webb Rebekah Dahlman Jasmine Jenkins Morgan Batey	7 SEC To FG-I f 5- f 0- g 5- g 4- g 5-	r: 19- otal -FGA -8 -2 -13 -8 -10	3-Ptr FG-FGA 0-0 0-0 3-5 0-1 0-0	% Gan FT-FTA 2-2 3-4 7-8	Reb Off I 2 0 2 1 0	8-10 1-23 ounc Def 1 3 3 0 1 4	30.4 91.3 fot 5 3 2 2 4	0% 3% PF 2 3 4 3	12 3 20 9 12	1 0 3 2	3 2 4	0 0 0 0	Stl 1 1 2 3	Min 25 13 31 29 27
Player Heather Bowe Marqu'es Webb Rebekah Dahlman Jasmine Jenkins Morgan Batey Rache Bell	7 SEC To FG-I f 5- f 0- g 5- g 4- g 5- g 5- g 3-	r: 19- otal -FGA -8 -2 -13 -8	3-Ptr FG-FGA 0-0 0-0 3-5 0-1	% Gan FT-FTA 2-2 3-4 7-8 1-2 2-3	Reb Off I 2 0 2 1	8-10 1-23 ounc Def 1 3 3 0 1	30.0 91.3 Is Fot 5 3 2 2 2	0% 3% PF 2 3 4	12 3 20 9	1 0 0 3	3 2 4 2 2	0 0 0	Stl 1 1 2	Min 25 13 31 29
Player Heather Bowe Marqu'es Webb Rebekah Dahlman Jasmine Jenkins Morgan Jenkins Angan Batey A. Caron-Goudreau	7 SEC To FG-I f 0- g 5- g 4- g 5- g 5- g 3- 0-	r: 19- otal -FGA -8 -2 -13 -8 -10 -10	3-Ptr FG-FGA 0-0 0-0 3-5 0-1 0-0 1-7	% Gan FT-FTA 2-2 3-4 7-8 1-2 2-3 1-2	Reb Off I 2 0 2 1 0 0	8-10 1-23 ounc Def 1 3 3 0 1 4 6	30.0 91.3 Is Tot 5 3 2 2 4 6	0% 3% PF 2 3 4 3 4 3 2	12 3 20 9 12 8	1 0 3 2 1	3 2 4 2 2 5	0 0 0 0 0	Stl 1 1 2 3 0	Min 25 13 31 29 27 33
Player Heather Bowe Marqu'es Webb Nebekah Dahlman Samine Jenkins Jasmine Jenkins Acaron Batey Rachel Bell A. Caron-Goudreau Kristen Gaffney Haris Kea	7 SEC To FG-I f 0- g 5- g 4- g 5- g 5- g 3- 0- 0- 0-	r: 19- otal -FGA -8 -2 -13 -8 -10 -10 -10 -0	3-Ptr FG-FGA 0-0 0-0 3-5 0-1 0-0 1-7 0-0	% Gan FT-FTA 2-2 3-4 7-8 1-2 2-3 1-2 0-0	Reb Off I 2 0 2 1 0 1 0 1 1 0	8-10 1-23 ounc Def 1 3 3 0 1 4 6 4 2 0	30.4 91.3 5 3 2 4 6 5 3 0	PF 2 3 4 3 2 3 2 3	12 3 20 9 12 8 0	1 0 3 2 1 0	3 2 4 2 5 1	0 0 0 0 0 2	Re Stl 1 1 2 3 0 1	Min 25 13 31 29 27 33 19
Player Player Heather Bowe Development Heather Bowe Development D	7 SEC To FG-I f 0- g 5- g 4- g 5- 3- 0- 0- 2-	f: 19- otal 8 2 -13 8 -10 -10 0 1 3	20 95.0 3-Ptr FG-FGA 0-0 0-0 3-5 0-1 0-0 1-7 0-0 0-0 0-0 0-0 0-0	% Gan FT-FTA 2-2 3-4 7-8 1-2 2-3 1-2 0-0 0-0 0-0 0-0	Reb Off I 2 0 2 1 0 0 1 1 0 2 2 2 2 0 2 2 1 0 0 2 2 0 2 2 0 2 2 0 2 2 0 2 0	8-10 1-23 0 unc Def 1 3 3 0 1 4 6 4 2 0 2	30.1 91.3 5 3 2 4 6 5 3 0 4	0% 3% 2 3 4 3 4 3 2 3 0 1	12 3 20 9 12 8 0 4	1 0 3 2 1 0 5	3 2 4 2 5 1 0 6	0 0 0 0 2 0	Re Stl 1 1 2 3 0 1 0 1	Min 25 13 31 29 27 33 19 4 19
1 Heather Bowe 21 Marquées Webb or Rebekah Dahlman 13 Jasmine Jenkins 26 Morgan Batey 13 Rachel Bell 13 A. Caron-Goudreau 24 Kriste Gaffney 24 Paris Kea Team Totals	7 SEC To FG-I f 0- g 5- g 4- g 5- 3- 0- 0- 2-	f: 19- otal -FGA -8 -2 -13 -8 -10 -10 -0 -0 -1	3-Ptr FG-FGA 0-0 0-0 3-5 0-1 0-0 1-7 0-0 1-7 0-0 0-0	% Gan FT-FTA 2-2 3-4 7-8 1-2 2-3 1-2 0-0 0-0	Reb Off I 2 0 2 1 0 0 1 1 0 2 2 2 2 0 2 2 1 0 0 2 2 0 2 2 0 2 2 0 2 2 0 2 0	8-10 1-23 0 unc Def 1 3 3 0 1 4 6 4 2 0 2	30.1 91.3 5 3 2 4 6 5 3 0 4	PF 2 3 4 3 2 3 0	12 3 20 9 12 8 0 0	1 0 3 2 1 0 5	3 2 4 2 2 5 1 0	0 0 0 0 2 0	Re Stl 1 1 2 3 0 1 0 1	Min 25 13 31 29 27 33 19 4
#** Player 21 Heather Bowe 22 Marqu'es Webb 10 Rebekah Dahlman 11 Jasmine Jenkins 12 Marqu'es Webb 13 Jasmine Jenkins 14 Morgan Batey 15 Rachel Bell 12 A. Caron-Goudreau 24 Kristen Gaffney 16 Saza 7 Totals 76 Si tai Haif: 1-0 75 Si tai Haif: 6-7 5.7% 17% Si tai Haif: 6-7 5.7% 20miculas: Lisa Mattingly, Mark Zenzy, Comiculas:	7 SEC To FG-I f 0- f 0- g 5- g 4- g 5- g 4- g 5- 0- 0- 0- 2- 24- md half find half	r: 19- read	20 95.0 3-Ptr FG-FGA 0-0 0-0 3-5 0-1 1-7 0-0 0-0 0-0 0-0 0-0 0-0 4-13 30 40.0 7 42.5 14 71.4	% Gan FT-FTA 2-2 3-4 7-8 1-2 2-3 1-2 0-0 0-0 0-0 0-0 0-0 0-0 0-0 0-0 0-0 0	Reb Off I 2 0 2 1 0 0 1 1 0 2 2 2 2 0 2 2 1 0 0 2 2 0 2 2 0 2 2 0 2 2 0 2 0	B-10 1-23 Def 1 3 3 0 1 4 6 4 2 0 2 2 5 - - - - - - - - - - - - - - - - -	30.1 91.3 5 5 3 2 2 4 6 5 3 0 4 3 4 3 4 3 4 3 3 0.1	0% 3% PF 2 3 4 3 2 3 0 1 21 6%	12 3 20 9 12 8 0 4	1 0 3 2 1 0 5	3 2 4 2 5 1 0 6	0 0 0 0 2 0	Re Stil 1 1 1 2 3 0 1 0 1 0 1 0 1 0 1 0 1 0 1 0 0 1 0 0 1 0 0 0 0 0 0 0 0 0 0 0 0 0	Min 25 13 31 29 27 33 19 4 19
Player 21 Heather Bowe 22 Marqu'es Webb 16 Rebekah Dahlman 17 Jasmine Jenkins 18 Marqu'es Webb 18 Andre Jenkins 19 Jasmine Jenkins 10 Rachel Beloudreau 24 Kristen Gaffney 11 Paris Kea Totals FG % 1st Half: 1.6 FG % 1st Half: 1.6 6.7% 2 FT % 1st Half: 6.7 85.7% 2 Prickas: Lisa Matinghy, Mark Zenz,	7 SEC To FG-I f 0- f 0- g 5- g 4- g 5- g 4- g 5- 0- 0- 0- 2- 24- md half find half	r: 19- read	20 95.0 3-Ptr FG-FGA 0-0 0-0 3-5 0-1 1-7 0-0 0-0 0-0 0-0 0-0 0-0 4-13 30 40.0 7 42.5 14 71.4	% Gan FT-FTA 2-2 3-4 7-8 1-2 2-3 1-2 0-0 0-0 0-0 0-0 0-0 0-0 0-0 0-0 0-0 0	Reb 0 0 1 0 1 0 2 0 1 0 1 0 2 9 1 0 2 1 0 2 1 0 1 0 2 1 0 2 1 0 2 1 0 2 1 0 2 1 0 1 0 2 0 1 0 1 0 1 0 2 0 1 0 1 0 0 1 0 0 1 0 0 1 0 0 1 0 0 1 0 0 0 1 0 0 0 1 0 0 0 1 0 0 0 1 0 0 0 1 0 0 0 0 0 0 0 0 0 0 0 0 0	B-10 1-23 Def 1 3 3 0 1 4 6 4 2 0 2 2 5 - - - - - - - - - - - - - - - - -	30.1 91.3 5 5 3 2 2 4 6 5 3 0 4 3 4 3 4 3 4 3 3 0.1	0% 3% PF 2 3 4 3 2 3 0 1 21 6%	12 3 20 9 12 8 0 4	1 0 3 2 1 0 5	3 2 4 2 5 1 0 6	0 0 0 0 2 0	Re Stil 1 1 1 2 3 0 1 0 1 0 1 0 1 0 1 0 1 0 1 0 0 1 0 0 1 0 0 0 0 0 0 0 0 0 0 0 0 0	Min 25 13 31 29 27 33 19 4 19 200 200
Player 21 Heather Bowe 22 Marqu'es Webb 10 Rebokah Dahlman 11 Jasmine Jenkins 12 Jasmine Jenkins 13 Jasmine Jenkins 25 Morgan Batey 13 A. Caron-Goudreau 24 Kristen Gaffney 11 Paris Kea Team Totals FG % 1st Half: 1-0 16.7% 2 Tris istalici 6.7 7% 2 Officials: Lisa Mattingty, Mark Zenz, Technical fouls: Kentucky-None. Varktitendance: 4235	7 SEC To FG-1 f 5- f 0- g 5- g 4- g 4- g 4- g 2 g 2- g 2-	f: 19- tal FGA -8 -2 -3 -55 f: 10- -0 -0 -0 -1 -3 -55 f: 12- f: 12- f: 13- dlaskyy t-None	20 95.0 3-Ptr FG-FGA 0-0 0-0 3-5 0-1 0-0 1-7 0-0 0-0 0-0 4-13 30 40.0 7 42.5 14 71.4 2. 14 71.4 14 71.4	% Gan FT-FTA 2-2 3-4 7-8 1-2 2-3 1-2 0-0 0-0 0-0 0-0 0-0 0-0 0-0 0-0 0-0 0	Reb Off I 2 0 2 1 0 0 2 1 0 0 1 1 0 2 9 9 9 9 9 9 9 9 9 9 1 1 0 2 1 1 0 0 1 1 0 2 1 1 0 0 1 1 1 0 0 1 1 1 1	3-10 1-23 00unc 0 <u>Def 1</u> 3 3 0 1 4 6 4 2 2 5 1-13 6-21	30.1 91.3 5 5 3 2 2 4 6 5 3 2 2 4 6 5 3 0 4 3 4 3 1 3 7 6.3	0% 3% PF 2 3 4 3 2 3 4 3 2 3 0 1 21 6% 8% 2%	12 3 20 9 12 8 0 0 4 68	1 0 3 2 1 0 5 5	3 2 4 2 2 5 1 0 6 25	0 0 0 0 0 0 0 0 0 2 2	Rec Stil 1 1 1 2 3 0 1 0 1 D Rec st	Min 25 13 29 27 33 19 4 19 200 Deadball ebounds 4
Player 21 Heather Bowe 22 Marqu'es Webb 13 Beekah Dahlman 15 Jasmile Jenkins 15 Jasmile Jenkins 16 Morgan Baley 13 A. Caron-Goudreau 24 Kristen Gaffney 14 Paris Kea Totals 1-6.7% 76 % 1st Haff: 1-2.5 76 % 1st Haff: 1-6 76 % 1st Haff: 1-6 76 % 1st Haff: 1-6 77 ficials: Lsa Muringly, Mark Zenz, recenniat fouls: Kentucky-None. Varitiendance:	7 SEC To FG-1 f 5- f 0- g 5- g 4- g 4- g 4- nd half rind half rind half rind half tind half tind half tind half tind balf tind	f: 19- -tal -FGA 	20 95.0 3-Ptr FG-FGA 0-0 0-0 0-0 0-1 0-0 0-0 1-7 0-0 0-0 0-0 0-0 0-0 0-0 0-0 1-7 0-0 0-0 0-0 0-0 0-0 0-0 1-7 0-0 0-0 0-0 0-0 0-0 0-0 0-0 0	% Gan FT-FTA 2-2 3-4 7-8 1-2 2-3 1-2 0-0 0-0 0-0 0-0 0-0 0-0 0-0 0-0 0-0 0	Reb Off I 2 0 2 1 0 0 2 1 0 0 1 1 0 0 2 2 1 0 0 0 1 1 0 2 9 9 9 9 9 9 9 9 9 9 9 9 9 9 9 9 9 9	B-10 1-23 Def 1 3 3 0 1 4 6 4 2 0 2 2 5 - - - - - - - - - - - - - - - - -	30.4 91.3 5 5 3 2 2 4 6 5 3 2 2 4 6 5 3 3 0 4 30.1 76.3	0% 3% 2 3 4 3 2 3 0 1 21 6% 8% 2%	12 3 20 9 12 8 0 4 68	1 0 2 1 0 5 12	3 2 4 2 5 1 0 6	0 0 0 0 0 0 0 0 0 2 2	Rec Stil 1 1 1 2 3 0 1 1 1 1 1 1 1 1 1 1 1 1 1	Min 25 13 31 29 27 33 19 4 19 200 200

Notables: Marked UK's eighth straight win over VU, including third straight in Nashville ... Harper charted a career-high tying 22 points, scoring 16 in the 2nd half ... Rice had a career-high nine points/three blocks ... UK hit a season-best .913 percent from the FT line.

1	#2	1/20 0	l Box Scor Georgia om at Lexir	vs #10	/10	Kent	ucky	cs				5	ED
#2	1/20 Georgia 72 • 17-5,	5-4											
		Total	3-Ptr			ounds							
84	Player		FG-FGA			Def To		TP	A	то		StI	Min
15	Krista Donald f	4-8	0-1	6-7	0		4 1	14	3	1	0	3	25
03	Tiaria Griffin g	8-15	4-9	3-3	3		5 4	23	1	3	0	0	37
13	Merritt Hempe g	3-6	0-1	0-1 3-4	3		4 3 3 4	6	0	1	0	0	22 37
24 31	Marjorie Butler g Frika Ford g	2-8	0-0	3-4	0		3 4	13 4	0	6	0	1	37
31	Erika Ford g Pachis Roberts	2-8	0-2	1-6	1		4 2	4	1	1	1	1	26
12	Haley Clark	0-0	0-0	0-0	o		1 0	0	1	3	ò	ò	20
23	Halle Washington	1-2	0-0	0-0	ŏ		1 4	2	ò	4	ŏ	ŏ	16
33	Mackenzie Engram	2-5	1-1	0-1	2		5 4	5	3	2	1	2	17
	Team		· ·		4		B 1		-	2		-	
	Totals	27-58	5-15	13-22	13	23 3	5 24	72	10	25	2	8	200
3FG F1	% 1st Half: 2-8 25.0% 2n	d half: d half: 8	5-27 55.6 3-7 42.9 -12 66.7	% Gan	ne:		46.6% 33.3% 59.1%						Deadball ebounds 2
3FG F1 #1	6 % 1st Half: 2-8 25.0% 2n 7 % 1st Half: 5-10 50.0% 2n .0/10 Kentucky 80 ● 17-	d half: 3 d half: 8 5, 6-3 Total	3-7 42.9 -12 66.7 3-Ptr	9% Gan 1% Gan	ne: 1 ne: 1 Ret	5-15 3-22	33.3% 59.1%	тр		то	Bik	R	ebounds 2
3FG F1	3 % 1st Half: 2-8 25.0% 2n 7 % 1st Half: 5-10 50.0% 2n 0/10 Kentucky 80 ● 17- Player	d half: 3 d half: 8 5, 6-3 Total	8-7 42.9 -12 66.7	9% Gan 1% Gan	ne: 1 ne: 1 Ret	5-15 3-22 bounds	33.3% 59.1%	<u>TP</u>	<u>A</u>	<u>то</u>	Blk		ebounds
3FG F1 #1	3 % 1st Half: 2-8 25.0% 2n 7 % 1st Half: 5-10 50.0% 2n 0/10 Kentucky 80 ● 17- Player	d half: 3 d half: 8 5, 6-3 Total FG-FGA	3-7 42.9 -12 66.7 3-Ptr FG-FGA	9% Gan 9% Gan	ne: 1 ne: 1 Ret	5-15 3-22 bounds <u>Def To</u> 2	33.3% 59.1%					R	ebounds 2 <u>Min</u>
3FG F1 #1	3 % 1st Half: 2-8 25.0% 2n 7 % 1st Half: 5-10 50.0% 2n 0/10 Kentucky 80 ● 17- Player Sidney, Jelleah f	d half: 3 d half: 8 5, 6-3 Total FG-FGA 0-3	3-7 42.9 -12 66.7 3-Ptr FG-FGA 0-1	9% Gan 9% Gan FT-FTA 2-2	ne: 1 Ret Off 1 3 3	5-15 3-22 bounds <u>Def To</u> 2 1	33.3% 59.1% t PF 3 4	2	1	1	0	R Stl 1 0 0	ebounds 2 <u>Min</u> 20
3FG F1 #1 12 45	s % 1st Hair: 2-8 25.0% 2n r% 1st Hair: 5-10 50.0% 2n O/10 Kentucky 80 • 17- Player Sidney, Jelleah f Rice, Alyssa c	d half: 3 d half: 8 5, 6-3 Total FG-FGA 0-3 2-2	3-7 42.9 -12 66.7 3-Ptr FG-FGA 0-1 0-0	6 Gan Gan FT-FTA 2-2 3-4	Ret Off 3 3 3	5-15 3-22 Def To 2 1 2 5	t PF 3 4 4 3 5 3 8 1	2 7	1 1	1 3 0 6	0 1 1 0	R Stl 1 0 2	Min 20 20 21
3FG F1 ## 12 45 13 15 25	3 % 151 Haff: 2-8 25.0% 2n % 1st Half: 5-10 50.0% 2n O/10 Kentucky 80 • 17- Player Sidney, Jelleah r Rice, Alyssa c Goss, Bria g Harper, Linnae g Harper, Linnae g	d half: 8 d half: 8 Total FG-FGA 0-3 2-2 4-7 5-18 5-10	3-7 42.9 -12 66.7 3-Ptr FG-FGA 0-1 0-0 2-3 0-3 1-4	637 637 637 637 637 637 637 637 637 637	Ret Off 1 3 3 1	5-15 3-22 Def To 2 1 2 5 5	t PF 3 4 4 3 5 3 8 1 6 2	2 7 10 11 16	1 1 4 1 1	1 3 0 5	0 1 1 0 0	R Stl 1 0 2 0	Min 20 21 30 33 25
3FC F1 #1 12 45 13 15 25 00	3 % 151 Half: 2-8 25.0% 2n % 151 Half: 5-10 50.0% 2n O/10 Kentucky 80 • 17- Player Sidney, Jelleah f Rice, Alyssa c Goss, Brla g Harper, Linnae g Epps, Makayla g O'Neill, Jennifer	d half: 8 d half: 8 5, 6-3 Total FG-FGA 0-3 2-2 4-7 5-18 5-10 6-8	3-7 42.9 -12 66.7 FG-FGA 0-1 0-0 2-3 0-3 1-4 3-4	637 637 637 7% 637 7% 7% 7% 7% 7% 7% 7% 7% 7% 7% 7% 7% 7%	Ret Off 3 3 1 1	5-15 3-22 Def Tc 2 1 2 5 5 5	t PF 3 4 4 3 5 3 8 1 6 2 6 3	2 7 10 11 16 21	1 1 4 1 1 4	1 3 6 5 2	0 1 1 0 0	R Stl 1 0 2 0 0	Min 20 21 30 33 25 29
3FC F1 #1 12 45 13 15 25 00 05	3 % 151 Half: 2-8 25.0% 2n (% 151 Half: 5-10 50.0% 2n 0/10 Kentucky 80 • 17- Player Sidney, Jelleah f Rice, Alyssa c Goss, Bria g Harper, Linnae g Harper, Linnae g Codelin, Rongers, Kyvin	d half: 8 5, 6-3 Total FG-FGA 0-3 2-2 4-7 5-18 5-10 6-8 0-5	3-7 42.9 -12 66.7 3-Ptr FG-FGA 0-1 0-0 2-3 0-3 1-4 3-4 0-4	6 Gar 6 Gar 7% Gar 7% Gar 7% 7-2-2 3-4 0-1 1-1 5-6 6-7 3-4	Ret Off 3 3 1 1 1	5-15 3-22 Def Tc 2 1 2 5 5 5 2	t PF 3 4 4 3 5 3 8 1 6 2 6 3 3 1	2 7 10 11 16 21 3	1 4 1 4 0	1 3 6 5 2 0	0 1 1 0 0 0	R Stl 0 2 0 1	Min 20 21 30 33 25 29 16
3FC F1 #1 12 45 13 15 25 00 05 24	% 1st Haif: 2-8 25.0% 2n % 1st Haif: 51.05 20.4% 2n Ø/10 Kentucky 80 17- Player Sidney, Jelleah r Rice, Alyssa c Goss, Bria g Harper, Linnae g pD, Makayla g O'Neill, Jennifer Goodin-Rogers, Kyvin Coe, Jaycee	d half: 3 d half: 8 5, 6-3 Total FG-FGA 0-3 2-2 4-7 5-18 5-10 6-8 0-5 0-3	3-7 42.9 -12 66.7 3-Ptr FG-FGA 0-1 0-0 2-3 0-3 1-4 3-4 0-4 0-2	637 637 637 647 647 647 647 647 647 647 64	Ret Off 1 3 3 1 1 1 0	5-15 3-22 Def Tc 2 1 2 5 5 5 2 0	t PF 3 4 4 3 5 3 8 1 6 2 6 3 3 1 0 0	2 7 10 11 16 21 3 0	1 4 1 4 0 0	1 3 6 5 2 0	0 1 0 0 0 0	R Stl 1 0 2 0 0 1 0	Min 20 21 30 33 25 29 16 4
3FG FT #1 12 45 13 15 25 00 05 24 35	3% 1st Hair: 2-8 25.0% 2n % 1st Hair: 2-10 50.0% 2n 0/10 Kentucky 80 • 17- Player Sidney, Jelicah r Rice, Alyssa c Goss, Bria g Harper, Linnae g Epps, Makayla g O'Neill, Jennifer Goodin-Rogers, Kyvin Coe, Jaycee Jennings, Alexis	d half: 3 d half: 8 5, 6-3 Total FG-FGA 0-3 2-2 4-7 5-18 5-10 6-8 0-5 0-3 3-8	3-7 42.9 -12 66.7 3-Ptr FG-FGA 0-1 0-0 2-3 0-3 1-4 3-4 0-4 0-2 0-2 0-2	P% Gar FT-FTA 2-2 3-4 0-1 1-1 5-6 6-7 3-4 0-0 4-4	Ret Off 1 3 3 1 1 1 0 3	5-15 3-22 Def To 2 1 2 5 5 5 2 0 1	t PF 3 4 4 3 5 1 6 2 6 3 1 0 0 0 4 4	2 7 10 11 16 21 3 0 10	1 4 1 4 0 0	1 3 6 5 2 0 2	0 1 1 0 0 0 1 1	Stl 1 0 2 0 0 1 0 0	Min 20 21 30 33 25 29 16 4 14
3FC F1 #1 12 45 13 15 25 00 05 24	% 1st Haif: 2-8 25.0% 2n. % 1st Haif: 2-10 50.0% 2n. Ø/10 Kentucky 80 17- Player Sidney, Jelleah r Rice, Alyssa c Goss, Bria g Harper, Linnae g prover, Linnae g O'Neill, Jennifer Goodin-Rogers, Kyvin Coe, Jayce Jennifer Bishop, Azia Bishop, Azia Bishop, Azia Bishop, Azia Bishop, Azia	d half: 3 d half: 8 5, 6-3 Total FG-FGA 0-3 2-2 4-7 5-18 5-10 6-8 0-5 0-3	3-7 42.9 -12 66.7 3-Ptr FG-FGA 0-1 0-0 2-3 0-3 1-4 3-4 0-4 0-2	637 637 637 647 647 647 647 647 647 647 64	Ret Off 1 3 3 1 1 1 0	5-15 3-22 Def To 2 1 2 5 5 5 5 2 0 1 0	t PF 3 4 4 3 5 3 8 1 6 2 6 3 3 1 0 0	2 7 10 11 16 21 3 0	1 4 1 4 0 0	1 3 6 5 2 0	0 1 0 0 0 0	R Stl 1 0 2 0 0 1 0	Min 20 21 30 33 25 29 16 4
3FC FT #1 12 45 13 15 25 00 05 24 35	3% 1st Hair: 2-8 25.0% 2n % 1st Hair: 2-10 50.0% 2n 0/10 Kentucky 80 • 17- Player Sidney, Jelicah r Rice, Alyssa c Goss, Bria g Harper, Linnae g Epps, Makayla g O'Neill, Jennifer Goodin-Rogers, Kyvin Coe, Jaycee Jennings, Alexis	d half: 3 d half: 8 5, 6-3 Total FG-FGA 0-3 2-2 4-7 5-18 5-10 6-8 0-5 0-3 3-8	3-7 42.9 -12 66.7 3-Ptr FG-FGA 0-1 0-0 2-3 0-3 1-4 3-4 0-4 0-2 0-2 0-2	P% Gar FT-FTA 2-2 3-4 0-1 1-1 5-6 6-7 3-4 0-0 4-4	Ret Off 1 3 3 1 1 1 0 3 0	5-15 3-22 Def To 2 1 2 5 5 5 5 2 0 1 0	t PF 3 4 4 3 5 3 8 1 6 2 6 3 3 1 0 0 0 4 4 4 2 4	2 7 10 11 16 21 3 0 10	1 4 1 4 0 0 0	1 3 6 5 2 0 2	0 1 1 0 0 0 1 1	Stl 1 0 2 0 0 1 0 0	Min 20 21 30 33 25 29 16 4 14 8
3FG F1 #1 12 45 13 15 25 00 05 24 35 50 FG 3FG F1 Offic Tech	% 1st Hair. 2-8 25.0% 2n. % 1st Hair. 2-10 50.0% 2n. Ø/10 Kentucky 80 • 170- 50.0% 2n. Player 50.0% 2n. Sidney, Jalleah r Rice, Alyssa r Coodin-Rogers, Kyvin 60. Goodin-Rogers, Kyvin 70. Coodin-Rogers, Kyvin 70. Jennings, Alexis 81shair. Bishop, Azla 76. Totals 2% 1st Hair. % 1st Hair. 11.3 76.% 2n. "% 1st Hair. 11.3 76.% 2n.	d haif: a d haif: a 5, 6-3 Total FG-FGA 0-3 2-2 4-7 5-18 5-10 6-8 0-3 3-8 0-5 0-5 0-5 0-5 0-3 3-8 0-0 25-64 d haif: 1 d haif: 1 d haif: 1 Xod Creec	3-7 42.9 -12 66.3 3-Ptr FG-FGA 0-1 0-0 2-3 0-3 1-4 0-4 0-2 0-2 0-2 0-2 0-2 0-0 6-23 3-33 39.4 2-9 22.2 1-16 87.5 h	9% Gan FT-FTA 2-2 3-4 0-1 1-1 5-6 5-7 3-4 0-0 4-4 0-0 24-29 1% Gar 1% Gar	ne: 1 Reb Off 1 3 3 3 1 1 1 0 3 0 3 19 ne: 2	5-15 3-22 Def Tc 2 1 2 5 5 5 5 2 0 1 0 1 24 4	t PF 33.3% 59.1% 4 4 5 3 8 1 6 2 6 3 3 1 6 2 6 3 3 1 0 0 4 4 2 4 3 23 39.1%	2 7 10 11 16 21 3 0 10 0	1 4 1 4 0 0 0	1 3 6 5 2 0 2 1	0 1 0 0 0 1 1 0	Sti 1 0 0 2 0 0 1 0 0 1 5	Min 20 21 30 33 25 29 16 4 14 8
3FG F1 #1 12 45 13 15 25 00 05 24 35 50 F1 05 3FG F1 00 F1 00 F1 7 12 45 13 15 50 05 7 4 45 13 15 50 9 7 7 7 7 7 7 7 7 7 7 7 7 7 7 7 7 7 7	% 1st Hall: 2-8 25.00% 2n. % 1st Hall: 2-10 50.0% 2n. Ø/10 Kentucky 80 • 170- 50.0% 2n. Player Sidney, Jelleah f. Rice, Alyssa c Goss, Bria g. Harper, Llonae g. g. Goss, Bria g. Coodin-Rogords y. g. Goss, Bria g. Coodin-Rogords y. g. G. G. Coodin-Rogords, Alexis Bishop, Ala g. G. G. Totals Totals G. S. S. S. S. S. Sk Ist Hair. 1.13 76.0% 2n. G. S. S. Sk Ist Hair. 1.13 7.2% 2n. G. S. S. <td>d haif: a d haif: a 5, 6-3 Total FG-FGA 0-3 2-2 4-7 5-18 5-10 6-8 0-5 0-3 3-8 0-0 25-64 d haif: 1 d haif: 1 ad haif: 1 ad haif: 1 add ha</td> <td>3-7 42.5 -12 66.7 3-Ptr FG-FGA 0-1 0-0 2-3 0-3 1-4 3-4 0-2 0-2 0-2 0-2 0-2 0-2 0-2 0-2 0-2 0-2</td> <td>9% Gan FT-FTA 2-2 3-4 0-1 1-1 5-6 5-7 3-4 0-0 4-4 0-0 24-29 1% Gar 1% Gar</td> <td>ne: 1 Reb Off 1 3 3 3 1 1 1 0 3 0 3 19 ne: 2</td> <td>5-15 3-22 Def Tc 2 1 2 5 5 5 2 0 1 0 1 2 4 4 5 5 5 5 2 0 1 2 4 4 5 5 5 5 5 5 5 5 5 5 5 5 5 5 5 5 5</td> <td>t PF 33.3% 59.1% 4 4 5 3 8 1 6 2 6 3 3 1 6 2 6 3 3 1 0 0 4 4 2 4 3 23 39.1%</td> <td>2 7 10 11 16 21 3 0 10 0</td> <td>1 1 4 1 1 4 0 0 0 0 0</td> <td>1 3 6 5 2 0 2 1</td> <td>0 1 0 0 0 1 1 0</td> <td>Stil 1 0 0 2 0 0 1 0 0 1 5 L R</td> <td>Min 20 20 20 30 33 25 29 16 4 14 8 200 Desadball</td>	d haif: a d haif: a 5, 6-3 Total FG-FGA 0-3 2-2 4-7 5-18 5-10 6-8 0-5 0-3 3-8 0-0 25-64 d haif: 1 d haif: 1 ad haif: 1 ad haif: 1 add ha	3-7 42.5 -12 66.7 3-Ptr FG-FGA 0-1 0-0 2-3 0-3 1-4 3-4 0-2 0-2 0-2 0-2 0-2 0-2 0-2 0-2 0-2 0-2	9% Gan FT-FTA 2-2 3-4 0-1 1-1 5-6 5-7 3-4 0-0 4-4 0-0 24-29 1% Gar 1% Gar	ne: 1 Reb Off 1 3 3 3 1 1 1 0 3 0 3 19 ne: 2	5-15 3-22 Def Tc 2 1 2 5 5 5 2 0 1 0 1 2 4 4 5 5 5 5 2 0 1 2 4 4 5 5 5 5 5 5 5 5 5 5 5 5 5 5 5 5 5	t PF 33.3% 59.1% 4 4 5 3 8 1 6 2 6 3 3 1 6 2 6 3 3 1 0 0 4 4 2 4 3 23 39.1%	2 7 10 11 16 21 3 0 10 0	1 1 4 1 1 4 0 0 0 0 0	1 3 6 5 2 0 2 1	0 1 0 0 0 1 1 0	Stil 1 0 0 2 0 0 1 0 0 1 5 L R	Min 20 20 20 30 33 25 29 16 4 14 8 200 Desadball
3FG F1 #1 12 45 13 15 25 00 05 24 35 50 FG 3FG F1 Offic Tech Atte	% 1st Hair. 2-8 25.0% 2n. % 1st Hair. 2-10 50.0% 2n. Ø/10 Kentucky 80 • 170- 50.0% 2n. Player 50.0% 2n. Sidney, Jalleah r Rice, Alyssa r Coodin-Rogers, Kyvin 60. Goodin-Rogers, Kyvin 70. Coodin-Rogers, Kyvin 70. Jennings, Alexis 81shair. Bishop, Azla 76. Totals 2% 1st Hair. % 1st Hair. 11.3 76.% 2n. "% 1st Hair. 11.3 76.% 2n.	d haif: 3 d haif: 8 5, 6-3 Total FG-FGA 0-3 2-2 4-7 5-18 5-10 6-8 0-5 0-3 3-8 0-0 25-64 d haif: 1 d haif: 1 d haif: 1 d haif: 1 d haif: 1 d haif: 2 d haif: 2 d haif: 1 Rod Creec M. #10/10	3-7 42.9 -12 66.3 3-Ptr FG-FGA 0-1 0-0 2-3 0-3 1-4 0-4 0-2 0-2 0-2 0-2 0-2 0-0 6-23 3-33 39.4 2-9 22.2 1-16 87.5 h	% Gan FT-FTA 2-2 3-4 0-1 1-1 5-6 5-7 3-4 0-0 4-4 0-0 24-29 1% Gar 1% Gar	ne: 1 Reb Off 1 3 3 3 1 1 1 0 3 0 3 19 ne: 2	5-15 3-22 Def Tc 2 1 2 5 5 5 2 0 1 0 1 2 4 4 5 5 5 5 2 0 1 2 4 4 5 5 5 5 5 5 5 5 5 5 5 5 5 5 5 5 5	tt PF 3 4 4 3 5 3 4 4 3 5 3 8 8 1 6 2 6 3 3 8 1 6 2 6 3 3 3 1 6 2 6 3 3 3 1 7 0 0 4 4 4 3 23 39.1% 26.1% 30.1%	2 7 10 11 16 21 3 0 10 0 80	1 1 4 1 4 0 0 0 0 0 12	1 3 0 6 5 2 0 0 2 1 20	0 1 0 0 0 1 1 0 4	Stil 1 0 0 2 0 0 1 0 0 1 5 CR	Min 20 20 20 30 33 25 29 16 4 14 8 200 Desadball

Notables: The win snapped a two-game losing skid to UGA in Memorial ... O'Neill scored 13 of her 21 points in the second half, hitting the go-ahead 3-pointer with 1:37 to play ... UK led by as many as 17 points in the first half ... Epps scored 15 of her 16 points in the decisive second half, after playing just six first-half minutes with two fouls.

FEB. 12, 2									PI ST. LISEUN
Officia	l Basketbal	Box Scor	e Game	Totals Fin	al Statist	ics		1	IFN.
				#10/10 (Memorial Co		icky			
#13/15 Mississippi State 9	0 • 23-	4, 8-4							
	Total	3-Ptr	I	Rebound					
Player Player Richardson,Breanna		FG-FGA	1-3	Off Def 1 2 5	ot PF 7 3	TP 7	A TO 1 5	Blk St	
 03 Richardson, Breanna 35 Vivians, Victoria 		5-10	8-11	5 3	8 2	39	0 3	2 2	
10 Alwal,Martha		0-0	5-6	0 8	8 4	21	0 1	2 0	
oo Dillingham, Dominique		1-2	1-5		12 2	4	3 2	1 3	
21 James, Jerica		0-0	0-1	1 1	2 2	2	2 4	0 2	
02 William,Morgan	3-8	0-2	7-8	1 3	4 4 3 2	13	6 8 3 1	1 1	
13 Chapel,Ketara 45 Okorie.Chinwe	0-4	0-0	0-0	2 1	8 2	2	0 1	0 1	
51 Carter, Savannah	1-1	0-0	0-0		1 1	2	0 1	0 0	
Team				1 3	4 1	_	1		
Totals	30-74	6-14	24-36	17 40 !	57 23	90	15 27	7 9	250
FT % 1st Half: 9-12 75.0% 2		J-16 62.	5% OT:	5-8 62	.5% (Same:	24-36 6	56.7%	6,2
#10/10 Kentucky 92 • 19	5, 8-3		5% OT:			Same:	24-36 6	56.7%	6,2
#10/10 Kentucky 92 • 19	5, 8-3 Total	3-Ptr		Rebound	ls .				
#10/10 Kentucky 92 • 19	5, 8-3 Total			Rebound Off Def 1	ot PF	TP	24-36 6 A TO	Blk St	I Min
#10/10 Kentucky 92 • 19	5, 8-3 Total FG-FGA 2-6	3-Ptr FG-FGA	FT-FTA	Rebound Off Def 1	ls .		ΑΤΟ		I Min 2 27
#10/10 Kentucky 92 • 19- ## Player 12 Sidney, Jelleah 45 Rice, Alyssa 13 Goss, Bria	5, 8-3 Total FG-FGA 2-6 1-4 4-9	3-Ptr FG-FGA 0-0 0-0 1-2	FT-FTA 1-2 0-2 7-10	Rebound Off Def 1 4 9 1 2 1 0	ls Tot PF 13 3 3 4 1 3	TP 5 2 16	<u>A TO</u> 1 1 0 1 1 1	Blk St 0 2 1 0 0 2	1 <u>Min</u> 2 27 2 21 2 38
#10/10 Kentucky 92 • 19 Player 12 Sidney, Jelleah 45 Rice, Alyssa 13 Goss, Bria 15 Harper, Linnae	5, 8-3 Total FG-FGA 2-6 1-4 4-9 4-17	3-Ptr FG-FGA 0-0 0-0 1-2 0-2	FT-FTA 1-2 0-2 7-10 0-0	Rebound Off Def 1 4 9 1 2 1 0 1 5	ls Tot PF 13 3 3 4 1 3 6 3	TP 5 2 16 8	<u>A TO</u> 1 1 0 1 1 1 3 4	Bik St 0 2 1 0 0 2 1 1	I <u>Min</u> 2 27 2 21 2 38 1 34
#10/10 Kentucky 92 • 19 <u>** Player</u> 12 Sidney, Jelleah 45 Rice, Alyssa 13 Goss, Bria 15 Harper, Linnae 25 Epps, Makayla	5, 8-3 Total FG-FGA 2-6 1-4 4-9 4-17 18-30	3-Ptr FG-FGA 0-0 0-0 1-2 0-2 2-3	FT-FTA 1-2 0-2 7-10 0-0 4-6	Rebound Off Def 1 4 9 1 2 1 0 1 5 1 5	ls Tot PF 13 3 3 4 1 3 6 3 6 4	TP 5 2 16 8 42	<u>A TO</u> 1 1 0 1 1 1 3 4 5 4	Bik St 0 2 1 0 0 2 1 1 1 1	I <u>Min</u> 2 27 2 21 2 38 34 44
#10/10 Kentucky 92 • 19- Player Sidney, Jelleah Kenter, Jelleah Goss, Bria Goss, Bria Sepps, Makayla O O'Neill, Jennifer	5, 8-3 Total FG-FGA 2-6 1-4 4-9 4-17	3-Ptr FG-FGA 0-0 0-0 1-2 0-2	FT-FTA 1-2 0-2 7-10 0-0	Rebound Off Def 1 4 9 1 2 1 0 1 5	rot PF 13 3 3 4 1 3 6 3 6 4 4 2	TP 5 2 16 8 42 9	<u>A TO</u> 1 1 0 1 1 1 3 4	Bik St 0 2 1 0 0 2 1 1	I Min 2 27 2 21 2 38 1 34 1 44 5 40
#10/10 Kentucky 92 • 19 <u>** Player</u> 12 Sidney, Jelleah 45 Rice, Alyssa 13 Goss, Bria 15 Harper, Linnae 25 Epps, Makayla	5, 8-3 Total FG-FGA 2-6 1-4 4-9 4-17 18-30 3-14	3-Ptr FG-FGA 0-0 0-0 1-2 0-2 2-3 2-8	FT-FTA 1-2 0-2 7-10 0-0 4-6 1-2	Rebound Off Def 1 4 9 1 2 1 0 1 5 1 5 0 4	rot PF 13 3 3 4 1 3 6 3 6 4 4 2	TP 5 2 16 8 42	<u>A TO</u> 1 1 0 1 1 1 3 4 5 4 3 3	Bik St 0 2 1 0 0 2 1 1 1 1 1 1	I Min 2 27 2 21 2 38 1 34 5 40 5 3
#10/10 Kentucky 92 + 19 ## Player 12 Sidney, Jelleah 13 Grap, Pria 14 Grap, Pria 15 Epps, Makayla 10 Growther, Regers, Kyvin 24 Coe, Jaycee 3 Jenning, Alexis	5, 8-3 Total FG-FGA 2-6 1-4 4-9 4-17 18-30 3-14 0-0 0-0 1-2	3-Ptr FG-FGA 0-0 1-2 0-2 2-3 2-8 0-0 0-0 0-1	FT-FTA 1-2 0-2 7-10 0-0 4-6 1-2 0-0 0-0 0-0 0-0	Rebound Off Def 1 4 9 1 2 1 0 1 5 0 0 0 0 0 0 0 0 0 0 0 0 0 0 2	ls Tot PF 13 3 3 4 1 3 6 3 6 4 4 2 0 1 0 1 3 2	TP 5 2 16 8 42 9 0 0 2	A TO 1 1 0 1 1 1 3 4 5 4 3 3 0 0 0 0 1 1	Blk St 0 2 1 0 2 1 1 1 1 1 1 5 0 0 0 0	Min 2 27 2 21 2 38 34 44 5 40 3 3 0 1 0 1 0 14
#10/10 Kentucky 92 e 19- Player Sidney, Jelleah Sidney, Jelleah Sidney, Jelleah Sidney, Jelleah Sidney, Jelleah Sidney, Jelleah Sidney, Jennier Sidney, Jennier Sidney, Jennier Sidney, Jennier Sidney, Alaycee Sidney, Azia	5, 8-3 Total FG-FGA 2-6 1-4 4-9 4-17 18-30 3-14 0-0 0-0	3-Ptr FG-FGA 0-0 1-2 0-2 2-3 2-8 0-0 0-0	FT-FTA 1-2 0-2 7-10 0-0 4-6 1-2 0-0 0-0	Rebound Off Def 1 4 9 1 2 1 0 1 5 0 4 0 0 0 0 2 1 1 4	s <u>ot</u> PF 13 3 3 4 1 3 6 3 6 4 4 2 0 1 3 2 5 4	TP 5 2 16 8 42 9 0	A TO 1 1 1 1 1 1 3 4 5 4 3 3 0 0 0 0 1 1 0 2	Bik St 0 2 1 0 2 1 1 1 1 1 1 5 0 0	Min 2 27 2 21 2 38 34 44 5 40 3 3 0 1 0 1 0 14
#10/10 Kentucky 92 + 19- ## Player 12 Sidney, Jelleah 13 Goss, Bria 14 Harper, Linaka 15 Harper, Linaka 16 Optielli, Jennifer 16 Goodin-Rogers, Kyvin 14 Coe, Jaycee 15 Jenning, Alexis 16 Jehop, Azia Team	5, 8-3 Total FG-FGA 2-6 1-4 4-9 4-17 18-30 3-14 0-0 0-0 1-2 3-5	3-Ptr FG-FGA 0-0 1-2 2-3 2-8 0-0 0-0 0-1 0-0	FT-FTA 1-2 0-2 7-10 0-0 4-6 1-2 0-0 0-0 0-0 0-0 2-3	Rebound Off Def 1 4 9 1 2 1 0 1 5 1 5 0 4 0 0 0 0 2 1 1 4 3 2	s <u>ot PF</u> 13 3 4 1 3 6 3 6 4 4 2 0 1 0 1 0 1 0 1 3 2 5 4 5	TP 5 2 16 8 42 9 0 0 2 8	A TO 1 1 0 1 1 1 3 4 5 4 3 3 0 0 0 0 1 1 0 2 1	Blk St 0 2 1 0 2 1 1 1 1 1 1 1 5 0 0 0 0 0 0 0 0 0 0 1 0	Min 2 27 2 21 2 38 34 44 40 3 0 1 0 1 0 28
#10/10 Kentucky 92 e 19 <u>e</u> Player 12 Sidney, Jelleah 13 Goss, Bria 14 Farer, Linnae 15 Harper, Linnae 15 Goodin-Rogers, Kyvin 14 Coe, Jaycee 15 Jennings, Alexis 16 Bishop, Azla Team Totals	5, 8-3 Total FG-FGA 4-9 4-7 18-30 3-14 0-0 0-0 1-2 3-5 36-87	3-Ptr FG-FGA 0-0 1-2 2-3 2-8 0-0 0-1 0-0 0-1 0-0 5-16	FT-FTA 1-2 0-2 7-10 0-0 4-6 1-2 0-0 0-0 0-0 2-3 15-25	Rebound Off Def 1 4 9 1 2 1 0 1 5 1 5 0 4 0 0 0 0 2 1 1 4 3 2 14 32	ls <u>rot PF</u> 13 3 4 1 3 4 1 3 6 3 6 4 4 2 0 1 3 2 5 4 5 46 27	TP 5 2 16 8 42 9 0 0 2 8 92	A TO 1 1 1 0 1 1 1 3 4 5 4 3 3 0 0 0 0 1 1 0 2 1 14 18	Blk St 0 2 1 0 2 1 1 1 1 1 1 1 5 0 0 0 0 0 0 1 0 5 11	Min 2 27 2 21 2 38 34 44 5 40 3 3 0 1 0 14 2 28 1 250
#10/10 Kentucky 92 • 19 24 Player 12 Stidney Jelleah 13 Goss, Bria 15 Harper, Linnae 15 Epps, Makayla 00 O'Neill, Jennifer 05 Good, In-Rogers, Kyvin 24 Coe, Jaycee 25 Jenning, Alexis 26 Jonning, Alexis 27 Jarning, Alexis 28 Jenning, Alexis 29 Jenning, Alexis 20 Status 20 Status 20 Status 20 Status 20 Status 21 Status 20 Status	5, 8-3 Total FG-FGA 2-6 1-4 4-9 4-17 18-30 3-14 0-0 0-0 1-2 3-5 36-87 dhalf: 7 dhalf: 7	3-Ptr FG-FGA 0-0 0-2 2-3 2-8 0-0 0-1 0-0 0-1 0-0 5-16 -33 21.: -8 12.:	FT-FTA 1-2 0-2 7-10 0-0 4-6 1-2 0-0 0-0 0-0 2-3 15-25 2% 0T: 3% 0T:	Rebound Off Def 1 4 9 1 2 1 0 1 5 1 5 0 4 0 0 0 0 2 1 1 4 3 2 14 32 8-19 42	ls <u>rot</u> PF 13 3 3 4 1 3 6 3 6 4 4 2 0 1 0 1 0 1 3 2 5 4 5 46 27 .1%	TP 5 2 16 8 42 9 0 0 2 8 92 3ame:	A TO 1 1 0 1 1 1 3 4 5 4 3 3 0 0 0 0 1 1 0 2 1 14 18 36-87	Blk St 0 2 1 0 2 1 1 1 1 1 1 5 11 41.4%	Min 2 27 2 21 2 38 34 44 5 40 3 0 1 250 Deadball Rebounds
#10/10 Kentucky 92 • 19 24 Player 12 Stidney Jelleah 13 Goss, Bria 15 Harper, Linnae 15 Epps, Makayla 00 O'Neill, Jennifer 05 Good, In-Rogers, Kyvin 24 Coe, Jaycee 25 Jenning, Alexis 26 Jonning, Alexis 27 Jarning, Alexis 28 Jenning, Alexis 29 Jenning, Alexis 20 Status 20 Status 20 Status 20 Status 20 Status 21 Status 20 Status	5, 8-3 Total FG-FGA 2-6 1-4 4-9 4-17 18-30 3-14 0-0 0-0 1-2 3-5 36-87 md half: 7	3-Ptr FG-FGA 0-0 0-2 2-3 2-8 0-0 0-1 0-0 0-1 0-0 5-16 -33 21.: -8 12.:	FT-FTA 1-2 0-2 7-10 0-0 4-6 1-2 0-0 0-0 0-0 2-3 15-25 2% 0T: 3% 0T:	Rebound Off Def 1 4 9 1 2 1 0 1 5 0 4 0 0 0 0 2 1 1 4 3 2 14 32 8-19 42 1-3 33	ls tot PF 13 3 4 1 3 4 1 3 4 1 3 4 4 2 0 1 3 2 5 4 5 1% (TP 5 16 8 42 9 0 0 2 8 9 2 8 92 3ame: 3ame:	A TO 1 1 0 1 1 1 3 4 5 4 3 3 0 0 0 0 1 1 0 2 1 14 18 36-87	Blk St 0 2 1 0 2 1 1 1 1 1 1 1 5 0 0 0 0 1 0 1 0 5 11 41.4%	I Min 2 27 2 38 34 34 5 40 3 1 0 1 0 14 2 28 1 250 Deadball Deadball
#10/10 Kentucky 92 • 19 ** Player 13 Stidney Jelleah 14 Stidney Jelleah 15 Harper, Linnae 15 Harper, Linnae 25 Epps, Makayla 00 O'Neill, Jennifer 00 Goodin-Rogers, Kyvin 24 Coe, Jaycee 35 Jenning, Alexis 15 Jenning, Alexis 15 Team Totals 16 Yes 1st Hair: 3-5 60.0% 2 176 Yes 1st Hair: 3-5 60.0% 2 176 Yes 1st Hair: 3-5 60.0% 2 176 Yes 1st Hair: 3-7 42.9% 20 176 Hair Ster Interline, Any Bonn Officials: Bryae Interline, Any Bonn	5, 8-3 Total FG-FGA 2-6 1-4 4-9 4-17 18-30 3-14 0-0 0-1-2 3-5 36-87 d half: 7 d half: 7 er, Carla F	3-Ptr FG-FGA 0-0 1-2 2-3 2-8 0-0 0-0 0-1 0-0 5-16 -33 21.: -8 12.: 1-16 68.1 outtain	FT-FTA 1-2 0-2 7-10 0-0 4-6 1-2 0-0 0-0 2-3 15-25 3% 07: 3%	Rebound Off Def 1 4 9 1 2 1 0 1 5 0 4 0 0 2 1 1 4 3 2 1 4 3 2 1 4 3 2 14 32 14 32 1-3 33 1-2 50	ls tot PF 13 3 4 1 3 4 1 3 4 1 3 4 1 3 4 4 2 0 1 3 2 5 4 5 1% (TP 5 16 8 42 9 0 0 2 8 9 2 8 92 3ame: 3ame:	A TO 1 1 1 1 3 4 5 4 3 3 0 0 0 0 1 1 0 2 1 14 18 36-87 4 36-87 4 5-16 3	Blk St 0 2 1 0 2 1 1 1 1 1 1 1 5 0 0 0 0 1 0 1 0 5 11 41.4%	Min 2 27 2 21 2 38 34 44 5 40 3 0 1 250 Deadball Rebounds
#10/10 Kentucky 92 + 19 28 Player 12 Sidney, Jelleah 38 Rice, Alyssa 13 Glapper, Tinnae 14 Sidney, Makayla 10 ONkeill, Jennifer 10 GoodnRogers, Kyvin 24 Coe, Jaycee 35 Jenning, Alexis 15 Jenning, Sith Hair: 21-35 60,0% 2367 % 1st Hair: 3-7 17% <tst 3-7<="" hair:="" td=""> 42,0%</tst>	5, 8-3 Total FG-FGA 2-6 1-4 4-9 4-17 18-30 3-14 0-0 0-1-2 3-5 36-87 d half: 7 d half: 7 er, Carla F	3-Ptr FG-FGA 0-0 1-2 2-3 2-8 0-0 0-0 0-1 0-0 5-16 -33 21.: -8 12.: 1-16 68.1 outtain	FT-FTA 1-2 0-2 7-10 0-0 4-6 1-2 0-0 0-0 2-3 15-25 3% 07: 3%	Rebound Off Def 1 4 9 1 2 1 0 1 5 0 4 0 0 2 1 1 4 3 2 1 4 3 2 1 4 3 2 14 32 14 32 1-3 33 1-2 50	ls tot PF 13 3 4 1 3 4 1 3 4 1 3 4 1 3 4 4 2 0 1 3 2 5 4 5 1% (TP 5 16 8 42 9 0 0 2 8 9 2 8 92 3ame: 3ame:	A TO 1 1 1 1 3 4 5 4 3 3 0 0 0 0 1 1 0 2 1 14 18 36-87 4 36-87 4 5-16 3	Blk St 0 2 1 0 2 1 1 1 1 1 1 1 5 0 0 0 0 1 0 1 0 5 11 41.4%	Min 2 27 2 21 2 38 34 44 5 40 3 0 1 250 Deadball Rebounds
#10/10 Kentucky 92 • 19 25 Player 12 Sidney, Jelleah 13 Goss, Bria 13 Goss, Bria 14 Brek, Alyssa 15 Goss, Bria 16 OpNeill, Jennifer 05 Godin, Rogers, Kyvin 26 Godin, Rogers, Kyvin 26 Godin, Rogers, Kyvin 27 Sishop, Azia Team Totals 76 Sist Hait: 3.7 6.0.0% 2.9 76 Sist Hait: 3.7 2.9% 2 97 Sist Hait: 3.7 2.9% 2 97 Sist Hait: 3.7 2.9% 2 97 Sist Hait: 3.7 3.7% 2 97 Sist Hait: 3.7 2.9% 2 97 Sist Hait: 3.7 2.9% 2 97 Sist Hait: 3.7 2.9% 2 97 Sist Hait: 3.7 2.9%	5, 8-3 Total FG-FGA 2-6 1-4 4-9 4-9 18-30 3-14 0-0 0-0 1-2 3-5 36-87 d half: 7 d half: 7 d half: 7 d half: 7 d half: 7 2-6 2-6 1-4 1-4 1-5 1-4 1-5 1-4 1-5 1-4 1-5 1-4 1-5 1-4 1-5 1-4 1-5 1-4 1-5 1-4 1-5 1-4 1-5 1-4 1-5 1-4 1-5 1-4 1-5 1-4 1-5 1-4 1-5 1-4 1-5 1-5 1-5 1-5 1-5 1-5 1-5 1-5	3-Ptr FG-FGA 0-0 1-2 0-2 2-3 2-8 0-0 0-1 0-0 5-16 -33 21: 1-8 12: 1-16 68:1 0-01 0-1 0-0 5-16 -33 21: 1-8 12: 1-16 (8:1) 0-10 0-2 1-2 0-2 1-2 0-2 1-2 0-2 1-2 0-2 1-2 0-2 1-2 0-2 1-2 0-2 1-2 0-2 1-2 0-2 1-2 0-2 1-2 0-2 1-2 0-0 0-0 0-0 0-0 0-2 1-2 1-2 0-0 0-0 0-2 1-2 1-2 1-2 1-2 1-2 1-2 1-2 1	FT-FTA 1-2 0-2 7-10 0-0 4-6 1-2 0-0 0-0 2-3 15-25 2% 0T: 3% 0T: 3% 0T: Kentucky Total	Rebound Off Def 1 4 9 1 2 1 0 1 5 0 0 0 0 0 1 3 2 1-3 3 1-2 50	IS Tot PF 13 3 3 4 1 3 6 3 6 4 4 2 0 1 0 1 3 2 5 4 6 27 .1% (.0% (TP 5 2 16 8 42 9 0 2 8 92 3ame: 3ame: 3ame:	A TO 1 1 1 0 1 1 1 3 4 5 4 5 4 5 4 3 3 0 0 0 0 1 1 0 2 1 14 18 36-87 5-16 3 15-25 0	Bik St 0 2 1 0 0 2 1 1 1 1 1 1 1 5 0 0 0 0 0 0 0 0 1 0 1 1 5 11 5 1	Min 2 277 2 21 2 34 34 44 40 3 1 1 14 28 250 Deastball 250 250 5,1
#10/10 Kentucky 92 • 19 24 Player 12 Stidney, Jelleah 13 Goss, Bria 15 Harper, Linnae 15 Harper, Linnae 16 Harper, Linnae 17 Stokayla 00 O'Neill, Jennifer 05 Goodin-Rogers, Kyvin 24 Coo, Jaycee 35 Jannings, Alexis 17 Totals 17 Stath 13: 35: 60.0% / 26% Stath 141: 21: 35: 60.0% / 21% Stath 141: 37: 42.9% / 21% Missaper Hartman, Any Bon Technia Toula: #13/15 Missisaper 1 31 Stol 5100 Store 51	5, 8-3 Total FG-FGA 2-6 1-4 4-9 4-17 18-30 3-14 0-0 0-0 1-2 3-5 36-87 d haff: 7 d haff: 7 d haff: 1 er, Carla F. state-TEAM 2and 0 38 9 98 9	3-Ptr FG-FGA 0-0 1-2 0-2 2-3 2-8 0-0 0-0 0-1 0-0 0-1 0-0 5-16 -33 21: 1-8 12: 1-6 68:1 0-0 0-1 0-0 7 7	FT-FTA 1-2 0-2 7-10 0-0 4-6 1-2 0-0 0-0 0-0 0-0 2-3 15-25 3% 0T: 5% 0T:	Rebound Off Def 1 4 9 9 1 2 1 0 1 5 1 5 0 4 0 0 0 0 0 0 2 1 1 4 3 2 14 3 2 8-19 42 1-3 33 1-2 50 -None.	IS Tot PF 13 3 4 1 3 4 1 3 6 3 6 4 4 2 0 1 3 2 5 4 6 27 .1% (.3% (.0% (TP 5 2 16 8 42 9 0 0 2 8 92 3ame: 3ame: 3ame: 3ame:	A TO 1 1 1 0 1 1 1 3 4 5 4 5 4 5 4 3 3 0 0 0 0 0 1 1 1 0 2 1 14 18 36-87 5-16 2nd chance 15-25 0	Blk St 0 2 1 0 2 1 1 1 1 1 1 1 5 0 0 0 0 0 0 1 0 1 0 1 0 1 0 1 0 5 11 41.4% 31.3% 50.0%	Min 2 27 2 21 38 34 34 44 40 3 1 28 250 Destibuli Resbounds 5,1
#10/10 Kentucky 92 • 19 25 Player 12 Sidney, Jelleah 13 Goss, Bria 13 Goss, Bria 14 Brek, Alyssa 15 Goss, Bria 16 OpNeill, Jennifer 05 Godin, Rogers, Kyvin 26 Godin, Rogers, Kyvin 26 Godin, Rogers, Kyvin 27 Sishop, Azia Team Totals 76 Sist Hait: 3.7 6.0.0% 2.9 76 Sist Hait: 3.7 2.9% 2 97 Sist Hait: 3.7 2.9% 2 97 Sist Hait: 3.7 2.9% 2 97 Sist Hait: 3.7 3.7% 2 97 Sist Hait: 3.7 2.9% 2 97 Sist Hait: 3.7 2.9% 2 97 Sist Hait: 3.7 2.9% 2 97 Sist Hait: 3.7 2.9%	5, 8-3 Total FG-FGA 2-6 1-4 4-9 4-9 18-30 3-14 0-0 0-0 1-2 3-5 36-87 d half: 7 d half: 7 d half: 7 d half: 7 d half: 7 2-6 2-6 1-4 1-4 1-5 1-4 1-5 1-4 1-5 1-4 1-5 1-4 1-5 1-4 1-5 1-4 1-5 1-4 1-5 1-4 1-5 1-4 1-5 1-4 1-5 1-4 1-5 1-4 1-5 1-4 1-5 1-4 1-5 1-4 1-5 1-5 1-5 1-5 1-5 1-5 1-5 1-5	3-Ptr FG-FGA 0-0 1-2 0-2 2-3 2-8 0-0 0-0 0-1 0-0 0-1 0-0 5-16 -33 21: 1-8 12: 1-6 68:1 0-0 0-1 0-0 7 7	FT-FTA 1-2 0-2 7-10 0-0 4-6 1-2 0-0 0-0 2-3 15-25 2% 0T: 3% 0T: 3% 0T: Kentucky Total	Rebound Off Def 1 4 9 7 1 2 1 0 1 5 1 5 1 5 0 4 0 0 2 1 1 4 32 1 4 32 1 4 32 1 4 32 -None. Points	is is is is is is is is is is	TP 5 2 16 8 42 9 0 0 2 8 9 9 2 8 8 9 2 8 8 9 2 8 3 3 8 3 8 3 8 9 2 1 1 1 1 8 1 9 2 1 6 1 8 1 8 1 8 1 8 1 9 1 9 2 1 9 1 9 1 9 1 9 1 9 1 1 8 1 8 1 8 1 8 1	A TO 1 1 1 0 1 1 1 1 3 4 5 4 3 3 0 0 0 0 1 1 0 2 1 14 18 36-87 5-16 15-25 Chance Chance	Blk St 0 2 1 0 2 1 1 1 1 1 5 0 0 0 0 1 0 0 0 0 0 1 0 1 0 1 0 1 0 1 0	Min 2 27 2 21 38 34 40 3 1 1 2 250 Desdball Rebounds 5,1 Bench

Notables: On the last possession of the game, Epps drove the lane but missed. The ball was batted around, then Sidney saved the ball inbounds. Epps wound up with the ball and netted her career-high 42nd point of the game with a layup with 00.4 remaining.

#10/10 KENTUCKY 80, #21/20 GEORGIA 72

#6/6 TENNESSEE 72, #10/10 KENTUCKY 58

FEB. 16, 2015 • KNOXVILLE, TENN. (THOMPSON-BOLING ARENA)

02 Kentucky 58 • 19-6, 8-	4 SE													
## Player		Total	3-Ptr FG-FGA			ound Def		PF	тр	А	то	DIF	StI	Min
12 Sidney, Jelleah	f	0-3	0-0	0-0	1	2	3	2	0	2	1	1	0	21
5 Rice, Alyssa	c	0-3	0-0	0-0	1	2	3	4	ŏ	ő	i	1	ŏ	11
3 Goss, Bria	q	4-8	2-4	0-0	1	2	3	2	10	1	ò	ò	õ	32
5 Harper, Linnae	q	4-13	0-1	2-2	1	5	6	ĩ	10	i	3	ŏ	ŏ	31
5 Epps, Makayla	a	6-14	1-1	0-0	1	3	4	1	13	1	2	õ	3	33
O'Neill, Jennifer		4-12	1-5	3-4	Ó	3	3	1	12	ò	1	1	1	28
5 Goodin-Rogers, Kyvin		0-2	0-1	0-0	ō	1	1	1	o	õ	ò	ò	ò	4
5 Jennings, Alexis		1-5	0-1	3-4	1	4	5	4	5	0	2	1	1	26
 Bishop, Azia 		4-5	0-0	0-0	2	1	3	5	8	1	1	1	2	14
Team					4	1	5							
Totals		23-65	4-13	8-10	12	24	36	21	58	6	11	5	7	200
FT % 1st Half: 7-8 87.59		i half: 1	-2 50.0			4-13 3-10	80	.8% .0%					R	2
		SEC			ne: I	8-10								2
ennessee 72 • 22-3, 1		SEC Total	3-Ptr		ne: I		ds .		тр	А	то	Blk	Sti	2 Min
ennessee 72 • 22-3, 1 # Player		SEC Total	3-Ptr	0% Gar	ne: I	3-10	ds .	.0%	<u>тр</u>	<u>A</u>	<u>то</u> 3	Blk 0		-
ennessee 72 • 22-3, 1 # Player 1 Burdick, Clerra	2-0	SEC Total FG-FGA	3-Ptr FG-FGA	FT-FTA	Reb	B-10 bound	is Tot	.0% PF					Stl	Min
Player Burdick, Cierra Graves, Bashaara	1 2-0	SEC Total FG-FGA 5-16	3-Ptr FG-FGA 0-0	FT-FTA	Ret	B-10 Dound Def	is Tot 9	.0% PF 2	14	1	3	0	Stl 0	Min 34
Pennessee 72 • 22-3, 1 Player Burdick, Cierra Graves, Bashaara Harrison, Isabelle Reynolds, Jordan	1 2-0	SEC Total FG-FGA 5-16 3-8	3-Ptr FG-FGA 0-0 0-0	0% Gar FT-FTA 4-4 5-7	Reb Off 3 2	B-10 Def 6 7 5 0	is Tot 9 9	.0% PF 2 0	14 11	1 4 0 1	3 4 3 0	0 1	Stl 0 0 1	Min 34 34 15 2
Player Player Burdick, Clerra Graves, Bashaara Harrison, Isabelle Reynolds, Jordan	1 2-0	SEC Total FG-FGA 5-16 3-8 3-4	3-Ptr FG-FGA 0-0 0-0 0-0	6 Gar FT-FTA 4-4 5-7 0-0	Ret Off 3 2 0 0	B-10 Def 6 7 5 0 4	ds Fot 9 9 7 0 4	PF 2 0 1 0 1	14 11 6 2 11	1 4 0 1 3	3 4 3 0 2	0 1 1 0 0	Stl 0 0 1 2	Min 34 34 15 2 37
Player Player I Burdick, Cierra Craves, Bashaara Harrison, Isabelle Reynolds, Jordan Carter, Andraya Moore, Nia	f f g	SEC Total FG-FGA 5-16 3-8 3-4 1-1 4-11 0-0	3-Ptr FG-FGA 0-0 0-0 0-0 0-0 1-4 0-0	FT-FTA 4-4 5-7 0-0 0-0 2-3 0-0	Ret Off 3 2 2 0 0 1	5-10 00und 00und 00und 6 7 5 0 4 0	ds Tot 9 7 0 4 1	PF 2 0 1 0 1 1 1	14 11 6 2 11 0	1 4 0 1 3 0	3 4 3 0 2 1	0 1 1 0 0	Stl 0 0 1 2 0	Min 34 34 15 2 37 5
Player Player Burdick, Cierra Graves, Bashaara Harrison, Isabelle Reynolds, Jordan Carter, Andraya Moore, Nia Mosre, Nia Mosre, Ald	f f g	SEC Total FG-FGA 5-16 3-8 3-4 1-1 4-11 0-0 6-16	3-Ptr FG-FGA 0-0 0-0 0-0 0-0 1-4 0-0 2-6	FT-FTA 4-4 5-7 0-0 2-3 0-0 3-3	Ret Off 3 2 2 0 0 1 1	5-10 00und 00und 0 7 5 0 4 0 4 0 4	ds Tot 9 7 0 4 1 5	PF 2 0 1 0 1 1 0	14 11 6 2 11 0 17	1 4 0 1 3 0 4	3 4 3 0 2 1 0	0 1 1 0 0 0	Stl 0 0 1 2 0 1	Min 34 34 15 2 37 5 36
Player Player Burdick, Cierra Graves, Bashaara Harrison, Isabelle Reynolds, Jordan Carter, Andraya Moore, Nia Moore, Nia Naoed, Jaime	f f g	SEC Total FG-FGA 5-16 3-8 3-4 1-1 4-11 0-0 6-16 4-5	3-Ptr FG-FGA 0-0 0-0 0-0 1-4 0-0 2-6 0-0	FT-FTA 4-4 5-7 0-0 2-3 0-0 3-3 2-4	Ret Off 3 2 2 0 0 1 1 3	5 0 0 0 0 4 0 4 1	ds Tot 9 7 0 4 1 5 4	PF 2 0 1 0 1 1 0 3	14 11 6 2 11 0 17 10	1 4 0 1 3 0 4 0	3 4 3 0 2 1 0 0	0 1 1 0 0 0 2	Stl 0 0 1 2 0 1 1	Min 34 34 15 2 37 5 36 28
Player Burdick, Cierra Burdick, Cierra Graves, Bashaara Harrison, Isabelle Reynolds, Jordan Carter, Andraya Moore, Nia Moore, Nia Massengale, Aritel Nared, Jaime Middleton, Alexa	f f g	SEC Total FG-FGA 5-16 3-8 3-4 1-1 4-11 0-0 6-16	3-Ptr FG-FGA 0-0 0-0 0-0 0-0 1-4 0-0 2-6	FT-FTA 4-4 5-7 0-0 2-3 0-0 3-3	Ret Off 3 2 2 0 0 1 1 3 1	B-10 Def 6 7 5 0 4 0 4 0 4 1 0	ds Fot 9 9 7 0 4 1 5 4 1	PF 2 0 1 0 1 1 0	14 11 6 2 11 0 17	1 4 0 1 3 0 4	3 4 3 0 2 1 0	0 1 1 0 0 0	Stl 0 0 1 2 0 1	Min 34 34 15 2 37 5 36
Player Player Burdick, Cierra Graves, Bashaara Harrison, Isabelle Reynolds, Jordan Carter, Andraya Moore, Nia Moore, Nia Naoed, Jaime	f f g	SEC Total FG-FGA 5-16 3-8 3-4 1-1 4-11 0-0 6-16 4-5	3-Ptr FG-FGA 0-0 0-0 0-0 1-4 0-0 2-6 0-0	FT-FTA 4-4 5-7 0-0 2-3 0-0 3-3 2-4	Ret Off 3 2 2 0 0 1 1 3	B-10 Def 6 7 5 0 4 0 4 1 0 3	ds Tot 9 7 0 4 1 5 4	PF 2 0 1 0 1 1 0 3	14 11 6 2 11 0 17 10	1 4 0 1 3 0 4 0	3 4 3 0 2 1 0 0	0 1 1 0 0 0 2	Stl 0 0 1 2 0 1 1	Min 34 34 15 2 37 5 36 28 9
Player 1 Burdlck, Cierra 2 Graves, Bashaara 0 Harrison, Isabelle Reynolds, Jordan Reynolds, Jordan 0 Harrison, Isabelle Reynolds, Jordan Samale, Ariel 1 Mared, Jaime 3 Middleton, Alexa Totals F6% is tHair. F6% is thair. 0.4.20 37.91 F7% is thair. 0.4.20 37.91	6 2ni 6 2ni 6 2ni 6 2ni	SEC Total FG-FGA 5-16 3-8 3-4 1-1 4-11 0-0 6-16 4-5 0-1 26-62 5 half: 15 5 half: 15 5 half: 15 5 half: 26 5 half: 15 5 half: 3 5 half: 4 5 half: 15 5 half: 4 5 half: 15 5 half: 4 5 half:	3-Ptr FG-FGA 0-0 0-0 0-0 1-4 0-0 2-6 0-0 2-6 0-0 3-10 3-10 3-10 ance	FT-FTA 4-4 5-7 0-0 2-3 0-0 3-3 2-4 1-2 17-23 5% Gar	Reb Off 3 2 2 0 0 1 1 3 1 3 16 ne: 2	B-10 Def 6 7 5 0 4 0 4 0 4 1 0 30 6-62 3-10	ds Tot 9 9 7 0 4 1 5 4 1 6 446 41 30	PF 2 0 1 0 1 1 0 3 2 10 .0%	14 11 6 2 11 0 17 10 1	1 4 0 1 3 0 4 0	3 4 3 0 2 1 0 1	0 1 0 0 0 2 0	Stl 0 0 1 2 0 1 1 0 5	Min 34 34 15 2 37 5 36 28 9
Player 1 Burdlick, Cierra 2 Graves, Bashaara 0 Harrison, Isabella 4 Carter, Andraya 4 Carter, Andraya 4 Carter, Andraya 5 Massengale, Ariel 1 Nared, Jaime 3 Moore, Nia 5 Massengale, Ariel 1 Nared, Jaime 3 Middleton, Alexa Tetam Totals 76% 1st Hait: 10-4 0.9 71% Ficials: Tina Napier, Cameron orchnical fouls: Kentucky-None tendance: 10013	f f c 9 9 9 6 2nu 6 2nu 6 2nu 6 2nu 1nouy	SEC Total FG-FGA 5-16 3-4 1-1 4-11 0-0 6-16 4-5 0-1 26-62 2 half: 15 5 half: 3 5 half: 8 e, Bill Lars essee-Nor	3-Ptr FG-FGA 0-0 0-0 0-0 1-4 0-0 2-6 0-0 0-0 3-10 3-10 s-33 45.5 50.0 10 80.0 ance ne.	FT-FTA 4-4 5-7 0-0 2-3 0-0 3-3 2-4 1-2 17-23 5% Gar	Ret Off 3 2 2 0 0 1 1 3 1 3 1 3 1 6 ne: 2 ne: 2	B-10 Def 6 7 5 0 4 0 4 0 4 1 0 30 6-62 3-10	ds Tot 9 9 7 0 4 1 5 4 1 6 446 41 30	PF 2 0 1 0 1 1 0 3 2 10 .9% .9%	14 11 6 2 11 17 10 1 72	1 4 0 1 3 0 4 0 0	3 4 3 0 2 1 0 0 1 1	0 1 1 0 0 0 0 2 0 4	Stil 0 0 1 2 0 1 1 0 5	Min 34 34 15 2 37 5 36 28 9 200 200 Deadbal
Pennessee 72 • 22-3, 1 Player 1 Burdick, Cierra 2 Graves, Bashaara Harrison, Isabelle Reynolds, Jordan Reynolds, Jordan 1 Moore, Nia 1 Moore, Nia 1 Massengale, Ariel 1 Nared, Jaime 3 Middleton, Alexa Team Totals FG % 1st Hair. 10-40.009	6 2ni 6 2ni 6 2ni 6 2ni	SEC Total FG-FGA 5-16 3-8 3-4 1-1 4-11 0-0 6-16 4-5 0-1 26-62 5 half: 15 9 half: 3 1 half: 8 e, Bill Larressee-Nor	3-Ptr FG-FGA 0-0 0-0 0-0 1-4 0-0 2-6 0-0 2-6 0-0 3-10 3-10 3-10 ance	FT-FTA 4-4 5-7 0-0 2-3 0-0 3-3 2-4 1-2 17-23 5% Gar	Ret Off 3 2 2 0 0 1 1 3 1 3 1 3 1 6 ne: 2 ne: 2	B-10 Def 6 7 5 0 4 0 4 0 4 1 0 30 6-62 3-10	ds Tot 9 9 7 0 4 1 5 4 1 6 446 41 300 73	PF 2 0 1 0 1 1 0 3 2 10 .0%	14 11 6 2 11 0 17 10 1	1 4 0 1 3 0 4 0 0	3 4 3 0 2 1 0 1	0 1 1 0 0 0 2 0 4	Stil 0 0 1 2 0 1 1 0 5	Min 34 34 15 2 37 5 36 28 9 200 200 Decadball

Notables: UK dropped its third straight game to the Lady Vols ... Despite pulling within four with eight minutes to play, UK was outscored 16-6 down the stretch ... Kentucky had only 11 turnovers, tying a season low achieved on two previous occasions.

Official	Basketbal K	Box Scor				nal St	atistic	s				C	C
2/23	/15 6:02 p.					Colise	eum)					2	
Kentucky 59 • 19-8, 8-6 SE													
	Total	3-Ptr			oun								
## Player		FG-FGA			Def		PF	TP	A		Blk	Stl	Min
50 Bishop, Azia f 00 O'Neill, Jennifer a	3-7	0-0	1-3 4-5	4	2	6	3 5	7 13	0	3	4	0	24 36
13 Goss, Bria g	3-9	0-2	2-2	4	5	2	2	8	0	1	ö	1	30
15 Harper, Linnae g	6-18	2-4	2-4	3	7	10	2	16	ŏ	2	ŏ	2	38
25 Epps, Makayla g	0-5	0-3	1-2	1	2	3	1	1	5	3	õ	1	28
os Goodin-Rogers, Kyvin	0-1	0-1	0-0	0	0	0	0	0	0	0	0	0	5
12 Sidney, Jelleah	1-4	1-2	0-0	1	0	1	0	3	0	1	0	0	3
24 Coe, Jaycee	0-1	0-1	0-0	0	1	1	1	0	0	0	0	0	6 24
35 Jennings, Alexis 45 Rice, Alyssa	3-6	2-3	2-5		6	8	4	10	0	0	0	0	24
Team	0-1	0-0	1-2	2	4	6			0	0	0	0	0
Totals	20-62	6-19	13-23	17									
3FG % 1st Half: 4-12 33.3% 2n		-29 31.0 -7 28.6 -19 52.6	5% Gar	ne: 2 ne: 6 ne: 1	5-19	31.	19 3% 6% 5%	59	9	15	5	D	200 eadba sbound
3FG % 1st Half: 4-12 33.3% 2n FT % 1st Half: 3-4 75.0% 2n	d half: 2 d half: 10	-7 28.6 -19 52.6	5% Gar	ne: 2 ne: 6 ne: 1	:0-62 6-19 3-23	32 31 56	3% 6%	59	9	15	5	D	eadba
3FG % 1st Half: 4-12 33.3% 2n FT % 1st Half: 3-4 75.0% 2n Ole Miss 67 • 16-11, 6-8 SI	d half: 2 d half: 10 EC Total	-7 28.6 -19 52.6 3-Ptr	5% Gar 5% Gar	ne: 2 ne: 6 ne: 1 Reb	0-62 6-19 3-23	32 31 56	3% 6% 5%		-			Di Re	eadba sboun 1
3FG % 1st Half: 4-12 33.3% 2n FT % 1st Half: 3-4 75.0% 2n Ole Miss 67 • 16-11, 6-8 SI ## Player	d half: 2 d half: 10 EC Total FG-FGA	-7 28.6 -19 52.6 3-Ptr FG-FGA	6% Gar 6% Gar	ne: 2 ne: 6 ne: 1 Reb	0-62 6-19 3-23 ooun Def	32 31 56 ds Tot	3% 6% 5% PF	ТР	A	то	Blk	D Re Stl	eadba sboun 1 Min
3FG % 1st Half: 4-12 33.3% 2n FT % 1st Half: 3-4 75.0% 2n Ole Miss 67 • 16-11, 6-8 SI ## Player 22 Mccray,Danielle f	d half: 2 d half: 10 EC Total FG-FGA 6-14	-7 28.6 -19 52.6 3-Ptr FG-FGA 0-0	6% Gar 6% Gar FT-FTA 1-6	ne: 2 ne: 6 ne: 1 Reb Off	0-62 5-19 3-23 xoun <u>Def</u>	32 31 56 ds <u>Tot</u>	.3% .6% .5% PF 2	<u>тр</u> 13	<u>A</u>	<u>TO</u>	Blk 4	D Re Stl	eadba sboun 1 <u>Min</u> 31
3FG % 1st Hair: 4-12 33.3% 2n FT % 1st Hair: 3-4 75.0% 2n Ole Miss 67 • 16-11, 6-8 Si ## Player 22 Mccray, Danielle f 32 Faleru, Tla f	d half: 2 d half: 10 FG-FGA 6-14 6-14	-7 28.6 -19 52.6 3-Ptr FG-FGA 0-0 0-0	6% Gar 6% Gar FT-FTA 1-6 4-4	ne: 2 ne: 6 ne: 1 Reb Off 3 2	0-62 5-19 3-23 00un Def 12 6	32 31 56 ds <u>Tot</u> 15 8	3% 6% 5% PF 2 5	TP 13 16	A 1 1	TO 1 2	Blk 4 0	D Re Stl 2 0	Min 31
3FG % 1st Hair: 4-12 33.3% 2n FT % 1st Hair: 3-4 75.0% 2n Ole Miss 67 • 16-11, 6-8 Si 3-4 75.0% # Player 2 Mccray, Danielle f 22 Mccray, Danielle f g 3-426/2, A'Queen 30 Hayes, A'Queen g Hayes, A'Queen g	d half: 2 d half: 10 EC Total FG-FGA 6-14	-7 28.6 -19 52.6 3-Ptr FG-FGA 0-0	6% Gar 6% Gar FT-FTA 1-6	ne: 2 ne: 6 ne: 1 Reb Off	0-62 5-19 3-23 xoun <u>Def</u>	32 31 56 ds <u>Tot</u>	.3% .6% .5% PF 2	<u>тр</u> 13	<u>A</u>	<u>TO</u>	Blk 4	D Re Stl	eadba sboun 1 <u>Min</u> 31
3FG % 1st Hair: 3-12 33.3% zn FT % 1st Hair: 3-4 75.0% zn Ole Miss 67 • 16-11, 6-8 Sl ## Player 22 Mccray, Danielle 23 Faleru, Tia 5 Faleru, Tia 63 Slsk, Erika	d half: 2 d half: 10 FG-FGA 6-14 6-14 1-6	-7 28.6 -19 52.6 <u>FG-FGA</u> 0-0 0-0 1-1	5% Gar 5% Gar FT-FTA 1-6 4-4 1-2	ne: 2 ne: 7 ne: 1 Reb Off 3 2 1 1 1	20-62 5-19 3-23 00un <u>Def</u> 12 6 3 2 3	32 31 56 ds Tot 15 8 4 3 4	.3% .6% .5% PF 2 5 3 5 1	TP 13 16 4	A 1 1 4	TO 1 2 5	Blk 4 0 0 0	Di Re Stil 2 0 2 2 1	Min 31 34 24 29 38
3FG % Ist Hulf: 4-12, 33.3% and 33.3\% and 33.3	d half: 2 d half: 10 EC Total 6-14 6-14 1-6 3-9 5-9 0-0	-7 28.6 -19 52.6 <u>FG-FGA</u> 0-0 0-0 1-1 0-1 5-9 0-0	Gar 6% Gar FT-FTA 1-6 4-4 1-2 4-5 0-0 0-0	ne: 2 ne: 6 ne: 1 Reb 0ff 3 2 1 1 1 1 0	0-62 5-19 3-23 00un Def 12 6 3 2 3 0	32 31 56 ds <u>Tot</u> 15 8 4 3 4 0	3% 6% 5% PF 2 5 3 5 1 0	TP 13 16 4 10 15 0	A 1 4 8 1 0	TO 1 2 5 0 0 0	Blk 4 0 0 0 0	Di Re Stl 2 0 2 2 1 0	Min 31 34 24 38 29 38
3FG % 151 Half: 4-12 3.33% and FT % 151 Half: 3-4 75.00% and Ole Miss 67 • 16-11, 6-8 SI 3-4 75.00% and ####################################	d half: 2 d half: 10 EC FG-FGA 6-14 6-14 1-6 3-9 5-9 0-0 2-7	-7 28.6 -19 52.6 <u>FG-FGA</u> 0-0 0-0 1-1 0-1 5-9 0-0 1-5	Gar 6% Gar FT-FTA 1-6 4-4 1-2 4-5 0-0 0-0 2-2	ne: 2 ne: 6 ne: 1 Reb 0ff 3 2 1 1 1 0 2	0-62 5-19 3-23 00un Def 12 6 3 2 3 0 3	32 31 56 ds <u>Tot</u> 15 8 4 3 4 0 5	3% 6% 5% PF 2 5 3 5 1 0 3	TP 13 16 4 10 15 0 7	A 1 4 8 1 0 0	TO 1 2 5 0 0 0	Blk 4 0 0 0 0 0	Di Re Stil 2 0 2 2 1 0 0	Min 31 34 29 38 2 14
3FG % 1st Hulf: 4-12; 33.3% and 33.3\% and 33.3	d half: 2 d half: 10 EC Total FG-FGA 6-14 6-14 1-6 3-9 5-9 0-0 2-7 0-2	28.6 -19 52.6 3-Ptr FG-FGA 0-0 0-0 1-1 0-1 5-9 0-0 1-5 0-2	Gar Gar FT-FTA 1-6 4-4 1-2 4-5 0-0 0-0 2-2 2-3	ne: 2 ne: 6 ne: 1 Reb 0ff 3 2 1 1 1 1 0 2 0	0-62 5-19 3-23 00un Def 12 6 3 2 3 0 3 0 3 0	32 31 56 ds Tot 15 8 4 3 4 0 5 0	.3% .6% .5% PF 2 5 3 5 1 0 3 1	TP 13 16 4 10 15 0 7 2	A 1 4 8 1 0 0	TO 1 2 5 0 0 1 2	Blk 4 0 0 0 0 0 0	Stl 2 0 2 1 0 0 1	Min 31 34 29 38 2 14 20
3FG % 1st Hulf: 4-12 3.3% Z FT % 1st Hulf: 3-4 75.0% Zn Ole Miss 67 • 16-11, 6-8 SI 8 zz Payor 2 Jone Angel Salary 2 Andray za Harya r 1 za Harya r 1 za Hayes Nuceron 1 za Hayes Sestern 5 za Hayes Sasph, Shequila 1 za Hayes Sasplex, Shandricka 2 za Sesson, Shandricka 2 2	d half: 2 d half: 10 EC FG-FGA 6-14 6-14 1-6 3-9 5-9 0-0 2-7	-7 28.6 -19 52.6 <u>FG-FGA</u> 0-0 0-0 1-1 0-1 5-9 0-0 1-5	Gar 6% Gar FT-FTA 1-6 4-4 1-2 4-5 0-0 0-0 2-2	ne: 2 ne: 6 ne: 1 Reb 0ff 3 2 1 1 1 1 0 2 0 0 0	0-62 5-19 3-23 00un Def 12 6 3 2 3 0 3 0 3 0 0	32 31 56 ds Tot 15 8 4 3 4 0 5 0 0	3% 6% 5% PF 2 5 3 5 1 0 3	TP 13 16 4 10 15 0 7	A 1 4 8 1 0 0	TO 1 2 5 0 0 1 2 1	Blk 4 0 0 0 0 0	Di Re Stil 2 0 2 2 1 0 0	Min 31 34 29 38 2 14
3FG % 131 Hulf: 4-12, 33.3% and 33.3\% and 33.3	d half: 2 d half: 10 EC Total FG-FGA 6-14 6-14 1-6 3-9 5-9 0-0 2-7 0-2	28.6 -19 52.6 3-Ptr FG-FGA 0-0 0-0 1-1 0-1 5-9 0-0 1-5 0-2	Gar Gar FT-FTA 1-6 4-4 1-2 4-5 0-0 0-0 2-2 2-3	ne: 2 ne: 6 ne: 1 Reb 0 ff 3 2 1 1 1 1 0 2 0 5	0-62 5-19 3-23 00un <u>Def</u> 12 6 3 2 3 0 3 0 3 0	32 31 56 ds Tot 15 8 4 3 4 0 5 0	.3% .6% .5% PF 2 5 3 5 1 0 3 1	TP 13 16 4 10 15 0 7 2	A 1 4 8 1 0 0	TO 1 2 5 0 0 1 2	Blk 4 0 0 0 0 0 0	Stl 2 2 2 1 0 0 1 0	Min 31 34 24 29 38 2 14 20 8
3FG % 131 Half: 4-12 3.33% 21 T% 151 Half: 3-4 75.0% 27 Ole Miss 67 • 16-11, 6-8 SI 3-4 75.0% 27 Ole Miss 67 • 16-11, 6-8 SI 3-4 75.0% 27 2 Mccray, Danielle 7 151 Half: 7 151 Half: 2 Mccray, Danielle 7 154 Kalf, Cracle 9 9 15 Fritzzell, Gracle 9 15 Briggs, Kelsky 20 Singletary, Shandricka 9 2 Team Toatis Toatis Toatis 7 131 Half: 24.00% 2 71 % 151 Half: 7.8 3.11 Half: 7.8 3.75% 20 71 % 151 Half: 7.8 3.11 Half: 7.8 3.75% 20	d haff: 2 d haff: 10 FG-FGA 6-14 6-14 1-6 3-9 5-9 0-0 2-7 0-2 0-1 23-62 d haff: 14 d haff: 7 y Roberts,	-7 28.6 -19 52.6 3-Ptr FG-FGA 0-0 0-0 1-1 5-9 0-0 1-5 0-2 0-1 7-19 -31 45.2 -9 33.3 -14 50.0 U2: Brian	5% Gar 5% Gar 1-6 4-4 1-2 4-5 0-0 0-0 2-2 2-3 0-0 14-22 2% Gar 3% Gar 3% Gar	ne: 2 ne: 6 ne: 1 Reb 0 ff 3 2 1 1 1 1 0 2 0 5	0-62 5-19 3-23 0000 Def 12 6 3 2 3 0 5 34 3-62 7-19	32. 31. 56 ds Tot 15 8 4 3 4 0 5 0 0 10 49 37. 36. 37. 36. 37. 37. 36. 37. 37. 37. 37. 37. 37. 37. 37	3% 6% 5% 2 5 3 5 1 0 3 1 1 21 1% 8%	TP 13 16 4 10 15 0 7 2 0	A 1 4 8 1 0 0 0 0	TO 1 2 5 0 0 1 2 1 1	Blk 4 0 0 0 0 0 0 0 0 0 0	Dia Ref Ref 2 2 2 2 1 0 0 1 0 8	Min 31 34 24 29 38 2 14 20 8 200
3FG % 1st Half: 4-12 3.3% Z FT % 1st Half: 3-4 75.0% Z Ole Miss 67 • 16-11, 6-8 SI ## Player 20 Carcay, Danielle r 21 Grady, Danielle r 22 Sick Erika g 33 Sick Erika g 34 Sick Erika g 35 Singletary, Amber g 36 Singletary, Amber g 36 Singletary, Amber g 36 Singletary, Amber g 36 Singletary, Amber g 37 G % 1st Half: 9-31 37 G % 1st Half: 9-33 37 G % 1st Half: 9-33 37 G % 1st Half: 9-34 37 G % 1st Half: 7-38 37 G % 1st Half: 7-30 37 G % 1st Half: 7-18 37 G % 1st Half: 7-18 37 G % 1st Half: 7-18 37 G % 1st Half: 7-10 37 G % 1st Half: 7-18 37 G % 1st Half: 7-18 37 G % 1st Half: 7-18 37 G %	d haff: 2 d haff: 10 FG-FGA 6-14 6-14 1-6 3-9 5-9 0-0 2-7 0-2 0-1 23-62 d haff: 14 d haff: 7 y Roberts,	-7 28.6 -19 52.6 3-Ptr FG-FGA 0-0 0-0 1-1 5-9 0-0 1-5 0-2 0-1 7-19 -31 45.2 -9 33.3 -14 50.0 U2: Brian	5% Gar 5% Gar 1-6 4-4 1-2 4-5 0-0 0-0 2-2 2-3 0-0 14-22 2% Gar 3% Gar 3% Gar	ne: 2 ne: (ne: 1 Reb 0ff 3 2 1 1 1 0 2 0 0 0 5 15 ne: 2 ne: 2	0-62 5-19 3-23 0000 Def 12 6 3 2 3 0 5 34 3-62 7-19	32. 31. 56 ds Tot 15 8 4 3 4 0 5 0 0 10 49 37. 36. 37. 36. 37. 37. 36. 37. 37. 37. 37. 37. 37. 37. 37	3% 6% 5% 2 5 3 5 1 0 3 1 1 21 1% 8%	TP 13 16 4 10 15 0 7 2 0	A 1 4 8 1 0 0 0 0	TO 1 2 5 0 0 1 2 1 1	Blk 4 0 0 0 0 0 0 0 0 0 0	Dia Ref Ref 2 2 2 2 1 0 0 1 0 8	eadba shoun 1 31 34 29 38 2 14 200 8 200 eadba shoun
3FG % 131 Hulf: 4-12, 33.3% zn FT % 131 Hulf: 3-4 75.0% zn DIE Miss 67 • 16-11, 6-8 SI zz Alcoray, Danielle r 22 Mcoray, Danielle r 23 Faleru, Tia r 34 75.0% zn Sisk_Efica 35 Keinkard, Siskeut g 36 Sisk_Efica g 37 Keinkard, Siskeut g 38 Keinkard, Siskeut g 39 Siskeut g 30 Siskeut g 31 Joseph, Shequila g 32 Segion, Shandricka g 36 Sisk_Efita 4.10 36 Sisk_Hulf: 9.31 29.0% zn 36 Sisk_Hulf: 7.8 3.5% zn 376 Sisk_Hulf:	d half: 2 d half: 10 FG-FGA 6-14 6-14 1-6 3-9 0-0 2-7 0-2 0-1 23-62 d half: 12 d half: 12 d half: 3 y Roberts, Miss-None	-7 28.6 -19 52.6 3-Ptr FG-FGA 0-0 0-0 1-1 0-1 5-9 0-0 1-5 0-2 0-1 7-19 1-31 45.2 0-1 U2:Brian	5% Gar 5% Gar 1-6 4-4 1-2 4-5 0-0 0-0 2-2 2-3 0-0 14-22 2% Gar 3% Gar 3% Gar	ne: 2 ne: (ne: 1 Reb 0ff 3 2 1 1 1 0 2 0 0 0 5 15 ne: 2 ne: 2	0-62 5-19 3-23 0000 Def 12 6 3 2 3 0 5 34 3-62 7-19	32. 31. 56 ds Tot 15 8 4 3 4 0 5 0 0 10 49 37. 36. 37. 36. 37. 37. 36. 37. 37. 37. 37. 37. 37. 37. 37	3% 6% 5% 2 5 3 5 1 0 3 1 1 21 1% 8%	TP 13 16 4 10 15 0 7 2 0 67	A 1 1 4 8 1 0 0 0 0 15	TO 1 2 5 0 0 1 2 1 1	Blk 4 0 0 0 0 0 0 0 4	D Re Sti 2 0 2 2 1 0 0 2 2 1 0 0 1 0 0 8 0 8 0 0 2 2 2 1 0 0 0 2 2 2 1 0 0 0 2 2 2 0 0 0 2 2 0 0 0 0	Min 31 34 24 29 38 2 14 200 eadbac sbound
3FG % 131 Half 4-12 3.3% 20 17% 131 Half 3-4 75.0% 2n Ole Miss 67 • 16-11, 6-8 Si 3-4 75.0% 2n 20 Horay 2n Mocray Danielle r 21 Falzyar 1 1 1 22 Falzyar Mocray Danielle r 23 Falzyar 1 1 1 24 Falzyar 1 1 1 1 25 Falzyar 5.0% 2n 1	a haif: 2 d haif: 10 EC Total FG-FGA 6-14 1-6 3-9 5-9 0-0 2-7 0-2 0-1 23-62 d haif: 14 d haif: 2 d haif: 7 y Roberts, Miss-None	-7 28.6 -19 52.6 3-Ptr FG-FGA 0-0 0-0 1-1 5-9 0-0 1-5 0-2 0-1 7-19 -31 45.2 -9 33.3 -14 50.0 U2: Brian	5% Gar 5% Gar 1-6 4-4 1-2 4-5 0-0 0-0 2-2 2-3 0-0 14-22 2% Gar 3% Gar 3% Gar	ne: 2 ne: (ne: 1 Reb 0ff 3 2 1 1 1 0 2 0 0 0 5 15 ne: 2 ne: 2	0-62 5-19 3-23 0000 Def 12 6 3 2 3 0 5 34 3-62 7-19	322 311 56 56 Tot 15 8 4 3 4 0 5 0 0 0 10 49 37. 36. 63	3% 6% 5% 2 5 3 5 1 0 3 1 1 21 1% 8%	TP 13 16 4 10 15 0 7 2 0	A 1 1 4 8 1 0 0 0 0 15	TO 1 2 5 0 0 1 2 1 1	Blk 4 0 0 0 0 0 0 0 0 0 0 0 0 0	D. Re Stl 2 2 2 2 1 0 0 0 1 0 8 D. Re	Min 31 34 24 29 38 2 14 200 eadba

Notables: UK dropped its third-straight game, the first time it has dropped three in a row since the 2011-12 season ... Harper charted her sixth double-double of the season ... Goss grabbed a career-high tying nine rebounds ... Loss snapped a six-game winning streak over Ole Miss.

l		#15	Basketball / 15 Tex 9/15 7:02 p	as A&I	4 vs #1	1/1	0 K	ent	ucky					5	EC
#1	5/15 Texas A&M 81	• 21													
	-		Total	3-Ptr			oun								
8.4	Player			FG-FGA			Def			TP	A	TO		Stl	Min
01 25	Williams,Courtney Ade.Achiri	f	7-19	0-0	2-3	2	7	9 13	3	16 12	1	3	0	0	35 39
35 DO	Hillsman.Khaalia	f	4-5	0-0	2-2	6	ó	13	4	10	0	1	õ	0	39 19
24	lones lordan	9	5-11	0-0	2-9	1	2	3	4	12	8	4	1	1	37
33	Walker,Courtney	9	6-17	0-0	7-7	ò	3	3	1	19	1	2	ò	1	38
11	Knox,Curtyce	5	0-0	0-0	0-0	0	0	0	2	0	0	2	0	0	6
12	Terry, Jada		3-4	0-0	2-3	1	3	4	5	8	0	2	2	1	11
13	Jennings,Chelsea		0-1	0-0	0-0	0	1	1	0	0	0	0	0	0	4
15	Scott,Tori		0-0	0-0	0-0	0	0	0	0	0	0	0	0	0	1
23 32	Mitchell, Rachel Scott-Williams, T		0-0 2-2	0-0	0-0	1	2	3		0	0	o	1	1	7
32	Team		2-2	0-0	0-0	4	2	6	· ·	- "	0	1	0	'	
	Totals		32-72	0-0	17-21	21	28	49	23	81	10	16	6	4	200
3FG	% 1st Half: 19-37 51.49 % 1st Half: 0-0 0.09 % 1st Half: 0-1 0.09	6 2nd	d half: 13 d half: 0 d half: 17	-0 0.0	0% Gan		2-72 0-0 7-21	C	1.4% 0.0%	0.1	10	10	0		Deadball Bebounds 3
3FG FT	% 1st Half: 0-0 0.09	6 2nd 6 2nd	d half: 0 d half: 17 7, 8-5	-0 0.0 -20 85.0	0% Gan	ne: ne: 1	0-0 7-21	0 81	1.4% 0.0%	0.1		10	U		Deadball
3FG FT #1	% 1st Half: 0-0 0.0% % 1st Half: 0-1 0.0% 1/10 Kentucky 69 ●	6 2nd 6 2nd	d half: 0 d half: 17 7, 8-5 Total	-0 0.0 -20 85.0 3-Ptr	0% Gan	ne: ne: 1	0-0 7-21	81 ds	1.4%).0% 1.0%	тр		то			Deadball ebounds 3
3FG FT #1	% 1st Half: 0-0 0.09 % 1st Half: 0-1 0.09	6 2nd 6 2nd	d half: 0 d half: 17 7, 8-5 Total	-0 0.0 -20 85.0 3-Ptr	0% Gan 0% Gan	ne: ne: 1 Ret	0-0 7-21	0 81	1.4%).0% 1.0%		A			R	Deadball
3FG FT #1	% 1st Half: 0-0 0.09 % 1st Half: 0-1 0.09 1/10 Kentucky 69 ● Player	6 2nd 6 2nd 19-7	half: 0 half: 17 7,8-5 Total FG-FGA	-0 0.0 -20 85.0 3-Ptr FG-FGA	0% Gan 0% Gan	ne: ne: 1 Ret	0-0 7-21 oun	ds Tot 0	.4%).0% .0%	ТР	A	<u>TO</u> 1	Blk 0 1	Stl	Deadball bebounds 3 Min
3FG FT #1 12 45 13	% 1st Haif: 0-0 0.09 % 1st Haif: 0-1 0.09 1/10 Kentucky 69 • Player Sidney, Jelleah Rice, Alyssa Goss, Bria	6 2nd 6 2nd 19-7	thaif: 0 thaif: 17 7, 8-5 Total FG-FGA 1-6 0-1 1-4	-0 0.0 -20 85.0 <u>FG-FGA</u> 0-1 0-0 0-1	9% Gar 9% Gar 9% Gar 0-1 0-1 8-8	ne: 1 Ret Off 1 0	0-0 7-21 00un <u>Def</u> 2 0 1	ds Tot 3 0	PF 1 4 4	TP 2 0 10	A 1 0 1	TO 1 1 0	Blk 0 1 0	Sti 1 0	Min 14 10 31
3FG FT #1 12 45 13 15	% 1st Half: 0-0 0.09 % 1st Half: 0-1 0.09 1/10 Kentucky 69 • Player Sidney, Jelleah Rice, Alyssa Goss, Bria Harper, Linnae	6 2nd 6 2nd 19-7	Half: 0 Half: 17 7, 8-5 Total FG-FGA 1-6 0-1 1-4 5-15	-0 0.0 -20 85.0 3-Ptr FG-FGA 0-1 0-0 0-1 0-2	6 Gar 6 Gar 6 Gar 6 - 1 6 - 1 8 - 8 3 - 4	ne: 1 Ret Off 1 0 2	0-0 7-21 00un <u>Def</u> 2 0 1 5	ds Tot 3 0 1 7	PF 1 4 2 1 2	TP 2 0 10 13	A 1 0 1 2	TO 1 1 0 2	Blk 0 1 0	Stl 1 1 2	Min 14 10 31 29
3FG FT #1 12 45 13 15 25	% 1st Haff: 0-0 0.09 % 1st Haff: 0-1 0.09 1/10 Kentucky 69 • Player Sidney, Jelleah Rice, Alyssa Goss, Bria Harper, Linnae Epps, Makayla	6 2nd 6 2nd 19-7	d half: 0 d half: 17 7, 8-5 Total FG-FGA 1-6 0-1 1-4 5-15 7-19	-0 0.0 -20 85.0 FG-FGA 0-1 0-0 0-1 0-2 2-4	6 Gar 6 Gar 6 Gar 6 -1 6 -1 8 -8 3 -4 3 -4 3 -4	ne: 1 Ret Off 1 0 2 4	0-0 7-21 00un <u>Def</u> 2 0 1 5 5	ds Tot 3 0 1 7 9	PF 1 4 2 0	TP 2 0 10 13 19	A 1 0 1 2 0	TO 1 1 2 4	Blk 0 1 0 0	Sti 1 1 2 0	Min 14 10 31 29 35
3FG FT #1 12 45 13 15 25 00	% 1st Half: 0-0 0.09 % 1st Half: 0-1 0.09 1/10 Kentucky 69 • Player Sidney, Jelleah Rice, Alyssa Goss, Bria Harper, Linnae Epps, Makayla O'Neill, Jennifer	6 2nd 6 2nd 19-7 f c g g g	thalf: 0 half: 17 7, 8-5 Total FG-FGA 1-6 0-1 1-4 5-15 7-19 5-10	-0 0.0 -20 85.0 FG-FGA 0-1 0-0 0-1 0-2 2-4 0-2	6 Gar 6 Gar 6 Gar 6 C-1 0-1 8-8 3-4 3-4 0-0	ne: 1 Ret Off 1 0 2 4 0	0-0 7-21 00un Def 2 0 1 5 5 0	ds Tot 3 0 1 7 9 0	PF 1 4 2 0 4	TP 2 0 10 13 19 10	A 1 0 1 2 0 1	TO 1 1 2 4 2	Blk 0 1 0 0 1	Stl 1 1 2 0 1	Min 14 10 31 29 35 32
3FG FT #1 12 45 13 15 25 00 05	% 1st Haff: 0-0 0.09 % 1st Haff: 0-1 0.09 1/10 Kentucky 69 • Player Sidney, Jelleah Rice, Alyssa Goss, Bria Harper, Linnae Epps, Makayla O'Neill, Jennifer Goodin-Rogers, Kyvin	6 2nd 6 2nd 19-7 f c g g g	half: 0 half: 17 7, 8-5 Total FG-FGA 1-6 0-1 1-4 5-15 7-19 5-10 0-2	-0 0.0 -20 85.0 <u>FG-FGA</u> 0-1 0-0 0-1 0-2 2-4 0-2 0-1	6 Gar 6 Gar 6 Gar 6 Car 6 Car 7 Car 8	ne: 1 Ret Off 1 0 2 4 0 0	0-0 7-21 00000 0 0 1 5 0 0 0 0	ds Tot 3 0 1 7 9 0 0	PF 1 4 2 0 4 0 4 0	TP 2 0 10 13 19 10 0	A 1 0 1 2 0 1 0	TO 1 1 2 4 2 1	Blk 0 1 0 0 1 0	Stl 1 1 2 0 1 0	Min 14 10 31 29 35 32 8
3FG FT #1 12 45 13 15 25 00 05 35	% 1st Half: 0-0 0.09 % 1st Half: 0-1 0.09 1/10 Kentucky 69 • Player Sidney, Jelleah Rice, Alyssa Goss, Bria Harper, Linnae Epps, Makayla O'Neill, Jennifer	6 2nd 6 2nd 19-7 f c g g g	thalf: 0 half: 17 7, 8-5 Total FG-FGA 1-6 0-1 1-4 5-15 7-19 5-10	-0 0.0 -20 85.0 FG-FGA 0-1 0-0 0-1 0-2 2-4 0-2	6 Gar 6 Gar 6 Gar 6 C-1 0-1 8-8 3-4 3-4 0-0	ne: 1 Ret Off 1 0 2 4 0	0-0 7-21 00un Def 2 0 1 5 5 0	ds Tot 3 0 1 7 9 0	PF 1 4 2 0 4	TP 2 0 10 13 19 10	A 1 0 1 2 0 1	TO 1 1 2 4 2	Blk 0 1 0 0 1	Stl 1 1 2 0 1	Min 14 10 31 29 35 32
3FG FT #1 12 45 13 15 25 00 05 35	% 1st Half: 0-0 0.09 % 1st Half: 0-1 0.09 1/10 Kentucky 69 • Player Sidney, Jelleah Rice, Alyssa Goss, Bria Harper, Linnae Epps, Makayla O'Neill, Jennifer Goodin-Rogers, Kyvin Jennings, Alexis	6 2nd 6 2nd 19-7 f c g g g	half: 0 half: 17 7, 8-5 Total FG-FGA 1-6 0-1 1-4 5-15 7-19 5-10 0-2 2-4	-0 0.0 -20 85.0 FG-FGA 0-1 0-0 0-1 0-2 2-4 0-2 0-1 0-1 0-2 2-4 0-2 0-1 0-0	6 Gar 6 Gar 6 Gar 6 Gar 0-1 0-1 0-1 8-8 3-4 3-4 0-0 0-0 0-0 1-2	ne: 1 Reb Off 1 0 2 4 0 2 4 0 1 3 6	0-0 7-21 0000 0 0 1 5 0 0 1 6 0	ds Tot 3 0 1 7 9 0 2	PF 1 4 2 0 4 0 2	TP 2 0 10 13 19 10 0 4 11	A 1 0 1 2 0 1 0 0	TO 1 1 2 4 2 1 2	Blk 0 1 0 0 1 0 0 3	Stl 1 1 0 2 0 1 0 0 0	Min 14 10 31 29 35 32 8 11 30
3FG FT #1 12 45 13 15 25 00 05 35	% 1st Haff: 0-0 0.09 % 1st Haff: 0-1 0.09 1/10 Kentucky 69 • Player Sidney, Jelleah Rice, Alyssa Goss, Bria Harper, Linnae Epps, Makayla O'Neill, Jennifer Goodin-Rogers, Kyvin Jennings, Alexis Bishop, Azia	6 2nd 6 2nd 19-7 f c g g g	half: 0 half: 17 7, 8-5 Total FG-FGA 1-6 0-1 1-4 5-15 7-19 5-10 0-2 2-4	-0 0.0 -20 85.0 3-Ptr FG-FGA 0-1 0-0 0-1 0-2 2-4 0-2 0-1 0-2 0-1 0-2	6 Gar 6 Gar 7 Gar 6 Gar 6 Gar 6 Gar 6 Gar 7	ne: 1 Ret Off 1 0 2 4 0 2 4 0 1 3	0-0 7-21 0000 0 1 5 0 1 5 0 0 1 6	ds Tot 3 0 1 7 9 0 2 9	PF 1 4 2 0 4 0 2 4	TP 2 0 10 13 19 10 0 4	A 1 0 1 2 0 1 0 0	TO 1 1 2 4 2 1 2	Blk 0 1 0 0 1 0 0	Stl 1 1 0 2 0 1 0 0 0 0	Min 14 10 31 29 35 32 8 11
3FG FT ## 12 45 13 15 25 00 05 35 50 FG 3FG FT Offic Fcch	% 1st Hair: 0-0 % 1st Hair: 0-0 0:09 1/10 Kentucky 69 • Player Sidney, Jelleah Rice, Alyssa Goss, Bria Harper, Linnae Epps, Makayla O'Neill, Jennifsr, Alexis Bishop, Azia Team	6 2nd 6 2nd 19-7 f c g g g g g g	d haif: 0 d haif: 17 7, 8-5 Total FG-FGA 1-6 0-1 1-4 5-15 7-19 5-10 0-2 2-4 5-8 26-69 d haif: 14 d haif: 0 d haif: 10 con, Roy G	-0 0.0 -20 85.0 3-Ptr FG-FGA 0-1 0-0 0-1 0-2 2-4 0-2 0-1 0-1 0-2 2-4 0-2 0-1 0-1 0-2 2-4 0-2 0-1 0-2 2-4 0-2 0-1 0-2 0-1 0-2 0-1 0-2 0-1 0-2 0-1 0-2 0-1 0-2 0-1 0-2 0-1 0-2 0-1 0-2 0-1 0-2 0-1 0-2 0-1 0-2 0-1 0-2 0-1 0-2 0-1 0-2 0-1 0-2 0-1 0-2 0-1 0-2 0-1 0-1 0-2 0-1 0-3 0-3 0-3 0-3 0-3 0-3 0-3 0-3	9% Gar 9% Gar 0-1 0-1 8-8 3-4 3-4 3-4 0-0 0-0 0-0 0-0 1-2 15-20 15-20 3% Gar 3% Gar	ne: 1 Reb Off 1 0 0 2 4 0 0 2 4 0 0 1 3 6 17 ne: 1	0-0 7-21 00UN 2 0 1 5 5 0 0 1 6 0 20 6-69 2-12	ds Tot 3 0 1 7 9 0 0 2 9 6 37 16 37 16	PF 1 4 2 0 4 2 4 0 2 4 21 .7% .7%	TP 2 0 10 13 19 10 0 4 11	A 1 0 1 2 0 1 0 0 0 0	TO 1 1 0 2 4 2 1 2 2	Blk 0 1 0 0 1 0 0 3	Stil 1 1 0 2 0 1 0 0 5	Min 14 10 31 29 35 32 8 11 30
3FG FT #1 12 45 13 15 25 00 05 35 50 FG 3FG FT Offich Attent	** 1st Hair: 0-0 0.07 ** 1st Hair: 0-0 0.07 1/10 Kentucky 69 • Piayer Sidney, Jelleah Rice, Alyssa Goss, Bria Harper, Linnae Epps, Makayla O'Neilli, Jennifer Goodin-Rogers, Kyvin Jennings, Alexis Leam, Data Totals ************************************	6 2nd 6 2nd 19-7 f c g g g g g g	5 haff: 0 6 haff: 17 7, 8-5 Total FG-FGA 1-6 0-1 1-4 5-15 7-19 5-10 0-2 2-4 5-8 26-69 5-8 26-69 5 haff: 10 5	-0 0.0 -20 85.0 3-Ptr FG-FGA 0-1 0-0 0-1 0-2 2-4 0-2 0-1 0-1 0-2 2-4 0-2 0-1 0-1 0-2 2-4 0-2 0-1 0-2 2-4 0-2 0-1 0-2 0-1 0-2 0-1 0-2 0-1 0-2 0-1 0-2 0-1 0-2 0-1 0-2 0-1 0-2 0-1 0-2 0-1 0-2 0-1 0-2 0-1 0-2 0-1 0-2 0-1 0-2 0-1 0-2 0-1 0-2 0-1 0-2 0-1 0-2 0-1 0-1 0-2 0-1 0-3 0-3 0-3 0-3 0-3 0-3 0-3 0-3	9% Gar 9% Gar 0-1 0-1 8-8 3-4 3-4 3-4 0-0 0-0 0-0 0-0 1-2 15-20 15-20 3% Gar 3% Gar	ne: 1 Reb Off 1 0 0 2 4 0 0 2 4 0 0 1 3 6 17 ne: 1	0-0 7-21 00UN 2 0 1 5 5 0 0 1 6 0 20 6-69 2-12	ds Tot 3 0 1 7 9 0 0 2 9 6 37 16 75 37 16 75	PF 1 4 2 0 4 2 4 0 2 4 21 .7% .7%	TP 2 0 10 13 19 10 0 4 11 11 69	A 1 0 1 2 0 1 0 0 5	TO 1 1 0 2 4 2 1 2 2	Blk 0 1 0 0 1 0 0 3 5	Stil 1 1 0 2 0 1 0 0 0 5 1 6	Min 14 10 31 29 35 32 8 11 30 200 Desadball Lebounds
3FG FT #1 12 45 13 15 25 00 05 35 50 FG 3FG FT Offic Tech	** 1st Hair: 0-0 0.07 ** 1st Hair: 0-0 0.07 1/10 Kentucky 69 • Piayer Sidney, Jelleah Rice, Alyssa Goss, Bria Harper, Linnae Epps, Makayla O'Neilli, Jennifer Goodin-Rogers, Kyvin Jennings, Alexis Leam, Data Totals ************************************	6 2nd 6 2nd 19-7 f c g g g g g g	d haif: 0 d haif: 17 7, 8-5 Total FG-FGA 1-6 0-1 1-4 5-15 7-19 5-10 0-2 2-4 5-8 26-69 d haif: 14 d haif: 0 d haif: 10 con, Roy G	-0 0.0 -20 85.0 3-Ptr FG-FGA 0-1 0-0 0-1 0-2 2-4 0-2 0-1 0-1 0-2 2-4 0-2 0-1 0-1 0-2 2-4 0-2 0-1 0-2 2-4 0-2 0-1 0-2 0-1 0-2 0-1 0-2 0-1 0-2 0-1 0-2 0-1 0-2 0-1 0-2 0-1 0-2 0-1 0-2 0-1 0-2 0-1 0-2 0-1 0-2 0-1 0-2 0-1 0-2 0-1 0-2 0-1 0-2 0-1 0-2 0-1 0-2 0-1 0-1 0-2 0-1 0-3 0-3 0-3 0-3 0-3 0-3 0-3 0-3	9% Gar 9% Gar 0-1 0-1 8-8 3-4 3-4 3-4 0-0 0-0 0-0 0-0 1-2 15-20 15-20 3% Gar 3% Gar	ne: 1 Reb Off 1 0 0 2 4 0 0 2 4 0 0 1 3 6 17 ne: 1	0-0 7-21 00UN 2 0 1 5 5 0 0 1 6 0 20 6-69 2-12	ds Tot 3 0 1 7 9 0 0 2 9 6 37 16 37 16	PF 1 4 2 0 4 2 4 0 2 4 21 .7% .7%	TP 2 0 10 13 19 10 0 4 11	A 1 0 1 2 0 1 0 0 0 0	TO 1 1 0 2 4 2 1 2 2	Blk 0 1 0 0 1 0 0 3	Stil 1 1 0 2 0 1 0 0 5	

#15/15 TEXAS A&M 81, #11/10 KENTUCKY 69

Notables: UK dropped its second-straight game for just the first time since dropping two straight on Jan. 5 and Jan. 9 in 2014 ... UK led 24-16 before TAMU closed the half with a 22-7 run and the Aggies went to halftime ahead 38-31 ... O'Neill broke a streak of 15 straight games with at least one 3-pointer.

1				Box Scor UK vs A at Fayette	RKAN	SAS			cs				SE
UK	56 • 20-8, 9-6 SEC												
		1.	Total	3-Ptr FG-FGA	FT-FTA		ounds	PF	трІ		T 0		out w
## 50	Player Bishop, Azia	f	6-8	0-0	0-2	2	ef Tot 4 6	5	12	A 0	TO 5	2 2	StI Mi
50	O'Neill, Jennifer	t g	6-8 5-14	1-4	0-2	0	4 0 7 7	1	11	0	4	1	0 3
13	Goss, Bria	9	5-9	1-4	0-0	2	4 6	ò	ii	ŏ	1	ò	4 3
15	Harper, Linnae	9	4-8	0-1	0-1	2	5 7	1	8	1	3	0	1 2
25	Epps, Makayla	9	2-7	0-1	0-0	1	2 3	0	4	4	0	0	0 3
05 12	Goodin-Rogers, Kyvin Sidney, Jelleah		0-1	0-1	0-2	1	0 1	1	0	0	2	0	0
35	Jennings, Alexis		2-6	0-0	3-4	0	4 4	3	7	0	1	1	0 1
45	Rice, Alyssa		1-1	0-0	1-1	ŏ	3 3	2	3	ŏ	ò	2	1 1
	Team					2	0 2						
									_				
	Totals 5 % 1st Half: 14-32 43.8%	2nd	25-54 half: 11			ne: 25		5.3%	56	5	16	6	6 20 Dead
3FC F	Totals 5 % 1st Half: 14-32 43.8% 2 5 % 1st Half: 1-6 16.7% 2	2nd 2nd 2nd	half: 11 half: 1 half: 3		1% Gan 1% Gan	ne: 25 ne: 2-	-54 46		56	5	16	6	
3FC F	Totals 5 % 1st Half: 14-32 43.8% 2 5 % 1st Half: 1-6 16.7% 2 7 % 1st Half: 1-3 33.3% 2	2nd 2nd 2nd -9 5	half: 11 half: 1 half: 3 SEC Total	-22 50.0 -6 16.7 -7 42.9 3-Ptr	1% Gar 1% Gar 1% Gar	ne: 25 ne: 2- ne: 4- Rebo	-54 46 12 16 10 40	0.3% 0.7% 0.0%	,	-		-	Dead Rebou 3,3
3F0 F	Totals 5 % 151 Half: 14-32 43.8% : 5 % 151 Half: 1-6 16.7% : 7 % 151 Half: 1-3 33.3% : KANSAS 51 • 16-11, 6 - Player	2nd 2nd 2nd -9 5	half: 11 half: 1 half: 3 SEC Total FG-FGA	-22 50.0 -6 16.7 -7 42.9 3-Ptr FG-FGA	1% Gan 1% Gan 1% Gan 1% FT-FTA	ne: 25 ne: 2- ne: 4- Rebo	-54 46 12 16 10 40 ounds ef Tot	.3% 5.7% 0.0%	TP	A	то	Bik	Dead Rebou 3,3
3FC F AR	Totals 3% ist Half: 14-32 43.8% : 3% ist Half: 1-6 16.7% : 5% ist Half: 1-3 33.3% : XKANSAS 51 • 16-11, 6 - Player JACKSON, Jessica	2nd 2nd 2nd -9 5	half: 11 half: 1 half: 3 SEC Total FG-FGA 8-25	-22 50.0 -6 16.7 -7 42.9 3-Ptr FG-FGA 5-11	% Gar % Gar % Gar <u>FT-FTA</u> 2-2	ne: 25 ne: 2- ne: 4- Rebo Off D	-54 46 12 16 10 40 ounds <u>ef Tot</u>	.3% .7% .0% PF 4	TP 23	<u>A</u>	<u>TO</u>	Bik 0	Dead Rebou 3,1 Sti Mi 1 3
3FC F AR 00 33	Totals 3% 1st Half: 14-32 43.8% : 3% 1st Half: 1-6 16.7% : 7% 1st Half: 1-3 33.3% : KANSAS 51 • 16-11, 6 - <u>Player</u> JACKSON, Jessica WOLFF, Melissa	2nd 2nd 2nd -9 5	half: 11 half: 1 half: 3 SEC Total FG-FGA	-22 50.0 -6 16.7 -7 42.9 3-Ptr FG-FGA	1% Gan 1% Gan 1% Gan 1% FT-FTA	ne: 25 ne: 2- ne: 4- Rebo	-54 46 12 16 10 40 ounds <u>ef Tot</u> 4 5 8 12	.3% .7% 0.0% PF 4 1	TP 23 8	A 1 4	TO 3 1	Bik 0 2	Dead Rebou 3,1 5tl Mi 1 3 0 3
3FC F AR	Totals 3% ist Half: 14-32 43.8% : 3% ist Half: 1-6 16.7% : 5% ist Half: 1-3 33.3% : XKANSAS 51 • 16-11, 6 - Player JACKSON, Jessica	2nd 2nd 2nd -9 5	half: 11 half: 1 half: 3 SEC Total FG-FGA 8-25 4-13	-22 50.0 -6 16.7 -7 42.9 3-Ptr FG-FGA 5-11 0-0	% Gar % Gar % Gar <u>FT-FTA</u> 2-2 0-0	ne: 25 ne: 2- ne: 4- Rebo Off D 1 4	-54 46 12 16 10 40 ounds <u>ef Tot</u>	.3% .7% .0% PF 4	TP 23	<u>A</u>	<u>TO</u>	Bik 0	Dead Rebou 3,3 5tl Mi 1 3 0 3
3F0 F AR 00 33 42	Totals % 1st Haif: 1-32 43.8% 2 % 1st Haif: 1-6 16.7% 2 7% 1st Haif: 1-3 33.3% 2 1KANSAS 51 • 16-11, 6- 9 9 9 Player JACKSON, Jessica WOLFF, Melissa 8 BOWEN, Jhasmin BERNA, Calli BROOKS, Kelsey	2nd 2nd 2nd -9 5	half: 11 half: 1 half: 3 SEC Total FG-FGA 8-25 4-13 1-1 3-8 3-21	-22 50.0 -6 16.7 -7 42.9 -7 42.9 -7 42.9 -7 42.9 -7 -	 % Gar 	ne: 25 ne: 2- ne: 4- Off D 1 4 3 1 0	-54 46 12 16 10 40 ounds <u>ef Tot</u> 4 5 8 12 2 5 3 4 3 3	PF 4 1 3 0 2	TP 23 8 5 8 7	A 1 4 0 2 1	TO 3 1 2 3 2	Bik 0 2 0 1	Dead Rebou 3,3 1 3 0 3 0 2 2 4 1 4
3FC F 00 33 42 11 15 14	Totals 54 131 Half: 14-32 43.8% 54 131 Half: 1-6 16.7% 58 131 Half: 1-3 33.3% 178 131 Half: 1-3 33.3% 1KANSAS 51 • 16-11, 6- Player JACKSON, Jessica WOLFF, Mellssa BOWEN, Jhasmin BERNA, Calli BRONCS, Kelsey BOSTAD, McKinley	2nd 2nd 2nd -9 5	half: 11 half: 1 half: 3 SEC Total FG-FGA 8-25 4-13 1-1 3-8 3-21 0-2	-22 50.0 -6 16.7 -7 42.9 -7 42	FT-FTA 2-2 0-0 3-3 0-0 0-1 0-0	ne: 25 ne: 2- ne: 4- Off D 1 4 3 1 0 1	-54 46 -12 16 -10 40 	.3% .7% 0.0% PF 4 1 3 0 2 1	TP 23 8 5 8 7 0	A 1 4 0 2 1	TO 3 1 2 3 2 0	Blk 0 2 0 1 0	Dead Rebou 3,: 1 3 0 3 0 2 2 4 1 4 1 1
3FC F AR 00 33 42 11 15	Totals 54 1st Hair 14-32 43.0%; 36 1st Hair 1-6 16.7%; 176 1st Hair 1-3 33.3%; IKANSAS 51 • 16-11, 6- Plawer WOLFF, Mellssa BOWEN, Jhasmin BERNA, Calli BERNA, Calli BROOKS, Kelsey BOSTAD, McKinley BAILEY, Joey	2nd 2nd 2nd -9 5	half: 11 half: 1 half: 3 SEC Total FG-FGA 8-25 4-13 1-1 3-8 3-21	-22 50.0 -6 16.7 -7 42.9 -7 42.9 -7 42.9 -7 42.9 -7 -	 % Gar 	Rebc Off D 1 4 3 1 0 1 0	-54 46 -12 16 -10 40 	PF 4 1 3 0 2	TP 23 8 5 8 7	A 1 4 0 2 1	TO 3 1 2 3 2	Bik 0 2 0 1	Dead Rebou 3,3 1 3 0 3 0 2 2 4 1 4
3FC F 00 33 42 11 15 14	Totals 54:151:461:14-32:43.49%; 54:151:461:1-6:16:78; 54:151:461:1-1-3:33.33%; 1:KANSAS 51 • 16-11, 6- Player JACKSON, Jessica WOLFF, Mellssa BOWEN, Jhasmin BERNA, Calli BRONKS, Kelsey BOSTAD, McKinley BAILEY, Joey Team	2nd 2nd 2nd f f f g g	half: 11 half: 1 half: 3 SEC Total FG-FGA 8-25 4-13 1-1 3-8 3-21 0-2 0-1	-22 50.0 -23 50.0 -7 42.9 3-Ptr FG-FGA 5-11 0-0 0-0 2-4 1-9 0-1 0-0	FT-FTA Gar % Gar % Gar 2-2 0-0 3-3 0-0 0-1 0-0 0-0 0-0	Rebc Off D 1 4 3 1 0 1 0 7	-54 46 -12 16 -10 40 	PF 4 1 3 0 2 1	TP 23 8 5 8 7 0 0	A 1 4 0 2 1 1 0	TO 3 1 2 3 2 0 1	Blk 0 2 0 1 0 0	Stil Mi 1 3 0 3 2 4 1 4 1 1
3FC F 00 33 42 11 15 14 25	Totals 3% 1st Haif: 14-32 43.8% 2 3% 1st Haif: 1-6 16.7% 2 3% 1st Haif: 1-6 16.7% 2 3% 1st Haif: 1-3 33.3% 2 1% 1st Haif: 1-3 15 4 16 1	2nd 2nd 2nd 7 9 9 9	half: 11 half: 1 half: 3 SEC Total FG-FGA 8-25 4-13 1-1 3-8 3-21 0-2 0-1 19-71	22 50. -6 16.7. -7 42.5 3-Ptr FG-FGA 5-11 0-0 0-0 2-4 1-9 0-1 0-0 8-25	FT-FTA 2-2 0-0 3-3 0-0 0-1 0-0 5-6	Rebo Off D 1 4 3 1 0 1 0 7 7 17 2	-54 46 12 16 10 40 ef Tot 4 5 8 12 2 5 3 4 3 3 0 1 0 0 0 7 20 37	PF 4 1 3 0 2 1 1 12	TP 23 8 5 8 7 0	A 1 4 0 2 1	TO 3 1 2 3 2 0	Blk 0 2 0 1 0	Stil Mil 1 3 0 3 2 4 1 4 1 1 0 3 5 20
3FC F AF 00 33 42 11 15 14 25 FC 3FC	Totals 3% 1st Hair 14-32 43.0% 2 3% 1st Hair 1-6 16.7% 7 7 3% 1st Hair 1-6 16.7% 7 7 3% 1st Hair 1-6 16.7% 7 7 % tst Hair 1-6 16.7% 7 7 #KANSAS 51 16-11, 6 6 7 7 #KANSAS 51 16-12, 13.0% 7 7 7 #KANSA 18 8 16.7% 7 7 #ERNA Calli 8 16 7 7 7 7 #COXES, Kelsey 8 16 7 7 16 7 7 7 16 7 7 16 7 7 7 7 17 17 7	2nd 2nd 2nd 7 9 9 9 2nd 2nd	half: 11 half: 11 half: 1 half: 3 SEC Total FG-FGA 8-25 4-13 1-1 3-8 3-21 0-2 0-1 19-71 half: 10 half: 10 half: 10 half: 10	22 50. -6 16.7. -7 42.5 3-Ptr FG-FGA 5-11 0-0 0-0 2-4 1-9 0-1 0-0 8-25	FT-FTA 2-2 0-0 3-3 0-0 0-0 0-0 5-6 1% Gar	ne: 25 ne: 2- ne: 4- Off D 1 4 3 1 0 1 0 7 7 17 2 ne: 19 ne: 8-		PF 4 1 3 0 2 1	TP 23 8 5 8 7 0 0	A 1 4 0 2 1 1 0	TO 3 1 2 3 2 0 1	Blk 0 2 0 1 0 0	Stil Mi 1 3 0 3 2 4 1 4 1 1
3FC F 00 33 42 11 15 14 25 F 00 5FC F 00 7 00 7 7 00 7 7 00 33 42 11 15 14 25	Totals 54 1st Hair: 14-32 43.0%; 35 1st Hair: 1-6 16.7%; 176 1st Hair: 1-6 16.7%; 176 1st Hair: 1-3 33.3%; IXANSAS 51 • 16-11, 6- Player: JACKSON, Jessica BACKSON, Jessica BOWEN, Jhansmin BERNA, Calli BEROKS, Kelsey BOSTAD, McKinley BAILEY, Joey Team BAILEY, Joey Team 5% 1st Hair: 9-34 26.5%; 2% 1st Hair: 9-34 26.5%; 3% 1st Hair: 9-36 26.5%; 3% 1st Hair: 9-36 26.5%; 3% 1st Hair: 9-3	2nd 2nd 2nd -9 5 1 f f f g g g 2nd 2nd 2nd 2nd 2nd	half: 11 half: 1 half: 3 SEC Total 8-25 4-13 1-1 3-8 3-21 0-2 0-1 19-71 half: 10 half: 4- half: 4- half: 3 connell, A	22 50. -22 50. -3 -Ptr FG-FGA 5-11 0-0 0-0 2-4 1-9 0-1 0-0 8-25 -3 100 -3 100	FT-FTA FT-FTA 2-2 0-0 3-3 0-0 0-1 0-0 0-0 5-6 % Gar	ne: 25 ne: 2- ne: 4- Off D 1 4 3 1 0 1 0 7 7 17 2 ne: 19 ne: 8-		PF 4 1 3 0 2 1 1 1 2 8%	TP 23 8 5 8 7 0 0	A 1 4 0 2 1 1 0	TO 3 1 2 3 2 0 1	Blk 0 2 0 1 0 0	Stil Mil 1 3 0 3 2 4 1 1 0 2 2 4 1 1 0 5 5 20 Decad Reboot
3FC F 00 33 42 11 15 14 25 F 00 5FC F 00 00 33 42 11 15 14 25	Totals 5% 1st Haif: 1-3 2,43,8% 2,43,8% 2,43,8% 2,43,8% 2,43,7% 2,43,7% 2,43,7% 2,43,7% 2,43,7% 2,43,7% 2,43,7% 2,43,7% 2,44,7% 3,44,7% 3,44,7% 3,44,7% 3,44,7% 2,44,7% 2,44,7% 3,44,7% 3,44,7% 3,44,7% 3,44,7% 3,44,7% 3,44,7% 3,44,7% 3,44,7% 3,44,7% 3,44,7% 3,44,7% <t< td=""><td>2nd 2nd 2nd -9 5 1 f f f g g g 2nd 2nd 2nd 2nd 2nd</td><td>half: 11 half: 1 half: 3 SEC Total 8-25 4-13 1-1 3-8 3-21 0-2 0-1 19-71 half: 10 half: 4- half: 4- half: 3 connell, A</td><td>22 50. -22 50. -3 -Ptr FG-FGA 5-11 0-0 0-0 2-4 1-9 0-1 0-0 8-25 -3 100 -3 100</td><td>FT-FTA FT-FTA 2-2 0-0 3-3 0-0 0-1 0-0 0-0 5-6 % Gar</td><td>ne: 25 ne: 2- ne: 4- Off D 1 4 3 1 0 1 0 7 7 17 2 ne: 19 ne: 8-</td><td></td><td>PF 4 1 3 0 2 1 1 1 2 8%</td><td>TP 23 8 5 8 7 0 0</td><td>A 1 4 0 2 1 1 0</td><td>TO 3 1 2 3 2 0 1</td><td>Blk 0 2 0 1 0 0</td><td>Stil Mil 1 3 0 3 2 4 1 1 0 2 2 4 1 1 0 5 5 20 Decad Reboot</td></t<>	2nd 2nd 2nd -9 5 1 f f f g g g 2nd 2nd 2nd 2nd 2nd	half: 11 half: 1 half: 3 SEC Total 8-25 4-13 1-1 3-8 3-21 0-2 0-1 19-71 half: 10 half: 4- half: 4- half: 3 connell, A	22 50. -22 50. -3 -Ptr FG-FGA 5-11 0-0 0-0 2-4 1-9 0-1 0-0 8-25 -3 100 -3 100	FT-FTA FT-FTA 2-2 0-0 3-3 0-0 0-1 0-0 0-0 5-6 % Gar	ne: 25 ne: 2- ne: 4- Off D 1 4 3 1 0 1 0 7 7 17 2 ne: 19 ne: 8-		PF 4 1 3 0 2 1 1 1 2 8%	TP 23 8 5 8 7 0 0	A 1 4 0 2 1 1 0	TO 3 1 2 3 2 0 1	Blk 0 2 0 1 0 0	Stil Mil 1 3 0 3 2 4 1 1 0 2 2 4 1 1 0 5 5 20 Decad Reboot
3FC F 00 33 42 11 15 14 25 FC 3FC F Offic Teck	Totals 54:151:441:1-6 16.7% 54:151:441:1-6 16.7% 76:151:441:1-1-3 33.3% IKKNNSAS 51 • 16-11, 6 - Player JACKSON, Jessica WOLFF, Melissa BOWEN, Jhasmin BERNA, Calli BROACS, Kelsey BOSTAD, McKinley BALLEY, Joey Team Totals 5% 1st Hait: 9-34 26.5% 5% 1st Hait: 9-34 26.5% 1% 1st Hait: 9-34 26.5% 1% 1st Hait: 9-34 26.5% 21als: Scott Yarbrough, Michael mical foulis: W.None, ARKANSA	2nd 2nd 2nd -9 5 f f f g g g 2nd 2nd 2nd 2nd 2nd 2nd 2nd	half: 11 half: 1 half: 3 SEC Total FG-FGA 8-25 4-13 1-1 3-8 3-21 0-2 0-1 19-71 half: 10 half: 4 half: 3 connell, A None.	22 50. -22 50. -3 -Ptr FG-FGA 5-11 0-0 0-0 2-4 1-9 0-1 0-0 8-25 -3 100 -3 100	FT-FTA FT-FTA 2-2 0-0 3-3 0-0 0-1 0-0 0-0 5-6 % Gar	ne: 25 ne: 2- ne: 4- Off D 1 4 3 1 0 1 0 7 7 17 2 ne: 19 ne: 8-		PF 4 1 3 0 2 1 1 1 2 8%	TP 23 8 5 8 7 0 0	A 1 4 0 2 1 1 0	TO 3 1 2 3 2 0 1	Blk 0 2 0 1 0 0	Stil Mil 1 3 0 3 2 4 1 1 0 2 2 4 1 1 0 5 5 20 Decad Reboot
3FC F AR 00 33 42 11 15 14 25 F Offic Tech Attec Fou	Totals 54:151-441: 14-32 43.8%; 54:151-441: 1-6 16.7%; 176:151-441: 1-6 16.7%; 176:151-441: 1-3 33.3%; 178:151-151: 1-6 11.6; Player JACKSON, Jessica WOLFF, Melissa BOWEN, Jhasmin BERNA, Calil BROKS, Kelsey BALEY, Joey Team Totals 2% 1st Hait: 4-12 33.3%; 2% 1st Hait: 9-34 26.5%; 2% 1st Hait: 9-36 26.5%; 3% 1st Hait: 9-36 26.5%; 3% 1st Hait: 9-36 26.5%; 3% 1st	2nd 2nd 2nd -9 5 f f g g 2nd 2nd 2nd 2nd 2nd 2nd (1:4	half: 11 half: 1 half: 3 SEC Total FG-FGA 8-25 4-13 8-21 0-1 0-2 0-1 19-71 half: 10 half: 10 half: 4- half: 3 connell, A None.	-22 50.0 -6 16.7 -7 42.9 3-Ptr FG-FGA 5-11 0-0 2-4 1-9 0-1 0-0 8-25 -13 30.8 -3 100 wmy Bonn	FT-FTA FT-FTA 2-2 0-0 3-3 0-0 0-1 0-0 0-0 5-6 % Gar	ne: 25 ne: 2- ne: 4- Off D 1 4 3 1 0 1 0 7 7 17 2 ne: 19 ne: 8-		0.3% 0.0% PF 4 1 3 0 2 1 1 1 1 1 2.0% 8.3%	TP 23 8 5 8 7 0 0	A 1 4 0 2 1 1 0 9	TO 3 1 2 3 2 0 1 12 12 12	Blk 0 2 0 1 0 0	Dead Rebou 3,: 1 3 0 3 0 3 0 2 2 4 1 4 1 1 0 5 20 Dead Rebou 3,:
3FC F AR 00 33 42 11 15 14 25 F Offic Tech Attec Fou	Totals 54 ist Hair 14-32 43.0%; 34 ist Hair 1-6 16.7%; 176 ist Hair 1-6 16.7%; 176 ist Hair 1-3 33.3%; RKANSAS 51 • 16-11, 6- Player JACKSON, Jessica WOLFF, Melissa BOWEN, Jhasmin BERNA, Calleoy BERNA, Calleoy BERNA, Calleoy BERNA, Calleoy BERNA, Calleoy BERNA, Calleoy BERNA, Calleoy Team 54 ist Hair 1-2 33.3%; 54 ist Hair 1-2 33.6%; 55 ist Hair 1-2 33.3%; 56 ist Hair 1-2 33.6%; 57 ist Hair 2-3 60.7%; 21 als: Scott Yarrough, Michael Inncal fouls: UK-None, ARKANS, ndance, 2014	2nd 2nd 2nd -9 5 1 f f f f g g g 2nd 2nd 2nd 2nd (1:4 2nd (1:4	half: 11 half: 1 half: 3 SEC Total FG-FGA 8-25 4-13 1-1 3-8 3-21 0-2 0-1 19-71 half: 10 half: 3 connell, A None.	22 50. -22 50. -3 -Ptr FG-FGA 5-11 0-0 0-0 2-4 1-9 0-1 0-0 8-25 -3 100 -3 100	FT-FTA FT-FTA 2-2 0-0 3-3 0-0 0-1 0-0 0-0 5-6 % Gar	Rebco Off D 1 4 3 1 0 7 7 17 2 ne: 19 ne: 5		PF 4 1 3 0 2 1 1 1 2 8%	TP 23 8 5 8 7 0 0	A 1 4 0 2 1 1 0 9	TO 3 1 2 3 2 0 1	Blk 0 2 0 0 1 0 0 3	Desaid Mil 1 3 0 3 0 2 4 1 5 20 Desaid 3,3 5 20 Desaid 3,3 st 3,3

Notables: UK won its fifth straight over Arkansas, including third in a row in Fayetteville ... Charted its school-record sixth straight 20-win season ... Three of UK's four seniors led UK in scoring ... UK held the Razorbacks to a season-low 26.8 percent and 51 points ... UK shot highest FG% since Dec. 12 vs. MTSU.



#13/15 KENTUCKY 67, #2/2 SOUTH CAROLINA 56

MARCH 1, 2015 • LEXINGTON, KY. (MEMORIAL COLISEUM)

L	k	#2/2	South	Box Scor Carolir m at Lexir	na vs #	13/	15 K	en	tucky					S	ED
#2	/2 South Carolina 5	6 • 2	7-2.15	-1											
			Total	3-Ptr		Rel	ooun	ds							
	Plaver			FG-FGA	FT-FTA				PF	TP	А	то	Blk	Stl	Min
24	WELCH, Aleighsa	f	3-3	0-0	1-1	1	1	2	4	7	3	1	0	0	23
31	DOZIER. Asia	f	0-3	0-1	0-0		2	2	0	ó	0	2	3	0	15
31	IBIAM, Elem	r c	0-3	0-0	0-0		1	2	1	ö	0	1	0	ő	11
33 05	SESSIONS, Khadijah		1-5	0-0	0-0		ò	1	2	2	1	5	ő	1	19
25	MITCHELL, Tiffany	9	3-8	1-4	1-2		3	4	5	8	3	2	ŏ	ò	33
25 D1	CUEVAS, Bianca	9	1-4	1-3	1-2		1	2	5	4	0	1	1	1	- 33
12	GAINES, Olivia		1-4	1-2	0-0	l o	ò	ó	1	3	1	1	ò	1	11
02	DUCKETT, Kavdra		0-0	0-0	0-0	lő	ŏ	o	Ö	ő	ò	ò	ŏ	ò	1
22	WILSON, A'ja		7-16	0-1	2-7	5	14	19	4	16	1	5	6	1	33
	ROY. Tina		3-9	3-9	1-2	0	2	2	ō	10	1	0	1	ò	23
23	WHITE, Jatarie		0-2	0-0	0-0		ő	ő	1	6	0	0	ö	ő	23
40 41	COATES, Alaina		1-7	0-0	4-6	5	2	7	2	6	0	1	1	1	18
41	Team		1-7	0-0	4-0		3	4	~	익	0	1			10
	Totals		20-62	6-22	10-20		29	45	25	56	10	20	12	5	200
#1	3/15 Kentucky 67	21-8	3, 10-6 Total	3-Ptr		Rel	ooun	ds							
	Player		FG-FGA	FG-FGA	FT-FTA	Off	Def	Tot	PF	TP	А	то	Blk	StI	Min
12	Sidney, Jelleah	f	0-1	0-0	1-2	2	1	3	2	1	0	1	1	1	10
50	Bishop, Azia	с	3-9	0-0	5-6	4	5	9	4	11	1	2	2	1	25
DO	O'Neill, Jennifer	9	4-9	0-2	7-8	0	8	8	4	15	3	3	0	2	29
13	Goss, Bria	9	2-10	0-4	2-2	0	2	2	3	6	2	1	0	2	37
25	Epps, Makayla	g	3-9	0-1	8-11	1	2	3	0	14	0	1	0	1	36
05	Goodin-Rogers, Kyvi	n	2-6	2-4	3-4	1	2	3	0	9	0	1	0	1	19
15	Harper, Linnae		3-10	0-1	1-2	2	6	8	1	7	0	0	0	1	23
24	Coe, Jaycee		0-0	0-0	0-0	0	0	0	0	0	0	0	0	0	0+
35	Jennings, Alexis		1-5	0-1	0-0	2	3	5	4	2	1	1	3	0	13
45	Rice, Alyssa		1-1	0-0	0-0	3	0	0	2	2	0	1	0	0	8
	Team Totals		19-60	2-13	27-35	15	30	45	20	67	7	11	6	9	200
3FG	6 % 1st Half: 9-31 29.0 % 1st Half: 1-8 12.5 % 1st Half: 8-12 66.7	% 2nd	i half: 10 i half: 1	0-29 34.5 1-5 20.0 0-23 82.6	5% Gar 0% Gar	ne: 1	9-60 2-13	31 15	.7%	0,1	,		0		Deadbal Debound
Fech Atte Sco	cials: Jesse Dickerson, Mar anical fouls: #2/2 South Ca ndance: 7560 re by periods	1st	None. #1	3/15 Kent	ucky-Non	ie.	Point		In Paint	Of T/I		2nd		ast	Bench
	2 South Carolina	22		56 67			SC	5	24	7		14		0	39
Last Large	8/15 Kentucky FG - SC 2nd-00:20, UK 2nd-0 est lead - SC by 6 1st-09:13, at for 05:29, UK led for 30:56	01:45. UK by 2	1 2nd-11:	22.			UK			19 core ti ad ch	ed -		25.	8	20

Notables: UK won its fifth game over a top 25 team, including third over a top-10 team ... Snapped a three-game losing skid to USC in regular-season play ... Charted its sixth straight win in a home finale ... Held USC to a season-low 32.3 percent shooting ... UK's first win over the nation's No. 2 team ... First upset over a team ranked No. 1 or 2 in the AP poll since vs. top-ranked Tennessee in 2006.

03	ĸ		Box Scor	e Game				tics				CEN
			CST at Nor					ena)				AC)
KENTUCKY 76 • 23-8												
		Total	3-Ptr			ound						
## Player			FG-FGA				ot PF	TP	A	TO		Stl Min
 Sidney, Jelleah Bishop, Azia 	f	0-1 4-6	0-0	0-0		5 2	5 3 3 2	0	1	0	1 0	1 14
oo O'Neill, Jennifer	c g	4-6 5-10	2-4	6-8	6	4	3 2	18	2	1	0	0 29
13 Goss. Bria	9	0-3	0-2	8-8	2	5	7 2	8	2	4	ŏ	1 35
25 Epps, Makayla	9	12-21	2-5	5-7	ō	5	5 1	31	2	5	ŏ	1 38
05 Goodin-Rogers, Kyvin		2-5	1-2	0-0	2	1	3 3	5	ō	ō	1	0 20
15 Harper, Linnae		0-1	0-0	0-0	ō		0 4	ō	ō	3	ò	1 12
35 Jennings, Alexis		2-4	0-0	1-2	0	4	4 2	5	0	1	1	2 23
45 Rice, Alyssa		0-0	0-0	0-0	0	2	2 0	0	0	0	0	0 12
Team Totals		25-51	5-13	21-27	2	3 31 3	5	76	7	16	3	6 200
		5-6										2,1
ee Dlavor	• 20	Total	3-Ptr	FT-FTA		ound:		тр	•	то	Blk	
Player Richardson.Breanna	• 20		3-Ptr FG-FGA 1-4	FT-FTA		ound: Def T		<u>ТР</u> 12	<u>A</u>	<u>TO</u>	Blk_	2,1 Stl Min 1 32
		Total FG-FGA	FG-FGA		Off I	Def T	ot PF					Stl Min
03 Richardson, Breanna	f	Total FG-FGA 3-9	FG-FGA 1-4	5-6	0ff 1 0 3	Def T 3 3 7 1	ot PF 4 1 3 3 0 3	12	4 0 0	3 1 2	0	Stl Min 1 32
03 Richardson, Breanna 35 Vivians, Victoria 10 Alwal, Martha 00 Dillingham, Dominique	f f c	Total FG-FGA 3-9 7-17 6-7 1-6	FG-FGA 1-4 4-9 0-0 1-4	5-6 1-3 5-8 2-3	0ff 1 0 3 0	Def T 3 3 7 1 3	ot PF 4 1 3 3 0 3 3 1	12 19 17 5	4 0 0 1	3 1 2 3	0 0 1 0	Sti Min 1 32 1 30 0 35 0 34
 Richardson, Breanna Vivians, Victoria Alwal, Martha Dillingham, Dominique James, Jerica 	f f c	Total FG-FGA 3-9 7-17 6-7 1-6 1-7	FG-FGA 1-4 4-9 0-0 1-4 1-3	5-6 1-3 5-8 2-3 2-2	0ff 1 0 3 0 0	Def T 3 3 7 1 3 2	ot PF 4 1 3 3 0 3 3 1 2 4	12 19 17 5 5	4 0 1 5	3 1 2 3 1	0 0 1 0 0	<u>Sti</u> Min 1 32 1 30 0 35 0 34 3 26
 Richardson, Breanna Vivians, Victoria Alwal, Martha Dillingham, Dominique James, Jerica William, Morgan 	f f c g	Total FG-FGA 3-9 7-17 6-7 1-6 1-7 2-2	FG-FGA 1-4 4-9 0-0 1-4 1-3 0-0	5-6 1-3 5-8 2-3 2-2 0-0	0ff 1 0 3 0 0 2	Def T 3 3 7 1 3 2 0	ot PF 4 1 3 3 0 3 3 1 2 4 2 3	12 19 17 5 5 4	4 0 1 5 2	3 1 2 3 1 2	0 0 1 0 0	Stl Min 1 32 1 30 0 35 0 34 3 26 2 14
 Richardson, Breanna Vivians, Victoria Alwal, Martha Dillingham, Dominique James, Jerica William, Morgan Chapel, Ketara 	f f c g	Total FG-FGA 3-9 7-17 6-7 1-6 1-7 2-2 0-3	FG-FGA 1-4 4-9 0-0 1-4 1-3 0-0 0-1	5-6 1-3 5-8 2-3 2-2 0-0 0-0	0ff 1 0 3 0 0 2 0	Def T 3 3 7 1 3 2 0 1	ot PF 4 1 3 3 0 3 3 1 2 4 2 3 1 1	12 19 17 5 5 4 0	4 0 1 5 2 0	3 1 2 3 1 2 0	0 0 1 0 0 0	<u>Sti Min</u> 1 32 1 30 0 35 0 34 3 26 2 14 0 6
 Richardson, Breanna Vivians, Victoria Alval, Martha Dillingham, Dominique James, Jerica William, Morgan Chapel, Ketara Grant, Kendra 	f f c g	Total FG-FGA 3-9 7-17 6-7 1-6 1-7 2-2 0-3 1-6	FG-FGA 1-4 4-9 0-0 1-4 1-3 0-0 0-1 0-2	5-6 1-3 5-8 2-3 2-2 0-0 0-0 0-0 0-0	0ff 1 0 3 0 0 2 0 0 0 0	Def T 3 7 1 3 2 0 1 1	ot PF 4 1 3 3 0 3 3 1 2 4 2 3 1 1 1 1	12 19 17 5 5 4 0 2	4 0 1 5 2 0 0	3 1 2 3 1 2 0 0	0 0 1 0 0 0 0	Stl Min 1 32 1 30 0 35 0 34 3 26 2 14 0 6 0 11
 Richardson, Breanna Vivians, Victoria Alwal, Martha Dillingham, Dominique James, Jerica William, Morgan Chapel, Ketara Grant, Kendra Salter, LaKaris 	f f c g	Total <u>FG-FGA</u> 3-9 7-17 6-7 1-6 1-7 2-2 0-3 1-6 0-1	FG-FGA 1-4 4-9 0-0 1-4 1-3 0-0 0-1 0-2 0-1	5-6 1-3 5-8 2-3 2-2 0-0 0-0 0-0 0-0 0-0	0ff 1 0 3 0 0 2 0 0 0 0 0 0	Def T 3 7 1 3 2 0 1 1 0	ot PF 4 1 3 3 0 3 3 1 2 4 2 3 1 1 1 1 0 0	12 19 17 5 4 0 2 0	4 0 1 5 2 0 0	3 1 2 3 1 2 0 0 0	0 0 1 0 0 0 0 0	Stl Min 1 32 1 30 0 35 0 34 3 26 2 14 0 6 0 11 0 1
 Richardson, Breanna Vivians, Victoria Alwal, Martha Dillingham, Dominique James, Jerica William, Morgan Chapel, Ketara Grant, Kendra Salter, LaKaris Okorie, Chinwe 	f f c g	Total <u>FG-FGA</u> 3-9 7-17 6-7 1-6 1-7 2-2 0-3 1-6 0-1 1-2	FG-FGA 1-4 4-9 0-0 1-4 1-3 0-0 0-1 0-2 0-1 0-0	5-6 1-3 5-8 2-3 2-2 0-0 0-0 0-0 0-0 0-0 1-2	0ff 1 0 3 0 2 0 0 0 0 0 0 0 0	Def T 3 7 1 3 2 0 1 1 0 0 0	ot PF 4 1 3 3 0 3 2 4 2 3 1 1 1 1 0 0 0 0	12 19 17 5 4 0 2 0 3	4 0 1 5 2 0 0 0 0	3 1 2 3 1 2 0 0 0 0	0 0 1 0 0 0 0 0 0	Stl Min 1 32 1 30 0 35 0 34 3 26 2 14 0 6 0 11 0 5
 Richardson, Breanna Vivians, Victoria Alwal, Martha Dillingham, Dominique James, Jerica William, Morgan Chapel, Ketara Grant, Kendra Salter, LaKaris Okorie, Chinwe 	f f c g	Total <u>FG-FGA</u> 3-9 7-17 6-7 1-6 1-7 2-2 0-3 1-6 0-1	FG-FGA 1-4 4-9 0-0 1-4 1-3 0-0 0-1 0-2 0-1	5-6 1-3 5-8 2-3 2-2 0-0 0-0 0-0 0-0 0-0	0ff 1 0 3 0 0 2 0 0 0 0 0 0	Def T 3 7 1 3 2 0 1 1 0 0 0	ot PF 4 1 3 3 0 3 2 4 2 3 1 1 1 1 0 0 1 1 0 0	12 19 17 5 4 0 2 0	4 0 1 5 2 0 0	3 1 2 3 1 2 0 0 0	0 0 1 0 0 0 0 0	Stl Min 1 32 1 30 0 35 0 34 3 26 2 14 0 6 0 11 0 1
 Richardson, Breanna Vivions, Victoria Vivians, Victoria Alwal, Martha Dillingham, Dominique James, Jerica William, Morgan Chapel, Ketara Grant, Kendra Salter, LaKaris Okorle, Chinwe Carter, Savannah 	f f c g	Total <u>FG-FGA</u> 3-9 7-17 6-7 1-6 1-7 2-2 0-3 1-6 0-1 1-2	FG-FGA 1-4 4-9 0-0 1-4 1-3 0-0 0-1 0-2 0-1 0-0	5-6 1-3 5-8 2-3 2-2 0-0 0-0 0-0 0-0 0-0 1-2	Off 1 0 3 0 2 0 0 0 0 0 0 0 0 0 0 0 0 0	Def T 3 7 1 3 2 0 1 1 0 0 0 3	ot PF 4 1 3 3 0 3 2 4 2 3 1 1 1 1 0 0 1 1 0 0 0 4	12 19 17 5 5 4 0 2 0 3 0	4 0 1 5 2 0 0 0 0	3 1 2 3 1 2 0 0 0 0	0 0 1 0 0 0 0 0 0	Stl Min 1 32 1 30 0 35 0 34 3 26 2 14 0 6 0 11 0 5
aii Richardson, Breanna ai Wixians, Victoria billingham, Dominique James, Jerica billingham, Dominique James, Jerica billingham, Dominique James, Jerica billingham, Dominique James, Jerica billingham, Morgan Ganri, Lakaris billingham, Borgan Ganri, Bakaris carter, Savannah Totals FG % 13H Mar. 1-1.3.3.45.5% FG % 13H Mar. 1-1.3.3.45.5% FG % 13H Mar. 7-1.2.5.3.% William, You Hair, Triangham, Brich Korn Sa.3.45.5%	f f g g 5 2nd 5 2nd 5 2nd 5 2nd 5 2nd	Total FG-FGA 3-9 7-17 6-7 1-6 1-7 2-2 0-3 1-6 0-1 1-2 0-0 22-60 half: 7 half: 3 half: 3 half: 3 s Gonzalé	FG-FGA 1-4 4-9 0-0 1-4 1-3 0-0 0-1 0-2 0-1 0-0 0-0 7-24 27 25.5 -13 23.1 12 75.0 -2 -2 -2 -2 -2 -2 -2 -2 -2 -2	5-6 1-3 5-8 2-3 2-2 0-0 0-0 0-0 0-0 0-0 1-2 0-0 16-24 % Gar % Gar	Off 1 0 3 0 2 0 0 0 0 0 0 0 0 0 4 10 me: 2 me: 2	Def T 3 7 1 3 2 0 1 1 0 0 3 2 3 2 0 1 1 0 0 3 2 0 1 1 0 0 3 2 0 1 2 0 1 2 0 1 2 0 1 2 0 1 2 0 1 2 0 1 2 0 1 2 0 1 2 0 1 2 0 0 1 2 0 0 1 2 0 0 1 2 0 0 1 1 0 0 0 1 1 0 0 0 0 0 0 0 0 0 0 0 0 0	ot PF 4 1 3 3 0 3 1 2 4 2 1 1 1 1 0 0 0 1 0 4 7 4	12 19 17 5 5 4 0 2 0 3 0	4 0 1 5 2 0 0 0 0	3 1 2 3 1 2 0 0 0 0	0 0 1 0 0 0 0 0 1 0	Stl Min 1 32 1 30 0 35 0 34 2 14 0 6 0 11 0 5 0 6
 Richardson, Breanna Wicians, Victoria Wivans, Victoria Wivans, Victoria Dillingham, Dominique James, Jerica William, Morgan Chapel, Ketara Grant, Kendra Glater, LaKaris Okorie, Chinwe Carter, Savannah Team Teats Teis 141417, 15-33, 45, 5% Sirt Half: 4-11, 36.4% Firs's 1st Half: 7-12, 58.3% Oricalis. Bob Trammell, Eric Kor Fenhadia Jouis: RENTUCKY-Men 	f f g g 5 2nd 5 2nd 5 2nd 5 2nd 5 2nd	Total FG-FGA 3-9 7-17 6-7 1-6 1-7 2-2 0-3 1-6 0-1 1-2 0-0 22-60 half: 7 half: 3 half: 3 half: 3 s Gonzalé	FG-FGA 1-4 4-9 0-0 1-4 1-3 0-0 0-1 0-2 0-1 0-0 0-0 7-24 27 25.5 -13 23.1 12 75.0 -2 -2 -2 -2 -2 -2 -2 -2 -2 -2	5-6 1-3 5-8 2-3 2-2 0-0 0-0 0-0 0-0 0-0 1-2 0-0 16-24 % Gar % Gar	Off 1 0 3 0 2 0 0 0 0 0 0 0 0 0 4 10 me: 2 me: 2	Def T 3 7 1 3 2 0 1 1 0 0 3 2 3 2 0 1 1 0 0 3 2 0 1 1 0 0 3 2 0 1 2 0 1 2 0 1 2 0 1 2 0 1 2 0 1 2 0 1 2 0 1 2 0 1 2 0 1 2 0 0 1 2 0 0 1 2 0 0 1 2 0 0 1 1 0 0 0 1 1 0 0 0 0 0 0 0 0 0 0 0 0 0	ot PF 4 1 3 3 0 3 1 2 4 2 1 1 1 1 0 0 1 1 0 0 1 1 0 0 3 2.22 3 3 3 3 1 1 0 0 3 2.22 3 3	12 19 17 5 5 4 0 2 0 3 0	4 0 1 5 2 0 0 0 0	3 1 2 3 1 2 0 0 0 0	0 0 1 0 0 0 0 0 1 0	Stl Min 1 32 1 30 0 35 0 34 2 14 0 6 0 11 0 5 0 6 7 2000 Deadba Rebound
aii Richardson, Breanna ai Wixians, Victoria bi Wixians, Victoria aii Mixians, Victoria billingham, Dominique James, Jerica billingham, Dominique James, Jerica billingham, Morgan Salter, LaKaris billingham, Karis Salter, LaKaris billingham, Sayannah Totals Totals Salter, 14.43 FG % 1st Hatr. 15.33 Schreicht fullt 1.7.25 Schreit fullt 1.7.25 Schreit fullt 1.7.25	f f g g g 5 2nd 5 2nd 5 2nd 5 2nd 5 2nd 5 2nd 6 MIS	Total FG-FGA 3-9 7-17 6-7 1-6 1-7 2-2 0-3 1-6 0-1 1-2 0-0 22-60 1half: 3 half: 9 s Gonzak SISSIPPI	FG-FGA 1-4 4-9 0-0 1-4 1-3 0-0 0-1 0-2 0-1 0-0 0-0 7-24 27 25.5 -13 23.1 12 75.0 -2 -2 -2 -2 -2 -2 -2 -2 -2 -2	5-6 1-3 5-8 2-3 2-2 0-0 0-0 0-0 0-0 0-0 1-2 0-0 16-24 % Gar % Gar	Off 1 0 3 0 2 0 0 0 0 0 0 0 0 0 4 10 me: 2 me: 2	Def T 3 7 1 3 2 0 1 1 0 0 3 2 3 2 0 1 1 0 0 3 2 0 1 1 0 0 3 2 0 1 2 0 1 2 0 1 2 0 1 2 0 1 2 0 1 2 0 1 2 0 1 2 0 1 2 0 1 2 0 0 1 2 0 0 1 2 0 0 1 2 0 0 1 1 0 0 0 1 1 0 0 0 0 0 0 0 0 0 0 0 0 0	ot PF 4 1 3 3 0 3 1 2 4 2 1 1 1 1 0 0 1 1 0 0 1 1 0 0 3 2.22 3 3 3 3 1 1 0 0 3 2.22 3 3	12 19 17 5 5 4 0 2 0 3 0 67	4 0 1 5 2 0 0 0 0 0 0 0	3 1 2 3 1 2 0 0 0 0	0 0 1 0 0 0 0 0 1 0	Stl Min 1 32 1 30 0 35 0 34 2 14 0 6 0 11 0 5 0 6 7 200 Desadba Rebounder 4 4
aii Richardson, Breanna aii Nivians, Ucitoria billingham, Dominique James, Jerica ai William, Morgan aii ai Chapel, Ketara di Grant, Kendra di Grant, Kendra care, Chamber, Savannah Totals FG % 131 Haff	f f g g g 5 2nd 5 2nd 5 2nd 5 2nd 5 2nd 5 2nd 6 MIS	Total FG-FGA 3-9 7-17 6-7 1-6 1-7 2-2 0-3 1-6 0-1 1-2 0-0 22-60 half: 7 half: 3 half: 9 \$ Gonzald SISSIPPI 2nd Tr	FG-FGA 1-4 4-9 0-0 1-4 1-3 0-0 0-1 0-2 0-1 0-2 0-1 0-0 0-0 7-24 -27 25.5 -13 23.1 -12 75.0 ≥2 STATE-N	5-6 1-3 5-8 2-3 2-2 0-0 0-0 0-0 0-0 0-0 1-2 0-0 16-24 % Gar % Gar	Off 1 1 0 3 0 0 0 0 0 0 0 0 0 0 0 0 0	Def T 3 7 1 3 2 0 1 1 0 0 3 2 3 2 0 1 1 0 0 3 2 0 1 1 0 0 3 2 0 1 2 0 1 2 0 1 2 0 1 2 0 1 2 0 1 2 0 1 2 0 1 2 0 1 2 0 1 2 0 0 1 2 0 0 1 2 0 0 1 2 0 0 1 2 0 0 1 2 0 0 1 2 0 0 1 2 0 0 1 1 0 0 0 0 0 0 0 0 0 0 0 0 0	ot PF 4 1 3 3 0 3 2 4 2 4 2 4 1 1 1 1 0 0 1 1 0 0 13 22 36.7% 66.7%	12 19 17 5 5 4 0 2 0 3 0 67	4 0 0 1 5 2 0 0 0 0 0 0 0 0 0	3 1 2 3 1 2 0 0 0 0 0 0 12	0 0 1 0 0 0 0 0 0 0 1 0 2	Stil Min 1 32 1 30 0 35 0 34 2 6 0 11 0 5 0 6 7 200 Deadba Rebound: 4 4

Notables: UK won its ninth straight over MSU ... Epps' 31 points were the second-most in a UK SEC Tournament game ... UK used a 30-6 run to claw back from a 15-point second-half deficit with 15:18 to go, the 10th-largest comeback in school history.

1			VANI	DERBIL	e Game T vs KE Little Roc	NTL	ску	1		s				5	
VÆ	NDERBILT 61 • 15-16	•													
	Plaver		Total	3-Ptr FG-FGA	ET ETA		ounc Def 1		PF	тр	А	то	DIF	Stil	Min
21	Heather Bowe	f	2-3	0-0	0-0	0	1	1	3	4	3	10	1	0	20
21	Margu'es Webb	f	5-8	0-0	8-13	2	3	5	2	18	2	3	ò	ö	20
01	Rebekah Dahlman	g	3-12	2-8	2-3	1		10	5	10	2	2	1	3	36
15	Jasmine Jenkins	g	5-9	0-0	2-3	3	í	4	4	12	õ	4	1	1	36
41	Paris Kea	g	5-13	0-0	0-0	ō	2	2	1	10	5	2	2	ó	39
03	Rachel Bell	5	1-2	1-2	0-0	ō	0	ō	1	3	ō	ō	ō	ō	8
13	A. Caron-Goudreau		1-2	0-0	0-1	ō	ō	ō	3	2	ō	1	ō	ō	8
25	Morgan Batey		1-5	0-0	0-0	0	4	4	0	2	2	0	0	0	22
44	Rayte'a Long		0-0	0-0	0-0	0	1	1	1	0	0	0	1	0	3
_	Team					3	1	4	1			2			
-	Totals 5 % 1st Half: 11-28 39.3%		23-54	3-10	12-20	9	22	31	21	61	14	15	6	- 4	200
	5 % 1st Half: 2-4 50.0% T % 1st Half: 1-4 25.0%	2nd	i half: 12 i half: 1 i half: 11	-6 16.7	% Gan	ne: 2 ne: 3	3-10		0%						eadbal bound 4,4
KE	T % 1st Half: 1-4 25.0%	2nd	i half: 1 i half: 11 Total	-6 16.3 -16 68.8 3-Ptr	'% Gan I% Gan	ne: 1 Ret	3-10 2-20	30 60	0% 0%					R	sbound 4,4
F KE	T % 1st Half: 1-4 25.0% ENTUCKY 67 • 22-8 Player	2nc 2nc	Total	-6 16.7 -16 68.8 3-Ptr FG-FGA	% Gan % Gan FT-FTA	ne: 1 Ret	3-10 2-20 oounc	30 60 1s Tot	0% 0% PF	ТР		то		R	2bound 4,4 <u>Min</u>
F KE ## 12	T % 1st Half: 1-4 25.0% ENTUCKY 67 • 22-8 Player Sidney, Jelleah	2nd 2nd	Total FG-FGA	-6 16.7 -16 68.8 3-Ptr FG-FGA 0-0	% Gan % Gan FT-FTA 0-0	ne: 1 Ret Off	3-10 2-20 oound Def 1 4	30 60 ds Tot 5	0% 0% PF 3	0	1	2	0	R Stl	Min 16
F KE ## 12 50	T % 1st Half: 1-4 25.0% ENTUCKY 67 • 22-8 Player Sidney, Jelleah Bishop, Azia	2nd 2nd f c	Total FG-FGA 0-2 0-3	-6 16. -16 68.8 3-Ptr FG-FGA 0-0 0-0	% Gan % Gan FT-FTA 0-0 1-2	Ret Off	3-10 2-20 00und Def 1 4 0	30 60 1s Tot 5 6	0% 0% PF 3 4	0	1	2 2	0 2	R Stl 1 0	Min 16 18
F KE 12 50 00	 N 1st Hair: 1-4 25.0% ENTUCKY 67 • 22-8 Player Sidney, Jelleah Bishop, Azia O'Neill, Jennifer 	2nd 2nd f c g	Total FG-FGA 0-2 0-3 6-17	-6 16.7 -16 68.8 3-Ptr FG-FGA 0-0 0-0 4-10	% Gan % Gan FT-FTA 0-0 1-2 3-5	ne: 1 Ret Off 1 6 1	3-10 2-20 00und 0 <u>Def 1</u> 4 0 3	30. 60 1s 1s 5 6 4	0% 0% PF 3 4 1	0 1 19	1 1 1	2 2 5	0 2 0	R Stl 1 0 0	Min 16 18 36
F KE 12 50 00 13	7 % 1st Haif: 1-4 25.0% ENTUCKY 67 • 22-8 Player Sidney, Jelleah Bishop, Azia O'Neill, Jennifer Goss, Bria	2nd 2nd 2nd g g	Total FG-FGA 0-2 0-3 6-17 3-9	-6 16.1 -16 68.8 3-Ptr FG-FGA 0-0 0-0 4-10 0-3	% Gan % Gan 0-0 1-2 3-5 2-2	ne: 1 Ret Off 1 6 1 0	3-10 2-20 00unc Def 1 4 0 3 5	30 60 1s Tot 5 6 4 5	0% 0% PF 3 4 1 2	0 1 19 8	1 1 1 1	2 2 5 2	0 2 0 0	R Stl 1 0 1	Min 16 18 36 36
F KE 12 50 00	T % 1st Hair: 1-4 25.0% ENTUCKY 67 • 22-8 Player Sidney, Jelleah Bishop, Azia O'Neill, Jennifer Goss, Bria Epps, Makayla	2nd 2nd f c g	Total FG-FGA 0-2 0-3 6-17 3-9 3-6	-6 16.1 -16 68.8 <u>3-Ptr</u> <u>FG-FGA</u> 0-0 0-0 4-10 0-3 0-0	% Gan % Gan 0-0 1-2 3-5 2-2 2-4	Ret Off 1 6 1 0 0	3-10 2-20 00und Def 1 4 0 3 5 5 5	30 60 1s 5 6 4 5 5	0% 0% PF 3 4 1 2 0	0 1 19 8 8	1 1 1 5	2 2 5 2 1	0 2 0 0 0	R Stl 1 0 1 0	Min 16 18 36
F KE 12 50 00 13 25	T % 1st Hair: 1-4 25.0% INTUCKY 67 • 22-8 Player Sidney, Jelleah Bishop, Azia O'Neill, Jennifer Goss, Bria Epps, Makayla Goodin-Rogers, Kyvin	2nd 2nd 2nd g g	Total FG-FGA 0-2 0-3 6-17 3-9	-6 16.1 -16 68.8 3-Ptr FG-FGA 0-0 0-0 4-10 0-3	% Gan % Gan 0-0 1-2 3-5 2-2	ne: 1 Ret Off 1 6 1 0	3-10 2-20 00unc Def 1 4 0 3 5 5 5 1	30 60 1s 5 6 4 5 5 1	0% 0% PF 3 4 1 2 0 4	0 1 19 8 8 2	1 1 1 5 0	2 2 5 2	0 2 0 0	Stl 1 0 1 0 0	Min 16 18 36 36 28
F KE 12 50 00 13 25 05	T % 1st Hait: 1-4 25.0% INTUCKY 67 • 22-8 Player Sidney, Jelleah Bishop, Azia O'Neill, Jennifer Goss, Bria Epps, Makayla Goodin-Rogers, Kyvin Harper, Linnae	2nd 2nd 2nd g g	Total FG-FGA 0-2 0-3 6-17 3-9 3-6 1-1	-6 16.7 -16 68.8 <u>FG-FGA</u> 0-0 0-0 4-10 0-3 0-0 0-0 0-0	% Gan % Gan 0-0 1-2 3-5 2-2 2-4 0-0	Ret Off 1 6 1 0 0	3-10 2-20 00und Def 1 4 0 3 5 5 5	30 60 1s 5 6 4 5 5	0% 0% PF 3 4 1 2 0	0 1 19 8 8	1 1 1 5	2 2 5 2 1 0	0 2 0 0 0 0	R Stl 1 0 1 0	Min 16 18 36 28 11
F KE 12 50 00 13 25 05 15	T % 1st Hair: 1-4 25.0% INTUCKY 67 • 22-8 Player Sidney, Jelleah Bishop, Azia O'Neill, Jennifer Goss, Bria Epps, Makayla Goodin-Rogers, Kyvin	2nd 2nd 2nd g g	Total FG-FGA 0-2 0-3 6-17 3-9 3-6 1-1 9-15	-6 16.1 -16 68.8 <u>FG-FGA</u> 0-0 0-0 4-10 0-3 0-0 0-0 0-0 0-0 0-0	% Gan % Gan 0-0 1-2 3-5 2-2 2-4 0-0 0-1	Ret Off 1 6 1 0 0 4	3-10 2-20 00unc Def 1 4 0 3 5 5 1 3	30 60 1s Tot 5 6 4 5 5 1 7	0% 0% PF 3 4 1 2 0 4 1	0 1 19 8 2 18	1 1 1 5 0 2	2 5 2 1 0 3	0 2 0 0 0 0 0	Stl 1 0 1 0 1 0 1	Min 16 18 36 28 11 26
F KE 12 50 00 13 25 05 15 35	T % 1st Hait: 1-4 25.0% INTUCKY 67 • 22-8 Player Sidney, Jelleah Bishop, Azia O'Neilli, Jennifer Goss, Bria Epps, Makayla Goodin-Rogers, Kyvin Harper, Linnae Jennings, Alexis	2nd 2nd 2nd g g	Total FG-FGA 0-2 0-3 6-17 3-9 3-6 1-1 9-15 2-4	-6 16.7 -16 68.8 -16 68.8 -16 68.8 -16 68.8 -0-0 0-0 0-0 0-0 0-0 0-0 0-0 0-2	% Gan % Gan % Gan 0-0 1-2 3-5 2-2 2-4 0-0 0-1 5-7	Ret Off 1 6 1 0 0 4 0	3-10 2-20 00unc Def 1 4 0 3 5 5 1 3 0	30 60 1s Tot 5 6 4 5 5 4 5 1 7 0	0% 0% PF 3 4 1 2 0 4 1 2	0 1 19 8 2 18 9	1 1 1 5 0 2 0	2 2 5 2 1 0 3 0	0 2 0 0 0 0 0 1	Stl 1 0 1 0 1 0 1	Min 16 18 36 28 11 26 14
F KE 12 50 00 13 25 05 15 35	T % 1st Hait: 1-4 25.0% NTUCKY 67 • 22-8 Player Sidney, Jelleah Bishop, Azia O'Neill, Jennifer Goss, Bria Goodin-Rogers, Kyvin Harper, Linnae Jennings, Alexis Rice, Alyssa	2nd 2nd 2nd g g	Total FG-FGA 0-2 0-3 6-17 3-9 3-6 1-1 9-15 2-4	-6 16.7 -16 68.8 -16 68.8 -16 68.8 -16 68.8 -0-0 0-0 0-0 0-0 0-0 0-0 0-0 0-2	% Gan % Gan % Gan 0-0 1-2 3-5 2-2 2-4 0-0 0-1 5-7	Ret Off 1 6 1 0 0 4 0 1	3-10 2-20 Def 1 4 0 3 5 5 1 3 0 3 2	30. 60. 1s 5 6 4 5 5 4 5 1 7 0 4	0% 0% PF 3 4 1 2 0 4 1 2	0 1 19 8 2 18 9	1 1 1 5 0 2 0	2 2 5 2 1 0 3 0	0 2 0 0 0 0 0 1	Stl 1 0 1 0 1 0 1	Min 16 18 36 28 11 26 14
F KE 12 50 00 13 25 05 15 35 45 F 03F6 F 00 00 00 00 00 00 00 00 00	T % tait lair: 1-4 25.0% SNTUCKY 67 • 22-8 Player Sidney, Jelleah Bishop, Azia O'Neill, Jennifer Goodin-Rogers, Kyvin Harper, Linnae Jannings, Jekxis Totals Totals 3 % tait lair. 1-2 24.4% 5 % tait lair. 1-2 04.0% 5 % tait lair. 1-6 16.7% clais: Dee Kantner, Camron D	2nc 2nc 2nc 2nc 9 9 9 9 9 9 9 9 9 9	half: 1 I half: 11 Total FG-FGA 0-2 0-3 6-17 3-9 3-6 1-1 9-15 2-4 1-5 25-62 half: 13 half: 14 half: 24	-6 16. -16 68.8 3-Ptr FG-FGA 0-0 0-0 4-10 0-3 0-0 0-0 0-2 0-0 4-15 -30 46.7 -15 60.6 -15 80.6 Steratore	% Gar % Gar % Gar 0-0 1-2 3-5 2-2 2-4 0-0 0-1 5-7 0-0 13-21 % Gar % Gar	Reb Off 1 6 1 0 0 0 4 0 1 2 15 ne: 2 1e: 2	3-10 2-20 00unc Def 1 4 0 3 5 5 1 3 0 3 2 26 5-62	30,60 60 5 5 6 4 5 5 1 7 0 4 4 4 4 1 40 26	0% 0% 3 4 1 2 0 4 1 2 3 20 3% 7%	0 1 19 8 2 18 9 2	1 1 1 5 0 2 0	2 5 2 1 0 3 0 1	0 2 0 0 0 0 1 1	Stl 1 0 0 1 0 0 1 1 0 4	Min 16 18 36 28 11 26 14 15
F KE 12 50 00 13 25 05 15 35 45 Ff 3Ff F Offi Tec	1 % 131 Hair: 1-4 25.0% INTUCKY 67 • 22-8 Player Sidney, Jellead D'Neill, Jennifer Gooss, Bria Epps, Makayla Goodin-Rogers, Kyvin Harper, Linnae Jennings, Alexis Rice, Alyssa Team Totals 3 % 131 Hair: 11-32 34.4% 3 % 131 Hair: 1-0 16.0% 3 % 131 Hair: 1-0 16.0%	2nc 2nc 2nc 2nc 9 9 9 9 9 9 9 9 9 9	half: 1 I half: 11 Total FG-FGA 0-2 0-3 6-17 3-9 3-6 1-1 9-15 2-4 1-5 25-62 half: 13 half: 14 half: 24	-6 16. -16 68.8 3-Ptr FG-FGA 0-0 0-0 4-10 0-3 0-0 0-0 0-2 0-0 4-15 -30 46.7 -15 60.6 -15 80.6 Steratore	% Gar % Gar % Gar 0-0 1-2 3-5 2-2 2-4 0-0 0-1 5-7 0-0 13-21 % Gar % Gar	Reb Off 1 6 1 0 0 0 4 0 1 2 15 ne: 2 1e: 2	3-10 2-20 Def 1 4 0 3 5 5 1 3 0 3 2 26 5-62 4-15	30,60 60 5 5 6 4 5 5 1 7 0 4 4 4 4 1 40 26	0% 0% 3 4 1 2 0 4 1 2 3 20 3% 7%	0 1 19 8 2 18 9 2	1 1 1 5 0 2 0	2 5 2 1 0 3 0 1	0 2 0 0 0 0 1 1	Stl 1 0 0 1 0 0 1 1 0 4	Min 16 18 36 28 11 26 14 15 200 teadball sbound
F KE 12 50 00 13 25 05 15 35 45 F 0 3F 0 F 0 0 0 0 0 0 0 0 0 0 0 0 0	1 % 131 Hair: 1-4 25.0% SNTUCKY 67 • 22-8 Player Sidney, Jelleah Bishop, Azia O'Neill, Jennifer Goodin-Rogers, Kyvin Harper, Linnae Goodin-Rogers, Kyvin Harper, Linnae Rice, Alyssa Team Totals 3 % 131 Hair: 11-32 34.4% 3 % 131 Hair: 11-32 34.4% 3 % 131 Hair: 11-32 04.4% 3 % 131 Hair: 11-0 10.0% 7 % 131 Hair: 11-0 10.0% 7 % 131 Hair: 11-0 10.0% 7 % 131 Hair: 11-0 10.0%	2nc 2nc 2nc 2nc 9 9 9 9 9 9 9 9 9 9	I half: 1 I half: 11 Total FG-FGA 0-2 0-3 6-17 3-9 3-6 1-1 9-15 2-4 1-5 25-62 1 half: 12 1 half: 12 9e, Frank ENTUCKY	-6 16.: -16 68.: 3-Ptr FG-FGA 0-0 0-0 0-0 0-0 0-0 0-0 0-0 0-0 0-0 0-	% Gar % Gar % Gar 0-0 1-2 3-5 2-2 2-4 0-0 0-1 5-7 0-0 13-21 % Gar % Gar	Reb Off 1 6 1 0 0 0 4 0 1 2 15 ne: 2 1e: 2	3-10 2-20 Def 1 4 0 3 5 5 1 3 0 3 2 26 5-62 4-15	30,60 60 5 5 6 4 5 5 1 7 0 4 4 4 4 1 40 26	0% 0% 3 4 1 2 0 4 1 2 3 20 3% 7%	0 1 19 8 2 18 9 2	1 1 5 0 2 0 0	2 5 2 1 0 3 0 1	0 2 0 0 0 0 1 1	Stl 1 0 0 1 0 0 1 1 0 4 L R	Min 16 18 36 28 11 26 14 15 200 teadball sbound
F KE 12 50 00 13 25 05 15 35 45 F 0 3F 0 F 0 0 0 0 0 0 0 0 0 0 0 0 0	** 131 Hair: 1-4 25.0% INTUCKY 67 • 22-8 Player Sidney, Jeltaah Böhop, Aa Böhop, Aa Böhop, Aa Gods, Bria Eps, Makayla Goodin-Rogers, Kyvin Harper, Linnae Jennings, Alexis Rice, Alyssa Team Totals 3 % 1st Haif: 1-32 34.4% 3 % 1st Haif: 1-10 10.0% 7 % 1st Haif: 1-6 16.7% Andical Roule: NADREBRIL-Tchaneron Inhicial roule: NADREBRIL-Tchaneron Inhicial roule: nicalaria: 1-62 7% 1	2nc 2nc 2nc 2nc 2nc 2nc 2nc 2nc 2nc 2nc	I half: 1 i half: 11 Total FG-FGA 0-2 0-3 0-17 3-9 3-6 1-1 9-15 2-4 1-5 2-4 1-5 25-62 Half: 14 Half: 14 Half: 14 Yee, Frank ENTUCKY 2nd To	-6 16. -16 68.8 3-Ptr FG-FGA 0-0 0-0 4-10 0-3 0-0 0-0 0-2 0-0 4-15 -30 46.7 -15 60.6 -15 80.6 Steratore	% Gar % Gar % Gar 0-0 1-2 3-5 2-2 2-4 0-0 0-1 5-7 0-0 13-21 % Gar % Gar	Reb Off 1 6 1 0 0 0 4 0 1 2 15 ne: 2 1e: 2	3-10 2-20 Def 1 4 0 3 5 5 1 3 0 3 2 26 5-62 4-15	30.60 60 15 5 6 4 5 5 1 7 7 0 4 4 4 4 1 0 4 4 4 1	0% 0% 3 4 1 2 3 4 1 2 3 3% 7% 9%	0 1 19 8 8 2 18 9 2 67	1 1 5 0 2 0 0	2 5 2 1 0 3 0 1	0 2 0 0 0 0 0 1 1 1	Stl 1 0 0 1 0 0 1 1 0 0 1 1 0 0 1 1 0 0 1 1 0 0 1 1 0 0 1 0 0 1 0 0 1 0 0 1 0 0 0 1 0 0 0 1 0 0 0 1 0 0 0 0 0 0 0 0 0 0 0 0 0	Min 16 18 36 28 11 26 14 15 200 teadball sbound

Notables: UK won its ninth straight over Vanderbilt ... UK jumped out to a 16-2 lead to start the game, behind 10 early points from Harper ... VU closed the half on a 20-8 run to take a 25-24 lead into the locker room ... O'Neill scored 16 of her game-high 19 points in the second half ... Hit a game-high four 3s, including three in the second half ... Bishop tied her second high with six offensive boards.

#13/15 KENTUCKY 67, VANDERBILT 61



THE STAT CREW SYSTEM #12/11 Kentucky Combined Team Statistics (as of Mar 07, 2015) All games



RECORD:	OVERALL	HOME	AWAY	NEUTRAL
ALL GAMES	23-8	13-2	6-5	4-1
CONFERENCE	10-6	6-2	4-4	0-0
NON-CONFERENCE	13-2	7-0	2-1	4-1

					Total		3-Poir	nt	F-Thro	w		Rebou	unds									
##	Player	gp-gs	min	avg	fg-fga	fg%	3fg-fga	3fg%	ft-fta	ft%	off	def	tot	avg	pf	dq	а	to	blk	stl	pts	avg
25	Epps, Makayla	31-19	1000	32.3	164-369	.444	22-71	.310	104-150	.693	44	104	148	4.8	32	0	90	63	4	38	454	14.6
00	O'Neill, Jennifer	30-17	911	30.4	138-383	.360	50-158	.316	108-149	.725	18	81	99	3.3	86	4	65	81	7	41	434	14.5
15	Harper, Linnae	31-17	811	26.2	148-383	.386	8-40	.200	45-89	.506	89	124	213	6.9	65	0	45	83	5	59	349	11.3
03	Thompson, Janee	17-17	522	30.7	56-149	.376	9-31	.290	50-64	.781	8	40	48	2.8	40	2	52	58	3	29	171	10.1
13	Goss, Bria	25-25	701	28.0	64-163	.393	15-60	.250	75-91	.824	37	57	94	3.8	57	1	32	41	7	36	218	8.7
35	Jennings, Alexis	31-3	539	17.4	82-181	.453	11-41	.268	64-87	.736	47	71	118	3.8	77	1	7	39	21	18	239	7.7
50	Bishop, Azia	31-22	669	21.6	86-155	.555	0-2	.000	29-72	.403	82	92	174	5.6	100	6	18	65	52	30	201	6.5
05	Goodin-Rogers, Kyvin	31-15	399	12.9	36-124	.290	19-59	.322	36-54	.667	37	58	95	3.1	59	1	3	26	10	19	127	4.1
45	Rice, Alyssa	31-10	444	14.3	27-80	.338	0-0	.000	28-46	.609	33	48	81	2.6	93	3	7	34	20	8	82	2.6
12	Sidney, Jelleah	18-10	202	11.2	12-47	.255	1-7	.143	6-12	.500	24	40	64	3.6	38	0	11	17	5	15	31	1.7
24	Coe, Jaycee	15-0	77	5.1	4-26	.154	2-21	.095	0-0	.000	1	4	5	0.3	5	0	4	3	2	1	10	0.7
	Team										91	60	151					6				
	Total	31	6275		817-2060	.397	137-490	.280	545-814	.670	511	779	1290	41.6	652	18	334	516	136	294	2316	74.7
	Opponents	31	6276		756-1879	.402	135-450	.300	472-697	.677	431	844	1275	41.1	674	-	374	671	158	209	2119	68.4

TEAM STATISTICS	UK	OPP	_	Date	Opponent		Score	Att.
SCORING	2316	2119		11/14/14	APPALACHIAN STATE	W	111-74	4887
Points per game	74.7	68.4		11/17/14	#8/9 BAYLOR	W	74-64	22075
Scoring margin	+6.4	-		11/19/14	MOREHEAD STATE	W	91-62	5923
FIELD GOALS-ATT	817-2060	756-1879		11/22/14	at Central Michigan	W	71-68	2361
Field goal pct	.397	.402	1	11/27/14	vs Illinois	L	71-77	1978
3 POINT FG-ATT	137-490	135-450	1	11/28/14	vs Oklahoma	Wot	92-88	1988
3-point FG pct	.280	.300	1	11/29/14	vs USF	W	61-57	2347
3-pt FG made per game	4.4	4.4		12/3/14	NORTHERN KENTUCKY	W	82-64	4615
FREE THROWS-ATT	545-814	472-697		12/7/14	at #7/7 Louisville	W	77-68	14862
Free throw pct	.670	.677		12/12/14	MIDDLE TENNESSEE	W	78-62	4761
F-Throws made per game	17.6	15.2		12/14/14	BELMONT	W	71-55	5365
REBOUNDS	1290	1275		12/21/14	at #13/13 Duke	L	68-89	6043
Rebounds per game	41.6	41.1		12/28/14	TENNESSEE STATE	W	87-75	5810
Rebounding margin	+0.5	-	*	01/02/15	at Alabama	W	78-66	2654
ASSISTS	334	374	*	01/04/15	OLE MISS	W	64-58	6162
Assists per game	10.8	12.1	*	01/08/15	AUBURN	W	78-57	4587
TURNOVERS	516	671	*	01/11/15	at #1/1 South Carolina	L	60-68	17156
Turnovers per game	16.6	21.6	*	01/15/15	FLORIDA	W	62-56	5134
Turnover margin	+5.0	-	*	01/18/15	at LSU	L	79-84	3820
Assist/turnover ratio	0.6	0.6	*	01/25/15	at Mizzou	W	83-69	2471
STEALS	294	209	*	01/29/15	#6/6 TENNESSEE	L	72-73	7407
Steals per game	9.5	6.7	*	02/01/15	#21/20 GEORGIA	W	80-72	6991
BLOCKS	136	158	*	02/08/15	at Vanderbilt	W	82-68	4235
Blocks per game	4.4	5.1	*	02/12/15	#13/15 MISSISSIPPI STATE	Wo2	92-90	5100
ATTENDANCE	101893	85370	*	02/15/15	at #6/6 Tennessee	L	58-72	16013
Home games-Avg/Game	15-6793	11-6659	*	02/19/15	#15/15 TEXAS A&M	L	69-81	5516
Neutral site-Avg/Game	-	5-2425	*	02/23/15	at Ole Miss	L	59-67	1017
			*	02/26/15	at ARKANSAS	W	56-51	2614
Score by Periods 1st			*	03/01/15	#2/2 SOUTH CAROLINA	W	67-56	7560
#12/11 Kentucky 1086		9 2316	2	03/05/15	vs VANDERBILT	W	67-61	1622
Opponents 1009	1085 18	7 2119	2	03/06/15	vs #11/13 Mississippi State	W	76-67	4189

* = Conference game

1 - Paradise Jam - St. Thomas, Virgin Islands (UVI Sports and Fitness Center) 2 - SEC Tournament - Little Rock, Ark. (Verizon Arena)



THE STAT CREW SYSTEM #12/11 Kentucky Combined Team Statistics (as of Mar 07, 2015) SEC Tournament



RECORD:	OVERALL	HOME	AWAY	NEUTRAL
ALL GAMES	2-0	0-0	0-0	2-0
CONFERENCE	0-0	0-0	0-0	0-0
NON-CONFERENCE	2-0	0-0	0-0	2-0

					Tota	l	3-Poi	nt	F-Thre	W	I	Rebou	nds									
##	Player	gp-gs	min	avg	fg-fga	fg%	3fg-fga	3fg%	ft-fta	ft%	off	def	tot	avg	pf	dq	а	to	blk	stl	pts	avg
25	Epps, Makayla	2-2	66	33.0	15-27	.556	2-5	.400	7-11	.636	0	10	10	5.0	1	0	7	6	0	1	39	19.5
00	O'Neill, Jennifer	2-2	65	32.5	11-27	.407	6-14	.429	9-13	.692	1	7	8	4.0	5	0	3	6	0	0	37	18.5
15	Harper, Linnae	2-0	38	19.0	9-16	.563	0-0	.000	0-1	.000	4	3	7	3.5	5	0	2	6	0	2	18	9.0
13	Goss, Bria	2-2	71	35.5	3-12	.250	0-5	.000	10-10	1.000	2	10	12	6.0	4	0	3	6	0	2	16	8.0
35	Jennings, Alexis	2-0	37	18.5	4-8	.500	0-2	.000	6-9	.667	0	4	4	2.0	4	0	0	1	2	3	14	7.0
50	Bishop, Azia	2-2	35	17.5	4-9	.444	0-0	.000	2-4	.500	7	2	9	4.5	6	0	1	4	2	0	10	5.0
05	Goodin-Rogers, Kyvin	2-0	31	15.5	3-6	.500	1-2	.500	0-0	.000	2	2	4	2.0	7	0	0	0	1	0	7	3.5
45	Rice, Alyssa	2-0	27	13.5	1-5	.200	0-0	.000	0-0	.000	1	5	6	3.0	3	0	0	1	1	0	2	1.0
12	Sidney, Jelleah	2-2	30	15.0	0-3	.000	0-0	.000	0-0	.000	1	9	10	5.0	6	0	2	2	1	2	0	0.0
	Team										4	5	9									
	Total	2	400		50-113	.442	9-28	.321	34-48	.708	22	57	79	39.5	41	0	18	32	7	10	143	71.5
	Opponents	2	400		45-114	.395	10-34	.294	28-44	.636	19	45	64	32.0	43	-	26	27	8	11	128	64.0

SCORING 143 128 Points per game 71.5 64.0 Scoring margin +7.5 - FIELD GOALS-ATT 50-113 45-114 Field goal pct .442 .395 3 POINT FG-ATT 9-28 10-34 3-point FG pct .321 .294 3-pt FG made per game 4.5 5.0 FREE THROWS-ATT 34-48 28-44 Free throw pct .708 .636 F-Throws made per game 17.0 14.0 REBOUNDS 79 64 Rebounds per game 39.5 32.0
Scoring margin +7.5 - FIELD GOALS-ATT 50-113 45-114 Field goal pct .442 .395 3 POINT FG-ATT 9-28 10-34 3-point FG pct .321 .294 3-pt FG made per game 4.5 5.0 FREE THROWS-ATT 34-48 28-44 Free throw pct .708 .636 F-Throws made per game 17.0 14.0 REBOUNDS 79 64
FIELD GOALS-ATT 50-113 45-114 Field goal pct .442 .395 3 POINT FG-ATT 9-28 10-34 3-point FG pct .321 .294 3-pt FG made per game 4.5 5.0 FREE THROWS-ATT 34-48 28-44 Free throw pct .708 .636 F-Throws made per game 17.0 14.0 REBOUNDS 79 64
FIELD GOALS-ATT 50-113 45-114 Field goal pct .442 .395 3 POINT FG-ATT 9-28 10-34 3-point FG pct .321 .294 3-pt FG made per game 4.5 5.0 FREE THROWS-ATT 34-48 28-44 Free throw pct .708 .636 F-Throws made per game 17.0 14.0 REBOUNDS 79 64
3 POINT FG-ATT 9-28 10-34 3-point FG pct .321 .294 3-pt FG made per game 4.5 5.0 FREE THROWS-ATT 34-48 28-44 Free throw pct .708 .636 F-Throws made per game 17.0 14.0 REBOUNDS 79 64
3 POINT FG-ATT 9-28 10-34 3-point FG pct .321 .294 3-pt FG made per game 4.5 5.0 FREE THROWS-ATT 34-48 28-44 Free throw pct .708 .636 F-Throws made per game 17.0 14.0 REBOUNDS 79 64
3-pt FG made per game 4.5 5.0 FREE THROWS-ATT 34-48 28-44 Free throw pct .708 .636 F-Throws made per game 17.0 14.0 REBOUNDS 79 64
3-pt FG made per game 4.5 5.0 FREE THROWS-ATT 34-48 28-44 Free throw pct .708 .636 F-Throws made per game 17.0 14.0 REBOUNDS 79 64
FREE THROWS-ATT 34-48 28-44 Free throw pct .708 .636 F-Throws made per game 17.0 14.0 REBOUNDS 79 64
F-Throws made per game17.014.0REBOUNDS7964
REBOUNDS 79 64
Rehounds per game 39.5 32.0
Rebounding margin +7.5 -
ASSISTS 18 26
Assists per game 9.0 13.0
TURNOVERS 32 27
Turnovers per game 16.0 13.5
Turnover margin -2.5 -
Assist/turnover ratio 0.6 1.0
STEALS 10 11
Steals per game 5.0 5.5
BLOCKS 7 8
Blocks per game 3.5 4.0
ATTENDANCE 0 5811
Home games-Avg/Game 0-0 0-0
Neutral site-Avg/Game - 2-2906
Score by Periods 1st 2nd Totals
#12/11 Kentucky 61 82 143

66 62

128

Opponents

	Score	Att.
W	67-61	1622
pi State w	76-67	4189
		11 07 01

* = Conference game

1 - Paradise Jam - St. Thomas, Virgin Islands (UVI Sports and Fitness Center) 2 - SEC Tournament - Little Rock, Ark. (Verizon Arena)



THE STAT CREW SYSTEM #12/11 Kentucky Combined Team Statistics (as of Mar 07, 2015) Epps as the PG



RECORD:	OVERALL	HOME	AWAY	NEUTRAL
ALL GAMES	9-5	4-2	3-3	2-0
CONFERENCE	7-5	4-2	3-3	0-0
NON-CONFERENCE	2-0	0-0	0-0	2-0

					Total		3-Poi	nt	F-Thro	w		Rebou	inds									
##	Player	gp-gs	min	avg	fg-fga	fg%	3fg-fga	3fg%	ft-fta	ft%	off	def	tot	avg	pf	dq	а	to	blk	stl	pts	avg
25	Epps, Makayla	14-14	477	34.1	89-195	.456	14-37	.378	45-62	.726	15	51	66	4.7	10	0	40	39	2	15	237	16.9
00	O'Neill, Jennifer	14-5	442	31.6	61-171	.357	23-66	.348	52-65	.800	5	48	53	3.8	42	2	34	44	4	15	197	14.1
15	Harper, Linnae	14-11	387	27.6	71-188	.378	3-22	.136	22-36	.611	35	65	100	7.1	25	0	17	41	2	25	167	11.9
13	Goss, Bria	14-14	441	31.5	40-105	.381	9-41	.220	48-53	.906	23	37	60	4.3	32	0	13	20	3	22	137	9.8
35	Jennings, Alexis	14-1	266	19.0	33-74	.446	6-22	.273	25-34	.735	24	41	65	4.6	41	0	5	18	11	10	97	6.9
50	Bishop, Azia	14-8	297	21.2	30-59	.508	0-0	.000	14-27	.519	30	33	63	4.5	49	3	4	33	19	7	74	5.3
45	Rice, Alyssa	14-7	194	13.9	13-32	.406	0-0	.000	11-18	.611	11	17	28	2.0	41	1	3	11	12	3	37	2.6
05	Goodin-Rogers, Kyvin	14-0	128	9.1	7-31	.226	5-19	.263	6-11	.545	8	13	21	1.5	17	0	0	8	1	5	25	1.8
12	Sidney, Jelleah	14-10	182	13.0	9-40	.225	1-6	.167	5-10	.500	20	38	58	4.1	32	0	9	12	4	12	24	1.7
24	Coe, Jaycee	8-0	36	4.5	3-14	.214	1-9	.111	0-0	.000	1	1	2	0.3	3	0	1	2	1	0	7	0.9
	Team										40	25	65					3				
	Total	14	2850		356-909	.392	62-222	.279	228-316	.722	212	369	581	41.5	292	6	126	231	59	114	1002	71.6
	Opponents	14	2850		348-872	.399	71-221	.321	200-297	.673	197	380	577	41.2	281	-	175	267	70	93	967	69.1

TEAM STATISTICS	UK	OPP		Date	Opponent		Score	Att.
SCORING	1002	967	*	01/15/15	FLORIDA	W	62-56	5134
Points per game	71.6	69.1	*	01/18/15	at LSU	L	79-84	3820
Scoring margin	+2.5	-	*	01/25/15	at Mizzou	W	83-69	2471
FIELD GOALS-ATT	356-909	348-872	*	01/29/15	#6/6 TENNESSEE	L	72-73	7407
Field goal pct	.392	.399	*	02/01/15	#21/20 GEORGIA	W	80-72	6991
3 POINT FG-ATT	62-222	71-221	*	02/08/15	at Vanderbilt	W	82-68	4235
3-point FG pct	.279	.321	*	02/12/15	#13/15 MISSISSIPPI STATE	Wo2	92-90	5100
3-pt FG made per game	4.4	5.1	*	02/15/15	at #6/6 Tennessee	L	58-72	16013
FREE THROWS-ATT	228-316	200-297	*	02/19/15	#15/15 TEXAS A&M	L	69-81	5516
Free throw pct	.722	.673	*	02/23/15	at Ole Miss	L	59-67	1017
F-Throws made per game	16.3	14.3	*	02/26/15	at ARKANSAS	W	56-51	2614
REBOUNDS	581	577	*	03/01/15	#2/2 SOUTH CAROLINA	W	67-56	7560
Rebounds per game	41.5	41.2	2	03/05/15	vs VANDERBILT	W	67-61	1622
Rebounding margin	+0.3	-	2	03/06/15	vs #11/13 Mississippi State	W	76-67	4189
ASSISTS	126	175						
Assists per game	9.0	12.5	*	= Conference	e game			
TURNOVERS	231	267			5			
Turnovers per game	16.5	19.1	1	- Paradise Ja	am - St. Thomas, Virgin Islands (UVI	Sports and	Fitness Cer	nter)
Turnover margin	+2.6	-			ament - Little Rock, Ark. (Verizon Are			
Assist/turnover ratio	0.5	0.7			•	,		
STEALS	114	93						
Steals per game	8.1	6.6						
BLOCKS	59	70						
Blocks per game	4.2	5.0						
ATTENDANCE	37708	35981						

			0110	.0	30701	
Home games-Avg/Ga		6-628	35	6-5028		
Neutral site-Avg/Gam			-	2-2906		
Score by Periods	1st	2nd	OT	OT2	Totals	
			•••	0.12	rotuio	
#12/11 Kentucky	468	516	9	9	1002	
		516 507	•••	• • •		



THE STAT CREW SYSTEM #12/11 Kentucky Combined Team Statistics (as of Mar 07, 2015) Last Four Wins



RECORD:	OVERALL	HOME	AWAY	NEUTRAL
ALL GAMES	4-0	1-0	1-0	2-0
CONFERENCE	2-0	1-0	1-0	0-0
NON-CONFERENCE	2-0	0-0	0-0	2-0

					Tota	I	3-Poi	nt	F-Thr	W		Rebou	inds									
##	Player	gp-gs	min	avg	fg-fga	fg%	3fg-fga	3fg%	ft-fta	ft%	off	def	tot	avg	pf	dq	а	to	blk	stl	pts	avg
00	O'Neill, Jennifer	4-4	133	33.2	20-50	.400	7-20	.350	16-21	.762	1	22	23	5.8	10	0	6	13	1	2	63	15.8
25	Epps, Makayla	4-4	135	33.8	20-43	.465	2-7	.286	15-22	.682	2	14	16	4.0	1	0	11	7	0	2	57	14.3
50	Bishop, Azia	4-4	90	22.5	13-26	.500	0-0	.000	7-12	.583	13	11	24	6.0	15	1	2	11	6	1	33	8.3
13	Goss, Bria	4-4	141	35.2	10-31	.323	1-13	.077	12-12	1.000	4	16	20	5.0	7	0	5	8	0	8	33	8.3
15	Harper, Linnae	4-1	87	21.8	16-34	.471	0-2	.000	1-4	.250	8	14	22	5.5	7	0	3	9	0	4	33	8.3
35	Jennings, Alexis	4-0	69	17.3	7-19	.368	0-4	.000	9-13	.692	2	11	13	3.3	11	0	1	3	6	3	23	5.8
05	Goodin-Rogers, Kyvin	4-0	55	13.8	5-13	.385	3-7	.429	3-6	.500	4	4	8	2.0	8	0	0	3	1	1	16	4.0
45	Rice, Alyssa	4-0	47	11.8	3-7	.429	0-0	.000	1-1	1.000	1	8	9	2.3	7	0	0	2	3	1	7	1.8
12	Sidney, Jelleah	4-3	43	10.8	0-4	.000	0-0	.000	1-2	.500	3	11	14	3.5	9	0	2	3	2	3	1	0.3
24	Coe, Jaycee	1-0	0	0.0	0-0	.000	0-0	.000	0-0	.000	0	0	0	0.0	0	0	0	0	0	0	0	0.0
	Team										9	6	15									
	Total	4	800		94-227	.414	13-53	.245	65-93	.699	47	117	164	41.0	75	1	30	59	19	25	266	66.5
	Opponents	4	800		84-247	.340	24-81	.296	43-70	.614	52	94	146	36.5	80	-	45	59	23	21	235	58.8

* * 2 2

TEAM STATISTICS			UK	OPP	
SCORING			266	235	
Points per game			66.5	58.8	
Scoring margin			+7.8	-	
FIELD GOALS-ATT			94-227	84-247	
Field goal pct			.414	.340	
3 POINT FG-ATT			13-53	24-81	
3-point FG pct			.245	.296	
3-pt FG made per game	į		3.3	6.0	
FREE THROWS-ATT			65-93	43-70	
Free throw pct			.699	.614	
F-Throws made per gar	ne		16.3	10.8	
REBOUNDS			164	146	
Rebounds per game			41.0	36.5	
Rebounding margin			+4.5	-	
ASSISTS			30	45	
Assists per game			7.5	11.3	
TURNOVERS			59	59	
Turnovers per game			14.8	14.8	
Turnover margin			+0.0	-	
Assist/turnover ratio			0.5	0.8	
STEALS			25	21	
Steals per game			6.3	5.3	
BLOCKS			19	23	
Blocks per game			4.8	5.8	
ATTENDANCE			7560	8425	
Home games-Avg/Gam	е		1-7560	1-2614	
Neutral site-Avg/Game			-	2-2906	
Score by Periods	1st	2nd	Totals		
#12/11 Kentucky	118	148	266		
Opponents	112	123	235		
- PP SHORES		120	200		

Date	Opponent		Score	Att.
02/26/15	at ARKANSAS	W	56-51	2614
03/01/15	#2/2 SOUTH CAROLINA	W	67-56	7560
03/05/15	vs VANDERBILT	W	67-61	1622
03/06/15	vs #11/13 Mississippi State	W	76-67	4189

* = Conference game

1 - Paradise Jam - St. Thomas, Virgin Islands (UVI Sports and Fitness Center) 2 - SEC Tournament - Little Rock, Ark. (Verizon Arena)



THE STAT CREW SYSTEM #12/11 Kentucky Team Game-by-Game Comparison (as of Mar 07, 2015) All games



Opponent	1st	2nd	Score	Mar	Total FG	FG Pct	3-Pointers	3FG Pct	Free Throws	FT Pct	Rebo	unds	Assist	T/Over	Block	Steal	Fouls
APPALACHIAN STATE	58/42	53/32	111-74	+37	39-75/22-60	.520/.367	9-22/3-11	.409/.273	24-38/27-35	.632/.771	50/32	+18	24/6	21/31	7/1	16/7	29/25
#8/9 BAYLOR	24/34	50/30	74-64	+10	21-59/25-64	.356/.391	6-21/3-12	.286/.250	26-33/11-17	.788/.647	40/42	(2)	9/8	19/24	5/3	9/7	21/25
MOREHEAD STATE	45/24	46/38	91-62	+29	37-89/26-58	.416/.448	6-26/4-11	.231/.364	11-21/6-11	.524/.545	55/35	+20	16/10	11/24	3/6	10/3	15/21
Central Michigan	47/28	24/40	71-68	+3	27-74/23-64	.365/.359	8-28/5-15	.286/.333	9-13/17-27	.692/.630	46/48	(2)	12/11	20/22	3/8	13/8	22/14
Illinois	33/34	38/43	71-77	(6)	25-58/25-47	.431/.532	0-6/5-14	.000/.357	21-33/22-30	.636/.733	34/30	+4	10/17	21/25	4/6	8/10	26/27
Oklahoma	35/38	44/41	92-88	+4	27-77/32-71	.351/.451	4-19/6-17	.211/.353	34-53/18-33	.642/.545	46/47	(1)	7/12	22/29	5/2	11/7	30/40
USF	26/29	35/28	61-57	+4	19-53/21-61	.358/.344	1-2/3-13	.500/.231	22-36/12-22	.611/.545	44/38	+6	7/6	14/7	5/2	1/3	23/26
NORTHERN KENTUCKY	45/34	37/30	82-64	+18	28-60/21-50	.467/.420	4-9/6-23	.444/.261	22-43/16-18	.512/.889	38/36	+2	13/10	16/26	1/3	16/5	20/29
#7/7 Louisville	29/42	48/26	77-68	+9	27-60/22-58	.450/.379	3-7/0-5	.429/.000	20-30/24-33	.667/.727	34/46	(12)	8/9	21/28	2/4	12/9	27/26
MIDDLE TENNESSEE	41/26	37/36	78-62	+16	30-62/26-67	.484/.388	5-8/4-17	.625/.235	13-18/6-12	.722/.500	47/31	+16	11/11	28/25	6/8	8/17	14/18
BELMONT	34/27	37/28	71-55	+16	28-69/19-50	.406/.380	5-19/2-10	.263/.200	10-13/15-21	.769/.714	40/34	+6	10/10	11/21	6/4	4/4	17/14
#13/13 Duke	26/49	42/40	68-89	(21)	25-80/29-52	.313/.558	2-24/6-14	.083/.429	16-27/25-34	.593/.735	40/48	(8)	9/19	14/25	3/10	12/10	25/21
TENNESSEE STATE	47/35	40/40	87-75	+12	28-71/28-62	.394/.452	3-19/6-12	.158/.500	28-43/13-16	.651/.813	44/42	+2	18/15	16/29	9/3	17/6	14/26
Alabama	28/36	50/30	78-66	+12	30-66/23-57	.455/.404	6-14/4-17	.429/.235	12-24/16-26	.500/.615	33/50	(17)	18/17	13/27	3/3	12/5	23/18
OLE MISS	25/27	39/31	64-58	+6	20-66/21-59	.303/.356	2-10/2-17	.200/.118	22-32/14-18	.688/.778	46/39	+7	8/9	15/20	1/6	11/8	15/27
AUBURN	37/25	41/32	78-57	+21	28-65/22-59	.431/.373	7-19/1-5	.368/.200	15-27/12-21	.556/.571	35/45	(10)	17/17	12/25	6/9	10/4	17/23
#1/1 South Carolina	38/35	22/33	60-68	(8)	22-67/23-68	.328/.338	4-15/4-16	.267/.250	12-14/18-26	.857/.692	37/55	(18)	11/12	11/16	8/10	10/3	22/13
FLORIDA	29/28	33/28	62-56	+6	23-58/24-58	.397/.414	3-22/5-14	.136/.357	13-22/3-9	.591/.333	35/39	(4)	7/12	17/27	1/4	13/6	16/21
LSU	38/43	41/41	79-84	(5)	23-70/31-69	.329/.449	6-16/2-12	.375/.167	27-32/20-24	.844/.833	54/37	+17	10/13	26/17	3/8	13/9	24/24
Mizzou	43/40	40/29	83-69	+14	30-71/18-55	.423/.327	6-19/13-35	.316/.371	17-23/20-30	.739/.667	44/46	(2)	9/16	11/22	4/4	12/5	25/17
#6/6 TENNESSEE	31/25	41/48	72-73	(1)	27-70/29-60	.386/.483	8-19/2-8	.421/.250	10-16/13-19	.625/.684	39/38	+1	12/14	19/22	3/6	10/8	20/17
#21/20 GEORGIA	38/31	42/41	80-72	+8	25-64/27-58	.391/.466	6-23/5-15	.261/.333	24-29/13-22	.828/.591	43/36	+7	12/10	20/25	4/2	5/8	23/24
Vanderbilt	32/31	50/37	82-68	+14	29-66/24-55	.439/.436	3-10/4-13	.300/.308	21-23/16-21	.913/.762	37/34	+3	12/12	20/25	5/2	7/10	21/21
#13/15 MISSISSIPPI STATE	48/36	26/38	92-90	+2	36-87/30-74	.414/.405	5-16/6-14	.313/.429	15-25/24-36	.600/.667	46/57	(11)	14/15	18/27	5/7	11/9	27/23
#6/6 Tennessee	31/31	27/41	58-72	(14)	23-65/26-62	.354/.419	4-13/3-10	.308/.300	8-10/17-23	.800/.739	36/46	(10)	6/13	11/14	5/4	7/5	21/10
#15/15 TEXAS A&M	31/38	38/43	69-81	(12)	26-69/32-72	.377/.444	2-12/0-0	.167/.000	15-20/17-21	.750/.810	37/49	(12)	5/10	15/16	5/6	5/4	21/23
Ole Miss	29/29	30/38	59-67	(8)	20-62/23-62	.323/.371	6-19/7-19	.316/.368	13-23/14-22	.565/.636	46/49	(3)	9/15	15/13	5/4	6/8	19/21
ARKANSAS	30/24	26/27	56-51	+5	25-54/19-71	.463/.268	2-12/8-25	.167/.320	4-10/5-6	.400/.833	40/37	+3	5/9	16/12	6/3	6/5	14/12
#2/2 SOUTH CAROLINA	27/22	40/34	67-56	+11	19-60/20-62	.317/.323	2-13/6-22	.154/.273	27-35/10-20	.771/.500	45/45	-	7/10	11/20	6/12	9/5	20/25
VANDERBILT	24/25	43/36	67-61	+6	25-62/23-54	.403/.426	4-15/3-10	.267/.300	13-21/12-20	.619/.600	41/31	+10	11/14	16/15	4/6	4/4	20/21
#11/13 Mississippi State	37/41	39/26	76-67	+9	25-51/22-60	.490/.367	5-13/7-24	.385/.292	21-27/16-24	.778/.667	38/33	+5	7/12	16/12	3/2	6/7	21/22

Note: Game totals are displayed in the format TEAM/OPPONENT for each category



THE STAT CREW SYSTEM #12/11 Kentucky Points-Rebounds-Assists (as of Mar 07, 2015) All games



Ormania	Data	C	00	03	05	12 CIDNEX 151	13	15	24
Opponent APPALACHIAN STATE #8/9 BAYLOR MOREHEAD STATE at Central Michigan vs USF NORTHERN KENTUCKY at #7/7 Louisville MIDDLE TENNESSEE BELMONT at #13/13 Duke TENNESSEE STATE at Alabama OLE MISS AUBURN at #1/1 South Carolina FLORIDA at LSU at Mizzou #6/6 TENNESSEE #21/20 GEORGIA at Vanderbilt #13/15 MISSISSIPPI STAT at #6/6 Tennessee #15/15 TEXAS A&M at Ole Miss at ARKANSAS #2/2 SOUTH CAROLINA vs VANDERBILT vs #11/13 Mississippi S	Date 11/14/14 11/17/14 11/19/14 11/22/14 11/22/14 11/28/14 11/29/14 12/3/14 12/3/14 12/1/14 12/12/14 12/12/14 12/12/14 12/12/14 12/28/14 01/02/15 01/04/15 01/08/15 01/15/15 01/15/15 01/25/15 02/08/15 02/15/15 02/15/15 02/26/15 03/05/15 03/05/15 03/06/15	Score 111-74 W 74-64 W 91-62 W 71-68 W 71-77 L 92-88 W 71-77 L 92-88 W 71-77 W 82-64 W 77-68 W 78-66 W 78-57 W 64-58 W 78-56 W 78-56 W 79-84 L 62-56 W 79-84 L 82-68 W 92-90 W 58-72 L 69-81 L 59-67 L 59-67 L 59-67 W 59-67 W 67-51 W 67-51 W 67-51 W	$\begin{array}{c} 22\cdot3\cdot2\\ 14\cdot6\cdot2\\ 19\cdot2\cdot2\\ 17\cdot2\cdot2\\ 12\cdot2\cdot0\\ 17\cdot1\cdot1\\ 2\cdot0\cdot0\\ 17\cdot5\cdot1\\ 22\cdot4\cdot1\\ 3\cdot1\cdot2\\ 17\cdot1\cdot3\\ DNP\\ 12\cdot3\cdot1\\ 13\cdot4\cdot3\\ 17\cdot1\cdot4\\ 13\cdot3\cdot2\\ 7\cdot1\cdot2\\ 19\cdot4\cdot3\\ 19\cdot2\cdot2\\ 12\cdot3\cdot5\\ 21\cdot6\cdot4\\ 12\cdot5\cdot5\\ 9\cdot4\cdot3\\ 12\cdot5\cdot5\\ 9\cdot4\cdot4\\ 12\cdot5\cdot5\\ 9\cdot4\cdot4\\ 12\cdot5\cdot5\\ 9\cdot4\cdot4\\ 12\cdot5\cdot5\\ 9\cdot4\cdot4\\ 12\cdot5\cdot5\\ 9\cdot4\cdot4\\ 12\cdot5\cdot5\\ 12\cdot5\right 12\cdot5-5\\ 12\cdot5\cdot5-5-5-5$	THOMPSON,J 10-5-4 9-2-2 15-0-3 3-2-4 5-2-2 11-0-0 15-2-1 8-3-4 19-5-0 9-0-3 12-2-4 6-4-0 8-7-5 12-1-10 17-3-3 3-5-4 9-5-3 DNP DNP DNP DNP DNP DNP DNP DNP	GOODIN-ROG 11-6-1 7-5-0 5-9-0 8-7-0 8-6-0 1-2-0 0-8-1 19-4-0 6-5-1 4-4-0 8-1-0 3-6-0 8-6-0 8-6-0 6-1-0 0-1-0 5-2-0 3-1-0 0-3-0 3-3-0 3-3-0 0-3-0 3-3-0 0-3-0 3-3-0 0-3-0 0-3-0 0-3-0 0-0-0 0-0-0 0-1-0 9-3-0 2-1-0 5-3-0	SIDNEY, JEL 2-0-1 0-1-0 5-4-1 0-1-0 DNP DNP DNP DNP DNP DNP DNP DNP	GOSS, BRIA 6-2-5 5-6-1 7-5-4 6-4-2 4-1-3 7-4-1 10-5-0 16-4-0 11-1-2 9-2-1 0-0-0 DNP DNP DNP DNP DNP DNP DNP DNP	HARPER,LIN 17-7-4 11-6-0 13-10-1 10-6-0 2-2-1 23-12-2 3-3-1 13-3-4 12-8-2 4-8-0 12-7-2 2-5-2 17-8-6 7-5-0 12-74-1 15-5-2 9-4-0 14-9-0 16-15-2 15-11-0 9-1-2 11-8-1 22-5-3 8-6-3 10-6-1 13-7-2 16-10-0 8-7-1 7-8-0 18-7-2 0-0-0	COE, JAYCEE 0-0-0 DNP 3-0-0 DNP 0-0-0 DNP DNP DNP 0-0-0 0-0-1 0-3-2 DNP 0-0-0 DNP 0-0-0 DNP 7-1-0 0-0-0 DNP 7-1-0 0-0-0 DNP DNP 0-0-0 DNP DNP 0-0-0 DNP DNP 0-0-0 DNP DNP DNP 0-0-0 DNP DNP DNP DNP DNP DNP DNP DNP
			25	35	45	50	072	000	Ditti
Opponent APPALACHIAN STATE #8/9 BAYLOR MOREHEAD STATE at Central Michigan vs Illinois vs Oklahoma vs USF NORTHERN KENTUCKY at #7/7 Louisville MIDDLE TENNESSEE BELMONT at #13/13 Duke TENNESSEE STATE at Alabama OLE MISS AUBURN at #1/1 South Carolina FLORIDA at LSU at Mizzou #6/6 TENNESSEE #21/20 GEORGIA at Vanderbilt #13/15 MISSISSIPPI STAT at #6/6 Tennessee #15/15 TEXAS A&M at Ole Miss at ARKANSAS #2/2 SOUTH CAROLINA vs VANDERBILT vs #11/13 Mississippi S	Date 11/14/14 11/17/14 11/19/14 11/22/14 11/27/14 11/28/14 11/29/14 12/3/14 12/3/14 12/1/14 12/12/14 12/12/14 12/12/14 12/28/14 01/02/15 01/02/15 01/08/15 01/08/15 01/15/15 01/25/15 02/08/15 02/15/15 02/15/15 02/15/15 02/15/15 02/23/15 02/26/15 03/06/15	Score 111-74 W 74-64 W 91-62 W 71-68 W 71-77 L 92-88 W 61-57 W 82-64 W 77-68 W 78-62 W 71-55 W 68-89 L 68-89 L 87-75 W 78-66 W 78-57 W 60-68 L 62-56 W 79-84 L 83-69 W 92-90 W 82-68 L 69-81 L 59-67 L 59-671 W 67-56 W 67-67 W	$\begin{array}{c} 12 - 8 - 2 \\ 9 - 4 - 4 \\ 12 - 4 - 4 \\ 20 - 5 - 2 \\ 29 - 10 - 4 \\ 12 - 2 - 2 \\ 11 - 6 - 1 \\ 10 - 4 - 2 \\ 12 - 5 - 6 \\ 7 - 3 - 2 \\ 8 - 5 - 2 \\ 16 - 3 - 2 \\ 14 - 7 - 3 \\ 12 - 6 - 0 \\ 12 - 4 - 6 \\ 5 - 2 - 5 \\ 20 - 5 - 4 \\ 10 - 4 - 5 \\ 13 - 4 - 1 \\ 18 - 1 - 2 \\ 23 - 2 - 4 \\ 16 - 6 - 1 \\ 18 - 1 - 2 \\ 23 - 2 - 4 \\ 16 - 6 - 1 \\ 18 - 1 - 2 \\ 42 - 6 - 5 \\ 13 - 4 - 1 \\ 19 - 9 - 0 \\ 1 - 3 - 5 \\ 4 - 3 - 4 \\ 14 - 3 - 0 \\ 8 - 5 - 5 \\ \end{array}$	JENNINGS,A 10-4-1 0-0-0 6-1-0 5-3-0 0-2-0 3-1-0 0-3-0 1-4-0 0-0-0 11-7-0 10-5-0 17-3-0 27-8-0 21-5-0 9-2-0 12-1-0 10-4-1 4-3-1 13-11-0 10-6-1 12-7-0 10-4-0 4-3-0 2-3-1 5-5-0 4-2-0 10-8-1 7-4-0 2-5-1 9-0-0 5-4-0	RICE,ALYSS 5-3-0 2-1-0 3-2-1 2-2-0 2-8-0 3-5-1 3-3-1 0-3-0 3-5-0 4-2-0 0-3-0 5-3-0 4-2-0 0-3-0 5-3-0 4-2-1 0-5-0 6-1-0 4-4-0 5-1-0 4-1-0 2-4-1 0-1-0 7-4-1 9-2-1 2-3-0 0-3-0 0-3-0 0-3-0 2-4-1 0-1-0 7-4-1 9-2-1 2-3-0 0-3-0 0-2-0	BISHOP,AZI 14-9-0 6-3-2 11-11-0 6-11-0 13-7-0 4-4-0 15-7-0 4-4-0 15-12-0 15-5-1 6-4-3 5-4-3 1-5-1 8-10-1 7-5-0 3-5-0 2-3-0 0-1-0 2-3-1 0-0-0 0-4-0 8-5-0 8-3-1 11-9-0 7-6-0 12-6-0 11-9-1 1-6-1 9-3-0			



THE STAT CREW SYSTEM #12/11 Kentucky Team High/Low Analysis (as of Mar 07, 2015) All games



#12/11 Kentucky - TEAM GAME HIGHS

POINTS	111 92 92 91 87		APPALACHIAN STATE (11/14/14) #13/15 MISSISSIPPI STATE (02/12/15) vs Oklahoma (11/28/14) MOREHEAD STATE (11/19/14) TENNESSEE STATE (12/28/14)
FIELD GOALS MADE	39 37		APPALACHIAN STATE (11/14/14) MOREHEAD STATE (11/19/14)
FIELD GOAL ATTEMPTS	89 87		MOREHEAD STATE (11/19/14) #13/15 MISSISSIPPI STATE (02/12/15)
FIELD GOAL PERCENTAGE	.520	(39-75) (25-51)	APPALACHIAN STATE (11/14/14)
3 PT FIELD GOALS MADE	9 8 8	()	APPALACHIAN STATE (11/14/14) #6/6 TENNESSEE (01/29/15) at Central Michigan (11/22/14)
3 PT FG ATTEMPTS	28 26		at Central Michigan (11/22/14) MOREHEAD STATE (11/19/14)
3 PT FG PERCENTAGE	.625 .500	(5-8) (1-2)	MIDDLE TENNESSEE (12/12/14) vs USF (11/29/14)
FREE THROWS MADE	34 28		vs Oklahoma (11/28/14) TENNESSEE STATE (12/28/14)
FREE THROW ATTEMPTS	53 43 43		vs Oklahoma (11/28/14) TENNESSEE STATE (12/28/14) NORTHERN KENTUCKY (12/3/14)
FREE THROW PERCENTAGE	.913 .857	(21-23) (12-14)	at Vanderbilt (02/08/15)
REBOUNDS	55 54	(12 11)	MOREHEAD STATE (11/19/14) at LSU (01/18/15)
ASSISTS	24 18		APPALACHIAN STATE (11/14/14) at Alabama (01/02/15) TENNESSEE STATE (12/28/14)
STEALS	18 17 16 16		TENNESSEE STATE (12/28/14) TENNESSEE STATE (12/28/14) NORTHERN KENTUCKY (12/3/14) APPALACHIAN STATE (11/14/14)
BLOCKED SHOTS	9		TENNESSEE STATE (12/28/14) at #1/1 South Carolina (01/11/15)
TURNOVERS	28 26		MIDDLE TENNESSEE (12/12/14) at LSU (01/18/15)
FOULS	30 29		vs Oklahoma (11/28/14) APPALACHIAN STATE (11/14/14)



THE STAT CREW SYSTEM #12/11 Kentucky High/Low Analysis (as of Mar 07, 2015) All games



Opponent - GAME HIGHS

POINTS	90 89 88 84 81		#13/15 MISSISSIPPI STATE (02/12/15) at #13/13 Duke (12/21/14) vs Oklahoma (11/28/14) at LSU (01/18/15) #15/15 TEXAS A&M (02/19/15)
FIELD GOALS MADE	32 32		#15/15 TEXAS A&M (02/19/15) vs Oklahoma (11/28/14)
FIELD GOAL ATTEMPTS	74 72		#13/15 MISSISSIPPI STATE (02/12/15) #15/15 TEXAS A&M (02/19/15)
FIELD GOAL PERCENTAGE	.558 .532	(29-52) (25-47)	at #13/13 Duke (12/21/14) vs Illinois (11/27/14)
3 PT FIELD GOALS MADE	13 8	. ,	at Mizzou (01/25/15) at ARKANSAS (02/26/15)
3 PT FG ATTEMPTS	35 25		at Mizzou (01/25/15) at ARKANSAS (02/26/15)
3 PT FG PERCENTAGE	.500 .429 .429	(6-12) (6-14) (6-14)	TENNESSEE STATE (12/28/14) #13/15 MISSISSIPPI STATE (02/12/15) at #13/13 Duke (12/21/14)
FREE THROWS MADE	27 25		APPALACHIAN STATE (11/14/14) at #13/13 Duke (12/21/14)
FREE THROW ATTEMPTS	36 35		#13/15 MISSISSIPPI STATE (02/12/15) APPALACHIAN STATE (11/14/14)
FREE THROW PERCENTAGE	.889 .833 .833	(16-18) (20-24) (5-6)	NORTHERN KENTUCKY (12/3/14) at LSU (01/18/15) at ARKANSAS (02/26/15)
REBOUNDS	.000 57 55	(0 0)	#13/15 MISSISSIPPI STATE (02/12/15) at #1/1 South Carolina (01/11/15)
ASSISTS	19 17 17 17		at #13/13 Duke (12/21/14) AUBURN (01/08/15) at Alabama (01/02/15) vs Illinois (11/27/14)
STEALS	17 17 10 10 10		MIDDLE TENNESSEE (12/12/14) at Vanderbilt (02/08/15) at #13/13 Duke (12/21/14) vs Illinois (11/27/14)
BLOCKED SHOTS	10 12 10 10		#2/2 SOUTH CAROLINA (03/01/15) at #1/1 South Carolina (01/11/15) at #13/13 Duke (12/21/14)
TURNOVERS	31 29 29		APPALACHIAN STATE (11/14/14) TENNESSEE STATE (12/28/14) vs Oklahoma (11/28/14)
FOULS	40 29		vs Oklahoma (11/28/14) NORTHERN KENTUCKY (12/3/14)



THE STAT CREW SYSTEM #12/11 Kentucky High/Low Analysis (as of Mar 07, 2015) All games



#12/11 Kentucky - GAME LOWS

POINTS	56 58 59 60 61		at ARKANSAS (02/26/15) at #6/6 Tennessee (02/15/15) at Ole Miss (02/23/15) at #1/1 South Carolina (01/11/15) vs USF (11/29/14)
FIELD GOALS MADE	19 19		vs USF (11/29/14) #2/2 SOUTH CAROLINA (03/01/15)
FIELD GOAL ATTEMPTS	51 53		vs #11/13 Mississippi State (03/06/15) vs USF (11/29/14)
FIELD GOAL PERCENTAGE	.303 .313	(20-66) (25-80)	OLE MISS (01/04/15)
3 PT FIELD GOALS MADE	.010 0 1	(20 00)	vs Illinois (11/27/14) vs USF (11/29/14)
3 PT FG ATTEMPTS	2		vs USF (11/29/14) vs Illinois (11/27/14)
3 PT FG PERCENTAGE	.000 .083	(0-6) (2-24)	vs Illinois (11/27/14) at #13/13 Duke (12/21/14)
FREE THROWS MADE	.003 4 8	(2-24)	at #13/13 Dake (12/21/14) at ARKANSAS (02/26/15) at #6/6 Tennessee (02/15/15)
FREE THROW ATTEMPTS	10 10		at #6/6 Tennessee (02/15/15) at ARKANSAS (02/26/15)
FREE THROW PERCENTAGE	.400	(4-10)	at ARKANSAS (02/26/15)
REBOUNDS	.500 33 34	(12-24)	at Alabama (01/02/15) at Alabama (01/02/15) vs Illinois (11/27/14)
ASSISTS	34 5 5		at #7/7 Louisville (12/7/14) #15/15 TEXAS A&M (02/19/15) at ARKANSAS (02/26/15)
STEALS	1 4		vs USF (11/29/14) BELMONT (12/14/14)
BLOCKED SHOTS	4 1 1		vs VANDERBILT (03/05/15) NORTHERN KENTUCKY (12/3/14) OLE MISS (01/04/15)
TURNOVERS	1 11 11 11		FLORIDA (01/15/15) MOREHEAD STATE (11/19/14) BELMONT (12/14/14) at #1/1 South Carolina (01/11/15)
FOULS	11 11 11 14 14 14		at Mizzou (01/25/15) at #6/6 Tennessee (02/15/15) #2/2 SOUTH CAROLINA (03/01/15) MIDDLE TENNESSEE (12/12/14) TENNESSEE STATE (12/28/14) at ARKANSAS (02/26/15)



THE STAT CREW SYSTEM #12/11 Kentucky High/Low Analysis (as of Mar 07, 2015) All games



Opponent - GAME LOWS

POINTS	51 55 56 56 57		at ARKANSAS (02/26/15) BELMONT (12/14/14) FLORIDA (01/15/15) #2/2 SOUTH CAROLINA (03/01/15) vs USF (11/29/14)
FIELD GOALS MADE	57 18 19 19		AUBURN (01/08/15) at Mizzou (01/25/15) BELMONT (12/14/14) at ARKANSAS (02/26/15)
FIELD GOAL ATTEMPTS	47 50 50		vs Illinois (11/27/14) NORTHERN KENTUCKY (12/3/14) BELMONT (12/14/14)
FIELD GOAL PERCENTAGE	.268 .323	(19-71) (20-62)	at ARKANSAS (02/26/15)
3 PT FIELD GOALS MADE	0	()	at #7/7 Louisville (12/7/14) #15/15 TEXAS A&M (02/19/15)
3 PT FG ATTEMPTS	0 5 5		#15/15 TEXAS A&M (02/19/15) at #7/7 Louisville (12/7/14) AUBURN (01/08/15)
3 PT FG PERCENTAGE	.000 .000	(0-0) (0-5)	#15/15 TEXAS A&M (02/19/15) at #7/7 Louisville (12/7/14)
FREE THROWS MADE	3 5	(0 0)	FLORIDA (01/15/15) at ARKANSAS (02/26/15)
FREE THROW ATTEMPTS	6 9		at ARKANSAS (02/26/15) FLORIDA (01/15/15)
FREE THROW PERCENTAGE	.333 .500	(3-9) (6-12)	FLORIDA (01/15/15) MIDDLE TENNESSEE (12/12/14)
REBOUNDS	.500 30 31	(10-20)	vs Illinois (11/27/14) MIDDLE TENNESSEE (12/12/14)
ASSISTS	31 6 6		vs VANDERBILT (03/05/15) APPALACHIAN STATE (11/14/14) vs USF (11/29/14)
STEALS	333		MOREHEAD STATE (11/19/14) vs USF (11/29/14)
BLOCKED SHOTS	1 2 2		at #1/1 South Carolina (01/11/15) APPALACHIAN STATE (11/14/14) vs Oklahoma (11/28/14) vs USF (11/29/14) #21/20 CEOPELA (02/01/15)
TURNOVERS	2 2 2 7		#21/20 GEORGIA (02/01/15) at Vanderbilt (02/08/15) vs #11/13 Mississippi State (03/06/15) vs USF (11/29/14)
FOULS	12 12 10 12		at ARKANSAS (02/26/15) vs #11/13 Mississippi State (03/06/15) at #6/6 Tennessee (02/15/15) at ARKANSAS (02/26/15)



THE STAT CREW SYSTEM #12/11 Kentucky Player High/Low Analysis (as of Mar 07, 2015) All games



#12/11 Kentucky - INDIVIDUAL GAME HIGHS

Points	42 31 29 27 23 23		Epps, Makayla vs #13/15 Mississippi State (02/12/15) Epps, Makayla vs #11/13 Mississippi State (03/06/15) Epps, Makayla vs Oklahoma (11/28/14) Jennings, Alexis vs Tennessee State (12/28/14) Epps, Makayla vs #6/6 Tennessee (01/29/15) Harper, Linnae vs Oklahoma (11/28/14) Epps, Makayla vs #12/15 Mississippi State (02/12/15)
Field Goals Made	18 12		Epps, Makayla vs #13/15 Mississippi State (02/12/15) Epps, Makayla vs #11/13 Mississippi State (03/06/15)
Field Goal Att.	30 21 21 21 21 21		Epps, Makayla vs #13/15 Mississippi State (02/12/15) Epps, Makayla vs #11/13 Mississippi State (03/06/15) O'Neill, Jennifer at #13/13 Duke (12/21/14) Harper, Linnae vs Oklahoma (11/28/14) O'Neill, Jennifer at Central Michigan (11/22/14)
FG Pct (min 5 made)	1.000 .857	(6-6) (6-7)	Epps, Makayla vs Middle Tennessee (12/12/14) Bishop, Azia vs Illinois (11/27/14)
3-Point FG Made	5	(0 /)	O'Neill, Jennifer vs Auburn (01/08/15) O'Neill, Jennifer at Central Michigan (11/22/14)
3-Point FG Att.	15 12		O'Neill, Jennifer at Central Michigan (11/22/14) O'Neill, Jennifer at #13/13 Duke (12/21/14)
3-Pt FG Pct (min 2 made)	1.000 1.000 1.000	(3-3) (2-2) (2-2)	Epps, Makayla vs #6/6 Tennessee (01/29/15) Goodin-Rogers, Kyvin at Alabama (01/02/15) Goodin-Rogers, Kyvin vs Northern Kentucky (12/3/14)
Free Throws Made	11 9 9		Epps, Makayla vs Oklahoma (11/28/14) Thompson, Janee vs Ole Miss (01/04/15) O'Neill, Jennifer vs #8/9 Baylor (11/17/14)
Free Throw Att.	15 13		Epps, Makayla vs Oklahoma (11/28/14) Epps, Makayla vs USF (11/29/14)
FT Pct (min 3 made)	1.000 1.000 1.000 1.000 1.000 1.000 1.000 1.000 1.000 1.000 1.000 1.000 1.000 1.000 1.000 1.000 1.000 1.000	$\begin{array}{c} (8-8)\\ (8-8)\\ (8-8)\\ (7-7)\\ (6-6)\\ (6-6)\\ (5-5)\\ (4-4)\\ (4-4)\\ (4-4)\\ (4-4)\\ (4-4)\\ (4-4)\\ (4-4)\\ (4-4)\\ (4-3)\\ (3-3)\\ (3-3)\\ (3-3) \end{array}$	Goss, Bria vs #11/13 Mississippi State (03/06/15) Goss, Bria vs #15/15 Texas A&M (02/19/15) Goss, Bria at Vanderbilt (02/08/15) Epps, Makayla vs Florida (01/15/15) Goss, Bria at LSU (01/18/15) O'Neill, Jennifer at Mizzou (01/25/15) Epps, Makayla vs Ole Miss (01/04/15) O'Neill, Jennifer at Vanderbilt (02/08/15) Jennings, Alexis vs #21/20 Georgia (02/01/15) Harper, Linnae at LSU (01/18/15) Thompson, Janee vs Tennessee State (12/28/14) Jennings, Alexis vs Belmont (12/14/14) O'Neill, Jennifer vs Middle Tennessee (12/12/14) Jennings, Alexis vs Middle Tennessee (12/12/14) Goodin-Rogers, Kyvin at #7/7 Louisville (12/7/14) Thompson, Janee vs Morehead State (11/19/14) Goss, Bria at Mizzou (01/25/15) O'Neill, Jennifer vs USF (11/29/14)
Rebounds	1.000 15 14	(3-3)	Harper, Linnae at LSU (01/18/15) Harper, Linnae vs Ole Miss (01/04/15)
Assists	10 6 6		Thompson, Janee at Alabama (01/02/15) Epps, Makayla vs Auburn (01/08/15) Harper, Linnae vs Tennessee State (12/28/14)
Steals	6 7 6		Epps, Makayla vs Middle Tennessee (12/12/14) Thompson, Janee vs Tennessee State (12/28/14) Harper, Linnae vs Florida (01/15/15)

Blocked Shots	6	Bishop, Azia vs Tennessee State (12/28/14)
	5	Bishop, Azia vs Auburn (01/08/15)
Turnovers	8	Harper, Linnae at LSU (01/18/15)
	6	Harper, Linnae vs #21/20 Georgia (02/01/15)
	6	O'Neill, Jennifer vs #6/6 Tennessee (01/29/15)
	6	O'Neill, Jennifer vs Middle Tennessee (12/12/14)
	6	Thompson, Janee at #7/7 Louisville (12/7/14)
	6	Thompson, Janee vs Illinois (11/27/14)
Fouls	5	Bishop, Azia at ARKANSAS (02/26/15)
	5	O'Neill, Jennifer at Ole Miss (02/23/15)
	5	Bishop, Azia at #6/6 Tennessee (02/15/15)
	5	Rice, Alyssa at Vanderbilt (02/08/15)
	5	Bishop, Azia at Mizzou (01/25/15)
	5	O'Neill, Jennifer at LSU (01/18/15)
	5	Jennings, Alexis vs Ole Miss (01/04/15)
	5	Bishop, Azia vs Tennessee State (12/28/14)
	5	Thompson, Janee at #13/13 Duke (12/21/14)
	5	Thompson, Janee vs Middle Tennessee (12/12/14)
	5	Goodin-Rogers, Kyvin at #7/7 Louisville (12/7/14)
	5	Bishop, Azia at #7/7 Louisville (12/7/14)
	5	Rice, Alyssa vs Northern Kentucky (12/3/14)
	5	Rice, Alyssa vs Oklahoma (11/28/14)
	5	O'Neill, Jennifer vs Oklahoma (11/28/14)
	5	Goss, Bria vs Illinois (11/27/14)
	5	O'Neill, Jennifer vs Illinois (11/27/14)
	5	Bishop, Azia vs Appalachian State (11/14/14)
Minutes	44	Epps, Makayla vs #13/15 Mississippi State (02/12/15)



THE STAT CREW SYSTEM #12/11 Kentucky Opponent High/Low Analysis (as of Mar 07, 2015) All games



OPPONENT INDIVIDUAL GAME HIGHS

Points	39 33 25 23 23		Vivians, Victoria vs #13/15 Mississippi State (02/12/15) Sydnor, Maryah vs Appalachian State (11/14/14) BALLARD, Danielle at LSU (01/18/15) JACKSON, Jessica at ARKANSAS (02/26/15) Tiaria Griffin vs #21/20 Georgia (02/01/15)
	23 23 23		Tra'Cee Tanner vs Auburn (01/08/15) WILLIAMS, Courtney vs USF (11/29/14) CAMPBELL, Sharane vs Oklahoma (11/28/14)
Field Goals Made	23 13 12		WHITE, Chatrice vs Illinois (11/27/14) Vivians, Victoria vs #13/15 Mississippi State (02/12/15) Sydnor, Maryah vs Appalachian State (11/14/14)
Field Goal Att.	29 27		Vivians, Victoria vs #13/15 Mississippi State (02/12/15) WILLIAMS, Courtney vs USF (11/29/14)
FG Pct (min 5 made)	1.000 .857	(5-5) (6-7)	GREENWELL, Natalie vs Morehead State (11/19/14) Alwal, Martha vs #11/13 Mississippi State (03/06/15)
3-Point FG Made	5 5	. ,	JACKSON, Jessica at ARKANSAS (02/26/15) Frizzell,Gracie at Ole Miss (02/23/15)
3-Point FG Att.	5 11 10		Vivians, Victoria vs #13/15 Mississippi State (02/12/15) JACKSON, Jessica at ARKANSAS (02/26/15) Vivians, Victoria vs #13/15 Mississippi State (02/12/15)
3-Pt FG Pct (min 2 made)	10 1.000 1.000	(3-3) (2-2)	Eye, Morgan at Mizzou (01/25/15) BREEN, Cassandra at Central Michigan (11/22/14) CAMPBELL, Sharane vs Oklahoma (11/28/14)
Free Throws Made	11 11	()	MITCHELL, Tiffany at #1/1 South Carolina (01/11/15) SIMMONS, Kyley vs Illinois (11/27/14)
Free Throw Att.	14 13		Frericks, Jordan at Mizzou (01/25/15) Marqu'es Webb vs VANDERBILT (03/05/15)
FT Pct (min 3 made)	1.000 1.000	(7-7) (6-6)	Walker,Courtney vs #15/15 Texas A&M (02/19/15) DAVIS,Imani vs Tennessee State (12/28/14)
	1.000	(6-6)	Sierra Calhoun at #13/13 Duke (12/21/14)
	1.000	(5-5)	Graves, Bashaara vs #6/6 Tennessee (01/29/15)
	1.000	(4-4)	Faleru, Tia at Ole Miss (02/23/15)
	1.000	(4-4) (4-4)	Burdick, Cierra at #6/6 Tennessee (02/15/15) Eye, Morgan at Mizzou (01/25/15)
	1.000 1.000	(4-4)	Hayes, A'Queen vs Ole Miss (01/04/15)
	1.000	(4-4)	Joseph, Shequila vs Ole Miss (01/04/15)
	1.000	(4-4)	WIEGMAN, Kelley vs Northern Kentucky (12/3/14)
	1.000	(4-4)	FRANSON, Molly vs Northern Kentucky (12/3/14)
	1.000	(3-3)	BOWEN, Jhasmin at ARKANSAS (02/26/15)
	1.000	(3-3)	Massengale, Ariel at #6/6 Tennessee (02/15/15)
	1.000	(3-3)	Tiaria Griffin vs #21/20 Georgia (02/01/15)
	1.000	(3-3)	LAWRENCE, Brianna vs Tennessee State (12/28/14)
	1.000	(3-3)	Jones, Joi vs Appalachian State (11/14/14)
Rebounds	19		WILSON, A'ja vs #2/2 South Carolina (03/01/15)
	15		Mccray, Danielle at Ole Miss (02/23/15)
Assists	8		Sisk,Erika at Ole Miss (02/23/15)
	8		Jones, Jordan vs #15/15 Texas A&M (02/19/15)
	8 8		ALLEN,Rachel vs Tennessee State (12/28/14) CARTER, Brittany vs Illinois (11/27/14)
	8 8		JONES, Almesha vs Morehead State (11/19/14)
Steals	5		BALLARD, Danielle at LSU (01/18/15)
	5		CARTER, Brittany vs Illinois (11/27/14)
Blocked Shots	6		WILSON, A'ja vs $\#2/2$ South Carolina (03/01/15)