

LADY VOL RECORDS



IN THIS SECTION

Great Lady Vol Scorers	154-159
Great Lady Vol Rebounders	159
Year-by-Year Statistical Leaders	160
Year-by-Year Team Statistics	161
UT Individual and Team Records	162
Opponents' Records vs. UT	163
Miscellaneous Single Game Statistics	164
Top 10 Records — UT Individual/Team	165-167
Top-Five Performances By Class	168
Top 10 Averages By Class	169
Records vs. All Conferences	170
Week-by-Week in the Associated Press Poll & All-Time Polls	171
Scores Team-by-Team	172-177
Scores Year-by-Year	178-184

GREAT LADY VOL SCORERS

In Pat Summitt's 34-year reign as the head coach of the Tennessee Lady Vol basketball program, she has seen 33 of her 147 all-time players (through 2007-08) join the 1,000 point club at UT. That's an amazing average of nearly one 1,000-point scorer for each year she has coached at Tennessee.

Chamique Holdsclaw's career total of 3,025 points set the basketball standard for men or women at the University of Tennessee.

3,000-POINT CLUB



CHAMIQUE HOLDSCLAW • 3,025 career points

#23 CHAMIQUE HOLDSCLAW — 6'2" — FORWARD — ASTORIA, NEW YORK

Year	GP	GS	Min	Avg	FG	FGA	Pct	3FG	3FGA	Pct	FT	FTA	Pct	Off	Def	Tot	Avg	PF	FO	Ast	TO	Blk	Stl	Pts	Avg
95-96	36	36	1057	29.4	237	507	.467	7	32	.219	102	143	.713	124	202	326	9.1	92	3	74	95	17	32	583	16.2
96-97	39	38	1296	33.2	332	667	.498	17	50	.340	122	183	.667	129	238	367	9.4	101	3	114	139	35	93	803	20.6
97-98	39	39	1168	29.9	370	678	.546	9	41	.220	166	217	.765	133	195	328	8.4	82	1	117	109	36	110	915	23.5
98-99	34	34	1061	31.2	294	567	.519	3	21	.143	133	188	.707	116	158	274	8.1	62	1	80	87	23	70	724	21.3
TOTAL	148	147	4582	31.0	1233	2419	.510	36	144	.250	523	731	.715	502	793	1295	8.8	337	8	385	430	111	305	3025	20.4

2,000-POINT CLUB



BRIDGETTE GORDON • 2,462 career points

#30 BRIDGETTE GORDON — 6'0" — FORWARD — DELAND, FLORIDA

Year	GP	GS	Min	Avg	FG	FGA	Pct	3FG	3FGA	Pct	FT	FTA	Pct	Off	Def	Tot	Avg	PF	FO	Ast	TO	Blk	Stl	Pts	Avg
85-86	34	20	873	25.7	206	430	.479	0	0	.000	69	109	.633	99	108	207	6.1	58	0	52	66	11	73	481	14.1
86-87	34	32	925	27.2	222	459	.484	0	0	.000	115	160	.719	118	114	232	6.8	77	1	62	67	12	80	559	16.4
87-88	33	33	977	29.6	289	531	.544	3	4	.750	106	151	.702	115	104	219	6.6	71	1	77	77	18	75	687	20.8
88-89	36	36	1077	29.9	300	563	.533	2	6	.333	133	190	.700	120	131	251	7.0	50	1	98	93	16	105	735	20.4
TOTAL	137	121	3852	28.1	1017	1983	.513	5	10	.500	423	610	.693	452	457	909	6.6	256	3	289	303	57	333	2462	18.0



CANDACE PARKER • 2,137 career points

#3 CANDACE PARKER — 6'4" — GUARD/FORWARD/CENTER — NAPERVILLE, ILLINOIS

Year	GP	GS	Min	Avg	FG	FGA	Pct	3FG	3FGA	Pct	FT	FTA	Pct	Off	Def	Tot	Avg	PF	FO	Ast	TO	Blk	Stl	Pts	Avg
05-06	36	36	1126	31.3	230	417	.552	3	12	.250	159	218	.729	82	216	298	8.3	73	1	103	82	86	56	622	17.3
06-07	36	36	1101	30.6	267	505	.529	6	18	.333	166	232	.716	92	260	352	9.8	73	0	88	89	99	64	706	19.6
07-08	38	37	1132	29.8	300	560	.536	8	30	.267	201	288	.698	87	235	322	8.5	67	0	96	91	90	88	809	21.3
TOTAL	110	109	3359	30.5	797	1482	.538	17	60	.283	526	738	.713	261	711	972	8.8	213	1	287	262	275	208	2137	19.4



TAMIKA CATCHINGS • 2,113 career points

#24 TAMIKA CATCHINGS — 6'1" — FORWARD — DUNCANVILLE, TEXAS

Year	GP	GS	Min	Avg	FG	FGA	Pct	3FG	3FGA	Pct	FT	FTA	Pct	Off	Def	Tot	Avg	PF	FO	Ast	TO	Blk	Stl	Pts	Avg
97-98	39	38	1123	28.8	253	471	.537	40	110	.364	165	217	.760	124	189	313	8.0	89	2	92	93	57	100	711	18.2
98-99	34	34	991	29.1	205	400	.513	19	68	.279	134	173	.775	107	142	249	7.3	95	2	95	85	31	88	563	16.6
99-00	37	37	1143	30.9	209	440	.475	40	121	.331	122	159	.767	118	174	292	7.9	77	0	101	81	28	92	580	15.7
00-01	17	17	465	27.4	93	195	.477	23	67	.343	50	62	.806	72	78	150	8.8	35	0	50	34	20	31	259	15.2
TOTAL	127	126	3722	29.3	760	1506	.505	122	366	.333	471	611	.771	421	583	1004	7.9	296	4	338	293	136	311	2113	16.6

1,000-POINT CLUB



KARA LAWSON • 1,950 career points

#20 KARA LAWSON — 5'8" — GUARD — ALEXANDRIA, VIRGINIA

Year	GP	GS	Min	Avg	FG	FGA	Pct	3FG	3FGA	Pct	FT	FTA	Pct	Off	Def	Tot	Avg	PF	FO	Ast	TO	Blk	Stl	Pts	Avg
99-00	37	34	1036	28.0	168	367	.458	79	181	.436	89	109	.817	43	109	152	4.1	79	0	102	50	7	51	504	13.6
00-01	34	31	899	26.4	132	305	.433	62	150	.413	60	70	.857	16	103	119	3.5	53	0	113	56	3	34	386	11.4
01-02	34	34	1078	31.7	189	406	.466	38	115	.330	96	115	.835	58	107	165	4.9	50	0	90	62	3	46	512	15.1
02-03	38	38	1185	31.2	186	397	.469	77	171	.450	99	112	.884	52	133	185	4.9	37	0	151	54	7	43	548	14.4
TOTAL	143	137	4198	29.4	675	1475	.458	256	617	.415	344	406	.847	169	452	621	4.3	219	0	456	222	20	174	1950	13.6



GREAT LADY VOL SCORERS


SEMEKA
RANDALL • 1,915 career points
#21 SEMEKA RANDALL — 5'10" — GUARD — CLEVELAND, OHIO

Year	GP	GS	Min	Avg	FG	FGA	Pct	3FG	3FGA	Pct	FT	FTA	Pct	Off	Def	Tot	Avg	PF	FO	Ast	TO	Blk	Stl	Pts	Avg
97-98	38	21	988	26.0	224	460	.487	1	11	.091	155	213	.728	108	92	200	5.3	71	3	50	84	4	101	604	15.9
98-99	33	32	887	26.9	190	371	.512	2	8	.250	82	139	.590	77	83	160	4.8	65	1	46	96	5	60	464	14.1
99-00	37	37	1072	29.0	187	447	.418	9	35	.257	135	172	.785	95	101	196	5.3	62	0	69	91	4	72	518	14.0
00-01	32	29	775	24.2	130	312	.417	2	13	.154	67	94	.713	76	84	160	5.0	61	1	71	56	2	52	329	10.3
TOTAL	140	119	3722	26.6	731	1590	.460	14	67	.209	439	618	.710	356	360	716	5.1	259	5	236	327	15	285	1915	13.7


SHEILA
FROST • 1,790 career points
#12 SHEILA FROST — 6'4" — CENTER — PULASKI, TENNESSEE

Year	GP	GS	Min	Avg	FG	FGA	Pct	3FG	3FGA	Pct	FT	FTA	Pct	Off	Def	Tot	Avg	PF	FO	Ast	TO	Blk	Stl	Pts	Avg
85-86	33	25	804	24.4	181	313	.578	0	0	.000	42	80	.525	131	175	306	9.3	121	12	22	63	73	40	404	12.2
86-87	34	19	721	21.2	161	273	.590	0	0	.000	61	102	.598	88	128	216	6.4	104	6	31	36	56	53	383	11.3
87-88	34	24	836	24.6	208	338	.615	0	0	.000	80	123	.650	100	167	267	7.9	100	2	10	48	60	45	496	14.6
88-89	37	36	939	25.4	204	353	.578	0	0	.000	99	146	.678	108	141	249	6.7	93	2	33	47	57	74	507	13.7
TOTAL	138	104	3300	23.9	754	1277	.590	0	0	.000	282	451	.625	427	611	1038	7.5	418	22	96	194	246	212	1790	13.0


TANYA
HAAVE • 1,771 career points
#24 TANYA HAAVE — 6'2" — FORWARD — EVERGREEN, COLORADO

Year	GP	GS	Min	Avg	FG	FGA	Pct	3FG	3FGA	Pct	FT	FTA	Pct	Off	Def	Tot	Avg	PF	FO	Ast	TO	Blk	Stl	Pts	Avg
80-81	30	2	470	15.7	109	207	.527	0	0	.000	29	35	.829	46	60	106	3.5	54	0	39	52	3	14	247	8.2
81-82	32	26	1030	32.2	184	353	.521	0	0	.000	52	63	.825	92	131	223	7.0	94	4	104	90	9	29	420	13.1
82-83	33	33	1042	31.6	252	493	.511	0	0	.000	110	131	.840	113	132	245	7.4	88	2	81	117	10	41	614	18.6
83-84	33	33	960	29.1	201	403	.499	0	0	.000	88	113	.779	69	110	179	5.4	97	4	47	99	13	50	490	14.8
TOTAL	128	94	3502	27.4	746	1456	.512	0	0	.000	279	342	.816	320	433	753	5.9	333	10	271	358	35	134	1771	13.8


MARY
OSTROWSKI • 1,729 career points
#14 MARY OSTROWSKI — 6'2" — FORWARD — PARKERSBURG, WEST VIRGINIA

Year	GP	GS	Min	Avg	FG	FGA	Pct	3FG	3FGA	Pct	FT	FTA	Pct	Off	Def	Tot	Avg	PF	FO	Ast	TO	Blk	Stl	Pts	Avg
80-81	29	17	602	20.8	124	231	.537	0	0	.000	84	115	.730	95	108	203	7.0	71	0	46	71	16	41	332	11.4
81-82	32	32	1000	31.3	179	341	.525	0	0	.000	100	146	.685	118	155	273	8.5	101	4	93	91	24	65	458	14.3
82-83	33	32	942	28.5	190	324	.586	0	0	.000	66	94	.702	111	139	250	7.6	75	1	91	95	15	61	446	13.5
83-84	31	29	955	30.8	194	376	.516	0	0	.000	105	136	.772	99	169	268	8.6	74	0	100	97	21	45	493	15.9
TOTAL	125	110	3499	28.0	687	1272	.540	0	0	.000	355	491	.723	423	571	994	8.0	321	5	330	354	76	212	1729	13.8


SHANNA
ZOLMAN • 1,706 career points
#5 SHANNA ZOLMAN — 5'10" — GUARD — SYRACUSE, INDIANA

Year	GP	GS	Min	Avg	FG	FGA	Pct	3FG	3FGA	Pct	FT	FTA	Pct	Off	Def	Tot	Avg	PF	FO	Ast	TO	Blk	Stl	Pts	Avg
02-03	38	0	693	18.2	95	227	.419	37	96	.385	58	65	.892	27	51	78	2.1	40	0	64	63	3	32	285	7.5
03-04	35	30	1055	30.1	142	325	.437	58	136	.426	88	92	.957	11	88	99	2.8	68	0	71	82	3	35	430	12.3
04-05	35	24	968	27.7	147	333	.441	68	156	.436	75	87	.862	5	76	81	2.3	47	0	63	56	2	35	437	12.5
05-06	36	35	1203	33.4	183	423	.433	103	238	.433	85	90	.944	9	95	104	2.9	47	0	114	80	2	28	554	15.4
TOTAL	144	89	3919	27.2	567	1308	.433	266	626	.425	306	334	.916	52	310	362	2.5	202	0	312	281	10	130	1706	11.8


SHYRA
ELY • 1,673 career points
#43 SHYRA ELY — 6'2" — FORWARD — INDIANAPOLIS, INDIANA

Year	GP	GS	Min	Avg	FG	FGA	Pct	3FG	3FGA	Pct	FT	FTA	Pct	Off	Def	Tot	Avg	PF	FO	Ast	TO	Blk	Stl	Pts	Avg
01-02	33	22	691	20.9	123	251	.490	0	1	.000	62	106	.585	60	117	177	5.4	86	2	36	77	13	27	308	9.3
02-03	36	8	804	22.3	142	287	.495	3	8	.375	67	94	.713	70	168	238	6.6	77	0	47	82	12	42	354	9.8
03-04	35	35	1055	30.1	213	443	.481	0	1	.000	82	121	.678	101	178	279	8.0	80	2	53	92	13	44	508	14.5
04-05	35	31	1082	30.9	193	423	.456	5	17	.294	112	155	.723	72	174	246	7.0	84	1	58	113	10	54	503	14.4
TOTAL	139	96	3632	26.1	671	1404	.478	8	27	.296	323	476	.679	303	637	940	6.8	327	5	194	364	48	167	1673	12.0


DANA
JOHNSON • 1,621 career points
#53 DANA JOHNSON — 6'2" — CENTER — BALTIMORE, MARYLAND

Year	GP	GS	Min	Avg	FG	FGA	Pct	3FG	3FGA	Pct	FT	FTA	Pct	Off	Def	Tot	Avg	PF	FO	Ast	TO	Blk	Stl	Pts	Avg
91-92	31	2	502	16.2	91	197	.462	0	0	.000	57	99	.576	77	95	172	5.5	77	4	5	53	21	25	239	7.7
92-93	32	13	728	22.8	143	268	.534	0	0	.000	64	109	.587	93	89	182	5.7	83	1	6	38	18	33	350	10.9
93-94	33	33	810	24.5	173	317	.546	0	0	.000	109	171	.637	104	137	241	7.3	89	0	19	62	11	34	455	13.8
94-95	37	36	911	24.6	215	350	.614	0	0	.000	147	205	.717	94	195	289	7.8	86	0	11	73	13	36	577	15.6
TOTAL	133	84	2951	22.2	622	1132	.549	0	0	.000	377	584	.646	368	516	884	6.6	335	5	41	226	63	128	1621	12.2



GREAT LADY VOL SCORERS



DEBBIE GROOVER • 1,580 career points

#52 DEBBIE GROOVER — 6'0" — CENTER — CANTON, GEORGIA

Year	GP	GS	Min	Avg	FG	FGA	Pct	3FG	3FGA	Pct	FT	FTA	Pct	Off	Def	Tot	Avg	PF	FO	Ast	TO	Blk	Stl	Pts	Avg
77-78	31				105	235	.440				105	135	.777			173	5.6	72	1	58				315	10.1
78-79	39				181	351	.520				111	134	.820			338	8.7	103	3	60	107	14	95	473	12.1
79-80	38				176	336	.524				84	113	.743			268	7.1	94	2	114	85	17	78	436	11.5
80-81	31				150	328	.457				56	75	.747			178	5.7	78	3	65	50	6	33	356	11.5
TOTAL	139				612	1250	.489				356	457	.779			957	6.8	347	9	297	242	37	206	1580	11.4



NIKKI McCRAY • 1,572 career points

#23 NIKKI MCCRAY — 5'11" — FORWARD — COLLIERSVILLE, TENNESSEE

Year	GP	GS	Min	Avg	FG	FGA	Pct	3FG	3FGA	Pct	FT	FTA	Pct	Off	Def	Tot	Avg	PF	FO	Ast	TO	Blk	Stl	Pts	Avg
91-92	31	18	475	15.3	87	174	.500	2	10	.200	39	53	.736	52	62	114	3.7	60	1	25	49	1	60	215	6.9
92-93	32	21	750	23.4	133	286	.465	0	0	.000	83	115	.722	76	69	145	4.5	73	0	61	65	3	86	349	10.9
93-94	33	33	921	27.9	213	421	.506	0	1	.000	111	158	.703	81	149	230	7.0	76	0	79	86	3	80	537	16.3
94-95	31	29	916	29.5	193	392	.492	2	15	.133	83	122	.680	78	104	182	5.9	66	0	82	68	2	63	471	15.2
TOTAL	127	101	3062	24.1	626	1273	.492	4	26	.154	316	448	.705	287	384	671	5.3	275	1	247	268	9	289	1572	12.4



CINDY NOBLE • 1,563 career points at U.T. (Overall total of 1,932/transfer from Ohio State)

#32 CINDY NOBLE — 6'5" — CENTER — CLARKSBURG, OHIO

Year	GP	GS	Min	Avg	FG	FGA	Pct	3FG	3FGA	Pct	FT	FTA	Pct	Off	Def	Tot	Avg	PF	FO	Ast	TO	Blk	Stl	Pts	Avg
77-78 (at Ohio State)	30				163	336	.485				43	57	.754			236	7.8	87	5					369	12.3
78-79 (at Tennessee)	34				170	292	.587				94	124	.760			212	6.2	96	2	24	94	17	43	434	12.8
79-80 (at Tennessee)	38				266	392	.678				145	182	.796			288	7.6	118	5	34	114	26	62	677	17.8
80-81 (at Tennessee)	31	30			178	298	.597				94	128	.734			227	7.3	77	3	20	52	47	46	450	14.5
TOTAL	133				777	1318	.590				376	491	.766			963	7.2	378	15	78	260	90	151	1932	14.5



GWEN JACKSON • 1,508 career points

#13 GWEN JACKSON — 6'2" — FORWARD — EUFAULA, ALABAMA

Year	GP	GS	Min	Avg	FG	FGA	Pct	3FG	3FGA	Pct	FT	FTA	Pct	Off	Def	Tot	Avg	PF	FO	Ast	TO	Blk	Stl	Pts	Avg
99-00	37	3	601	16.2	71	155	.458	4	13	.308	58	91	.637	70	95	165	4.5	50	0	20	62	17	27	204	5.5
00-01	34	30	833	24.5	144	296	.486	16	34	.471	93	118	.788	91	122	213	6.3	57	0	27	56	28	21	397	11.7
01-02	28	23	634	22.6	105	223	.471	9	28	.321	76	95	.800	75	99	174	6.2	47	1	27	48	11	28	295	10.5
02-03	38	38	944	24.8	234	409	.572	26	65	.400	118	156	.756	124	110	234	6.2	55	0	34	69	22	31	612	16.1
TOTAL	137	94	3012	22.0	554	1083	.512	55	140	.393	345	460	.750	360	426	786	5.7	209	1	108	235	78	107	1508	11.0



MICHELLE SNOW • 1,497 career points

#00 MICHELLE SNOW — 6'5" — CENTER — PENSACOLA, FLORIDA

Year	GP	GS	Min	Avg	FG	FGA	Pct	3FG	3FGA	Pct	FT	FTA	Pct	Off	Def	Tot	Avg	PF	FO	Ast	TO	Blk	Stl	Pts	Avg
98-99	34	16	740	21.8	117	195	.600	0	0	.000	56	108	.519	73	145	218	6.4	101	5	12	63	46	24	290	8.5
99-00	37	33	919	24.8	181	326	.555	0	1	.000	73	116	.629	95	137	232	6.3	102	1	16	81	47	28	435	11.8
00-01	33	28	771	23.4	143	250	.572	0	0	.000	79	130	.608	74	150	224	6.8	90	2	26	74	46	21	365	11.1
01-02	33	28	823	24.9	144	286	.503	0	0	.000	119	158	.753	63	151	214	6.5	82	1	17	58	55	24	407	12.3
TOTAL	137	105	3253	23.7	585	1057	.553	0	1	.000	327	512	.639	305	583	888	6.5	375	9	71	276	194	97	1497	10.9



DAEDRA CHARLES • 1,495 career points

#32 DAEDRA CHARLES — 6'3" — CENTER — DETROIT, MICHIGAN

Year	GP	GS	Min	Avg	FG	FGA	Pct	3FG	3FGA	Pct	FT	FTA	Pct	Off	Def	Tot	Avg	PF	FO	Ast	TO	Blk	Stl	Pts	Avg
88-89	37	23	916	24.8	139	258	.539	0	0	.000	85	151	.563	101	148	249	6.7	82	1	27	98	20	57	363	9.8
89-90	33	33	972	29.5	212	385	.551	0	0	.000	101	180	.561	145	142	287	8.7	86	1	29	73	36	50	525	15.9
90-91	35	35	1058	30.2	243	434	.560	0	0	.000	121	208	.582	138	184	322	9.2	103	6	37	88	39	72	607	17.3
TOTAL	105	91	2946	28.1	594	1077	.552	0	0	.000	307	539	.570	384	474	858	8.2	271	8	93	259	95	179	1495	14.2



DENA HEAD • 1,483 career points

#11 DENA HEAD — 5'11" — GUARD — CANTON, MICHIGAN

Year	GP	GS	Min	Avg	FG	FGA	Pct	3FG	3FGA	Pct	FT	FTA	Pct	Off	Def	Tot	Avg	PF	FO	Ast	TO	Blk	Stl	Pts	Avg
88-89	37	16	830	22.4	86	196	.439	0	2	.000	66	89	.742	30	82	112	3.0	61	0	112	119	8	42	238	6.4
89-90	33	33	950	28.8	147	325	.452	1	1	1.000	81	112	.723	77	99	176	5.3	67	0	126	104	11	55	376	11.4
90-91	35	32	1044	29.8	163	324	.503	25	51	.490	107	150	.713	65	133	198	5.7	79	1	125	127	10	57	458	13.1
91-92	30	30	819	27.3	148	304	.487	14	39	.359	101	141	.716	86	68	154	5.1	77	2	76	85	7	60	411	13.7
TOTAL	135	111	3643	27.0	544	1149	.473	40	93	.430	355	492	.722	258	382	640	4.7	284	3	439	435	36	214	1483	11.0

GREAT LADY VOL SCORERS



CINDY BROGDON • 1,458 career points at U.T. (Overall total of 3,204/transfer from Mercer)

#44 CINDY BROGDON — 5'10" — FORWARD — BUFORD, GEORGIA

Year	G	GS	Min	Avg	FG	FGA	Pct	3FG	3FGA	Pct	FTM	FTA	Pct	Off	Def	Tot	Avg	PF	FO	Ast	TO	Blk	Stl	Pts	Avg
75-76 (at Mercer)	30				348	706	.490				206	247	.830			319	10.6	75	1					902	30.1
76-77 (at Mercer)	28				335	690	.490				174	216	.810			286	10.2	75	3	116				844	30.1
77-78 (at Tennessee)	31				286	593	.482				102	118	.864			238	7.6	59	1	111				674	21.7
78-79 (at Tennessee)	39				344	639	.538				96	118	.813			185	4.7	87	1	150				784	20.1
TOTAL	128				1313	2628	50.0				578	699	82.7			1028	8.3	296	6	377				3204	25.0



SHELIA COLLINS • 1,414 career points

#30 SHELIA COLLINS — 5'9" — GUARD — COLBERT, GEORGIA

Year	GP	GS	Min	Avg	FG	FGA	Pct	3FG	3FGA	Pct	FT	FTA	Pct	Off	Def	Tot	Avg	PF	FO	Ast	TO	Blk	Stl	Pts	Avg
81-82	29	21	809	27.9	155	362	.428	0	0	.000	102	135	.756	82	86	168	5.8	94	3	68	100	30	72	412	14.2
82-83	12	0	187	15.6	41	79	.519	0	0	.000	21	31	.677	19	20	39	3.3	36	2	14	27	9	9	103	8.6
83-84	33	26	837	25.4	142	352	.403	0	0	.000	61	98	.622	57	74	131	4.0	98	3	113	90	16	84	345	10.5
84-85	31	31	911	29.4	213	487	.437	0	0	.000	137	175	.783	136	154	290	9.4	96	2	72	99	20	113	563	18.2
TOTAL	105	78	2744	26.1	551	1280	.430	0	0	.000	321	439	.731	294	334	628	6.0	324	10	267	316	75	278	1414	13.6



ALEXIS HORNBUCKLE • 1,333 career points

#14 ALEXIS HORNBUCKLE — 5'11" — GUARD — CHARLESTON, WEST VIRGINIA

Year	GP	GS	Min	Avg	FG	FGA	Pct	3FG	3FGA	Pct	FT	FTA	Pct	Off	Def	Tot	Avg	PF	FO	Ast	TO	Blk	Stl	Pts	Avg
04-05	35	21	905	25.9	116	261	.444	9	27	.333	60	99	.606	71	119	190	5.4	90	3	110	80	21	64	301	8.6
05-06	29	24	802	27.7	102	244	.418	9	38	.237	73	98	.745	55	100	155	5.3	72	1	113	79	14	91	286	9.9
06-07	37	37	1138	30.8	150	341	.440	29	84	.345	49	67	.731	71	119	190	5.1	92	1	146	100	17	114	378	10.2
07-08	37	37	1160	31.4	141	318	.443	39	92	.424	47	70	.671	83	122	205	5.5	87	1	134	85	31	104	368	9.9
TOTAL	138	119	4005	29.0	509	1164	.437	86	241	.357	229	334	.686	280	460	740	5.4	341	6	503	344	83	373	1333	9.7



TONYA EDWARDS • 1,309 career points

#33 TONYA EDWARDS — 5'10" — GUARD — FLINT, MICHIGAN

Year	GP	GS	Min	Avg	FG	FGA	Pct	3FG	3FGA	Pct	FT	FTA	Pct	Off	Def	Tot	Avg	PF	FO	Ast	TO	Blk	Stl	Pts	Avg
86-87	34	5	627	18.4	107	248	.431	0	0	.000	89	114	.781	30	61	91	2.7	83	4	76	77	6	46	303	8.9
87-88	34	11	825	24.3	158	345	.458	7	14	.500	115	153	.752	77	88	165	4.9	76	1	111	106	11	78	438	12.9
88-89	20	20	504	25.2	67	149	.450	1	9	.111	59	74	.797	14	45	59	3.0	43	1	67	68	3	46	194	9.7
89-90	33	33	894	27.1	126	300	.420	14	38	.368	108	142	.761	25	79	104	3.2	82	0	111	93	2	56	374	11.3
TOTAL	121	69	2850	23.6	458	1042	.440	22	61	.361	371	483	.768	146	273	419	3.5	284	6	365	344	22	226	1309	10.8



LATINA DAVIS • 1,260 career points

#5 LATINA DAVIS — 5'6" — GUARD — WINCHESTER, TENNESSEE

Year	GP	GS	Min	Avg	FG	FGA	Pct	3FG	3FGA	Pct	FT	FTA	Pct	Off	Def	Tot	Avg	PF	FO	Ast	TO	Blk	Stl	Pts	Avg
92-93	32	0	525	16.4	54	149	.362	9	41	.220	74	100	.740	52	47	99	3.1	73	3	46	50	7	45	191	6.0
93-94	33	0	617	18.7	97	200	.485	10	31	.323	51	58	.879	48	67	115	3.5	92	5	59	53	5	50	255	7.7
94-95	36	34	972	27.0	131	295	.444	13	37	.351	101	126	.802	73	85	158	4.4	111	3	63	75	2	53	376	10.4
95-96	35	35	1025	29.3	172	345	.499	4	12	.333	90	127	.709	79	94	173	4.9	95	3	92	69	6	50	438	12.5
TOTAL	136	69	3139	23.1	454	989	.459	36	121	.298	316	411	.769	252	293	545	4.0	371	14	260	247	20	198	1260	9.3



ABBY CONKLIN • 1,226 career points

#52 ABBY CONKLIN — 6'3" — FORWARD — CHARLESTOWN, INDIANA

Year	GP	GS	Min	Avg	FG	FGA	Pct	3FG	3FGA	Pct	FT	FTA	Pct	Off	Def	Tot	Avg	PF	FO	Ast	TO	Blk	Stl	Pts	Avg
93-94	33	0	371	11.2	61	123	.496	5	18	.278	31	40	.775	26	50	76	2.3	39	0	13	26	21	13	158	4.8
94-95	37	8	615	16.6	78	220	.355	32	113	.283	30	34	.882	38	70	108	2.9	50	0	25	45	19	16	218	5.9
95-96	35	30	951	27.2	160	353	.453	38	90	.422	47	66	.712	69	122	191	5.5	79	0	41	44	32	30	405	11.6
96-97	38	25	920	24.2	165	376	.439	49	128	.383	66	79	.835	53	129	182	4.8	90	2	32	52	30	32	445	11.7
TOTAL	143	63	2857	20.0	464	1072	.433	124	349	.355	174	219	.795	186	371	557	3.9	258	2	111	167	102	91	1226	8.6



LISA HARRISON • 1,135 career points

#21 LISA HARRISON — 6'0" — FORWARD — LOUISVILLE, KENTUCKY

Year	GP	GS	Min	Avg	FG	FGA	Pct	3FG	3FGA	Pct	FT	FTA	Pct	Off	Def	Tot	Avg	PF	FO	Ast	TO	Blk	Stl	Pts	Avg
89-90	33	10	682	20.7	107	231	.463	0	2	.000	41	65	.631	64	95	159	4.8	51	0	50	63	9	32	255	7.7
90-91	34	21	867	25.5	114	289	.394	0	1	.000	31	61	.508	70	121	191	5.6	71	1	72	67	12	28	259	7.6
91-92	31	15	636	20.5	75	193	.389	0	2	.000	24	33	.727	58	103	161	5.2	40	0	60	35	11	40	174	5.6
92-93	32	32	956	29.8	196	419	.468	1	4	.250	54	87	.621	111	189	300	9.4	54	0	82	52	9	65	447	14.0
TOTAL	130	78	3138	24.1	492	1132	.435	1	9	.111	150	246	.610	303	508	811	6.2	216	1	264	217	41	165	1135	8.7



GREAT LADY VOL SCORERS



LEA HENRY • 1,128 career points

#44 LEA HENRY — 5'4" — GUARD — DAMASCUS, GEORGIA

Year	GP	GS	Min	Avg	FG	FGA	Pct	3FG	3FGA	Pct	FT	FTA	Pct	Off	Def	Tot	Avg	PF	FO	Ast	TO	Blk	Stl	Pts	Avg
79-80	38				160	348	.460				8	17	.470			77	2.0	63	0	119	93	3	66	328	8.6
80-81	31	31	1131	36.5	145	282	.514				28	43	.651			67	2.2	62	0	165	69	4	50	318	10.3
81-82	32	25	1005	31.4	106	254	.417				22	39	.564			38	1.2	54	1	158	78	1	40	234	7.3
82-83	33	33	978	29.6	107	229	.467				34	47	.723			63	1.9	76	3	145	77	4	70	248	7.5
TOTAL	134				518	1113	.465				92	146	.630			245	1.8	255	4	587	317	12	226	1128	8.4



PAULA TOWNS • 1,104 career points

#55 PAULA TOWNS — 6'1" — CENTER — FORT VALLEY, GEORGIA

Year	GP	GS	Min	Avg	FG	FGA	Pct	3FG	3FGA	Pct	FT	FTA	Pct	Off	Def	Tot	Avg	PF	FO	Ast	TO	Blk	Stl	Pts	Avg
80-81	24	0	153	6.4	11	32	.344	0	0	.000	18	29	.621	28	31	59	2.5	14	1	3	15	1	6	40	1.7
81-82	31	30	951	30.7	184	321	.573	0	0	.000	73	99	.737	105	141	246	7.9	107	5	9	72	8	48	441	14.2
82-83	28	25	710	25.4	134	256	.523	0	0	.000	44	67	.657	96	109	205	7.3	88	4	4	43	13	32	312	11.1
83-84	33	30	816	24.7	133	262	.508	0	0	.000	45	63	.714	115	127	242	7.3	92	2	6	62	12	26	311	9.4
TOTAL	116	85	2630	22.7	462	871	.530	0	0	.000	180	258	.698	344	408	752	6.5	301	12	22	192	34	112	1104	9.5



NICKY ANOSIKE • 1,099 career points

#55 NICKY ANOSIKE — 6'4" — FORWARD/CENTER — STATEN ISLAND, NEW YORK

Year	GP	GS	Min	Avg	FG	FGA	Pct	3FG	3FGA	Pct	FT	FTA	Pct	Off	Def	Tot	Avg	PF	FO	Ast	TO	Blk	Stl	Pts	Avg
04-05	35	25	709	20.3	57	155	.368	0	0	.000	119	181	.657	104	110	214	6.1	104	5	50	60	33	48	233	6.7
05-06	36	34	844	23.4	78	153	.510	0	0	.000	99	139	.712	96	98	194	5.4	104	3	55	63	47	51	255	7.1
06-07	37	36	1001	27.1	100	234	.427	0	0	.000	78	130	.600	113	116	229	6.2	104	6	60	72	41	49	278	7.5
07-08	38	38	954	25.1	124	272	.456	0	0	.000	85	136	.625	124	153	277	7.3	99	5	81	70	40	65	333	8.8
TOTAL	146	133	3508	24.0	359	814	.441	0	0	.000	381	586	.650	437	477	914	6.3	411	19	246	265	161	213	1099	7.5



TIFFANY WOOSLEY • 1,096 career points

#10 TIFFANY WOOSLEY — 5'6" — GUARD — SHELBYVILLE, TENNESSEE

Year	GP	GS	Min	Avg	FG	FGA	Pct	3FG	3FGA	Pct	FT	FTA	Pct	Off	Def	Tot	Avg	PF	FO	Ast	TO	Blk	Stl	Pts	Avg
91-92	31	4	621	20.0	87	205	.424	28	69	.406	73	92	.793	17	48	65	2.1	39	0	57	61	2	24	275	8.9
92-93	32	32	1008	31.5	118	319	.370	46	137	.336	86	104	.827	16	62	78	2.4	61	0	93	81	1	51	368	11.5
93-94	33	29	967	29.3	119	263	.452	46	101	.455	110	125	.880	12	53	65	2.0	52	0	106	87	2	34	394	11.9
94-95	8	5	234	29.3	16	52	.308	12	31	.387	15	27	.556	6	15	21	2.6	11	0	8	16	1	12	59	7.4
TOTAL	104	70	2830	27.2	340	839	.405	132	338	.391	284	348	.816	51	178	229	2.2	163	0	264	245	6	121	1096	10.5



SIDNEY SPENCER • 1,088 career points

#1 SIDNEY SPENCER — 6'3" — FORWARD — HOOVER, ALABAMA

Year	GP	GS	Min	Avg	FG	FGA	Pct	3FG	3FGA	Pct	FT	FTA	Pct	Off	Def	Tot	Avg	PF	FO	Ast	TO	Blk	Stl	Pts	Avg
03-04	35	0	589	16.8	68	156	.436	11	38	.289	44	56	.786	49	73	122	3.5	85	1	33	40	8	14	191	5.5
04-05	25	13	469	18.8	47	120	.392	7	20	.350	28	35	.800	43	56	99	4.0	46	2	18	28	16	15	129	5.2
05-06	36	23	915	25.4	124	271	.458	53	122	.434	37	40	.925	52	72	124	3.4	75	2	46	46	10	28	338	9.4
06-07	37	37	1060	28.6	157	373	.421	62	156	.397	54	60	.900	79	77	156	4.2	81	1	39	58	10	40	430	11.6
TOTAL	133	73	3033	22.8	396	920	.430	133	336	.396	163	191	.853	223	278	501	3.8	287	6	136	172	44	97	1088	8.2



PEGGY EVANS • 1,076 career points

#20 PEGGY EVANS — 6'0" — CENTER — DETROIT, MICHIGAN

Year	GP	GS	Min	Avg	FG	FGA	Pct	3FG	3FGA	Pct	FT	FTA	Pct	Off	Def	Tot	Avg	PF	FO	Ast	TO	Blk	Stl	Pts	Avg
90-91	35	7	696	19.9	117	218	.537	0	0	.000	64	86	.744	97	100	197	5.6	91	5	12	61	8	24	298	8.5
91-92	31	30	808	26.1	186	350	.531	0	0	.000	86	150	.573	97	104	201	6.5	80	4	33	58	13	60	458	14.8
92-93	28	24	694	24.8	137	296	.463	0	1	.000	46	72	.639	94	80	174	6.2	72	2	30	57	9	30	320	11.4
TOTAL	94	61	2198	23.4	440	864	.509	0	1	.000	196	308	.636	288	284	572	6.1	243	11	75	176	30	114	1076	11.4



MICHELLE MARCINIAK • 1,004 career points at U.T. (Overall total of 1,385/transfer from Notre Dame)

#3 MICHELLE MARCINIAK — 5'9" — GUARD — MACUNGIE, PENNSYLVANIA

Year	GP	GS	Min	Avg	FG	FGA	Pct	3FG	3FGA	Pct	FT	FTA	Pct	Off	Def	Tot	Avg	PF	FO	Ast	TO	Blk	Stl	Pts	Avg
91-92 (at Notre Dame)	31				142	357	.398	12	60	.200	85	110	.773			106	3.4	86	2	85	134	10	63	381	12.3
93-94 (at Tennessee)	32	4	567	17.7	66	163	.405	22	67	.328	44	64	.688	18	41	59	1.8	57	0	93	73	5	50	198	6.2
94-95 (at Tennessee)	36	36	1050	29.2	131	295	.444	31	102	.304	97	133	.729	24	74	98	2.7	77	2	204	132	4	83	390	10.8
95-96 (at Tennessee)	36	36	1123	31.2	151	344	.439	13	64	.203	101	127	.795	23	85	108	3.0	69	2	152	101	11	101	416	11.6
TOTAL	104	76	2740	26.3	348	802	.434	66	233	.283	242	324	.747	65	200	265	2.5	203	4	449	306	20	234	1385	9.7

GREAT LADY VOL SCORERS AND REBOUNDERS

SPECIAL CONSIDERATION

Senior transfer All-Americans and Olympians Patricia Roberts and Jill Rankin attended UT and played for the Lady Vols during their senior year only. Although they did not become 1,000-point scorers at Tennessee, their career marks are some of the nation's all-time bests.



PATRICIA ROBERTS • 2,457 career points

#44 PATRICIA ROBERTS — 6'1" — CENTER — MONROE, GEORGIA — 987 POINTS AT UT/2,457 CAREER

Year	GP	GS	Min	Avg	FG	FGA	Pct	3FG	3FGA	Pct	FT	FTA	Pct	Off	Def	Tot	Avg	PF	FO	Ast	TO	Blk	Stl	Pts	Avg
73-74 (at Emporia State)	22				192	309	.621				55	84	.655			259	12.3							373	17.0
74-75 (at Emporia State)	21				305	474	.643				48	89	.652			305	12.7							429	20.9
75-76 (at Emporia State)	24				428	662	.646				131	175	.748			467	14.2	97	4	54			987	29.9	
76-77 (at Tennessee)	33																							987	29.9
TOTAL	100				925	1445	.640				234	348	.672			1031	13.1						2457	24.6	



JILL RANKIN • 2,851 career points

#13 JILL RANKIN — 6'3" — CENTER — PHILLIPS, TEXAS — 730 POINTS AT UT/2,851 CAREER

Year	GP	GS	Min	Avg	FG	FGA	Pct	3FG	3FGA	Pct	FT	FTA	Pct	Off	Def	Tot	Avg	PF	FO	Ast	TO	Blk	Stl	Pts	Avg
76-77 (at Wayland Baptist)	36				218	368	.592				91	131	.695			257	7.0							527	14.6
77-78 (at Wayland Baptist)	38				259	426	.607				76	121	.628			262	6.9							594	15.6
78-79 (at Wayland Baptist)	34				410	698	.587				180	234	.769			305	9.0							1000	29.4
79-80 (at Tennessee)	38				296	536	.552				138	172	.802			277	7.3	112	2					730	19.2
TOTAL	146				1183	2028	.583				485	658	.737			1101	7.6						2851	19.5	

During Coach Pat Summitt's 34-year tenure at the University of Tennessee, she has developed 14 players to the lofty status of gathering at least 800 rebounds during their UT careers. Three Lady Vols, Chamique Holdsclaw, Sheila Frost and Tamika Catchings, hauled in at least 1,000 rebounds during their time as Lady Vols.

1,000-REBOUND CLUB



CHAMIQUE HOLDSCLAW • 1,295 rebounds
(1995-99), 6-2, Forward

YEAR	RBS-AVG
95-96	326-9.1
96-97	367-9.4
97-98	328-8.4
98-99	274-8.1
TOTAL	1295-8.8



SHEILA FROST • 1,038 rebounds
(1985-89), 6-4, Center

YEAR	RBS-AVG
85-86	306-9.3
86-87	216-6.4
87-88	267-7.9
88-89	249-6.7
TOTAL	1038-7.5



TAMIKA CATCHINGS • 1,004 rebounds
(1997-01), 6-1, Forward

YEAR	RBS-AVG
97-98	313-8.0
98-99	249-7.3
99-00	292-7.9
00-01	150-8.8
TOTAL	1004-7.9

900-REBOUND CLUB



MARY OSTROWSKI
994 rebounds
(1980-84), 6-2, Forward/Center

YEAR	RBS-AVG
80-81	203-7.0
81-82	273-8.5
82-83	250-7.6
83-84	268-8.6
TOTAL	994-8.0



CANDACE PARKER
972 rebounds
(2005-08), 6-4, Forward/Guard/Center

YEAR	RBS-AVG
05-06	298-8.3
06-07	352-9.8
07-08	322-8.5
TOTAL	972-8.8



MICHELLE SNOW
888 rebounds
(1998-02), 6-5, Center

YEAR	RBS-AVG
98-99	218-6.4
99-00	232-6.3
00-01	224-6.8
01-02	214-6.5
TOTAL	888-6.5



DANA JOHNSON
884 rebounds
(1991-95), 6-2, Center

YEAR	RBS-AVG
91-92	172-5.5
92-93	182-5.7
93-94	241-7.3
94-95	289-7.8
TOTAL	884-6.6



DEBBIE GROOVER
957 rebounds
(1977-81), 6-0, Center

YEAR	RBS-AVG
77-78	173-5.6
78-79	338-8.7
79-80	268-7.1
80-81	178-5.7
TOTAL	957-6.8



SHYRA ELY
940 rebounds
(2001-05), 6-2, Forward

YEAR	RBS-AVG
01-02	177-5.4
02-03	238-6.6
03-04	279-8.0
04-05	246-7.0
TOTAL	940-6.8



DAEDRA CHARLES
858 rebounds
(1988-91), 6-3, Center

YEAR	RBS-AVG
88-89	249-6.7
89-90	287-8.7
90-91	322-9.2
TOTAL	858-8.2



PASHEN THOMPSON
816 rebounds
(1993-97), 6-1, Center

YEAR	RBS-AVG
93-94	185-5.6
94-95	131-5.5
95-96	253-7.2
96-97	247-6.5
TOTAL	816-6.3



NICKY ANOSIKE
914 rebounds
(2004-08), 6-4, Forward/Center

YEAR	RBS-AVG
04-05	214-6.1
05-06	194-5.4
06-07	229-6.2
07-08	277-7.3
TOTAL	914-6.3



BRIDGETTE GORDON
909 rebounds
(1985-89), 6-0, Forward

YEAR	RBS-AVG
85-86	207-6.1
86-87	232-6.8
87-88	219-6.8
88-89	251-7.0
TOTAL	909-6.6



LISA HARRISON
811 rebounds
(1989-93), 6-0, Forward

YEAR	RBS-AVG
89-90	159-4.8
90-91	191-5.6
91-92	161-5.2
92-93	300-9.4
TOTAL	811-6.2

YEAR-BY-YEAR LADY VOL STATISTICAL LEADERS

SCORING

Year	Leader	Games	Pts-Avg.
1975-76	Sue Thomas	14	250-17.8
1976-77	Patricia Roberts	33	987-29.9
1977-78	Cindy Brogdon	31	674-21.7
1978-79	Cindy Brogdon	39	784-20.1
1979-80	Jill Rankin	38	730-19.2
1980-81	Cindy Noble	31	450-14.5
1981-82	Mary Ostrowski	32	458-14.3
1982-83	Tanya Haave	33	614-18.6
1983-84	Mary Ostrowski	31	493-15.9
1984-85	Shelia Collins	31	563-18.2
1985-86	Bridgette Gordon	34	481-14.1
1986-87	Bridgette Gordon	34	559-16.4
1987-88	Bridgette Gordon	33	687-20.8
1988-89	Bridgette Gordon	36	735-20.4
1989-90	Daedra Charles	33	525-15.9
1990-91	Daedra Charles	35	607-17.3
1991-92	Peggy Evans	31	458-14.8
1992-93	Lisa Harrison	32	447-14.0
1993-94	Nikki McCray	33	537-16.3
1994-95	Dana Johnson	37	577-15.6
1995-96	Chamique Holdsclaw	36	583-16.2
1996-97	Chamique Holdsclaw	39	803-20.6
1997-98	Chamique Holdsclaw	39	915-23.5
1998-99	Chamique Holdsclaw	34	724-21.3
1999-00	Tamika Catchings	37	580-15.7
2000-01	Tamika Catchings	17	259-15.2
2001-02	Kara Lawson	34	512-15.1
2002-03	Gwen Jackson	38	612-16.1
2003-04	Shyra Ely	35	508-14.5
2004-05	Shyra Ely	35	503-14.4
2005-06	Candace Parker	36	622-17.3
2006-07	Candace Parker	36	706-19.6
2007-08	Candace Parker	38	809-21.3

REBOUNDING

Year	Leader	Games	Rbs-Avg.
1975-76	Sue Thomas	14	115-8.2
1976-77	Patricia Roberts	33	467-14.2
1977-78	Cindy Brogdon	31	238-7.6
1978-79	Debbie Groover	39	338-8.7
1979-80	Cindy Noble	38	288-7.6
1980-81	Cindy Noble	31	227-7.3
1981-82	Mary Ostrowski	32	273-8.5
1982-83	Mary Ostrowski	33	250-7.6
1983-84	Mary Ostrowski	31	268-8.6
1984-85	Shelia Collins	31	290-9.4
1985-86	Sheila Frost	33	306-9.3
1986-87	Bridgette Gordon	34	232-6.8
1987-88	Sheila Frost	34	267-7.9
1988-89	Bridgette Gordon	36	251-7.0
1989-90	Daedra Charles	33	287-8.7
1990-91	Daedra Charles	35	322-9.2
1991-92	Peggy Evans	31	201-6.5
1992-93	Lisa Harrison	32	300-9.4
1993-94	Dana Johnson	33	241-7.3
1994-95	Dana Johnson	37	289-7.8
1995-96	Chamique Holdsclaw	36	326-9.1
1996-97	Chamique Holdsclaw	39	367-9.4
1997-98	Chamique Holdsclaw	39	328-8.4
1998-99	Chamique Holdsclaw	34	274-8.1
1999-00	Tamika Catchings	37	292-7.9
2000-01	Tamika Catchings	17	150-8.8
2001-02	Michelle Snow	33	214-6.5
2002-03	Shyra Ely	36	238-6.6
2003-04	Shyra Ely	35	279-8.0
2004-05	Shyra Ely	35	246-7.0
2005-06	Candace Parker	36	298-8.3
2006-07	Candace Parker	36	352-9.8
2007-08	Candace Parker	38	322-8.5

FIELD GOAL PERCENTAGE

(min. 60 attempts)				
Year	Leader	Games	FGM-FGA	Pct.
1975-76	Marcie Garner	12	36-66	.545
1976-77	Patricia Roberts	33	428-662	.646
1977-78	Suzanne Barbre	31	209-414	.504
1978-79	Cindy Noble	34	170-292	.582
1979-80	Cindy Noble	38	266-392	.678
1980-81	Cindy Noble	31	178-298	.597
1981-82	Paula Towns	32	184-321	.573
1982-83	Lynne Collins	31	79-130	.608
1983-84	Mary Ostrowski	31	194-376	.516
1984-85	Lisa Webb	23	79-156	.506
1985-86	Sheila Frost	33	181-313	.578
1986-87	Sheila Frost	34	161-273	.590
1987-88	Sheila Frost	34	208-338	.615
1988-89	Kelli Casteel	31	44-63	.698
1989-90	Daedra Charles	33	212-385	.551
1990-91	Daedra Charles	35	243-434	.560
1991-92	Peggy Evans	31	186-350	.531
1992-93	Dana Johnson	32	143-268	.534
1993-94	Dana Johnson	33	173-317	.546
1994-95	Dana Johnson	37	215-350	.614
1995-96	Pashen Thompson	35	106-201	.527
1996-97	Tiffani Johnson	38	143-269	.532
1997-98	Teresa Geter	39	98-179	.547
1998-99	Michelle Snow	34	117-195	.600
1999-00	Michelle Snow	37	181-326	.555
2000-01	Michelle Snow	33	143-250	.572
2001-02	Michelle Muñoz	27	36-62	.581
2002-03	Courtney McDaniel	36	57-96	.594
2003-04	Ashley Robinson	35	120-247	.486
2004-05	Tye'sha Fluker	33	101-219	.461
2005-06	Sybil Dosty	35	40-65	.615
2006-07	Candace Parker	36	267-505	.529
2007-08	Vicki Baugh	38	79-143	.552

FREE THROW PERCENTAGE

(min. 50 attempts)				
Year	Leader	Games	FTM-FTA	Pct.
1975-76	Lisa McGill	14	37-56	.660
1976-77	Patricia Roberts	33	131-175	.748
1977-78	Cindy Brogdon	31	102-118	.864
1978-79	Debbie Groover	39	111-134	.820
1979-80	Jill Rankin	38	138-172	.802
1980-81	Mary Ostrowski	30	84-115	.730
1981-82	Tanya Haave	32	52-63	.825
1982-83	Tanya Haave	33	110-131	.840
1983-84	Tanya Haave	33	88-113	.779
1984-85	Dawn Marsh	32	71-83	.855
1985-86	Dawn Marsh	34	43-63	.683
1986-87	Tonya Edwards	34	89-114	.781
1987-88	Dawn Marsh	34	52-61	.852
1988-89	Tonya Edwards	20	59-74	.797
1989-90	Jody Adams	33	54-65	.831
1990-91	Jody Adams	35	60-78	.769
1991-92	Tiffany Woosley	31	73-92	.793
1992-93	Tiffany Woosley	32	86-104	.827
1993-94	Tiffany Woosley	33	110-125	.880
1994-95	Pashen Thompson	24	52-62	.839
1995-96	Michelle Marciniak	36	101-127	.795
1996-97	Laurie Milligan	22	59-68	.868
1997-98	Kellie Jolly	29	59-70	.843
1998-99	Tamika Catchings	34	134-173	.775
1999-00	Kara Lawson	37	89-109	.817
2000-01	Kara Lawson	34	60-70	.857
2001-02	Kara Lawson	34	96-115	.835
2002-03	Shanna Zolman	38	58-65	.892
2003-04	Shanna Zolman	35	88-92	.957
2004-05	Shanna Zolman	35	75-87	.862
2005-06	Shanna Zolman	36	85-90	.944
2006-07	Sidney Spencer	37	54-60	.900
2007-08	Shannon Bobbitt	38	51-63	.810

THREE POINT FIELD GOAL PERCENTAGE

(min. 50 attempts after 1988-89)				
Year	Leader	FGM-FGA	Pct.	
1988-89	Bridgette Gordon	2-6	.333	
1989-90	Jody Adams	27-82	.329	
1990-91	Dena Head	25-51	.490	
1991-92	Tiffany Woosley	28-69	.406	
1992-93	Nikki Caldwell	35-101	.347	
1993-94	Tiffany Woosley	46-101	.455	
1994-95	Michelle Marciniak	31-102	.304	
1995-96	Abby Conklin	38-90	.422	
1996-97	Abby Conklin	49-128	.383	
1997-98	Kellie Jolly	36-86	.419	
1998-99	Kristen Clement	25-65	.385	
1999-00	Kara Lawson	79-181	.436	
2000-01	Kara Lawson	62-150	.413	
2001-02	April McDivitt	29-72	.403	
2002-03	Kara Lawson	77-171	.450	
2003-04	Shanna Zolman	58-136	.426	
2004-05	Shanna Zolman	68-156	.436	
2005-06	Sidney Spencer	53-122	.434	
2006-07	Shannon Bobbitt	69-167	.413	
2007-08	Alexis Hornbuckle	39-92	.424	

ASSISTS

Year	Leader	Games	Assts-Avg.
1975-76	Suzanne Barbre	14	55-3.9
1976-77	Suzanne Barbre	33	126-3.8
1977-78	Holly Warlick	31	155-5.0
1978-79	Holly Warlick	39	181-4.6
1979-80	Holly Warlick	38	225-5.8
1980-81	Lea Henry	31	165-5.3
1981-82	Lea Henry	32	158-4.9
1982-83	Lea Henry	33	145-4.4
1983-84	Pat Hatmaker	33	124-3.8
1984-85	Dawn Marsh	32	127-4.0
1985-86	Dawn Marsh	34	186-5.5
1986-87	Dawn Marsh	32	193-6.0
1987-88	Dawn Marsh	34	234-6.9
1988-89	Melissa McCray	37	133-3.6
1989-90	Dena Head	33	129-3.8
1990-91	Dena Head	35	125-3.6
1991-92	Jody Adams	31	82-2.6
1992-93	Tiffany Woosley	32	93-2.9
1993-94	Tiffany Woosley	33	106-3.2
1994-95	Michelle Marciniak	36	204-5.7
1995-96	Michelle Marciniak	36	152-4.2
1996-97	Laurie Milligan	22	98-4.5
1997-98	Kellie Jolly	39	148-3.8
1998-99	Kellie Jolly	34	141-4.1
1999-00	Kristen Clement	36	126-3.5
2000-01	Kara Lawson	34	113-3.3
2001-02	Loree Moore	34	133-3.9
2002-03	Kara Lawson	38	151-4.0
2003-04	Tasha Butts	35	99-2.8
2004-05	Alexis Hornbuckle	35	110-3.1
2005-06	Shanna Zolman	36	114-3.2
2006-07	Alexis Hornbuckle	37	146-3.9
2007-08	Alexis Hornbuckle	37	134-3.6



Shanna Zolman set the Lady Vol record for three-pointers in a career (266), in a season (103) and in a game (seven). She led the team in three-point percentage in 2004 and 2005.

SEASONAL STATISTICAL BREAKDOWN

FIELD GOALS MADE	493, 1978-79 (39) 492, 1985-86 (34) 481, 1997-98 (39) 480, 1977-78 (31) 478, 1986-87 (34) 478, 1981-82 (32) 477, 1990-91 (35) 477, 1994-95 (37) 471, 2005-06 (36) 466, 1989-90 (33) 465, 1993-94 (33) 464, 2002-03 (38) 463, 2000-01 (34) 462, 1991-92 (31) 460, 1995-96 (36) 459, 1983-84 (33) 455, 1984-85 (32) 452, 1999-00 (37) 451, 2007-08 (38) 450, 2003-04 (35) 447, 2001-02 (34) 447, 1996-97 (39) 441, 2006-07 (37) 440, 1992-93 (32) 416, 2004-05 (35)	THREE-POINT FIELD GOALS MADE	237, 2007-08 (38) 232, 2002-03 (38) 220, 2005-06 (36) 210, 2006-07 (37) 185, 1999-00 (37) 176, 2000-01 (34) 175, 2004-05 (35) 161, 2003-04 (35) 145, 2001-02 (34) 135, 1996-97 (39) 118, 1990-91 (35) 109, 1994-95 (37) 108, 1993-94 (33) 106, 1997-98 (39) 98, 1992-93 (32) 89, 1991-92 (31) 83, 1998-99 (34) 78, 1995-96 (36) 43, 1989-90 (33) 27, 1987-88 (34) 6, 1988-89 (37)	THREE-POINT FIELD GOALS ATTEMPTED	647, 2007-08 (38) 595, 2002-03 (38) 577, 2006-07 (37) 565, 2005-06 (36) 500, 1999-00 (37) 472, 2004-05 (35) 464, 2000-01 (34) 432, 2003-04 (35) 421, 2001-02 (34) 388, 1996-97 (39) 346, 1994-95 (37) 346, 1998-99 (34) 312, 1993-94 (33) 304, 1992-93 (32) 294, 1990-91 (35) 274, 1995-96 (36) 255, 1998-99 (34) 249, 1991-92 (31) 126, 1989-90 (33) 68, 1987-88 (34) 26, 1988-89 (37)	THREE-POINT FIELD GOAL PERCENTAGE	401, 1990-91 (35) 397, 1987-88 (34) 390, 2002-03 (38) 389, 2005-06 (36) 379, 2000-01 (34) 373, 2004-04 (35) 371, 2004-05 (35) 370, 1999-00 (37) 366, 2007-08 (38) 364, 2006-07 (37) 357, 1991-92 (31) 348, 1996-97 (39) 346, 1993-94 (33) 344, 2001-02 (34) 341, 1989-90 (33) 325, 1998-99 (34) 322, 1992-93 (32) 315, 1994-95 (37) 306, 1997-98 (39) 285, 1995-96 (36) 231, 1988-89 (37)	FREE THROWS MADE	782, 1997-98 (39) 709, 1994-95 (37) 665, 1996-97 (39) 664, 1993-94 (33) 648, 1999-00 (37) 635, 1998-99 (34) 628, 1988-89 (37) 612, 2006-07 (37) 608, 2001-02 (34) 593, 2002-03 (38) 589, 2005-06 (36) 587, 1995-96 (36) 580, 2000-01 (34) 577, 1978-79 (39) 567, 2004-05 (35) 561, 1991-92 (31) 555, 1989-90 (33) 548, 1979-80 (38) 546, 1987-88 (34) 544, 1992-93 (32) 526, 1990-91 (35) 524, 2006-07 (37) 513, 2007-08 (38) 508, 2003-04 (35) 498, 1982-83 (33) 498, 1977-78 (31) 497, 1984-85 (32) 456, 1983-84 (33) 456, 1981-82 (32) 447, 1985-86 (34) 413, 1980-81 (31) 368, 1976-77 (33)	FREE THROWS ATTEMPTED	1110, 1997-98 (39) 973, 1994-95 (37) 950, 1998-99 (34) 947, 1988-89 (37) 946, 1996-97 (39) 931, 1999-00 (37) 910, 1993-94 (33) 882, 1986-87 (34) 849, 2001-02 (34) 844, 2000-01 (34) 833, 1991-92 (31) 828, 1995-96 (36) 827, 1989-90 (33) 826, 2002-03 (38) 807, 1990-91 (35) 804, 1978-79 (39) 801, 2004-05 (35)	FREE THROW PCT	742, 1982-83 (33) 740, 2005-06 (36) 735, 1979-80 (38) 730, 1993-94 (33) 729, 1994-95 (37) 722, 1984-85 (32) 722, 1980-81 (31) 720, 2003-04 (35) 720, 1978-79 (39) 718, 2002-03 (38) 716, 2001-02 (34) 714, 1987-88 (34) 709, 1995-96 (36) 708, 2005-06 (36) 707, 2006-07 (37) 705, 1997-98 (39) 703, 2007-08 (38) 703, 1996-97 (39) 700, 1977-78 (31) 697, 1982-83 (33) 696, 1999-00 (37) 694, 1986-87 (34) 693, 1981-82 (32) 687, 2000-01 (34) 682, 1992-93 (32) 673, 1991-92 (31) 671, 1989-90 (33) 668, 1998-99 (34) 663, 1988-89 (37) 662, 1976-77 (33) 652, 1990-91 (35) 627, 1985-86 (34)	SCORING AVERAGE	88.9, 1987-88 (34) 88.8, 1997-98 (39) 86.8, 1998-99 (34) 83.3, 1991-92 (31) 82.9, 1977-78 (31) 82.7, 2000-01 (34) 82.2, 1993-94 (33) 81.5, 1988-89 (37) 81.1, 1986-87 (34) 81.0, 1978-79 (39) 80.7, 1976-77 (33) 80.3, 1992-93 (32) 79.9, 2002-03 (38) 79.9, 2001-02 (34) 79.4, 1989-90 (33) 79.3, 1999-00 (37) 79.2, 1994-95 (37) 78.8, 1982-83 (33) 78.5, 1990-91 (35) 78.3, 2005-06 (36) 77.9, 1995-96 (36) 77.7, 1979-80 (38) 77.3, 1996-97 (39) 76.7, 2007-08 (38) 76.6, 1985-86 (34)	REBOUND AVERAGE	46.9, 1992-93 (32) 46.4, 1978-79 (39) 45.5, 2000-01 (34) 45.4, 1991-92 (31) 44.9, 1976-77 (33) 44.6, 1987-88 (34) 44.3, 2002-03 (38) 44.3, 1997-98 (39) 44.1, 1994-95 (37) 43.8, 1993-94 (33) 43.7, 1989-90 (33) 43.6, 1985-86 (34) 43.6, 1995-96 (36) 43.4, 2001-02 (34) 43.2, 1996-97 (39) 43.0, 1988-89 (37) 42.6, 2003-04 (35) 42.3, 1986-87 (34) 42.3, 1981-82 (32) 42.2, 1979-80 (38) 42.2, 1998-99 (34) 42.0, 2004-05 (35) 41.7, 1999-00 (37) 41.5, 1990-91 (35) 41.5, 1983-84 (33) 41.5, 1980-81 (31) 40.9, 2007-08 (38) 40.5, 1982-83 (33) 40.5, 1984-85 (32) 39.7, 1977-78 (31) 39.4, 2005-06 (36) 38.4, 2006-07 (37)	REBOUNDS	1811, 1978-79 (39) 1728, 1997-98 (39) 1684, 1996-97 (39) 1682, 2002-03 (38) 1630, 1994-95 (37) 1604, 1979-80 (38) 1590, 1988-89 (37) 1571, 1995-96 (36) 1555, 2007-08 (38) 1548, 2000-01 (34) 1542, 1999-00 (37) 1507, 1987-88 (34) 1501, 1992-93 (32) 1491, 2003-04 (35) 1483, 1976-77 (33) 1482, 1985-86 (34) 1476, 2001-02 (34) 1469, 2004-05 (35) 1451, 1990-91 (35) 1447, 1993-94 (33) 1441, 1989-90 (33) 1437, 1986-87 (34) 1434, 1998-99 (34) 1421, 2006-07 (37) 1418, 2005-06 (36) 1407, 1991-92 (31) 1368, 1983-84 (33) 1337, 1982-83 (33) 1353, 1981-82 (32) 1297, 1984-85 (32) 1285, 1980-81 (31) 1233, 1977-78 (31)	FIELD GOALS ATTEMPTED	2679, 1997-98 (39) 2622, 1978-79 (39) 2478, 1996-97 (39) 2401, 2007-08 (38) 2394, 1987-88 (34) 2384, 2002-03 (38) 2379, 1979-80 (38) 2363, 1988-89 (37) 2324, 1995-96 (36) 2324, 1999-00 (37) 2290, 1976-77 (33) 2258, 2006-07 (37) 2245, 1986-87 (34) 2220, 2000-01 (34) 2217, 1994-95 (37) 2204, 1990-91 (35) 2194, 1985-86 (34) 2193, 2001-02 (34) 2193, 1992-93 (32) 2180, 1998-99 (34) 2171, 1989-90 (33) 2160, 1977-78 (31) 2148, 2003-04 (35) 2145, 2004-05 (35) 2133, 2005-06 (36) 2093, 1991-92 (31) 2088, 1993-94 (33) 2034, 1982-83 (33) 1994, 1983-84 (33) 1976, 1981-82 (32) 1908, 1984-85 (32) 1859, 1980-81 (31)	FIELD GOAL PCT	.517, 1982-83 (33) .512, 1998-99 (34) .511, 1987-88 (34) .505, 1979-80 (38) .504, 1988-89 (37) .501, 1976-77 (33) .498, 1980-81 (31)
-------------------------	---	-------------------------------------	---	--	---	--	---	-------------------------	--	------------------------------	--	-----------------------	--	------------------------	--	------------------------	--	-----------------	--	------------------------------	--	-----------------------	--

SEASON RECORDS

MOST WINS.....	39 (39-0), 1997-98	FEWEST WINS	16 (16-8) 1974-75, (16-11), 1975-76
MOST POINTS.....	3464, 1997-98	FEWEST.....	2233, 1984-85
BEST WON-LOST PERCENTAGE.....	1.000 % (39-0), 1997-98	WORST.....	592 (16-11), 1974-75
MOST CONSECUTIVE WINS.....	39, 1997-98		
MOST POINTS ALLOWED.....	2566, 1996-97	FEWEST.....	1994, 1980-81
HIGH SCORING AVERAGE.....	88.9, 1987-88	LOWEST.....	69.3, 1983-84
BEST DEFENSIVE AVERAGE.....	55.5, 2006-07	WORST.....	68.2, 1981-82
MOST GAMES PLAYED.....	39, 1978-79, 1996-97, 1997-98	FEWEST.....	24, 1974-75
MOST FG MADE.....	1292, 1978-79	FEWEST.....	868, 1984-85
MOST FG ATTEMPTED.....	2679, 1997-98	FEWEST.....	1859, 1980-81
BEST FG PERCENTAGE.....	51.7, 1982-83	LOWEST.....	41.6, 2004-05
MOST 3FG MADE.....	237, 2007-08	FEWEST.....	6, 1988-89
MOST 3FG ATTEMPTED.....	647, 2007-08	FEWEST.....	26, 1988-89
BEST 3FG PERCENTAGE.....	40.1, 1990-91	LOWEST.....	23.1, 1988-89
MOST FT MADE.....	782, 1997-98	FEWEST.....	368, 1976-77
MOST FT ATTEMPTED.....	1110, 1997-98	FEWEST.....	556, 1976-77
BEST FT PERCENTAGE.....	74.2, 1982-83	LOWEST.....	62.7, 1985-86
MOST REBOUNDS.....	1811, 1978-79	FEWEST.....	1233, 1977-78
BEST REBOUND AVERAGE.....	46.9, 1992-93	LOWEST.....	38.4, 2006-07
MOST ASSISTS.....	715, 1979-80	FEWEST.....	413, 1992-93
MOST BLOCKS.....	228, 1997-98	FEWEST.....	73, 1978-79
MOST STEALS.....	567, 1978-79, 1997-98	FEWEST.....	283, 2003-04



TENNESSEE RECORDS

• INDIVIDUAL •

SINGLE GAME

Points	51, Patricia Roberts vs. Kentucky (11/13/76)
Field Goals	24, Patricia Roberts vs. Kentucky (11/13/76)
Field Goal Attempts	31, Patricia Roberts vs. Kentucky (11/13/76)
Field Goal Percentage	1.000 (14-14) Gwen Jackson vs. Puerto Rico-Mayaguez (11/29/02)
3-Point Field Goals	7, Angie Bjorklund (3 times, most recently vs. Arkansas (1/24/08) Shanna Zolman vs. Alabama (3/21/06)
3-Point Field Goal Attempts	16, Angie Bjorklund vs. Arkansas (1/24/08)
3-Point Field Goal Percentage	1.000 (6-6), Tasha Butts vs. Vanderbilt (2/15/04) Kara Lawson vs. Vanderbilt (2/27/03)
Free Throws	17, Candace Parker vs. Middle Tennessee (12/13/07) Bridgette Gordon vs. Long Beach State (3/25/89)
Free Throw Attempts	21, Candace Parker vs. Middle Tennessee (12/13/07)
Free Throw Percentage	1.000 (13-13), Gail Dobson vs. Union (3/1/75)
Rebounds	24, Patricia Roberts vs. Anderson (2/19/77)
Assists	18, Dawn Marsh vs. Georgia (3/6/88)
Blocks	8, Ashley Robinson vs. Rutgers (12/11/03)
Steals	11, Michelle Marciniak vs. Kentucky (1/14/96)
Dunks	2, Candace Parker vs. Army (3/19/06)

SEASON

Points	.987, Patricia Roberts (1976-77)
Scoring Average	29.9, Patricia Roberts (1976-77)
Field Goals	428, Patricia Roberts (1976-77)
Field Goal Attempts	.693, Cindy Brogdon (1978-79)
Field Goal Percentage	67.9, Cindy Noble (1979-80)
3-Point Field Goals	103, Shanna Zolman (2005-06)
3-Point Field Goal Attempts	238, Shanna Zolman (2005-06)
3-Point Field Goal Percentage	.490 (25-51), Dena Head (1990-91)
Free Throws	201, Candace Parker (2007-08)
Free Throw Attempts	288, Candace Parker (2007-08)
Free Throw Percentage	.957 (88-92), Shanna Zolman (2003-04)
Consecutive Free Throws	45, Tiffany Woosley (12/21/92-2/6/93)
Rebounds	467, Patricia Roberts (1976-77)
Rebound Average	14.2, Patricia Roberts (1976-77)
Assists	234, Dawn Marsh (1987-88)
Assist Average	7.1, Dawn Marsh (1987-88)
Blocks	99, Candace Parker (2006-07)
Steals	141, Holly Warlick (1978-79)
Dunks	4, Candace Parker (2006-07)

CAREER

Points	3025, Chamique Holdsclaw (1995-99)
Scoring Average	29.9, Patricia Roberts (1976-77)
Field Goals	1233, Chamique Holdsclaw (1995-99)
Field Goal Attempts	2419, Chamique Holdsclaw (1995-99)
Field Goal Percentage	.647, Patricia Roberts (1976-77)
3-Point Field Goals	266, Shanna Zolman (2002-06)
3-Point Field Goal Attempts	626, Shanna Zolman (2002-06)
3-Point Field Goal Percentage	.425, Shanna Zolman (2002-06)
Free Throws	526, Candace Parker (2005-08)
Free Throw Attempts	738, Candace Parker (2005-08)
Free Throw Percentage	.916, Shanna Zolman (2002-06)
Rebounds	1295, Chamique Holdsclaw (1995-99)
Assists	.740, Dawn Marsh (1984-88)
Blocks	275, Candace Parker (2005-08)
Steals	373, Alexis Hornbuckle (2004-08)
Dunks	7, Candace Parker (2005-08)

• TEAM •

SINGLE GAME

Points	136 vs. Puerto Rico-Mayaguez (11/29/02)
Field Goals	58 vs. Hawaii Pacific (12/20/85)
Field Goal Attempts	98 vs. Youngstown State (2/9/93)
Field Goal Percentage	.721 vs. Old Dominion (1/4/89)
3-Point Field Goals	13 vs. Arkansas (1/24/08); vs. Mississippi (2/6/05); vs. Army (11/30/02)
3-Point Field Goal Attempts	30 vs. Arkansas (1/24/08)
3-Point Field Goal Percentage	.875 (7-8) vs. Notre Dame (1/7/94)
Free Throws	40 vs. Florida (2/3/05)
Free Throw Attempts	53 vs. Long Beach State (12/3/88)
Free Throw Percentage	1.000 (9-9) vs. Southern Cal (4/1/84)
Rebounds	76 vs. Tennessee State (2/27/88)
Assists	41 vs. Hawaii Pacific (12/20/85)
Blocks	13 vs. Eastern Kentucky (12/19/87)
Steals	38 vs. Hawaii Pacific (12/20/85)
Fouls	32 vs. Stanford (12/14/91)
Fewest Points	45 vs. Belmont (1/17/76)
Fewest Field Goals	13 vs. Rutgers (3/29/05)
Fewest Field Goal Attempts	40 vs. Georgia (2/27/82)
Fewest Free Throws	1 vs. Rutgers (1/23/82)
Fewest Free Throw Attempts	2 vs. Rutgers (1/23/82)

SEASON

Points	3464 in 1997-98
Scoring Average	88.9 in 1987-88
Field Goals	1292 in 1978-79
Field Goal Percentage	.517 in 1982-83
3-Point Field Goals	237 in 2007-08
3-Point Field Goal Percentage	.401 in 1990-91
Free Throws	782 in 1997-98
Free Throw Percentage	.742 in 1982-83
Rebounds	1811 in 1978-79
Rebound Average	46.9 in 1992-93
Wins/Consecutive Wins	39 (1997-98)/46(1997-98)
Losses/Consecutive Losses	11 (1975-76)/3 (1985-86)

Note — All records are since the 1974-75 season



Candace Parker set a Lady Vol record for single-season free throw attempts in 2007-08 with 288 attempts from the charity stripe.

OPPONENT INDIVIDUAL AND TEAM RECORDS

OPPONENT RECORDS

• INDIVIDUAL •

SINGLE GAME

Points	45, Clarissa Davis, Texas at Knoxville, (12/9/87), and Peggy Gillom, Ole Miss at Knoxville, (2/4/78)
Field Goals	21, Peggy Gillom, Ole Miss at Knoxville, (2/4/78)
Field Goals Attempted	42, Kim Williams, DePaul at Knoxville, (1/28/97)
Field Goal Percentage	100.0 (10-10), Misty Lamb, Vanderbilt at Knoxville, (2/22/90)
3-Point Field Goals	9, Molly Goodenbour, Stanford at Knoxville, (12/21/92)
3-Point Field Goals Attempted	23, Sheila Ethridge, Louisiana Tech at Ruston, La., (2/5/91)
3-Point Field Goal Percentage	100.0 (5-5), (tied) most recently Jillian Danker, Vanderbilt at Knoxville, (2/22/91)
Free Throws	15, (two tied) most recently Chantelle Anderson, Vanderbilt at Knoxville, (2/27/03)
Free Throws Attempted	17, (two tied) most recently Chantelle Anderson, Vanderbilt at Knoxville, (2/27/03)
Free Throw Percentage	100.0 (15-15), Melissa King, Santa Clara at Santa Clara, Calif., (12/16/91)
Rebounds	21, Linda Street, Memphis State at Martin, Tenn., (3/3/78)
Assists	14, Cathy Bender, Vanderbilt at Lexington, Ky., (2/26/82)
Blocks	11, Anne Donovan, Old Dominion at Knoxville, (2/14/82)
Steals	8, Lindsey Harding, Duke at Durham, N.C. (1/23/06) 8, Ticha Penicheiro, Old Dominion at Cincinnati, Ohio, (3/30/97), 8, Kim Williams, DePaul at Knoxville, (1/28/97), 8, Tamicha Jackson, Louisiana Tech at Knoxville, (11/14/99), 8 Lauren Simms, South Carolina at Columbia, S.C., (1/15/04)

• TEAM •

SINGLE GAME

Points	102, Auburn at Albany, Ga. (3/6/87) and Louisiana Tech at Greensboro, N.C., (3/23/79)
Field Goals	44, Louisiana Tech at Greensboro, N.C., (3/23/79)
Field Goal Attempts	96, Kentucky at Knoxville, (1/28/78)
Field Goal Percentage	.709 (44-62) Louisiana Tech at Greensboro, N.C., (3/23/79)
3-Point Field Goals	13, Middle Tennessee at Knoxville, (11/26/06) 13, Chattanooga at Knoxville, (11/12/06)
3-Point Field Goal Attempts	33, DePaul at Chicago, Ill., (12/19/01)
3-Point Field Goal Percentage	.833 (5-6), Rutgers at Piscataway, N.J., (1/17/94)
Free Throws	31, (tied three times) most recently Oklahoma at Knoxville, (11/10/02)
Free Throw Attempts	45, Oklahoma at Knoxville, (11/10/02)
Free Throw Percentage	1.000 (20-20) Louisiana State at Knoxville, (2/13/88)
Rebounds	57, North Carolina at Knoxville, (12/2/07)
Assists	29, Louisiana Tech at Greensboro, N.C., (3/23/79)
Turnovers	46, Memphis at Knoxville, (2/16/99)
Blocks	12, Old Dominion at Mt. Pleasant, Mich. (3/23/80) and Louisiana State at Columbus, Miss., (12/17/77)
Steals	20, Florida at Knoxville, (2/26/06) 20, Georgia at Athens, Ga., (2/19/84)



On Feb. 26, 2006, Florida tied a 22-year-old record for steals by an opponent (20) in a single game.



North Carolina broke a 26-year-old opponent record by grabbing 57 rebounds on Dec. 2, 2007.



MISCELLANEOUS SINGLE GAME STATISTICS

MOST POINTS SCORED BY UT

Rank	Points	Opponent	Date
1.	136	Puerto Rico-Mayaguez	11/29/02
2.	133	Tennessee-Martin	11/19/99
3.	130	Hawaii Pacific	12/20/85
4.	125	DePaul	1/20/98
5.	124	Tennessee-Martin	2/13/79
6.	119	Mississippi	2/8/01
7.	118	Florida	2/8/80
	118	Memphis State	2/19/92
9.	115	Eastern Kentucky	12/19/87
10.	114	Tennessee State	2/17/86

FEWEST POINTS SCORED BY UT

Rank	Points	Opponent	Date
1.	46	Louisiana Tech	3/26/82
2.	47	LSU	4/6/08
3.	51	Rutgers	12/29/04
	51	Georgia	1/17/00
	51	Long Beach State	12/13/83
6.	52	Georgia	1/14/07
	52	LSU	4/4/04
	52	Georgia	2/10/02
	52	Connecticut	4/2/00
	52	Virginia	3/25/96
	52	Texas	12/1/85
	52	West Virginia	11/19/83
	52	South Carolina	1/23/80

LARGEST MARGIN OF VICTORY FOR UT

Rank	Margin	Opponent	Date
1.	110	Puerto Rico-Mayaguez	11/29/02
2.	92	Hawaii Pacific	12/20/85
3.	82	Florida Atlantic	1/21/92
4.	79	DePaul	1/20/98
5.	75	Eastern Kentucky	12/19/87
6.	74	Memphis	2/16/99
	74	North Carolina A&T	3/16/94
	74	Florida	2/8/80
9.	73	Stetson	11/26/89
	73	Tennessee-Martin	11/19/99

LARGEST MARGIN OF DEFEAT FOR UT

Rank	Margin	Opponent	Date
1.	31	Texas	12/1/84
2.	27	Georgia	1/17/00
3.	24	Connecticut	3/29/02
	24	Southern Cal	3/28/86
	24	Old Dominion	2/14/83
	24	Louisiana Tech	12/15/80
7.	23	Louisiana Tech	3/26/82
8.	22	Duke	1/23/06
	22	Texas	12/1/85
10.	21	Duke	11/24/02

MOST 1ST HALF POINTS SCORED BY UT

Rank	Points	Opponent	Date
1.	69	Puerto Rico-Mayaguez	11/29/02
2.	67	Hawaii Pacific	12/20/85
3.	63	Old Dominion	1/3/00
4.	62	Western Carolina	3/20/05
	62	Florida Atlantic	1/21/92
6.	61	DePaul	12/17/99
	61	Vanderbilt	2/28/98
	61	Illinois	11/25/00
9.	60	Tennessee State	2/17/86
	60	Florida	2/8/80

FEWEST 1ST HALF POINTS SCORED BY UT

Rank	Points	Opponent	Date
1.	14	Virginia	3/25/96
2.	16	Rutgers	12/29/04
	16	Connecticut	1/5/97
	16	Kentucky	3/13/81
5.	18	Stanford	12/14/03
6.	19	LSU	4/4/04
	19	Connecticut	4/2/00
8.	20	South Carolina	2/15/96
9.	21	State Joseph's	1/2/97
	21	Iowa	3/27/93
	21	Stanford	3/30/91
	21	S.W. Missouri State	3/16/91
	21	Mississippi	2/5/86
	21	Louisiana Tech	3/26/82

LARGEST HALFTIME LEAD FOR UT

Rank	Points	Opponent	Date
1.	55	Puerto Rico-Mayaguez	11/29/02
2.	52	Florida Atlantic	1/21/92
3.	47	Hawaii Pacific	12/20/85
4.	44	Maryland	12/4/94

5.	41	North Carolina A&T	3/16/94
6.	40	DePaul	1/20/98
7.	39	Florida	1/10/98
	39	East Tennessee State	1/8/86
	39	South Carolina	1/11/01
	39	Kentucky	1/21/01

LARGEST HALFTIME DEFICIT FOR UT

Rank	Points	Opponent	Date
1.	19	Mississippi	2/4/96
	19	Southern Cal	3/28/86
3.	17	Rutgers	12/29/04
	7	LSU	3/9/03
	17	Illinois	12/12/97
6.	16	Florida	1/21/97
	16	South Carolina	2/15/96
8.	15	Vanderbilt	12/6/90
9.	14	Wisconsin	2/4/97
	14	Rutgers	1/17/94

MOST 2ND HALF POINTS SCORED BY UT

Rank	Points	Opponent	Date
1.	75	Tennessee-Martin	11/19/99
2.	71	Tennessee-Martin	2/13/79
3.	69	Notre Dame	1/7/94
	69	Stetson	11/26/89
5.	68	Mississippi	2/8/01
6.	67	Puerto Rico-Mayaguez	11/29/02
	67	DePaul	1/20/98
8.	64	Mississippi	2/6/05
	64	Kentucky	2/18/88
10.	63	Eastern Kentucky	12/19/87
	63	Hawaii Pacific	12/20/85

FEWEST 2ND HALF POINTS SCORED BY UT

Rank	Points	Opponent	Date
1.	17	Georgia	2/10/02
	17	Old Dominion	1/26/80
	17	South Carolina	1/23/80
4.	19	Louisiana Tech	12/4/02
5.	20	West Virginia	11/19/83
6.	21	Georgia	1/17/00
7.	21	Connecticut	1/6/96
	22	South Carolina	2/4/89
9.	23	Marist	3/35/07
	23	Auburn	2/1/04
	23	Georgia	2/25/95

MOST POINTS SCORED BY AN OPPONENT

Rank	Points	Opponent	Date
1.	102	Auburn	3/6/87
	102	Louisiana Tech	3/23/79
3.	99	Louisiana State	3/1/97
4.	98	Louisiana Tech	2/24/97
5.	97	Texas	12/9/87
6.	96	Stanford	12/14/91
	96	Kentucky	1/24/86
8.	95	Florida	2/26/06
9.	94	Georgia	12/8/96
10.	91	Texas	12/11/84
	91	Maryland	1/15/81

FEWEST POINTS SCORED BY A UT OPPONENT

Rank	Points	Opponent	Date
1.	26	Puerto Rico-Mayaguez	11/29/02
	26	Florida Atlantic	1/21/92
3.	28	Manhattan	12/7/97
4.	29	Tennessee-Martin	12/5/06
	29	Maryland	12/4/94
6.	32	Tennessee-Martin	11/23/97
7.	33	Stetson	11/20/05
	33	Virginia Tech	2/25/95
	33	Miami (Ohio)	11/23/77
10.	34	Chattanooga	11/19/04

MOST 1ST HALF POINTS SCORED BY AN OPPONENT

Rank	Points	Opponent	Date
1.	52	Vanderbilt	1/19/96
2.	51	South Carolina	1/20/88
3.	50	Wisconsin	2/4/97
4.	49	Auburn	3/6/87
	49	Kentucky	1/24/86
6.	48	Texas	12/9/87
	48	Montclair State	12/2/77
8.	47	Mississippi State	2/14/02
9.	46	DePaul	12/17/03
	46	Purdue	11/15/98
	46	Stanford	12/15/96

FEWEST 1ST HALF POINTS SCORED BY AN OPPONENT

Rank	Points	Opponent	Date
1.	8	Maryland	12/4/94
	8	Stetson	11/26/89
3.	10	Florida Atlantic	1/21/92
	10	East Tennessee State	1/8/86
5.	11	South Carolina	2/1/07
	11	Memphis State	2/6/89
7.	12	Stetson	11/20/05
8.	13	Mississippi	1/31/08
	13	Tennessee-Martin	12/5/06
	13	Old Dominion	1/11/96

MOST 2ND HALF POINTS SCORED BY AN OPPONENT

Rank	Points	Opponent	Date
1.	62	Vanderbilt	1/31/94
2.	61	Louisiana State	3/1/97
3.	59	Maryland	1/15/81
4.	57	Georgia	12/8/96
	57	Stanford	12/14/91
	57	Louisiana Tech	3/23/79
7.	56	Colorado	12/20/93
	56	UCLA	12/16/90
9.	55	Louisiana Tech	2/24/97
	55	Mississippi	3/25/83

FEWEST 2ND HALF POINTS SCORED BY AN OPPONENT

Rank	Points	Opponent	Date
1.	12	Puerto Rico-Mayaguez	11/29/02
2.	14	George Washington	12/7/05
	14	Manhattan	12/7/97
	14	Georgia	2/25/95
	14	Miami (Ohio)	11/23/77
6.	15	Alabama State	3/22/03
	15	Memphis	2/16/99
8.	16	Tennessee-Martin	12/5/06
	16	Vanderbilt	2/28/98
	16	Tennessee-Martin	11/23/97
	16	Florida Atlantic	1/21/92

OVERTIME GAMES

Record In Overtime Games: 25-14 (.641)

RESULT	DATE
Stanford73	Tennessee69 12/22/07
Tennessee75	Arkansas68 2/22/07
Florida95	Tennessee93 2/26/06
Tennessee91	Florida82 2/3/05
Georgia68	Tennessee66 3/6/04
Tennessee68	Auburn61 2/1/04
Tennessee96	DePaul89 12/17/03
Tennessee70	Stanford66 12/14/03
Connecticut63	Tennessee62 1/4/03
Tennessee100	Louisiana State99 3/1/97
Tennessee92	Vanderbilt79 1/19/97
Tennessee68	Texas65 12/21/96
Georgia94	Tennessee93 12/8/96
Tennessee88	Connecticut83 3/29/96
Tennessee72	Auburn67 2/18/96
Tennessee79	South Carolina73 2/15/96
Tennessee95	Kentucky89 2/18/94
Tennessee86	Colorado82 12/20/93
Tennessee74	Stanford73 12/6/92
Mississippi80	Tennessee78 1/18/92
Stanford96	Tennessee95 12/14/91
Tennessee70	Virginia67 3/31/91
Tennessee71	Florida70 1/16/91
Virginia79	Tennessee75 3/24/90
Tennessee62	Louisiana Tech61 11/27/88
Kentucky76	Tennessee72 1/23/85
Tennessee90	Mississippi83 (3 OT) 3/25/83
Old Dominion78	Tennessee72 11/30/82
Tennessee91	Southern Cal90 3/21/82
Ohio State83	Tennessee82 (2 OT) 12/17/81
Tennessee93	Maryland91 1/15/81
Tennessee73	Georgia68 12/17/80
Tennessee91	Kentucky83 2/2/80
LSU85	Tennessee80 1/24/79
Tennessee92	Kentucky90 1/28/78
Tennessee82	Tennessee Tech81 1/18/78
Tennessee71	Memphis State69 3/6/76
UNC Greens81	Tennessee79 2/13/76
Tenn. Tech89	Tennessee84 2/6/76



ALL-TIME LADY VOL TOP TEN

Single-Game Records — Individual

Field Goals Made				
Rank	FGM	Player	Date	Game
1	24	Patricia Roberts	11/13/76	Kentucky
2	19	Patricia Roberts	1/24/77	East Tennessee State
3	18	Patricia Roberts	3/24/77	vs. Kansas State
5	17	Tanya Haave	12/11/82	at Stephen F. Austin
7	16	Sue Thomas	1/14/76	at Western Carolina
16	16	Sheila Frost	1/17/88	Vanderbilt
16	16	Tanya Haave	2/9/83	at Kentucky
16	16	Patricia Roberts	3/3/77	vs. Middle Tenn. State
16	16	Patricia Roberts	1/14/77	at Western Carolina

Field Goals Attempted				
Rank	FGA	Player	Date	Game
1	31	Jill Rankin	1/4/80	North Carolina State
1	31	Patricia Roberts	11/13/76	Kentucky
4	29	Sue Thomas	1/14/76	at Western Carolina
28	29	Cindy Brogdon	1/28/78	at Kentucky
5	28	Chamique Holdscaw	12/15/96	Stanford
28	28	Sheila Collins	3/3/85	at Mississippi
28	28	Cindy Brogdon	3/23/79	vs. Louisiana Tech
28	28	Cindy Brogdon	2/12/78	Memphis State
9	27	Candace Parker	4/6/08	vs. Louisiana State
27	27	Chamique Holdscaw	3/16/98	Western Kentucky
27	27	Sheila Collins	2/2/85	Georgia

Field Goal Percentage				
Rank	FG%	Player (FGM-FGA)	Date	Game
1	1.000	Gwen Jackson (14-14)	11/29/02	at PR-Mayaguez
2	1.000	Gwen Jackson (9-9)	11/25/00	vs. Illinois
1.000	1.000	Nikki McCray (9-9)	1/22/94	at Mississippi State
1.000	1.000	Sheila Frost (9-9)	12/16/87	at Oregon State
1.000	1.000	Lynne Collins (9-9)	12/17/82	at Louisiana State
1.000	1.000	Jerilynn Harper (9-9)	1/29/79	Louisiana State
7	1.000	Nicky Anosike (6-6)	11/26/07	Louisiana Tech
1.000	1.000	Loree Moore (6-6)	11/29/02	at PR-Mayaguez
9	.909	Karla Horton (10-11)	1/27/85	at Penn State
10	.900	Michelle Snow (9-10)	3/3/00	vs. Florida
.900	.900	Chamique Holdscaw (9-10)	11/16/98	St. Joseph's

Three-Point Field Goals Made				
Rank	3PM	Player	Date	Game
1	7	Angie Bjorklund	1/24/08	Arkansas
7	7	Angie Bjorklund	1/5/08	Notre Dame
7	7	Angie Bjorklund	12/16/07	Gonzaga
6	6	Shanna Zolman	2/19/06	at Alabama
4	6	Shannon Bobbitt	11/15/07	vs. Oklahoma
6	6	Shannon Bobbitt	1/28/07	at Alabama
6	6	Tasha Butts	2/15/04	at Vanderbilt
6	6	Kara Lawson	3/08/03	Mississippi State
6	6	Kara Lawson	2/27/03	Vanderbilt
6	6	Kara Lawson	1/12/03	Auburn
6	6	Kara Lawson	12/21/02	at Texas
6	6	Kara Lawson	1/30/00	Kentucky
6	6	Abby Conklin	12/18/96	at Texas Tech

Three-Point Field Goals Attempted				
Rank	3PA	Player	Date	Game
1	16	Angie Bjorklund	1/24/08	Arkansas
2	13	Shanna Zolman	3/21/06	vs. G. Washington
3	12	Angie Bjorklund	12/16/07	Gonzaga
12	12	Shanna Zolman	2/19/06	at Alabama
5	11	Abby Conklin	12/18/96	at Texas Tech
6	10	Angie Bjorklund	3/23/08	vs. Oral Roberts
10	10	Shannon Bobbitt	11/15/07	vs. Oklahoma
10	10	Shannon Bobbitt	1/28/07	at Alabama
10	10	Shanna Zolman	3/4/06	vs. Georgia
10	10	Shanna Zolman	2/26/06	Florida
10	10	Shanna Zolman	12/2/04	Duke
10	10	Brittany Jackson	2/6/05	Mississippi
10	10	Kara Lawson	2/11/01	at Florida
10	10	Tiffany Woosley	1/25/93	Providence

Three-Point Field Goal Percentage				
Rank	3P%	Player (3PM-3PA)	Date	Game
1	1.000	Tasha Butts (6-6)	2/15/04	at Vanderbilt
1.000	1.000	Kara Lawson (6-6)	2/27/03	Vanderbilt
1.000	1.000	Sidney Spencer (5-5)	1/7/06	Connecticut
1.000	1.000	Kara Lawson (5-5)	2/2/03	at Vanderbilt
1.000	1.000	Sidney Spencer (4-4)	2/2/06	at Mississippi
1.000	1.000	Laurie Milligan (4-4)	12/4/94	at Maryland
1.000	1.000	Jody Adams (4-4)	2/13/91	DePaul
1.000	1.000	Loree Moore (3-3)	11/29/02	at PR-Mayaguez
1.000	1.000	Tamika Catchings (3-3)	4/2/00	vs. Connecticut
1.000	1.000	Jody Adams (3-3)	1/21/92	Florida Atlantic
9	.857	Kara Lawson (6-7)	1/12/03	Auburn
.857	.857	Kara Lawson (6-7)	1/30/00	Kentucky

Free Throws Made				
Rank	FTM	Player	Date	Game
1	17	Candace Parker	12/13/07	Middle Tennessee
17	17	Bridgette Gordon	3/25/89	vs. Long Beach State
3	16	Sheila Collins	1/25/85	at Old Dominion
4	15	Chamique Holdscaw	2/12/98	at Memphis
15	15	Sheila Collins	2/27/85	Louisiana State
6	14	Sheila Collins	3/25/84	Georgia
7	13	Chamique Holdscaw	3/23/98	vs. North Carolina
13	13	Tonya Edwards	3/24/90	vs. Virginia
13	13	Bridgette Gordon	3/6/89	vs. Auburn
13	13	Gail Dobson	3/1/75	vs. Union (Tenn.)
13	13	Gail Dobson	2/14/75	vs. Appalachian State

Free Throws Attempted

Rank	FTA	Player	Date	Game
1	21	Candace Parker	12/13/07	Middle Tennessee
2	20	Bridgette Gordon	3/25/89	vs. Long Beach State
3	19	Sheila Collins	1/25/85	at Old Dominion
4	18	Tonya Edwards	3/24/90	vs. Virginia
5	17	Candace Parker	3/30/08	vs. Notre Dame
17	17	Chamique Holdscaw	2/12/98	at Memphis
7	16	Candace Parker	2/26/06	Florida
16	16	Daedra Charles	3/2/91	vs. Vanderbilt
16	16	Sheila Collins	2/27/85	Louisiana State
16	16	Sheila Collins	3/25/84	Georgia

Free Throw Percentage

Rank	FT%	Player (FTM-FTA)	Date	Game
1	1.000	Gail Dobson (13-13)	3/1/75	vs. Union (Tenn.)
2	1.000	Gail Dobson (12-12)	2/27/75	vs. Union (Tenn.)
3	1.000	Debbie Groover (11-11)	11/23/77	Miami (Ohio)
4	1.000	Shanna Zolman (10-10)	1/7/06	Connecticut
1.000	1.000	Laurie Milligan (10-10)	1/19/97	at Vanderbilt
1.000	1.000	Tiffany Woosley (10-10)	3/6/94	vs. Alabama
1.000	1.000	Tiffany Woosley (10-10)	2/5/94	Alabama
1.000	1.000	Sheila Frost (10-10)	1/23/89	Southern Illinois
1.000	1.000	Tonya Edwards (10-10)	1/7/87	at Old Dominion
1.000	1.000	Alberta Auguste (9-9)	11/12/06	Chattanooga
1.000	1.000	Candace Parker (9-9)	12/4/05	at Stanford
1.000	1.000	Semeka Randall (9-9)	2/27/00	Auburn
1.000	1.000	Tiffany Woosley (9-9)	2/8/94	at South Carolina

Points

Rank	Points	Player	Date	Game
1	51	Patricia Roberts	11/13/76	Kentucky
2	43	Tanya Haave	12/11/82	at Stephen F. Austin
43	43	Patricia Roberts	1/24/77	East Tennessee State
4	40	Sheila Collins	3/3/85	at Mississippi
40	40	Patricia Roberts	3/26/77	vs. Immaculata
39	39	Chamique Holdscaw	3/15/99	Boston College
39	39	Chamique Holdscaw	2/14/98	Auburn
39	39	Gail Dobson	3/1/75	vs. Union (Tenn.)
9	38	Tamika Catchings	2/26/99	vs. Florida
38	38	Patricia Roberts	1/6/77	Marshall

Rebounds

Rank	Rebounds	Player	Date	Game
1	24	Patricia Roberts	2/19/77	vs. Anderson J.C.
22	22	Daedra Charles	3/16/91	Southwest Missouri St.
22	22	Karla Horton	11/24/85	East Carolina
4	20	Sheila Frost	12/20/87	Northern Illinois
20	20	Debbie Groover	1/27/79	Valdosta State
20	20	Cindy Brogdon	2/12/78	at Kentucky
20	20	Patricia Roberts	3/10/77	vs. Clemson
20	20	Patricia Roberts	3/3/77	vs. Middle Tenn. State
20	20	Patricia Roberts	2/12/77	at Eastern Kentucky
20	20	Patricia Roberts	11/13/76	Kentucky

Assists

Rank	Assists	Player	Date	Game
1	18	Dawn Marsh	3/6/88	vs. Georgia
2	14	Holly Warlick	2/12/78	Memphis State
3	13	Shannon Bobbitt	12/16/07	Gonzaga
13	13	Dawn Marsh	1/11/87	Kentucky
5	12	Michelle Marciniak	2/25/95	Georgia
12	12	Dawn Marsh	1/17/88	Vanderbilt
12	12	Dawn Marsh	3/20/86	vs. Georgia
12	12	Lea Henry	2/28/82	at Kentucky
12	12	Holly Warlick	3/5/80	Clemson
10	11	Kellie Jolly	3/30/97	vs. Old Dominion
11	11	Laurie Milligan	1/7/97	at Old Dominion

Blocked Shots

Rank	Blocks	Player	Date	Game
1	8	Ashley Robinson	12/11/03	Rutgers
2	7	Candace Parker	11/28/06	at Louisiana Tech
7	7	Candace Parker	11/24/05	vs. Michigan State
7	7	Michelle Snow	3/31/00	vs. Rutgers
7	7	Cindy Noble	3/21/81	Illinois State
6	6	Candace Parker	2/25/07	Vanderbilt
6	6	Candace Parker	1/22/07	Duke
6	6	Candace Parker	1/6/07	at Connecticut
6	6	Candace Parker	3/26/06	vs. Rutgers
6	6	Daedra Charles	3/4/90	vs. Georgia
6	6	Sheila Frost	2/17/86	Tennessee State
6	6	Mary Ostrowski	2/15/84	Mississippi
6	6	Cindy Noble	3/13/81	vs. Kentucky

Steals

Rank	Steals	Player	Date	Game
1	11	Michelle Marciniak	1/14/96	at Kentucky
2	10	Sheila Collins	2/8/85	at Florida State
3	9	Holly Warlick	1/24/79	at Louisiana State
4	8	Alexis Hornbuckle	3/25/08	at Purdue
8	8	Alberta Auguste	11/28/06	at Louisiana Tech
8	8	Loree Moore	11/19/04	at Chattanooga
8	8	Tamika Catchings	2/16/99	Memphis
8	8	Nikki McCray	2/12/95	Vanderbilt
8	8	Nikki McCray	1/20/94	Virginia Tech
8	8	Nikki McCray	1/7/94	at Notre Dame
8	8	Nikki McCray	12/9/92	UNC-Charlotte
8	8	Nikki McCray	2/19/92	at Memphis State

Single-Game Records — Team

Field Goals Made			
Rank	FGM	Game	Date
1	58	at Hawaii Pacific	12/20/85
2	57	at Puerto Rico-Mayaguez	11/29/02
3	55	Tennessee-Martin	2/13/79
4	53	Marshall	1/6/77
5	52	Chattanooga State J.C.	1/29/76
6	50	Tennessee-Martin	11/19/99
50	50	vs. Tenn.-Chattanooga	2/28/75
8	48	at Memphis State	2/19/92
48	48	Stetson	11/26/89
10	47	Shorter	1/11/75

Field Goals Attempted			
Rank	FGA	Game	Date
1	98	at Youngstown State	2/9/93
2	97	Stetson	11/26/89
3	96	Chattanooga State J.C.	1/29/76
4	92	Tennessee State	2/27/88
5	91	Providence	1/25/93
6	90	vs. Ohio State	12/17/81
90	90	at Kentucky	1/28/78
8	88	vs. Memphis State	3/2/78
9	87	vs. George Mason	12/6/97
87	87	Vanderbilt	1/17/88

Field Goal Percentage			
Rank	FG%	Game (FGM-FGA)	Date
1	.721	at Old Dominion (44-61)	1/4/89
2	.717	vs. Valdosta State (43-60)	11/29/80
3	.716	at Hawaii Pacific (58-81)	12/20/85
4	.691	St. Joseph's (38-55)	11/16/98
5	.673	at Purdue (37-55)	12/2/95
673	673	at Notre Dame (37-55)	1/7/94
7	.663	at Puerto Rico-Mayaguez (57-86)	11/29/02
8	.662	at Memphis State (43-65)	2/24/86
9	.654	at Penn State (36-55)	1/30/83
10	.649	at Memphis State (48-74)	2/19/92

Three-Point Field Goals Made			
Rank	3PM	Game	Date
1	13	Arkansas	1/24/08
13	13	Mississippi	2/6/05
13	13	vs. Army	11/30/02
4	12	vs. Oral Roberts	3/23/08
12	12	Mississippi	2/8/01
6	11	Notre Dame	1/5/08
11	11	Princeton	12/20/05
11	11	Texas	12/1/05
11	11	Western Carolina	3/20/05
11	11	at Vanderbilt	2/15/04
11	11	at Vanderbilt	2/2/03
11	11	at Florida	1/19/03
11	11	at Puerto Rico-Mayaguez	11/29/02
11	11	at Texas Tech	12/18/96

Three-Point Field Goals Attempted			
Rank	3PA	Game	Date
1	30	Arkansas	1/24/08
2	29	vs. Oral Roberts	3/23/08
3	27	Mississippi	2/6/05
4	26	at Texas Tech	12/18/96
5	25	Mississippi State	1/26/03
6	24	Gonzaga	12/16/07
24	24	Louisiana Tech	11/26/07
24	24	Chattanooga	11/21/05
9	23	South Carolina	1/13/08
23			

ALL-TIME LADY VOL TOP TEN

Free Throws Attempted

Rank	FTA	Game	Date
1	53	Long Beach State	12/3/88
2	48	vs. Long Beach State	3/25/89
3	47	Tennessee State	2/17/86
4	46	at Florida	2/3/05
5	45	Memphis	2/16/99
5	45	UCLA	12/21/98
5	45	at Vanderbilt	1/19/97
8	44	vs. Alabama	3/6/94
9	43	vs. Stanford	12/1/94
10	42	at Alabama	2/4/01

Free Throw Percentage

Rank	FT%	Game (FTM-FTA)	Date
1	1.000	vs. Southern California (9-9)	4/1/84
1	1.000	Tenn.-Chattanooga (6-6)	12/5/84
3	.958	Vanderbilt (23-24)	2/27/03
	.958	at Kentucky (23-24)	2/13/85
5	.956	Wake Forest (22-23)	3/19/88
6	.950	Georgia (19-20)	1/12/06
	.950	Alabama (19-20)	1/20/02
8	.947	Stanford	11/24/06
	.947	at Ole Miss (18-19)	2/22/04
	.947	at Mississippi State (18-19)	2/17/00

Points

Rank	Points	Game	Date
1	136	at Puerto Rico-Mayaguez	11/29/02
2	133	Tennessee-Martin	11/19/99
3	130	at Hawaii Pacific	12/20/85
4	125	at DePaul	1/20/98
5	124	Tennessee-Martin	2/13/79
6	119	Mississippi	2/8/01
7	118	at Memphis State	2/19/92
	118	Florida	2/8/80
9	115	Eastern Kentucky	12/19/87
10	114	Tennessee State	2/17/86

Rebounds

Rank	Rebounds	Game	Date
1	76	Tennessee State	2/27/88
2	72	Belmont	3/1/79
3	71	at Youngstown State	2/9/93
4	70	Tennessee State	2/17/86
5	66	Virginia	11/19/95
6	65	vs. Marquette	11/23/96
7	64	vs. George Mason	12/6/97
	64	South Carolina State	3/19/83
	64	vs. Washington State	12/16/81
10	63	at Kentucky	1/21/01

Assists

Rank	Assists	Game	Date
1	41	at Hawaii Pacific	12/20/85
2	36	East Tennessee State	2/5/80
3	35	Kansas State	1/7/82
4	33	vs. Valdosta State	11/29/80
5	32	at Fullerton State	12/16/79
6	31	Stetson	11/26/89
31	31	Tennessee Tech	3/15/87
31	31	at Memphis State	2/24/86
31	31	Tennessee State	2/17/86
31	31	at San Jose State	12/15/79

Blocked Shots

Rank	Blocks	Game	Date
1	13	Eastern Kentucky	12/19/87
2	12	Auburn	1/10/08
	12	Notre Dame	12/30/06
	12	vs. Colgate	3/20/04
5	11	vs. Florida	3/7/08
	11	Louisiana Tech	11/26/07
	11	Connecticut	2/1/01
	11	Mississippi	2/4/99
	11	Liberty	3/14/98
	11	at DePaul	1/20/98
	11	at Tennessee-Martin	11/23/97
	11	Tennessee State	2/17/86

Steals

Rank	Steals	Game	Date
1	38	at Hawaii Pacific	12/20/85
2	27	Louisiana State	2/22/98
3	24	at Tennessee-Martin	11/23/97
	24	Providence	1/25/93
	24	North Carolina-Charlotte	12/9/92
	24	Mississippi State	2/21/87
7	23	at George Washington	11/27/01
	23	Radford	3/16/96
	23	at Notre Dame	1/7/94
	23	Kentucky	2/17/79

Single-Season Records — Individual

Games Played

Rank	Games	Player	Year
1	39	Tamika Catchings	1997-98
	39	Teresa Geter	1997-98
	39	Chamique Holdsclaw	1997-98
	39	Kellie Jolly	1997-98
	39	LaShonda Stephens	1997-98
	39	Kyra Elzy	1996-97
	39	Chamique Holdsclaw	1996-97
	39	Brynae Laxton	1996-97
	39	Cindy Brogdon	1978-79
	39	Susan Clower	1978-79
	39	Debbie Groover	1978-79
	39	Kathy O'Neil	1978-79
	39	Holly Warlick	1978-79

Games Started

Rank	Starts	Player	Year
1	39	Chamique Holdsclaw	1997-98
	39	Cindy Brogdon	1978-79
	39	Debbie Groover	1978-79
	39	Holly Warlick	1978-79
5	38	Nicky Anosike	2007-08
	38	Shannon Bobbitt	2007-08
	38	Gwen Jackson	2002-03
	38	Kara Lawson	2002-03
	38	Lozee Moore	2002-03
	38	Tamika Catchings	1997-98
	38	Kellie Jolly	1997-98
	38	Chamique Holdsclaw	1996-97
	38	Pashen Thompson	1996-97
	38	Cindy Noble	1979-80
	38	Jill Rankin	1979-80
	38	Holly Warlick	1979-80

Field Goals Made

Rank	FGM	Player	Year
1	428	Trish Roberts	1976-77
2	370	Chamique Holdsclaw	1997-98
3	344	Cindy Brogdon	1978-79
4	332	Chamique Holdsclaw	1996-97
5	300	Candace Parker	2007-08
	300	Bridgette Gordon	1988-89
7	296	Jill Rankin	1979-80
8	294	Chamique Holdsclaw	1998-99
9	289	Bridgette Gordon	1987-88
10	286	Cindy Brogdon	1977-78

Field Goals Attempted

Rank	FGA	Player	Year
1	693	Cindy Brogdon	1978-79
2	678	Chamique Holdsclaw	1997-98
3	667	Chamique Holdsclaw	1996-97
4	662	Trish Roberts	1976-77
5	623	Cindy Brogdon	1977-78
6	567	Chamique Holdsclaw	1998-99
7	563	Bridgette Gordon	1988-89
8	560	Candace Parker	2007-08
9	536	Jill Rankin	1979-80
10	534	Bridgette Gordon	1987-88

Field Goal Percentage (min. 250 attempts)

Rank	FG%	Player (FGM-FGA)	Year
1	.679	Cindy Noble (266-392)	1979-80
2	.647	Trish Roberts (428-662)	1976-77
3	.615	Sheila Frost (208-338)	1987-88
4	.614	Dana Johnson (215-350)	1984-85
5	.600	Michelle Snow (117-195)	1998-99
6	.597	Cindy Noble (178-298)	1980-81
7	.590	Sheila Frost (161-273)	1986-87
8	.586	Mary Ostrowski (190-324)	1982-83
9	.582	Cindy Noble (170-292)	1978-79
10	.578	Sheila Frost (204-353)	1988-89
	.578	Sheila Frost (181-313)	1985-86

Three-Point Field Goals Made

Rank	3PM	Player	Year
1	103	Shanna Zolman	2005-06
2	79	Kara Lawson	1999-2000
3	78	Shannon Bobbitt	2007-08
4	77	Kara Lawson	2002-03
5	69	Shannon Bobbitt	2006-07
6	68	Angie Bjorklund	2007-08
	68	Shanna Zolman	2004-05
8	62	Sidney Spencer	2006-07
	62	Kara Lawson	2000-01
10	58	Shanna Zolman	2003-04

Three-Point Field Goals Attempted

Rank	3PA	Player	Year
1	238	Shanna Zolman	2005-06
2	195	Shannon Bobbitt	2007-08
3	185	Angie Bjorklund	2007-08
4	181	Kara Lawson	1999-2000
5	171	Kara Lawson	2002-03
6	167	Shannon Bobbitt	2006-07
7	156	Sidney Spencer	2006-07
	156	Shanna Zolman	2004-05
9	150	Kara Lawson	2000-01
10	149	Brittany Jackson	2004-05

Three-Point Field Goal Percentage (min. 50 attempts)

Rank	3P%	Player (3PM-3PA)	Year
1	.490	Dena Head (25-51)	1990-91
2	.455	Tiffany Woosley (46-101)	1993-94
3	.450	Kara Lawson (77-171)	2002-03
4	.436	Shanna Zolman (68-156)	2004-05
5	.436	Kara Lawson (79-181)	1999-2000
6	.434	Sidney Spencer (53-122)	2005-06
7	.433	Shanna Zolman (103-238)	2005-06
8	.426	Shanna Zolman (58-136)	2003-04
9	.425	April McDivitt (34-80)	1999-2000
10	.424	Alexis Hornbuckle (39-92)	2007-08

Free Throws Made

Rank	FTM	Player	Year
1	201	Candace Parker	2007-08
2	166	Candace Parker	2006-07
	166	Chamique Holdsclaw	1997-98
4	165	Tamika Catchings	1997-98
5	159	Candace Parker	2005-06
6	155	Semeka Randall	1997-98
7	147	Dana Johnson	1994-95
8	145	Cindy Noble	1979-80
9	138	Jill Rankin	1979-80
10	137	Shelia Collins	1984-85

Free Throws Attempted

Rank	FTA	Player	Year
1	288	Candace Parker	2007-08
2	232	Candace Parker	2006-07
3	218	Candace Parker	2005-06
4	217	Tamika Catchings	1997-98
	217	Chamique Holdsclaw	1997-98
6	213	Semeka Randall	1997-98
7	208	Daedra Charles	1990-91
8	205	Dana Johnson	1994-95
9	190	Bridgette Gordon	1988-89
10	188	Chamique Holdsclaw	1998-99

Free Throw Percentage (min. 50 attempts)

Rank	FT%	Player (FTM-FTA)	Year
1	.957	Shanna Zolman (88-92)	2003-04
2	.944	Shanna Zolman (85-90)	2005-06
3	.900	Sidney Spencer (54-60)	2006-07
4	.892	Shanna Zolman (58-65)	2002-03
5	.884	Kara Lawson (99-112)	2002-03
6	.880	Tiffany Woosley (110-125)	1993-94
7	.879	Latina Davis (51-58)	1993-94
8	.864	Cindy Brogdon (102-118)	1977-78
9	.862	Shanna Zolman (75-87)	2004-05
10	.857	Kara Lawson (60-70)	2000-01

Points

Rank	Points	Player	Year
1	987	Trish Roberts	1976-77
2	915	Chamique Holdsclaw	1997-98
3	809	Candace Parker	2007-08
4	803	Chamique Holdsclaw	1996-97
5	784	Cindy Brogdon	1978-79
6	735	Bridgette Gordon	1988-89
7	730	Jill Rankin	1979-80
8	724	Chamique Holdsclaw	1998-99
9	711	Tamika Catchings	1997-98
10	706	Candace Parker	2006-07

Scoring Average

Rank	PPG	Player	Year
1	29.9	Trish Roberts	1976-77
2	23.5	Chamique Holdsclaw	1997-98
3	21.7	Cindy Brogdon	1977-78
4	21.3	Candace Parker	2007-08
	21.3	Chamique Holdsclaw	1998-99
6	20.8	Bridgette Gordon	1987-88
7	20.6	Chamique Holdsclaw	1996-97
8	20.4	Bridgette Gordon	1988-89
9	20.1	Cindy Brogdon	1978-79
10	19.6	Candace Parker	2006-07

Rebounds

Rank	Rebounds	Player	Year
1	467	Trish Roberts	1976-77
2	367	Chamique Holdsclaw	1996-97
3	352	Candace Parker	2006-07
4	338	Debbie Groover	1978-79
5	328	Chamique Holdsclaw	1997-98
6	326	Chamique Holdsclaw	1995-96
7	322	Candace Parker	2007-08
	322	Daedra Charles	1990-91
9	314	Karla Horton	1985-86
10	313	Tamika Catchings	1997-98

Rebound Average

Rank	RPG	Player	Year
1	14.2	Trish Roberts	1976-77
2	9.8	Candace Parker	2006-07
3	9.4	Chamique Holdsclaw	1996-97
	9.4	Lisa Harrison	1992-93
	9.4	Sheila Frost	1985-86
	9.4	Shelia Collins	1984-85
7	9.2	Karla Horton	1985-86
	9.2	Daedra Charles	1990-91

ALL-TIME LADY VOL TOP TEN

Assists

Rank	Assists	Player	Year
1	243	Dawn Marsh	1987-88
2	225	Holly Warlick	1979-80
3	204	Michelle Marciniak	1994-95
4	193	Dawn Marsh	1986-87
5	192	Dawn Marsh	1985-86
6	181	Holly Warlick	1978-79
7	165	Lea Henry	1980-81
8	158	Lea Henry	1981-82
9	155	Holly Warlick	1977-78
10	152	Michelle Marciniak	1995-96

Assist Average

Rank	APG	Player	Year
1	7.1	Dawn Marsh	1987-88
2	6.0	Dawn Marsh	1986-87
3	5.9	Holly Warlick	1979-80
4	5.7	Michelle Marciniak	1994-95
5	5.6	Dawn Marsh	1985-86
6	5.3	Lea Henry	1980-81
7	5.0	Holly Warlick	1977-78
8	4.9	Lea Henry	1981-82
9	4.6	Holly Warlick	1978-79
10	4.5	Laurie Milligan	1996-97
	4.5	Lea Henry	1982-83

Blocked Shots

Rank	Blocks	Player	Year
1	99	Candace Parker	2006-07
2	90	Candace Parker	2007-08
3	90	Teresa Geter	1997-98
4	86	Candace Parker	2005-06
5	77	Sheila Frost	1985-86
6	70	Ashley Robinson	2003-04
7	63	Ashley Robinson	2002-03
8	60	Sheila Frost	1987-88
9	57	Tamika Catchings	1997-98
10	56	Sheila Frost	1988-89

Steals

Rank	Steals	Player	Year
1	141	Holly Warlick	1978-79
2	114	Alexis Hornbuckle	2006-07
3	113	Sheila Collins	1984-85
4	110	Chamique Holdsclaw	1997-98
5	109	Holly Warlick	1979-80
6	105	Bridgette Gordon	1988-89
7	104	Alexis Hornbuckle	2007-08
8	102	Semeka Randall	1997-98
9	101	Michelle Marciniak	1995-96
10	100	Tamika Catchings	1997-98

Career Records — Individual

Games Played

Rank/125	Gms.	Player	Years
1	148	Chamique Holdsclaw	96-97-98-99
2	146	Nicky Anosike	2005-06-07-08
3	144	Shanna Zolman	03-04-05-06
4	143	Kara Lawson	2000-01-02-03
	143	Abby Conklin	94-95-96-97
6	141	Tasha Butts	2001-02-03-04
	141	Holly Warlick	77-78-79-80
8	140	Tye'sha Fluker	2003-04-05-06
	140	Semeka Randall	98-99-2000-01
10	139	Shyra Ely	2002-03-04-05
	139	Melissa McCray	86-87-88-89
	139	Susan Clower	79-80-81-82
	139	Debbie Groover	78-79-80-81

Games Started

Rank/85	Starts	Player	Years
1	147	Chamique Holdsclaw	96-97-98-99
2	137	Kara Lawson	2000-01-02-03
3	133	Nicky Anosike	2005-06-07-08
4	126	Tamika Catchings	98-99-2000-01
5	123	Lea Henry	80-81-82-83
6	121	Bridgette Gordon	86-87-88-89
7	119	Alexis Hornbuckle	2005-06-07-08
	119	Semeka Randall	98-99-2000-01
9	111	Dena Head	89-90-91-92
	110	Mary Ostrowski	81-82-83-84

Field Goals Made

Rank/121	Made	Player	Years
1	1233	Chamique Holdsclaw	96-97-98-99
2	1017	Bridgette Gordon	86-87-88-89
3	797	Candace Parker	2006-07-08
4	760	Tamika Catchings	98-99-2000-01
5	754	Sheila Frost	86-87-88-89
6	746	Tanya Haave	81-82-83-84
7	731	Semeka Randall	98-99-2000-01
8	687	Mary Ostrowski	81-82-83-84
9	675	Kara Lawson	2000-01-02-03
10	671	Shyra Ely	2002-03-04-05

Field Goals Attempted

Rank/123	FGA	Player	Years
1	2419	Chamique Holdsclaw	96-97-98-99
2	1985	Bridgette Gordon	86-87-88-89
3	1590	Semeka Randall	98-99-2000-01
4	1506	Tamika Catchings	98-99-2000-01
5	1482	Candace Parker	2006-07-08
6	1475	Kara Lawson	2000-01-02-03
7	1456	Tanya Haave	81-82-83-84
8	1404	Shyra Ely	2002-03-04-05
9	1308	Shanna Zolman	2003-04-05-06
10	1286	Cindy Brogdon	78-79

Field Goal Percentage (200 att.)

Rank/80	FG%	Player (FGM-FGA)	Years
1	.647	Trish Roberts (428-662)	2003-04-05-06
2	.625	Cindy Noble (614-982)	79-80-81
3	.591	Sheila Frost (754-1276)	86-87-88-89
4	.561	Jerilyn Harper (152-271)	79
5	.553	Michelle Snow (585-1057)	99-2000-01-02
6	.5522	Jill Rankin (296-536)	80
7	.5520	Daedra Charles (594-1077)	89-90-91
8	.549	Dana Johnson (622-1132)	92-93-94-95
9	.540	Mary Ostrowski (687-1272)	81-82-83-84
10	.538	Candace Parker (797-1482)	2006-07-08
	.538	Kelli Casteel (342-636)	89-90-91-92

Three-Point Field Goals Made

Rank/46	3PM	Player	Years
1	266	Shanna Zolman	2003-04-05-06
2	256	Kara Lawson	2000-01-02-03
3	161	Brittany Jackson	2002-03-04-05
4	147	Shannon Bobbitt	2007-08
5	133	Sidney Spencer	2004-05-06-07
6	132	Tiffany Woosley	92-93-94-95
7	128	Nikki Caldwell	91-92-93-94
8	124	Abby Conklin	94-95-96-97
9	122	Tamika Catchings	98-99-2000-01
10	103	Tasha Butts	2001-02-03-04
	103	Jody Adams	90-91-92-93

Three-Point Field Goals Attempted

Rank/59	3PA	Player	Years
1	626	Shanna Zolman	2003-04-05-06
2	617	Kara Lawson	2000-01-02-03
3	443	Brittany Jackson	2002-03-04-05
4	368	Nikki Caldwell	91-92-93-94
5	366	Tamika Catchings	98-99-2000-01
6	362	Shannon Bobbitt	2007-08
7	349	Abby Conklin	94-95-96-97
8	338	Tiffany Woosley	92-93-94-95
9	336	Sidney Spencer	2004-05-06-07
10	290	Tasha Butts	2001-02-03-04

Three-Point Field Goal Percentage (100 att.)

Rank/23	3P%	Player (3PM-3PA)	Years
1	.425	Shanna Zolman (266-626)	2003-04-05-06
2	.415	Kara Lawson (256-617)	2000-01-02-03
3	.412	April McDivitt (101-245)	2000-01-02
4	.406	Shannon Bobbitt (147-362)	2007-08
5	.396	Sidney Spencer (133-336)	2004-05-06-07
6	.393	Gwen Jackson (55-140)	2000-01-02-03
7	.391	Tiffany Woosley (132-338)	92-93-94-95
8	.368	Angie Bjorklund (68-185)	2008
9	.364	Kellie Jolly (99-272)	96-97-98-99
10	.363	Brittany Jackson (161-443)	2002-03-04-05

Free Throws Made

Rank/119	FTM	Player	Years
1	526	Candace Parker	2006-07-08
2	523	Chamique Holdsclaw	96-97-98-99
3	471	Tamika Catchings	98-99-2000-01
4	439	Semeka Randall	98-99-2000-01
5	423	Bridgette Gordon	86-87-88-89
6	381	Nicky Anosike	2005-06-07-08
7	377	Dana Johnson	92-93-94-95
8	371	Tonya Edwards	87-88-89-90
9	356	Debbie Groover	78-79-80-81
10	355	Dena Head	89-90-91-92
	355	Mary Ostrowski	81-82-83-84

Free Throws Attempted

Rank/120	FTA	Player	Years
1	738	Candace Parker	2006-07-08
2	731	Chamique Holdsclaw	96-97-98-99
3	618	Semeka Randall	98-99-2000-01
4	611	Tamika Catchings	98-99-2000-01
5	610	Bridgette Gordon	86-87-88-89
6	586	Nicky Anosike	2005-06-07-08
7	584	Dana Johnson	92-93-94-95
8	539	Daedra Charles	89-90-91
9	512	Michelle Snow	99-2000-01-02
10	492	Dena Head	89-90-91-92

Free Throw Percentage (150 att.)

Rank/61	FT%	Player (FTM-FTA)	Years
1	.916	Shanna Zolman (306-334)	2003-04-05-06
2	.853	Sidney Spencer (163-191)	2004-05-06-07
3	.847	Kara Lawson (344-406)	2000-01-02-03
4	.839	Cindy Brogdon (198-236)	78-79
5	.816	Tiffany Woosley (284-348)	92-93-94-95
	.816	Tanya Haave (279-342)	81-82-83-84
7	.802	Jill Rankin (138-172)	80
8	.797	Jody Adams (141-177)	90-91-92-93
9	.795	Abby Conklin (174-219)	94-95-96-97
10	.793	Tasha Butts (249-314)	2001-02-03-04

Points

Rank/123	Points	Player	Years
1	3025	Chamique Holdsclaw	96-97-98-99
2	2462	Bridgette Gordon	86-87-88-89
3	2137	Candace Parker	2006-07-08
4	2113	Tamika Catchings	98-99-2000-01
5	1950	Kara Lawson	2000-01-02-03
6	1915	Semeka Randall	98-99-2000-01
7	1790	Sheila Frost	86-87-88-89
8	1771	Tanya Haave	81-82-83-84
9	1729	Mary Ostrowski	81-82-83-84
10	1706	Shanna Zolman	2003-04-05-06

Scoring Average (min. 30 games)

Rank/98	PPG	Player	Years
1	29.9	Trish Roberts	77
2	20.8	Cindy Brogdon	78-79
3	20.4	Chamique Holdsclaw	96-97-98-99
4	19.4	Candace Parker	2006-07-08
5	19.2	Jill Rankin	80
6	18.0	Bridgette Gordon	86-87-88-89
7	16.6	Tamika Catchings	98-99-2000-01
8	15.2	Cindy Noble	78-80-81
9	14.2	Daedra Charles	89-90-91
10	13.8	Tanya Haave	81-82-83-84

Rebounds

Rank/124	Rebounds	Player	Years
1	1295	Chamique Holdsclaw	96-97-98-99
2	1043	Sheila Frost	86-87-88-89
3	1004	Tamika Catchings	98-99-2000-01
4	994	Mary Ostrowski	81-82-83-84
5	972	Candace Parker	2006-07-08
6	957	Debbie Groover	78-79-80-81
7	940	Shyra Ely	2002-03-04-05
8	915	Bridgette Gordon	86-87-88-89
9	914	Nicky Anosike	2005-06-07-08
10	888	Michelle Snow	99-2000-01-02

Rebound Average (min. 30 games)

Rank/98	RPG	Player	Years
1	14.2	Trish Roberts	77
2	8.8	Candace Parker	2006-07-08
3	8.8	Chamique Holdsclaw	96-97-98-99
4	8.0	Daedra Charles	89-90-91
5	8.2	Mary Ostrowski	81-82-83-84
6	7.9	Tamika Catchings	98-99-2000-01
7	7.7	Karla Horton	85-86-87
8	7.6	Sheila Frost	86-87-88-89
9	7.3	Jill Rankin	80
10	7.1	Cindy Noble	79-80-81

Assists

Rank/120	Assists	Player	Years
1	755	Dawn Marsh	85-86-87-88
2	673	Holly Warlick	77-78-79-80
3	587	Lea Henry	80-81-82-83
4	503	Alexis Hornbuckle	2005-06-07-08
5	456	Kara Lawson	2000-01-02-03
6	452	Kellie Jolly	96-97-98-99
7	449	Michelle Marciniak	94-95-96
8	439	Dena Head	89-90-91-92
9	429	Kristen Clement	98-99-2000-01
10	422	Loree Moore	2002-03-04-05

Assist Average (30 games)

Rank/95	APG	Player	Years
1	5.7	Dawn Marsh	85-86-87-88
2	4.8	Holly Warlick	77-78-79-80
3	4.4	Lea Henry	80-81-82-83
4	4.3	Michelle Marciniak	94-95-96
5	3.7	Cindy Brogdon	78-79
6	3.64	Alexis Hornbuckle	2005-06-07-08
7	3.58	Loree Moore	2002-03-04-

ALL-TIME LADY VOL TOP FIVE PERFORMANCES BY CLASS

FRESHMEN

POINTS

Place	Total	Name	Opponent	Date
1	35	TAMIKA CATCHINGS	DePaul	1/20/98
2	34	CANDACE PARKER	Florida	2/26/06
3	31	SHYRA ELY	Georgia	3/1/02
4	29	ANGIE BJORKLUND	Arkansas	1/24/08
	29	CANDACE PARKER	Rutgers	3/26/06

REBOUNDS

Place	Total	Name	Opponent	Date
1	19	CHAMIQUE HOLDSCLAW	Georgia	1/8/96
2	18	SHEILA FROST	Notre Dame	12/9/85
3	17	SHEILA FROST	Iowa	3/16/86
	17	BRIDGETTE GORDON	Georgia	1/29/86
	17	TIFFANI JOHNSON	Louisiana Tech	11/20/94
	17	MICHELLE SNOW	Mississippi State	2/6/99

ASSISTS

Place	Total	Name	Opponent	Date
1	9	JODY ADAMS	Stetson	11/26/89
	9	JODY ADAMS	Illinois	1/2/90
	9	PAM MARR	Rutgers	1/19/83
4	8	7 tied, most recently L. MOORE	Florida	1/31/02

BLOCKED SHOTS

Place	Total	Name	Opponent	Date
1	7	CANDACE PARKER	Michigan State	11/24/05
2	6	CANDACE PARKER	Rutgers	3/26/06
3	6	SHEILA FROST	Tennessee State	2/17/86
4	5	16 tied, most recently C. PARKER	Florida	2/26/06

STEALS

Place	Total	Name	Opponent	Date
1	8	NIKKI McCRAY	Memphis State	2/19/92
	8	BRIDGETTE GORDON	Hawaii Pacific	12/20/85
3	7	SHELIA COLLINS	Southern California	3/21/82
4	6	8 tied, most recently N. ANOSIKE	Purdue	3/22/05

SOPHOMORES

POINTS

Place	Total	Name	Opponent	Date
1	38	TAMIKA CATCHINGS	Florida	2/26/99
2	34	CHAMIQUE HOLDSCLAW	Georgia	12/8/96
3	33	CHAMIQUE HOLDSCLAW	Louisiana Tech	2/24/97
	33	BRIDGETTE GORDON	Auburn	3/21/87
5	32	CANDACE PARKER	Old Dominion	12/22/06

REBOUNDS

Place	Total	Name	Opponent	Date
1	22	KARLA HORTON	East Carolina	11/24/85
2	20	DEBBIE GROOVER	Valdosta State	1/27/79
3	19	PASHEN THOMPSON	Montana	12/19/94
4	18	CHAMIQUE HOLDSCLAW	DePaul	1/28/97
	18	SHEILA FROST	Georgia	1/24/87
	18	KARLA HORTON	Louisiana State	1/20/86

ASSISTS

Place	Total	Name	Opponent	Date
1	14	HOLLY WARLICK	Memphis State	2/17/78
2	12	DAWN MARSH	Georgia	3/20/86
3	11	KELLIE JOLLY	Old Dominion	3/30/97
	11	DAWN MARSH	Hawaii Pacific	12/20/85
5	10	MARY OSTROWSKI	Kansas State	1/7/82
	10	LEA HENRY	Old Dominion	2/16/81
	10	LEA HENRY	Valdosta State	11/29/80

BLOCKED SHOTS

Place	Total	Name	Opponent	Date
1	7	CANDACE PARKER	Louisiana Tech	11/28/06
	7	MICHELLE SNOW	Rutgers	3/31/00
3	6	CANDACE PARKER	Vanderbilt	2/25/07
	6	CANDACE PARKER	Duke	1/22/07
	6	CANDACE PARKER	Connecticut	1/6/07
5	5	9 tied, most recently C. PARKER	Mississippi	3/27/07

STEALS

Place	Total	Name	Opponent	Date
1	8	TAMIKA CATCHINGS	Memphis	2/16/99
	8	TONYA EDWARDS	Oregon State	12/16/87
	8	TONYA EDWARDS	Florida	2/21/88
	8	NIKKI McCRAY	UNC Charlotte	12/9/92
5	7	10 tied, most recently L. MOORE	Oklahoma	11/10/02

JUNIORS

POINTS

Place	Total	Name	Opponent	Date
1	43	TANYA HAAVE	Stephen F. Austin	12/11/82
2	39	CHAMIQUE HOLDSCLAW	Auburn	2/14/98
3	37	CHAMIQUE HOLDSCLAW	Florida	1/10/98
4	36	SHEILA FROST	Vanderbilt	1/17/88
5	35	CINDY NOBLE	UT-Chattanooga	1/18/80

REBOUNDS

Place	Total	Name	Opponent	Date
1	20	CINDY BROGDON	Memphis State	2/17/78
2	20	SHEILA FROST	Northern Illinois	12/20/87
3	19	TIFFANI JOHNSON	Auburn	2/15/97
4	18	DANA JOHNSON	Alabama	3/6/94
5	17	PAULA TOWNS	South Carolina State	3/19/83
	17	SHEILA FROST	Tennessee State	2/27/88
	17	DANA JOHNSON	Clemson	3/19/94

ASSISTS

Place	Total	Name	Opponent	Date
1	12	MICHELLE MARCINIAK	Georgia	2/25/95
	12	LEA HENRY	Kentucky	2/28/82
3	11	Laurie Milligan	Old Dominion	1/7/97
	11	SHELLEY SEXTON	UCLA	12/15/85
	11	SUSAN CLOWER	Old Dominion	2/16/81

BLOCKED SHOTS

Place	Total	Name	Opponent	Date
1	6	DAEDRA CHARLES	Georgia	3/4/90
2	5	CANDACE PARKER	Mississippi State	2/24/08
	5	CANDACE PARKER	Rutgers	2/11/08
	5	ASHLEY ROBINSON	Alabama	1/16/03
	5	MICHELLE SNOW	Memphis	12/15/00
	5	SHEILA FROST	Memphis State	1/27/88
	5	SHEILA FROST	Louisiana Tech	2/15/88

STEALS

Place	Total	Name	Opponent	Date
1	9	HOLLY WARLICK	Louisiana State	1/24/79
2	8	ALBERTA AUGUSTE	Louisiana Tech	11/28/06
	8	DENA HEAD	Virginia Tech	12/3/90
	8	SHELLEY SEXTON	Hawaii Pacific	12/20/85
	8	NIKKI McCRAY	Virginia Tech	1/20/94

SENIORS

POINTS

Place	Total	Name	Opponent	Date
1	40	SHELIA COLLINS	Mississippi	3/3/85
2	39	CHAMIQUE HOLDSCLAW	Boston College	3/15/99
3	37	TASHA BUTTS	Vanderbilt	2/15/04
	37	JILL RANKIN	North Carolina State	1/4/80
5	35	JILL RANKIN	Stephen F. Austin	1/14/80
	35	SHELIA COLLINS	Louisiana State	2/27/85
	35	MARY OSTROWSKI	Cheyney State	3/30/84

REBOUNDS

Place	Total	Name	Opponent	Date
1	22	DAEDRA CHARLES	Southwest Missouri St.	3/16/91
2	19	SHELIA COLLINS	Mississippi	3/3/85
3	18	TAMIKA CATCHINGS	Texas	12/22/00
4	17	SHELIA COLLINS	Mississippi	3/22/85
5	16	7 tied, most recently T. FLUKER	Florida	2/26/06

ASSISTS

Place	Total	Name	Opponent	Date
1	18	DAWN MARSH	Georgia	3/6/88
2	13	SHANNON BOBBITT	Gonzaga	12/16/07
	12	HOLLY WARLICK	Clemson	3/5/80
	12	DAWN MARSH	Vanderbilt	1/17/88
5	11	DAWN MARSH	Memphis State	1/27/88

BLOCKED SHOTS

Place	Total	Name	Opponent	Date
1	8	ASHLEY ROBINSON	Rutgers	12/11/03
2	7	CINDY NOBLE	Illinois State	3/21/81
3	6	MARY OSTROWSKI	Mississippi	2/15/84
	6	CINDY NOBLE	Kentucky	3/13/81
5	5	8 tied, most recently A.ROBINSON	Colgate	3/20/04

STEALS

Place	Total	Name	Opponent	Date
1	11	MICHELLE MARCINIAK	Kentucky	1/14/96
2	10	SHELIA COLLINS	Florida State	2/8/85
3	8	ALEXIS HORNBuckle	Purdue	3/25/08
	8	NIKKI McCRAY	Vanderbilt	2/12/95
	8	HOLLY WARLICK	UCLA	12/13/79

ALL-TIME LADY VOL TOP TEN AVERAGES BY CLASS



Patricia Roberts is the only Lady Vol in program history to average a double-double. She poured in 29.9 points and grabbed 14.2 rebounds per contest during the 1976-77 season.

Freshmen-Points

Rank	Name	Games	Points	Avg.
1.	Tamika Catchings	39	711	18.2
2.	Candace Parker	36	622	17.3
3.	Chamique Holdsclaw	36	583	16.2
4.	Semekha Randall	38	604	15.9
5.	Bridgette Gordon	34	481	14.2
6.	Shelia Collins	31	412	14.2
7.	Kara Lawson	37	504	13.6
8.	Sheila Frost	33	404	12.2
9.	Karen Morton	21	246	11.7
10.	Mary Ostrowski	29	332	11.4

Freshmen-Rebounds

Rank	Name	Games	Rebs.	Avg.
1.	Sheila Frost	33	309	9.4
2.	Chamique Holdsclaw	36	326	9.1
3.	Candace Parker	36	298	8.3
4.	Tamika Catchings	39	313	8.0
5.	Karla Horton	32	229	7.2
6.	Mary Ostrowski	29	203	7.0
7.	Lisa McGill	27	184	6.8
8.	Tiffani Johnson	37	241	6.5
9.	Michelle Snow	34	218	6.4
10.	Bridgette Gordon	34	209	6.2

Freshmen-Assists

Rank	Name	Games	Assists	Avg.
1.	Dawn Marsh	32	127	3.97
2.	Loree Moore	34	133	3.91
3.	Holly Warlick	33	112	3.4
4.	Dena Head	37	118	3.2
5.	Kristen "Ace" Clement	33	107	3.2
6.	Lea Henry	38	119	3.1
	Alexis Hornbuckle	35	110	3.1
8.	Candace Parker	36	103	2.9
9.	Kara Lawson	37	102	2.8
10.	Kris Durham	32	83	2.6

Sophomores-Points

Rank	Name	Games	Points	Avg.
1.	Chamique Holdsclaw	39	803	20.6
2.	Candace Parker	36	706	19.6
3.	Tamika Catchings	34	563	16.6
4.	Bridgette Gordon	34	559	16.4
5.	Peggy Evans	31	458	14.8
6.	Mary Ostrowski	32	458	14.3
7.	Semekha Randall	33	464	14.1
8.	Paula Towns	32	451	14.0
9.	Suzanne Barbre	14	182	13.9
10.	Tanya Haave	32	420	13.1

Sophomores-Rebounds

Rank	Name	Games	Rebs.	Avg.
1.	Candace Parker	36	352	9.8
2.	Chamique Holdsclaw	39	367	9.4
3.	Karla Horton	34	313	9.2
4.	Debbie Groover	39	338	8.7
5.	Mary Ostrowski	32	273	8.5
6.	Vonda Ward	32	250	7.8
7.	Paula Towns	32	250	7.8
8.	Tamika Catchings	34	249	7.3
9.	Tanya Haave	32	222	6.9
10.	Bridgette Gordon	34	232	6.8

Sophomores-Assists

Rank	Name	Games	Assists	Avg.
1.	Dawn Marsh	34	191	5.6
2.	Lea Henry	31	167	5.4
3.	Holly Warlick	31	155	5.0
4.	Kellie Jolly	23	94	4.1
5.	Suzanne Barbre	14	55	3.93
6.	Dena Head	33	129	3.91
7.	Alexis Hornbuckle	29	113	3.89
8.	Loree Moore	38	145	3.82
9.	Tonya Edwards	34	111	3.33
10.	Kara Lawson	34	113	3.32

Juniors-Points

Rank	Name	Games	Points	Avg.
1.	Chamique Holdsclaw	39	915	23.5
2.	Cindy Brogdon	31	674	21.7
3.	Candace Parker	38	809	21.3
4.	Bridgette Gordon	34	687	20.8
5.	Tanya Haave	33	614	18.6
6.	Nikki McCray	33	537	16.3
7.	Daedra Charles	33	525	15.9
8.	Tamika Catchings	37	580	15.7
9.	Kara Lawson	34	512	15.1
10.	Sheila Frost	34	496	14.6

Juniors-Rebounds

Rank	Name	Games	Rebs.	Avg.
1.	Daedra Charles	33	287	8.7
2.	Candace Parker	38	322	8.5
3.	Chamique Holdsclaw	39	328	8.4
4.	Shyra Ely	35	279	8.0
5.	Sheila Frost	34	269	7.9
	Tamika Catchings	37	292	7.9
7.	Mary Ostrowski	33	255	7.7
8.	Cindy Noble	38	288	7.6
9.	Cindy Brogdon	31	238	7.6
10.	Tanya Haave	33	248	7.5

Juniors-Assists

Rank	Name	Games	Assists	Avg.
1.	Dawn Marsh	34	205	6.4
2.	Michelle Marciniak	36	204	5.7
3.	Lea Henry	32	152	4.9
4.	Holly Warlick	39	181	4.6
5.	Laurie Milligan	22	98	4.5
6.	Alexis Hornbuckle	37	146	4.0
7.	Kellie Jolly	39	148	3.8
8.	Suzanne Barbre	33	126	3.8
9.	Dena Head	35	129	3.7
10.	Shelley Sexton	34	124	3.7

Seniors-Points


Rank	Name	Games	Points	Avg.
1.	Patricia Roberts	33	987	29.9
2.	Chamique Holdsclaw	34	724	21.3
3.	Bridgette Gordon	36	733	20.4
4.	Cindy Brogdon	39	784	20.1
5.	Jill Rankin	38	730	19.2
6.	Shelia Collins	31	563	18.2
7.	Daedra Charles	35	607	17.3
8.	Gwen Jackson	38	612	16.1
	Suzanne Barbre	31	499	16.1
10.	Mary Ostrowski	31	493	16.0

Seniors-Rebounds

Rank	Name	Games	Rebs.	Avg.
1.	Patricia Roberts	33	467	14.2
2.	Lisa Harrison	32	300	9.4
3.	Shelia Collins	31	290	9.4
4.	Daedra Charles	35	322	9.2
5.	Tamika Catchings	17	150	8.8
6.	Mary Ostrowski	31	270	8.7
7.	Chamique Holdsclaw	34	274	8.1
8.	Dana Johnson	37	289	7.8
9.	Cindy Noble	31	230	7.4
10.	Lisa Webb	34	248	7.3
	Nicky Anosike	38	277	7.3

Seniors-Assists

Rank	Name	Games	Assists	Avg.
1.	Dawn Marsh	34	244	7.2
2.	Holly Warlick	38	225	6.0
3.	Lea Henry	33	149	4.5
4.	Michelle Marciniak	36	156	4.3
5.	Kellie Jolly	34	141	4.1
6.	Kara Lawson	38	151	4.0
7.	Cindy Brogdon	39	150	3.8
8.	Alexis Hornbuckle	37	134	3.6
9.	Tonya Edwards	33	111	3.4
10.	Loree Moore	29	96	3.31



Tamika Catchings picked up in the record books where Chamique Holdsclaw left off.

ALL-TIME RECORDS VS. CONFERENCES

Southeastern Conference		
TEAM	W	L
Alabama	40	2
Arkansas	19	1
Auburn	32	8
Florida	37	2
Georgia	39	14
Kentucky	43	6
Louisiana State	37	11
Mississippi	32	7
Mississippi State	28	0
South Carolina	39	2
Vanderbilt	52	6
TOTAL	398	59

America East Conference		
TEAM	W	L
Maine	2	0
Vermont	2	0
TOTAL	4	0

Atlantic Coast Conference		
TEAM	W	L
Boston College	3	0
Clemson	11	1
Duke	5	5
Florida State	2	0
Georgia Tech	3	0
Maryland	10	3
North Carolina	14	3
North Carolina State	12	3
Virginia	11	1
Virginia Tech	7	0
Wake Forest	2	0
TOTAL	80	16

Atlantic Sun Conference		
TEAM	W	L
Belmont	3	6
East Tennessee State	17	2(1)
Mercer	0	1
Stetson	4	0
TOTAL	24	9

Atlantic 10 Conference		
TEAM	W	L
Charlotte	3	0
Dayton	1	0
Fordham	1	0
George Washington	8	0
LaSalle	1	0
Richmond	1	0
St. Joseph's	5	0
Saint Louis	1	0
Temple	2	0
Xavier	0	1
TOTAL	23	1

Big East Conference		
TEAM	W	L
Cincinnati	0	3
Connecticut	9	13
DePaul	17	0
Marquette	1	0
Notre Dame	20	0
Pittsburgh	4	0
Providence	3	0
Rutgers	14	3
St. John's	1	0
Villanova	1	0
West Virginia	6	0
TOTAL	76	19

Big Sky Conference		
TEAM	W	L
Montana	2	0

Big South Conference		
TEAM	W	L
Liberty	1	0
Radford	1	0
Winthrop	2	1
TOTAL	4	1

Big Ten Conference		
TEAM	W	L
Illinois	7	0
Indiana	1	0
Iowa	2	1
Michigan State	2	1
Minnesota	1	0
Northwestern	3	0
Ohio State	8	1
Penn State	8	1
Purdue	7	1
Wisconsin	5	0
TOTAL	44	5

Big 12 Conference		
TEAM	W	L
Baylor	1	0
Colorado	3	1
Kansas	2	0
Kansas State	4	0
Missouri	2	0
Nebraska	2	0
Oklahoma	3	0
Oklahoma State	1	0
Texas	18	11
Texas A&M	2	0
Texas Tech	5	0
TOTAL	43	12

Big West Conference		
TEAM	W	L
Fullerton State	1	0
Long Beach State	3	3
TOTAL	4	3

Colonial Athletic Association		
TEAM	W	L
George Mason	1	0
Georgia State	1	0
James Madison	2	0
Old Dominion	32	9
TOTAL	36	9

Conference USA		
TEAM	W	L
East Carolina	2	0
Memphis	26	1
UAB	2	0
TOTAL	30	1

Horizon League		
TEAM	W	L
Wisconsin-Green Bay	1	0
Youngstown State	2	0
TOTAL	3	0

Ivy League		
TEAM	W	L
Princeton	1	0

Metro Atlantic Athletic Conference		
TEAM	W	L
Manhattan	1	0
Marist	1	0
TOTAL	2	0

Mid-American Conference		
TEAM	W	L
Akron	1	0
Marshall	3	0
Miami (Ohio)	1	0
Northern Illinois	3	0
Toledo	1	0
Western Michigan	2	0
TOTAL	11	0

Mid-Eastern Athletic Conference		
TEAM	W	L
Florida A&M	1	0
North Carolina A&T	1	0
South Carolina State	2	0
TOTAL	4	0

Missouri Valley Conference		
TEAM	W	L
Drake	1	0
Illinois State	2	0
Southern Illinois	2	0
(SW) Missouri State	1	0
TOTAL	6	0

Mountain West Conference		
TEAM	W	L
Brigham Young	1	0
TCU	4	0
UNLV	1	0
TOTAL	6	0

Ohio Valley Conference		
TEAM	W	L
Austin Peay	5	0
Eastern Illinois	1	0
Eastern Kentucky	8	1
Tennessee-Martin	13	2
Tennessee State	2	0
Tennessee Tech	16	12
Tennessee Tech JV	1	0
TOTAL	46	15

Pacific-10 Conference		
TEAM	W	L
Arizona	3	0
Arizona State	2	0
Oregon	1	0
Oregon State	2	0
Southern California	8	7
Stanford	20	5
UCLA	16	1
Washington	1	0
Washington State	1	0
TOTAL	54	13

Patriot League		
TEAM	W	L
Army	2	0
Colgate	1	0
TOTAL	3	0

Southern Conference		
TEAM	W	L
Appalachian State	3	5
College of Charleston	1	0
Furman	4	0
UNC Greensboro	0	2
Chattanooga	22	6
Western Carolina	9	7
TOTAL	39	20

Southland Conference		
TEAM	W	L
Stephen F. Austin	3	3

Southwestern Athletic Conference		
TEAM	W	L
Alabama State	1	0
Grambling State	1	0
Jackson State	1	0
TOTAL	3	0

Summit League		
TEAM	W	L
Oral Roberts	1	0

Sun Belt Conference		
TEAM	W	L
Florida Atlantic	2	0
Florida International	1	0
Louisiana-Monroe	0	1
Middle Tennessee State	16	0
Western Kentucky	7	1
TOTAL	26	2

West Coast Conference		
TEAM	W	L
Gonzaga	2	0
Portland	2	0
Santa Clara	1	0
St. Mary's (Calif.)	1	0
TOTAL	6	0

Western Athletic Conference		
TEAM	W	L
Louisiana Tech	23	17
San Jose State	1	0
TOTAL	24	17

NCAA Division II		
TEAM	W	L
Anderson (S.C.)	2	0
Carson-Newman	14	2
Cheyney	1	0
Delta State	4	2
Edinboro	0	1
Hawaii Pacific	1	0
Mars Hill	1	0
Puerto Rico-Mayaguez	1	0
Tusculum	1	0
Valdosta State	3	1
Virginia State	0	1
TOTAL	28	7

NCAA Division III		
TEAM	W	L
Immaculata	1	0
Montclair State	0	1
Roanoke	1	0
TOTAL	2	1

National Association of Intercollegiate Athletics		
TEAM	W	L
Cumberland (Tenn.)	2	0
Milligan	5	0
Shorter	1	0
Union (Tenn.)	0	3
TOTAL	8	3

National Junior College Athletic Association		
TEAM	W	L
Chattanooga State	1	0
Gulf Coast	2	0
Walters State	1	0
TOTAL	4	0

- note exhibition games not counted in totals



ALL-TIME WEEK-BY-WEEK IN THE POLLS

WEEK	1	2	3	4	5	6	7	8	9	10	11	12	13	14	15	16	17	18	19	20	21
1976-77	NR	17	19	16	13	12	10	12	10	5											
1977-78	1	5	5	3	2	3	3	3	3	1	1	1	1	1							
1978-79	1	1	1	5	5	5	4	4	7	8	6	6	6	8	8	6	3				
1979-80	4	4	3	3	5	5	5	5	4	6	5	4	4	4	3	2	2				
1980-81	3	3	3	6	7	7	9	7	7	10	11	7	7	4	3	3	2	2		2	
1981-82	2	7	10	14	18	19	20	NR	NR	NR	NR	20	13	8	11	10	8	4			
1982-83	4	4	5	9	11	12	12	11	8	8	8	6	4	5	8	10	9				
1983-84	5	5	7	9	10	11	11	8	12	11	9	7	6	10	10	14	15				
1984-85	14	12	16	15	NR	NR	NR	NR	NR	NR	NR	NR	NR	20	18	15	13				
1985-86	9	11	11	13	12	11	11	12	11	11	10	14	15	14	15	15					
1986-87	3	3	3	1	1	1	2	2	3	3	5	7	9	8	8	7					
1987-88	1	1	1	3	3	3	4	4	4	4	4	4	3	3	3	3	1				
1988-89	1	1	1	1	1	1	1	2	2	2	2	3	3	2	2	2	1				
1989-90	1	1	1	2	4	7	5	5	3	3	5	5	4	4	3	3	4				
1990-91	6	3	6	10	9	7	5	4	2	4	3	5	4	4	4	3	4				
1991-92	1	1	1	1	3	3	3	3	2	4	4	3	3	2	2	2	2		2		
1992-93	2	1	1	1	1	2	2	2	2	1	1	1	1	1	2	2					
1993-94	1	1	1	1	1	1	1	1	1	2	2	2	1	1	1	1	1				
1994-95	1	1	1	1	1	1	1	1	1	2	2	2	2	2	2	2	2			3	
1995-96	6	4	3	2	2	4	5	4	4	6	4	3	6	5	5	5	4			4	
1996-97	4	3	5	4	5	6	6	8	9	9	8	9	9	8	8	8	11		10		
1997-98	1	1	1	1	1	1	1	1	1	1	1	1	1	1	1	1	1		1		
1998-99	1	4	3	3	2	2	2	2	2	1	1	1	1	1	1	2	2		2		
1999-00	2	5	5	3	2	2	2	2	2	2	2	4	4	2	2	2	2		2		2
2000-01	2	2	2	2	2	2	2	2	2	2	2	3	3	2	2	1	1		3		3
2001-02	2	2	2	2	2	2	2	2	2	2	2	2	3	3	4	3	6		6		
2002-03	2	2	4	4	4	4	5	5	5	5	4	4	3	3	3	3	3		4		4
2003-04	4	3	3	3	2	2	2	5	5	5	2	1	1	3	3	2	1		5		2
2004-05	1	1	1	4	9	9	9	8	10	8	7	5	5	5	6	5	5		3		3
2005-06	2	2	2	1	1	1	1	1	1	1	1	5	5	5	5	8	7		6		
2006-07	5	5	4	4	6	5	5	4	4	4	4	4	3	3	3	2	2		4		3
2007-08	1	1	1	1	1	1	3	3	2	2	2	2	2	1	3	3	3		3		3

– NP DENOTES NO POLL – NR DENOTES NOT RANKED

TENNESSEE'S FINAL YEARLY RANKING IN THE AP POLLS

1977	1983	1988	1994	1999	2004
<ol style="list-style-type: none"> Delta St. Immaculata St. Joseph's Cal-St. Fullerton TENNESSEE 	<ol style="list-style-type: none"> Louisiana Tech Southern Cal Texas Old Dominion Cheyney TENNESSEE 	<ol style="list-style-type: none"> TENNESSEE Iowa Auburn Texas Louisiana Tech 	<ol style="list-style-type: none"> TENNESSEE Penn St. Connecticut North Carolina Colorado 	<ol style="list-style-type: none"> Purdue TENNESSEE Louisiana Tech Connecticut Old Dominion 	<ol style="list-style-type: none"> Duke TENNESSEE Purdue Texas Penn State
1978	1984	1989	1995	2000	2005
<ol style="list-style-type: none"> TENNESSEE Wayland Baptist North Carolina St. Montclair St. UCLA 	<ol style="list-style-type: none"> Texas Louisiana Tech Georgia Old Dominion Southern Cal TENNESSEE 	<ol style="list-style-type: none"> TENNESSEE Auburn Louisiana Tech Stanford Maryland 	<ol style="list-style-type: none"> Connecticut Colorado TENNESSEE Stanford Texas Tech 	<ol style="list-style-type: none"> Connecticut TENNESSEE Louisiana Tech Georgia Notre Dame 	<ol style="list-style-type: none"> Stanford LSU TENNESSEE North Carolina Duke
1979	1985	1990	1996	2001	2006
<ol style="list-style-type: none"> Old Dominion Louisiana Tech TENNESSEE Texas Stephen. F. Austin 	<ol style="list-style-type: none"> Texas Northeast La. Long Beach St. Louisiana Tech Old Dominion TENNESSEE 	<ol style="list-style-type: none"> Louisiana Tech Stanford Washington TENNESSEE UNLV 	<ol style="list-style-type: none"> Louisiana Tech Connecticut Stanford TENNESSEE Georgia 	<ol style="list-style-type: none"> Connecticut Notre Dame TENNESSEE Georgia Duke 	<ol style="list-style-type: none"> North Carolina Ohio State Maryland Duke LSU TENNESSEE
1980	1986	1991	1997	2002	2007
<ol style="list-style-type: none"> Old Dominion TENNESSEE Louisiana Tech South Carolina Stephen. F. Austin 	<ol style="list-style-type: none"> Texas Georgia Southern Cal Louisiana Tech Western Ky. TENNESSEE 	<ol style="list-style-type: none"> Penn St. Virginia Georgia TENNESSEE Purdue 	<ol style="list-style-type: none"> Connecticut Old Dominion Stanford North Carolina Louisiana Tech TENNESSEE 	<ol style="list-style-type: none"> Connecticut Oklahoma Duke Vanderbilt Stanford TENNESSEE 	<ol style="list-style-type: none"> Duke North Carolina TENNESSEE Connecticut Stanford
1981	1987	1992	1998	2003	2008
<ol style="list-style-type: none"> Louisiana Tech TENNESSEE Old Dominion Southern Cal Cheyney 	<ol style="list-style-type: none"> Texas Auburn Louisiana Tech Long Beach St. Rutgers TENNESSEE 	<ol style="list-style-type: none"> Virginia TENNESSEE Stanford Stephen F. Austin Mississippi U. 	<ol style="list-style-type: none"> TENNESSEE Old Dominion Connecticut Louisiana Tech North Carolina 	<ol style="list-style-type: none"> Connecticut Duke LSU TENNESSEE Texas 	<ol style="list-style-type: none"> Connecticut North Carolina TENNESSEE Stanford Maryland

SCORES TEAM-BY-TEAM

DATE	RANK	SITE	W/L	SCORE
UT/OPP				

Aix-En-Provence (France)				n/a
8/20/1999	(exh. 1-0)	A91	W-ex	66-57

Akron				1-0
12/18/1997	1/nr	N81	W	98-63

Alabama				40-2
----------------	--	--	--	-------------

1/22/1977	12/nr	H	W	83-57
2/11/1978	3/nr	A	W	72-53
1/17/1979	4/nr	H	W	85-52
1/10/1980	5/nr	A	W	88-68
11/28/1980	3/nr	N29	W	74-62
1/30/1981	10/nr	N31	L	71-77
2/8/1981	11/nr	H	W	68-54
3/4/1983	8/nr	H	W	91-73
3/3/1984	10/17	N40	L	66-85
3/23/1984	15/12	H	W	65-58
1/18/1986	12/nr	H	W	89-71
2/25/1987	8/nr	A	W	108-77
1/23/1988	4/nr	H	W	97-70
2/26/1989	2/nr	A	W	81-65
3/4/1989	2/nr	N51	W	89-61
2/24/1990	4/nr	H	W	80-65
1/9/1991	4/nr	A	W	86-61
1/26/1992	4/24	H	W	82-72
1/23/1993	2/nr	A	W	86-74
2/5/1994	2/15	H	W	85-69
3/6/1994	1/16	N65	W	72-56
2/5/1995	2/16	A	W	95-44
3/5/1995	2/16	N65	W	84-70
1/28/1996	4/18	H	W	81-69
3/4/1996	4/10	N65	W	64-60
1/26/1997	8/4	A	W	63-60
2/1/1998	1/nr	H	W	73-66
3/1/1998	1/20	N82	W	67-63
1/31/1999	1/23	A	W	85-73
2/27/1999	2/24	N65	W	80-69
2/6/2000	4/nr	H	W	65-47
2/4/2001	3/nr	A	W	97-75
3/2/2001	1/nr	N94	W	82-52
1/20/2002	2/nr	H	W	82-57
1/16/2003	5/nr	A	W	88-45
1/18/2004	5/nr	H	W	72-51
2/27/2005	5/nr	A	W	94-81
1/29/2006	1/nr	H	W	89-54
2/19/2006	5/nr	A	W	82-65
1/3/2007	4/nr	H	W	72-36
1/28/2007	4/nr	A	W	80-51
2/21/2008	3/nr	A	W	85-58

Alabama-Birmingham				2-0
1/2/1983	12/nr	H	W	78-66
12/1/1995	3/nr	N70	W	77-42

Alabama State				1-0
3/22/2003	4/nr	H	W	95-43

Anderson JC				2-0
2/15/1975		N1	W	78-66
2/19/1977	12/nr	N1	W	77-50

Appalachian State				3-5
2/28/1969	N2	L	50-58 (OT)	
3/1/1969	N2	L	33-35 (OT)	
2/7/1970	A	L	*	
3/4/1970	H	*	*	
2/17/1973	N1	L	57-67	
2/14/1975	N1	W	94-69	
3/11/1976	N14	L	71-88	
2/18/1977	12/nr	N1	W	82-65
3/13/1999	2/nr	H	W	113-54

Argentinean National Team				n/a
6/18/1987		N53	W-ex	88-44

Arizona				3-0
12/7/1993	1/nr	A	W	65-63
1/2/1995	1/nr	H	W	109-57
3/20/2000	2/21	H	W	75-60

Arizona State				2-0
12/27/2000	2/nr	N97	W	67-63
11/19/2006	5/11	A	W	83-74

Arkansas				19-1
2/29/1992	2/nr	H	W	105-59
2/27/1993	1/nr	A	W	72-55
1/2/1994	1/nr	H	W	89-67

DATE	RANK	SITE	W/L	SCORE
UT/OPP				

2/7/1995	2/20	A	W	87-67
1/17/1996	6/20	H	W	78-66
12/29/1996	6/22	A	L	75-77
1/1/1998	1/25	H	W	88-58
3/27/1998	1/nr	N84	W	86-58
12/17/1998	2/nr	A	W	82-62
1/10/2000	2/nr	H	W	79-69
1/7/2001	2/nr	A	W	76-61
2/7/2002	3/nr	H	W	93-65
1/30/2003	4/12	A	W	92-79
1/8/2004	5/nr	H	W	83-44
2/26/2004	2/nr	A	W	93-71
1/13/2005	8/nr	H	W	72-54
2/20/2005	6/nr	A	W	84-71
2/5/2006	5/nr	H	W	77-37
2/22/2007	2/nr	A	W	75-68 (OT)
1/24/2008	2/nr	H	W	98-55

Army				2-0
11/30/2002	4/nr	N105	W	96-44
3/19/2006	6/nr	N118	W	102-54

Arvika (Sweden)				n/a
11/13/1989		H	W-ex	97-54

Athletes in Action				n/a
11/21/1990		H	W-ex	96-64
11/22/1992		H	L-ex	68-70
11/18/1993		H	W-ex	76-73
11/17/1994		H	W-ex	78-65
11/16/2000		H	W-ex	108-78
11/18/2003		H	W-ex	88-64

Auburn				32-8
2/9/1980	5/nr	H	W	72-61
3/6/1983	10/15	H	W	83-75
3/4/1985	15/9	N44	W	63-60
2/8/1986	10/11	H	L	60-66
1/14/1987	2/3	A	L	69-75
3/6/1987	8/2	N51	L	96-102
3/21/1987	7/2	H	W	77-61
1/9/1988	4/2	H	L	68-71
3/7/1988	3/1	N51	W	73-70
1/6/1989	1/3	A	L	59-67
3/6/1989	2/1	N51	W	66-51
4/2/1989	1/2	N55	W	76-60
2/3/1990	5/14	H	W	76-65
3/5/1990	3/11	N51	L	77-78
1/19/1991	2/10	A	L	65-70
3/3/1991	4/5	N51	W	70-62
3/23/1991	4/6	H	W	69-65
1/30/1992	4/nr	H	W	69-54
1/12/1993	2/9	A	W	70-59
1/15/1994	1/21	H	W	58-46
1/14/1995	1/nr	A	W	68-43
2/18/1996	5/20	H	W	72-67 (OT)
2/15/1997	8/nr	A	W	76-63
3/2/1997	8/nr	N65	L	59-61
2/14/1998	1/nr	H	W	79-63
2/14/1999	1/17	A	W	71-63



On March 3, 2006, Tennessee defeated Auburn, 77-45, to pick up the program's 1,000th victory.

DATE	RANK	SITE	W/L	SCORE
UT/OPP				

2/27/2000	2/11	H	W	76-61
2/25/2001	1/nr	A	W	63-49
1/10/2002	2/19	H	W	71-50
1/27/2002	2/22	A	W	66-53
1/12/2003	5/nr	H	W	81-72
2/16/2003	3/nr	A	W	59-56
3/7/2003	3/nr	N107	W	66-51
2/1/2004	1/22	H	W	68-61 (OT)
1/20/2005	7/nr	A	W	81-71
3/4/2005	5/nr	N114	W	64-54
2/23/2006	5/nr	H	W	81-56
3/3/2006	8/nr	N107	W	77-45
2/8/2007	3/nr	A	W	72-62
1/10/08	2/22	H	W	85-52

Austin Peay				5-0
1/12/1974		H7	W	66-42
2/28/1974		N10	W	55-35
1/16/1976		A	W	65-53
11/15/1996	4/nr	H74	W	80-59
3/16/2001	3/nr	H	W	80-38

Australian Institute of Sport				n/a
11/23/1987		H	W-ex	93-77
11/22/1994		H	W-ex	106-57

Baylor				1-0
3/28/2004	2/15	N112	W	71-69

Belmont				3-6
1/27/1970		A	L	61-64
1/31/1970		H	L	28-38
1/25/1974		H	W	63-51
2/18/1975		A	L	80-102
1/17/1976		A	L	45-77
2/17/1976		H	L	71-79
11/30/1977		HG	W	78-63
1/28/1978	10/nr	A	L	59-60
3/1/1979	8/nr	H	W	94-53

Boston College				3-0
3/15/1999	2/nr	H	W	89-62
12/6/2000	2/nr	H	W	72-57
12/5/2001	2/nr	A	W	75-66

Brazilian National Team				n/a
6/20/1987		A53	L-ex	68-105

Brigham Young				1-0
3/23/2002	6/nr	N102	W	68-57

Bulgarian National Team				n/a
8/14/2003		N110	L-ex	67-69

Bulgarian National B Team				n/a
11/23/1993		H	W-ex	89-75

Carson-Newman				14-2
2/26/1920		H	L	13-14
2/16/1923		H	W	23-7
1/10/1925		H	W	38-30
2/9/1925		A	L	16-36
1/29/1969		A	W	53-49
2/13/1969		A	W	63-44
2/9/1971		H	W	46-33
2/23/1971		H	*	*
2/26/1971		HP	W	52-37
1/25/1972		H	W	51-45
2/15/1972		A	W	71-41
2/25/1972		H	W	45-39
2/24/1973		N4	W	56-50
1/12/1974		H7	W	55-41
1/22/1974		A	W	57-25
2/22/1974		A9	W	59-41
2/28/1975		N12	W	74-73
11/7/2004		H	W-ex	105-47
11/10/2005		H	W-ex	101-55
11/1/2006		H	W-ex	104-49
11/16/2007		H	W-ex	91-30

Centenary (Tenn.)				1-0
2/18/1925		A	W	54-10

Central High School				3-1
2/16/1907		H	W	28-0
1/18/1908		*	W	*
2/4/1909		H	W	28-8
12/16/1909		H	L	1-21

DATE	RANK	SITE	W/L	SCORE
UT/OPP				

Charleston				1-0
2/18/1977	12/nr	N1	W	91-70

Chattanooga				22-6
--------------------	--	--	--	-------------

2/8/1924		H	W	19-4
2/17/1925		A	W	39-16
1/9/1926		H	W	45-8
2/11/1926		A	W	45-15
2/4/1971		A	L	52-60
2/26/1971		HP	L	47-53
3/5/1971		N3	L	22-46
2/8/1972		A	W	58-48
2/26/1972		H	L	49-50
2/26/1972		H	W	56-53
3/3/1972		H	L	52-56
1/26/1973		H	L	55-58

SCORES TEAM-BY-TEAM

DATE RANK SITE W/L SCORE UT/OPP

1/7/2006 1/7 H W 89-80
1/6/2007 4/5 A W 70-64

Copenhagen (Denmark) n/a
1/2/1992 N62 W-ex 98-44

Cumberland (Ky.) 5-0
3/10/1992 A W 28-19
2/9/1923 H W 28-14
2/27/1924 A W 48-24
1/14/1926 H W 47-12
1/10/1973 H W 64-25

Cumberland (Tenn.) 2-0
2/12/1972 H W 52-35
2/21/1976 H W 90-42

Dalhousie (Canada) n/a
11/6/2005 H W-ex 131-40

Dayton 1-0
12/4/1986 3/nr H W 66-40

Delta State 4-2
12/17/1976 19/1 N15 L 63-74
3/25/1977 5/1 N16 L 58-62
1/5/1978 3/2 H W 94-74
12/28/1978 5/7 N23 W 67-63
1/9/1979 4/7 A W 85-73
2/6/1979 6/15 H W 73-57

DePaul 17-0
2/13/1991 4/nr H W 105-43
1/10/1992 3/nr A W 70-62
1/21/1993 2/21 H W 60-48
1/29/1994 2/nr A W 66-56
2/14/1995 2/nr H W 85-54
12/20/1995 4/nr A W 76-68
1/28/1997 9/nr H W 94-83
1/20/1998 1/nr A W 125-46
12/3/1998 3/nr H W 89-47
12/17/1999 2/nr A W 100-66
11/18/2000 2/nr H W 94-52
12/19/2001 2/nr A W 80-66
1/14/2003 5/25 H W 76-57
12/17/2003 2/nr A W 96-89 (OT)
3/22/2004 2/nr N111 W 79-59
12/12/2004 9/15 H W 78-63
1/2/2008 3/15 A W 102-68

Drake 1-0
3/18/2007 3/nr N120 W 76-37

Duke 5-5
12/6/1998 3/16 N86 W 74-60
3/22/1999 2/10 N25 L 63-69
12/27/2001 2/9 N100 W 89-68
11/24/2002 2/1 N104 L 55-76
4/6/2003 4/2 N108 W 66-56
1/24/2004 2/1 A W 72-69
12/2/2004 4/10 H L 57-59
1/23/2006 1/2 A L 53-75
1/22/2007 4/1 H L 70-74
1/28/2008 2/9 A W 67-64

East Carolina 2-0
2/15/1975 N1 W 82-81
11/24/1985 9/nr H W 74-56

East Tennessee State 17-2-1
1/31/1924 H L 16-22
2/2/1925 A T 25-25
2/20/1926 H W 50-16
2/1/1969 H W 40-32
2/12/1971 A L 56-62
2/27/1971 HP W 54-45
2/4/1972 H W 78-56
2/6/1973 A W 54-44
2/11/1974 H W 55-36
2/23/1974 N9 W 54-41
1/18/1975 H W 80-36
1/25/1975 A W 85-72
2/21/1975 H W 97-41
1/24/1977 12/nr H W 100-57
2/3/1977 12/nr A W 102-46
1/3/1979 5/nr A W 82-59
2/5/1980 5/nr H W 90-48
1/17/1981 7/nr A W 81-66
2/28/1981 4/nr N3 W 75-48



Lady Vol Patricia Roberts goes over and beyond opponents from ETSU.

DATE RANK SITE W/L SCORE UT/OPP

1/8/1986 11/nr H W 98-39

Eastern Illinois 1-0
12/7/1985 11/nr N46 W 75-69

Eastern Kentucky 8-1
2/10/1973 HP W 53-42
1/15/1974 H W 51-41
2/25/1975 A W 100-70
2/11/1976 H L 68-89
2/12/1977 12/nr A W 84-70
2/22/1978 1/nr H W 90-67
11/27/1978 1/nr A W 91-67
12/19/1987 3/nr H W 115-40
2/24/1993 1/nr A W 95-58

Edinboro 0-1
1/10/1976 H L 68-70

Farragut School 0-4
2/18/1905 A L 8-14
2/25/1905 H L 6-10
1/27/1906 H L 2-15
2/14/1908 A L 4-15

Florida 37-2
2/8/1980 5/nr H W 118-44
11/28/1981 2/nr A W 85-73
2/1/1982 H W 83-67
1/23/1983 8/nr A W 94-62
2/2/1983 8/nr H W 70-69
1/8/1984 8/nr A W 78-70
1/31/1984 9/nr H W 69-49
1/21/1985 H W 69-61
2/10/1985 A W 83-74
2/2/1986 10/nr H W 82-60
1/17/1987 2/nr A W 90-72
2/21/1988 3/nr H W 108-53
2/18/1989 3/nr A W 85-52
2/17/1990 4/nr H W 75-42
3/3/1990 3/nr N51 W 81-56
1/16/1991 2/nr A W 71-70 (OT)
2/22/1992 2/nr H W 90-69
2/21/1993 1/nr A W 88-75
12/18/1993 1/nr H W 84-69
2/1/1995 2/14 A W 76-69
1/2/1996 4/21 H W 87-67
3/3/1996 5/18 N65 W 74-63
1/21/1997 8/19 A L 62-71
1/10/1998 1/12 H W 99-60
1/21/1999 1/21 A W 77-64
2/26/1999 2/nr N65 W 92-80
2/13/2000 2/nr H W 97-78
3/3/2000 2/nr N65 W 91-79
2/11/2001 2/6 A W 103-73
1/3/2002 2/15 A W 88-64
1/31/2002 2/12 H W 86-66
1/19/2003 5/nr A W 94-53
2/9/2003 3/nr H W 79-40
2/19/2004 3/nr H W 88-79
2/3/2005 5/nr A W 91-82 (OT)
2/26/2006 5/nr H L 93-95 (OT)

DATE RANK SITE W/L SCORE UT/OPP

1/11/2007 4/nr A W 80-58
2/28/2008 3/nr H W 88-61
3/7/2008 3/nr N101 W 92-61

Florida A&M 1-0
3/16/1995 3/nr H W 96-59

Florida Atlantic 2-0
2/14/1990 4/nr H W 95-73
1/21/1992 4/nr H W 108-26

Florida International 1-0
3/18/1995 3/nr H W 70-44

Florida State 2-0
2/8/1985 A W 67-56
1/26/1986 11/nr H W 89-43

Fordham 1-0
3/17/1979 6/nr A24 W 76-54

French National Team n/a
11/21/1988 H W-ex 81-54

FTC-Diego Budapest n/a
11/2/1999 H W-ex 82-63

Fullerton State 1-0
12/16/1979 3/nr A W 88-57

Furman 4-0
2/16/1973 N1 W 71-43
2/15/1974 N1 W 68-39
2/12/1976 N1 W 73-50
3/18/2000 2/nr H W 90-38

George Mason 1-0
12/6/1997 1/nr N80 W 93-61

George Washington 8-0
12/29/1992 1/nr N64 W 73-53
11/27/2001 2/22 A W 88-57
11/26/2002 4/21 H W 83-61
12/30/2003 5/nr A W 65-51
11/23/2004 1/nr H W 71-41
12/7/2005 1/nr A W 59-43
3/21/2006 6/nr N118 W 66-53
12/7/2006 6/21 H W 85-62

Georgia 39-14
2/15/1969 N1 W 38-26
12/17/1980 6/nr N30 W 73-68 (OT)
1/17/1982 nr/13 A L 63-66
2/11/1982 20/15 H W 65-52
2/27/1982 8/18 N6 W 55-44
1/16/1983 8/9 A W 74-54
2/12/1983 6/10 H W 73-59
3/5/1983 8/12 H L 65-71
3/27/1983 9/8 N37 L 63-67
1/22/1984 1/4 H W 64-59
2/19/1984 10/4 A L 65-84
3/25/1984 15/3 H W 73-61
12/9/1984 15/3 A L 72-78
2/2/1985 nr/5 H L 56-72
1/29/1986 11/2 A L 74-84
3/20/1986 15/2 N48 W 85-82
1/24/1987 3/12 H W 78-72
1/31/1988 4/13 A W 82-79
3/6/1988 3/17 N51 W 82-76
1/29/1989 2/5 H W 78-64
1/28/1990 5/4 A L 76-81
3/4/1990 3/6 N51 W 73-54
1/28/1991 3/4 H L 74-81
2/15/1992 3/nr A W 55-51
3/9/1992 2/24 N51 W 73-66
2/14/1993 1/nr H W 71-68
3/6/1993 1/nr N65 L 72-73
2/27/1994 1/nr A W 75-59
3/5/1994 1/nr N65 W 86-72
2/25/1995 2/9 H W 83-61
4/1/1995 3/12 N16 W 73-51
1/8/1996 4/7 A L 71-77
3/31/1996 4/5 N73 W 83-65
12/8/1996 4/5 H L 93-94 (OT)
1/14/1998 1/19 A W 96-71
1/28/1998 1/17 H W 102-43
1/14/1999 1/4 H W 102-69
1/28/1999 1/4 A W 95-79
2/28/1999 2/14 N65 W 85-69

DATE RANK SITE W/L SCORE UT/OPP

1/17/2000 2/7 A L 51-78
1/18/2001 2/4 H W 85-69
2/10/2002 3/22 A W 52-50
3/1/2002 3/24 N101 W 81-67
2/20/2003 3/13 H W 87-60
2/12/2004 3/19 A W 70-67
3/6/2004 1/20 N101 L 66-68 (OT)
1/31/2005 5/18 H W 77-70
1/12/2006 1/13 H W 94-85
2/16/2006 5/13 A W 58-55
3/4/2006 8/12 N107 W 89-79
1/14/2007 4/15 A W 52-41
2/5/2007 3/9 H W 73-57
3/2/2008 3/22 A W 72-63

Georgia State 1-0
3/15/2002 6/nr H W 98-68

Georgia Tech 3-0
2/2/1987 5/nr H W 100-74
1/11/1988 4/nr A W 96-79
2/15/1989 3/nr H W 88-71

Gonzaga 2-0
11/25/2005 2/nr N117 W 79-65
12/16/2007 1/nr H W 96-73

Grambling State 1-0
3/15/1997 10/nr H W 91-54

Greek National Team n/a
8/13/2003 A110 L-ex 79-85
8/16/2003 A110 W-ex 59-50

Hawaii Pacific 1-0
12/20/1985 13/nr A W 130-38

Hiwassee JC 1-0
1/28/1974 N8 W 61-31

Houston Jaguars n/a
11/5/2006 H W-ex 101-51


Hungarian National Team n/a
11/13/1983 H W-ex 94-80

Illinois 7-0
11/27/1985 9/nr H W 71-57
1/3/1988 3/20 A W 93-59
11/25/1988 1/nr N56 W 81-50
1/2/1990 5/nr H W 84-57
12/21/1990 9/nr A W 85-52
12/12/1997 1/5 H61 W 78-68
11/25/2000 2/21 N96 W 111-62

Illinois State 2-0
1/10/1981 9/nr H W 64-52
3/21/1981 2/nr H W 78-63

Immaculata 1-0
3/26/1977 5/2 N16 W 91-71

Indiana 1-0
11/27/1987 1/nr N54 W 91-52




Opponents were glad when Chamique Holdsclaw and Kellie Jolly graduated – they recorded 131 wins in 148 games.

SCORES TEAM-BY-TEAM

DATE	RANK	SITE	W/L	SCORE
UT/OPP				
Iowa 2-1				
3/16/1986	15/14	H	W	73-68
11/30/1986	3/8	A49	W	74-56
3/27/1993	2/4	A48	L	56-72
Jackson State 1-0				
3/13/1982	10/nr	H	W	72-56
James Madison 2-0				
3/8/1974		A11	W	74-43
3/24/1988	1/14	N32	W	72-52
Kansas 2-0				
3/23/1996	4/20	N72	W	92-71
11/17/1996	4/12	H74	W	79-60
Kansas State 4-0				
3/24/1977	5/20	N16	W	81-69
3/15/1980	2/14	H	W	84-64
1/7/1982	20/nr	H	W	83-68
12/6/1985	11/nr	N46	W	68-56
Kentucky 43-6				
1/24/1976		N13	W	70-67
11/13/1976		H	W	107-53
1/7/1977	16/18	A	W	82-57
1/28/1978	3/nr	A	W	92-90 (OT)
2/25/1978	1/nr	H	W	99-66
3/10/1978	1/nr	N20	W	76-60
1/20/1979	4/nr	A	L	64-66
2/17/1979	6/nr	H	W	89-51
2/2/1980	6/17	A	W	91-83 (OT)
2/6/1981	11/10	H	W	81-65
3/13/1981	3/10	N32	W	58-49
1/28/1982	nr/8	H	W	81-75
2/18/1982	13/14	A	W	65-61
2/28/1982	11/13	A6	L	74-80
2/9/1983	6/4	A	W	95-85
2/27/1983	8/6	H	L	69-81
1/25/1984	11/nr	A	W	75-63
2/12/1984	6/nr	H	W	67-65
1/23/1985	nr/15	H	L	72-76 (OT)
2/13/1985	nr/19	A	W	77-66
1/24/1986	11/nr	A	L	82-96
1/11/1987	2/nr	H	W	76-64
2/18/1988	3/nr	A	W	99-75
3/5/1988	3/nr	N51	W	100-66
1/21/1989	2/nr	H	W	101-57
1/22/1990	3/nr	A	W	76-60
1/12/1991	4/nr	H	W	80-70
2/8/1992	4/nr	A	W	77-52
3/8/1992	2/nr	N51	W	94-80
2/6/1993	1/25	H	W	85-61
2/18/1994	1/nr	A	W	95-89 (OT)
2/19/1995	2/nr	H	W	67-41
3/4/1995	2/nr	N65	W	74-62
1/14/1996	4/nr	A	W	60-45
1/12/1997	9/nr	H	W	84-61
1/18/1998	1/nr	A	W	93-65
1/17/1999	1/nr	H	W	98-60
1/23/2000	2/nr	A	W	71-65
1/30/2000	4/nr	H	W	77-48
1/21/2001	2/nr	A	W	110-38
1/27/2001	3/nr	H	W	83-39
2/24/2002	4/nr	H	W	89-64
3/2/2003	3/nr	A	W	84-69
1/29/2004	1/nr	A	W	81-72
1/23/2005	7/nr	H	W	67-49
1/26/2006	1/nr	A	L	63-66
2/11/2007	3/nr	H	W	84-62
1/17/2008	2/nr	A	W	65-40
2/3/2008	2/nr	H	W	79-51
Kiev Dynamo n/a				
11/5/2000		H	W-ex	144-52
Knoxville *1-0				
1/19/1971		*	(W)*	*
Knoxville High School 0-1				
2/12/1910		H	L	4-6
2/25/1910		A	*	*
Knoxville YWCA 2-0				
3/8/1920		H	W	30-1
2/5/1926		H	W	52-16

DATE	RANK	SITE	W/L	SCORE
UT/OPP				
La Salle 1-0				
3/18/1989	1/18	H	W	91-61
Liberty 1-0				
3/14/1998	1/nr	H	W	102-58
Lithuania n/a				
11/11/1995		H	W-ex	85-49
Long Beach State 3-3				
12/18/1979	3/8	N26	L	68-71
12/13/1983	9/5	A	L	51-56
3/27/1987	7/4	N52	W	74-64
12/3/1988	1/2	H	W	88-74
3/25/1989	1/7	N45	W	94-80
12/19/1989	4/8	A	L	58-62
Longwood 1-0				
3/9/1973		N6	W	61-43
LA-Monroe (NE Louisiana) 0-1				
11/30/1984	12/nr	N43	L	53-68
Louisiana State 37-11				
12/17/1977	5/2	N15	W	72-63
1/9/1978	3/4	A	L	62-72
2/6/1978	3/1	H	W	86-68
1/24/1979	7/17	A	L	80-85 (OT)
1/29/1979	7/17	H	W	92-48
1/28/1980	4/nr	H	W	96-73
12/10/1980	3/nr	A	W	88-73
12/17/1982	9/nr	A	W	83-73
2/3/1984	9/8	H	W	82-80
2/27/1985	18/nr	H	W	85-78
1/20/1986	11/8	H	W	60-50
3/22/1986	15/9	N48	W	67-65
2/7/1987	5/9	A	W	84-73
3/5/1987	8/14	N51	W	64-63
2/13/1988	4/nr	H	W	89-82
2/11/1989	3/18	A	W	89-65
2/10/1990	5/14	H	W	86-60
1/21/1991	4/10	A	W	79-77
3/4/1991	3/10	N51	L	75-80
1/8/1992	3/22	H	W	85-69
3/7/1992	2/nr	N51	W	70-65
1/7/1993	2/nr	A	W	95-61
1/9/1994	1/nr	H	W	91-69
1/7/1995	1/nr	A	W	102-68
2/22/1996	5/nr	H	W	88-75
2/22/1997	8/13	A	L	78-83
3/1/1997	8/9	N65	W	100-99 (OT)
2/22/1998	1/nr	H	W	90-58
2/21/1999	1/24	A	L	69-72
1/6/2000	2/16	A	W	86-50
2/20/2000	2/9	H	W	80-48
1/4/2001	2/11	H	W	89-70
2/18/2001	2/13	A	W	75-73
1/13/2002	2/nr	H	W	79-67
3/2/2002	3/nr	N101	L	80-81
2/23/2003	3/4	A	W	68-65
3/9/2003	3/6	N107	L	62-78
2/29/2004	2/15	H	W	85-62
4/4/2004	2/19	N113	W	52-50
2/10/2005	5/1	A	L	58-68
3/6/2005	5/1	N114	W	67-65
2/9/2006	5/3	H	L	69-72
3/5/2006	8/3	N107	W	63-62
2/19/2007	2/7	A	W	56-51
3/3/2007	2/11	N119	L	54-63
2/14/2008	1/7	H	L	62-78
3/9/2008	3/7	N101	W	61-55
4/6/2008	3/6	N122	W	47-46
Louisiana Tech 23-17				
12/16/1978	1/16	N15	L	56-64
3/23/1979	3/2	N25	L	84-102
12/7/1979	4/2	H	W	73-71
12/15/1980	3/1	A	L	53-77
3/29/1981	2/1	N33	L	59-79
1/10/1982	nr/1	H	L	64-72
3/26/1982	8/1	N35	L	46-69
12/14/1982	9/2	A	L	64-80
1/18/1984	12/1	H	L	63-81
12/13/1984	15/7	A	L	57-73
2/10/1986	14/3	H	L	56-59
2/9/1987	7/5	A	L	60-72
3/29/1987	7/3	N52	W	67-44
2/15/1988	3/5	H	W	76-74

DATE	RANK	SITE	W/L	SCORE
UT/OPP				
4/1/1988	1/5	N55	L	59-68
11/27/1988	1/6	N56	W	62-61 (OT)
2/14/1989	3/2	A	W	72-65
12/9/1989	1/2	H	L	58-59
2/5/1991	5/nr	A	W	77-74
11/22/1991	1/21	H	W	90-70
12/18/1992	1/11	A	W	83-76
12/22/1993	1/10	H	W	94-60
3/24/1994	1/6	N67	L	68-71
11/20/1994	1/3	N66	W	69-62
1/9/1995	1/3	A	W	62-56
1/22/1996	4/1	H	W	77-72
11/20/1996	3/11	N75	L	64-66
2/24/1997	8/6	A	L	80-98
11/21/1997	1/2	H	W	75-61
3/29/1998	1/4	N84	W	93-75
11/30/1998	3/2	A	W	92-73
11/14/1999	2/6	H69	L	64-69
12/10/2000	2/12	A	W	70-62
11/23/2001	2/5	H	W	90-75
12/4/2002	4/15	A	W	60-35
12/7/2003	3/10	H	W	85-65
12/15/2004	9/nr	A	W	70-59
12/15/2005	1/nr	H	W	83-59
11/28/2006	4/nr	A	W	71-50
11/26/2007	1/nr	H	W	81-60
Maine 2-0				
12/13/1990	10/nr	A	W	77-64
11/24/1991	1/nr	H	W	86-71
Manhattan 1-0				
12/7/1997	1/nr	A	W	78-28
Marathon Oil n/a				
11/19/1985		H	W-ex	82-57
Marist 1-0				
3/25/2007	3/nr	N121	W	65-46
Marquette 1-0				
11/23/1996	3/nr	N76	W	83-68
Mars Hill 1-0				
1/31/1975		H	W	87-54
Marshall 3-0				
1/13/1973		H	W	49-39
1/9/1974		H	W	44-40
1/6/1977	16/nr	HG	W	114-39
Martha Washington 3-0				
3/18/1920		H	W	18-10
2/23/1923		A	W	29-26
2/12/1924		H	W	24-12
Martigny BBC (Switzerland) n/a				
8/19/1999		A90	W-ex	126-50
Maryland 10-3				
3/17/1978	1/6	N21	L	69-75
12/29/1978	5/4	N23	L	79-85
3/18/1980	2/6	H	W	93-76



UT holds a six-win margin over Louisiana Tech.

DATE	RANK	SITE	W/L	SCORE
UT/OPP				
1/15/1981	7/14	A	W	93-91 (OT)
3/24/1981	2/9	H	W	79-67
2/20/1982	13/9	H	W	70-62
3/31/1989	1/5	N55	W	77-65
12/6/1989	1/14	A	W	77-69
12/9/1990	6/23	H	W	82-71
12/30/1992	1/6	A64	L	72-77
12/12/1993	1/23	H	W	64-48
12/4/1994	1/nr	A	W	95-29
11/26/1905	2/10	N117	W	80-75
Maryville 8-15				
3/13/1903		A	L	1-10
4/6/1903		H	L	6-16
3/5/1904		A	L	0-29
3/12/1904		H	L	5-7
3/4/1905		H	L	11-24
3/10/1905		A	L	4-20
2/17/1906		A	L	5-37
2/24/1906		H	L	3-18
2/27/1907		A	L	11-22
unknown, 1908		*	L	6-9
2/20/1909		H	L	14-25
1/30/1920		A	L	6-34
3/1/1920		H	L	11-23
3/4/1924		H	W	24-12
1/14/1925		H	W	40-10
1/23/1925		A	W	41-19
2/24/1925		H	L	14-20
1/25/1926		A	W	37-29
2/26/1926		H	L	27-28
1/31/1973		H	W	72-50
2/23/1973		N4	W	69-57
1/11/1974		HP7	W	64-29
2/5/1974		H	W	64-35
Maryville All-Stars 1-0				
1/20/1972		H	W	35-29
Memphis 26-1				
3/1/1974		N10	W	57-50
3/2/1974		N10	W	52-41
3/6/1976		N4	W	71-69 (OT)
1/29/1977	10/15	A	W	81-72
3/5/1977	12/18	N10	W	82-72
2/17/1978	1/15	H18	W	89-77
3/3/1978	1/13	N19	W	87-76
2/24/1979	6/17	A	L	75-79
1/21/1980	5/nr	H	W	86-48
3/19/1982	8/15	H	W	78-63
2/24/1986	14/nr	A	W	94

SCORES TEAM-BY-TEAM



Kristin "Ace" Clement directs traffic from the sidelines of the 2000 NCAA title game.

DATE	RANK	SITE	W/L	SCORE
UT/OPP				
2/1/1974		H	W	77-33
1/10/1975		H	W	69-32
3/6/1976		N4	W	73-70
3/3/1977	12/nr	N10	W	87-66
1/17/1978	2/nr	A	W	87-79
12/5/1978	1/nr	H	W	87-63
11/26/1979	4/nr	A	W	63-48
2/27/1981	4/nr	N3	W	66-47
3/17/1984	15/nr	H	W	70-52
11/26/2006	4/nr	H	W	88-64
12/13/2007	1/nr	H	W	84-61

Milligan 5-0				
1/29/1971		H	W	56-29
2/27/1971		HP	W	
1/28/1972		A	W	72-26
2/9/1973		H	W	58-27
3/3/1976		A	W	112-43

Minnesota 1-0				
12/4/1983	7/nr	H	W	54-50

Minsk (Belarus) n/a				
1/5/1992		N62	L-ex	82-84

Mississippi 32-7				
1/17/1977	13/nr	A	W	58-56
2/14/1977	12/nr	H	W	74-63
1/7/1978	3/nr	A	W	65-61
2/4/1978	3/nr	H	W	87-79
2/10/1980	5/nr	H	W	85-71
1/8/1983	12/15	A	W	69-67
3/25/1983	9/13	N37	W	90-83 (3 OT)
2/15/1984	6/7	H	L	65-67
3/3/1985	15/6	A44	W	79-71
3/22/1985	13/6	N45	L	60-63
2/5/1986	10/8	A	L	54-68
3/1/1986	14/12	N40	L	78-83
1/31/1987	3/8	H	L	65-69
2/6/1988	4/7	A	W	78-67
1/14/1989	2/3	H	W	68-61
3/5/1989	2/12	N51	W	82-60
1/13/1990	5/nr	A	W	63-57
1/26/1991	4/15	H	W	64-54
1/18/1992	2/10	A	L	78-80 (OT)
1/16/1993	2/nr	H	W	64-53
2/16/1994	1/nr	A	W	70-60
1/29/1995	2/16	H	W	83-48
2/4/1996	3/20	A	L	78-72
3/2/1996	5/23	N65	W	73-51
2/2/1997	9/nr	H	W	74-72
11/18/1997	1/nr	H	W	92-54
2/4/1998	1/nr	A	W	91-45
12/29/1998	2/nr	A	W	92-51
2/4/1999	1/nr	H	W	96-58
2/10/2000	2/nr	A	W	70-49
2/8/2001	2/nr	H	W	119-52
2/21/2002	4/nr	A	W	86-69
2/6/2003	3/nr	H	W	86-43
2/22/2004	3/nr	A	W	85-69
2/6/2005	5/nr	H	W	99-67
2/2/2006	5/nr	A	W	78-63

DATE	RANK	SITE	W/L	SCORE
UT/OPP				
2/15/2007	3/nr	H	W	81-69
3/27/2007	3/nr	N121	W	98-62
1/31/2008	2/nr	A	W	68-44

Mississippi Gulf Coast JC 2-0				
12/18/1976	19/nr	N15	W	89-60
12/15/1977	5/nr	N15	W	83-35

Mississippi State 28-0				
2/22/1986	15/nr	A	W	72-51
2/21/1987	9/nr	H	W	84-53
2/8/1988	4/nr	A	W	81-74
1/16/1989	2/nr	H	W	79-54
2/7/1990	5/nr	A	W	76-55
1/2/1991	5/nr	H	W	91-63
2/12/1992	3/nr	A	W	78-56
1/9/1993	2/nr	H	W	109-62
1/22/1994	1/nr	A	W	82-62
1/21/1995	2/nr	H	W	81-58
2/10/1996	6/nr	A	W	92-76
2/9/1997	9/nr	H	W	104-39
2/9/1998	1/nr	A	W	74-52
2/27/1998	1/nr	N82	W	88-60
2/6/1999	1/nr	H	W	94-53
2/17/2000	2/22	A	W	79-75
3/5/2000	2/17	N65	W	70-67
1/15/2001	2/21	H	W	66-59
2/14/2002	3/nr	A	W	80-78
1/26/2003	4/14	H	W	82-68
3/8/2003	3/10	N107	W	76-75
1/11/2004	5/nr	A	W	61-53
3/5/2004	1/nr	N101	W	67-57
2/24/2005	5/nr	H	W	78-56
1/15/2006	1/nr	A	W	79-56
1/18/2007	4/nr	H	W	73-44
2/7/2008	2/nr	A	W	87-69
2/24/2008	3/nr	H	W	72-46

Missouri 2-0				
1/14/1978	2/18	H	W	101-83
12/9/1978	1/19	A22	W	74-61

Montana 2-0				
11/28/1993	1/nr	H	W	82-66
12/19/1994	1/nr	A	W	66-61

Montclair State 0-1				
12/2/1977	1/7	N17	L	80-87

MTK Budapest (Hungary) n/a				
11/30/1992		H	W-ex	84-70

Nebraska 2-0				
1/7/1980	5/nr	H	W	82-42
12/1/1984	12/nr	N43	W	77-58

Nevada-Las Vegas 1-0				
12/19/1979	3/15	A26	W	84-64

North Carolina 14-3				
3/9/1978	1/nr	A20	W	92-66
2/3/1979	8/nr	H	W	95-57
12/1/1979	4/nr	A	W	66-55
1/26/1981	7/nr	H	W	76-72
1/30/1982		A	W	76-62
11/24/1982	4/nr	H	W	108-65
1/2/1984	11/nr	A	W	75-59
12/7/1984	16/nr	H	W	84-70
1/11/1986	11/19	A	L	68-82
1/4/1987	1/nr	H	W	87-68
2/25/1988	3/nr	A	W	88-65
3/25/1993	2/17	N48	W	74-54
3/23/1998	1/7	N83	W	76-70
3/28/2006	6/1	N93	L	63-75
12/3/2006	4/2	A	L	57-70
4/1/2007	3/2	N93	W	56-50
12/2/2007	1/4	H	W	83-79

North Carolina A&T 1-0				
3/16/1994	1/nr	H	W	111-37

North Carolina State 12-3				
3/12/1976		N14	L	85-86
1/2/1978	3/5	H	W	70-65
3/11/1978	1/5	N20	W	64-62
1/13/1979	4/8	A	W	79-66
1/4/1980	5/8	H	W	67-58
2/21/1981	7/15	A	W	72-63
2/6/1983	6/19	H	W	91-78

DATE	RANK	SITE	W/L	SCORE
UT/OPP				
1/14/1984	8/16	A	L	59-65
1/19/1985	nr/17	H	W	72-57
1/13/1986	12/17	A	W	67-65
12/6/1986	3/20	H	W	86-65
12/1/1990	3/7	A	L	77-90
1/29/2000	4/8	N93	W	83-63
12/2/2001	2/8	N99	W	93-56
11/21/2004	1/nr	A	W	64-54

North Carolina-Charlotte 3-0				
3/1/1987	8/nr	H	W	91-44
12/2/1991	1/nr	A	W	79-56
12/9/1992	1/nr	H	W	89-45

North Carolina-Greensboro 0-2				
2/19/1972		N1	L	36-51
2/13/1976		N1	L	79-81 (OT)

Northern Illinois 3-0				
12/20/1987	3/nr	H	W	103-76
2/5/1990	5/23	H	W	83-62
1/24/1992	4/nr	A	W	78-61

Northwestern 3-0				
1/20/1987	3/nr	A	W	74-71
1/5/1988	4/nr	H	W	78-65
3/20/1993	2/nr	H	W	89-66

Notre Dame 20-0				
11/25/1983	5/nr	A39	W	71-56
11/24/1984	14/nr	H	W	62-57
12/9/1985	11/nr	A	W	71-63
2/14/1987	7/nr	H	W	90-55
2/3/1988	4/nr	A	W	91-71
2/20/1989	2/nr	H	W	98-43
12/3/1989	1/nr	A	W	77-54
2/9/1991	5/20	H	W	88-71
1/12/1992	2/nr	A	W	85-82
1/4/1993	1/nr	H	W	79-48
1/7/1994	1/nr	A	W	105-70
11/19/1996	3/4	N75	W	72-59
3/28/1997	10/15	N78	W	80-66
3/17/2002	6/nr	H	W	89-50
12/28/2002	5/12	N106	W	77-61
11/30/2003	3/17	H	W	83-59
12/31/2005	1/12	A	W	62-51
12/30/2006	4/nr	H	W	78-54
1/5/2008	3/14	A	W	87-63
3/30/2008	3/15	N125	W	74-64

Ohio State 8-1				
12/18/1976	19/nr	N15	W	67-57
12/12/1977	5/18	H	W	89-56
12/12/1978	1/nr	H	W	88-74
12/14/1978	1/nr	N15	W	69-59
1/31/1980	6/nr	A	W	72-56
12/17/1981	14/nr	N34	L	82-83 (2 OT)
12/29/1990	7/nr	N58	W	85-69
11/21/1993	1/8	N66	W	80-45
3/18/1996	4/nr	H	W	97-65

Oklahoma 3-0				
11/10/2002	2/22	H	W	94-68
12/21/2003	2/13	A	W	71-55
11/15/2007	1/9	N122	W	70-67

Oklahoma State 1-0				
12/4/1992	2/nr	N56	W	69-60

Old Dominion 32-9				
3/11/1977	10/12	N3	W	61-60
2/10/1979	6/1	A	L	56-71
3/10/1979	8/1	H	L	72-74
1/26/1980	4/2	H	L	54-61
3/8/1980	3/1	N27	L	67-68

SCORES TEAM-BY-TEAM

DATE	RANK	SITE	W/L	SCORE
UT/OPP				

Prague Univ. (Czechoslovakia) n/a				
6/17/1987		N53	L-ex	62-85
Premier Players n/a				
11/16/2002		H	W-ex	95-76
Princeton 1-0				
12/20/2005	1/nr	H	W	107-39
Providence 3-0				
11/29/1986	3/nr	N49	W	86-70
1/25/1993	2/nr	H	W	93-50
2/11/1994	2/nr	A	W	83-73

Puerto Rico-Mayaguez 1-0				
11/29/2002	4/nr	A	W	136-26
Purdue 7-1				
12/6/1994	1/15	H	W	81-63
12/2/1995	3/7	N70	W	81-63
12/8/1995	2/10	A71	W	82-68
1/17/1997	9/nr	H	W	72-60
11/15/1998	1/5	A85	L	68-78
12/2/1999	3/17	H	W	72-66
3/22/2005	3/nr	H	W	75-54
3/25/2008	3/nr	A124	W	78-52

Radford 1-0				
3/16/1996	4/nr	H	W	97-56
Remus Austria Power n/a				
11/4/2001		H	W-ex	108-69

Richmond 1-0				
1/14/1991	2/nr	H	W	80-54

Roanoke 1-0				
3/8/1974		N11	W	68-47

Romanian National Team n/a				
8/15/2003		N110	W-ex	88-74

Roque-Bruen (France) n/a				
8/22/1999		A92	W-ex	114-45

Rutgers 14-3					
3/16/1979	6/3	N24	W	79-69	
1/23/1982		n/r/3	A	L	57-68
1/19/1983	8/16	H	W	81-61	
12/30/1988	1/10	A57	W	93-53	
3/21/1992	2/nr	H	W	97-56	
1/19/1993	2/nr	H	W	93-74	
1/17/1994	1/nr	A	L	77-87	
3/21/1998	1/nr	N83	W	92-60	
1/3/1999	2/15	N87	W	68-54	
3/31/2000	2/8	N95	W	64-54	
1/2/2001	2/9	N87	W	58-51	
12/11/2003	2/nr	H	W	59-49	
12/29/2004	8/24	A	L	51-65	
3/29/2005	3/9	N115	W	59-49	
3/26/2006	6/9	N93	W	76-69	
4/3/2007	3/15	N93	W	59-46	
2/11/2008	1/5	H	W	59-58	

Saint Louis 1-0				
12/1/2002	4/nr	N105	W	75-40

San Jose State 1-0				
12/15/1979	3/nr	A	W	81-70

Santa Clara 1-0				
12/16/1991	3/nr	A	W	73-71

Shorter 1-0				
1/11/1975		H	W	109-74

Soina (Sweden) n/a				
1/4/1992		N62	W-ex	70-65

South Carolina 39-2					
2/18/1972		N1	W	44-30	
3/10/1973		N6	L	54-59	
2/16/1974		N1	W	72-45	
1/15/1979	4/nr	H	W	62-54	
3/9/1979	8/15	H	W	76-64	
1/23/1980	4/8	A	L	52-56	
3/7/1980	3/7	A27	W	67-54	
3/21/1980	2/4	N28	W	75-72	
1/12/1981	9/10	H	W	65-54	
1/25/1982		n/r/12	A	W	87-81

DATE	RANK	SITE	W/L	SCORE
UT/OPP				

12/4/1982	4/13	N36	W	84-62
2/16/1983	4/nr	H	W	87-67
2/8/1984	7/nr	A	W	71-66
2/18/1985	20/nr	H	W	66-58
1/6/1986	11/nr	A	W	70-54
2/19/1987	9/nr	H	W	80-56
1/20/1988	4/nr	A	W	85-80
2/4/1989	2/17	H	W	60-54
1/25/1990	3/15	A	W	70-69
1/24/1991	4/nr	H	W	77-61
1/15/1992	2/nr	A	W	78-58
2/18/1993	1/nr	H	W	100-57
2/8/1994	2/nr	A	W	91-75
1/12/1995	1/nr	H	W	72-55
2/15/1996	5/nr	A	W	79-73 (OT)
2/11/1997	8/nr	H	W	90-59
2/28/1997	8/nr	N65	W	75-48
1/6/1998	1/nr	A	W	94-52
1/7/1999	2/nr	H	W	87-58
1/14/2000	2/nr	A	W	92-76
1/11/2001	2/nr	H	W	99-45
1/17/2002	2/8	A	W	80-61
1/23/2003	4/15	H	W	97-78
1/15/2004	5/nr	A	W	86-58
2/8/2004	1/nr	H	W	72-58
1/27/2005	5/nr	A	W	68-53
2/17/2005	6/nr	H	W	74-44
1/4/2006	1/nr	A	W	66-51
2/1/2007	3/nr	H	W	72-36
3/2/2007	2/nr	N119	W	81-63
1/13/2008	2/nr	A	W	71-48

South Carolina State 2-0				
3/19/1983	9/nr	H	W	86-51
11/22/1983	5/nr	H	W	85-69

South Korean National Team n/a				
6/19/1987		N53	L-ex	74-86

Southern California 8-7				
2/2/1981	10/8	H	W	78-71
12/9/1981	10/4	A	L	70-86
3/21/1982	8/5	H	W	91-90 (OT)
12/6/1982	5/1	H	L	71-81
11/26/1983	5/1	N39	L	64-78
12/8/1983	7/1	A	L	66-81
4/1/1984	15/5	N41	L	61-72
1/8/1985	n/r/6	H	W	71-60
12/13/1985	11/4	A	L	77-85
3/28/1986	15/3	N6	L	59-83
12/28/1986	1/7	N50	W	89-75
12/6/1988	1/17	H	W	102-69
12/22/1989	4/nr	A	W	87-53
11/18/2001	2/nr	H	W	106-66
12/14/2002	4/nr	A	W	71-39

Southern Illinois 2-0				
11/19/1984	14/nr	N42	W	56-54
1/23/1989	2/nr	H	W	78-44

SW Missouri State 1-0				
3/17/1991	4/nr	H	W	55-47

Soviet National Team n/a				
11/29/1979		H	L-ex	59-102

St. John's 1-0				
12/3/1982	4/nr	N36	W	69-56

St. Joseph's 5-0				
12/27/1986	1/nr	N50	W	76-66
11/25/1995	4/nr	H	W	75-54
1/2/1997	8/nr	A	W	64-52
11/16/1998	4/nr	H	W	108-63
12/19/1999	2/nr	A	W	82-59

St. Mary's (CA) 1-0				
3/18/2001	3/nr	H	W	92-75

St. Mary's Nursing 1-0				
1/18/1974		H	W	53-39

Stanford 20-5				
12/18/1988	1/5	H	W	83-60
12/15/1989	2/3	A	L	71-85
11/25/1990	6/2	H	W	95-80
12/30/1990	7/8	N58	W	84-77
3/30/1991	4/11	N59	W	68-60
12/14/1991	1/3	A	L	95-96 (OT)

DATE	RANK	SITE	W/L	SCORE
UT/OPP				

12/6/1992	2/1	N56	W	74-73 (OT)
12/21/1992	1/2	H	W	84-79
12/3/1993	1/9	A	W	81-75
12/1/1994	1/2	H	W	105-69
12/16/1995	2/9	A	L	72-90
12/15/1996	5/1	H	L	65-82
11/29/1997	1/11	N79	W	88-70
12/19/1998	2/nr	H	W	98-62
11/26/1999	5/23	A	W	79-73
12/17/2000	2/15	H	W	63-58
12/16/2001	2/6	A	W	68-62
12/18/2002	4/5	H	W	71-56
12/14/2003	2/6	A	W	70-66 (OT)
3/30/2004	2/10	N112	W	62-60
12/21/2004	9/2	H	W	70-67
12/4/2005	2/12	A	W	74-67
11/24/2006	4/11	H	W	77-60
12/22/2007	1/5	A	L	69-73 (OT)
4/8/2008	3/4	N122	W	64-48

Stephen F. Austin 3-3				
12/15/1978	1/5	N15	L	60-69
1/14/1980	5/2	H	W	79-69
12/13/1980	3/17	A	L	68-72
11/22/1981	2/18	H	L	74-80
12/11/1982	5/nr	A	W	76-67
12/5/1992	2/8	N56	W	94-71

Stetson 4-0				
12/3/1987	1/nr	H	W	102-59
1/9/1989	2/nr	A	W	97-62
11/26/1989	1/nr	H	W	112-39
11/20/2005	2/nr	H	W	83-33

Stockholm Human Rights (08) n/a				
11/3/2002		H	W-ex	116-50

Sullins 1-1				
2/24/1923		A	L	12-15
3/5/1969		H	W	70-34

TCU 4-0				
11/27/2000	2/nr	A	W	83-61
2/11/2003	3/nr	H	W	86-72
1/2/2004	5/19	A	W	74-66
12/19/2004	9/nr	H	W	82-55

Temple 2-0				
11/28/2004	1/nr	H	W	52-48
12/28/2005	1/nr	A	W	75-50

Tennessee School for the Deaf 0-0-1				
1/16/1909		H	T	12-12

Tennessee State 2-0				
2/17/1986	15/nr	H	W	114-63
2/27/1988	3/nr	H	W	104-51

Tennessee Tech 16-12				
1/23/1969		H	W	45-43
1/28/1970		A	L	45-59
2/11/1970		H	L	48-60



Stanford and Tennessee enjoyed some epic battles in the '90s.

DATE	RANK	SITE	W/L	SCORE
UT/OPP				

3/3/1973		N5	L	45-48
----------	--	----	---	-------

SCORES TEAM-BY-TEAM

DATE	RANK	SITE	W/L	SCORE
UT/OPP				

Toledo 1-0

12/18/1985	13/nr	N47	W	81-63
------------	-------	-----	---	-------

Tusculum 1-0

2/15/1926		A	W	37-12
-----------	--	---	---	-------

UCLA 16-1

1/5/1979	5/4	H	W	88-74
3/25/1979	3/6	N25	W	104-86
12/13/1979	3/11	A	W	80-77
1/3/1981	7/8	H	L	62-65
12/13/1981	14/17	A	W	71-66
12/10/1983	7/nr	A	W	73-70
1/6/1985		H	W	72-57
12/15/1985	13/nr	A	W	68-64
12/20/1986	1/nr	H	W	81-58
12/13/1987	1/nr	A	W	89-63
12/20/1988	1/nr	H	W	82-50
12/17/1989	2/nr	A	W	77-55
12/16/1990	10/nr	H	W	113-86
12/21/1998	2/8	H	W	100-77
11/28/1999	5/4	A	W	88-77
11/16/2006	5/20	H	W	83-60
12/19/2007	1/nr	A	W	82-70

UNIMEP Sao Paulo (Brazil) n/a

6/14/1987		A	L-ex	71-104
-----------	--	---	------	--------

Union (Ky.) 1-1

3/11/1922		A	L	8-14
3/1/1969		N2	W	43-23

Union (Tenn.) 0-3

2/8/1975		A	L	67-80
2/27/1975		N12	L	90-95
3/1/1975		N12	L	93-94

United States Armed Forces n/a

11/4/1997		H	W-ex	111-54
-----------	--	---	------	--------

United States National Team n/a

11/22/1995		H	L-ex	58-82
11/7/1999		H	W-ex	65-64
11/4/2007		H	L-ex	72-83

Valdosta State 3-1

3/18/1978	1/8	N21	L	80-83
1/27/1979	7/14	H	W	93-73
1/12/1980	5/nr	A	W	72-65
11/29/1980	3/nr	N29	W	99-84

Valenciennes-Orchies (France) n/a

8/15/1999		A88	W-ex	71-68
-----------	--	-----	------	-------

Vanderbilt 52-6

1/18/1976		A	W	96-27
11/21/1979		A	W	77-53
12/6/1981	10/nr	H	W	99-77
1/4/1982	20/nr	A	W	80-63
2/26/1982	8/nr	N6	W	80-75
1/12/1983	11/nr	H	W	98-70
2/19/1983	4/nr	A	W	94-79
2/5/1984	7/nr	A	W	82-73
2/26/1984	10/nr	H	W	74-72
1/16/1985		A	L	77-84
2/16/1985		H	W	82-71
2/15/1986	14/nr	H	W	94-81
2/4/1987	5/14	A	L	76-77
1/17/1988	4/nr	H	W	104-67
1/26/1989	2/nr	A	W	80-60
2/22/1990	4/nr	H	W	88-77
12/6/1990	6/nr	A	L	66-80
3/2/1991	4/nr	N51	W	62-60
2/2/1992	4/13	H	W	70-53
1/30/1993	2/1	A	W	73-68
1/31/1994	2/9	A	W	84-82
2/13/1994	2/12	H	W	79-57
3/7/1994	1/13	N65	W	82-57
12/31/1994	1/8	A	W	72-70
2/12/1995	2/7	H	W	75-55
3/6/1995	2/9	N65	L	61-67
1/19/1996	6/2	H	W	85-82
2/25/1996	5/10	A	W	79-71
1/19/1997	9/7	A	W	92-79 (OT)
2/17/1997	8/15	H	W	64-59
1/25/1998	1/9	H	W	86-54
2/16/1998	1/14	A	W	91-60
2/28/1998	1/14	N82	W	106-45

DATE	RANK	SITE	W/L	SCORE
UT/OPP				

2/7/1999	1/nr	A	W	66-60
2/18/1999	1/nr	H	W	89-53
2/4/2000	4/nr	H	W	78-52
2/24/2000	2/nr	A	W	59-57
3/4/2000	2/nr	N65	W	61-53
1/23/2001	3/16	A	W	70-64
2/22/2001	1/18	H	W	70-66
3/3/2001	1/15	N94	L	74-77
2/2/2002	2/8	A	L	59-76
2/16/2002	3/6	H	W	75-68
3/25/2002	6/4	N102	W	68-63
2/2/2003	4/17	A	W	81-67
2/27/2003	3/17	H	W	91-71
1/22/2004	2/nr	H	W	79-54
2/15/2004	3/nr	A	W	94-88
1/16/2005	8/17	A	W	79-65
2/13/2005	5/21	H	W	72-63
3/5/2005	5/18	N114	W	76-73
1/19/2006	1/19	A	W	80-68
2/12/2006	5/22	H	W	70-67
1/25/2007	4/15	A	W	67-57
2/25/2007	2/12	H	W	73-53
1/20/2008	2/nr	H	W	79-63
2/17/2008	1/25	A	W	81-68
3/8/2008	3/21	N101	W	63-48

Vermont 2-0

11/24/1996	3/nr	A76	W	87-58
11/25/1997	1/nr	H	W	92-52

Villanova 1-0

3/31/2003	4/11	H	W	73-49
-----------	------	---	---	-------

Virginia 11-1

3/10/1981	3/nr	H	W	81-54
3/16/1985	13/nr	H	W	65-55
3/19/1987	7/11	H	W	66-58
3/26/1988	1/10	N32	W	84-76
3/23/1989	1/nr	N45	W	80-47
3/24/1990	4/12	N32	L	75-79 (OT)
3/31/1991	4/2	N59	W	70-67 (OT)
12/9/1994	1/12	N68	W	84-73
11/19/1995	6/3	H69	W	78-51
3/25/1996	4/11	A72	W	52-46
3/25/2000	2/19	N94	W	77-56
3/24/2003	4/nr	H	W	81-51

Virginia State 0-1

2/21/1925		H	L	18-39
-----------	--	---	---	-------

Virginia Tech 7-0

1/4/1983	12/nr	A	W	56-47
1/10/1984	8/nr	H	W	77-63
11/28/1989	1/nr	H	W	81-55
12/3/1990	6/nr	A	W	64-54
1/20/1994	1/nr	H	W	88-51
2/22/1995	2/nr	A	W	66-33
3/20/1999	2/13	N25	W	68-52

Visby (Sweden) n/a

11/8/1998		H	W-ex	100-60
-----------	--	---	------	--------

Wake Forest 2-0

3/19/1988	1/nr	H	W	94-66
12/29/1988	1/nr	N57	W	82-61

Walters State CC 1-0

1/19/1976		H	W	82-57
-----------	--	---	---	-------

Washington 1-0

11/26/1988	1/13	N56	W	70-48
------------	------	-----	---	-------

Washington State 1-0

12/16/1981	14/nr	N34	W	55-46
------------	-------	-----	---	-------

West Coast All-Stars n/a

11/9/2003		H	W-ex	86-57
11/14/2004		H	W-ex	77-36

West Virginia 6-0

11/22/1982	4/nr	H	W	93-70
11/19/1983	5/nr	N38	W	52-47
1/12/1985		H	W	61-59
1/4/1986	11/nr	A	W	74-58
12/20/2006	5/nr	H	W	66-51
11/21/2007	1/16	N123	W	67-49

Western Carolina 9-7

1/18/1969		A	L	46-77
-----------	--	---	---	-------



Tennessee has faced Vanderbilt 58 times and holds a 52-6 lead in the series. Head Coach Pat Summitt picked up her 900th career victory in Nashville on Jan. 19, 2006.

DATE	RANK	SITE	W/L	SCORE
UT/OPP				

2/8/1969		H	L	44-60
2/6/1970		A	L	*
2/14/1970		H	*	*
1/22/1971		A	L	26-43
2/19/1972		N1	W	48-44
2/22/1972		H	L	43-54
2/20/1973		A	W	48-46
2/19/1974		H	W	72-45
3/9/1974		N11	W	66-51
1/22/1975		A	W	69-66
2/14/1975		N1	L	82-86
12/3/1975		H	W	62-44
1/14/1976		A	L	72-77
1/14/1977	13/nr	HG	W	82-62
2/17/1977	12/nr	N1	W	85-48
3/20/2005	3/nr	H	W	94-43

Western Kentucky 7-1

11/20/1984	14/nr	A42	W	70-62
2/20/1985	20/11	H	W	77-72
2/24/1989	2/nr	A	W	76-57
1/4/1990	5/nr	H	W	78-58
3/21/1991	4/10	H	W	68-61
3/26/1992	2/15	N63	L	70-75
3/23/1995	3/9	H	W	87-65
3/16/1998	1/15	H	W	82-62

Western Michigan 2-0

1/1/1989	1/nr	H	W	84-39
12/1/1989	1/nr	A	W	98-57

Wetzikon BBC (Switzerland) n/a

8/17/1999		A89	W-ex	104-37
-----------	--	-----	------	--------

Winthrop 2-1

2/15/1969		A1	W	31-29
2/16/1974		A1	W	60-45
3/9/1974		N11	L	53-55

Wisconsin 5-0

2/8/1996	6/8	A	W	72-61
2/4/1997	9/23	H	W	78-74
12/20/1997	1/9	N81	W	87-66
12/5/1999	3/25	A	W	85-62
12/3/2000	2/18	H	W	90-66

Wisconsin-Green Bay 1-0

11/26/1996	5/nr	H	W	71-36
------------	------	---	---	-------

SCORES YEAR-BY-YEAR

TENNESSEE'S RECORD BY MONTH

Month	Won	Lost	Home	Away	Neutral
November	94	10	47-4	24-3	23-3
December	178	44	62-10	69-25	47-9
January	268	48	140-13	124-33	4-2
February	253	34	135-14	95-17	23-3
March	181	40	60-2	12-2	109-36
April	9	6	0-0	0-0	9-6
TOTALS	983	182	444-43	324-80	215-59

Prior to 1974-75, all results are based on the best available information. Known gaps in the information are marked with an asterisk. Other omissions are probable. If anyone has information that may be missing from these lists, please notify the UT Women's Media Relations Office at (865) 974-4275.

Katherine Williams, captain, (1 year, 0-2)

1903 (0-2)

H- University YMCA Gym

Date	Site	W/L	Score	Opponent
3/13/1903	A	L	1-10	Maryville
4/6/1903	H	L	6-16	Maryville

Jenny Morrill, captain (1 year, 0-2)

1904 (0-2)

Date	Site	W/L	Score	Opponent
3/5/1904	A	L	0-29	Maryville
3/12/1904	H	L	5-7	Maryville

Leo Theodore Belmont (1 year, 0-4)

1905 (0-4)

Date	Site	W/L	Score	Opponent
2/18/1905	A	L	8-14	Farragut School
2/25/1905	H	L	6-10	Farragut School
3/4/1905	H	L	11-24	Maryville
3/10/1905	A	L	4-20	Maryville

Essie Polk, captain (1 year, 0-3)

1906 (0-3)

Date	Site	W/L	Score	Opponent
1/27/1906	H	L	2-15	Farragut School
2/17/1906	A	L	5-37	Maryville
2/24/1906	H	L	3-18	Maryville

Thomas Snoddy Myers (1 year, 1-1)

1907 (1-1)

Date	Site	W/L	Score	Opponent
2/16/1907	H	W	28-0	Central High School
2/27/1907	A	L	11-22	Maryville

Willard C. Burnley (1 year, 1-2)

1908 (1-2)

Date	Site	W/L	Score	Opponent
1/18/1908	*	W	*	Central High School
2/14/1908	A	L	4-15	Farragut School
*	*	L	6-9	Maryville

Andrew Weisenberg (1 year, 1-1-1)

1909 (1-1-1)

H- University Gym

Date	Site	W/L	Score	Opponent
1/16/1909	H	T	12-12	Tennessee School for the Deaf
2/4/1909	H	W	28-8	Central High School
2/20/1909	H	L	14-25	Maryville

Howard Sandberg (1 year, 0-2)

1909-10 (0-2)

Date	Site	W/L	Score	Opponent
12/16/1909	H	L	1-21	Central High School
2/12/1910	H	L	4-6	Knoxville High School
2/25/1910	A	*	*	Knoxville High School

Mary Douglas Ayres (1 year, 2-3)

1920 (2-3)

H-Tennessee Hall

Date	Site	W/L	Score	Opponent
1/30/1920	A	L	6-34	Maryville
2/26/1920	H	L	13-14	Carson-Newman
3/1/1920	H	L	11-23	Maryville
3/8/1920	H	W	30-1	Knoxville YWCA
3/18/1920	H	W	18-10	Martha Washington

Mabel Miller (2 years, 4-2)

1922 (1-1)

Date	Site	W/L	Score	Opponent
3/10/1922	A	W	28-19	Cumberland (Ky.)
3/11/1922	A	L	8-14	Union (Ky.)

1923 (3-1)

H-Jefferson Hall

Date	Site	W/L	Score	Opponent
2/9/1923	H	W	28-14	Cumberland (Ky.)
2/16/1923	H	W	23-7	Carson-Newman
2/23/1923	A	W	29-26	Martha Washington
2/24/1923	A	L	12-15	Sullins

Fay Morgan (1 year, 4-3)

1924 (4-3)

Date	Site	W/L	Score	Opponent
1/31/1924	H	L	16-22	East Tennessee
2/8/1924	H	W	19-4	Chattanooga
2/12/1924	H	W	24-12	Martha Washington
2/22/1924	H	L	9-29	Cincinnati
2/26/1924	A	L	23-54	Cincinnati
2/27/1924	A	W	48-24	Cumberland (Ky.)
3/4/1924	H	W	24-12	Maryville

Ann Huddle (2 years, 12-4-1)

1925 (5-3-1)

Date	Site	W/L	Score	Opponent
1/10/1925	H	W	38-30	Carson-Newman
1/14/1925	H	W	40-10	Maryville
1/23/1925	A	W	41-19	Maryville
2/2/1925	A	T	25-25	East Tennessee
2/9/1925	A	L	16-36	Carson-Newman
2/17/1925	A	W	39-16	Chattanooga
2/18/1925	A	W	54-10	Centenary (Tenn.)
2/21/1925	H	L	18-39	Virginia State
2/24/1925	H	L	14-20	Maryville

1926 (7-1)

Date	Site	W/L	Score	Opponent
1/9/1926	H	W	45-8	Chattanooga
1/14/1926	H	W	47-12	Cumberland (Ky.)
1/25/1926	A	W	37-29	Maryville
2/5/1926	H	W	52-16	Knoxville YWCA
2/11/1926	A	W	45-15	Chattanooga
2/15/1926	A	W	37-12	Tusculum
2/20/1926	H	W	50-16	East Tennessee State
2/26/1926	H	L	27-28	Maryville

Nancy Lay (9 years)

1960 to 1968

No schedules or results available

Joan Cronan (2 years, 8-10)

1969 (8-4)

H-Alumni Gym

Date	Site	W/L	Score	Opponent
1/18/1969	A	L	46-77	Western Carolina
1/23/1969	H	W	45-43	Tennessee Tech
1/29/1969	A	W	53-49	Carson-Newman
2/1/1969	H	W	40-32	East Tennessee
2/8/1969	H	L	44-60	Western Carolina
2/13/1969	A	W	63-44	Carson-Newman
2/15/1969	N1	W	38-26	Georgia
2/15/1969	A1	W	31-29	Winthrop
2/28/1969	N2	L	50-58 (OT)	Appalachian State
3/1/1969	N2	W	43-23	Union (Ky.)
3/1/1969	N2	L	33-35 (OT)	Appalachian State
3/5/1969	H	W	70-34	Sullins
4/11-12/1969	*	**	*	Tennessee Tech Invitational

1970 (0-6)

Date	Site	W/L	Score	Opponent
1/27/1970	A	L	61-64	Belmont
1/28/1970	A	L	45-59	Tennessee Tech
1/31/1970	H	L	28-38	Belmont
2/6/1970	A	L	*	Western Carolina
2/7/1970	A	L	*	Appalachian State
2/11/1970	H	L	48-60	Tennessee Tech
2/14/1970	H	*	*	Western Carolina
2/20-21/1970	*	*	*	Winthrop Invitational
3/4/1970	H	*	*	Appalachian State
3/6-7/1970	*	*	*	Tennessee Tech Invitational

Margaret Hutson (4 years, 60-18)

1971 (6-6)

H-Alumni Gym; HP-Physical Education Building

Date	Site	W/L	Score	Opponent
1/15/1971	H	(W)*	*	Middle Tennessee State
1/19/1971	*	(W)**	*	Knoxville
1/22/1971	A	L	26-43	Western Carolina
1/29/1971	H	W	56-29	Milligan
2/4/1971	A	L	52-60	Chattanooga
2/9/1971	H	W	46-33	Carson-Newman
2/12/1971	A	L	56-62	East Tennessee
2/23/1971	H	*	*	Carson-Newman
<i>TCWSF EASTERN DISTRICT CHAMPIONSHIPS (2nd), Knoxville, Tenn.</i>				
2/26/1971	HP	L	47-53	Chattanooga
2/26/1971	HP	W	52-37	Carson-Newman
2/27/1971	HP	W	*	Milligan
2/27/1971	HP	W	54-45	East Tennessee
<i>TCWSF CHAMPIONSHOPS (5th), Memphis, Tenn.</i>				
3/4/1971	N3	L	26-39	Tennessee-Martin
3/5/1971	N3	L	22-46	Chattanooga

(W) - One of these games was a UT victory; the other was not played.

1972 (13-5)

H-Physical Education Building

Date	Site	W/L	Score	Opponent
1/15/1972	H	W	55-45	Middle Tennessee State
1/20/1972	H	W	35-29	Maryville All-Stars
1/25/1972	H	W	51-45	Carson-Newman
1/28/1972	A	W	72-26	Milligan
2/4/1972	H	W	78-56	East Tennessee State
2/8/1972	A	W	58-48	Chattanooga
2/12/1972	H	W	52-35	Cumberland (Tenn.)
2/15/1972	A	W	71-41	Carson-Newman
2/18/1972	N1	W	44-30	South Carolina
2/19/1972	N1	W	48-44	Western Carolina
2/19/1972	N1	L	36-51	North Carolina-Greensboro
2/22/1972	H	L	43-54	Western Carolina
<i>TCWSF EASTERN DISTRICT CHAMPIONSHIPS (2nd), Knoxville, Tenn.</i>				
2/25/1972	H	W	45-39	Carson-Newman
2/26/1972	H	L	49-50	Chattanooga
2/26/1972	H	W	56-53	Chattanooga
<i>TCWSF CHAMPIONSHIPS (5th), Knoxville, Tenn.</i>				
3/2/1972	H	W	47-39	Middle Tennessee State
3/3/1972	H	L	52-56	Chattanooga
3/3/1972	H	L	42-53	Tennessee-Martin

1973 (16-5)

TCWSF Eastern District Champions

H-Alumni Gym; HP-Physical Education Building

Date	Site	W/L	Score	Opponent
1/10/1973	H	W	64-25	Cumberland (Ky.)
1/13/1973	H	W	49-39	Marshall
1/17/1973	A	W	43-42	Middle Tennessee State
1/26/1973	H	L	55-58	Chattanooga



