

2021-22 SCHEDULE »

Overall: 26-11 + C-USA: 13-5 H: 15-0 + A: 5-9 + N: 6-2

NOVEMBER

NOVE	MDLN	
9	Brescia	W, 98-59
12	Bethune-Cookman	W, 71-51
16	Winthrop	W, 76-65
19	at Stephen F. Austin ^	L, 87-74
23	vs. Rider^	W, 60-54
24	vs. Mercer ^	W, 82-58
27	Bryan	W, 96-48

DECEMBER

PLCL		
1	UT Martin	W, 73-61
4	at Murray State	L, 93-87
11	at UT Martin	W, 84-75
15	at Ole Miss	L, 62-52
19	Coastal Carolina	W, 84-80
22	at Chattanooga	L, 77-65

JANUARY

6	at Rice*	L, 65-61
8	at North Texas*	L, 70-63
13	Florida Atlantic *	W, 70-57
15	FIU *	W, 50-39
22	Southern Miss *	W, 74-60
27	at Marshall *	W, 81-79
29	at WKU *	W, 93-85

FEBRUARY

5	at UAB *	L, 97-75
7	UTSA *	W, 84-75
10	Old Dominion *	W, 63-48
13	Charlotte *	W, 78-63
17	at FIU*	W, 71-65
19	at Florida Atlantic *	W, 87-79
21	UTEP*	W, 77-59
24	Marshall *	W, 74-65
26	WKU *	W, 69-52

MARCH

2	at Charlotte *	L, 60-56
5	at Old Dominion *	L, 68-64
10	vs. UTEP!	W, 66-59 (OT)
11	vs. UAB!	L, 102-98 (30T)
19	vs. California Baptist @	W, 64-58
21	vs. Boston U @	W, 76-46
22	vs. Abilene Christian @	W, 85-69
23	vs. UNC Wilmington @	L, 90-96 (20T)
A 11 . ·		

All times Central and subject to change

^ - Cancun Challenge (Nacogdoches, TX/Cancun, Mexico)
 * - Conference USA game

! - C-USA Championship - The Ford Center at The Star (Frisco, TX)

@ - College Basketball Invitational, Daytona Beach, FL

ATHLETIC COMMUNICATIONS »

Thomas Donley

Assistant Director of Athletic Communications Southern Illinois, 2017 0: (615) 904-8115 ◆ C: (217) 740-2875 Donley@GoBlueRaiders.com ◆ @donley_thomas

Alex Morgan

Athletic Communications Assistant Kentucky, 2021 morgan@goblueraiders.com

MIDDLE TENNESSEE BLUE RAIDER BASKETBALL

C-USA East Division Champs, CBI Runner-Up »

Middle Tennessee Blue Raiders (26-11, 13-5) Head Coach: Nick McDevitt (UNC Asheville '01) Record at MT: 50-73 (4th Season) Overall Record: 148-139 (9th Season)

Statistical Leaders Points: Jefferson - 14.6 Rebounds: Dishman - 4.9 Assists: Weston - 2.7



BLUE RAIDER BREAKDOWN »

Middle Tennessee finished the season with Conference USA's longest active home winning streak at 17 games, the fourth-longest such streak in program history. At 15-0 at the Murphy Center this year, the Blue Raiders recorded their fifth-ever undefeated record at home.
The Blue Raiders made the largest year-over-year turnaround in the country, improving upon last season's win total by 21, tying with Towson for a new NCAA record.
Middle Tennessee set a program record by winning eight games in the month of February. The

• Middle Tennessee set a program record by winning eight games in the month of February. The last time MT won eight or more games in any month was January 2017 (9-0).

• Middle Tennessee limited opponents to 60 points or fewer 15 times, the second-most in C-USA.

• Fifth-year Blue Raider Donovan Sims on Feb. 10 became the 34th member of MT's 1,000-point club. Sims joins Tim Gaither (1,318/342/145) and Kevin Kanaskie (1,251/485/127) as the only players with at least 1,000 points, 300 assists and 100 steals in program history.

• Josh Jefferson tied for the program's 10th-most 3-pointers made in a single season at 71.

• Camryn Weston's 10-rebound, 10-assist performance against Western Kentucky was the first double-double in program history with less than 10 points. He is one of just three players in the country this season with 10 rebounds, 10 assists and no turnovers in a game.

• With 50 dunks on the season, freshman Teafale Lenard broke the MT single-season record of 49 set by Reggie Scurry in 2018-19. His 58 blocks are fourth-most in a season in program history and the most since Shawn Jones swatted 63 shots in 2013-14. He is also 10th in career blocks after one season.

• Jefferson (2nd Team) and Sims (Honorable Mention) became the first Blue Raiders to earn All-Conference USA honors since 2019. Lenard earned All-Freshman team accolades after being named C-USA Freshman of the Week four times. The Blue Raiders entered the season having earned three total C-USA Freshman of the Week awards.

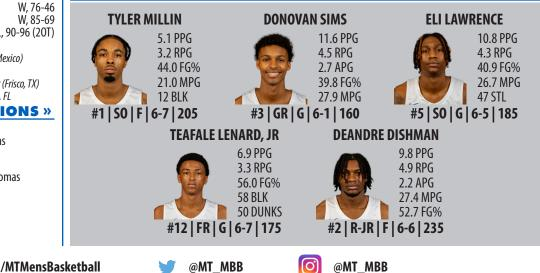
• Nick McDevitt added both C-USA Coach of the Year and NABC District 11 Coach of the Year honors to his mantle.

• DeAndre Dishman reached the 1,000-point mark for his career on March 22 against Abilene Christian in the CBI semifinals.

• The Blue Raiders' 26 wins are the fourth-most in a season in program history.

• Sims, Dishman and Eli Lawrence set program records by starting in all 37 games.

LAST GAME'S STARTING FIVE »



QUICK FACTS »

Location: Murfreesboro, Tenn. Founded: 1911 Enrollment: 22,080 President: Dr. Sidney McPhee Director of Athletics: Chris Massaro Nickname: Blue Raiders Colors: Royal Blue & White Affiliation: Division I Conference: C-USA Arena: Murphy Center **Capacity:** 11,520 Head Coach: Nick McDevitt Alma Mater: UNC Asheville, 2001 Record at MT (years): 50-73 /.407 (4) Career Record (years): 148-139/.516 (9) Assistant Coach: Turner Battle Alma Mater: Buffalo, 2005 Assistant Coach: Sean Dixon Alma Mater: Presbyterian, 2007 Assistant Coach: Wes Long Alma Mater: Clemson, 2004 Director of Operations: Logan Johnson Alma Mater: Coastal Carolina, 2010 Graduate Assistant: Reggie Scurry Alma Mater: Middle Tennessee, 2020 Athletic Trainer: Wisdom Martin Alma Mater: Middle Tennessee, 2021 Athletic Trainer: Reese Shivers Alma Mater: LSU, 2013 Strength Coach: Earl Hamilton Alma Mater: Catholic University of America, 2014 2020-21 Overall Record: 5-18 C-USA Record/Finish: 3-13/6th East C-USA Tournament: N/A Quarterfinal: N/A Starters Returning/Lost: 2/3 Letterwinners Returning/Lost: 8/6 **Newcomers:** 6 Season of basketball: 99th First season: 1913-14 All-time record: 1,258-1,109 NCAA Appearances: 9/4-9 - 1975, 77, 82, 85, 87, 89, 2013, 16, 17 NIT Appearances: 4/5-4 - 1986, 88, 2012, 18 **CIT Appearances:** 2/0-2 - 2010, 15 **CBI Appearancse:** 1/3-1 - 2022 **ALPHABETICAL ROSTER** »

CI. No. Pos. Name Justin Bufford 4 Fr. G 23 Jared Coleman-Jones F So. 2 DeAndre Dishman F R-Jr. 15 Christian Fussell F Fr. 12 Teafale Lenard, Jr. F Fr. Josh Jefferson G 11 Gr. G 14 Jalen Jordan R-Jr. 55 Jack Jubenville G Fr. 22 G Elias King So. 5 Eli Lawrence G So. Tyler Millin F 1 So. 3 Donovan Sims G Gr. 24 Camryn Weston G So.

LEAGUE LEADERS »

• MT has 171 total wins since joining Conference USA in 2013-14, the fifth most among current C-USA members in that time frame

• In league play alone, the Raiders have collected 96 wins in that same span, also the fifth-most in the conference.



HOTSPOT IN HOTLANTA »

 HC Nick McDevitt and his staff have recruited five of their 14 players to Middle Tennessee from the Atlanta metro area, more than any other team in the nation has from a metro area outside of that school's state lines

Only UCLA (10 - Los Angeles) and George Washington (9 Washington D.C./Baltimore) have more players currently on its roster from one metro area, all coming from the metro area the school is located in



 Middle Tennessee's five current Atlanta-area natives are G Eli Lawrence, G Jalen Jordan, F Christian Fussell, G Elias King, and F Jared Coleman-Jones.

• The Blue Raider staff also discovered Tyler Millin - a Calera, Ala., native - while he was playing at Atlanta-based prep school The Skill Factory. Camryn Weston is from Albany, Ga., three hours south of Atlanta

• Blue Raider assistant Sean Dixon (Marietta, Ga.) hails from just outside of Atlanta, while fellow assistant Wes Long's hometown of Mauldin, S.C. is just over two hours from Atlanta

• Marshall, N.C., located just outside of Asheville and three and a half hours away from Atlanta, is the home of Blue Raider HC Nick McDevitt

NUMERICAL ROSTER »

No.	Name	Pos.	Ht.	Wt.	CI.
1	Tyler Millin	F	6-7	205	So.
2	DeAndre Dishman	F	6-6	235	R-Jr.
3	Donovan Sims	G	6-1	160	Gr.
4	Justin Bufford	G	6-6	185	Fr.
5	Eli Lawrence	G	6-5	185	So.
10	Elias King	G	6-8	200	So.
11	Josh Jefferson	G	6-2	190	Gr.
12	Teafale Lenard, Jr.	G	6-7	175	Fr.
14	Jalen Jordan	G	6-3	160	R-Jr.
15	Christian Fussell	F	6-10	215	Fr.
23	Jared Coleman-Jone	s F	6-10	240	So.
24	Camryn Weston	G	6-3	195	So.
55	Jack Jubenville	G	5-10	150	Fr.

Calera, Ala. / Calera HS
Lexington, Ky. / Eastern Kentucky
Murfreesboro, Tenn. / Blackman HS
Selma, Ala. / Shelton State CC
Atlanta, Ga. / Tri-Cities HS
Atlanta, Ga. / Mississippi State
New Albany, Ind. / Green Bay
Snyder, Texas / Snyder HS
Conyers, Ga. / St. Francis (NY)
Decatur, Ga. / Greenforest Christian Academy
Hiram, Ga. / Northwestern
Albany, Ga. / Southeastern CC
Murfreesboro, Tenn. / Middle Tenn. Christian

Pronunciations Justin BUFFORD Christian FUSSELL Nick MCDEVITT

Byoo-Furd FUSS-ull Mick-DEV-it

TEAFALE LENARD Jack JUBENVILLE Tee-AH-Fay-ELL Len-Urd JOO-ben-ville

Hometown/Previous School

CHARTING THE BLUE RAIDERS »

Dunks » Teafale Lenard, Jr. (50) Eli Lawrence (24) DeAndre Dishman (12) Camryn Weston (8) Tyler Millin (5) Justin Bufford (4) Christian Fussell (3) Isaiah Turner (3) Josh Jefferson (2) Elias King (1) Donovan Sims (1)

Charges Drawn » Eli Lawrence (9) Justin Bufford (8) Donovan Sims (7) Teafale Lenard Jr. (6) Camryn Weston (5) DoAndre Dickman (2) DeAndre Dishman (2) Tyler Millin (2) Elias King (1)

First Scorer » DeAndre Dishman (11) Josh Jefferson (7) Donovan Sims (7) Tyler Millin (6) Eli Lawrence (2) Teafale Lenard (2) Justin Bufford (1)

First Points » Layup (18) 3-pointer (11) Jumper (6) Free Throw (2) Dunk (0)

First Sub » Camryn Weston (14) Teafale Lenard, Jr. (12) Christian Fussell (12) Justin Bufford (7) Tyler Millin (6) Isaiah Turner (1)

Led MT in Scoring »

Career

15 12

7

Career 20

16 13 7

6331

2

1

Dates s Back to FAU 2 (3/5/21) Marshall (2/24/2 ACU (3/22/22)

(22)

19/22 /23/2

Josh Jefferson Eli Lawrence Donovan Sims DeAndre Dishman Camryn Weston Tyler Millin Teafale Lenard Jr. Jalen Jordan	Season 15 10 8 4 3 1 1 1 0
Led MT in Reb	ounding »
Donovan Sims	Season 13

Led MT in Assists »

	Season	Career
Camryn Weston Donovan Sims	14	14
Donovan Sims	13	48
DeAndre Dishman	10	12
Josh Jefferson	7	7
Eli Lawrence	2	3
Christian Fussell	2	2
Isaiah Turner	1	1
Tyler Millin	1	1
Teafale Lenard, Jr.	1	1
Jalen Jordan	0	7

Made FTs

58437

Boston

INCW

Free Throw Streaks » **Consecutive**

Jalen Jordan
Josh Jefferson
Eli Lawrence
Teafale Lenard, Jr.
Fliac King
Tyler Millin
Donovan Sims
Christian Fussell
Justin Bufford
Camryn Weston



MURPHY MADNESS »

• Middle Tennessee has been one of the best home teams in the country over the last decade, holding a 126-36 record in the Murphy Center since 2011-12

• The Blue Raiders finished the 2021-22 season with just their fifth-ever undefeated record at home.

2011-12: 15-2	2017-18: 12-2
2012-13: 16-0	2018-19: 9-5
2013-14: 14-2	2019-20: 5-10
2014-15: 12-4	2020-21: 5-6
2015-16: 10-3	2021-22: 15-0
2016-17: 13-2	

GREAT IN THE GLASS HOUSE »

• Since joining C-USA in 2013-14, the Blue Raiders have been the league's third-best team at their home arena with a 56-20 league record over seven-plus seasons

	<u>Team</u>	Record	Winning %
1.	LA Tech	69-11	.863
2.	ODU	60-18	.769
3.	MT	58-20	.744
4.	UAB	59-21	.738
5.	Marshall	47-31	.603

• The Blue Raider Men's Basketball team reached a milestone during the 2019-20 season, beating Mars Hill 96-82 to give Middle Tennessee 500 men's hoops wins at Murphy Center and placing them among the winningest teams in C-USA in their current building

<u>School</u>	Arena (Year Opened)	<u>Wins</u>
WKU	Diddle Arena (1963)	642
UTEP	Don Haskins Center (1977)	591
Rice	Tudor Fieldhouse (1950)	524
MT	Murphy Center (1972)	523
USM	Reed Green Coliseum (1965) *through	496 13/23/22



ESSEP

ROAD RAIDERS »

 Middle Tennessee has proven to be a tough team to beat in opponents' gyms in recent years, posting the fourth-best road winning percentage overall and fifth-best in league play since joining Conference USA in 2013-14

• The Blue Raiders are 53-6632 (.465) in their overall road games and 38-42 (.481) in their league road games in the last seven-plus seasons

ROAD RECORDS SINCE 2013-14

	Overall		League
1. UAB	51-52 (.495)	1. WKU	42-36 (.538)
2. ODU	54-60 (.474)	2. ODU	42-38 (.525)
3. LT	57-64 (.471)	2. UAB	42-38 (.525)
4. MT	53-63 (.457)	4. LT	38-40 (.487)
5. WKU	51-62 (.451)	5. MT	38-42 (.475)

*through 3/23/22

^{/23/22}BLUE RAIDER BASKETBALL

POWER 5 SUCCESS »

• MT has posted 12 wins against Power 5 teams since the beginning of the 2011-12 season, including multiple victories against Ole Miss (4) and Vanderbilt (3)

• Since the beginning of the 2015-16 season the Blue Raiders boast a 7-6 record against the SEC and Big Ten combined, including a pair of NCAA Tournament wins



SIMS CHASING HISTORY »

• Donovan Sims is closing in on the top 10 in several career statistical categories at Middle Tennessee.

• Sims is in the top 10 all-time in...

- games played (T-1st 140)
 - steals (T-2nd 156)
 - starts (3rd 110)
 - assists (5th 349)
 - minutes played (6th 3,441)
 - and 3-pointers made (7th 177)





GRAND RAIDERS »

• Middle Tennessee ended the season with three players on the roster with 1,000 career points at the Division I level. Jalen Jordan (1,022) had accomplished the feat already, having played two years at St. Franics (NY) before transferring to MT

• Donovan Sims scored 431 points this season to join Jordan. All 1,177 of his collegiate points have come in a Blue Raider uniform.

• DeAndre Dishman reached the 1,000-point threshold in the second-to-last game of the season. He finished the year with 1,020 career point - 508 at MT and 512 at Eastern Kentucky.

• Grad transfer Josh Jefferson ended his career with 916 points after missing the final eight games of the year with an injury. Had he played in those final eight games and kept his season scoring pace of 14.6 points per game, he would have finished with 1,032 for his career. Jefferson also scored over 1,000 points (1,144) in two seasons of junior college basketball.

RAIDER STREAKS »

ALL GAMES » L1 - vs. UNCW (3/23/22)

AT MURPHY CENTER »

W17 - vs. Charlotte (2/5/21), vs. Charlotte (2/6/21), vs. Brescia (11/9/21) vs. Bethune-Cookman (11/12/21), vs. Winthrop (11/16/21), vs. Bryan (11/27), vs. UT Martin (12/1/21), vs. Coastal Carolina (12/19/21), vs. Florida Atlantic (1/13/22), vs. FIU (1/15/22), vs. Southern Miss (1/22/22), vs. UTSA (2/7/22), vs. Old Dominion (2/10/22), vs. Charlotte (2/13/22), vs. UTEP (2/21/22), vs. Marshall (2/24/22), vs. WKU (2/26/22)

TRUE ROAD GAMES »

L2 - at Charlotte (3/2/22), at Old Dominion (3/5/22)

NEUTRAL SITE » L1 - vs. UNCW (3/23/22)

Away From Home » L1 - vs. UNCW (3/23/22)

Non-Conference » L1 - vs. UNCW (3/23/22)

CONFERENCE USA » L2 - at Charlotte (3/2/22), at Old Dominion (3/5/22)

CONFERENCE USA HOME »

W11 - vs. Charlotte (2/5/21), vs. Charlotte (2/6/21), vs. Florida Atlantic (1/13/22), vs. FlU (1/15/22), vs. Southern Miss (1/22/22), vs. UTSA (2/7/22), vs. Old Dominion (2/10/22), vs. Charlotte (2/13/22), vs. UTEP (2/21/22), vs. Marshall (2/24/22), vs. WKU (2/26/22)

CONFERENCE USA ROAD »

L2 - at Charlotte (3/2/22), at Old Dominion (3/5/22)

OPPONENT RANKINGS »

Through 4/4/22

C-USA NET »

U-U	JANEI "
49.	UAB
55.	North Texas
<i>95</i> .	Middle Tennessee
101.	LA Tech
122.	Western Kentucky
132.	Florida Atlantic
161.	UTEP
188.	Charlotte
201.	Old Dominion
215.	Rice
242.	Marshall
266.	FIU
324.	UTSA
341.	Southern Miss

NONCONFERENCE NET »

- 29. Murray State 63. Chattanooga
- 110. Ole Miss
- 121. Abilene Christian
- 123. Stephen F. Austin
- 146. UNCW
- 147. Winthrop
- 152. Coastal Carolina
- 191. Mercer
- 206. Boston U
- 222. California Baptist
- 240. Rider
- 303. UT Martin
- 337. Bethune-Cookman

C-USA KENPOM »

- 51. UAB
- 57. North Texas
- 92. Middle Tennessee
- 100. LA Tech
- 112. Western Kentucky
- 129. Florida Atlantic
- 168. UTEP
- 194. Old Dominion 201. Charlotte
- 201. Chance 220. Rice
- 238. Marshall
- 275. FIU
- 312. UTSA
- 341. Southern Miss

NONCONFERENCE KENPOM »

- 36. Murray State
- 67. Chattánooga
- 108. Ole Miss
- 123. Stephen F. Austin
- 131. Abilene Christian
- 146. UNCW
- 155. Coastal Carolina
- 159. Winthrop
- 196. Mercer
- 218. Boston U
- 225. California Baptist
- 224. Rider
- 307. UT Martin
- 333. Bethune-Cookman



- Four Blue Raiders earned Conference USA Postseason Awards this season.
- Nick McDevitt was named Gene Bartow Coach of the Year, joining Kermit Davis in 2017 as the second Middle Tennessee head coach to earn the award.
- This is McDevitt's second conference Coach of the Year award, having been named the 2017 Big South Coach of the Year.

• Graduate transfer Josh Jefferson was named Second Team All-Conference, and fifth-year Blue Raider Donovan Sims was named Honorable Mentional All-C-USA. They became the first Blue Raiders to be named All-Conference since Nick King (First Team) and Giddy Potts (Second) in 2018.

• This is the first All-Conference honor for both Jefferson and Sims. Teafale Lenard, Jr., capped a season that saw him win four C-USA Fresh nan of the Week awards with a spot on the C-USA All-Freshman team.

 Lenard is the second Blue Raider to be named to the All-Freshman team in the last three years.

 McDevitt was also named the NABC District 11 Coach of the Year, his second NABC District Coach of the year honor.

LOCKDOWN D »

• Middle Tennessee finished second in Conference USA with 15 games in which it has held opponents to 60 points or less.

• The Blue Raiders were effective in turning their opponents into one-on-one players, limiting teams to single-digit assist totals in 15 games, the second-most in the league.

• MT ranked 15th in the country with 295 steals on the season, 41st in steals per game at 8.0, and 47th in turnovers forced per game at 14.70 and in 3-point percentage defense at 30.9 percent.

• Teafale Lenard was fourth in C-USA in total blocks (58) and blocks per game (1.57).

• Eli Lawrence was 12th in the league with 47 total steals and 15th in steals per game at 1.35.

WORKING OVERTIME »

 Middle Tennessee played four extra periods in its two Conference USA Tournament games, including a triple-overtime thriller against UAB in the semifinals that equaled the longest tournament game in league history.

It was also the Blue Raiders' first time ever playing in overtime on back-to-back days.
MT's season ended in another multi-overtime game, falling in double overtime in the CBI Championship game.



• MT went into overtime in consecutive games for the first time since February 27-March 1, 1993

• The CBI title game was the 13th multi-overtime game in program history. All-time, the Blue Raiders are...

- 57-38 in single overtime
- 2-6 in double overtime
- 0-4 in triple overtime
- 1-0 in quadruple overtime

STATISTICAL RANKINGS »

Team Statistical Rankings - Top 50 Nationally						
Stat	Rank	Value				
Free Throws Made	13th	543				
Total Steals	15th	295				
3FG Attempts	16th	914				
Free Throw Attempts	19th	718				
Blocked Shots	27th	158				
3FG Made	33rd	302				
Total Rebounds	34th	1306				
Steals Per Game	41st	8.0				
Free Throw Pct.	44th	.756				
Turnovers Forced	47th	14.70				
3FG Pct. Defense	47th	.309				

Individual Statistical Rankings - Top 100 Nationally					
<u>Player</u> Teafale Lenard	Stat	Rank	Value		
Teafale Lenard	Total Blocks	49th	58		
	Blocks/Gm	74th	1.57		
Josh Jefferson	FT Pct.	39th	.871		

HONORING A LEGEND »

• Middle Tennessee's home white jerseys bear a patch on the left shoulder honoring legendary track and field coach Dean Hayes, who passed away in January

• Hayes guided the programs to 11 C-USA titles, 29 OVC titles, 19 Sun Belt championships, and 21 NCAA Top 25 finishes.

• Fifty-two of his student-athletes have earned a total of 125 All-America honors, five have become national champions six times and a number of them have gone on to compete internationally in the Olympic Games, World University Games, World Championships, Goodwill Games, Pan-American Games and African Championships.

• He also coached numerous international teams sponsored by the United States Olympic Committee, USA Track & Field or an international federation.



20-WIN THRESHOLD »

• 2021-22 marks just the 15th 20-win season for Middle Tennessee men's basketball

• The Blue Raiders' 26 wins are the fourth-most in any season in program history.

Year	Record	Percentage
2016-17	31-5	.861
2012-13	28-6	.824
2011-12	27-7	.794
2021-22	26-11	.697
2017-18	25-8	.758
2015-16	25-10	.714
2013-14	24-9	.727
1974-75	23-5	.821
1988-89	23-8	.742
1987-88	23-11	.676
1985-86	23-11	.676
1986-87	22-7	.759
1981-82	22-8	.733
1990-91	21-9	.700



MT in the POSTSEASON »

1975 - NCAA» 1 - Oregon State L, 67-78

1977 - NCAA» 1 - Detroit L, 76-93

1982 - NCAA » 1 - Kentucky W, 50-44 2 - Louisville L, 56-81

1985 - NCAA » 1 - North Carolina L, 57-76

1986 - NIT » 1 - Clemson L, 81-99

1987 - NCAA » 1 - Notre Dame L, 71-84

 W, 85-80

 1 - Tennessee
 W, 85-80

 2 - Georgia
 W, 69-59

 3 - Boston College
 L, 69-78

1989 - NCAA »

1 - Florida State W, 97-83 2 - Virginia L, 88-104

2010 - CIT » 1 - Missouri State L, 79-87

2012 - NIT »

W, 86-78
W, 71-64
L, 72-78

2013 - NCAA » FF - Saint Mary's L, 54-67

2015 - CIT » 1 - Kent State L, 56-68

2016 - NCAA » 1 - Michigan State W, 90-81 2 - Syracuse L, 50-75

2017 - NCAA » 1 - Minnesota W, 81-72 2 - Butler L, 65-74

2018 - NIT »

1 - Vermont 2 - Louisville

W, 91-64 L, 68-84

2022 - CBI »

1 - California Baptist	W, 64-58
Q - Boston U	W, 76-46
S - Abilene Christian	W, 85-69
F - UNC Wilmington	L, 80-86 (20T)

RECORD »

Overall	12-16
NCAA	4-9
NIT	5-4
CIT	0-2
CBI	3-1

RANKINGS WATCH »

AP Poll »

- 1. Gonzaga (54) Arizona (7) 2. 3. Kansas 4. Baylor 5. Tennessee 6. Villanova 7. Kentucky 8. Auburn 9. Duke 10. Purdue
- 11. UCLA
- 12. Texas Tech
- 13. Providence
- 14. Wisconsin
- 15. Houston
- 16. lowa
- 17. Arkansas
- 18. Saint Mary's
- 19. Illinois
- 20. Murray State
- 21. UConn
- 22. USC
- 23. **Boise State**
- 24. Colorado State
- 25. Texas

COACHES POLL »

- Kansas (32) 1. 2. North Carolina
- 3. Duke
- 4. Villanova
- 5. Gonzaga
- Arizona 6.
- 7. Houston
- 8. Arkansas
- 9. Baylor
- 10. Purdue
- 11. UCLA
- 12. Texas Tech
- Providence 13.
- 14. Auburn
- 15. Tennessee
- 16. Miami (FL)
- Kentucky
- 18. Wisconsin
- 19. Illinois 20.
- Saint Mary's 21. lowa
- 22.
- **Murray State** Iowa State 23.
- 24. Saint Peter's
- 25. Michigan

SEASON RECORDS WATCH »

 Middle Tennessee had its record book rewritten this season, with team performances reaching the top five and individual performances reaching the top 10 in several single season statistical catonorio

catego	Jues.					
Team Records			Individual Records			
Stat	Value	Rank	Player	Stat	Value	Rank
Blocks	158	1st	Dishman	GS	37	1st
Steals	295	1st	Lawrence	GS	37	1st
3FGA	914	1st	Sims	GS	37	1st
3FGM	302	1st	Bufford	GP	37	1st
FT Pct.	.756	2nd	Dishman	GP	37	1st
Blk/Gm	4.3	3rd	Fussell	GP	37	1st
Points	2771	3rd	Lawrence	GP	37	1st
FTM	543	4th	Lenard	GP	37	1st
FGA	2140	5th	Sims	GP	37	1st
			Weston	GP	37	1st
			Lenard	BLK	58	4th
			Sims	FT%	.882	4th
			Lenard	BPG	1.6	6th

Individual Records					
Player	Stat	Value	Rank		
Jefferson	3PA	192	7th		
Jefferson	3PM	71	t10th		

IMMEDIATE IMPACT »

• With six of the 14 players who will see the floor this season playing in a Blue Raider uniform for the first time, much of Middle Tennessee's production will once again come from new faces

 Below is a breakdown of what percentage of MT's production during the 2020-21 season came from players returning this season

	Returners	Total	Percentage	
Points	705	1426	49.4%	
FGM	295	511	57.7%	
3FGM	96	171	56.1%	4
FTM	123	233	52.8%	
Rebounds	372	775	48.0%	
Assists	109	229	47.6%	
Blocks	23	52	44.2%	
Steals	83	164	50.6%	
Minutes	2319	4600	50.4%	

PRO RAIDERS »

 Middle Tennessee currently boasts 16 former players in the professional ranks

Perrin Buford - Shimane Susanoo Magic (Japanese B1) Raymond Cintron - Capitanes de Arecibo (Baloncesto Superior) Karl Gamble - Arkadia Traiskirchen (Austrian A) Kyle Hunt - Osaka Evessa(Japanese B1) Antwain Johnson - One Health Sharks Sheffield (British BBL) CJ Jones - Feyenoord Rotterdam (BNXT League) CJ Jones - AS Sale (Basketball Africa League) Shawn Jones - KK Split (Croatian A-1 Liga) Nick King - Orlandina Basket (Italian Serie A2) Marcos Knight - ASVEL Basket (French Jeep Elite) Bruce Massey - Ormanspor Genc Ankara(Turkish TBL) Giddy Potts - Blu Basket Gruppo Remer Treviglio (Itlaian Serie A2) Reggie Upshaw - Mitteldeutscher BC (German BBL) Brandon Walters - Old Wild West Udine (Italian Serie A2) James Washington - SC Rasta Vechta (German Pro A) JaCorey Williams - JL Bourg-en-Bresse (French Jeep Elite)



BLUE RAIDER BASKETBALL

BLIE

MILLERS

MIDDLE 5 **DANESGEF**

CONFERENCE USA STANDINGS »

East									
Team	C-USA	Pct.	Home	Away	Overall	Pct.	Home	Away	Neutral
Middle Tennessee	13-5	.722	9-0	4-5	26-11	.703	15-0	5-9	6-2
WKU	11-7	.611	6-3	5-4	19-13	.594	13-4	5-6	1-3
Florida Atlantic	11-7	.611	7-2	4-5	19-15	.559	14-5	4-8	1-2
Charlotte	10-8	.555	6-3	4-5	17-14	.548	11-4	6-6	0-4
Old Dominion	8-10	.444	7-2	1-8	13-19	.406	10-4	3-11	0-4
FIU	5-13	.278	4-5	1-8	15-17	.469	11-5	1-11	3-1
Marshall	4-14	.222	2-7	2-7	12-21	.364	8-9	3-11	1-1
West									
West									
Team	C-USA	Pct.	Home	Away	Overall	Pct.	Home	Away	Neutral
_	C-USA 16-2	Pct. .889	Home 8-1	Away 8-1	Overall 25-7	Pct. .781	Home 13-3	Away 9-1	Neutral 3-3
Team									
Team North Texas	16-2	.889	8-1	8-1	25-7	.781	13-3	9-1	3-3
Team North Texas UAB	16-2 14-4	.889 .778	8-1 7-1	8-1 7-3	25-7 27-8	.781 .771	13-3 16-2	9-1 7-4	3-3 4-2
Team North Texas UAB LA Tech	16-2 14-4 12-6	.889 .778 .667	8-1 7-1 6-3	8-1 7-3 6-3	25-7 27-8 24-10	.781 .771 .706	13-3 16-2 13-3	9-1 7-4 8-5	3-3 4-2 3-2
Team North Texas UAB LA Tech UTEP	16-2 14-4 12-6 11-7	.889 .778 .667 .611	8-1 7-1 6-3 6-3	8-1 7-3 6-3 5-4	25-7 27-8 24-10 20-14	.781 .771 .706 .588	13-3 16-2 13-3 12-7	9-1 7-4 8-5 7-6	3-3 4-2 3-2 1-1
Team North Texas UAB LA Tech UTEP Rice	16-2 14-4 12-6 11-7 7-11	.889 .778 .667 .611 .389	8-1 7-1 6-3 6-3 5-4	8-1 7-3 6-3 5-4 2-7	25-7 27-8 24-10 20-14 16-17	.781 .771 .706 .588 .485	13-3 16-2 13-3 12-7 10-5	9-1 7-4 8-5 7-6 4-8	3-3 4-2 3-2 1-1 2-4

CONFERENCE USA POSTSEASON HONORS »

Jordan Walker, UAB

Nick McDevitt, MT

Jamarion Sharp, WKU Aly Khalifa, Charlotte Tylor Perry, North Texas Jordan Walker, UAB

YEARLY AWARDS » Player of the Year Defensive Player of the Year Freshman of the Year Sixth Player of the Year Newcomer of the Year *Coach of the Year*

ALL-ACADEMIC »

ALL AVADEMI	• • • •		
Name	Class	Pos.	School
Austin Butler	Gr.	G	Charlotte
Isaiah Banks	Gr.	G	FIU
Max Fiedler	Jr.	F	Rice
Michael Ertel	Gr.	G	UAB
Eric Czumbel	Jr.	G	UTSA

ALL-TOURNAMENT »

Name	Class	Pos.	School
Jordan Walker (MVP)	Jr.	G	UAB
DeAndre Dishman	R-Jr.	F	Middle Tennesse
Kenneth Lofton, Jr.	Fr.	F	LA Tech
Quan Jackson	Gr.	G	UAB
Michael Ertel	Gr.	G	UAB

ALL-C-USA »			
First Team			
Jahmir Young	So.	G	Charlotte
Kenneth Lofton, Jr.	Fr.	F	LA Tech
Tylor Perry	Jr.	G	North Texas
Jordan Walker	Jr.	G	UAB
Dayvion McKnight	So.	G	WKU
Second Team			
Taevion Kinsey	Jr.	G	Marshall
Josh Jefferson	Gr.	G	Middle Tennessee
Thomas Bell	Sr.	F	North Texas
Austin Trice	Sr.	F	Old Dominion
Souley Boum	R-Jr.	G	UTEP
Third Team			
Alijah Martin	Fr.	G	Florida Atlantic
Tevin Brewer	R-Jr.	G	FIU
Carl Pierre	Gr.	G	Rice
Quan Jackson	Gr.	G	UAB
Jamal Bienemy	G	Jr.	UTEP
Honorable Mention			
		. /1	

Michael Forrest (FAU), Cobe Williams (LA Tech), *Donovan Sims (Middle Tennessee)*, Travis Evee (Rice), Tyler Stevenson (Southern Miss), KJ Buffen (UAB), Jacob Germany (UTSA), Josh Anderson (WKU), Camron Justice (WKU), Jamarion Sharp (WKU)

CONFERENCE USA PRESEASON PICKS »

C-	USA PRESEASON POLL »
1.	UAB (8)
	LA Tech (6)
3.	WKU
4.	Marshall
5.	Old Dominion
	North Texas
7.	Charlotte
8.	Rice
9.	Florida Atlantic
10.	UTEP
11.	UTSA
12.	Southern Miss
13.	FIU
14.	Middle Tennessee

PRESEASON	ALL-C-U	JSA	TEAM »
Name	Class	Pos.	School
Jahmir Young	So.	G	Charlotte
Taevion Kinsey	Jr.	G	Marshall
Kenneth Lofton, Jr.	Fr.	F	LA Tech
Josh Anderson	Sr.	G	WKU
Quincy Olivari	So.	G	Rice
Tyler Stevenson	Jr.	F	Southern Miss
Tavin Lovan	Jr.	G	UAB
Souley Boum	R-Jr.	G	UTEP
Thomas Bell	Sr.	F	North Texas
Kalu Ezikpe	F	Jr.	Old Dominion
Isaiah Crawford	So.	F	LA Tech

BLUE RAIDERS IN C-USA »

Category		Rank
Scoring Offense	74.9	4th
Scoring Defense		
Scoring Margin		
FG %	45.0%	7th
FG % Defense		
3FG %	33.0%	10th
3FG % Defense	30.9%	2nd
FT%		3rd
Rebounds		
Rebound Margin	+1.4	5th
Assists		
Blocks		
Steals	8.0	3rd
Turnover Margin		
Assist/Turnover Ratio		
		*through 4/4/22

BY THE NUMBERS »

DI THE NOMBERS "	
Overall record	26-11
At home	15-0
On the road	5-9
Neutral site	6-2
vs. Ranked Teams	0-0
Black Uniforms	4-2
Blue Uniforms	7-8
White Uniforms	15-1
vs. Conference USA vs. Conference USA Home vs. Conference USA Away vs. Non-Conference vs. Big South vs. Colonial vs. MAAC vs. Ohio Valley vs. Patriot vs. Southeastern vs. Southern vs. Southern vs. Sun Belt vs. SWAC vs. WAC vs. Non D-I	13-5 9-0 4-5 13-6 1-0 0-1 1-0 2-1 1-0 0-1 1-1 1-1 2-0
When leading at halftime	17-2
When tied at halftime	1-0
When trailing at halftime	8-9
Leading with 5:00 left (regulation)	24-3
Tied with 5:00 left (regulation)	0-0
Trailing with 5:00 left (regulation)	2-8
In overtime games	1-2
When MT wins the tip-off	6-3
When opponent wins the tip-off	20-8
When MT scores first	14-6
When opponent scores first	12-5
In games decided by 3 points or less	1-0
In games decided by 4-10 points	10-8
When MT shoots 50% or better	9-0
When MT shoots 40-49%	11-6
When MT shoots 30-39%	6-5
When MT shoots less than 30%	0-0
When scoring 90 or more points	3-2
When scoring 80-89 points	7-1
When scoring 70-79 points	10-2
When scoring 60-69 points	5-4
When scoring 50-59 points	1-2
When scoring less than 50 points	0-0
When MT outrebounds opponents	16-2
When MT is outrebounded	8-6
When rebounds are even	1-2
On Monday	3-0
On Tuesday	4-0
On Wednesday	2-4
On Thursday	6-1
On Friday	1-2
On Saturday	8-4
On Saturday	2-0
In November	6-1
In December	3-3
In January	5-2
In February	8-1
In March	4-4

HEAD COACH » NICK MCDEVITT



MCDEVITT NOTABLES »

PLAYING CAREER » • UNC Asheville Guard (1997-2001)

COACHING CAREER »

- UNC Asheville Assistant Coach (2001-11)
- UNC Asheville Associate Head Coach (2011-13)
- UNC Asheville Head Coach (2013-18)
- Middle Tennessee Head Coach (2018-Present)

Accomplishments »

- 2017 Big South Coach of the Year
- 2017 NABC District 3 Coach of the Year
- 2022 C-USA Gene Bartow Coach of the Year
- 2022 NABC District 11 Coach of the Year

MCDEVITT BY THE NUMBERS »

All-Conference Players

Postseason Appearances



Conference Championships

4TH	SEAS	ON »	UNC	ASH	EVILLE
MCD	EVITT	SERIE	S REC	DRDS	>>

By School			
KV \CD001		Courth Conalina	0.1
		South Carolina	0-1
Ahilene Christian	1-0	Southern California	0-1
Abilene Christian Austin Peay		Courth and Miss	
Austin Peay	1-0	Southern Miss	4-3
Belmont ´	0-2	Stanford St. Bonaventure	0-1
	0 2	Staniora	
Bethune-Cookman	1-0	St. Bonaventure	0-1
Bluefield	1-0	Stephen F. Austin Tennessee	0-1
plucillelu		Prehien I. Austin	
Boston U	1-0	lennessee	0-1
Brescia	1-0	Texas A&M	0-1
Brevard	1-0	Toledo	0-1
	1-Ŏ		Ŏ-1
Bryan		Tulane	
Bútler	0-1	Tusculum	1-0
California Dantist	1 0	LIAD	
California Baptist	1-0	UAB	Z-0
Campbell	9-1	UAB UNC Greensboro UNC Wilmington USC Upstate UT Martin	2-8 1-1
Chaulastan Cauthaun			11
Charleston Southern	10-1	UNC WIIMINGTON	1-1
Charlotte	5-4	LISC Unctate	3-0
Cildilotte	7-4	0 je opsiale	2-0
Chattanooga	0-2	UT Martin	2-1
Clemson	0-1	UTEP	2-1 5-2
Clemson		UILF	J-7
Coastal Carolina	4-6	ŬŤŜĂ	3-0
Collogo of Charlocton	1-0	Vanderbilt	0-Ž
College of Charleston Columbia International		Valluerbilt	
Columbia International	1-0	VCU	0-1
Covenant	1-Ŏ		0-2
Covenant		Villanova	0-Z
Drexel	1-0	Virginia	0- 1
Dulta		Virginia Interneent	
Duke	0-1	Virginia Intermont VMI	1-0
East Carolina	1-1	VM	0-1
Elon	1-1	Wake Forest	0-1
ETSU	1-2	Warren Wilson	1-0
LIJU			
FIU	3-3	Western Carolina	1-4
Florida Atlantic	2-4	Winthrop	<u>6</u> -7
		windhop	
Furman	2-1	WKU .	2-4
	7-2	Wofford	
Gardner-Webb		Wofford	1-0
Georgetown	1-0	Total	148-139
Coorgetonni		Total	110 137
Georgia	0-1		
High Point Jacksonville State	4-5	<u>By Conference (D-I)</u>	
	0-1		1 2
Jacksonville State	U-1	AAC	1-2
Johnson & Wales	2-0	Atlantic 10	0-7
			0 /
Kansas	0-1	ACC	0-3
Kentucky	0-1	ASUN	0-3 4-1
LA Tech	0-2	Big East	1-3
Lees-McRae	2-0	Pig 10	0-1
Lees-wichae		Big 10	
Liberty	10-2	Big 12	0-1
Limestone	1-0	Dig Couth	68-31
		Big South	
Lipscomb	1-1	CATA	
			4-/
	0 0		4-2
Longwood	9-0	C-USA	29-49
Longwood		C-USA	29-49
Longwood Loyola Chicago	1-0	C-USA MAAC	29-49 3-0
Longwood Loyola Chicago Mars Hill	1-0 2-0	C-USA MAAC MAC	29-49 3-0 0-3
Longwood Loyola Chicago Mars Hill	1-0 2-0	C-USA MAAC MAC	29-49 3-0 0-3
Longwood Loyola Chicago Mars Hill Marshall	1-0 2-0 2-4	C-USA MAAC MAC MVC	29-49 3-0 0-3 1-0
Longwood Loyola Chicago Mars Hill Marshall Maryville	1-0 2-0 2-4 1-0	C-USA MAAC MAC MVC MEAC	29-49 3-0 0-3 1-0 0-1
Longwood Loyola Chicago Mars Hill Marshall Maryville	1-0 2-0 2-4 1-0	C-USA MAAC MAC MVC MEAC	29-49 3-0 0-3 1-0 0-1
Longwood Loyola Chicago Mars Hill Marsyall Maryville Mercer	1-0 2-0 2-4 1-0 1-0	C-USA MAAC MAC MVC MEAC OVC	29-49 3-0 0-3 1-0 0-1 4-7
Longwood Loyola Chicago Mars Hill Marshall Maryville Mercer Middle Tennessee	1-0 2-0 2-4 1-0 1-0 0-1	C-USA MAAC MAC MVC MEAC OVC Patriot	29-49 3-0 0-3 1-0 0-1 4-7 1-0
Longwood Loyola Chicago Mars Hill Marshall Maryville Mercer Middle Tennessee	1-0 2-0 2-4 1-0 1-0 0-1	C-USA MAAC MAC MVC MEAC OVC Patriot	29-49 3-0 0-3 1-0 0-1 4-7 1-0
Longwood Loyola Chicago Mars Hill Marshall Maryville Mercer Middle Tennessee Mildlgan	1-0 2-0 2-4 1-0 1-0 0-1 2-0	C-USA MAAC MAC MVC MEAC OVC Patriot SEC	29-49 3-0 0-3 1-0 0-1 4-7 1-0 0-11
Longwood Loyola Chicago Mars Hill Marshall Maryville Mercer Middle Tennessee	1-0 2-0 2-4 1-0 0-1 2-0 1-0	C-USA MAAC MAC MVC MEAC OVC Patriot SEC SoCon	29-49 3-0 0-3 1-0 0-1 4-7 1-0 0-11 7-10
Longwood Loyola Chicago Mars Hill Marshall Maryville Mercer Middle Tennessee Milligan Monmouth	1-0 2-0 2-4 1-0 0-1 2-0 1-0	C-USA MAAC MAC MVC MEAC OVC Patriot SEC SoCon	29-49 3-0 0-3 1-0 0-1 4-7 1-0 0-11 7-10
Longwood Loyola Chicago Mars Hill Maryville Mercer Middle Tennessee Milligan Monmouth Montreat	1-0 2-0 2-4 1-0 0-1 2-0 1-0 1-0 1-0	C-USA MAAC MAC MVC MEAC OVC Patriot SEC SoCon	29-49 3-0 0-3 1-0 0-1 4-7 1-0 0-11 7-10 0-1
Longwood Loyola Chicago Mars Hill Marshall Mercer Middle Tennessee Milligan Monmouth Montreat Murray State	1-0 2-0 2-4 1-0 1-0 0-1 2-0 1-0 1-0 1-0 1-3	C-USA MAAC MAC MVC MEAC OVC Patriot SEC SoCon Summit Summit Sum Belt	29-49 3-0 0-3 1-0 0-1 4-7 1-0 0-11 7-10 0-1 2-1
Longwood Loyola Chicago Mars Hill Marshall Mercer Middle Tennessee Milligan Monmouth Montreat Murray State	1-0 2-0 2-4 1-0 1-0 0-1 2-0 1-0 1-0 1-0 1-3	C-USA MAAC MAC MVC MEAC OVC Patriot SEC SoCon Summit Summit Sum Belt	29-49 3-0 0-3 1-0 0-1 4-7 1-0 0-11 7-10 0-1 2-1
Longwood Loyola Chicago Mars Hill Marshall Maryville Mercer Middle Tennessee Milligan Monmouth Montreat Murray State Norfolk State	1-0 2-0 2-4 1-0 0-1 2-0 1-0 1-0 1-0 1-3 0-1	C-USA MAAC MAC MVC MEAC OVC Patriot SEC SoCon Summit Sun Belt SWAC	29-49 3-0 0-3 1-0 0-1 4-7 1-0 0-11 7-10 0-1 2-1 1-0
Longwood Loyola Chicago Mars Hill Marshall Mercer Middle Tennessee Milligan Monmouth Montreat Murray State	1-0 2-0 2-4 1-0 1-0 2-0 1-0 1-0 1-3 0-1 0-4	C-USA MAAC MAC MVC MEAC OVC Patriot SEC SoCon Summit Summit Sum Belt	29-49 3-0 0-3 1-0 0-1 4-7 1-0 0-11 7-10 0-1 2-1 1-0 0-2
Longwood Loyola Chicago Mars Hill Maryville Mercer Middle Tennessee Milligan Monmouth Montreat Murray State Norfolk State Norfolk State Norfolk State	1-0 2-0 2-4 1-0 1-0 2-0 1-0 1-0 1-3 0-1 0-4	C-USA MAAC MAC MVC MEAC OVC Patriot SEC SoCon Summit Sun Belt SWAC Pac-12	29-49 3-0 0-3 1-0 0-1 4-7 1-0 0-11 7-10 0-1 2-1 1-0 0-2
Longwood Loyola Chicago Mars Hill Maryville Mercer Middle Tennessee Milligan Monmouth Monmouth Montreat Murray State Norfolk State North Texas Ohio	1-0 2-0 2-4 1-0 1-0 2-0 1-0 1-0 1-3 0-1 0-4 0-2	C-USA MAAC MAC MEAC OVC Patriot SEC SoCon Summit Sun Belt SWAC Pac-12 WAC	29-49 3-0 0-3 1-0 0-1 4-7 1-0 0-11 7-10 0-1 2-1 1-0 0-2 2-1
Longwood Loyola Chicago Mars Hill Marshall Mercer Middle Tennessee Milligan Monmouth Montreat Murray State Norfolk State Norfolk State North Texas Ohio Ohio State	1-0 2-0 2-4 1-0 1-0 2-0 1-0 1-0 1-3 0-1 0-4	C-USA MAAC MAC MVC MEAC OVC Patriot SEC SoCon Summit Sun Belt SWAC Pac-12	29-49 3-0 0-3 1-0 0-1 4-7 1-0 0-11 7-10 0-1 2-1 1-0 0-2
Longwood Loyola Chicago Mars Hill Marshall Mercer Middle Tennessee Milligan Monmouth Montreat Murray State Norfolk State Norfolk State North Texas Ohio Ohio State	1-0 2-0 2-4 1-0 1-0 0-1 2-0 1-0 1-0 1-3 0-1 0-4 0-2 0-1	C-USA MAAC MAC MEAC OVC Patriot SEC SoCon Summit Sun Belt SWAC Pac-12 WAC	29-49 3-0 0-3 1-0 0-1 4-7 1-0 0-11 7-10 0-1 2-1 1-0 0-2 2-1
Longwood Loyola Chicago Mars Hill Marshall Maryville Mercer Middle Tennessee Milligan Monmouth Montreat Murray State Norfolk State Norfolk State North Texas Ohio Ohio State Qid Dominion	1-0 2-0 2-4 1-0 0-1 2-0 1-0 1-0 1-3 0-1 0-4 0-2 0-1 1-5	C-USA MAAC MAC MVC MEAC OVC Patriot SEC SoCon Summit Sun Belt SWAC Pac-12 WAC WCC	29-49 3-0 0-3 1-0 0-1 4-7 1-0 0-11 7-10 0-1 2-1 1-0 0-2 2-1 0-1
Longwood Loyola Chicago Mars Hill Marshall Mercer Middle Tennessee Milligan Monmouth Montreat Murray State Norfolk State Norfolk State North Texas Ohio Ohio State	1-0 2-0 2-4 1-0 1-0 0-1 2-0 1-0 1-0 1-3 0-1 0-4 0-2 0-1	C-USA MAAC MAC MVC MEAC OVC Patriot SEC SoCon Summit Sun Belt SWAC Pac-12 WAC WCC	29-49 3-0 0-3 1-0 0-1 4-7 1-0 0-11 7-10 0-1 2-1 1-0 0-2 2-1 0-1
Longwood Loyola Chicago Mars Hill Maryhall Maryville Mercer Midlgan Monmouth Montreat Murray State Norfolk State Norfolk State North Texas Ohio Ohio State Old Dominion Ole Miss	1-0 2-0 2-4 1-0 1-0 1-0 1-0 1-0 1-3 0-1 0-1 0-4 0-2 0-1 1-5 0-4	C-USA MAAC MAC MVC MEAC OVC Patriot SEC SoCon Summit Sun Belt SWAC Pac-12 WAC WAC WCC By Conference (Non-D-I)	29-49 3-0 0-3 1-0 0-1 4-7 1-0 0-1 7-10 0-1 2-1 1-0 0-2 2-1 0-1
Longwood Loyola Chicago Mars Hill Maryhall Maryville Mercer Middle Tennessee Milligan Monmouth Monmouth Montreat Murray State Norfolk State Norfolk State North Texas Ohio Ohio State Old Dominion Ole Miss Omaha	1-0 2-0 2-4 1-0 1-0 1-0 1-0 1-0 1-3 0-1 0-4 0-2 0-1 1-5 0-4 0-1	C-USA MAAC MAC MVC MEAC OVC Patriot SEC SoCon Summit Sun Belt SWAC Pac-12 WAC WCC By Conference (Non-D-I) Appalachian Athletic	29-49 3-0 0-3 1-0 0-1 4-7 1-0 0-1 7-10 0-1 2-1 1-0 0-2 2-1 0-1 0-1 0-2 2-1 0-1
Longwood Loyola Chicago Mars Hill Maryhall Maryville Mercer Middle Tennessee Milligan Monmouth Monmouth Montreat Murray State Norfolk State Norfolk State North Texas Ohio Ohio State Old Dominion Ole Miss Omaha	1-0 2-0 2-4 1-0 1-0 1-0 1-0 1-0 1-3 0-1 0-1 0-4 0-2 0-1 1-5 0-4	C-USA MAAC MAC MVC MEAC OVC Patriot SEC SoCon Summit Sun Belt SWAC Pac-12 WAC WAC WCC By Conference (Non-D-1)	29-49 3-0 0-3 1-0 0-1 4-7 1-0 0-1 7-10 0-1 2-1 1-0 0-2 2-1 0-1
Longwood Loyola Chicago Mars Hill Maryhall Maryville Mercer Midlgan Monmouth Monmouth Montreat Murray State Norfolk State Norfolk State Ohio Ohio State Old Dominion Ole Miss Omaha Presbyterian	1-0 2-0 2-4 1-0 1-0 1-0 1-0 1-0 1-3 0-1 0-4 0-2 0-1 1-5 0-4 0-1 7-2	C-USA MAAC MAC MVC MEAC OVC Patriot SEC SoCon Summit Sun Belt SWAC Pac-12 WAC WCC By Conference (Non-D-I) Appalachian Athletic Conference Carolinas	29-49 3-0 0-3 1-0 0-1 4-7 1-0 0-1 7-10 0-1 2-1 1-0 0-2 2-1 0-1 0-1 0-2 2-1 0-1
Longwood Loyola Chicago Mars Hill Marshall Maryville Mercer Middle Tennessee Milligan Monmouth Montreat Murray State Norfolk State Norfolk State Norfolk State Ohio State Ohio State Old Dominion Ole Miss Omaha Presbyterian Radford	1-0 2-0 2-4 1-0 1-0 1-1 2-0 1-0 1-3 0-1 1-3 0-1 1-5 0-4 0-1 1-5 0-4 0-1 7-2 4-6	C-USA MAAC MAC MVC MEAC OVC Patriot SEC SoCon Summit Sun Belt SWAC Pac-12 WAC Pac-12 WAC WCC By Conference (Non-D-I) Appalachian Athletic Conference Carolinas Mid-South	29-49 3-0 0-3 1-0 0-1 4-7 1-0 0-1 7-10 0-1 2-1 1-0 0-2 2-1 0-1 0-1 0-2 2-1 0-1 0-1 0-2 2-1 0-1 0-1 0-2 2-1 0-1 0-1 0-2 2-1 0-1 0-2 2-1 1-0 0-2 0-1 1-0 0-2 2-1 0-1 0-1 0-1 0-1 0-2 2-1 0-1 0-1 0-1 0-1 0-1 0-2 2-1 0-1 0-1 0-1 0-1 0-1 0-1 0-1 0
Longwood Loyola Chicago Mars Hill Marshall Maryville Mercer Middle Tennessee Milligan Monmouth Montreat Murray State Norfolk State Norfolk State Norfolk State Ohio State Ohio State Old Dominion Ole Miss Omaha Presbyterian Radford	1-0 2-0 2-4 1-0 1-0 1-1 2-0 1-0 1-3 0-1 1-3 0-1 1-5 0-4 0-1 1-5 0-4 0-1 7-2 4-6	C-USA MAAC MAC MVC MEAC OVC Patriot SEC SoCon Summit Sun Belt SWAC Pac-12 WAC Pac-12 WAC WCC By Conference (Non-D-I) Appalachian Athletic Conference Carolinas Mid-South	29-49 3-0 0-3 1-0 0-1 4-7 1-0 0-1 7-10 0-1 2-1 1-0 0-2 2-1 0-1 0-1 0-2 2-1 0-1 0-1 0-2 2-1 0-1 0-1 0-2 2-1 0-1 0-1 0-2 2-1 0-1 0-2 2-1 1-0 0-2 0-1 1-0 0-2 2-1 0-1 0-1 0-1 0-1 0-2 2-1 0-1 0-1 0-1 0-1 0-1 0-2 2-1 0-1 0-1 0-1 0-1 0-1 0-1 0-1 0
Longwood Loyola Chicago Mars Hill Maryhall Maryville Mercer Middle Tennessee Milligan Monmouth Montreat Murray State Norfolk State Norfolk State North Texas Ohio Ohio State Old Dominion Ole Miss Omaha Presbyterian Radford Rahode Island	1-0 2-0 2-4 1-0 1-0 1-0 1-0 1-0 1-3 0-1 1-5 0-4 0-2 0-1 1-5 0-4 0-1 7-2 4-6 0-4	C-USA MAAC MAC MVC MEAC OVC Patriot SEC SoCon Summit Sun Belt SWAC Pac-12 WAC Pac-12 WAC WCC By Conference (Non-D-I) Appalachian Athletic Conference Carolinas Mid-South River States	29-49 3-0 0-3 1-0 0-1 4-7 1-0 0-1 2-1 0-1 2-1 0-1 0-1 0-1 0-1 0-1 0-1 1-0 0-2 2-1 0-1 0-1 1-0 0-2 2-1 0-1 0-1 1-0 0-2 2-1 0-1 1-0 0-2 1-0 0-1 1-0 0-2 1-0 0-2 1-0 0-1 1-0 1-0
Longwood Loyola Chicago Mars Hill Maryhall Maryville Mercer Midlgan Monmouth Montreat Murray State Norfolk State North Texas Ohio Ohio State Old Dominion Ole Miss Omaha Presbyterian Radford Rhode Island Rice	1-0 2-0 2-4 1-0 1-0 1-0 1-0 1-0 1-3 0-1 1-5 0-4 0-2 0-1 1-5 0-4 0-1 7-2 4-6 0-5	C-USA MAAC MAC MVC MEAC OVC Patriot SEC SoCon Summit Sun Belt SWAC Pac-12 WAC Pac-12 WAC WCC By Conference (Non-D-I) Appalachian Athletic Conference Carolinas Mid-South River States South Atlantic	29-49 3-0 0-3 1-0 0-1 4-7 1-0 0-1 7-10 0-1 2-1 0-1 2-1 0-1 0-2 2-1 0-1 0-2 2-1 0-1 1-0 0-2 2-1 0-1 1-0 4-7 1-0 1-0 0-1 0-1
Longwood Loyola Chicago Mars Hill Maryhall Maryville Mercer Midlgan Monmouth Montreat Murray State Norfolk State North Texas Ohio Ohio State Old Dominion Ole Miss Omaha Presbyterian Radford Rhode Island Rice	1-0 2-0 2-4 1-0 1-0 1-0 1-0 1-0 1-3 0-1 1-5 0-4 0-2 0-1 1-5 0-4 0-1 7-2 4-6 0-5	C-USA MAAC MAC MVC MEAC OVC Patriot SEC SoCon Summit Sun Belt SWAC Pac-12 WAC Pac-12 WAC WCC By Conference (Non-D-I) Appalachian Athletic Conference Carolinas Mid-South River States South Atlantic	29-49 3-0 0-3 1-0 0-1 4-7 1-0 0-1 7-10 0-1 2-1 0-1 2-1 0-1 0-2 2-1 0-1 0-2 2-1 0-1 1-0 0-2 2-1 0-1 1-0 4-7 1-0 1-0 0-1 0-1
Longwood Loyola Chicago Mars Hill Marshall Maryville Mercer Middle Tennessee Milligan Monmouth Montreat Murray State Norfolk State Norfolk State Norfolk State Norfolk State Ohio State Ohio State Old Dominion Ole Miss Omaha Presbyterian Radford Rhode Island Rice Rider	1-0 2-0 2-4 1-0 1-0 1-0 1-0 1-0 1-3 0-1 1-3 0-4 0-2 0-1 1-5 0-4 0-1 7-2 4-6 0-4 0-5 1-0	C-USA MAAC MAC MVC MEAC OVC Patriot SEC SoCon Summit Sun Belt SWAC Pac-12 WAC WCC By Conference (Non-D-I) Appalachian Athletic Conference Carolinas Mid-South River States South Atlantic USA South Athletic	29-49 3-0 0-3 1-0 0-1 4-7 1-0 0-1 7-10 0-1 2-1 1-0 0-2 2-1 0-1 0-1 0-2 2-1 0-1 0-1 2-1 0-1 1-0 0-2 2-1 0-1 0-1 2-1 0-1 0-2 2-1 0-1 0-1 0-2 2-1 0-1 0-2 2-1 0-1 0-2 2-1 0-1 0-2 2-1 0-1 0-2 2-1 0-2 2-1 0-1 0-2 2-1 0-1 0-2 2-1 0-1 0-2 2-1 0-1 0-2 2-1 0-1 0-2 2-1 0-1 0-2 2-1 0-1 0-2 2-1 0-1 0-2 2-1 0-1 0-1 0-2 2-1 0-1 0-1 0-2 2-1 0-1 0-1 0-2 2-1 0-1 0-1 0-2 2-1 0-1 0-1 0-2 2-1 0-1 0-1 0-2 2-1 0-1 0-1 0-2 2-2 0-1 0-2 2-2 0-1 0-1 0-2 2-2 0-1 0-1 0-2 2-2 0-1 0-2 2-2 0-1 0-2 2-2 0-1 0-2 2-2 0-2 0-2 2-2 0-2 0-2 2-2 0-2 0
Longwood Loyola Chicago Mars Hill Marshall Maryville Mercer Middle Tennessee Milligan Monmouth Montreat Murray State Norfolk State Norfolk State Norfolk State Ohio State Ohio State Old Dominion Ole Miss Omaha Presbyterian Radford Rhode Island Rice Rider Saint Mary's	1-0 2-0 2-4 1-0 1-0 1-0 1-0 1-3 0-1 0-4 0-2 0-1 1-5 0-4 0-1 7-2 4-6 0-4 0-5 1-0 0-1	C-USA MAAC MAC MVC MEAC OVC Patriot SEC SoCon Summit Sun Belt SWAC Pac-12 WAC Pac-12 WAC WCC By Conference (Non-D-I) Appalachian Athletic Conference Carolinas Mid-South River States South Atlantic	29-49 3-0 0-3 1-0 0-1 4-7 1-0 0-1 7-10 0-1 2-1 0-1 2-1 0-1 0-2 2-1 0-1 0-2 2-1 0-1 1-0 0-2 2-1 0-1 1-0 4-7 1-0 1-0 0-1 0-1
Longwood Loyola Chicago Mars Hill Marshall Maryville Mercer Middle Tennessee Milligan Monmouth Montreat Murray State Norfolk State Norfolk State Norfolk State Norfolk State Ohio State Ohio State Old Dominion Ole Miss Omaha Presbyterian Radford Rhode Island Rice Rider	1-0 2-0 2-4 1-0 1-0 1-0 1-0 1-0 1-3 0-1 1-3 0-4 0-2 0-1 1-5 0-4 0-1 7-2 4-6 0-4 0-5 1-0	C-USA MAAC MAC MVC MEAC OVC Patriot SEC SoCon Summit Sun Belt SWAC Pac-12 WAC WCC By Conference (Non-D-I) Appalachian Athletic Conference Carolinas Mid-South River States South Atlantic USA South Athletic	29-49 3-0 0-3 1-0 0-1 4-7 1-0 0-1 7-10 0-1 2-1 1-0 0-2 2-1 0-1 0-1 0-2 2-1 0-1 0-1 2-1 0-1 1-0 0-2 2-1 0-1 0-1 2-1 0-1 0-2 2-1 0-1 0-1 0-2 2-1 0-1 0-2 2-1 0-1 0-2 2-1 0-1 0-2 2-1 0-1 0-2 2-1 0-2 2-1 0-1 0-2 2-1 0-1 0-2 2-1 0-1 0-2 2-1 0-1 0-2 2-1 0-1 0-2 2-1 0-1 0-2 2-1 0-1 0-2 2-1 0-1 0-2 2-1 0-1 0-1 0-2 2-1 0-1 0-1 0-2 2-1 0-1 0-1 0-2 2-1 0-1 0-1 0-2 2-1 0-1 0-1 0-2 2-1 0-1 0-1 0-2 2-1 0-1 0-1 0-2 2-2 0-1 0-2 2-2 0-1 0-1 0-2 2-2 0-1 0-1 0-2 2-2 0-1 0-2 2-2 0-1 0-2 2-2 0-1 0-2 2-2 0-2 0-2 2-2 0-2 0-2 2-2 0-2 0

MCDEVITT YEAR-BY-YEAR »

Postseason	Finish	Pct.	Conference	Pct.	Overall	Season
	2nd (South)	.625	10-6	.531	17-15	2013-14
	6th	.556	10-8	.484	15-16	2014-15
Tournament Champs, NCAA	T-2nd	.667	12-6	.647	22-12	2015-16
Regular Season Co-Champs, CIT	T-1st	.833	15-3	.697	23-10	2016-17
Regular Season Champs, NIT	1st	.722	13-5	.618	21-13	2017-18
	T-11th	.444	8-10	.344	11-21	2018-19
	14th	.222	4-14	.258	8-23	2019-20
	6th (East)	.188	3-13	.217	5-18	2020-21
East Division Champs, CBI	1st (East)	.722	13-5	.703	26-11	2021-22
• *		.557	88-70	.516	148-139	Total

2021-22 » OVERALL STATS



2021-22 Middle Tenn. Men's Basketball **Combined Team Statistics** All games



W

W

Lot2

76-46

85-69

90-96

0

633

624

Game Records					Score by Periods				
Record	Overall	Home	Away	Neutral	Team	1st	2nd	ОТ	тот
ALL GAMES	26-11	15-0	6-9	5-2	Middle Tenn.	1281	1420	70	2771
CONFERENCE	13-5	9-0	4-5	0-0	Midule Territ.	-			
NON-CONFERENCE	13-6	6-0	2-4	5-2	Opponents	1172	1241	73	2486

					Tota		3-Poir	nt	F-Thre	w		Reb	ounds									
No.	Player	GP-GS	MIN	AVG	FG-FGA	FG%	3FG-3FGA	3FG%	FT-FTA	FT%	OFF	DEF	тот	AVG	PF	DQ	Α	то	BLK	STL	PTS	AVG
11	JEFFERSON, Josh	29-29	813:54	28.1	136-306	.444	71-192	.370	81-93	.871	24	70	94	3.2	41	0	57	37	7	34	424	14.6
3	SIMS, Donovan	37-37	1036:52	28.0	147-369	.398	55-165	.333	82-93	.882	26	142	168	4.5	47	0	100	69	2	43	431	11.6
5	LAWRENCE, Eli	37-37	988:59	26.7	140-342	.409	59-178	.331	62-81	.765	36	124	160	4.3	94	3	35	44	15	47	401	10.8
2	DISHMAN, DeAndre	37-37	1015:47	27.5	137-260	.527	0-1	.000	90-140	.643	61	120	181	4.9	74	1	80	83	21	39	364	9.8
24	WESTON, Camryn	37-0	762:56	20.6	103-200	.515	20-61	.328	101-125	.808	34	103	137	3.7	99	2	101	87	4	45	327	8.8
12	LENARD, Teafale	37-7	741:47	20.0	102-182	.560	23-68	.338	27-45	.600	36	87	123	3.3	85	2	19	44	58	34	254	6.9
0	TURNER, Isaiah	7-0	80:23	11.5	19-39	.487	6-23	.261	3-6	.500	6	8	14	2.0	15	1	3	8	3	3	47	6.7
1	MILLIN, Tyler	34-23	711:26	20.9	62-141	.440	27-75	.360	22-33	.667	27	81	108	3.2	75	3	20	33	12	11	173	5.1
4	BUFFORD, Justin	37-15	695:02	18.8	47-114	.412	14-45	.311	35-52	.673	34	61	95	2.6	78	2	12	17	22	21	143	3.9
10	KING, Elias	26-0	210:25	8.1	29-69	.420	13-45	.289	11-14	.786	7	20	27	1.0	13	0	5	6	3	9	82	3.2
15	FUSSELL, Christian	37-0	463:57	12.5	36-108	.333	11-54	.204	28-34	.824	31	62	93	2.5	59	0	24	22	10	9	111	3.0
13	WHITE, Jaellan	6-0	29:49	5.0	5-11	.455	3-7	.429	1-2	.500	1	1	2	0.3	0	0	4	2	1	0	14	2.3
Теа	am										58	46	104					25				
To	tal	37	7551		963-2141	.450	302-914	.330	543-718	.756	381	925	1306	35.3	680	14	460	477	158	295	2771	74.9
Op	ponents	37	7550		851-2059	.413	236-764	.309	548-734	.747	379	876	1255	33.9	644	16	377	544	118	235	2486	67.2

Team Statistics

Team Results

				-			
	MTSU	OPP	Date	Opponent		Score	Att.
Scoring	2771	2486	11/09/2021	Brescia	W	98-59	2104
Points per game	74.9	67.2	11/12/2021	Bethune-Cookman	W	71-51	2317
Scoring margin	+7.7	-	11/16/2021	Winthrop	W	76-65	3212
Field goals-att	963-2141	851-2059	11/19/2021	at SFA	L	74-87	1901
Field goal pct	.450	.413	11/23/2021	vs Rider	w	60-54	111
3 point fg-att	302-914	236-764	11/24/2021	vs Mercer	W	82-58	103
3-point FG pct	.330	.309	11/27/2021	Bryan	W	96-48	2478
3-pt FG made per game	8.2	6.4	12/01/2021	UT Martin	W	73-61	2512
Free throws-att	543-718	548-734	12/04/2021	at Murray St.	L	87-93	4114
Free throw pct	.756	.747	12/11/2021	at UT Martin	W	84-75	1218
F-Throws made per game	14.7	14.8	12/15/2021	at Ole Miss	L	52-62	5902
Rebounds	1306	1255	12/19/2021	Coastal Carolina	W	84-80	2606
Rebounds per game	35.3	33.9	12/22/2021	at Chattanooga	L	65-77	2730
Rebounding margin	+1.4	-	01/06/2022	at Rice	L	61-65	500
Assists	460	377	01/08/2022	at North Texas	L	63-70	3280
Assists per game	12.4	10.2	01/13/2022	Fla. Atlantic	W	70-57	2515
Turnovers	477	544	01/15/2022	FIU	w	50-39	3122
Turnovers per game	12.9	14.7	01/22/2022	Southern Miss.	W	74-60	3512
Turnover margin	+1.8	14.7	01/27/2022	at Marshall	W	81-79	3864
Assist/turnover ratio	1.0	0.7	01/29/2022	at Western Ky.	W	93-85	4435
Steals	295	235	02/05/2022	at UAB	L	75-97	4273
Steals per game	8.0	6.4	02/07/2022	UTSA	W	84-75	2802
		-	02/10/2022	Old Dominion	W	63-48	3645
Blocks	158	118	02/13/2022	Charlotte	W	78-63	3685
Blocks per game	4.3	3.2	02/17/2022	at FIU	W	71-65	2783
Winning streak	0	-	02/19/2022	at Fla. Atlantic	W	87-79	1977
Home win streak	15	-	02/21/2022	UTEP	W	77-59	4211
Attendance	49418	45277	02/24/2022	Marshall	W	74-65	4505
Home games-Avg/Game	15-3295	15-3018	02/26/2022	Western Ky.	w	69-52	6192
Neutral site-Avg/Game	-	7-1129	03/02/2022	at Charlotte	L	56-60	3070
			03/05/2022	at Old Dominion	L	64-68	5230
			03/10/2022	vs UTEP	Wot	66-59	5634
			03/11/2022	vs UAB	Lot3	98-102	0
			03/19/2022	vs California Baptist	W	64-58	799

BLUE RAIDER BASKETBALL

03/21/2022

03/22/2022

03/23/2022

at Boston U.

vs UNCW

vs Abilene Christian





2021-22 Middle Tenn. Men's Basketball **Combined Team Statistics** In Conference games

Page 1/1 as of Apr 28, 2022

Gan	ne Records								Score b	v Perio	ds											
Reco	ord		0	Overall	Home		Away	Neutral	Team	•					1st			2nd	C	т		тот
ALL	GAMES			13-5	9-0		4-5	0-0	Middle	onn					619			671		0		1290
CON	IFERENCE			13-5	9-0		4-5	0-0								-						
NON	I-CONFERENCE			0-0	0-0		0-0	0-0	Oppone	nts					579			607		0		1186
Теа	m Box Score																					
	Diaman				Total		3-Poi	nt	F-Thr	ow		Rebo	unds									
NO.	Player	GP-GS	MIN	AVG	FG-FGA	FG%	3FG-3FGA	\3FG%	FT-FTA	FT%	OFF	DEF	тот	AVG	PF	DQ	Α	то	BLK	STL	PTS	AVG
11	JEFFERSON, Josh	16-16	462:13	28.9	85-184	.462	45-111	.405	51-61	.836	13	42	55	3.4	25	0	38	27	4	15	266	16.6
3	SIMS, Donovan	18-18	481:21	26.7	72-169	.426	30-81	.370	30-35	.857	10	73	83	4.6	22	0	44	36	1	20	204	11.3
5	LAWRENCE, Eli	18-18	477:28	26.5	66-161	.410	30-81	.370	25-29	.862	21	54	75	4.2	46	1	13	17	7	25	187	10.4
24	WESTON, Camryn	18-0	362:41	20.1	54-105	.514	11-37	.297	46-56	.821	17	45	62	3.4	44	1	52	45	2	19	165	9.2
2	DISHMAN, DeAndre	18-18	486:07	27.0	62-122	.508	0-1	.000	39-57	.684	30	60	90	5.0	32	0	38	34	15	23	163	9.1
12	LENARD, Teafale	18-1	351:28	19.5	44-85	.518	11-32	.344	12-20	.600	16	44	60	3.3	38	2	8	19	23	15	111	6.2
1	MILLIN, Tyler	18-14	382:18	21.2	33-79	.418	17-44	.386	6-7	.857	14	41	55	3.1	45	1	9	13	4	5	89	4.9
4	BUFFORD, Justin	18-5	312:52	17.4	17-45	.378	4-17	.235	15-20	.750	18	32	50	2.8	38	1	7	11	7	6	53	2.9

Ор	ponents	18	3600		406-977	.416	110-372	.296	264-352	.750	180	415	595	33.1	291	5	167	250	59	107	1186	65.9
Tot	al	18	3601		449-1012	.444	156-443	.352	236-300	.787	180	440	620	34.4	322	6	224	227	69	137	1290	71.7
Tea	m										26	22	48					14				
13	WHITE, Jaellan	2-0	02:50	1.4	0-0	.000	0-0	.000	0-0	.000	0	0	0	0.0	0	0	0	0	0	0	0	0.0
10	KING, Elias	11-0	51:12	4.7	3-10	.300	1-7	.143	2-2	1.000	1	1	2	0.2	5	0	2	1	0	2	9	0.8
15	FUSSELL, Christian	18-0	230:47	12.8	13-52	.250	7-32	.219	10-13	.769	14	26	40	2.2	27	0	13	10	6	7	43	2.4
4	BUFFORD, Justin	18-5	312:52	17.4	17-45	.378	4-17	.235	15-20	.750	18	32	50	2.8	38	1	7	11	7	6	53	2.9
-			002.20		00.00																	

	MTSU	OPP	Date	Opponent		Score	Att
Scoring	1290	1186	01/06/2022	at Rice	L	61-65	500
Points per game	71.7	65.9	01/08/2022	at North Texas	L	63-70	3280
Scoring margin	+5.8	-	01/13/2022	Fla. Atlantic	W	70-57	2515
Field goals-att	449-1012	406-977	01/15/2022	FIU	W	50-39	3122
Field goal pct	.444	.416	01/22/2022	Southern Miss.	W	74-60	3512
3 point fg-att	156-443	110-372	01/27/2022	at Marshall	w	81-79	3864
3-point FG pct	.352	.296	01/29/2022	at Western Ky.	w	93-85	4435
3-pt FG made per game	8.7	6.1	02/05/2022	at UAB	L	75-97	4273
Free throws-att	236-300	264-352	02/07/2022	UTSA	w	84-75	2802
Free throw pct	.787	.750	02/10/2022	Old Dominion	w	63-48	3645
F-Throws made per game	13.1	14.7	02/13/2022	Charlotte	W	78-63	3685
Rebounds	620	595	02/17/2022	at FIU	W	71-65	2783
Rebounds per game	34.4	33.1	02/19/2022	at Fla. Atlantic	W	87-79	1977
Rebounding margin	+1.4	-	02/21/2022	UTEP	W	77-59	4211
Assists	224	167	02/24/2022	Marshall	W	74-65	4505
Assists per game	12.4	9.3	02/26/2022	Western Ky.	W	69-52	6192
Turnovers	227	250	03/02/2022	at Charlotte	L	56-60	3070
Turnovers per game	12.6	13.9	03/05/2022	at Old Dominion	L	64-68	5230
Turnover margin	+1.3	-					
Assist/turnover ratio	1.0	0.7					
Steals	137	107					
Steals per game	7.6	5.9					
Blocks	69	59					
Blocks per game	3.8	3.3					
Winning streak	0	-					
Home win streak	9	-					
Attendance	34189	29412					
Home games-Avg/Game	9-3799	9-3268					
Neutral site-Avg/Game	-	0-0					

BLUE RAIDER BASKETBALL

2021-22 » RESULTS

11/9 Brescia 98-59 W 2104 Jefferson (16) Lenard Jr. (7) Weston (5) 11/12 Bethune-Cookman 71-51 W 2317 Jefferson (11) Lenard Jr. (6) Sims (4) 11/16 Winthrop 76-65 W 3212 Dishma, Sims (16) Lawrence, Millin (6) Jefferson (23) 11/12 vs. Rider 60-54 W 111 Lawrence (15) Dishma (11) Dishman (3) 11/24 vs. Nercer 82-58 W 103 Lawrence (19) Sims (7) Sims (3) 11/24 vs. Nercer 87-93 L 4114 Jefferson (29) Dishma (11) Dishman (7) 12/11 at Warray State 87-93 L 4114 Jefferson (29) Dishma, Sims (5) Dishman (3) 12/14 at Muray State 87-93 L 120 Lawrence (21) Lawrence (3) Jefferson (3) 12/14 at Muray State 87-93 L 2730 Weston (8) Jefferson (3) 12/19	Date	Opponent	Score	W/L	Attend.	Points Leader	Rebounds Leader	Assists Leader
11/16 Winthrop 76-65 W 3212 Dishman, Sims (16) Lawrence, Millin (6) Jefferson (3) 11/19 at Stephen F, Austin 74-87 L 1901 Jefferson (23) Lawrence (7) Weston (6) 11/24 vs. Mercer 82-58 W 103 Lawrence (15) Dishman (11) Dishman (3) 11/24 ws. Mercer 82-58 W 103 Leavrence (13) Dishman (11) Dishman (3) 11/24 ws. Mercer 82-58 W 103 Leavrence (13) Dishman (11) Dishman (3) 12/17 Bryan 96-648 W 2478 Millin (13) Leaard (7) Turner, White (3) 12/11 att Martin 87-93 L 4114 Jefferson (29) Dishman, Sims (5) 12/11 att Martin 84-80 W 2606 Jefferson (12) Weston (8) Dishman (3) 12/12 at Chattanooga 65-77 L 2730 Weston (10) Weston (4) 1/8 at North Texas 63-70<	11/9	Brescia	98-59	W	2104	Jefferson (16)	Lenard Jr. (7)	Weston (5)
11/19 at Stephen F. Austin 74-87 L 1901 Jefferson (23) Lawrence (7) Weston (6) 11/23 vs. Rider 60-54 W 111 Lawrence (15) Dishman (9) Dishman (3) 11/24 vs. Mercer 82-58 W 103 Lawrence (15) Dishman (11) Dishman (3) 11/27 Bryan 96-48 W 2478 Millin (13) Lenard (7) Turner, White (3) 12/1 at UT Martin 73-61 W 2512 Lawrence (19) Sims (7) Sims, Weston (4) 12/1 at UT Martin 73-61 W 2512 Lawrence (19) Sims (7) Sims (5) 12/11 at UT Martin 73-61 W 2502 Lenard (12) Weston (8) Jefferson (3) 12/11 at UT Martin 84-80 W 2606 Jefferson (17) Dishman, Jefferson (3) 12/12 at Chattanooga 65-77 L 2730 Weston (16) Weston (4) 18 at North Texas 6	11/12	Bethune-Cookman	71-51	W	2317	Jefferson (11)	Lenard Jr. (6)	Sims (4)
11/23 vs. Rider 60-54 W 111 Lawrence (15) Dishman (9) Dishman, Sims (3) 11/24 vs. Mercer 82-58 W 103 Lawrence, Sims, Jefferson (13) Dishman (11) Dishman (3) 11/27 Bryan 96-48 W 2478 Millin (13) Lenard (7) Turner, White (3) 12/1 UT Martin 73-61 W 2512 Lawrence (19) Sims (7) Sims, Veston (4) 12/14 at Murray State 87-93 L 4114 Jefferson (29) Dishman, Sims (6) Dishman (7) 12/11 at Miratin 84-75 W 1218 Lawrence (21) Lawrence (4) Dishman (3) 12/12 at Ole Miss 52-62 L 5002 Lenard (12) Weston (5) Weston (3) 12/12 at Chattanooga 65-77 L 2730 Weston (16) Weston (5) Weston (2) 12/2 at At Rice 61-65 L 500 Lawrence, Jefferson (13) Millin (4) Millin (4)	11/16	Winthrop	76-65	W	3212	Dishman, Sims (16)	Lawrence, Millin (6)	Jefferson (3)
11/24 vs. Mercer 82-58 W 103 Lawrence, Sims, Jefferson (13) Dishman (11) Dishman (3) 11/27 Bryan 96-48 W 2478 Millin (13) Lenard (7) Turner, White (3) 12/1 UT Martin 73-61 W 2512 Lawrence (19) Sims (7) Sims, Weston (4) 12/1 at Murray State 87-93 L 4114 Jefferson (29) Dishman, Sims (6) Dishman (7) 12/11 at UT Martin 84-75 W 1218 Lawrence (21) Lawrence, Sims (7) Sims (5) 12/15 at Ole Miss 52-62 L 5902 Lenard (12) Weston (8) Jefferson (3) 12/16 castal Carolina 84-80 W 2606 Jefferson (17) Dishman (3) 11/22 at Chattanooga 65-77 L 2730 Weston (16) Weston (5) Weston (17) 11/8 at North Texas 63-70 L 3280 Jefferson (19) Millin (6) Jefferson, Millin (4) 11/15	11/19	at Stephen F. Austin	74-87	L	1901	Jefferson (23)	Lawrence (7)	Weston (6)
11/27 Bryan 96-48 W 2478 Millin (13) Lenard (7) Turner, White (3) 12/1 UT Martin 73-61 W 2512 Lavrence (19) Sims (7) Sims, Weston (4) 12/4 at Murray State 87-93 L 4114 Jefferson (29) Dishman, Sims (6) Dishman (7) 12/11 at UT Martin 84-75 W 1218 Lawrence (21) Lawrence (3) Jefferson (3) 12/19 Coastal Carolina 84-80 W 2606 Jefferson (17) Dishman, Jefferson, Lawrence (4) Dishman (3) 12/22 at Chattanooga 65-77 L 2730 Weston (16) Weston (5) Weston, Sims, Sims	11/23	vs. Rider	60-54	W	111	Lawrence (15)	Dishman (9)	Dishman, Sims (3)
12/1 UT Martin 73-61 W 2512 Lawrence (19) Sims (7) Sims, Weston (4) 12/4 at Muray State 87-93 L 4114 Jefferson (29) Dishman, Sims (6) Dishman (7) 12/11 at Ul Martin 84-75 W 1218 Lawrence (21) Lawrence, Sims (7) Sims (5) 12/15 at Ole Miss 52-62 L Sopo2 Lenard (12) Weston (8) Jefferson (3) 12/19 Coastal Carolina 84-80 W 2606 Jefferson (17) Dishman, Jefferson, Lawrence (4) Dishman (3) 12/22 at Chattanooga 65-77 L 2730 Weston (16) Weston (8) Weston, Sims,	11/24	vs. Mercer	82-58	W	103 L	awrence, Sims, Jefferson (*	13) Dishman (11)	Dishman (3)
12/4 at Murray State 87-93 L 4114 Jefferson (29) Dishman, Sims (6) Dishman (7) 12/11 at UT Martin 84-75 W 1218 Lawrence (21) Lawrence, Sims (7) Sims (5) 12/15 at Ole Miss 52-62 L 5902 Lenard (12) Weston (8) Jefferson (3) 12/12 cosatal Carolina 84-80 W 2606 Jefferson (17) Dishman, Jefferson, Lawrence (4) Dishman (3) 12/22 at Chattanooga 65-77 L 2730 Weston (16) Weston, Sims, Fussell, Lawrence (2) 1/6 at Rice 61-65 L 500 Lawrence, Jefferson (13) Millin (8) Weston (4) 1/13 Florida Atlantic 70-57 W 2515 Jefferson (19) Millin (6) Jefferson, Millin (4) 1/15 FlU 50-39 W 3122 Sims (16) Lawrence (10) Dishman, Sims 1/22 Southern Miss 74-60 W 3512 Sims (16) Efferson (3) Sims (6)	11/27	Bryan	96-48	W	2478	Millin (13)	Lenard (7)	Turner, White (3)
12/11 at UT Martin 84-75 W 1218 Lawrence (21) Lawrence, Sims (7) Sims (5) 12/15 at Ole Miss 52-62 L 5902 Lenard (12) Weston (8) Jefferson (3) 12/19 Coastal Carolina 84-80 W 2066 Jefferson (17) Dishman, Jefferson, Lawrence (4) Dishman (3) 12/22 at Chattanooga 65-77 L 2730 Weston (16) Weston (5) Weston, Sims, 12/16 at Rice 61-65 L 500 Lawrence, Jefferson (13) Millin (8) Weston (4) 1/8 at North Texas 63-70 L 3280 Jefferson (19) Sims (7) Dishman, Sims 1/13 Florida Atlantic 70-57 W 2515 Jefferson (19) Millin (6) Jefferson, Millin (4) 1/15 FIU 50-39 W 3122 Sims (14) Lawrence (10) Dishman, Sims 1/22 Southern Miss 74-60 W 3512 Sims (16) Lawrence (6) Sims, Weston (12/1	UT Martin	73-61	W	2512	Lawrence (19)	Sims (7)	Sims, Weston (4)
12/15 at 0le Miss 52-62 L 5902 Lenard (12) Weston (8) Jefferson (3) 12/19 Coastal Carolina 84-80 W 2606 Jefferson (17) Dishman, Jefferson, Lawrence (4) Dishman (3) 12/22 at Chattanooga 65-77 L 2730 Weston (16) Weston (5) Weston, Sims, 12/22 at Chattanooga 65-77 L 2730 Weston (16) Weston (5) Weston, Gims, 12/16 at Rice 61-65 L 500 Lawrence, Jefferson (13) Millin (8) Weston (4) 1/8 at North Texas 63-70 L 3280 Jefferson (19) Sims (7) Dishman (3) 1/13 Florida Atlantic 70-57 W 2515 Jefferson (19) Millin (6) Jefferson, Millin (4) 1/15 FlU 50-39 W 3122 Sims (14) Lawrence (10) Dishman, Sims 1/22 Southern Miss 74-60 W 3512 Sims (16) Lawrence (6) Sims, Keston (3) 1/29 at WkU 93-85 W 4435 Je	12/4	at Murray State	87-93	L	4114	Jefferson (29)	Dishman, Sims (6)	Dishman (7)
12/19 Coastal Carolina 84-80 W 2606 Jefferson (17) Dishman, Jefferson, Lawrence (4) Dishman (3) 12/22 at Chattanooga 65-77 L 2730 Weston (16) Weston (5) Weston, Sims, 1/6 at Rice 61-65 L 500 Lawrence, Jefferson (19) Millin (8) Weston (4) 1/8 at North Texas 63-70 L 3280 Jefferson (19) Sims (7) Dishman (3) 1/13 Florida Atlantic 70-57 W 2515 Jefferson (19) Millin (6) Jefferson, Millin (4) 1/15 FlU 50-39 W 3122 Sims (14) Lawrence (10) Dishman, Sims 1/22 Southern Miss 74-60 W 3512 Sims (16) Lawrence (6) Sims, Weston (3) 1/29 at WkU 93-85 W 4435 Jefferson (19) Sims (7) Jefferson, Sims, Lenard (3) 2/7 UTSA 84-75 W 2802 Jefferson (19) Jefferson (4) Z/10 2/10 Old Dominion 63-48 W 3645 Lawr	12/11	at UT Martin	84-75	W	1218	Lawrence (21)	Lawrence, Sims (7)	Sims (5)
12/22 at Chattanooga 65-77 L 2730 Weston (16) Weston (5) Weston, Sims, Fussell, Lawrence (2) 1/6 at Rice 61-65 L 500 Lawrence, Jefferson (13) Millin (8) Weston (4) 1/8 at North Texas 63-70 L 3280 Jefferson (19) Sims (7) Dishman (3) 1/13 Florida Atlantic 70-57 W 2515 Jefferson (19) Millin (6) Jefferson, Millin (4) 1/15 FlU 50-39 W 3122 Sims (14) Lawrence (10) Dishman, Sims 1/22 Southern Miss 74-60 W 3512 Sims (16) Lawrence (6) Sims, Weston (3) 1/27 at Marshall 81-79 W 3864 Weston (19) Sims (7) Jefferson, Weston (3) 1/29 at WKU 93-85 W 4435 Jefferson (19) Jefferson (6) Jefferson (3) 2/7 UTSA 84-75 W 2802 Jefferson (19) Jefferson (6) Jefferson (4) </td <td>12/15</td> <td>at Ole Miss</td> <td>52-62</td> <td>L</td> <td>5902</td> <td>Lenard (12)</td> <td>Weston (8)</td> <td>Jefferson (3)</td>	12/15	at Ole Miss	52-62	L	5902	Lenard (12)	Weston (8)	Jefferson (3)
Fussell, Lawrence (2) 1/6 at Rice 61-65 L 500 Lawrence, Jefferson (13) Millin (8) Weston (4) 1/8 at North Texas 63-70 L 3280 Jefferson (19) Sims (7) Dishman (3) 1/13 Florida Atlantic 70-57 W 2515 Jefferson (19) Millin (6) Jefferson, Millin (4) 1/15 FIU 50-39 W 3122 Sims (14) Lawrence (10) Dishman, Sims Fussell, Weston (2) 1/22 Southern Miss 74-60 W 3512 Sims (16) Lawrence (6) Sims, Weston (3) 1/27 at Marshall 81-79 W 3864 Weston (19) Sims (7) Jefferson, Weston (3) 1/29 at WKU 93-85 W 4435 Jefferson (31) Sims, Bufford (6) Sims, Learard (3) 2/7 UTSA 84-75 W 2802 Jefferson, C19 Jefferson, Sims, Learad (3) 2/10 Old Dominion 63-48 W 3645	12/19	Coastal Carolina	84-80	W	2606	Jefferson (17) Dis	hman, Jefferson, Lawrence	e (4) Dishman (3)
1/6 at Rice 61-65 L 500 Lawrence, Jefferson (13) Millin (8) Weston (4) 1/8 at North Texas 63-70 L 3280 Jefferson (19) Sims (7) Dishman (3) 1/13 Florida Atlantic 70-57 W 2515 Jefferson (19) Millin (6) Jefferson, Millin (4) 1/15 FIU 50-39 W 3122 Sims (14) Lawrence (10) Dishman, Sims 7 at Marshall 81-79 W 3864 Weston (19) Sims, (7) Jefferson, Weston (3) 1/27 at Marshall 81-79 W 3864 Weston (19) Sims, (7) Jefferson, Weston (3) 1/29 at WKU 93-85 W 4435 Jefferson (31) Sims, Buffod (6) Sims (6) 2/5 at UAB 75-97 L 4223 Jefferson (18) Lawrence (7) Jefferson, (4) 2/10 Old Dominion 63-48 W 3645 Lawrence (18) Lawrence (7) Jefferson (4)	12/22	at Chattanooga	65-77	L	2730	Weston (16)	Weston (5)	Weston, Sims,
1/8 at North Texas 63-70 L 3280 Jefferson (19) Sims (7) Dishman (3) 1/13 Florida Atlantic 70-57 W 2515 Jefferson (19) Millin (6) Jefferson, Millin (4) 1/15 FIU 50-39 W 3122 Sims (14) Lawrence (10) Dishman, Sims 1/22 Southern Miss 74-60 W 3512 Sims (16) Lawrence (6) Sims, Weston (3) 1/27 at Marshall 81-79 W 3864 Weston (19) Sims (7) Jefferson, Weston (3) 1/29 at WKU 93-85 W 4435 Jefferson (19) Jefferson (6) Jefferson, Sims (6) 2/5 at UAB 75-97 L 4273 Jefferson (19) Jefferson (6) Jefferson (4) 2/10 Old Dominion 63-48 W 3645 Lawrence (18) Lawrence (7) Jefferson (4) 2/13 Charlotte 78-63 W 3685 Jefferson (26) Sims (6) Weston (10)		5						Fussell, Lawrence (2)
1/13 Florida Atlantic 70-57 W 2515 Jefferson (19) Millin (6) Jefferson, Millin (4) 1/15 FIU 50-39 W 3122 Sims (14) Lawrence (10) Dishman, Sims Fussell, Weston (2) 1/22 Southern Miss 74-60 W 3512 Sims (16) Lawrence (6) Sims, Weston (3) 1/27 at Marshall 81-79 W 3864 Weston (19) Sims (7) Jefferson, Weston (3) 1/29 at WKU 93-85 W 4435 Jefferson (31) Sims, Bufford (6) Sims (6) 2/5 at UAB 75-97 L 4273 Jefferson (19) Jefferson (6) Jefferson (4) 2/10 Old Dominion 63-48 W 3645 Lawrence (18) Lawrence (7) Jefferson (4) 2/11 Old Dominion 63-48 W 3645 Lawrence (18) Lawrence (7) Weston (4) 2/13 Charlotte 78-63 W 3655 Lawrence (18) Lawrence (9) Jefferson, Weston (4) 2/21 UTEP 77-59 <	1/6	at Rice	61-65	L	500	Lawrence, Jefferson (13) Millin (8)	Weston (4)
1/15 FIU 50-39 W 3122 Sims (14) Lawrence (10) Dishman, Sims Fussell, Weston (2) 1/22 Southern Miss 74-60 W 3512 Sims (16) Lawrence (6) Sims, Weston (3) 1/27 at Marshall 81-79 W 3864 Weston (19) Sims (7) Jefferson, Weston (3) 1/29 at WKU 93-85 W 4435 Jefferson (31) Sims, Bufford (6) Sims (6) 2/5 at UAB 75-97 L 4273 Jefferson (19) Jefferson (6) Jefferson (4) 2/10 Old Dominion 63-48 W 3645 Lawrence (18) Lawrence (7) Jefferson (4) 2/11 Old Dominion 63-48 W 3645 Jearrence (18) Lawrence (7) Jefferson (4) 2/13 Charlotte 78-63 W 3685 Jefferson (30) Dishman (10) Sims (6) 2/17 at Florida Atlantic 87-79 W 1977 Jefferson (26) Sims (6) Weston (4) 2/24 Marshall 74-65 W	1/8	at North Texas	63-70	L	3280	Jefferson (19)	Sims (7)	Dishman (3)
Fussell, Weston (2) 1/22 Southern Miss 74-60 W 3512 Sims (16) Lawrence (6) Sims, Weston (3) 1/27 at Marshall 81-79 W 3864 Weston (19) Sims (7) Jefferson, Weston (3) 1/29 at WKU 93-85 W 4435 Jefferson (31) Sims, Bufford (6) Sims (6) 2/5 at UAB 75-97 L 4273 Jefferson (19) Jefferson (6) Jefferson (4) 2/10 Old Dominion 63-48 W 3645 Lawrence (18) Lawrence (7) Jefferson (4) 2/13 Charlotte 78-63 W 3685 Jefferson (10) Sims (6) 2/17 at Florida Atlantic 87-79 W 1977 Jefferson (2) Sims (6) Weston (4) 2/21 UTEP 77-59 W 4211 Sims (17) Weston (7) Weston (4) 2/24 Marshall 74-65 W 4505 Lawrence (18) Lawrence (9) Jefferson, Weston (4)	1/13	Florida Atlantic	70-57	W	2515	Jefferson (19)	Millin (6)	Jefferson, Millin (4)
Fussell, Weston (2) 1/22 Southern Miss 74-60 W 3512 Sims (16) Lawrence (6) Sims, Weston (3) 1/27 at Marshall 81-79 W 3864 Weston (19) Sims (7) Jefferson, Weston (3) 1/29 at WKU 93-85 W 4435 Jefferson (31) Sims, Bufford (6) Sims (6) 2/5 at UAB 75-97 L 4273 Jefferson (19) Jefferson (6) Jefferson (4) 2/10 Old Dominion 63-48 W 3645 Lawrence (18) Lawrence (7) Jefferson (4) 2/13 Charlotte 78-63 W 3685 Jefferson (10) Dishman (7) Sims (6) 2/17 at Florida Atlantic 87-79 W 1977 Jefferson (26) Sims (6) Weston (4) 2/21 UTEP 77-59 W 4211 Sims (17) Weston (7) Weston (4) 2/24 Marshall 74-65 W 4505 Lawrence (18) Lawrence (9) Jefferson,	1/15	FIU	50-39	W	3122	Sims (14)	Lawrence (10)	Dishman, Sims
1/27 at Marshall 81-79 W 3864 Weston (19) Sims (7) Jefferson, Weston (3) 1/29 at WKU 93-85 W 4435 Jefferson (31) Sims, Bufford (6) Sims (6) 2/5 at UAB 75-97 L 4273 Jefferson (19) Jefferson (6) Jefferson, Sims , Lenard (3) 2/7 UTSA 84-75 W 2802 Jefferson, Dishman (18) Jefferson (6) Jefferson (4) 2/10 Old Dominion 63-48 W 3645 Lawrence (18) Lawrence (7) Jefferson (4) 2/13 Charlotte 78-63 W 3685 Jefferson (30) Dishman (7) Sims (4) 2/17 at FlU 71-65 W 2783 Jefferson (26) Sims (6) Weston (4) 2/21 UTEP 77-59 W 4211 Sims (17) Weston (7) Weston (4) 2/24 Marshall 74-65 W 4505 Lawrence (18) Lawrence (9) Jefferson, Weston (4) 2/26 WKU 69-52 W 6192 Lawrence (15) Weston (10) <td></td> <td></td> <td></td> <td></td> <td></td> <td></td> <td></td> <td>Fussell, Weston (2)</td>								Fussell, Weston (2)
1/29 at WKU 93-85 W 4435 Jefferson (31) Sims, Bufford (6) Sims (6) 2/5 at UAB 75-97 L 4273 Jefferson (19) Jefferson (6) Jefferson, Sims, Lenard (3) 2/7 UTSA 84-75 W 2802 Jefferson, Dishman (18) Jefferson (6) Jefferson (4) 2/10 Old Dominion 63-48 W 3645 Lawrence (18) Lawrence (7) Jefferson (4) 2/13 Charlotte 78-63 W 3685 Jefferson (30) Dishman (7) Sims (6) 2/17 at FlU 71-65 W 2783 Jefferson (26) Sims (6) Weston (4) 2/11 at Florida Atlantic 87-79 W 1977 Jefferson (26) Sims (6) Weston (4) 2/21 UTEP 77-59 W 4205 Lawrence (18) Lawrence (9) Jefferson, Weston (4) 2/24 Marshall 74-65 W 4505 Lawrence (15) Weston (10) Weston (10) 3/2 at Charlotte 56-60 L 3070 Weston (16) Dish	1/22	Southern Miss	74-60	W	3512	Sims (16)	Lawrence (6)	Sims, Weston (3)
2/5 at UAB 75-97 L 4273 Jefferson (19) Jefferson (6) Jefferson, Sims, Lenard (3) 2/7 UTSA 84-75 W 2802 Jefferson, Dishman (18) Jefferson (6) Jefferson (4) 2/10 Old Dominion 63-48 W 3645 Lawrence (18) Lawrence (7) Jefferson (4) 2/13 Charlotte 78-63 W 3685 Jefferson (30) Dishman (7) Sims (4) 2/17 at FlU 71-65 W 2783 Jefferson (26) Sims (6) Weston (4) 2/19 at Florida Atlantic 87-79 W 1977 Jefferson (26) Sims (6) Weston (4) 2/21 UTEP 77-59 W 4211 Sims (17) Weston (7) Weston (4) 2/24 Marshall 74-65 W 4505 Lawrence (18) Lawrence (9) Jefferson, Weston (4) 2/26 WKU 69-52 W 6192 Lawrence (15) Weston (10) Weston (10) 3/2 at Charlotte 56-60 L 3070 Weston (16) Dishman (8)	1/27	at Marshall	81-79	W	3864	Weston (19)	Sims (7)	Jefferson, Weston (3)
2/7 UTSA 84-75 W 2802 Jefferson, Dishman (18) Jefferson (6) Jefferson (4) 2/10 Old Dominion 63-48 W 3645 Lawrence (18) Lawrence (7) Jefferson (4) 2/13 Charlotte 78-63 W 3685 Jefferson (30) Dishman (7) Sims (4) 2/17 at FIU 71-65 W 2783 Jefferson (26) Sims (6) Weston (4) 2/19 at Florida Atlantic 87-79 W 1977 Jefferson (26) Sims (6) Weston (4) 2/21 UTEP 77-59 W 4211 Sims (17) Weston (7) Weston (4) 2/24 Marshall 74-65 W 4505 Lawrence (18) Lawrence (9) Jefferson, Weston (4) 2/26 WKU 69-52 W 6192 Lawrence (15) Weston (10) Weston (10) 3/2 at Charlotte 56-60 L 3070 Weston (16) Dishman (8) Dishman (3) 3/10 vs. UTEP 66-59 (0T) W 5634 Lawrence (19) Sims (8) West	1/29	at WKU	93-85	W	4435	Jefferson (31)	Sims, Bufford (6)	Sims (6)
2/10 Old Dominion 63-48 W 3645 Lawrence (18) Lawrence (7) Jefferson (4) 2/13 Charlotte 78-63 W 3685 Jefferson (30) Dishman (7) Sims (4) 2/17 at FIU 71-65 W 2783 Jefferson (15) Dishman (10) Sims (6) 2/19 at Florida Atlantic 87-79 W 1977 Jefferson (26) Sims (6) Weston (4) 2/21 UTEP 77-59 W 4211 Sims (17) Weston (7) Weston (4) 2/24 Marshall 74-65 W 4505 Lawrence (18) Lawrence (9) Jefferson, Weston (4) 2/26 WKU 69-52 W 6192 Lawrence (15) Weston (10) Weston (10) 3/2 at Charlotte 56-60 L 3070 Weston (16) Dishman (8) Dishman (3) 3/5 at Old Dominion 64-68 L 5230 Sims (18) Sims, Weston (5) Dishman (4) 3/10 vs	2/5	at UAB	75-97	L	4273	Jefferson (19)	Jefferson (6) J	efferson, Sims , Lenard (3)
2/13 Charlotte 78-63 W 3685 Jefferson (30) Dishman (7) Sims (4) 2/17 at FIU 71-65 W 2783 Jefferson (15) Dishman (10) Sims (6) 2/19 at Florida Atlantic 87-79 W 1977 Jefferson (26) Sims (6) Weston (4) 2/21 UTEP 77-59 W 4211 Sims (17) Weston (7) Weston (4) 2/24 Marshall 74-65 W 4505 Lawrence (18) Lawrence (9) Jefferson, Weston (4) 2/26 WKU 69-52 W 6192 Lawrence (15) Weston (10) Weston (10) 3/2 at Charlotte 56-60 L 3070 Weston (16) Dishman (8) Dishman (3) 3/5 at Old Dominion 64-68 L 5230 Sims (18) Sims, Weston (5) Dishman (4) 3/10 vs. UTEP 66-59 (0T) W 5634 Lawrence (19) Sims (8) Weston, DIshman (4) 3/11 vs. UAB 98-102 (30T) L 4832 Dishman (25) Dishman, Sims (6)	2/7	UTSA	84-75	W	2802	Jefferson, Dishman (18)	Jefferson (6)	Jefferson (4)
2/17 at FIU 71-65 W 2783 Jefferson (15) Dishman (10) Sims (6) 2/19 at Florida Atlantic 87-79 W 1977 Jefferson (26) Sims (6) Weston (4) 2/21 UTEP 77-59 W 4211 Sims (17) Weston (7) Weston (4) 2/24 Marshall 74-65 W 4505 Lawrence (18) Lawrence (9) Jefferson, Weston (4) 2/26 WKU 69-52 W 6192 Lawrence (15) Weston (10) Weston (10) 3/2 at Charlotte 56-60 L 3070 Weston (16) Dishman (8) Dishman (3) 3/5 at Old Dominion 64-68 L 5230 Sims (18) Sims, Weston (5) Dishman (4) 3/10 vs. UTEP 66-59 (0T) W 5634 Lawrence (19) Sims (8) Weston (3) 3/11 vs. UAB 98-102 (30T) L 4832 Dishman (25) Dishman (6) Dishman (4) 3/19 vs. California Baptist 64-58 W 578 Dishman (17) Dishman (6)	2/10	Old Dominion	63-48	W	3645	Lawrence (18)	Lawrence (7)	Jefferson (4)
2/19 at Florida Atlantic 87-79 W 1977 Jefferson (26) Sims (6) Weston (4) 2/21 UTEP 77-59 W 4211 Sims (17) Weston (7) Weston (4) 2/24 Marshall 74-65 W 4505 Lawrence (18) Lawrence (9) Jefferson, Weston (4) 2/26 WKU 69-52 W 6192 Lawrence (15) Weston (10) Weston (10) 3/2 at Charlotte 56-60 L 3070 Weston (16) Dishman (8) Dishman (3) 3/5 at Old Dominion 64-68 L 5230 Sims (18) Sims, Weston (5) Dishman (4) 3/10 vs. UTEP 66-59 (0T) W 5634 Lawrence (19) Sims (8) Weston (3) 3/11 vs. UAB 98-102 (30T) L 4832 Dishman (25) Dishman, Sims, Weston (9) Weston, DIshman (4) 3/19 vs. California Baptist 64-58 W 578 Dishman (17) Dishman (6) Dishman (4) 3/21 vs. Boston U 76-46 W N/A Lenard (14)	2/13	Charlotte	78-63	W	3685	Jefferson (30)	Dishman (7)	Sims (4)
2/21 UTEP 77-59 W 4211 Sims (17) Weston (7) Weston (4) 2/24 Marshall 74-65 W 4505 Lawrence (18) Lawrence (9) Jefferson, Weston (4) 2/26 WKU 69-52 W 6192 Lawrence (15) Weston (10) Weston (10) 3/2 at Charlotte 56-60 L 3070 Weston (16) Dishman (8) Dishman (3) 3/5 at Old Dominion 64-68 L 5230 Sims (18) Sims, Weston (5) Dishman (4) 3/10 vs. UTEP 66-59 (0T) W 5634 Lawrence (19) Sims (8) Weston (3) 3/11 vs. UAB 98-102 (30T) L 4832 Dishman (25) Dishman, Sims,Weston (9) Weston, DIshman (4) 3/19 vs. California Baptist 64-58 W 578 Dishman (17) Dishman (6) Dishman (4) 3/21 vs. Boston U 76-46 W N/A Lenard (14) Dishman, Sims, (6) Sims (6) 3/22 vs. Abilene Christian 85-69 W 633 Lawrence, Sims (1	2/17	at FIU	71-65	W	2783	Jefferson (15)	Dishman (10)	Sims (6)
2/24 Marshall 74-65 W 4505 Lawrence (18) Lawrence (9) Jefferson, Weston (4) 2/26 WKU 69-52 W 6192 Lawrence (15) Weston (10) Weston (10) 3/2 at Charlotte 56-60 L 3070 Weston (16) Dishman (8) Dishman (3) 3/5 at Old Dominion 64-68 L 5230 Sims (18) Sims, Weston (5) Dishman (4) 3/10 vs. UTEP 66-59 (0T) W 5634 Lawrence (19) Sims (8) Weston (3) 3/11 vs. UAB 98-102 (30T) L 4832 Dishman (25) Dishman, Sims,Weston (9) Weston, DIshman (4) 3/19 vs. California Baptist 64-58 W 578 Dishman (17) Dishman (6) Dishman (4) 3/21 vs. Boston U 76-46 W N/A Lenard (14) Dishman, Sims, Dishman (4) Weston (9) 3/22 vs. Abilene Christian 85-69 W 633 Lawrence, Sims (17) Lawrence, Sims, Dishman (4) Weston (9)	2/19	at Florida Atlantic	87-79	W	1977	Jefferson (26)	Sims (6)	Weston (4)
2/26 WKU 69-52 W 6192 Lawrence (15) Weston (10) Weston (10) 3/2 at Charlotte 56-60 L 3070 Weston (16) Dishman (8) Dishman (3) 3/5 at Old Dominion 64-68 L 5230 Sims (18) Sims, Weston (5) Dishman (4) 3/10 vs. UTEP 66-59 (0T) W 5634 Lawrence (19) Sims (8) Weston (3) 3/11 vs. UAB 98-102 (30T) L 4832 Dishman (25) Dishman, Sims, Weston (9) Weston, DIshman (4) 3/19 vs. California Baptist 64-58 W 578 Dishman (17) Dishman (6) Dishman (4) 3/21 vs. Boston U 76-46 W N/A Lenard (14) Dishman, Sims (6) Sims (6) 3/22 vs. Abilene Christian 85-69 W 633 Lawrence, Sims (17) Lawrence, Sims, Dishman (4) Weston (9)	2/21	UTEP	77-59	W	4211	Sims (17)	Weston (7)	Weston (4)
3/2 at Charlotte 56-60 L 3070 Weston (16) Dishman (8) Dishman (3) 3/5 at Old Dominion 64-68 L 5230 Sims (18) Sims, Weston (5) Dishman (4) 3/10 vs. UTEP 66-59 (OT) W 5634 Lawrence (19) Sims (8) Weston (3) 3/11 vs. UAB 98-102 (30T) L 4832 Dishman (25) Dishman, Sims, Weston (9) Weston, Dlshman (4) 3/19 vs. California Baptist 64-58 W 578 Dishman (17) Dishman (6) Dishman (4) 3/21 vs. Boston U 76-46 W N/A Lenard (14) Dishman, Sims (6) Sims (6) 3/22 vs. Abilene Christian 85-69 W 633 Lawrence, Sims (17) Lawrence, Sims, Dishman (4) Weston (9)	2/24	Marshall	74-65	W	4505	Lawrence (18)	Lawrence (9)	Jefferson, Weston (4)
3/5 at Old Dominion 64-68 L 5230 Sims (18) Sims, Weston (5) Dishman (4) 3/10 vs. UTEP 66-59 (OT) W 5634 Lawrence (19) Sims (8) Weston (3) 3/11 vs. UAB 98-102 (30T) L 4832 Dishman (25) Dishman, Sims, Weston (9) Weston, DIshman (4) 3/19 vs. California Baptist 64-58 W 578 Dishman (17) Dishman (6) Dishman (4) 3/21 vs. Boston U 76-46 W N/A Lenard (14) Dishman, Sims (6) Sims (6) 3/22 vs. Abilene Christian 85-69 W 633 Lawrence, Sims (17) Lawrence, Sims, Dishman (4) Weston (9)	2/26	WKU	69-52	W	6192	Lawrence (15)	Weston (10)	Weston (10)
3/10 vs. UTEP 66-59 (OT) W 5634 Lawrence (19) Sims (8) Weston (3) 3/11 vs. UAB 98-102 (30T) L 4832 Dishman (25) Dishman, Sims,Weston (9) Weston, Dlshman (4) 3/19 vs. California Baptist 64-58 W 578 Dishman (17) Dishman (6) Dishman (4) 3/21 vs. Boston U 76-46 W N/A Lenard (14) Dishman, Sims (6) Sims (6) 3/22 vs. Abilene Christian 85-69 W 633 Lawrence, Sims (17) Lawrence, Sims, Dishman (4) Weston (9)	3/2	at Charlotte	56-60	L	3070	Weston (16)	Dishman (8)	Dishman (3)
3/10 vs. UTEP 66-59 (OT) W 5634 Lawrence (19) Sims (8) Weston (3) 3/11 vs. UAB 98-102 (30T) L 4832 Dishman (25) Dishman, Sims,Weston (9) Weston, Dlshman (4) 3/19 vs. California Baptist 64-58 W 578 Dishman (17) Dishman (6) Dishman (4) 3/21 vs. Boston U 76-46 W N/A Lenard (14) Dishman, Sims (6) Sims (6) 3/22 vs. Abilene Christian 85-69 W 633 Lawrence, Sims (17) Lawrence, Sims, Dishman (4) Weston (9)	3/5	at Old Dominion	64-68	L	5230	Sims (18)	Sims, Weston (5)	Dishman (4)
3/11 vs. UAB 98-102 (30T) L 4832 Dishman (25) Dishman, Sims, Weston (9) Weston, DIshman (4) 3/19 vs. California Baptist 64-58 W 578 Dishman (17) Dishman (6) Dishman (4) 3/21 vs. Boston U 76-46 W N/A Lenard (14) Dishman, Sims (6) Sims (6) 3/22 vs. Abilene Christian 85-69 W 633 Lawrence, Sims (17) Lawrence, Sims, Dishman (4) Weston (9)			66-59 (OT)					
3/19 vs. California Baptist 64-58 W 578 Dishman (17) Dishman (6) Dishman (4) 3/21 vs. Boston U 76-46 W N/A Lenard (14) Dishman, Sims (6) Sims (6) 3/22 vs. Abilene Christian 85-69 W 633 Lawrence, Sims (17) Lawrence, Sims, Dishman (4) Weston (9)	3/11	vs. UAB	98-102 (30T)	L	4832		Dishman, Sims, Weston (9) Weston, Dlshman (4)
3/22 vs. Abilene Christian 85-69 W 633 Lawrence, Sims (17) Lawrence, Sims, Dishman (4) Weston (9)		vs. California Baptist	64-58	W	578	Dishman (17)	Dishman (6)	Dishman (4)
3/22 vs. Abilene Christian 85-69 W 633 Lawrence, Sims (17) Lawrence, Sims, Dishman (4) Weston (9)	3/21	vs. Boston U	76-46	W	N/A	Lenard (14)	Dishman, Sims (6)	Sims (6)
			90-96 (20T)					

2021-22 » STARTERS

Date	Opponent	Score	W/L	1	2	3	4	5
11/9	Brescia	98-59	W	Sims	Jefferson	Lawrence	Millin	Dishman
11/12	Bethune-Cookman	71-51	W	Sims	Jefferson	Lawrence	Millin	Dishman
11/16	Winthrop	76-65	W	Sims	Jefferson	Lawrence	Millin	Dishman
11/19	at Stephen F. Austin	74-87	L	Sims	Jefferson	Lawrence	Bufford	Dishman
11/23	vs. Rider	60-54	W	Sims	Jefferson	Lawrence	Bufford	Dishman
11/24	vs. Mercer	82-58	W	Sims	Jefferson	Lawrence	Bufford	Dishman
11/27	Bryan	96-48	W	Sims	Jefferson	Lawrence	Bufford	Dishman
12/1	UT Martin	73-61	W	Sims	Jefferson	Lawrence	Bufford	Dishman
12/4	at Murray State	87-93	L	Sims	Jefferson	Lawrence	Bufford	Dishman
12/11	at UT Martin	84-75	W	Sims	Jefferson	Lawrence	Bufford	Dishman
12/15	at Ole Miss	52-62	L	Sims	Jefferson	Lawrence	Bufford	Dishman
12/19	Coastal Carolina	84-80	W	Sims	Jefferson	Lawrence	Bufford	Dishman
12/22	at Chattanooga	65-77	L	Sims	Jefferson	Lawrence	Bufford	Dishman
1/6	at Rice	61-65	L	Sims	Jefferson	Lawrence	Bufford	Dishman
1/8	at North Texas	63-70	L	Sims	Jefferson	Lawrence	Bufford	Dishman
1/13	Florida Atlantic	70-57	W	Sims	Jefferson	Lawrence	Bufford	Dishman
1/15	FIU	50-39	W	Sims	Jefferson	Lawrence	Bufford	Dishman
1/22	Southern Miss	74-60	W	Sims	Jefferson	Lawrence	Millin	Dishman
1/27	at Marshall	81-79	W	Sims	Jefferson	Lawrence	Millin	Dishman
1/29	at WKU	93-85	W	Sims	Jefferson	Lawrence	Millin	Dishman
2/5	at UAB	75-97	L	Sims	Jefferson	Lawrence	Millin	Dishman
2/7	UTSA	84-75	W	Sims	Jefferson	Lawrence	Millin	Dishman
2/10	Old Dominion	63-48	W	Sims	Jefferson	Lawrence	Millin	Dishman
2/13	Charlotte	78-63	W	Sims	Jefferson	Lawrence	Millin	Dishman
2/17	at FIU	71-65	W	Sims	Jefferson	Lawrence	Millin	Dishman
2/19	at Florida Atlantic	87-79	W	Sims	Jefferson	Lawrence	Millin	Dishman
2/21	UTEP	77-59	W	Sims	Jefferson	Lawrence	Millin	Dishman
2/24	Marshall	74-65	W	Sims	Jefferson	Lawrence	Millin	Dishman
2/26	WKU	69-52	W	Sims	Jefferson	Lawrence	Millin	Dishman
3/2	at Charlotte	56-50	L	Sims	Lawrence	Bufford	Millin	Dishman
3/5	at Old Dominion	64-68	L	Sims	Lawrence	Lenard	Millin	Dishman
3/10	vs. UTEP	66-59 (OT)	W	Sims	Lawrence	Lenard	Millin	Dishman
3/11	vs. UAB	98-102 (30T)	L	Sims	Lawrence	Lenard	Millin	Dishman
3/19	vs. California Baptist	64-58	W	Sims	Lawrence	Lenard	Millin	Dishman
3/21	vs. Boston U	76-46	W	Sims	Lawrence	Lenard	Millin	Dishman
3/22	vs. Abilene Christian	85-69	W	Sims	Lawrence	Lenard	Millin	Dishman
3/23	vs. UNC Wilmington	90-96 (20T)	L	Sims	Lawrence	Lenard	Millin	Dishman

RECORD BY STARTING LINEUP

	1	2	3	4	5	Record
1.	Sims	Jefferson	Lawrence	Millin	Dishman	14-1
2.	Sims	Jefferson	Lawrence	Bufford	Dishman	8-6
3.	Sims	Lawrence	Lenard	Millin	Dishman	4-3
4.	Sims	Lawrence	Bufford	Millin	Dishman	0-1

2021-22 » POINTS-REBOUNDS-ASSISTS

11/10 Brescia 13-20 9-2-1 8-4-1 5-2.3 6-20 12-1 1-10-1 DMP 6-1-5 DMP 11/12 Bethune-Cookman 10-20 1-42 10-23 61-4 12-2 7-1 8-60 0-10 5-23 3-1-1 DMP 3-30 DMP 4-10 DMP 11/16 Winthrop 2-1-0 8-0 0-10 12-0 8-0 0-10 23-0 0-00 23-1 DMP 12-26 DMP 11/12 vs. Rider 0-00 DMP 1-34 4-12 0-1-1 12-10 12-2 24-2 4-20 DMP 12-2 DMP 11/24 vs. Mercer DMP DMP 1-11-1 11-1 11-1 11-1 11-1 11-1 11-1 11-1 11-1 11-1 11-1 DMP 2-30 DMP 13-3 1 <dmp< td=""> 12-2 DMP 13-11 DMP 12-2 DMP 12-1 DMP 12-1 DMP 12-1 DMP 12-1 DMP 12-1 DMP 12-1 DMP 12-1</dmp<>	Date	Opponent	0	1	2	3	4	5	10	11	12	13	15	23	24	55
11/16 Winthrop 2:1-0 8:6-0 16:4-0 16:2-2 7:3-1 8:6-0 0:1-0 5:2-3 3:1-1 DNP 3:3-0 DNP 8:3-2 DNP 11/19 at Stephen F. Austin 6-0-0 DNP 1:3-4 4:1-2 0:1-1 18:7-0 0:1-0 2:4-0 8:0 0:0-0 2:3-1 DNP 12:4-5 DNP 11/24 vs. Ricer DNP 0:NP 1:3-1:2 11:2-0 13:6-2 4:3-0 0:1-1 8:1-0 DNP 2:1-1 DNP 1:1-1 DNP 1:1-2 9:1-3 1:1-0 DNP 1:1-1 DNP 1:1-2 9:1-3 1:1-0 DNP 1:1-1 DNP 1:1-1 <t< td=""><td>11/9</td><td>Brescia</td><td>13-3-0</td><td>9-2-1</td><td>8-0-1</td><td>5-2-3</td><td>6-2-0</td><td>12-3-1</td><td>5-3-0</td><td>16-2-1</td><td>6-7-0</td><td>3-1-1</td><td>10-5-1</td><td>DNP</td><td>6-1-5</td><td>DNP</td></t<>	11/9	Brescia	13-3-0	9-2-1	8-0-1	5-2-3	6-2-0	12-3-1	5-3-0	16-2-1	6-7-0	3-1-1	10-5-1	DNP	6-1-5	DNP
11/19 at Stephen F, Austin 6-00 DNP 1-34 4-12 0-11 18-70 0-10 23-40 8-30 0-00 2-31 DNP 12-26 DNP 11/23 vs. Mider 0-00 DNP 6-93 11/-3 0-50 15-61 3-30 2-1-1 B-10 DNP 2-31 DNP 10-22 DNP 11/24 vs. Mercer DNP DNP 12-11 13-12 12-20 13-82 4-70 DNP 2-31 DNP 10-22 DNP 11/27 Myran D16-3 13-22 0-11 8-27 DNP 5-30 G-31 72-1 P2-0 DNP 4-20 DNP 5-54 DNP 12/1 at Martin DNP 0-30 G-62 5-52 4-30 1-21 DNP 8-43 10-31 7-70 DNP 2-20 DNP 9-52 DNP 12/11 attal Carolina DNP 1-34 1-32 1-2-1 D-10 1-3-1 7-70 DNP 2-20 DNP 12-10 DNP 12-10 <t< td=""><td>11/12</td><td>Bethune-Cookman</td><td>10-2-0</td><td>1-4-2</td><td>10-2-3</td><td>6-1-4</td><td>2-1-0</td><td>8-4-1</td><td>9-2-1</td><td>11-4-1</td><td>8-6-1</td><td>2-0-0</td><td>0-0-0</td><td>DNP</td><td>4-1-0</td><td>DNP</td></t<>	11/12	Bethune-Cookman	10-2-0	1-4-2	10-2-3	6-1-4	2-1-0	8-4-1	9-2-1	11-4-1	8-6-1	2-0-0	0-0-0	DNP	4-1-0	DNP
11/23 vs. Rider 0-00 DNP 6-93 11-74 0-50 15-61 3-30 2-1-1 8-10 DNP 2-3-1 DNP 13-5-1 DNP 11/24 vs. Mercer DNP DNP 11-13 13-1-2 13-62 4-30 13-24 4-70 DNP 4-50 DNP 10-22 DNP 11/27 Bryan 10-63 13-22 0-11 8-24 4-30 13-32 9-21 11-70 DNP 4-40 DNP 4-41 DNP 3-41 DNP 3-41 DNP 4-31 DNP 5-51 8-21 DNP 4-30 3-31 DNP 4-31 DNP 3-31 DNP 3-31 DNP 5-31 DNP 3-31 DNP 2-32 DNP 12-10 DN1 14-10 14-10 14-10 14-10 14-10 14-10 14-10 14-10 14-10 14-10 14-10 14-10 14-10 14-10 1	11/16	Winthrop	2-1-0	8-6-0	16-4-0	16-2-2	7-3-1	8-6-0	0-1-0	5-2-3	3-1-1	DNP	3-3-0	DNP	8-3-2	DNP
11/24 vs. Mercer DNP 12-11 13-1-2 11-20 13-62 4-30 13-3-2 4-70 DNP 2-50 DNP 10-22 DNP 11/27 Bryan 10-63 13-22 0-11 8-21 5-30 6-31 7-21 9-21 11-72 9-13 11-60 DNP 7-41 DNP 12/1 UT Martin DNP 15-30 6-67 5-62 DNP 5-51 DNP 0-20 DNP 5-51 DNP 0-20 DNP 3-31 DNP 12/15 at Ole Miss DNP 9-50 15-62 15-75 3-01 12-11 0-00 7-11 7-31 DNP 2-20 DNP 9-321 DNP 12/15 at Ole Miss DNP 1-34 10-12 1-10 DNP 8-43 1-32 1-2-1 DNP 8-43 DNP 2-30 1-2 1-0 DNP 1-3-3 DNP 1-3-3 DNP 1-3-3 DNP 2-20 DNP 5-52 DNP 12/24 dathatanooga DNP 2-20	11/19	at Stephen F. Austin	6-0-0	DNP	1-3-4	4-1-2	0-1-1	18-7-0	0-1-0	23-4-0	8-3-0	0-0-0	2-3-1	DNP	12-2-6	DNP
11/27 Bryan 10-63 13-22 0-1-1 8-21 5-30 6-31 7-2-1 9-21 11-72 9-1-3 11-60 DNP 7-4-1 DNP 12/1 uT Martin DNP 11-3-0 6-30 15-7-4 0-10 19-52 DNP 5-1 DNP 0-00 DNP 5-54 DNP 12/1 at Murray State 6-20 6-30 4-67 19-66 0-00 12-14 DNP 31-43 3-2-1 DNP 0-00 DNP 5-31 DNP 12/11 at Martin DNP 0-30 6-62 5-62 4-30 1-21 DNP 8-43 12-31 DNP 2-32 DNP 9-82 DNP 12/12 at Chattanooga DNP 4-21 9-21 3-22 0-10 13-13 7-70 0-04 4-20 DNP 1-6-2 DNP 1/6-3 1/6-3 1/6-3 1/6-3 1/6-3 1/6-3 1/6-3 1/6-3 1/6-3 1/6-3 1/6-3 1/6-3 1/6-3 1/6-3 1/6-3 1/6-4 1/6-3 1/6-3 </td <td>11/23</td> <td>vs. Rider</td> <td>0-0-0</td> <td>DNP</td> <td>6-9-3</td> <td>11-7-3</td> <td>0-5-0</td> <td>15-6-1</td> <td>3-3-0</td> <td>2-1-1</td> <td>8-1-0</td> <td>DNP</td> <td>2-3-1</td> <td>DNP</td> <td>13-5-1</td> <td>DNP</td>	11/23	vs. Rider	0-0-0	DNP	6-9-3	11-7-3	0-5-0	15-6-1	3-3-0	2-1-1	8-1-0	DNP	2-3-1	DNP	13-5-1	DNP
12/1 UT Martin DNP 11-3-0 6-3-0 15-7-4 0-10 19-52 DNP 5-5-1 8-2-1 DNP 4-20 DNP 5-5.4 DNP 12/4 at Murray State 6-2-0 6-3-0 4-67 19-66 0-0-0 13-41 DNP 31-43 3-2-1 DNP 0-00 DNP 5-3-1 DNP 12/11 at UT Martin DNP 9-5-0 15-62 15-75 3-01 21-71 2-00 7-11 DNP 2-20 DNP 8-22 DNP 12-10 DNP 2-32 DNP 12-10 DNP 14-3 13-31 6-10 DNP 2-20 DNP 16-32 DNP 12-21 0-10 13-11 6-10 DNP 3-22 DNP 16-32 DNP 3-32 DNP 13-32 10-0 13-11 6-10 DNP 3-32 DNP 13-32 DNP 13-32 DNP 13-32 DNP 13-32 DNP 13-32 DNP <	11/24	vs. Mercer	DNP	DNP	12-11-3	13-1-2	11-2-0	13-6-2	4-3-0	13-3-2	4-7-0	DNP	2-5-0	DNP	10-2-2	DNP
12/4 at Murray State 6-2-0 6-3-0 4-6-7 19-66 0-0-0 13-4-1 DNP 31-4-3 3-2-1 DNP 0-0-0 DNP 5-3-1 DNP 12/11 at UT Martin DNP 9-50 15-52 3-0-1 21-7-1 2-0-0 7-11 7-3-1 DNP 2-2-0 DNP 3-3-1 DNP 12/15 at Ole Miss DNP 0-3-0 6-62 5-62 2-3-0 1-1 N-4 12-1 DNP 3-10 DNP 7-5-1 DNP 9-8-2 DNP 16-52 DNP 16-52 <td< td=""><td>11/27</td><td>Bryan</td><td>10-6-3</td><td>13-2-2</td><td>0-1-1</td><td>8-2-1</td><td>5-3-0</td><td>6-3-1</td><td>7-2-1</td><td>9-2-1</td><td>11-7-2</td><td>9-1-3</td><td>11-6-0</td><td>DNP</td><td>7-4-1</td><td>DNP</td></td<>	11/27	Bryan	10-6-3	13-2-2	0-1-1	8-2-1	5-3-0	6-3-1	7-2-1	9-2-1	11-7-2	9-1-3	11-6-0	DNP	7-4-1	DNP
12/11 at UT Martin DNP 9.50 15-62 15-75 3-0-1 21-71 2-00 7-11 7-3-1 DNP 2-20 DNP 3-3-1 DNP 12/15 at Ole Miss DNP 0-30 6-62 5-62 4-30 1-21 DNP 8-43 12-31 DNP 7-5-1 DNP 9-82 DNP 12/19 Coastal Carolina DNP 1-3-1 8-43 11-3-2 12-2-1 D-10 13-31 61-0 DNP 7-5-1 DNP 6-52 DNP 12/22 at Natratnacoga DNP 5-21 3-22 3-20 2-1-2 0-10 13-13 7-70 0-00 4-20 DNP 6-52 DNP 1/6 at North Texas DNP 9-52 16-51 1-2-0 DNP 12-40 0-0 13-13 7-70 0-00 3-30 DNP 13-20 DNP 13-31 0-01 12-40 12-0 DNP 3-31 DNP 12-10 DNP 12-12 DNP 12-12 DNP 12-12 DNP 12-12 DNP <td>12/1</td> <td>UT Martin</td> <td>DNP</td> <td>11-3-0</td> <td>6-3-0</td> <td>15-7-4</td> <td>0-1-0</td> <td>19-5-2</td> <td>DNP</td> <td>5-5-1</td> <td>8-2-1</td> <td>DNP</td> <td>4-2-0</td> <td>DNP</td> <td>5-5-4</td> <td>DNP</td>	12/1	UT Martin	DNP	11-3-0	6-3-0	15-7-4	0-1-0	19-5-2	DNP	5-5-1	8-2-1	DNP	4-2-0	DNP	5-5-4	DNP
12/15 at Ole Miss DNP 0-3-0 6-6-2 5-6-2 4-3-0 1-2-1 DNP 8-4-3 12-3-1 DNP 7-5-1 DNP 9-8-2 DNP 12/19 Coastal Carolina DNP 1-3-1 8-4-3 11-3-2 12-3-1 10-4-2 6-1-0 17-4-2 5-3-1 DNP 2-3-2 DNP 12-1-0 DNP 12/22 at Chattancooga DNP 5-8-0 12-6-2 2-2-0 2-1-2 0-10 13-3-1 6-10 DNP 9-2-2 DNP 16-5-2 DNP 1/6 at North Texas DNP 5-80 12-7-1 4-20 2-00 DNP 1-2-1 DNP 1-3-3 7-70 0-00 4-20 DNP 3-3-2 DNP 1/13 Florida Atlantic DNP 2-20 2-52 14-52 0-51 7-10-0 DNP 1-4-2 DNP 3-1-0 DNP 1-1-3 DNP 1-	12/4	at Murray State	6-2-0	6-3-0	4-6-7	19-6-6	0-0-0	13-4-1	DNP	31-4-3	3-2-1	DNP	0-0-0	DNP	5-3-1	DNP
12/19 Coastal Carolina DNP 1-3-1 8-4-3 11-3-2 12-3-1 10-4-2 6-1-0 17-4-2 5-3-1 DNP 2-3-2 DNP 12-1-0 DNP 12/22 at Chattanooga DNP 4-21 9-2-1 3-2-2 3-2-0 2-1-2 0-1-0 13-31 6-1-0 DNP 9-2-2 DNP 16-5-2 DNP 1/6 at North Texas DNP 5-8-0 12-62 2-51 0-2-1 13-41 0-00 13-13 7-70 0-00 42-0 DNP 5-3-2 DNP 1/13 Florida Atlantic DNP 9-64 5-53 5-31 0-00 9-10 0-00 19-14 7-21 0-00 3-30 DNP 13-53 DNP 1/25 Guthern Miss DNP 2-30 9-52 16-43 6-40 4-61 0-00 12-40 12-40 DNP 1-1-3 DNP </td <td>12/11</td> <td>at UT Martin</td> <td>DNP</td> <td>9-5-0</td> <td>15-6-2</td> <td>15-7-5</td> <td>3-0-1</td> <td>21-7-1</td> <td>2-0-0</td> <td>7-1-1</td> <td>7-3-1</td> <td>DNP</td> <td>2-2-0</td> <td>DNP</td> <td>3-3-1</td> <td>DNP</td>	12/11	at UT Martin	DNP	9-5-0	15-6-2	15-7-5	3-0-1	21-7-1	2-0-0	7-1-1	7-3-1	DNP	2-2-0	DNP	3-3-1	DNP
12/22 at Rattanooga DNP 4-2-1 9-2-1 3-2-2 3-2-0 2-1-2 0-10 13-3-1 6-1-0 DNP 9-2-2 DNP 16-5-2 DNP 1/6 at Rice DNP 5-8-0 12-6-2 2-5-1 0-2-1 13-4-1 0-00 13-13 7-70 0-00 4-20 DNP 5-4-4 DNP 1/8 at North Texas DNP 2-6-3 12-7-1 4-20 2-00 DNP 19-24 7-21 0-00 3-30 DNP 13-52 DNP 1/13 Florida Atlantic DNP 2-20 2-52 14-52 0-51 7-10-0 DNP 14-2 DNP 14-2 DNP 3-40 DNP 14-3 DNP 14-3 DNP 14-3 DNP 14-3 DNP 14-3 DNP 14-30 DNP 12-40 12-40 12-40 12-40 DNP 14-10 DNP 12-40 12-40 12-40 12-40 12-40 DNP 14-13 DNP 14-10 DNP 12-40 12-40 12-40 12-40 12-40 </td <td>12/15</td> <td>at Ole Miss</td> <td>DNP</td> <td>0-3-0</td> <td>6-6-2</td> <td>5-6-2</td> <td>4-3-0</td> <td>1-2-1</td> <td>DNP</td> <td>8-4-3</td> <td>12-3-1</td> <td>DNP</td> <td>7-5-1</td> <td>DNP</td> <td>9-8-2</td> <td>DNP</td>	12/15	at Ole Miss	DNP	0-3-0	6-6-2	5-6-2	4-3-0	1-2-1	DNP	8-4-3	12-3-1	DNP	7-5-1	DNP	9-8-2	DNP
1/6 at Rice DNP 5-8-0 12-62 2-5-1 0-2-1 13-41 0-00 13-13 7-7-0 0-0-0 4-2-0 DNP 5-4-4 DNP 1/8 at North Texas DNP 2-30 9-6-3 12-7-1 4-20 2-00 DNP 19-20 8-40 DNP 3-12 DNP 3-32 DNP 1/13 Florida Atlantic DNP 9-64 5-53 5-31 0-00 9-31 0-00 19-14 7-21 0-00 3-30 DNP 13-53 DNP 1/15 FlU DNP 2-20 2-52 16+3 64-0 46-1 0-00 12-40 12-30 DNP 1-12 DNP 10-13 DNP 1/27 at Marshall DNP 2-10 16-52 17-71 530 10-21 DNP 1-32-0 DNP 3-40 DNP 5-25 DNP 1/28 at WKU DNP 0-30 13-33 3-31 14-30 0-00 18-64 44-0 DNP 3-10 DNP 5-25 DNP <tr< td=""><td>12/19</td><td>Coastal Carolina</td><td>DNP</td><td>1-3-1</td><td>8-4-3</td><td>11-3-2</td><td>12-3-1</td><td>10-4-2</td><td>6-1-0</td><td>17-4-2</td><td>5-3-1</td><td>DNP</td><td>2-3-2</td><td>DNP</td><td>12-1-0</td><td>DNP</td></tr<>	12/19	Coastal Carolina	DNP	1-3-1	8-4-3	11-3-2	12-3-1	10-4-2	6-1-0	17-4-2	5-3-1	DNP	2-3-2	DNP	12-1-0	DNP
1/8 at North Texas DNP 2-3-0 9-6-3 12-7-1 4-2-0 2-0-0 DNP 19-2-0 8-40 DNP 3-1-2 DNP 3-3-2 DNP 1/13 Florida Atlantic DNP 9-6-4 5-5-3 5-3-1 0-0-0 9-3-1 0-0-0 19-14 7-2-1 0-0-0 3-3-0 DNP 13-5-3 DNP 1/15 FIU DNP 2-2-0 2-5-2 14-5-2 0-51 7-10-0 DNP 12-40 3-40 DNP 1-42 DNP 9-5-2 DNP 1/27 at Marshall DNP 2-1-0 16-5-2 17-7-1 5-3-0 10-2-1 DNP 3-3-3 5-1-1 DNP 0-2-1 DNP 5-2-5 DNP 1/29 at WKU DNP 8-3-0 10-24 22-66 4-6-1 7-2-1 DNP 3-3-3 DNP 3-3-3 DNP 3-3-1 8-20 DNP 3-4-0 DNP 5-4-0 DNP 5-4-1 DNP 5-2-1 DNP 5-2-1 DNP 5-1-1 DNP 5-1-1 DNP 5-1	12/22	at Chattanooga	DNP	4-2-1	9-2-1	3-2-2	3-2-0	2-1-2	0-1-0	13-3-1	6-1-0	DNP	9-2-2	DNP	16-5-2	DNP
1/13 Florida Atlantic DNP 9-6-4 5-5-3 5-3-1 0-0-0 9-3-1 0-0-0 19-1-4 7-2-1 0-0-0 3-3-0 DNP 13-5-3 DNP 1/15 FIU DNP 2-2-0 2-5-2 14-5-2 0-5-1 7-10-0 DNP 12-40 3-40 DNP 1-42 DNP 9-5-2 DNP 1/22 Southern Miss DNP 2-3-0 9-5-2 16-4-3 6-40 4-6-1 0-00 12-40 12-3-0 DNP 1-1-1 DNP 10-1-3 DNP 1/22 saturen Miss DNP 2-10 16-5-2 17-7-1 5-30 10-2-1 DNP 7-23 5-11 DNP 0-2-1 DNP 0-10 DNP 0-2-2 DNP 0-10 DNP 0-10 DNP	1/6	at Rice	DNP	5-8-0	12-6-2	2-5-1	0-2-1	13-4-1	0-0-0	13-1-3	7-7-0	0-0-0	4-2-0	DNP	5-4-4	DNP
1/15FIUDNP2-2-02-5-214-5-20-5-17-10-0DNP12-4-03-4-0DNP1-4-2DNP9-5-2DNP1/22Southern MissDNP2-3-09-5-216-4-36-4-04-6-10-0-012-4012-30DNP3-1-0DNP10-1-3DNP1/27at MarshallDNP2-1-016-5-217-7-15-3010-2-1DNP7-2-35-1-1DNP0-2-1DNP19-1-3DNP1/29at WKUDNP0-3-010-2-422-664-6-17-2-1DNP31-3-18-2-0DNP6-4-2DNP5-2-5DNP2/5at UABDNP8-4-110-3-013-3-33-3-114-300-0-018-644-40DNP3-1-1DNP5-2-2DNP2/7UTSADNP5-2-018-5114-422-4011-400-0-018-644-40DNP3-1-1DNP9-2-2DNP2/10Old DominionDNP2-2-03-6-112-6-33-2-018-7-00-0-011-345-3-0DNP2-5-1DNP7-3-0DNP2/13CharlotteDNP11-6-010-7-25-2-42-2-03-4-30-0-030-5-16-5-1DNP6-1-0DNP8-3-0DNP2/14at Florida AtlanticDNP8-2-014-3-28-6-30-0-014-1-15-1-126-324-0-0DNP6-1-0DNP8-1	1/8	at North Texas	DNP	2-3-0	9-6-3	12-7-1	4-2-0	2-0-0	DNP	19-2-0	8-4-0	DNP	3-1-2	DNP	3-3-2	DNP
1/22 Southern Miss DNP 2-3-0 9-5-2 16-4-3 6-4-0 4-6-1 0-0-0 12-4-0 12-3-0 DNP 3-1-0 DNP 10-1-3 DNP 1/27 at Marshall DNP 2-1-0 16-5-2 17-7-1 5-3-0 10-2-1 DNP 7-2-3 5-1-1 DNP 0-2-1 DNP 5-2-5 DNP 1/29 at WKU DNP 0-3-0 10-24 22-66 4-61 7-2-1 DNP 31-3-1 8-20 DNP 6-4-2 DNP 5-2-5 DNP 2/5 at UAB DNP 8-4-1 10-30 13-3-3 3-3-1 14-30 0-0-0 18-64 4-40 DNP 3-1-1 DNP 5-1-1 DNP 2/2 DNP <td>1/13</td> <td>Florida Atlantic</td> <td>DNP</td> <td>9-6-4</td> <td>5-5-3</td> <td>5-3-1</td> <td>0-0-0</td> <td>9-3-1</td> <td>0-0-0</td> <td>19-1-4</td> <td>7-2-1</td> <td>0-0-0</td> <td>3-3-0</td> <td>DNP</td> <td>13-5-3</td> <td>DNP</td>	1/13	Florida Atlantic	DNP	9-6-4	5-5-3	5-3-1	0-0-0	9-3-1	0-0-0	19-1-4	7-2-1	0-0-0	3-3-0	DNP	13-5-3	DNP
1/27at MarshallDNP2-1-016-5-217-7-15-3-010-21DNP7-2-35-1-1DNP0-2-1DNP19-1-3DNP1/29at WKUDNP0-3-010-2422-664-617-2-1DNP31-318-20DNP6-4-2DNP5-2-5DNP2/5at UABDNP8-4-110-3013-3-33-3-114-300-0-019-6-30-4-3DNP3-40DNP5-1-1DNP2/7UTSADNP5-2018-5114-422-4011-400-0018-644-40DNP3-1-1DNP9-2-2DNP2/10Old DominionDNP2-203-6112-633-2018-700-0011-345-30DNP2-51DNP7-30DNP2/13CharlotteDNP11-6010-725-242-203-430-0030-516-51DNP6-10DNP8-30DNP2/14at Florida AtlanticDNP7-429-10-26-265-3014-100-0015-247-40DNP0-10DNP8-30DNP2/21at Florida AtlanticDNP8-2014-328-630-0014-155-1126-324-00DNP0-10DNP8-44DNP2/24MarshallDNP0-008-1013-415-4118-91DNP10-527-50DNP5-50DNP8-44DNP2/24 <td>1/15</td> <td>FIU</td> <td>DNP</td> <td>2-2-0</td> <td>2-5-2</td> <td>14-5-2</td> <td>0-5-1</td> <td>7-10-0</td> <td>DNP</td> <td>12-4-0</td> <td>3-4-0</td> <td>DNP</td> <td>1-4-2</td> <td>DNP</td> <td>9-5-2</td> <td>DNP</td>	1/15	FIU	DNP	2-2-0	2-5-2	14-5-2	0-5-1	7-10-0	DNP	12-4-0	3-4-0	DNP	1-4-2	DNP	9-5-2	DNP
1/29at WKUDNP0-3-010-2-422-664-6-17-2-1DNP31-3-18-2-0DNP6-4-2DNP5-2-5DNP2/5at UABDNP8-4-110-3-013-3-33-3-114-3-00-0-019-6-30-4-3DNP3-4-0DNP5-1-1DNP2/7UTSADNP5-2-018-5-114-422-4-011-4-00-0-018-644-4-0DNP3-1-1DNP9-2-2DNP2/10Old DominionDNP2-2-03-6-112-6-33-2-018-700-0-011-3-45-3-0DNP2-5-1DNP7-3-0DNP2/13CharlotteDNP11-6-010-7-25-2-42-2-03-4-30-0-030-5-16-5-1DNP6-1-0DNP0-1-0DNP2/14at Florida AtlanticDNP7-4-29-10-26-265-3-014-100-0-015-2-47-40DNP0-0-0DNP8-3-0DNP2/19at Florida AtlanticDNP8-2-014-3-28-6-30-0-014-1-15-1-126-324-0-0DNP0-1-0DNP8-1-4DNP2/21UTEPDNP9-6-25-4-317-2-13-3-06-6-0DNP14-5-39-4-1DNP2-2-2DNP12-7-4DNP2/24MarshallDNP0-0-08-1-013-4-15-4-118-9-1DNP10-5-27-5-0DNP8-1-0DNP <td>1/22</td> <td>Southern Miss</td> <td>DNP</td> <td>2-3-0</td> <td>9-5-2</td> <td>16-4-3</td> <td>6-4-0</td> <td>4-6-1</td> <td>0-0-0</td> <td>12-4-0</td> <td>12-3-0</td> <td>DNP</td> <td>3-1-0</td> <td>DNP</td> <td>10-1-3</td> <td>DNP</td>	1/22	Southern Miss	DNP	2-3-0	9-5-2	16-4-3	6-4-0	4-6-1	0-0-0	12-4-0	12-3-0	DNP	3-1-0	DNP	10-1-3	DNP
2/5at UABDNP8-4-110-3-013-3-33-3-114-3-00-0-019-6-30-4-3DNP3-4-0DNP5-1-1DNP2/7UTSADNP5-2-018-5-114-422-4-011-400-0-018-6-44-4-0DNP3-1-1DNP9-2-2DNP2/10Old DominionDNP2-2-03-6-112-6-33-2-018-7-00-0-011-3-45-3-0DNP2-5-1DNP7-3-0DNP2/13CharlotteDNP11-6-010-7-25-2-42-203-4-30-0-030-5-16-5-1DNP6-1-0DNP0-1-0DNP2/17at FluDNP7-4-29-10-26-2-65-3-014-100-0-015-247-40DNP0-0-0DNP8-3-0DNP2/19at Florida AtlanticDNP8-2-014-3-28-6-30-0-014-115-1-126-324-0-0DNP0-1-0DNP8-3-0DNP2/21UTEPDNP9-6-25-4-317-2-13-3-06-6-0DNP14-5-39-4-1DNP2-22DNP12-7-4DNP2/24MarshallDNP0-0-08-1-013-4-15-4-118-9-1DNP10-5-47-3-0DNP5-5-0DNP8-4-4DNP2/24MarshallDNP0-0-08-1-013-4-115-3-0DNP10-3-29-5-1DNP5-5-0DNP8-4-4DNP <td>1/27</td> <td>at Marshall</td> <td>DNP</td> <td>2-1-0</td> <td>16-5-2</td> <td>17-7-1</td> <td>5-3-0</td> <td>10-2-1</td> <td>DNP</td> <td>7-2-3</td> <td>5-1-1</td> <td>DNP</td> <td>0-2-1</td> <td>DNP</td> <td>19-1-3</td> <td>DNP</td>	1/27	at Marshall	DNP	2-1-0	16-5-2	17-7-1	5-3-0	10-2-1	DNP	7-2-3	5-1-1	DNP	0-2-1	DNP	19-1-3	DNP
2/7UTSADNP5-2-018-5-114-422-4-011-400-0-018-6-44-4-0DNP3-1-1DNP9-2-2DNP2/10Old DominionDNP2-2-03-6-112-6-33-2-018-7-00-0-011-3-45-3-0DNP2-5-1DNP7-3-0DNP2/13CharlotteDNP11-6-010-7-25-2-42-203-4-30-0-030-5-16-5-1DNP6-1-0DNP0-1-0DNP2/17at FluDNP7-4-29-10-26-2-65-3-014-100-0-015-247-40DNP0-1-0DNP8-3-0DNP2/19at Florida AtlanticDNP8-2-014-3-28-6-30-0-014-115-1-126-3-24-0-0DNP0-1-0DNP8-3-0DNP2/21UTEPDNP9-6-25-4-317-2-13-3-06-6-0DNP14-5-39-4-1DNP2-2-2DNP12-7-4DNP2/24MarshallDNP0-0-08-1-013-415-4-118-9-1DNP10-5-47-3-0DNP5-5-0DNP8-4-4DNP2/26WKUDNP8-2-010-7-20-7-47-3-115-30DNP10-3-29-5-1DNP3-1-0DNP16-4-2DNP3/2at CharlotteDNP6-1-06-8-310-5-113-620-0-0DNP5-30DNP0-1-0DNP15-5-3DNP<	1/29	at WKU	DNP	0-3-0	10-2-4	22-6-6	4-6-1	7-2-1	DNP	31-3-1	8-2-0	DNP	6-4-2	DNP	5-2-5	DNP
2/10Old DominionDNP2-2-03-6-112-6-33-2-018-7-00-0-011-3-45-3-0DNP2-5-1DNP7-3-0DNP2/13CharlotteDNP11-6-010-7-25-2-42-2-03-4-30-0-030-5-16-5-1DNP6-1-0DNP0-1-0DNP2/17at FlUDNP7-4-29-10-26-2-65-3-014-1-00-0-015-247-4-0DNP0-1-0DNP8-3-0DNP2/19at Florida AtlanticDNP8-2-014-3-28-6-30-0-014-1-15-1-126-3-24-0-0DNP0-1-0DNP8-1-4DNP2/21UTEPDNP9-6-25-4-317-2-13-306-6-0DNP14-5-39-4-1DNP2-22DNP12-7-4DNP2/24MarshallDNP0-0-08-1-013-4-15-4-118-9-1DNP10-5-47-3-0DNP5-5-0DNP8-4-4DNP2/26WKUDNP8-2-010-7-20-7-47-3-115-3-0DNP10-3-29-5-1DNP3-1-0DNP7-1-10DNP3/2at CharlotteDNP6-1-06-8-310-5-10-3-113-6-20-0-0DNP5-3-0DNP16-4-2DNP3/10vs. UTEPDNP6-1-06-8-310-5-119-7-24-0-0DNP4-3-0DNP2-0-0DNP15-5-3DNP3/10	2/5	at UAB	DNP	8-4-1	10-3-0	13-3-3	3-3-1	14-3-0	0-0-0	19-6-3	0-4-3	DNP	3-4-0	DNP	5-1-1	DNP
2/13CharlotteDNP11-6-010-7-25-2-42-2-03-4-30-0-030-5-16-5-1DNP6-1-0DNP0-1-0DNP2/17at FlUDNP7-4-29-10-26-2-65-3-014-1-00-0-015-2-47-4-0DNP0-0-0DNP8-3-0DNP2/19at Florida AtlanticDNP8-2-014-3-28-6-30-0-014-1-15-1-126-3-24-0-0DNP0-1-0DNP8-1-4DNP2/21UTEPDNP9-6-25-4-317-2-13-306-6-0DNP14-5-39-4-1DNP2-22DNP12-7-4DNP2/24MarshallDNP0-0-08-1-013-4-15-4-118-9-1DNP10-5-47-30DNP5-5-0DNP8-4-4DNP2/26WKUDNP8-2-010-7-20-7-47-3-115-30DNP10-3-29-5-1DNP5-5-0DNP8-4-4DNP3/2at CharlotteDNP6-1-06-8-310-5-10-3-113-6-20-0-0DNP5-3-0DNP7-10-10DNP3/10vs. UTEPDNP6-1-06-8-310-5-113-109-4-14-11DNP5-2-0DNP0-1-0DNP15-5-3DNP3/10vs. UTEPDNP1-5-018-727-8-02-5-119-724-0-0DNP13-40DNP0-0-0DNP15-53DNP3/	2/7	UTSA	DNP	5-2-0	18-5-1	14-4-2	2-4-0	11-4-0	0-0-0	18-6-4	4-4-0	DNP	3-1-1	DNP	9-2-2	DNP
2/17at FIUDNP7-4-29-10-26-2-65-3-014-1-00-0-015-2-47-4-0DNP0-0-0DNP8-3-0DNP2/19at Florida AtlanticDNP8-2-014-3-28-6-30-0-014-1-15-1-126-3-24-0-0DNP0-1-0DNP8-1-4DNP2/21UTEPDNP9-6-25-4-317-2-13-3-06-6-0DNP14-5-39-4-1DNP2-2-2DNP12-7-4DNP2/24MarshallDNP0-0-08-1-013-4-15-4-118-9-1DNP10-547-3-0DNP5-5-0DNP8-4-4DNP2/26WKUDNP8-2-010-7-20-7-47-3115-30DNP10-3-29-5-1DNP3-1-0DNP7-10-10DNP3/2at CharlotteDNP6-1-06-8-310-5-10-3-113-6-20-0-0DNP5-3-0DNP0-1-0DNP16-4-2DNP3/2at CharlotteDNP6-1-06-8-310-5-10-3-113-6-20-0-0DNP5-3-0DNP0-1-0DNP16-4-2DNP3/5at Old DominionDNP3-0-07-2-418-5-13-1-09-4-14-1-1DNP5-2-0DNP0-3-1DNP15-5-3DNP3/10vs. UABDNP1-5-018-7-27-8-02-5-119-7-24-0-0DNP4-3-0DNP2-0-0DNP9	2/10	Old Dominion	DNP	2-2-0	3-6-1	12-6-3	3-2-0	18-7-0	0-0-0	11-3-4	5-3-0	DNP	2-5-1	DNP	7-3-0	DNP
2/19at Florida AtlanticDNP8-2-014-3-28-6-30-0-014-1-15-1-126-3-24-0-0DNP0-1-0DNP8-1-4DNP2/21UTEPDNP9-6-25-4-317-2-13-3-06-6-0DNP14-5-39-4-1DNP2-2-2DNP12-7-4DNP2/24MarshallDNP0-0-08-1-013-4-15-4-118-9-1DNP10-5-47-3-0DNP5-5-0DNP8-4-4DNP2/26WKUDNP8-2-010-7-20-7-47-3-115-3-0DNP10-3-29-5-1DNP3-1-0DNP7-10-10DNP3/2at CharlotteDNP6-1-06-8-310-5-10-3-113-6-20-0-0DNP5-3-0DNP0-1-0DNP16-4-2DNP3/5at Old DominionDNP3-0-07-2-418-5-13-1-09-4-14-1-1DNP5-2-0DNP0-3-1DNP15-3-3DNP3/10vs. UTEPDNP1-5-018-7-27-8-02-5-119-7-24-0-0DNP4-3-0DNP2-0-0DNP9-5-3DNP3/11vs. UABDNP0-2-125-9-421-9-37-5-015-3-2DNPDNP13-4-0DNP0-0-0DNP17-9-4DNP3/21vs. Boston UDNP7-2-112-6-013-6-68-0-06-1-112-0-1DNP6-0-0DNP6-5-0DNP<	2/13	Charlotte	DNP	11-6-0	10-7-2	5-2-4	2-2-0	3-4-3	0-0-0	30-5-1	6-5-1	DNP	6-1-0	DNP	0-1-0	DNP
2/21UTEPDNP9-6-25-4-317-2-13-3-06-6-0DNP14-5-39-4-1DNP2-2-2DNP12-7-4DNP2/24MarshallDNP0-0-08-1-013-4-15-4-118-9-1DNP10-5-47-3-0DNP5-5-0DNP8-4-4DNP2/26WKUDNP8-2-010-7-20-7-47-3-115-3-0DNP10-3-29-5-1DNP3-1-0DNP7-10-10DNP3/2at CharlotteDNP6-1-06-8-310-5-10-3-113-6-20-0-0DNP5-3-0DNP0-1-0DNP16-4-2DNP3/5at Old DominionDNP3-0-07-2-418-5-13-1-09-4-14-1-1DNP5-2-0DNP0-3-1DNP15-5-3DNP3/10vs. UTEPDNP1-5-018-7-27-8-02-5-119-7-24-0-0DNP4-3-0DNP2-0-0DNP9-5-3DNP3/11vs. UABDNP0-2-125-921-9-37-5-015-3-2DNPDNP13-4-0DNP0-0-0DNP17-9-4DNP3/19vs. California BaptistDNP0-3-017-6-49-3-26-3-02-4-09-4-0DNP6-0-0DNP6-5-0DNP9-3-3DNP3/21vs. Boston UDNP7-2-112-6013-6-68-0-06-1-112-0-1DNP6-4-1DNP0-1-2DNP0	2/17	at FIU	DNP	7-4-2	9-10-2	6-2-6	5-3-0	14-1-0	0-0-0	15-2-4	7-4-0	DNP	0-0-0	DNP	8-3-0	DNP
2/24MarshallDNP0-0-08-1-013-4-15-4-118-9-1DNP10-5-47-3-0DNP5-5-0DNP8-4-4DNP2/26WKUDNP8-2-010-7-20-7-47-3-115-3-0DNP10-3-29-5-1DNP3-1-0DNP7-10-10DNP3/2at CharlotteDNP6-1-06-8-310-5-10-3-113-6-20-0-0DNP5-3-0DNP0-1-0DNP16-4-2DNP3/5at Old DominionDNP3-0-07-2-418-5-13-1-09-4-14-1-1DNP5-2-0DNP0-3-1DNP15-5-3DNP3/10vs. UTEPDNP1-5-018-7-27-8-02-5-119-7-24-0-0DNP4-3-0DNP2-0-0DNP9-5-3DNP3/11vs. UABDNP0-2-125-9-421-9-37-5-015-3-2DNPDNP13-4-0DNP0-0-0DNP17-9-4DNP3/19vs. California BaptistDNP0-3-017-6-49-3-26-3-02-4-09-4-0DNP6-0-0DNP6-5-0DNP9-3-3DNP3/21vs. Boston UDNP7-2-112-6-013-6-68-0-06-1-112-0-1DNP14-2-0DNP2-5-2DNP2-5-2DNP3/22vs. Abilene ChristianDNP9-2-111-4-117-4-56-1-017-4-110-2-0DNP6-4-1DNP0-1-2	2/19	at Florida Atlantic	DNP	8-2-0	14-3-2	8-6-3	0-0-0	14-1-1	5-1-1	26-3-2	4-0-0	DNP	0-1-0	DNP	8-1-4	DNP
2/26 WKU DNP 8-2-0 10-7-2 0-7-4 7-3-1 15-3-0 DNP 10-3-2 9-5-1 DNP 3-1-0 DNP 7-10-10 DNP 3/2 at Charlotte DNP 6-1-0 6-8-3 10-5-1 0-3-1 13-6-2 0-0-0 DNP 5-3-0 DNP 0-1-0 DNP 16-4-2 DNP 3/5 at Old Dominion DNP 3-0-0 7-2-4 18-5-1 3-1-0 9-4-1 4-1-1 DNP 5-2-0 DNP 0-3-1 DNP 15-5-3 DNP 3/10 vs. UTEP DNP 1-5-0 18-7-2 7-8-0 2-5-1 19-7-2 4-0-0 DNP 4-3-0 DNP 0-0-0 DNP 9-5-3 DNP 3/11 vs. UAB DNP 0-2-1 25-9-4 21-9-3 7-5-0 15-3-2 DNP DNP 13-4-0 DNP 0-0-0 DNP 17-9-4 DNP 3/19 vs. California Baptist DNP 0-3-0 17-6-4 9-3-2 6-3-0 2-4-0 9-4-0 DNP 6-0-0 DNP <td< td=""><td>2/21</td><td>UTEP</td><td>DNP</td><td>9-6-2</td><td>5-4-3</td><td>17-2-1</td><td>3-3-0</td><td>6-6-0</td><td>DNP</td><td>14-5-3</td><td>9-4-1</td><td>DNP</td><td>2-2-2</td><td>DNP</td><td>12-7-4</td><td>DNP</td></td<>	2/21	UTEP	DNP	9-6-2	5-4-3	17-2-1	3-3-0	6-6-0	DNP	14-5-3	9-4-1	DNP	2-2-2	DNP	12-7-4	DNP
3/2 at Charlotte DNP 6-1-0 6-8-3 10-5-1 0-3-1 13-6-2 0-00 DNP 5-3-0 DNP 0-1-0 DNP 16-4-2 DNP 3/5 at Old Dominion DNP 3-00 7-2-4 18-5-1 3-10 9-4-1 4-1-1 DNP 5-3-0 DNP 0-1-0 DNP 16-4-2 DNP 3/10 vs. UTEP DNP 1-5-0 18-7-2 7-8-0 2-5-1 19-7-2 4-0-0 DNP 4-3-0 DNP 2-0-0 DNP 9-5-3 DNP 3/11 vs. UAB DNP 0-2-1 25-94 21-9-3 7-5-0 15-3-2 DNP DNP 13-4-0 DNP 0-0-0 DNP 17-9-4 DNP 3/19 vs. California Baptist DNP 0-3-0 17-6-4 9-3-2 6-3-0 2-4-0 9-4-0 DNP 6-0-0 DNP 6-5-0 DNP 9-3-3 DNP 3/11 vs. Galifornia Baptist DNP 0-3-0 17-6-4 9-3-2 6-3-0 2-4-0 9-4-0 DNP 6-0-0 DNP <td>2/24</td> <td>Marshall</td> <td>DNP</td> <td>0-0-0</td> <td>8-1-0</td> <td>13-4-1</td> <td>5-4-1</td> <td>18-9-1</td> <td>DNP</td> <td>10-5-4</td> <td>7-3-0</td> <td>DNP</td> <td>5-5-0</td> <td>DNP</td> <td>8-4-4</td> <td>DNP</td>	2/24	Marshall	DNP	0-0-0	8-1-0	13-4-1	5-4-1	18-9-1	DNP	10-5-4	7-3-0	DNP	5-5-0	DNP	8-4-4	DNP
3/5 at Old Dominion DNP 3-0-0 7-2-4 18-5-1 3-1-0 9-4-1 4-1-1 DNP 5-2-0 DNP 0-3-1 DNP 15-5-3 DNP 3/10 vs. UTEP DNP 1-5-0 18-7-2 7-8-0 2-5-1 19-7-2 4-0-0 DNP 4-3-0 DNP 2-0-0 DNP 9-5-3 DNP 3/11 vs. UAB DNP 0-2-1 25-9-4 21-9-3 7-5-0 15-3-2 DNP DNP 13-4-0 DNP 0-0-0 DNP 17-9-4 DNP 3/19 vs. California Baptist DNP 0-3-0 17-6-4 9-3-2 6-3-0 2-4-0 9-4-0 DNP 6-0-0 DNP 0-0-0 DNP 9-3-3 DNP 3/21 vs. Boston U DNP 7-2-1 12-6-0 13-6-6 8-0-0 6-1-1 12-0-1 DNP 14-2-0 DNP 2-5-2 DNP	2/26	WKU	DNP	8-2-0	10-7-2	0-7-4	7-3-1	15-3-0	DNP	10-3-2	9-5-1	DNP	3-1-0	DNP	7-10-10	DNP
3/10 vs. UTEP DNP 1-5-0 18-7-2 7-8-0 2-5-1 19-7-2 4-0-0 DNP 4-3-0 DNP 2-0-0 DNP 9-5-3 DNP 3/11 vs. UAB DNP 0-2-1 25-9-4 21-9-3 7-5-0 15-3-2 DNP DNP 13-4-0 DNP 0-0-0 DNP 17-9-4 DNP 3/19 vs. California Baptist DNP 0-3-0 17-6-4 9-3-2 6-3-0 2-4-0 9-4-0 DNP 6-0-0 DNP 6-5-0 DNP 9-3-3 DNP 3/21 vs. Boston U DNP 7-2-1 12-6-0 13-6-6 8-0-0 6-1-1 12-0-1 DNP 14-2-0 DNP 2-5-2 DNP 2-5-2 DNP 3/22 vs. Abilene Christian DNP 9-2-1 11-4-1 17-4-5 6-1-0 17-4-1 10-2-0 DNP 6-4-1 DNP 0-1-2 DNP 0-2-0 DNP	3/2	at Charlotte	DNP	6-1-0	6-8-3	10-5-1	0-3-1	13-6-2	0-0-0	DNP	5-3-0	DNP	0-1-0	DNP	16-4-2	DNP
3/11 vs. UAB DNP 0-2-1 25-9-4 21-9-3 7-5-0 15-3-2 DNP DNP 13-4-0 DNP 0-0-0 DNP 17-9-4 DNP 3/19 vs. California Baptist DNP 0-3-0 17-6-4 9-3-2 6-3-0 2-4-0 9-4-0 DNP 6-0-0 DNP 6-5-0 DNP 9-3-3 DNP 3/21 vs. Boston U DNP 7-2-1 12-6-0 13-6-6 8-0-0 6-1-1 12-0-1 DNP 14-2-0 DNP 2-5-2 DNP 2-5-2 DNP 3/22 vs. Abilene Christian DNP 9-2-1 11-4-1 17-4-5 6-1-0 17-4-1 10-2-0 DNP 6-4-1 DNP 0-1-2 DNP 0-2-0 DNP	3/5	at Old Dominion	DNP	3-0-0	7-2-4	18-5-1	3-1-0	9-4-1	4-1-1	DNP	5-2-0	DNP	0-3-1	DNP	15-5-3	DNP
3/19 vs. California Baptist DNP 0-3-0 17-6-4 9-3-2 6-3-0 2-4-0 9-4-0 DNP 6-0-0 DNP 6-5-0 DNP 9-3-3 DNP 3/21 vs. Boston U DNP 7-2-1 12-6-0 13-6-6 8-0-0 6-1-1 12-0-1 DNP 14-2-0 DNP 2-5-2 DNP 2-5-2 DNP 3/22 vs. Abilene Christian DNP 9-2-1 11-4-1 17-4-5 6-1-0 17-4-1 10-2-0 DNP 6-4-1 DNP 0-1-2 DNP 0-2-0 DNP	3/10	vs. UTEP	DNP	1-5-0	18-7-2	7-8-0	2-5-1	19-7-2	4-0-0	DNP	4-3-0	DNP	2-0-0	DNP	9-5-3	DNP
3/21 vs. Boston U DNP 7-2-1 12-6-0 13-6-6 8-0-0 6-1-1 12-0-1 DNP 14-2-0 DNP 2-5-2 DNP<	3/11	vs. UAB	DNP	0-2-1	25-9-4	21-9-3	7-5-0	15-3-2	DNP	DNP	13-4-0	DNP	0-0-0	DNP	17-9-4	DNP
3/22 vs. Abilene Christian DNP 9-2-1 11-4-1 17-4-5 6-1-0 17-4-1 10-2-0 DNP 6-4-1 DNP 0-1-2 DNP 0-2-0 DNP	3/19	vs. California Baptist	DNP	0-3-0	17-6-4	9-3-2	6-3-0	2-4-0	9-4-0	DNP	6-0-0	DNP	6-5-0	DNP	9-3-3	DNP
	3/21	vs. Boston U	DNP	7-2-1	12-6-0	13-6-6	8-0-0	6-1-1	12-0-1	DNP	14-2-0	DNP	2-5-2	DNP	2-5-2	DNP
	3/22	vs. Abilene Christian	DNP	9-2-1	11-4-1	17-4-5	6-1-0	17-4-1	10-2-0	DNP	6-4-1	DNP	0-1-2	DNP	0-2-0	DNP
3/23 VS. UNC WIIMINGTON UNP 6-6-1 1/-2-1 2/-8-3 8-5-0 9-8-1 2-2-0 UNP 11-6-2 UNP 4-3-0 UNP 6-7-1 UNP	3/23	vs. UNC Wilmington	DNP	6-6-1	17-2-1	27-8-3	8-5-0	9-8-1	2-2-0	DNP	11-6-2	DNP	4-3-0	DNP	6-7-1	DNP

2021-22 » GAME-BY-GAME

	FG-A	Pct.	3FG-A	Pct.	FT-A	Pct.	0/D/T	PF	А	TO	В	S	1	2	TP
Middle Tennessee	39-68	.574	9-28	.321	11-14	.786	11-20-31	14	14	12	5	13	49	49	98
Brescia	22-52	.423	8-22	.364	7-10	.700	10-19-29	14	10	28	0	6	22	37	59
Middle Tennessee	25-53	.472	8-23	.348	13-19	.684	9-20-29	14	13	9	3	9	35	36	71
Bethune-Cookman Middle Tennessee	19-41 24-55	.463 .436	3-11 6-27	.273 .222	10-16 22-27	.625 .815	5-25-30 9-28-37	19 21	7 9	20 15	5 2	5 12	23 33	28 43	51 76
Winthrop	23-52	.442	9-26	.346	10-19	.526	4-25-29	21	11	17	4	9	36	29	65
Middle Tennessee	20-49	.408	5-24	.208	29-39	.744	10-17-27	29	14	21	4	6	34	40	74
at Stephen F. Austin	29-57	.509	5-9	.556	24-32	.750	15-25-40	27	17	19	1	9	44	43	87
Middle Tennessee	21-62	.339	7-28	.250	11-21	.524	18-23-41	16	10	17	2	12	24	36	60
vs. Rider Middle Tennessee	21-55 31-56	.382 .554	4-13 9-23	.308 .391	8-8 11-18	1.000 .611	11-23-34 6-36-42	21 22	11 11	21 15	4 4	7 5	33 38	21 44	54 82
vs. Mercer	17-54	.315	6-26	.231	18-22	.818	4-21-25	18	9	11	1	7	27	31	58
Middle Tennessee	36-70	.514	10-32	.313	14-19	.737	13-28-41	13	16	6	7	13	42	54	96
Bryan	19-53	.358	2-14	.143	8-11	.727	8-24-32	13	8	23	0	2	16	32	48
Middle Tennessee	26-58	.448	8-22	.364	13-16	.813	10-27-37	14	12	13	5	8	34	39	73
UT Martin Middle Tennessee	26-64 33-70	.406 .471	4-22 13-35	.182 .371	5-8 8-10	.625 .800	13-22-35 12-21-33	16 26	7 17	13 17	3 10	6 6	27 40	34 47	61 87
at Murray State	31-63	.492	5-16	.313	26-35	.743	17-26-43	13	15	16	5	10	44	49	93
Middle Tennessee	24-54	.444	9-20	.450	27-37	.730	12-26-38	19	12	14	5	8	43	41	84
at UT Martin	26-60	.433	9-26	.346	14-24	.583	14-24-38	25	12	15	7	8	39	36	75
Middle Tennessee	22-63	.349	3-27 5-21	.111	5-6	.833	11-35-46 8-31-39	18	12	17	7	4 7	24	28 35	52
at Ole Miss Middle Tennessee	22-60 27-59	.367 .458	12-33	.238 .364	13-20 18-23	.650 .783	14-19-33	9 15	13 14	8 12	4 2	9	27 35	35 49	62 84
Coastal Carolina	28-60	.467	13-25	.520	11-16	.688	17-20-37	17	16	16	3	8	37	43	80
Middle Tennessee	26-59	.441	5-21	.238	8-11	.727	7-17-24	22	11	12	6	9	34	31	65
at Chattanooga	24-51	.471	9-19	.474	20-23	.870	11-24-35	13	15	15	4	7	31	46	77
Middle Tennessee	25-70	.357	8-30	.267	3-5	.600	9-31-40	20	12	9	2	8	25	36	61
at Rice Middle Tennessee	22-53 22-57	.415 .386	5-24 5-20	.208 .250	16-24 14-18	.667 .778	6-36-42 11-20-31	11 23	10 8	14 12	3 2	3 11	28 33	37 30	65 63
at North Texas	20-40	.500	10-17	.588	20-29	.690	5-26-31	21	9	16	5	6	36	34	70
Middle Tennessee	28-65	.431	11-30	.367	3-4	.750	13-21-34	18	17	11	4	11	40	30	70
Florida Atlantic	16-44	.364	5-21	.238	20-26	.769	9-24-33	11	5	19	2	4	24	33	57
Middle Tennessee	15-47	.319	8-28	.286	12-18	.667	13-33-46	15	9	18	6	6	25	25	50
FIU Middle Tennessee	13-57 26-55	.228 .473	4-24 2-24	.167 .083	9-12 20-29	.750 .690	13-23-36 13-22-35	16 16	4 9	13 10	4 5	5 8	20 30	19 44	39 74
Southern Miss	22-45	.489	1-12	.083	15-19	.789	2-23-25	23	5	17	1	2	33	27	60
Middle Tennessee	29-59	.492	7-20	.350	16-20	.800	7-21-28	22	12	9	3	11	37	44	81
at Marshall	24-52	.462	10-22	.455	21-23	.913	8-25-33	17	12	15	2	4	40	39	79
Middle Tennessee	31-54	.574	15-26	.577	16-17	.941	7-26-33	21	20	16	6	6	42	51	93
at WKU Middle Tennessee	28-61 27-61	.459 .443	10-24 15-32	.417 .469	19-27 6-10	.704 .600	12-17-29 10-22-32	14 17	13 12	12 17	3 4	13 6	37 39	48 36	85 75
at UAB	36-66	.545	10-23	.435	15-19	.789	11-26-37	15	12	11	6	11	48	49	97
Middle Tennessee	29-54	.537	7-16	.438	19-22	.864	8-26-34	15	10	10	5	7	38	46	84
UTSA	30-70	.429	9-29	.310	6-10	.600	17-18-35	18	11	11	1	7	32	43	75
Middle Tennessee	23-59	.390	10-28	.357	7-8	.875	13-24-37	18	9	12	4 4	9	30	33 18	63
Old Dominion Middle Tennessee	18-52 27-49	.346 .551	2-12 9-17	.167 .529	10-19 15-18	.526 .833	14-23-37 10-24-34	11 16	8 12	16 12	-4 5	4 2	30 41	37	48 78
Charlottte	24-53	.453	3-13	.231	12-14	.857	7-15-22	17	7	7	0	2	34	29	63
Middle Tennessee	25-57	.439	8-28	.286	13-15	.867	11-20-31	19	14	14	2	11	37	34	71
at FIU	23-48	.479	9-27	.333	10-15	.667	9-21-30	14	11	20	2	6	33	32	65
Middle Tennessee	30-50	.600	8-13	.615	19-27	.704	6-16-22	23	13	11 17	1	9	40	47	87
at Florida Atlantic Middle Tennessee	27-52 26-53	.519 .491	7-23 11-23	.304 .478	18-23 14-21	.783 .667	12-17-29 8-32-40	26 16	12 16	17 8	3 4	5 2	36 43	43 34	79 77
UTEP	19-52	.365	5-22	.227	16-22	.727	3-23-26	18	7	8	3	5	30	29	59
Middle Tennessee	19-55	.345	4-24	.167	32-35	.914	14-25-39	13	11	17	4	9	24	50	74
Marshall	24-62	.387	6-22	.273	11-12	.917	14-24-38	23	13	18	4	6	27	38	65
Middle Tennessee WKU	27-69 19-61	.391 .311	10-36 6-20	.278 .300	5-7 8-11	.714 .727	14-31-45 11-30-41	10 9	20 9	10 13	5 8	7 7	39 30	30 22	69 52
Middle Tennessee	19-01 19-51	.311 .373	10-20	.300	8-10	.727	8-26-34	18	9	15	3	7	24	32	<u> </u>
at Charlotte	19-54	.352	3-20	.150	19-22	.864	11-23-34	10	9	9	4	7	26	34	60
Middle Tennessee	21-46	.457	8-21	.381	14-16	.875	5-10-25	22	11	16	4	7	32	32	64
at Old Dominion	22-55	.400	5-17	.294	19-25	.760	16-20-36	17	10	14	4	10	35	33	68
Middle Tennessee vs. UTEP	23-59 24-64	.390 .375	3-13 4-19	.231	17-24 7-10	.708 .700	10-31-41 9-29-38	12	8 7	13 15	2 6	8 10	25 21	41 31	66 59
Middle Tennessee	32-78	.375 .410	9-30	.211 .300	25-32	.700 .781	<u>15-31-46</u>	23 24	14	16	0 7	6	31	31 31	 98
vs. UAB	31-71	.437	11-31	.355	29-36	.806	11-33-44	25	11	12	6	8	35	27	102
Middle Tennessee	20-44	.455	4-11	.364	20-23	.870	7-27-34	14	9	12	3	8	30	34	64
vs. California Baptist	20-59	.339	8-24	.333	10-12	.833	13-19-32	19	13	12	1	7	31	27	58
Middle Tennessee	30-54	.556	10-24	.417	6-10 7 10	.600	4-25-29	16	12	7	5	9	38	38	76
vs. Boston U Middle Tennessee	17-53 30-53	.321 .566	5-25 10-22	.200 .455	7-10 15-23	.700 .652	9-22-31 5-20-25	10 23	7 19	12 12	1 4	1 11	24 39	22 46	46 85
vs. Abilene Christian	30-33 20-49	.408	8-19	.435 .421	21-27	.052 .778	3-20-23 12-21-33	25 20	10	16	4 2	5	39 46	40 23	6 9
Middle Tennessee	25-65	.385	6-28	.214	34-46	.739	18-34-52	26	9	10	6	2	34	36	90
vs. UNC Wilmington	26-64	.406	8-24	.333	36-43	.837	8-28-36	30	11	5	2	6	30	40	96
-															

2021-22 » SPECIALTY STATS

	Paint	Off TO	2nd Chance	Fast Break	Bench	Time Led	Largest Lead	Score Tied	Lead Changes
Middle Tennessee Brescia	56 22	47 12	15 13	29 5	49 40	38:23 0:00	44 0	1	0
Middle Tennessee	28	25	10	8	35	35:25	22	3	6
Bethune-Cookman Middle Tennessee	8 36	28 29	<u>2</u> 10	10 20	15 23	1:12 30:02	2 13		
Winthrop	24	3	6	6	18	8:38	6	3	2
Middle Tennessee at Stephen F. Austin	30 42	13 25	10 15	15 19	28 19	2:44 35:34	5 17	2	1
Middle Tennessee	24	25	19	7	26	19:59	11	4	4
vs. Rider Middle Tennessee	22 34	12 13	12 8	2 7	19 20	16:51 39:10	9 24	4	7
vs. Mercer	20	6	2	6	11	0:00	0	0	0
Middle Tennessee Brvan	46 30	25 7	21 0	22 4	68 31	38:26 0:00	48 0	1	0
Middle Tennessee	30 32	11	9	10	28	28:14	16	6	7
UT Martin Middle Tennessee	34 36	11 17	11 13	4 13	13 20	7:14 5:00	5 3	0	/
at Murray State	52	25	14	22	23	34:41	17	0	8
Middle Tennessee at UT Martin	26 30	20 15	10 16	11 19	23 14	33:19 5:16	13 5	2	3
Middle Tennessee	30 3	8	10	19 10	28	3:09	3		
at Ole Miss	26	20	6	8	21	30:39	10	4	5
Middle Tennessee Coastal Carolina	26 24	23 13	18 19	13 11	26 5	17:33 19:37	8 6	5	15
Middle Tennessee	40	18	7 14	10 4	35 11	27:57	7 17	9	1
at Chattanooga Middle Tennessee	26 32	15 12	14 7	4 0	21	6:09 13:53	6	-	-
at Rice	30 32	6	2	3	6	21:04	9	5	12
Middle Tennessee at North Texas	32 16	16 13	8 3	16 5	16 34	9:44 24:48	5 11	9	6
Middle Tennessee	32	25	15	17	32	32:04	28	4	3
Florida Atlantic Middle Tennessee	20 12	9 4	8 15	6 4	30 15	5:54 35:45	6 14	-	
FIU	18	12	8	0	21	1:06	2	2	2
Middle Tennessee Southern Miss	48 32	19 11	19 1	19 4	31 4	14:00 22:45	15 12	4	3
Middle Tennessee	38	25	9	16	29	3:16	3	8	10
at Marshall Middle Tennessee	20 28	10 13	8 10	7 4	19 23	34:21 36:29	7 14	-	
at WKU	34	16	12	14	17	2:31	2	1	8
Middle Tennessee at UAB	22 46	16 25	10 13	8 27	11 21	15:21 24:12	8 22	1	4
Middle Tennessee	44	16	13	23	18	37:01	19	1	1
UTSA Middle Tennessee	32 26	15 22	18 11	11 4	25 17	0:31 35:20	2 20	-	
Old Dominion	28	8	9	8	6	2:11	1	2	2
Middle Tennessee Charlotte	36 36	8 10	14 8	8 6	19 9	34:47 0:18	17 2	6	2
Middle Tennessee	30	16	10	4	20	38:37	13	1	1
at FIU Middle Tennessee	26 40	11 23	9 4	0 13	23 17	0:20 30:33	<u>2</u> 11		
at Florida Altantic	38	14	12	14	26	6:01	4	5	6
Middle Tennessee UTEP	26 18	7 11	12 1	8 4	26 13	33:11 6:16	21 6	1	5
Middle Tennessee	28	20	11	17	25	14:25	10	3	3
Marshall Middle Tennessee	34 34	15 15	10 13	15 10	3 26	23:07 34:35	8 17	-	
WKU Middle Tennessee	24	8	12 4	6	1	3:32	5	2	5
Middle Tennessee at Charlotte	12 24	11 10	4 6	7 9	21 12	11:47 25:42	6 9	2	4
Middle Tennessee	20	8 17	10	7	22	11:06	6	10	13
at Old Dominion Middle Tennessee	30 36	17 17	19 8	15 12	16 17	21:56 35:20	10 12		
vs. UTEP	34	12	6	13	13	5:30	4	9	10
Middle Tennessee vs. UAB	42 30	10 19	21 13	13 27	24 10	29:27 20:21	8 11	9	9
Middle Tennessee	28	12	10	9	30	17:59	16	3	5
vs. California Baptist Middle Tennessee	24 38	9 17	15 5	2 4	8 24	19:54 39:19	10 30		
vs. Boston U	20	6	5	0	14	0:00	0	0	0
Middle Tennessee vs. Abilene Christian	36 22	20 15	5 10	2 2	25 26	12:48 24:30	20 11	0	1
Middle Tennessee	32	5	13	0	20	36:47	11	6	9
vs. UNC Wilmington Middle Tennessee Total	24 1169	6 631	<u>8</u> 417	0 387	27 921	8:23 932:55	6	•	
Opponent Total	1020	480	346	213	615	471:04			
Middle Tennessee Average Opponent Average	31.6 27.6	17.1 13.0	11.3 9.4	10.5 8.4	24.9 16.6	25:13 12:44			
- ponent menage	27.0	15.0	2.1	0.1	10.0	14.17			

2021-22 » TEAM HIGHS AND LOWS

MIDDLE TENNESSEE »

	Highs	Lows
Points	98 vs. Brescia (11/9/21), vs. UAB (3/11/22)	50 vs. FIU (1/15/22)
Field Goals Made	39 vs. Brescia (11/9/21)	15 vs. FIU (1/15/22)
Field Goal Attempts	78 vs. UAB (3/11/22)	44 vs. California Baptist (3/19/22)
Field Goal Percentage	.600 at FAU (2/19/22)	.319 vs. FIU (1/15/22)
3-Point Field Goals Made	15 at WKU (1/29/22), at UAB (2/5/22)	2 vs. Southern Miss (1/22/22)
3-Point Field Goal Attempts	36 ys. WKU (2/26/22)	11 vs. California Baptist (3/19/22)
3-Point Field Goal Percentage (min. 8 att)	.615 at FAU (2/19/22)	.083 vs. Southern Miss (1/22/22)
Free Throws Made	34 vs. UNCW (3/23/22)	3 at Rice (1/6/22), vs. Florida Atlantic (1/13/22)
Free Throws Attempted	46 vs. UNCW (3/23/22)	4 vs. Florida Atlantic (1/13/22)
Free Throw Percentage (min. 10)	.941 at WKU (1/29/22)	.524 vs. Rider (11/23/21)
Rebounds	52 vs. UNCW (3/23/22)	22 at at FAU (2/19/22)
Assists	20 at WKU (1/29/22), vs. WKU (2/26/22)	8 at North Texas (1/8/22), vs. UTEP (3/10/22)
Turnovers	21 at Stephen F. Austin (11/19/21)	6 vs. Bryan (11/27/21)
Blocks	10 at Murray State (12/4/21)	1 at FAU (2/19/22)
Steals	13 vs. Brescia (11/9/21), vs. Bryan (11/27/21)	2 (three times, last vs. UNCW 3/23/22)

OPPONENTS »

	Highs	Lows
Points	102 by UAB (3/11/22)	39 by FIU (1/15/22)
Field Goals Made	36 by UAB (2/5/22)	13 by FIU (1/15/22)
Field Goal Attempts	71 by UAB (3/11/22)	40 by North Texas (1/8/22)
Field Goal Percentage	.545 by UAB (2/5/22)	.228 by FIU (1/15/22)
3-Point Field Goals Made	13 by Coastal Carolina (12/19/21)	1 by Southern Miss (1/22/22)
3-Point Field Goal Attempts	31 by UAB (3/11/22)	9 by Stephen F. Austin (11/19/21)
3-Point Field Goal Percentage (min. 8)	.588 by North Texas (1/8/22)	.083 by Southern Miss (1/22/22)
Free Throws Made	36 by UNCW (3/23/22)	5 by UT Martin (12/1/21)
Free Throws Attempted	43 by UNCW (3/23/22)	8 by Rider (11/23/21), by UT Martin (12/1/21)
Free Throw Percentage (min. 10)	.917 by Marshall (2/24/22)	.526 by Winthrop (11/16/21), by Old Dominion (2/10/22)
Rebounds	44 by UAB (3/11/22)	22 by Charlotte (2/13/22)
Assists	17 by Stephen F. Austin (11/19/21)	4 by FIU (1/15/22)
Turnovers	28 by Brescia (11/9/21)	5 by UNCW (3/23/22)
Blocks	8 by WKU (2/26/22)	0 three times, last by Charlotte (2/13/22)
Steals	13 by WKU (1/29/22)	1 by Boston U (3/21/22)

2021-22 » INDIVIDUAL HIGHS

MIDDLE TENNESSEE »	
Points	31, Josh Jefferson at WKU (1/29/22)
Field Goals Made	11, DeAndre Dishman vs. UAB (3/11/22)
Field Goal Attempts Field Goal Percentage (min. 6 att.)	21, DeAndre Dishman vs. UAB (3/11/22) .778 Eli Lawrence at UT Martin (12/11/21)
3-Point Field Goals Made	7, Josh Jefferson at WKU (1/29/22)
3-Point Field Goal Attempts	12, Josh Jefferson at Murray State (12/4/21)
3-Point Field Goal Percentage (mi	·
-	4, Josh Jefferson at Stephen F. Austin (11/19/21)
The mows made	14, Donovan Sims vs. UNCW (3/23/22)
Free Throws Attempted	16, Donovan Sims vs. UNCW (3/23/22)
Free Throw Percentage (min. 6)	1.000, Josh Jefferson at SFA (11/19/21)
rice mow refeeling (min. o)	1.000, Camryn Weston at Marshall (1/27/22)
	1.000, Donovan Sims at WKU (1/29/22)
	1.000, Donovan Sims vs. Marshall (2/24/22)
	1.000, Camryn Weston vs. UAB (3/11/22)
Rebounds	11, DeAndre Dishman vs. Mercer (11/24/21)
Assists	10, Camryn Weston vs. WKU (2/26/22)
Turnovers 6,	Camryn Weston at Stephen F. Austin (11/19/21)
	6, Josh Jefferson vs. FIU (1/15/22)
	6, Camryn Weston at WKU (1/29/22)
-	6, Donovan Sims at WKU (1/29/22)
	6, Josh Jefferson at UAB (2/5/22)
Blocks	4, Justin Bufford at Ole Miss (12/15/21)
-	4, Teafale Lenard at Chattanooga (12/22/21)
	4, Teafale Lenard, Jr.vs. UAB (3/11/22)
	4, Teafale Lenard, Jr. vs. Boston U (3/21/22)
	4, Teafale Lenard, Jr.vs. UNCW (3/23/22)
Steals 5	, Camryn Weston vs. Abilene Christian (3/23/22)
O PPONENTS »	
Points	42, Jordan Walker, UAB (2/5/22)
Field Goals Made	14, Jordan Walker, UAB (2/5/22)
Field Goal Attempts	29, Jordan Walker, UAB (3/11/22)
Field Goal Percentage (min. 6 att)	.833, Nysier Brooks, Ole Miss (12/15/21)
3-Point Field Goals Made	8, Jordan Walker UAB (2/5/22)
3-Point Field Goal Attempts	18, Souley Boum, UTEP (2/21/22)
3-Point Field Goal Percentage (min	· · · · · ·
	.750, Jaemyn Brakefield, Ole Miss (12/15/21)
	0, David Jean-Baptiste, Chattanooga (12/22/21)
Free Throws Made	14, Jaylen Sims, UNCW (3/23/22)
Free Throws Attempted Free Throw Percentage (min. 6)	15, Jaylen Sims, UNCW (3/23/22) 1.000, Jalen Johnson, Mercer (11/24/21)
riee mow reicentage (mm. 0)	1.000, Tylor Perry, North Texas (1/8/22)
	1.000, Everett Winchester, FAU (2/19/22)
	1.000, Jordan Walker, UAB (3/11/22)
1(2000, Coryon Mason, Abilene Christian (3/22/23))
Rebounds	15, DJ Burns, Murray State (12/4/21)
Assists	10, Dayvion McKnight, WKU (1/29/22)
Turnovers	6, Cory hightower, Winthrop (11/16/21)
	6, Dwight Murray, Jr., Rider (11/23/21)
	6, Ebrima Dibba, Coastal Carolina (12/19/21)
	6, Camron Justice, WKU (2/26/22)
Blocks	5, Jamarion Sharp, WKU (2/26/22)
Steals	5, Cory Hightower, Winhthrop (11/16/21)
	5, KJ Simon, UT Martin (12/11/21)
	5, Josh Anderson, WKU (1/29/22)
	5, Camron Justice, WKU (2/26/22)
	· · · · · · · · · · · · · · · · · · ·

MIDDLE TENNESSEE TOP PERFORMERS »

Points	
31	Josh Jefferson at WKU (1/29/22)
30	Josh Jefferson vs. Charlotte (2/13/22)
29	Josh Jefferson at Murray State (12/4/21)
	Donovan Sims vs. UNCW (3/23/22)
	Josh Jefferson at FAU (2/19/22)
	Josh Jefferson at Stephen F. Austin (11/19/21)
	Donovan Sims at Murray State (12/4/21)
	Eli Lawrence at UT Martin (12/11/21)
21	
Rehaunds	

Rebounds	
11	DeAndre Dishman vs. Mercer (11/24/21)
10	Eli Lawrence vs. FIU (1/15/22)
10	DeAndre Dishman at FIU (2/17/22)
10	Camryn Weston vs. WKU (2/26/22)
9	DeAndre Dishman vs. Rider (11/23/21)
9	Eli Lawrence vs. Marshall (2/24/22)
9	DeAndre Dishman vs. UAB (3/11/22)
9	
9	Camryn Weston vs. UAB (3/11/22)

Blocks	
4	Justin Bufford, at Ole Miss (12/15/21)
4	Teafale Lenrad, Jr. at Chattanooga (12/22/21)
4	Teafale Lenard, Jr. vs. UAB (3/11/22)
4	Teafale Lenard, Jr. vs. Boston U (3/21/22)
4	Teafale Lenard, Jr. vs. UNC Wilmin (3/23/22)
3	Teafale Lenard, Jr. vs. Mercer (11/24/21)
3	Tyler Millin at Murray State (12/4/21)
3	Teafale Lenard, Jr. at UAB (2/5/22)
3	Teafale Lenard, Jr. vs. UTEP (2/21/22)
2	Several times

Steals 5......Camryn Weston vs. Abilene Christian (3/23/22) 4.....Josh Jefferson vs. Brescia (11/9/21) 4.....Josh Jefferson at Chattanooga (12/22/21) 4.....Sosh Jefferson vs. Florida Atlantic (1/13/22) 3.....Several times

3-Point Field Goals Made

7	Josh Jefferson at WKU (1/29/22)
5	Josh Jefferson at Murray State (12/4/21)
	Josh Jefferson vs. Coastal Carolina (12/19/21)
5	Josh Jefferson vs. Florida Atlantic (1/13/22)
4	Several Times

TEAM LAST TIME...

100 POINTS BY A TEAM »

MT......119 vs. Maryville (11/5/19) Opponent......102 vs. UAB (3/11/22)

WIN BY 30 OR MORE »

MT......76-46 vs. Boston U (3/21/22) Opponent.......50-80 at Florida Atlantic (3/4/21)

WIN BY 40 OR MORE »

MT......96-48 vs. Bryan College (11/27/21) Opponent......40-109 at No. 7 Tennessee (11/20/07)

OVERTIME GAME »

MT win	66-59 vs. UTEP (3/10/22)
Opponent win	

4 PLAYERS WITH 10 OR MORE POINTS » MT.....vs. Abilene Christian (3/22/22) Opponent.....at Old Dominion (3/5/22)

5 PLAYERS WITH 10 OR MORE POINTS » MT.....vs. Coastal Carolina (12/19/21) Opponent......at FAU (2/19/22)

6 PLAYERS WITH 1	O OR MORE POINTS »
MT	vs. Mercer (11/24/21)
Opponent	vs. Rhode Island (12/29/19)

2 PLAYERS WITH 20 OR MORE POINTS » MT.....vs. UAB (3/11/22) Opponent.....vs. UNCW (3/23/22)

3 PLAYERS WITH 20	O or More Points »
MT	at Florida Atlantic (1/16/20)
Opponent	vs. UT-Martin (2/26/96)

2 PLAYERS WITH 10	OR MORE REBOUNDS »
MT	at WKU (2/14/19)
Opponent	vs. UAB (3/11/22)

2 P LAYERS WITH	DOUBLE-DOUBLES »
MT	vs. Milligan (11/9/18)
Opponent	at Murray State (12/4/21)

40 or More Field Goals »

MT	45 vs. Maryville (11/5/19)
Opponent	42 at Marshall (2/12/21)

70 or More Field	GOAL ATTEMPTS »
MT	
Opponent	71 vs. UAB (3/11/22)

80 or More	FIELD GOAL ATTEMPTS »
MT	84 vs. Montreat College (11/27/96)
Opponent	92 vs. New Mexico St. (1/10/02)

50% FROM THE FIELD »

10 or More 3-Pointers » MT......10 vs. Abilene Christian (3/22/22) Opponent.......11 vs. UAB (3/11/22)

15 or More 3-Pointers » MT...... 15 at UAB (2/5/22) Opponent....... 15 at Marshall (2/13/21)

30 or More 3-Point Attempts » MT......30 vs. UAB (3/11/22) Opponent.......31 vs. UAB (3/11/22)

20 or More Free Throws » MT......34 vs. UNCW (3/23/22) Opponent.......36 vs. UNCW (3/23/22)

30 or More Free Throws »

5 or Fewer Free Throws » MT......5 vs. WKU (2/26/22) Opponent.......3 at Old Dominion (2/27/21)

30 or More Free Throw Attempts MT......46 vs. UNCW (3/23/22) Opponent......43 vs. UNCW (3/23/22)

40 or More Free Throw Attempts » MT......46 vs. UNCW (3/23/22) Opponent......43 vs. UNCW (3/23/22)

45 or More Rebounds »

MT	52 vs. UNCW (3/23/22)
Opponent	45 at Florida Atlantic (3/5/21)

50 or More Rebounds »

MT	52 vs. UNCW (3/23/22)
Opponent	50 at Old Dominion (1/2/20)

20 or More Assists »

MT	
Opponent	

10 OR MORE BLOCKS »

MT	10 vs. Murray State (12/4/21)
Opponent	11 vs. Syracuse (3/20/16)

10 or More Steals » MT......11 vs. Abilene Christian (3/22/22) Opponent.......11 at UAB (2/5/22)

15 OR MORE TURNOVERS »

MT	
Opponent	16 vs. Abilene Christian (3/22/22)

5 OR FEWER TURNOVERS »

MT	4 vs. Mars Hill (11/13/19)
Opponent	5 vs. UNCW (3/23/22)

INDIVIDUAL LAST TIME...

30 OR MORE POINTS»

MT...... 30, Josh Jefferson vs. Charlotte (2/13/22) Opponent....... 40, Jordan Walker, UAB (3/11/22)

40 or More Points »

MT.....41, Milton Dean vs. Southeast Missouri (1/14/94) Opponent......40, Jordan Walker, UAB (3/11/22)

10 or More Field Goals »

MT.....11, Josh Jefferson at Murray State (12/4/21) Opponent......11, Jordan Walker, UAB (3/11/22)

15 or More Field Goals »

MT...... 15, Greg Joyner vs. Murray State (1/23/78) Opponent 16, Bubba Wells, Austin Peay (1/23/97)

20 or More Field Goal Attempts » MT......21, DeAndre Dishman vs. UAB (3/11/22) Opponent......20, Mike Okauru, UNCW (3/23/22)

25 or More Field Goal Attempts » MT.....25, Nick King at Charlotte (2/3/18) Opponent......29, Jordan Walker, UAB (3/11/22)

80% FROM THE FIELD (MIN. 6 AT-TEMPTS) »

90% From the Field (Min. 6 Attempts) »

MT..... 1.000, Tyson Jackson at Ole Miss (12/14/19) Opponent...... 1.000, Milos Supica, Charlotte (2/6/21)

100% From the Field (Min. 6 Attempts) »

MT...... 7-7, Tyson Jackson at Ole Miss (12/14/19) Opponent....... 6-6, Milos Supica, Charlotte (2/6/21)

5 OR MORE 3-POINTERS »

MT...... 7, Josh Jefferson vs. WKU (1/29/22) Opponent......5, Cameron Steele, ACU (3/22/22)

6 or More 3-Pointers »

MT...... 7, Josh Jefferson vs. WKU (1/29/22) Opponent......6, Michael Ertel, UAB (3/11/22)

8 OR MORE 3-POINTERS »

10 OR MORE 3-POINT ATTEMPTS »

 80% FROM THREE (MIN. 4 ATTEMPTS) » MT...... 1.000, Jalen Jordan at Marshall (2/13/21) Opponent..... 800, David Jean-Baptiste, UTC (12/22/21)

100% From Three (Min. 4 Attempts)» MT......1.000, Jalen Jordan at Marshall (2/13/21) Opponent..... 1.000, Thomas Bell, North Texas (3/10/21)

10 or More Free Throws »

MT...... 14, Donovan Sims vs. UNCW (3/23/22) Opponent... 14, J. Sims; 10, M. Okauru, UNCW (3/23/22)

100% FREE THROWS (MIN. 6 AT-TEMPTS) » MT...... 11-11, Donovan Sims vs. Marshall (2/24/22)

Opponent......9-9, Coryon Mason, ACU (3/23/22)

20 or More Rebounds » MT......20, Shawn Jones vs. Maine (12/29/13) Opponent......20, Lorenzo Coleman, Tenn. Tech (2/8/97)

5 or More Offensive Rebounds » MT......5, DeAndre Dishman vs. UAB (3/11/22) Opponent.......6, Austin Trice, Old Dominion (3/5/22)

10 or More DEFENSIVE REBOUNDS » MT......11, James Hawthorne at WKU (2/14/19) Opponent 11, Tyler Stevenson, Southern Miss (1/22/22)

5 or More Steals » MT......5, Camryn Weston vs. ACU (3/23/22) Opponent......5, Camron Justice, WKU (2/26/22)

Two Consecutive 20-Point Games »

MT.....Jalen Jordan vs.Marshall (2/12/21) and Marshall (2/13/21)

THREE CONSECUTIVE 20-POINT GAMES » MT...... Antonio Green vs. Rhode Island (12/30/18), FIU (1/3/19) and Florida Atlantic (1/5/19)

Four Consecutive 20-Point Games » MT...... Antonio Green vs.

........Ole Miss (12/21/18), Rhode Island (12/30/18), FIU (1/3/19) and Florida Atlantic (1/5/19)

SIX CONSECUTIVE 20-POINT GAMES »

MT......Nick King vs.Belmont (11/16/17), Tennessee State (11/18/17), FGCU (11/21/17), FGCU (12/2/17), Vanderbilt (12/6/17) and Ole Miss (12/9/17)

SEVEN CONSECUTIVE 20-POINT GAMES » MT......Nick King vs. Murray State (11/13/17), Belmont (11/16/17), Tennessee State (11/18/17), FGCU (11/21/17), FGCU (12/2/17), Vanderbilt (12/6/17) and Ole Miss (12/9/17)

Two Consecutive 10-Rebound Games »

MT	Reagie Scurry vs.
Lees-McRae (11/6/	55 /

THREE CONSECUTIVE 10-REBOUND GAMES »

MT......Nick King vs. North Texas (2/10/18), Southern Miss (2/15/18) and LA Tech (2/17/18)

FOUR CONSECUTIVE 10-REBOUND GAMES MT......Nick King vs. FIU (1/4/18), Florida Atlantic (1/6/18), LA Tech (1/11/18) and Southern Miss (1/13/18)

Two Consecutive Double-Doubles

MTReggie Scurry v	s.
Lees-McRae (11/6/18) and Milligan (11/9/18	3)

THREE CONSECUTIVE DOUBLE-DOUBLES »

MT.....Nick King vs. North Texas (2/10/18), Southern Miss (2/15/18) and LA Tech (2/17/18)



Deinte	12 Duran (11/27/21)
POINTS	
Field Goals	5 vs. Bryan (11/27/21)
3-PT Field Goals .	
Free Throws	3 vs. Charlotte (2/13/22)
Rebounds	8 at Rice (1/6/22)
Assists	4 vs. FAU(1/13/22)
Blocks	3 at Murray State (12/4/21)
	2 vs. UT Martin (12/1/21)
Minutes	

CAREER HIGHS

Points	13 (twice)
Field Goals	6 vs. Mars Hill (11/13/19)
3-PT Field Goal	s3 (three times)
Free Throws	
Rebounds	
Assists	. 4 vs. Florida Atlantic (1/13/22)
Blocks	3 at Murray State (12/4/21)
Steals	
Minutes	

SUPERLATIVES

	Season	Career
10+ Point Games	3	8
20+ Point Games	0	0
10+ Rebound Games	0	0
Double-Doubles	0	0

» TYLER MILLIN

F // So. // 6-7 // 205

Calera, Ala. // Calera HS // The Skill Factory

MILLIN NOTEBOOK

 Averaged 18 points and eight rebounds in his career at Calera High School

• Played one year at The Skill Factory, averaging 14 points, seven rebounds and three assists

• Tallied 3.6 points and 2.2 boards per game in his rookie campaign as a Blue Raider

• Followed up that performance with 3.5 points and 2.2 rebounds per contest in 2020-21

• Averaged personal bests in 2020-21-22 with 5.1 points and 3.2 rebounds per game while starting 23 of 34 games played

Scored the basket that put the Blue Raiders up 20 points in the second half against Murray State (12/2/20)
Tied career highs for points (12) and rebounds (8) and

notched his first steal of the season in 27 minutes against Ole Miss (12/16/20)

• Scored a career-high 13 points in the game two win over

Charlotte (2/6/21), going 3-for-3 from beyond the arc • Made his first career start in the season opener against Brescia (11/9/21)

• Started the first three games of the season but has been first off the bench in each game since missing the SFA/ Cancun trip due to pancreatitis

• Blocked a career-high three shots at Murray State (12/4/21)

• Equaled a personal best with eight rebounds at Rice (1/Ġ/22)

• Tied for the team lead and doubled his personal best with four assists against FAU (1/13/22)

MILLIN GAME-BY-GAME												
Date	Opponent	Min	FG	3FG	FT	0-D-T	PF	Α	T0	В	S	TP
11/9	Brescia	19	4-7	0-2	0-0	2-0-2	2	1	1	0	1	8
11/12	Bethune-Cookman	20	0-3	0-1	1-2	2-2-4	0	2	1	0	1	1 8
11/16	Winthrop	17	2-4	2-4	2-2	1-5-6	2	0	2	1	0	8
11/19	at Stephen F. Austin					-DNP-						
11/23	vs. Rider					-DNP-						
11/24	vs. Mercer					-DNP-						
11/27	Bryan	18	5-8	1-3	2-4	1-1-2	2	2	2	1	0	13
12/1	UT Martin	28	3-4	3-3	2-2	0-3-3	2	0	5	1	2	11
12/4	at Murray State	19	3-4	0-1	0-0	1-2-3	5	0	1	3	0	6 9 0 1
12/11	at UT Martin	19	3-7	1-3	2-2	2-3-5	5	0	1	0	0	9
12/15	at Ole Miss	14	0-2	0-0	0-0	0-3-3	0	0	1	1	0	0
12/19	Coastal Carolina	17	0-4	0-4	1-2	0-3-3	1	1	2	0	0	1
12/22	at Chattanooga	22	2-4	0-2	0-0	0-2-2	0	1	1	0	0	4
1/6	at Rice	22	2-6	1-3	0-0	3-5-8	2	0	2	0	0	5
1/8	at North Texas	16	1-3	0-2	0-0	1-2-3	1	0	0	0	0	2
1/13	Florida Atlantic	28	4-8	1-5	0-0	2-4-6	3	4	0	1	0	9
1/15	FIU	18	1-4	0-2	0-0	0-2-2	4	0	1	0	0	2
1/22	Southern Miss	14	0-1	0-0	2-2	1-2-3	3	0	0	1	0	4 5 9 2 2 2 2 0 8 5 5 2 11
1/27	at Marshall	14	1-2	0-0	0-0	0-1-1	3	0	0	0	1	2
1/29	at WKU	17	0-2	0-1	0-0	1-2-3	2	0	1	0	0	0
2/5	at UAB	23	3-6	2-3	0-0	2-2-4	1	1	0	0	0	8
2/7	UTSA	23	2-4	1-2	0-0	0-2-2	3	0	0	0	1	5
2/10	Old Dominion	24	1-4	0-3	0-0	0-2-2	1	0	0	0	0	2
2/13	Charlotte	21	3-6	2-3	3-3	1-5-6	3	0	2	0	0	11
2/17	at FIU	28	3-7	0-3	1-1	2-2-4	1	2	2	0	1	7 8 9 0 8 6 3 1
2/19	at Florida Atlantic	32	3-5	2-3	0-0	0-2-2	3	0	0	0	1	8
2/21	UTEP	29	3-6	3-5	0-1	1-5-6	3	2	0	0	0	9
2/24	Marshall	13	0-1	0-1	0-0	0-0-0	1	0	1	0	0	0
2/26	WKU	21	3-6	2-2	0-0	0-2-2	2	0	1	1	0	8
3/2	at Charlotte	23	2-4	2-3	0-0	0-1-1	5	0	1	1	0	6
3/5	at Old Dominion	14	1-4	1-3	0-0	0-0-0	4	0	2	0	1	3
3/10	vs. UTEP	24	0-1	0-1	1-2	1-4-5	1	0	1	0	0	1
3/11	vs. UAB	17	0-2	0-1	0-0	1-1-2	2	1	0	0	1	0
<u>3/19</u>	vs. California Baptist	15	0-1	0-0	0-0	0-3-3	1	0	0	0	0	0
3/21	vs. Boston U	28	3-3	1-1	0-0	0-2-2	1	1	1	0	0	7
3/22	vs. Abilene Christian	23	3-5	2-3	1-2	0-2-2	3	1	1	1	1	9 6
3/23	vs. UNC Wilmington	30	1-3	0-2	4-8	2-4-6	3	1	0	0	0	6

MILLIN OVERALL CAREER STATS

Year	GP-GS	Min	Avg	FG-A	Pct	3FG-A	Pct	FT-A	Pct	Off-Def-Tot	Avg	PF-FO	A	T0	Blk	Stl	Pts	Avg
2019-20	26-0	314	12.2	34-91	.374	10-49	.204	15-39	.385	17-40-57	2.2	39-1	9	20	8	8	93	3.6
2020-21	23-0	269	11.7	31-90	.344	13-41	.317	6-11	.545	25-26-51	2.2	28 - 1	2	14	3	5	81	3.5
<u>2021-22</u>	34-23	711	20.9	62-141	.440	27-75	.360	22-33	.667	27-81-108	3.2	75-3	20	33	12	11	173	5.1
Total	83-23	1295	15.6	127-322	.394	50-165	.303	43-83	.518	69-147-216	2.6	142-5	31	67	23	24	347	4.2



Points	
Field Goals	11 vs. UAB (3/11/22)
3-PT Field Goals	
Free Throws	
Rebounds	11 vs. Mercer (11/24/21)
Assists	7 at Murray State (12/4/21)
Blocks	2 (three times)
Steals	
Minutes	

CAREER HIGHS

Points	
Field Goals	11 vs. UAB (3/11/22)
3-PT Field Goals	
Free Throws	7 (seven times)
Rebounds*	12 vs. Jacksonville (12/2/17)
	.7 at Murray State (12/4/21)
Blocks *4 v	vs. SIU Edwardsville (1/4/18)
Steals*	*6 at Murray State (1/27/18)
Minutes	47 vs. UAB (3/11/22)
*Occurred while play	ving at Eastern Kentucky

SUPERLATIVES

	Season	MT	Career
10+ Point Games	18	25	55
20+ Point Games	1	1	2
10+ Rebound Games	2	2	4
Double-Doubles	1	1	3

2 » DEANDRE DISHMAN

F// R-Jr. // 6-6 // 235

Lexington, Ky. // Bryan Station HS // Eastern Kentucky

DISHMAN NOTEBOOK

• Played in the prestigious Ohio-Kentucky All-Star Game his senior season at Bryan Station HS

• Started 30 of 57 games in his two seasons at Eastern Kentucky, averaging 11.7 points and 6.2 rebounds per game as a sophomore while converting a team-high 57 percent of his field goal attempts

• Redshirted during the 2018-19 season due to NCAA transfer rules

• Missed the entire 2019-20 season due to a knee injury suffered in MT's summer foreign tour in Costa Rica

• Made his Blue Raider debut in a start against Omaha (11/26/20) in the Gulf Coast Showcase

• Posted season highs in points (16), field goals (8) and steals (3) in a home loss to Chattanooga (12/7/20)

• Pulled down a season-high 9 rebounds in game two

against Western Kentucky (1/24/21)

• Shot .527 from the floor in 2021-22 while starting all

37 games, setting a new record for starts in a season by a Blue Raider along with Donovan Sims and Eli Lawrence

- Scored a team-high 16 points against Winthrop, tying his highest total in a Blue Raider uniform (11/16/21)
- Recorded the first double-double of his Blue Raider career
- with 12 points and 11 rebounds against Mercer (11/24/21) • Named Cancun Challenge All-Tournament

• Recorded a career-high seven assists at Murray State (12/4/21)

• Came one point shy of a double-double with nine points and 10 rebounds in a win at FIU (2/17/22)

• Scored a career-high 25 points and was one rebound short of a double-double in the C-USA Semifinals against UAB (3/11/22)

Named to the Conference USA All-Tournament Team

DISHMAN GAME-BY-GAME

Date	Opponent	Min	FG	3FG	FT	0-D-T	PF	Α	TO	В	S	TP
11/9	Brescia	18	3-4	0-0	2-2	0-0-0	0	1	2	0	1	8
11/12	Bethune-Cookman	31	3-5	0-0	4-6	0-2-2	3	3	0	0	1	10
11/16	Winthrop	31	6-9	0-0	4-4	1-3-4	4	0	5	0	2	16
11/19	at Stephen F. Austin	25	0-1	0-0	1-4	2-1-3	3	4	2	0	0	1
11/23	vs. Rider	31	2-6	0-0	2-8	4-5-9	1	3	5	0	3	6
11/24	vs. Mercer	26	4-4	0-0	4-8	1-10-11	2	3	3	1	1	12
11/27	Bryan	13	0-0	0-0	0-0	0-1-1	1	1	0	0	0	0
12/1	UT Martin	28	1-6	0-0	4-4	3-0-0	0	0	1	1	1	6
12/4	at Murray State	33	1-5	0-0	2-2	1-5-6	3	7	5	1	0	4
12/11	at UT Martin	28	4-8	0-0	7-11	3-3-6	2	2	2	1	3	15
12/15	at Ole Miss	21	3-5	0-0	0-0	2-4-6	3	2	3	0	0	6
12/19	Coastal Carolina	26	3-4	0-0	2-2	3-1-4	3	3	3	0	0	8
12/22	at Chattanooga	23	4-8	0-0	1-2	0-2-2	2	1	2	1	0	9
1/6	at Rice	28	6-11	0-1	0-0	2-4-6	0	2	1	1	2	12
1/8	at North Texas	26	3-9	0-0	3-4	3-3-6	4	3	2	0	1	
1/13	Florida Atlantic	24	1-4	0-0	3-4	3-2-5	0	3	3	0	0	9 5 2
1/15	FIU	25	1-4	0-0	0-0	5-0-5	2	2	1	1	0	2
1/22	Southern Miss	27	2-6	0-0	5-8	2-3-5	1	2	3	1	1	9
1/27	at Marshall	21	5-8	0-0	6-7	2-3-5	4	2	2	1	3	16
1/29	at WKU	27	4-8	0-0	2-2	0-2-2	4	4	0	1	1	10
2/5	at UAB	24	5-7	0-0	0-1	1-2-3	1	0	0	0	2	10
2/7	UTSA	28	6-11	0-0	6-7	2-3-5	0	1	3	1	1	18
2/10	Old Dominion	22	1-6	0-0	1-2	3-3-6	2	1	0	2	1	3
2/13	Charlotte	29	4-6	0-0	2-3	2-5-7	1	2	0	2	0	10
2/17	at FIU	29	4-7	0-0	1-2	2-8-10	3	2	1	2	2	9
2/19	at Florida Atlantic	33	6-11	0-0	2-3	1-2-3	2	2	2	0	2	14
2/21	UTEP	22	2-5	0-0	1-5	0-4-4	2	3	1	0	0	5 8
2/24	Marshall	29	3-4	0-0	2-3	0-1-1	1	0	3	1	0	8
2/26	WKU	28	5-8	0-0	0-0	2-5-7	1	2	5	1	2	10
3/2	at Charlotte	30	2-4	0-0	2-2	0-8-8	2	3	3	1	3	6
3/5	at Old Dominion	30	2-3	0-0	3-4	0-2-2	2	4	3	0	2	7
3/10	vs. UTEP	37	7-13	0-0	4-6	2-5-7	0	2	4	0	0	18
3/11	vs. UAB	47	11-21	0-0	3-5	5-4-9	4	4	1	0	0	25
3/19	vs. California Baptist	31	5-9	0-0	7-9	2-4-6	1	4	4	0	1	17
3/21	vs. Boston U	22	6-11	0-0	0-1	1-5-6	2	0	0	0	2	12
3/22	vs. Abilene Christian	26	5-9	0-0	1-5	1-3-4	3	1	4	1	1	11
3/23	vs. UNC Wilmington	34	7-10	0-0	3-4	0-2-2	5	1	3	0	0	17

DISHMAN OVERALL CAREER STATS

Year	GP-GS	Min	Avg	FG-A	Pct	3FG-A	Pct	FT-A	Pct	Off-Def-Tot	Avg	PF-FO	A	T0	Blk	Stl	Pts	Avg
*2016-17	27-7	498	18.4	64-104	.615	0-0	.000	32-58	.552	41-80-121	4.5	53-1	20	33	12	19	160	5.9
*2017-18	30-23	820	27.3	130-229	.568	0-1	.000	92-145	.634	66-120-186	6.2	71-0	32	51	23	28	352	11.7
2020-21	23-23	541	23.4	57-146	.390	0-1	.000	30-52	.577	33-71-104	4.5	36-0	23	34	5	34	144	6.3
2021-22	37-37	1016	27.5	137-260	.527	0-1	.000	90-140	.643	61-120-181	4.9	74-1	80	83	21	39	364	9.8
MT	60-60	1557	25.9	194-406	.478	0-2	.000	120-192	.625	95-191-286	4.8	110-1	103	117	26	73	508	8.5
Total	117-90	2875	24.6	388-739	.525	0-3	.000	244-395	.618	202-391-593	5.1	234-2	155	201	61	120	1020	8.7
VDL L																		

*Played season at Eastern Kentucky



Points	
Field Goals	8 at Murray State (12/4/21)
Free Throws	
Rebounds	
	6 (three times)
Blocks	1 at WKU (1/29/22)
Steals	
Minutes	

CAREER HIGHS

Points	28 at Southern Miss (1/10/19)
Field Goals	12 at Southern Miss (1/10/19)
3-PT Field Goals	.8 at Florida Atlantic (1/16/20)
Free Throws	
Rebounds	
Assists	9 vs. Tulane (11/22/19)
Blocks	
Steals	.5 vs. Southern Miss (1/25/20)
Minutes	

SUPERLATIVES

	Season	Career
10+ Point Games	23	53
20+ Point Games	4	12
10+ Rebound Games	0	0
Double-Doubles	0	0

3 » DONOVAN SIMS

G // Sr. // 6-1 // 160

Murfreesboro, Tenn. // Blackman HS

SIMS NOTEBOOK

• Joined the Blue Raiders from Blackman HS in Murfreesboro where he helped his squad to a No. 1 ranking in the state during his junior campaign

• Averaged 1.7 points and 1.4 assists in limited time as a freshman before taking over the starting point guard role down the stretch with four starts in the final six games • Elevated his points per game average to 11.9 as a sophomore, making his increase the fourth-most in the nation and tops in Conference USA

 Averaged 8.8 points per game and topped the 100-assist mark in his third season playing for his hometown team • Averaged 5.3 points and 2.5 rebounds per game in limited action in 2020-21 after missing time with a knee injury •Became the 34th Blue Raider to reach 1,000 points in his career against Old Dominion (2/10).

• Shot 9-for-13 from the floor and 3-for-5 from long range to put up a season-high 21 points at Murray State (12/4)

• Scored a season-high 22 points and led the team with six rebounds and six assists while recording the first dunk of his career at Western Kentucky (1/29/22)

- Named 2021-22 Honorable Mention All-Conference
- Averaged 11.6 points, 4.5 rebounds and 2.7 assists per game, second on the team in each category

• Shot .882 from the free throw line, the third-highest season percentage on record by a Blue Raider (min 50 made) • Finished his career with 1,177 points, good for 19th on Middle Tennessee's career scoring list.

• Also ends his career tied for first in games played (140), tied for second in steals (156), third in games started (110), fifth in assists (349) and 3-point attempts (519), sixth in minutes (3,441), and seventh in 3-pointers made (177) • Set a new record for starts in a season with 37, along

with DeAndre Dishman and Eli Lawrence

SIMS GAME-BY-GAME

Date	Opponent	Min	FG	3FG	FT	0-D-T	PF	Α	T0	В	S	TP		
11/9	Brescia	16	2-7	1-4	0-0	2-0-2	1	3	2	0	0	5		
11/12	Bethune-Cookman	27	3-10	0-4	0-0	0-1-1	1	4	0	0	1	6		
11/16	Winthrop	30	4-14	3-10	5-6	1-1-2	1	2	1	0	1	16		
11/19	at Stephen F. Austin	16	2-4	0-0	0-0	0-1-1	3	2	2	0	1	4		
11/23	vs. Rider	27	3-13	1-7	4-4	1-6-7	1	3	5	0	1	11		
11/24	vs. Mercer	29	6-11	0-3	1-1	0-1-1	2	2	2	0	1	13		
11/27	Bryan	13	3-6	0-2	2-2	0-2-2	1	1	1	0	3	8		
12/1	UT Martin	26	5-9	2-4	3-3	0-7-7	2	4	2	0	0	15		
12/4	at Murray State	29	9-13	3-5	0-0	1-5-6	3	5	3	0	1	15 21		
12/11	at UT Martin	35	5-13	2-2	3-3	2-5-7	1	5	4	0	1	15		
12/15	at Ole Miss	30	2-10	1-5	0-0	1-5-6	1	2	2	0	1	5		
12/19	Coastal Carolina	28	3-11	1-4	4-4	0-3-3	0	2	2	0	1	11		
12/22	at Chattanooga	24	1-8	1-2	0-0	0-2-2	2	2	2	0	1	3		
1/6	at Rice	17	1-10	0-5	0-0	1-4-5	1	1	2	0	1	3		
1/8	at North Texas	26	4-11	0-4	4-5	0-7-7	0	1	1	0	0	12		
1/13	Florida Atlantic	22	2-9	1-3	0-0	0-3-3	2	1	0	0	1	5		
1/15	FIU	28	5-8	3-6	1-2	0-5-5	1	2	1	0	2	14		
1/22	Southern Miss	23	6-9	1-4	3-4	1-3-4	2	3	0	0	1	16		
1/27	at Marshall	34	7-16	3-6	0-0	0-7-7	1	1	2	0	0	17		
1/29	at WKU	33	7-11	2-5	6-6	1-5-6	1	6	6	1	2	22		
2/5	at UAB	28	5-16	3-8	0-1	0-3-3	1	3	3	0	1	13		
2/7	UTSA	23	6-8	2-2	0-0	1-3-4	1	2	2	0	0	14		
2/10	Old Dominion	29	5-10	2-5	0-0	2-4-6	1	3	2	0	1	12		
2/13	Charlotte	24	2-5	1-1	0-0	0-2-2	1	4	1	0	2			
2/17	at FIU	32	2-3	2-3	0-0	1-1-2	1	6	3	0	1	5 6 8		
2/19	at Florida Atlantic	28	3-6	0-1	2-2	0-6-6	2	3	1	0	2	8		
2/21	UTEP	28	7-10	3-3	0-0	0-2-2	2	1	2	0	1	17		
2/24	Marshall	27	1-9	0-5	11-11	1-3-4	2	1	3	0	2	13		
2/26	WKU	18	0-8	0-6	0-0	0-7-7	0	4	1	0	2	0		
3/2	at Charlotte	32	3-9	3-7	1-2	1-4-5	1	1	3	0	1	10		
3/5	at Old Dominion	28	6-11	4-7	2-2	1-4-5	2	1	3	0	0	18		
3/10	vs. UTEP	37	2-11	0-3	3-3	1-7-8	0	0	1	0	1	7		
3/11	vs. UAB	48	5-15	3-9	8-10	3-6-9	1	3	1	0	2	21		
3/19	vs. California Baptist	32	3-6	1-2	2-2	0-3-3	0	2	1	1	2	9		
3/21	vs. Boston U	30	6-12	0-3	1-1	1-5-6	2	6	1	0	3	13		
3/22	vs. Abilene Christian	29	6-10	3-6	2-3	0-4-4	1	5	0	0	2	17		
3/23	vs. UNC Wilmington	48	5-17	3-9	14-16	3-5-8	2	3	1	0	0	27		
		TD CTATC												

SIMS OVERALL CAREER STATS

Year	GP-GS	Min	Avg	FG-A	Pct	3FG-A	Pct	FT-A	Pct	Off-Def-Tot	Avg	PF-FO	Α	T0	Blk	Stl	Pts	Avg
2017-18	28-4	260	9.3	16-31	.516	8-18	.444	7-8	.875	1-29-30	1.1	19-0	39	18	3	12	47	1.7
2018-19	29-29	949	32.7	125-292	.428	55-152	.362	41-55	.745	13-110-123	4.2	51-0	88	67	2	45	346	11.9
2019-20	31-31	892	28.8	93-260	.358	47-142	.331	41-57	.719	9-86-95	3.1	64-1	100	77	4	46	274	8.8
2020-21	15-9	302	20.3	24-76	.316	12-42	.285	19-25	.760	4-33-37	2.5	21 -0	22	28	1	10	79	5.3
2021-22	37-37	1037	28.0	147-369	.398	55-165	.333	82-93	.882	26-142-168	4.5	47-0	100	69	2	43	431	11.6
Total	140-110	3441	24.6	405-1028	.394	177-519	.341	190-238	.798	53-400-453	3.2	202-1	349	259	12	156	1177	8.4



CAREER HIGHS

Points 12 vs. Coastal Carolina (12/19/21)
Field Goals 4 vs. Mercer (11/24/21)
3-PT Field Goals2 (twice)
Free Throws 8 vs. Coastal Carolina (12/19/21)
Rebounds6 at WKU (1/29/22)
Assists 1 (12 times)
Blocks 4 at Ole Miss (12/15/21)
Steals 2 (five times)
Minutes 39 vs. UAB (3/11/22)

SUPERLATIVES

	Season	Career
10+ Point Games	2	2
20+ Point Games	0	0
10+ Rebound Games	0	0
Double-Doubles	0	0

4 » JUSTIN BUFFORD

F // Fr. // 6-6 // 185

Selma, Ala. // Montgomery Catholic HS // Shelton State CC

BUFFORD NOTEBOOK

• Put up 26.7 points, 11.0 rebounds and 4.4 assists per game as a senior at Montgomery Catholic

• Earned First Team All-State honors as well as First Team All-County and Metro Player of the Year accolades while finishing runner-up for Class 3A Player of the Year

• Averaged 12.5 points and 6.1 rebounds per game in his lone season of junior college basketball at Shelton State while shooting 51.1 percent from the floor

 Scored a season-high 21 points at Coastal Alabama-South (4/2/21)

• Had a seven-game stretch in which he went 12-23 (52.2 pct) from 3-point distance (2/18-3/9/21)

 Made his NCAA debut with six points against Brescia (11/9/21)

• Started the first game of his career at Stephen F. Austin (11/9/21)

• Scored 11 points in the first half of a victory over Mercer

• His four blocked shots at Ole Miss (12/15/21) were the most by a Blue Raider this season

- Scored a season-high 12 points including an 8-9 performance at the free throw line - in a win over Coastal Carolina (12/19/21)
- Returned to the starting lineup at Charlotte in place of an injured Josh Jefferson (3/2/22)
- Finished the season with averages of 3.9 points and 2.6 rebounds while starting 15 games and playing in all 37
- Shot .412 from the floor and .311 from 3-point range.

		BUFFO	RD G	AME-B	Y-GAN	ΛE						
Date	Opponent	Min	FG	3FG	FT	0-D-T	PF	Α	TO	В	S	TP
11/9	Brescia	17	2-2	1-1	1-2	0-2-2	0	0	0	1	0	6
11/12	Bethune-Cookman	11	1-2	0-0	0-1	0-1-1	0	0	1	1	1	<u>2</u> 7
11/16	Winthrop	23	2-2	1-1	2-3	1-2-3	1	1	0	0	1	7
11/19	at Stephen F. Austin	20	0-4	0-2	0-0	0-1-1	4	1	1	1	0	0
11/23	vs. Rider	26	0-5	0-3	0-0	3-2-5	5	0	2	0	2	0
11/24	vs. Mercer	12	4-4	2-2	1-2	1-1-2	4	0	0	0	0	11
11/27	Bryan	16	2-4	1-1	0-0	1-2-3	2	0	0	1	0	5
12/1	UT Martin	16	0-3	0-1	0-0	0-1-1	2	0	0	0	2	0
12/4	at Murray State	8	0-2	0-1	0-0	0-0-0	2	0	0	1	0	0
12/11	at UT Martin	12	1-1	1-1	0-0	0-0-0	2	1	1	0	0	3
12/15	at Ole Miss	26	2-5	0-1	0-0	2-1-3	4	0	0	4	0	4
12/19	Coastal Carolina	24	2-6	0-3	8-9	1-2-3	1	1	0	0	1	12
12/22	at Chattanooga	23	1-4	0-1	1-2	0-2-2	1	0	0	1	1	3
1/6	at Rice	12	0-1	0-1	0-0	0-2-2	3	1	1	1	0	0
1/8	at North Texas	21	2-4	1-2	0-0	2-0-2	2	0	2	0	1	5
1/13	Florida Atlantic	10	0-2	0-0	0-0	0-0-0	2	0	2	0	2	0
1/15	FIU	21	0-2	0-1	0-0	1-4-5	1	1	0	1	0	0
1/22	Southern Miss	26	1-3	0-2	4-6	1-3-4	3	0	0	1	1	6
1/27	at Marshall	23	2-4	0-1	1-1	1-2-3	2	0	0	0	0	5
1/29	at WKU	21	2-3	0-0	0-0	1-5-6	3	1	0	0	1	4
2/5	at UAB	15	1-2	0-0	1-2	1-2-3	5	1	0	0	0	3
2/7	UTSA	17	0-1	0-0	2-2	2-2-4	2	0	1	1	0	2
2/10	Old Dominion	19	0-1	0-1	3-3	1-1-2	2	0	0	1	0	3
2/13	Charlotte	16	1-2	0-0	0-0	1-1-2	1	0	0	0	0	2 5
2/17	at FIU	11	2-5	1-1	0-0	2-1-3	1	0	2	0	0	5
2/19	at Florida Atlantic	5	0-0	0-0	0-0	0-0-0	3	0	1	0	0	0
2/21	UTEP	12	1-4	1-3	0-0	0-3-3	1	0	0	0	0	3
2/24	Marshall	26	1-4	0-2	3-4	3-1-4	1	1	0	0	0	5
2/26	WKU	18	3-6	1-3	0-1	1-2-3	1	1	1	1	0	7
3/2	at Charlotte	22	0-0	0-0	0-0	1-2-3	1	1	1	0	0	0
3/5	at Old Dominion	17	1-1	0-0	1-1	0-1-1	4	0	0	1	1	3
3/10	vs. UTEP	21	1-4	0-0	0-1	3-2-5	1	1	1	0	2	2
3/11	vs. UAB	39	3-5	1-3	0-2	1-4-5	3	0	0	1	1	
3/19	vs. California Baptist	24	2-4	0-1	2-2	0-3-3	3	0	0	1	2	6
3/21	vs. Boston U	15	3-5	2-4	0-0	0-0-0	0	0	0	1	0	8
3/22	vs. Abilene Christian	17	2-3	1-1	1-1	0-1-1	2	0	0	0	2	6
3/23	vs. UNC Wilmington	30	2-4	0-1	4-7	3-2-5	3	0	0	1	0	8

RIIFFORD OVERALL CARFER STATS

Year	GP-GS	Min	Avg	FG-A	Pct	3FG-A	Pct	FT-A	Pct	Off-Def-Tot	Avg	PF-FO	A	T0	Blk	Stl	Pts	Avg
2021-22	37-15	695	18.8	47-114	.412	14-45	.311	35-52	.673	34-61-95	2.6	78-2	12	17	22	21	143	3.9
Total	37-15	695	18.8	47-114	.412	14-45	.311	35-52	.673	34-61-95	2.6	78-2	12	17	22	21	143	3.9



Points	
Field Goals	
3-PT FG	4 at UAB (2/5/22)
Free Throws	5 (four times)
Assists	2 (four times)
	2 (four times)
Steals	

CAREER HIGHS

Field Goals	
3-PT Field Goals	7 at UTSA (2/1/20)
Free Throws	5 (five times)
Rebounds	
Assists	. 4 at Marshall (2/12/21)
Blocks	2 (four times)
Steals	
	44 vs. UAB (3/11/22)

SUPERLATIVES

	Season	Career
10+ Point Games	21	29
20+ Point Games	1	2
10+ Rebound Games	1	2
Double-Doubles	0	1

5 » ELI LAWRENCE

G // So. // 6-5 // 185

Atlanta, Ga. // Tri-Cities HS

LAWRENCE NOTEBOOK

- Averaged 22 points and 10 rebounds in his career at Tri-Cities HS
- Played half of a season at Washington Academy before enrolling at Middle Tennessee in January of 2019
- Led all MT freshmen with 5.9 points per outing as a rookie in 2019-20, which included a 27-point outburst at UTSA (2/1/20)
- Was a major player for the Blue Raiders off the bench with 8 points (1/8/21) and 9 points (1/9/21) in a C-USA opening series split vs. FIU
- Made his first career start in game one against Western Kentucky (1/23/21) and scored a season-high 14 points in a career-high 30 minutes
- Averaged 5.1 points and 2.9 rebounds per game as a sophomore in 2020-21
- Recorded season highs with 18 points, seven rebounds and three steals and a career high with two blocks at

- Stephen F. Austin (11/19/21)
- Named MVP of the Cancun Challenge Mayan Division
 Scored his second-highest single-game total with 2
- Scored his second-highest single-game total with 21 points and tied a season high with seven rebounds at UT Martin (12/11/21)
- Tied a career high with 10 rebounds against FIU (1/15/22) • Scored 13 consecutive points in a matter of three minutes
- on his way to an 18-point, seven-rebound, three-steal performance against Old Dominion (2/10)
- Put up 19 points and seven rebounds in a C-USA quarterfinal win over UTEP (3/10)
- Averaged 10.8 points and 4.3 rebounds per game
- Led the Blue Raiders with 47 steals
- Started all 37 games, setting a new program record along with DeAndre Dishman and Donovan Sims

LAWRENCE GAME-BY-GAME

Date	Opponent	Min	FG	3FG	FT	0-D-T	PF	Α	T0	В	S	TP	
11/9	Brescia	15	5-7	2-4	0-0	0-3-3	0	1	0	0	2	12	
11/12	Bethune-Cookman	16	3-7	2-4	0-0	1-3-4	2	1	3	0	2	8	
11/16	Winthrop	29	4-9	0-3	0-1	0-6-6	1	0	0	0	2	8	
11/19	at Stephen F. Austin	29	6-14	1-7	5-6	2-5-7	3	0	1	2	3	8 8 18	
11/23	vs. Rider	25	5-12	3-7	2-4	2-4-6	4	1	1	0	2	15	
11/24	vs. Mercer	34	4-11	3-5	2-2	0-6-6	2	2	1	0	0	13	
11/27	Bryan	14	1-3	1-3	3-3	0-3-3	1	1	0	1	1	15 13 6	
12/1	UT Martin	30	8-18	2-8	1-3	1-4-5	2	2	0	1	2	19 13	
12/4	at Murray State	27	5-15	3-9	0-0	1-3-4	4	1	1	2	0	13	
12/11	at UT Martin	28	7-9	3-5	4-7	2-5-7	3	1	3	0	2	21	
12/15	at Ole Miss	23	0-9	0-7	1-2	0-2-2	2	1	3	0	0	1	
12/19	Coastal Carolina	24	4-8	1-3	1-3	2-2-4	1	2	0	0	1	10	
12/22	at Chattanooga	18	1-5	0-4	0-0	0-1-1	3	2	0	0	0	10 2 13 2 9 7	
1/6	at Rice	24	5-14	3-6	0-0	2-2-4	5	1	0	0	2	13	
1/8	at North Texas	22	1-5	0-2	0-0	0-0-0	4	0	0	0	3	2	
1/13	Florida Atlantic	18	4-10	1-4	0-0	2-1-3	1	1	0	1	1	9	
1/15	FIU	29	2-9	1-6	2-2	1-9-10	2	0	3	1	2	7	
1/22	Southern Miss	23	2-9	0-7	0-0	2-4-6	1	1	1	0	0	4	
1/27	at Marshall	26	4-5	2-3	0-2	1-1-2	1	1	0	0	0	10	
1/29	at WKU	24	3-6	1-3	0-0	1-1-2	2	1	3	2	0	7	
2/5	at UAB	25	5-8	4-5	0-0	2-1-3	3	0	1	0	2	14	
2/7	UTSA	28	3-5	0-1	5-6	1-3-4	1	0	0	0	3	14 11	
2/10	Old Dominion	29	6-12	3-6	3-3	1-6-7	3	0	0	1	3	<u>18</u> 3	
2/13	Charlotte	30	1-5	1-2	0-0	1-3-4	1	3	1	1	0	3	
2/17	at FIU	25	5-9	2-5	2-2	0-1-1	4	0	1	0	3	14	
2/19	at Florida Atlantic	27	6-8	2-3	0-0	0-1-1	3	1	2	0	3	14	
2/21	UTEP	22	2-7	1-3	1-2	1-5-6	3	0	1	0	0	6	
2/24	Marshall	34	5-10	3-4	5-5	2-7-9	1	1	1	1	2	18	
2/26	WKU	26	5-13	3-8	2-2	2-1-3	3	0	0	0	0	15	
3/2	at Charlotte	32	4-16	3-9	2-2	2-4-6	4	2	1	0	1	13	
3/5	at Old Dominion	33	3-10	0-4	3-3	0-4-4	4	1	2	0	0	9 19	
3/10	vs. UTEP	35	6-12	3-5	4-5	1-6-7	1	2	2	0	3	19	
3/11	vs. UAB	44	4-13	2-8	5-5	1-2-3	5	2	4	2	1	15	
3/19	vs. California Baptist	25	1-7	0-3	0-0	0-4-4	4	0	3	0	0	2	
3/21	vs. Boston U	29	2-4	1-2	1-2	0-1-1	2	1	3	0	1	6	
3/22	vs. Abilene Christian	35	5-9	2-6	5-6	1-3-4	3	1	1	0	0	17	
3/23	vs. UNC Wilmington	32	3-9	0-4	3-3	1-7-8	5	1	1	0	0	9	

LAWRENCE OVERALL CAREER STATS

Year	GP-GS	Min	Avg	FG-A	Pct	3FG-A	Pct	FT-A	Pct	Off-Def-Tot	Avg	PF-FO	A	T0	Blk	Stl	Pts	Avg
2019-20	31-0	484	15.6	61-153	.399	28-89	.315	32-42	.762	24-67-91	2.9	55-1	27	24	3	22	182	5.9
2020-21	20-3	321	15.9	36-103	.350	17-53	.321	13-29	.448	7-50-57	2.9	37-0	15	20	4	7	102	5.1
<u>2021-22</u>	37-37	989	26.7	140-342	.409	59-178	.331	62-81	.765	36-124-160	4.3	94-3	35	44	15	47	401	10.8
Total	88-40	1794	20.4	237-598	.396	104-320	.325	107-152	.704	67-241-308	3.5	186-4	77	88	22	76	685	7.8



Points	9 vs. BCU (11/12/21)
Field Goals	
3-PT Field Goals	
Free Throws	
Rebounds	
Assists	1 (four times)
Blocks	1 (three times)
Steals	.3 vs. Bryan (11/27/21)
	20 vs. Bryan (11/27/21)

CAREER HIGHS

	15 vs. Charlotte (2/6/21) 4 vs. Charlotte (2/6/21)
3-PT Field Goals	4 vs. Charlotte (2/6/21)
Free Throws	
Rebounds	8 vs. Charlotte (2/6/21)
Assists	1 (nine times)
Blocks	1 (nine times)
Steals	3 vs. Bryan (11/27/21)
Minutes	21 vs. Charlotte (2/6/21)

SUPERLATIVES

	Season	MT	Career
10+ Point Games	0	1	1
20+ Point Games	0	0	0
10+ Rebound Games	0	0	0
Double-Doubles	0	0	0

IO » ELIAS KING

G // So. // 6-8 // 200

Atlanta, Ga. // Lincoln Academy // Mississippi State

KING NOTEBOOK

 Averaged 23.5 points, eight rebounds and three assists per game as a senior at Lincoln Academy

• A consensus 4-star prospect who was a Top 125 national recruit according to Lindy's Magazine and was rated Georgia's No. 5 prospect and the southeast region's No. 34 prospect by ESPN.com

 Saw limited time at Mississippi State, appearing in just six games as a freshman for the Bulldogs • Made his Blue Raider debut coming off the bench against

Omaha (11/26/20) at the Gulf Coast Showcase

• Scored a career-high 15 points on 4-for-4 from behind the arc and collected a career-high 8 rebounds in game two against Charlotte (2/6/21)

• Averaged 2.8 points, 1.1 rebounds and 8.1 minutes per game in 21 appearances in 2020-21

• Played in 26 games in 2021-22, averaging 3.2 points and 1.0 rebounds per game

- Shot .420 from the floor, .289 from 3-point range and .786 from the free throw line.
- Played a season-high 21 minutes against Bryan (11/27)
- Scored 31 points in the first three games of the CBI going
- 11-for-20 from the floor and 6-for-11 from 3-point range in those games

• Pulled down a season-high four rebounds against California Baptist in the opening round of the CBI (3/19)

• Scored a season-high 12 points against Boston University in the second round of the CBI (3/21)

• Played four minutes in the CBI Championship Game before leaving with a knee injury (3/23)

KING GAME-BY-GAME

Date	Opponent	Min	FG	3FG	FT	0-D-T	PF	Α	T0	В	S	TP
11/9	Brescia	16	1-4	1-4	2-2	1-2-3	1	0	0	1	0	5
11/12	Bethune-Cookman	13	3-5	2-3	1-1	0-2-2	1	1	1	0	1	9
11/16	Winthrop	4	0-0	0-0	0-0	0-1-1	0	0	0	0	0	0
11/19	at Stephen F. Austin	6	0-1	0-1	0-1	1-0-0	0	0	1	0	1	0
11/23	vs. Rider	13	1-4	0-3	1-2	1-2-3	0	0	0	1	1	3
11/24	vs. Mercer	16	2-5	0-3	0-0	2-1-3	2	0	1	0	0	9 0 3 4 7
11/27	Bryan	21	3-8	1-4	0-0	0-2-2	1	1	0	1	3	7
12/1	UT Martin					-DNP-						
12/4	at Murray State					-DNP-						
12/11	at UT Martin	4	0-1	0-1	2-2	0-0-0	0	0	0	0	1	2
12/15	at Ole Miss					-DNP-						
12/19	Coastal Carolina	6	2-3	2-3	0-0	0-1-1	0	0	0	0	0	6
12/22	at Chattanooga	4	0-1	0-1	0-0	0-1-1	1	0	0	0	0	0
1/6	at Rice	2	0-0	0-0	0-0	0-0-0	1	0	0	0	0	0
1/8	at North Texas					-DNP-						
1/13	Florida Atlantic	2	0-1	0-1	0-0	0-0-0	0	0	0	0	0	0
1/15	FIU					-DNP-						
1/22	Southern Miss	3	0-1	0-1	0-0	0-0-0	0	0	0	0	0	0
1/27	at Marshall					-DNP-						
1/29	at WKU					-DNP-						
2/5	at UAB	4	0-0	0-0	0-0	0-0-0	0	0	0	0	0	0
2/7	UTSA	1	0-0	0-0	0-0	0-0-0	0	0	0	0	0	0
2/10	Old Dominion	1	0-1	0-1	0-0	0-0-0	0	0	0	0	0	0
2/13	Charlotte	10	0-0	0-0	0-0	0-0-0	0	0	0	0	0	0
2/17	at FIU	2	0-0	0-0	0-0	0-0-0	0	0	1	0	0	0 0 0 5
2/19	at Florida Atlantic	6	2-3	1-2	0-0	0-1-1	0	1	0	0	0	5
2/21	UTEP					-DNP-						
2/24	Marshall					-DNP-						
2/26	WKU					-DNP-						
3/2	at Charlotte	4	0-1	0-1	0-0	0-0-0	0	0	0	0	0	0
3/5	at Old Dominion	14	1-3	0-1	2-2	1-0-1	1	1	0	0	2	4
3/10	vs. UTEP	6	2-3	0-1	0-1	0-0-0	0	0	0	0	0	4
3/11	vs. UAB					-DNP-						
3/19	vs. California Baptist	19	3-7	1-2	2-2	0-4-4	0	0	0	0	0	9
3/21	vs. Boston U	14	4-6	3-5	1-1	0-0-0	1	1	1	0	0	12
3/22	vs. Abilene Christian	14	4-7	2-4	0-0	0-2-2	1	0	1	0	0	10 2
3/23	vs. UNC Wilmington	4	1-4	0-3	0-0	1-1-2	0	0	0	0	0	2

KING OVERALL CAREER STATS

Year	GP-GS	Min	Avg	FG-A	Pct	3FG-A	Pct	FT-A	Pct	Off-Def-Tot	Avg	PF-FO	Α	T0	Blk	Stl	Pts	Avg
*2019-20	6-0	21	3.4	4-7	.571	2-4	.500	0-0	.000	0-2-2	0.3	0-0	1	1	0	0	10	1.7
2020-21	21-0	170	8.1	17-56	.304	15-47	.319	9-11	.818	6-18-24	1.1	6-0	4	9	6	4	58	2.8
2021-22	26-0	210	8.1	29-69	.420	13-45	.289	11-14	.786	7-20-27	1.0	13-0	5	6	3	9	82	3.2
MT	47-0	381	8.1	46-125	.368	28-92	.304	20-25	.800	13-38-51	1.1	19-0	9	15	9	13	140	3.0
Total	53-0	401	7.6	50-132	.379	30-96	.313	20-25	.800	13-40-53	1.0	19-0	10	16	9	13	150	2.8
VDI 1			C															

*Played season at Mississippi State



Points	
Field Goals	10 at Murray State (12/4/21)
3-PT Field Goals	7 at WKU (1/29/22)
Free Throws	
Rebounds	
Assists	
Blocks	
Steals	
Minutes	37 at Murray State (12/4/21)

CAREER HIGHS

Points	
Field Goals	. 10 at Murray State (12/4/21)
3-PT Field Goals	7 at WKU (1/29/22)
Free Throws	14 at SFA (11/19/21)
Rebounds	. *9 vs. Northern Ky (2/12/21)
Assists	*6 (twice)
Blocks	**2 (twice)
Steals	
Minutes	
*Occurred while pla	aying at Green Bay

**Occurred while playing at Illinois State

SUPERLATIVES

	Season	MT	Career
10+ Point Games	21	21	47
20+ Point Games	5	5	10
30+ Point Games	2	2	2
10+ Rebound Games	0	0	0
Double-Doubles	0	0	0

I1 » JOSH JEFFERSON

G // Gr. // 6-2 // 190

New Albany, Ind. // New Albany HS // Green Bay

JEFFERSON NOTEBOOK

Averaged 12.8 points, 2.4 assists, 2.7 rebounds and 2.4 steals per game as a senior at New Albany High School
Helped New Albany to a 27-1 record and its first state title since 1973

• Averaged 18.7 points per game and ranked in the top 20 in the NJCAA in 3-point percentage as a freshman at Lake Land College in Mattoon, IL

• Increased his scoring average to 22.8 points per game as a sophomore at Lake Land

Scored in double figures 42 times in two years of JuCo ball
Appeared in 21 games as a junior at Illinois State

 Made his NCAA debut with 17 points against Florida Gulf Coast, making 5-of-6 3-point attempts (11/6/18)

 Sat out the 2019-20 season after transferring to Green Bay

• Scored in double figures in 17 of 21 games at Green Bay • Scored a game-high 23 points, going 14-14 from the free throw line at Stephen F. Austin (11/19) • Set career highs with 31 points and seven 3-pointers

- Set career highs with 31 points and seven 3-pointers made at Western Kentucky (1/29/22)
- Has scored in double figures in a career-high eight straight games
- Named 2021-22 Second Team All-Conference USA
- Missed the final eight games of the season with a hip injury
- Led the Blue Raiders in scoring at 14.6 points per game
 Tied for the 10th-most made 3-pointers in a season in team history with 71 and attempted the seventh-most long balls with 192

• Shot the seventh-best single-season free throw percent-

age (min. 50 made) in Blue Raider history at .871 (81-93) • Started all 29 games played, averaging 28.0 miinutes per game

JEFFERSON GAME-BY-GAME

		JEFFER	D NOC		DI-QAI							
Date	Opponent	Min	FG	3FG	FT	0-D-T	PF	Α	T0	В	S	TP
11/9	Brescia	18	7-12	2-6	0-0	0-2-2	0	1	0	0	4	16
11/12	Bethune-Cookman	27	3-9	2-7	3-4	1-3-4	0	1	0	1	1	11
11/16	Winthrop	26	1-5	0-4	3-3	1-1-2	2	3	1	0	3	5
11/19	at Stephen F. Austin	34	3-8	3-8	14-14	0-4-4	1	0	0	0	0	23
11/23	vs. Rider	31	1-6	0-3	0-0	1-0-1	1	1	0	0	1	2
11/24	vs. Mercer	27	5-11	3-6	0-0	0-3-3	1	2	1	0	1	2
11/27	Bryan	15	4-8	1-4	0-0	0-2-2	0	1	0	1	2	9 5
12/1	UT Martin	18	2-7	1-5	0-0	0-5-5	1	1	0	0	0	5
12/4	at Murray State	37	10-20	5-12	4-5	3-1-4	4	2	2	0	1	29
12/11	at UT Martin	33	2-9	1-5	2-2	1-0-1	2	1	2	1	0	7
12/15	at Ole Miss	27	3-10	0-6	2-2	0-4-4	2	3	2	0	1	8
12/19	Coastal Carolina	29	6-10	5-9	0-0	3-1-4	0	2	0	0	1	17
12/22	at Chattanooga	30	4-7	3-6	2-2	1-2-3	2	1	2	0	4	13
1/6	at Rice	31	5-14	3-9	0-0	0-1-1	1	3	0	0	0	13
1/8	at North Texas	32	5-12	3-6	6-7	0-2-2	3	0	3	1	1	19
1/13	Florida Atlantic	31	7-14	5-10	0-0	0-1-1	2	4	1	0	1	19
1/15	FIU	28	3-10	3-9	3-3	1-3-4	1	0	6	2	1	12
1/22	Southern Miss	26	6-15	0-8	0-0	2-2-4	2	0	2	0	1	12
1/27	at Marshall	26	2-8	1-5	2-2	0-2-2	2	3	1	0	3	7
1/29	at WKU	31	8-11	7-9	8-9	0-3-3	2	1	0	0	1	31
2/5	at UAB	29	6-10	4-6	3-4	3-3-6	2	3	6	0	0	19
2/7	UTSA	29	6-13	2-5	4-4	0-6-6	2	4	0	0	0	18
2/10	Old Dominion	28	4-9	3-5	0-0	1-2-3	3	4	1	0	1	11
2/13	Charlotte	25	9-13	4-7	8-9	1-4-5	1	1	2	0	0	30
2/17	at FIU	32	5-13	2-9	3-4	1-1-2	1	4	0	0	3	15
2/19	at Florida Atlantic	29	7-11	3-4	9-14	1-2-3	2	2	2	0	0	26
2/21	UTEP	29	6-10	2-5	0-0	1-4-5	1	3	3	0	0	14
2/24	Marshall	24	2-12	1-7	5-5	2-3-5	0	4	0	0	2	10
2/26	WKU	31	4-9	2-7	0-0	0-3-3	0	2	0	1	1	10
3/2	at Charlotte					-DNP-						
3/5	at Old Dominion					-DNP-						
3/10	vs. UTEP					-DNP-						
3/11	vs. UAB					-DNP-						
3/19	vs. California Baptist					-DNP-						
3/21	vs. Boston U					-DNP-						
3/22	vs. Abilene Christian					-DNP-						
3/23	vs. UNC Wilmington					-DNP-						

JEFFERSON OVERALL CAREER STATS

Year	GP-GS	Min	Avg	FG-A	Pct	3FG-A	Pct	FT-A	Pct	Off-Def-Tot	Avg	PF-FO	Α	T0	Blk	Stl	Pts	Avg
**2018-19	21-4	489	23.3	58-146	.397	41-102	.402	25-32	.781	6-39-45	2.1	25-0	34	19	4	16	182	8.7
*2020-21	21-9	586	27.9	102-263	.388	48-141	.340	58-76	.763	14-55-69	3.3	36-0	56	39	6	20	310	14.8
2021-22	29-29	814	28.1	136-306	.444	71-192	.370	81-93	.871	24-70-94	3.2	41-0	57	37	7	34	424	14.6
MT	29-29	814	28.1	136-306	.444	71-192	.370	81-93	.871	24-70-94	3.2	41-0	57	37	7	34	424	14.6
Total	71-42	1888	26.6	296-715	.414	160-435	.368	164-201	.816	44-164-208	2.9	102-0	147	95	17	70	916	12.9

*Played season at Green Bay **Played season at Illinois State



Points	14 vs. Boston U (3/21/22)
Field Goals	5 (three times)
3-PT Field Goals	3 vs. Boston U (3/21/22)
Free Throws	3 (three times)
Rebounds	7 (four times)
Assists	
Blocks	4 (four times)
Steals 3 vs.	Coastal Carolina (12/19/21)
Minutes	38 vs. UNCW (3/23/22)

CAREER HIGHS

	14 vs. Boston U (3/21/22)
Field Goals	5 (three times)
3-PT Field Goals	3 vs. Boston U (3/21/22)
Free Throws	3 (three times)
Rebounds	7 (four times)
Assists	3 at UAB (2/5/22)
Blocks	4 (four times)
Steals 3 vs.	Coastal Carolina (12/19/21)
Minutes	

SUPERLATIVES

	Season	Career	
10+ Point Games	6	6	
20+ Point Games	0	0	
10+ Rebound Games	0	0	
Double-Doubles	0	0	

12 » TEAFALE LENARD, JR.

G // Fr. // 6-7 // 175

Snyder, Texas // Snyder HS // Link Year Prep

LENARD NOTEBOOK

• Averaged 19.0 points, 8.0 rebounds and 7.0 assists as a senior at Snyder High School under Lee Scott

• Was the No. 111-ranked player in the nation coming out of Link Year Prep and the second-highest ranked high school prospect in the calss of 2021 to sign in Conference USA

• Was the first man off the bench and leading rebounder in his collegiate debut against Brescia (11/9/21)

Named Conference USA Freshman of the Week four times

• Led the Blue Raiders with a career-high 12 points at Ole Miss (12/15/21)

• Made SportsCenter's Top 10 plays for February 24 with a dunk over a Marshall defender

 Named C-USA Freshman of the Week for the fourth time on Feb. 28.

• Earned C-USA All-Freshman Team honors.

• Made his first career start in the regular season finale at

Old Dominion (3/5/22) • Set a new career high with 14 points in the CBI quarterfinals against Boston University, making a personal-best

- three 3-pointers (3/21)
- Put up 11 points and six rebounds in the CBI title game against UNCW, blocking four shots for the third time in five games (3/23)
- Set a program record with his 50th dunk of the season against UNCW (3/23)
- Played in all 37 games while starting seven of the Blue Raiders' final eight contests
- Averaged 6.9 points and 3.3 rebounds per game
- Blocked 58 shots, the fourth-highest single-season total in program history... Ended his freshman year 10th in career blocked shots with 58

LENARD GAME-BY-GAME

		LENAI		INIE-D	-QAIN	L						
Date	Opponent	Min	FG	3FG	FT	0-D-T	PF	Α	TO	В	S	TP
11/9	Brescia	19	3-4	0-0	0-0	2-5-7	2	0	3	0	2	6
11/12	Bethune-Cookman	19	4-4	0-0	0-0	2-4-6	2	1	0	1	0	8
11/16	Winthrop	8	1-3	0-2	1-2	1-0-1	2	1	1	1	1	3
11/19	at Stephen F. Austin	20	4-7	0-2	0-0	2-1-3	4	0	5	1	0	8 3 8
11/23	vs. Rider	19	3-5	1-1	1-2	1-0-1	0	0	1	1	1	8
11/24	vs. Mercer	22	2-3	0-1	0-2	0-7-7	2	0	0	3	1	4
11/27	Bryan	21	5-6	0-0	1-2	3-4-7	1	2	0	0	1	11
12/1	UT Martin	20	4-5	0-0	0-0	1-1-2	1	1	2	2	0	
12/4	at Murray State	19	1-2	1-2	0-0	1-1-2	2	1	2	2	2	8
12/11	at UT Martin	17	2-4	1-3	2-4	0-3-3	3	1	0	2	1	7
12/15	at Ole Miss	24	5-7	2-3	0-0	0-3-3	1	1	3	1	1	12
12/19	Coastal Carolina	14	2-4	1-1	0-0	2-1-3	2	1	1	1	3	
12/22	at Chattanooga	14	2-5	0-2	2-3	1-0-0	4	0	0	4	0	5 6
1/6	at Rice	26	3-5	1-3	0-0	0-7-7	5	0	1	0	2	7
1/8	at North Texas	21	4-6	0-1	0-0	1-3-4	5	0	1	0	1	8
1/13	Florida Atlantic	23	3-4	1-2	0-0	1-1-2	2	1	1	1	1	7
1/15	FIU	18	1-2	0-1	1-4	2-2-4	1	0	2	1	1	3
1/22	Southern Miss	19	4-4	1-1	3-4	1-2-3	2	0	1	2	2	12
1/27	at Marshall	17	2-4	0-0	1-2	0-1-1	4	1	0	1	1	5
1/29	at WKU	16	3-7	2-4	0-0	0-2-2	2	0	0	2	0	5 8 0
2/5	at UAB	20	0-2	0-2	0-0	0-4-4	0	3	2	3	0	0
2/7	UTSA	23	2-3	0-1	0-1	0-4-4	2	0	0	2	1	4
2/10	Old Dominion	22	2-6	1-3	0-0	1-2-3	1	0	2	0	1	5
2/13	Charlotte	14	2-4	1-1	1-2	2-3-5	1	1	2	1	0	5 6 7
2/17	at FIU	15	2-5	1-3	2-2	2-2-4	3	0	0	0	0	7
2/19	at Florida Atlantic	7	2-2	0-0	0-0	0-0-0	3	0	0	1	1	4
2/21	UTEP	20	3-7	1-2	2-2	2-2-4	2	1	0	3	0	4
2/24	Marshall	22	3-6	0-1	1-1	0-3-3	1	0	2	2	2	7
2/26	WKU	16	4-7	0-1	1-2	2-3-5	1	1	2	1	1	9
3/2	at Charlotte	24	2-6	1-3	0-0	2-1-3	2	0	2	1	1	9 5 5
3/5	at Old Dominion	27	2-5	1-3	0-0	0-2-2	1	0	1	2	0	5
3/10	vs. UTEP	29	2-5	0-2	0-0	0-3-3	4	0	2	2	2	4
3/11	vs. UAB	32	5-11	0-4	3-4	3-1-4	3	0	2	4	1	13
3/19	vs. California Baptist	13	2-2	2-2	0-0	0-0-0	4	0	2	1	0	6
3/21	vs. Boston U	29	4-6	3-5	3-4	0-2-2	2	0	0	4	2	14
3/22	vs. Abilene Christian	14	3-4	0-1	0-0	0-2-2	4	0	1	1	0	6
3/23	vs. UNC Wilmington	38	4-10	1-5	2-2	1-5-6	4	2	0	4	2	11

IENARD OVERALL CAREER STATS

Year	GP-GS	Min	Avg	FG-A	Pct	3FG-A	Pct	FT-A	Pct	Off-Def-Tot	Avg	PF-FO	Α	T0	Blk	Stl	Pts	Avg
2021-22	37-7	742	20.0	102-182	.560	23-68	.338	27-45	.600	36-87-123	3.3	85-2	19	44	58	34	254	6.9
Total	37-7	742	20.0	102-182	.560	23-68	.338	27-45	.600	36-87-123	3.3	85-2	19	44	58	34	254	6.9



Points
Field Goals
3-PT Field Goals
Free Throws
Rebounds
Assists
Blocks
Steals
Minutes

CAREER HIGHS

Points	. 28 vs. Sacred Heart (1/19/19)*
Field Goals	8 vs. Brown (11/19/17)*
	s7 (twice)
Free Throws	. 13 vs. Sacred Heart (1/19/19)*
Rebounds	8 (three times)*
Assists	6 vs. Sacred Heart (1/19/19)*
Blocks	1 (12 times)*
Steals	
	t Fairleigh Dickinson (1/24/19)*
*Occurred while	playing at St. Francis (NY)

SUPERLATIVES

	Season	MT	Career
10+ Point Games	0	9	53
20+ Point Games	0	2	14
10+ Rebound Games	0	0	0
Double-Doubles	0	0	0

14 » JALEN JORDAN

G // R-Jr. // 6-3 // 160

Conyers, Ga. // Rockdale County HS // St. Francis (NY)

JORDAN NOTEBOOK

• Scored over 1,000 career points at Rockdale County HS and was namerd Region 2-6A Player of the Year as a senior • Averaged 18.2 points, 7.1 rebounds and five assists per game in one season at National Top Sports Institute in Pennsylvania

• Named to the Northeast Conference All-Rookie Team as a freshman when he earned 30 starts and tallied 11.1 points per game

 Started all 33 games for the Terriers as a sophomore, shooting 42 percent from 3-point range and tallying 14.8 points per outing to earn All-NEC Second Team honors

Redshirted during the 2019-20 season due to NCAA transfer rules

• Made his Blue Raider debut in a start against Omaha (11/26/20) at the Gulf Coast Showcase

• Led his team in scoring with 14 points at Southern Miss (1/16/21) and crashed the boards in both games against

james against

JORDAN GAME-BY-GAME

	JUKDAN GAME-BY-GAME													
Date	Opponent	Min	FG	3FG	FT	0-D-T	PF	Α	TO	В	S	TP		
11/9	Brescia					-DNP-								
11/12	Bethune-Cookman					-DNP-								
11/16	Winthrop					-DNP-								
11/19	at Stephen F. Austin					-DNP-								
11/23	vs. Rider					-DNP-								
11/24	vs. Mercer					-DNP-								
11/27	Bryan					-DNP-								
12/1	UT Martin					-DNP-								
12/4	at Murray State					-DNP-								
12/11	at UT Martin					-DNP-								
12/15	at Ole Miss					-DNP-								
12/19	Coastal Carolina					-DNP-								
12/22	at Chattanooga					-DNP-								
1/6	at Rice					-DNP-								
1/8	at North Texas					-DNP-								
1/13	Florida Atlantic					-DNP-								
1/15	FIU					-DNP-								
1/22	Southern Miss					-DNP-								
1/27	at Marshall					-DNP-								
1/29	at WKU					-DNP-								
2/5	at UAB					-DNP-								
2/7	UTSA					-DNP-								
<u>2/10</u> 2/13	Old Dominion					-DNP-								
2/13	Charlotte					-DNP-								
2/17	at FIU					-DNP-								
2/19	at Florida Atlantic					-DNP-								
2/21	UTEP					-DNP-								
2/24	Marshall					-DNP-								
2/26	WKU					-DNP-								
3/2	at Charlotte					-DNP-								
3/5	at Old Dominion					-DNP-								
3/10	vs. UTEP					-DNP-								
3/11	vs. UAB					-DNP-								
3/19	vs. California Baptist					-DNP-								
3/21	vs. Boston U					-DNP-								
3/22	vs. Abilene Christian					-DNP-								
3/23	vs. UNC Wilmington					-DNP-								

JORDAN OVERALL CAREER STATS

Y	'ear	GP-GS	Min	Avg	FG-A	Pct	3FG-A	Pct	FT-A	Pct	Off-Def-Tot	Avg	PF-FO	Α	T0	Blk	Stl	Pts	Avg
*	2017-18	31-30	835	26.9	108-260	.415	64-157	.408	65-77	.844	16-73-89	2.9	57-0	30	35	4	18	345	11.1
*	2018-19	33-33	1034	31.3	156-364	.429	89-212	.420	88-109	.807	15-103-118	3.6	51-0	48	54	8	16	489	14.8
2	020-21	20-19	534	26.8	58-136	.426	35-81	.432	37-44	.841	7-50-57	2.9	33-0	38	43	0	18	176	9.3
2	021-22	0-0	0	0.0	0-0	.000	0-0	.000	0-0	.000	0-0-0	0.0	0-0	0	0	0	0	0	0.0
Ν	ΛT	20-19	534	26.8	58-136	.426	35-81	.432	37-44	.841	7-50-57	2.9	33-0	38	43	0	18	176	9.3
T	otal	84-82	2403	28.6	322-760	.424	188-450	.418	190-230	.826	38-226-264	3.1	143-0	117	135	12	53	1022	12.2
-	(DI		E	(11/)															

*Played season at St. Francis (NY)

BLUE RAIDER BASKETBALL

the Golden Eagles (7 in game one, 6 in game two) • Scored 22 points in game one (2/12/21) and a season-high 25 points in game two (2/13/21) at Marshall • Led his team with 17 points and posted season highs for free throws (8) and minutes (36) in the regular season finale at Florida Atlantic (3/5/21)

• Did not play in 2021-22 after suffering a torn ACL before the season



Points	11 vs. Bryan (11/27/21)
Field Goals4	at Chattanooga (12/22/21)
Free Throws	
Rebounds	6 vs. Bryan (11/27/21)
Assists	
Blocks	1 (eight times)
Steals	2 at North Texas (1/8/22)
Minutes	22 vs. Bryan (11/27/21)

CAREER HIGHS

	11 vs. Bryan (11/27/21)
	at Chattanooga (12/22/21)
3-PT Field Goals	2 at WKU (1/29/22)
Free Throws	
Rebounds	6 vs. Bryan (11/27/21)
Assists	
Blocks	1 (eight times)
Steals	2 at North Texas (1/8/22)
Minutes	22 vs. Bryan (11/27/21)

SUPERLATIVES

	Season	Career
10+ Point Games	2	2
20+ Point Games	0	0
10+ Rebound Games	0	0
Double-Doubles	0	0

15 » CHRISTIAN FUSSELL

F // Fr. // 6-10 // 215

Atlanta, Ga. // Greenforest Christian Academy

FUSSELL NOTEBOOK

Averaged 17 points and eight rebounds as a junior and 16 points and 14 rebounds as a senior at Greenforest Christian
 A 3-star prospect according to Rivals and 247 Sports who ranked as the 18th best player in Georgia and 35th best center nationally in the 2020 class

• Made his Blue Raider debut coming off the bench in the home win against Murray State (12/2/20)

• Blocked a shot for the first time in his collegiate career in the home win against Covenant (12/12/20)

• Made his first career basket, a three-pointer, in game one at Southern Miss (1/15/21)

• Helped his team gain momentum with a three-pointer to give MT the lead in the first half of game one against Charlotte (2/5/21)

- Set career highs in points (10), rebounds (5), free throws
- (3), assists (1) and minutes (21) against Brescia (11/9/21)
- Surpassed his 2020-21 totals in rebounds, minutes,

assists and minutes in the season opener

- Played in all 37 games
- Shot .333 from the floor and .204 from 3-point range
- Averaged 3.0 points and 2.5 rebounds per game

FUSSELL GAME-BY-GAME

Date	Opponent	Min	FG	3FG	FT	0-D-T	PF	Α	T0	В	S	TP		
11/9	Brescia	21	3-6	1-2	3-4	3-2-5	3	1	1	1	1	10		
11/12	Bethune-Cookman	9	0-1	0-1	0-0	0-0-0	2	0	0	0	0	0		
11/16	Winthrop	9	1-4	0-2	1-2	1-2-3	2	0	1	0	0	3		
11/19	at Stephen F. Austin	13	1-2	0-0	0-0	1-2-3	3	1	1	0	0	0 3 2		
11/23	vs. Rider	7	1-1	0-0	0-0	1-2-3	0	1	0	0	0	2		
11/24	vs. Mercer	14	1-4	0-2	0-0	0-5-5	3	0	2	0	0			
11/27	Bryan	22	3-4	1-2	4-4	3-3-6	1	0	1	0	0	11		
12/1	UT Martin	12	1-4	0-1	2-2	1-1-2	1	0	1	0	0	4		
12/4	at Murray State	3	0-0	0-0	0-0	0-0	1	0	1	0	0	<u>4</u> 0		
12/11	at UT Martin	12	0-1	0-0	2-2	0-2-2	1	0	0	1	0	2		
12/15	at Ole Miss	17	3-6	0-2	1-1	1-4-5	2	1	1	1	0	7		
12/19	Coastal Carolina	14	1-2	0-1	0-0	1-2-3	3	2	1	0	0	2 7 2 9		
12/22	at Chattanooga	17	4-6	1-2	0-0	1-1-2	3	2	0	0	1	9		
1/6	at Rice	12	1-5	0-1	2-2	0-2-2	1	0	0	0	1			
1/8	at North Texas	13	1-4	1-3	0-0	1-0-1	0	2	0	1	2	4		
1/13	Florida Atlantic	16	1-4	1-2	0-0	0-3-3	3	0	1	1	1	3		
1/15	FIU	15	0-3	0-2	1-2	1-3-4	0	2	0	0	0	1		
1/22	Southern Miss	13	1-1	0-0	1-2	1-0-0	1	0	0	0	0	3		
1/27	at Marshall	19	0-3	0-2	0-0	1-1-2	1	1	0	1	1	0		
1/29	at WKU	13	2-3	2-3	0-0	1-3-4	1	2	0	0	0	6		
2/5	at UAB	16	1-4	1-4	0-0	0-4-4	2	0	0	0	0	6 3 3 2 5		
2/7	UTSA	12	1-3	1-2	0-0	0-1-1	3	1	0	1	1	3		
2/10	Old Dominion	13	1-4	0-2	0-0	3-2-5	4	1	3	0	0	2		
2/13	Charlotte	11	2-4	0-2	1-1	0-0-0	2	1	2	1	0	5		
2/17	at FIU	12	0-2	0-1	0-0	0-0-0	1	0	0	0	0	0		
2/19	at Florida Atlantic	7	0-1	0-0	0-0	1-0-1	3	0	1	0	0	0 2 5 3		
2/21	UTEP	18	0-0	0-0	2-2	0-2-2	1	2	0	0	0	2		
2/24	Marshall	11	1-3	0-2	3-4	2-3-5	1	0	2	0	1	5		
2/26	WKU	12	1-5	1-4	0-0	1-0-1	2	0	0	0	0	3		
3/2	at Charlotte	10	0-1	0-1	0-0	0-1-1	0	0	0	0	0	0		
3/5	at Old Dominion	10	0-2	0-1	0-0	2-1-3	1	1	1	1	0	0		
3/10	vs. UTEP	8	1-2	0-0	0-0	0-0-0	1	0	1	0	0	2		
3/11	vs. UAB	8	0-2	0-1	0-0	0-0-0	1	0	0	0	0	0		
3/19	vs. California Baptist	9	1-4	0-1	4-4	2-3-5	1	0	0	0	0	6		
3/21	vs. Boston U	18	1-3	0-1	0-0	1-4-5	3	1	1	0	0	2		
3/22	vs. Abilene Christian	14	0-1	0-1	0-0	0-1-1	2	2	0	0	0	0		
3/23	vs. UNC Wilmington	7	1-3	1-3	1-2	1-2-3	0	0	0	1	0	4		

FUSSELL OVERALL CAREER STATS

Year	GP-GS	Min	Avg	FG-A	Pct	3FG-A	Pct	FT-A	Pct	Off-Def-Tot	Avg	PF-FO	A	T0	Blk	Stl	Pts	Avg
2020-21	7-0	16	2.2	4-12	.333	3-10	.300	0-1	.000	1-3-4	0.6	1-0	0	0	1	1	11	1.6
<u>2021-22</u>	37-0	464	12.5	36-108	.333	11-54	.204	28-34	.824	31-62-93	2.5	59-0	24	22	10	9	111	3.0
Total	44-0	480	10.9	40-120	.333	14-64	.219	28-35	.800	32-65-97	2.2	60-0	24	22	11	10	122	2.8



Points
Field Goals
3-PT Field Goals
Free Throws
Rebounds
Assists
Blocks
Steals
Minutes

CAREER HIGHS

Points	12 vs. Michigan (2/12/20)*
	6 vs. Michigan (2/12/20)*
Free Throws	
Rebounds	7 vs. Omaha (11/26/20)
Assists	
Blocks	
Steals	2 vs. Omaha (11/26/20)
Minutes	26 vs. Omaha (11/26/20)
*Occurred while play	ying at Northwestern

SUPERLATIVES

	Season	MT	Career
10+ Point Games	0	0	2
20+ Point Games	0	0	0
10+ Rebound Games	0	0	0
Double-Doubles	0	0	0

23 » JARED COLEMAN-JONES

F // So. // 6-10 // 240

Hiram, Ga. // McEachern HS // Northwestern

COLEMAN-JONES NOTEBOOK

• Did not play in 2021-22 after suffering a knee injury the

day before the Blue Raiders' season opener

• Averaged 13 points, 11 rebounds and 10 blocks to help lead McEachern HS to a perfect 32-0 record and the Georgia Class 7A State Championship as a senior

gia Class 7A State Championship as a senior • A Top 10 prospect in the state of Georgia, he helped the Indians finish the season ranked No. 1 nationally by PrepNation and No. 2 nationally by MaxPreps • Played in all 31 games at Northwestern as a true fresh-

Played in all 31 games at Northwestern as a true freshman, averaging 2.9 points and 2.1 rebounds per outing
Made his Blue Raider debut coming off the bench against Omaha (11/26/20) at the Gulf Coast Showcase and instantly played a collegiate career-best 26 minutes and hauled in a career-high 7 rebounds

• Made his first start as a Blue Raider in the home win against Murray State (12/2/20)

• Posted 7 points and 4 rebounds, including his first three-pointer of the season, in game two against Western Kentucky (1/24/21)

	COLE	MAN-	JONE	S GAM	E-BY-(GAME						
Date	Opponent	Min	FG	3FG	FT	0-D-T	PF	Α	T0	В	S	TP
11/9	Brescia					-DNP-						
11/12	Bethune-Cookman					-DNP-						
11/16	Winthrop					-DNP-						
11/19	at Stephen F. Austin					-DNP-						
11/23	vs. Rider					-DNP-						
11/24	vs. Mercer					-DNP-						
11/27	Bryan					-DNP-						
12/1	UT Martin					-DNP-						
12/4	at Murray State					-DNP-						
12/11	at UT Martin					-DNP-						
12/15	at Ole Miss					-DNP-						
12/19	Coastal Carolina					-DNP-						
12/22	at Chattanooga					-DNP-						
1/6	at Rice					-DNP-						
1/8	at North Texas					-DNP-						
1/13	Florida Atlantic					-DNP-						
1/15	FIU					-DNP-						
1/22	Southern Miss					-DNP-						
1/27	at Marshall					-DNP-						
1/29	at WKU					-DNP-						
2/5	at UAB					-DNP-						
2/7	UTSA					-DNP-						
2/10	Old Dominion					-DNP-						
2/13	Charlotte					-DNP-						
2/17	at FIU					-DNP-						
2/19	at Florida Atlantic					-DNP-						
2/21	UTEP					-DNP-						
2/24	Marshall					-DNP-						
2/26	WKU					-DNP-						
3/2	at Charlotte					-DNP-						
3/5	at Old Dominion					-DNP-						
3/10	vs. UTEP					-DNP-						
3/11	vs. UAB					-DNP-						
3/19	vs. California Baptist					-DNP-						
3/21	vs. Boston U					-DNP-						
3/22	vs. Abilene Christian					-DNP-						
3/23	vs. UNC Wilmington					-DNP-						

COLEMAN-JONES OVERALL CAREER STATS

Year	GP-GS	Min	Avg	FG-A	Pct	3FG-A	Pct	FT-A	Pct	Off-Def-Tot	Avg	PF-FO	Α	T0	Blk	Stl	Pts	Avg
*2019-20	31-0	315	10.2	39-87	.448	1-12	.083	11-20	.550	22-42-64	2.1	72-2	5	17	13	7	90	2.9
2020-21	15-4	170	11.4	16-41	.390	1-1	1.000	9-15	.600	20-18-38	2.5	30-1	4	20	3	3	42	2.8
2021-22	0-0	0	0.0	0-0	.000	0-0	.000	0-0	.000	0-0-0	0.0	0-0	0	0	0	0	0	0.0
MT	15-4	170	11.4	16-41	.390	1-1	1.000	9-15	.600	20-18-38	2.5	30-1	4	20	3	3	42	2.8
Total	46-4	486	10.6	55-128	.430	2-13	.154	20-35	.571	42-60-102	2.2	102-3	9	37	16	10	132	2.9
VDI 1																		

*Played season at Northwestern



Points	
Field Goals	7 at Chattanooga (12/22/21)
3-PT Field Goal	s 3 vs. UAB (3/11/22)
Free Throws	
Rebounds	10 vs. WKU (2/26/22)
Assists	10 vs. WKU (2/26/22)
Blocks	1 (three times)
Steals	4 vs. Florida Atlantic (1/13/22)
Minutes	

CAREER HIGHS

Points	
Field Goals	7 at Chattanooga (12/22/21)
3-PT Field Goal	ls 3 vs. ŪAB (3/11/22)
Free Throws	8 (twice)
Rebounds	10 vs. WKU (2/26/22)
Assists	10 vs. WKU (2/26/22)
Blocks	1 (three times)
Steals	. 4 vs. Florida Atlantic (1/13/22)
Minutes	

SUPERLATIVES

	Season	Career	
10+ Point Games	12	12	
20+ Point Games	0	0	
10+ Rebound Games	1	1	
Double-Doubles	1	1	

24 » CAMRYN WESTON

G // So. // 6-3 // 195

Albany, Ga. // Westover HS // Southeastern (IA) CC

WESTON NOTEBOOK

- Averaged 15 points, seven rebounds and seven assists at Westover High School
- Put up an average of 8.3 points, 3.5 rebounds and 2.4 assists per game at Southeastern CC in West Burlington, Iowa • Made 48.1 percent of his field goal attemps
- Averaged 10.4 points, 5.3 rebounds and 2.8 assists as a sophomore at Southeastern, shooting 55.4 percent from the floor
- JuCo career-high of 20 points came in a win over Northeast Community College (1/25/21)
- Recorded a game-high five assists in his NCAA debut against Brescia (11/9/21)
- His six assists at Stephen F. Austin (11/19/21) were the most by a Blue Raider at that point in the season
- Scored nine points and pulled in a team-leading (and

- career-high) eight rebounds at Ole Miss (12/15/21)
- Led the way with five rebounds and a career-high 16

- points at Chattanooga (12/22/21) • Hit the go-ahead free throws with six seconds left to seal a comeback win at Marshall, leading the team with 19 points and going 6-for-6 from the free throw line
- (1/27/22)• Totaled nine points and nine assists in the CBI semifinals
- against Abilene Christian (3/22)
 - Finished the season with averages of 8.8 points and 3.7 rebounds per game
- Led the Blue Raiders with 101 assists
- Played in all 37 games, averaging 20.7 minutes per game off the bench

WESTON GAME-BY-GAME

		WEST										
Date	Opponent	Min	FG	3FG	FT	0-D-T	PF	Α	TO	В	S	TP
11/9	Brescia	14	2-3	0-1	2-2	0-1-1	3	5	1	0	1	6
11/12	Bethune-Cookman	13	0-1	0-0	4-5	1-0-1	2	0	1	0	1	4
11/16	Winthrop	20	2-4	0-1	4-4	0-3-3	4	2	2	0	3	8
11/19	at Stephen F. Austin	24	2-3	0-0	8-12	1-1-2	4	6	6	0	1	12
11/23	vs. Rider	19	5-8	2-3	1-1	3-2-5	3	1	1	0	1	13
11/24	vs. Mercer	19	3-3	1-1	3-3	1-1-2	4	2	4	0	1	10
11/27	Bryan	14	3-5	0-0	1-1	1-3-4	0	1	0	1	1	7
12/1	UT Martin	22	2-2	0-0	1-2	1-4-5	3	4	2	0	1	5 5 3
12/4	at Murray State	11	2-3	0-0	1-2	0-3-3	1	1	1	0	2	5
12/11	at UT Martin	12	0-1	0-0	3-4	0-3-3	0	1	1	0	0	
12/15	at Ole Miss	18	4-9	0-3	1-1	0-8-8	3	2	2	0	1	9
12/19	Coastal Carolina	18	4-7	2-5	2-3	0-1-1	4	0	2	0	2	12
12/22	at Chattanooga	25	7-11	0-1	2-2	1-4-5	4	2	5	0	2	16
1/6	at Rice	25	2-4	0-1	1-3	1-3-4	1	4	2	0	0	<u>5</u> 3
1/8	at North Texas	19	1-3	0-0	1-2	1-2-3	4	2	2	0	2	3
1/13	Florida Atlantic	20	6-9	1-3	0-0	2-3-5	3	3	3	0	4	13
1/15	FIU	18	2-5	1-1	4-5	0-5-5	3	2	3	0	0	9
1/22	Southern Miss	26	4-6	0-1	2-3	1-0-1	1	3	1	0	2	10
1/27	at Marshall	20	6-9	1-3	6-6	0-1-1	4	3	2	0	2	19
1/29	at WKU	18	2-3	1-1	0-0	0-2-2	4	5	6	0	1	<u>5</u> 5
2/5	at UAB	15	1-6	1-4	2-2	0-1-1	2	1	4	1	1	5
2/7	UTSA	16	3-6	1-3	2-2	1-1-2	1	2	3	0	0	9 7
2/10	Old Dominion	12	3-6	1-2	0-0	1-2-3	1	0	3	0	2	7
2/13	Charlotte	20	3-4	0-1	0-0	1-0-1	2	0	2	0	0	6
2/17	at FIU	15	2-6	0-3	4-4	1-2-3	4	0	2	0	1	8
2/19	at Florida Atlantic	26	1-3	0-0	6-8	1-0-1	2	4	2	0	0	8
2/21	UTEP	20	2-4	0-2	8-9	2-5-7	1	4	1	1	1	12
2/24	Marshall	14	3-6	0-2	2-2	1-3-4	5	4	2	0	0	8
2/26	WKU	30	2-7	1-5	2-2	4-6-10	0	10	0	0	1	7
3/2	at Charlotte	23	6-10	1-3	3-4	0-4-4	3	2	3	0	1	16
3/5	at Old Dominion	27	5-7	2-2	3-4	0-5-5	3	3	4	0	1	15
3/10	vs. UTEP	28	2-8	0-1	5-6	1-4-5	4	3	1	0	0	9
3/11	vs. UAB	40	4-9	3-4	6-6	1-8-9	5	4	5	0	0	17
3/19	vs. California Baptist	32	3-4	0-0	3-4	1-2-3	0	3	2	0	3	9
3/21	vs. Boston U	15	1-4	0-3	0-1	0-5-5	3	2	0	0	1	2
3/22	vs. Abilene Christian	28	2-5	0-0	5-6	1-2-3	4	9	2	1	5	9
3/23	vs. UNC Wilmington	27	1-5	1-1	3-4	4-3-7	4	1	4	0	0	6

WESTON OVERALL CAREER STATS

Year	GP-GS	Min	Avg	FG-A	Pct	3FG-A	Pct	FT-A	Pct	Off-Def-Tot	Avg	PF-FO	A	T0	Blk	Stl	Pts	Avg
2021-22	37-0	763	20.6	103-200	.515	20-61	.328	101-125	.808	34-103-137	3.7	99-2	101	87	4	45	327	8.8
Total	37-0	763	20.6	103-200	.515	20-61	.328	101-125	.808.	34-103-137	3.7	99-2	101	87	4	45	327	8.8



Points
Field Goals
3-PT Field Goals
Free Throws
Rebounds
Assists
Blocks
Steals
Minutes
IVIIIIu(CJ

CAREER HIGHS

Points
Field Goals
3-PT Field Goals
Free Throws
Rebounds
Assists
Blocks
Steals
Minutes

SUPERLATIVES

	Season	Career
10+ Point Games	0	0
20+ Point Games	0	0
10+ Rebound Games	0	0
Double-Doubles	0	0

55 » JACK JUBENVILLE

G // Fr. // 5-11 // 150

Murfreesboro, Tenn. // Middle Tennessee Christian HS

JUBENVILLE NOTEBOOK

- Rated the No. 16 guard in Rutherford County by Pre-
- pHoops.com
- Joined the active roster as a walk-on in December 2021 after having practiced with the team since the summer
 Redshirted in 2021-22

JUBENVILLE GAME-BY-GAME

		JUDEINV		JAINE-	DI-UF							
Date	Opponent	Min	FG	3FG	FT	0-D-T	PF	Α	T0	В	S	TP
11/9	Brescia					-DNP-						
11/12	Bethune-Cookman					-DNP-						
11/16	Winthrop					-DNP-						
11/19	at Stephen F. Austin					-DNP-						
11/23	vs. Rider					-DNP-						
11/24	vs. Mercer					-DNP-						
11/27	Bryan					-DNP-						
12/1	UT Martin					-DNP-						
12/4	at Murray State					-DNP-						
12/11	at UT Martin					-DNP-						
12/15	at Ole Miss					-DNP-						
12/19	Coastal Carolina					-DNP-						
12/22	at Chattanooga					-DNP-						
1/6	at Rice					-DNP-						
1/8	at North Texas					-DNP-						
1/13	Florida Atlantic					-DNP-						
1/15	FIU					-DNP-						
1/22	Southern Miss					-DNP-						
1/27	at Marshall					-DNP-						
1/29	at WKU					-DNP-						
2/5	at UAB					-DNP-						
2/7	UTSA					-DNP-						
2/10	Old Dominion					-DNP-						
2/13	Charlotte					-DNP-						
2/17	at FIU					-DNP-						
2/19	at Florida Atlantic					-DNP-						
2/21	UTEP					-DNP-						
2/24	Marshall					-DNP-						
2/26	WKU					-DNP-						
3/2	at Charlotte					-DNP-						
3/5	at Old Dominion					-DNP-						
3/10	vs. UTEP					-DNP-						
3/11	vs. UAB					-DNP-						
3/19	vs. California Baptist					-DNP-						
3/21	vs. Boston U					-DNP-						
3/22	vs. Abilene Christian					-DNP-						
3/23	vs. UNC Wilmington					-DNP-						
												_

JUBENVILLE OVERALL CAREER STATS

Year	GP-GS	Min	Avg	FG-A	Pct	3FG-A	Pct	FT-A	Pct	Off-Def-Tot	Avg	PF-FO	Α	TO	Blk	Stl	Pts	Avg
2021-22	0-0	0	0.0	0-0	.000	0-0	.000	0-0	.000	0-0-0	0.0	0-0	0	0	0	0	0	0.0
Total	0-0	0	0.0	0-0	.000	0-0	.000	0-0	.000	0-0-0	0.0	0-0	0	0	0	0	0	0.0

2021-22 » ROSTER

NUMERICAL ROSTER

<u>NO.</u>	NAME	POS.	HT.	WT.	CL.	HOMETOWN / PREVIOUS SCHOOL
1	Tyler Millin	F	6-7	205	So.	Calera, Ala. / Calera HS
2	DeAndre Dishman	F	6-6	235	R-Jr.	Lexington, Ky. / Eastern Kentucky
3	Donovan Sims	G	6-1	160	Gr.	Murfreesboro, Tenn. / Blackman HS
4	Justin Bufford	G	6-6	185	Fr.	Selma, Ala. / Shelton State CC
5	Eli Lawrence	G	6-5	185	So.	Atlanta, Ga. / Tri-Cities HS
10	Elias King	G	6-8	200	So.	Atlanta, Ga. / Mississippi State
11	Josh Jefferson	G	6-2	190	Gr.	New Albany, Ind. / Green Bay
12	Teafale Lenard, Jr.	G	6-7	195	Fr.	Snyder, Texas / Link Year PRep
14	Jalen Jordan	G	6-3	160	R-Jr.	Conyers, Ga. / St. Francis (NY)
15	Christian Fussell	F	6-10	215	Fr.	Atlanta, Ga. / Greenforest Christian Academy
23	Jared Coleman-Jones	F	6-10	240	So.	Hiram, Ga. / Northwestern
24	Camryn Weston	G	6-3	195	So.	Albany, Ga. / Southeastern (IA) CC
55	Jack Jubenville	G	5-10	150	Fr.	Murfreesboro, Tenn./Middle Tennessee Christian

ALPHABETICAL ROSTER

<u>NO.</u>	NAME	POS.	HT.	WT.	CL.	HOMETOWN / PREVIOUS SCHOOL
4	Justin Bufford	G	6-6	185	Fr.	Selma, Ala. / Shelton State CC
23 .	Jared Coleman-Jones	F	6-10	240	So.	Hiram, Ga. / Northwestern
2 I	DeAndre Dishman	F	6-6	235	R-Jr.	Lexington, Ky. / Eastern Kentucky
15 (Christian Fussell	F	6-10	215	Fr.	Atlanta, Ga. / Greenforest Christian Academy
11 .	Josh Jefferson	G	6-2	190	Gr.	New Albany, Ind. / Green Bay
14 .	Jalen Jordan	G	6-3	160	R-Jr.	Conyers, Ga. / St. Francis (NY)
55 .	Jack Jubenville	G	5-10	150	Fr.	Murfreesboro, Tenn./Middle Tennessee Christian
10 I	Elias King	G	6-8	200	So.	Atlanta, Ga. / Mississippi State
5 I	Eli Lawrence	G	6-5	185	So.	Atlanta, Ga. / Tri-Cities HS
12	Teafale Lenard, Jr.	G	6-7	195	Fr.	Snyder, Texas / Link Year PRep
1 1	Tyler Millin	F	6-7	205	So.	Calera, Ala. / Calera HS
3 I	Donovan Sims	G	6-1	160	Gr.	Murfreesboro, Tenn. / Blackman HS
24 (Camryn Weston	G	6-3	195	So.	Albany, Ga. / Southeastern (IA) CC

Head Coach: Nick McDevitt, fourth season (UNC Asheville, 2001)
Assistant Coach: Sean Dixon, fourth season (Presbyterian, 2007)
Assistant Coach: Wes Long, fourth season (Clemson, 2004)
Assistant Coach: Turner Battle, first season (Buffalo, 2005)
Director of Basketball Operations: Logan Johnson, third season (Coastal Carolina, 2010) Graduate Assistant: Reggie Scurry, first season (Middle Tennessee, 2021)
Graduate Assistant: Wisdom Martin, first season (Middle Tennessee, 2021)
Athletic Trainer: Reese Shivers, sixth season (LSU, 2013)
Strength Coach: Earl Hamilton, first season (Catholic University of America, 2014))

PRONUNCIATION GUIDE


Justin BUFFORD Christian FUSSELL Jack JUBENVILLE TEAFALE LENARD Jr. Nick MCDEVITT Byoo-Furd Fuss-ull JOO-ben-vill Tee-AH-Fay-ELL Lenn-Urd Mick-Dev-It

ROSTER BREAKDOWN Georgia (6)


Jared Coleman-Jones Christian Fussell Jalen Jordan Elias King Eli Lawrence Camryn Weston **Alabama (2)** Justin Bufford Tyler Millin

Tennessee (2) Donovan Sims Jack Jubenville **Texas(1)** Teafale Lenard, Jr. **Indiana (1)** Josh Jefferson

Kentucky (1) DeAndre Dishman







#1 / TYLER MILLIN F/6-7/205/S0 CALERA, AL / CALERA HS



#2 / DEANDRE DISHMAN F/6-6/235/R-JR



#3 / DONOVAN SIMS G/6-1/160/SR



#4 / JUSTIN BUFFORD G / 6-6 / 185 / FR LEXINGTON, KY / EASTERN KENTUCKY MURFREESBORO, TN / BLACKMAN HS SELMA, AL / SHELTON STATE CC



#5 / ELI LAWRENCE G/6-5/185/S0 ATLANTA, GA / TRI-CITIES HS



#10 / ELIAS KING G / 6-8 / 200 / SO ATLANTA, GA / MISSISSIPPI STATE



#11 / JOSH JEFFERSON G / 6-2 / 190 / GR NEW ALBANY, IN / GREEN BAY



#12 / TEAFALE LENARD, JR G/6-6/175/FR SNYDER, TX / LINK YEAR PREP



#14 / JALEN JORDAN G / 6-3 / 160 / R-JR CONYERS, GA / ST. FRANCIS (NY)



#15 / CHRISTIAN FUSSELL F/6-10/215/FR ATLANTA, GA/GREENFOREST CHRISTIAN



#23 / JARED COLEMAN-JONES F/6-10/240/S0 HIRAM, GA / NORTHWESTERN



#24 / CAMRYN WESTON G / 6-3 / 195 / So ALBANY, GA / SOUTHEASTERJN CC



#55 / JACK JUBENVILLE G / 6-0 / 170 / FR MURFREESBORO, TN/ MIDDLE **TENNESSEE CHRISTIAN**



NICK MCDEVITT HEAD COACH 4th Season



TURNER BATTLE ASSISTANT COACH **1**ST SEASON



SEAN DIXON Assistant Coach 4th Season



Wes Long ASSISTANT COACH 4th Season



LOGAN JOHNSON DIRECTOR OF OPERATIONS **3**RD SEASON