CALGARY STANPEDERS 2023 MEDIA GUIDE



TABLE OF CONTENTS

PERSONNEL

Staff Directory	3
Executive	
Coaching Staff	8
Football Operations	17

PLAYERS

22 Veterans	
Rookies	

2022 IN REVIEW

Football statistics	
Game participation	

HISTORY

Milestones	
All-time roster	
All-time numbers	
Executives	
All-time results	
Year-by-year standings	
The regular season	
Rivalries	
Yearly category leaders	
CFL awards	
West Division award winners	
West all-stars	
CFL all-stars	
West Division semi-final history	
West Division final history	
Grey Cup history	
Stampeders Wall of Fame	
Stampeders in the Hall of Fame	
Presidents' Ring	
Herm Harrison Memorial Award	
CFL drafts	
Global draft	
Attack in black	
Labour Day Classic	
Calgary high school alums	
University of Calgary Dinos alumni	

RECORDS

All-time coaching records	169
Individual records	170
Team records	179
Individual playoff records	183
Individual Grey Cup records	185

SIDELINES

Broadcast team	
Stampeders Foundation	
Outriders	
Quick Six	
Ralph the Dog	

CFL DIRECTORY

FL Directory 192

MEDIA GUIDE CREDITS

Editor	Jean Lefebvre
Photography	
Photography	Angela Burger
Design	CSEC Creative Services Department
The Calgary Stampeders acknowledge and sincerely thank unofficial club historian Daryl Slade for his contributions to this guide.	

1



PERSONNEL

TOGETHER WE RIDE

STAFF DIRECTORY



CALGARY STAMPEDER FOOTBALL CLUB MCMAHON STADIUM, 1817 CROWCHILD TRAIL NW, CALGARY, AB T2M 4R6

Administration	Ph: 403-289-0205
Ticket Office	Ph: 403-289-0258; Fax: 403-289-6828
Stamps Store	
Website	

EXECUTIVE

John Bean	Chairman and Lead Governor
Alvin Libin	Executive Committee Member
Ruth Peters	Executive Committee Member
David Sapunjis	Executive Committee Member
John Hufnagel	President, Football Consultant
	and Exec. Committee Member
Jay McNeil	Vice-President of Business Operations

FOOTBALL OPERATIONS

COACHES

Dave Dickenson	General Manager and Head Coach
Mark Kilam Special Teams Co	ordinator and Assistant Head Coach
Pat DelMonaco Offensive Co	oordinator and Offensive Line Coach
Brent Monson	Defensive Coordinator
Bob Slowik	Linebackers Coach
Dwayne Cameron Defensive	Backs Coach/CFL Draft Coordinator
Juwan Simpson	Defensive Line Coach
Marc Mueller	Quarterbacks Coach
Nik Lewis	Receivers Coach
J.R. Davies	Running Backs Coach
Des Catellier	Quality Control Coach

FRONT OFFICE

John Hufnagel	President and Football Consultant
Nick Bojda	Director of Football Operations
Brendan Mahoney	Director of Player Personnel
Cole Hufnagel	Director of U.S. Scouting
Molly Campbell	. Director of Football Administration
Rodd Sawatzky	Chaplain

SCOUTING

Brett Morgan	Regional	Scouting	Consultant
John Cook	Regional	Scouting	Consultant
Mikael Sroka	Regional	Scouting	Consultant

MEDICAL STAFF

Stephen Wady	Head Athletic Therapist
Hailee Coll	Assistant Athletic Therapist
Kayley Dowd	Athletic Therapist
Ryan Wright	Athletic Therapist
Taylor Altilio	. Strength and Conditioning Coordinator
Dr. David Manning	Head Physician
Dr. Jim Thorne	Team Physician
Dr. Trevor Trinh	Team Physician
Dr. Chris Beavington	Team Physician
Dr. Alex Wong	Team Physician
Dr. James Stewart	Orthopedic Surgeon
Dr. Ryan Martin	Orthopedic Surgeon
Dr. Bryant Tomimoto	Team Dentist
Dr. Garth Anderson	Team Optometrist
Dr. Jason Dick	Team Chiropractor
Laurie Fisher	Massage Therapist

EQUIPMENT STAFF

George Hopkins	Equipment Manager
Gord Taillefer	Assistant Equipment Manager
Kevin Bredy	Equipment Assistant
Matt Malone	.Game-Day Hydration Coordinator

VIDEO STAFF

Ross Folan	. Director of Video Operations
Bruce McCabe	Video Assistant
Ben Almond	Video Assistant

BUSINESS OPERATIONS

EXECUTIVE

John Hufnagel	President and Football Consultant
Jay McNeil	Vice-President of Business Operations

COMMUNICATIONS

Jean Lefebvre	Communications Director

DIGITAL MEDIA

Ty Pilson	Digital Content and Social Media Director
Makayla Berze	Associate Digital Producer
Spencer Fortier	Creative Video Coordinator
Natasha Staniszewski	Stamps TV Host

MARKETING

Ryan Popowich	Marketing and Promotions Director
Adam Zimmer	Brand Marketing Specialist

SPONSORSHIP SALES

TICKET SALES - NEW SEASON AND GROUP

Alex Snell	Season Ticket Sales Director
lain Stewart	Group Tickets Director
Scott Bentley	Senior Account Executive, Season Tickets
Chris Allen	Account Executive, Season Tickets
McKay Bray	Account Executive, Season Tickets
Emma Portsmouth	Assistant Manager, Group Tickets
Brett Bellows	Account Executive, Group Tickets
Katie Reid	Account Executive, Group Tickets
Alex Brown	Account Executive, Group Tickets
Daniel Donnelly	Account Executive, Group Tickets

SALES AND LUXURY SUITES

Marc Leost	Executive Suites Director
Luke Dauray	Executive Suites Manager

TICKETING - CUSTOMER SERVICE

Kyle Cyr	Customer Service & Retention Manager
Alana Hay	Senior Account Manager
Rosa Spadafora	Account Manager
Maggie Hsu	Account Manager
Connie Fekete	Account Manager

GAME PRESENTATION AND EVENTS

Geordie Macleod	Game Presentation and Events Senior Director
Luca Cioffi Dallas Kitt Jescah Venne Sydney Kasper Gena Crépault	Ime Presentation and Events Manager Game Presentation Coordinator Events Director Events Coordinator Events Coordinator
Kendra Vickers	Game-Day Ambassador Outriders Head Coach Touchdown Horse Rider

STAMPEDERS FOUNDATION

Candice Goudie Char	itable Foundations Executive Director
Danielle McLeod	Community Relations Coordinator

ADMINISTRATION

Lee Ann Helten	Office Manager
Ken Thrower	Corporate Security Senior Director

STAMPS STORE

Brent Gibbs	Retail Director
Mike HardimanF	Retail Manager

EXECUTIVE



JOHN BEAN CHAIRMAN AND LEAD GOVERNOR

John Bean joined Calgary Sports and Entertainment Corporation (CSEC) in January 2010 in the role of senior vice-president, finance and administration and CFO. Bean was named the chief operating officer of CSEC

in September 2013 and president in July of 2018 and president and CEO in July 2019.

In his role as president, Bean is responsible for all aspects of operations for all five teams owned by CSEC including the Stampeders, the Calgary Flames of the National Hockey League, the Calgary Roughnecks of the National Lacrosse League, the Calgary Witmen of the Western Hockey League and the Calgary Wranglers of the American Hockey League.

Bean is Calgary's lead governor on the CFL board of governors and a member of the CFL audit and finance

committee. He is also on the NLL board of governors and serves as the chairman of the NLL audit, finance and compensation committee, is a governor on the WHL Board of Governors and an Alternate Governor on the NHL Board of Governors.

Prior to joining CSEC, Bean, a chartered accountant, held a variety of senior executive roles in the oil and gas services industry including vice-president, finance with CCS Corporation Ltd. and chief financial officer with Hazco Environmental Services Ltd.

Bean was born and raised in Saskatoon and attended the University of Saskatchewan. In 1988, he and his wife Rhonda moved to Calgary, where they have raised two children. Bean enjoys golfing and spending time with his family.



ALVIN LIBIN EXECUTIVE COMMITTEE MEMBER

Alvin G. Libin is a native Calgarian with business interests in real estate, oil and gas and financial services. Libin is the president and Chief Executive Officer of Balmon Investments Ltd., a

private management services and investment company. He has a strong commitment to the city of Calgary and to the province of Alberta and has provided leadership in various volunteer positions.

In 2003, Libin and his wife, Mona, through the Alvin and Mona Libin Foundation, established the Libin Cardiovascular Institute of Alberta in partnership with the University of Calgary and Alberta Health Services. Its mission is to provide world-class cardiovascular health care, education and research for Southern Alberta. Libin is a past chairman of the Alberta Ingenuity Fund, a foundation created by the government of Alberta to stimulate and support science and engineering research for the benefit of Albertans. He also serves as director of several corporate and community boards.

Libin is an Officer of the Order of Canada and holds an Honourary Doctors of Law degree from the University of Calgary. He was inducted into the Alberta Order of Excellence in 2004.



RUTH PETERS EXECUTIVE COMMITTEE MEMBER

Ruth Peters is a businesswoman and philanthropist based in Calgary. She became an executive committee member for CSEC in 2021.

Peters is the president of Rocky Mountain Ranches, Ltd. and Black Diamond Land & Cattle Co., a full-service horse boarding and training facility located in the Calgary foothills. She also serves as president of Black Diamond Ventures and RP2 Developments. Peters is a board member of the Peters Family Foundation as well as both the Calgary Stampeders Foundation and Calgary Flames Foundation. She played a key role in the establishment and development of the award-winning Calgary community of Elbow Valley and was a founding contributor to the Haskayne Capital Expansion Project at the University of Calgary's business school.

Peters has two children – a son, Brennan, and a daughter, Rory.



DAVID SAPUNJIS EXECUTIVE COMMITTEE MEMBER

After an outstanding sevenyear playing career with the Red and White, Sapunjis has enjoyed his switch from athlete to businessman.

He is currently the president of Reliance Metals Canada, a company he joined in 2011.

Sapunjis re-joined the Stampeders in 2005 when he was part of a group of local businessmen who purchased the club. As a player with the Stamps from 1990-96, Sapunjis known affectionately by fans and teammates as "Sponge" — was an all-star slotback and was twice named the CFL's Most Outstanding Canadian. He was runner-up for the CFL's Most Outstanding Player award in 1995 and remains among the leaders in all Stamps receiving categories. Sapunjis won a Grey Cup in 1992 and was named the game's top Canadian.

A Toronto native, Sapunjis chose to remain in Calgary after concluding his playing career. He is an alumnus of the University of Western Ontario.

EXECUTIVE



JAY MCNEIL VICE-PRESIDENT, BUSINESS OPERATIONS

McNeil was appointed vice-president of business operations on Sept. 22, 2022.

It was a return to the organization

for McNeil, who was a standout offensive lineman for the Stampeders from 1994 to 2007, earning Canadian Football League all-star recognition on three occasions and West Division all-star honours six times. McNeil was a member of Grey Cup-championship teams in 1998 and 2001 and was twice voted by teammates as the winner of the Presidents' Ring for excellence on and off the field.

After his playing career, McNeil remained in Calgary and built a strong business career, leading sales and business operations for a number of companies including Trinidad Drilling, Tervita, Secure Energy and most recently in the role of COO for Cleantek Industries.

McNeil also maintained strong ties to football, serving as a trustee for the CFL Players Pension Plan and as vice-president of the Canadian Football League Players Association. He also continued his association with the Stampeders, acting as a community ambassador for the team's alumni association. McNeil has a Bachelor of Business Administration from Kent State University and a Masters of Business Administration from the University of Fredericton.

McNeil lives in Calgary, with his wife Tara and son Cuyler. The family enjoys travelling, skiing and Calgary's vibrant food scene.



JOHN HUFNAGEL PRESIDENT, FOOTBALL CONSULTANT AND EXECUTIVE COMMITTEE MEMBER

CFL·24 | STAMPS·23

John Hufnagel was named president of the Calgary Stampeders on Jan. 27, 2016. He served as the team's head coach and general manager

from 2008 to 2015 and held the dual roles of president and general manager from 2006 to 2022.

In his role as president, Hufnagel represents the Stampeders at the league level. He has been involved in professional football for 50 years including 36 in the CFL.

Hufnagel is a member of the 2020 class of the Canadian Football Hall of Fame in the builders' category and he was the 2019 recipient of the CFL's Hugh Campbell Distinguished Leadership Award.

On Dec. 11, 2022, he turned over general manager's duties to Dave Dickenson and took on the role of football consultant.

Hufnagel is also a two-time winner of Annis Stukus Trophy as the CFL's coach of the year and led the Stampeders to Grey Cup victories in 2008 and 2014. He had a 102-41-1 career mark as a head coach and his winning percentage is best among coaches with at least 100 games on the sidelines.

The Stampeders have posted a winning record in 14 consecutive seasons since Hufnagel's return in 2008 and have accumulated seven first-place finishes in the West Division while qualifying for the post-season every year. Hufnagel served as GM for three Grey Cup-vinning teams.

Hufnagel began his coaching career in 1987 with the Saskatchewan Roughriders as a player/coach. In 1990, he joined the Stampeders as offensive coordinator under Wally Buono. In this role, Hufnagel helped guide the team to three Grey Cup games, including a championship in 1992. His innovative offences were explosive under the direction of Doug Flutie, who received the CFL's Most Outstanding Player award three consecutive years (1992-1994) with the Stamps. Hufnagel also developed Jeff Garcia and enabled him to take over from Flutie in 1996. These high-powered offences produced future Hall-of-Famers such as Terry Vaughn, Rocco Romano, Allen Pitts and Flutie, along with players who received numerous league accolades such as Dave Sapunjis and Vince Danielsen. During Hufnagel's first seven seasons with the Stampeders, the team finished first in the West Division six times.

Following his early success in the CFL, he went to the Arena Football League as head coach/general manager of the New Jersey Red Dogs. In two seasons, he posted a 17-11 record. Hufnagel joined the Cleveland Browns in 1999 and spent two seasons as the team's quarterbacks coach. In 2001, he was the quarterbacks coach for the Indianapolis Colts when Peyton Manning completed 62.7 per cent of his passes and threw for 4,131 yards. Hufnagel spent the 2002 season as quarterbacks coach for the Jacksonville Jaguars. That year, Mark Brunell threw just seven interceptions in 416 pass attempts and his 85.7 quarterback rating was his highest in four years.

Hufnagel spent the 2003 season as quarterbacks coach for the Super Bowl-champion New England Patriots. Under his tutelage, Tom Brady completed 60.2 per cent of his passes for 3,620 yards, 23 touchdowns and 12 interceptions and was named the Super Bowl MVP.

The next season, Hufnagel joined the New York Giants, with whom he spent three seasons as offensive coordinator. In 2004, the Giants scored 60 more points than they had the previous season. Running back Tiki Barber set a franchise record with 1,518 rushing yards and quarterback Eli Manning started laying a foundation that saw him emerge as the Super Bowl MVP for the 2007 season. In 2005, Barber upped his team record to 1,860 rushing yards and the Giants had the third-highest scoring offence in the NFL.

Hufnagel returned to the Stampeders on Dec. 3, 2007, when he was introduced as head coach and general manager.

Prior to coaching, Hufnagel starred at Penn State University. In his final two seasons as the starting quarterback, Hufnagel's record was 21-3. As a junior, he led the Nittany Lions to a 30-6 Cotton Bowl win over Texas and in his final season took his team to the Sugar Bowl. He finished sixth in Heisman Trophy voting in 1972.

In 1973, he was a 14th-round draft choice of the Denver Broncos. He spent three seasons with the Broncos before beginning a 12-year CFL career with the Stampeders (1976-79), Saskatchewan Roughriders (1980-83, 1987) and Winnipeg Blue Bombers (1984-86).

Hufnagel earned a Bachelor of Science degree in marketing from Penn State. John and his wife Sherry reside in Cochrane. He has two daughters, Neely and Lindsey, and a son, Cole.

COACHING STAFF



DAVE DICKENSON GENERAL MANAGER AND HEAD COACH

CFL · 15 | STAMPS · 15

Dickenson is in his 15th season on the Stampeders coaching staff, his seventh as the team's head coach and his first with the

additional role of general manager. His regular-season record as head coach through six seasons is 73-29-2.

Last season, Dickenson helped guide the Stamps to a 12-6 record and a 17th consecutive playoff appearance. Calgary led the CFL with 562 points scored and ranked second in the league with 397 points allowed. Eleven Stampeders received West Division all-star nods and eight players were named CFL all-stars.

In 2021, the Stampeders rallied from a slow start to win six of their last seven regular-season games. The strong finish allowed the Stamps to continue their streaks of winning seasons and playoff appearances. Calgary finished in the top three in the CFL in both points scored and points allowed.

In 2019, the Stampeders finished second in the West Division with a record of 12-6 and earned the right to host a playoff game for a fourth consecutive year with Dickenson at the helm. The Stamps led the league with a turnover ratio of plus-15 and were the second-least penalized team in the CFL.

With Dickenson handling offensive play-calling duties, the Stamps finished second in passing yards, yards per play, completions, passing touchdowns and points off turnovers.

In 2018, Dickenson led the Stamps to their eighth Grey Cup title in franchise history as Calgary defeated the Ottawa Redblacks 27-16. The Stamps finished atop the West and advanced to the Grey Cup for a third straight season.

In 2017, Dickenson was the West Division finalist for the CFL's coach of the year award after receiving the award in 2016 when he guided the Stamps to a 15-2-1 mark for a franchise single-season record of 31 standings points.

In four seasons from 2012-15 under Dickenson's tutelage as offensive coordinator, the Stampeders led the CFL in cumulative points scored, finishing either first or second each year.

In his first season as offensive coordinator in 2011, Dickenson oversaw a Stamps offence that was among the league leaders in numerous categories.

He was named quarterbacks coach in 2010, the year Stamps quarterback Henry Burris was voted the CFL's Most Outstanding Player. When Dickenson first joined the coaching ranks in 2009, he tutored the Stampeders running backs and helped Joffrey Reynolds claim the CFL rushing crown. Dickenson joined the Calgary coaching staff after an outstanding 13-year professional playing career. He spent 11 of his 13 seasons in the Canadian Football League, six of those with the Stampeders (1996-2000 and 2008).

A potent combination of intelligence, athletic ability and courage, Dickenson set a number of CFL passing records and was named the league's Most Outstanding Player in 2000 after throwing for 4,636 yards, 36 touchdowns and only six interceptions while guiding the Stampeders to a 12-5-1 record.

After spending two seasons in the National Football League — with San Diego in 2001 and with Seattle, Miami and Detroit in 2002 — Dickenson returned to Canada and signed with the BC Lions. After five seasons with the Leos – including a 2005 campaign in which he established league records for highest completion percentage and quarterback rating in a single season and an MVP performance in the 2006 Grey Cup – Dickenson returned to Calgary in 2008 for what proved to be his final season.

Dickenson joined the Stampeders in 1996 after a stellar career at the University of Montana. He was a three-time conference MVP with the Grizzlies and in 1995 led the nation in passing while guiding Montana to the NCAA Division 1-AA national title. He was named a member of the College Football Hall of Fame's Class of 2018 and was part of the Big Sky Conference's inaugural Hall of Fame class in 2020.

He and his wife Tammy along with children Avery and Cooper live in Calgary year-round. His coaching role extends into the off-season as he annually operates the Dickenson Passing Academy to work with young quarterbacks and receivers.

Dave Dickenson's Coaching History

2023	Calgary Stampeders (CFL)	General Manager and Head Coach
2016-present	Calgary Stampeders (CFL)	Head Coach
2011-15	Calgary Stampeders (CFL)	Offensive Coordinator
2010	Calgary Stampeders (CFL)	Quarterbacks Coach
2009	Calgary Stampeders (CFL)	Running Backs Coach



MARK KILAM SPECIAL TEAMS COORDINATOR AND ASSISTANT HEAD COACH

CFL • 19 | STAMPS • 19

Kilam is in his 19th season with the Stampeders and his 14th as special teams coordinator. It is his fourth season with the additional title of assistant head coach.

In 2022, kicker René Paredes and punter Cody Grace both earned CFL all-star honours and as a team the Stampeders led the CFL in net punting average (39.0 yards) and blocked kicks (three). Calgary also ranked in the top three in several other categories including fewest big-play returns allowed, kickoff average and kickoff-return touchdowns.

Rookie Peyton Logan had 1,521 combined return yards and he scored one touchdown on a kickoff return and one on a missed-field goal return.

In 2021, the Stampeders led the league in field-goal percentage, net punting average, kickoff-return average and opponents' punt-return average and did not allow a kick-return touchdown. Grace was named a West Division all-star and Paredes was a finalist for the CFL's Most Outstanding Special Teams Player award.

The Stamps' special-teams unit was highlighted by several individual performances in 2019 as Paredes made the most field goals in the league from 40-plus yards, Terry Williams finished second with 2,147 combined yards and Nate Holley registered a team-leading 22 special-teams tackles – good for fourth-best in the CFL – and was named the CFL's Most Outstanding Rookie. In addition, the Stamps were tied for the CFL lead with three blocked kicks.

In 2018, the Stamps' special teams excelled as Calgary led the league in punt-return average (12.3 yards) and lowest opponent punt-return average (8.1 yards).

Calgary's special-teams unit played a key role in the Stamps' Grey Cup victory over Ottawa as Williams returned a punt for a touchdown and Riley Jones forced a fumble on a Redblacks punt return.

The 2017 special-teams unit included a record-setting performance by Roy Finch, who beat his own record for most punt-return yards in a season. Finch was named the CFL's Most Outstanding Special Teams Player and was also a CFL all-star alongside Paredes, who led the CFL with a 91.4-per cent success rate on field-goal attempts.

The Stamps led the CFL in 2016 with an average of 24.3 yards on kickoff returns. Paredes tied the franchise record with 56 field goals including a league-leading 18 threepointers from 40 yards or longer. Paredes' season included a streak of 32 consecutive successful field goals. Rob Maver averaged a career-best 46.9 yards per punt.

In 2015, the group was led by Paredes, who made 41 of 47 field goals, 26 converts and seven singles for a West Division-leading total of 156 points. He earned West Division and CFL all-star nods and was the West's finalist for the Most Outstanding Special Teams Player award.

Maver earned all-star recognition for the third consecutive season in 2014 while Paredes' 2013 campaign featured two league records at the time – longest consecutive-field goal streak (39) and field-goal efficiency (94.7 per cent) – as well as the CFL's Most Outstanding Special Teams Player award.

In 2012, the Stamps ranked second in the CFL in big plays made in the return game while punter Burke Dales earned CFL all-star honours and both Dales and returner Larry Taylor were named West Division all-stars.

For a second consecutive season, the Stamps featured a rookie kicker in 2011 as Paredes converted on 38 of 48 field goals. In 2010, Kilam worked with Maver, who won the CFL scoring title and set the franchise mark for scoring by a rookie with 185 points.

Prior to assuming the special teams coordinator's position, Kilam worked in the dual roles of linebackers coach and strength and conditioning coach during the 2009 season.

In 2008, Kilam worked with a defence that allowed the fewest points and touchdowns in the CFL.

Kilam joined the team in 2005 as strength and conditioning coach and began assisting the defence during the season. The following year, he worked as the defensive quality control coach. In 2007, he coached the nickel and dime backs in the secondary before being promoted to linebackers coach during the year.

Before he joined the Stamps, Kilam coached on the defensive staff of the Southern Alberta All-Star Team in the Provincial Senior Bowl from 2003-05. Kilam also coached on the defensive staff with the Cochrane Cobras (2002-05) who went undefeated and won three provincial high school championships in that time.

Kilam played linebacker for the University of Alberta from 1997-2001 and was a team captain. He graduated with a Bachelor of Physical Education majoring in sport and performance.

Mark and his wife Andrea have two daughters.

Mark Kilam's Coaching History

2019-present	Calgary Stampeders (CFL)	Special Teams Coordinator and Assistant Head Coach
2010-18	Calgary Stampeders (CFL)	Special Teams Coordinator
2007-09	Calgary Stampeders (CFL)	Linebackers/Strength and Conditioning Coach
2005-06	Calgary Stampeders (CFL)	Strength and Conditioning Coach/ Defensive Assistant



BRENT MONSON

CFL • 14 | STAMPS • 14

Monson is in his 14th season as an assistant coach for the Stampeders and his fifth as defensive coordinator.

In 2022, the Stampeders led the

CFL in sacks and allowed the league's second-lowest point total. The Calgary defence was No. 1 in fewest yards allowed per play, opponent second-down conversion rate fewest rushing yards and allowed opponents the secondlowest pass-completion percentage. Defensive linemen Mike Rose and Shawn Lemon, linebacker Cameron Judge and defensive back Jonathan Moxey were named West Division all-stars and Rose, Lemon and Judge earned CFL all-star recognition.

The Stampeders gave up the second-fewest offensive touchdowns in the CFL in 2021 and allowed an average of fewer than 19 points per game, conceding 15 points or less on four occasions. First-year linebacker Darnell Sankey led the league with 87 defensive tackles and was named a West Division all-star while Rose earned CFL all-star honours for the first time in his career.

Monson previously served five years over two stints as linebackers coach (2010 and 2015-18), one year as defensive line coach (2011) and three years as running backs coach (2012-14). He also served as the team's strength and conditioning coach from 2010-14.

During Monson's first season as defensive coordinator, the Stamps allowed the fewest big plays in the CFL and were second in yards conceded per play and two-andouts forced. Linebacker Wynton McManis finished tied for fourth in the league with 86 defensive tackles and opposing teams were held to fewer than 20 points in nine of 18 regular-season games.

In both 2017 and 2018, Monson helped oversee a defence that allowed the fewest points in the CFL. He worked with a linebacker group in 2018 that included standout Jameer Thurman on the weak side and CFL all-star Alex Singleton in the middle. Singleton was voted the CFL's Most Outstanding Defensive Player following a season in which he established a league record for most tackles in a season by a Canadian. He also set team marks for most defensive tackles and most total tackles in a season.

In 2016, outside linebacker Deron Mayo led the Stamps with 77 tackles while Singleton, as a rookie, emerged as the starter at middle linebacker.

The previous season, Monson began his second stint as linebackers coach and oversaw a group that was part of a defence that allowed just 16.1 points per game.

In 2014 when Monson was running backs coach, Jon Cornish led the league in rushing for a third straight season with 1,082 yards despite playing in only nine games. He was named a CFL all-star and the CFL's Most Outstanding Canadian. Cornish was one of four Stamps running backs to register a 100-yard rushing game during the season.

In 2013, the Stamps led the CFL in several rushing categories including most first downs (160), most net yards (2,547), highest average per-game yardage (141.5) and highest average gain per rush (6.2). Cornish was named the CFL's Most Outstanding Player, Most Outstanding Canadian and Lou Marsh award winner as Canada's top athlete.

In 2012, during Monson's first season instructing the running backs, the Stamps led the CFL in rushing touchdowns with 20 and were second in the league with 2,088 rushing yards.

In 2011, Monson was Calgary's defensive line and strength and conditioning coach.

In 2010, Monson handled a talented and accomplished linebacking corps that contributed to the Stamps defence allowing the fewest points in the West Division. In his first season at middle linebacker, Juwan Simpson shared the team lead with seven sacks, earned CFL allstar recognition and was a finalist for the league's Most Outstanding Defensive Player award.

Monson is a graduate of McMaster University.

Brent Monson's Coaching History

2022-present	Calgary Stampeders (CFL)	Defensive Coordinator
2021	Calgary Stampeders (CFL)	Defensive Coordinator Linebackers Coach
2019-20	Calgary Stampeders (CFL)	Defensive Coordinator
2015-18	Calgary Stampeders (CFL)	Linebackers Coach
2012-14	Calgary Stampeders (CFL)	Running Backs Strength and Conditioning Coach
2011	Calgary Stampeders (CFL)	Defensive Line/ Strength and Conditioning Coach
2010	Calgary Stampeders (CFL)	Linebackers/Strength and Conditioning Coach



PAT DELMONACO OFFENSIVE COORDINATOR AND OFFENSIVE LINE COACH

CFL · 14 | STAMPS · 10

DelMonaco is in his 10th season as the Stampeders' offensive line coach and fourth with the additional title of offensive coordinator.

In 2022, the Stampeders led the CFL with 562 points scored and 135.3 rushing yards per game. Calgary allowed just 17 sacks, 12 fewer than the next-best team in that category. In nine seasons with DelMonaco as offensive line coach, the Stamps have never finished lower than second in fewest sacks allowed.

Three members of the offensive line – left tackle Derek Dennis, centre Sean McEwen and right guard Ryan Sceviour – made the West Division all-star team in 2022 along with receiver Malik Henry and running back and CFL rushing champion Ka'Deem Carey. Three Stampeders – Dennis, McEwen and Carey – were named to the CFL all-star team.

The Stampeders allowed just 20 sacks in 2021 – the second-lowest total in the league – despite nine different offensive linemen making a start including four who were making their first starts of their careers. Three different offensive players were named West Division all-stars in 2021 – Carey, McEwen and receiver Kamar Jorden. McEwen was also a CFL all-star.

In 2019, Calgary allowed the second-fewest sacks in the CFL with 34. Offensive lineman Shane Bergman was the Stamps' nominee for Most Outstanding Offensive Lineman and earned West Division and CFL all-star recognition.

In 2018, the Calgary offensive line tied for the league lead in fewest sacks allowed with 27 and Dennis earned West Division all-star honours.

In 2017, Ucambre Williams became the team's starting centre despite limited experience at the position and was Calgary's nominee for the CFL's Most Outstanding Offensive Lineman award.

The Stamps allowed the fewest sacks in the CFL for a third consecutive season in 2016. Two members of the offensive line — Dennis and Spencer Wilson — were named CFL all-stars and Dennis was voted the league's Most Outstanding Offensive Lineman.

In 2015, the offensive line paved the way for three different tailbacks to record 100-yard games. Pierre Lavertu and Wilson were West Division all-stars. The previous season, left tackle Stanley Bryant was a CFL all-star for the second straight year. Centre Brett Jones also received the league-wide honour in helping the Stampeders lead the league with 143.9 rushing yards per game.

The Stampeders did not allow a single sack in the 102nd Grey Cup game as Calgary beat Hamilton to win the seventh title in franchise history.

DelMonaco joined the Stamps in 2014 after spending the previous four seasons as the offensive line coach for the Winnipeg Blue Bombers. Under DelMonaco, members of the Blue Bombers offensive line earned a total of five division all-star honours and Winnipeg had a per-game rushing average of more than 100 yards in three of his four seasons.

DelMonaco joined the Blue Bombers in 2010 after a seven-year stint at Rensselaer Polytechnic Institute. He was RPI's offensive line coach for two seasons (2003-04) and the offensive coordinator for five years (2005-09).

He previously had stops at Hudson Valley Community College and as a graduate assistant at the University of Illinois. DelMonaco played offensive line for four seasons at the University of Albany and was a captain during his senior season. The Great Danes won two conference championships during DelMonaco's Albany career.

DelMonaco and his wife Kelly have two children - Julia and Pasquale III.

Pal DelMonaco's Coaching History

2020-present	Calgary Stampeders (CFL)	Offensive Line Coach and Assistant Head Coach
2014-19	Calgary Stampeders (CFL)	Offensive Line Coach
2010-13	Winnipeg Blue Bombers (CFL)	Offensive Line Coach
2005-09	Rensselaer Polytechnic Institute (NCAA)	Offensive Coordinator/ Offensive Line Coach
2003-04	Rensselaer Polytechnic Institute (NCAA)	Offensive Line Coach
2002	Hudson Valley Community College	Quarterbacks Coach
2001	University of Illinois (NCAA)	Graduate Assistant
2000-01	Hudson Valley Community College	Offensive Line Coach



MARC MUELLER

CFL · 10 / STAMPS · 10

Mueller is in his 10th season with the Stampeders and his fourth as quarterbacks coach.

He served the previous five years as running backs coach after starting his CFL coaching career with one season as a defensive assistant.

In 2022, Mueller tutored Jake Maier as he claimed the team's No. 1-quarterback role in Week 12. Maier completed 74.7 percent of his passes and had a two-to-one touchdowninterception ratio. The quarterbacks helped Calgary lead the CFL with 562 points scored.

In 2021, Maier stepped in for an injured Bo Levi Mitchell and became the first player in CFL history to pass for 300 yards in each of his first three starts. As a team, the Stamps finished second in both passing yards and completions of at least 30 yards.

In 2019 when Mueller coached the running backs, injuries forced the Stamps to use four different starting tailbacks. Firstyear CFLer Ka'Deem Carey led the team in rushing and had a 143-yard performance in the Labour Day Classic.

The previous season, first-year Stamps running back Don Jackson had three 100-yard games and was second among the league's feature backs with an average of 5.8 yards per carry. When Jackson was sidelined by injury, Romar Morris stepped in and delivered a four-touchdown game in the Labour Day rematch against Edmonton.

In 2017, the Stamps running back group featured tailback Jerome Messam, who cracked the 1,000-yard plateau and missed out on a second consecutive CFL rushing title by just 20 yards. In 2016, Messam won the CFL rushing title with 1,198 yards and was voted the league's Most Outstanding Canadian.

In 2015, Mueller's first year as running backs coach, three different players — Jon Cornish, Matt Walter and Messam — recorded 100-yard games and the Stamps ranked second in the CFL with 14 rushing touchdowns.

The Stamps finished among the top two in team rushing touchdowns three times during Mueller's stint as running backs coach and the blocking provided by the Calgary tailbacks and fullbacks helped the Stamps rank either first or second in fewest sacks allowed all five seasons.

In 2014, his first with the Stampeders, Mueller served as a defensive assistant and worked closely with the

linebackers. The Stamps defence ranked second in the CFL with an average of 19.3 points allowed per game and also finished second in takeaways with 43.

Mueller began his coaching career in 2013 when he served as quarterbacks coach for the University of Regina Rams, his alma mater. Under Mueller's guidance, the Rams led Canada West in passing offence with 359.4 yards per game.

The Regina native played six seasons (2007-2012) at the University of Regina and was the Rams' starting quarterback for three seasons.

He left Regina with several school records including career pass-completion percentage (62.1), single-season records in pass attempts (310 in 2009), pass completions (182 in 2010) and pass-completion percentage (67.8 in 2012) and singlegame records in most attempted passes (55 in 2012 against Manitoba) and pass-completion percentage (78.4 in 2012 at Saskatchewan).

Mueller was invited to the 2011 CFL Combine and attended training camp with Edmonton that June, seeing playing time at quarterback in one pre-season game.

The business administration major quarterbacked the Sheldon-Williams Spartans to the 2006 Saskatchewan 4A high school championship. Marc is the grandson of CFL Hall of Fame quarterback Ron Lancaster and he, wife Jenaya, daughter Sawyer and son Wallace call Calgary home year-round.

Marc Mueller's Coaching History

2022-present	Calgary Stampeders (CFL)	Quarterbacks Coach
2021	Calgary Stampeders (CFL)	Quarterbacks and Running Backs Coach
2020	Calgary Stampeders (CFL)	Quarterbacks Coach
2015-19	Calgary Stampeders (CFL)	Running Backs Coach
2014	Calgary Stampeders (CFL)	Defensive Assistant
2013	Regina Rams (U Sports)	Quarterbacks Coach



NIK LEWIS RECEIVERS COACH CFL · 2 | STAMPS · 1

Lewis is in his first season on the Stampeders staff and his second as a CFL coach.

In 2019, Lewis served as running

backs coach for the BC Lions and oversaw a group that included John White IV, who achieved the only 1,000-yard rushing season of his career under Lewis' tutelage.

Prior to becoming a coach, Lewis was a decorated player as he is the CFL's all-time leader in receptions with 1,051 and was inducted into the Canadian Football Hall of Fame in 2021. Lewis played 11 seasons with the Stampeders (2004-14) before concluding his career with three seasons with the Montreal Alouettes. He accumulated 13,778 receiving yards and 71 touchdowns during his 14 seasons in the CFL.

Lewis holds the Stampeders record with 165 consecutive games played with at least one catch and surpassed the 1,000-yard mark in receiving in each of his first nine seasons with the Red and White. He was a CFL all-star three times as a member of the Stampeders and a West Division all-star on five occasions. Lewis was a Grey Cup winner in 2008 and 2014 with Calgary.

While an active player, the Jacksboro, Tex., native started working with young football players to help them advance their careers. In 2020, Lewis founded Athlete Owned Sports, a media-content platform.



J.R. DAVIES RUNNING BACKS COACH

CFL · 1 | STAMPS · 1

Davies in his first as running backs coach. Prior to joining the coaching staff, he had served as a regional scouting consultant for the Stampeders since 2012.

Davies started his coaching career in 2007 as receivers coach at his alma mater, Simon Fraser. He went on to work at the high-school level in Texas, culminating with a stint as offensive coordinator at Lehman High School in 2022.

As a player, Davies was a standout quarterback at Port Moody (BC) Secondary School before starting his collegiate career at the University of Nevada-Las Vegas. He then transferred to Simon Fraser and graduated as the school's alltime leading passer in completions, yards and touchdowns. He was a conference all-star in 2003 and led Simon Fraser to the first two playoff victories in school history. In the first post-season win on Nov. 4, 2003, against Regina, Davies set a Simon Fraser single-game mark with 482 passing yards. Prior to coming to the CFL, Lewis starred at Southern Arkansas University. By the end of his career with the Muleriders, Lewis owned the school's career receiving records for touchdowns (36), yards (2,852) and receptions (162). He was enshrined into Southern Arkansas' Hall of Fame in 2018.

Lewis is married to Alison and has five children – Aurelia, Madison, Kealan, Isaac and Hudson.

Nik Lewis' Coaching History

2023	Calgary Stampeders (CFL)	Receivers Coach
2019	BC Lions (CFL)	Running Backs Coach

After Simon Fraser, Davies went on to play in Arena Football 2 for the RGV Dorados.

Davies is a member of the British Columbia Football Hall of Fame.

J.R. Davies' Coaching History

2023	Calgary Stampeders (CFL)	Running Backs Coach
2022	Lehman High School (Texas)	Offensive Coordinator
2017-21	Theodore Roosevelt High School (Texas)	Quarterbacks Coach
2014-16	McCollum High School (Texas)	Assistant Coach
2012-13	Wagner High School (Texas)	Defensive Backs Coach
2009-11	East Central High School (Texas)	Assistant Coach
2007	Simon Fraser University (CIS)	Wide Receivers Coach



JUWAN SIMPSON DEFENSIVE LINE COACH

CFL · 1 | STAMPS · 1

Simpson is in his first season as a Stampeders coach after previously spending eight seasons as a player for the Red and White.

In between his stints in Calgary, Simpson coached highschool football in his home state of Alabama, most recently as defensive coordinator at Westminster Christian Academy.

Simpson joined the Stamps in 2008 and became the starting middle linebacker in 2010. From 2008-15, the Decatur, Ala., native played 115 regular-season games for the Red and White as well as 11 post-season contests and was a member of Grey Cup-winning teams in 2008 and 2014.

The University of Alabama product was a three-time West Division all-star and was a CFL all-star and a finalist for the CFL's Most Outstanding Defensive Player award in 2010 after a season in which he recorded 71 defensive tackles, seven sacks, three fumble recoveries, one forced fumble and one interception.

In the regular season, Simpson accumulated 395 career tackles, 24 sacks, three interceptions and seven forced fumbles. He added 43 tackles and one sack in 11 post-season contests.

Prior to coming to Calgary, Simpson was standout at the University of Alabama. He was a starter at linebacker for his final 24 games with the Crimson Tide and was a defensive captain his senior season. He was an academic all-Southeastern Conference selection in 2005 and was on the all-SEC freshman team in 2003. He signed with the National Football League's Green Bay Packers as an undrafted free agent in 2007.

Simpson has a Bachelor of Science degree from the University of Alabama. He has two children – daughter Laila and son A.J.

Juwan Simpson's Coaching History

2023	Calgary Stampeders (CFL)	Defensive Line Coach
2022	Westminster Christian Academy (Alabama)	Defensive Coordinator
2018-21	James Clemens High School (Alabama)	Assistant Coach
2016-17	Austin High School (Alabama)	Defensive Line Coach



BOB SLOWIK

CFL·5 | STAMPS·3

Slowik is in his third season with the Stampeders after a stint as defensive coordinator for the Montreal Alouettes. He served

as Calgary's defensive assistant in 2021 and was named linebackers coach prior to the 2022 season.

In 2022, starting linebackers Cameron Judge and Jameer Thurman played an integral role in a Calgary defence that allowed the second-fewest points in the CFL. Both players finished top 10 in the league in tackles and Judge earned West Division and CFL all-star honours after leading the league in both fumble recoveries with five and big plays (a combination of interceptions, forced fumbles, fumble recoveries, blocked kicks and tackles, sacks or knockdowns leading to a turnover on downs).

With the assistance of Slowik in 2021, the Stampeders ranked third in the CFL in team defence and held their opponents to fewer than 300 yards of net offence five times.

In 2019, the Alouettes allowed the second-fewest points in the East Division and were led by linebacker Henoc Muamba, who won the CFL's Most Outstanding Canadian award. Five members of Slowik's unit – Muamba, John Bowman, Patrick Levels, Tommie Campbell and Greg Reid – were voted division all-stars while Muamba and Reid received league all-star recognition.

Prior to coming to the CFL, Slowik had a lengthy and distinguished career in the NFL including stints totaling 10 years as defensive coordinator with the Chicago Bears, Cleveland Browns, Green Bay Packers and Denver Broncos. During that time, six different players earned a combined total of 11 Pro Bowl honours and he coached two players – Champ Bailey and John Lynch – who went on to be inducted into the Pro Football Hall of Fame.

His 21 consecutive years as a coach in the NFL started with a position as defensive assistant on the Dallas Cowboys' Super Bowl-winning team following the 1992 season and concluded with four seasons with Washington from 2010-13. Slowik coached 11 years in the collegiate ranks including five seasons in charge of the secondary at Rutgers, two seasons as outside linebackers coach at East Carolina and four seasons at Florida as a part-time defensive backs assistant.

During his playing days, he was a cornerback for the University of Delaware. He is an alumnus of Pittsburgh's Baldwin High School.

Bob Slowik's Coaching History

2022-present	Calgary Stampeders (CFL)	Linebackers Coach
2021	Calgary Stampeders (CFL)	Defensive Assistant
2019-20	Montreal Alouettes (CFL)	Defensive Coordinator
2012-13	Washington (NFL)	Linebackers Coach
2010-11	Washington (NFL)	Defensive Backs Coach
2007-08	Denver Broncos (NFL)	Defensive Coordinator
2005-06	Denver Broncos (NFL)	Defensive Backs Coach
2004	Green Bay Packers (NFL)	Defensive Coordinator
2002-03	Green Bay Packers (NFL)	Assistant Head Coach/ Defensive Backs Coach
2000-01	Green Bay Packers (NFL)	Defensive Backs Coach
1999	Cleveland Browns (NFL)	Defensive Coordinator
1993-98	Chicago Bears (NFL)	Defensive Coordinator
1992	Dallas Cowboys (NFL)	Defensive Assistant
1990-91	East Carolina University (NCAA)	Outside Linebackers Coach
1984-89	Rutgers (NCAA)	Secondary Coach
1979-82	Florida (NCAA)	Defensive Backs Coaching Assistant



DWAYNE CAMERON DEFENSIVE BACKS COACH AND CFL DRAFT COORDINATOR

CFL·4 | STAMPS·4

Cameron is in his fourth season on the Stampeders' coaching staff. In addition to coaching the defensive backs, he serves as

Calgary's CFL draft coordinator.

In 2022, the defensive backs were part of a unit that allowed the second-fewest points in the CFL. The Stamps allowed a league-low 7.7 yards per pass attempt, the opponents' 66.0-percent completion rate was the second-stingiest in the CFL and Calgary was tied for second with 19 interceptions. The secondary produced results despite a series of injuries that resulted in 13 different players making a start and several players playing multiple positions. Jonathan Moxey earned West Division all-star honours while making starts at three different positions – boundary corner, field corner and boundary half.

In 2021, the Stampeders finished third in the league in opponents' average yards per pass and completions of 30 or more yards. Five different players recorded an interception for the Stamps including a pick-six by Moxey.

Prior to joining the Stamps' coaching staff, Cameron served as a regional scout for the club.

Cameron had two stints at Wilfrid Laurier University, serving as the Golden Hawks' defensive backs coach and strength and conditioning coordinator from 2004-09 and as defensive backs coach, special-teams coordinator and recruiting coordinator from 2013-19. He was part of Wilfrid Laurier's Ontario conference championship teams in 2004, 2005 and 2016 and the Golden Hawks' Vanier Cup championship team in 2005.



DES CATELLIER QUALITY CONTROL COACH

CFL • 1 | STAMPS • 1

Catellier is in his first season on the Stampeders' coaching staff. The Calgary product joins his hometown club after a

distinguished career as the quarterback for the University of Manitoba Bisons.

During his time with the Bisons, Catellier threw for 51 touchdowns and a school-record 7,721 yards. The St. Francis High School alum attended Saskatchewan Roughriders' training camp in 2019 as part of the CFL's quarterback internship program and he played in the 2019 USports East-West Bowl.

In between his stints at Laurier, Cameron served as a defensive and special teams assistant on the Hamilton Tiger-Cats coaching staff in 2010 and 2011. On three occasions, he was head coach for Team Ontario at the International Bowl in Arlington, Tex.

During his playing career, the Guelph, Ont., native played safety at the University of Louisiana-Monroe.

Cameron and his wife Lisa have three children – sons Greg and Darian and daughter Kiana.

Dwayne Cameron's Coaching History

2021-preser	nt Calgary Stampeders (CFL)	Defensive Backs Coach/ CFL Draft Coordinator
2020	Calgary Stampeders (CFL)	Linebackers Coach/ CFL Draft Coordinator
2013-19	Wilfrid Laurier (USports)	Special Teams Coordinator/ Defensive Backs Coach Recruiting Coordinator
2010-11	Hamilton Tiger-Cats (CFL)	Defensive/Special Teams Assistant
2004-09	Wilfrid Laurier (USports)	Defensive Backs Coach Strength and Conditioning Coordinator

Catellier played minor football for the Cochrane Lions and participated in two Canada Cup under-18 tournaments. He was an arts major at Manitoba.

Dwayne Cameron's Coaching History

2023	Calgary Stampeders (CFL)	Quality Control Coach

FOOTBALL OPERATIONS



BRENDAN MAHONEY ASSISTANT GENERAL MANAGER AND DIRECTOR OF PLAYER PERSONNEL

CFL • 17 | STAMPS • 17

Mahoney is in his 17th season with the Stampeders personnel department, his fifth as the

director of player personnel and his first with the additional title of assistant general manager. He previously served as director of Canadian scouting, scout and assistant director of football operations.

In his current role, Mahoney is involved in all playerpersonnel matters including the negotiation of player contracts and free-agent evaluation. He oversees the scouting department and the evaluation of national players from U Sports and international players from the NFL and all other professional leagues as well as the NCAA.

Hailing from nearby Cochrane, Mahoney joined the club during the 2005 season as a member of the practice roster.

His scouting career began in 2007 as an intern in the personnel department. Much of Mahoney's work was focused on identifying and evaluating non-import U Sports and NCAA players in preparation for the Canadian draft. Mahoney has enhanced the club's draft preparations by advancing the technology of the Stamps' centralized scouting information system.

During his time with the team, the Stamps have made six trips to the Grey Cup and won three championships.

Mahoney was a four-year starter at Simon Fraser University and an all-Canadian at wide receiver. In 2003, he set a Canada West playoff record when he caught 11 passes for 294 yards and five touchdowns against Regina. He has a degree in criminology from SFU.

Mahoney and his wife Kim have a son named Jameson and a daughter named Sutton.



COLE HUFNAGEL

CFL·8 | STAMPS·8

Hufnagel is in his eighth season as the Stamps' director of U.S. scouting.

He previously spent nine seasons with the National Football League's New York Jets. He was a video intern when he first joined the Jets in 2006 before earning a full-time position in 2007 as a pro personnel assistant. In 2011 he became a pro scout and was promoted to college area scout after the 2012 NFL draft, evaluating college prospects in the Western United States.

Hufnagel graduated from Kent State with a bachelor's degree in business marketing and a minor in sport management. He was born in Calgary during the days when his dad, John, was a CFL quarterback.



NICK BOJDA DIRECTOR OF FOOTBALL OPERATIONS

CFL • 5 | STAMPS • 5

Bojda is in his fifth season with the Stampeders as director of football operations.

Bojda works closely with general manager John Hufnagel on the club's general football operations and football-related strategic planning. He is responsible for management of the salary cap as well as all football budgets and expenditures. Bojda also oversees day-today activities of the football administration, athletic therapy, equipment, video and communications departments.



GEORGE HOPKINS EQUIPMENT MANAGER

CFL • 52 | STAMPS • 52

Hopkins enters his 52nd season with the Red and White. On Aug. 5, 2022, Hopkins celebrated a major milestone with his 1.000th

game – including pre-season, regular season and playoffs – working the Stampeders sideline.

He has worked 867 regular-season games, 47 playoff contests and 12 Grey Cups – including six championships – with the Red and White through the 2022 campaign.

Hopkins was added to the Stampeders Wall of Fame in the builders' category in 2014.

Hopkins' foremost responsibility is the safety of players by fitting each team member with a customized array of equipment designed to provide maximum protection. He orders and issues all equipment — everything from chewing gum to shoes and cleats — and also coordinates the transport of the club's equipment to and from each road site.

Each off-season, Hopkins helps coordinate an equipment inspection program for amateur football in the province. Run under the auspices of Football Alberta, Hopkins visually inspects equipment and gives recommendations on storing, cleaning, reconditioning and disposal to Peewee, Bantam, Midget and high school teams. Hopkins also sits on the board of directors for the Calgary and Area Midget Football Association.

In 1995, Hopkins was honoured at the Stamps' annual dinner as the recipient of the Art Evans Memorial Award for perseverance, contribution and dedication to the football club.

A graduate of the Mount Royal College (now University) Business Administration program, Hopkins worked as assistant press chief at Canada Olympic Park for the 1988 Winter Olympics in Calgary.

In 2012, Hopkins missed a two-game eastern road trip following surgery for a torn rotator cuff. Hopkins had previously only missed one game during his 40 years with the team — when his wife Cathy delivered their first child, daughter Jorde, in 1992. Hopkins, a native Calgarian, also has a son Hunter and a grandson Malcolm.



GORD TAILLEFER ASSISTANT EQUIPMENT MANAGER

CFL • 17 | STAMPS • 16

Taillefer is in his 16th season with the Stampeders. He previously worked one season with the Toronto Argonauts as assistant equipment manager in 1998.

Taillefer became assistant equipment manager with the Stamps on Apr. 21, 2008. His main role is ensuring the safety of players by assisting with the fitting of the correct protective equipment. He also assists with daily field setup and tear-down during practice weeks and, on the road, sets up the lockers for the players. At each game, he is responsible for the quarterback headsets and watching for any equipment issues, fixing them on the fly as quickly as possible.

Taillefer has worked more than 200 games in his career including six Grey Cup appearances.

Taillefer received his Sports Equipment Specialist certificate in 1996 from Humber College, where he met Argos equipment manager Danny Webb, who offered him a job with the Argos for the 1998 season. When he and wife Jen were expecting their first child in 1999 – daughter Jacey – he left his seasonal position with the CFL and began a nine-year career working for New Balance Canada. During this time, he and his family – which included the arrival of son Zak in 2002 – lived in Guelph, Ont. Taillefer continued to work as the visiting team clubhouse attendant during these years.

Away from the stadium, Taillefer stays busy assistant coaching his son's hockey teams, playing and listening to music, woodworking and following the San Francisco Giants, Kansas City Chiefs and University of Tennessee Volunteers.



STEPHEN WADY HEAD ATHLETIC THERAPIST

CFL·8 | STAMPS·8

Wady is in his eighth season with the Stampeders and his second as head athletic therapist. He joined the team in 2016 and was

promoted after serving six years as the Stamps' assistant athletic therapist.

Wady previously served as athletic therapist for the Manitoba Junior Hockey League's Virden Oil Capitals for three years and for the American Association of Professional Baseball's Winnipeg Goldeyes for two seasons. The Birtle, Man., native graduated with a degree in kinesiology from the University of Manitoba in 2012 and was certified in athletic therapy later that same year.



HAILEE COLL ASSISTANT ATHLETIC THERAPIST

CFL·5 | STAMPS·5

Coll is in her fifth season with the Stampeders. She interned with the Stamps in 2018, served as a seasonal athletic therapist

from 2019-21 and was promoted to assistant athletic therapist in 2022. She also works as an athletic therapist at Alpine Sports Therapy Clinic.

Coll has previous experience in various sports at the professional and university levels and has worked with national and international athletes. As part of her association with Basketball Ireland, she went to two International Basketball Federation world championships. In 2022, she was the assistant athletic therapist for the Canadian women's under-17 soccer team at the MIMA Cup.

Raised in Prince Edward Island and a Calgary resident since 2017, Coll graduated from Acadia University with a degree in kinesiology and earned her athletic therapy advanced certificate from Mount Royal University. She played hockey at Acadia.



ROSS FOLAN DIRECTOR OF VIDEO OPERATIONS

CFL·31 | STAMPS·31

In his 20th consecutive year season and 31st overall with the Stampeders, Folan oversees the

team's video department. He and his staff are responsible for producing and editing all game and practice footage for the football operations department using the DVSport system. He and his team also assist the coaching staff with football data and analytics. In addition to his in-season duties, Folan and his staff also compile video for the CFL draft and U.S. college scouting.

Folan and his staff work closely with amateur football in the Calgary area. The video department films all local high school and spring-league games. The amateur video program films more than 150 youth games yearly.

In 2019, Folan was the first winner of the Jane Mawby Tribute Award, a CFL honour which recognizes a longtime team or league employee who demonstrates consistent high performance and resilience while working tirelessly behind the scenes. The award honours the memory of Jane Mawby, who was a member of the Stampeders organization for 28 years before passing away in 2015.

In 2022, Folan was honoured by Football Alberta for his involvement in high school and minor football in the Calgary area as he received the Rob and Grace Zittlau Media Award.

Folan joined the Stampeders in 1990 and three years later became responsible for providing the coaching and player personnel staffs with their video and technology. In between stints with the Stamps, Folan attended Utah State University while working for their football and athletic programs.

He has been part of five Grey Cup-winning teams during his time with the club.

Folan graduated from Dr. E.P. Scarlett High School in 1992. He also played football for E.P. Scarlett and the bantam Colts. Ross and his partner Paige are native Calgarians and continue to reside in the city.



BRUCE McCABE

CFL • 13 | STAMPS • 13

McCabe is in his 13th season with the Stampeders, with his duties including the filming of practices and games as well as

the editing of clips for coaches and players. He also gathers and edits player film of prospective players for the scouting department.

While he joined the Stampeders staff on a full-time basis in 2011, McCabe had filmed high-school games on behalf of the Stamps as far back as 2003.

McCabe's sports experience includes playing football and rugby at William Aberhart High School including being a part of the Orange's Division 2 championship football team in 1985. He later served as a volunteer coach for a total of 14 seasons at Aberhart and Lord Beaverbrook High School and was part of four more championships. McCabe also worked for five years with the Calgary Colts juniors as a water boy and equipment assistant and for six years with the University of Dinos as a videographer and academic advisor.

McCabe has a degree in kinesiology from the U of C and in his spare time he enjoys biking, longboarding and snowboarding.



MOLLY CAMPBELL DIRECTOR OF FOOTBALL ADMINISTRATION

CFL • 18 | STAMPS • 11

Campbell is in her 11th season with the Stampeders. She works closely with general manager and head coach Dave

Dickenson in preparing contracts, provides essential support to the coaching staff and players and is responsible for all other aspects of administration for the football operations department.

Campbell originally joined the team in 2013 as manager of web and communications and remained in that role through February of 2018. Campbell returned to the Stampeders in her current capacity in October of 2018. Prior to coming to Calgary, Campbell served as Edmonton's digital media manager for seven years. Prior to becoming Edmonton's digital media manager, she performed various other duties for the club including game-charting for the coaching staff, video, communications, game-day and marketing.

From 2000 to 2003, she was an associate producer at Aquila Productions in Edmonton.

A native of Spokane, Wash., and an alumnus of Edmonton's Harry Ainlay High School, Campbell graduated from Washington State University with a degree in communications. She is the daughter of Hugh Campbell, a Canadian Football Hall of Fame member and 10-time Grey Cup winner who starred as a player for the Saskatchewan Roughriders and was the head coach for Edmonton's run of five consecutive CFL titles from 1978-82, and the sister of BC Lions head coach Rick Campbell. Campbell is a dual citizen of Canada and the United States.



JEAN LEFEBVRE DIRECTOR OF COMMUNICATIONS

CFL · 15 / STAMPS · 15

Lefebvre is in his 15th season with the Stampeders and his 12th as director of communications. He works closely with the president,

general manager, coaches and players and is responsible for the club's media and public relations operations.

He joined the team in 2009 as director of digital media and communications and was responsible for website content and social-media accounts while also providing assistance to the director of communications. In 2012, he became director of communications. Prior to joining the Stampeders, Lefebvre spent 18 years in the newspaper industry including a total of 10 years with the Calgary Sun and Calgary Herald. He served as a beat reporter for the Calgary Flames and also covered numerous other teams, most notably the Stampeders. He started his career at the Glengarry News weekly newspaper in Alexandria, Ont., where his roles included reporter, sports editor and editor-in-chief.

A native of Sturgeon Falls, Ont., and an alumnus of St. Lawrence High School in Cornwall, Ont., Lefebvre graduated from Carleton University with a degree in journalism.



TOGETHER WE RIDE





Regular season: 32 Plavoffs: 2 Grev Cup: 0 Grey Cup wins: 0

ACOUIRED

Selected in the first round (third overall) of the 2020 CFL draft and signed on Jan. 26, 2021.

2022

(Calgary) Adeyemi-Berglund played all 18 regular-season games including one start at defensive end. He was second on the team with eight sacks and also had 17 defensive tackles, three special-teams tackles and one fumble recovery. Adeyemi-Berglund was named one of the league's top performers after recording a careerhigh three sacks in a Week 21 game against Saskatchewan. He also was in uniform for the Western Semi-Final against BC and made three tackles.

2021

(Calgary) Adeyemi-Berglund played all 14 regular-season games in his rookie campaign including seven starts at defensive end and was Calgary's nominee for the CFL's Adevemi-Berglund graduated with Most Outstanding Rookie award. a degree in exercise science. He one sack, three special-teams and was a first-team Nova Scotia tackles, one fumble recovery and all-star at both defensive end and recorded his first career sack in helping his school win three league a Week 13 victory at Ottawa. He championships. Prior to enrolling at started at defensive end for the Southeastern Louisiana, he played Stamps' Western Semi-Final game against Saskatchewan and recorded five tackles.

NOTABLE

- · First game:
- Aug. 7, 2021, vs Toronto
- · First sack: Oct. 29, 2021, at Ottawa
- Honoured: Calgary's nominee for Most Outstanding Rookie in 2021
- · Honoured: CFL top performer for Week 21 of the 2022 season

ADEYEMI-BERGLUND ISAAC

DEFENSIVE LINEMAN NATIONAL

College: Southeastern Louisiana HT: 6.02 WT: 248 Born: May 30, 1996 Birthplace: Dartmouth, NS Stampeders: 3rd Season CFL: 3rd Season

CAREER STATISTICS (REGULAR SEASON)

DEFENSIVE TACKLES				INTE	INTERCEPTIONS				FUMBLE RECOVERIES							
YEAR	TEAM	GP	TKL	STT	SK	TFL	INT	YDS	LG	TD	KD	FF	FR	YDS	LG	TD
2021	Cgy.	14	15	3	1	0	0	0	0	0	2	0	1	0	0	0
2022	Cgy.	18	17	3	8	0	0	0	0	0	0	0	1	0	0	0
CAREE	R	32	32	6	9	0	0	0	0	0	2	0	2	0	0	0

CAREER STATISTICS (PLAYOFFS)

DEFE	NSIVE		TACK	LES			INTE	RCEPTIC	DNS			FUME	ILE REC	OVERIES		
YEAR	TEAM	GP	TKL	STT	SK	TFL	INT	YDS	LG	TD	KD	FF	FR	YDS	LG	TD
2021	Cgy.	1	5	0	0	0	0	0	0	0	0	0	0	0	0	0
2022	Cgy.	1	3	0	0	0	0	0	0	0	0	0	0	0	0	0
CAREE	R	2	8	0	0	0	0	0	0	0	0	0	0	0	0	0

COLLEGE

After redshirting in 2016, Adeyemi-Berglund played 33 games over three seasons (2017-19) at Southeastern Louisiana and totaled 135 tackles including 28 tackles for loss, 15 sacks, six forced fumbles, one fumble recovery, 11 guarterback hurries and 10 pass breakups. He was secondteam all-Southland Conference as a senior with the Lions in 2019. Adeyemi-Berglund earned Southland all-academic team honours in 2018 and 2019 and made the conference commissioner's fall academic honour roll in 2016 and 2017.

PERSONAL

He recorded 15 defensive tackles, attended Dartmouth High School two knockdowns. Adeyemi-Berglund linebacker. He also starred in rugby, one season at Champlain Regional College in Lennoxville, Que.





Regular season: 10 Playoffs: 0 Grey Cup: 0 Grey Cup wins: 0

ACQUIRED

Selected in the eighth round (70th overall) of the 2022 CFL draft and signed on May 9, 2022.

2022

(Calgary) Amoako appeared in 10 games as a rookie, seeing action on special teams and as a backup defensive back. He made his professional debut in the seasonopener against the Montreal Alouettes and made two special-teams tackles. He finished the season with two defensive tackles and four specialteams stops.

NOTABLE

- First game:
- June 8, 2022, vs Montreal • First special-teams tackle:
- June 8, 2022, vs Montreal • First defensive tackle:
- June 18, 2022, at Hamilton

COLLEGE

In four seasons at York, Amoako played 27 games and registered 44 tackles. In 2021, he started all six games for the Lions and recorded 12.5 tackles, three pass breakups and one interception.

PERSONAL

Amoako played running back and receiver in addition to defensive back at Notre Dame Catholic Secondary School in Ajax, Ont. He majored in financial and business economics at York.

AMOAKO DANIEL



College: York HT: 5.11 WT: 178 Born: Dec. 22, 1998 Birthplace: Ajax, ON Stampeders: 2nd season CFL: 2nd season

CAREER STATISTICS (REGULAR SEASON)

DEFE	NSIVE		TACK	LES			INTE	RCEPTI	ONS			FUME	BLE REC	OVERIE	s	
YEAR	TEAM	GP	TKL	STT	SK	TFL	INT	YDS	5 LG	TD	KD	FF	FR	YDS	LG	TD
2022	Cgy.	10	2	4	0	0	0	0	0	0	0	0	0	0	0	0
CAREE	R	10	2	4	0	0	0	0	0	0	0	0	0	0	0	0



GAMES PLAYED THROUGH 2022

Regular season: 63 Playoffs: 0 Grey Cup: 0 Grey Cup wins: 0

ACQUIRED

Signed as a free agent on Feb. 17, 2023.

PRO PATH

Awe signed with the BC Lions on Mar. 7, 2017. He was released on Jan. 31, 2018, and signed by the National Football League's New York Jets on Feb. 1, 2018. The Jets waived Awe on Apr. 28, 2018, and he re-signed with BC on Aug. 20, 2018. On Feb. 14, 2019, he signed with the Toronto Argonauts. Awe signed with the Winnipeg Blue Bombers on Feb. 18, 2020, and he was released on Jan. 31, 2021. He returned to the Lions on May 21, 2022, and was released on June 23, 2022. Awe signed with the Montreal Alouettes on July 6, 2022. Prior to beginning his CFL career, he attended training camp with the NFL's Tampa Bay Buccaneers and spent time on their practice squad.

2022

(BC/Montreal) Awe started the season with BC and had one specialteams tackle in one game. After his release from the Lions, he joined the Alouettes on July 6, made his Montreal debut in Week 6 and started the final 12 regular-season games at middle linebacker. For the season. Awe had 47 defensive tackles including two tackles for loss, three special-teams stops, one interception, one knockdown, one forced fumble and one fumble recovery that he returned 68 yards. He had at least five defensive tackles in a game on four occasions.

AWE MICAH



College: Texas Tech HT: 5.11 WT: 228 Born: Jan. 4, 1994 Birthplace: Lagos, NG Stampeders: 6th season CFL: 1st season

CAREER STATISTICS (REGULAR SEASON)

DEFE	NSIVE		TACK	LES			INTE	RCEPTI	ONS			FUME	ILE REC	OVERIE	s	
YEAR	TEAM	GP	TKL	STT	SK	TFL	INT	YDS	5 LG	TD	KD	FF	FR	YDS	6 LG	TD
2017	BC	18	54	16	0	1	0	0	0	0	2	1	0	0	0	0
2018	BC	7	31	3	0	4	0	0	0	0	0	0	0	0	0	0
2019	Tor.	10	45	6	1	2	1	29	29	0	3	1	1	0	0	0
2021	Ott.	14	74	2	3	4	0	0	0	0	0	2	0	0	0	0
2022	BC	1	0	1	0	0	0	0	0	0	0	0	0	0	0	0
2022	Mtl.	13	47	3	0	2	1	2	2	0	1	1	1	68	68	0
CAREE	R	63	251	31	4	13	2	31	29	0	6	5	2	68	68	0

2021

(Ottawa) Awe played and started all 14 regular-season games with the Redblacks. He established career highs with 74 defensive tackles and three sacks and also had four tackles for loss, two special-teams tackles and two forced fumbles. Awe established a career high in Week 11 when he recorded 11 tackles. In Week 16 against Montreal, he had five tackles, one sack and a forced fumble.

2020

(Winnipeg) Awe was under contract with the Blue Bombers but the season was cancelled because of the global pandemic.

2019

(Toronto) Awe played 10 games and made seven starts for the Argos. He accumulated 45 defensive tackles including two tackles for loss, six special-teams tackles, one sack, one forced fumble, one fumble recovery and one interception. In Week 6, he picked off a pass by Calgary's Nick Arbuckle for his first career interception. In Week 8, he brought down Winnipeg's Matt Nichols for his first sack in the CFL. Awe had five games with at least five defensive tackles.

2018

(BC) After a stint in the National Football League, Awe rejoined the Lions in August and returned to the field in Week 13 with a four-tackle performance against Ottawa. He played and started seven games, recording 31 defensive tackles including four tackles for loss and three special-teams stops. Awe made a season-best seven defensive tackles in Week 15 against Hamilton.

2017

(BC) Awe played all 18 games and made nine for the Lions, seeing action both at linebacker and on special teams. He recorded 54 defensive tackles including one tackle for loss, 16 special-teams tackles, two knockdowns and one forced fumble. Awe recorded at least five tackles in a game on five different occasions including back-to-back nine-tackle efforts against Hamilton and Ottawa. He recorded at least two specialteams tackles in six games.

NOTABLE

- First game:
- June 24, 2017, vs Edmonton
- First special-teams tackle: June 24, 2017, vs Edmonton
- First defensive tackle: July 15, 2017, at Hamilton
- First sack:
- Aug. 1, 2019, vs Winnipeg First interception:
- July 18, 2019, at Calgary

COLLEGE

Awe played 46 games over four seasons (2012-15) at Texas Tech. He was named all-Big 12 honourable mention as a senior in 2015 after leading the Red Raiders with 126 tackles. Awe finished his collegiate career with 237 total tackles including 159 solo stops, 9.5 tackles for loss, 1.5 sacks, one forced fumble and six passes defended. He had a careerhigh 14 tackles in a 2015 game against West Virginia.

PERSONAL

Awe is an alumnus of Summit High School in Mansfield, Tex. In his senior season, he helped the Jaguars reach the second round of the state playoffs. Awe was born in Nigeria and moved to the United States with his family at the age of three.





Playoffs: 3 Grey Cup: 0 Grey Cup wins: 0

ACQUIRED

Signed as a free agent on Nov. 1, 2021.

PRO PATH

Begelton originally signed with the Stampeders on May 17, 2017, and he was released on June 17, 2017. He rejoined the team on July 18, 2017, and remained with the club until Jan. 2, 2020, when he was released to pursue an opportunity in the National Football League. Begelton signed with the Green Bay Packers on Jan. 6, 2020, and was active for one game during the 2020 season. He was released by the Packers on Aug. 31, 2021. Prior to first signing with Calgary, Begelton attended rookie mini-camp with the Atlanta Falcons in 2016. He also had a tryout with the then-Oakland Raiders in 2016.

2022

(Calgary) Begelton started all 18 regular-season games for the Stampeders and led the team with 85 receptions. He amassed a total of 957 yards on those catches and led Calgary with 27 receptions that converted second downs. Begelton had six touchdowns and also carried the ball four times for 42 yards. His performance led to him being voted as a CFLPA all-star. He had two receiving touchdowns against Edmonton in the Labour Day Classic and had a season-best 112 receiving yards against the Elks five days later in the traditional Labour Day rematch. Begelton's season high in receptions came in Week 19 against Hamilton as he hauled in nine passes. Begelton was a starter in the Western Semi-Final against BC and he recorded seven catches for 78 yards and one punt return for 13 yards.

BEGELTON REGGIE



College: Lamar HT: 6.00 WT: 204 Born: Aug. 31, 1993 Birthplace: Beaumont, TX Stampeders: 6th season CFL: 6th season

CAREER STATISTICS (REGULAR SEASON)

RECEIV	ING						
YEAR	TEAM	GP	REC	YDS	AVG	LG	TD
2017	Cgy.	9	22	304	13.8	32	1
2018	Cgy.	7	25	488	19.5	99	1
2019	Cgy.	17	102	1,444	14.2	76	10
2021	Cgy.	2	9	133	14.8	38	1
2022	Cgy.	18	85	957	11.3	54	6
CAREER		53	243	3,326	13.7	99	19

CAREER STATISTICS (PLAYOFFS)

RECEIV	RECEIVING									
YEAR	TEAM	GP	REC	YDS	AVG	LG	TD			
2019	Cgy.	1	2	24	12.0	19	1			
2021	Cgy.	1	5	105	21.0	43	0			
2022	Cgy.	1	7	78	11.1	24	0			
CAREER		3	14	207	14.8	43	1			

2021

(Calgary) Begelton attended training camp with the Green Bay Packers. He signed with the Stampeders on Nov. 1 and made his season debut in Week 15 at BC. In two regularseason games, he had nine catches for 133 yards and one touchdown, one carry for 21 yards and two punt returns for 31 yards. Begelton also started the Western Semi-Final and had five receptions for 105 yards.

2019

(Calgary) Begelton earned the Stamps' nomination for the CFL's Most Outstanding Player award and was named a division and CFL all-star after becoming just the fifth player in franchise history to record at least 100 catches in a season. He finished the regular season second in the league with 102 receptions and third in both receiving yards (1,444) and receiving touchdowns (10). Begelton also had four carries for 38 yards and one score. He had at least three catches in all 17 games he played and had five 100yard games as well as three other contests in which he amassed at least 90 receiving yards. Begelton was twice honoured as a CFL player of the week including for an Aug. 17 game against Montreal in which he recorded eight catches for 173 vards and four touchdowns. He played in the Western Semi-Final

and had two catches for 24 yards and a touchdown in addition to one carry for one yard and a touchdown.

2018

(Calgary) Begelton started seven regular-season games and established career highs with 25 catches for 488 yards. He was named a CFL player of the week in Week 14 after making five receptions for 150 yards including a 99-yard catch-and-run touchdown that was the longest reception of his career. Begelton also returned one kickoff for 21 yards. He suffered a season-ending arm injury in a Week 16 game against Toronto.

2017

(Calgary) Begelton played nine games, including making five starts, and had 22 receptions for 304 yards and one touchdown as well as one defensive tackle and two specialteams tackles. He made his CFL debut in Week 7 at Toronto and caught his first CFL touchdown in Game 12 against BC.

BEGELTON VETERANS

NOTABLE

- First game: Aug. 3, 2017, at Toronto
- First touchdown: Sept. 16, 2017, vs BC
- West Division all-star: 2019
- CFL all-star: 2019
- Milestone: Just the fifth player in Stampeders history to record a 100-catch season (2019)
- Record: Tied Stampeders singlegame record with four receiving touchdowns vs Montreal on Aug. 17, 2019
- Honoured: A CFL player of the week for Week 14 of the 2018 season and Weeks 10 and 19 of the 2019 season

COLLEGE

Begelton played 46 games over four seasons (2012-15) at Lamar University. He graduated as the Cardinals' alltime leader in catches (227) and yards (2,435) and was second in touchdown receptions with 20. Begelton was first-team all-Southland Conference in 2015 and a second-team selection in both 2013 and 2014. He set a school single-season record with 82 catches in 2013 and a single-game record with 18 catches in a 2013 victory over Stephen F. Austin.

PERSONAL

Begelton was a first-team district all-star in his senior season at West Brook High School in Beaumont, Tex., after making 52 catches for 866 yards and nine touchdowns. He was a chemical engineering major at Lamar.



GAMES PLAYED THROUGH 2022

Regular season: 31 Playoffs: 2 Grey Cup: 0 Grey Cup Wins: 0

ACQUIRED

Selected in the second round (11th overall) of the 2021 CFL draft and signed on May 18, 2021.

2022

(Calgary) Bell was in uniform for all 18 regular-season games and made seven starts. In August and September, he made six starts at centre in place of the injured Sean McEwen. In the regular-season finale, Bell started at left tackle. In the other games as well as the Western Semi-Final, he served as a reserve and saw action in offensive packages that required a sixth offensive lineman.

2021

(Calgary) Bell played 13 regularseason games during his rookie season including three starts at right tackle and one start at left tackle. He was part of an offensive line that allowed the second-fewest sacks in

BELL BRYCE

56 OFFENSIVE LINEMAN NATIONAL

College: Wilfrid Laurier HT: 6.04 WT: 314 Born: Apr. 3, 1998 Birthplace: Waterloo, ON Stampeders: 3rd season CFL: 3rd season

the league and blocked for Ka'Deem Carey, who led all running backs with seven rushing touchdowns and was second in the league in both rushing yards and yards from scrimmage. Bell also dressed for the Western Semi-Final.

NOTABLE

• First game: Aug. 7, 2021, vs Toronto

COLLEGE

Bell played 26 games over four seasons (2016-19) at Wilfrid Laurier including 16 starts at right tackle. Over the 2018 and 2019 seasons, Bell was part of a Golden Hawks offensive line that allowed the fewest sacks in Ontario University Athletics and in 2019 helped pave the way for conference rushing champion Levondre Gordon. Bell was the first Golden Hawks offensive lineman to appear on the CFL Scouting Bureau's list of the top 20 CFL drafteligible prospects.

PERSONAL

Bell attended Sir John A. Macdonald Secondary School in Waterloo and also played in the Cambridge Lions varsity program.

CAREER GAMES PLAYED

REGULAR SEASON								
YEAR	TEAM	GP						
2021	Cgy.	13						
2022	Cgy.	18						
CAREER		31						

CAREER GAMES PLAYED

PLAYOFFS									
YEAR	TEAM	GP							
2021	Cgy.	1							
2022	Cgy.	1							
CAREER		2							



GAMES PLAYED THROUGH 2022

Regular season: 71 Playoffs: 2 Grey Cup: 0 Grey Cup Wins: 0

ACQUIRED

Signed as a free agent on Feb. 23, 2023.

PRO PATH

Campbell was selected by Toronto in the third round (22nd overall) of the 2016 draft. After playing 59 games over five seasons for the Argonauts, he was released on Mar. 14, 2022, and signed by Saskatchewan on Mar. 17, 2022.

2022

(Saskatchewan) Campbell appeared in 12 games for the Roughriders including two starts at right tackle. He spent the first two games of the season and the final four contests on the one-game injury list.

2021

(Toronto) Campbell played nine games and made nine starts at right tackle.

2020

(Toronto) Campbell was under contract with the Argonauts but the season was cancelled because of the global pandemic.

2019

(Toronto) Campbell dressed for all 18 games for the Argos including 11 starts at right tackle. In Week 8 against Winnipeg, he caught a oneyard touchdown pass from McLeod Bethel-Thompson.

2018

(Toronto) Campbell saw action in nine games as a reserve offensive lineman.

CAMPBELL JAMAL

55 OFFENSIVE LINEMAN NATIONAL

College: York HT: 6.05 WT: 324 Born: Oct. 15, 1993 Birthplace: Toronto, ON Stampeders: 1st season CFL: 7th season

2017

(Toronto) Campbell was in uniform for 15 games as a backup offensive lineman.

2016

(Toronto) Campbell made his CFL debut in Week 12 against Hamilton and dressed for a total of eight games as a reserve offensive lineman.

NOTABLE

- First game: Sept. 11, 2016, vs Hamilton
 First touchdown:
 - Aug. 1, 2019, vs Winnipeg

COLLEGE

Campbell played 27 games over four seasons (2012-15) at York. He was a defensive lineman for his first two seasons with the Lions before switching to the offensive line for his final two seasons. Campbell played in the 2015 East-West Bowl.

PERSONAL

Campbell played football and basketball at C.W. Jefferys Collegiate Institute in Toronto. He was the football Saints' most valuable player in 2011.

CAREER GAMES PLAYED									
REGULAR SEASON									
YEAR	TEAM	GP							
2016	Tor.	8							
2017	Tor.	15							
2018	Tor.	9							
2019	Tor.	18							
2021	Tor.	9							
2022	Ssk.	12							
CAREER		71							





Plavoffs: 2 Grev Cup: 0 Grey Cup wins: 0

ACOUIRED

Signed as a free agent on Oct. 3, 2018.

PRO PATH

Carey was selected in the fourth round (117th overall) by the Chicago Bears in the 2014 National Football League draft. He played 37 games over three seasons (2014-16) before being released on Sept. 8, 2017.

2022

(Calgary) Carey won the CFL rushing title as he amassed 1,088 yards in 14 games, averaging 6.6 yards on his 164 carries. He was tops among league running backs with 10 rushing touchdowns and led the CFL in average rushing yards per game (77.7), 100-yard games (three), carries of at least 10 yards (34) and carries of at least 20 yards (11). Carey added 28 catches for 248 yards and was 6 (110). Carev started the Western Semi-Final and had eight carries for 43 yards and two catches for 41 vards. He missed three August games because of a hamstring injury and also sat out the regularseason finale.

2021

(Calgary) Carey was Calgary's nominee for the CFL's Most Outstanding Player award and was voted a West Division all-star after making 13 starts at tailback and carrying the ball 164 times for 869

CAREY KA'DEEM



College: Arizona HT: 5.09 WT: 206 Born: Oct. 30, 1992 Birthplace: Tucson, AZ Stampeders: 5th season CFL: 5th season

CAREER STATISTICS (REGULAR SEASON)

RUSHI	NG						
YEAR	TEAM	GP	CAR	YDS	AVG	LG	TD
2019	Cgy.	8	75	422	5.6	31	2
2021	Cgy.	13	164	869	5.3	29	7
2022	Cgy.	14	164	1,088	6.6	40	10
CAREER		35	403	2,379	5.9	40	19

CAREER STATISTICS (PLAYOFFS)

RUSHI	RUSHING													
YEAR	TEAM	GP	CAR	YDS	AVG	LG	TD							
2021	Cgy.	1	22	117	5.3	15	2							
2022	Cgy.	1	8	43	5.4	13	0							
CAREER		2	30	160	5.3	15	2							

CAREER STATISTICS (REGULAR SEASON)

RECEI	RECEIVING													
YEAR	TEAM	GP	REC	YDS	AVG	LG	TD							
2019	Cgy.	8	15	134	8.9	23	1							
2021	Cgy.	13	26	194	7.5	29	0							
2022	Cgy.	14	28	248	8.9	28	0							
CAREER		21	41	328	8.0	29	1							

CAREER STATISTICS (PLAYOFFS)

RECEIVING													
YEAR	TEAM	GP	REC	YDS	AVG	LG	TD						
2021	Cgy.	1	3	19	6.3	13	0						
2022	Cgy.	1	2	41	20.5	32	0						
CAREER		2	5	60	12.0	32	0						

yards (an average of 5.3 yards per the Stamps' nominee for the Most attempt) and seven touchdowns. Outstanding Player award as well The rushing majors led all CFL as a West Division and CFL all-star. running backs. Carey also had 26 He ran for a season-best 118 yards catches for 194 yards and made against Edmonton in the Labour Day two tackles. He had two rushing rematch and also had back-to-back touchdowns in a Week 3 win over 100-yard performances against Montreal and he earned a CFL top the Elks in Week 5 (104 yards) and performer award after accumulating against the Blue Bombers in Week 109 rushing yards and 178 yards from scrimmage in Week 10 at Saskatchewan. He also had a 100yard rushing game at Ottawa in Week 13. Carev started the Western Semi-Final and had 22 carries for 117 yards and two touchdowns as well as three catches for 19 yards.

2020

(Calgary) Carey was under contract with the Stampeders but the season was cancelled because of the global pandemic.

2019

(Calgary) Carey saw action in eight games including seven starts. He compiled a team-leading 422 yards on 75 rushing attempts for an average of 5.6 yards per carry while scoring two touchdowns. He also had 15 catches for 134 yards and one score and scored a special-teams touchdown in Week 5 in Hamilton when he blocked a punt, recovered the loose ball and ran it into the end zone. Carey's most productive rushing game of the season was a 143-vard performance in a Labour Day Classic victory over Edmonton. He missed the final five games of the regular season as well as the Western Semi-Final with an arm injury suffered in a Week 15 contest in Toronto.

2018

(Calgary) Carey joined the club on Oct. 3 and spent the rest of the season on the practice roster.

AREY VETERANS

NOTABLE

- First game: July 6, 2019, at Saskatchewan
- First touchdown:
- July 6, 2019, at Saskatchewan
 Classic performance:
- Ran for 143 yards in a 2019 Labour Day win over Edmonton
- League leader: Won CFL rushing title in 2022
- Honoured: CFL top performer for Week 10 of the 2021 season
- Honoured: Calgary's nominee for Most Outstanding Player in 2021 and 2022
- West Division all-star: 2021, 2022
- CFL all-star: 2022

COLLEGE

Carey played three seasons (2011-13) at the University of Arizona. In 36 games for the Wildcats, he set school records with 4,239 rushing yards, 48 rushing touchdowns and 5,483 allpurpose yards. Carey turned in the two best single-season rushing totals in school history – 1,929 yards in 2012 and 1,885 yards in 2013 – and set a Pac-12 conference record with a 366-yard game against Colorado on Nov. 10, 2012. He was a twotime all-conference player, two-time all-American and was the Pac-12 offensive player of the year in 2013.

PERSONAL

Carey was a standout at Canyon del Oro High School in Arizona, rushing for 4,492 yards and 71 touchdowns over his final two seasons. During his NFL career, he had 443 rushing yards and two touchdowns as well as 13 catches for 131 yards and one score.



GAMES PLAYED THROUGH 2022

Regular season: 2 Playoffs: 0 Grev Cup: 0 Grey Cup wins: 0

ACOUIRED

Signed as a free agent on Sept. 26, 2021.

PRO PATH

Coker original signed with the Stampeders on Apr. 13, 2020, and He signed with the National Football League's Houston Texans as an undrafted free agent on May 10, 2019, and was waived on Aug. 7, 2019.

2022

(Calgary) Coker played and started two games. He made his CFL debut in Week 12 as he got the start at right tackle in a game in Winnipeg. In Week 17, he started at left tackle. Coker spent the rest of the season on the practice roster (12 weeks) or the onegame injury list (five weeks).

2021

(Calgary) Coker attended training camp with the Stampeders and was released on July 21 after suffering an injury. He was re-signed on Sept. 26 and spent the remainder of the season on the practice roster.

COKER JOSHUA

OFFENSIVE LINEMAN AMERICAN

College: Rhodes College HT: 6.02 WT: 336 Born: Nov. 13, 1997 Birthplace: Chicago, IL Stampeders: 3rd season CFL: 3rd season

2020

(Calgary) Coker was under contract with the Stampeders but the season was cancelled because of the global pandemic.

NOTABLE

 First game: Aug. 25, 2022, at Winnipeg

COLLEGE

Coker played 24 games over four seasons (2015-18) at Rhodes College, a Division III school in Memphis, Tenn. he was released on July 21, 2021. He earned American Football Coaches Association Division III Coaches' All-American honours as well as firstteam all-Southern Athletic Association recognition in each of his final two seasons. Coker was the first Lynx player in program history to be named all-American in consecutive years. In 2018, he was part of an offensive line that helped the Lynx to rush for an average of 176.3 yards per game.

PERSONAL

Coker is an alumnus of Greater Atlanta Christian School in Norcross. Ga, where he competed in football, wrestling and track.

CAREER GAMES PLAYED

REGULA	R SEASO	N	
YEAR	TEAM	GP	
2022	Cgy.	2	
CAREER		2	





Regular season: 23 Playoffs: 1 Grey Cup: 0 Grey Cup Wins: 0

ACQUIRED

Signed as a free agent on Oct. 11, 2021.

PRO PATH

Cowan was selected by the Ottawa Redblacks in the sixth round (47th overall) of the 2020 CFL draft. He signed with Ottawa on Jan. 15, 2021, and was released on Sept. 25, 2021.

2022

(Calgary) In his first full season with the Stampeders, Cowan played 17 regular-season games. He primarily saw action on special teams and made six tackles. From Weeks 11 to 14, he recorded a special-teams tackle in four consecutive games. Cowan was also in uniform for the Western Semi-Final.

2021

(Ottawa/Calgary) Cowan started the season in Ottawa and appeared in his first three career CFL games. He did not record any stats. He was released by the Redblacks on Sept. 25 and signed with the Stampeders on Oct. 11. He made his Calgary debut in Week 13 at Ottawa and played three games for the Stampeders.

COWAN BRAD



College: Wilfrid Laurier HT: 6.03 WT: 213 Born: Oct. 26, 1998 Birthplace: Ottawa, ON Stampeders: 3rd season CFL: 3rd season

CAREER STATISTICS (REGULAR SEASON)

DEFENSIVE TACKLES						INTE	RCEPTI	DNS			FUME	FUMBLE RECOVERIES				
YEAR	TEAM	GP	TKL	STT	SK	TFL	INT	YDS	LG	TD	KD	FF	FR	YDS	6 LG	TD
2021	Ott.	3	0	0	0	0	0	0	0	0	0	0	0	0	0	0
2021	Cgy.	3	0	0	0	0	0	0	0	0	0	0	0	0	0	0
2022	Cgy.	17	0	6	0	0	0	0	0	0	0	0	0	0	0	0
CAREER 23			0	6	0	0	0	0	0	0	0	0	0	0	0	0

NOTABLE

- First game: Aug. 21, 2021, at Saskatchewan
- First special-teams tackle:

June 9, 2022, vs Montreal

COLLEGE

Cowan played 23 regular-season games and two playoff contests over three seasons (2016-17, 2019) at Wilfrid Laurier. He missed the entire 2018 season with a wrist injury. He played primarily on special teams as a rookie for the Golden Hawks' Ontario University Athletics championship team in 2016 and was a starter in 2017 and 2019. For his Laurier career, Cowan had 84 total tackles including 9.5 tackles for loss as well as 3.5 sacks, two pass breakups and one forced fumble.

PERSONAL

Cowan is an alum of South Carleton High School in Richmond, Ont. At Laurier, he was a teammate of Stampeders offensive lineman Bryce Bell.



GAMES PLAYED THROUGH 2022

Regular season: 129 Playoffs: 9 Grey Cup: 2 Grey Cup wins: 0

ACQUIRED

Signed as a free agent on Feb. 2, 2021.

PRO PATH

Crawford was selected by the Toronto Argonauts in the sixth round (40th overall) of the 2012 CFL draft. He was released on June 20, 2012. Crawford was signed by the Saskatchewan Roughriders on Jan. 31, 2013, and he was released on June 17, 2013. Crawford was added to the Winnipeg Blue Bombers' practice roster on July 22, 2013, and he was released on Aug. 4, 2013. He then signed with the Hamilton Tiger-Cats on Aug. 31, 2013, and was released on Oct. 12, 2013. Crawford rejoined the Ticats on Sept. 3, 2014.

2022

(Calgary) Crawford played 17 regularseason games and served as the Stampeders' long snapper, helping punter Cody Grace and kicker René Paredes earn CFL all-star honours. He also recorded five special-teams tackles. Crawford was on the onegame injury list in Week 14 and was Calgary's long snapper for the Western Semi-Final.

2021

(Calgary) Crawford played all 14 games regular-season games and served as the Stampeders' long snapper. He had three special-teams tackles. Crawford also played in the Western Semi-Final and recorded a special-teams tackle.

2020

(Hamilton) Crawford was under contract with the Tiger-Cats but the season was cancelled because of the global pandemic.

CRAWFORD AARON



College: Saint Mary's HT: 6.04 WT: 263 Born: Sept. 23, 1986 Birthplace: Medicine Hat, AB Stampeders: 3rd season CFL: 10th Season

CAREER STATISTICS (REGULAR SEASON)

DEFE	NSIVE		TACK	LES			INTE	RCEPTI	ONS			FUME	FUMBLE RECOVERIES				
YEAR	TEAM	GP	TKL	STT	SK	TFL	INT	YDS	LG	TD	KD	FF	FR	YD	S LG	TD	
2013	Ham.	4	0	0	0	0	0	0	0	0	0	0	0	0	0	0	
2014	Ham.	10	1	5	0	0	0	0	0	0	0	0	0	0	0	0	
2015	Ham.	18	0	7	0	0	0	0	0	0	0	0	0	0	0	0	
2016	Ham.	18	0	2	0	0	0	0	0	0	0	1	0	0	0	0	
2017	Ham.	17	0	5	0	0	0	0	0	0	0	0	0	0	0	0	
2018	Ham.	13	0	0	0	0	0	0	0	0	0	0	0	0	0	0	
2019	Ham.	18	0	4	0	0	0	0	0	0	0	0	0	0	0	0	
2021	Cgy.	14	0	3	0	0	0	0	0	0	0	0	0	0	0	0	
2022	Cgy.	17	0	5	0	0	0	0	0	0	0	0	0	0	0	0	
CAREE	R	129	1	31	0	0	0	0	0	0	0	1	0	0	0	0	

CAREER STATISTICS (PLAYOFFS)

DEFE	NSIVE		TACK	LES			INTE	RCEPTI	ONS			FUME	FUMBLE RECOVERIES				
YEAR	TEAM	GP	TKL	STT	SK	TFL	INT	YDS	LG	TD	KD	FF	FR	YDS	S LG	TD	
2014	Ham.	1	0	0	0	0	0	0	0	0	0	0	0	0	0	0	
2015	Ham.	2	0	2	0	0	0	0	0	0	0	0	0	0	0	0	
2016	Ham.	1	0	0	0	0	0	0	0	0	0	0	0	0	0	0	
2018	Ham.	2	0	0	0	0	0	0	0	0	0	0	0	0	0	0	
2019	Ham.	1	0	0	0	0	0	0	0	0	0	0	0	0	0	0	
2021	Cgy.	1	0	1	0	0	0	0	0	0	0	0	0	0	0	0	
2022	Cgy.	1	0	0	0	0	0	0	0	0	0	0	0	0	0	0	
CAREE	R	9	0	3	0	0	0	0	0	0	0	0	0	0	0	0	

CAREER STATISTICS (GREY CUP)

DEFE	TACK	INTE	INTERCEPTIONS					FUMBLE RECOVERIES								
YEAR	TEAM	GP	TKL	STT	SK	TFL	INT	YDS	LG	TD	KD	FF	FR	YDS	LG	TD
2014	Ham.	1	0	0	0	0	0	0	0	0	0	0	0	0	0	0
2019	Ham.	1	0	0	0	0	0	0	0	0	0	0	0	0	0	0
CAREER 2		0	0	0	0	0	0	0	0	0	0	0	0	0	0	

2019

(Hamilton) Crawford dressed for all 18 regular-season games for the Ticats, serving as the team's long snapper. He made four special-teams tackles. Crawford also played in the Eastern Final and the Grey Cup.

2018

(Hamilton) Crawford dressed for all 18 regular-season games for the Ticats, serving as the team's long snapper. He made four special-teams tackles. Crawford also played in the Eastern Final and the Grey Cup.

2017

(Hamilton) Crawford handled longsnapping duties for 17 regular-season contests and recorded five specialteams tackles.

2016

(Hamilton) Crawford was the long snapper for all 18 regular-season games and recorded two specialteams tackles. He was also in uniform for the Eastern Semi-Final.

2015

(Hamilton) In his first full season, Crawford appeared in all 18 regularseason contests and was the Ticats' long snapper. He recorded seven special-teams tackles. Crawford also played both of Hamilton's post-season contests and had two special-teams tackles.

2014

(Hamilton) Crawford re-signed with the Ticats on Sept. 3. and he appeared in 10 regular-season games, serving as the long snapper and recording one defensive tackle and five specialteams stops. He was also in the uniform for the Eastern Final and the Grey Cup.

2013

(Hamilton) Crawford signed with the Ticats on Aug. 21, 2013, and he appeared in four regular-season contests as a reserve defensive lineman. He did not record any stats.

NOTABLE

- First game:
- Aug. 24, 2013, vs Wpg • First special-teams tackle:
- Sept. 20, 2014, vs Edm

COLLEGE/JUNIOR

Crawford played 13 games at linebacker in two seasons (2009 and 2011) at Saint Mary's. He recorded 55.5 career tackles for the Huskies including eight tackles for loss and added 3.5 sacks, three fumble recoveries and two forced fumbles. He was part of Saint Mary's Atlantic University Sport conference championship team in 2009. In his final season with the Huskies, he recorded 33 tackles including four tackles for loss, 1.5 sacks, one forced fumble and two fumble recoveries. In 2008, Crawford played junior football for the Victoria Rebels and won the team's defensive player of the year award. He also played junior for the Chilliwack Valley Huskers and the Regina Thunder.

PERSONAL

Crawford is an alumnus of Crescent Heights High School in Medicine Hat. He honed his long-snapping technique by studying film of longtime Stampeders long snapper Randy Chevrier.



DEMERY D'ANTNE

50 OFFENSIVE LINEMAN AMERICAN

College: Florida International HT: 6.05 WT: 330 Born: Sept. 5, 1997 Birthplace: Brunswick, GA Stampeders: 1st season CFL: 3rd season

GAMES PLAYED THROUGH 2022

Regular season: 1 Playoffs: 0 Grey Cup: 0 Grey Cup wins: 0

ACQUIRED

Signed as a free agent on Mar. 1, 2023.

PRO PATH

Demery was signed by the Edmonton Elks on May 24, 2021. He was released on May 26, 2022, and re-signed on July 12, 2022. Edmonton then released Demery on July 17, 2022.

2022

(Edmonton) Demery spent Week 6 on the Elks' practice roster before being released.

2021

(Edmonton) Demery played one game as he started the Elks' season-opener at left tackle. He finished the season on the six-game injury list.

NOTABLE

• First game: Aug. 7, 2021, vs Ottawa

COLLEGE

Demery played 26 games and made 25 starts over three seasons (2018-20) at Florida International. In 2019, he was part of a Golden Panthers offensive line that allowed just 14 sacks on the season, the lowest total in Conference USA. In 2018, he started 11 games at left tackle and helped the Panthers set a single-season school record with just eight sacks allowed. His 2020 season was cut short after two games due to injury. Prior to attending Florida International, Demery played one season at Hutchinson (Kansas) Community College.

PERSONAL

Demery is an alumnus of Brunswick (Georgia) High School.

CAREER GAMES PLAYED

REGULA	R SEASO	N	
YEAR	TEAM	GP	
2021	Edm.	1	
CAREER		1	





Playoffs: 2 Grey Cup: 0 Grey Cup Wins: 0

ACQUIRED

Signed on Feb. 2, 2021.

PRO PATH

Dozier originally signed with the Stampeders on Feb. 11, 2020, and opted out of his contract on Sept. 3, 2020. He attended rookie mini-camp with the National Football League's Pittsburgh Steelers in 2016. He was signed by the Montreal Alouettes as a free agent on Apr. 7, 2017 and was released on May 13, 2019. Dozier signed with the BC Lions on June 25, 2019.

2022

(Calgary) Dozier played seven regularseason games and made five starts at safety. He recorded 20 defensive tackles including one tackle for loss and added seven special-teams stops. two knockdowns and one interception that he returned 21 yards. Dozier's interception came in a Week 17 home game against Toronto while he had a season-high six tackles against Saskatchewan in Week 20. Dozier started the season on the six-game injury and missed a total of 11 games before returning to action for the final five games of the season. He started at safety for the Western Semi-Final and had five defensive tackles including a tackle for loss.

2021

(Calgary) Dozier played all 14 regularseason games including 12 starts at the SAM position and one start at safety. He recorded 49 defensive tackles including one tackle for loss, a team-leading 17 special-teams stops, one interception, one sack and two knockdowns. Dozier's first sack and first interception as a Stampeder both came in Week 12 against Saskatchewan. He also started the

DOZIER BRANDEN



College: UNC-Charlotte HT: 5.10 WT: 200 Born: Nov. 28, 1993 Birthplace: Topeka, KS Stampeders: 3rd Season CFL: 6th season

CAREER STATISTICS (REGULAR SEASON)

DEFE	NSIVE		TACK	LES			INTE	RCEPTIO	DNS			FUME	ILE REC	OVERIE	s	
YEAR	TEAM	GP	TKL	STT	SK	TFL	INT	YDS	LG	TD	KD	FF	FR	YDS	6 LG	TD
2017	Mtl.	18	66	15	2	2	0	0	0	0	4	2	1	20	20	1
2018	Mtl.	17	84	18	0	0	5	118	63	0	4	0	0	0	0	0
2019	BC	16	70	7	0	1	1	16	16	0	3	1	0	0	0	0
2021	Cgy.	14	49	17	1	1	1	20	20	0	2	0	0	0	0	0
2022	Cgy.	7	20	7	0	1	1	21	21	0	2	0	0	0	0	0
CAREE	R	72	289	64	3	5	8	175	63	0	15	3	1	20	20	1

CAREER STATISTICS (PLAYOFFS)

DEFE	NSIVE		TACK	LES			INTE	RCEPTI	ONS			FUME	BLE REC	OVERIES		
YEAR	TEAM	GP	TKL	STT	SK	TFL	INT	YDS	LG	TD	KD	FF	FR	YDS	LG	TD
2021	Cgy.	1	5	0	0	0	0	0	0	0	0	0	0	0	0	0
2022	Cgy.	1	5	0	0	1	0	0	0	0	0	0	0	0	0	0
CAREE	R	2	10	0	0	1	0	0	0	0	0	0	0	0	0	0

Western Semi-Final at SAM and recorded five tackles.

2019

(BC) Dozier played 16 regular-season games and had 16 starts at safety for the Lions. He had a team-high 70 defensive tackles including one tackle for loss and added seven specialteams tackles, one interception, one forced fumble and one knockdown.

2018

(Montreal) Dozier played 17 regularseason games and made 15 starts. He finished the season with 84 defensive tackles, 18 special-teams tackles, five interceptions and four knockdowns. His 18 special-teams tackles tied for the team-lead and his interception total tied for the league-lead. He was named an East Division all-star.

2017

(Montreal) Dozier played all 18 regularseason games and made 11 starts for the Alouettes. He made 66 defensive tackles including one tackle for loss, 15 special-teams tackles, two forced fumbles, one fumble recovery returned for a touchdown, four knockdowns and two sacks. His 15 special-teams tackles tied for the team-lead.

NOTABLE

- First game:
- June 22, 2017, vs Saskatchewan • First sack:
 - July 27, 2017, at Winnipeg
- First interception: June 30, 2018, at Saskatchewan
- First touchdown:
- July 14, 2017, vs Calgary • East Division all-star: 2018

COLLEGE

Dozier played 22 games over two seasons (2014-15) at UNC-Charlotte where he posted 135 tackles including 2.5 tackles for loss, two fumble recoveries, two interceptions and 15 passes defended. He became the first 49er to score on an interception return and a fumble return in the same season as a junior in 2014. He began his college career at Butler Community College in El Dorado, Kans., where he made 90 tackles including four tackles for loss, one forced fumble, one interception and 0.5 sacks over two seasons (2012-13). He helped lead the Grizzlies to a 20-3 record and back-toback conference championships during his time at Butler.

PERSONAL

Dozier attended Washburn Rural High School in Topeka, Kan. He majored in exercise science at UNC-Charlotte.





Regular season: 29 Playoffs: 2 Grey Cup: 0 Grey Cup Wins: 0

ACQUIRED

Selected in the first round (seventh overall) of the 2021 global draft and signed on May 11, 2021.

2022

(Calgary) Grace played 15 regularseason games and earned West Division and league all-star honours after leading the CFL in both punting average (48.2 yards) and net punting average (39.6). He missed the first three games of the season due to a groin injury. Grace punted 82 times for 3,951 yards, had a season long of 77 yards and pinned the opposition inside its own 10-yard line on four occasions. In Week 21 against Saskatchewan, he raced down the field to recover one of his punts to set up a Stampeders touchdown. Grace also served as the holder on field goals and extra points. Grace was in uniform for the Western Semi-Final and averaged 41.3 yards on four punts.

2021

(Calgary) Grace was a West Division all-star after playing all 14 games and leading the CFL with a net punting average of 41.5 yards. His gross average on 78 punts was 45.6 yards, his longest punt was 63 yards and he had eight punts that pinned opponents inside their own 10-yard

GRACE CODY



College: Arkansas State HT: 6.02 WT: 248 Born: Mar. 19, 1996 Birthplace: Perth, AU Stampeders: 3rd season CFL: 3rd season

CAREER STATISTICS (REGULAR SEASON)

PUNT	ING							NET PUNT	NG	
YEAR	TEAM	GP	NO.	YDS	AVG	LG	S	NO.	YDS	AVG
2021	Cgy.	14	78	3,557	45.6	63	0	78	3,240	41.5
2022	Cgy.	15	82	3,951	48.2	77	3	82	3,251	39.6
CAREE	R	29	160	7,508	46.9	77	3	160	6,491	40.6

CAREER STATISTICS (PLAYOFFS)

PUNT	ING							NET PUNT	NG	
YEAR	TEAM	GP	NO.	YDS	AVG	LG	S	NO.	YDS	AVG
2021	Cgy.	1	3	134	44.7	47	1	3	21.0	7.0
2022	Cgy.	1	4	165	41.3	51	0	4	143	35.8
CAREE	R	2	7	129	42.7	51	1	7	164	23.4

line. Grace also served as the holder for all-star kicker Rene Paredes. In the Western Semi-Final, he punted three times for a gross average of 44.7 yards and added one single.

NOTABLE


- First game:
- Aug. 7, 2021, vs Toronto • West Division all-star: 2021, 2022
- CFL all-star: 2022
- League leader: Net punting average in 2021 and 2022

COLLEGE

Grace played three seasons (2017-19) at Arkansas State and in 37 career games with the Red Wolves, he punted 178 times for a 42.1-yard average. His longest punt travelled 75 yards and he also had 42 punts of at least 50 yards and 75 punts inside the opponent's 20yard line. In 2017, he became the first player in Arkansas State history to be a semifinalist for the Ray Guy Award as the nation's top punter and was named first-team all-Sun Belt Conference in 2019.

PERSONAL

Grace grew up playing Australian rules football at Warwick Senior High School and graduated from Arkansas State with a degree in exercise science.





Playoffs: 1 Grev Cup: 0 Grey Cup Wins: 0

ACOUIRED

Selected in the fourth round (29th overall) of the 2021 CFL draft and signed on May 18, 2021.

2022

(Calgary) Graham appeared in nine regular-season games for the Graham played 23 games over three Stampeders, seeing action on special seasons (2017-19) at UBC, seeing teams as well as on defence as a action as both a defensive lineman and reserve defensive end and linebacker. a linebacker. He made 87 tackles for He recorded four special-teams tackles and one defensive stop. Graham had a pair of special-teams tackles in a Week 2 game against the Hamilton Tiger-Cats. His first career defensive tackle came in a Week 11 game in Toronto. Graham finished the season on the Stamps' practice roster.

2021

(Calgary) Graham played seven games in his rookie season and recorded three special-teams tackles. He also played in the Western Semi-Final and recorded one special-teams tackle.

NOTABLE

- First game: Aug. 7, 2021, vs Toronto
- First special-teams tackle: Aug. 29, 2021, at Winnipeg
- · First defensive tackle: Aug. 20, 2022, at Toronto

GRAHAM ELLIOT

7 DEFENSIVE LINEMAN NATIONAL

College: UBC HT: 6.03 WT: 253 Born: Sept. 21, 1998 Birthplace: Hamilton, ON Stampeders: 3rd season CFL: 3rd season

CAREER STATISTICS (REGULAR SEASON)

DEFE	NSIVE		TACK	LES			INTE	RCEPTIC	DNS			FUME	LE REC	OVERIES	
YEAR	TEAM	GP	TKL	STT	SK	TFL	INT	YDS	LG	TD	KD	FF	FR	YDS L	G TD
2021	Cgy.	7	0	3	0	0	0	0	0	0	0	0	0	0 0	0
2022	Cgy.	9	1	4	0	0	0	0	0	0	0	0	0	0 0	0
CAREE	R	16	1	7	0	0	0	0	0	0	0	0	0	0 0	0

CAREER STATISTICS (PLAYOFFS)

DEFE	NSIVE		TACK	LES			INTE	RCEPTI	ONS			FUME	BLE REC	OVERIE	s	
YEAR	TEAM	GP	TKL	STT	SK	TFL	INT	YDS	LG	TD	KD	FF	FR	YDS	6 LG	TD
2021	Cgy.	1	0	1	0	0	0	0	0	0	0	0	0	0	0	0
CAREE	R	1	0	1	0	0	0	0	0	0	0	0	0	0	0	0

COLLEGE

the Thunderbirds including four tackles for loss, five pass breakups, one forced fumble and one sack. Graham had an interception returned for a touchdown against Manitoba in 2017, with the 107-yard runback being the longest in school history and second-longest in Canada West history.

PERSONAL

Graham is an alumnus of Westdale Secondary School in Hamilton.





Plavoffs: 2 Grev Cup: 0 Grey Cup wins: 0

ACOUIRED

Selected in the fifth round (44th overall) of the 2021 CFL draft and signed on May 18, 2021.

2022

(Calgary) Hakunavanhu played 15 regular-season games in his sophomore season and made 26 . First game: catches for 330 yards and three touchdowns. He had a season-high four catches for 49 yards and one touchdown against BC in Week 10. Hakunavanhu was also in uniform for the Western Semi-Final and had one catch for 21 yards.

2021

(Calgary) After starting the season on the practice roster, Hakunavanhu made his CFL debut in Week 7 at Hamilton and had four receptions for 88 yards including a 74-yard catchand-run play. He played four regularseason games had eight catches for 201 yards and two touchdowns as well as one punt return for 15 yards. His first career major came in a Week 11 victory at BC. In Week 16 in his Hakunavanhu is an alumnus of McMahon Stadium debut, his 57-yard Edmonton's McNally High School, catch-and-run score sparked the where he played both football and Stamps' comeback victory against basketball. Winnipeg. Hakunavanhu also played in the Western Semi-Final and had two catches for 15 yards.

HAKUNAVANHU LUTHER

R1 RECEIVER NATIONAL

College: York HT: 6.04 WT: 209 Born: Aug. 23, 1996 Birthplace: Gweru, ZW Stampeders: 3rd season CFL: 3rd season

CAREER STATISTICS (REGULAR SEASON)

RECEI	/ING						
YEAR	TEAM	GP	REC	YDS	AVG	LG	TD
2021	Cgy.	4	8	201	25.1	74	2
2022	Cgy.	15	26	330	12.7	40	3
CAREER		19	34	531	15.6	74	5

CAREER STATISTICS (PLAYOFFS)

RECEIV	ING						
YEAR	TEAM	GP	REC	YDS	AVG	LG	TD
2021	Cgy.	1	2	15	7.5	16	0
2022	Cgy.	1	1	21	21.0	21	0
CAREER		2	3	36	12.0	21	0

NOTABLE

- Sept. 17, 2021, at Hamilton · First reception:
 - Sept. 17, 2021, at Hamilton
- · First touchdown:
 - Oct. 16, 2021, at BC

COLLEGE

Hakunavanhu played three seasons (2017-19) at York and appeared in 22 games. He registered 69 receptions for 951 yards and six touchdowns during his collegiate career. He started all eight games in 2019 and led York in receiving yards (470) and touchdowns (three) while finishing second in receptions with 29. He earned an invitation to the 2020 East-West Bowl.

PERSONAL





Playoffs: 1 Grey Cup: 0 Grey Cup wins: 0

ACQUIRED

Signed as a free agent on Jan. 25, 2021.

PRO PATH

Henry was signed by the National Football League's San Francisco 49ers as an undrafted free agent on May 3, 2019. He was released on Aug. 31, 2019, and joined the 49ers' practice squad on Sept. 1, 2019. San Francisco released Henry on Oct. 16, 2019, and he joined the Indianapolis Colts' practice squad on Dec. 3, 2019. He was waived by the Colts on Aug. 12, 2020, and added to the New Orleans Saints' practice squad on Sept. 30, 2020. The Saints released Henry on Oct. 10, 2020.

2022

(Calgary) Henry was named to the West Division all-star team after leading the Stampeders in both receiving yards (1,023) and touchdown catches (eight). In 13 regular-season games, he had 62 catches while adding two carries for eight yards and five punt returns for 63 yards. In addition to the eight TDs, he also scored a two-point covert. Henry had seven receptions of at least 30 yards including a season-best 89-yard catch-and-run in Edmonton in Week 5. He was twice recognized as a CFL top performer of the week. In Week 3, he was honoured after making six catches for 173 vards and a touchdown against Edmonton. In Week 12 against Winnipeg, he had seven catches for 122 yards and three scores. The award-winning weeks accounted for two of the four 100yard receiving yards Henry acheived during the regular season. He also cracked the 100-yard milestone in the Western Semi-Final as he had seven receptions for 119 yards. Henry also had three carries for 12 yards and one punt return for eight yards in the playoff contest.

HENRY MALIK

RECEIVER

College: West Georgia HT: 6.00 WT: 179 Born: Apr. 16, 1997 Birthplace: Tifton, GA Stampeders: 3rd season CFL: 3rd season

CAREER STATISTICS (REGULAR SEASON)

RECEIV	/ING						
YEAR	TEAM	GP	REC	YDS	AVG	LG	TD
2021	Cgy.	9	11	124	11.3	19	2
2022	Cgy.	13	62	1,023	16.5	89	8
CAREER		22	73	1,147	15.7	89	10

CAREER STATISTICS (REGULAR SEASON)

RUSHI	NG						
YEAR	TEAM	GP	RET	YDS	AVG	LG	TD
2021	Cgy.	9	3	9	3.0	7	0
2022	Cgy.	13	2	8	4.0	9	0
CAREER		22	5	17	3.4	9	0

CAREER STATISTICS (REGULAR SEASON)

KICKO	FF RETURN	IS					
YEAR	TEAM	GP	RET	YDS	AVG	LG	TD
2021	Cgy.	9	21	513	24.4	35	0
2022	Cgy.	13	0	0	0.0	0	0
CAREER		22	21	513	24.4	35	0

CAREER STATISTICS (REGULAR SEASON)

PUNT F	RETURNS						
YEAR	TEAM	GP	RET	YDS	AVG	LG	TD
2021	Cgy.	9	38	435	11.4	42	0
2022	Cgy.	13	5	63	12.6	21	0
CAREER		22	43	498	11.6	42	0

CAREER STATISTICS (PLAYOFFS)

RECEIV	ING						
YEAR	TEAM	GP	REC	YDS	AVG	LG	TD
2022	Cgy.	1	7	119	17.0	30	0
CAREER		1	7	119	17.0	30	0

CAREER STATISTICS (PLAYOFFS)

RUSHIN	IG						
YEAR	TEAM	GP	RET	YDS	AVG	LG	TD
2022	Cgy.	1	3	12	4.0	7	0
CAREER		1	3	12	4.0	7	0

2021

(Calgary) After starting the season on the practice roster, Henry played nine games, including three starts. He had 11 receptions for 124 yards and two touchdowns as well as three carries for nine yards. He also returned 38 punts for 435 yards (an average of 11.4 yards per return), 21 kickoffs for 513 yards (a 24.4-yard average) and a missed field goal for 19 yards.

NOTABLE


- First game: Aug. 12, 2021, vs BC
- First reception: Aug. 29, 2021, at Winnipeg
- First touchdown: Oct. 2, 2021, vs Saskatchewan
- West Division all-star: 2022
- 1,000-yard receiving season: 2022
- Honoured: Named a CFL top performer for Weeks 3 and 12 of 2022 season

COLLEGE

Henry played his senior season (2018) at West Georgia and led the Wolves with seven receiving touchdowns. He was second on the team in both catches (30) and receiving yards (407). Henry transferred to West Georgia after playing 29 games over three years (2015-17) at Georgia Southern. In his career with the Eagles, he made 23 catches for 344 yards and one touchdown. Henry also accumulated 382 yards on 18 kickoff returns.

PERSONAL

Henry earned all-state honours and was named the school's athlete of the year following his senior season at Tift County High School in Tifton, Ga. He also lettered in track and field at Tift County. Henry was an interdisciplinary studies major at West Georgia.



GAMES PLAYED THROUGH 2022

Regular season: 69 Playoffs: 1 Grey Cup: 0 Grey Cup wins: 0

ACQUIRED

Signed as a free agent on May 24, 2023.

PRO PATH

Herdman-Reed was selected by the BC Lions in the seventh round (60th overall) of the 2017 CFL draft. He signed with the Saskatchewan Roughriders on Feb. 9, 2021, and then re-signed with the Lions on Feb. 15, 2023. BC released him on May 21, 2023.

2022

(Saskatchewan) In eight games for the Roughriders, Herdman-Reed made four special-teams tackles. Two of the special-teams stops came in a Week 20 game against Calgary.

2021

(Saskatchewan) In his first season with the Roughriders, Herdman-Reed played nine games and had one defensive tackle and two specialteams stops.

2020

(BC) Herdman-Reed was under contract with the Lions but the season was cancelled because of the global pandemic.

2019

(BC) Herdman-Reed played 16 games and made five starts. He made 37 defensive tackles and added eight special-teams tackles, one sack, two knockdowns and one forced fumble.

2018

(BC) In his second professional season, Herdman-Reed played all 18 regular-season contests including eight starts. He accumulated 56 defensive tackles including one tackles for loss, 17 special-teams stops, three knockdowns and the first two sacks of his career. The sacks came in back-to-back games

HERDMAN-REED JORDAN



College: Simon Fraser HT: 6.00 WT: 229 Born: July 21, 1994 Birthplace: Winnipeg, MB Stampeders: 1st season CFL: 6th season

CAREER STATISTICS (REGULAR SEASON)

DEFE	NSIVE		TACK	LES			INTE	RCEPTIC	DNS			FUME	LE REC	OVERIES	5	
YEAR	TEAM	GP	TKL	STT	SK	TFL	INT	YDS	LG	TD	KD	FF	FR	YDS	LG	TD
2017	BC	18	2	19	0	0	0	0	0	0	0	0	0	0	0	0
2018	BC	18	56	17	2	1	0	0	0	0	3	0	0	0	0	0
2019	BC	16	37	8	1	0	0	0	0	0	2	1	0	0	0	0
2021	Ssk.	9	1	2	0	0	0	0	0	0	0	0	0	0	0	0
2022	Ssk.	8	0	4	0	0	0	0	0	0	0	0	0	0	0	0
CAREE	R	69	96	50	3	0	0	0	0	0	5	1	0	0	0	0

CAREER STATISTICS (PLAYOFFS)

DEFE				LES			INTE	RCEPTI	ONS			FUME	BLE REC	OVERIE	s	
YEAR	TEAM	GP	TKL	STT	SK	TFL	INT	YDS	LG	TD	KD	FF	FR	YDS	5 LG	TD
2018	BC	1	4	0	0	0	0	0	0	0	0	0	0	0	0	0
CAREE	R	1	4	0	0	0	0	0	0	0	0	0	0	0	0	0

 in Montreal on Sept. 14 and against Hamilton on Sept. 22. On July 20 in Ottawa, he had a career-best 12 tackles. Herdman-Reed also played in the Eastern Semi-Final and recorded four defensive tackles.

2018

(BC) Herdman-Reed appeared in all 18 regular-season games as a rookie for the Lions and finished second on the team with 19 specialteams tackles. He also recorded two defensive tackles. In a six-game span in September and October, he had at least one special-teams tackle in each contest for a total of eight.

NOTABLE

- First game:
- June 24, 2017, vs Edmonton • First special-teams tackle:
 - June 24, 2017, vs Edmonton
- First defensive tackle: Aug. 5, 2017, vs Saskatchewan
- First sack: Sept. 14, 2018, at Montreal
 - Sept. 14, 2018, at Montrea

COLLEGE

Herdman-Reed played four seasons (2013-16) at Simon Fraser and was a two-time Great Northwest Athletic Conference defensive player of the year. He set the school record for career tackles with 428 and the conference single-game tackles mark with 26.

PERSONAL

Herdman-Reed is an alumnus of Sturgeon Heights Collegiate in Winnipeg. His twin brother Justin is a five-year CFL veteran and the two were teammates for two seasons in Saskatchewan (2021-22). The twins' father James Reed played professionally on both sides of the border including CFL time with Winnipeg, Montreal, Toronto and Saskatchewan.





Playoffs: 6 Grey Cup: 2 Grey Cup Wins: 0

ACQUIRED

Signed as a free agent on Feb. 14, 2023.

PRO PATH

Howsare signed with the Hamilton Tiger-Cats on Feb. 28, 2018, and played four seasons for the club. He was signed as an undrafted free agent by the National Football League's New York Jets on May 7, 2015. Howsare spent time on the Jets' practice squad in 2015 and 2016 and dressed for two games in 2016. He was signed to the Seattle Seahawks' practice squad on Oct. 11, 2016, and released on Nov. 1, 2016. Howsare re-signed with the Jets on Jan. 11, 2017.

2022

(Hamilton) Howsare played and started 16 regular-season games for the Ticats as he was named an East Division all-star at defensive end. He shared the team lead with seven sacks and also recorded 30 defensive tackles including two tackles for loss, one special-teams stop, two interceptions and one knockdown. The interceptions - in Week 7 against BC and in Week 19 against Calgary - were the first two of his CFL career and he returned them for a total of 53 yards. Howsare had two sacks in Week 8 against Montreal. He started the Eastern Semi-Final and made seven tackles and also picked up a sack.

2021

(Hamilton) Howsare played and started 13 games for the Ticats. He recorded a career high with 34 tackles and also had two tackles for loss, five sacks one knockdown. Howsare established a personal single-game best with nine

HOWSARE JULIAN

95 DEFENSIVE LINEMAN AMERICAN

College: Clarion HT: 6.03 WT: 256 Born: Sept. 11, 1992 Birthplace: Altoona, PA Stampeders: 1st season CFL: 5th season

CAREER STATISTICS (REGULAR SEASON)

DEFE	NSIVE		TACK	LES			INTE	RCEPTI	ONS			FUME	BLE REC	OVERIE	ES	
YEAR	TEAM	GP	TKL	STT	SK	TFL	INT	YDS	6 LG	TD	KD	FF	FR	YDS	S LG	TD
2018	Ham.	15	26	0	3	3	0	0	0	0	1	1	0	0	0	0
2019	Ham.	18	22	4	6	3	0	0	0	0	0	0	0	0	0	0
2021	Ham.	13	34	0	5	2	0	0	0	0	1	0	0	0	0	0
2022	Ham.	16	30	1	7	2	2	53	30	0	1	0	0	0	0	0
CAREE	R	62	112	5	21	10	2	53	30	0	3	1	0	0	0	0

CAREER STATISTICS (PLAYOFFS)

DEFE	NSIVE		TACK	LES			INTE	RCEPTIO	DNS			FUME	LE REC	OVERIE	s	
YEAR	TEAM	GP	TKL	STT	SK	TFL	INT	YDS	LG	TD	KD	FF	FR	YDS	6 LG	TD
2018	Ham.	2	0	0	0	0	0	0	0	0	1	0	0	0	0	0
2019	Ham.	1	5	1	1	0	0	0	0	0	0	0	0	0	0	0
2021	Ham.	2	9	0	1	1	0	0	0	0	0	0	1	45	45	0
2022	Ham.	1	7	0	1	0	0	0	0	0	0	0	0	0	0	0
CAREE	R	6	21	1	3	1	0	0	0	0	1	0	1	45	45	0

CAREER STATISTICS (GREY CUP)

DEFE	NSIVE		TACK	LES			INTE	RCEPTIO	DNS			FUME	ILE REC	OVERIES	;	
YEAR	TEAM	GP	TKL	STT	SK	TFL	INT	YDS	LG	TD	KD	FF	FR	YDS	LG	TD
2019	Ham.	1	1	0	0	0	0	0	0	0	0	0	0	0	0	0
2021	Ham.	1	3	0	0	0	0	0	0	0	0	0	0	0	0	0
CAREE	R	2	4	0	0	0	0	0	0	0	0	0	0	0	0	0

tackles in a Week 5 game against Toronto and had a pair sacks against Ottawa in Week 12. He was a postseason standout as in three games he had 12 tackles including one tackle for loss, one sack and one fumble recovery returned for 45 yards.

2020

(Hamilton) Howsare was under contract with the Ticats but the season was cancelled because of the global pandemic.

2019

(Hamilton) Howsare played all 18 regular-season games and made 10 starts, accumulating 22 defensive tackles including three tackles for loss, four special-teams stops and six sacks. He had a two-sack game in Week 16 against Winnipeg. In the Eastern final, Howsare had five tackles and one sack in the Ticats' victory over tedmonton. He was also in uniform for the Grey Cup and had one tackle.

2018

(Hamilton) In his first CFL season, Howsare played 15 regular-season games including seven starts. He recorded 26 defensive tackles including three tackles for loss, three sacks, one forced fumble and one knockdown. Howsare made his debut in Week 1 at Calgary's McMahon Stadium and recorded a sack. In Week 6 against Saskatchewan, he had a season-high six tackles. Howsare was also in uniform for both of the Tiger-Cats' post-season games and had one knockdown.

NOTABLE

- First game:
- June 16, 2018, at Calgary
 First tackle:
- June 16, 2018, at Calgary
 First sack:
- June 16, 2018, at Calgary • First interception:
- July 21, 2022, at BC
- East Division all-star: 2022

COLLEGE

Howsare played 43 games over four years (2011-14) at Clarion University of Pennsylvania. During his career with the Golden Eagles, he accumulated 256 tackles including 47.5 tackles for loss, 33 sacks, nine forced fumbles, two fumble recoveries and three interceptions. Howsare was named the Pennsylvania State Athletic Conference-West defensive player of the year in both 2013 and 2014. He was a third-team all-American in 2012 and 2013 and a second-team all-American in 2012.

PERSONAL

Howsare was a first-team allconference and all-region all-star at Altoona Area High School. He played running back, linebacker and defensive end for the Mountain Lions.





Playoffs: 3 Grey Cup: 0 Grey Cup wins: 0

ACQUIRED

Selected in the eighth round (73rd overall) in the 2019 CFL draft and signed on May 13, 2019.

2022

(Calgary) Hunchak dressed for 14 regular-season contests and had six catches for 69 yards. Two of his receptions allowed the Stampeders to convert on second down and his season long of 33 yards came in a Week 16 game at BC. Hunchak had multiple-catch games against the Alouettes in Week 1 and against the Lions in Week 16. He was also in uniform for the Stamps' Western Semi-Final meeting with BC. Hunchak was on the one-game injury list in Week 2 as well as for three September games.

2021

(Calgary) Hunchak played all 14 regular-season games and made 16 catches for 247 yards. He also completed one pass for 36 yards and recorded one tackle. Hunchak started the Western Semi-Final and had two catches for 11 yards.

2020

(Calgary) Hunchak was under contract with the Stampeders but the season was cancelled because of the global pandemic.

2019

(Calgary) Hunchak returned to university after attending training camp but was recalled to Calgary after injuries depleted the receiving corps

HUNCHAK COLTON



College: York HT: 5.11 WT: 212 Born: Sept. 25, 1997 Birthplace: Calgary, AB Stampeders: 4th season CFL: 4th season

CAREER STATISTICS (REGULAR SEASON)

RECEIV	/ING						
YEAR	TEAM	GP	REC	YDS	AVG	LG	TD
2019	Cgy.	14	16	231	14.4	57	0
2021	Cgy.	14	16	247	15.4	39	0
2022	Cgy.	14	6	69	11.5	33	0
CAREER		42	38	547	14.4	57	0

CAREER STATISTICS (PLAYOFFS)

RECEIV	/ING						
YEAR	TEAM	GP	REC	YDS	AVG	LG	TD
2019	Cgy.	1	0	0	0	0	0
2021	Cgy.	1	2	11	5.5	6	0
2022	Cgy.	1	0	0	0	0	0
CAREER		3	2	11	5.5	6	0

and made his CFL debut in Week 4 at Saskatchewan. He recorded his first catch as a pro – a 57-yarder – the following week in Hamilton and ended up making 16 receptions for 231 yards over the course of his rookie campaign. Hunchak had a pair of five-catch performances in Week 13 at Edmonton and Week 15 at Toronto. He also was in uniform for the Western Semi-Final.

NOTABLE

- First game:
- July 6, 2019, at Saskatchewan • First reception: July 13, 2019, at
- Hamilton
- Herm Harrison Memorial Award: 2022

COLLEGE

Hunchak was a two-time second-team Ontario University Athletics all-star at York. In 2018, he finished fourth in the OUA with 58 receptions. He had 610 receiving yards and six touchdown catches. He was limited to three games in 2017 due to injury but in 2016 he earned second-team all-conference honours after making 43 catches for 588 yards and five touchdowns.

PERSONAL

Hunchak was teammates with Stamps defensive back Nick Statz at Calgary's Notre Dame High School. Hunchak was a three-time provincial all-star with the Pride. He won a silver medal with Team Canada at the U-19 world championships in Kuwait in 2014 and represented his country at three consecutive U-19 International Bowls in Dallas.





Plavoffs: 1 Grev Cup: 0 Grey Cup Wins: 0

ACOUIRED

Signed as a free agent on Aug. 1, 2022.

PRO PATH

Jamerson originally signed with Calgary on Apr. 18, 2022, and he was released on May 29, 2022. He was selected in the fifth round (164th overall) by the New Orleans Saints in the 2018 NFL draft. He was waived by the Saints on Sept. 1, 2018. Jamerson was then claimed off waivers by the Houston Texans on Sept. 2, 2018, and released on Dec. 4, 2019. He joined the Green Bay Packers on Dec. 5, 2018, before being released on Aug. 31, 2019. Jamerson spent time with the Carolina Panthers from Sept. 1, 2019, to Feb. 16, 2021. He re-joined the Saints on Aug. 8, 2021, but was released on Aug. 31, 2021. Jamerson was signed to the practice squad of the New York Jets on Oct. 6, 2021, honourable mention in 2017 and the until Nov. 24, 2021, and then joined the practice squad of the New York Giants on Dec. 6, 2021, until his contract expired on Jan. 9, 2022. He signed with the Las Vegas Raiders on Jan. 18, 2022, and was released on Mar. 25, 2022. In total, Jamerson played 21 NFL games with the Packers, Texans and Panthers, totaling 13 tackles and one pass defended.

2022

(Calgary) Jamerson attended training camp with the Stampeders. He was re-signed on Aug. 1 and made his Calgary debut in Week 11 against Toronto, recording five tackles including a tackle for loss and one knockdown. Jamerson played a total of four regular-season games, starting at the field corner position in each of them, and had 12 tackles including two tackles for loss and two knockdowns. He started the Western Semi-Final at field corner and made five tackles.

JAMERSON NATRELL

C DEFENSIVE BACK AMERICAN

College: Wisconsin HT: 5.11 WT: 196 Born: May 2, 1997 Birthplace: Ocala, FL Stampeders: 2nd season CFL: 2nd season

CAREER STATISTICS (REGULAR SEASON)

DEFE	NSIVE		TACK	LES			INTE	RCEPTI	ONS			FUME	BLE REC	OVERIE	S	
YEAR	TEAM	GP	TKL	TKL STT SK TFL			INT	YDS	LG	TD	KD	FF	FR	YDS	S LG	TD
2022	Cgy.	4	12	0	0	2	0	0	0	0	2	0	0	0	0	0
CAREE	R	4	12	0	0	2	0	0	0	0	2	0	0	0	0	0

CAREER STATISTICS (PLAYOFES)

DEFE	NSIVE		TACK	LES			INTER	RCEPTIC	ONS			FUME	LE REC	OVERIE	s	
YEAR	TEAM	GP	TKL	STT	SK	TFL	INT	YDS	LG	TD	KD	FF	FR	YDS	LG	TD
2022	Cgy.	1	5	0	0	0	0	0	0	0	0	0	0	0	0	0
CAREE	R	1	5	0	0	0	0	0	0	0	0	0	0	0	0	0

NOTABLE

- · First game:
- Aug. 20, 2022, at Toronto · First defensive tackle
 - Aug. 20, 2022, at Toronto

COLLEGE

Jamerson played four seasons (2014-17) at Wisconsin, making 16 starts in 47 games played. During his time with the Badgers, he made 88 tackles including five tackles for loss, 14 pass breakups, two interceptions including one returned for a touchdown and 1.5 sacks. Jamerson added 38 kickoff returns for 784 yards and one touchdown. He was an all-Big Ten defensive MVP of the 2018 East-West Shrine Game. Jamerson won a bowl game in all four years with Wisconsin and spent his freshman season at receiver

PERSONAL

Jamerson attended Vanguard High School in Ocala, Fla., where he played receiver and had 119 receptions for 2.096 vards and 42 touchdowns. As a senior with the Knights, he had 68 catches for 1,195 yards and 17 touchdowns in addition to two more scores on kickoff returns. Jamerson was a first-team Class 6A all-state selection for his final year. He majored in human development and family studies at Wisconsin.



GAMES PLAYED THROUGH 2022

Regular season: 64 Playoffs: 4 Grey Cup: 0 Grey Cup wins: 0

ACQUIRED

Playing rights acquired on Feb. 4, 2022, in a trade with the Toronto Argonauts in exchange for the playing rights for national defensive back Royce Metchie. Signed on Feb. 4, 2022.

PRO PATH

Judge was selected in the first round (second overall) by the Saskatchewan Roughriders in the 2017 CFL draft. He signed with the Toronto Argonauts on Feb. 17, 2021.

2022

(Calgary) In his first season with the Stampeders, Judge made 17 regularseason starts at weak-side linebacker and was the team's nominee for Most Outstanding Canadian. He earned division and CFL all-star recognition. He led the CFL in both fumble recoveries with five and big plays (a combination of interceptions, forced fumbles, fumble recoveries, blocked kicks and tackles, sacks or knockdowns leading to a turnover on downs) with 11. Judge was No. 1 on the Stamps with 78 defensive tackles and added three tackles for loss, two special-teams tackles, five sacks, two forced fumbles and two interceptions. He scored two defensive touchdowns - one on a 63-vard fumble return in Week 5 in Edmonton and one on a 71-yard interception return in Week 17 against Toronto, Judge started the Western Semi-Final and recorded four tackles and one sack.

2021

(Toronto) Judge dressed for nine regular-season games for the Argonauts and recorded 13 defensive tackles, one special-teams stop and one knockdown. He was also in uniform for the Eastern Final.

JUDGE CAMERON



College: UCLA HT: 6.02 WT: 234 Born: Nov. 29, 1994 Birthplace: Montreal, QC Stampeders: 2nd season CFL: 6th season

CAREER STATISTICS (REGULAR SEASON)

DEFE	NSIVE		TACK	LES			INTE	RCEPTI	ONS			FUME	LE REC	OVERIE	s	
YEAR	TEAM	GP	TKL	STT	SK	TFL	INT	YDS	LG	TD	KD	FF	FR	YDS	6 LG	TD
2017	Ssk.	3	0	3	0	0	0	0	0	0	0	0	0	0	0	0
2018	Ssk.	18	41	3	2	1	0	0	0	0	1	1	0	0	0	0
2019	Ssk.	17	61	12	5	5	2	30	29	1	5	1	0	0	0	0
2021	Tor.	9	13	1	0	0	0	0	0	0	1	0	0	0	0	0
2022	Cgy.	17	78	2	5	3	2	88	71	1	0	2	5	63	63	1
CAREE	R	64	193	21	12	9	4	118	71	2	7	4	5	63	63	1

CAREER STATISTICS (PLAYOFFS)

DEFE	NSIVE		TACK	LES			INTE	RCEPTI	DNS			FUMBLE RECOVERIES					
YEAR	TEAM	GP	TKL	STT	SK	TFL	INT	YDS	LG	TD	KD	FF	FR	YDS	LG	TD	
2018	Ssk.	1	4	0	0	0	0	0	0	0	0	0	0	0	0	0	
2019	Ssk.	1	5	0	0	0	0	0	0	0	0	0	0	0	0	0	
2021	Tor.	1	0	0	0	0	0	0	0	0	0	0	0	0	0	0	
2022	Cgy.	1	4	0	1	0	0	0	0	0	0	0	0	0	0	0	
CAREE	R	4	13	0	1	0	0	0	0	0	0	0	0	0	0	0	

2019

(Saskatchewan) Judge was the West Division finalist for the CFL's Most Outstanding Canadian award after recording 61 defensive tackles including five tackles for loss, 12 special-teams tackles, five sacks, two interceptions, one forced fumble and five knockdowns in 17 games for the Roughriders. He returned one of his interceptions for a touchdown in Week 21 against Edmonton. Judge started the Western Final and recorded five tackles.

2018

(Saskatchewan) Judge played all 18 regular-season games for the Roughriders and amassed 41 tackles including one tackle for loss, three special-teams stops, two sacks, one forced fumble and one knockdown. His first career sack came in a Week 11 game against the BC Lions. Judge also played in the Western Semi-Final and registered four defensive tackles.

2017

(Saskatchewan) Judge appeared in three games as a rookie including his debut in Week 1 at Montreal in which he recorded a special-teams tackle. He picked up a total of three specialteams tackles in his three games of action before a shoulder injury ended his season.

NOTABLE

- First game: June 22, 2017, at Montreal
- First tackle:
- June 21, 2018, at Ottawa
 First sack:
- Aug, 25, 2018, at BC
- First interception: Sept. 28, 2019, at Toronto
- Honoured: West Division finalist for the CFL's Most Outstanding Canadian award in 2019
- Honoured: Stampeders nominee for Most Outstanding Canadian in 2022
- West Division all-star: 2022
- CFL all-star: 2022

COLLEGE

Judge played 47 games over four seasons (2013-16) at UCLA. Over the course of his career with the Bruins, he recorded 46 tackles including 2.5 tackles for loss, one interception, one forced fumble and two passes defended. As a senior, he made two starts at linebacker and picked up his first interception in a game at Colorado.

PERSONAL

Judge was born in Montreal and also lived in Vancouver and Victoria before his family moved to California. He attended high school at Oaks Christian School in Westlake Village, Calif., and played linebacker and running back for the Lions. His father Douglas Christopher Judge played football at Oregon before becoming an actor including a feature role in the TV series Stargate SG-1.





Playoffs: 8 Grey Cup: 3 Grey Cup wins: 1

ACQUIRED

Selected in the third round (27th overall) of the 2015 CFL draft and signed on May 28, 2015.

2022

(Calgary) Langlais started at fullback for all 18 regular-season games. In Week 14 in Edmonton, he appeared in his 100th career regular-season game. In addition to the blocking work that contributed to a rushing title for tailback Ka'Deem Carey, Langlais had six catches for 67 yards and his first career offensive touchdown. He also had two special-teams tackles and four kickoff returns for 43 yards. Langlais' touchdown came in Week 19 against Hamilton as he caught a 13-yard pass from Jake Maier. His previous score had come in 2017 when he recovered a loose ball after a blocked punt. Langlais also started the Western Semi-Final and he had one catch for three yards and two kickoff returns for 20 yards.

2021

(Calgary) Langlais made 12 starts at fullback. He had one reception for five yards, four special-teams tackles and two kickoff returns for 58 yards. He also started the Western Semi-Final and had one kickoff return for 12 vards.

2020

(Calgary) Langlais was under contract with the Stampeders but the season was cancelled because of the global pandemic.

2019

(Calgary) Langlais appeared in nine regular-season games for the Stamps and made eight starts at fullback. He had four receptions for 54 yards including a career-long 33-yarder, one carry for three yards and one specialteams tackle. He missed a total of nine

LANGLAIS WILLIAM

23 RUNNING BACK NATIONAL

College: Sherbrooke HT: 6.03 WT: 205 Born: Apr. 23, 1990 Birthplace: Hull, QC Stampeders: 8th season CFL: 8th Season

CAREER STATISTICS (REGULAR SEASON)

RECEIV	/ING						
YEAR	TEAM	GP	REC	YDS	AVG	LG	TD
2015	Cgy.	17	0	0	0.0	0	0
2016	Cgy.	16	0	0	0.0	0	0
2017	Cgy.	18	3	30	10.0	13	0
2018	Cgy.	16	6	105	17.5	33	0
2019	Cgy.	9	4	54	13.5	33	0
2021	Cgy.	12	1	5	5.0	5	0
2022	Cgy.	18	6	67	11.2	22	1
CAREER		106	20	261	13.1	33	1

CAREER STATISTICS (REGULAR SEASON)

DEFE	NSIVE		TACK	LES			INTE	RCEPTI	ONS			FUME	BLE REC	OVERIE	S	
YEAR	TEAM	GP	TKL	STT	SK	TFL	INT	YDS	LG	TD	KD	FF	FR	YD	S LG	TD
2015	Cgy.	17	0	11	0	0	0	0	0	0	0	0	0	0	0	0
2016	Cgy.	16	0	17	0	0	0	0	0	0	0	0	0	0	0	0
2017	Cgy.	18	0	16	0	0	0	0	0	0	0	0	1	2	2	1
2018	Cgy.	16	0	9	0	0	0	0	0	0	0	0	0	0	0	0
2019	Cgy.	9	0	9	0	0	0	0	0	0	0	0	0	0	0	0
2021	Cgy.	12	0	4	0	0	0	0	0	0	0	0	0	0	0	0
2022	Cgy.	18	0	2	0	0	0	0	0	0	0	0	0	0	0	0
CARE	ER	106	0	60	0	0	0	0	0	0	0	0	1	2	2	1

CAREER STATISTICS (PLAYOFFS)

DE	FE	NSIVE		TACK	LES			INTE	RCEPTI	ONS			FUM	BLE REC	OVERI	ES	
YEA	١R	TEAM	GP	TKL	STT	SK	TFL	INT	YDS	5 LG	TD	KD	FF	FR	YD	S LG	TD
201	5	Cgy.	2	0	0	0	0	0	0	0	0	0	0	0	0	0	0
201	6	Cgy.	1	0	0	0	0	0	0	0	0	0	0	0	0	0	0
201	7	Cgy.	1	0	1	0	0	0	0	0	0	0	0	0	0	0	0
201	8	Cgy.	1	0	0	0	0	0	0	0	0	0	0	0	0	0	0
201	9	Cgy.	1	0	1	0	0	0	0	0	0	0	0	0	0	0	0
202	21	Cgy.	1	0	0	0	0	0	0	0	0	0	0	0	0	0	0
202	22	Cgy.	1	0	0	0	0	0	0	0	0	0	0	0	0	0	0
CAF	RFF	R	8	0	2	0	0	0	0	0	0	0	0	0	0	0	0

CAREER STATISTICS (GREY CUP)

DEFE	NSIVE		TACK	LES			INTE	RCEPTI	DNS			FUME	FUMBLE RECOVERIES				
YEAR	TEAM	GP	TKL	STT	SK	TFL	INT	YDS	LG	TD	KD	FF	FR	YDS	6 LG	TD	
2016	Cgy.	1	0	0	0	0	0	0	0	0	0	0	0	0	0	0	
2017	Cgy.	1	0	1	0	0	0	0	0	0	0	0	0	0	0	0	
2018	Cgy.	1	0	0	0	0	0	0	0	0	0	0	0	0	0	0	
CAREE	R	3	0	1	0	0	0	0	0	0	0	0	0	0	0	0	

games over two stints on the injured list. Langlais returned to the field for the regular-season finale and also played in the Western Semi-Final. He had one kickoff return for 13 yards and one special-teams tackle in the playoff game.

2018

(Calgary) In his fourth season with the Stampeders, Langlais took over the starting fullback role and made 16 regular-season starts. In addition to his blocking work, he established career highs with six receptions for 105 yards. Langlais had a career-best 33-yard reception in a Week 21 contest at BC. He also saw special-teams action and made nine tackles. Langlais started both of Calgary's post-season games and had one kickoff return for 15 yards.

2017

(Calgary) Langlais played 18 games and had 16 special-teams tackles. On offence, he had three catches for 30 yards. In Game 15 against Hamilton, he recovered the loose ball after a blocked punt and scored his first career touchdown. Langlais had one special-teams tackle in the Western Final and two kickoff returns for 40 yards and one specialteams tackle in the Grey Cup.

2016

(Calgary) Langlais played 16 games and had 17 special-teams tackles. He also played in the Western Final and Grey Cup. Langlais was on the onegame injury list for Weeks 18 and 19.

2015

(Calgary) Langlais played 17 games and had 11 special-teams tackles. He was on the one-game injury list for Week 17. Langlais also played in both playoff games.

NOTABLE

- First game:
- June 26, 2015, vs Hamilton • First special-teams tackle:
- June 26, 2015, vs Hamilton
- First touchdown: Oct. 13, 2017, at Hamilton

COLLEGE

The converted defensive lineman played fullback for Sherbrooke in 2014 and helped the Vert et Or rank ninth in CIS in rushing. Langlais carried the ball four times for 14 yards and added five receptions for 44 yards while also seeing duty on special teams.

PERSONAL

Langlais played at Cégep Beauce-Appalaches in Saint-Georges, Que., before enrolling at Sherbrooke.





Plavoffs: 0 Grev Cup: 0 Grey Cup wins: 0

ACOUIRED

Signed as a free agent on May 4, 2022.

2022

(Calgary) Logan was the Stampeders' nominee for Most Outstanding Rookie after finishing second in the CFL with 2,078 all-purpose yards. In 16 regularseason games, he had 58 carries for 365 yards, 18 catches for 192 yards, 74 punt returns for 787 yards, 26 kickoff returns for 637 yards and one missed-field goal return for 122 yards. He produced touchdowns three different ways - three on rushing attempts, one on a kickoff return and one on a missed-field goal return. Logan was named a CFL top performer in Week 5 after scoring his first two career touchdowns in a win at Edmonton's Commonwealth Stadium. The first came on a 122yard missed-field goal return that was tied for the fourth-longest return in Logan accumulated 2,513 career franchise history. In Week 10 against rushing yards including 1,143 on BC, he had a 99-yard kickoff-return 156 carries (an average of 7.2 yards TD. Logan started the season on the per carry) in 2021. He had 12 career practice roster and was on the one- rushing touchdowns as well as 86 game injury list for Week 20 as well as catches for 727 yards and four scores. for the Western Semi-Final.

NOTABLE

- First game: June 18, 2022, at Hamilton
- First touchdown: July 7, 2022, at Edmonton
- Honoured: Stamps' nominee for Most Outstanding Rookie in 2022
- · Honoured: Named CFL top performer for Week 5 of 2022 season

COLLEGE

Logan played 52 games over five years (2017-21) at Tennessee-Martin. He made 29 starts for the Skyhawks and earned first-team all-Ohio Valley Conference honours in 2021 and second-team recognition in 2019.

LOGAN PEYTON

RUNNING BACK AMERICAN

College: Tennessee-Martin HT: 5.08 WT: 196 Born: Nov. 28, 1998 Birthplace: Memphis, TN Stampeders: 2nd season CFL: 2nd season

CAREER STATISTICS (REGULAR SEASON)

RUSHI	NG						
YEAR	TEAM	GP	CAR	YDS	AVG	LG	TD
2022	Cgy.	16	58	365	6.3	29	3
CAREER		16	58	365	6.3	29	3

CAREER STATISTICS (REGULAR SEASON)

RECEIVING												
YEAR	TEAM	GP	REC	YDS	AVG	LG	TD					
2022	Cgy.	16	18	192	10.7	23	0					
CAREER		16	18	192	10.7	23	0					

CAREER STATISTICS (REGULAR SEASON)

KICKO	FF RETURN	IS					
YEAR	TEAM	GP	RET	YDS	AVG	LG	TD
2022	Cgy.	16	26	637	24.5	99	1
CAREER		16	26	637	24.5	99	1

CAREER STATISTICS (REGULAR SEASON)

PUNT F	RETURNS						
YEAR	TEAM	GP	RET	YDS	AVG	LG	TD
2022	Cgy.	16	74	787	10.6	46	0
CAREER		16	74	787	10.6	46	0

CAREER STATISTICS (REGULAR SEASON)

MISSED-FIELD GOAL RETURNS												
YEAR	TEAM	GP	RET	YDS	AVG	LG	TD					
2022	Cgy.	16	1	122	122.0	122	1					
CAREER		16	1	122	122.0	122	1					

Logan also saw action on special teams, returning 42 kickoffs for 1,067 yards and two touchdowns.

PERSONAL

Logan had 81 carries for 614 yards and 10 touchdowns in eight games during his senior season at Horn Lake (Miss.) High School. As a junior for the Eagles, he had 175 carries for 1,234 yards and 10 majors. Logan majored in interdisciplinary studies at Tennessee-Martin.





Playoffs: 2 Grey Cup: 0 Grey Cup wins: 0

ACQUIRED

Signed as a free agent on May 5, 2020.

2022

(Calgary) Maier played all 18 regularseason games and made nine starts. He posted a 6-3 record in his nine starts and also helped Calgary win two games in a relief role. In Week 1 against Montreal, he replaced injured starter Bo Levi Mitchell and led the Stamps to a drive that led to a gamewinning field goal in the final minute of play. In Week 11 against Toronto, he entered the game in the second half and completed 14 of 18 passes for 156 yards as the Stamps rallied for a victory. For the season, Maier completed 207 of 277 passes for a 74.7-per cent completion rate. He accumulated 2,389 passing yards and threw for 14 touchdowns with seven eight times for 47 yards. Maier had season highs of 301 passing yards and three touchdowns in a Week 15 game against BC. He started the Western Semi-Final against BC and completed 12 of 22 passes for 138 yards and had one carry for six yards.

2021

(Calgary) Maier played 11 games and made three starts. He completed 95 of 148 passes - a 64.2-per cent success rate - for 1,211 yards, five touchdowns and three interceptions. He had three 300-yard passing games and was the first player in CFL history to crack the 300-vard milestone in each of his first three starts. Maier also carried the ball 16 times for 31 yards and two touchdowns and made one catch for six yards. Maier made his CFL debut in Week 3 and earned the victory as the starting guarterback against Montreal. In his second start, he set a franchise record by completing 17 consecutive

MAIER JAKE

12 QUARTERBACK

College: UC Davis HT: 6.00 WT: 227 Born: Apr. 9, 1997 Birthplace: Fullerton, CA Stampeders: 3rd season CFL: 3rd season

CAREER STATISTICS (REGULAR SEASON)

PASSIN	PASSING													
YEAR	TEAM	GP	COM	ATT	PCT	YDS	LG	TD	INT	RATING				
2021	Cgy.	11	95	148	64.2	1,211	83	5	3	92.5				
2022	Cgy.	18	207	277	74.7	2,389	77	14	7	106.6				
CAREER		29	302	425	71.1	3,600	83	19	10	101.7				

CAREER STATISTICS (REGULAR SEASON)

RUSHING											
YEAR	TEAM	GP	CAR	YDS	AVG	LG	TD				
2021	Cgy.	11	16	31	1.9	5	2				
2022	Cgy.	18	8	47	5.9	8	0				
CAREER		29	24	78	3.3	8	2				

CAREER STATISTICS (PLAYOFFS)

PASSIN	PASSING												
YEAR	TEAM	GP	COM	ATT	PCT	YDS	LG	TD	INT	RATING			
2021	Cgy.	1	0	0	0	0	0	0	0	0			
2022	Cgy.	1	12	22	54.5	138	32	0	0	73.7			
CAREER		2	12	22	54.5	138	32	0	0	73.7			

CAREER STATISTICS (PLAYOFFS)

RUSHING											
YEAR	TEAM	GP	CAR	YDS	AVG	LG	TD				
2021	Cgy.	1	1	1	1.0	1	0				
2022	Cgy.	1	1	6	6.0	6	0				
CAREER		2	2	7	3.5	6	0				

threw for 14 touchdowns with seven interceptions. He also carried the ball eight times for 47 yards. Maier had season highs of 301 passing yards and three touchdowns in a Week 15 game against BC. He started the Western Semi-Final against BC and completed 12 of 22 passes for 138 yards. Maier had one carry for six yards.

2020

(Calgary) Maier was under contract with the Stampeders but the season was cancelled because of the global pandemic.

NOTABLE

- First game: Aug. 20, 2021, vs Montreal
- First touchdown pass: Aug. 20, 2021, vs Montreal
- First rushing touchdown: Sept. 11, 2021, at Edmonton
- Record-breaker: Set Stampeders record with 17 consecutive completions on Aug. 29, 2021, at Winnipeg

COLLEGE

Maier played 36 games over three seasons (2017-19) at the University of California, Davis. He completed 992 of 1,495 career passing attempts for 11,163 yards and 88 touchdowns with 33 interceptions. Maier was the Big Sky Conference's newcomer of the year in 2017, and in 2018 he was the conference's offensive player of the year and first-team quarterback. He played at Long Beach City College in 2016 and was first-team all-state after throwing for a league-leading 38 touchdowns and setting school records in TD passes and vards (3,689).

PERSONAL

Maier is a graduate of St. Paul High School in Santa Fe Springs, Calif., and was a standout football and baseball player. He was a two-time captain in football and was the school's athlete of the year as a senior.





Playoffs: 1 Grev Cup: 0 Grey Cup Wins: 0

ACOUIRED

Signed as a free agent on May 2, 2022.

PRO PATH

McClain was selected in the third round (65th overall) by the Carolina Panthers in the 2011 National Football League draft. He was released by the 10) at South Florida, making 33 starts Panthers on Sept. 2, 2012. McClain in 49 career games. He accumulated with Carolina, New England, Houston, 7.5 sacks, two forced fumbles and one Dallas, Washington, Atlanta, Kansas City and Oakland. He recorded 133 tackles including 12 tackles for loss, 7.5 sacks, three forced fumbles and three fumble recoveries.

2022

(Calgary) In his first year with the Stampeders, McClain played 10 regular-season games including one start at defensive tackle. After beginning the season on the practice roster, he was activated for a Week 11 game in Toronto. McClain finished the season with 11 tackles and two sacks. He was also in uniform for the Western Semi-Final

NOTABLE

- First game: Aug. 20, 2022, at Toronto
- · First defensive tackle: Aug. 25, 2022, at Winnipeg
- · First sack: Sept. 5, 2022, vs Edmonton

MCCLAIN TERRELL

OO DEFENSIVE LINEMAN AMERICAN

College: South Florida HT: 6.02 WT: 334 Born: July 20, 1988 Birthplace: Tampa, FL Stampeders: 2nd Season CFL: 2nd Season

CAREER STATISTICS (REGULAR SEASON)

DEFE	NSIVE		TACK	LES			INTE	RCEPTI	ONS			FUMBLE RECOVERIES				
YEAR	TEAM	GP	TKL	STT	SK	TFL	INT	YDS	5 LG	TD	KD	FF	FR	YDS	5 LG	TD
2022	Cgy.	10	0	0	0	0	0	0	0	0	0	0	0	0	0	0
CAREE	R	10	0	0	0	0	0	0	0	0	0	0	0	0	0	0

CAREER STATISTICS (PLAYOFES)

DEFE	NSIVE		TACK	LES			INTE	NTERCEPTIONS FUMBLE RECOVERI				FUMBLE RECOVERIES				
YEAR	TEAM	GP	TKL	STT	SK	TFL	INT	YDS	LG	TD	KD	FF	FR	YDS	LG	TD
2021	Cgy.	1	0	0	0	0	0	0	0	0	0	0	0	0	0	0
CAREE	R	1	0	0	0	0	0	0	0	0	0	0	0	0	0	0

COLLEGE

McClain played four seasons (2007has played 92 NFL games (34 starts) 89 tackles including 17 tackles for loss, pass breakup for the Bulls. McClain was named first-team all-Big East as a senior after starting all 13 games at defensive tackle.

PERSONAL

McClain was Class 3A first-time allstate at Pensacola (Fla.) High School. He made 65 tackles and had eight sacks in his senior season with the Tigers and was named MVP of the Pensacola East-West all-star game. McClain majored in social sciences at South Florida.



GAMES PLAYED THROUGH 2022

Regular season: 98 Playoffs: 3 Grey Cup: 1 Grey Cup Wins: 1

ACQUIRED

Signed as a free agent on Feb. 7, 2020.

PRO PATH

McEwen was selected in the first round (third overall) by the Toronto Argonauts in the 2015 draft. He signed with the Argos on May 13, 2016. He attended mini-camp with the National Football League's New York Giants in 2015.

2022

(Calgary) McEwen made 12 regularseason starts at centre and was voted both a West Division and CFL all-star. He was part of an offensive line that allowed just 17 sacks – 12 fewer than the next-best team in that category – and helped the Stampeders lead the CFL with 135.3 rushing yards per game, 21.8 yards more than runnerup Winnipeg. The offensive line helped Ka'Deem Carey win the CFL rushing crown. He missed six games in August and September with a high ankle sprain. McEwen was the starter at centre for the Western Semi-Final.

2021

(Calgary) In his first season with his hometown team, McEwen played all 14 regular-season games and made 14 starts at centre. He also started the Western Semi-Final. McEwen was the Stamps' nominee for Most Outstanding Offensive Lineman and was voted a West Division all-star. McEwen led an offensive line that allowed the second-fewest sacks in the league and blocked for tailback Ka'Deem Carey, who led all running

MCEWEN SEAN

51 OFFENSIVE LINEMAN

College: Calgary HT: 6.03 WT: 299 Born: Jun. 27, 1993 Birthplace: Calgary, AB Stampeders: 3rd season CFL: 7th season

backs with seven rushing touchdowns and was second in the league in both rushing yards and yards from scrimmage. McEwen served as one of the team captains.

2020

(Calgary) McEwen was under contract with the Stampeders but the season was cancelled because of the global pandemic.

2019

(Toronto) For a fourth consecutive season, McEwen played all 18 regular-season games and for a third consecutive year, he was the Argos' nominee for the CFL's Most Outstanding Offensive Lineman award.

2018

(Toronto) McEwen started all 18 games at centre for the Argos and earned his team's nomination for both the Most Outstanding Canadian and Most Outstanding Offensive Lineman awards.

2017

(Toronto) McEwen started all 18 regular-season contests and earned East Division and CFL all-star recognition. He was Toronto's nominee for both the Most Outstanding Offensive Lineman awards and was the East Division finalist for the top offensive lineman honours. McEwen started both the East Final and the Grey Cup as he helped the Argos capture the championship.

2016

(Toronto) McEwen appeared in all 18 regular-season games for the Argos and made 13 starts. He was Toronto's nominee for the Most Outstanding Rookie award.

CAREER GAMES PLAYED

REGUL	AR SEASO	N	
YEAR	TEAM	GP	
2016	Tor.	18	
2017	Tor.	18	
2018	Tor.	18	
2019	Tor.	18	
2021	Cgy.	14	
2022	Cgy.	12	
CAREER		98	

CAREER GAMES PLAYED

PLAYOFFS									
YEAR	TEAM	GP							
2017	Tor.	1							
2021	Cgy.	1							
2022	Cgy.	1							
CAREER		3							

CAREER GAMES PLAYED

GREY C	UP		
YEAR	TEAM	GP	
2017	Tor.	1	
CAREER		1	

NOTABLE

- First game:
 - June 23, 2016, vs Hamilton
- Honour: Argos' nominee for Most Outstanding Rookie in 2016
- Honour: Argos' nominee for Most Outstanding Canadian in 2017 and 2018
- Honour: Argos' nominee for Most Outstanding Offensive Lineman in 2017, 2018 and 2019
- Honour: Stamps' nominee for Most Outstanding Offensive Lineman in 2021
- East Division all-star: 2017
- West Division all-star: 2021, 2022
- CFL all-star: 2017, 2021, 2022

COLLEGE

McEwen played 40 games over five seasons (2011-15) at the University of Calgary. He was part of three Hardy Cup championship teams as a member of the Dinos and was named a Canada West all-star on four occasions. McEwen was a first-team all-Canadian in 2014 and 2015 and a second-team all-Canadian in 2013. In 2011, he was the Dinos' nominee for rookie of the year. McEwen was one of three Canadians asked to take part in the 2016 East-West Shrine Game in St. Petersburg, Fla.

PERSONAL

McEwen is an alumnus of Calgary's Notre Dame High School. He played as a lineman on both sides of the ball for the Pride, earning league allstar recognition on two occasions. McEwen also played basketball and competed in track and field at Notre Dame.





Regular season: 2 Playoffs: 2 Grey Cup: 0 Grey Cup wins: 0

ACQUIRED

Selected in the fourth round (34th overall) of the 2020 CFL draft and signed on Jan. 21, 2021.

2022

(Calgary) Middlemost played 16 regular-season games and saw action as a special-teamer and backup receiver. He was among the team leaders with nine special-teams tackles and also had an onside kick recovery. On offence, Middlemost had five catches for 44 yards including a season-best 29-yarder against Toronto in Week 17. He was also in the lineup for the Western Semi-Final.

2021

(Calgary) Middlemost played 13 games and made seven specialteams tackles and forced one fumble. He was also in uniform for the Western Semi-Final.

NOTABLE

- First game: Aug. 7, 2021, vs Toronto
- First reception: June 18, 2022, vs Hamilton

MIDDLEMOST TYSON

83 RECEIVER NATIONAL

College: McMaster HT: 6.01 WT: 200 Born: Jan. 29, 1998 Birthplace: Dundas, ON Stampeders: 3rd season CFL: 3rd season

CAREER STATISTICS (REGULAR SEASON)

RECEIV	RECEIVING											
YEAR	TEAM	GP	REC	YDS	AVG	LG	TD					
2021	Cgy.	13	0	0	0	0	0					
2022	Cgy.	16	5	44	8.8	29	0					
CAREER		29	5	44	8.8	29	0					

CAREER STATISTICS (PLAYOFFS)

RECEIVING											
YEAR	TEAM	GP	REC	YDS	AVG	LG	TD				
2021	Cgy.	1	0	0	0	0	0				
CAREER		1	0	0	0	0	0				

COLLEGE

Middlemost made 83 receptions for 1,032 yards and seven touchdowns in 26 games over four seasons (2016-19) at McMaster. In 2019, he recorded 32 receptions for 528 yards and four majors as the Marauders won the Yates Cup. Middlemost registered a career-high 119 yards – including a 72-yard reception – in a Sept. 21, 2019, victory over Windsor.

PERSONAL

Middlemost is an alumnus of St. Mary Catholic Secondary School in Hamilton and was an economics major at McMaster. He was coached by former Stamps player and coach Marquay McDaniel while playing for the Marauders in 2018.





Playoffs: 1 Grev Cup: 0 Grey Cup wins: 0

ACOUIRED

Signed as a free agent on Feb. 1, 2022.

PRO PATH

Mills signed as an undrafted free agent with the National Football League's Detroit Lions on May 3, 2021. He was waived at the conclusion of training camp on Sept. 1, 2021, and was signed to the practice squad. He was released from the practice squad on Sept. 2, 2021.

2022

(Calgary) Mills appeared in six regularseason games and made four starts at tailback. He had three 100-yard games - in Week 9 against Ottawa and in Weeks 20 and 21 in consecutive games against Saskatchewan. He initial CFL touchdown in the first game and accumulated a season-high 125 Overall, he carried the ball 67 times for 459 yards (an average of 6.9 yards 243 times for 1,417 yards and 19 added 13 catches for 105 yards. He Mills led the National Junior College was in uniform for the Western Semi-Final against BC and had two carries for 16 yards.

NOTABLE

- First game: June 9, 2022, vs Montreal
- · First touchdown: Oct. 22, 2022, at Saskatchewan
- Honoured: Named a CFL top performer for Weeks 20 and 21 of 2022 season

MILLS DEDRICK

7 RUNNING BACK AMERICAN

College: Nebraska HT: 5.10 WT: 228 Born: Dec. 27, 1996 Birthplace: Waycross, GA Stampeders: 2nd season CFL: 2nd season

CAREER STATISTICS (REGULAR SEASON)

RUSHING											
YEAR	TEAM	GP	CAR	YDS	AVG	LG	TD				
2022	Cgy.	6	67	459	6.9	42	2				
CAREER		6	67	459	6.9	42	2				

CAREER STATISTICS (REGULAR SEASON)

RECEIVING										
YEAR	TEAM	GP	REC	YDS	AVG	LG	TD			
2022	Cgy.	6	13	105	8.1	20	0			
CAREER		6	13	105	8.1	20	0			

CAREER STATISTICS (PLAYOFES)

RUSHI	NG						
YEAR	TEAM	GP	CAR	YDS	AVG	LG	TD
2022	Cgy.	1	2	16	8.0	15	0
CAREER		1	2	16	8.0	15	0

CAREER STATISTICS (PLAYOFES)


RECEIV	ING						
YEAR	TEAM	GP	REC	YDS	AVG	LG	TD
2022	Cgy.	1	0	0	0.0	0	0
CAREER		1	0	0	0.0	0	0

COLLEGE

Mills played 18 games over two seasons (2019-20) at Nebraska. He earned CFL top-performer-of-the- recorded 227 carries for 1,141 yards week honours for both games against and 13 touchdowns in addition to 27 the Roughriders as he scored his receptions for 208 yards. Mills was an honourable mention all-Big Ten in 2019. Prior to joining the Cornhuskers, rushing yards in the second contest. he spent 2016-17 at Garden City (Kansas) Community College, rushing per carry) and two touchdowns. Mills touchdowns in 13 games. In 2018, Athletic Association with 19 rushing touchdowns as the Broncbusters reached a No. 2 national ranking. As a freshman, he played nine games at Georgia Tech, tallying 152 attempts for 771 yards and 12 touchdowns. Mills added two catches for 13 vards and one touchdown for the Yellow Jackets and was named the MVP of the 2017 Gator Bowl.

PERSONAL

Mills attended Ware County High School in Georgia. He started every game in his career with the Gators, running for 1,211 yards and 22 touchdowns as a senior. Mills was also an all-state linebacker that year, making 96 tackles including 11 tackles for loss. He majored in child, youth and family studies at Nebraska.





Regular season: 30 Playoffs: 2 Grev Cup: 0 Grey Cup Wins: 0

ACOUIRED

Selected in the third round (26th overall) of the 2021 CFL draft and signed on May 18, 2021.

2022

(Calgary) Moore played 16 regularseason contests and was tied for second on the team with 12 special- Moore played 17 games over three teams tackles. In Week 14 against seasons (2017-19) with at the University he blocked a punt, recovered the loose ball and brought it to the Elks' one-yard line to set up a Calgary touchdown. Moore had a season-high three special-teams tackles against Saskatchewan in Week 20. He was in uniform for the Western Semi-Final and had two special-teams tackles.

2021

(Calgary) Moore played all 14 regularseason games in his rookie season Sun Devils in 2014. He majored in and had nine special-teams tackles. In his CFL debut in Week 1, he blocked a punt and recovered the loose ball. Moore also played in the Western Semi-Final.

NOTABLE

- First game: Aug. 7, 2021, vs Toronto
- · First punt block: Aug. 7, 2021, vs Toronto
- · First special-teams tackle: Aug. 12, 2021, vs BC

MOORE CHARLIE



College: Calgary HT: 6.03 WT: 224 Born: Mar. 14, 1998 Birthplace: South Delta, BC Stampeders: 3rd season CFL: 3rd season

CAREER STATISTICS (REGULAR SEASON)

DEFE	NSIVE		TACK	LES			INTE	RCEPTIC	DNS			FUMBLE RECOVERIES				
YEAR	TEAM	GP	TKL	STT	SK	TFL	INT	YDS	LG	TD	KD	FF	FR	YDS I	LG	TD
2021	Cgy.	14	0	9	0	0	0	0	0	0	0	0	1	0 ()	0
2022	Cgy.	16	0	12	0	0	0	0	0	0	0	0	1	1 ()	0
CAREE	R	30	0	21	0	0	0	0	0	0	0	0	2	1 (0	0

CAREER STATISTICS (PLAYOFFS)

DEFE	NSIVE		TACK	LES			INTE	RCEPTI	DNS			FUME	ILE REC	OVERIES	FUMBLE RECOVERIES			
YEAR	TEAM	GP	TKL	STT	SK	TFL	INT	YDS	LG	TD	KD	FF	FR	YDS	LG	TD		
2021	Cgy.	1	0	0	0	0	0	0	0	0	0	0	0	0	0	0		
2022	Cgy.	1	0	2	0	0	0	0	0	0	0	0	0	0	0	0		
CAREE	R	2	0	2	0	0	0	0	0	0	0	0	0	0	0	0		

COLLEGE

Edmonton in the Labour Day rematch, of Calgary and was part of the Dinos' Vanier Cup championship team in 2019. In his career, he tallied 77 tackles including 11.5 tackles for loss, three forced fumbles, one fumble recovery, one sack, one interception, one pass defended and one blocked kick.

PERSONAL

Moore is an alumnus of South Delta Secondary School and won a B.C. provincial championship with the geography at the U of C.





Regular season: 34 Playoffs: 2 Grey Cup: 0 Grey Cup Wins: 0

ACQUIRED

Signed as a free agent on June 24, 2019.

PRO PATH

Moxey was signed by the National Football League's Tampa Bay Buccaneers as an undrafted free agent on May 1, 2017. He was added to Tampa Bay's practice squad on Sept. 3, 2017, and released on Sept. 19, 2017. He joined the Arizona Cardinals' practice squad on Dec. 27, 2017. Moxley attended training camp with the Cardinals in 2018 and was added to Arizona's practice roster on Dec. 18, 2018. He was waived on May 10, 2019.

2022

(Calgary) Moxey played 16 games and made starts at three different positions – boundary corner, field corner and boundary half – while earning West Division all-star honours. He led the CFL with 13 knockdowns and was one of the league's top shutdown defensive backs. Moxey recorded 26 defensive tackles and two specialteams stops and also had one punt return for five yards. He was a starter in the Western Semi-Final and recovered a fumble.

2021

(Calgary) Moxey made 13 starts – 12 at cornerback and one at halfback – and had 24 defensive tackles, four specialteams stops, two interceptions, five knockdowns and one fumble recovery. His first career interception sealed a Week 9 victory over Saskatchewan. In Week 11 at BC, he returned an interception 53 yards for his first career touchdown. In the Western Semi-Final, Moxey had one defensive tackle and three interceptions returned for 20 yards along with three kickoff returns for 71 yards.

MOXEY JONATHAN

2 DEFENSIVE BACK AMERICAN

College: Boise State HT: 5.10 WT: 195 Born: Jan. 14, 1995 Birthplace: West Palm Beach, FL Stampeders: 4th Season CFL: 4th Season

CAREER STATISTICS (REGULAR SEASON)

DEFE	NSIVE		TACK	LES			INTE	INTERCEPTIONS				FUME	FUMBLE RECOVERIES				
YEAR	TEAM	GP	TKL	STT	SK	TFL	INT	YDS	LG	TD	KD	FF	FR	YD	S LG	TD	
2019	Cgy.	5	2	2	0	0	0	0	0	0	0	0	0	0	0	0	
2021	Cgy.	13	24	4	0	0	2	53	53	1	5	0	1	0	0	0	
2022	Cgy.	16	26	2	0	0	0	0	0	0	13	0	0	0	0	0	
CAREE	R	34	52	8	0	0	2	53	53	1	18	0	1	0	0	0	

CAREER STATISTICS (PLAYOFFS)

DEFE	NSIVE		TACK	LES			INTE	INTERCEPTIONS				FUME	ILE REC	OVERIE	s	
YEAR	TEAM	GP	TKL	STT	SK	TFL	INT	YDS	LG	TD	KD	FF	FR	YDS	LG	TD
2021	Cgy.	1	1	0	0	0	3	20	15	0	0	0	0	0	0	0
2022	Cgy.	1	0	0	0	0	0	0	0	0	0	0	1	12	12	0
CAREE	R	2	1	0	0	0	3	20	15	0	0	0	1	12	12	0

2020

(Calgary) Moxey was under contract with the Stampeders but the season was cancelled because of the global pandemic.

2019

(Calgary) Moxey appeared in five games for the Stampeders and saw action on special teams and as a backup defensive back. He had two defensive tackles and two specialteams tackles. Moxey started the season on the practice roster before being activated and making one special-teams tackle in his CFL debut in Week 7. He was on the active for four consecutive games in September but saw his season come to an end when he suffered an injury during a Week 15 contest in Toronto.

NOTABLE

- First game:
- July 25, 2019, at Ottawa • First interception:
- Oct. 2, 2021, vs Saskatchewan
 First touchdown:
- Oct. 16, 2021, at BC (interception return)
- West Division all-star: 2022

COLLEGE

Moxey played four seasons (2013-16) at Boise State. In 52 career games including 38 starts for the Broncos, he recorded 134 total tackles including 5.5 tackles for loss and three interceptions. Moxey also had one sack, one forced fumble, 31 pass breakups and 12 kickoff returns for 258 yards and an average of 21.5 yards per return. He earned second-team all-Mountain West honours in 2016 after leading the team with 13 pass breakups and making 50 total tackles including 4.5 tackles for loss.

PERSONAL

Moxey is an alumnus of William T. Dwyer High School in Palm Beach Gardens, Fla.



GAMES PLAYED THROUGH 2022

Regular season: 4 Playoffs: 0 Grey Cup: 0 Grey Cup wins: 0

ACQUIRED

Signed as a free agent on Feb. 16, 2022.

PRO PATH

Dukes was signed by the National Football League's Denver Broncos as an undrafted free agent on May 14, 2021. He was waived on Aug. 17, 2021.

2022

(Calgary) After starting the season on the practice roster, Odoms-Dukes made his professional debut when he was activated for the Labour Day rematch against Edmonton and made three catches for 31 yards. He played a total of four games and had 11 receptions for 112 yards and one touchdown. Four of his catches allowed the Stamps to convert on second down and he also recorded one special-teams tackle. Odoms-Dukes recorded season highs with four catches for 39 yards and scored his first CFL touchdown in a Week 19 home game against Hamilton.

NOTABLE

- First game: Sept. 10, 2022, at Edmonton
- First reception: Sept. 10, 2022, at Edmonton
- First touchdown: Oct. 14, 2022, vs Hamilton

ODOMS-DUKES TRE

86 RECEIVER AMERICAN

College: South Florida HT: 6.03 WT: 223 Born: June 18, 1997 Birthplace: Pensacola, FL Stampeders: 2nd season CFL: 2nd season

CAREER STATISTICS (REGULAR SEASON)

RECEIV	/ING						
YEAR	TEAM	GP	REC	YDS	AVG	LG	TD
2022	Cgy.	4	11	112	10.2	15	1
CAREER		4	11	112	10.2	15	1

COLLEGE

Dukes played 34 games over four seasons (2017-20) at South Florida. After limited action in his first three seasons with the Bulls with a total of eight catches for 103 yards and one touchdown, he made 24 receptions for 297 yards and four touchdowns in nine games as a senior.

PERSONAL

Dukes is an alumnus of Wharton High School in Tampa, Fla. In his senior season for the Wildcats, he had 41 catches for 780 yards and 14 touchdowns.





Playoffs: 13 Grey Cup: 5 Grey Cup wins: 2

ACQUIRED

Signed as a free agent on July 4, 2011.

PRO PATH

Paredes signed with the Winnipeg Blue Bombers on May 16, 2011, attended training camp and dressed for the team's second pre-season game. He also attended Winnipeg's 2010 training camp.

2022

(Calgary) Paredes played all 18 regularseason games as he earned West Division and CFL all-star honours and was Calgary's nominee for Most Outstanding Special Teams Player. With 211 points, he won the league's scoring title for the third time in his career. He also led the league with 54 field goals and five field goals of at least 50 yards including two 53-yarders, a new career long. Paredes converted at least 90 per cent of his field-goal attempts for the sixth time in his career. For the season, Paredes was 54 of 60 on field-goal tries, 47 of 49 on converts and his average of 66.6 yards on regular kickoffs (which exclude onside kicks) was second-best in the league. He also dressed for the Western Semi-Final against BC and accounted for 10 points with three field goals in as many tries and one extra point. Paredes had one game this season in which he was perfect on five field-goal tries and four in which he was successful on all four of his attempts. In a Week 2 game in Hamilton, Paredes earned CFL top-performer-of-the-week honours as he accounted for 15 points with four field goals including the gamewinner in overtime and three extra-point tries. In a Week 11 contest in Toronto. he moved into the CFL's top 10 in career points.

PAREDES RENÉ

30 KICKER NATIONAL

College: Concordia HT: 5.11 WT: 196 Born: May 15, 1985 Birthplace: Caracas, VE Stampeders: 11th Season CFL: 11th Season

CAREER STATISTICS (REGULAR SEASON)

PLAC	E KICKI	NG	CONVERT	s	FIELD GO	ALS				
YEAR	TEAM	GP	MD	ATT	MD	ATT	PCT	LG	S	PTS
2011	Cgy.	17	48	48	35	45	77.8	50	5	158
2012	Cgy.	18	49	49	40	43	93.0	46	1	170
2013	Cgy.	18	49	50	54	57	94.7	52	2	213
2014	Cgy.	18	53	53	33	45	73.3	47	3	155
2015	Cgy.	18	26	30	41	47	87.2	51	7	156
2016	Cgy.	18	30	37	56	64	87.5	52	5	203
2017	Cgy.	18	35	41	53	58	91.4	48	5	199
2018	Cgy.	18	36	39	41	45	91.1	52	2	161
2019	Cgy.	18	30	31	43	52	82.7	50	4	163
2021	Cgy.	18	23	24	44	48	91.7	52	0	155
2022	Cgy.	18	47	49	54	60	90.0	53	1	211
CAREE	R	103	126	/151	101	564	876	53	35	1 9//

CAREER STATISTICS (PLAYOFFS)

PLAC	E KICKI	NG	CONVER	TS	FIELD GO	ALS				
YEAR	TEAM	GP	MD	ATT	MD	ATT	PCT	LG	S	PTS
2011	Cgy.	1	1	1	3	3	100.0	50	0	10
2012	Cgy.	2	7	7	4	4	100.0	46	0	20
2013	Cgy.	1	1	1	2	2	100.0	52	0	7
2014	Cgy.	1	6	6	0	1	0.0	47	1	7
2015	Cgy.	2	2	2	6	6	100.0	51	0	20
2016	Cgy.	1	4	4	2	2	100.0	52	0	10
2017	Cgy.	1	3	3	0	1	0.0	48	0	4
2018	Cgy.	1	3	3	0	1	0.0	52	0	3
2019	Cgy.	1	2	2	0	0	0.0	50	0	2
2021	Cgy.	1	2	2	5	8	62.6	47	0	17
2022	Cgy.	1	1	1	3	3	100.0	32	0	10
CAREE	R	13	32	32	25	31	80.6	52	1	110

CAREER STATISTICS (GREY CUP)

PLAC	E KICKI	NG	CONVERT	rs	FIELD GO	ALS				
YEAR	TEAM	GP	MD	ATT	MD	ATT	PCT	LG	S	PTS
2012	Cgy.	1	0	0	4	4	100.0	30	0	12
2014	Cgy.	1	2	2	2	2	100.0	20	0	8
2016	Cgy.	1	3	4	2	2	100.0	32	0	9
2017	Cgy.	1	1	1	1	1	100.0	39	0	4
2018	Cgy.	1	3	3	2	2	100.0	34	0	9
CAREE	R	5	9	10	11	11	100.0	39	0	42

2021

(Calgary) Paredes played all 14 regularseason games and accounted for a league-leading 155 points, going 44for-48 on field-goal attempts (a CFL best 91.7-per cent success rate) and 23-for-24 on extra points. He was a West Division and CFL all-star as well as the Stamps' nominee and West Division finalist for the Most Outstanding Special Teams Player award. In Week 1 against Toronto, he became the 10th player in CFL history to kick 400 career field goals and in Week 3, he surpassed the 1,600-point milestone. In Week 6, he set a new career single-game high by kicking six field goals in a win at Edmonton. He matched that figure in Week 11 at BC and in the process earned the CFL's top-performerof-the-week award. In Week 10 at Saskatchewan, Paredes' 44-yard field goal with no time left on the clock gave Calgary a 22-19 victory. He had another game-winning last-play field goal in a 13-12 win over Winnipeg in Week 16. Paredes averaged 60.8 yards on 54 kickoffs with a long of 81 yards. In the Western Semi-Final, he went five-foreight on field-goal attempts and made both convert attempts.

2020

(Calgary) Paredes was under contract with the Stampeders but the season was cancelled because of the global pandemic.

2019

(Calgary) Paredes played in all 18 regular-season contests - including the 150th of his career - as well as the Western Semi-Final against Winnipeg. During the regular, he was good on 43 of 52 field-goal attempts and 30 of 31 converts. Paredes had five field goals in Week 7 at Ottawa including the game-winner on the final play of the game. He had four other games with four field goals including four-for-four performances in Edmonton in Week 13 and at BC in Week 21. He was threefor-three including a season-best 50-yarder in Week 4 at Saskatchewan. Paredes also kicked off 80 times for an average of 64.4 yards. In the playoff game, he was successful on both of his extra-point attempts.

2018

(Calgary) Paredes played all 18 regularseason games and achieved a 91.1-per cent success rate on field goals (41 for 45). That made him the first player in CFL history to have four different seasons with a field-goal success rate of at least 90 per cent. Paredes was four-for-four on field goals of at least 50 yards and he was second in the league with an average of 66.1 yards on kickoffs. Paredes booted 41 field goals, 36 converts and two singles for a total of 161 points. Paredes' 43yard field goal on the final play of the game lifted the Stamps to a 23-20 win over Edmonton in the Labour Day Classic. He played both post-season games and accounted for 12 points with two field goals and six converts while kicking off nine times for 573 yards. With two field goals in the championship-game win over Ottawa, he improved to a perfect 11-for-11 in his career during Grey Cup play.

2017

(Calgary) Paredes played 18 games and made 53 of 58 field goals (for a league-best 91.4-per cent success rate with a long of 48 yards) and 35 of 41 converts. He also had 78 kickoffs for 5,096 yards (for an average of 65.3 yards with a long of 95) and five singles. He kicked for a total of 199 points and also had three special-teams tackles. Paredes had four games with five field goals – against Montreal in Weeks 4 and 15, against BC in Week 9 and and against Saskatchewan in Week 14. With three converts and two singles, he accounted for five points in the Western Final and averaged 70.4 yards on five kickoffs in that game. He was one-for-one on extra points, one-for-one on field goals and had five kickoffs for 258 yards in the Grey Cup. Paredes was a West Division and CFL all-star.

2016

(Calgary) Paredes played 18 games and was 56-of-64 on field goals (longest: 52) with three singles. He made 30-of-37 converts and had 81 kickoffs for 5,378 yards (avg: 66.4, longest: 95 yards) and two singles for a total of 203 points. In the Western Final, he was two-for-two on field goals, four-for-four on converts and had six kickoffs for 371 yards (276 net). In the Grey Cup, he was twofor-two on field goals, three-of-four on converts and had five kickoffs for 282 yards (197 net). He had a streak of 32 straight field goals which ended in the Labour Day rematch. He kicked a 52-yard game-winning fielding on Sept. 24 against Winnipeg. Paredes was named a CFL player of the week when he accounted for 17 points in the Stamps' Week 7 win against the Riders including a five-for-five performance on field goals and a pair of extra points. He was named a CFL player of the month for August when he was perfect on all 17 of his fieldgoal attempts including two games in which he went five-for-five. The veteran also kicked six extra points and had a total of 57 points during the month. Paredes was the Stamps' nominee for the CFL's Most Outstanding Special Teams Player.

2015

(Calgary) Paredes played all 18 games and was 41-of-47 on field goals including 13 of 16 from 40 yards out or longer, the longest from 51 yards. He also nailed three game-winning field goals including two, both against Hamilton, on the final play of the game, He had a mid-season streak of 21 consecutive field goals. He added 70 kickoffs for 4,542 yards (avg: 64.9, longest: 95). He also had 26 converts, three singles on missed field goals and four singles on kickoffs. His 152 points and 41 field goals led the West Division. Paredes also played in the Western Semi-Final and was 1/1 on field goals and 2/2 on converts and five kickoffs for 346 yards. In the Western Final he was 5/5 on field goals and had four

kickoffs for 237 yards. He is the West nominee for Most Outstanding Special Teams Player and was named a West Division and CFL all-star.

2014

(Calgary) Paredes played 18 games and was 33-of-45 on field goals (avg: 31.0, longest: 47) and two singles and has 80 kickoffs for a league-high 5,052 yards and one single (63.2 avg., 95 longest). He also had three specialteams tackles. Paredes played in the Western Final and had seven kickoffs for 440 yards (62.9 avg, 66 longest) and missed a field goal for a single point. He also played in the Grey Cup and was two-for-two on field goals and had three kickoffs for 192 yards (64.0 avg, 65 longest).

2013

(Calgary) Paredes played all 18 games and was 54-of-57 on field goals (30.8 avg., longest 52) and had two singles. He also had 81 kickoffs for 5,147 yards (63.5 avg., longest 80). Paredes also played in the Western Final and was two-for-two on field goals and had one kickoff for 67 yards. On July 29, he set a new CFL record for most consecutive field goals passing Paul McCallum's record of 30; Paredes' saw his streak end at 39 on Aug. 23 in Toronto. On Oct. 26 he became the third Stamps player to reach 200 points in a season. He earned CFL special teams player of the week when he went five-for-five on field goals and added a convert to account for 16 of the Stamps' 22 points in a Week 3 victory over the Alouettes. The next week, he was named top special teams player again when he went four-for-four on field goals and added two converts for a total of 14 points in the Stamps' 38-17 victory over Montreal. Paredes set a new CFL record for field goal efficiency when he finished the season at 94.7%. He was named the CFL's special teams player of the month for June/July, September and October. Paredes was named a West Division all-star, a CFL all-star. a CFLPA all-star and was named the CFL's Most Outstanding Special Teams Plaver.

2012

(Calgary) Paredes earned West Division, CFL and CFL Players' Association all-star honours as he converted 93.0 per cent of his fieldgoal attempts to set a new franchise record and establish the secondbest single-season success rate in CFL history. Paredes was good on 40 of his 43 field-goal tries including his final 18 in a row. He was named PAREDES VETERANS

the CFL's special teams player of the month after going a perfect 14-for-14 on field goals in five games during October and November including a game-winner on the final play Nov. 2 in Edmonton, Paredes was 49-for-49 on extra-point conversions finished third in the CFL with 170 total points. He was also among the league leaders with a 63.2-yard average on kickoffs. He was the Stamps' nominee for Most Outstanding Special Teams Player. In the playoffs, Paredes accounted for 32 points as he was a perfect on eight field-goal attempts and seven extrapoint conversions. He was four-for-four in field goals in the Grey Cup game.

2011

(Calgary) Paredes joined the Stamps for Week 2 after an injury sidelined Rob Maver. The rookie made an early impression, kicking a 50-yard field goal in his first CFL attempt on July 8 at BC. He went on to make 35 of 45 field goal attempts and finished fifth in the CFL with 158 kicking points. He was perfect on 48 point-after-touchdown conversions. Paredes twice kicked five field goals in a game including an Oct. 14 game against Toronto in which he was perfect in five attempts. He also kicked five field goals on Sept. 9 in Edmonton. He was the team's kickoff specialist, averaging 60.1 yards per kickoff on 88 attempts for 5,289 yards. Paredes was named the CFL's top special teams player in Week 2 after helping the Stamps defeat the Lions in BC. He kicked at least 10 points in a game on seven occasions including a season-high 17 points on Sept. 9 against Edmonton and again on Oct. 14 against Toronto. He was three-forthree in field goals and accounted for 10 points in the West Division semifinal against Edmonton.

NOTABLE

• First game:

- July 8, 2011, at BC • First field goal:
- July 8, 2011, at BC (50 yards)
- Leader: Topped CFL in 2013 with 213 points, in 2021 with 155 points and in 2022 with 211 points
- Clutch performer: Has nine career game-winning field goals on the final play of the game
- Post-season standout: Perfect on 11 field-goal attempts in five Grey Cup games
- West Division all-star: 2012, 2013, 2015, 2017, 2021, 2022
- CFL all-star: 2012, 2013, 2015, 2017, 2021, 2022
- Honour: CFL's Most Outstanding Special Teams Player of the Year in 2013
- Honour: Stamps' nominee for Most Outstanding Special Teams Player in 2012, 2013, 2015, 2016, 2021 and 2022
- Honour: Named to the CFL's alldecade second team for 2010-19
- Honour: Voted a team captain in seven seasons
- Personal best: Kicked six field goals on Sept. 11, 2021, at Edmonton and Oct. 16, 2021, at BC
- Milestone: Reached 1,000 career points on Sept. 24, 2016, vs Winnipeg
- Milestone: Moved into CFL's top 10 in career points on Aug. 20, 2022, at Toronto
- Making history: First player in CFL history to have four different seasons with field-goal success rate of at least 90 per cent (he now has six such seasons)

COLLEGE

Paredes spent 2007-10 with the Concordia Stingers of the Quebec University Football League. He was among the top three field-goal kickers in Canadian university in each of his last two seasons at Concordia. In 2008, his senior season, he was good on 18 of 22 attempts for an 81.8-per cent success rate, good for third in the nation. In 2007, Paredes led the CIS with a field-goal percentage of 88.2 as he made 15 of 17 attempts and was a Quebec league all-star. During his college career, Paredes was good on 54 of 71 field-goal attempts.

PERSONAL

Paredes was born in Venezuela but grew up in Pierrefonds, Que. He attended CEGEP at John Abbott College and went to Felix Varela Senior High in Miami, Fla. During his senior year in high school, Paredes was firstteam all-Dade County and first-team all-state.





Playoffs: 1 Grev Cup: 0 Grey Cup wins: 0

ACOUIRED

Selected in the first round (fifth overall) of the 2022 CFL draft and signed on May 9, 2022.

2022

(Calgary) Philpot played 14 regularseason games in his rookie campaign including 11 starts and saw action both as a receiver and a kick returner. On offence, he made 23 catches for 317 yards and three touchdowns and had 10 carries for 102 yards. On special teams, Philpot returned 21 kickoffs for 573 yards and a leagueleading 27.3-yard average, one punt for 24 yards and two missed field goals for 35 yards. After missing the first two games of the season due to injury, he made his CFL debut in a Week 3 contest against the Edmonton Elks and recorded his first catch. Philpot scored his first pro touchdown in Week 10 against BC and he had a season-high five catches in Week 19 Philpot and his twin brother Tyson against Hamilton. He was a starter in the Western Semi-Final and had one reception for five yards.

NOTABLE

- First game:
- June 25, 2022, vs Edmonton · First reception:
- June 25, 2022, vs Edmonton
- · First touchdown: Aug. 13, 2022, vs BC

PHILPOT JALEN



College: Calgary HT: 6.00 WT: 195 Born: July 26, 2000 Birthplace: Delta, BC Stampeders: 2nd season CFL: 2nd season

CAREER STATISTICS (REGULAR SEASON)

RECEIV	ING						
YEAR	TEAM	GP	REC	YDS	AVG	LG	TD
2022	Cgy.	14	23	317	13.8	54	3
CAREER		14	23	317	13.8	54	3

CAREER STATISTICS (REGULAR SEASON)

RUSHING												
YEAR	TEAM	GP	CAR	YDS	AVG	LG	TD					
2022	Cgy.	14	10	102	10.2	32	0					
CAREER		14	10	102	10.2	32	0					

CAREER STATISTICS (REGULAR SEASON)

KICKO	FF RETURN	IS					
YEAR	TEAM	GP	RET	YDS	AVG	LG	TD
2022	Cgy.	14	21	573	27.3	77	0
CAREER		14	21	573	27.3	77	0

COLLEGE

Philpot played 22 games over three seasons (2018-19, 2021) at the University of Calgary. He recorded 113 receptions for 1,889 yards and 10 touchdowns during his Dinos career. Philpot was a Canada West all-star in 2019 and 2021 in addition to twice being named a first-team all-Canadian. He was part of the Vanier Cup-championship team in 2019.

PERSONAL

both starred for the Seahawks at Seaguam Secondary School in Delta, B.C., before enrolling at the University of Calgary. Their father Cory was a CFL running back who played a combined six seasons for BC and Winnipeg.





Regular season: 100 Playoffs: 7 Grey Cup: 3 Grey Cup wins: 1

ACQUIRED

Selected in the fourth round (28th overall) of the 2013 CFL draft and signed on Jan. 8, 2014.

PRO PATH

Power originally signed with the Stampeders on May 21, 2013, and spent six weeks on the practice roster before returning to university.

2022

(Calgary) After missing the previous season with an Achilles injury, Power returned to the field and saw action in 15 regular-season games. He was used on offence as a fullback and also played on special teams. With 11 special-teams tackles, Power was one of four Stamps who reached double digits in that category. He also had one carry for three yards. In Week 19 against Hamilton, he played the 100th regular-season game of his CFL and Stampeders career. Power was also in uniform for the Western Semi-Final.

2021

(Calgary) Power tore his Achilles during training camp and missed the entire season.

2020

(Calgary) Power was under contract with the Stampeders but the season was cancelled because of the global pandemic.

2019

(Calgary) Power played all 18 regularseason games for the Stampeders and made 10 starts at fullback. He was also one of Calgary's leading specialteams players and was second on the club with 14 tackles. Power also had had one forced fumble and four receptions for 27 yards. He was the starting fullback for the Western Semi-Final and recorded one special-teams tackle.

POWER CHARLIE

46 RUNNING BACK

College: Saskatchewan HT: 6.03 WT: 235 Born: June 1, 1991 Birthplace: Chamblee, GA Stampeders: 9th season CFL: 9th season

CAREER STATISTICS (REGULAR SEASON)

RECEIV	ING						
YEAR	TEAM	GP	REC	YDS	AVG	LG	TD
2014	Cgy.	2	0	0	0.0	0	0
2015	Cgy.	13	1	6	6.0	6	0
2016	Cgy.	18	2	4	2.0	2	0
2017	Cgy.	18	0	0	0.0	0	0
2018	Cgy.	16	0	0	0.0	0	0
2019	Cgy.	18	4	27	6.8	11	0
2022	Cgy.	15	0	0	0	0	0
CAREER		100	7	37	5.3	11	0

CAREER STATISTICS (REGULAR SEASON)

			_				_	_	- C			_				
DEFE	NSIVE		TACK	LES			INTE	RCEPTI	ONS			FUME	BLE REC	OVERI	ES	
YEAR	TEAM	GP	TKL	STT	SK	TFL	INT	YDS	6 LG	TD	KD	FF	FR	YD	S LG	TD
2014	Cgy.	2	0	0	0	0	0	0	0	0	0	0	0	0	0	0
2015	Cgy.	13	0	10	0	0	0	0	0	0	0	1	0	0	0	0
2016	Cgy.	18	1	17	0	0	0	0	0	0	0	1	0	0	0	0
2017	Cgy.	18	0	17	0	0	0	0	0	0	0	0	0	0	0	0
2018	Cgy.	16	0	12	0	0	0	0	0	0	0	0	0	0	0	0
2019	Cgy.	18	1	14	0	0	0	0	0	0	0	1	0	0	0	0
2022	Cgy.	15	0	11	0	0	0	0	0	0	0	0	0	0	0	0
CARE	R	100	2	81	0	0	0	0	0	0	0	3	0	0	0	0

CAREER STATISTICS (PLAYOFFS)

DEFE	NSIVE		TACK	LES			INTE	RCEPTI	ONS			FUME	BLE REC	OVERI	ES	
YEAR	TEAM	GP	TKL	STT	SK	TFL	INT	YDS	LG	TD	KD	FF	FR	YD	S LG	TD
2015	Cgy.	2	0	1	0	0	0	0	0	0	0	0	0	0	0	0
2016	Cgy.	1	0	2	0	0	0	0	0	0	0	0	0	0	0	0
2017	Cgy.	1	0	1	0	0	0	0	0	0	0	0	0	0	0	0
2018	Cgy.	1	0	0	0	0	0	0	0	0	0	0	0	0	0	0
2019	Cgy.	1	0	1	0	0	0	0	0	0	0	0	0	0	0	0
2022	Cgy.	1	0	0	0	0	0	0	0	0	0	0	0	0	0	0
CAREE	R	7	0	5	0	0	0	0	0	0	0	0	0	0	0	0

CAREER STATISTICS (GREY CUP)

DEFE	NSIVE		TACK	LES			INTE	RCEPTIO	DNS			FUME	ILE REC	OVERIE	s	
YEAR	TEAM	GP	TKL	STT	SK	TFL	INT	YDS	LG	TD	KD	FF	FR	YDS	LG	TD
2016	Cgy.	1	0	1	0	0	0	0	0	0	0	0	0	0	0	0
2017	Cgy.	1	0	1	0	0	0	0	0	0	0	0	0	0	0	0
2018	Cgy.	1	0	3	0	0	0	0	0	0	0	0	0	0	0	0
CAREE	CAREER 3		0	5	0	0	0	0	0	0	0	0	0	0	0	0

2018

(Calgary) Power played 16 regularseason games and ranked third on the team with a dozen special-teams tackles. Power also had a blocked punt in a season-opening victory over Hamilton. In the Grey Cup game, he recorded three special-teams tackles.

2017

(Calgary) Power played 18 games (three starts) and had 17 specialteams tackles and a punt block. He had one special-teams tackle in the Western Final and one special-teams tackle in the Grey Cup.

2016

(Calgary) Power played all 18 games and recorded 17 special-teams tackles, one defensive tackle, one forced fumble and one blocked punt. He also had two catches for four yards. Power played in the Western Final and recorded two special-teams tackles and he also had one special-teams tackle in the Grey Cup.

2015

(Calgary) Power played 13 games and had one catch for six yards, nine special-teams tackles and a forced fumble. He was on the onegame injury list for four games and the reserve list for one game. Power played in both playoff games and recorded one special-teams tackle.

2014

(Calgary) Power played two games, making his CFL debut in the Labour Day Classic and getting into the lineup again on Oct. 24. He began the season on the one-game injury list before being placed on the practice roster.

2013

(Calgary) Power spent six weeks on the practice roster before returning to university.

NOTABLE

- First game: Sept. 1, 2014, vs Edmonton
- First reception: June 26, 2015, vs Hamilton
- First special-teams tackle: June 26, 2015, vs Hamilton
- First punt block: June 25, 2016, at BC
- Milestone: Played 100th career game Oct. 14, 2022, vs Hamilton

COLLEGE

After starting the 2013 season on the Stampeders' practice roster, Power returned to Saskatchewan for his senior season and played eight games as a receiver, making 14 catches for 143 yards and one touchdown. On special teams, he recorded 10 total tackles including eight solo stops. Power also returned three kickoffs for 35 yards. In Saskatchewan's playoff game against Manitoba, Power had four catches for 62 yards. He played eight games for the Huskies in 2012, making 18 catches for 231 vards and two touchdowns. Prior to 2012, Power played linebacker for the Huskies. In 2011, he recorded 16 tackles and one fumble recovery in eight games.

PERSONAL

Power is the Stampeders' player representative for Canadian Blood Services. Prior to playing for the University of Saskatchewan, Power played both offence and defence while attending Holy Trinity Academy in his hometown of Okotoks. During his time at the Academy, he was a three-time winner of defensive player of the year honours.





Regular season: 10 Playoffs: 1 Grey Cup: 0 Grey Cup wins: 0

ACQUIRED

Selected in the second round of the 2022 supplemental draft and signed on May 14, 2022.

PRO PATH

Rayam attended mini-camp with the National Football League's Kansas City Chiefs in May of 2022.

2022

(Calgary) Rayam played 10 games as a rookie and recorded 10 defensive tackles and two sacks. He missed eight games with an ankle injury and returned to the lineup for a Week 20 contest against Saskatchewan, picking up two tackles and a sack. Rayam had two tackles in his CFL debut in Week 1 and recorded his first sack in Week 5 when he brought down Edmonton's Nick Arbuckle. He was in uniform for the Western Semi-Final and had two tackles.

NOTABLE

- First game: June 9, 2022, vs Montreal
- First tackle: June 9, 2022, vs Montreal
- First sack: July 7, 2022, at Edmonton

RAYAM T.I.

99 DEFENSIVE LINEMAN NATIONAL

College: Boston College HT: 6.00 WT: 291 Born: Sept. 12, 1997 Birthplace: Edmonton, AB Stampeders: 2nd season CFL: 2nd season

CAREER STATISTICS (REGULAR SEASON)

DEFE	NSIVE		TACK	LES			INTE	RCEPTI	ONS			FUME	BLE REC	OVERIE	s	
YEAR	TEAM	GP	TKL	STT	SK	TFL	INT	YDS	LG	TD	KD	FF	FR	YDS	S LG	TD
2022	Cgy.	10	10	0	2	0	0	0	0	0	0	0	0	0	0	0
CAREER		10	10	0	2	0	0	0	0	0	0	0	0	0	0	0

CAREER STATISTICS (PLAYOFFS)

DEFE	NSIVE		TACK	LES			INTE	RCEPTIC	DNS			FUME	LE REC	OVERIE	s	
YEAR	TEAM	GP	TKL	STT	SK	TFL	INT	YDS	LG	TD	KD	FF	FR	YDS	LG	TD
2022	Cgy.	1	2	0	0	0	0	0	0	0	0	0	0	0	0	0
CAREE	R	1	2	0	0	0	0	0	0	0	0	0	0	0	0	0

COLLEGE

Rayam played 49 career games and made 26 starts over five years (2017-21) at Boston College. During his career with the Eagles, he recorded 101 tackles including 11.5 tackles for loss, two sacks, one forced fumble and two passes defended. His best season came in 2019 as a sophomore as Rayam made 12 starts at nose tackle and recorded 41 tackles including 6.5 tackles for loss.

PERSONAL

Rayam is an alumnus of Thompson High School in Alabaster, Ala., and he spent one year at the Peddie School in Highstown, N.J., before enrolling at Boston College. His father Thomas was an offensive lineman whose 10year professional career included three seasons and a 2001 Grey Cup championship ring as a member of the Stampeders.





Playoffs: 3 Grey Cup: 1 Grey Cup wins: 1

ACQUIRED

Signed as a free agent on Oct. 19, 2021.

PRO PATH

Roberson originally signed with the Stampeders on May 9, 2018. After two seasons with the Stamps, he was released on Jan. 3, 2020, to pursue an opportunity in the National Football League. Roberson signed with the Chicago Bears on Jan. 29, 2020. He was waived on July 28, 2020, and placed on the reserve/non-football injury list on July 29, 2020, after clearing waivers. Roberson attended training camp with the Bears in 2021 and he was released in Aug. 31, 2021. Before his first stint with the Stampeders,

he signed with the Minnesota Vikings as an undrafted free agent on May 9, 2016. He attended training camp and was released on Sept. 3, 2016, later joining the Vikings' practice squad. He was released by Minnesota on Sept. 2, 2017.

2022

(Calgary) Roberson played five games and made five starts at the boundary corner position. He made 17 tackles and also had one interception that he returned 66 yards, one forced fumble and three knockdowns. The interception came in Week 5 against Edmonton. Roberson suffered a season-ending knee injury in a Week 8 game against Winnipeg.

2021

(Calgary) Roberson attended training camp with the National Football League's Chicago Bears and joined the Stampeders on Oct. 19. He played three games and made three starts at cornerback, recording nine tackles and forcing a fumble. Roberson also started the Western Semi-Final.

ROBERSON TRE

B1 DEFENSIVE BACK AMERICAN

College: Illinois State HT: 6.00 WT: 196 Born: Oct. 22, 1992 Birthplace: Indianapolis, IN Stampeders: 5th season CFL: 5th season

CAREER STATISTICS (REGULAR SEASON)

DEFE	NSIVE		TACK	LES			INTE	RCEPTIO	DNS			FUME	BLE REC	OVERIE	s	
YEAR	TEAM	GP	TKL	STT	SK	TFL	INT	YDS	LG	TD	KD	FF	FR	YDS	6 LG	TD
2018	Cgy.	16	54	0	0	2	3	36	40	0	6	2	0	0	0	0
2019	Cgy.	16	41	0	0	2	7	109	48	1	12	0	2	93	93	1
2021	Cgy.	3	9	0	0	0	0	0	0	0	0	1	0	0	0	0
2022	Cgy.	5	17	0	0	0	1	66	66	0	3	1	0	0	0	0
CAREE	R	40	121	0	0	4	11	211	66	1	21	4	2	93	93	1

CAREER STATISTICS (PLAYOFFS)

DEFE	NSIVE		TACK					RCEPTIC	ONS			FUME	LE REC	OVERIE	5	
YEAR	TEAM	GP	TKL	STT	SK	TFL	INT	YDS	LG	TD	KD	FF	FR	YDS	LG	TD
2018	Cgy.	1	4	0	0	0	0	0	0	0	0	0	0	0	0	0
2019	Cgy.	1	2	0	0	0	0	0	0	0	0	0	0	0	0	0
2021	Cgy.	0	0	0	0	0	0	0	0	0	0	0	0	0	0	0
CAREE	CAREER 2		6	0	0	0	0	0	0	0	0	0	0	0	0	0

CAREER STATISTICS (GREY CUP)

DEFE	NSIVE		TACK	LES			INTER	RCEPTIC	INS			FUME	LE REC	OVERIES	5	
YEAR	TEAM	GP	TKL	STT	SK	TFL	INT	YDS	LG	TD	KD	FF	FR	YDS	LG	TD
2018	Cgy.	1	5	0	0	0	1	0	0	0	3	1	0	0	0	0
CAREE	R	1	5	0	0	0	1	0	0	0	3	1	0	0	0	0

2019

(Calgary) In his second season with the Stamps, Roberson was one of the top shutdown cornerbacks in the league, a West Division and CFL all-star and the team's nominee for the league's Most Outstanding Defensive Player award. Roberson made 16 starts in 16 games played and ranked second in the CFL with seven interceptions. He scored two touchdowns - one on an interception return and one on a fumble recovery. Roberson also had 12 knockdowns - the third-highest total in the CFL - as well as 41 tackles and one carry for four yards. He twice was honoured as a CFL player of the week and his last-minute field-goal block in Week 14 preserved a win over the Hamilton Tiger-Cats. Roberson started the Western Semi-Final and had two tackles.

2018

(Calgary) Roberson claimed the starting job at boundary cornerback in training camp and started 16 regularseason contests at the position, missing two games due to injury. He earned the team's nomination for the league's Most Outstanding Rookie award as he had 54 tackles including two tackles for loss, three interceptions, six knockdowns and two forced fumbles. He recorded his first career interception in a Week 5 game against Ottawa. Roberson made a season-high seven tackles against Winnipeg in Week 11. In the post-season, Roberson started both games. He had four tackles in the Western Final and five tackles, one forced fumble, three knockdowns and a victory-sealing interception in the Grey Cup.

NOTABLE

- · First game:
- June 16, 2018, vs Hamilton • First interception:
- July 12, 2018, at Ottawa • First touchdown:
- July 6, 2019, at Saskatchewan (interception return)
- Honoured: Stamps' nominee for Most Outstanding Rookie in 2018
- Honoured: Stamps' nominee for Most Outstanding Defensive Player in 2019
- Honoured: CFL player of the week on two occasions in 2019
- West Division all-star: 2019
- CFL all-star: 2019
- Post-season standout: Interception sealed Stamps' Grey Cup win in 2018

COLLEGE

Roberson played quarterback in college including two seasons (2014-15) at Illinois State. He established school records for career rushing yards (1,806) and rushing touchdowns (22) by a quarterback. He threw for 5,446 career yards for the Redbirds and had 48 touchdown passes. He started his collegiate career at Indiana and was the first quarterback in school history to start as a true freshman. In 23 career games for the Hoosiers, Roberson passed for 2,433 yards and 20 touchdowns and rushed for 982 yards and 10 scores.

PERSONAL

Roberson starred at Lawrence Central High School and was named Indiana's Mr. Football in 2010 after throwing for 2,611 yards and 24 touchdowns and rushing for 1,992 yards and 21 scores. He is the grandson of Canadian Football Hall of Fame member Larry Highbaugh, who played 13 seasons in the CFL including 12 for Edmonton.





Regular season: 50 Playoffs: 3 Grey Cup: 0 Grey Cup wins: 0

ACQUIRED

Signed as a free agent on May 24, 2017.

PRO PATH

Rose signed with the National Football League's New York Giants as undrafted free agent on May 6, 2016. He was released on Aug. 30, 2016.

2022

(Calgary) Rose made 17 starts at defensive tackle on the way to repeating as both a West Division and league allstar. He was part of a defensive unit that led the CFL in sacks and was ranked first in the division and second in the league with just 89.1 rushing yards allowed per game. Rose was second on the team with seven sacks and added 25 tackles including four tackles for loss as well as one special-teams tackle, one forced fumble and one interception. Rose's interception in Week 1 against Montreal was the first pick of his CFL career and he also blocked a field goal in that contest. He started the Western Semi-Final and had one tackle and one sack

2021

(Calgary) Rose made 13 starts in 13 games played at defensive tackle and recorded 24 tackles including three tackles for loss, seven sacks and three knockdowns. His sack total was tops in the CFL among interior linemen and he was Calgary's nominee for Most Outstanding Defensive Player as well as a West Division all-star. Rose had a pair of sacks in a Week 10 victory at Saskatchewan and two more in a Week 13 win at Ottawa. In the Western Semi-Final, he made four defensive tackles.

ROSE MIKE



College: North Carolina State HT: 6.02 WT: 269 Born: July 23, 1992 Birthplace: Fountain Inn, SC Stampeders: 6th season CFL: 6th season

CAREER STATISTICS (REGULAR SEASON)

DEFE	NSIVE		TACK	LES			INTE	RCEPTIO	DNS			FUME	BLE REC	OVERIE	s	
YEAR	TEAM	GP	TKL	STT	SK	TFL	INT	YDS	LG	TD	KD	FF	FR	YDS	5 LG	TD
2017	Cgy.	1	2	0	0	0	0	0	0	0	0	0	0	0	0	0
2018	Cgy.	1	3	0	0	1	0	0	0	0	0	0	0	0	0	0
2019	Cgy.	18	46	4	5	5	0	0	0	0	0	1	1	0	0	0
2021	Cgy.	13	24	0	7	3	0	0	0	0	3	0	0	0	0	0
2022	Cgy.	17	25	1	7	4	1	0	0	0	0	1	0	0	0	0
CAREE	R	50	100	5	19	13	1	0	0	0	3	2	1	0	0	0

CAREER STATISTICS (PLAYOFFS)

DEFE	NSIVE		TACK	LES			INTE	RCEPTIC	DNS			FUME	BLE REC	OVERIE	s	
YEAR	TEAM	GP	TKL	STT	SK	TFL	INT	YDS	LG	TD	KD	FF	FR	YDS	S LG	TD
2019	Cgy.	1	1	0	0	0	0	0	0	0	0	0	0	0	0	0
2021	Cgy.	1	4	0	0	1	0	0	0	0	0	0	0	0	0	0
2022	Cgy.	1	1	0	1	0	0	0	0	0	0	0	0	0	0	0
CAREE	R	3	6	0	1	1	0	0	0	0	0	0	0	0	0	0

2020

(Calgary) Rose was under contract with the Stampeders but the season was cancelled because of the global pandemic.

2019

(Calgary) Rose started all 18 regularseason games for the Stamps and led all CFL interior linemen with 46 defensive tackles. That total included five tackles for loss and he also had five sacks, one forced fumble, one fumble recovery and four specialteams tackles. His first CFL sack came in a Week 4 contest in Saskatchewan and he had his first two-sack performance in Week 15 at Toronto. Rose also started the Western Semifinal and recorded one tackle.

2018

(Calgary) Rose played and started one game, a Week 14 contest in Hamilton. He recorded three tackles including one tackle for loss.

2017

(Calgary) Rose played one game, making his CFL debut in Week 20 against Winnipeg, and recorded two defensive tackles.

NOTABLE

- First game:
- Nov. 3, 2017, vs Winnipeg • First sack:
- July 6, 2019, at Saskatchewan • First interception:
- June 9, 2022, vs Montreal • League leader:
- Led interior linemen with 46 tackles in 2019
- League leader: Led interior linemen with seven sacks in 2021
- Honoured: Calgary's nominee for Most Outstanding Defensive Player in 2021
- West Division all-star: 2021, 2022
- CFL all-star: 2021, 2022

COLLEGE

Rose appeared in 51 games over four seasons (2012-15) at North Carolina State. He recorded 121 tackles, 34 tackles for loss, 17 sacks and four forced fumbles for the Wolfpack. As a freshman, Rose blocked a punt which led to the game-winning touchdown against the third-ranked Florida State Seminoles.

PERSONAL

Rose was a three-year captain at Hillcrest High School in Simpsonville, S.C. He saw time on the offensive side of the ball in high school, registering four rushing touchdowns.



ROYER DEMETRI

21 DEFENSIVE BACK NATIONAL

College: Western Illinois HT: 5.11 WT: 193 Born: Aug. 15, 1996 Birthplace: Clearwater, FL Stampeders: 2nd season CFL: 2nd season

ACQUIRED

Selected in the third round (25th overall) of the 2022 CFL draft and signed on May 9, 2022.

2022

(Calgary) Royer spent the season on the six-game injury list.

COLLEGE

Royer played strong safety at Western Illinois in 2019 and in 12 games for the Fighting Leathernecks, he recorded 74 tackles, five passes defended and one fumble recovery. He reached double digits in tackles in a single game on three occasions. Royer transferred to Western Illinois after attending Charleston Southern. He redshirted in 2015 and was a medical redshirt in 2016 after suffering an injury in the season-opener. In 2017, Royer played nine games for the Buccaneers and recorded 77 tackles and one forced fumble.

PERSONAL

Royer is an alumnus of Clearwater (Fla.) Central Catholic High School. He holds Canadian citizenship through his father Christian, a former hockey player from Quebec who settled in Florida.





Regular season: 1 Playoffs: 0 Grev Cup: 0 Grey Cup wins: 0

ACOUIRED

Signed as a free agent on Feb. 6, 2023.

PRO PATH

Sato was selected by the Toronto Argonauts in the second round (16th overall) of the 2021 global draft. He was released by the Argos on May 29, Waseda University in Tokyo. 2022, and added to Toronto's practice roster on June 5, 2022. From 2016 to 2019, Sato played for IBM Big Blue Austin Generals in 2019 and for the record by booting a 58-yard field goal. Aviators in 2020.

2022

(Toronto) Sato attended training camp with the Argonauts. He played one preseason game and accounted for five points by going one-for-one on field goals and two-for-two on extra points. He also had a 62.7-yard average on three kickoffs.

2021

(Toronto) Sato played one game for the Argonauts, punting nine times for 311 yards and one single. He had a gross punting average of 34.6 yards and a net average of 27.7 yards. Sato had two kickoffs for 116 yards and was zero-forone on converts. He spent the regular season on the practice roster.

SATO TOSHIKI



College: Waseda HT: 5.10 WT: 191 Born: Sept. 30, 1993 Birthplace: Yokohama, JP Stampeders: 1st season CFL: 3rd season

CAREER STATISTICS (REGULAR SEASON)

PLAC	E KICKI	NG	CONVER	rs	FIELD GO	ALS				
YEAR	TEAM	GP	MD	ATT	MD	ATT	PCT	LG	S	PTS
2021	Tor.	1	0	1	0	0	0.0	0	0	0
CAREE	R	1	0	1	0	0	0.0	0	0	0

CAREER STATISTICS (REGULAR SEASON)

PUNT	ING							NET PUNTI	NG	
YEAR	TEAM	GP	NO.	YDS	AVG	LG	S	NO.	YDS	AVG
2021	Tor.	1	9	311	34.6	60	1	9	249	27.7
CAREE	R	1	9	311	34.6	60	1	9	249	27.7

COLLEGE

Sato played four years (2012-15) at

PERSONAL

In high school, Sato was part of a pair of in the Japanese X-League. He then Japanese national championship teams. played in the Spring League – for the In 2019, he set a Japanese X-League



GAMES PLAYED THROUGH 2022 Regular season: 48

Playoffs: 3 Grey Cup: 0 Grey Cup wins: 0

ACQUIRED

Selected in the first round (eighth overall) of the 2018 CFL draft and signed on May 14, 2018.

2022

(Calgary) Sceviour started all 18 regular-season games as well as the Western Semi-Final at right guard. He was named a West Division allstar for the first time in his career as he was part of an offensive line that allowed just 17 sacks – 12 fewer than the next-best team in that category – and helped the Stampeders lead the CFL with 135.3 rushing yards per game, 21.8 yards more than runnerup Winnipeg. The offensive line helped Ka'Deem Carey win the CFL rushing crown.

2021

(Calgary) Sceviour played 11 regularseason games, serving as the starter at right guard. He was part of a unit that allowed the second-fewest sacks in the league and blocked for Ka'Deem Carey, who led all running backs with seven rushing touchdowns and was second in the league in both rushing yards and yards from scrimmage. Sceviour also started the Western Semi-Final at right guard. He missed three games (Weeks 5-7) with a foot injury.

SCEVIOUR RYAN

58 OFFENSIVE LINEMAN NATIONAL

College: Calgary HT: 6.04 WT: 300 Born: June 29, 1995 Birthplace: Calgary, AB Stampeders: 6th season CFL: 6th season

2020

(Calgary) Sceviour was under contract with the Stampeders but the season was cancelled because of the global pandemic.

2019

(Calgary) Sceviour started all 18 games for Calgary including 17 at right guard and one at left guard. He helped the Stamps allow the secondfewest sacks in the CFL and was part of a Calgary offence that ranked in the top third in a number of categories. Sceviour also started at right guard in the Western Semi-Final.

2018

(Calgary) In his rookie season, Sceviour saw action in one game – a Week 13 contest at Edmonton – as a reserve offensive lineman.

NOTABLE

- First game:
- Sept. 8, 2018, at Edmonton • West Division all-star: 2022

COLLEGE

Sceviour played four seasons at the University of Calgary (2014-17) and dressed in 43 games in his career. He was named a second-team all-Canadian in 2016 and 2017 and helped the Dinos' offence rush for 1,275 yards in 2017, good for the second-best total in Canada West.

PERSONAL

Sceviour is an alumnus of Calgary's Bowness High School. His 22 reps on the bench press at the 2018 CFL draft combine tied for third among all players.

CAREER GAMES PLAYED

REGUL	AR SEASO	N	
YEAR	TEAM	GP	
2018	Cgy.	1	
2019	Cgy.	18	
2021	Cgy.	11	
2022	Cgy.	18	
CAREER		48	

CAREER GAMES PLAYED

PLAY0	FFS		
YEAR	TEAM	GP	
2019	Cgy.	1	
2021	Cgy.	1	
2022	Cgy.	1	
CAREER		3	





Regular season: 23 Playoffs: 0 Grey Cup: 0 Grey Cup wins: 0

ACQUIRED

Selected in the sixth round (55th overall) in the 2019 CFL draft and signed on Dec. 4, 2019.

2022

(Calgary) Statz played 11 regularseason games and made one start. His first career start and first career interception came in a Week 10 contest against BC. For the season, Statz recorded six defensive tackles, 12 special-teams stops, one interception and one knockdown. He also had done punt return for nine yards.

2021

(Calgary) Statz played 12 games and made three special-teams tackles. He finished the season on the six-game injury list after hurting his shoulder in a Week 13 contest in Ottawa. In Week 11 at BC, Statz delivered a key block that helped spring Roc Thomas for a 101yard kickoff-return touchdown.

2020

(Calgary) Statz was under contract with the Stampeders but the season was cancelled because of the global pandemic.

2019

(Calgary) Statz attended training camp with the Stampeders, recording four defensive tackles and one specialteams stop in two pre-season contests, before returning to his university team.

STATZ NICK

B DEFENSIVE BACK NATIONAL

College: Calgary HT: 5.10 WT: 186 Born: May 9, 1996 Birthplace: Calgary, AB Stampeders: 3rd Season CFL: 3rd Season

CAREER STATISTICS (REGULAR SEASON)

DEFE	NSIVE		TACK	LES			INTE	RCEPTI	ONS			FUME	LE REC	OVERIES	
YEAR	TEAM	GP	TKL	STT	SK	TFL	INT	YDS	LG	TD	KD	FF	FR	YDS LO	τD
2021	Cgy.	12	0	3	0	0	0	0	0	0	0	0	0	0 0	0
2022	Cgy.	11	6	12	0	0	1	16	16	0	1	0	0	0 0	0
CAREE	R	23	6	15	0	0	1	16	16	0	1	0	0	0 0	0

NOTABLE

- First game:
- Aug. 7, 2021, vs Toronto • First special-teams tackle:
- Aug. 7, 2021, vs Toronto
- First interception: Aug. 13, 2022, vs BC

COLLEGE

In 43 career games at the University of Calgary, Statz had 125 tackles and eight interceptions. In 2019, he played an integral role in the Dinos' Vanier Cup-championship season, most notably with his interception on a two-point convert attempt on the final play of the game that preserved a 47-46 Canada West semifinal victory over Manitoba. Statz played a total of 10 regular-season and post-season games in 2019 and had 30 total tackles, three interceptions, one forced fumble and one fumble recovery.

PERSONAL

Statz attended Calgary's Notre Dame High School along with Stampeders teammate Colton Hunchak. Statz won both city and provincial titles in 2013 and also participated in track and field where he was a two-time provincial champion in the 4x100 relay. He was teammates with his twin brother Aaron in both high school and university.





Playoffs: 1 Grey Cup: 0 Grey Cup wins: 0

ACQUIRED

Signed as a free agent on Jan. 4, 2022.

PRO PATH

Stevens was selected by the New Orleans Saints in the seventh round (240th overall) of the 2020 National Football League draft. He was added to New Orleans' practice squad on Sept. 6, 2020, and released on Nov. 10, 2020. Stevens was signed to the Carolina Panthers' practice squad on Nov. 16, 2020, and activated for the team's regular-season finale, carrying the ball four times for 24 yards. He signed with the New York Giants on Aug. 4, 2021, and was released on Aug. 10, 2021.

2022

(Calgary) Stevens dressed for all 18 regular-season games and was Calgary's short-yardage specialist. He carried the ball 56 times for 297 yards and scored nine touchdowns. Four of the scores came in Week 14 in Edmonton. In Week 21 against Saskatchewan, he was recognized as one of the CFL's top performers of the week after rushing for 163 yards including an 85-yard touchdown that was the league's longest running play for the season. Stevens also threw his first CFL touchdown pass in that contest. His passing stats for the season included six completions on nine pass attempts for 41 vards and one touchdown. Stevens was in uniform for the Western Semi-Final and had three carries for six vards and one touchdown. He also had one incomplete pass.

STEVENS TOMMY

15 QUARTERBACK

College: Penn State HT: 6.05 WT: 257 Born: Dec. 15, 1996 Birthplace: Indianapolis, IN Stampeders: 2nd season CFL: 2nd season

CAREER STATISTICS (REGULAR SEASON)

PASSIN	IG									
YEAR	TEAM	GP	COM	ATT	PCT	YDS	LG	TD	INT	RATING
2022	Cgy.	18	6	9	66.7	41	14	1	0	113.7
CAREER		18	6	9	66.7	41	14	1	0	113.7

CAREER STATISTICS (REGULAR SEASON)

RUSHI	NG						
YEAR	TEAM	GP	CAR	YDS	AVG	LG	TD
2022	Cgy.	18	56	297	5.3	85	9
CAREER		18	56	297	5.3	85	9

CAREER STATISTICS (PLAYOFFS)

PASSIN	G									
YEAR	TEAM	GP	COM	ATT	PCT	YDS	LG	TD	INT	RATING
2022	Cgy.	1	0	1	0.0	0	0	0	0	0.0
CAREER		1	0	1	0.0	0	0	0	0	0.0

CAREER STATISTICS (PLAYOFFS)

RUSHIN	IG						
YEAR	TEAM	GP	CAR	YDS	AVG	LG	TD
2022	Cgy.	1	3	6	2.0	3	1
CAREER		1	3	6	2.0	3	1

NOTABLE

- First game: June 9, 2022, vs Montreal
- First rushing touchdown: June 25, 2022, vs Edmonton
- First touchdown pass: Oct. 29, 2022, vs Saskatchewan
- Honoured: CFL top performer for Week 21 of the 2022 season
- **Big game**: Scored four rushing touchdowns Sept. 10, 2022, at Edmonton

COLLEGE

Stevens played his senior season (2019) at Mississippi State, starting all nine games for the Bulldogs and completing 97 of 161 passes (a 60.2-per cent completion rate) for 1,155 yards, 11 touchdowns and five interceptions. He also had 83 carries for 381 yards and four scores. Stevens had two passing touchdowns and one rushing major against Louisville in the Music City Bowl. He transferred to Mississipi State after three seasons (2016-18) at Penn State. In 20 games for the Nittany Lions, he completed 24 of 41 passes for 304 yards, four touchdowns and one interception. Stevens also had 76 carries for 506 yards and eight touchdowns along with 14 catches for 62 yards and two scores

PERSONAL

Stevens is a graduate of Decatur Central High School in Indianapolis. He played both quarterback and defensive back at Decatur and was a two-time all-conference selection. In 2014 he was named all-state at defensive back.





Plavoffs: 2 Grev Cup: 0 Grey Cup wins: 0

ACOUIRED

Signed as a free agent on June 11, 2021.

PRO PATH

Stewart signed with the National Football League's Baltimore Ravens as an undrafted free agent on May 3, 2019. He was released following the conclusion of the pre-season on Aug. 30, 2019. He joined the Alphas of The Spring League in 2020.

2022

(Calgary) Stewart dressed for all 18 regular-season games for the Stampeders including three starts at middle linebacker. He led the team with 20 special-teams tackles and also had 35 defensive tackles, one sack, two knockdowns, one forced The sack in Week 16 at BC was the first of Stewart's career. In Week 4 at Edmonton, he had four defensive tackles and four special-teams stops. In Week 12 at Winnipeg, he registered a season-high five defensive tackles. Stewart was also in uniform for the Western Semi-Final.

2021

(Calgary) Stewart played 12 games for the Stampeders, seeing action on special teams and at linebacker. He earned an associate degree in He recorded seven defensive tackles and nine special-teams stops. Stewart was also in uniform for the Western Semi-Final.

EWART SILAS



College: Incarnate Word HT: 6.01 WT: 224 Born: Sept. 28, 1995 Birthplace: New Castle, DE Stampeders: 3rd season CFL: 3rd season

CAREER STATISTICS (REGULAR SEASON)

DEFE	EFENSIVE TACKLES					INTE	RCEPTIC	DNS			FUMB	LE REC	OVERIES			
YEAR	TEAM	GP	TKL	STT	SK	TFL	INT	YDS	LG	TD	KD	FF	FR	YDS I	.G	TD
2021	Cgy.	12	7	9	0	0	0	0	0	0	0	0	0	0 ()	0
2022	Cgy.	18	35	20	1	0	0	0	0	0	2	1	1	0 ()	0
CAREE	R	30	42	29	1	0	0	0	0	0	2	1	1	0 ()	0

CAREER STATISTICS (PLAYOFFS)

DEFE	NSIVE		TACK	LES			INTER	RCEPTIC	INS			FUMB	LE REC	OVERIES		
YEAR	TEAM	GP	TKL	STT	SK	TFL	INT	YDS	LG	TD	KD	FF	FR	YDS	LG	TD
2021	Cgy.	1	0	0	0	0	0	0	0	0	0	0	0	0	0	0
2022	Cgy.	1	0	0	0	0	0	0	0	0	0	0	0	0	0	0
CAREE	R	2	0	0	0	0	0	0	0	0	0	0	0	0	0	0

NOTABLE

- First game: Aug. 12, 2021, vs BC
 - · First defensive tackle:
 - Aug. 29, 2021, at Winnipeg
 - · First sack:
 - Sept. 24, 2022, at BC

COLLEGE

Stewart spent two seasons (2017-18) at Incarnate Word and appeared in 21 games for the Cardinals. He tallied 130 tackles including 7.5 tackles for loss, eight pass breakups, three fumble and one fumble recovery, interceptions, two forced fumbles and 0.5 sacks. He was named secondteam all-Southland conference and helped lead Incarnate Word to its first conference title as a senior in 2018. He began his collegiate career at Riverside City College in California.

PERSONAL

At Howard High School of Technology in Wilmington, Del., Stewart was an all-state linebacker and all-conference at both linebacker and tight end. Kinesiology while at Riverside.





Regular season: 64 Playoffs: 4 Grey Cup: 2 Grey Cup wins: 2

ACQUIRED

Signed as a free agent on Apr. 21, 2023.

PRO PATH

Taylor signed with the Ottawa Redblacks on Mar. 4, 2016. He joined Edmonton on Feb. 14, 2018, and remained with the club until he was released on Aug. 8, 2019. Taylor signed with the Winnipeg Blue Bombers on Aug. 19, 2019. His professional career started at the semi-pro level in 2011 when he signed with the Ford Lauderdale Barracudas of the Stars Football League. Taylor signed with the National Football League's Minnesota Vikings on Mar. 16, 2012, and he was waived on July 30, 2012. In 2015, he played for the Arena Football League's Orlando Predators.

2022

(Winnipeg) Taylor played 13 games for the Blue Bombers and recorded 44 defensive tackles and two specialteams stops. He set a single-season career high with three interceptions and also had one knockdown and one punt return for four yards. Taylor had eight tackles and an interception in a Week 4 contest against Toronto and had five-tackle performances against Montreal in Week 10 and against Saskatchewan in Week 13. He suffered a season-ending Achilles injury in Week 14.

2021

(Winnipeg) Taylor played and started 12 games. He made 31 tackles including one tackle for loss and also had four knockdowns. Taylor had a season-high six tackles in Week 2 against Toronto. He dressed for both of Winnipeg's post-season contests en route to a Blue Bombers championship, recording two tackles against Saskatchewan in the Western

TAYLOR NICK



College: Florida International HT: 5.09 WT: 187 Born: Mar. 27, 1988 Birthplace: Miami, FL Stampeders: 7th season CFL: 1st season

CAREER STATISTICS (REGULAR SEASON)

DEFE	NSIVE		TACK	LES			INTE	RCEPTIO	DNS			FUME	ILE REC	OVERIE	S	
YEAR	TEAM	GP	TKL	STT	SK	TFL	INT	YDS	LG	TD	KD	FF	FR	YD	S LG	TD
2016	Ott.	9	28	0	0	1	1	57	57	1	3	1	0	0	0	0
2017	Ott.	8	34	1	0	0	0	0	0	0	5	0	0	0	0	0
2018	Edm.	15	46	2	1	2	0	0	0	0	5	0	0	0	0	0
2019	Edm.	3	0	0	0	0	0	0	0	0	0	1	0	0	0	0
2019	Wpg.	4	5	0	0	0	1	37	37	1	1	0	0	0	0	0
2021	Wpg.	12	31	0	0	1	0	0	0	0	4	0	0	0	0	0
2022	Wpg.	13	44	2	0	0	3	9	8	0	1	0	0	0	0	0
CAREE	R	64	188	5	1	4	5	103	57	2	19	2	0	0	0	0

CAREER STATISTICS (PLAYOFFS)

DEFE	NSIVE		TACK	LES			INTE	RCEPTI	ONS			FUME	BLE REC	OVERI	ES	
YEAR	TEAM	GP	TKL	STT	SK	TFL	INT	YDS	LG	TD	KD	FF	FR	YD	S LG	TD
2017	Ott.	1	6	0	0	0	0	0	0	0	0	0	0	0	0	0
2019	Wpg.	2	6	0	0	0	1	10	10	0	0	0	0	0	0	0
2021	Wpg.	1	2	0	0	0	0	0	0	0	0	0	0	0	0	0
CAREE	ER	4	14	0	0	0	1	10	10	0	0	0	0	0	0	0

CAREER STATISTICS (PLAYOFFS)

DEFE	NSIVE		TACK	LES			INTE	RCEPTIO	ONS			FUME	LE REC	OVERIES	;	
YEAR	TEAM	GP	TKL	STT	SK	TFL	INT	YDS	LG	TD	KD	FF	FR	YDS	LG	TD
2019	Wpg.	1	1	0	0	0	0	0	0	0	0	0	0	0	0	0
2021	Wpg.	1	4	0	0	0	0	0	0	0	0	0	0	0	0	0
CAREE	R	2	5	0	0	0	0	0	0	0	0	0	0	0	0	0

Final and four stops against Hamilton in the Grey Cup.

2020

(Winnipeg) Taylor was under contract with the Blue Bombers but the season was cancelled because of the global pandemic.

2019

(Edmonton/Winnipeg) Taylor started the season in Edmonton, dressing for three games as a backup and recording a forced fumble. After being released, he signed with the Blue Bombers and started each of his four regular-season games with Winnipeg. Taylor accumulated five tackles with his new team and also had one knockdown and a 37-yard interception-return touchdown. He played in all three of the Blue Bombers' post-season games and recorded seven tackles and one interception to help Winnipeg claim the title.

2018

(Edmonton) In his first season with Edmonton, Taylor played and started 15 games and established a career high with 46 defensive tackles. Two of the tackles were for a loss and he also contributed two special-teams stops, his first career sack and five knockdowns. Taylor had 10 tackles against Calgary in the Labour Day Classic.

2017

(Ottawa) Taylor played eight games for the Redblacks and made 34 defensive tackles and one special-teams stop. He also had five knockdowns. Taylor's season high in tackles was eight and took place in a Week 3 contest against the Toronto Argonauts. He was in uniform for the Eastern Semi-Final and made six tackles.

interception returned for touchdown. The pick-six came in Week 20 against Winnipeg and covered 57 yards.

2016

NOTABLE

· First game: July 13, 2016, at Toronto

(Ottawa) Taylor played nine games and made eight starts in his rookie season. He made his CFL debut in Week 4 against Toronto and made his first start in Week 7 against Edmonton. Taylor recorded 28 tackles including one tackle for loss and also had three knockdowns, a forced fumble and an

- · First tackle: Aug. 6, 2016, vs Edmonton
- · First interception: Nov. 4, 2016, vs Winnipeg
- · First touchdown: Nov. 4, 2016, vs Winnipeg
- · First sack: June 22, 2018, vs Hamilton

COLLEGE

Taylor did not play college football. Instead, he was a point guard at Florida International University where he played 74 games and made 28 starts for the Panthers. In 2008-09, Taylor started 20 of 31 games and averaged three points and three assists per contest.

PERSONAL

Taylor played both football and basketball at Miami Norland Senior High School. He helped the basketball Vikings win a Florida state championship in 2006. Taylor has a degree in sports management.



GAMES PLAYED THROUGH 2022

Regular season: 4 Playoffs: 1 Grey Cup: 0 Grey Cup wins: 0

ACQUIRED

Signed as a free agent on Apr. 8, 2022.

PRO PATH

Thornton was selected in the third round (86th) overall by the Indianapolis Colts in the 2013 National Football League draft. He played 37 games and made 32 starts over three seasons (2013-15) with the Colts. Thornton signed with the Atlanta Falcons on Mar. 21, 2017, but announced his retirement on May 9, 2017. He returned to the field in 9.2019 when he signed with the Arizona Hotshots of the Alliance of American Football. Thornton attended NFL training camp with Washington in 2019 and was waived on Aug. 31, 2019.

2022

(Calgary) In his first season with the Stampeders, Thornton dressed for four regular-season games and made two starts at left tackle and two starts at right tackle. He was the starter at left tackle for the Western Semi-Final.

THORNTON HUGH

61 OFFENSIVE LINEMAN AMERICAN

College: Illinois HT: 6.03 WT: 309 Born: June 28, 1991 Birthplace: Boise, ID Stampeders: 2nd season CFL: 2nd season

NOTABLE

• First game: Aug. 13, 2022, vs BC

COLLEGE

Thornton played 42 games and made 35 starts over four seasons (2009-12) at Illinois, seeing action at both guard and tackle. He was voted secondteam all-Big Ten by the coaches following his senior season.

PERSONAL

Thornton started his high-school career at Mountain View High School in Meridian, Idaho. He played his senior season at Oberlin (Ohio) Senior High School and earned first-team allstate honours. Thornton also wrestled in high school and was a two-time state heavyweight champion in Idaho.

CAREER GAMES PLAYED

REGULA	R SEASO	Ν	
YEAR	TEAM	GP	
2022	Cgy.	4	
CAREER		4	

CAREER GAMES PLAYED

PLAYOF	FS		
YEAR	TEAM	GP	
2022	Cgy.	1	
CAREER		1	





Regular season: 33 Playoffs: 1 Grey Cup: 1 Grey Cup wins: 0

ACQUIRED

Signed as a free agent on Jan. 25, 2023.

PRO PATH

Vaughters originally signed with the Stampeders on July 25, 2016, and was on the club's practice roster until Aug. 10, 2016. He re-signed with the Stamps on May 22, 2017, and remained with the club until he was released on Jan. 2, 2019, to pursue an opportunity in the National Football League. Before his time in Calgary, Vaughters signed with the NFL's Green Bay Packers as an undrafted free agent on May 8, 2015, and spent time on the club's practice squad. He signed with the New England Patriots on Jan. 21, 2016, and was released on May 2, 2016. After his stint on Calgary's practice roster, Vaughters attended training camp with the San Diego Chargers in 2016. Following a two-year stop in the CFL, Vaughters signed with the Chicago Bears on Jan. 8, 2019. He played 17 games with the Bears over the 2019 and 2020 seasons. Vaughters signed with the Atlanta Falcons on Sept. 3, 2021, and played 10 games during the 2021 campaign. In 2022, he attended training camp with the Pittsburgh Steelers. In 27 career NFL games, Vaughters has 33 tackles including two tackles for loss, 2.5 sacks and one forced fumble.

2018

(Calgary) Vaughters appeared in 16 regular-season games and recorded 24 tackles, two special-teams stops and five sacks. He had back-to-back twosack performances against Edmonton in Week 13 and against Hamilton in Week 14.

VAUGHTERS JAMES

9 DEFENSIVE LINEMAN AMERICAN

College: Stanford HT: 6.02 WT: 260 Born: June 27, 1993 Birthplace: Chicago, IL Stampeders: 4th season CFL: 4th season

CAREER STATISTICS (REGULAR SEASON)

DEFE	NSIVE		TACK	LES			INTER	RCEPTIC	INS			FUMB	LE REC	OVERIES		
YEAR	TEAM	GP	TKL	STT	SK	TFL	INT	YDS	LG	TD	KD	FF	FR	YDS	LG	TD
2017	Cgy.	17	26	6	6	3	0	0	0	0	2	0	0	0	0	0
2018	Cgy.	16	24	2	5	0	0	0	0	0	0	0	0	0	0	0
CAREE	R	33	50	8	11	3	0	0	0	0	3	0	0	0	0	0

CAREER STATISTICS (PLAYOFFS)

DEFE	NSIVE		TACK	LES			INTE	RCEPTI	ONS			FUME	ILE REC	OVERIE	s	
YEAR	TEAM	GP	TKL	STT	SK	TFL	INT	YDS	LG	TD	KD	FF	FR	YDS	S LG	TD
2017	Cgy.	1	0	1	0	0	0	0	0	0	0	0	0	0	0	0
CAREE	R	1	0	1	0	0	0	0	0	0	0	0	0	0	0	0

CAREER STATISTICS (GREY CUP)

							.017									
DEFE	NSIVE		TACK	LES			INTE	RCEPTI	DNS			FUME	BLE REC	OVERIE	s	
YEAR	TEAM	GP	TKL	STT	SK	TFL	INT	YDS	LG	TD	KD	FF	FR	YDS	6 LG	TD
2017	Cgy.	1	0	1	0	0	0	0	0	0	0	0	0	0	0	0
CAREE	R	1	0	1	0	0	0	0	0	0	0	0	0	0	0	0

2017

(Calgary) Vaughters played 17 games (eight starts) and recorded 26 defensive tackles including three tackles for loss, six quarterback sacks, 15 QB pressures, six special-teams tackles, two knockdowns and a blocked convert. He began the season on the practice roster. Vaughters dressed for both post-season games, recording one special-teams tackle and one quarterback pressure in the Western Final and one special-teams tackle and one kickoff return for 12 yards in the Grey Cup.

2016

(Calgary) Vaughters joined the practice roster on July 25 and remained there until he was released on Aug. 10.

NOTABLE

- First game: June 29, 2017, vs Ott
- First special-teams tackle: June 29, 2017, vs Ott
- First defensive tackle: July 7, 2017, at Wpg
- First sack: July 14, 2017, at Mtl

COLLEGE

Vaughters played linebacker for four seasons at Stanford (2011-14), appearing in 54 games and making 18 starts. He recorded 124 total tackles for the Cardinal, including 21.5 tackles for loss, as well as 12.5 sacks, three forced fumbles and two fumble recoveries. As a senior in 2014, Vaughters had 50 tackles and 6.5 sacks including twosack games against Utah and Maryland.

PERSONAL

Vaughters starred in football and track at Tucker (Georgia) High School and helped the Tigers win a regional football championship during his senior season. He also excelled in academics as he was on the honour roll and was a twotime Georgia Merit Scholar.





Regular season: 10 Playoffs: 1 Grev Cup: 0 Grey Cup wins: 0

ACOUIRED

Signed as a free agent on Apr. 11, 2022.

2022

(Calgary) Wall played 10 regularseason games as a rookie and made nine starts at the SAM position and one at safety. He made 39 defensive tackles including three tackles for . First tackle: loss, three special-teams stops, two sacks, three interceptions, two forced fumbles, one fumble recovery and one knockdown. Wall scored a pair of touchdowns - the first on a 45-yard fumble return in Week 2 at Hamilton after stripping the ball out of the hands of Tiger-Cats quarterback Dane Evans and the other on a 46-yard interception return in Ottawa in Week 9. The scores helped him earn CFL top-performer awards in both of those weeks. Wall Wall played 48 games over five years missed eight games with a foot injury (2017-21) at Missouri State. During his before returning to action for the career with the Bears, he recorded regular-season finale. He dressed for the Western Semi-Final at BC and had two defensive tackles, one specialteams stop and one knockdown.

WALL TITUS



College: Missouri State HT: 6.00 WT: 200 Born: May 8, 1999 Birthplace: Lima, OH Stampeders: 2nd Season CFL: 2nd Season

CAREER STATISTICS (REGULAR SEASON)

DEFE	NSIVE		TACK	LES			INTE	RCEPTI	ONS			FUME	BLE REC	OVERIE	s	
YEAR	TEAM	GP	TKL	STT	SK	TFL	INT	YDS	5 LG	TD	KD	FF	FR	YDS	6 LG	TD
2022	Cgy.	10	39	3	2	3	3	58	46	1	1	2	1	45	45	1
CAREE	R	10	39	3	2	3	3	58	46	1	1	2	1	45	45	1

CAREER STATISTICS (PLAYOFES)

DEFE	NSIVE		TACK	LES			INTE	RCEPTIC	DNS			FUME	ILE REC	OVERIE	s	
YEAR	TEAM	GP	TKL	KL STT SK TFL				YDS	LG	TD	KD	FF	FR	YDS	LG	TD
2022	Cgy.	1	2	1	0	0	0	0	0	0	1	0	0	0	0	0
CAREE	R	1	2	1	0	0	0	0	0	0	1	0	0	0	0	0

NOTABLE

- · First game:
 - June 9, 2022, vs Montreal
- June 9, 2022, vs Montreal · First touchdown:
- June 18, 2022, at Hamilton (fumble return)
- · First sack:
- July 15, 2022, at Winnipeg
- · Honoured: Named a CFL top performer for Weeks 2 and 9 of 2022 season

COLLEGE

231 total tackles including four tackles for loss and added one sack, one interception, one fumble recovery and nine passes defended. Wall served as a co-captain during his senior season.

PERSONAL

Wall had 110 tackles including nine tackles for loss, three sacks and four forced fumbles during his senior season at Plano (Texas) West Senior High School. He was named first-team all-district and second-team all-county. Wall majored in graduate studies at Missouri State.





Playoffs: 7 Grey Cup: 3 Grey Cup wins: 1

ACQUIRED

Selected in the fourth round (34th overall) of the 2014 CFL draft and signed on Feb. 18, 2015.

PRO PATH

Wiggan originally signed with the Stampeders on May 27, 2014, and returned to university after training camp.

2022

(Calgary) Wiggan started all 18 regularseason games at defensive tackle and accumulated 22 tackles. He shared the team lead with four tackles for loss and also had one sack and the first fumble recovery of his career. In Week 10 against BC, Wiggan played his 100th career regular-season game in the CFL and with the Stampeders. He was voted by his teammates as the winner of the Presidents' Ring for combining excellence on the field with leadership, inspiration and motivational skills. Wiggan was a starter for the Western Semi-Final and made three tackles.

2021

(Calgary) Wiggan played all 14 regularseason games and made 13 starts at defensive tackle. He was Calgary's nominee for Most Outstanding Canadian after recording 32 tackles including three tackles for loss, two sacks and one forced fumble. Wiggan recorded his 100th career defensive tackle in a Week 3 contest against Montreal. He also played in the Western Semi-Final and made two defensive tackles.

2020

(Calgary) Wiggan was under contract with the Stampeders but the season was cancelled because of the global pandemic.

WIGGAN DEREK

97 DEFENSIVE LINEMAN NATIONAL

College: Queen's HT: 6.01 WT: 303 Born: July 27, 1992 Birthplace: Toronto, ON Stampeders: 8th season CFL: 8th season

CAREER STATISTICS (REGULAR SEASON)

DEFE	NSIVE		TACK	LES			INTE	RCEPTIO	DNS			FUME	BLE REC	OVERIE	ES	
YEAR	TEAM	GP	TKL	STT	SK	TFL	INT	YDS	LG	TD	KD	FF	FR	YD	S LG	TD
2015	Cgy.	16	13	3	3	1	0	0	0	0	0	1	0	0	0	0
2016	Cgy.	13	12	0	2	1	0	0	0	0	1	0	0	0	0	0
2017	Cgy.	17	20	1	2	2	0	0	0	0	0	0	0	0	0	0
2018	Cgy.	14	10	0	1	0	1	5	5	0	0	1	0	0	0	0
2019	Cgy.	18	35	2	4	1	0	0	0	0	1	0	0	0	0	0
2021	Cgy.	14	32	0	2	3	0	0	0	0	0	1	0	0	0	0
2022	Cgy.	18	22	0	1	4	0	0	0	0	0	0	1	0	0	0
CAREE	R	110	144	6	15	12	1	5	5	0	2	3	1	0	0	0

CAREER STATISTICS (PLAYOFFS)

DEFENSIVE TACKLES							INTE	RCEPTI	ONS			FUMBLE RECOVERIES					
YEAR	TEAM	GP	TKL	STT	SK	TFL	INT	YDS	LG	TD	KD	FF	FR	YD	S LG	TD	
2015	Cgy.	2	0	0	0	0	0	0	0	0	1	0	0	0	0	0	
2017	Cgy.	1	1	0	0	0	0	0	0	0	0	0	0	0	0	0	
2018	Cgy.	1	1	0	0	0	0	0	0	0	0	0	0	0	0	0	
2019	Cgy.	1	1	0	0	0	0	0	0	0	0	0	0	0	0	0	
2021	Cgy.	1	2	0	0	0	0	0	0	0	0	0	0	0	0	0	
2022	Cgy.	1	3	0	0	0	0	0	0	0	0	0	0	0	0	0	
CAREE	R	7	8	0	0	0	0	0	0	0	1	0	0	0	0	0	

CAREER STATISTICS (GREY CUP)

DEFENSIVE TACKLES						INTE	RCEPTI	ONS			FUMBLE RECOVERIES					
YEAR	TEAM	GP	TKL	STT	SK	TFL	INT	YDS	LG	TD	KD	FF	FR	YDS	6 LG	TD
2016	Cgy.	1	1	0	0	0	0	0	0	0	1	0	0	0	0	0
2017	Cgy.	1	1	0	0	0	0	0	0	0	0	0	0	0	0	0
2018	Cgy.	1	0	0	0	0	0	0	0	0	0	0	0	0	0	0
CAREE	R	3	2	0	0	0	0	0	0	0	1	0	0	0	0	0

2019

(Calgary) Wiggan started all 18 games at defensive tackle for the Stamps and set career highs with 35 tackles and four sacks. He recorded one tackle for loss and also had two special-teams stops and one knockdown. Wiggan had a two-sack game in Week 15 at Toronto and had a season-high four defensive tackles in Week 21 at BC. He started at defensive tackle in the Western Semi-Final against Winnipeg and recorded one tackle.

2018

(Calgary) Wiggan played 14 regularseason games, starting each contest at defensive tackle. He recorded 10 tackles, one sack, one forced fumble and one interception. Wiggan recorded his first career interception in Week 21 at BC. He started both post-season games and had one tackle in the Western Final.

2017

(Calgary) Wiggan played 17 games and made 11 starts. He had 20 tackles including two tackles for loss, one special-teams tackle, two sacks and five QB pressures. Wiggan played offensive line at the end of the game in Week 2 due to injuries. He was on the one-game injury list for Game 17. He started both post-season games and had one tackle in the Western Final and one tackle and one quarterback pressure in the Grey Cup.

2016

(Calgary) Wiggan played 13 games (two starts) and had 12 tackles including one tackle for loss and also had two sacks. He played in the Grey Cup, recording one tackle and a knockdown. He was on the one-game injury list for Game 4 and the reserve list for Games 6 – 10.

2015

(Calgary) Wiggan played 16 games (one start) and had 13 tackles including a tackle for a loss, three sacks, a forced fumble and three special-teams tackles. He also had one kickoff return for eight yards. He was placed on the practice roster for Games 2 and 3. Wiggan played in both playoff games and had one knockdown.

2014

(Calgary) Wiggan attended training camp with the Stampeders before returning to university.

NOTABLE

- First game: June 26, 2015, vs Hamilton
- First tackle: July 18, 2015, vs Winnipeg
 First sack:
- Aug. 22, 2015, at Saskatchewan
 First interception:
- Nov. 3, 2018, at BC • Milestone: Played 100th career
- Milestone: Played 100th career game Aug. 13, 2022, vs BC
 Honoured:
- Stamps' nominee in 2019 for the Jake Gaudaur award, which goes to the Canadian player who best demonstrates strength, perseverance, courage, comradeship and contribution to Canadian communities
- Honoured: Stamps' nominee for Most Outstanding Canadian in 2021
- Honoured: Presidents Ring winner in 2022

COLLEGE

Wiggan made 36 total tackles and led the Gaels with 5.5 sacks in 2014 during his final season at Queen's. He led Ontario University Athletics with four fumble recoveries and also had 12 tackles for loss and one forced fumble. Wiggan was named a second-team OUA all-star. In 2013, he recorded 28 total tackles along with three pass breakups, 5.5 sacks and two forced fumbles and was named a first-team conference all-star for a second consecutive season. He was chosen to play in the 2013 East-West Bowl. In 2012, Wiggan led the Gaels with six sacks and also recorded 30.5 tackles including 6.5 tackles for loss.

PERSONAL

Wiggan attended high school at St. Michael's College in Toronto and was part of the school's city championship team in 2008. He was a history major at Queen's.





Regular season: 9 Plavoffs: 0 Grev Cup: 0 Grey Cup wins: 0

ACOUIRED

Signed as a free agent on June 10, 2022.

PRO PATH

Williams originally signed with the Stampeders on Feb. 13, 2020. He was released on Feb. 8, 2021, and went on to play for the Sea Lions in The Spring League. He re-signed with Calgary on Feb. 4, 2022, and was released on June 4, 2022. Williams signed with the National Football League's New Orleans Saints as an undrafted free agent on May 2, 2019. He was waived on May 13, 2019.

2022

(Calgary) Williams played nine games and made two starts at the SAM position. He attended training camp with the Stampeders and rejoined the club following Week 1. Williams made his CFL debut in Week 2 and recorded three defensive tackles and one special-teams tackle in a win over Hamilton. He finished the season with **PERSONAL** 10 defensive tackles, six special-teams Williams was an all-state performer at stops and one sack. Williams' sack as Williams Field High School in Gilbert, well as a season-high five defensive Ariz. His brothers also played college tackles came in a Week 11 game in football - Dee at Idaho and Cameron Toronto. He finished the season on the six-game injury list.

2020

(Calgary) Williams was under contract with the Stampeders but the season was cancelled because of the global pandemic.

WILLIAMS DARIUS



College: Colorado State-Pueblo HT: 5.11 WT: 220 Born: June 30, 1996 Birthplace: Sacramento, CA Stampeders: 2nd season CFL: 2nd season

CAREER STATISTICS (REGULAR SEASON)

DEFE	NSIVE		TACK	LES			INTE	RCEPTI	ONS			FUME	BLE REC	OVERIE	s	
YEAR	TEAM	GP	TKL	STT	SK	TFL	INT	YDS	6 LG	TD	KD	FF	FR	YDS	LG	TD
2022	Cgy.	9	10	6	1	0	0	0	0	0	0	0	0	0	0	0
CAREE	R	9	10	6	1	0	0	0	0	0	0	0	0	0	0	0

NOTABLE

First game:

- June 18, 2022, at Hamilton
- · First defensive tackle: June 18, 2022, at Hamilton
- · First sack:

Aug. 20, 2022, at Toronto

COLLEGE

Williams played 50 games over four seasons (2015-18) at Colorado State-Pueblo. He was a first-team Rocky Mountain Athletic Conference allstar in each of his four seasons and finished his ThunderWolves career tied for second in school history with 17 interceptions. He returned six of those interceptions for touchdowns and had at least one pick-six in each of his four seasons at CSU-Pueblo. Williams recorded a total of 179 tackles including 17.5 tackles for loss and also had five sacks, three forced fumbles, two fumble recoveries including one returned for a touchdown and 42 pass breakups.

at Southern Virginia.





Regular season: 12 Playoffs: 1 Grey Cup: 0 Grey Cup wins: 0

ACQUIRED

Signed as a free agent on June 11, 2021.

PRO PATH

Williams signed with the National Football League's Jacksonville Jaguars as an undrafted free agent on Apr. 4, 2020, and was waived on Aug. 9, 2020.

2022

(Calgary) Williams played 11 regularseason games and made starts at three different positions in the secondary – seven at SAM, two at field halfback and two at boundary half. He recorded 29 tackles including one tackle for loss and had two knockdowns. Williams had a pair of four-tackle games – against Montreal in Week 1 and against Toronto in Week 11. He was placed on the six-game injury list in Week 2 and also spent one game on the practice roster. Williams started the Western Semi-Final at the SAM position and had one tackle.

2021

(Calgary) After starting the season on the practice roster, Williams made his CFL debut in Week 7 in Hamilton and started at cornerback. He played one game and recorded two tackles.

NOTABLE

- First game: Sept. 17, 2021, at Hamilton
- First tackle: Sept. 17, 2021, at Hamilton

WILLIAMS KOBE

D DEFENSIVE BACK AMERICAN

College: Arizona State HT: 5.10 WT: 180 Born: Nov. 16, 1998 Birthplace: Long Beach, CA Stampeders: 3rd season CFL: 3rd season

CAREER STATISTICS (REGULAR SEASON)

DEFE	NSIVE		TACK	LES	INTERCEPTIONS							FUME	FUMBLE RECOVERIES				
YEAR	TEAM	GP	TKL	STT	SK	TFL	INT	YDS	LG	TD	KD	FF	FR	YDS	LG	TD	
2021	Cgy.	1	2	0	0	0	0	0	0	0	0	0	0	0	0	0	
2022	Cgy.	11	29	0	0	1	0	0	0	0	2	0	0	0	0	0	
CAREE	R	12	31	0	0	1	0	0	0	0	2	0	0	0	0	0	

CAREER STATISTICS (PLAYOFFS)

DEFE	NSIVE		TACK	LES			INTE	RCEPTI	ONS			FUMBLE RECOVERIES				
YEAR	TEAM	GP	TKL	STT	SK	TFL	INT	YDS	LG	TD	KD	FF	FR	YDS	LG	TD
2022	Cgy.	1	1	0	0	0	0	0	0	0	0	0	0	0	0	0
CAREE	R	1	1	0	0	0	0	0	0	0	0	0	0	0	0	0

COLLEGE

Williams spent three seasons (2017-19) at Arizona State and started in 37 of his 38 games with the Sun Devils. He recorded 143 tackles including 6.5 tackles for loss, 25 passes defended, two interceptions, one forced fumble and one fumble recovery. As a senior in 2019, he allowed only 18 receptions, the fewest in the Pac-12. As a first-time team captain, he was voted the team's defensive MVP and named a Pac-12 honourable mention. He returned an interception for a 49-yard touchdown during his Arizona State debut in 2017. Prior to joining the Sun Devils, Williams played 11 games as a freshman at Long Beach City College and was named first-team all-conference.

PERSONAL

Williams attended Long Beach Polytechnic High School.



GAMES PLAYED THROUGH 2022 Regular season: 34

Playoffs: 2 Grey Cup: 0 Grey Cup wins: 0

ACQUIRED

Selected in the third round (28th overall) of the 2019 CFL draft and signed on May 13, 2019.

2022

(Calgary) Williams started all 18 regular-season games at left guard and was part of a unit that allowed just 17 sacks – 12 fewer than the next-best team in that category – and helped the Stampeders lead the CFL with 135.3 rushing yards per game, 21.8 yards more than runner-up Winnipeg. The offensive line helped Ka'Deem Carey win the CFL rushing crown. Williams also started the Western Semi-Final at left guard.

2021

(Calgary) Williams played all 14 regularseason games for the Stampeders including 13 starts at left guard. He was part of a unit that allowed the second-fewest sacks in the league and blocked for tailback Ka'Deem Carey, who led all running backs with seven rushing touchdowns and was second in the league in both rushing yards and yards from scrimmage. Williams also started the Western Semi-Final at left guard.

2020

(Calgary) Williams was under contract with the Stampeders but the season was cancelled because of the global pandemic.

WILLIAMS ZACK

67 OFFENSIVE LINEMAN NATIONAL

College: Manitoba HT: 6.05 WT: 334 Born: Mar. 2, 1997 Birthplace: Winnipeg, MB Stampeders: 4th season CFL: 4th season

2019

(Calgary) Williams appeared in two games as a reserve offensive lineman during his rookie season with the Stampeders, making his CFL debut in Week 17 at Montreal.

NOTABLE

 First game: Oct. 5, 2019, at Montreal

COLLEGE

Williams was a Canada West allstar in 2018 as he helped Manitoba accumulate 1,345 rushing yards – just 21 yards shy of the conference lead – and an average of 467.3 yards of total offence per game. It was the Winnipeg product's fourth season at Manitoba after a stint with the Winnipeg Rifles juniors.

PERSONAL

Williams began playing football in Grade 10 at Murdoch MacKay Collegiate in Winnipeg. He was named to Team Manitoba's Football Canada Cup squad in 2013 and 2014 and was selected to Team Canada in 2014. He spent his Grade 12 season playing for CJFL's Winnipeg Rifles. He originally committed to the University of North Dakota before electing to enroll at Manitoba.

	CAREER GAMES PLAYED REGULAR SEASON									
YEAR	TEAM	GP								
2019	Cgy.	2								
2021	Cgy.	14								
2022	Cgy.	18								
CAREER		34								

CAREER GAMES PLAYED

PLAY0	FFS		
YEAR	TEAM	GP	
2021	Cgy.	1	
2022	Cgy.	1	
CAREER		2	





Playoffs: 0 Grey Cup: 0 Grey Cup wins: 0

ACQUIRED

Signed as a free agent on Aug. 17, 2022.

PRO PATH

Young originally signed with the Stampeders on May 7, 2020. He was released on May 12, 2021. Young resigned with Calgary on Feb. 1, 2022, and he was released on June 4, 2022.

2022

(Calgary) Young attended training camp with the Stampeders and was released on June 4. He re-signed with the club on Aug. 17 and, after spending two weeks on the practice roster, was activated for the Labour Day Classic. He had one specialteams tackle in his CFL debut. Young played a total of three games and recorded one defensive tackle and three special-teams stops.

2020

(Calgary) Young was under contract with the Stampeders but the season was cancelled because of the global pandemic.

NOTABLE

- First game: Sept. 5, 2022, vs Edmonton
- First special-teams tackle: Sept. 5, 2022, vs Edmonton
- First defensive tackle: Sept. 24, 2022, at BC

YOUNG PERRY



College: Cincinnati HT: 5.10 WT: 221 Born: Nov. 10, 1997 Birthplace: Homewood, AL Stampeders: 2nd season CFL: 2nd season

CAREER STATISTICS (REGULAR SEASON)

DEFE	NSIVE		TACK	LES			INTE	RCEPTI	ONS			FUMBLE RECOVERIES				
YEAR	TEAM	GP	TKL	STT	SK	TFL	INT	YDS	6 LG	TD	KD	FF	FR	YDS	S LG	TD
2022	Cgy.	3	1	3	0	0	0	0	0	0	0	0	0	0	0	0
CAREE	R	3	1	3	0	0	0	0	0	0	0	0	0	0	0	0

COLLEGE

Young played 46 games over four seasons (2016-19) at Cincinnati. He was one of the Bearcats' team captains as a senior and earned first-team all-American Athletic Conference honours in both 2018 and 2019. Young recorded 269 career tackles including recorded 269 career tackles including forced fumble, two fumble recoveries, 11 passes defended and two interceptions including one returned for a touchdown during a 2019 game against Houston.

PERSONAL

Young is an alumnus of Spain Park High School in Birmingham, Ala., and helped the Jaguars advance to the state championship game during his senior season. The final game of his collegiate career was played in his hometown as he helped the Bearcats beat Boston College in the 2020 Birmingham Bowl.



TOGETHER WE RIDE



BARNES CLARK



College: Guelph HT: 6.01 WT: 199 Born: Sept. 3, 2000 Birthplace: Brampton, ON

ACQUIRED

Selected by Calgary in the third round (24th overall) of the 2023 draft and signed on May 5, 2023.

COLLEGE

games over three seasons (2019, 2021-22) at Guelph and made 38 catches for 516 yards and six touchdowns. He also played special teams for the Gryphons and had 23 kickoff returns for 710 yards and four touchdowns. Barnes was a secondteam Ontario University Athletics allstar in 2021 after amassing 23 catches for 345 yards and five majors.

PERSONAL

Prior to enrolling at Guelph, Barnes played for the Football North program at Clarkson Secondary School in Mississauga, Ont. He originally committed to the University of Maine Barnes played 14 regular-season before instead choosing to attend Guelph.



BENENOCH CALEB



College: UCLA HT: 6.05 WT: 314 Born: Aug. 8, 1994 Birthplace: Lagos, NG

ACQUIRED

Signed as a free agent on Apr. 5, 2023.

PRO PATH

Benenoch was a fifth-round selection (148th overall) by the Tampa Bay Buccaneers in the 2016 National Football League draft. After four seasons with the Bucs, he was released on Sept. 11, 2019, and PERSONAL signed by the New England Patriots. Benenoch played football at Seven Benenoch also spent time with the Lakes High School in Katy, Tex. He was Carolina Panthers and Detroit Lions born in Nigeria and was eight years old in 2019, with the Patriots in 2020, the when he moved to the United States Buffalo Bills and New Orleans Saints in with his family. Benenoch got his start 2021 and the New York Jets in 2022. in football as a youth in Texas when his Over the course of his NFL career, he mother thought she was signing him has played 36 games and made 23 up for soccer. starts.

COLLEGE

Benenoch played 36 games over three seasons (2013-15) at UCLA. He started 35 consecutive games for the Bruins, seeing action both at tackle and guard. In 2015, he was part of an offensive line that allowed just 14 sacks, the secondlowest total in school history.



BOAHEN KWADWO



College: Alberta HT: 6.01 WT: 279 Born: Mar. 22, 2000 Birthplace: Calgary, AB

ACQUIRED

Selected by Calgary in the third round (22nd overall) of the 2023 draft and signed on May 5, 2023.

COLLEGE

Boahen played the 2022 season Alberta's under-18 team. at the University of Alberta and in seven games for the Golden Bears he made 21 tackles and recorded one sack. He transferred to Alberta after three seasons and 21 games at York. He was a member of the Ontario University Athletics all-rookie team in 2018 and accumulated a total of 55 tackles and five sacks during his tenure with the Lions.

PERSONAL

Boahen played high-school football for Bishop McNally/Father Lacombe Laserwolves. He is a product of the Rebels Calgary minor football association and was a member of Alberta's under-18 team.



BONNER LOGAN

College: Utah State HT: 6.00 WT: 234 Born: Sept. 24, 1997 Birthplace: Rowlett, TX

ACQUIRED

Signed as a free agent on May 8, 2023.

PRO PATH

Bonner attended rookie mini-camp with the National Football League's Indianapolis Colts in May of 2023.

COLLEGE

Bonner played 18 games over two seasons (2021-22) at Utah State and completed 325 of 539 passes for 4,381 yards and 42 touchdowns with 20 interceptions. He established a number of single-season school records for the Aggies in 2021 including 3,628 passing yards and 36 touchdowns. Bonner was named the most valuable offensive player of the 2021 Mountain West Conference championship game as he completed 29 of 42 passes for 318 yards as Utah State defeated San Diego State. He transferred to Utah State after playing 24 games over four seasons (2017-20) at Arkansas State. Bonner completed 271 of 469 passes for the Red Wolves with 30 touchdown passes and nine interceptions. He was third-team all-Sun Belt Conference in 2020 after throwing for 1,863 yards and 18 touchdowns.

PERSONAL

Bonner was district MVP as a senior for Rowlett (Tex.) High School after throwing for 3,671 yards and 32 touchdowns. In three seasons with the Eagles, he completed 654 passes for 82,63 yards and 73 TDs. Bonner has a degree in sport management from Arkansas State and a master's degree in the same discipline from Utah State.







College: Mississippi College HT: 5.11 WT: 204 Born: Mar. 28, 1998 Birthplace: Dallas, TX

ACQUIRED

Signed as a free agent on Mar. 20, 2023.

PRO PATH

Charles signed with the Jousters in the Spring League in 2021 and played in the Fan Controlled Football league in 2022.

COLLEGE

Charles played two seasons (2016-17) at Mississippi College. In 19 games for the Choctaws, he made 61 tackles including 8.5 tackles for loss and also had two sacks, two fumble recoveries, one forced fumble and three passes defended.

PERSONAL

Charles earned all-city and all-district honours while playing for Captain Shreve High School in Shreveport, La.



DALEY TAE



College: Virginia Tech HT: 5.11 WT: 194 Born: Oct. 8, 1998 Birthplace: Miami, FL

ACQUIRED

Signed as a free agent on May 26, 2023.

PRO PATH

Daley signed with the National Football League's Arizona Cardinals as an during his sophomore season. Daley undrafted free agent on May 17, 2022. He graduated from Vanderbilt with a saw action in three pre-season games for degree in sociology. the Cardinals and made 13 tackles. Daley was placed on the injured reserve list on Aug. 31, 2022, and he was waived on Nov. 29, 2022.

COLLEGE

Daley played his senior season (2021) at Virginia Tech, appearing in 13 games for the Hokies and making 10 starts at safety. He recorded 73 tackles including four tackles for loss and also had one pass breakup and one forced fumble. Daley transferred to Virginia Tech after three seasons (2017-19) at Vanderbilt. In 35 games for the Commodores, he accumulated 108 tackles including 5.5 tackles for loss, 1.5 sacks, three interceptions, one forced fumble and three passes defended.

PERSONAL

Daley played football and soccer at Northside High School in Warner Robins, Ga. He was part of a state championship team in football



GRIFFIN II MICHAEL



College: South Dakota State HT: 5.11 WT: 217 Born: June 23, 1998 Birthplace: Minneapolis, MN

ACQUIRED

Signed as a free agent on Mar. 8, 2023.

PRO PATH

Titans as an undrafted free agent on May 13, 2022. He was waived on Aug. 9, 2022.

COLLEGE

Griffin played his final three seasons (2019-21) at South Dakota State. In 39 career games including 37 starts for the Jackrabbits, he recorded 159 total tackles including 1.5 tackles for loss. Griffin also had seven interceptions that he returned for a total of 77 yards, eight pass breakups and two fumble recoveries. In 2019, he was named to the Missouri Valley Football Conference's all-newcomer team. Griffin started his collegiate career with 20 games over two seasons (2016-17) at Southwest Minnesota State. In his second season with the Mustangs, he started all 11 games and was second on the team with 85 tackles.

PERSONAL

Griffin earned all-conference and alldistrict honours at Park High School in Cottage Grove, Minn. He also played Griffin signed with the Tennessee basketball and participated in track and field for the Wolfpack.



JOHN RYSEN



College: Simon Fraser HT: 6.07 WT: 246 Born: Dec. 20, 1997 Birthplace: Surrey, BC

ACQUIRED

Selected by Calgary in the third round (21st overall) of the 2020 draft and signed on Feb. 20, 2023.

PRO PATH

John signed with the National Football League's New York Giants as an the NCAA Division II's Great Northwest undrafted free agent on Apr. 29, 2020. Athletic Conference in receptions (53), He spent time on the Giants' practice receiving yards (861) and touchdowns squad during the 2020 season and re- (10). signed with New York on Jan. 3, 2021. John had six catches for 72 yards for the **PERSONAL** Giants during the 2021 pre-season and In high school, John was a provincial he was placed on the injured list on Aug. football all-star at Vancouver College. 24, 2021. He was waived by the Giants He also played basketball for the on May 10, 2022, and claimed by the Fighting Irish. Chicago Bears the following day. The Bears released John on Aug. 16, 2022.

COLLEGE

John played 34 games over four seasons (2016-19) at Simon Fraser. He made 132 catches for 1,928 yards and 20 touchdowns and was named SFU's Most Valuable Player and offensive player of the year in 2019 after he led



LEWIS TOMMYLEE



College: Northern Illinois HT: 5.07 WT: 174 Born: Oct. 24, 1992 Birthplace: West Palm Beach, FL

ACOUIRED

Signed as a free agent on Jan. 23, 2023.

PRO PATH

Lewis was signed as an undrafted free agent by the National Football League's New Orleans Saints on May 2, 2016. He played 34 games over (1,673), fifth in receptions (172) and three seasons (2016-18) with the Saints sixth in all-purpose yards (4,068). before signing with the Detroit Lions on Lewis had 18 career touchdowns - 11 Mar. 19, 2019. He was released by the receiving, three rushing and four on Lions at the conclusion of 2019 training kickoff returns. He earned first-team camp. Lewis re-signed with the Saints all-Mid-American Conference honours on Jan. 27, 2020, and was waived in 2013 after making 86 catches for on Aug. 2, 2020. He signed with the 715 yards and three touchdowns and Carolina Panthers on Aug. 16, 2020, and waived with an injury settlement on Sept. 4, 2020. Lewis was added to the New Orleans practice squad on Oct. 8, 2020, and later activated for five games. The Saints waived Lewis on Aug. 21, 2021, and he joined the Miami Dolphins practice squad on Dec. 13, 2021. Lewis played two games for the Dolphins. In 41 career regular-season contests in the NFL, Lewis has 48 punt returns for 408 yards and 28 kickoff returns for 640 yards as well as 22 catches for 264 yards and two touchdowns and nine carries for 49 yards. He has also appeared in four playoff games.

COLLEGE

Lewis played 48 games over five years (2011-15) at Northern Illinois. He was redshirted in 2014 after missing 12 games due to injury. Lewis finished his career with the Huskies ranking second in school history in kickoff-return yards returning 11 kickoffs for 312 yards and one major.

PERSONAL

Lewis played his senior season at William T. Dwyer High School in Palm Beach Gardens, Fla., and had 31 catches for 595 yards and seven touchdowns for the Panthers. He previously attended Palm Beach Lakes High School. As a member of the New Orleans Saints, Lewis was involved in a controversial play during the 2018 National Football League championship game as Los Angeles Rams defensive back Nickell Robev-Coleman was not penalized for a hit and early contact on intended receiver Lewis. The following season, the league introduced a rule that allowed coaches to challenge for pass interference.



MOORE ISAAC



College: Temple HT: 6.07 WT: 314 Born: Feb. 25, 1998 Birthplace: Orebro, SE

ACQUIRED

Selected in the first round (sixth overall) of the 2023 global draft and signed on May 20, 2023.

PRO PATH

Moore was a third-round selection (21st overall) by the Philadelphia Stars in the 2023 United States Football League draft. He attended minicamps with the National Football League's Green Bay Packers and Seattle Seahawks in May of 2023.

COLLEGE

Moore played 57 games over five seasons (2018-22) at Temple. He was a five-year starter at left tackle for the Owls and set a school record with 57 consecutive games played. In 2022, Moore was part of an offensive line that offered the best pass protection in the American Athletic Conference with just 10 sacks allowed in 12 games.

PERSONAL

Moore played for the Orebro Black Knights in his native Sweden before enrolling at Temple and was twice the top offensive tackle in the under-19 Vastra conference. He has a degree in English.



REYNOLDS CHRIS



College: UNC Charlotte HT: 5.11 WT: 196 Born: Nov. 13, 1998 Birthplace: Flemington, NJ

ACQUIRED

Signed as a free agent on May 3, 2023.

COLLEGE

Reynolds played 46 games over five seasons (2018-22) at UNC Charlotte. He holds numerous 49ers records including career passing yards (10,266) Reynolds also played baseball for the and passing touchdowns (84), most War Eagles. passing yards (2,684) and touchdowns (26) in a season, most passing yards (448) and touchdowns (five) in a game as well as best career completion percentage (62.3) and most career 300-yard passing games (eight). He completed 794 of 1,274 passes and also had 375 carries for 887 yards and 12 touchdowns. Reynolds was a team captain his final three seasons and was a four-time honourable mention for all-Conference USA honours. The business major was on the conference commissioner's honour roll in 2020.

PERSONAL

Reynolds was the conference player of the year and led his school to the conference championship in his senior season at Davie County High School in Mocksville, N.C. He set the school record for career passing touchdowns.







College: Maine HT: 5.11 WT: 194 Born: Sept. 14, 1996 Birthplace: Montreal, QC

ACQUIRED

Selected in the seventh round (61st overall) of the 2022 CFL draft and signed played at Vanier College. on May 9, 2022.

PERSONAL

Prior to enrolling at Maine, St-Lot

COLLEGE

St-Lot played 20 games for Maine over the course of the 2018 and 2019 seasons, recording 31 tackles and adding one interception and two fumble recoveries for the Black Bears. He sat out the 2021 season due to injury.



THOMAS KELON



Junior: Okanagan Sun HT: 6.05 WT: 244 Born: Dec. 16, 2000 Birthplace: Scarborough, ON

ACQUIRED

Signed as a free agent on Jan. 9, 2023.

JUNIOR

outstanding defensive lineman from the Canadian Junior Football League's B.C. Conference in 2022 after collecting 11.5 sacks in 10 regular-season games for the Okanagan Sun. He also had 19.5 tackles, two forced fumbles, one fumble recovery and one blocked kick. Thomas had seven tackles and two sacks in the Sun's two conference playoff wins and 2.5 tackles and 1.5 sacks in Okanagan's 21-19 victory over the Regina Thunder in the Canadian Bowl. In three seasons for the Sun, Thomas accumulated 42 tackles, 18 sacks, four forced fumbles, two fumble recoveries and one blocked kick.

PERSONAL

Thomas played basketball and volleyball at Jean Vanier Catholic High School in Richmond Hill, Ont., and is a Thomas was honoured as the product of the Scarborough Thunder varsity football program.



TUCKER COLE



College: Northern Illinois HT: 6.02 WT: 195 Born: June 7, 1999 Birthplace: DeKalb, IL

ACQUIRED

Selected by Calgary in the first round (fourth overall) of the 2023 draft and signed on May 16, 2023.

PRO PATH

Tucker attended rookie minicamp with the National Football League's Minnesota Vikings in May of 2023.

COLLEGE

(2017-22) at Northern Illinois and had Barbs. In his final two seasons, he 155 receptions for 2,030 yards and 10 was the conference's MVP and team's touchdowns. In 2022, he set career offensive player of the year. highs for the Huskies with 45 catches for 632 yards and four touchdowns. He also returned 43 punts for 156 yards during his Northern Illinois career.

PERSONAL

Tucker was born in DeKalb, Ill., and has Canadian status through his mother Cindy, a Brandon, Man., native who was a standout gymnast at Northern Illinois. His father Brett was a defensive back for the NIU football team. Tucker starred at DeKalb High School and set school records for catches (121), receiving yards (2,337) and receiving touchdowns (36). He also played Tucker played 53 games over six seasons safety and returned kicks for the



WELDON BRANDON



College: Sacramento State HT: 6.02 WT: 306 Born: Feb. 25, 1999 Birthplace: Los Angeles, CA

ACQUIRED

Signed as a free agent on May 3, 2023.

COLLEGE

Weldon played 48 games over 2022 after starting 13 games - 11 at season in college. right guard and two at left guard - and helping the Hornets set school records with 3,163 rushing yards and 36 rushing touchdowns. Weldon earned secondteam all-Big Sky honours in 2021 as he made 12 starts at right guard and was part of an offensive line that allowed just 18 sacks. During his sophomore season, he started 13 games at right tackle.

PERSONAL

Weldon played three seasons at El Segundo (Calif.) High School. In his final two seasons, he helped the Eagles win league championships. four seasons (2018-19, 2021-22) at Brown has a degree in kinesiology Sacramento State. He was voted and was on the Big Sky Conference's first-team all-Big Sky Conference in all-academic team following his senior



TOGETHER WE RIDE

FOOTBALL STATISTICS

2022 CFL STANDINGS

WEST DIVISION

	w	L	т	F	Α	PCT		w	L
Winnipeg	15	3	0	538	370	.833	Toronto	11	7
BC	12	6	0	525	405	.667	Montreal	9	9
Calgary	12	6	0	562	397	.667	Hamilton	8	10
Saskatchewan	6	12	0	387	476	.333	Ottawa	4	14
Edmonton	4	14	0	354	599	.222			

CALGARY STAMPEDERS 2022 RESULTS

CANE	DATE	A147A17		HOME		ATT	DECODD
GAME	DATE	AWAY		HOME		ATT	RECORD
REGULA	R SEASON						
1	Thursday, June 9	Montreal	27	Calgary	30	21,139	1-0
2	Saturday, June 18	Calgary	33	Hamilton	30 (OT)	22,711	2-0
3	Saturday, June 25	Edmonton	23	Calgary	30	22,739	3-0
4	Thursday, July 7	Calgary	49	Edmonton	6	21,023	4-0
5	Friday, July 15	Calgary	19	Winnipeg	26	29,746	4-1
6	Saturday, July 30	Winnipeg	35	Calgary	28	25,147	4-2
7	Friday, Aug. 5	Calgary	17	Ottawa	3	20,452	5-2
8	Saturday, Aug. 13	BC	41	Calgary	40	22,229	5-3
9	Saturday, Aug. 20	Calgary	22	Toronto	19	12,584	6-3
10	Thursday, Aug. 25	Calgary	29	Winnipeg	31	30,062	6-4
11	Monday, Sept. 5	Edmonton	18	Calgary	26	30,479	7-4
12	Saturday, Sept. 10	Calgary	56	Edmonton	28	26,946	8-4
13	Saturday, Sept. 17	BC	31	Calgary	29 (OT)	22,319	8-5
14	Saturday, Sept. 24	Calgary	25	BC	11	19,323	9-5
15	Saturday, Oct. 1	Toronto	2	Calgary	29	21,299	10-5
16	Friday, Oct. 14	Hamilton	35	Calgary	32	20,589	10-6
17	Saturday, Oct. 22	Calgary	32	Saskatchewan	21	27,192	11-6
18	Saturday, Oct. 29	Saskatchewan	10	Calgary	36	25,179	12-6
PLAYOF	FS						
WSF	Sunday, Nov. 6	Calgary	16	BC	30	30,114	

EAST DIVISION

т

0

0

0

0

F

443

476

421

380

TEAM STATS

	Calgary	Opponents		Calgary	Opponents
Total first downs	375	369	Punts	100	110
Rushing	157	113	Punt yds.	4,746	5,149
Passing	196	229	Punt avg.	47.5	46.8
Penalty	22	27	Punt returns	91	77
Yards passing	4,440	4,874	Punt return yds.	968	725
Yds/game	246.7	270.8	Punt return avg.	10.6	9.4
Completions/attempts	373/547	418/633	Kickoffs	79	66
Percentage complete	68.2	66.0	Kickoff yds.	5,157	4,078
Yards/attempt	8.1	7.7	Kickoff avg.	65.3	61.8
Yards/completion	11.9	11.7	Kickoff returns	64	76
Yards rushing	2,436	1,604	Kickoff return yds.	1,422	1,662
Yards/game	135.3	89.1	Kickoff return avg.	22.2	21.9
Total rushes	378	311	Total turnovers	25	46
Yards/rush	6.4	5.2	Passes intercepted	13	19
Gross offence	6,876	6,478	Fumbles lost	9	13
Team losses yds.	145	471	Downs	3	14
Net offence	6,731	6,007	Penalties	130	119
Avg. net offence	373.9	333.7	Yards penalized	1,225	998
Plays from scrimmage	955	1,017			

PCT

.611

.500

.444

.222

Α

425

466

473

475

SCORING (KICKING)

NO.	PLAYER	FG	CON	S	PTS
30	R. Paredes	54	47	2	211
24	C. Grace	0	0	3	3
Total		54	47	5	214
Oppo	onents	38	31	8	153

SCORING (TD)

		U)								
NO.	PLAYER	RSH	REC	KR	PR I	MFG	INT	FUM	2PT	PTS
35	K. Carey	10	0	0	0	0	0	0	0	60
15	T. Stevens	9	0	0	0	0	0	0	0	54
82	M. Henry	0	8	0	0	0	0	0	1	50
84	R. Begelton	0	6	0	0	0	0	0	0	36
20	P. Logan	3	0	1	0	1	0	0	0	30
81	L. Hakunavanh	nu O	3	0	0	0	0	0	0	18
85	J. Philpot	0	3	0	0	0	0	0	0	18
32	T. Wall	0	0	0	0	0	1	1	0	12
4	C. Judge	0	0	0	0	0	1	1	0	12
34	D. Mills	2	0	0	0	0	0	0	0	12
9	F. Orimolade	0	0	0	0	0	1	0	0	6
1	E. Bouka	0	0	0	0	0	1	0	0	6
45	T. Washington	0	0	0	0	0	1	0	0	6
23	W. Langlais	0	1	0	0	0	0	0	0	6
86	T. Odoms-Duk	es O	1	0	0	0	0	0	0	6
14	S. Bane	0	1	0	0	0	0	0	0	6
87	R. Sindani	0	1	0	0	0	0	0	0	6
Total		24	24	1	0	1	5	2	1	344
Орроі	nents	14	23	0	1	0	1	0	5	244

PASSING

NO.	PLAYER	CMP	ATT	PCT	YDS	AVG	LG	TDS	INT
12	J. Maier	207	277	74.7%	2,389	8.6	77	14	7
19	B. Mitchell	160	261	61.3%	2,010	7.7	89	9	6
15	T. Stevens	6	9	66.7%	41	4.6	14	1	0
	1	373	547	68.2%	4,440	8.1	89	24	13
Opp	onents	418	633	66.0%	4,874	7.7	67	23	19

RECEIVING

NO.	PLAYER	REC	YDS	AVG	LG	TD
82	M. Henry	62	1,023	16.5	89	8
84	R. Begelton	85	957	11.3	54	6
88	K. Jorden	43	433	10.1	42	4
81	L. Hakunavanh	iu 26	330	12.7	40	3
85	J. Philpot	23	317	13.8	54	3
14	S. Bane	21	288	13.7	80	1
87	R. Sindani	26	255	9.8	22	1
35	K. Carey	28	248	8.9	28	0
20	P. Logan	18	192	10.7	23	0
86	T. Odoms-Duk	es 11	112	10.2	15	1
34	D. Mills	13	105	8.1	20	0
89	C. Hunchak	6	69	11.5	33	0
23	W. Langlais	6	67	11.2	22	1
83	T. Middlemost		44	8.8	29	0
Total		373	4,440	11.9	89	24
Opponents		418	4,874	11.7	67	23

RUSHING

PLAYER	CAR	YDS	AVG	LG	TD
K. Carey	164	1,088	6.6	40	10
D. Mills	67	459	6.9	42	2
P. Logan	58	365	6.3	29	3
T. Stevens	56	297	5.3	85	9
J. Philpot	10	102	10.2	32	0
J. Maier	8	47	5.9	8	0
R. Begelton	4	42	10.5	19	0
B. Mitchell	7	26	3.7	11	0
M. Henry	2	8	4.0	9	0
C. Power	1	3	3.0	3	0
S. Bane	1	-1	-1.0	-1	0
	378	2,436	6.4	85	24
Opponents		1,604	5.2	70	14
	K. Carey D. Mills P. Logan T. Stevens J. Philpot J. Maier R. Begelton B. Mitchell M. Henry C. Power S. Bane	K. Carey 164 D. Mills 67 P. Logan 58 T. Stevens 56 J. Philpot 10 J. Maier 8 R. Begelton 4 B. Mitchell 7 M. Henry 2 C. Power 1 S. Bane 1	K. Carey 164 1,088 D. Milis 67 459 P. Logan 58 365 T. Stevens 56 297 J. Philpot 10 102 J. Maier 8 47 R. Begelton 4 42 B. Mitchell 7 26 M. Henry 2 8 C. Power 1 3 S. Bane 1 -1	K. Carey 164 1,088 6.6 D. Mills 67 459 6.9 P. Logan 58 365 6.3 T. Stevens 56 297 5.3 J. Philpot 10 102 10.2 J. Maier 8 47 5.9 R. Begelton 4 42 10.5 B. Mitchell 7 26 3.7 M. Henry 2 8 4.0 C. Power 1 3 3.0 S. Bane 1 -1 -1.0 378 2,436 6.4 6.4	K. Carey 164 1,088 6.6 40 D. Mills 67 459 6.9 42 P. Logan 58 365 6.3 29 T. Stevens 56 297 5.3 85 J. Philpot 10 102 10.2 32 J. Maier 8 47 5.9 8 R. Begelton 4 42 10.5 19 B. Mitchell 7 26 3.7 11 M. Henry 2 8 4.0 9 C. Power 1 3 3.0 3 S. Bane 1 -1 -1.0 -1 378 2,436 6.4 85

FIELD GOALS

NO.	PLAYER	ATT	MD	LG	PCT	S
30	R. Paredes	54	60	53	90.0%	1
Total		54	60	53	90.0%	1
Oppo	nents	38	43	57	88.4	2

PUNTING

NO.	PLAYER	NO	YDS	AVG	LG	S	NET
24	C. Grace	82	3,951	48.2	77	3	39.6
16	J. Smith	18	795	44.2	72	0	36.1
Total		100	4,746	47.5	77	3	39.0
Oppo	nents	110	5,149	46.8	89	5	36.4

KICKOFFS

NO.	PLAYER	NO	YDS	AVG	LG	S			
30	R. Paredes	79	5,157	65.3	97	1			
Total		79	5,157	65.3	97	1			
Opponents		66	4,078	61.8	95	1			

KICKOFF RETURNS

NO.	PLAYER	RET	YDS	AVG	LG	TD				
20	P. Logan	26	637	24.5	99	1				
85	J. Philpot	21	573	27.3	77	0				
14	S. Bane	7	156	22.3	31	0				
23	W. Langlais	4	43	10.8	24	0				
91	I. Adeyemi-Beg	lund 1	7	7.0	7	0				
9	F. Orimolade	2	3	1.5	3	0				
24	C. Grace	1	3	3.0	3	0				
87	R. Sindani	1	0	0.0	0	0				
88	K. Jorden	1	0	0.0	0	0				
Total		64	1,422	22.2	99	1				
Opponents		76	1,662	21.9	47	0				

PUNT RETURNS

NO.	PLAYER	RET	YDS	AVG	LG	TD
20	P. Logan	74	787	10.6	46	0
14	S. Bane	9	80	8.9	20	0
82	M. Henry	5	63	12.6	21	0
85	J. Philpot	1	24	24.0	24	0
8	N. Statz	1	9	9.0	9	0
2	J. Moxey	1	5	5.0	5	0
Total		91	968	10.6	46	0
Opponents		77	725	9.4	104	1

MISSED FG RETURNS

NO.	PLAYER	RET	YDS	AVG.	LG	TD
20	P. Logan	1	122	122.0	122	1
85	J. Philpot	2	35	17.5	29	0
Total		3	157	52.3	122	1
Oppo	onents	5	111	22.2	30	0

ALL-PURPOSE YARDS

NO.	PLAYER	YDS					
20	P. Logan	2,078					
35	K. Carey	1,336					
82	M. Henry	1,094					
85	J. Philpot	1,076					
84	R. Begelton	999					
34	D. Mills	564					
14	S. Bane	523					
88	K. Jorden	433					
81	L. Hakunavanh						
15	T. Stevens	297					
87	R. Sindani	255					
86	T. Odoms-Duke						
23	W. Langlais	110					
89	C. Hunchak	69					
12	J. Maier	47					
83	T. Middlemost	44					
19	B. Mitchell	26					
8	N. Statz	9					
91	 Adeyemi-Ber 						
2	J. Moxey	5					
9	F. Orimolade	3					
46	C. Power	3					
24	C. Grace	3					
Total		9,423					
Oppor	Opponents 8,976						

YARDS FROM SCRIMMAGE

NO.	PLAYER	YDS
35	K. Carey 1	,336
82	M. Henry	1,031
84	R. Begelton	999
34	D. Mills	564
20	P. Logan	557
88	K. Jorden	433
85	J. Philpot	419
81	L. Hakunavanhu	330
15	T. Stevens	297
14	S. Bane	287
87	R. Sindani	255
86	T. Odoms-Dukes	112
89	C. Hunchak	69
23	W. Langlais	67
12	J. Maier	47
83	T. Middlemost	44
19	B. Mitchell	26
46	C. Power	3
Total	6	6,876
Oppor	ients 6	6,478

SAC	:KS	
NO.	PLAYER	SK
40	S. Lemon	14
91	I. Adeyemi-Berglu	nd 8
41	M. Rose	7
9	F. Orimolade	5
4	C. Judge	5
95	S. Banks	4
98	T. McClain	2
32	T. Wall	2
47	F. Sopik	2
99	T. Rayam	2
36	D. Williams	1
93	R. McKnight	1
97	D. Wiggan	1
44	S. Stewart	1
Total		56
Oppor	17	

SPECIAL-TEAMS TACKLES

NO.	PLAYER	STT
44	S. Stewart	20
8	N. Statz	12
43	C. Moore	12
46	C. Power	11
83	T. Middlemost	9
1	E. Bouka	7
3	B. Dozier	7
47	F. Sopik	7
36	D. Williams	6
39	B. Cowan	6
28	B. Muhammad	5
52	A. Crawford	5
53	S. Smith	5 5
25	D. Amoako	4
37	E. Graham	4
32	T. Wall	3
49	P. Young	3
91	I. Adeyemi-Berglu S. Banks J. Moxey C. Judge J. Smith W. Langlais B. Devine-Scott D. Ruffin	und 3
95	S. Banks	3
2	J. Moxey	2
4	C. Judge	2
16	J. Smith	2
23	W. Langlais	2
33	B. Devine-Scott	2
17	D. Ruffin	1
24	C. Grace	1
41	M. Rose	1
48	T. Schnitzler	1
56	J. Thurman	1
69	J. Good-Jones	1
86	T. Odoms-Dukes	1
87	R. Sindani	1
Total		150

TACKLES FOR LOSS

NO.	PLAYER	TKL
56	J. Thurman	4
41	M. Rose	4
97	D. Wiggan	4
4	C. Judge	3
32	T. Wall	3
9	F. Orimolade	3
16	N. Jamerson	2
28	B. Muhammad	1
40	S. Lemon	1
0	K. Williams	1
3	B. Dozier	1
47	F. Sopik	1
11	R. Wilson	1
Totals		29

DEF	ENSIVE	
TAC	KLES	
NO.		TKL
4	C. Judge	78
56	J. Thurman	74
28	B. Muhammad	50
45	T. Washington	42
32	T. Wall	39
17	D. Ruffin	39
9	F. Orimolade	37
44	S. Stewart	35
0	K. Williams	29
40	S. Lemon	28
2	J. Moxey	26
41	M. Rose	25
97	D. Wiggan	22
3	B. Dozier	20
11	R. Wilson	19
1	E. Bouka	17
31	T. Roberson	17
91	I. Adeyemi-Berglund	
95	S. Banks	15
47	F. Sopik	14
16	N. Jamerson	12
98	T. McClain	11
36	D. Williams	10
99	T. Rayam	10
7	J. Elliott	8
, 93	R. McKnight	7
8	N. Statz	6
84	R. Begelton	4
14	S. Bane	3
81	L. Hakunavanhu	3
25	D. Amoako	2
38	P. Motley	2
69	J. Good-Jones	2
90	G. Obinna	2
33	B. Devine-Scott	2
53	S. Smith	1
27	J. Schakel	1
51	S. McEwen	1
58	R. Sceviour	1
88	K. Jorden	1
37	E. Graham	1
49	P. Young	1
-		
Totals		734
FII	IBLES	
	PLAYER FUM	іст
20	P. Logan 5	3
85	J. Philpot 2	2
82	M. Henry 1	1
35	K. Carey 1	1
88	K. Jorden 1	1
34	D. Mills 1	1
12	J. Maier 1	0
66	B. Bell 1	0
86	T. Odoms-Dukes 1	0
Total	14	9
Oppon	ients 29	13

FORCED FUMBLES

NO.	PLAYER	FF	
40	S. Lemon	5	
4	C. Judge	2	
56	J. Thurman	2	
32	T. Wall	2	
28	B. Muhammad	1	
44	S. Stewart	1	
9	F. Orimolade	1	
41	M. Rose	1	
47	F. Sopik	1	
31	T. Roberson	1	
95	S. Banks	1	
Total		18	

FUMBLE RETURNS

NO.	PLAYER	NO	YRD	LG	TD	
4	C. Judge	5	63	63	1	
40	S. Lemon	2	0	0	0	
32	T. Wall	1	45	45	1	
1	E. Bouka	1	7	7	0	
43	C. Moore	1	1	1	0	
91	I. Adeyemi-Berglund	1	0	0	0	
97	D. Wiggan	1	0	0	0	
44	S. Stewart	1	0	0	0	
Totals	6	13	116	63	2	
Oppo	nents	9	0	0	0	

INTERCEPTIONS

NO.	PLAYER	NO	YDS	LG	TD					
32	T. Wall	3	58	46	1					
56	J. Thurman	3	33	18	0					
4	C. Judge	2	88	71	1					
45	T. Washington	2	45	45	1					
28	B. Muhammad	2	20	20	0					
31	T. Roberson	1	66	66	0					
1	E. Bouka	1	62	62	1					
9	F. Orimolade	1	28	28	1					
3	B. Dozier	1	21	21	0					
8	N. Statz	1	16	16	0					
17	D. Ruffin	1	0	0	0					
41	M. Rose	1	0	0	0					
Totals	S	19	437	71	5					
Oppo	Dpponents 13 200 64				1					

BLOCKED KICKS NO. PLAYER

NO.	PLAYER	BK	FG	PUNT	CON
41	M. Rose	1	1	0	0
93	R. McKnight	1	0	1	0
43	C. Moore	1	0	1	0
Total	s	3	1	2	0

PASS KNOCKDOWNS

PLAYER	KD	
J. Moxey	13	
B. Muhammad	10	
D. Ruffin	6	
S. Lemon	4	
T. Roberson	3	
D. Williams	2	
R. Wilson	2	
E. Bouka	2	
B. Dozier	2	
K. Williams	2	
T. Washington	2	
J. Thurman	2	
S. Stewart	2	
N. Statz	1	
F. Sopik	1	
T. Wall	1	
s	55	
	J. Moxey B. Muhammad D. Ruffin S. Lemon T. Roberson D. Williams R. Wilson E. Bouka B. Dozier K. Williams T. Washington J. Thurman S. Stewart N. Statz F. Sopik T. Wall	J. Moxey 13 B. Muhammad 10 D. Ruffin 6 S. Lemon 4 T. Roberson 3 D. Williams 2 R. Wilson 2 E. Bouka 2 B. Dozier 2 K. Williams 2 T. Washington 2 J. Thurman 2 S. Stewart 2 N. Statz 1 F. Sopik 1

ALTER V Z 3 4 5 6 7 8 9 10 11 12 13 14 15 16 17 18 V/V 1 Percent Str20ub um< 1 0.0 0.0 100 1	3 4		5 6	7 8	9 10	11 12	13	14	15 1	6 17	18	WSF	TOTAL
N Add/sch Add/		A/G PLAYER											
N MANARY David 45 45 47								BC 1			SSK		GP GS
A. BANG. Shawen 45. 45. FM PR PR PR	45 4												18 1
A. BARS. Steller A.S.													10 0 9 7
N Bit Lipyee 45 45 45 45 45 45 45 45 45 45 45 45 45 45 45 45 45 45 15 45 16 16 <	45 4		45 1G				PR			5 45			13 1
N Bolive, File 16 16 16 45 45 45 16 66	0 0	A BEGELTON, Reggie	0 0	0 0	0 0						0	0	18 18
A Bernkert, Marcella 66													18 7 14 7
A CARPY, Ku ² Dem O O O O	6G 6	A BRANCH, Marcelis	6G 6G		6G 6G	6G 6G							0 0
A. COEX, Josha PR													0 0
N COMMAN Res 45 45 46 46 46 46 46 46 45 <th< td=""><td></td><td></td><td></td><td></td><td></td><td></td><td></td><td></td><td></td><td></td><td></td><td></td><td>14 14 2 2</td></th<>													14 14 2 2
N CAMPORD, Ason 45													17 0
G Double Scont, Ballay 45 45 PR PR <td>45 4</td> <td></td> <td>45 45</td> <td></td> <td></td> <td>45 1G</td> <td></td> <td></td> <td></td> <td></td> <td></td> <td></td> <td>17 0</td>	45 4		45 45			45 1G							17 0
A DOZER, France 66													14 14 3 0
G DE BANKS, Kaunu PR													7 5
A. CALLOPN, Ratham D <thd< th=""> <thd< th=""> D</thd<></thd<>	PR PI	G EBANKS, Keanu	PR PR	PR PR	PR PR	PR PR	PR	PR	PR P	R PR	PR	PR	0 0
G G GOMES, Byan PR	6G 6		6G 6G	6G 6G	6G 6G	6G 6G	6G	D			1G	D	4 4
A COD_JONES, Julian O	PR P		PR PR	PR PR	PR PR	PR PR	PR	PR			45	PR	0 0
G C CARACE, Cody 1G 1G 4G 4S													15 15
N HARUNAVANULULUME 45 45 45 45 45 45 45 45 45 45 45 45 45 45 16 16 16 10 0	1G 4	G GRACE, Cody	45 45	45 45	45 45	45 45	45	45					15 0
A HUMY, Malk O	45 4		45 45		45 45	PR 45		PR	PR P		PR	PR	9 0 15 0
A NODEC, Changa D <													15 0
A. JAMERSON, Natrell D D D D C G D		A HODGE, Changa							PR P	R			0 0
A. JOHNSON, Leon D	45 4		45 45										14 0
A ODDED. Kamar O O O O O O O O O O O D <t< td=""><td></td><td></td><td></td><td>PK PR</td><td>D</td><td>D 6G</td><td>6G</td><td>6G</td><td></td><td></td><td>D</td><td>D</td><td>4 4 0 0</td></t<>				PK PR	D	D 6G	6G	6G			D	D	4 4 0 0
N. LUGE, Cameron O D	0 0		0 0	0 0	0 0	0 66	6G	6G			0	0	12 12
A LECKY, Jali PR PR PR PR PR A LEMON, Shawn D<	DC	N JUDGE, Cameron	D D	D D	D D	D D	D		DE) D	D	D	17 17
A LEMON, Shawn D <t< td=""><td>0 0</td><td></td><td>0 0</td><td>0 0</td><td>0 0</td><td>0 0</td><td>0</td><td>0</td><td></td><td></td><td>0</td><td>0</td><td>18 18</td></t<>	0 0		0 0	0 0	0 0	0 0	0	0			0	0	18 18
A LOGAN, Perion PR 45			D D			D D	D	D			16	D	0 0
A MAREP, JAKE 45													16 0
N McEWER, Sean O <t< td=""><td>45 4</td><td></td><td>45 45</td><td>45 45</td><td>45 0</td><td>0 0</td><td>0</td><td>0</td><td>0 0</td><td>0</td><td>0</td><td>0</td><td>18 9</td></t<>	45 4		45 45	45 45	45 0	0 0	0	0	0 0	0	0	0	18 9
A MCKNUGHT, Romeo PR PR PR PR PR 45													10 1
N MIDDLEMOST, Tyson 16 45		MCEWEN, Sean				6G 6G							12 12 4 0
A MILLS, Dedrick 45 66 66 66 66 0		MIDDLEMOST, Tyson										45	16 0
N MOORE, Charlie 45	6G 6	A MILLS, Dedrick	6G 6G	0 0	0 PR	1G 1G	1G	1G	1G 1	G 45	0	45	6 4
A. MOTLEY, Pamell D	0 0					45 45						45	18 9
A MUXEY, Jonatham D 1G D	45 4		45 16	45 45	45 45	45 45	16	45					16 0 1 0
A. MUHAMMAD, Brand PR D			1G D	D D	D D	D D	D	D					16 16
A DBINNA, George PR		A MUHAMMAD, Brad							DE) D	1G	1G	16 16
A DODMS-DUKES, Tee PR D <			55 45		00 00	00 00	00						0 0
A OPIMOLADE, Foldarin D													2 0
N PHILPDT, Jalen 16 16 45 45 45 45 0 16 0			D D	D D				D	DE				17 17
N POWER, Charlie 16 45	45 4		45 45									45	18 0
N RAVXM, T.J. 45 45 45 45 45 45 45 45 45 45 45 45 45 66													14 11 15 0
A ROBERSON, Tre D D 16 D D D 66 <t< td=""><td></td><td></td><td></td><td></td><td></td><td></td><td></td><td></td><td></td><td></td><td></td><td></td><td>10 0</td></t<>													10 0
N ROYER, Demetri 66	1G E		D D	6G 6G	6G 6G	6G 6G	6G	6G	6G 6	G 6G	6G	6G	5 5
A RUFFIN. Dionté D													17 17
N SCEVIOUR, Pyan O						6G 6G							0 0 9 9
N SCHAKE_Losial 66	0 0		0 0			0 0			0 0				18 18
N SICHNITZLER, Tom 45 66	i 6G 6	N SCHAKEL, Josiah	6G 6G	1G 45	45 45	45 45	45	6G	6G 6	G 45	1G	1G	7 0
N SINDAN, Richie O O O O O O IG IG <t< td=""><td>6G 6</td><td>N SCHNITZLER, Tom</td><td>6G 6G</td><td>6G 6G</td><td>6G 6G</td><td>6G 45</td><td>45</td><td>45</td><td>6G 6</td><td>G 6G</td><td>6G</td><td>6G</td><td>4 0</td></t<>	6G 6	N SCHNITZLER, Tom	6G 6G	6G 6G	6G 6G	6G 45	45	45	6G 6	G 6G	6G	6G	4 0
G SMITH, Jimmy 45 45 45 45 9 8 45													0 0
A SMITH, Shaq PR						40 40	40	U	0 4	5 40	40	40	13 7 3 0
N StoPIK, Fraser 45	PR PI	A SMITH, Shaq										1G	5 0
A STEVENS, Tommy 45													12 0
A STEWART, Slas 45 45 45 45 45 45 45 16 0 0 PR PR PR PR 16 0 0 D			45 45				1G			i 16	1G	1G	11 1 18 0
A THURNTON, Hugh 16 0 0 PR PR PR 16 0<													18 0
A WALL Thus D	1G 10	A THORNTON, Hugh	1G 1G	1G 0	0 PR	PR PR	PR	PR	1G (0	1G	0	4 4
A WARE, AcaCadric PR	DD	A THURMAN, Jameer	D D	D 6G	6G 6G	D D	D	D	DE	D	D	D	15 15
A WASHINGTON, Trumaine PR P D	U [D	D			6G	6G	6G 1	i 16	D	45	10 10
N WiGGAN, Derek D <	рг		D PR				p	D	DIT	D D	D	p	0 0
A WILLIAMS, Kobe D G6 66 66 66 66 PR D	D D	N WIGGAN, Derek	D D	D D	D D	D D	D	D	DC	I D	D	D	18 18
A WILLIAMS, Zack 0													9 2
A WILSON, Raheem D D D D D D D D PR			6G 6G										11 11 18 18
A YOUNG, Perry PR				UU			U	U	J (, 0	0	U	18 18 6 6
N ZAMORA, Jonathan PR PR 45 45 45 45 45 45 PR PR PR PR PR 45 PR		A YOUNG, Perry											3 0
N JZYNOMIRSKI, Zach PR		N ZAMORA, Jonathan		45 45									7 0
		V JZYNOMIRSKI, Zach	PR										0 0
O: Started on offence D: Started on defence 44: Dressed I: Inactive (on 45-man) PR: Practice roster 6G: Six-game injury list 1G: One-game injury list DIS: Disabled GS: Games started GP: Games played			=										

6G: Six-game injury list S: Suspended

1G: One-game injury list

DIS: Disabled

GS: Games started

GP: Games played



TOGETHER WE RIDE

MILESTONES



GAMES PLAYED (1,258)

The Stampeders won their 300th home game against Montreal on Aug. 12, 2006.

WINS (CURRENTLY AT 693)

				Gan 11-71		200/	
1	Aug. 31, 1946	Regina	9-0	1	Aug. 31, 1946	Regina	9-0 W
50	Aug. 29, 1953	at Saskatchewan	29-17	50	Sept. 23, 1950	at Edmonton	8-33 L
100	Oct. 21, 1961	at Saskatchewan	22-17	100	Oct. 17, 1953	Saskatchewan	18-24 L
200	Aug. 2, 1972	Winnipeg	31-7	200	Aug. 15, 1960	Winnipeg	23-38 L
250	Nov. 4, 1979	Saskatchewan	41-8	250	Aug. 23, 1963	at Saskatchewan	17-16 W
300	Oct. 13, 1986	Toronto	37-14	300	Aug. 27, 1966	at Edmonton	5-26 L
400	Aug. 12, 1995	at San Antonio	38-32	400	Oct. 1, 1972	Saskatchewan	31-14 W
500	Oct. 30, 2005	at Winnipeg	46-24	500	Oct. 22, 1978	at Hamilton	35-1 W
600	Sept. 6, 2014	at Edmonton	41-34	600	July 21, 1985	BC	14-39 L
				700	Oct. 7, 1990	Saskatchewan	23-16 W
ΗΟΙ	ME WINS (402)			800	Aug. 5, 1996	Saskatchewan	38-11 W
1	Aug. 31, 1946	Regina	9-0	900	Oct. 20, 2001	Montreal	29-9 W
50	Aug. 31, 1959	Saskatchewan	28-10	1,000	Aug. 17, 2007	BC	45-45 T
100	Aug., 10, 1970	BC	16-9				
200	Aug. 8, 1991		34-30 (OT)	НОМ	E GAMES PLA	,	
250	Aug. 7, 1997	Toronto	45-35	1	Aug. 31, 1946	Regina	9-0 W
300	Aug. 12, 2006	Montreal	27-24	50	Oct. 19, 1953	Winnipeg	6-18 L
400	Sept. 5, 2022	Edmonton	26-18	100	Aug. 15, 1960	Winnipeg	23-38 L
DO				200	Sept. 24, 1972	Montreal	34-15 W
	AD WINS (291)			250	Oct. 15, 1978	Saskatchewan	32-13 W
1	Sept. 7, 1946	at Regina	6-0	300	July 21, 1985	BC	14-39 L
50	Oct. 13, 1962	at Winnipeg	19-15	400	Aug. 5, 1996	Saskatchewan	38-11 W
100	Oct. 29, 1978	at Winnipeg	28-24	500	Aug. 17, 2007	BC	45-45 T
200	July 7, 2005	at Winnipeg	21-15	600	Aug. 25, 2018	Winnipeg	39-26 W
250	Nov. 7, 2014	at BC	33-16	DOA			
100	SES (544)				D GAMES PLA		
			5 40	1	Sept. 7, 1946	at Regina	6-0 W
1	Sept. 16, 1946	Winnipeg	5-13	50	Oct. 5, 1953	at Saskatchewan	9-8 W
50	Aug. 21, 1954	at Winnipeg	5-17	100	Aug. 12, 1960	at Saskatchewan	15-15 T
100	Oct. 27, 1958	at Winnipeg	10-37	200	Oct. 7, 1972	at Hamilton	24-50 L
200	Oct. 14, 1973	Ottawa	8-32	250	Oct. 22, 1978	at Hamilton	35-1 W
250	Oct. 1, 1978	at Saskatchewan	19-20	300	July 10, 1985	at Montreal	18-22 L
300	Aug. 11, 1985	Montreal	6-29	400	July 29, 1996	at Winnipeg	36-38 L
400	Nov. 5, 2000	at Hamilton	22-24	500	Aug. 9, 2007	at Montreal	18-30 L
500	July 12, 2012	at Montreal	32-33	600	Sept. 8, 2018	at Edmonton	42-48 L
TIE	5 (21)						
1	Oct. 24, 1953	Saskatchewan	13-13				

ALL-TIME ROSTER 1945-2022

Includes all players who have played regular-season and/or playoff games for the Stampeders and the years in which they saw action.

Current players in red as of June 5, 2023.



Abdullah, Khalid LB • 2006

Abdullah, Rahim DL • 2005-06

Adams, Dave (Steaky) G • 1946-48

Adams, Raymonn RB • 2002

Adeleke, Tunde DB • 2017-18

Adeyemi-Berglund, Isaac DL • 2021-22

Agler, Bob HB • 1951

Aguirre, Johnny T • 1948-50

Ah You, Harland

Aiken, Wayne

Albert, Frankie

Alderton, John

Alexander, Andre

Alexander, Bill HB • 1946-47

Alexander, George HB • 1945-47

Alexander, Ray WR • 1985-86

Alexis, Alton WR • 1981-82

Alford, Paul G • 1951-52

Alford, Ted WR • 2004

Ali, Moustafa S • 1990

Allbright, Ron G • 1956-67

Allen, Barclay DHB • 1972

Allen, David RB • 2005-06

Allen, Gary RB • 1986-88

Allen, Kevin DB • 1995

Allen, Taurean DB • 2010

Allison, Wayne DB • 1977

Alridge, Waymon WR • 1983

Amadi, Ronnie DB • 2009

Ambles, Markeith R • 2018-19, 2021

Ambrosie, Randy OT • 1985-87

Amer, Dave TE • 1982 Amoako, Daniel DB • 2022

Amos, DaShaun DB • 2018-19, 2021

Anderson, Chuck C • 1948 Anderson, Dave

QB • 1952 Anderson, Dwight

DB • 2008-10 Anderson, Ezzrett (Sugarfoot) F • 1949-54

Anderson, Harry (Auby) T • 1945-49, 1954

Anderson, Kelvin BB • 1996-2002

Anderson, Larry

G • 1961-67 Anderson, Scotty WB • 2006

Anderson, Steve DT • 1996-99, 2002

Andrews, Rupe E, HB • 1954

Andruski, Frank DHB • 1966-73

Anonsen, Victor WR • 1978

Anthony, Charles DB • 1991

Anthony, Cornelius LB • 2005-07

Anthony, Karl DB • 1990-93 Antwi, Akwasi

LB • 2011-12 Arbuckle, Nick

QB • 2018-19 Archambault, Gilles

T • 1954-55 Archibald, Ben OL • 2008-10

Arlain, Andre SB • 1998-2000,

2003-04 Armour, JoJuan

Armstead, Jason R • 2012

Armstead, Willie WR • 1976, 1978-83

Armstrong, Derek OL • 2006-08

Armstrong, Sandy DT • 1987

Arnett, Alric R • 2013

Armstrong, Spencer R • 2013 Arnold, Travis

OL • 2004 Arthur, Jabari

R • 2008, 2010-15 Assmann, Charles

LB • 2003-04

Atamian, John OG • 1970-72 Atcheson, Jeff DHB • 1965-68

Audet, Earl T • 1950

Austin, Da'Shann DB • 2001-02 Austin, Larry

DB • 2003 Avery, Don T • 1950



Bachman, Ted DHB • 1973-74 Baggs, Stevie

DL • 2012 Bailey, Ace G • 1945 Bailey, Don

QB • 1956 Bailey, Fred WR • 1997 Baillie. Ray

T • 1954-55 Bain, Lu HB • 1964-66

Baker, Art FB • 1966 Baker, Jim

LB • 1976-78 Bakhtiar, Jim FB • 1958

Bakken, Ollie LB • 1976-79 Balkovec, Frank

LB • 1988-89 Ball, Marcus

Ballard, Walter DE • 1983-84.

1990-91 Balog, Brock S • 2001

Bandiera, Dean G • 1954-55 Bandy, Opie

T • 1959-61 Bane, Shawn B • 2021-22

Banks, Stefen DL • 2021-22

Bannister, Calvin DB • 2007-08 Barber, Willie

E • 1960-61 Bark, Basil C • 1970-77

Barker, Larry LB • 1982

Barnes, Joe DB • 2001-02

Barnes, Joe QB • 1985 Barnes, Pat QB • 2001 Barrett, Danny QB • 1983-85, 1989-91, 1996 Biggs, Raymond

LB • 1993-2000

G, T • 1950-52

DL • 2013-15

OB •

Bishop, Michael

Bissessar, Scott

Bjarnason, Barney

FW • 1949-52

Black, Tristan

Blackburn, Bill

Blackmon, Tray

WB • 2002-03

Blanchard, Joe

Blanchard, Leo

OT • 1988-91

WR • 1991-92

Blenkhorn, Paul

DI • 2000-01

Bleue, Chris

TE • 1988

Blyth, John

G • 1960

Boa, Bruce

Boerigter, Marc

WR • 2000-01.

Boese, Joey

Bohjland, Ed

OT • 1966

DB • 2003-06

Bolden. Demonte'

Boleski, Lanny

DF. G • 1965

Bomar, Maalik

Bonaventura, Joey

IB • 2014

IB • 2004

Bond, Jim

OT • 1971-75

T • 1946, 1948

Border, Bert

Borger, John

F • 1956-57

Rotterill Mike

Bottoms, Lynn

HB • 1954-60

DL • 2015-16

Bouka, Elie

DB • 2022

Bowen, Alvin

IB • 2013-14

Bowerman, Bill

RB • 1977

Boudreaux, Brandon

IB • 2009

DL • 2012-14, 2016

-73

T • 1952

2007

Bland, Carl

Blair, Wayne

IB • 1999

T•1954

C • 1951-52

I B • 2009

Blair. Don

LB • 2009

WR • 1985

Bishop III, Freddie

Bilan, Mike

Bowles, Randy

FB • 2004

Bradley, Dick

Bradley, Marcus

Bradley, Melvin

Branch, Jesse

HB • 1963-64

Brandon, Dwan

Branyan, Bob

Braun, Karl

DB • 1986

Brav. Javson

DB • 2002-03

Brenner, Craig

FB • 1994-95

R • 2016-19

Bresciani, Rob

SB • 1985-86

Brewster, Doug

Bridges, Harold

Bright, Johnny

FB • 1952-54

Brightful, Lamont

I B • 1992

OL • 1975

DB • 2007

OB • 2018

DF • 1976

Brito, Gene

Britton, Bill

Brihm, Larry

Brislin, Chuck

E. HB • 1954

FB • 1962-64

Britton, Eddie

Brooks, Derrius

DB • 2012-13

Brown. David

Brown, Doug

Brown, Eddie

Brown. Ernie

DT • 1996-97

Brown, Gordon

G, T • 1950-51,

Brown. Justin

Brown, Steve

DL • 2009

I B • 1973

Brown, Tim

KR. BB • 2015

DB • 2007-10

Bryant, Bob

T • 1952-53

Browner, Brandon

113

(Porky)

1953-60

WR • 1990

T • 1955, 1958-60

OL • 2019

WR • 1993

(Bubba)

Brescacin, Juwan

DB • 2021

I B • 1991

T • 1953

Branch, Marcelis

DT • 2

DB • 2000, 2003

• 1952

IISTORY

ALL-TIME ROSTER

Barry, Ed C • 1951 Bass, Danny

LB • 1981-83 Battershill, Doug DB • 1979-84

Battle, Julian

Bauman, Chris R • 2012

Beals, Shawn SB • 1990-92 Beard, Gene

DHB • 1969 Beaton, Bruce

OL • 1995 Beatty, Don E • 1952

Beatty, Harold T • 1961-62

Begelton, Reggie B • 2017-19, 2021-22

Bell, Bill HB • 1960 Bell, Bryce OL • 2021-22

Bell, Joshua

Bell. Ricky

DB • 2001

DB • 2014-17

Belliveau, Eugene

DT • 1985-89

Beltre, Frank

DI • 2014-16

Belway, Brian

OT • 1986-87

Benini, Lou

G, T • 1945

Bennett, Fred

DB • 2012-16

Bennett, John

Bennett, Keith

HB • 1950-53

Berger, Adam

DB • 2013-16

Bergman, Shane

OL • 2013-19

Bernard, Ray

I B • 1997

Berry, Dave

F • 1946-51

Berryman, Kerry

OL • 1984-85

Besler, Randy

Bethune, Yurik

Beverly, Dwight

RB • 1985-86.

Biassou, Yudonn

DB • 2000

Bickell, Don

FB • 1947

OI • 1981

DL • 2021

1988

F • 1958

ALL-TIME ROSTER HISTORY

Bryant, Ladrelle DL • 2006 Bryant, Romby

R • 2009-12 Bryant, Stanley OL • 2010-14 Bua, Tony

LB • 2007 Buchanan, Bob (Buck) F • 1945

Buchanan, Ed HB • 1961-63

Buchanan, Harold G, T • 1945

Buckley, Andrew QB • 2016-17

Bucknor, Matt

Budd, Frank OE • 1965-66

Brian Bulcke DL • 2011-12

Burden, Willie

Burgess, James

Burleson, Al DHB • 1976-81

Burnett, Joe

DB • 2015-17 Burns, Chris OT • 1997

Burnthorne, Bryan

Burris, Henry QB • 1997-99, 2005-11

Burris, Kurt C • 1960

Burrow, Jim DB • 1980 Bush, Jarrett

DB • 2017 Butler, Quincy

DB • 2011-14 Byrd, Willie

DB • 2008



Cadogan, Gerald OL • 2011

Cafazzo, Lou OL • 1989-93

Cain, Jim E • 1956

Caldwell, Jim T • 1954

Calixte, Marc LB • 2003-12

Cameron, Neal HB • 1945

Campbell G • 1950

Campbell, Dave DB • 1975

Campbell, Gary LB • 1976

Campbell, Jack OT • 1987

Campbell, Jerry LB • 1966-68, 1976

Campbell, Tevaughn DB • 2015

114

Campbell, Tommie DB • 2016-17

> Campora, Donald T • 1954

Canale, Justin OL • 1973

Capham, Ron C • 1969 Capozzi, Herb

T • 1952 Caraway, Don FB, HB • 1957

Carey, Ka'Deem BB • 2019 2021-22

Carlson, Zac

Carmichael, Al HB • 1959

Caron, Max DB • 2016 Caron, Pierre-Luc

LS • 2016-19 Carpenter, Dwaine

Carpenter, Steve

Carr, Craig RB • 2005

Carr, George DE • 1966

Carr, Greg R • 2013

Carr, Larry LB • 1975

Carroll, Terrence DB • 2003

Carruthers, Joe G • 1961 Carter, Andrew

OL • 2002-03 Carter. Norm

G • 1948-50 Carter, Phillip

RB • 1984 Carter, Yannick

Casher, Chris

Cassidy, Pat

Caston, Willie (Butch)

RB • 1989 Cates, Larry OHB • 1974-76

Cates, Wes

Cawley, Mike

Ceci, Parri SB • 1985

Chahine, Samir OL • 2003

Chahley, Walt HB • 1949-50 Chamberlain, Bill

LB • 2004 Chambers, Jackie

WR • 2009 Champagne, Ed

HB, E • 1951 Chandler, Tom

LB • 1977 Chapdelaine, Jacques SB • 1989 Chapman, Vic E • 1952 Clinkscale, Ron

Coe. Scott

Cofield. Tim

Coflin, John

C • 1986-87

01 • 2022

Coker, Joshua

BB • 2011-12

Coker, LaMarcus

Coleman, Dennis

Coleman, Lovell

Coleman, Marvin

DB • 1994-2000

FB • 1960-67

Collier, Ozell

DHB • 1974

DI • 2017

Collins, Milt

Collins, Phil

RB • 1991

Colvey, Joe

BB • 1977

01 • 2010

Comiskey, Dan

Comiskey, John

OL • 2005-07

Commissiong,

Gerald

FR • 2007

IB • 2011

Conn, Justin

Connell, Albert

WR • 2003-04

Conteh, Abu

DB • 2019

Coody, Jerry

Cook, Duke

Cooper, Joe

Cooper, Larry

Copeland, Henry

SB • 2005-09

Copeland, Royal

HB • 1950-51

Corley, David

Cornell, Mike

Cornish, Jon

Costa, Dave

01 • 2007

Cote, Rob

FB • 2007-17

Cotton, James

DE • 2001-02

OT • 1992-96

Cowan, Brad

Cowie, Don

DB • 1975

HB • 1949

Cox, Rufus

WR • 1985

Cox. Ken

IB • 2021-22

Covernton, Bruce

BB • 2007-15

LB, RB • 2010

OB • 2006

Copeland, Jeremaine

IB • 2002

HB • 1952

BB • 1973

C • 1956

FR •

DB • 2008-11

Colling, Randy

LB • 2004-07

DE • 1991-92

QB, HB • 1956-58

Coyle, Ross

Cozart, Montell

QB • 2018-19

Crabbe, Dave

HR • 1969-72

Craft, Douglass

DB • 1993-94

OL • 2014

Craighead, Brander

Crandell, Marcus

QB • 2001-04

Cranmer, Dave

HR • 1968-70

LS • 2021-22

Crawford, Bill

G • 1961-64

Crawford, Derrick

WR • 1990-93

Crawford, Scott

Criss, Shadwick

RB • 197

DR • 1999

Crotty, Jim

HB • 1963

Crouse, Ray

RB • 1983

Crump, Richard RB • 1979

Crysdale, Jamie

01 • 1993-2005

Culpepper, Knox

Cummings, Aubrey

SB • 1998-2001

Cuncic, Wayne

OI • 1976

Sederrik

Cunningham.

R • 2014-15

Curry, Nate

WR • 2008

DT • 1972

Cyr, Barry

Cyr, Cliff

T • 1952

Cvitanich, Grant

HB • 1958-61

D'Aquilar. Ben

DI • 2013-17

Dales, Burke

P • 2005-11

Danchuk, Ken

DHB • 1965

DB • 2019

R • 2016-18

Daniel, Robertson

Daniels. DaVaris

Daniels, Shawn

FR • 1994-95

DI • 1981

Daniels, William

Danielsen, Vince

SB • 1994-2001

Dankewich. Steve

FB. HB • 1957

Dattilio, Gerry

QB • 1958

Davies. Doug

OB • 1982-83

Davidson, Cotton

Danjean, Ernie

G • 1960-63

I B • 1985

Crawford, Aaron

F • 1960

OL • 1990-94

Davis. Adrian

DI • 2011

Davis, Brett

Davis, Eddie

DB • 2018

DB • 1996-2000

Davis, Emanuel

Davis, Ja'Gared

DL • 2016-18

Davis, Jerome

DI • 2000

Davis, Jim

DI • 2000

Davis, Torrey

Davis, Tyree WR • 2002

Dawsey, Stacey

WR • 1988-89

Dawson, Skye

KR. R • 2015

OB • 1961-66

Deane, J'Micheal

OL, DÍ • 2011-13

DeAngelis, Sandro

K • 2005-09

2005

Deck, Lawrence

DB • 2001-03,

DeForest, Joe

Deibert, Scott

FB • 2001-05

Delvecchin, Joe

E • 1951, 1953

QB • 1989

OB • 2004

Dennis. Derek

OL • 2015-16.

2018-19, 2022

Dennis, Troy

Dermer, Hank

C. I B • 1952

Derricott, Danny

DI • 2019, 202

Desjardins, Vincent

DeSouza, Wilkerson

Devine-Scott. Bailev

SB • 1988

DB • 2003

RB • 2013

DB • 2022

Dewit, Mark

Dibbles, Larry

Dickenson. Dave

QB • 1997-2000.

Dickerson, Anthony

Dickerson, Kori

Dickerson. Tom

Dillard, James (J.R.)

OL • 2012

DF • 1973

I B • 1978

WR • 2005

OB • 195

OG • 1989

Dillard, Jim

Dillard, Mel

HB • 1962-64

2008

Den Braber, David

Denison, Tommy

IB • 1988

De La Perralle. David

Day, Eagle

OL • 2005

DL • 2011-12

RR • 1982

Charbonneau-Campeau, Simon R • 2014-16

Charles, Hugh RB • 2014

Charles, Jean-Agnes DB • 1996 Charron, Phil

WR • 1984

Chatman, Jermaine DB • 2005-07

Cheatham, Ray DB • 2010 Cheng, Paul

DL • 2002 Cherry, Tony BB • 1990

Chevrier, Randy DL, LS • 2005-15

Chikowsky, Chick F • 1948

Childress, Fred OT • 1996-2003

Childress, John

Childs, Clarence

Choudja, Patrick

Choulakos, Ernie

Christensen, Eric E • 1956-57

Christensen, Jay SB • 1986-89 Christian, Glen

HB • 1953-55, 1957 Christoff, Jim

G • 1960

Chronopoulos, Denny OL • 1995

Chumley, Don DT • 1985

Cichowski, Gene QB, P • 1960-61

Claridge, Bruce E • 1961, 1963-64 Claridge, Pat

TE • 1968 Clark, Bert

C • 1953 Clark, Brian

LB • 2004-07 Clark, Daryll QB • 2010

Clark, Dick HB • 1960

Clark, Morgan G • 1960

Clarkson, Reg HB • 1951 Clatney, Paul

S • 1990-92 Clausi, Joe

DE • 1990 Claybrooks, DeVone

DL • 2009-11 Clayton, Riley OL • 2006 Clemett, Jason

LB • 1997-2000.

Clemons, Crance

DB • 2006-07

HB • 1958

Dilworth, John DHB • 1976

Disley, Dan SB • 1999-2000

Dittman, Seth

Dixon, Johnnie DB • 2010-11

Dixon, Kevin DL • 2011

Dmytryshyn, Duane SB • 1993-94

Dobbin, Jim HB • 1948

Dobrovolny, Jerry OT • 1983-84

Doering, Harry DE • 1983

Doll, Garrett LB • 1985-87

Dombrowksi, Ken DT • 1979-81

Doucette, Jerry QB, HB • 1960

Douglas, Karl QB • 1974-75

Dowdell, Marcus WR • 1999

Downey, Da'Sean DL • 2019

Doyle, Mickey

Dozier, Branden DB • 2021-22

Drinkwalter, Wayne DT • 1996

Dube, Marc LB • 1992-93

Duclair, Farrell FB • 1996-98

Dudley, Paul HB • 1964-65

Duguid, Gerry HB • 1952 Duguid, Harold

HB • 1946 Duncan, Maury

QB • 1958

Duncan, Ted QB, HB • 1957-58, 1961

Dupuis, Dick HB • 1965-67

Dupuis, Michel LB • 2002-03 Durant, Lemar

R • 2015-18 Dutton, Norm

HB • 1947

Eaglin, Greg DB • 1993

Early, Bob HB • 1950

Easter, Bobby Joe FB • 1977

Ediger, Wes T • 1957

Edwards, Dwight WR • 1985

Edwards, Tyrone RB • 1995 Elliott, Javien DB • 2021-2022 Ellis, Craig

RB • 1983 Ellis, Godfrey OL • 2005-09

Ellis, Kai DL • 2003

Elmore, Doug QB, HB • 1963 Embree, Mel

HB, E • 1951 Emery, Eric

LB • 1986 Emery, Mike

LB • 1986-87 Endriss, Albert

E • 1953 Engram, Bryan

E • 1956-58 Erdos, Brad OL • 2014-18

Eshenko, Peter WR • 1984

Estes, John OL • 2015

Eubanks, John DB • 2009

Evans, Ciante DB • 2015-18

Evans, DeQuin DL • 2014-15 Evans, Gordon

T • 1947 Evans, Omar

DB • 2004 Evans, Stacy

DE • 1997 Evanshen, Terry

F • 1966-69 Ewing, Bill HB • 1953

Exelby, Clare



Fairbanks, Lloyd OG • 1975-82, 1989-91

Falconer, Doug DHB • 1977-78 Fann, Donava

OL • 1987-88 Fanucci, Mike

DE • 1976 Fassitt, Greg

DB • 2011 Faulkner, Shawn BB • 1988-89

Federkeil, Dan

Fells, Willie LB • 2001-03

Fennenboch, Chuck HB • 1950 Ferris, Neil

HB • 1954 Ferrone. Dan

OG • 1989 Feterik, Kevin

QB • 2001-03 Ficklin, Tony

DL • 2006 Fieger, Greg FB • 1985-86 Fields, Howard DB • 1989

Fields, William DB • 2001-04 Filice, Fabio

OL • 2008 Filipski, Gene HB • 1958-61

Finch, Roy KR. RB • 2016-17

Finks, Jim QB • 1957 Finlay, Matt

LB • 1987-95 Fish, Ronnie HB • 1945

Fisher, Oattem G • 1959

Fitzpatrick, Eugene C • 1947

Flagel, Scott DB • 1988 Fleming, Flint DE • 1989

Fleming, Fred G • 1962-65

Fleming, Joe DL • 2000-01, 2003-04

Floyd, Gonzalo

Floyd, Otis LB • 2001-03

Flutie, Doug QB • 1992-95 Fodor, Carl QB • 1987-88

Forbes, Rob FB • 1979-83

Ford, Derrick DE • 2004

Ford, Ken LB • 1988-90 Forde, Duane

FB • 1991-92, 1996-2000 Foret, Ted

T • 1960 Forsberg, Fred

DE • 1966 Fortin, Stephane DB • 2005

Forzani, Joe LB, DE • 1968-75

Forzani, John OG • 1971-76

Forzani, Johnny R • 2010-12

Forzani, Tom WR • 1973-83 Foster, Evan

Foster, Evan

Frank, Reuben DL • 2017

Franklin, Arjei R • 2009-12

Franks, Bob E • 1951, 1953 Fraser, Eric

DB • 2010-13 Fraser, Kashawn

DL • 2017 Frazier, Bob TE • 1974 Freeman, Eddie DL • 2007-08 French, Frankie

2002

Frise, Paul

C • 1953

Froese, Art

Fuller, Jeff

Furey, Jim

R • 2013-15

C. I B • 1958

Furlong, Jim

E • 1962-73

Gaddis. Versie

WR • 2002

Galbos, Rick

Garcia, Jeff

RB • 1973-77

QB • 1994-98

Gargiulo, Anthony

Gardiner, Roy

C • 1951

DL • 2003

DB • 2007

Gaskins, Bill

DHB • 1966-67

01 • 2005-06

Geary, Bob

TE • 1987

2009-10

G • 1955-57

Gehring, Mark

George, Tearrius

Geremia, Bruno

Geremia, Mass

Gervais, Brian

Gesser, Jason

S • 1987-88

FB • 1987

SR • 197

QB • 200

Gibbs, Beau

SB • 2006

OG • 1986

DB • 2019

Giles, Larry

WR • 1976

(Gobbo)

Simon

RB • 2019

Glenn, Kevin

OB • 2012-13

DB • 2017-18

01 • 2012

Godfrey, Wilf

HB • 1950-52

IB • 1985-87

Goldsmith, Vince

Glover-Wright, Tay

Goddard, Na'Shan

Gilbert, George

Gilbert, Jamari

Gilkes, Gordon

È• 1945-46

Gilkes, Jimmy

HB • 1945-46

Gingras-Gagnon.

Gauthier, Alexandre

Garrett, Kevin

FB • 1967-68

HB • 1949-50 Frers, Greg S • 1993-95, 1998Goltz, Rick

DT • 1983

IB • 2022

Goods, Bill

FB • 1965-67

Gordon, Jerry

Goree, Roger

LB • 1973-74

Gorrell, Miles

Gott, Jon

Gotta, Jack

E • 1956-59

Grace, Cody

P • 2021-22

Grace, John

Graham, Bill

Graham, Elliot

BB • 2021-2

RB • 1989

Graham, Vern

G. K • 1947.

Grant, Bakari

HB • 1956

Gray, Kurtis

LB • 2021

Gray, Mike HB • 1966

PK • 2004

Green, Bruce

LB • 1987-88

Green, Calvin

Green. Lyle

WR • 1984

Greer, Daniel

DT • 2001

Griffin, Bob

Griffing, Dean

Gromer, Yorg (Mike)

Grootegoed, Matt

Grozman, Roman

Gundry-White, Lionel

IB • 2007-09

C • 1945-47

SB • 1986

OL • 2016

DB • 1977

Grupp, Bobby

1945

Gunn, Mark

DL • 1999

Guy, Mark

WR • 1991

Gyles, Cedric

HB • 1948,

1950-51

C • 1959

FB • 2011

HB • 1952, 1954

Greene, Sammy

Greenwood, Cory

LB • 2018-19, 2021

Greathouse. Clinton

B • 2016, 2018

Graves, Howard

1949-51

Graham, Lorenzo

G • 1961

LB • 2004-06

DT • 1978-82

OL • 2009-13

WR • 1987

Gomes, Ryan

Good-Jones, Julian

OL • 2021-2022

STORY

ALL-TIME ROSTER

Hajash, Mickey

Hakunavanhu, Luther

HB • 1949

R • 2021-22

Hall, Aaron

I B • 1996

Hall, Brvan

Hall. Darran

WR • 2001

Hall, Darryl

1996-2000

Hall, Richie

DB • 1990-92.

DB • 1983-87

Hallman, Harold

Hamilton, Marshall

Hampton, William

Hannabach, Jock

DB • 1997-99

HB. G • 1961

T • 1959-66

Hanson. Fritz

HB • 1947-48

Harber, Robin

DB • 1977-78

Hardee, Billy

Harding, Glen

Harding, Rodney

DB • 1978

C • 1961

DT • 1996

Harper, Glenn

P • 1986-88

Harper, Lester

Harper, Michael

SB • 1984-85

T • 1953-54

1956-57

Harris. Bill

HB • 1964

DB • 1985

Harris, Donnie

Harris, Gerald

Harris. Jamie

WR • 2005

WR • 1986

Harris, Jim

DB • 1977

Harris, Josh

QB • 2005

Harris, Lou

Harris, Maleki

LB • 2015-18

Harris, Wayne

I B • 1982

Harrison, Bob

Harrison, Edwin

115

OL • 2010-15

Harrison. Hal

E • 1945-47

T • 1945-46

C, LB • 1961-72

Harris, Wayne Jr.

FB • 1977

Harrawood, Floyd

I B • 1984

Hansen, George

DI • 1986-88

DB • 1984

HB • 1947

Hammond, Al

DI • 201

Hall, Antonio

OL • 2008-09

ALL-TIME ROSTER HISTORY

DB • 2006-07 Hawkins, Mike RB • 1981 Hawthorne, Tim R • 2013 Hay, J.T. K • 1979-88

Haynes, Larry E • 1946

Harrison, Herm

F • 1964-72

Harrison, Tory

RR • 2015-16

Harvey, Willie

DI • 1990-93

Haw, Brandon

Hasselbach, Harald

DL • 2002

Heasman, David OL • 2000-03

Heath, Stan HB • 1951-52, 1954

Hebert, Billy Bob SB • 1989

Hebert, Charlie P, K • 2004

Hecht, Jeff DB • 2012-16

Hector, Willie G • 1962-63

Hefney, Jonathan DB • 2013

Helton, John DE • 1969-78

Henderson, Jon DHB • 1971

Henke, Ed LB, E • 1954-55 Henley, Jahi

DB • 2002 Henry, Aldi

DB • 1997-2002 Henry, Bill

OG • 1991 Henry, Malik

R • 2021-22 Herbert, Dave

TE • 1973 Herman, Mark

TE • 1973 Herring, George

QB • 1962 Hess, Burdette

T • 1955-57

Hetherington, Greg SB • 2007

Higgins, Michael RB • 1981

Higgins, Tom DT • 1976 Hill, Len

E • 1948 Hill, Norm

E • 1948-50, 1954

Hinds, Pat OT • 1991

Hitchings, Brian OG • 1990

Hitchler, Conrad E • 1963

Hobbs, Harry HB • 1945-47

116

Hobbs, Jack HB • 1945 Hodges, Howard

Hogan, Bill WR • 1972 Hogarth, Gordon

C • 1950 Hogue, Larry DB • 1983-88

Holdsworth, Jack HB. QB • 1946-47

Holland, John WB • 1981

Holley, Nate LB • 2019

> Holley, Nick R • 2021

Holloway, Chuck HB • 1958

Holloway, Derek WR • 1988

Holm, Wayne QB • 1970

Holmes, Bernard WR • 1996 Holmes, Pat

T • 1962-65 Holmes, Reggie

HB • 1971-72 Holton, Harold

OT • 1974-78 Hood, Harry

HB • 1948-52 Hook. Jim

HB • 1955 Hoople, Chris DL • 2002

Hopely, Norm OL • 1981

Hopkins, Ron DB • 1983-91

Hornes, Bob DHB • 1976 Hornett, Gerry

OG • 1985 Horton, Bill

G • 1956 Horton, Mike

OL • 1979-80

Hover, Don LB • 1980 Howell, Markus

R, DB • 2006-09 Huber, Max

OT • 1972-76 Huff, Josh B • 2019, 2021

Huffman, Dick

Hufnagel, John QB • 1976-79

Hughes, Charleston DL • 2008-17

Humphrey, Tom OT • 1978-79

Hunchak, Colton R • 2019, 2021-22

Hundon, James WR • 2003

Hunter, Funtaine LB • 2008 Hunter, Tony

WR • 1990 Huntley, Kevin

DL • 2013

Huth, Henry HB • 1962-64



Jenkins, Melvin

DB • 1984-86

Jenkins, Ronney

Jennings, Michael

G, LB • 1951-55

Jerome. Lorenzo

Johnson, Alondra

LB • 1991-2003

Johnson, Andre

Johnson. Anthony

RB • 2004-05

Jennings, Bill

C • 1957

WR • 2008

Jenson, Roy

DB • 2019

DR • 19

DI • 2019

Johnson, Art

Johnson, Bill

• 1961

IB • 1991

G • 1947

HR • 1963-65

Johnson, Curtis

Johnson, Don

Johnson, Fric

Johnson, Jeff

Johnson, John Henry

DF • 1993

FR • 1088

HB • 1953

Johnson, Ken

OR • 1978-81

Johnson, Kevin

LB • 1999-2001

Johnson, Micah

DI • 2013-18

Johnson, Nate

Johnson, Rick

Johnson, Robert

WR • 1984

WR • 2002

Johnson, Ron

Johnson. Tevo

FB • 2008-09

Johnson, Tim

Johnson. Tom

DL • 2009-10

Johnson, Uriel

Johnson, Will

DF • 1989-96

Jokanovich, Roy

• 1962-64

IB • 1975-76

Jonassen, Andy

DE • 1976-80

Jones, Brett

OL • 2013-14

Jones, Garrick

Jones, John J.

OB • 1976-

Jones, Khari

OB • 2004

Jones, Riley

LB • 2017-19

Jones. Terrence

OB • 1989-91

0 0007

Jolitz, Evan

SF • 1970

IB • 2009

WB • 2006

Jones, Tommy

Jordan, Alfred

DR • 1995-97

Jorden, Kamar

R • 2014-19, 2021-22

Judge, Cameron

WR • 2003-05

Juntunen, Craig

Jordan, Brandon

QB • 2004

DI • 2014

LB • 2022

Juhasz, Mike

Juneau. Curry

F • 1961

OB • 1978

Kalin, John S • 1997

Kaluznick, Stan

HB • 1950-54

Kaminsky, Les

Kapp, Joe QB • 1959-61

Karikari, Richard

Kashak, Michael

DL • 2017-18

DL • 2009

DI • 2009

Kasitati, Nila

Kauric, Jerry

Keeling, Jerry

OB • 1961-72

T • 1949-53

Kellogg, Jackie

DB • 1995-2001

HB. G • 1957-59

P • 100

Keir, Ken

Kelly, Ben

DB • 2005

Kelly, Ron

Kelly, Ron

R • 2010

G • 1945

OT • 1971

Kerr, Gary

Kessel. Phil

QB • 1982

Khan, Obby

Killings, D.J.

Kim, Jung-Yul

King, Franklin

DL • 1981-82

WR • 1978-80

Kirk. Kelvin

DB • 2021

OT • 1996

1998-99

01 • 2012

Kelsey, Irvine

Kemp, Dennis

Kennedy, Darnell

OB • 2002-03

WR, TE • 1972

Kashama, Alain

Kashama. Fernand

OL • 2018-19, 2021

FB • 1984

DB • 2008

DT • 1966

Kasapis, Gus

Kirkley, Mike

Kirzinger, Dave

OG • 1978-86

Klassen, Mike

Kliewer, Cliff

HB • 1948-50

Klippert, Mert

Klosterman, Don

Klukas, Michael

Klym, William

Knapple, Jeff

OB • 1981

T • 1951-52

Knill, Paul

Knox. Grea

S • 1992-98

Knox, Ronnie

QB • 1956

Kochel, Rob DHB • 1978-80

Kohlert, Rory

Koinzan, Craig

DE • 1969-74

Konopka, Rick

LB • 1975-76

Kopp, Darcy

S • 1986-92

Kopp, Troy

QB • 2000

Korchak, Bud

Kornegay, Tad

Kosec, Frank

Kramer, Erik

Kramer, Roger

OT • 1965-70

QB • 1988

Krebs, Hal

G • 1962-67

OG • 1979-83

Krogh, Darcy

Kruger, Blaine

Kruger, Harry

Kudaba. Tom

Kunyk, Gerald

G • 1976

P • 1975

G • 1954

Kushnir, Bill

Kwong, Normie

HB • 1948-50

Labinjo, Mike

DL • 2007-10

DT • 1985-96

Laird, Stu

Lamb, Jack

G • 1956-59

DB • 1981-83

WR • 1981

B • 2009

Krebs, Tom

DR • 20

HB E K • 1957

BEC • 201

G T • 1946-47

Knickerehm. Gus

DHB, P • 1973

QB • 1955-56

HB • 1946

R • 2019

DL • 2017

FB • 1982

lannone, Bert G • 1948-49 Ike, Victor

RB • 2004 Inglis, Jeff

OT • 1981-84 Ingram, Lepoleon

DĒ • 1980-83 Irvin. Terrv

DHB • 1977-83, 1987

Irving, Harry QB • 1948

Irving, Reginald OL • 1988

Isaac, Brandon DB • 2010-11 Izquierdo, J.P.

SB • 1997



Jackson, Billy LB • 1988

Jackson, Buddy

Jackson, Chris WR • 2008

Jackson, Don RB • 2018-19

Jackson, Jermaine R • 2009-10

Jackson, Malik LB • 2009-13

Jackson, Moody WR • 1974

Jackson, Spencer WR • 1985

Jacobs, Ray DL • 1998-2001 Jamerson, Natrell

DB • 2022 James, Fred

DE • 1967-75 James, Ian

LB • 1989 James, Larry

WR • 1982 James, Shannon

LB • 2006-09 James, William WB • 1984

Janes, Jerry E • 1960

Janke, Dexter DB • 2015-17

Jarvis, Ralph DE • 1989 Jauch, Jim

S•1989

Jean-Pierre, Leonard RB • 1997

Jeffers, Lemont LB • 1987-89

DL • 2008 Jenkins, Keyvan

RB • 1990-93

Jenkins, Martay WR • 2005 Lamoureux, Blain LB • 1973-75, 1977-78

Landry, Doug (Tank) LB • 1988-89

Landry, Mike DL • 2010

Langford, Harry G, T • 1950-58

Langford, Jim G, T • 1949-51

Langlais, William RB • 2015-19, 2021-22

Larochelle, Bill E, HB • 1953 Larsen, Bob

DE • 1975

Latimore, Marion OG • 1972-74

Lavertu, Pierre OL • 2014-16

Lavoie, Karl OL • 2015

Law, Cordarro DL • 2012-13, 2016, 2018-19

Lawrence, Jack G • 1945-46

Lawrence, Justin OL • 2018-19, 2021

Lawrence, Larry QB • 1970

Lazeo, Rob OL • 2007-10

Lazetich, Peter DE, LB • 1975

Lea, Paul T • 1952

Leachman, Lamar C • 1956

Lear, Les G • 1948-50

Leatham, Bob E • 1946-48

Leathem, Larry WR • 1977

LeBaron, Eddie QB, HB • 1954 Lee, Malcom

DB • 2021

Lee, Robert T • 1961

Legare, Etienne DL • 2013

Legault, Cameron DL • 1999

Lemon, Shawn DL • 2013-14, 2021-2022

Leonard, Kenton DB • 1991-97

Leonard, Richard DB • 2021

Leschuk, Terry K • 1983 Levels, Patrick

DB • 2017-18 Levenhagen, Bob

T • 1953 Levenseller, Mike

WR • 1983-84 Levy, Darcey

WR • 2004 Lewis. Chris

SB • 1997

Lewis, Leo RB • 1980 Lewis, Marc

WR • 1988 Lewis, Milo DB • 2004

Lewis, Nik R • 2004-14 Lewis, Reggie

DL • 1977-81 Lezi, Gilles

FB • 2006 Lide, William

OT • 1974 Liggins, Granville

(Granny) DT, LB • 1968-73

Lindsay, Anton (A.J.) DL • 2007

Lindsey, Jim QB • 1971-73 Linterman, Rudy

OHB • 1968-77 Lipinski, Jim

G, T • 1951 Liske, Peter QB • 1966-68, 1973-74

Livingstone, Ivan HB • 1954-55

Lloyd, Ricky WR • 2003

Lochbaum, Kelly

Logan, Mike DHB • 1975-76

Logan, Peyton RB • 2022 Logosz, Steve

G, T • 1946 Lohmann, Phil

E • 1962 Loney, Don C • 1954

Long, Khari DL • 2010

Loorman, Kevin DE • 1974

Lossow, Rodney OL • 1988

Loud, Kamil WR • 2001-02 Love, Glenn

LB • 2013-16 Lubig, Bob

OG • 1978-85 Lumsden, Jesse

RB • 2010 Ludwig, Rube T • 1946-48

Lueck, Bob OG • 1966-70

Luft, Don E, T • 1955 Lunsford, Earl

FB • 1956, 1959-63 Luzzi, Don

T • 1958-69 Lynch, Dick

G, T • 1950 Lynch, Julan

R • 2017-18 Lynem, Tyler G. T • 2004-07 Lysack, Wes DB • 2003-10



DL • 1981-83 MacDonald, Pat DL • 2007-08

MacDougall, Keenan DB • 2012-14 Mace, Corey DL • 2010-14

Machan, Blake SB • 2003 Mackey, Earl

LB • 1997-98 Macklin, Alex G • 1955-56

MacLean, Alan

Macon, Eddie HB • 1954 Mahon, Pat

C • 1993 Mahonev. Mike

LB • 2004 Maier, Jake

QB • 2021-22 Major, Chris

DB • 1987-89 Malbrough, Anthony DB • 2002-03,

2005 Malinowsky, John OT, DT • 1978

Mallett, Martell RB • 2014

Malone, Art DB • 1990

Malveaux, Kelly DB • 2001-03 Manning, Pete

E • 1962-65 Manning, Sean DB • 2007

March, Joe DF • 1989

Marcil, Brian E, LB • 1970-74 Marof, Frank SB • 1992-93

Marshall, Willis WR • 1998-99

Martin, Bob DE • 1976-77

Martin, Kennard RB • 1989

Martino, Tony P • 1992-2000 Mason, Danny

DL • 2017 Mason, Larry

RB • 1985 Massie, Rick WB • 1984

Masson, Pascal DB • 2004-06

Matheson, Riley (Rattler) G • 1949-50

Matich, Brent P • 1989-91

Matsko, John C • 1959 Matthews, Chris R • 2018

Matthews, Ray HB, E • 1961 Mattison, Steve

RB • 1995 Maver, Rob K, P • 2010-19 McKay, Bob

E. FW • 1951-52

McKay, Paul DHB, P • 1974

McKenna, Bill

McKenzie, Scott

McKeown, Sean

DI • 1984-86.

McKinnie, Silas

McKinnis. Hugh

McKnight, Matt

McKnight, Romeo

McLaughlin, Brian

McLennan, Ivan

McLeod, Craig

McLoughlin, Mark

K • 1988-2003

McLurg, Jerry

McMahon, Bill

IB • 2017-19

McManis, Wynton

McManus, Danny

McMurtry, John

OL • 1994-2007

McQuay, Leon

McTague, Mike

McTavish, lan

McVey, Andy

FB • 1987-93

Meakin, Jack

E • 1955-56

Means, Dave

Medford, Jody

Medlock, Jason

Messam, Jerome

RB • 2015-17

Metchie, Royce

DB • 2018-19,

Meyer, Dennis

Meyer, Rohn

Meyers, Bob

FB • 1955

OL • 1996-99

Mezzalira, Fric

IB • 2018-19

Michel, Marken

Middlemost, Tyson

R • 2017-18

B • 2021-22

DHB • 1975-77

2021

DT • 1975

OT • 197

DE • 1995

F • 195

WR. P • 1979-84

RB • 1973

HB • 1951

QB • 200

FB • 1961

McNeil, Jay

DE • 1965-66

G | B • 197

S • 2003-04

DL • 2022

G • 1977

DI • 2019

McKinzy, Cassanova

HB • 1970-72

DI • 20

OHB • 1973

61. 1963

P • 1999

1988

E • 1955-56, 1959-

Middleton, Chase

Milanovic-Litre, Ante

ISTORY

ALL-TIME ROSTER

DI • 2019

Mike. Bob

T • 1952-53

BB • 2017-19

Milbreath, Mel

Miles, Jermaine

DL • 1997-99

Milian, Ted

Millar, Cam

Miller, Bill

Miller, Bill

FB. G • 1946

FB • 1945, 1947

HB • 1960-64

Miller, Bronzell

DI • 1996-99

Miller, Gerald

DB • 1985-86

Mills, Dedrick

G • 1946

Miller, Ken

BB • 2022

Mims, Jesse

Miner, Tom

Minter, Zach

DI • 2016

OHB • 1971-73

F. K • 1954-55

Mintsoulis, Bill

WR • 1983-84

Mitchel, Eric

Mitchell, Ed

RB • 1960

Mitchell, Marc

IB • 2004-06

Mitchener. Jim

WR. DB • 1979-85

HB • 1948

Moir. Darrell

Molle, Kevin

OT • 1983-84

Momsen. Anton

(Tony) I.B. C • 1953

Moniz, Bryant

OB • 2014-15

Monroe, Aries

Montana, Denis

Moore, Charlie

Moore, Ken

Moore, Ken

Moore, Larry

Moore, Mark

Moore, Shawn

Moore, Terrence

117

I B • 1991

QB • 1995

DB • 2004

DT • 1974-76

1991-94

IB • 2021-2022

DL, OL • 1983-84,

G, T • 1946, 1951

WR • 1998, 2004

DL • 2003

RB • 1991-92

Mitchell, Bo Levi

OB • 2012-19 2021-22

C • 1983

QB • 2003

T • 1947

Milanovich, Scott

Maxie, Demetrious DL • 2003-07 Maxwell, Dagogo

DB • 2019

Mayala, Hergy

R • 2019, 2021

Mayne, Shawn

DI • 2011

Mayo, Deron

LB • 2012-17

McAleney, Ed

DI • 1977-83

• 1952

McCarthy, Bob

HR • 1967-70

LB • 2010-15

BB • 2021

DI • 2022

Anthony

McClanahan.

LB • 1995-98

McClinon, Rudy

DHB • 1976

LB • 2019

FB • 1947

McCourt, Bill

McCoy, Chris

McCoy, Mike

McCrary, David Lee

McCullough, Saladin

DB • 1987-90

McCune, Robert

McDaniel, Marquay

McDonald, Brandon

McDonald, Darnell

McDonald, Mark

McDonald, Rob

OT • 1991-92

McEwen, Sean

McFadden, Ken

McEvans, Terrence

1-2022

DI • 2010-11

B • 2012-17

DB • 2014-15

WR • 2003

WR • 1978

DB • 1998

F • 1952

McFall, Cyril

K • 1974-78

• 1953

McFarlane, Dave

McGarity, Wane

WR • 2002-04

McGee, Don

DB • 2005

McGill. Jim

T • 1948-49

OB • 1999

BB • 2003

DL • 2011-12

McCoil, Dexter

McCartney, Karl

McCarty, Calvin

McClain, Terrell

McCallum, Ross

L-TIME ROSTER HISTORY

DHB • 1977-78 Morris, Jim HB • 1945 Morris, Roman BB • 2018-19 Morris, Ron

Moore, Travis

Moore, Will

WR • 1992-94

OL • 1980-82

G. T • 1955-56

Morgan, Kenyatte

Morgan, Octavius IB • 1974

Demetrice Morley

DB | B • 2011-13

Morley, Steve

01 • 2003

Morris, Alex

Moors, Mark

Morgan, Bob

WR • 2003

HB. OB • 1955 1959-61

Morrison, Bernie IB • 1978-88 Morse, Jim

HB • 1957-58

Moselle, Dominic HB • 1955

Motley, Parnell DB • 2022

Moulton, Don DHB, P • 1972-75

Moxey, Jonathan DB • 2019, 2021-2022

Mrabure, Ese DI • 2018-19 Mueller, Garv

IB • 1976

Muhammad, Brad DB • 2022

Muir, Peter HB • 1953-56

Mulhern. Brian HB • 1951-53

Muntz, Phil FB, HB • 1956

Murdock, Geary OT • 1974-75, 1977

Murphy, Deon

Musgrove, Harold HB • 1947

Myddelton, Steve OL • 2010-13



Nagle, Doug (Baz) HR • 1954-5

Napastuk, Sheldon DI • 2003-06

Nealy, Barrick QB • 2007-09

Neiles, Kevin WR • 1986

Nelson, Mark LB • 1980-85

Nettles, Ray I B • 1980

Newby, Henry IB • 1998

Newman, Jesse OL • 2008-09

118

Newton, Hal WR • 1994, 1996-2002 F • 1958-59

> Nicholson, Darrell IB • 1985

Nixon, Jamal R • 2016 Norman, Dwayne LB • 2017-19

Norton, Bill • 1976

Nugent, Brian WR • 2002



Obinna, George DI • 2022

O'Bradovich. Ed F • 1961

O'Brien, Tom T • 1957

O'Mahony, Duncan P. K • 2001-03. 2007

O'Neil, Bob G. T • 1958-60

O'Neill, Tim OL • 2008-11

Odiase, Osagie DB • 2016-17

Odom, Mark DE • 100 **Odoms-Dukes**, Tre

R • 2022 Odums, Ray

DB • 1977-84 Olughode, Kenneth IB • 2017

Ontko, Cameron LB • 2015

Orimolade, Folarin

Owens, Dondre DB • 1994-95

Owens, Jarrell DI • 2021 Owens, Johnny

• 1976



OB • 2014 Paggett, Ron DE • 1980-81

Pagliei, Joe HB • 1956

> Pajaczkowski, Tony G.T • 1955-65

Palazeti, John RB • 1977-81. 1083

Palma, Paul OG • 1985

Palmer, Bill LB • 1976-77

Palumbo, Mike OG • 1985 1987-90

Pandelidis, Bobby OG • 1994-95

Pantages, Rod HB • 1948-49 Paquette, Don

DF • 1965 Paredes, René

K • 2011-19, 2021-2022

Paremore, Bob OHB • 1967-68

Parker, Anthony RB • 1990

Parker, Anthony B • 2011-17

Parker, Marcus DL • 2007-08

Parrish, Jerry WR • 1982 Parsons, Dale

C, G • 1960-66 Passman, Allan

T • 1953 Patrick, Terrence

DI • 2005-07 Pattemore, Bill

G. T • 1948 Patterson, DeWayne

DI • 1995-97 Paus, Corv OB • 2003

Payne, Ron E 1963-69

Peach, Billy OL • 2013

Pearce, Mark DT • 1993-95

Pearl, Jeremy DB • 2004

Pearson, Paul WR • 1978 Peck, Aaron

R • 2010 Peoples, Shont'e

DL. I B • 1998. 2000

Perez, Greg (Gig) DHB • 1970 Petcoff, Peter

G E • 1953

Peterson, Greg DR • 1984-92

Peterson, Kamau WR • 2001-03 Petros. Tim

RB • 1984-90 Petrow, Bill

F • 1951 Pettway, Kenny

DL • 2012 Phillips, Justin

DI 2007-13 Phillips, Kim DB • 1995

Phillips, Lawrence RB • 2003

Phillips, Rudy OL • 1988

Philpot, Jalen R • 202

Pickett, Cody QB • 2010 Pierson. Tony

WR • 1987 Pillman, Brian

DI • 1986 Pilon, Jeff

OL • 2000-09 Pilon. Marc

DL • 1999-2001 Pisarcik, Joe QB • 1974-76

Pitts, Allen WR • 1990-2000

Ploen, Doug DB • 1985

Poage, Gary HB • 1962

WR • 1975

Ralph, Brett

B • 2005-11

Randle, Chris

IB • 2012-13

F, DB • 1971

Rasheed, Saleem

Ravam. Thomas

Raymond, Harold

HB • 1946-47

Raymond, Keon

DB. LB • 2008-15

QB, DHB • 1969

Rayam, T.J.

DL • 2022

Redell, Bill

Redkey, Bob

FB, LB • 1952

Reed, Matthew

OB • 1977-78

Reed, Taylor

IB • 2016

Reeves, Hal

Reid, Doug

Reid, Kevin

Reid. Lorne

T • 1958-61

WR • 1995-96

Reimer, Tom DHB • 1978-81

Reinson, Roger

IB • 1994-99

Renfro, Dean

QB • 1991

HB • 1956-57

Renfroe, Gilbert

Renfrow, Justin

Retherford, Dave

OI • 2017-18

Reykdal, John

Reynard, Greg

DI • 1988-8

RB • 2004-11

Rhinehart, Coby

DB • 2005-06

DB • 2021

F • 1950

WR • 1977

DB • 2016-17

Riddick, Eric

DT • 2002

Ring, Kent

Robb. Don

F • 1961

LB • 2000-01

Robede, Miguel

DI • 2006-10

Richards, Ramon

Richards, Randy

Richardson, Bruce

Richardson, Eddie

Richardson, Shaquille

OL • 2015-18

Revnolds. Joffrev

WR • 1984

C • 1970

Regimbald, Scott

FB, HB • 1950-51

FB • 2000-04

G • 1955

• 1999-2001

Rankin, Al

R • 2005-09

Rambo, Ken-Yon

Roberson, Clay

Roberson, Tre

DB • 2018-19 2021-22

Roberson, Vernon

LB, E, FW • 1955, 1957

Robertson, Taylor

Robertson, Wesley

Robinson, Donovan

01 • 2003-06

LB • 2004

DL • 2012

TE • 1974

1961-74

Robinson. Ken

Robinson, Larry

Robinson, Robert

DL • 1997, 1999

Robinson. Ron

WR • 1980-81

Rodgers, Tyrone

Rodriguez, Robert

LB • 2006-07

Rogers, Eric

2018-10

R • 2014-15.

Rogers, Joseph

Romano, Rocco

SB • 1985-86

Rooney, Clare

HB • 1947

Rose, Mike

Ross. Marvin

F. DB • 1958

Rothwell, Harry

HB • 1954-55

Roundtree, Andre

Ross, Willie

HB • 1966

DF • 1976

Rowe. Paul

B • 2008

RB • 1978

Roy, Billy

LB • 2005

DB • 1992

Ruffin J.R.

Runge, Dan

SB • 1985

DB • 1996

Ruffin, Aaron

Ruffin, Dionté

DB • 2006-08

Russell, Frank

HB • 1945-50

Rowell, Lemarcus

Rowland, Ronnie

OG • 1968-70

Roy, Sebastien

DB • 2017

Ross, Rae

OG • 1987, 1992-

Rome, Anthony (Tag)

19 2021-22

WR • 1997

2000

Roho, Asnnel

BB • 2019

DE • 2002

DHB, K, QB •

DHR • 1975-76

Roberts, Butch

C • 1947 Roberts, Willie

DI • 2005

Pol. David OL • 2001 Polamountain, Greg

DHR • 1966 Poley, Bob C • 1985-88

Pollard, Al HB, FB • 1957 Ponder, David DT • 1986

Pope, Marvin

I R • 1992-97

Pope, O'Lester

01 • 2002-03

QB • 1989-90

Porras, Tom

Posey, Odie HB • 1955

Potter, Ryan

FB • 1986

Powell, Jim

Powell, Kevin

Power, Charlie

Prassas, John

IB • 1981

C • 1956-57

Preston, Rock

Price, Maurice

Price, Mitchell

DT • 1988-90

Priester, Floyd

Prior, Anthony

DB • 2003

Proctor, Will

OB • 2008

Pullar, Bill

1952-56

F • 1946-48.

Pyeatt, John

E • 1956-57

DHB • 1974

Quarles, Bernard

OB • 1983-84

Queen, Dave

Quick, Vernon

Quilter, Chuck

Quinn, Vernell

Rachal, Latario

WR • 2003

Radzick, Walt

• 1958-59

Raeford, Peter

Ragon, Randy

DB • 1985

HB • 1946

1953

• 1960

IB • 1989

Pyne, Rob

2003

DB • 2000-01.

Probherbs, Hassan

DHB • 1972-73

B • 2012-14

FB • 2014-19, 2022

Prendergast, John

RB • 1999-2000

FB • 1990

OT • 1947 1949

Ryan, Titus WR • 2009

Rylance, Heath QB • 1999



Salata, Paul E • 1951-52

Salgado, Andres R • 2019

Sam, P.K. R • 2010

Sampson, Oteman QB • 1999-2000

Sanchez, Davis DB • 2003

Sanders, Jock RB • 2014

Sanderson, Norm C • 1945-46

Sanford, Sulecio WR • 2004

Sankey, Ben QB • 2000-02, 2007-08

Sapunjis, Dave

Satele, Alvis LB • 1986

Savage, Ray LB • 1991

Sawyer, Bob HB, FB • 1959, 1961

Sceviour, Ryan OL • 2018-19, 2021-22

Schaefer, Greg OL • 2004

Schakel, Josiah LB • 2022

Schlosser, Al E • 1960-61 Schnitzler, Tom

RB • 2022

Schumm, Herb DT • 1967-73

Schumm, Howie LB • 1969 Scolnik, Glenn

WR • 1975 Scott. Randy

LB • 1980

Scott, Sam DL • 2011

SB • 1984

Scullion, Art E • 1957-60

Seaholm, J.T. T • 1958

Searight, Jerry C • 1945-46

Seinet-Spaulding, Andrew DL • 2021-22

Senst, John SE • 1971-73

Seyferth, Fritz FB • 1972-73

Seymour, Jim E • 1949-51

Shabazz, Saddeeq LB • 2010 Shantz, Bert T • 1945

Sharun, Corbin LB • 2015 Shaver, Lukas

S • 2001 Shaw, Bob E, K • 1951-53

Shaw, Dan OT • 1977

Shaw, Dave T • 1961

Shaw, Gerry OE, DHB • 1965-74 Shaw, Rick

QB, HB • 1968-69 Sheffield, Sterling DL • 2019

Shell, Lin-J DB • 2014

Shepherd, Jacoby DB • 2005

Sherbina, Lorne DT • 1974-77 Sherman, Tom

QB • 1976 Sherman, Willard

E • 1953 Sides. Jim

FB, HB • 1956 Silye, Jim HB • 1969-71, 1973-75

Simien, Kevin WB • 1991

Simmerling, Christian

Simmons, Jasper LB • 2015

Simmons, Ramsey DE • 1976

Simms, Ed HB • 1956

Simonton, Ken RB • 2007

Simpson, Hugh FB • 1958-59

Simpson, Jacki G, T • 1961

Simpson, Juwan DL, LB • 2008-15 Sims. Freddie

RB • 1986 Sindani, Richie

R • 2018-19, 2021-22 Singer, Mark

LB • 1990-92 Singer, Rudy

G • 1947-49 Singh, Bobby OL • 2002-03,

2007 Singh, Nanjo

G • 1951 Singleton, Alex LB • 2016-18

Sinopoli, Brad QB, R • 2011-14

Siroishka, Mike WR • 1988

Skinner, Len T • 1959-60 Skopelianos, Chris

DB • 1976 Skutack, Dan LB • 1982 Slaughter, Nathan B • 2015

Sluman, Ken E • 1946-47

Small, George DT • 1981-83 Smith, Akili

QB • 2007 Smith, Brandon DB • 2008, 2010-19

Smith, Brock WR • 1989-90 Smith, Clifton

RB • 2013 Smith, Damon CB • 1994 Smith, Darrell

RB • 1982-83 Smith, Darryl DB • 1982

Smith, Demetrius (Peewee) WB • 1990-95

Smith, Dorian DL • 2012

Smith, Frank G • 1953

Smith, Garrett DL • 2003-04 Smith, Henry LB • 1990

Smith, Keith QB • 2003 Smith, Quinn

DL • 2014-17 Smith, Rob

Smith, Shaq LB • 2022

Smith, Ward HB • 1969 Snowden, Herb

FW • 1945 Sopik, Fraser LB • 2019, 2021-22

Southern, Jerame DL • 2005 Souza, Michael OB • 2004

Sovio, Henry TE • 1975-76

Spaith, Keith OB, K • 1948-54

Sparks, Len OHB • 1966-67 Sparks, Robert

DB • 1979-80 Sparrow, Bert T • 1946

Spear, Craig WR • 2004

Spencer, Walter LB • 2006

Spitzer, Mike OG • 1968

Spivey, Lee OL • 1987-88 Spoletini, Tom OG • 1985-90

Spoletini, Tony RB • 1989, 1991

Sprinkle, Tracy

DL • 2021 Spruill, Skippy DE • 1967 OT • 1977

Sutton, Fric.

Sweder, Herb

Sweeney, Jack

Sweeney, Leo

Swiston, Paul

Switzer, Veryl

Sykes, James

Syptak, John

DL • 2007

Tait, George

1962

HB • 1959-60,

Talley, Landan

R • 2010-12

Tarves, Terry

F • 1945-47

DB • 2009

Tate, Drew

Taylor. Billy

Taylor, Bobby

HB • 1961-65

Taylor, Derrick

DB • 1988-89

Taylor, Jason

DE • 2004

Taylor, Larry

B • 2011-13

Taylor, Ross

Taylor, Steve

Tedford, Jeff

QB • 1986

Terry, Corey

DL • 2002

Terry, Nate

DB • 2004-05

Tesone, Fred

Thelwell, Ryan

Thibault, Adam

DB • 2014-18

Thodos, Pete

1952-53

G • 1957

DB • 1990

S • 1999

FB • 1974

BB • 202

Thomas, Roc

HB • 1948-49

Thoman, Russ

Thomas, Albert

Thomas. Byron

Thomas, Eugene

R • 2007-10

HB • 1955

OB • 1991-94

Ternovatsky, Neil

LB • 2007-08

• 1951

OHB • 1970-71

Taylor, Leo

HB • 1972

Tate, Davanzo

QB • 2009-16

RB • 1978-83

OL • 2015

HB • 1958

C G • 1953

G • 1949

HB • 1946

DB • 1999-2000

Thomas, Willie

OG • 1977-79.

Thompson, Laurence

1983-84

WR • 1985

Thorn, Cam

OL • 2022

C • 1963

(Junior)

OL • 2016-17

Thornton, Hugh

Thrasher, Frank

Threadgill, Bruce

Thurman, Jameer

Thurman. Ulvses

DB • 1989-94

Thurmon, Elijah

WR • 2006

Tiller, Tony

DB • 2006

DB • 2011

Tittley, Larry

C • 1976-79

Tolbert, Emanuel

SB • 1985-88

Tolver, J.R.

Tomich, Tyler

Tomlinson, Dave

Toner, Marshall

SB • 1986-91

Torrance, Bob

OB • 1991-92

SB • 2000-02

Toussaint, Darrel

Townsend, Jamie

Trautman, Randy

DT • 1997-2002

DL • 1982-85

Traversy, Jeff

Truran, Jack

Tryastad. Bob

Tsoumpas, Dimitri

OI • 2008-13

DB • 1991-92

Tucker. Marshawn

Tucker, Erroll

WR • 2002

Turner, Dave

Turner, Doug

G, T • 1949

Turner, Joe

HB • 1949

Turner, Junior

DL • 2011-19

Turner, Robert

DB • 1986-87

119

Tyler, Dione

RB • 1996

QB • 1946

HB • 1964

DL • 1967

RB • 1989

DB • 1982-83,

Tounkara. Ibrahim

HB • 1945, 1947-

QB • 2003

48, 1954

1995

1987

WR • 2

Tisdale, Geoff

LB • 2017-18, 2021-22

QB • 1979-82

STORY

ALL-TIME ROSTER

Stafford, Kenny R • 2013

Stallings, Tony RB • 2005

Standen, Bob T • 1949 Stanzi, Ricky

QB • 2017-18 Starks, Howard

HB • 1966, 1969-75 Statz, Nick DB • 2021-22

Steer, Gil

C • 1951-52

DB • 2019

HB • 1947

Stephen, Courtney

Stephens, Wally

Stephenson, Don

Stevens, Tommy

Stevenson, Bill

OB • 1955-57

Stewart, Anwar

DL • 2001, 2012

Stewart, Brandon

DB • 2007-08

DE • 1974

FB • 1957

1970

Stewart, Ron

Stewart, Ron

Stewart, Silas

DI • 2021-22

Stewart, Tony

Stocks, Arnie

Stone, Daren

HB • 1951

IB • 2011

Stone, Don

Storme, Todd

DB • 2018

DI • 2012

OG • 1992-93

Stover, Michael

Strode, Woody E • 1948-50

Strong, Brian

OL • 1984-85

St. Pierre, Tim

FB • 2011-15

Sturm, Jerry

T • 1959-60

Suderman. Dick

Sullivan, Murray

BB • 2008-09

Sumner, Terry

HB • 1952

Sutton, Don

Summers, Demetris

E • 1964-68,

1970-72

E • 1952

Stoudermire, Troy

HB, T • 1959-61

RB • 1993-95

QB, P • 1967-68,

Stewart, Gordon

C • 1963-65

QB • 2022



Ulmer, Mike DB • 1981

Uperesa, Tuufuli OL • 1975



Valdes, Al HB • 1956-58

Van Belleghem, David S • 1998

Van Burkleo, Bill DB, P • 1971

Vander Kelen, Ron QB • 1968

Vasquez, Luis DL • 2012

Vaughn, Gerald DB • 1993-95

Vaughn, Terry WR • 1995-98

Vaughters, James DL • 2017-18

Vavra, Greg QB • 1984-85

Viccars, Bob TE • 1975-81

Victor, Azeem

Vital, Lionel



Wacker, Louis HB • 1956

Waddy, Jude LB • 2005

Wade, Michael WR • 1984 Wagner, Lowell

HB • 1954 Waite, Rob

DL • 1982 Walden, Jim

QB • 1961-62 Walker, Danny

WR • 1979 Walker, Dell BB • 1984

Walker, James DE • 1985-86

120

Walker, Kenny DE • 1994-95 Walker, Lewis RB • 1984-85

> Walker, Merv DB • 1979-82 Walker, Tom

G • 1963 Wall, Jamar

DB • 2012-19 Wall, Titus

DB • 2022 Wallace, Darrell

RB • 1990 Wallace, Victor WB • 1983

Walls, Lenny DB • 2008

Walsh, Don G • 1953-55

Walter, Matt RB • 2012-15

Walton, Shane DB • 2005

Wardein, Del QB, FW, K • 1947

Ware, Sean

Warlick, Ernie

Warnock, Kent DE • 1987-92

Warren, Antonio RB • 2001-02

Warren, Kirby RB • 1987

Warren, Peter F • 1966

Washington, Dick HB • 1957-58

Washington, Tony OL • 2011

Washington, Trumaine DB • 2022

Watrin, Ray

Watson, Anthony

Watson, Craig OG • 1988-89

Watson, Derek RB • 2009

Watson, Gerald FB • 1968-69 Watson, Ken DB • 1991-93

Waugh, Howard HB • 1954, 1957

Way, Guy T • 1952 Wayne, Clinton

DL • 2001 Weaver, Walt

HB • 1962 Webb. Dee

DB • 2009 Werth. Bill

T • 1945 Weselowski, Dick

FB • 1973-76 West, Dave HB • 1951-52

West, Ed QB, HB • 1956

West, James LB • 1982-84

West, Joe R • 2012-16

Westerman, Jabar

Westlake, Bob

Wheeler, Ron

White, Alvin (Seth) QB • 1980

White, Ed FB • 1973

White, George LB • 2003-06

White, Marvin LB • 2012

Whitehouse, Dounia DB • 2005

Whiteside, Aston DL • 2017 Whitney, Ken

OT, DT • 1992 Wicklum. Dan

LB • 1989-91 Wiggan, Derek DL • 2015-19, 2021-22

Wiggins, Brian WR • 1993-94

Wilburn, Steve

Wilcox, Gerald SB • 1997

Wilkens, Terrence WR • 2005 Williams, Aaron DL • 2002 Williams, Chris Willis, Larry

Willis. Odell

DI • 2009

Wilmot, Fred

Wilson, Greg

R • 2015-16

Wilson, Mel

C • 1949-51

DHB • 1976

Wilson, Melvin

Wilson, Raheem

Wilson, Spencer

DHB • 1968-72

Wimprine, Danny

Wirkowski, Nobby

OL • 2011-18

Wilson, Terry

QB • 2005

DT • 1968

Winton, Norm

OB • 1957-59

Woodlief, Doug

Woodlock, Gerry

1972

G • 1945-47

Woodruff, Tony

WR • 1986-87

HB • 1964-66

Woodson, Anthony Jr.

Woodson, Anthony

LB • 1985-86

Woodson, Ben

Woodward, Doug

Woodward, Rod

Worman, Rick

Worthy, Fred

Woznesensky, Lyall

DF • 1979, 1984

DI • 1985

Wusyk, Bill

Wyatt, Bob

OR 1945-48

OHB • 1972-73

Wylie, Harvey

HB • 1956-6

QB • 1986-88,

OHB • 1967

OB • 1982

DB • 1977

1990

Woods, Ted

1968-69

RB • 2017

DB • 2019, 2021-22

HB. K • 1948

WR • 1986-89

Yakunin, Alex

Yamauchi, Joe

FB • 1955-56

Yausie, Jeff

DB • 1988

T • 1960

Yeow, Cam

IB•2006

Yli-Renko. Kari

OT • 1985-87

Young, Andre

Young, Antwone

DL • 2002-04

Young, Perry

Young, Sam

DB • 2003

Young, Trey

OL • 2022

Zeno, Marc

WR • 1989

FB • 1992-94

Zickefoose, Chuck

C. I B • 1957-58.

Zerr. Blair

1965-68

Ziegler, Bill

BB • 1976

Zivkovich, Lou

• 1961-64

Zizakovic, Lubo

Zizakovic. Srecko

position unavailable

DI • 1994-95

DT • 1990-95

Zubedi, Farwan

WR • 2001

LB, DB • 2005-07

Zamora, Jonathan

LB • 2022

I B • 1983

Yelverton, Bill

OL • 1999 Williams, Dan III B • 2021

Williams, Darius

Williams, Dave QB • 1976 Williams, Dominique

RB • 2017 Williams, Ed

Williams, Garry OL • 2015

Williams, Gary HB • 1958

Williams, Jeremy DB • 2014

Williams, John OHB • 1967

Williams, John RB • 1988

Williams, Jonathan RB • 2013

Williams, Keron DL • 2006-07

Williams, Khary DB • 1999

Williams, Kobe DB • 2021-22

Williams, Lafann DB • 2000

Williams, Len QB • 1995

Williams, Payton DB • 2002

Williams, Quency DE • 1987-88

Williams, Reggie WR • 2008

Williams, Sadrick DB • 2006-07

Williams, Shomari DL • 2015

Williams, Terry DL • 2017-19

Williams, Tyrone WR • 1995

Williams, Ucambre OL • 2016-19, 2021 Williams, Zack OL • 2019, 2021-22

Willingham, Don

BB • 1974

ALL-TIME NUMBERS 1945-2022

Includes all players who have played regular-season and/or playoff games for the Stampeders and the years in which they saw action.

Current players in red (as of June 5, 2023)



Ezzrett (Sugarfoot) Ànderson 1949-53



1989 Tom Porras 1989-90 Steve Taylor 1991-92 Marcus Crandell 2001-04 **Henry Burris** LaMarcus Coker 2012 Jonathan Hefney 2013 Lin-J Shell 2014 Lemar Durant 2015-18 Hergy Mayala 2019, 2021 Elie Bouka 2022 John (J.T.) Hay 1979-88 Ulyses (Junior) Thurman

1989-94 Terry Vaughn 1995-98 Scott McKenzie 1999 Oteman Sampson 1999-2000 Kevin Johnson Ibrahim Tounkara 2001-02 **Davis Sanchez** 2003 William Fields 2004 **Ronney Jenkins**

Scotty Anderson 2006 Jermaine Chatman 2007 Duncan O'Mahony 2007 .lo.luan Armour 2008 Tevo Johnson P.K. Sam 2010 Larry Taylor 2011-13 Jock Sanders 2014 Tim Brown 2015 Adam Thibault 2016-18 Romar Morris 2019 Nick Statz 2021

Jonathan Moxey

F Ron Rohinson 1980-81 Darcy Krogh 1981 Alton Alexis 1981-82 Phil Charron 1984 **Bufus Cox** 1985 David Lee McCrary 1987-90 Erroll Tucker 1991-92 Douglass Craft 1993-94 Jackie Kellogg 1995-96. 1998-2001 Chris Lewis 1997

Kelly Malveaux 2001-03 Terrence Moore 2004 Wes Lysack 2005 Anthony Malbrough 2005 **Coby Rhinehart** 2006 **Rvan Thelwell** 2007-10 Greg Fassitt 201

Brad Sinonoli 2012-14 Jeff Fuller

Taylor Reed Patrick Levels 2017-18 Ivan McLennan 2019



Darrell Moir 1979-85 Brent Matich 1080-01 **Doug Brewster** 1992 Darrvl Hall 1996-2000

Scott Deibert 2001-05 David Corley 2006 Julian Battle 2007-08 Will Proctor 2008

Drew Tate 2009-16 Micah Johnson 2017-18 Fric Rogers **Richard Leonard** Cameron Judge



1948-52

e Jack Lawrence 1945-46

Harold Musarove 1947 Craig Juntunen 1978 Rob Forbes Gerry Dattilio 1982-83

Lewis Walker 1984-85 **Glenn Harper** 1986-88 Anthony (Tony) Hunter 1990 Mark Guy 1991 Greg Frers 1993-95

Danny Barrett 1996 Jackie Kellogg 1997

Jason Clemett 1998-99 Antonio Warren 2001-02 Kamil Loud 2002

Kamau Peterson 2003 Lawrence Phillins 2003 Victor Ike 2004 Stephane Fortin Nate Terry 2005 Matt Grootegoed 2007-09 Rob Maver

2010-19 Tre Roberson 2021

Dave Queen

1946 Jack Sweeney 1946 Don Bickell 10/7 Mel Wilson 1949-51 **Ross Taylor** 1951 Paul Lea

1952 Paul Frise 1053 Joe Pisarcik

1975-76 Rohin Harber 1977-78 Lepoleon Ingram

1080-83 **Bernard Quarles** 1984

Grea Fieger 1985-86 Marc Lewis

Darryl Hall 1990-92 Jeff Garcia

1994-98 **Heath Rylance** 1999 Mike Cawley 2000

Ben Sankey 2001, 2008 Kevin Feterik 2002-03

John Grace 2004-06 Tony Bua

2007 **Kevin Garrett** 2007 Dwaine Carpenter Eric Frase 2010-13 Junior Turner 2014-19 **Ramon Richards** 2021 Javien Elliott

2021-22 •



1981 Phil Kessel 1982

Danny Barrett 1983-85. 1989-91 Spencer Jackson 1985 Greg Knox 1992-98

Marcus Dowdell

1999 Dan Dislev 2000 Kamau Peterson 2002 Charlie Hebert 2004

Cornelius Anthony 2005-07 **Richard Karikari** 2008

Siddeeq Shabazz 2010 Daren Stone 2011 Fred Bennett

2012-16 Jarrett Bush

2017 **Emanuel Davis** 2018

DaShaun Amos 2019, 2021 **Nick Statz**



1976 Wavne Allison 1977 **Bill Bowerman** 197 Mark McDonald 1978 Mike McTaque 1979-84 Doug Ploen 1985 Jeff Tedford 1986 **Derek Holloway** 1988 Mike Siroishka 1988

Terrence Jones 1989-91 Steve Taylor

Kevin Allen 1005 Bernard Holmes

Aldi Henry 1997-02

2004-06 Jon Cornish

Nick Arbuckle 2018-19

2022



1946 **Riley (Rattler)** Matheson 1949-50 Roy Jenson

Joe Kapp 1960-6Bob Sawver

.lim Walden

Dave Williams

1993-94

1996

Pascal Masson

Folarin Orimolade



Lionel Gundry-White 1945 Larry Havnes

1951-53 1961



1961 **Bill Britton** 1962-64 Howard Starks 1966 1969-75 John Williams 1967 Jeff Atcheson 1968 Tom Sherman 1976 John J. Jones 1976-77 Joe Colvey 1977 James Sykes 1978-83 Sammy Greene

1984

Dave Retherford 1984

> Rob Bresciani 1985-86

Tony Woodruff 1986-87

ISTORY

ALL-TIME NUMBERS

Carl Fodor 1987-88

Marc Zeno 1989 Albert Thomas

1990 **Charles Anthony**

> 1991 Jerry Kauric 1991

> > **Tony Martino** 1992-2000

Oteman Sampson 1999

Javson Brav 2003 Lawrence Phillips

Nate Terry 2004

Brett Ralph 2005-09 Malik Jackson

2010-13 Joshua Bell

2014-1

Trov Stoudermire 2018

Courtney Stephen 2019

Raheem Wilson 2021

Gene Cichowski 1960-61 Eagle Day 1961-66 Walt Weaver 1962

Ron Stewart 1967-68, 1970 Bill Redell

1969 Jim Lindsey 1971-73

Gerald Kunyk 1975 Brian Gervais

1977 **Ronnie Rowland**

1978

1995

1005

2003

2004

Clinton

Tim Petros

Shawn Moore

Len Williams

Greg Frers

Keith Smith

Greathouse

121

1998-02

1984-90

ALL-TIME NUMBERS FIISTOR

1086 Mark McLoughlin 1988-03 **Clare Exelby**

Sandro DeAngelis

Juwan Simpson

2005-09

2010-15

2017-18

2018-19

Jake Maier

5

Jerry Searight

Frankie Albert

Greg Vavra

Alvis Satele

1984-85

1945

1953

Ricky Stanzi

Montell Cozart

1960 Larry Robinson 196 Jim Walden 1962 Walt Weaver 1962

Doug Elmore 1963 Jesse Branch

1964 Peter Liske

1966-68, 73-74 Larry Lawrence 1970 **Bill Hogan**

1972 Joe Pisarcik 1974

Karl Douglas 1974-75

John Dilworth 1976

Bobby Grupp 1977

.lim Harris

Kelvin Kirk 1978-80

John Holland 1981

Bernard Quarles 1083

Larry Hoque 1984-88

Moustafa Ali 1990

Gilbert Renfroe 1991

Aaron Ruffin 1992

Dondre Owens 1994-95 David Van

Belleghem 1998

Rock Preston 1999-2000 Pat Barnes Danny Derricott

2003 Wes Lysack 2003

Cory Paus Tommy Denison 2004 **Burke Dales** 2005 Danny McManus 2006 Ben Sankey 2007 **Milt Collins** 2008-11 Matt Walter 2012-15

Roy Finch 2016-17 Sean Riley 2021

Shawn Bane 2021-22



1950 Lynn Bottoms 260 Lovell Coleman 1960-62 Larry Robinson 1962-74 Eugene Thomas Ron Hopkins 108/-01 Rick Worman 1986 Frank Russell 1996 Dave Dickenson 1997-2000,

2008 Marcus Bradlev 2003

Sam Young Michael Souza 2004 **Danny Wimprine** 2005 **Barrick Nealy** 2007 **Cody Pickett** 2010 Brad Sinopoli 2011 Kevin Glenn **Casev Pachall** 2014 Andrew Bucklev

2016-17 Eric Rogers Michael O'Connor 2021

Tommy Stevens 2022



George Herring 1962 Larry Robinson 1963 Lu Bain 1964-66 Art Froese 1967-68 Wayne Holm 1970

Bill Van Burkleo Dick Weselowski 1973-76 John Hufnagel 1976-79 Jim Burrow 1980 Mike Kirkley 1982 **Phillip Carter** 1984 **Rick** Johnson 1985-88 **Howard Fields** 1989 **Bob Torrance** 1991-92 **Henry Burris** 1997-99 Troy Kopp **Kevin Feterik** 2001 Darnell Kennedy 2002-03 Scott Milanovich 2003

Tyler Tomich 2003 Tommy Jones 2004 Josh Harris 2005 **Burke Dales** 2006-11 Marquay McDaniel

2012-17 **Rovce Metchie** 2018-19, 2021 Natrell Jamerson



1965-67 **Rudy Linterman** 1968-77 Andre Johnson **Billy Hardee** Danny Walker 1979 Bruce Threadgill 1979-82 Dell Walker 1984 Joe Barnes 1985 **Rick Worman** 1987-88, 1990 David Den Braber 1080 Marvin Coleman 1994-2000 Lukas Shaver 2001 Ben Sankey **Terrence Carroll** 2003

Khari Jones 2004 Jason Gesser 2005 Akili Smith 2007 **Barrick Nealv**

2008-09

Daryll Clark Michael Bishop

Maurice Price

Cunningham

Skye Dawson

Marvin Ross

Dominique

Larry Brihm

2019 202

Dionté Ruffin

1975-76

Markeith Amhles

Williams

2012-14

Sederrik

2015

2015

2017

2017

2018

2012-19, 2022

Bo Levi Mitchell

Wayne Aiken 1960 Gene Filipski 1960-61

Clarence Childs 1961 **Bobby Taylor**

1961 .lim Dillard 1962-64 Ken Danchuk

1965 Greg Polamountain 1966 Peter Warren

1966 **Bob McCarthy** 1967-70

.lon Henderson

Cvril McFall 1974-78 **Robert Sparks** 1979-80

Mike Hawkins 198 **Rick Massie**

1984

Dwight Beverly 1985-86

Chris Major 1987-89 Anthony Parker 1990 **Doug Flutie** 1992-95 Marvin White **Brvant Moniz** 2014-15 Matt Bucknor 2016 Dwavne Norman Bakari Grant Malcom Lee 2021

Peyton Logan



Harvey Wylie 1960-64 Jeff Atcheson

1965-68 **Dave Crabbe** 1969-7 Paul Knill 1973

Rick Galbos 1973-77 Scott Crawford

Alex Morris 1977-78 Paul Pearson

1978 Alvin (Seth) White 1980

Mike Levenseller 1983-84

Darrel Toussaint 1983, 1987

Ken Miller

1985-86 Gary Allen 1986 **Derrick Taylor** 1988-89 Phil Collins 1991 Eric Mitchel 1991-92 Greg Eaglin 1993 Tony Stewart 1994-95 Jean-Agnes Charles 1996 William Hampton 1997-99

Scott Regimbald 2001-04 **Randy Bowles** 2004 Joffrey Reynolds

2005 Adam Berger 2013-16 2018

Anthony Woodson Jr. 2017 Raheem Wilson 2019, 2021

Dave Anderson 1952 Peter Muir 1953 Wayne Aiken 1960 **Bill Bell** 1960 Dick Clark 1960 Ed Buchanan 1961 **Clarence Childs** 1061 **Ray Matthews** 1961 Bob Sawyer 1961 Jim Walden 1961 **Garv Poage** 1962 Lovell Coleman 1962-67 Terry Wilson

1968-72 Tom Forzani 1973-83 **Tommy Scott** 1984



Terry Sumner 1952 **Bob Franks**

1953 Dennis Mever

1975-77

Rome 1985-86 Garv Allen 1987-88 John Wiliams 1088 Keyvan Jenkins 1990-93 Tyrone Edwards 1995 J.P. Izquierdo 1997 Yudonn Biassou Raymonn Adams 2002 Joev Boese 2003-06 Shannon James 2006-09

Darrell Smith

Bill Mintsoulis

Anthony (Tag)

1982-83

1984

Jabari Arthur 2010

Junior Turner 2011-13 Alvin Bowen

2014

William Langlais 2015-19, 2021-22



1960-61

Ted Duncan Jock Hannabach 1961 **Bobby Taylor** 1961-65 Mike Grav 1966 Frank Andruski 1967-73 Ozell Collier 107/ Melvin Wilson 1976 Tom Reimer 1978-81 **Ray Crouse** Greg Peterson 1984-92

Saladin McCullough **Ronney Jenkins**

2004 Don McGee 2005

Ken Simonton

Deon Murnhy Brandon Isaac

2011 Keenan

MacDougall 2012-14

Joe Burnett Tav Glover-Wright 2018 Jamari Gilbert 2019

Cody Grace



Donald (Donnie) Harris 1985 Erik Kramer 1988 Allen Pitts

1991-2000

Ben Woodson

Gene Beard

Jesse Mims

Mike Logan

Larry Leathem

Victor Anonsen

Doug Woodward

Ken Johnson

1978-81

Craig Ellis

Terry Leschuk

Emanuel Tolbert

Anthony (Tony)

Karl Anthony

Bob Torrance

1990-93

John Kalin

Mike McCov

Ben Sankev

Brock Balog

Mike Juhasz

Calvin Bannister

2003-05

2007-08

1997

1999

2001

1971-73

1975-76

107

1978

1982

1983

1983

1985-88

Cherry

1990

Ron Vander Kelen

1967

1968



Dave Turner 1946 Ed Mitchell 1960 Bill Miller 1960-64 John McMurtry 1961 Paul Dudley 1964-65 Terry Evanshen 1966-69 Leo Taylor 1970-71 Billy Taylor 1972 Henry Copeland 1973 Don Willingham 1974 Dave Campbell 1975 **Randy Ragon** 1975 **Bob Hornes** 1976 Matthew Reed 1977-78 Doug Battershill 1979-84 Lionel Vital 1086 Kirby Warren 1987 Shawn Faulkner 1988-89 David Sapunjis 1990-96 Milo Lewis 2004 Lawrence Deck 2005 Wes Cates 2006 Brandon Stewart 2007-08 Keon Raymond 2008-15 Tommie Camnhell 2016-17 Don Jackson 2018-19 D.J. Killings 2021 Daniel Amoako 2022 Dean Griffing 1945-47 **Bill Pattemore** 1948 Norm Hill 1948-50 Bob McKay

1951-52 Rill Kushnir 1954 George Tait 1960

Barry Cyr 1960-61

Henry Huth 1962-64

Bill Goods 1965-67

Rudy McClinon

Al Burleson

1976-81

1976

Gerald Watson 1968-69 Fritz Seyferth 1972-73 Mark Herman 1973 Blain Lamoureux 1975 Larry Cates 1974-76 Rod Woodward 1977 Mery Walker 1979-82 Waymon Alridge 1983 Robert Turner 1987 Willie (Butch) Caston 1989 **Darrell Wallace** 1990 **Tony Stewart** 1993 Kim Phillips 1995 **Ricky Bell** 2001 Anthony Malbrough 2002-0 Omar Evans 2004 Jacoby Shepherd 2005 **Crance Clemons** 2006 Rob Cote 2007-17 Dagogo Maxwell 2019 Marcelis Branch 2021 Jim Morris 1945 Pat Cassidy 1946 Al Hammond 1947 Pete Thodos 1948-49, 1952-53 Bruce Richardson 1950 Arnie Stocks 1951 Earl Lunsford 1960-63 Art Baker **Bill Gaskins** 1966-67 **Rick Shaw** 1968-69 Uriel Johnson Reggie Holmes 1971-72 Leon McQuay 1973 Willie Burden 1974 Rob Pvne 1974

Richie Hall 1983-87 Tony Spoletini 1989, 1991 Alfred Jordan 1995-97 Terrence McEvans 1998 Fric Sutton 1999-2000 **Payton Williams** Matt McKnight Brandon Haw 2007 Brandon Browner 2007-10 Johnnie Dixon 2011 Jeff Hecht 2012-16 Tunde Adeleke 2017-18 Jonathan Moxey 2019, 2021 Josiah Schakel 2022 Jimmy Gilkes 1945 Dave (Steaky) Adam 1946-48 lim I anoford 1949-51 Murray Sullivan 1952 Ron Morris 1960-61 Fd Buchanan 1961-63 Jesse Branch 1963 Bill Harris 1964 Jack Truran 106/ Willie Ross 1966 Jim Silye 1969-7 Don Moulton

1972-75 Chris Skopelianos 1976 Eddie Richardson 1977 Terry Irvin 1977-83, 1987 Melvin Jenkins 1984-86 Andy McVey 1987 Scott Flagel 1988 Kennard Martin 1989 Jamie Townsend 1989

Art Malone 1990 Duane Dmvtrvshvn 1993-94 Farrell Duclair 1996-98

10/5 Bill Pullar 1946-48 Ken Cox 1949 Joe Turmer 1949 Frankie French 1950 **Bill Petrow** 1951 Stan Heath 1951-52 **Bill Larochelle** 1953 Larry Giles Darrel Touissaint 1982 Scott Bissessar 1985 **Dwight Beverly** 1988 Paul Clatney 1990-92

Craig Brenner 1994-95 Eddie Davis 1996-2000 William Fields 2001-03 Dounia Whitehouse 2005 Tony Tiller 2006 **Dwaine Carpenter** 2007-08 John Fuhanks 2009 **Rav Cheatham** 2010 **Geoff Tisdale** 2011 Jamar Wall 2012-19, 2021



Hal Harrison 1945-47 Cliff Kliewer 1948-50

Dave West 1951-52 Garv Mueller 1976

Bobby Joe Easter 197 Lou Harris 1977

Shadwick (Shad)

Lafann Williams

Jahi Henlev

Larry Austin

Criss

1999

2000

2003

2004

Christian

Simmerling

J.R. Ruffin

2006-07

Coby Rhinehart

Brandon Smith

2008. 2010-19

Brad Muhammad

Norm Sanderson

Danny Bass 1981-83 Jim Jauch 1989 Kenton Leonard 1991-97 Khary Williams 1999

Joe Barnes 2001-02 **Charles Assmann**

2003-04 Craig Carr 2005 Sadrick Williams 2006-07 Tray Blackmon

Brandon Isaac 2010 Rene Paredes 2011-19, 2021-22



Bill Wusyk 1945-48 Keith Bennett 1950-53 **Bob Paremore** 1967-68 Howie Schumm 1969 Ward Smith 1969 **Hugh McKinnis** 1970-7 Silas McKinnie 1973 Fd White 1973 **Bill Ziegler** 1976 John Palazeti 1977-81, 1983 **Darryl Smith** 1982 Peter Raeford 1985 Yorg (Mike) Gromer 1986 **Duane Forde** 1991-92 Roger Reinson 1994-99 **Dashann Austin** 2001 Wes Lysack 2004.2006-10 Ben Kelly 2005 Demetrice Morley 2011-13

Jeff Fuller 2013-14 Brandon McDonald

2015 Jasper Simmons 2015 Jamar Wall 2016 Tay Glover-Wright 2017 **Calvin McCarty** 2021

Tre Roberson 2018-19, 2022



Buchanan 1945 Irvine Kelsey 1945 Jerry Searight 1946

Butch Roberts 10/7 Jim McGill

1948 Ian McTavish 1950

Ed Champagne 1951 Guy Way 1952

Allan Passman 1953 Jesse Branch

1963 Earl Lunsford 1963

Ted Woods 1964-66 1968-69 Greg (Gig) Perez

Bob Wyatt 1972-7 Moody Jackson 1974

Rav Odums 1977-84

Darcy Kopp 1986-92 **Damon Smith** 1994

Kelvin Anderson 1996-2002

Joffrey Reynolds 2004 David Allen

2005-06 **Crance Clemons**

2007 Derrius Brooks 2012-13

Brandon McDonald

2014 Tevaughn Campbell

2015 Osagie Odiase 2016-17 **Romar Morris**

2018 Asnnel Robo 2019

Roc Thomas 2021 Titus Wall

2022



Herh Snowden 1945 Dave Rerry 1946-51 Don Beatty 1952 Frank Smith 1953 Jim Crotty 1963

Art Johnson 1963-65 Len Sparks

1966-67 Dave Cranmer 1968-70 **Barclay Allen** 1972 Jim Silye 1973-75

Doug Falconer 1977-78 **Bichard Crumn** 1979

Leo Lewis 1980

Brett Davis 1982

Peter Eshenko 1984

Dwight Edwards

1985 Larry Mason 1985

Rvan Potter 1986

Mass Geremia 1987

.leff .lohnson 1988

Lorenzo Graham 1989

Ken Watson 1991-93

Steve Mattison 1995

Raymond Biggs 1999-2000 Kelly Lochbaum

Dashann Austin

2002 Mike Mahonev 2004

Trey Young

Dwight Anderson 2008-10

Chris Randle 2012-13

Hugh Charles 2014

Shomari Williams 2015

Jerome Messam 2015-17

Fric Mezzalira 2018-19

Nick Holley

Bailev Devine-Scott 2022

Gordon (Gobbo) Gilkes

1945-46 Harold Duquid 1946 Jack Holdsworth 1947

.lim Dobbin 1948 Jim Mitchener 1948

Barney Bjarnason 1949-52 Bill Ewing 1953

ISTORY ALL-TIME NUMBERS

ALL-TIME NUMBERS FIISTOR

Matt McKnight 2003 Joey Bonaventura 2004 Tony Stallings 2005 Gilles Lezi 2006 Lamont Brightful **Funtaine Hunter** 2008 Fernand Kashama 2009 Jesse Lumsden 2010 Tad Kornegay 2012 Martell Mallett 2014 **Tory Harrison**

Bill Palmer

Karl Braun

Kevin Neiles

Freddie Sims

Andy McVey

Shawn Daniels

Duane Forde

1996-2000

Kent Ring

2001

1988-93

1994-95

Les Kaminsky

1976-77

1984

1986

1986

1986

2015-16 Ante Milanovic-Litre 2017-19, 2021 Dedrick Mills



Terry Tarves 1945-47

Fritz Hanson **Gerry Duguid**

1952 John Henry Johnson

1953 **Michael Higgins** 1981

Sammy Greene 1984

Eric Emerv 1986

Tony Pierson 108

Dan Wicklum 1989-91

Dione Tyler 1996 Jason Clemett

1997 Scott Regimbald

Otis Flovd 2001-03

Javson Brav 2002 **Bill Chamberlain**

2010

124

2004 Lenny Walls 2008 Johnnie Dixon Tim St. Pierre 2011-14 Shaquille Richardson

> 2016-17 Ka'Deem Carev 2019, 2021



Bill Miller 1945, 1947 Cam Millar 10/6 Fred Wilmot 1948 Bob Mike 1952 lim Caldwell 1954 Mike IIImer 1981 **Robert Turner** 1986 .leff Yausie 1988 Lou Cafazzo Blair Zerr 1992-94 I eonard Jean-Pierre 1997 Ibrahim Tounkara 2000 Lawrence Deck 2001-03 Jeremy Pearl 2004 Willie Byrd 2008 Kenny Pettway 2012

Glenn Love 2013-16

Cory Greenwood 2018-19 2021 Darius Williams



Rube Ludwia 1946-48 Jim Powell 1949 **Bob Standen** 1949 Doug Reid 1950-51 **Calvin Green** 1952 Glen Christian 1953 Harry Kruger

1981-83 Marshall Hamilton 1984

Matt Finlay 1987-95 Anthony Prior 2000-01, 2003 Marc Calixte 2004-12 .lonathan Williams 2013 Jeremy Williams 2014

Maleki Harris 2015-18

1946 Eugene Fitznatrick 1947 Les Lear 1950 Bruce Green 1987-88 Curtis Johnson 1991 Doug Davies 1992 Gerald Vaughn 1993-95 George White 2003-06 J.R. Ruffin 2008

Abu Conteh

Evan Foster

Filiot Graham

Steve Logosz

Ι.

2019

2019

2021-22

Dee Webb 2009 Quincy Butler 2011 Buddy Jackson Terry Williams 2017-19 Parnell Motley 2022



1946 Don Johnson 1947 Bruno Geremia 1987-88 Doug (Tank) Landry 1988-89 Doug Davies 100

Marc Dube 1992-93 Aaron Hall 1996 Willie Fells 2001-03 Marc Mitchell 2004-06

Charleston Huahes 2008-17 **Brad Cowan**

Jack Hobbs

1945 Harry Hobbs 1946 -47 Chuck Anderson 1948 Paul Alford 1951-52 Bert Clark 1953 Harry (Auby) Anderson 1954 Jerry Coody

1954

Jim Furev 1958 Garrett Doll 1986 Ronnie Amadi 2009 Mike Cornell 2010 Sam Scott 2011 Dexter Janke 2015-17

DaShaun Amos 2018 Nate Holley

Shawn Lemon 2013-14 2021-22



Ronnie Fish 1945 Bill Alexander 1946-47 **Clare Roonev** 1947 l en Hill

1948 Les Lear 1948-49 Herb Sweder 1949

Don Avery 1050 Gil Steer 1951-52 Roh Levenhagen 1953 Dennis Coleman 1972-73 Gary Mueller 1976 Anthony Dickerson 1978 Mark Moors 1981-82

> Kerry Berryman 1984-85 Brian Pillman 1986

lan James 1989

Anthony McClanahan 1995-98 Wavne Blair

1999 Kent Rina

2000 Hassan Probherbs 2003

lermaine Chatman 2005-06 Sean Manning

2007 LaMarcus Coker

Wilkerson DeSouza Adam Thibault 2014-15 Cordarro Law 2016 2018-19

Mike Rose



1945 Mert Klippert 1946 **Del Wardien** 1947 Woody Strode 1948-50 Mike Bilan 1950 Ed Barry 1951 **Bob Bryant** 1952-53 Shane Walton

2005 Khalid Abdullah 2006 Mike Labinjo Lyle Green

Deron Mavo 2012-17 **Chase Middleton Rvan Gomes**



1945 Gerry Woodlock 1945-47 Norm Carter 1948-50 Johnny Bright 1952-54 Brandon Haw 2006 Saleem Rasheed Derek Watson **Clifton Smith** 2013 Max Caron 2016 Marcus Ball 2019 Charlie Moore



Norm Sanderson 1946 Mel Milbreath 1947 Don Hover 1980 John Prassas 1981 Larry Hogue 1983 Joe DeForest 1988 Mark Singer 1990-92 **Raymond Biggs** 1995-98

Kevin Johnson 1999, 2001 Marcus Bradley 2000 Wesley Robertson 2004

Cam Yeow Justin Phillips 2007-13 Ben D'Aguilar

2014-17 Kenneth Olugbode 2017 Simon Gingras-Gagnon

2019 Silas Stewart



Harry (Auby) Anderson 1945-49 Mike Bilan 1950-52 **Bob Mike** 1953 Don Loney 105/ **Ray Baillie** 1955 Duke Cook 1956 John Borger 1957 Jim Furey 1958

John Matsko

1959 Kurt Burris 1960 Morgan Clark 1960 **Glen Harding** 1961 Jacki Simpson 1961 Willie Hector 1962 Hal Krebs 1963-67 Racil Rark 1970-77 **Billy Jackson** 1988 Vernell Quinn 1989 Michel Dupuis

2002-03 Sebastian Roy Walter Spencer 2006 Mike Botterill

2009 Davanzo Tate Gerald Commisiona Karl McCartney 2010-15 Julian Wilson 2017

Dexter McCoil 2019 Kurtis Grav 2021

Trumaine Washington 2022

1946



Chick Chikowski 1948 Art Scullion 1960 Dave Shaw 1961

Wally Stephens

194

Chuck Zickefoose 1965-68 Larry Tittley

1976-79 Mark Nelson

1980-82 **Ron Hopkins** 1983

Lester Harper 1984

Jason Clemett 2003

Robert McCune Donovan

Robinson 2012

Charlie Power 2014-19 2022



George Alexander 1945-47

Bert lannone 1948-49

Gordon (Porky) Brown 1950-51, 1953

Cliff Cvr 1952

Rov Jenson 1955

Lamar Leachman 1956

John Prendergast 1956

Bill Jennings 1957

Chuck Zickefoose 1957-58

Bob Griffin 1050

Dale Parsons 1960-66

Fred James 1968-75 Andy Jonassen

1976-80 Larry Barker

1982 Andre Young

1983

Garrett Doll 1985 Neil Ternovatsky 2007-08

Tristan Black

Akwasi Antwi 2011-12 Alvin Bowen

Maalik Bomar

Corbin Sharun

Fraser Sopik

2013

2014

Keith Spaith 1948-53 Ron Capham 1969 John Reykdal 1970 Brian Clark 2004-07 Juwan Simpson 2008-09 Justin Conn 2011 Yannick Carter 2013-14 Cameron Ontko 2015 Wynton McManis 2017-19 Tom Schnitzler 2022 4 Bob Harrison 1945-46 Dave Tomlinson 1947-48 Frnie Choukalos 1949

Jim McGill 1949 Gordon Hogarth 1950 Bob Agler 1051 Herb Capozzi

1952 Vernon Quick 1953

Frank Balkovec 1988-89 Antonio (Tony)

Ficklin 2006 Pat MacDonald

Malik Jackson 2009

Sean Ware 2011

Cordarro Law 2013

Alex Singleton 2016-18

Lorenzo Jerome 2019 Yurik Bethune

Perry Young

Paul Rowe 1945-50

Stan Kaluznick 1950

Mel Embree 1951 Bill McMahon 1951 Bob Westlake 1952-53 Gordon (Porky) Brown

1954-60 Bill Johnson

1961 **Bill Crawford**

1961-64

Lanny Boleski 1965 **Billy Roy** 1968-70 **Roger Goree** 1973-74 Harold (Bubba) Bridges 1975 Evan Jolitz 1975-76 Ollie Bakken 1976-79 Norm Honely 1981 Mike Palumbo 1985 Lee Spivey 1987-88 James (J.R.) Dillard 1989 Kevin Powell 1990 Jay McNeil 94-07 Spencer Wilson 2011-18 Leon Johnson 2021 Bert Border 1946 Gordon Evans 1947 **Budy Singer** 1948-49 Doug Turner 1949 Dick Lynch 1950 .lim Dobbin Ken Moore 1951 Bill Pullar 1952-55 Floyd Harrawood 1956 John Prendergast 1956 Russ Thorman 1957 **Bob O'Neill** 1958-60 Ted Foret 1960



Liggins

1975

1976

1976

1977

1980

Granville (Grannv) 1968-73 Larry Carr Gary Campbell Tom Kudaba **Bill Norton** Brian McLaughlin Don Sutton 1985 Tom Humphrev 1978-79 1988 **Ray Nettles** 1989 Jeff Inalis 1980-84

Randy Ambrosie 1986-87 Donava Fann 1987-88 Rodney Lossow 1988

Alondra Johnson 1991-2003 Sean McEwen





1948 **Cedric Gyles** 1948 John Blyth

1960

1961

1962

1963

1963

1963

Bill Graham Hal Krehs Willie Hector Frank Thrasher Tom Walker

Don Stephenson 1963-65 Herb Schumm 1967-73 Mickey Doyle Dave Means Jerry Campbell 1976 Wayne Cuncic 1976 Miles Gorrell 1979-81 Rob Waite 1982

Brian Hitchings 1990 **Bobby Singh** 2007 **Riley Jones** 2017-19 Aaron Crawford



Jack Holdsworth 1946 Harry Langford 1954-58 Ron Allbright 1959 Randy Scott 1980 William Daniels 1981 Dan Skutack 1982 Harry Doering 1983 Gerry Hornett

Reginald Irving Greg Reynard

Pat Mahon Denny Chronopoulos

1995 Thomas Rayam 1999 Rahim Abdullah 2005-06 Edwin Harrison

2010-11 Mark Dewit

Brad Frdos 2014-18 Darnell Sankev

2021 Shag Smith



Bert Shantz 1945 Harold Raymond 1946-47

Dean Bandiera 1954-59 Alex Macklin 1955-56 Roh Gearv 1956 George Hansen Jim Christoff 1960

Len Skinner 1960 Ernie Danjean 1960-63

Jerry Campbell 1966-68

John Forzani 1971-76 Bob Lubia 1978-81

Wavne Harris. Jr. 1982

Rob Smith 1986-88 Robert (Rob) McDonald

1991-92 David Heasman 2000-03

Rilev Clavton 2006

Zac Carlson 2010 Paul Swiston

Pierre-Luc Caron 2016-19 Cassanova

McKinzy 2021



Bob Leatham

1946-48 Ken Keir 1949-53 Dave Tomlinson 1954 Bob Gearv 1955-57 Alex Macklin

1956

Doug Brown 1958-60 Wayne Harris



William Klym 1946-47 **Bill Kushnir** 1954 **Burdette Hess** 1955 Floyd Harrawood 1956 **Bill Horton** 1956 Tony Paiaczkowski 1957-65

Skippy Spruill 196 Mike Spitzer 1968 Craig McLeod 1971 Blain Lamoureux 1973 Tom Krebs 1979-83 Ted Milian 1083 John Coflin 1986-87 Doug Davies 1990-94 Shont'e Peoples

1998, 2000 Chris Hoonle Marc Calixte Scott Coe

2004-07 **Randy Chevrier** 2008-15

Jameer Thurman 2017-18, 2021-22



Ken Moore 10/6 **Bill McCourt** 1947 Bill Blackburn 1951-52 Anton (Tony) Momsen 1953 Rov Jenson 1954 **Bob Morgan** 1955

Oattem Fisher 1959 Ron Allbright 1956-60 Joe Carruthers 196 Fred Fleming 1962-65 Fred Forsberg 1966 **Rav Watrin** 1969 John Atamian

1970-72 Justin Canale 1973

Harold Holton 1974-78 Walter Ballard

Gilles

Archambault

Dick Huffman

1954-55

1956-57

1958-61

1962-65

1966

1967

1971-7

1976-77

1977-8

1986

Bob Martin

Reggie Lewis

Harold Hallman

Lorne Reid

Pat Holmes

Gus Kasapis

Fred James

James (Jim) Bond

1983-84 **Bob Polev** 1985-88 **Chris Burns** 1997 David De La Perralle 2005 **Billy Peach** 2013

Karl I avoie 2015



Don Walsh 1954-55 Jack Lamb 1956-59 Ernie Daniean 1960 Frank Thrasher 1963 Don Paquette 1965 Ed Bohjland 1966 Bob Lueck 1966-70 Marion Latimore 1972-74

James West 1982-84 Lou Cafazzo

1001-03 Thomas Ravam 2000-01

Travis Arnold 2004 Tyler Lynem

04-0 Antonio Hall 2008-09

Brander Crainhead 2014

Cam Thorn 2016-17

Ryan Sceviour 2018-19, 2021-22



1956 Jock Hannabach 1961

Robert Lee 1961

Bob Lubia 1982-85 Rocco Romano

1987. 1992-2000 Leo Blanchard 1988-91

Steve Myddelton 2010-13 **Randy Richards**

2015-18 Jonathan Zamora



STORY ALL-TIME NUMBERS

Joe Clausi 1990 Bruce Covernton 1992-96 Byron Thomas 1999 Paul Blenkhorn 2000-01

Samir Chahine

Randy Chevrier 2005

Derek Armstrong 2006-08

Dan Comiskey **Tony Washington**

201 Obby Khan

2012 Shane Bergman 2013-19



1954 Bob Morgan 1956

Eric Christensen 1957

Onie Bandy 1959-61 Roy Jokanovich

1962-64 Jerry McLurg

1965-66 Norm Winton 1968

Craig Koinzan 1969-74 William Lide

Larry Moore

Tuufuli Uperesa

Willie Thomas

Randy Besler

Tom Spoletini

Godfrev Ellis

Gerald Cadogan

125

1985-90

2005-09

2011

Randy Ambrosie

1974-75

1977-79

1983-84

1974

1975

1981

ALL-TIME NUMBERS FISTOR

Don Luzzi 1958-69 Dennis Kemp 1971 Gearv Murdock 1974-75 1977 Alan MacLean 1978 Ken Dombrowski 1979-81 **Randy Trautman** 1982-85 David Ponder 1986 Lloyd Fairbanks 1989 Pat Hinds 1991

Tom O'Brien

1957

Bobby Pandelidis 1994 Jung-Yul Kim

1996, 1998-99 Bobby Singh

2002-03 Seth Dittman 2004

John Comiskev

Jesse Newman 2008-09

Stanley Bryant 2010-1 Edwin Harrison

2012-15 Nila Kasitati 2018-19 2021



Lanny Boleski 1966-73 Lorne Sherbina

1974-77 John Malinosky 1978 Ron Paggett 1980-8

Rick Goltz 1983

Don Chumlev 1085 George Gilbert

1986 Jack Campbell

1987 Bill Henry

1991 Rohn Meyer 1996-99

David Pol

O'l ester Pone 2002-03 Steve Morley

2003 Jon Gott

2009-13 Pierre Lavertu

2014-16 Derek Dennis 2018-19, 2022



Doug Brown Chuck Quilter 1960 Ron Allbright

1961-67

Max Huber 1972-76 Ed McAleney 1977-83 James Walker

1985-86 Brian Belway 1986-87 **Craig Watson** 1988-89 Ken Moore 1991-94

Bruce Beaton Wayne

Drinkwalter 1996 Robert Robinson

1999 Jeff Pilon 2000-09 J'Micheal Deane 2011-13 Derek Dennis

2015-16 Justin Renfrow 2017-18

Ernie Choukalos

1946 Norm Dutton 1947 Jim Seymour 1949-51 Larry Cooper

Leo Sweeney 1953 Burdette Hess

1956-57 Jerry Sturm 1959-60 **Bill Yelverton** 1960 Harold Beatty 1961 Lou Zivkovich 1961-64 Roger Kramer 1965-70 Larry Dibbles

1973 Gordon Stewart 1974 Mark Moors 1980 Frank Kosec 1981

Jerry Dobrovolny 1983-84 Sean McKeown Mike Palumbo

1987-90 Taylor Robertson 2003-06 Ben Archibald 2008-10

Dan Federkeil 2013-17



Brian Strong

Rudy Phillips

1993-2005

2008-13

.

1953

1976

1976

1977

Dan Shaw

Kevin Molle

Kari Yli-Renko

Ken Whitney

Fred Childress

Chris Williams

Na'Shan Goddard

Roman Grozman

Justin Lawrence

2018-19, 2021

Dick Bradlev

Bob Redkey

Floyd Harrawood

Dave Kirzinger

Sean McKeown

Srecko Zizakovic

Bobby Pandelidis

Andrew Carter

Greg Schaefer

Dave Costa

Fabio Filice

Brett Jones

Ouinn Smith

2013-14

I ou Cafazzo

Todd Storme

1992-93

2002-03

1989-90

1952

1952

1953

1988

1991

1995

2004

2007

1978-86

1996-2003

Rob Lazeo

1983-84

1985-87

1992

1000

2012

2016

Bob Franks

Chuck Brislin

Mike Fanucci

2015

Jamie Crysdale

Dimitri Tsoumpas

Garry Williams

Zack Williams

2019 2021-22

1984-85 Fred Worthy

1985

1988

Rod Pantages 1948-49 Harry Langford 1950-53 Flovd Harrawood 1954, 1957 Tony Pajaczkowski 1955 **Brvan Burnthorne** 1056 Eric Christensen 1956 J.T. Seaholm 1958 l en Skinner 1959 George Hansen 1960-66 **Bob Trygstad** 1967 **Grant Cvitanich** 1972 Lloyd Fairbanks 1975-82 1990-91 Steve Wilburn 1983-85 Paul Palma Dan Ferrone 1989 Alovandro Gauthier 2005-06 **Garrick Jones** 2007 Tim O'Neill 2008-11 Stanley Bryant 2012-14 John Estes 2015 David Brown 2019 Bryce Bell



Ed Henke 1955 Tony Pajaczkowski 1956 Wes Ediger 1957 Walt Radzick 1958-59 **Dick Suderman** 1964-68 1970-72 Kevin Loorman Larry Moore 1976 Andre Roundtree 1976 **Ramsey Simmons** Jody Medford 197 **Mike Horton**

1979-80

1981-82

Franklin King

2017 Julian Good-Jones



Stan Kaluznick 1950-5 Norm Hill 1954 Bill McKenna 1955-56 Willie Roberts 1957 **Rae Ross** 1958 Dick Clark 1960 Ross Covle 1960 Bruce Claridge 1961 **Curry Juneau** 1961 Jim Furlona 1962-73 Bob Larsen 1975 **Bob Viccars** 1975-81 Ken Moore 1983 Raymond Biggs 1993-94 Latario Rachal 2003



Johnny Aguirre 1948-50 Jim Lipinski 1951 Henry (Hank) Derme 1952

Bob Branvan 1953 Tom Miner 1954-55 Bryan Engram 1956-58 Hal Newton 1958-59 Willie Rarher

Ed O'Bradovich 1961 Don Robb 1961 John Childress 1962 Bill McKenna 1963 Harvey Wylie 1964 Frank Budd 1965-66 Brian Marcil 1970-74 Dave Herbert 1973 Octavius Morgan 1974 **Rick Konopka** 1975-76 Jay Christensen 1986-88





1962-65

John Senst

1966

Frank Andruski

Henry Sovio 1975-76 Tom Chandler 1977

Miles Gorrell 1978 1982 Parri Ceci 1985

Ross McCallum 1952

Peter Petcoff 1953 Ezzret (Sugarfoot)

John Alderton 1956 Ernie Warlick 1957-61 Harold Beatty 1962 Pat Holmes 1962 Ron Payne 1963-69 Al Rankin

1971 Gary Kerr 1972

Blain Lamoureux 1974. 1977-78 Tom Higgins 1976

Scott MacArthur 1981

Bill Mintsoulis 1983 Stu Laird

1985-96



Herm Harrison 1964-72 **Bob Frazier**

107/ Peter Lazetich 1975

Johnny Owens 1976 Jim Baker

1976-78 Lyall Woznesensky 1979, 1984

Marshall Toner 1986-91 Joe Fleming

2000-01 2003-04 **Randy Chevrier**

Cordarro Law 2012



Frankie French 1949 **Royal Copeland** 1950-51 Bill McKenna 1959-61 Willie Barber 1961 Phil Lohmann 1962 Conrad Hitchler

1963 Jerry McLurg 1965

1954

1955

Don Luft



Art Scullion

1960 Jerry Janes 1960 Al Schlosser 1960-61 George Tait 1962

Don Cowie 1975



1960-61 John Borger 1956 John Prendergast 1957 John Bennett 1958 Pete Manning

Lemarcus Rowell

2008

Anderson 1954 Hal Reeves 1955 **Rill Pullar** 1956 1957-59

Jim Christoff Bruce Claridge 1963-64 Gerry Shaw 1965-74

Bernie Morrison 1978-88



Jack Meakin 1955-56 Jim Cain 1956 Jack Gotta 1956-59 Lanny Boleski 1965

George Carr 1966 Fred Forsberg

1966 Joe Forzani

4



Pat Claridge

John Helton 1969-78 Larry James 1982 Knox Culpepper 1985 Darrell Nicholson 1985 Mark Moore 1991 **Rodney Harding** 1996 Paul Blenkhorn 2001 Jeff Pilon 2001 David Pol 2001 Paul Cheng Tearrius George Tom Johnson 2009-10 Ben D'Aguilar 2013

Reuben Frank 2017

Willie Roberts 1955 Ed Simms 1956 John Pyeatt 1956-57 Hal Newton George Small 1981-83 Vince Goldsmith 1985-87 Joe March Robert Johnson

2002 **Ricky Lloyd** 2003 Alric Arnett 2013



Steve Brown 1073 Glenn Scolnik 1975 Greg Reynard 1988 Walter Ballard 1990-91 Frank Marof

1992-93 Darran Hall



Don Walsh Stan Heath 1954 Bill Stevenson 1955-57 Dick Washington 1957-58 Gene Filipski 1958 Kevin Simien 1991 Brian Wiggins 1993-94 Joseph Rogers 1997 Willis Marshall 1998-99 Kamil Loud 2001 Darnell McDonald Ted Alford Jeremaine Copeland 2005-09 Johnny Forzani 2010-12 Eric Rogers 2014-15 Jamal Nixon Marken Michel 2017-18 Aaron Peck 2019

Alex Yakunin 1955 Don Bailey 1956 Ronnie Knox 1956 Jim Finks 1957 **Cotton Davidson** 1958 Al Carmichael 1959 Bob Sawver Jamie Harris 1986 Stacey Dawsey 1988-89 Will Johnson 1989-96 Farwan Zubedi 2001 Sulecio Sanford 2004 Gerald Harris Terrence Wilkens 2005 Beau Gibbs 2006 Greg Hetherington 2007-08 Michael Jennings Blaine Kruger 2009 Jabari Arthur 2011-15 Bakari Grant

Chris Matthews 2018 Michael Klukas 2019 Luther Hakunavanhu



Joe Kapp 1959

Jerry Gordon 198 Will Moore 1992-94 Andre Arlain

> Nik Lewis 2004-14 Juwan Brescacin

Malik Henry



1954-59 1000-03 Travis Moore 1994, 1996-02 Tvrone Williams 1995 Albert Connell 2003-04 Ron Johnson 2006 Titus Rvan

2009 **Romby Bryant** 2009-12 2015 2016

Josh Huff 2019, 2021 Tvson Middlemost



Don Bailey 1956 Joe Pagliei 1956 Louis Wacker 1956-57

1957-59 Don Robb 1961 Larry Robinson

Ken Moore 1984

1985-89 Eric Johnson 1993

Gonzalo Floyd 1995-96

Ray Jacobs 1998-01 Tyree Davis 2002 Eric Riddick

2002

2003

2004

2005

2006

2008

2010-12

Nate Curry

I and an Talley

Tim Hawthorne

Tyson Middlemost

Reggie Begelton

Wilf Godfrev

Dave McFarlane

1950-52

Neil Ferris

Ron Morris

Phil Muntz

Ron Kelly

1958-59

1986-87

1989-90

Carl Bland

Fred Bailey

Dan Disley

Brian Nugent

Denis Montana

Ken-Yon Rambo

Craig Spear

1991-92

100

1999

2002

2004

2004

2005-11

Joe West

2012-16

2017-18

2019

2022

Bob Early

Paul Salata

1951-52

1950

Julan Lynch

Andres Salgado

Jalen Philpot

Mike Emerv

Brock Smith

Hugh Simpson

1053

1954

1955

1956

1957

Greg Wilson

2015-16

2021

Kenyatte Morgan

Darcey Levy

Martay Jenkins

Elijah Thurmon



Mark Nelson 1983-85

1998-2000 Don Blair

2017-19



Derrick Crawford Terrence Patrick



Markeith Ambles



Nobby Wirkowski

1962

Eugene Belliveau

Albert Endriss 1953

Lowell Wagner **Tom Dickerson**

1955 Harry Rothwell 1955 **Ron Clinkscale** 1956 **Howard Graves** 1956 Ted Duncan 1957-58 Gene Filinski 1050 Mark Gehring . 1987 **Billy Bob Hebert** 1989 Domotriue (Peewee) Smith 1990-95 Kamau Peterson 2001 Marshawn Tucker 2002 Wane McGarity 2002-04 Teyo Johnson 2008 Jackie Chambers 2009 Anthony Parker

Dan Williams III 2021 **Reggie Begelton**

Tre Odoms-Dukes



Glen Christian 1954-55 Jim Sides 1956 Jim Morse 1957-58 George Tait 1959

Chris Bleue 1988 lacques.

Chapdelaine 1989 **Kevin Reid**

1995-96 Gerald Wilcox 1997

Aubrev Cummings 1998-2001 Blake Machan J.B. Tolver 2007 Jabari Arthur

Chris Jackson

Ariei Franklin 2009-12 Snencer Armstrong 2013 Simon Charhonneau

Campeau 2014-16 **Rory Kohlert** 2017

Richie Sindani 2018-19, 2021-22



1949-51 Ken McFadden 1952 Willard Sherman 1953 Keith Spaith 1954 Dominic Moselle 1955 Al Valdes 1956-58 Maury Duncan

1958 Jerry Parrish 1982 Michael Harper 1984-85

Ray Alexander 1985-86 Ron Wheeler 1987

Tony Dennis 1988

Jay Christensen 1989 Shawn Beals

1990-92 **Eddie Britton** 1003

Vince Danielsen 1994-2001

Andre Arlain 2003-04

Kori Dickerson Markus Howell 2006-09

Ron Kelly 2010 Jason Armstead

2012 Greg Carr

2013 Kenny Stafford 2013

Kamar Jorden 2014-19, 2021-22

Michael Wade

1984

1985

1990

1993

1998

2004

Laurence

Thompson

Larry Willis

Eddie Brown

Eddie Britton

Ed Williams

Marc Boerigter

2000-01, 2007

Versie Gaddis

James Hundon

Denis Montana

1986-89

Scott MacArthur 1982-83 Nate Johnson 108/

Reggie Williams 2009-10 Chris Bauman 2012

> Sederrik Cunningham 2014 **DaVaris** Daniels 2016-18 **Colton Hunchak** 2019 2021-22

Jermaine

lackson.



ISTORY

ALL-TIME NUMBERS

Ivan Livingstone 1954-55 Harvey Wylie 1956-59

Sandy Armstrong 1987

Flint Fleming 1989

Tim Cofield 1991-92

Robert Robinson 1997

Harland Ah You 1998 **Clinton Wayne**

2001 Aries Monroe 2003

Jude Waddy

Julian Jenkins Adrian Davis

2011 Chris McCoy

2011-12 Etienne Legare

2013 Quinn Smith

2014-16 Mike Klassen

2017 Folarin Orimolade 2018, 2021 George Obinna

2022



Doug (Baz) Nagle 1954-5 Ron Kelly Quency Williams

1958-59

1987-88

1991

1998

1999

2001

2003-07

2009-10

2011

Kevin Dixon

Ray Savage

Marvin Pope

Henry Newby

Mark Gunn

Duncan O'Mahony

Demetrious Maxie

Pat MacDonald

Justin Brown

Tearrius George

127

1992-97

ALL-TIME NUMBERS FIISTOR Berglund 2021-22

Al Pollard 1957 **Gary Williams** 1958 Wayne Aiken 1959 Ralph Jarvis 1989 Henry Smith 1990

DeQuin Evans

Demonte' Bolden

Isaac Adeyemi-

2014-15

Mike Rose

Peter Muir

1954-56

1957

Bud Korchak

2017-19

2016

Jason Medlock 1995 DeWayne

Patterson 1995-96

Steve Anderson 1997-99, 2002

Willie Harvey 2002 Sheldon Napastuk 2003-06

Anthony Gargiulo 2007

Khari Long 2010

Shawn Mayne 2011

Michael Stover 2012 Brandon Jordan 2014

Bryan Hall 2017 Ese Mrabure

2018 Vincent

Desiardins 2019, 2021



Eddie LeBaron 1954 Jim Hook 1955 Odie Posev 1955 Fred Tesone

1955

Ed Simms **Glen Christian** 1957 Barry Cyr 1958-59 Bill Bell 1960 Dan Runge 1985 Kent Warnock 1987-92 Steve Anderson 1996 DeWayne Patterson 1997 Marc Pilon 1999-01 Aaron Williams 2002 Jason Taylor 2004 Terrence Patrick 2006-07 Howard Hodges 2008 **Dorian Smith** 2012 Micah Johnson 2013-16 Danny Mason 2017 Aston Whiteside 2017 Jabar Westerman 2019 Tracy Sprinkle Romeo McKnight 2022



1954 Steve Dankewich 1957 Chuck Holloway 1958 Don Stone Jeff Traversv

1997-02 Anton (A.J.)

Lindsay 2007 Marcus Parker 2007-08 Mike Landry

Brian Bulcke 2011-12 Frank Beltre 2014-16

Kashawn Fraser Da'Sean Downey 2019

Calvin Green

1954 Earl Lunsford 1956 Don Caraway 1957 Mel Dillard 1958 **Ron Morris** 1959 Lemont Jeffers 1987-89 Harald Hasselbach 1990-93 Mark Pearce 1994-95 Ray Bernard 1997 Jermaine Miles 1997-99 Joe Cooper 2002 James Cotton Anthony Watson 2002 **Derrick Ford** 2004 **Clay Roberson Robert Rodriguez** 2006-0 Keron Williams 2007 DeVone Clavbrooks

2009-11 Stevie Baggs 2012 Freddie Bishop III 2013-15 Ja'Gared Davis 2016-18 Anthony Johnson 2019 Azeem Victor 2019 Stefen Banks



-Stan Kaluznick 1954

Rob Forbes 1982-83 Steve Carpenter 1984-85

1985-86 John Coflin 1986 Srecko Zizakovic 1990-95 Bronzell Miller 1996-99 Jason Clemett 2000 Tyrone Rodgers 2002 Garrett Smith 2003-04 Miguel Robede 2006-10 Demonte' Bolden 2012-14 Zach Minter 2016 Randy Colling **Chris Casher** 2019 Andrew Seinet-Spaulding 2021 Eddie Macon 1954 Joe Yamauchi 1955-56 Ron Clinkscale 1957-58 Dave Amer 1982 Sean McKeown 1984-85 Garrett Doll 1987 Ken Ford 1988-90 Dwan Brandon 1991 Jerome Davis 2000 Duncan O'Mahony 2002-03 Jerame Southern 2005 Keron Williams

Anthony Woodson

John Syptak 2007 Eddie Freeman 2007-08 Alain Kashama 2009

Anwar Stewart Derek Wiggan

2015-19, 2021-22



1950 **Rov Gardiner** 1951 **Gus Knickerehm** 1951-52 Joe Delvecchio 1951, 1953 Harry Rothwell 1954 Don Klosterman 1955-56 Ron Stewart 1957 Howard Waugh 1957 Jim Bakthiar 1958 Mark Odom 1991 Lubo Zizakovic 1994-95 Ernie Brown 1996-97

Cameron Legault 1999 **Daniel Greer**

2001 **Corey Terry** 2002

Antwone Young 2002-04

Odell Willis 2009 Torrey Davis

2011-12 Luis Vasquez

Kevin Huntley

Brandon Boudreaux

2015-16 James Vaughters 2017-18

Ese Mrabure 2019

Chris Odom 2021

Terrell McClain



Howard Waugh 1954

Bob Meyers 1955 Ed West 1956 Dean Renfro 1956-57



Veryl Switzer

Earl Lunsford

1958

1959 Harold Hallman 1987-88 Mark Pearce 1993 Kenny Walker 1994-95 Stacy Evans 1997 Earl Mackey 1997-98 James Cotton 2001 James Burgess 2002 Kai Ellis 2003 Ladrelle Bryant 2006 Jim Davis Corey Mace 2010-12, 2014

Michael Kashak 2017-18 Patrick Choudja 2019 Sterling Sheffield 2019 Jarrell Owens

T.J. Rayam



Ace Bailey 1945 Lou Benini 1945 Joe Blanchard 1954 Neal Cameron 1945 * Campbell 1950 AI Hammond 1946


Jim Powell 1947 Nanjo Singh 1951

Bill Werth 1945

*First name unavailable



EXECUTIVES



George McMahon, Frank McMahon and Jim Finks.

MANAGING PARTNERS

2008	Ted Hellard
2009-10	
	(Football Operations)
2009-11	John Forzani
2012	John Forzani/Ken King
2013-present Calgary S	ports and Entertainment Corporation

CHAIRMAN OF THE BOARD

1988-89.....Bill McKay

OWNERS

1991-95	Lawrence Ryckman
1996-01	
2001-04	Michael Feterik
2005-11	Calgary Stampeder Limited Partnership
2012	Calgary Stampeders 2012 Limited Partnership
2013-present	Calgary Sports and Entertainment Corporation

GENERAL MANAGERS

1936-39	Larry Price
1940	John T. Thompson
1945-52	Archie McGillis
1953-55	Bob Robinett
1956-57	Bob Masterson
1958-64	Jim Finks
1965-73	Rogers Lehew
1974-76	Gary Hobson
1977-82	Jack Gotta
1983-84	Walter Prisco
1985-87	Earl Lunsford
1988-91	Norman L. Kwong
1992-02	
2004	Matt Dunigan
2005-07	Jim Barker
2008-22	
2023-present	Dave Dickenson
-	

PRESIDENTS

FNLJIDLNI J	
1945-47	Jack M. Grogan
1948-51	
1952	Cecil E. "Cec" Chesher
1953	Donald P. McLaws
1954-55	Ed O'Connor
1956-58	Mervyn A. "Red" Dutton
1959	Edward H. LaBorde
1960-67	George L. McMahon
1968	Pat Mahoney
1969-70	Gordon Burton
1971-72	Roy Graves
1973-74	Tony Anselmo
1975-76	Roy Jennings
1977-78	Art Evans
1979-80	Frank Finn
1981-82	Howard Paillefer
1983-84	William L. Britton
1985	J.P. (Pat) Peacock
1986	L.A. (Larry) Shaw
1987	Vern Siemens
1988	Norman L. Kwong
1990	Norman L. Kwong
1991-95	Lawrence Ryckman
1996-03	Stan Schwartz
2003	Mark McLoughlin
2003-04	Ron Rooke
2005-07	Ted Hellard
2008-09	Scott Ackles
2010-12	Lyle Bauer
2013-16	Gordon Norrie
2016-present	John Hufnagel

ALL-TIME RESULTS

1945 (0-0)

Head coach:	Dean Griffing		
Calgary played	d no regular-season g	ames	
West semifin	al (total-point):		
Oct. 27	at Regina	W	3-1
Nov. 3	Regina	W	12-0
West final:			
Nov. 10	at Winnipeg	L	5-9

1946 (5-3)

	·		
Head coach	: Dean Griffing		
Sept. 2	Regina	W	9-0
Sept. 7	at Regina	W	6-0
Sept. 9	at Winnipeg	W	3-1
Sept. 16	Winnipeg	L	5-13
Sept. 21	Regina	W	19-7
Oct. 5	at Regina	L	9-10
Oct. 7	at Winnipeg	L	3-6
Oct. 12	Winnipeg	W	6-0
Home: 3-1, Away: 2-2			60-37
West final (t	otal-point):		
Oct. 26	Winnipeg	W	21-18
Nov. 2	at Winnipeg	L	0-12
1947 (4-4)		
	D 0.147		

Head coach: D	ean Griffing		
Sept. 8	Winnipeg	L	11-13
Sept. 13	Regina	W	16-11
Sept. 27	at Regina	L	7-12
Sept. 29	at Winnipeg	L	0-16
Oct. 6	Regina	W	9-8
Oct. 11	Winnipeg	W	25-13
Oct. 25	at Regina	W	6-5
Oct. 27	at Winnipeg	L	5-15
Home: 3-1, Aw	ay: 1-3		79-93
West final (tot	al-point):		
Nov. 1	at Winnipeg	L	4-16
Nov. 11	Winnipeg	W	15-3
Nov. 15	at Winnipeg	L	3-10

1948 (12-0) GREY CUP CHAMPIONS

Head coach	: Les Lear		
Aug. 25	Saskatchewan	W	12-1
Aug. 30	Winnipeg	W	30-0
Sept. 3	at Winnipeg	W	10-5
Sept. 6	at Saskatchewan	W	14-8
Sept. 13	Winnipeg	W	18-0
Sept. 25	Saskatchewan	W	13-12
Oct. 2	at Saskatchewan	W	12-11
Oct. 4	at Winnipeg	W	26-6
Oct. 9	Winnipeg	W	35-3
Oct. 16	at Saskatchewan	W	8-7
Oct. 18	at Winnipeg	W	21-8
Oct. 23	Saskatchewan	W	19-0
Home: 6-0, A	Away: 6-0		218-61
West final (to	otal-point):		
Nov. 6,	at Saskatchewan	Т	4-4
Nov. 11	Saskatchewan	W	17-6
Grey Cup at	Varsity Stadium in Tor	ronto:	
Nov. 27	Ottawa	W	12-7
	4		
1949 (13 -1	l)		

Head coach: Les Lear

Sept. 5	at Edmonton	W	20-6
Sept. 10	Saskatchewan	W	22-19
Sept. 12	Winnipeg	W	32-7
Sept. 17	at Winnipeg	W	20-1
Sept. 19	at Saskatchewan	W	13-1

Sept. 24	Edmonton	W	41-5
Oct. 1	at Edmonton	W	12-8
Oct. 8	at Saskatchewan	W	10-3
Oct. 10	at Winnipeg	W	3-0
Oct. 15	Edmonton	W	31-6
Oct. 22	Saskatchewan	L	6-9
Oct. 24	Winnipeg	W	22-11
Oct. 29	Edmonton	W	27-0
Oct. 31	at Edmonton	W	11-1
Home: 6-1, A	way: 7-0		270-77
West final (to	otal-point):		
Nov. 5	at Saskatchewan	W	18-12
Nov. 11	Saskatchewan	L	4-9
Grey Cup at	Varsity Stadium in Tor	ronto:	
Nov. 26	Montreal	L	15-28
	•)		
1950 (4-10))		
Head coach:	: Les Lear		
Aug. 26	at Saskatchewan	L	12-25
Aug. 28	at Winnipeg	L	4-7
Sept. 2	Edmonton	L	13-19
Sept. 4	at Edmonton	L	8-18
Sept. 9	Saskatchewan	L	11-16
Sept. 11	Winnipeg	W	13-6
Sept. 16	Edmonton	L	22-29
Sept. 23	at Edmonton	L	8-33
Sept. 30	Winnipeg	L	0-20
Oct. 2	Saskatchewan	W	16-13
Oct. 7	at Winnipeg	L	13-25
Oct. 9	at Saskatchewan	L	0-21
Oct. 14	at Edmonton	W	19-12
Oct. 21	Edmonton	W	13-7

Home: 3-4, Away: 1-6

1951 (4-10) Head coach: Les Lear 1-8 Aug. 25 at Saskatchewan L 24-34 at Winnipeg L Edmonton L at Edmonton L Aug. 27 17-18 Sept. 1 Sept. 3 0-5 Saskatchewan W Winnipeg W Edmonton L Sept. 8 9-7 Sept. 10 18-12 Sept. 15 15-30 at Edmonton L Winnipeg L Saskatchewan L at Winnipeg W Sept. 22 11-30 Sept. 29 18-33 Oct. 1 12-22 Oct. 6 18-16 at Saskatchewan L 18-28 Oct. 8 Oct. 13 at Edmonton L 18-31 Oct. 20 Edmonton W 26-25 Home: 3-4, Away: 1-6 205-299

152-251

1952 (7-9)

Head coach:	Les Lear		
Aug. 23	at Winnipeg	W	12-8
Aug. 25	at Saskatchewan	W	21-14
Aug. 30	Edmonton	W	14-7
Sept. 1	at Edmonton	L	10-17
Sept. 6	Saskatchewan	L	8-18
Sept. 8	Winnipeg	L	6-7
Sept. 13	at Saskatchewan	W	30-20
Sept. 20	at Edmonton	L	18-35
Sept. 22	Edmonton	L	9-10
Sept. 27	at Saskatchewan	W	16-9
Sept. 29	at Winnipeg	L	28-39
Oct. 4	Winnipeg	L	30-41
Oct. 6	Saskatchewan	W	30-27
Oct. 11	at Edmonton	W	33-30

Edmonton	L	10-16
Winnipeg	L	18-42
Away: 5-3		293-340
inal (total-point):		
Edmonton	W	31-12
ot Edwardton	1	7-30
	Winnipeg Away: 5-3 inal (total-point): Edmonton	Winnipeg L Away: 5-3 inal (total-point):

1953 (3-12-1)

Head coach:	Bob Snyder		
Aug. 29	at Saskatchewan	W	29-17
Aug. 31	at Winnipeg	L	10-16
Sept. 5	Edmonton	L	6-18
Sept. 7	at Edmonton	L	5-19
Sept. 12	Winnipeg	W	23-14
Sept. 14	Saskatchewan	L	2-34
Sept. 19	at Winnipeg	L	15-16
Sept. 26	at Edmonton	L	6-15
Sept. 28	Edmonton	L	12-21
Oct. 3	at Winnipeg	L	17-24
Oct. 5	at Saskatchewan	W	9-8
Oct. 10	Edmonton	L	13-34
Oct. 12	at Edmonton	L	6-22
Oct. 17	Saskatchewan	L	18-24
Oct. 19	Winnipeg	L	6-18
Oct. 24	Saskatchewan	Т	13-13
Home: 1-6-1,	Away: 2-6		190-313

1954 (8-8)

Head coach: Larry Siemering			
Aug. 21	at Winnipeg	L	5-17
Aug. 23	at Saskatchewan	L	7-11
Aug. 28	Saskatchewan	W	34-0
Aug. 30	Winnipeg	W	41-0
Sept. 4	BC	W	34-0
Sept. 11	at Edmonton	L	11-30
Sept. 13	Edmonton	W	20-6
Sept. 18	at BC	L	4-9
Sept. 25	Saskatchewan	W	18-10
Sept. 27	Winnipeg	L	4-6
Oct. 2	Edmonton	L	12-13
Oct. 4	at Edmonton	L	6-21
Oct. 9	at BC	W	13-6
Oct. 11	BC	W	42-6
Oct. 16	at Saskatchewan	L	8-19
Oct. 18	at Winnipeg	W	12-11
Home: 6-2, Away: 2-6			271-165

1955 (4-12)

Head coach: Ja	ck Hennemeier		
Aug. 20	Edmonton	L	10-13
Aug. 22	at BC	L	8-14
Aug. 27	Saskatchewan	L	12-29
Aug. 29	at Winnipeg	W	15-13
Sept. 5	Winnipeg	W	12-9
Sept. 10	at Saskatchewan	L	23-24
Sept. 12	at Edmonton	L	12-24
Sept. 19	BC	L	18-24
Sept. 24	Edmonton	L	0-15
Sept. 26	at Winnipeg	L	6-25
Oct. 3	BC	W	18-6
Oct. 8	Winnipeg	L	12-13
Oct. 10	at Saskatchewan	L	16-18
Oct. 15	at BC	L	18-36
Oct. 24	Saskatchewan	W	24-6
Oct. 29	at Edmonton	L	5-30
Home: 3-5, Awa	ay: 1-7		209-299

1956 (4-12)

Head coach: Jack Hennemeier (2-7)/Otis Douglas (2-5)				
Aug. 18	BC	L	14-17	
Aug. 25	at Edmonton	L	22-23	
Aug. 27	at Winnipeg	L	15-16	

Home: 3-5, Away: 1-7			229-410
Oct. 27	at Saskatchewan	L	0-33
Oct. 22	Saskatchewan	W	29-19
Oct. 20	at Winnipeg	W	25-17
Oct. 15	BC	L	21-22
Oct. 8	Edmonton	L	8-36
Oct. 6	at BC	L	7-24
Sept. 29	Winnipeg	L	14-37
Sept. 22	at Edmonton	L	0-52
Sept. 17	at Saskatchewan	L	1-18
Sept. 15	Winnipeg	W	16-6
Sept. 10	Edmonton	L	15-28
Sept. 8	at BC	L	15-45
Sept. 1	Saskatchewan	W	27-17

Oct. 5

1957 (6-10))		
Head coach	Otis Douglas		
Aug. 19	BC	W	8-1
Aug. 24	Edmonton	W	10-6
Aug. 26	at BC	W	22-20
Aug. 31	Saskatchewan	W	26-22
Sept. 9	at Edmonton	L	2-22
Sept. 14	Winnipeg	L	13-40
Sept. 16	at Saskatchewan	L	27-44
Sept. 21	at Winnipeg	L	7-30
Sept. 25	BC	W	22-21
Oct. 5	Saskatchewan	W	36-9
Oct. 7	at BC	L	1-27
Oct. 12	at Edmonton	L	7-46
Oct. 14	Edmonton	L	6-32
Oct. 19	Winnipeg	L	7-31
Oct. 26	at Saskatchewan	ī	14-32
Oct. 28	at Winnipeg	L	13-30
Home: 5-3, A		-	221-413
	nal (total-point):		
Nov. 9	at Winnipeg	Т	13-13
Nov. 11	Winnipeg	L	3-15
1958 (6-9	-1)		
	: Otis Douglas		
Aug. 18	BC	W	42-0
Aug. 23	Edmonton	W	35-7
Aug. 25	at BC	W	34-13
Sept. 1	Winnipeg	W	11-3
Sept. 8	at Edmonton	L	28-32
Sept. 13	Winnipeg	L	7-20
Sept. 15	at Saskatchewan	L	7-30
Sept. 20	at Winnipeg	L	9-36
Sept. 27	BC	W	29-15
Oct. 4	Saskatchewan	L	14-22
Oct. 6	at BC	L	14-15
Oct. 11	at Edmonton	ī	10-17
Oct. 13	Edmonton	L	14-19
Oct. 18	at Saskatchewan	W	21-17
Oct. 25	Saskatchewan	т	29-29
Oct. 27	at Winnipeg	Ĺ	10-37
Home: 4-3-1			314-312
1959 (8-8			
	: Otis Douglas		
Aug. 14	at Saskatchewan	W	28-8
Aug. 17	Winnipeg	L	21-22
Aug. 20	at Winnipeg	Ŵ	23-21
Aug. 24	BC	Ŵ	29-17
Aug. 31	Saskatchewan	Ŵ	28-10
Sept. 7	Edmonton	Ľ	10-16
Sept. 12	at Edmonton	L	20-27
Sept. 12 Sept. 14	at BC	I I	8-14
Sept. 14 Sept. 21	Winnipeg	L	10-14
Sept. 21 Sept. 26	BC	L	10-15
	at Saskatchewan	W	10-28
Sept. 28	al Gaskalchewah	vv	01-01

at Winnipeg

24-38

L

Oct. 10	Saskatchewan	W	53-13
Oct. 12	at Edmonton	W	41-23
Oct. 17	Edmonton	W	25-24
Oct. 24	at BC	L	8-10
Home: 4-4, Awa	ay: 4-4		356-301
1960 (6-8-2)			
	s Douglas (0-2-1)/S	teve O	wen (6-6-1)
Aug. 12	at Saskatchewan	Т	15-15
Aug. 15	Winnipeg	L	23-38
Aug. 18	at Winnipeg	L	7-50
Aug. 22	BC	L	19-26
Aug. 29 Sept. 5	Saskatchewan Edmonton	WL	23-15 28-29
Sept. 10	at Edmonton	L	10-41
Sept. 12	at BC	Т	21-21
Sept. 19	Winnipeg	Ĺ	17-19
Sept. 24	BC	W	28-14
Sept. 26	at Saskatchewan	L	35-45
Oct. 1	at Winnipeg	L	21-31
Oct. 5	Saskatchewan	W	39-22
Oct. 8 Oct. 15	at Edmonton Edmonton	W	31-11 35-17
Oct. 22	at BC	W	22-10
Home: 4-4, Awa			374-404
West semifinal			
Nov. 2	at Edmonton	L	7-30
Nov. 5	Edmonton	L	21-40
1961 (7-9)			
Head coach: Bo	bby Dobbs		
Aug. 7	Winnipeg	L	17-18
Aug. 10	at Saskatchewan	W	20-10
Aug. 19	Saskatchewan	L	15-22
Aug. 26	Ottawa	L	1-32
Sept. 4	Edmonton	L	9-10
Sept. 9 Sept. 16	at BC Hamilton	WL	35-17 36-37
Sept. 23	BC	W	28-9
Sept. 29	at Toronto	L	19-22
Oct. 2	at Montreal	W	6-2
Oct. 7	at Edmonton	W	28-21
Oct. 14	Winnipeg	L	6-25
Oct. 21	at Saskatchewan	W	22-17
Oct. 23 Oct. 30	at Winnipeg	L	7-42 8-20
Nov. 5	Edmonton at BC	W	8-20 43-7
Home: 1-7, Awa		**	300-311
West semifinal			
Nov. 11	Edmonton	W	10-8
Nov. 13	at Edmonton	L	17-18
West final (best Nov. 18	Winnipeg	L	1-14
Nov. 22	at Winnipeg	L	14-43
	ar minipog	-	11.10
1962 (9-6-1)			
Head coach: Bo			
Aug. 6	at Saskatchewan	L	6-17
Aug. 13 Aug. 16	Winnipeg at BC	L W	27-45 35-20
Aug. 10 Aug. 20	BC	L	4-12
Aug. 27	Saskatchewan	Т	7-7
Aug. 30	at Winnipeg	L	1-26
Sept. 3	Edmonton	W	49-17
Sept. 8	at Edmonton	W	17-12
Sept. 15	Montreal	W	17-7
Sept. 21 Sept. 24	at Ottawa at Hamilton	W	36-32 38-21
Oct. 1	Toronto	L	23-38
Oct. 6	at Edmonton	W	22-15

W

W

W

22-15

19-15

36-28

Sept. 25

BC

W

21-7

at Edmonton

at Winnipeg

BC

Oct. 27	Saskatchewan	L	15-23
Home: 3-4-1,			352-335
	al (total-point):	14/	05.0
Nov. 10	Saskatchewan	W W	25-0
Nov. 12 West final (be	at Saskatchewan	VV	18-7
Nov. 17	Winnipeg	W	20-14
Nov. 21	at Winnipeg	L	11-19
Nov. 24	at Winnipeg	L	7-12
1963 (10-4	-2)		
Head coach:	Bobby Dobbs		
Aug. 6	Winnipeg	W	36-27
Aug. 12	at Winnipeg	W	24-8
Aug. 19	Hamilton	W	35-31
Aug. 23 Aug. 26	at Saskatchewan BC	WL	17-16 19-22
Sept. 2	Edmonton	W	13-11
Sept. 7	at BC	L	21-37
Sept. 14	Saskatchewan	Т	4-4
Sept. 22	at Toronto	W	50-0
Sept. 24	at Montreal	L	17-25
Sept. 30	at BC	L	14-32
Oct. 7	Ottawa	W	47-17
Oct. 14	Winnipeg	W	14-8
Oct. 19	at Saskatchewan	T	33-33
Oct. 26	at Edmonton	W	45-28
Nov. 2 Home: 6-1-1,	Edmonton	VV	38-24 427-323
	al (total-point):		427-323
Nov. 9	Saskatchewan	W	35-9
Nov. 11	at Saskatchewan	L	12-39
100 4 (12 4	a		
1964 (12-4			
	Bobby Dobbs		
Aug. 3	Saskatchewan	L	4-15
Aug. 7	at Edmonton	W	52-15
Aug. 10 Aug. 17	at BC Edmonton	L W	4-22 39-6
Aug. 17 Aug. 24	at Saskatchewan	Ŵ	14-13
Sept. 3	at Winnipeg	Ŵ	13-10
Sept. 7	Winnipeg	W	25-8
Sept. 12	at Ottawa	L	12-52
Sept. 15	at Hamilton	W	20-18
Sept. 22	BC	L	7-12
Sept. 29	Toronto	W	30-25
Oct. 4	at Winnipeg	W	24-16
Oct. 10	Montreal	W	23-7
Oct. 17 Oct. 24	Saskatchewan at Edmonton	W	42-0 17-16
Oct. 24 Oct. 28	BC	Ŵ	26-14
Home: 6-2, A			352-249
	al (total-point):		
Nov. 7	at Saskatchewan	L	25-34
Nov. 9	Saskatchewan	W	51-6
West final (be			
Nov. 14	BC	L	10-24
Nov. 18	at BC	W	14-10
Nov. 22	at BC	L	14-33
1965 (12-4)		
	Jerry Williams		
Aug. 2	Saskatchewan	W	37-8
Aug. 6	at Saskatchewan	L	18-20
Aug. 11	at Winnipeg	L	8-19
Aug. 18 Aug. 23	Edmonton at Edmonton	W	16-15 20-4
Aug. 23 Aug. 28	Hamilton	W	18-11
Sept. 6	Winnipeg	Ŵ	35-7
Sept. 11	at BC	L	10-24
Sept. 18	at Saskatchewan	W	15-12
Sept 25	BC	W	21-7

Oct. 6

Oct. 13

Oct. 20

Oct. 2	Ottawa	W	31-18
Oct. 8	at Toronto	W	27-26
Oct. 11	at Montreal	W	36-21
Oct. 16	Edmonton	W	28-19
Oct. 27	Winnipeg	L	0-22
Oct. 31	at BC	W	20-10
Home: 7-1, Away: 5-3			340-243
West final (b	est-of-three):		
Nov. 13	Winnipeg	W	27-9
Nov. 17	at Winnipeg	L	11-15
Nov. 20,	Winnipeg	L	12-19

1966 (6-9-1)

Head coach: Jerry Williams				
Aug. 3	BC	L	3-21	
Aug. 10	at Ottawa	L	6-13	
Aug. 13	at Hamilton	L	3-21	
Aug. 17	Saskatchewan	W	26-1	
Aug. 23	at Winnipeg	L	9-19	
Aug. 27	at Edmonton	L	5-26	
Sept. 5	Toronto	W	13-8	
Sept. 10	at BC	L	3-14	
Sept. 17	Winnipeg	W	11-8	
Sept. 24	Edmonton	Т	18-18	
Sept. 27	at Winnipeg	W	16-9	
Oct. 1	Montreal	L	15-26	
Oct. 8	at Saskatchewan	W	35-18	
Oct. 17	BC	L	9-13	
Oct. 25	Saskatchewan	L	26-28	
Oct. 29	at Edmonton	W	29-16	
Home: 3-4-1, Away: 3-5			227-259	

1967 (12-4)

Head coach: J	erry Williams		
Aug. 1	BC	W	20-7
Aug. 9	at Winnipeg	L	16-27
Aug. 15	Saskatchewan	W	36-10
Aug. 23	Edmonton	W	16-0
Aug. 27	at BC	W	16-7
Sept. 4	Winnipeg	W	39-0
Sept. 12	Ottawa	W	20-13
Sept. 16	at Montreal	W	4-0
Sept. 20	at Toronto	L	13-22
Sept. 24	at Saskatchewan	L	27-28
Sept. 30	at Edmonton	W	25-5
Oct. 7	Hamilton	W	34-10
Oct. 15	Winnipeg	W	51-29
Oct. 22	at Saskatchewan	W	19-11
Oct. 28	Edmonton	L	11-20
Nov. 4	at BC	W	35-30
Home: 7-1, Awa	ay: 5-3		382-219
West final (bes	t-of-three):		
Nov. 18	Saskatchewan	W	15-11
Nov. 22	at Saskatchewan	L	9-11
Nov. 26	Saskatchewan	L	13-17

1968 (10-6)

Head coach: Jerry Williams			
July 30	Saskatchewan	L	24-25
Aug. 6	at BC	W	41-7
Aug. 11	Winnipeg	W	43-8
Aug. 18	at Winnipeg	W	31-0
Aug. 21	Toronto	L	7-19
Aug. 28	at Edmonton	W	12-7
Sept. 2	BC	W	26-6
Sept. 8	Edmonton	L	8-10
Sept. 18	at Hamilton	W	35-14
Sept. 21	at Ottawa	W	27-24
Sept. 29	Saskatchewan	W	38-35
Oct. 9	Montreal	W	26-10
Oct. 14	at Saskatchewan	L	15-19
Oct. 20	at Edmonton	L	13-14

Oct. 26	BC	W	42-23
Nov. 3	at Winnipeg	L	24-28
Home: 5-3, Awa	y: 5-3		412-249
West semifinal:	Education	14/	00.40
Nov. 10 West final (best-	Edmonton	W	29-13
Nov. 16	at Saskatchewan	W	32-0
Nov. 20	Saskatchewan	W (OT)	25-12
	E Stadium in Toron		
Nov. 30	Ottawa	L	21-24
1969 (9-7)			
Head coach: Jin July 30	at BC	W	32-7
Aug. 6	Ottawa	L	19-35
Aug. 15	at Saskatchewan	L	8-24
Aug. 20	at Winnipeg	W	17-10
Aug. 25	Hamilton	L	26-27
Sept. 1	Edmonton	W	16-14
Sept. 6	at Edmonton	W	20-10
Sept. 13 Sept. 20	BC Saskatchewan	L	28-20 12-31
Sept. 27	at BC	W	22-17
Oct. 5	at Montreal	W	35-29
Oct. 8	at Toronto	L	25-31
Oct. 12	Winnipeg	W	16-15
Oct. 19	at Saskatchewan	L	18-24
Oct. 25 Nov. 1	Edmonton Winnipeg	L W	1-11 32-9
Home: 4-4, Awa		vv	327-314
West semifinal:	,		
Nov. 8	BC	W	35-21
West final (best-			
Nov. 15	at Saskatchewan	L	11-17
Nov. 19	Saskatchewan	L	13-36
1970 (9-7)			
Head coach: Jin	n Duncan		
July 29	Winnipeg	W	34-10
Aug. 5	at Edmonton	L	2-14
Aug. 10	BC at Caskatabawan	W	16-9
Aug. 17 Aug. 20	at Saskatchewan at BC	L	30-0 13-27
Aug. 26	Saskatchewan	L	17-21
Sept. 2	at Winnipeg	W	29-8
Sept. 7	Edmonton	W	28-13
Sept. 16	at Hamilton	L	18-39
Sept. 19	at Ottawa	L W	1-9
Sept. 27 Oct. 7	Toronto Montreal	W	27-12 11-4
Oct. 12	at Edmonton	L	13-16
Oct. 18	Saskatchewan	L	14-21
Oct. 25	BC	W	29-0
Nov. 1	at Winnipeg	W	11-6
Home: 6-2, Awa West semifinal:	y: 3-5		293-209
Nov. 8	at Edmonton	W	16-9
West final (best-			10-3
Nov. 14	at Saskatchewan	W	28-11
Nov. 18	Saskatchewan	L	3-11
Nov. 22	at Saskatchewan	W	15-14
	E Stadium in Toron		10.00
Nov. 28	Montreal	L	10-23
1971 (9-6-1)	GREY CUP C	HAMPI	IONS
Head coach: Jin			
July 30	at Saskatchewan	W	21-0
Aug. 4	Ottawa	W	9-8
Aug. 11	at Edmonton	W	31-1
Aug. 16	Winnipeg	W	36-12
Aug. 24			
Aug. 24 Sept. 1	BC at Winnipeg	W L	32-1 15-31

HISTORY ALL-TIME RESULTS

_			
Sept. 6	Edmonton	W	23-7
Sept. 12	at BC	W	25-10
Sept. 15	Winnipeg	W	20-7
Sept. 22	at Montreal	L	11-26
Sept. 25	at Toronto	L	7-18
Oct. 3	Hamilton	W	17-1
Oct. 11	Saskatchewan	L	17-24
Oct. 17	at Saskatchewan	Т	7-7
Oct. 23	Edmonton	L	12-34
Oct. 30	at BC	L	7-31
Home: 6-2, Away: 3-4-1			290-218
West final (b	est-of-three):		
Nov. 13	Saskatchewan	W	30-21
Nov. 17	at Saskatchewan	W	23-21
Grey Cup at	Empire Stadium in Va	ncouv	er:
Nov. 28	Toronto	W	14-11
	- 1		
1972 (6-10))		

Head coach: Jim Duncan				
Aug. 2	Winnipeg	W	31-7	
Aug. 8	at Winnipeg	L	14-41	
Aug. 14	BC	W	19-14	
Aug. 22	Saskatchewan	L	10-12	
Aug. 27	at Saskatchewan	L	3-35	
Sept. 4	Edmonton	L	19-31	
Sept. 10	at Edmonton	L	20-27	
Sept. 16	at Winnipeg	L	8-22	
Sept. 24	Montreal	W	34-15	
Oct. 1	Saskatchewan	W	31-14	
Oct. 7	at Hamilton	L	24-50	
Oct. 9	at Ottawa	L	30-45	
Oct. 15	Toronto	L	27-33	
Oct. 21	at BC	W	19-17	
Oct. 28	BC	W	28-3	
Nov. 5	at Edmonton	L	14-28	
Home: 5-3, Away: 1-7			331-394	

1973 (6-10)

Head coach: Jim Duncan (5-8)/Jim Wood (1-2)				
Aug. 2	Saskatchewan	W	23-15	
Aug. 9	at Winnipeg	L	7-30	
Aug. 15	Winnipeg	W	18-9	
Aug. 22	Edmonton	L	4-24	
Aug. 28	at BC	L	2-9	
Sept. 3	Winnipeg	W	25-24	
Sept. 9	at Saskatchewan	W	25-8	
Sept. 15	at Edmonton	L	22-33	
Sept. 23	BC	W	13-12	
Sept. 30	Hamilton	L	29-31	
Oct. 6	at Toronto	L	10-37	
Oct. 8	at Montreal	L	0-45	
Oct. 14	Ottawa	L	8-32	
Oct. 21	at Saskatchewan	L	7-34	
Oct. 27	Edmonton	W	14-10	
Nov. 3	at BC	L	7-15	
Home: 5-3, Away: 1-7 214-368				

1974 (6-10)

Head coach: Jim Wood				
July 25	at BC	L	20-23	
July 31	Saskatchewan	L	18-24	
Aug. 5	at Edmonton	L	6-20	
Aug. 14	BC	W	20-18	
Aug. 21	Saskatchewan	L	8-10	
Aug. 28	at Winnipeg	L	30-31	
Sept. 2	Edmonton	L	16-20	
Sept. 11	at Hamilton	L	0-27	
Sept. 14	at Ottawa	W	16-9	
Sept. 24	Montreal	W	38-13	
Sept. 29	at Saskatchewan	L	10-34	
Oct. 6	BC	L	7-20	
Oct. 14	at Edmonton	W	24-10	

Home: 4-4, Away: 2-6			287-307
Nov. 3	at Winnipeg	L	9-19
Oct. 27	Winnipeg	W	44-11
Oct. 20	Toronto	W	21-18

1975 (6-10)

Head coach: Ji	m Wood (4-6)/Bob I	Baker (2-4)
July 23	at Saskatchewan	L	2-20
July 30	BC	W	30-28
Aug. 5	at BC	W	28-13
Aug. 12	Winnipeg	L	15-18
Aug. 21	Ottawa	W	23-6
Aug. 26	at Winnipeg	L	22-25
Sept. 1	Edmonton	L	31-35
Sept. 10	at Saskatchewan	L	17-31
Sept. 16	Saskatchewan	W	38-17
Sept. 21	at Toronto	L	17-23
Sept. 28	Edmonton	L	36-37
Oct. 4	at BC	W	38-12
Oct. 13	at Edmonton	L	12-21
Oct. 18	Hamilton	L	23-25
Oct. 26	at Montreal	L	20-26
Nov. 2	Winnipeg	W	35-26
Home: 4-4, Away: 2-6 387-363			

1976 (2-12-2)

Head coach: Bob Baker (0-9-1)/Joe Tiller (2-3-1)			
July 20	at Edmonton	L	22-24
July 29	Montreal	Т	20-20
Aug. 3	at Winnipeg	L	3-49
Aug. 11	BC	L	9-13
Aug. 20	Saskatchewan	L	13-38
Aug. 25	at Hamilton	L	11-18
Sept. 1	at Winnipeg	L	20-29
Sept. 6	Edmonton	L	17-19
Sept. 12	at BC	L	15-30
Sept. 18	Toronto	L	20-28
Sept. 26	at Saskatchewan	L	10-35
Oct. 9	Winnipeg	W	22-10
Oct. 16	at Ottawa	L	36-37
Oct. 24	BC	Т	31-31
Oct. 31	at Edmonton	W	36-28
Nov. 7	Saskatchewan	L	31-33
Home: 1-5-2	, Away: 1-7-0		316-442

1977 (4-12)

Head coach: Jack Gotta				
July 12	at BC	L	9-14	
July 19	Hamilton	W	13-11	
July 26	at Montreal	L	6-17	
Aug. 3	BC	L	26-30	
Aug. 16	at Edmonton	L	19-32	
Aug. 23	Winnipeg	L	12-35	
Aug. 28	at Saskatchewan	L	19-30	
Sept. 5	Edmonton	L	8-22	
Sept. 10	at BC	L	21-33	
Sept. 17	Winnipeg	W	16-10	
Sept. 25	Saskatchewan	W	11-1	
Oct. 2	at Saskatchewan	L	17-19	
Oct. 8	Ottawa	L	20-24	
Oct. 23	at Winnipeg	L	13-19	
Oct. 30	Edmonton	L	21-23	
Nov. 5	at Toronto	W	10-7	
Home: 3-5, A	Home: 3-5, Away: 1-7			

1978 (9-4-3)

Head coach: Jack Gotta				
July 13	at Edmonton	L	17-33	
July 19	BC	W	23-21	
July 25	at BC	Т	19-19	
Aug. 9	Montreal	L	14-28	
Aug. 16	at Winnipeg	W	29-21	

Aug. 22	Saskatchewan	W	43-22
Aug. 30	at Ottawa	L	16-27
Sept. 4	Edmonton	Т	28-28
Sept. 17	BC	W	14-4
Sept. 24	at Edmonton	Т	20-20
Oct. 1	at Saskatchewan	L	19-20
Oct. 7	Toronto	W	22-16
Oct. 15	Saskatchewan	W	32-13
Oct. 22	at Hamilton	W	35-1
Oct. 29	at Winnipeg	W	28-24
Nov. 5	Winnipeg	W	22-14
Home: 6-1-1, A	way: 3-3-2		381-311
West semifina	l:		
Nov. 12	Winnipeg	W	38-4
West final:			
Nov. 18	at Edmonton	L	13-26

1979 (12-4)

Head coach: J	ack Gotta		
July 18	Winnipeg	W	35-7
July 25	at Montreal	W	19-7
July 31	at Edmonton	L	9-44
Aug. 8	Ottawa	W	27-17
Aug. 15	BC	W	22-10
Aug. 22	at Saskatchewan	W	6-5
Aug. 28	at BC	L	17-18
Sept. 3	Edmonton	L	1-27
Sept. 16	at Saskatchewan	W	52-10
Sept. 23	Winnipeg	W	28-23
Sept. 30	Edmonton	W	26-19
Oct. 8	at Winnipeg	W	18-13
Oct. 14	Hamilton	L	16-26
Oct. 20	at BC	W	37-32
Oct. 28	at Toronto	W	28-12
Nov. 4	Saskatchewan	W	41-8
Home: 6-2, Aw	ay: 6-2		382-278
West semifina	l:		
Nov. 10	BC	W	37-2
West final:			
Nov. 18	at Edmonton	L	7-19

1980 (9-7)

Head coach: Arc	lell Wiegandt		
July 8	at Ottawa	L	20-26
July 15	Montreal	W	19-8
July 23	Saskatchewan	W	40-24
July 29	at Winnipeg	L	18-35
Aug. 5	at BC	L	23-31
Aug. 12	BC	W	24-7
Aug. 19	at Edmonton	W	16-15
Sept. 1	Edmonton	L	23-38
Sept. 7	at Winnipeg	L	29-30
Sept. 20	BC	W	24-16
Sept. 28	at Saskatchewan	L	14-18
Oct. 5	Toronto	W	27-14
Oct. 13	at Hamilton	L	28-30
Oct. 19	Winnipeg	W	31-28
Oct. 26	at Edmonton	W	34-25
Nov. 2	Saskatchewan	W	37-10
Home: 7-1, Away: 2-6			407-355
West semifinal:			
Nov. 9	at Winnipeg	L	14-32

1981 (6-10)

Head coach: Ardell Wiegandt (5-7)/Jerry Williams (1-3)				
July 11	at Edmonton	L	10-30	
July 17	Hamilton	W	26-6	
July 24	at Saskatchewan	W	25-16	
July 31	BC	L	29-52	
Aug. 8	at Hamilton	L	16-28	
Aug. 14	Winnipeg	W	18-17	
Aug. 21	Ottawa	W	30-18	

Sept. 27	at Toronto	L	26-29	
Oct. 4	at Montreal	L	16-22	\subseteq
Oct. 10	Montreal	W	29-3	
Oct. 18	at Ottawa	L	10-21	
Oct. 25	Saskatchewan	L	11-24	-
Nov. 1	at Winnipeg	L	6-44	Þ
Home: 5-3, Awa	iy: 1-7		306-367	
1982 (9-6-1)				
Head coach: Ja				
July 8	at Toronto	Т	24-24	3
July 24	Saskatchewan	L	19-25	Π
July 31	at Hamilton	W	30-12	
Aug. 6	Ottawa at BC	W	30-19 30-8	KE
Aug. 14 Aug. 20	Winnipeg	L	4-35	Ü
Aug. 27	at Montreal	W	31-30	Č
Sept. 6	Edmonton	Ŵ	32-20	
Sept. 11	at Winnipeg	W	15-11	
Sept. 17	Toronto	L	30-34	U
Sept. 26	at Edmonton	L	17-36	
Oct. 3	at Saskatchewan	L	8-53	
Oct. 9	Montreal	W	34-24	
Oct. 17	Hamilton	W	55-48	
Oct. 23	at Ottawa	L	19-42	
Oct. 31	BC	W	25-19	
Home: 5-3, Awa West semifinal:			403-440	
Nov. 14	at Winnipeg	L	3-24	
1007 (0.0)	1.10			
1983 (8-8)				
Head coach: Ja July 7	Ck Gotta Toronto	L	30-45	
July 21	at Ottawa	W	27-16	
July 31	Montreal	W	42-10	
Aug. 7	at BC	L	16-32	
A	at Saskatchewan	W	36-28	
Aug. 14		W	29-15	
Aug. 14 Aug. 21	Hamilton	VV	29-15	
Aug. 21 Aug. 28	at Winnipeg	L	21-36	
Aug. 21 Aug. 28 Sept. 5	at Winnipeg Edmonton	L W	21-36 18-15	
Aug. 21 Aug. 28 Sept. 5 Sept. 16	at Winnipeg Edmonton Winnipeg	L W L	21-36 18-15 14-19	
Aug. 21 Aug. 28 Sept. 5 Sept. 16 Sept. 24	at Winnipeg Edmonton Winnipeg at Toronto	L W L W	21-36 18-15 14-19 49-20	
Aug. 21 Aug. 28 Sept. 5 Sept. 16 Sept. 24 Oct. 2	at Winnipeg Edmonton Winnipeg at Toronto at Edmonton	L W L W L	21-36 18-15 14-19 49-20 28-31	
Aug. 21 Aug. 28 Sept. 5 Sept. 16 Sept. 24 Oct. 2 Oct. 8	at Winnipeg Edmonton Winnipeg at Toronto at Edmonton Ottawa	L W L L L	21-36 18-15 14-19 49-20 28-31 24-29	
Aug. 21 Aug. 28 Sept. 5 Sept. 16 Sept. 24 Oct. 2 Oct. 8 Oct. 16	at Winnipeg Edmonton Winnipeg at Toronto at Edmonton Ottawa BC	L W U L L W	21-36 18-15 14-19 49-20 28-31 24-29 25-16	
Aug. 21 Aug. 28 Sept. 5 Sept. 16 Sept. 24 Oct. 2 Oct. 8 Oct. 16 Oct. 22	at Winnipeg Edmonton Winnipeg at Toronto at Edmonton Ottawa BC at Montreal	L W L L L	21-36 18-15 14-19 49-20 28-31 24-29 25-16 8-27	
Aug. 21 Aug. 28 Sept. 5 Sept. 16 Sept. 24 Oct. 2 Oct. 8 Oct. 16 Oct. 22 Oct. 30	at Winnipeg Edmonton Winnipeg at Toronto at Edmonton Ottawa BC	L W L L W L	21-36 18-15 14-19 49-20 28-31 24-29 25-16	
Aug. 21 Aug. 28 Sept. 5 Sept. 16 Sept. 24 Oct. 2 Oct. 8 Oct. 16 Oct. 22	at Winnipeg Edmonton Winnipeg at Toronto at Edmonton Ottawa BC at Montreal at Hamilton Saskatchewan	L W L U W L W W	21-36 18-15 14-19 49-20 28-31 24-29 25-16 8-27 35-12	
Aug. 21 Aug. 28 Sept. 5 Sept. 16 Sept. 24 Oct. 2 Oct. 8 Oct. 16 Oct. 22 Oct. 30 Nov. 6 Home: 4-4, Awa	at Winnipeg Edmonton Winnipeg at Toronto at Edmonton Ottawa BC at Montreal at Hamilton Saskatchewan	L W L U W L W W	21-36 18-15 14-19 49-20 28-31 24-29 25-16 8-27 35-12 23-27	
Aug. 21 Aug. 28 Sept. 5 Sept. 16 Sept. 24 Oct. 2 Oct. 8 Oct. 16 Oct. 22 Oct. 30 Nov. 6 Home: 4-4, Awa 1984 (6-10)	at Winnipeg Edmonton Winnipeg at Toronto at Edmonton Ottawa BC at Montreal at Hamilton Saskatchewan y: 4-4	L W L U W L W W	21-36 18-15 14-19 49-20 28-31 24-29 25-16 8-27 35-12 23-27	
Aug. 21 Aug. 28 Sept. 5 Sept. 16 Sept. 24 Oct. 2 Oct. 8 Oct. 16 Oct. 22 Oct. 30 Nov. 6 Home: 4-4, Awa	at Winnipeg Edmonton Winnipeg at Toronto at Edmonton Ottawa BC at Montreal at Hamilton Saskatchewan y: 4-4	L W L U W L W W	21-36 18-15 14-19 49-20 28-31 24-29 25-16 8-27 35-12 23-27	
Aug. 21 Aug. 28 Sept. 5 Sept. 16 Sept. 24 Oct. 2 Oct. 8 Oct. 16 Oct. 22 Oct. 30 Nov. 6 Home: 4-4, Awa 1984 (6-10) Head coach: St	at Winnipeg Edmonton Winnipeg at Toronto at Edmonton Ottawa BC at Montreal at Hamilton Saskatchewan y: 4-4	L W L W L W L	21-36 18-15 14-19 49-20 28-31 24-29 25-16 8-27 35-12 23-27 425-378	
Aug. 21 Aug. 28 Sept. 5 Sept. 16 Sept. 24 Oct. 2 Oct. 8 Oct. 16 Oct. 22 Oct. 30 Nov. 6 Home: 4-4, Awar June 29 July 7 July 13	at Winnipeg Edmonton Winnipeg at Toronto at Edmonton Ottawa BC at Montreal at Hamilton Saskatchewan yy: 4-4 eve Buratto Winnipeg at Ottawa at Edmonton	L W L W L W L W L	21-36 18-15 14-19 49-20 28-31 24-29 25-16 8-27 35-12 23-27 425-378 425-378 425-378	
Aug. 21 Aug. 28 Sept. 5 Sept. 16 Sept. 24 Oct. 2 Oct. 2 Oct. 30 Nov. 6 Home: 4-4, Awa 1984 (6-10) Head coach: St July 7 July 13 July 13	at Winnipeg Edmonton Winnipeg at Toronto at Edmonton Ottawa BC at Montreal at Hamilton Saskatchewan y: 4-4 eve Buratto Winnipeg at Ottawa at Edmonton Hamilton	L W L W L W L L W L W	21-36 18-15 14-19 49-20 28-31 24-29 25-16 8-27 35-12 23-27 425-378 24-17 16-17 13-40 23-18	
Aug. 21 Aug. 28 Sept. 5 Sept. 16 Sept. 16 Sept. 24 Oct. 2 Oct. 8 Oct. 16 Oct. 22 Oct. 30 Nov. 6 Home: 4-4, Awa Home: 4-4, Awa Home: 4-4, Awa July 29 July 7 July 13 July 20 July 27	at Winnipeg Edmonton Winnipeg at Toronto at Edmonton Ottawa BC at Montreal at Hamilton Saskatchewan by: 4-4 Winnipeg at Ottawa at Edmonton Hamilton Toronto		21-36 18-15 14-19 49-20 28-31 24-29 25-16 8-27 35-12 23-27 425-378 24-17 16-17 16-17 13-40 23-18 17-43	
Aug. 21 Aug. 28 Sept. 5 Sept. 16 Sept. 24 Oct. 2 Oct. 8 Oct. 16 Oct. 22 Oct. 30 Nov. 6 Home: 4-4, Awa 1984 (6-10) Head coach: St July 7 July 13 July 20 July 27 Aug. 4	at Winnipeg Edmonton Winnipeg at Toronto at Edmonton Ottawa BC at Montreal at Hamilton Saskatchewan by: 4-4 eve Buratto Winnipeg at Ottawa at Edmonton Hamilton Toronto at Montreal		21-36 18-15 14-19 49-20 28-31 24-29 25-16 8-27 35-12 23-27 425-378 24-17 16-17 13-40 23-18 17-43 14-28	
Aug. 21 Aug. 28 Sept. 5 Sept. 16 Sept. 24 Oct. 2 Oct. 8 Oct. 16 Oct. 22 Oct. 30 Nov. 6 Home: 4-4, Awa June 29 July 7 July 13 July 20 July 27 Aug. 4 Aug. 19	at Winnipeg Edmonton Winnipeg at Toronto at Edmonton Ottawa BC at Montreal at Hamilton Saskatchewan y: 4-4 eve Buratto Winnipeg at Ottawa at Edmonton Hamilton Toronto at Montreal Saskatchewan	L W L W L W L W L W L W L W L W	21-36 18-15 14-19 49-20 28-31 24-29 25-16 8-27 35-12 23-27 425-378 425-378 425-378 425-378 425-378 425-378 425-378 425-378 425-378 425-378 425-378 425-378 425-378 425-378 425-378 425-378 425-378 425-378 425-378 425-378 425-378 425-378 425-378 425-378 425-378 425-378 425-378 425-378 425-378 425-378 425-378 425-378 425-378 425-378 425-378 425-378 425-378 425-378 425-378 425-378 425-378 425-378 425-378 425-378 425-378 425-378 425-378 425-378 425-378 425-378 425-378 425-378 425-378 425-378 425-378 425-378 425-378 425-378 425-378 425-378 425-378 425-378 425-378 425-378 425-378 425-378 425-378 425-378 425-378 425-378 425-378 425-378 425-378 425-378 425-378 425-378 425-378 425-378 425-378 425-378 425-378 425-378 425-378 425-378 425-378 425-378 425-378 425-378 425-378 425-378 425-378 425-378 425-378 425-378 425-378 425-378 425-378 425-378 425-378 425-378 425-378 425-378 425-378 425-378 425-378 425-378 425-378 425-378 425-378 425-378 425-378 425-378 425-378 425-378 425-378 425-378 425-378 425-378 425-378 425-378 425-378 425-378 425-378 425-378 425-378 425-378 425-378 425-378 425-378 425-378 425-378 425-378 425-378 425-378 425-378 425-378 425-378 425-378 425-378 427 427 42747 427 427 427 427 427 427 427 427 427 427 427 427 427 427 427 427 427 427 427 427 427 427 427 427 427 427 427 427 427 427 427 427 427 427 427 427 427 427 427 427 427 427 427 427 427 427 427 427 427 427 427 427 427 427 427 427 427 427	
Aug. 21 Aug. 28 Sept. 5 Sept. 16 Sept. 24 Oct. 2 Oct. 30 Nov. 6 Home: 4-4, Awa 1984 (6-10) Head coach: St July 20 July 13 July 20 July 27 Aug. 4 Aug. 19 Aug. 25	at Winnipeg Edmonton Winnipeg at Toronto at Edmonton Ottawa BC at Montreal at Hamilton Saskatchewan y: 4-4 eve Buratto Winnipeg at Ottawa at Edmonton Hamilton Toronto at Montreal Saskatchewan at BC	L W L W L W L W L L W L L W L L W L L	21-36 18-15 14-19 49-20 28-31 24-29 25-16 8-27 35-12 23-27 425-378 24-17 16-17 13-40 23-18 17-43 14-28 32-11 4-15	
Aug. 21 Aug. 28 Sept. 5 Sept. 16 Sept. 24 Oct. 2 Oct. 8 Oct. 16 Oct. 22 Oct. 30 Nov. 6 Home: 4-4, Awa 1984 (6-10) Head coach: St June 29 July 7 July 13 July 20 July 27 Aug. 4 Aug. 19 Aug. 25 Sept. 3	at Winnipeg Edmonton Winnipeg at Toronto at Edmonton Ottawa BC at Montreal at Hamilton Saskatchewan y: 4-4 Winnipeg at Ottawa at Edmonton Hamilton Toronto at Montreal Saskatchewan at EC Edmonton	L W L W L W L W L L W L L W L L	21-36 18-15 14-19 49-20 28-31 24-29 25-16 8-27 35-12 23-27 425-378 24-17 16-17 13-40 23-18 17-43 14-28 32-11 4-15 28-30	
Aug. 21 Aug. 28 Sept. 5 Sept. 16 Sept. 16 Oct. 2 Oct. 8 Oct. 16 Oct. 22 Oct. 30 Nov. 6 Home: 4-4, Awa 1984 (6-10) Head coach: St June 29 July 7 July 13 July 20 July 27 Aug. 4 Aug. 19 Aug. 25 Sept. 3 Sept. 9	at Winnipeg Edmonton Winnipeg at Toronto at Edmonton Ottawa BC at Montreal at Hamilton Saskatchewan my: 4-4 Winnipeg at Ottawa at Edmonton Hamilton Toronto at Montreal Saskatchewan at BC Edmonton at Saskatchewan	L W L W L W L L W L L W L L W L L W	21-36 18-15 14-19 49-20 28-31 24-29 25-16 8-27 35-12 23-27 425-378 425-378 425-378 24 -17 16-17 13-40 23-18 17-43 14-28 32-11 4-15 28-30 32-18	
Aug. 21 Aug. 28 Sept. 5 Sept. 16 Sept. 16 Oct. 2 Oct. 8 Oct. 16 Oct. 22 Oct. 30 Nov. 6 Home: 4-4, Awa June 29 July 7 July 13 July 20 July 27 Aug. 4 Aug. 19 Aug. 25 Sept. 3 Sept. 9 Sept. 14	at Winnipeg Edmonton Winnipeg at Toronto at Edmonton Ottawa BC at Montreal at Hamilton Saskatchewan at Hamilton Y: 4-4 Eve Buratto Winnipeg at Ottawa at Edmonton Hamilton Toronto at Montreal Saskatchewan at BC Edmonton at Saskatchewan ottawa	L W L W L W L W L L W L L W W	21-36 18-15 14-19 49-20 28-31 24-29 25-16 8-27 35-12 23-27 425-378 425-378 425-378 425-378 425-378 425-378 425-378 425-378 425-378 17-43 14-28 32-11 4-15 28-30 32-18 23-21	
Aug. 21 Aug. 28 Sept. 5 Sept. 16 Sept. 16 Oct. 2 Oct. 8 Oct. 16 Oct. 22 Oct. 30 Nov. 6 Home: 4-4, Awa 1984 (6-10) Head coach: St June 29 July 7 July 13 July 20 July 27 Aug. 4 Aug. 19 Aug. 25 Sept. 3 Sept. 9	at Winnipeg Edmonton Winnipeg at Toronto at Edmonton Ottawa BC at Montreal at Hamilton Saskatchewan my: 4-4 Winnipeg at Ottawa at Edmonton Hamilton Toronto at Montreal Saskatchewan at BC Edmonton at Saskatchewan	L W L W L W L L W L L W L L W L L W	21-36 18-15 14-19 49-20 28-31 24-29 25-16 8-27 35-12 23-27 425-378 425-378 425-378 24 -17 16-17 13-40 23-18 17-43 14-28 32-11 4-15 28-30 32-18	

at BC

Toronto

Edmonton

Aug. 29

Sept. 7

Sept. 19

21-31

23-5

10-21

L W

L

135

8-46

28-24

13-41

314-425

L

W

L

at Winnipeg

at Toronto

BC

Oct. 8 Oct. 14

Oct. 20

Home: 4-4, Away: 2-6

1985 (3-13	3)		
Head coach	: Steve Buratto (0-5)/B	ud Ril	ey (3-8)
July 10	at Montreal	L	18-22
July 21	BC	L	14-39
July 28	at Ottawa	L	12-14
Aug. 3	Saskatchewan	L	17-30
Aug. 11	Montreal	L	6-29
Aug. 17	at BC	W	35-32
Aug. 25	at Winnipeg	L	6-43
Sept. 2	Edmonton	L	28-34
Sept. 14	Ottawa	W	32-7
Sept. 21	at Edmonton	L	6-17
Sept. 29	Hamilton	L	13-30
Oct. 4	at Saskatchewan	L	10-21
Oct. 14	Toronto	W	28-17
Oct. 20	at Toronto	L	10-26
Oct. 25	Winnipeg	L	4-47
Nov. 2	at Hamilton	L	17-21
Home: 2-6, A	Away 1-7		256-429

1986 (11-7)

Head coach: B	ob Vespaziani		
June 24	Edmonton	L	20-21
June 29	at Saskatchewan	L	14-28
July 10	at Ottawa	W	31-15
July 18	Hamilton	W	23-21
July 24	at Winnipeg	L	20-25
July 31	BC	L	17-18
Aug. 8	at Toronto	W	31-26
Aug. 14	Montreal	W	21-10
Aug. 21	at BC	W	30-14
Sept. 1	Edmonton	L	19-42
Sept. 11	Winnipeg	W	28-27
Sept. 21	at Hamilton	L	15-20
Sept. 28	at Saskatchewan	W	39-24
Oct. 3	Ottawa	W	41-21
Oct. 13	Toronto	W	37-14
Oct. 19	at Edmonton	L	30-38
Oct. 24	at Montreal	W	32-12
Oct. 31	Saskatchewan	W	36-4
Home: 6-3, Aw	ay: 5-4		484-380
West semifina	l:		
Nov. 16	at Edmonton	L	18-27

1987 (10-8)

Head coach: Bob Vespaziani (2-6)/Lary Kuharich (8-2)			
June 21	at Saskatchewan	W	29-28
June 27	at Edmonton	L	16-54
July 1	BC	L	15-40
July 10	at Winnipeg	L	22-38
July 16	Winnipeg	L	14-21
July 22	at Toronto	L	16-26
Aug. 2	Toronto	L	13-32
Aug. 9	at Ottawa	W	39-38
Aug. 20	BC	W	31-26
Sept. 7	Edmonton	W	29-20
Sept. 13	at Winnipeg	L	5-40
Sept. 18	Ottawa	W	41-19
Sept. 27	at Hamilton	W	33-17
Oct. 3	Saskatchewan	W	28-11
Oct. 11	at BC	W	34-6
Oct. 25	BC	L	12-32
Nov. 1	at Hamilton	W	34-33
Nov. 6	Hamilton	W	42-36
Home: 5-4, Awa	y: 5-4		453-517
West semifinal:			
Nov. 15	at Edmonton	L	16-30

1988 (6-12)

ary Kuharich					
at Edmonton	L	0-33			
at BC	L	31-44			
Hamilton	L	20-45			
at Hamilton	W	38-14			
Saskatchewan	W	48-10			
at Saskatchewan	L	21-24			
Winnipeg	L	11-12			
at Toronto	L	17-33			
Edmonton	L	11-27			
Ottawa	W (OT)	17-16			
at Winnipeg	W	20-14			
BC	W	40-22			
Toronto	L	25-42			
at Saskatchewan	L	17-47			
Edmonton	L	29-32			
at Ottawa	L	3-19			
Saskatchewan	W	28-22			
at Edmonton	L	19-20			
ay: 2-7		395-476			
	at Edmonton at BC Hamilton at Hamilton Saskatchewan at Saskatchewan Winnipeg at Toronto Edmonton Ottawa at Winnipeg BC Toronto at Saskatchewan Edmonton at Ottawa Saskatchewan	at Edmonton L at BC L Hamilton L at Hamilton W Saskatchewan W at Saskatchewan L Winnipeg L at Toronto L Edmonton L Ottawa W (OT) at Winnipeg W BC W Toronto L at Saskatchewan L Edmonton L at Ottawa L Saskatchewan W at Edmonton L			

1989 (10-8)

Head coach:	Lary Kuharich		
July 12	at Saskatchewan	L	29-32
July 21	Edmonton	L	4-54
July 26	at BC	W	28-26
Aug. 1	Ottawa	W	35-29
Aug. 10	Hamilton	W	40-8
Aug. 16	at Winnipeg	L	24-27
Aug. 22	Winnipeg	W	31-10
Aug. 28	at Hamilton	W	34-22
Sept. 4	Edmonton	L	14-31
Sept. 8	at Edmonton	L	27-38
Sept. 15	Toronto	W	36-16
Sept. 23	at Toronto	W	20-13
Oct. 1	at Ottawa	W	33-13
Oct. 8	Saskatchewan	L	26-39
Oct. 14	BC	W	51-11
Oct. 22	at Saskatchewan	W	23-17
Oct. 29	Saskatchewan	L	19-34
Nov. 4	at BC	L	21-46
Home: 5-4, A	way: 5-4		495-466
West semifir	nal:		
Nov. 12	Saskatchewan	L	26-33
1000 (11 0	• ••)		
1990 (11-6	- <i>I</i> /		
Head coach:	Wally Buono		
July 13	at BC	T (OT)	38-38
July 19	Saskatchewan	W	30-25
July 07	at Saakatabawan	14/	E4 16

ouly to	at DO	1 (01)	00.00
July 19	Saskatchewan	W	30-25
July 27	at Saskatchewan	W	54-16
Aug. 3	Hamilton	W	40-35
Aug. 9	Toronto	W	42-17
Aug. 14	at Edmonton	L	20-46
Aug. 22	Ottawa	W	34-31
Aug. 28	at Winnipeg	L (OT)	37-39
Sept. 3	Edmonton	L	4-38
Sept. 7	at Edmonton	L	17-34
Sept. 14	Winnipeg	W	18-17
Sept. 20	at Toronto	L	18-70
Sept. 30	at Ottawa	W	52-8
Oct. 7	Saskatchewan	W	23-16
Oct. 14	BC	L	25-33
Oct. 21	at Hamilton	W	48-42
Oct. 27	at BC	W	54-29
Nov. 4	Edmonton	W	34-32
Home: 7-2, Aw	/ay: 4-4-1		588-566
West final:			
Nov. 18	Edmonton	L	23-43

1001 (11 7)

1991 (11-7)			
Head coach:	Wally Buono		
July 11	at BC	W	39-34
July 18	Saskatchewan	W	48-28
July 24	at Ottawa	W	42-28
Aug. 2	at Hamilton	W	21-11
Aug. 8	BC	W (OT)	34-30
Aug. 15	at BC	W (OT)	37-28
Aug. 22	Winnipeg	L	26-39
Aug. 27	at Winnipeg	L	15-28
Sept. 2	Edmonton	W	48-36
Sept. 6	at Edmonton	L	37-51
Sept. 15	Toronto	W	33-24
Sept. 22	Hamilton	W	28-17
Sept. 29	at Saskatchewan	L	21-40
Oct. 6	BC	L	34-49
Oct. 13	Ottawa	W	44-24
Oct. 20	at Toronto	L	27-34
Oct. 27	at Edmonton	L	23-24
Nov. 3	Saskatchewan	W	39-27
Home: 7-2, A	way 4-5	ę	596-552
West semifin			
Nov. 10	BC	W	43-41
West final:			
Nov. 17	at Edmonton	W	38-36
	Vinnipeg Stadium in	Winnipeg:	
Nov. 24	Toronto	L	21-36

GREY CUP CHAMPIONS 1992 (13-5)

Head coach: W	ally Buono		
July 8	at Saskatchewan	W	44-26
July 16	Hamilton	W	34-22
July 23	at BC	W	37-19
July 30	Toronto	W	28-26
Aug. 7	at Saskatchewan	L	21-30
Aug. 13	at Ottawa	L	11-32
Aug. 21	BC	W	44-23
Aug. 28	at Edmonton	W (OT)	45-38
Sept. 7	Edmonton	L	21-34
Sept. 13	at Toronto	W	31-0
Sept. 20	Winnipeg	W	57-29
Sept. 27	at Winnipeg	L	16-17
Oct. 4	Ottawa	W	47-11
Oct. 10	at BC	W	40-21
Oct. 18	Saskatchewan	W	34-30
Oct. 24	Edmonton	W	40-23
Nov. 1	at Hamilton	L	17-32
Nov. 8	Saskatchewan	W	40-17
Home: 8-1, Awa		607-430	
West final:			
Nov. 22	Edmonton	W	23-22
Grey Cup at Sk	ydome in Toronto:		
Nov. 29	Winnipeg	W	24-10

1993 (15-3)

Head coach: Wally Buono			
July 6	Winnipeg	W	54-34
July 17	at Sacramento	W	38-36
July 24	at BC	W	34-20
July 28	Toronto	W	39-36
Aug. 3	at Winnipeg	W	40-35
Aug. 6	at Ottawa	W	47-22
Aug. 14	Ottawa	W	21-7
Aug. 20	at Hamilton	W	31-12
Aug. 27	BC	W	35-30
Sept. 6	Edmonton	W	33-13
Sept. 10	at Edmonton	L	16-29
Sept. 18	BC	W	40-21
Sept. 24	Hamilton	W	26-3
Oct. 10	Saskatchewan	W	34-18
Oct. 18	at Toronto	W	51-7

Aug. 10

at BC

Oct. 23	at Saskatchewan	L	45-48
Oct. 30	Sacramento	W	41-8
Nov. 7	at Edmonton	L	21-39
Home: 9-0, Aw	/ay: 6-3		646-418
West semifina	l:		
Nov. 14	BC	W	17-9
West final:			
Nov. 21	Edmonton	L	15-29
1994 (15-3)			
,			
Head coach: W	-		
July 8	at Saskatchewan	L	21-22
July 16	at Baltimore	W	42-16
July 23	Winnipeg	W	58-19
July 29	BC	W	62-21
Aug. 3	at Ottawa	W	30-27
Aug. 10	Sacramento	W	25-11
Aug. 19	Saskatchewan	W	54-15
Aug. 25	at Toronto	W	52-3
Sept. 5	Edmonton	W	48-15
Sept. 9	at Edmonton	L	12-38
Sept. 16	Las Vegas	W	35-25
Sept. 24	at Sacramento	W	39-25
Oct. 2	at Las Vegas	W	45-26
Oct. 10	Ottawa	W	28-24
Oct. 16	at Hamilton	L	24-27
Oct. 21	Shreveport	W	52-8
Oct. 30	Hamilton	W	47-10
Nov. 5	at BC	W	24-23
Home: 9-0, Aw			698-355
West semifina		14/	
Nov. 13 West final:	Saskatchewan	W	36-3
Nov. 20	BC	L	36-37
NOV. 20	BC	L	30-37
1995 (15-3)			
	Valle Duana		
Head coach: W June 29	Memphis	W	24-18
	at Shreveport	W	48-17
July 8 July 13	at Ottawa	Ŵ	57-7
July 21	BC	Ŵ	46-24
July 28	Shreveport	Ŵ	27-19
Aug. 6	Baltimore	Ŵ	29-15
Aug. 12	at San Antonio	Ŵ	38-32
Aug. 18	Birmingham	L	28-31
Aug. 26	at Birmingham	W	37-14
Sept. 4	Edmonton	Ŵ	51-26
Sept. 8	at Edmonton	Ŵ	33-17
Sept. 19	Winnipeg	Ŵ	43-28
Sept. 24	at Winnipeg	Ŵ	43-39
Sept. 30	Toronto	Ŵ	26-19
Oct. 9	at BC	Ŵ	41-27
Oct. 14	at Saskatchewan	L	20-25
Oct. 22	Saskatchewan	W	18-15
Oct. 27	at Toronto	L	22-31
Home: 8-1, Aw		-	631-404
North semifina			001-404
Nov. 4	Hamilton	W	30-13
North final:	- Idamittori		00.10
Nov. 12	Edmonton	W	37-4
	aylor Field in Regina		0. 1
Nov. 19	Baltimore	L	20-37
		-	20 01
1996 (13-5)			
Head coach: W	Vally Buono		
June 23	at Saskatchewan	W	33-13
June 29	Winnipeg	Ŵ	39-12
July 10	at Montreal	Ŵ	62-22
July 20	Hamilton	Ŵ	40-22
July 29	at Winnipeg	L	36-38
Aug. 5	Saskatchewan	W	38-11
	Sacraconorran		00 11

HISTORY ALL-TIME RESULTS

32-7

W

Aug. 16	at Hamilton	W	47-10
Aug. 21	BC	W	23-21
Sept. 2	Edmonton	W	31-13
Sept. 6	at Edmonton	L	19-20
Sept. 13	Montreal	L	23-25
Sept. 21	at Toronto	L	22-23
Sept. 27	Ottawa	W	24-17
Oct. 5	at Ottawa	W	31-24
Oct. 14	Toronto	W	30-23
Oct. 27	at Edmonton	L	32-41
Nov. 3	Saskatchewan	W	46-23
Home: 8-1, A	way: 5-4		608-365
West final:			
Nov. 17	Edmonton	L	12-15
1007 (10 (a)		
1997 (10-8	5/		
Head coach:	Wally Buono		
June 25	Edmonton	L	22-23

June 25	Edmonton	L	22-23
July 3	at BC	L	16-17
July 9	at Montreal	L	28-34
July 18	Saskatchewan	W	22-13
July 26	at Saskatchewan	L	19-21
Aug. 1	Winnipeg	W	43-22
Aug. 7	Toronto	W	45-35
Aug. 14	at Winnipeg	W	35-24
Aug. 22	at BC	L	23-37
Sept. 1	Edmonton	W	27-14
Sept. 5	at Edmonton	L	20-24
Sept. 14	Saskatchewan	W	28-24
Sept. 21	at Hamilton	W	25-21
Sept. 28	Montreal	W	43-22
Oct. 5	at Edmonton	L (OT)	32-42
Oct. 13	Hamilton	W	31-13
Oct. 18	at Toronto	L	17-48
Oct. 26	BC	W	43-9
Home: 8-1, Away	: 2-7		519-443
West semifinal:			
Nov. 2	Saskatchewan	L	30-33

1998 (12-6) GREY CUP CHAMPIONS

Head coach:	Wally Buono		
July 1	Hamilton	W	21-20
July 9	at Toronto	W	22-19
July 16	Montreal	L	26-29
July 24	at Winnipeg	W	44-25
July 30	Toronto	L	14-15
Aug. 7	at Saskatchewan	W (OT)	46-27
Aug. 13	Saskatchewan	W	47-24
Aug. 20	at BC	W	55-9
Aug. 28	at Montreal	L	32-40
Sept. 7	Edmonton	W	26-8
Sept. 11	at Edmonton	W	30-23
Sept. 18	Saskatchewan	W	35-18
Sept. 27	at Saskatchewan	L	22-27
Oct. 4	BC	L	11-22
Oct. 11	at Hamilton	W	35-18
Oct. 18	Winnipeg	W	39-23
Oct. 25	Edmonton	W	31-19
Oct. 31	at BC	L	22-31
Home: 6-3, A	Away: 6-3		558-397
West final:			
Nov. 15	Edmonton	W	33-10
	Winnipeg Stadium in		
Nov. 22	Hamilton	W	26-24
1999 (12-6	5)		
Head coach:	: Wally Buono		
July 7	Saskatchewan	W	28-18
July 15	at BC	L	27-37
July 22	Edmonton	W	41-37
July 29	at Montreal	W	38-17
Aug 5	BC	1	9-13

L

9-13

Aug. 13	at Saskatchewan	W	37-22
Aug. 19	Winnipeg	W	29-17
Aug. 26	at Winnipeg	W	36-11
Sept. 6	Edmonton	L (OT)	30-33
Sept. 10	at Edmonton	W	38-13
Sept. 18	Toronto	W	29-26
Sept. 25	at BC	L	20-21
Oct. 1	Hamilton	W	21-17
Oct. 9	at Toronto	L	13-24
Oct. 17	at Saskatchewan	W	34-31
Oct. 24	BC	W	14-1
Oct. 31	Montreal	W	31-24
Nov. 6	at Hamilton	L	28-31
Home: 7-2, Aw	ay: 5-4		503-393
West semifina	l:		
Nov. 14	Edmonton	W	30-17
West final:			
Nov. 21	at BC	W	26-24
Grey Cup at B	C Place in Vancouve	r:	
Nov. 28	Hamilton	L	21-32
2000 (12-5	.1)		

2000 (12-5-1)

Head coach: V	Vally Buono		
July 5	Edmonton	W	44-22
July 14	at Winnipeg	W	42-38
July 20	BC	W	35-2
July 28	at Saskatchewan	T (OT)	52-52
Aug. 4	Toronto	W	37-17
Aug. 10	at BC	W	47-26
Aug. 16	Winnipeg	W	37-16
Aug. 25	at Montreal	L	13-48
Sept. 4	Edmonton	L	18-30
Sept. 8	at Edmonton	L	10-31
Sept 16	Hamilton	W (OT)	41-38
Sept. 22	at Saskatchewan	W	40-17
Sept. 28	at Toronto	W	31-14
Oct. 6	Saskatchewan	W	28-18
Oct. 15	at Edmonton	L	30-33
Oct. 22	BC	W	45-38
Oct. 29	Montreal	W	32-31
Nov. 5	at Hamilton	L	22-24
Home: 8-1, Aw	/ay: 4-4-1	(604-495
West final:			
Nov. 19	BC	L	23-37

2001 (8-10-0-1) GREY CUP CHAMPIONS

			-
Head coach: \	Vally Buono		
July 4	Winnipeg	L	20-48
July 12	at Montreal	L	14-32
July 20	at Edmonton	L	23-33
July 27	BC	W	28-22
Aug. 3	Toronto	L	35-36
Aug. 11	at Saskatchewan	W	35-4
Aug. 17	Saskatchewan	W	37-13
Aug. 25	at BC	L	13-27
Sept. 3	Edmonton	L	32-33
Sept. 7	at Edmonton	W	34-33
Sept 17	Saskatchewan	W	21-14
Sept. 22	at Hamilton	L (OT)	26-29
Sept. 28	at Toronto	L	31-33
Oct. 8	Hamilton	L	33-35
Oct. 14	at Saskatchewan	W	29-26
Oct. 20	Montreal	W	29-9
Oct. 28	BC	L	16-34
Nov. 2	at Winnipeg	W	22-15
Home: 4-5, Av	vay: 4-5-0-1		478-476
West semifina	ıl:		
Nov. 11	BC	W	28-19
West final:			
Nov. 18	at Edmonton	W	34-16
Grey Cup at O	lympic Stadium in M	Iontreal:	
Nov. 25	Winnipeg	W	27-19

BC

Aug. 5

2002 (6-12-0-2)

) =		
June 28 E	Edmonton	L	21-27
July 5 a	at Saskatchewan	L	21-32
July 12 a	at Hamilton	L (OT)	31-34
July 18	Montreal	L	20-37
July 25	Saskatchewan	W	26-21
Aug. 1 a	at BC	W	23-15
Aug. 8	Toronto	W	31-11
Aug. 15 a	at Montreal	L	23-38
Aug. 23 a	at Winnipeg	L (OT)	48-51
Sept. 2	Edmonton	L	20-28
Sept. 6 a	at Edmonton	L	11-45
Sept. 14 0	Ottawa	L	12-26
Sept. 22 a	at Ottawa	W (OT)	26-22
Oct. 4	Hamilton	W	43-5
Oct. 11 a	at BC	L	14-37
Oct. 18	Winnipeg	L	20-35
Oct. 27	BC	W	16-15
Nov. 3	at Toronto	L	32-33
Home: 4-5-0-0, Av	way: 2-7-0-2		438-512

2003 (5-13)

Head coach: Jim Barker			
June 16	Montreal	L (OT)	20-23
June 26	at Edmonton	L	24-34
July 1	Ottawa	W	32-12
July 11	at Hamilton	W	17-11
July 19	at Montreal	L	25-36
July 26	Toronto	L	24-41
Aug. 1	Saskatchewan	L	11-27
Aug. 8	at BC	L	4-48
Aug. 16	BC	L	7-30
Aug. 22	at Winnipeg	L	17-52
Sept. 1	Edmonton	W	28-22
Sept. 5	at Edmonton	L	0-38
Sept. 14	Winnipeg	W	21-19
Sept. 26	at Ottawa	L	21-26
Oct. 3	Hamilton	W	32-12
Oct. 13	at Saskatchewan	L	22-24
Oct. 19	Saskatchewan	L	6-34
Oct. 24	at Toronto	L	12-13
Home: 4-5, Away: 1-8 323-502			

2004 (4-14)

	*		
Head coach: Matt Dunigan			
June 20	at Saskatchewan	W	33-10
June 27	Montreal	L	14-32
July 4	Hamilton	L	34-41
July 15	at Montreal	L	23-42
July 24	Saskatchewan	L	21-40
July 29	at Ottawa	L	30-31
Aug. 7	Winnipeg	W	49-27
Aug. 14	at Saskatchewan	L	16-46
Aug. 21	BC	L (OT)	18-25
Aug. 27	at Hamilton	L	7-26
Sept. 6	Edmonton	L	7-25
Sept. 10	at Edmonton	L	12-44
Sept. 17	Ottawa	L	24-26
Sept. 24	BC	W	22-21
Sept. 29	at Toronto	L	24-49
Oct. 16	Toronto	W	29-11
Oct. 22	at BC	L	17-19
Oct. 29	at Winnipeg	L	16-37
Home: 3-6, Av	way: 1-8		396-552

2005 (11-7)

Head coach: Tom Higgins			
July 1	Toronto	L	16-22
July 7	at Winnipeg	W	21-15
July 16	at Ottawa	L	18-33
July 23	Saskatchewan	W	44-18

2006 (10-	8)		
Nov. 13	Edmonton	L	26-33
West semifir	nal:		
Home: 5-4, Away: 6-3			529-443
Nov. 6	Edmonton	W	43-23
Oct. 30	at Winnipeg	W	46-24
Oct. 23	at Saskatchewan	W	29-21
Oct. 14	Hamilton	W	34-17
Oct. 1	Montreal	L	11-32
Sept. 22	Ottawa	W	45-23
Sept. 17	at Hamilton	W	39-17
Sept. 9	at Edmonton	W	16-11
Sept. 5	Edmonton	L	23-25
Aug. 24	at Toronto	L	16-25
Aug. 18	at Montreal	W	40-37
Aug. 12	BC	L	31-39
Aug.6	Winnipeg	W	30-21
July 29	at BC	L	27-40

Head coach: Tom Higgins			
June 17	Edmonton	W	24-14
June 24	at Edmonton	Ľ	14-18
June 29	Hamilton	W	23-22
July 8	at Saskatchewan	Ŵ	53-36
July 14	at Hamilton	L	17-20
July 21	BC	L	20-43
July 29	at Saskatchewan	L	20-43
Aug. 5	Saskatchewan	W	23-7
0	Montreal	W	23-7
Aug. 12			
Aug. 24	at Montreal	W	41-23
Sept. 4	Edmonton	W	44-23
Sept. 8	at Edmonton	L	26-35
Sept. 15	Winnipeg	W	43-9
Sept. 23	Toronto	W	39-18
Sept. 30	at Toronto	L	16-23
Oct. 6	at BC	L	13-39
Oct. 15	BC	W	32-25
Oct. 21	at Winnipeg	L	13-28
Home: 8-1, Away: 2-7		477-426	
West semifir	nal:		
Nov. 5	Saskatchewan	L	31-21
2007 (7.1	0 1)		

2007 (7-10-1)

Head coach: Tor	n Higgins		
June 30	Hamilton	W	37-9
July 8	at Saskatchewan	L	8-49
July 12	at Toronto	L	15-48
July 21	Toronto	W	33-10
July 28	BC	L	27-32
Aug. 4	at Edmonton	W	34-32
Aug. 9	at Montreal	L	18-30
Aug. 17	BC	T (OT)	45-45
Sept. 3	Edmonton	W	35-24
Sept. 7	at Edmonton	W	20-17
Sept. 15	Saskatchewan	W	44-22
Sept. 21	at Hamilton	L	20-24
Sept. 29	at BC	L	9-42
Oct. 8	Saskatchewan	L	21-33
Oct. 14	Winnipeg	W	38-25
Oct. 19	at Winnipeg	L	13-27
Oct. 27	Montreal	L	32-33
Nov. 3	at BC	L	24-25
Home: 5-3-1, Aw	/ay: 2-7		473-527
West semifinal:			
Nov. 11	at Saskatchewan	L	24-26

2008 (13-5) GREY CUP CHAMPIONS

Head coach: John Hufnagel			
June 26	BC	W	28-18
July 3	at Edmonton	L	31-34
July 10	at Montreal	W	23-19

July 17	Hamilton	W	43-16
July 24	at Winnipeg	L	28-32
Aug. 2	Saskatchewan	L	21-22
Aug. 7	at Saskatchewan	W	30-25
Aug. 22	at BC	W	36-29
Sept. 1	Edmonton	L	16-37
Sept. 5	at Edmonton	W	38-33
Sept. 12	Montreal	W	41-30
Sept. 20	Toronto	W	34-4
Sept. 27	at Toronto	W	44-16
Oct. 3	at Saskatchewan	L	34-37
Oct. 13	Saskatchewan	W	42-5
Oct. 18	Winnipeg	W	37-16
Oct. 24	at Hamilton	W	28-17
Nov. 1	BC	W	41-30
Home: 7-2, Av	vay: 6-3		595-420
West final:	-		
Nov. 15	BC	W	22-18
Grey Cup at O	lympic Stadium in M	ontrea	al:
Nov. 23	Montreal	W	22-14

2009 (10-7-1)

Head coach: J	ohn Hufnagel		
July 1	Montreal	L	27-40
July 10	at Winnipeg	L	30-42
July 17	Toronto	W	44-9
July 24	at BC	W	48-10
Aug. 1	Saskatchewan	L	23-24
Aug. 8	Winnipeg	W	31-23
Aug. 13	at Edmonton	L	35-38
Aug. 28	at Toronto	W	23-20
Sept. 7	Edmonton	W	32-8
Sept. 11	at Edmonton	W	35-34
Sept. 18	at Hamilton	L	17-24
Sept. 25	BC	W	27-18
Oct. 3	Hamilton	W	15-14
Oct. 12	at Montreal	L	11-32
Oct. 17	Saskatchewan	T (OT)	44-44
Oct. 23	Edmonton	W	30-7
Oct. 31	at BC	W	28-26
Nov. 7	at Saskatchewan	L	14-30
Home: 6-2-1, A	way: 4-5		514-443
West semifina	l:		
Nov. 15	Edmonton	W	24-21
West final:			
Nov. 22	at Saskatchewan	L	17-27

2010 (13-5)

Head coach: John Hufnagel			
July 1	Toronto	W	30-16
July 10	at Hamilton	W	23-22
July 14	at Toronto	L	24-27
July 24	Saskatchewan	W	40-20
July 31	Winnipeg	W	23-20
Aug. 7	at BC	W	27-22
Aug. 15	Edmonton	W	56-15
Aug. 27	at BC	W	48-35
Sept. 6	Edmonton	W	52-5
Sept. 10	at Edmonton	W	36-20
Sept. 17	at Saskatchewan	L (OT)	37-43
Sept. 25	BC	L	10-29
Oct. 1	Montreal	W	46-21
Oct. 11	at Montreal	L	19-46
Oct. 17	at Saskatchewan	W	34-26
Oct. 22	BC	L	31-36
Oct. 29	Hamilton	W	55-24
Nov. 5	at Winnipeg	W	35-32
Home: 7-2, Away: 6-3 626-			626-459
West final:			
Nov. 21	Saskatchewan	L	16-20

2011 (11-7) Head coach: John Hufnagel July 1 Toronto July 8 at BC W 34-32 July 14 at Winnipeg W 21-20 July 23 Edmonton L 19-24 July 30 at Saskatchewan W 22-18 Aug. 6 Hamilton W 32-20 Aug. 12 at Saskatchewan W 45-35 Aug. 27 Montreal W 38-31 Sept. 5 Edmonton L 7-35 Sept. 9 30-20 at Edmonton W Sept. 17 BC L 19-32 Sept. 25 at Hamilton * L 36-55 Oct. 1 Saskatchewan W 40-3 at BC 31-33 Oct. 8 L Oct. 14 at Toronto L 29-31 Oct. 21 Saskatchewan W 25-13 Oct. 30 at Montreal W 32-27 Nov. 5 Winnipeg W 30-24 * Played in Moncton, N.B. Home: 5-4, Away: 6-3 511-476 West semifinal: Nov. 13 at Edmonton L 19-33 2012 (12-6) Head coach: John Hufnagel July 1 Montreal W 38-10 at Toronto 36-39 July 7 L July 12 at Montreal L 32-33 July 19 Saskatchewan W (OT) 41-38 July 28 ВC L 8-34 Aug. 9 at Hamilton 31-20 W Toronto Aug. 18 L. 14-22 Aug. 25 at Saskatchewan W 17-10 Sept. 3 Edmonton W 31-30 Sept. 7 at Edmonton W 20-18 Sept. 14 Winnipeg W 44-3 Sept. 23 at Saskatchewan 25-30 L. Sept. 28 Edmonton W 39-15 Oct. 6 at BC L 22-27 Oct. 13 at Winnipeg W 32-21 Oct. 20 Hamilton W 34-32 Oct. 26 BC 41-21 W at Edmonton 30-27 Nov. 2 W 535-430 Home: 7-2, Away: 5-4 West semifinal: Nov. 11 Saskatchewan W 36-30 West final: 34-29 Nov. 18 at BC W Grey Cup at Rogers Centre in Toronto: 22-35 Nov. 25 Toronto L

2013 (14-4)

Head coach: John Hufnagel			
June 28	BC	W	44-32
July 5	at Saskatchewan	L	21-36
July 12	at Montreal	W	22-14
July 20	Montreal	W	38-27
July 26	at Winnipeg	W	37-24
Aug. 9	Saskatchewan	W	42-27
Aug. 17	at BC	L	22-26
Aug. 23	at Toronto	W	35-14
Sept. 2	Edmonton	W	37-34
Sept. 6	at Edmonton	W	22-12
Sept. 13	Hamilton	W	26-22
Sept. 21	Toronto	L	27-33
Sept. 28	at Hamilton *	W	35-11
Oct. 5	Winnipeg	W	38-11

Nov. 17	Saskatchewan	L	13-35
West final:			
Home: 8-1, A	way: 6-3		549-413
* Played in Gue	elph, Ont.		
Nov. 1	at BC	L	7-26
Oct. 26	Saskatchewan	W	29-25
Oct. 18	at Edmonton	W	27-13
Oct. 11	BC	W	40-26

2014 (15-3) GREY CUP CHAMPIONS

Head coach:	John Hufnagel		
June 28	Montreal	W	29-8
July 12	at Toronto	W	34-15
July 18	Hamilton	W	10-7
July 24	at Edmonton	W	26-22
Aug. 1	BC	L	24-25
Aug. 9	Ottawa	W	38-17
Aug. 16	at Hamilton	W	30-20
Aug. 24	at Ottawa	W	32-7
Sept. 1	Edmonton	W	28-13
Sept. 6	at Edmonton	W	41-34
Sept. 13	Toronto	W	40-33
Sept. 21	at Montreal	L	15-31
Sept. 27	BC	W	14-7
Oct. 3	at Saskatchewan	W	31-24
Oct. 18	at Winnipeg	W	33-23
Oct. 24	Saskatchewan	W	40-27
Nov. 1	Winnipeg	L	13-18
Nov. 7	at BC	W	33-16
Home: 7-2, Away: 8-1		511-331	
West final:			
Nov. 23	Edmonton	W	43-18
Grey Cup at I	BC Place in Vancouve	r:	
Nov. 30	Hamilton	W	20-16

2015 (14-4)

John Hufnagel		
Hamilton	W	24-23
at Montreal	L	11-29
Toronto	W	25-20
Winnipeg	W	26-25
at Ottawa	L	26-29 (OT)
Montreal	W	25-22
Ottawa	W	48-3
at Saskatchewan	W	34-31
at Winnipeg	W	36-8
Edmonton	W	16-7
at Edmonton	L	16-27
BC	W	35-23
at Winnipeg	W	25-23
at Hamilton	W	23-20
Edmonton	L	11-15
at Toronto	W	27-15*
Saskatchewan	W	42-19
at BC	W	28-7
ilton		
Home: 8-1, Away: 6-3		478-346
al:		
BC	W	35-9
at Edmonton	L	31-45
	Hamilton at Montreal Toronto Winnipeg at Ottawa Montreal Ottawa at Saskatchewan at Winnipeg Edmonton at Edmonton BC at Winnipeg at Hamilton Edmonton at Toronto Saskatchewan at BC ilton way: 6-3 al: BC	Hamilton W at Montreal L Toronto W Winnipeg W at Ottawa L Montreal W Ottawa W at Saskatchewan W at Saskatchewan W at Kinnipeg W Edmonton L BC W at Hamilton W Edmonton L at Toronto W Saskatchewan W at BC W ilton way: 6-3 al: W

2016 (15-2-1)

Head coach: Dave Dickenson			
June 25	at BC	L	18-20
July 1	Winnipeg	W	36-22
July 8	at Ottawa	Т	26-26 (OT)
July 21	at Winnipeg	W	33-18
July 29	BC	W	44-41 (OT)
Aug. 4	Saskatchewan	W	35-15
Aug. 13	at Saskatchewan	W	19-10
Aug. 19	at BC	W	37-9

Ottawa		33-39 (OT)
BMO Field in Toront	0:	
BC	W	42-15
Away: 6-2-1		586-369
at Montreal	L	8-17
Toronto	W	31-13
Montreal	W	22-8
at Toronto	W	48-20
at Hamilton	W	36-17
Winnipeg	W	36-34
Ottawa	W	48-23
at Edmonton	W	34-28 (OT)
Edmonton	W	45-24
Hamilton	W	30-24
	Edmonton at Edmonton Ottawa Winnipeg at Hamilton at Toronto Montreal Toronto at Montreal Away: 6-2-1 BC BMO Field in Toront	Edmonton W at Edmonton W Ottawa W Winnipeg W at Hamilton W at Toronto W Montreal W Toronto W at Montreal L Way: 6-2-1

2017 (13-4-1)

	,					
Head coach: Dave Dickenson						
June 23	at Ottawa	Т	31-31 (OT)			
June 29	Ottawa	W	43-39			
July 7	at Winnipeg	W	29-10			
July 14	at Montreal	L	23-30			
July 22	Saskatchewan	W	27-10			
July 29	Hamilton	W	60-1			
Aug. 3	at Toronto	W	41-24			
Aug. 18	at BC	W	21-17			
Aug. 26	Toronto	W	23-7			
Sept. 4	Edmonton	W	39-18			
Sept. 9	at Edmonton	W	25-22			
Sept. 16	BC	W	27-13			
Sept. 24	at Saskatchewan	W	15-9			
Sept. 29	Montreal	W	59-11			
Oct. 13	at Hamilton	W	28-25			
Oct. 20	Saskatchewan	L	7-30			
Oct. 28	at Edmonton	L	20-29			
Nov. 3	Winnipeg	L	5-23			
Home: 7-2, Aw	523-349					
West final:						
Nov. 19	Edmonton	W	32-28			
Grey Cup at TE	Place Stadium in C	Ottawa	:			
Nov. 26	Toronto	L	24-27			

2018 (13-5) GREY CUP CHAMPIONS

Head coach: Dave Dickenson						
June 16	Hamilton	W	28-14			
June 23	at Toronto	W	41-7			
June 28	Ottawa	W	24-14			
July 12	at Ottawa	W	27-3			
July 21	Montreal	W	25-8			
July 28	at Saskatchewan	W	34-22			
Aug. 4	BC	W	27-18			
Aug. 19	at Saskatchewan	L	27-40			
Aug. 25	Winnipeg	W	39-26			
Sept. 3	Edmonton	W	23-20			
Sept. 8	at Edmonton	L	42-48			
Sept. 15	at Hamilton	W	43-28			
Sept. 28	Toronto	W	38-16			
Oct. 8	at Montreal	W	12-6			
Oct. 13	BC	L	21-26			
Oct. 20	Saskatchewan	L	24-29			
Oct. 26	at Winnipeg	L	21-29			
Nov. 3	at BC	W	26-9			
Home: 7-2, A	522-363					
West final:						
Nov. 18	Winnipeg	W	22-14			
Grey Cup at	Commonwealth Stadi	um in	Edmonton:			
Nov. 25	Ottawa	W	27-16			

HISTORY ALL-TIME RESULTS

2019 (12-6)

2012 (12-0)						
Head coach: Da	ve Dickenson					
June 15	Ottawa	L	28-32			
June 29	BC	W	36-32			
July 6	at Saskatchewan	W	37-10			
July 13	at Hamilton	L	23-30			
July 18	Toronto	W	26-16			
July 25	at Ottawa	W	17-16			
Aug. 3	Edmonton	W	24-18			
Aug. 8	at Winnipeg	L	24-26			
Aug. 17	Montreal	L	34-40 (OT)			
Sept. 2	Edmonton	W	25-9			
Sept. 7	at Edmonton	W	33-17			
Sept. 14	Hamilton	W	19-18			
Sept. 20	at Toronto	W	23-16			
Oct. 5	at Montreal	L	17-21			
Oct. 11	Saskatchewan	W	30-28			
Oct. 19	Winnipeg	W	37-33			
Oct. 25	at Winnipeg	L	28-29			
Nov. 2	at BC	W	21-16			
Home: 7-2, Awa	Home: 7-2, Away: 5-4					
West semifinal:						
Nov. 18	Winnipeg	L	14-35			

2020 SEASON CANCELLED

Head coach: Dave Dickenson

2021 (8-6)

Head coach: Dave Dickenson						
Toronto	L	20-23				
BC	L	9-15				
Montreal	W	28-22				
at Winnipeg	L	16-18				
Edmonton	L	20-32				
at Edmonton	W	32-16				
at Hamilton	L	17-23				
Saskatchewan	W	23-17				
	Toronto BC Montreal at Winnipeg Edmonton at Edmonton at Hamilton	Toronto L BC L Montreal W at Winnipeg L Edmonton L at Edmonton W at Hamilton L				

Oct. 9	at Saskatchewan	W	22-19
Oct. 16	at BC	W	39-10
Oct. 23	Saskatchewan	L	17-20
Oct. 29	at Ottawa	W	26-13
Nov. 12	at BC	W	33-23
Nov. 20	Winnipeg	W	13-12
Home: 3-4, Aw	/ay: 5-2		315-263
West semifina	l:		
Nov. 28	at Saskatchewan	L	30-33 (OT)
2022 (12-6))		
Head coach: D	ave Dickenson		
June 9	Montreal	W	30-27
June 18	at Hamilton	W	33-30 (OT)
June 25	Edmonton	W	30-23
July 7	at Edmonton	W	49-6
July 15	at Winnipeg	L	19-26
July 30	Winnipeg	L	28-35
Aug. 5	at Ottawa	W	17-3
Aug. 13	BC	L	40-41
Aug. 20	at Toronto	W	22-19
Aug. 25	at Winnipeg	L	29-31
Sept. 5	Edmonton	W	26-18
Sept. 10	at Edmonton	W	56-28
Sept. 17	BC	L	29-31 (OT)
Sept. 24	at BC	W	25-11
Oct. 1	Toronto	W	29-2
Oct. 14	Hamilton	L	32-35
Oct. 22	at Saskatchewan	W	32-21
Oct. 29	Saskatchewan	W	36-10
Home: 5-4, Aw			562-397
West semifina			
Nov. 6	at BC	L	16-30

YEAR-BY-YEAR STANDINGS

YR	POS	5 W	L	Т	PF	PA	HEAD COACH	POST-SEASON RESULT
1945	No I	league	e play d	ue to	World \	Nar II	Dean Griffing	Lost West final to Winnipeg
1946	1	5	3	0	60	37	Dean Griffing	Lost West final to Winnipeg
1947	2	4	4	0	79	93	Dean Griffing	Lost West final to Winnipeg
1948	1	12	0	0	218	61	Les Lear	Won Grey Cup 12-7 over Ottawa
1949	1	13	1	0	270	77	Les Lear	Lost Grey Cup 28-15 to Montreal
1950	4	4	10	0	152	251	Les Lear	Missed playoffs
1951	4	4	10	0	205	299	Les Lear	Missed playoffs
1952	3	7	9	0	293	340	Les Lear	Lost West semifinal to Edmonton
1953	4	З	12	1	190	313	Bob Snyder	Missed playoffs
1954	4	8	8	0	271	165	Larry Siemering	Missed playoffs
1955	5	4	12	0	209	299	Jack Hennemeier	Missed playoffs
1956	5	4	12	0	229	410	Jack Hennemeier/Otis Douglas	Missed playoffs
1957	3	6	10	0	221	413	Otis Douglas	Lost West semifinal to Winnipeg
1958	4	6	9	1	314	312	Otis Douglas	Missed playoffs
1959	4	8	8	0	356	301	Otis Douglas	Missed playoffs
1960	3	6	8	2	374	404	Otis Douglas/Steve Owen	Lost West semifinal to Edmonton
1961	3	7	9	0	300	311	Bobby Dobbs	Lost West final to Winnipeg
1962	2	9	6	1	352	335	Bobby Dobbs	Lost West final to Winnipeg
1963	2	10	4	2	427	323	Bobby Dobbs	Lost West semifinal to Saskatchewan
1964	2	12	4	0	352	249	Bobby Dobbs	Lost West final to BC
1965	1	12	4	0	340	243	Jerry Williams	Lost West final to Winnipeg
1966	4	6	9	1	227	259	Jerry Williams	Missed playoffs
1967	1	12	4	0	382	219	Jerry Williams	Lost West final to Saskatchewan
1968	2	10	6	0	412	249	Jerry Williams	Lost Grey Cup 24-21 to Ottawa
1969	2	9	7	0	327	314	Jim Duncan	Lost West final to Saskatchewan
1970	3	9	7	0	293	209	Jim Duncan	Lost Grey Cup 23-10 to Montreal
1971	1	9	6	1	290	218	Jim Duncan	Won Grey Cup 14-11 over Toronto
1972	4	6	10	0	331	394	Jim Duncan	Missed playoffs

1973	4	6	10	0	214	368	Jim Duncan/Jim Wood	Missed playoffs	
1974	5	6	10	0	287	307	Jim Wood	Missed playoffs	
1974	4	6	10	0	387	363	Jim Wood/Bob Baker	Missed playoffs	2
1975	4 5	2	12	2	316	442	Bob Baker/Joe Tiller		
								Missed playoffs	
1977	5	4	12	0	241	327	Jack Gotta	Missed playoffs	$\mathbf{\Sigma}$
1978	2	9	4	З	381	311	Jack Gotta	Lost West final to Edmonton	20
1979	2	12	4	0	382	278	Jack Gotta	Lost West final to Edmonton	HISTORY
1980	3	9	7	0	407	355	Ardell Wiegandt	Lost West semifinal to Winnipeg	
YR	POS	W	L	Τ	PF	PA	HEAD COACH	POST-SEASON RESULT	YEAR-BY-YEAR
1981	5	6	10	0	306	367	Ardell Wiegandt/Jerry Williams	Missed playoffs	Π
1982	3	9	6	1	403	440	Jack Gotta	Lost West semifinal to Winnipeg	
1983	4	8	8	0	425	378	Jack Gotta	Missed playoffs	
1983	4 5	6	10	0	314	425	Steve Buratto	Missed playoffs	
	5 5	3	13	0		425 429			ω
1985					256		Steve Buratto/Bud Riley	Missed playoffs	
1986	4	11	7	0	484	380	Bob Vespaziani	Lost West semifinal to Edmonton	
1987	3	10	8	0	453	517	Bob Vespaziani/Lary Kuharich	Lost West semifinal to Edmonton	
1988	4	6	12	0	395	476	Lary Kuharich	Missed playoffs	
1989	2	10	8	0	495	466	Lary Kuharich	Lost West semifinal to Saskatchewan	
1990	1	11	6	1	588	566	Wally Buono	Lost West final to Edmonton	
1991	2	11	7	0	596	552	Wally Buono	Lost Grey Cup 36-21 to Toronto	10
1992	1	13	5	0	607	430	Wally Buono	Won Grey Cup 24-10 over Winnipeg	21
1993	1	15	З	0	646	418	Wally Buono	Lost West final to Edmonton	
1994	1	15	3	0	698	355	Wally Buono	Lost West final to BC	
1995	1	15	3	0	631	404	Wally Buono	Lost Grey Cup 37-20 to Baltimore	STANDINGS
1996	1	13	5	0	608	365	Wally Buono	Lost West final to Edmonton	
1997	2	10	8	0	519	443	Wally Buono	Lost semifinal to Saskatchewan	
1998	1	12	6	0	558	397	Wally Buono	Won Grey Cup 26-24 over Hamilton	Z
1999	2	12	6	0	503	393	Wally Buono	Lost Grey Cup 32-21 to Hamilton	5
2000	1	12	5	1	604	495	Wally Buono	Lost West final to BC	
2001	2	8	10	0	478	476	Wally Buono	Won Grey Cup 27-19 over Winnipeg	•1
2002	5	6	12	Ő	438	512	Wally Buono	Missed playoffs	
2002	5	5	13	0	323	502	Jim Barker	Missed playoffs	
2000	5	4	14	0	396	552	Matt Dunigan	Missed playoffs	
2004	2	11	7	0	529	443	Tom Higgins	Lost West semifinal to Edmonton	
2005	2	10	8	0	477	443	Tom Higgins	Lost West semifinal to Saskatchewan	
2000	3	7	10	1	473	527	Tom Higgins	Lost West semifinal to Saskatchewan	
2008 2009	1 2	13	5 7	0	595 514	420 443	John Hufnagel	Won Grey Cup 22-14 over Montreal Lost West final to Saskatchewan	
	2	10 13	5	1 0	514 626		John Hufnagel	Lost West final to Saskatchewan	
2010				-		459	John Hufnagel		
2011	3	11	7	0	511	476	John Hufnagel	Lost West semifinal to Edmonton	
2012	2	12	6	0	535	430	John Hufnagel	Lost Grey Cup 35-22 to Toronto	
2013	1	14	4	0	549	413	John Hufnagel	Lost West final to Saskatchewan	
2014	1	15	3	0	511	347	John Hufnagel	Won Grey Cup 20-16 over Hamilton	
2015	2	14	4	0	478	346	John Hufnagel	Lost West final to Edmonton	
2016	1	15	2	1	586	369	Dave Dickenson	Lost Grey Cup 39-36 (OT) to Ottawa	
2017	1	13	4	1	523	349	Dave Dickenson	Lost Grey Cup 27-24 to Toronto	
2018	1	13	5	0	522	363	Dave Dickenson	Won Grey Cup 27-16 over Ottawa	
2019	2	12	6	0	482	407	Dave Dickenson	Lost West semifinal to Winnipeg	
2021	3	8	6	Ő	315	263	Dave Dickenson	Lost West semifinal to Saskatchewan	
2021	3	12	6	0	562	397	Dave Dickenson	Lost West semifinal to BC	
2022	0	12	U	U	302	001	Dave Dickelison	Lost west seminarto bo	



THE REGULAR SEASON

HOME GAMES

Played:	402
Losses:	
Ties:	10
Longest home winning streak (Sept. 20, 1992 to Aug. 18, 1995)	
Longest home losing streak (Sept. 29, 1984 to Sept. 2, 1985)	6

TOTAL GAMES

Played:	1,258
Wins:	
Losses:	
Ties:	

ROAD GAMES

Played:	91
Ties:	
_ongest road winning streak1 (Sept. 3, 1948 to Oct. 31, 1949)	3
ongest road losing streak1 (Sept. 10, 1955 to Oct. 6, 1956)	2
Most consecutive seasons with a winning record:1 (2009-2019, 2021, 2022)	3
Most consecutive seasons with a losing record:	6
Nost consecutive seasons in the playoffs:	17
Most consecutive seasons out of the playoffs:	6

TEAM FINISHES

FIRST	1946, 1948, 1949, 1965, 1967, 1971, 1990, 1992, 1993, 1994, 1995, 1996, 1998, 2000, 2008, 2010, 2013, 2014, 2016, 2017, 2018
SECOND	1947, 1962, 1963, 1964, 1968, 1969, 1978, 1979, 1989, 1991, 1997, 1999, 2001, 2005, 2006, 2009, 2012, 2015, 2019
THIRD	1952, 1957, 1960, 1961, 1970, 1980, 1982, 1987, 2007, 2011, 2021, 2022
FOURTH	1950, 1951, 1953, 1954, 1958, 1959, 1966, 1972, 1973, 1975, 1983, 1986, 1988
FIFTH	1955, 1956, 1974, 1976, 1977, 1981, 1984, 1985, 2002, 2003, 2004

HOME GAME RECORD

AWAY GAME RECORD

1945*															
	0-0	1965	7-1	1985	2-6	2005	5-4	1945*		1965	5-3	1985	1-7	2005	6-3
1946	3-1	1966	3-4-1	1986	6-3	2006	8-1	1946	2-2	1966	3-5	1986	5-4	2006	2-7
1947	3-1	1967	7-1	1987	5-4	2007	5-3-1	1947	1-3	1967		1987	5-4	2007	2-7
1948	6-0	1968	5-3	1988	4-5	2008	7-2	1948	6-0	1968		1988	2-7	2008	6-3
1949	6-1	1969	4-4	1989	5-4	2009	6-2-1	1949	7-0	1969	5-3	1989	5-4	2009	4-5
1050	18-3		6-31-3		47-37		4-34-2	1950	16-5 1-6	1970	47-30-3 3-5	1990	31-52-1 4-4-1	2010	- 57-1-3 6-3
1950	3-4	1970	6-2	1990	7-2	2010	7-2	1950	1-6	1970	3-4-1	1990	4-4-1	2010	6-3
1951 1952	3-4 2-6	1971 1972	6-2 5-3	1991 1992	7-2 8-1	2011 2012	5-4 7-2	1952	5-3	1972	1-7	1991	5-4	2011	5-4
1952	2-0	1972	5-3	1992	9-0	2012	8-1	1953	2-6	1973	1-7	1993	6-3	2012	6-3
1953	6-2	1973	4-4	1993	9-0	2013	7-2	1954	2-6	1974	2-6	1994	6-3	2014	8-1
1955	3-5	1975	4-4	1995	8-1	2015	8-1	1955	1-7	1975	2-6	1995	7-2	2015	6-3
1956	3-5	1976	1-5-2	1996	8-1	2016	9-0	1956	1-7	1976	1-7	1996	5-4	2016	6-2-1
1957	5-3	1977	3-5	1997	8-1	2017	7-2	1957	1-7	1977	1-7	1997	2-7	2017	6-2-1
1958	4-3-1	1978	6-1-1	1998	6-3	2018	7-2	1958	2-6	1978	3-3-2	1998	6-3	2018	6-3
1959	4-4	1979	6-2	1999	7-2	2019	7-2	1959	4-4	1979	6-2	1999	5-4	2019	5-4
3	4-42-2	4	6-31-3		77-13		72-14		20-58		23-54-3		50-39-1		60-28-2
1960	4-4	1980	7-1	2000	8-1	2021	3-4	1960	2-4-2	1980	2-6	2000	4-4-1	2021	5-2
1961	1-7	1981	5-3	2001	4-5	2022	5-4	1961	6-2	1981	1-7		4-5-0-1	2022	7-2
1962	3-4-1	1982	5-3	2002	4-5		8-8	1962 1963	6-2 4-3-1	1982 1983	4-3-1 4-4	2002	2-7-0-2 1-8		12-4
1963	6-1-1	1983	4-4	2003	4-5			1963	6-2	1983	2-6	2003	1-8		
1964	6-2	1984	4-4	2004	3-6				e play due i			2004	1-0		
ATT	ENDA	NCE						no lougu	o pilaj dalo i	io mona	iii ii				
YEAR	CAP.	Τ	OTAL	AVG.	YEAF	R CA	IP.	TOTAL	AVG	.	YEAR	CAP.	тотя	IL J	AVG.
1966	19,53	6 15	55,363	19,420	1989	38	,205	198,003	22,0	003	2012	35,650	258,0	096 2	28,677
1967	19,53	6 16	58,689	21,086	1990	20	,205	000 050		05	0010	0E E 40	000	171 (29,263
							,200	222,256	24,7	20	2013	35,542	263,	271 4	
1968											2013				
1968 1969	23,68 23,68	0 15	58,712 52,068	19,834	1991 1992	38	,205 ,205 ,205	222,256 218,279 229,230	24,2	53		35,400	263,. 266,0 273,1	035 2	29,559
1969	23,68 23,68	0 15 0 16	58,712 52,068	19,834 20,259	1991 1992	38 38	,205 ,205	218,279 229,230	24,2 25,4	253 70	2014 2015	35,400 35,400	266,0 273,1	035 2 114 3	29,559 30,346
1969 1970	23,68 23,68 23,68	0 15 0 16 0 16	58,712 52,068 59,240	19,834 20,259 21,155	1991 1992 1993	38 38 38	,205 ,205 ,205	218,279 229,230 228,031	24,2 25,4 25,3	253 70 336	2014 2015 2016	35,400 35,400 35,400	266,0 273,1 247,2	035 2 114 3 268 2	29,559 30,346 27,474
1969 1970 1971	23,68 23,68 23,68 23,68	0 15 0 16 0 16 0 18	58,712 52,068 59,240 35,166	19,834 20,259 21,155 23,146	1991 1992 1993 1994	38 38 38 37	,205 ,205 ,205 ,205 ,317	218,279 229,230 228,031 226,220	24,2 25,4 25,3 25,1	253 70 336 35	2014 2015 2016 2017	35,400 35,400 35,400 35,393	266,0 273,1 247,2 246,4	035 2 114 3 268 2 427 2	29,559 30,346 27,474 27,381
1969 1970 1971 1972	23,68 23,68 23,68 23,68 23,68 23,68	0 15 0 10 0 10 0 18 0 18	58,712 52,068 59,240 35,166 58,915	19,834 20,259 21,155 23,146 21,114	1991 1992 1993 1994 1995	38 38 38 37 37	,205 ,205 ,205 ,317 ,317	218,279 229,230 228,031 226,220 240,836	24,2 25,4 25,3 25,1 26,7	253 70 336 35 760	2014 2015 2016 2017 2018	35,400 35,400 35,400 35,393 35,393	266,1 273,1 247,2 246,4 237,0	035 2 114 3 268 2 427 2 056 2	29,559 30,346 27,474 27,381 26,340
1969 1970 1971 1972 1973	23,68 23,68 23,68 23,68 23,68 23,68 27,188	0 15 0 16 0 16 0 16 0 16 3 18	58,712 62,068 69,240 85,166 68,915 34,249	19,834 20,259 21,155 23,146 21,114 23,031	1991 1992 1993 1994 1995 1996	38 38 38 37 37 37	,205 ,205 ,205 ,317 ,317 ,317	218,279 229,230 228,031 226,220 240,836 212,483	24,2 25,4 25,3 25,1 26,7 23,6	253 70 336 35 760 609	2014 2015 2016 2017 2018 2019	35,400 35,400 35,393 35,393 35,393 35,393	266,0 273,1 247,2 246,4 237,0 242,9	035 2 114 3 268 2 427 2 056 2 043 2	29,559 30,346 27,474 27,381 26,340 26,994
1969 1970 1971 1972 1973 1974	23,68 23,68 23,68 23,68 23,68 23,68 27,188 27,188	0 15 0 10 0 10 0 18 0 10 3 18 3 17	58,712 52,068 59,240 35,166 58,915 54,249 73,969	19,834 20,259 21,155 23,146 21,114 23,031 21,746	1991 1992 1993 1994 1995 1996 1997	38 38 37 37 37 37	,205 ,205 ,205 ,317 ,317 ,317 ,317	218,279 229,230 228,031 226,220 240,836 212,483 250,633	24,2 25,4 25,3 25,1 26,7 23,6 27,8	253 170 336 35 760 509 448	2014 2015 2016 2017 2018 2019 2021	35,400 35,400 35,393 35,393 35,393 35,393 35,393	266,0 273,7 247,2 246,4 237,0 242,9 163,4	035 2 14 3 268 2 427 2 056 2 043 2 479 2	29,559 30,346 27,474 27,381 26,340 26,994 23,354
1969 1970 1971 1972 1973 1974 1975	23,68 23,68 23,68 23,68 23,68 23,68 27,188 27,188 27,188	0 19 0 10 0 10 0 18 0 10 3 18 3 17 3 20	58,712 52,068 59,240 35,166 58,915 54,249 73,969 01,732	19,834 20,259 21,155 23,146 21,114 23,031 21,746 25,217	1991 1992 1993 1994 1995 1996 1997 1998	38 38 37 37 37 37 37	,205 ,205 ,205 ,317 ,317 ,317 ,317 ,317 ,317	218,279 229,230 228,031 226,220 240,836 212,483 250,633 270,362	24,2 25,4 25,3 25,1 26,7 23,6 27,8 30,0	253 170 336 35 760 509 48 040	2014 2015 2016 2017 2018 2019 2021 2022	35,400 35,400 35,393 35,393 35,393 35,393 35,393 35,393	266,0 273,1 247,2 246,4 237,0 242,9 163,4 211,1	035 2 114 3 268 2 427 2 056 2 043 2 479 2 19 2	29,559 30,346 27,474 27,381 26,340 26,994 23,354 23,458
1969 1970 1971 1972 1973 1974 1975 1976	23,68 23,68 23,68 23,68 23,68 23,68 27,188 27,188 27,188 27,188 27,188	0 18 0 10 0 10 0 18 0 10 3 18 3 17 3 20 3 18	58,712 62,068 69,240 35,166 68,915 34,249 73,969 01,732 96,266	19,834 20,259 21,155 23,146 21,114 23,031 21,746 25,217 24,533	1991 1992 1993 1994 1995 1996 1997 1998 1999	38 38 37 37 37 37 37 37 37	,205 ,205 ,205 ,317 ,317 ,317 ,317 ,317 ,317 ,317	218,279 229,230 228,031 226,220 240,836 212,483 250,633 270,362 284,771	24,2 25,4 25,3 25,1 26,7 23,6 27,8 30,0 31,6	253 470 336 35 760 609 48 940 641	2014 2015 2016 2017 2018 2019 2021 2022 *Due to addit	35,400 35,400 35,400 35,393 35,393 35,393 35,393 35,393 35,157 <i>ional seating</i>	266,1 273,1 247,2 246,4 237,0 242,5 163,4 211,1 added for the	035 2 114 3 268 2 427 2 056 2 043 2 479 2 19 2 <i>98th Grey</i>	29,559 30,346 27,474 27,381 26,340 26,994 23,354 23,458
1969 1970 1971 1972 1973 1974 1975 1976 1977	23,68 23,68 23,68 23,68 23,68 23,68 27,188 27,188 27,188 27,188 27,188	0 19 0 10 0 10 0 18 0 10 3 18 3 15 3 19 3 20 3 19 3 20	58,712 52,068 59,240 35,166 58,915 34,249 73,969 01,732 96,266 02,570	19,834 20,259 21,155 23,146 21,114 23,031 21,746 25,217 24,533 25,321	1991 1992 1993 1994 1995 1996 1997 1998 1999 2000	38 38 37 37 37 37 37 37 37 37 35	,205 ,205 ,205 ,317 ,317 ,317 ,317 ,317 ,317 ,317 ,317	218,279 229,230 228,031 226,220 240,836 212,483 250,633 270,362 284,771 323,762	24,2 25,4 25,3 25,1 26,7 23,6 27,8 30,0 31,6 35,9	253 470 336 35 760 609 448 940 441 973	2014 2015 2016 2017 2018 2019 2021 2022 *Due to additi home game Note: Note:	35,400 35,400 35,400 35,393 35,393 35,393 35,393 35,157 ional seating is exceeded i 1986-2019	266, 273, 247,2 246, 237,0 242,9 163,4 211,1 added for the regular capac 9, nine home	035 2 (14 2) (68 2) (427 2) (56 2) (56 2) (56 2) (56 2) (479 2	29,559 30,346 27,474 27,381 26,340 26,994 23,354 23,458
1969 1970 1971 1972 1973 1974 1975 1976 1977 1978	23,68 23,68 23,68 23,68 23,68 27,188 27,188 27,188 27,188 27,188 27,188 27,188 27,188	0 1% 00 10 00 10 00 18 00 18 00 10 33 12 33 12 33 12 33 19 33 20 33 22 33 23 23 2 33 2	58,712 52,068 59,240 35,166 58,915 34,249 73,969 01,732 96,266 02,570 12,750	19,834 20,259 21,155 23,146 21,114 23,031 21,746 25,217 24,533 25,321 26,594	1991 1992 1993 1994 1995 1996 1997 1998 1999 2000 2001	38 38 37 37 37 37 37 37 37 35 35	,205 ,205 ,205 ,317 ,317 ,317 ,317 ,317 ,317 ,317 ,317	218,279 229,230 228,031 226,220 240,836 212,483 250,633 270,362 284,771 323,762 301,940	24,2 25,4 25,3 25,1 26,7 23,6 27,8 30,0 31,6 35,9 33,5	253 470 336 35 760 609 448 040 641 073 584	2014 2015 2016 2017 2018 2019 2021 2022 *Due to addith home game Note: Note: 1966	35,400 35,400 35,400 35,393 35,393 35,393 35,393 35,157 ional seated of 1986-2015 -1985, eight	266, 273, 247,2 246, 237,0 242,5 163,4 211,1 added for the regular capac 9, nine home thome gam	035 2 (14 2) (68 2) (427 2) (56 2) (56 2) (56 2) (56 2) (479 2	29,559 30,346 27,474 27,381 26,340 26,994 23,354 23,458
1969 1970 1971 1972 1973 1974 1975 1976 1977 1978 1979	23,68 23,68 23,68 23,68 27,186 27,186 27,186 27,186 27,186 27,186 27,186 34,82	0 1% 0 1% 0 1% 0 1% 0 1% 0 1% 3 1% 3 1% 3 1% 3 2% 3	58,712 52,068 59,240 35,166 68,915 54,249 73,969 01,732 96,266 02,570 12,750 52,781	19,834 20,259 21,155 23,146 21,114 23,031 21,746 25,217 24,533 25,321 26,594 32,525	1991 1992 1993 1994 1995 1996 1997 1998 1999 2000 2001 2002	38 38 37 37 37 37 37 37 35 35 35	,205 ,205 ,205 ,317 ,317 ,317 ,317 ,317 ,317 ,967 ,967 ,967	218,279 229,230 228,031 226,220 240,836 212,483 250,633 270,362 284,771 323,762 301,940 293,766	24,2 25,4 25,3 25,1 26,7 23,6 27,8 30,0 31,6 35,9 33,5 32,6	253 470 336 35 760 609 448 940 641 973 684 640	2014 2015 2016 2017 2018 2019 2021 2022 *Due to addit home game Note: Note: 1966 2021	35,400 35,400 35,393 35,393 35,393 35,393 35,393 35,157 ional seating is exceeded 1986-2015 -1985, eigh , seven hom	266, 273, 247,2 246, 237,0 242,5 163,4 211,1 added for the regular capac 9, nine home games	035 2 (114 2) (268 2) (427 2) (556 2) (556 2) (56 2) (57 2) (479 2) (4	29,559 30,346 27,474 27,381 26,340 26,994 23,354 23,354 23,458 <i>Cup, four</i>
1969 1970 1971 1972 1973 1974 1975 1976 1977 1978 1979 1980	23,68 23,68 23,68 23,68 23,68 27,186 27,186 27,186 27,186 27,186 27,186 34,82 34,82 34,82	0 15 0 16 0 16 0 16 0 17 3 17 3 17 3 17 3 17 3 17 3 17 3 17 3 21 3 22 3 22 3 22 8 22 8 22 8 22 8 22	58,712 52,068 59,240 35,166 68,915 54,249 73,969 01,732 96,266 02,570 12,750 52,781 59,632	19,834 20,259 21,155 23,146 21,114 23,031 21,746 25,217 24,533 25,321 26,594 32,525 32,454	1991 1992 1993 1994 1995 1996 1997 1998 1999 2000 2001 2002 2003	38 38 37 37 37 37 37 37 35 35 35 35 35 36	,205 ,205 ,205 ,317 ,317 ,317 ,317 ,317 ,317 ,967 ,967 ,967 ,967	218,279 229,230 228,031 226,220 240,836 212,483 250,633 270,362 284,771 323,762 301,940 293,766 289,605	24,2 25,4 25,3 25,1 26,7 23,6 27,8 30,0 31,6 35,9 33,5 32,6 32,1	253 336 335 760 609 448 040 641 073 584 640 78	2014 2015 2016 2017 2018 2019 2021 2022 *Due to addit home game Note: Wote: 1966 2021	35,400 35,400 35,393 35,393 35,393 35,393 35,393 35,157 ional seating is exceeded 1986-2015 -1985, eigh s excent hon EST R	266, 273, 247,2 246, 237,0 242,5 163,4 211,1 added for the regular capac 9, nine home at home gam	035 2 (114 2) (268 2) (427 2) (556 2) (556 2) (56 2) (57 2) (479 2) (4	29,559 30,346 27,474 27,381 26,340 26,994 23,354 23,354 23,458 <i>Cup, four</i>
1969 1970 1971 1972 1973 1974 1975 1976 1977 1978 1979 1980 1981	23,68 23,68 23,68 23,68 23,68 27,186 27,186 27,186 27,186 27,186 27,186 34,82 34,82 34,82 34,82	0 15 0 16 0 16 0 16 0 16 3 17 3 17 3 17 3 17 3 18 3 17 3 29 3 29 3 29 3 29 8 29 8 29 8 29 8 29 8 29 8 29	58,712 52,068 59,240 35,166 68,915 34,249 73,969 01,732 96,266 02,570 12,750 52,781 59,632 52,781	19,834 20,259 21,155 23,146 21,114 23,031 21,746 25,217 24,533 25,321 26,594 32,525 32,454 31,598	1991 1992 1993 1994 1995 1996 1997 1998 1999 2000 2001 2002 2003 2004	38 38 37 37 37 37 37 37 37 35 35 35 35 35 35 35 35 35 35 35 35	,205 ,205 ,205 ,317 ,317 ,317 ,317 ,317 ,317 ,317 ,317	218,279 229,230 228,031 226,220 240,836 212,483 250,633 270,362 284,771 323,762 201,940 293,766 289,605 273,608	24,2 25,4 25,3 25,1 26,7 23,6 27,8 30,0 31,6 35,9 33,5 32,6 32,1 30,4	253 336 335 760 609 448 040 641 073 684 040 78 640 78 601	2014 2015 2016 2017 2018 2019 2021 2022 *Due to addit home game Note: Note: 1966 2021	35,400 35,400 35,393 35,393 35,393 35,393 35,393 35,157 ional seating is exceeded 1986-2015 -1985, eigh s excent hon EST R	266, 273, 247,2 246, 237,0 242,5 163,4 211,1 added for the regular capac 9, nine home games	035 2 (114 2) (268 2) (427 2) (556 2) (556 2) (56 2) (57 2) (479 2) (4	29,559 30,346 27,474 27,381 26,340 26,994 23,354 23,354 23,458 <i>Cup, four</i>
1969 1970 1971 1972 1973 1974 1975 1976 1977 1978 1979 1980 1981 1982	23,68 23,68 23,68 23,68 27,18627,186 27,18627,186 27,186 27,18627,186 27,18627,286 27,18627,286 27,28627,286	0 15 0 10 0 10 0 10 0 18 3 17 3 17 3 17 3 18 28 29 38 29 38 22 28 22 28 22 28 22 28 22 28 24	58,712 52,068 59,240 35,166 68,915 34,249 73,969 01,732 96,266 02,570 12,750 52,781 59,632 52,781 44,240	19,834 20,259 21,155 23,146 21,114 23,031 21,746 25,217 24,533 25,321 26,594 32,525 32,454 31,598 30,530	1991 1992 1993 1994 1995 1996 1997 1998 1999 2000 2001 2002 2003 2004 2005	38 38 37 37 37 37 37 37 37 35 35 35 35 35 35 35 35 35 35 35 35	,205 ,205 ,205 ,317 ,317 ,317 ,317 ,317 ,317 ,317 ,317	218,279 229,230 228,031 226,220 240,836 212,483 250,633 270,362 284,771 323,762 293,766 293,766 289,605 273,608 279,403	24,2 25,4 25,3 25,1 26,7 23,6 27,8 30,0 31,6 35,9 33,5 32,6 32,1 30,4 31,0	253 470 336 335 760 509 448 040 641 973 584 640 78 401 78 401 145	2014 2015 2016 2017 2018 2019 2021 2022 *Due to additti home game Note: Note: 1966 2021	35,400 35,400 35,400 35,393 35,393 35,393 35,393 35,157 ional seating s exceeded 1986-2015 -1985, eigh , seven hon EST R	266, 273, 247,2 246, 237,0 242,5 163,4 211,1 added for the regular capac 9, nine home games	035 2 114 2 268 2 427 2 056 2 043 2 479 2 19 2 9 88th Grey ty. games; es; R-SEA	29,559 30,346 27,474 27,381 26,340 26,994 23,354 23,354 23,458 <i>Cup, four</i>
1969 1970 1971 1972 1973 1974 1975 1976 1977 1978 1979 1980 1981 1982 1983	23,68 23,68 23,68 23,68 27,186 27,186 27,186 27,186 27,186 27,186 34,82 34,82 34,82 34,82 34,82 34,82	0 15 0 10 0 10 0 10 0 18 3 17 3 17 3 17 3 18 20 19 3 29 3 <td< td=""><td>58,712 62,068 69,240 35,166 68,915 34,249 73,969 01,732 96,266 02,570 52,781 59,632 52,781 44,240 05,473</td><td>19,834 20,259 21,155 23,146 21,114 23,031 21,746 25,217 24,533 25,321 26,594 32,525 32,454 31,598 30,530 25,684</td><td>1991 1992 1993 1994 1995 1996 1997 1998 1999 2000 2001 2002 2003 2004 2005 2006</td><td>38 38 38 37 37 37 37 37 37 37 37 35 35 35 35 35 35 35 35 35 35</td><td>,205 ,205 ,205 ,317 ,317 ,317 ,317 ,317 ,317 ,967 ,967 ,967 ,967 ,967 ,967 ,9651 ,651 ,652 ,650</td><td>218,279 229,230 228,031 226,220 240,836 212,483 250,633 270,362 284,771 323,762 301,940 293,766 289,605 273,608 273,608 279,403</td><td>24,2 25,4 25,3 25,1 26,7 23,6 27,8 30,0 31,6 35,9 33,6 32,6 32,1 30,4 31,0 30,7</td><td>253 470 336 335 760 309 448 309 448 340 73 584 540 78 401 145 72</td><td>2014 2015 2016 2017 2018 2019 2021 2022 *Due to additt home game Note: Note: 1966 2021 *Due to additt HARGE CROW 45,010 -</td><td>35,400 35,400 35,400 35,393 35,393 35,393 35,393 35,157 ional seating is exceeded 1986-2015 1986-2015 1986 Parts 1986 Par</td><td>266, 273, 247,2 246,4 237,0 242,5 163,4 211,1 added for the regular capac 9, nine homen the games EGULA 2000 vs M</td><td>035 2 114 2 268 2 427 2 056 2 043 2 479 2 98th Gray th. R-SEA Attl.</td><td>29,559 30,346 27,474 27,381 26,340 26,994 23,354 23,354 23,458 <i>Cup, four</i></td></td<>	58,712 62,068 69,240 35,166 68,915 34,249 73,969 01,732 96,266 02,570 52,781 59,632 52,781 44,240 05,473	19,834 20,259 21,155 23,146 21,114 23,031 21,746 25,217 24,533 25,321 26,594 32,525 32,454 31,598 30,530 25,684	1991 1992 1993 1994 1995 1996 1997 1998 1999 2000 2001 2002 2003 2004 2005 2006	38 38 38 37 37 37 37 37 37 37 37 35 35 35 35 35 35 35 35 35 35	,205 ,205 ,205 ,317 ,317 ,317 ,317 ,317 ,317 ,967 ,967 ,967 ,967 ,967 ,967 ,9651 ,651 ,652 ,650	218,279 229,230 228,031 226,220 240,836 212,483 250,633 270,362 284,771 323,762 301,940 293,766 289,605 273,608 273,608 279,403	24,2 25,4 25,3 25,1 26,7 23,6 27,8 30,0 31,6 35,9 33,6 32,6 32,1 30,4 31,0 30,7	253 470 336 335 760 309 448 309 448 340 73 584 540 78 401 145 72	2014 2015 2016 2017 2018 2019 2021 2022 *Due to additt home game Note: Note: 1966 2021 *Due to additt HARGE CROW 45,010 -	35,400 35,400 35,400 35,393 35,393 35,393 35,393 35,157 ional seating is exceeded 1986-2015 1986-2015 1986 Parts 1986 Par	266, 273, 247,2 246,4 237,0 242,5 163,4 211,1 added for the regular capac 9, nine homen the games EGULA 2000 vs M	035 2 114 2 268 2 427 2 056 2 043 2 479 2 98th Gray th. R-SEA Attl.	29,559 30,346 27,474 27,381 26,340 26,994 23,354 23,354 23,458 <i>Cup, four</i>
1969 1970 1971 1972 1973 1974 1975 1976 1977 1978 1979 1980 1981 1982 1983 1984	23,68 23,68 23,68 23,68 27,186 27,186 27,186 27,186 27,186 27,186 27,186 27,186 34,82 34,82 34,82 34,82 34,82 34,82 34,82	0 15 0 10 0 10 0 10 10 10 10 10 3 13 3 13 3 22 3 23 28 22 8 22 8 24	58,712 62,068 63,240 55,166 68,915 34,249 01,732 96,266 02,570 12,750 52,781 59,632 52,781 44,240 05,473 78,656	19,834 20,259 21,155 23,146 21,114 23,031 21,746 25,217 24,533 25,321 26,594 32,525 32,454 31,598 30,530 25,684 22,332	1991 1992 1993 1994 1995 1996 1997 1998 1999 2000 2001 2002 2003 2004 2005 2006 2007	38 38 38 37 37 37 37 37 37 37 37 35 35 35 35 35 35 35 35 35 35	,205 ,205 ,205 ,317 ,317 ,317 ,317 ,317 ,317 ,317 ,967 ,967 ,967 ,967 ,9651 ,651 ,652 ,650	218,279 229,230 228,031 226,220 240,836 212,483 250,633 270,362 284,771 323,762 301,940 293,766 289,605 273,608 279,403 279,403 276,944 281,214	24,2 25,4 25,3 25,1 26,7 23,6 27,8 30,0 31,6 35,9 33,5 32,6 32,6 32,1 30,4 31,0 30,7 31,2	253 470 336 35 760 609 48 040 641 073 684 640 773 684 640 778 401 445 772 246	2014 2015 2016 2017 2018 2021 2021 2022 *Due to addift home game tg66 2027 LARGG 45,010 – LARGG	35,400 35,400 35,393 35,393 35,393 35,393 35,393 35,393 35,57 inal seating is exceeded i 1986.2015 -1985, eight seven hon EST RI /D 0 ct. 29, EST PI	2666,0 273,7 247,2 246,4 237,0 242,5 163,4 211,1 added for the regular capac 9, nine home games EGULA	035 2 114 2 268 2 427 2 056 2 043 2 479 2 98th Gray th: R-SEA Attl. F CRO	29,559 30,346 27,474 27,381 26,340 26,994 23,354 23,354 23,458 <i>Cup, four</i>
1969 1970 1971 1972 1973 1974 1975 1976 1977 1978 1979 1980 1980 1980 1982 1983 1984 1985	23,68 23,68 23,68 23,68 23,68 27,186 27,186 27,186 27,186 27,186 27,186 27,186 34,82 34,82 34,82 34,82 34,82 34,82 34,82	0 15 0 16 0 16	58,712 52,068 53,240 55,166 58,915 54,249 73,969 01,732 96,266 02,570 12,750 52,781 59,632 52,781 59,632 52,781 05,473 78,656 18,991	19,834 20,259 21,155 23,146 21,114 23,031 21,746 25,217 24,533 25,321 26,594 32,525 32,454 31,598 30,530 25,634 21,158 30,530 25,634 21,14,878	1991 1992 1993 1994 1995 1996 1997 1998 1999 2000 2001 2002 2003 2004 2005 2006 2007 2008	38 38 37 37 37 37 37 37 35 35 35 35 35 35 35 35 35 35 35 35 35	,205 ,205 ,205 ,317 ,317 ,317 ,317 ,317 ,317 ,967 ,967 ,967 ,967 ,651 ,652 ,650 ,650	218,279 229,230 228,031 226,220 240,836 212,483 250,633 270,362 284,771 323,766 289,605 273,608 279,403 276,944 281,214 292,755	24,2 25,4 25,3 25,1 26,7 23,6 31,6 35,9 33,5 32,6 32,1 30,4 31,0 31,0 31,2 32,5	253 470 336 35 760 609 48 040 641 073 684 640 773 684 640 773 772 746 628	2014 2015 2016 2017 2018 2021 2021 2022 *Due to addrift home gardit home home home home home home home home	35,400 35,400 35,393 35,393 35,393 35,393 35,393 35,593 35,575 ional seating is exceeded in 1986-2015 -1985, eight seven hon EST RI /D 0 ct. 29, EST PI - Nov. 15,	266, 273, 247,2 246, 237,0 242,9 163,4 211,1 added for the regular capac 9, nine home game EGULA 2000 vs M LAYOFI 2008 vs §	035 2 114 2 168 2 1268 2 127 2 156 2 156 2 156 2 156 2 157 2 157 2 19 2 9433 2 19 2 9434 Grey ity. games; es; R-SEA Attl. F CRO 3C	29,559 30,346 27,474 27,381 26,340 26,994 23,354 23,354 23,458 <i>Cup, four</i>
1969 1970 1971 1972 1973 1974 1975 1976 1977 1978 1979 1980 1981 1982 1983 1984 1985 1986	23,68 23,68 23,68 23,68 23,68 27,18627,186 27,18627,186 27,186 27,18627,186 27,18627,286 27,18627,296 27,296	0 15 0 16 0 16 0 16 0 16 0 16 0 17 16 17 17 17 17 17 17 17 17 17 17	58,712 52,068 59,240 35,166 58,915 58,915 54,249 73,969 01,732 96,266 02,570 12,750 52,781 59,632 52,781 44,240 05,473 78,656 89,991 45,573	19,834 20,259 21,155 23,146 25,217 24,533 25,321 26,594 32,525 32,454 31,598 30,530 25,684 22,332 14,878 21,726	1991 1992 1993 1994 1995 1996 1997 1998 1999 2000 2001 2002 2003 2004 2005 2006 2007 2008 2009	38 38 38 37 37 37 37 37 37 37 35 35 35 35 35 35 35 35 35 35 35 35 35	,205 ,205 ,205 ,317 ,317 ,317 ,317 ,317 ,317 ,967 ,967 ,967 ,251 ,651 ,652 ,650 ,650 ,650	218,279 229,230 228,031 226,220 240,836 212,483 250,633 270,362 284,771 323,762 301,940 293,766 289,605 273,608 279,403 276,944 281,214 292,755 328,516	24,2 25,4 25,3 25,1 26,7 23,6 30,6 31,6 35,9 33,5 32,6 32,1 30,4 31,0 30,7 31,2 32,5 36,5	253 470 336 35 760 509 448 940 641 773 584 640 78 440 640 78 440 78 440 78 440 528 501*	2014 2015 2016 2017 2018 2019 2021 2022 *Due to addith home game Note: Note: *566 2027 LARGG 35,650 - LARGG	35,400 35,400 35,400 35,393 35,393 35,393 35,157 ional seating is exceeded 1986-2015 1986-2015 1986-2015 D 0 Oct. 29, EST PI - Nov. 15, EST G	266, 273, 247,2 246,4 237,0 242,9 163,4 211,1 added for the egular capac 9, nine home games EGULA 2000 vs M LAYOFI 2008 vs E REY CL	035 2 114 2 168 2 1268 2 127 2 156 2 156 2 156 2 156 2 157 2 157 2 19 2 2 943 2 19 2 2 945 6 8 7 19 2 2 945 6 8 7 19 2 2 945 6 8 7 19 2 2 945 6 8 7 8 8	29,559 30,346 27,474 27,381 26,340 26,994 23,354 23,354 23,458 <i>Cup, four</i>
1969 1970 1971 1972 1973 1974 1975 1976 1977 1978 1979 1980 1981 1982 1983 1984 1985 1986 1987	23,68 23,68 23,68 23,68 27,186 27,186 27,186 27,186 27,186 27,186 27,186 34,82 34,82 34,82 34,82 34,82 34,82 34,82 34,82 34,82 34,82 34,82 34,82 34,82 34,82 34,82 34,82 38,80	$\begin{array}{cccccccccccccccccccccccccccccccccccc$	58,712 52,068 59,240 35,166 58,915 54,249 73,969 01,732 96,266 02,570 12,750 12,750 12,750 52,781 59,632 52,781 44,240 05,473 78,656 18,991 45,573 17,848	19,834 20,259 21,155 23,146 21,114 23,031 21,746 25,217 24,533 25,321 26,592 32,454 31,598 30,530 25,684 22,332 14,878 27,286 24,205	1991 1992 1993 1994 1995 1996 1997 1998 1999 2000 2001 2002 2003 2004 2005 2006 2007 2008 2009 2010	38 38 37 37 37 37 37 37 37 37 37 35 35 35 35 35 35 35 35 35 35 35 35 35	,205 ,205 ,205 ,317 ,317 ,317 ,317 ,317 ,317 ,967 ,967 ,967 ,967 ,967 ,650 ,650 ,650 ,650	218,279 229,230 228,031 226,220 240,836 212,483 250,633 270,362 284,771 323,762 301,940 293,766 289,605 273,608 279,403 276,944 281,214 292,755 328,516 276,336	24,2 25,4 25,3 25,1 26,7 23,6 27,8 30,0 31,6 35,9 33,5 32,1 30,4 31,0 30,7 31,2 32,5 32,5 32,5 33,6,5 32,5 33,6,5 32,5 33,7	253 470 470 473 475 476 476 477 477 478 477 478 477 478 477 478 477 478 477 478 477 478 477 478 477 479 470 470 470 470 470 470 470 470	2014 2015 2017 2017 2018 2019 2021 2022 *Due to addith home game Note: Note: 1966 2027 *Due to addith Abong game Note: Note: 1966 2027 *Due to addith Abong game Abong gamba Abong game Abong game Abo	35,400 35,400 35,400 35,393 35,393 35,393 35,157 ional seating is exceeded 1986-2015 is	266, 273, 247,2 246, 237,0 242,5 163, 211,1 added for the orgular capac 211,1 added for the orgular capac state of the orgular ca	035 2 114 2 114 2 114 2 114 2 1268 2 127 2 127 2 127 2 127 2 129 2 1	29,559 30,346 27,474 27,381 26,340 26,994 23,354 23,354 23,458 <i>Cup, four</i>
1969 1970 1971 1972 1973 1974 1975 1976 1977 1978 1979 1980 1981 1982 1983 1984 1985 1986	23,68 23,68 23,68 23,68 23,68 27,18627,186 27,18627,186 27,186 27,18627,186 27,18627,286 27,18627,296 27,296	$\begin{array}{cccccccccccccccccccccccccccccccccccc$	58,712 52,068 59,240 35,166 58,915 58,915 54,249 73,969 01,732 96,266 02,570 12,750 52,781 59,632 52,781 44,240 05,473 78,656 89,991 45,573	19,834 20,259 21,155 23,146 25,217 24,533 25,321 26,594 32,525 32,454 31,598 30,530 25,684 22,332 14,878 21,726	1991 1992 1993 1994 1995 1996 1997 1998 1999 2000 2001 2002 2003 2004 2005 2006 2007 2008 2009	38 38 37 37 37 37 37 37 37 37 37 35 35 35 35 35 35 35 35 35 35 35 35 35	,205 ,205 ,205 ,317 ,317 ,317 ,317 ,317 ,317 ,967 ,967 ,967 ,251 ,651 ,652 ,650 ,650 ,650	218,279 229,230 228,031 226,220 240,836 212,483 250,633 270,362 284,771 323,762 301,940 293,766 289,605 273,608 279,403 276,944 281,214 292,755 328,516	24,2 25,4 25,3 25,1 26,7 23,6 30,6 31,6 35,9 33,5 32,6 32,1 30,4 31,0 31,0 31,2 32,5 36,5	253 470 470 473 475 476 476 477 477 478 477 478 477 478 477 478 477 478 477 478 477 478 477 478 477 479 470 470 470 470 470 470 470 470	2014 2015 2016 2017 2018 2019 2021 2022 ¹⁰ Ue to additi home game Note: Note: 2027 LARGG 35,650 - LARGG	35,400 35,400 35,400 35,393 35,393 35,393 35,157 ional seating is exceeded 1986-2015 is	266, 273, 247,2 247,2 247,2 247,2 247,2 247,2 242,5 163,4 211,1 242,5 163,4 211,1 242,5 242,5 242,5 244,524,5 244,524,5 244,5 244,524,5 244,5 244,524,5 244,5 244,524,5 2	035 2 114 2 114 2 114 2 114 2 1268 2 127 2 127 2 127 2 127 2 129 2 1	29,559 30,346 27,474 27,381 26,340 26,994 23,354 23,354 23,458 <i>Cup, four</i>

RIVALRIES

		ALL-TIME	RECORD				
BC		GP	W	L	T	F	Α
	HOME	102	62	38	2	2,599	2,160
Bas	ROAD	100	50	47	3	2,390	2,223
	TOTAL	202	112	85	5	4,989	4,383
EDMONTON	J	GP	W	L	Т	F	Α
<u> </u>	HOME	119	59	58	2	2,748	2,502
77	ROAD	118	47	70	1	2,505	3,007
	TOTAL	237	106	128	3	5,253	5,509
SASKATCH	EWAN	GP	W	L	T	F	Α
	HOME	120	78	37	5	3,107	2,212
	ROAD	118	58	56	4	2,544	2,600
	TOTAL	238	136	93	9	5,651	4,812
WINNIPEG		GP	W	L	T	F	Α
	HOME	104	69	35	0	2,584	1,962
│ \♥ _\ ♥/	ROAD	107	44	63	0	2,099	2,556
	TOTAL	211	113	98	0	4,683	4,518
HAMILTON		GP	W	L	T	F	Α
GER-CyA	HOME	49	39	10	0	1,488	1,025
	ROAD	51	28	23	0	1,348	1,178
	TOTAL	100	67	33	0	2,836	2,203
TORONTO		GP	W	L	Т	F	Α
A	HOME	50	33	17	0	1,388	1,085
PANA	ROAD	50	23	26	1	1,306	1,179
	TOTAL	100	56	43	1	2,694	2,264
OTTAWA*		GP	W	L	Т	F	Α
	HOME	35	27	8	0	1,018	700
	ROAD	38	19	17	2	957	867
	TOTAL	73	46	25	2	1,975	1,567
* Includes results aga MONTREAL		iders and Renegad	es W	L	τ	F	Α
MONTREAL	HOME	42	28	13	1	1,150	А 867
T COLET A	ROAD	42	15	25	0	855	1,043
SATREN	TOTAL	82	43	38	1	2,005	1,043
AMERICAN		GP	45 W	L	T	2,005 F	A
AVIENICAN	HOME	8	7	1	0	261	135
	ROAD	7	7	0	0	287	166
	TOTAL	15	14	1	0	548	301
	TOTAL	15	14	I	U	540	301

YEARLY CATEGORY LEADERS

SC0	RING						RUS	HING					
YEAR	PLAYER	TD	CON	FG	S	PTS	YEAR	PLAYER	CAR	YDS	AVG	LG	TD
1946	Bill Wusyk	0	4	8	4	32	1946	Paul Rowe	23	170	7.4	24	1
1947	Bill Wusyk	0	8	4	1	21	1947	Paul Rowe	30	304	10.1	95	1
1948	Paul Rowe	7	0	0	0	35	1948	Paul Rowe	45	381	8.5	64	7
1949	Vern Graham	2	27	7	0	58	1949	Normie Kwong	62	631	10.2	71	3
1950	Royal Copeland	6	0	0	0	30	1950	Royal Copeland	94	412	4.4	52	5
1951 1952	Bob Shaw Bob Shaw	4 9	30 38	3 8	2 3	61 110	1951 1952	Stan Kaluznick Johnny Bright	67 144	341 815	5.1 5.6	20 75	2 2
1952	Pete Thodos	10	30 4	0	0	54	1952	John Henry Johnson		648	6.0	51	5
1954	Tom Miner	1	33	14	4	84	1954	Howard Waugh	166	1,043	6.2	43	7
1955	Tom Miner	1	28	1	4	40	1955	Lynn Bottoms	85	402	4.7	20	1
1956	Earl Lunsford	8	0	0	0	48	1956	Earl Lunsford	216	1,283	5.9	57	7
1957	Dean Renfro	5	0	0	0	30	1957	Al Valdes	111	553	5.0	42	2
1958	Doug Brown	0	36	4	3	51	1958	Jim Bakhtiar	192	971	5.1	24	4
1959	Doug Brown	0	37	14	4	83	1959	Earl Lunsford	183	1027	5.6	22	10
1960	Doug Brown	0	40*	11*	8	81	1960	Earl Lunsford	214	1,343	6.2	85	13
1961 1962	Earl Lunsford	10 3	0 35	0 8	0 2	60 79	1961 1962	Earl Lunsford Earl Lunsford	296 180	1,794* 1,016	6.0 5.6	62 64	10 8
1962	Larry Robinson Larry Robinson	0	35 45*	15	2	99	1962	Lovell Coleman	237	1.343*	5.7	51	13*
1964	Larry Robinson	0	31	22*	9*	106*	1964	Lovell Coleman	260*	1,629*	6.3	85	10
1965	Larry Robinson	1	36*	15	8	95*	1965	Lovell Coleman	249	1,509	6.1	69	8
1966	Larry Robinson	1	19	13*	13*	77	1966	Jeff Atcheson	55	230	4.1	18	Ō
1967	Terry Evanshen	17*	0	0	0	102	1967	Lovell Coleman	120	594	4.9	49	3
1968	Larry Robinson	1	45*	12	10	97	1968	Dave Cranmer	140	572	4.1	23	3
1969	Larry Robinson	0	30	18	11	95	1969	Ted Woods	182	739	4.1	30	5
1970	Larry Robinson	0	28	12	10	74	1970	Hugh McKinnis	205*	1,135*	5.5	37	9*
1971	Larry Robinson	1	30	11	12	81	1971	Hugh McKinnis	191	910	4.8	89	6
1972 1973	Larry Robinson	1 0	32 18	19 19	5 5	100 80	1972 1973	Jesse Mims Bob Wyatt	132 94	728 335	5.5 3.6	52 25	6 1
1973	Larry Robinson Cyril McFall	0	17	17	3	71	1973	Willie Burden	94 94	541	5.8	71	3
1975	Cyril McFall	0	41*	21	7	111	1975	Willie Burden	332*	1,896*	5.7*	40	10
1976	Cyril McFall	ŏ	26	29	11	124	1976	Willie Burden	181	962	5.3	35	7
1977	Cyril McFall	0	11	30	8	109	1977	Willie Burden	220	1,032	4.7	47	3
1978	Cyril McFall	0	36	37*	16	163	1978	James Sykes	204	1,020	5.0	31	13*
1979	J.T. Hay	0	38	21	14	115	1979	James Sykes	151	703	4.7	38	5
1980	J.T. Hay	0	28	22	6	100	1980	James Sykes	222	1,263*	5.7	75	10
1981	J.T. Hay	0	22	36	11	141	1981	James Sykes	240	1,107*	4.6	68	6
1982	J.T. Hay J.T. Hav	0	37 41	29 27	7 12	131 134	1982	James Sykes	193 124	1,046	5.4	84	11 9
1983 1984	J.T. Hay	0	25	33	11	134	1983 1984	Ray Crouse Lewis Walker	124	703 732	5.7 5.3	67 87	2
1985	J.T. Hay	0	21	27	18	120	1985	Larry Mason	51	247	4.8	39	1
1986	J.T. Hay	Ō	47	40*	14	181	1986	Gary Allen	205*	1,153*	5.6	38	4
1987	J.T. Hay	0	42	39	13	172	1987	Gary Allen	165	857	5.2	34	5
1988	Mark McLoughlin	0	17	24	8	97	1988	Tim Petros	161	737	4.6	74	9
1989	Mark McLoughlin	0	43	48	15	202	1989	Lorenzo Graham	136	650	4.8	38	6
1990 1991	Mark McLoughlin	0	56 57	45 46	18 13	209 208	1990 1991	Tony Cherry	88 166	391 801	4.4 4.8	28 59	6 10
1991	Mark McLoughlin Mark McLoughlin	0	63	40 44	13	208 208*	1991	Keyvan Jenkins Doug Flutie	96	669	4.8 7.0	59 44	11
1993	Mark McLoughlin	0	63	47	11	215*	1993	Keyvan Jenkins	96	435	4.5	26	0
1994	Mark McLoughlin	ŏ	80*	37	8	199	1994	Tony Stewart	208	1,120	5.4	65	14*
1995	Mark McLoughlin	0	63	50	7	220	1995	Tony Stewart	153	735	4.8	18	3
1996	Mark McLoughlin	0	55	54	3	220	1996	Kelvin Anderson	240	1,068	4.4	49	10
1997	Mark McLoughlin	0	50	39	7	174	1997	Kelvin Anderson	246	1,088	4.4	34	9
1998	Mark McLoughlin	0	56	35	15	176	1998	Kelvin Anderson	236	1,325	5.6	44	9
1999 2000	Mark McLoughlin	0 0	44 63	48 43	4	192 199	1999 2000	Kelvin Anderson	262 203	1,306 1,048	5.0 5.2	39 49	8
2000	Mark McLoughlin Mark McLoughlin	0	44	43	10	180	2000	Kelvin Anderson Kelvin Anderson	262	1,383	5.3	49	6 6
2001	Mark McLoughlin	0	44	34	7	151	2001	Kelvin Anderson	221	1,074	4.9	40	4
2003	Mark McLoughlin	ŏ	19	28	4	107	2003	Saladin McCullough	129	734	5.7	27	3
2004	Charlie Hebert	0	24	19	11	92	2004	Joffrey Reynolds	90	497	5.5	55	2
2005	Sandro DeAngelis	0	54	40	5	179	2005	Joffrey Reynolds	247	1,453	5.9	46	8
2006	Sandro DeAngelis	0	42	56*	4	214*	2006	Joffrey Reynolds	259	1,541	5.9	53	9
2007	Sandro DeAngelis	0	51	30	3	144	2007	Joffrey Reynolds	214	1,231	5.8	46	2
2008 2009	Sandro DeAngelis	0	61*	50*	6	217*	2008	Joffrey Reynolds	227*	1,310*	5.8	50	10
2009 2010	Sandro DeAngelis	0 0	48 70*	42 37	2	176 185*	2009 2010	Joffrey Reynolds	235 217	1,504* 1,200	6.4 5.5	38 32	11 8
2010	Rob Maver Rene Paredes	0	48	35	5	158	2010	Joffrey Reynolds Jon Cornish	119	863	5.5 7.2*	57	o 9*
2012	Rene Paredes	0	49	40	1	170	2012	Jon Cornish	259*	1,457*	5.6	73	11*
2013	Rene Paredes	Ō	49*	54*	2	213*	2013	Jon Cornish	258	1,813*	7.0	53	12*
2014	Rene Paredes	Ő	53*	33	2	155	2014	Jon Cornish	139	1,082*	7.8*	79	5
2015	Rene Paredes	0	26	41	7	156	2015	Jon Cornish	115	622	5.4	26	4
2016	Rene Paredes	0	30	56	5	203	2016	Jerome Messam	206*	1,198*	5.8	53	11*
2017	Rene Paredes	0	35	53	5	199	2017	Jerome Messam	215*	1,016	4.7	28	9*
2018	Rene Paredes	0	36	41	2	161	2018	Don Jackson	160	924	5.8	70	3
2019 2021	Rene Paredes Rene Paredes	0 0	30 23	43 44*	4 0	163 155*	2019 2021	Ka'Deem Carey Ka'Deem Carey	75 164	422 869	5.6 5.3	31 29	2 7
2021	Rene Paredes	0	23 47	54	2	211*	2021	Ka'Deem Carey	164	1,088*	6.6	40	10
2022		U	11	04		led CFL	LULL	. a boom ourby		.,000	0.0		ed CFL
					1		1					-	

REC	EIVING						PA.	SSING					
YEAR	PLAYER	REC	YDS	AVG	LG	TD	YEAR	PLAYER	ATT	сом	YDS	PCT	LG TD INT
1946	Hal Harrison	4	75	18.8	33	0	1946	Pat Cassidy	40	9	153	22.5	20 0 2
1947	Hal Harrison	4	68	17.0	25	0	1947	Del Wardein	42	12	157	28.6	30 0 3
1948 1949	Woody Strode Sugarfoot Anderson	25 30	544 539	21.8 18.0	75 50	5 5	1948 1949	Keith Spaith Keith Spaith	151 206	75 89	1,246 1,643	49.7 43.2	42 13 10 73 14 19
1950	Sugarfoot Anderson	46	673	14.6	28	3	1950	Keith Spaith	263	124	1,920	47.1	55 6 13
1951	Bob Shaw	61	980	16.1	54	4	1951	Keith Spaith	216	116	1,749	53.7	50 8 18
1952	Bob Shaw	51	1,094	21.4	83	9	1952	Dave Anderson	143	64	1,350	44.8	90 17 12
1953 1954	Pete Thodos Rupe Andrews	58 32	795 904	13.7 28.2	84 95	7 5	1953 1954	Frankie Albert Eddie LeBaron	225 251	104 116	1,568 1,815	46.2 46.2	84 12 16 79 8 24
1954	Willie Roberts	52 59	1,091	20.2 18.4	76	5	1954	Don Klosterman	279	154	2,405		104 13 20
1956	Doug (Baz) Nagle	22	345	15.6	51	Ō	1956	Don Klosterman	177	97	1,398	54.8	62 5 15
1957	Jack Gotta	39	652	16.7	47	2	1957	Nobby Wirkowski	181	94	1,736	51.9	82 9 10
1958	Chuck Holloway	56	973	17.3	90	5	1958	Nobby Wirkowski	269	149	2,300	55.4	90 13 12
1959 1960	Ernie Warlick Gene Filipski	53 47	909 875	17.1 18.6	43 61	4 6	1959 1960	Joe Kapp Joe Kapp	328 337	196 182	2,990 3.060	59.8 54.0	85 21 14 80 17 18
1961	Ernie Warlick	37	486	13.1	31	2	1961	Eagle Day	201	106	1,800		100 10 10
1962	Pete Manning	52	756	14.5	52	3	1962	Eagle Day	262	156	2,494	59.5	85 15 8
1963	Bobby Taylor	74*	1,057	14.2	60	6	1963	Eagle Day	374	228	3,126	60.9	61 13 10
1964	Bobby Taylor	66	917	13.8	50	9	1964	Eagle Day	285	177	2,197	62.1	46 11 14
1965 1966	Herm Harrison Terry Evanshen	53 67*	826 1,200*	15.6 17.9	43 109	4 9	1965 1966	Eagle Day Peter Liske	215 283	124 146	1,892 2,177	57.6 51.5	90 12 8 63 14 15
1967	Terry Evanshen	96*	1,662*	17.3	63	17*	1967	Peter Liske	508*	303*	4,479*	59.6*	84 40* 25
1968	Herm Harrison	67	1,306*	19.5	48	7	1968	Peter Liske	438*	271*	4,333*	61.9*	73 31* 28
1969	Herm Harrison	68	1,043	15.3	43	4	1969	Jerry Keeling	411*	229*	3,179	55.7	70 20 28
1970 1971	Herm Harrison Herm Harrison	70* 70*	1,024 980	14.6 14.0	47 44	12 4	1970 1971	Jerry Keeling Jerry Keeling	327 279	161 161	2,247 2.038	49.2 58.4	59 18* 21 58 8 17
1972	Gerry Shaw	65	1,002	15.4	70	12*	1972	Jerry Keeling	292	157	2,050	53.7	73 18 27
1973	Tom Forzani	62	731	11.8	46	4	1973	Peter Liske	409	226	2,861	55.2	53 12 21
1974	Rudy Linterman	64*	951	14.9	62	1	1974	Peter Liske	333	199	2,891	59.8	97 9 12
1975 1976	Tom Forzani Tom Forzani	55 57	971 901	17.7 15.8	49 56	9 9	1975 1976	Joe Pisarcik	320 156	181	2,252 1,327	56.5 55.1	52 18 15 78 13 9
1970	Tom Forzani	51	894	17.5	74	9 5	1970	John Hufnagel John Hufnagel	330	86 183	2,276	55.4	60 9 13
1978	Willie Armstead	39	881	22.6	101	9	1978	John Hufnagel	315	169	2,663	53.6	82 13 13
1979	Willie Armstead	48	968	20.2	105	8	1979	Ken Johnson	312	176	2,344	56.4	105 19 8
1980	Tom Forzani	50	792	15.8	86	5	1980	Ken Johnson	389	218	3,019	56.1	95 22 16
1981 1982	John Holland Willie Armstead	56 61	1,017 1,081	18.2 17.7	81 74	4 5	1981 1982	Ken Johnson Gerry Dattilio	319 387	190 194	2,429 2,788	59.6 50.1	81 13 10 68 11 22
1983	Willie Armstead	46	750	16.3	50	7	1983	Bernard Quarles	323	179	2,841	55.4	57 17 19
1984	Tommy Scott	48	689	14.4	40	3	1984	Greg Vavra	324	161	1,901	50.3	41 10 16
1985	Emanuel Tolbert	67	1,124	16.8	70	6	1985	Joe Barnes	362	212	2,864	58.6	67 11 19
1986 1987	Ray Alexander Larry Willis	88 74	1,590 1,477	18.1 20.0	59 86	10 10	1986 1987	Rick Johnson Rick Worman	604* 356	302 179	4,379* 3,021	50.0 50.3	59 31* 27 86 16 19
1988	Larry Willis	73	1,328	18.2	72	9	1988	Rick Worman	302	151	2,441	50.0	86 16 13
1989	Larry Willis	73	1,451	19.9	80	10	1989	Danny Barrett	333	160	2,608	47.4	80 16 13
1990	Allen Pitts	65	1,172	18.0	67	6	1990	Danny Barrett	295	155	2,677	52.5	67 19 13
1991 1992	Allen Pitts Allen Pitts	118* 103*	1,764* 1,591*	14.9 15.4	87 53	15* 13	1991 1992	Danny Barrett Doug Flutie	438 688	249 396	3,453 5,945	56.8 57.6	83 19 5 81 32 30
1993	David Sapunjis	103*	1,484*	14.4	75	15*	1993	Doug Flutie	703	416	6,092	59.2	75 44* 17
1994	Allen Pitts	126*	2,036**	16.2	54	21*	1994	Doug Flutie	659	403	5,726	61.2	106 48** 1
1995	David Sapunjis	111	1,655	14.9	48	12	1995	Jeff Garcia	364	230	3,358	63.2	60 25 7
1996 1997	Allen Pitts Vince Danielsen	86 91	1,309 1,174	15.2 12.9	41 52	11 6	1996 1997	Jeff Garcia Jeff Garcia	537 566	315 354	4,225 4,573	58.6 62.5	104 25 16 52 33 14
1997	Allen Pitts	96	1,372	14.3	62	11	1997	Jeff Garcia	554	349	4,373	62.8	62 28 15
1999	Allen Pitts	97*	1,449*	14.9	63	10	1999	Dave Dickenson	343	219	3,048	63.8	76 16 10
2000	Travis Moore	71	1,431	20.2	71	15	2000	Dave Dickenson	493	317	4,636	64.3*	71 36* 6
2001 2002	Travis Moore Travis Moore	76 70	1,298 1,108	17.1 15.8	64 80	6 10	2001 2002	Marcus Crandell Marcus Crandell	386 516	239 268	3,407 4,072	61.9 51.9	72 14 11 80 26 20
2002	Darnell McDonald	67	1,002	15.0	47	4	2002	Marcus Crandell	291	147	2,012	50.5	65 10 13
2004	Nik Lewis	72	1,045	14.5	42	8	2004	Marcus Crandell	372	211	2,389	56.7	70 7 16
2005	Nik Lewis	80	1,379	17.2	46	9	2005	Henry Burris	435	265	4,290	60.9	70 23 12
2006	Nik Lewis	77	1,114	14.5	50	5	2006	Henry Burris	537	305	4,453	56.8	74 23* 18
2007 2008	Jeremaine Copeland Ken–Yon Rambo	67 100	1,110 1,473*	16.6 14.7	84 81	10* 8	2007 2008	Henry Burris Henry Burris	471 591	285 381	4,279 5.094	60.5 64.5	85 34* 14 85 39 14
2009	Jeremaine Copeland	81	1,235	15.2	57	12*	2009	Henry Burris	571	339	4,831	59.0	62 22 16
2010	Nik Lewis	90	1,262	14.0	74	9	2010	Henry Burris	559	370	4,945		100*38*20
2011	Nik Lewis	93	1,209	13.0	62	5	2011	Henry Burris	442	281	3,687	63.6	81 20 12
2012 2013	Nik Lewis Marguay McDaniol	100*	1,241	12.4	52 63	10 8	2012	Kevin Glenn	487	325 223	4,220	66.7	57 25 16
2013	Marquay McDaniel Marquay McDaniel	76 54	1,047 792	13.8 14.7	63 43	8 4	2013 2014	Kevin Glenn Bo Levi Mitchell	335 417	223 264	2,710 3,389	66.6 63.3	52 18 7 102*22 8
2014	Eric Rogers	87	1,448*	16.6	49	10*	2014	Bo Levi Mitchell	555	364	4,551	65.6	63 26 13
2016	Marquay McDaniel	83	1,074	12.9	53	4	2016	Bo Levi Mitchell	606	412	5,385	68.0	76 32* 8
2017	Marquay McDaniel	65	860	13.2	49	4	2017	Bo Levi Mitchell	546	349	4,700	63.9	60 23 11
2018 2019	Kamar Jorden Reggie Begelton	55 102	944 1,444	17.2 14.2	68 76	6 10	2018 2019	Bo Levi Mitchell Bo Levi Mitchell	585 415	356 274	5,124 3,464	60.9 66.0	99 35* 14 68 19 11
2019	Kamar Jorden	53	767	14.2	50	4	2019	Bo Levi Mitchell	325	214	2,594	64.9	74 10 13*
2022	Malik Henry	62	1,023	16.5	89	8	2022	Jake Maier	277	207	2,389	74.7	77 14 7
			*1	ed CFL	**CFL	Record					*Le	d CFL *	**CFL Record

PUN	TING					
YEAR	PLAYER	NO	YDS	AVG	LG	SIN
1946	George Alexander	60 35	2,406 1,581	40.1 45.2	90	0 1
1947 1948	Del Wardein Keith Spaith	109	4,636	42.5	80	15
1949	Keith Spaith	99	4,072	41.1	75	8
1950 1951	Keith Spaith Keith Spaith	109 77	4,519 2,899	41.5 37.7	74	8 0
1952	Keith Spaith	95	3,622	38.1	70	8
1953	Keith Spaith	102	3,946	38.7	65	1
1954 1955	Eddie LeBaron Bob Meyers	109 100	4,264 4,280	39.1 42.8	80 83	5 8
1956	Joe Pagliei	64	2,415	37.7	58	4
1957	Ted Duncan	119 148	5,008	42.1	72	9
1958 1959	Ted Duncan Joe Kapp	148 69	6,180 2,735	41.7 39.6	66 80	4 1
1960	Ron Morris	98	3,982	40.6	73	5
1961	Eagle Day	54	2,191	40.5	64	1
1962 1963	Walt Weaver Jim Furlong	97 125	3,739 5,233	38.5 41.8	71 87	5 7
1964	Jim Furlong	125*	5,110*	40.8	86	6
1965	Jim Furlong	137*	5,578	40.7	68	7
1966 1967	Larry Robinson Jim Furlong	56 84	2,046 3,741	36.5 44.5	58 87	0 8
1968	Ron Stewart	84	3,551	42.3	75	3
1969	Dave Cranmer	45 131	1,714	38.1	63	1
1970 1971	Ron Stewart Bill Van Burkleo	140	5,336 5,855	40.7 41.8	63 61	0 7
1972	Don Moulton	120	4,745	39.5	71	1
1973	Don Moulton	81	3,075	38.0	61	2
1974 1975	Paul McKay Gerald Kunyk	81 101	3,332 4,636	41.1 45.9*	58 76	1 7*
1976	Cyril McFall	89	3,687	41.4	65	2
1977	Bill Palmer Cvril McFall	128	5,152 5.769	40.3	61 95	0 6
1978 1979	Mike McTague	128 146	6,331*	45.1 43.4	95 81	11
1980	Mike McTague	125	5,485	43.9	73	11
1981 1982	Mike McTague Mike McTague	120 148*	5,171	43.1 42.7	74 67	5 4
1983	Mike McTague	112	6,316* 5,371	48.0	89	13*
1984	Mike McTague	153	6,796	44.4	92	11
1985 1986	J.T. Hay Glenn Harper	163 156	6,682 6,487	41.0 41.6	77 83	5 5
1987	Glenn Harper	140	5,986	42.8	69	3
1988	Glenn Harper	165	6,684	40.5	81	4
1989 1990	Brent Matich Brent Matich	144 133	6,116 5,728	42.5* 43.1*	72 71	7 5
1991	Brent Matich	120	5,124	42.7	69	6
1992	Tony Martino	111	4,347	39.2	82	7
1993 1994	Tony Martino Tony Martino	121 104	4,939 4,432	40.8 42.6	76 75	2 5
1995	Tony Martino	108	4,531	42.0	72	7
1996	Tony Martino	120 121	5,221 5,396	43.5	73 79	6 7
1997 1998	Tony Martino Tony Martino	113	5,396 5,451	44.6 48.2*	79 81	9
1999	Tony Martino	65	2,783	42.8	78	3
2000 2001	Tony Martino Duncan O'Mahony	138 122	5,952 5,169	43.1 42.4	74 63	7 2
2001	Duncan O'Mahony	126	5,732	45.5	68	5
2003	Duncan O'Mahony	152	6,290	41.4	84	5
2004 2005	Charlie Hebert Burke Dales	81 115	3,584 5.094	44.2 44.3	89 86	8 4
2005	Burke Dales	109	4,902	45.0	74	5
2007	Burke Dales	72	3,218	44.7	80	4
2008 2009	Burke Dales Burke Dales	110 122*	5,076 5,609*	46.1 46.0*	68 71	6 10*
2010	Burke Dales	118	5,371	45.5*	68	5
2011	Burke Dales	111	5,243	47.2*	82	11*
2012 2013	Rob Maver Rob Maver	112 124	4,839 5,661	43.2 45.7	85* 62	5 7
2014	Rob Maver	123	5,588	45.4	88	8
2015	Rob Maver	134	6,118*	45.7	83* 67	10*
2016 2017	Rob Maver Rob Maver	99 112	4,641 4,890	46.9 43.7	67 69	5 4
2018	Rob Maver	112	5,143	45.9	72	5
2019	Rob Maver	105	4,549	43.3	64 63	3 0
2021 2022	Cody Grace Cody Grace	78 <mark>82</mark>	3,557 <mark>3,95</mark> 1	45.6 48.2*	63 77	3
						ed CFL

PUN	T RETURNS					
YEAR	PLAYER	NO	YDS	AVG	LG	TD
1951	David West	32	345	10.8	-	0
1952 1953	Gerry Duguid John Henry Johnson	41 47	224 386	5.4 8.2	25	8 0
1953	Glen Christian	39	415	10.6	93	1
1955	Doug (Baz) Nagle	56	414	7.3	22	0
1956	Doug (Baz) Nagle	25	210	8.4	17	0
1957	Lynn Bottoms	56	330	5.9	16	0
1958 1959	Lynn Bottoms Lynn Bottoms	70 79	507 441	7.2 5.5	21 17	0
1959	Clare Exelby	39	225	5.7	22	0
1961	Harvey Wylie	57	387	6.7	39	Ő
1962	Harvey Wylie	53	329	6.2	25	0
1963	Doug Elmore	25	227	9.0*	22	0
1964 1965	Jesse Branch Dick Dupuis	29 65	306 386	10.5* 5.9	105 16	1 0
1966	Dick Dupuis	69	380	5.5	17	0
1967	Dick Dupuis	42	335	8.0	25	Ő
1968	Rudy Linterman	112*	668*	6.0	30	0
1969	Jim Silye	89*	566*	6.4	22	0
1970	Jim Silye	120** 62	729 391	6.1	22 19	0
1971 1972	Al Rankin John Senst	62 71	353	6.3 5.0	19	0
1973	John Senst	56	275	4.9	13	Ő
1974	Jim Silye	46	326	7.1	20	Ō
1975	Dennis Meyer	31	246	7.9	24	0
1976	Dennis Meyer	65	639	9.8	61	0
1977 1978	Tom Forzani Kelvin Kirk	50 36	406 367	8.1 10.2	35 31	0
1979	Tom Forzani	55	544	9.9	59	0
1980	James Sykes	18	217	12.1	33	Ō
1981	Lepoleon Ingram	57	488	8.6	95	1
1982	Harry Kruger	47	306	6.5	23	0
1983 1984	Richie Hall Mel Jenkins	50 41	561 349	11.2 8.5	74 43	1 0
1985	Richie Hall	54	442	8.2	43	0
1986	Gary Allen	61	768*	12.6	72	0
1987	Richie Hall	64	738*	11.5	54	0
1988	Shaun Faulkner	38	439	11.6	49	0
1989 1990	David McCrary Derrick Crawford	35 56	348 796	9.9 14.2*	36 82	0 3*
1991	Pee Wee Smith	48	713	14.9*	87	2
1992	Pee Wee Smith	81	615	7.6	69	0
1993	Derrick Crawford	65	589	9.1*	70	1*
1994	Marvin Coleman	42	479	11.4	68	1
1995 1996	Marvin Coleman Marvin Coleman	69 62	793 714	11.5 11.5	83 55	1 0
1997	Marvin Coleman	56	481	8.6	39	0
1998	Marvin Coleman	64	635	9.9	28	0
1999	Marvin Coleman	65	647	10.0	81	2
2000	Marvin Coleman	95*	946*	10.0	71	1
2001 2002	Antonio Warren Antonio Warren	74 27	764 265	10.3 9.8	32 45	0 0
2002	Wane McGarity	52	663	12.8	70	2
2004	Nik Lewis	31	385	12.4	41	0
2005	Ken–Yon Rambo	26	329	12.7	36	0
2006	Markus Howell	35	384	11.0	57	0
2007 2008	Markus Howell Markus Howell	79 67	746 591	9.4 8.8	96 55	1* 0
2008	Titus Ryan	42	315	0.0 7.5	31	0
2010	Deon Murphy	84	533	6.4	24	Ő
2011	Larry Taylor Larry Taylor	67	538	8.0	48	0
2012	Larry Taylor	44	484	11.0	64	0
2013	Larry Taylor Jock Sanders	82*	615*	7.5	70	0
2014 2015	Jock Sanders Tim Brown	48 64	506 559	10.5 8.7	52 35	0 0
2016	Roy Finch	71	993	14.0	85	1
2017	Roy Finch	73	1,200*	16.4*	103*	3* 3*
2018	Terry Williams	54	710	13.1	102*	
2019	Terry Williams	66	679	10.3	49	0
2021 2022	Malik Henry Peyton Logan	38 74*	435 787	11,4 10.6	42 46	0
LULL	i syton Loyan	74		ed CFL	**CFL F	
			2		51 - 1	

KICk	OFF RETURI	NS					INTI	ERCEPTIONS						י מט ו כוח
YEAR	PLAYER	NO	YDS	AVG	LG	TD	YEAR	PLAYER	NO	YDS	AVG	LG	TD	2
1951	David West	7	230	32.8	90	1	1946	Harry Hobbs	2	12	6.0	12	0	
1952	Pete Thodos	32	816	25.5	104	0	1947	Del Wardein	2	-	-	-	-	
1953 1954	John Henry Johnson Eddie Macon	20 10	578 302	28.9 30.2	105 85	1 1	1947 1948	Dean Griffing Rod Pantages	2 4	55	13.8	40	1	
1955	Peter Muir	15	385	25.6	50	0	1940	Rod Pantages	4	36	9.0	20	1	
1956	Doug (Baz) Nagle	17	400	23.5	37	0	1950	Riley Matheson	5	_	-	_		
1957	Harvey Wylie	20	559	28.0	50	0	1951	Reg Clarkson	2	-	-	-	_	
1958	Harvey Wylie	15	428	28.5	95	1	1952	Keith Bennett	2	30	15.0	-	0	
1959 1960	Harvey Wylie	19 20	537 670*	28.2 33.5	105 110	1 1	1953 1954	John Henry Johnson Eddie Macon	5 7	20 84	4.0 12.0	_	0 1	
1960	Harvey Wylie Harvey Wylie	20	622*	29.6	104	1	1954	Peter Muir	5	28	5.6	_	0	ANC
1962	Harvey Wylie	28	876*	31.2	102	1	1956	Harvey Wylie	5	41	8.2	_	Ő	
1963	Jim Dillard	15	338	22.5	65	0	1957	Jack Gotta	5	60	12.0	-	0	
1964	Lovell Coleman	18	545	30.2	105	1	1958	Rae Ross	9	127	14.1	-	0	
1965 1966	Ted Woods Willie Ross	21 7	586 181	27.9 25.8	47 31	0 0	1959 1960	Harvey Wylie Clare Exelby	10 8	96 142	9.6 17.8	-	0 1	
1967	Ben Woodson	13	268	20.6	30	0	1961	Harvey Wylie	5	123	24.6	37	0	2
1968	Ted Woods	15	361	24.1	53	Ō	1962	Harvey Wylie	5	9	1.8	-	Ō	
1969	Rudy Linterman	19	505	26.6	35	0	1963	Larry Robinson	9	28	3.1	15	0	
1970	Leo Taylor	9	247	27.4	37	0	1964	Jerry Keeling	4	3	0.8	2	0	
1971 1972	Jesse Mims Jesse Mims	8 12	215 304	26.9 25.3	35 31	0 0	1965 1966	Jim Furlong Larry Robinson	6 5	47 115	7.8 23.0	12 64	0 1	12
1973	Rudy Linterman	19	417	21.9	43	0	1967	Frank Andruski	5	84	16.8	53	1	
1974	Rudy Linterman	12	269	22.4	42	Ō	1968	Ron Stewart	5	57	11.4	22	0	
1975	Larry Cates	26	748	28.8	67	0	1969	Larry Robinson	6	64	10.7	27	0	
1976 1977	Larry Cates Al Burleson	32 12	901 299	28.2 24.9	73 42	0 0	1970 1971	Terry Wilson Frank Andruski	7 7	66 178	9.4 25.4	40 49	0 1	
1977	James Sykes	20	299 496	24.9	42	0	1971	Frank Andruski	6	75	25.4	49 45	0	1
1979	Kelvin Kirk	10	290	29.0	95	1	1973	Frank Andruski	4	204*	51.0	105	1	A
1980	James Sykes	30	715	23.8	61	0	1974	Howard Starks	5	101	20.2	69	1	
1981	James Sykes	25	594	23.8	45	0	1975	Vernon Roberson	10*	145	14.5	67	2	2
1982 1983	Jerry Parrish Darrell Smith	18 17	403 467	22.4 27.5	37 49	0 0	1976 1977	Vernon Roberson Al Burleson	3 4	51 24	17.0 6.0	29 15	0 0	Ū
1983	Mel Jenkins	15	312	20.8	49	0	1977	Terry Irvin	7	159	22.7	73	1	-
1985	Ron Hopkins	15	294	19.6	50	Ő	1979	Al Burleson	9	130	14.4	35	0	
1986	Ron Hopkins	30	633	21.1	93	0	1980	Terry Irvin	6	67	11.2	31	0	
1987	Ron Hopkins	47	1,098*	23.4	48	0	1981	Terry Irvin	6	29	4.8	13	0	
1988 1989	Ron Hopkins Ron Hopkins	18 37	388 904	21.6 24.4	49 100	0 1	1982 1983	Darrell Moir Darrell Moir	6 7	118 192	19.7 27.4	51 54	1 2	
1990	Ron Hopkins	50	1,287	25.7	96	1	1984	Darrell Moir	5	172	34.4	106	1	
1991	Pee Wee Smith	29	700	24.1	89	1	1985	Darrell Moir	4	46	11.5	40	0	
1992	Pee Wee Smith	41	924	22.5	51	0	1986	Richie Hall	8	116	14.5	46	0	
1993	Brian Wiggins	24 28	510	21.3	46	0 0	1987	Ron Hopkins	6	71	11.8	43	0	
1994 1995	Brian Wiggins Marvin Coleman	20	640 443	22.9 22.2	79 57	0	1988 1989	Chris Major Ron Hopkins	10* 5	153 131	15.3 26.2	39 62	1 0	
1996	Marvin Coleman	42	1,039	24.7	51	0	1990	David McCrary	6	62	10.3	18	1	
1997	Marvin Coleman	52	1,297*	24.9	72	0	1991	Junior Thurman	5	13	2.6	6	0	
1998	Marvin Coleman	43	1,115	25.9	50	0	1992	Darryl Hall	5	202	40.4	88	1	
1999 2000	Rock Preston Marvin Coleman	25 35	543 766	21.7 21.9	80 51	0 0	1993 1994	Karl Anthony Greg Knox	6 10	145 151	24.2 15.1	115 111	1 1	
2000	Antonio Warren	58*	1501*	25.9*	90	0	1995	Marvin Coleman	6	92	15.3	45	1	
2002	Raymonn Adams	23	777	33.8	87	Ō	1996	Al Jordan	8*	102	12.8	53	0	
2003	James Hundon	19	411	21.6	103	1	1997	Eddie Davis	4	94	23.5	34	0	
2004 2005	Sulecio Sanford Ronney Jenkins	31 26	631 487	20.4 18.7	36 30	0 0	1998 1999	Jack Kellogg William Hampton	8 8	72 193	9.0 24.1	56 80	1 3*	
2005	J.R. Ruffin	63*	1,461*	23.2	90	1*	2000	Greg Frers	7	146	20.9	46	2	
2007	Markus Howell	24	475	19.8	30	0	2001	William Fields	5	181	36.2	110	Ō	
2008	Demetris Summers	27	657	24.3	60	0	2002	Kelly Malveaux	3	5	1.7	4	0	
2009	Titus Ryan	42	984	23.4	104	1	2003	William Fields	2	56	28	54	0	
2010 2011	Deon Murphy Larry Taylor	40 43	911 1,008	22.8 23.4	50 60	0 0	2004 2005	Wes Lysack Trey Young	4 4	50 97	12.5 24.3	24 44	0	
2011	Larry Taylor	43 44	900	23.4	42	0	2005	Coby Rhinehart	4	27	24.3	44 15	0	
2013	Larry Taylor	53	1,147	21.6	56	Ő	2007	Trey Young	4	47	11.8	37	Ő	
2014	Sederrik Cunningham		734	21.6	48	0	2008	Wes Lysack	4	101	25.3	57	1	
2015	Tim Brown	26	609	23.4	34	0	2009	Brandon Browner	3	25	8.3	25	1	
2016 2017	Roy Finch Roy Finch	43 26	1,060 696	24.7 26.8	59 55	0 0	2009 2010	Dwight Anderson Dwight Anderson	3 5	53 246*	17.6 49.2	52 89*	1 2*	
2017	Terry Williams	26	550	20.0	31	0	2010	Keon Raymond	5	240	49.2	09 117*	2	
2019	Terry Williams	42	953	22.7	103	1	2012	Keon Raymond	5	126	25.2	100	1	
2021	Malik Henry	21	513	24.4	35	0	2013	Chris Randle	4	65	16.3	65	1	
2022	Peyton Logan	26	637	24.5	99*	1	2013	Jamar Wall	4 6*	120	0.5	2	0	
					L	ed CFL	2014 2015	Jamar Wall Keon Raymond	6^ 4	130 160	21.6 40.0	50 98	1	
							2015	Jamar Wall	4	118	29.5	60	1	
							2017	Ciante Evans	5	37	7.4	31	0	
							2018	Emanuel Davis	4	10	2.5	10	0	
							2019 2021	Tre Roberson Jonathan Moxey	7 2	109 53	15.6 26.5	48 53	1* 1	
							2022	Titus Wall	3	58	19.3	46	1	
							2022	Jameer Thurman	3	33	11.0	18	0	
												*L	ed CFL	

HISTORY YEARLY CATEGORY LEADERS

FL AWARDS HISTOR

CFL AWARDS

Winn	ers Finalists	Nominees
MOS PLA	T OUTSTANDIN	1995
2022	Ka'Deem Carey	1994 1993
2021	Ka'Deem Carey	1992
2019	Reggie Begeltón Bo Levi Mitchell	1991
2018 2017	Bo Levi Mitchell	1990
2017	Alex Singleton	1989 1988
2016 2015	Bo Levi Mitchell Bo Levi Mitchell	1987
2014	Jon Cornish	1986
2013 2012	Jon Cornish Jon Cornish	1985
2012	Nik Lewis	1984 1983
2010	Henry Burris	1982
2009	Henry Burris Joffrey Reynolds	1981
2008 2007	Henry Burris Henry Burris	1980 1979
2006	Inffrey Reynolds	1979
2005	Henry Burris	1977
2004 2003	Henry Burris John Grace Joe Fleming	1976
2003	Kelvin Anderson	1975 1974
2001	Kelvin Anderson	
2000	Dave Dickenson	MOS
1999 1998	Allen Pitts	LINE
1998	Kelvin Anderson Jeff Garcia	1973
1996	Allen Pitts	1972 1971
1995	David Sapunjis	1970
1994 1993	Doug Flutie Doug Flutie	1969
1992	Doug Flutie	1968
1991	Doug Flutie Allen Pitts	1967 1966
1990	Derrick Crawford	1965
1989 1988	Doug Landry Emanuel Tolbert	1964
1987	Larry Willis	1963 1962
1986	Larry Willis Rick Johnson	1962
1985 1984	Larry Hogue Lewis Walker	1960
1983	Danny Bass	1959 1958
1982	Danny Bass Danny Bass	1956
1981 1980	James Sykes James Sykes	1956
1979	Ed McAlenev	*Award di
1978	James Sykes	MOS
1977 1976	Willie Burden Tom Forzani	OFFL
1975	Willia Burdon	2022
1974	John Helton Rudy Linterman	2021
1973 1972	Gerry Shaw	2019 2018
1971	Wayne Harris	2018
1970	Wayne Harris Wayne Harris	2017 2016
1969 1968	Jerry Keeling	2015 2014
1967	Herm Harrison Peter Liske	2013
1966	Don Luzzi	2012
1965 1964	Lovell Coleman	2011 2010
1963	Lovell Coleman Lovell Coleman Eagle Day Earl Lunsford	2009
1962 1961	Eagle Day	2008
1960	Earl Lunsford	2007 2006
1959	Joe Kapp	2005
1958	Don Luzzi	2004
1957	Dick Huffman Earl Lunsford	2003
1956		2002 2001
MOS	T OUTSTANDIN	u 2000
DEF	ENSIVE PLAYER	1999 1998
2022	Shawn Lemon Mike Rose	1996
2021 2019	Tre Roberson	1996
2018	Micah Johnson	1995 1994
2017 2016	Alex Singleton Charleston Hughes	1994
2015	Deron Mayo	1992
2014	Shawn Lemon	1991 1990
2013 2012	Charleston Hughes Charleston Hughes	1990
2012	Brandon Smith	1988
2010	Juwan Simpson	1987 1986
2009	Dwight Anderson	1986
2008 2007	Shannon James Shannon James	1984
2006	Brian Clark	1983 1982
2005 2004	John Grace John Grace	1981
2003	Joe Fleming	1980
2002 2001	Alondra Johnson	1979 1978
2001	Joe Fleming Joe Fleming	1977
1999	Darryl Hall	1976 1975
1998	Alondra Johnson Marvin Coleman	1975

1996 Marvin Coleman 1995 Alondra Johnson 1994 1993 Will Johnson Marvin Pope Darryl Hall 1992 1991 Will Johnson 1990 Kent Warnock 1989 Doug Landry Ken Ford 1988 1987 Ron Hopkins 1986 Harold Hallman 1985 Larry Hogue Lyall Woznesensky 1984 1983 Danny Bass 1982 Danny Bass Ed McAleney 1981 Ed McAleney 1980 1979 Ed McAlenev John Helton 1977 Al Burleson 1976 John Helton 1975 John Helton 1974 John Helton MOST OUTSTANDING LINEMAN* John Helton 1973 John Helton 1972 1971 Wayne Harris 1970 Wayne Harris 1969 Granville Liggins 1968 Wayne Harris 1967 Wayne Harris Wayne Harris Wayne Harris 1966 1965 1964 Don Luzzi 1963 Wayne Harris Wayne Harris 1962 1961 Wayne Harris 1960 1959 Tony Pajaczkowski Opie Bandy 1958 Don Luzzi Dick Huffman Dick Huffman 1957 1956 *Award discontinued in 1974 MOST OUTSTANDING **OFFENSIVE LINEMAN** 2022 Derek Dennis 2021 Sean McEwen 2019 Shane Bergman 2018 Derek Dennis 2017 Ucambre Williams 2016 Derek Dennis 2015 Spencer Wilson Brett Jones Stanley Bryant Dimitri Tsoumpas 2014 2013 2012 2011 Stanley Bryant Ben Archibald 2009 Ben Archibald 2008 2007 Rob Lazeo Jay McNeil 2006 Jay McNeil 2005 Jay McNeil 2004 Jay McNeil Bobby Singh Jay McNeil 2003 2001 Jay McNeil Fred Childress 1999 Rocco Romano Fred Childress 1998 1997 Fred Childress 1996 Rocco Romano 1005 Jamie Crysdale Rocco Romano 1994 1993 **Bruce Covernton** 1992 Ken Moore Lloyd Fairbanks 1991 1990 Lloyd Fairbanks 1989 Dan Ferrone 1988 Tom Spoletini Bob Poley 1987 1986 Bob Poley Dave Kirzinger 1985 1984 Dave Kirzinger Dave Kirzinge 1983 1982 Lloyd Fairbanks 1981 1980 Lloyd Fairbanks Lloyd Fairbanks 1979 Lloyd Fairbanks 1978 Lloyd Fairbanks Harold Holton 1977 loyd Fairbanks 1976 1975 Max Huber Harold Holton 1974

MOST OUTSTANDING CANADIAN Cameron Judge 2022 Derek Wiggan Cory Greenwood Alex Singleton 2021 2019 2018 Alex Singleton Alex Singleton Jerome Messam Junior Turner 2017 2016 2014 Jon Cornish Jon Cornish 2013 Jon Cornish Jon Cornish Jon Cornish 2012 2011 2010 Dimitri Tsoumpas 2008 Mike Labinio Brett Ralph Sandro DeAngelis 2006 Sheldon Napastuk 2005 Scott Coe 2004 2003 Bobby Singh Duncan O'Mahony 2002 Jay McNeil Greg Frers Mark McLoughlin 2000 1999 1998 Vince Danielsen 1997 Vince Danielsen Mark McLoughlin 1996 1995 **David Sapunjis** 1994 Greg Knox 1993 David Sapunjis David Sapuniis Matt Finlay 1991 Kent Warnock Eugene Belliveau 1990 Tim Petros 1988 1987 Bernie Morrison 1986 Bernie Morrison 1985 Eugene Belliveau 1984 Lyall Woznesensky Bernie Morrison 1983 1982 Doug Battershill J.T. Hay Lloyd Fairbanks 1981 1980 1979 Tom Forzani John Palazeti 1978 1977 Tom Forzani Tom Forzani 1976 Tom Forzani 1975 1974 Rudy Linterman Rudy Linterman Gerry Shaw 1973 1972 arry Robinson 1971 1970 Dave Cranmer Larry Robinson 1969 Dave Cranmer 1968 1967 Terry Evanshen 1966 Terry Evanshen 1965 Larry Robinson Larry Robinson 1964 Harvey Wylie Harvey Wylie Tony Pajaczkowski 1963 1962 1961 Tony Pajaczkowski Tony Pajaczkowski 1960 1958 Harry Langford 1957 Al Valdes 1956 Harry Langford MOST OUTSTANDING ROOKIE Peyton Logan 2021 Isaac Adeyemi-Berglund Nate Holev 2019 2018 Tre Roberson 2017 Marken Michel 2016 2015 DaVaris Daniels Tory Harrison Sederrik Cunningham 2014 2013 2012 Brett Jones Chris Randle 2011 Demetrice Morley 2010 Edwin Harrison 2009 Malik Jackson Dimitri Tsoumpas 2008 2007 Tearrius George 2006 **J B Buffin** Sandro DeAngelis 2004 **Nik Lewis** Joey Boese 2002 Robert Johnson Antonio Warren 2001 2000 Marc Boerigter 1999 Shadwick Criss 1998 Ray Jacobs William Hampton

1997

1996 Kelvin Anderson Anthony McClanahan Marvin Coleman 1995 1994 1993 Brian Wiggins 1992 Bruce Covernton 1991 Kenton Leonard 1990 Darryl Hall Brent Matich 1989 Mark McLoughlin 1988 David McCrary 1987 1986 Harold Hallman 1985 Randy Ambrosie Mel Jenkins 1984 Bernard Quarles 1983 1982 Larry Barker 1981 Norm Honely Ron Paggett Mike McTague 1980 1979 1978 James Sykes Willie Thomas 1977 Tom Higgins 1976 Vernon Roberson Harold Holton 1975 1974 1973 Tom Forzani 1972 Garv Kerr MOST OUTSTANDING SPECIAL TEAMS PLAYER Rene Paredes 2021 **Rene Paredes** 2019 Nate Hollev 2018 Jameer Thurman Roy Finch 2017 2016 Rene Paredes Rene Paredes 2015 2014 Rob Maver 2013 Rene Paredes Rene Paredes Larry Taylor 2011 2010 Burke Dales 2009 Sandro DeAngelis Sandro DeAngelis 2008 Sandro DeAngelis 2007 2006 Sandro DeAngelis 2005 Sandro DeAngelis 2004 Nik Lewis Wane McGarity 2003 2002 Duncan O'Mahony

COACH OF THE YEAR

ANNIS	STUKUS TROPHY		
2016	Dave Dickenson		
2014	John Hufnagel		
2008	John Hufnagel		
2005	Tom Higgins		
1993	Wally Buono		
1992	Wally Buono		
1978	Jack Gotta		
1967	Jerry Williams		
CDODTCMANCUUD			

SPORTSMANSHIP AND DEDICATION

TOM PATE MEMORIAL AWARD Rob Maver 2014 **Randy Chevrier** Wes Lysack Greg Frers 2010 2002 1997 Mark McLoughlin 1995 Mark McLoughlin 1991 Stu Laird 1978 John Helton

HUGH CAMPBELL DISTINGUISHED LEADERSHIP AWARD

John Hufnagel 2019 2018 Wally Buono 2016 Norman Kwong 2009 Stan Schwartz

JANE MAWBY TRIBUTE AWARD

WEST DIVISION AWARD WINNERS



MOST VALUABLE PLAYER JEFF NICKLIN MEMORIAL TROPHY

JELL I	IIOKLIN MEMONIAL IN
2018	Bo Levi Mitchell
2016	Bo Levi Mitchell
2015	Bo Levi Mitchell
2013	Jon Cornish
2012	Jon Cornish
2010	Henry Burris
2009	Joffrey Reynolds
2008	Henry Burris
2001	Kelvin Anderson
2000	Dave Dickenson
1999	Allen Pitts
1998	Kelvin Anderson
1997	Jeff Garcia
1995	Dave Sapunjis
1994	Doug Flutie
1993	Doug Flutie
1992	Doug Flutie
1975	Willie Burden
1967	Peter Liske
1962	Eagle Day
1953	John Henry Johnson
1949	Keith Spaith
1948	Keith Spaith
1946	Bill Wusyk
	-

OUTSTANDING **CANADIAN PLAYER DR. BEATTIE MARTIN TROPHY**

DR. DEATTIE MANTIN TROFIT		
2016	Jerome Messam	
2014	Jon Cornish	
2013	Jon Cornish	
2012	Jon Cornish	
1998	Vince Danielsen	
1995	David Sapunjis	
1993	David Sapunjis	
1975	Tom Forzani	
1974	Rudy Linterman	
1968	Dave Cranmer*	
1961	Larry Robinson*	
1958	Walt Radzick*	
1954	Lynn Bottoms*	
1950	Gordon Brown*	
*Prior to *	1974, the trophy was presented to the West	
Division	's outstanding Canadian rookie	

OUTSTANDING
DEFENSIVE PLAYER
NORM FIFI DGATE TROPHY

NUKIW	FIELDGATE TRUPPT
2022	Shawn Lemon
2017	Alex Singleton
2013	Charleston Hughes
2010	Juwan Simpson

2005 2004 2003 1998 1991 1983 1974	John Grace John Grace Joe Fleming Alondra Johnson Will Johnson Danny Bass John Helton
OFF DEMA 2016	
2014	
2010	Ben Archibald
2009	Ben Archibald
2001	Jay McNeil
1998	Fred Childress
1997	Fred Childress
1996	Rocco Romano
1994	Rocco Romano
1993	Bruce Covernton
1987	Bob Poley
1982	Lloyd Fairbanks
1972	John Helton*
1971	Wayne Harris*
1966	Wayne Harris*
1958	Don Luzzi*
Prior to 1	974, the trophy was presented to the West
Division'	s outstanding lineman
	STANDING ROOKIE E Parker trophy
2019	Nate Holley
2017	Marken Michel
2016	DaVaris Daniels
2013	Brett Jones

2017	Warken wicher
2016	DaVaris Daniels
2013	Brett Jones
2004	Nik Lewis
1996	Kelvin Anderson
1993	Brian Wiggins
1992	Bruce Covernton
1986	Harold Hallman

LEADING RUSHER

EDDIE JAMES MEMORIAL TROPHY 2022 Ka'Deem Carey - 1,088 Ka'Deem Carey - 869 2021 2016 2014 Jerome Messam - 1,198 Jon Cornish - 1,082 2013 Jon Cornish – 1,813 Jon Cornish – 1,457 2012 Joffrey Reynolds – 1,504 Joffrey Reynolds – 1,310 Joffrey Reynolds – 1,541 2009 2008 2006 2001 Kelvin Anderson - 1,383 2000 Kelvin Anderson - 1,048 1998 Kelvin Anderson - 1,325

DINC CCODED

LEAL	JING SLUKEK
DAVE [DRYBURGH MEMORIAL TROPHY
2022	Rene Paredes – 211
2021	Rene Paredes – 155
2013	Rene Paredes – 213
2010	Rob Maver – 185
2009	Sandro DeAngelis – 176
2008	Sandro DeAngelis – 217
2006	Sandro DeAngelis - 214
2005	Sandro DeAngelis - 179
2000	Mark McLoughlin – 199
1999	Mark McLoughlin – 192
1996	Mark McLoughlin – 220
1995	Mark McLoughlin – 220
1993	Mark McLoughlin – 215
1992	Mark McLoughlin – 208
1967	Terry Evanshen – 102
1965	Larry Robinson – 95
1964	Larry Robinson – 106
1952	Bob Shaw – 110
1951	Bob Shaw – 61
1949	Vern Graham – 58
1948	Paul Rowe – 35
1946	Bill Wusyk – 32
Note: B	old and red indicates CFL

award winner or leader.

HISTORY WEST DIVISION AWARD WINNERS

WEST ALL-STARS

Harvey Wylie, DB

Wayne Harris, LB

Earl Lunsford, RB

Harvey Wylie, DB

1962 (7)

Eagle Day, QB

Don Luzzi, OT

Wayne Harris, LB

Earl Lunsford, RB

Pete Manning, TE

Harvey Wylie, DB

1963 (7)

Jim Dillard, RB

Don Luzzi, DT

Lovell Coleman, RB

Wayne Harris, LB

Pete Manning, TE

Harvey Wylie, DB

Lovell Coleman, RB

Wayne Harris, LB

Jerry Keeling, DB

Pete Manning, TE

1965 (8)

Jim Furlong, LB

Pat Holmes, DT

1966 (4)

Jerry Keeling, DB

Tony Pajaczkowski, G

Larry Robinson, DB

Terry Evanshen, WR

Wayne Harris, LB

Jerry Keeling, DB

Don Luzzi, DT

1967 (9)

Frank Andruski, DB

Wavne Harris, LB

Herm Harrison, TE

Jerry Keeling, DB

Roger Kramer, OT

Dick Suderman, DE

Terry Evanshen, WR

Frank Andruski, DB

Terry Evanshen, WR

Wayne Harris, I B

Herm Harrison, TE

Jerry Keeling, DB

Bob Lueck, G

1969 (6)

Frank Andruski, DB

Terry Evanshen. WR

Lanny Boleski, OT

Wayne Harris, LB

Herm Harrison, TE John Helton, DE

1970 (5)

Lanny Boleski, OT

Wayne Harris, LB

John Helton, DT

Herm Harrison, TE

Hugh McKinnis, RB

Peter Liske, QB

1968 (6)

Bob Lueck, G

Wayne Harris, LB

Herm Harrison, TE

Tony Pajaczkowski, G

Lovell Coleman, RB

1964 (5)

Tony Pajaczkowski, G

Tony Pajaczkowski, G

Tony Pajaczkowski, G

Don Luzzi, OT

1961 (5)

1946 (3) Steaky Adams, G Paul Rowe, FB

Bill Wusyk, FW **1947 (5)** Steaky Adams, G Bill Pullar, T

Paul Rowe, HB Ken Sluman, E Bill Wusyk, FW

1948 (7)

Johnny Aguirre, T Chuck Anderson, C Bert Iannone, G Paul Rowe, FB Keith Spaith, QB Woody Strode, E Dave Tomlinson, G

1949 (7)

Johnny Aguirre, T Sugarfoot Anderson, E Vern Graham, HB Riley Matheson, G Paul Rowe, FB Mel Wilson, C Woody Strode, E

1950 (1) Riley Matheson. G

1952 (3)

Bill Blackburn, C Johnny Bright, RB Bob Shaw, OE

1953 (3) Gord Brown, G Anton Momsen, LB Sugarfoot Anderson, DE

1954 (5)

Gene Brito, DE Ed Henke, LB Roy Jenson, G Eddie Macon, RB Howard Waugh, RB

1955 (2)

Harry Langford, G Willie Roberts, LB

1956 (2) Dick Huffman, DT

Harry Langford, G

1957 (5) Jack Gotta, OE

Jack Gotta, DE Jack Gotta, DE Dick Huffman, DT Dick Huffman, OT Harry Langford, G

1958 (5)

Jim Furey, C Jack Gotta, DE Harry Langford, G Don Luzzi, OT Ernie Warlick, TE

1959 (3)

Ernie Warlick, TE Harvey Wylie, DB Gene Filipski, RB

1960 (6)

152

Clare Exelby, DB Earl Lunsford, RB Don Luzzi, DT Tony Pajaczkowski, G Ernie Warlick, TE

1971 (9)

Frank Andruski, DB Basil Bark, C Wayne Harris, LB Herm Harrison, TE John Helton, DT Craig Koinzan, DE Granny Liggins, G Larry Robinson, DB Dick Suderman, DE

1972 (5)

Frank Andruski, DB John Helton, DT Granny Liggins, G Larry Robinson, DB Gerry Shaw, WR

1973 (5) Frank Andruski, DB Basil Bark, C

Basil Bark, C Tom Forzani, WR Roger Goree, LB John Helton, DT

1974 (5)

Tom Forzani, WR Roger Goree, LB John Helton, DT Rudy Linterman, WR Howard Starks, DB

1975 (4)

Willie Burden, RB Joe Forzani, LB John Helton, DT Vernon Roberson, DB

1976 (1) John Helton, DT

1977 (2) Willie Burden, RB Tom Forzani, WR

1978 (8)

Willie Armstead, REC Al Burleson, DB Lloyd Fairbanks, OT John Helton, DT Harold Holton, G Terry Irvin, DB Reggie Lewis, DE James Sykes, RB

1979 (6)

Willie Armstead, REC Al Burleson, DB Lloyd Fairbanks, OT Terry Irvin, DB Reggie Lewis, DE Ray Odums, DB

1980 (5)

Mike Horton, G Reggie Lewis, DE Ed McAleney, DT Ray Odums, DB James Sykes, RB

1981 (2)

Ray Odums, DB Merv Walker, DB

1982 (5)

Willie Armstead, REC Danny Bass, LB Lloyd Fairbanks, OT Ray Odums, DB James Sykes, RB

1983 (6) Danny Bass, LB

Ray Crouse, RB Richie Hall, DB Dave Kirzinger, OT Randy Trautman, DT James West, LB

1984 (1) Randy Trautman, DT

1986 (8) Ray Alexander, REC

Ray Alexander, REC Gary Allen, RB Gary Allen, ST Harold Hallman, DT J.T. Hay, K Mel Jenkins, CB Rick Johnson, QB Bob Poley, C

1987 (3) Gary Allen, RB

Harold Hallman, DT Glenn Harper, P **1988 (4)** Ken Ford, LB

Chris Major, CB Emanuel Tolbert, SB Larry Willis, REC

1989 (2) Dan Ferrone, G

Brent Matich, P 1990 (8)

Leo Blanchard, G Derrick Crawford, ST Lloyd Fairbanks, OT Will Johnson, DE Brent Matich, P David McCrary, DB Greg Peterson, S Kent Warnock, DT

1991 (6)

Darryl Hall, DB Alondra Johnson, LB Will Johnson, DE Brent Matich, P Allen Pitts, SB Junior Thurman, CB

1992 (9)

Matt Finlay, LB Doug Flutie, QB Darryl Hall, DB Alondra Johnson, LB Will Johnson, DE Mark McLoughlin, K Allen Pitts, SB Rocco Romano, G Junior Thurman, CB

1993 (8)

Karl Anthony, CB Bruce Covernton, OT Harald Hasselbach, DT Doug Flutie, QB Will Johnson, DE Marvin Pope, LB Rocco Romano, G David Sapunjis, SB

1994 (9)

Bruce Covernton, OT Doug Flutie, OB Will Johnson, DE Greg Knox, S Stu Laird, DT Tony Martino, P Mark McLoughlin, K Allen Pitts, SB Rocco Romano, G

1995 (8)

Jeff Garcia, QB Alondra Johnson, LB Marvin Coleman, CB Will Johnson, DE Mark McLoughlin, K Allen Pitts, SB Rocco Romano, G David Sapunjis, SB

1996 (11)

Fred Childress, OT Marvin Coleman, CB Jeff Garcia, OB Rodney Harding, DT Al Jordan, CB Tony Martino, P Mark McLoughlin, K Rocco Romano, G Allen Pitts, SB Terry Vaughn, REC

1997 (9)

Kelvin Anderson, RB Fred Childress, G Marvin Coleman, CB Vince Danielsen, SB Jeff Garcia, OB Alondra Johnson, LB Tony Martino, P Mark McLoughlin, K Terry Vaughn, REC

1998 (13)

Kelvin Anderson, RB Fred Childress, G Vince Danielsen, SB Jeff Garcia, QB Alondra Johnson, LB Alen Pitts, SB Marvin Coleman, CB Marvin Coleman, ST Jack Kellogg, DB Darryl Hall, LB Jamie Crysdale, C Terry Vaughn, REC

1999 (8)

William Hampton, CB Greg Frers, S Jack Kellogg, DB Allen Pitts, SB Travis Moore, REC Rocco Romano, T Kelvin Anderson, RB Mark McLoughlin, K

2000 (12)

Marvin Coleman, CB Greg Frers, S Eddie Davis, DB Alondra Johnson, LB Shont'e Peoples, DE Joe Fleming, DT Marvin Coleman, ST Fred Childress, G Dave Dickenson, QB Travis Moore, REC Kelvin Anderson, RB Tony Martino, P

2001 (8)

Kelvin Anderson, RB Marc Boerigter, SB Travis Moore, REC Jay McNeil, G Fred Childress, T Joe Fleming, DT Greg Frers, S Antonio Warren, ST

2002 (2)

Jay McNeil, G Duncan O'Mahony, P

2003 (3)

Joe Fleming, OT Wane McGarity, ST Darnell McDonald, REC

2004 (4)

Joey Boese, DB Seth Dittman, OT John Grace, LB Jay McNeil, G

2005 (8)

Henry Burris, QB Joffrey Reynolds, RB Jay McNeil, G Jeff Pilon, OT Sheldon Napastuk, DT John Grace, LB George White, LB Sandro DeAngelis, K

2006 (7)

Brian Clark, LB Burke Dales, P Sandro DeAngelis, K Nik Lewis, REC Jay McNeil, G Joffrey Reynolds, RB Coby Rhinehart, CB

2007 (4)

Sandro DeAngelis, K Nik Lewis, WR Jay McNeil, OG Joffrey Reynolds, RB

2008 (6)

Henry Burris, QB Ken-Yon Rambo, REC Joffrey Reynolds, RB Rob Lazeo, C Brandon Browner, CB Sandro DeAngelis, K

2009 (8)

Jeremaine Copeland, REC Joffrey Reynolds, RB Ben Archibald, OT Dimitri Tsoumpas, G Dwight Anderson, CB Brandon Browner, CB Burke Dales, P Sandro DeAngelis, K

2010 (13)

Henry Burris, QB Joffrey Reynolds, RB Romby Bryank, REC Nik Lewis, REC Ben Archibald, OT Dimitri Tsoumpas, G DeVone Claybrooks, DT Tom Johnson, DT Charleston Hughes, DE Juwan Simpson, LB Dwight Anderson, CB Brandon Browner, CB Brarke Dales, P

2011 (6)

Jon Cornish, RB

Nik Lewis, REC

Burke Dales, P

Larry Taylor, KR

Dimitri Tsoumpas, G

Keon Raymond, HB

WEST ALL-STARS

2012 (8)

Jon Cornish, RB Nik Lewis, REC Dimitri Tsoumpas, G Charleston Hughes, DE Juwan Simpson, LB Keon Raymond, CB Rene Paredes, K Rob Maver, P

2013 (10)

Stanley Bryant, OT Jon Cornish, RB Jon Gott, G Charleston Hughes, DE Brett Jones, C Rob Maver, P Marquay McDaniel, REC Rene Paredes, K Juwan Simpson, LB Larry Taylor, ST

2014 (7) Fred Bennett, DB

Stanley Bryant, OT Jon Cornish, RB Brett Jones, C Rob Maver, P Brandon Smith, HB Jamar Wall, HB

2015 (8)

Joshua Bell, S Charleston Hughes, DE Pierre Lavertu, C Jerome Messam, RB Bo Levi Mitchell, QB Rene Paredes, K Eric Rogers, REC Spencer Wilson, OG

2016 (9)

Tommie Campbell, CB Derek Dennis, OT Ciante Evans, CB Charleston Hughes, DE Micah Johnson, DT Jerome Messam, RB Bo Levi Mitchell, QB Jamar Wall, DB Spencer Wilson, OG

2017 (7)

Ciante Evans, CB Roy Finch, ST Charleston Hughes, DE Micah Johnson, DT Rene Paredes, K Alex Singleton, LB Ucambre Williams, C

2018 (6)

Derek Dennis, OL Ciante Evans, CB Micah Johnson, DT Kamar Jorden, REC Bo Levi Mitchell, QB Alex Singleton, LB

2019 (6) DaShaun Amos, HB

Reggie Begelton, REC Shane Bergman, OG Derek Dennis, OT Tre Roberson, CB Eric Rogers, REC

2021 (7)

Ka'Deem Carey, RB Cody Grace, P Kamar Jorden, REC Sean McEwen, C Rene Paredes, K Mike Rose, DT Darnell Sankey, LB

2022 (11)

Ka'Deem Carey, RB Derek Dennis, OT Cody Grace, P Malik Henry, REC Cameron Judge, LB Shawn Lemon, DE Sean McEwen, C Jonathan Moxey, CB Rene Paredes, K Mike Rose, DT Rvan Sceviour. OG

CFL ALL-STARS

1962 (5)

Earl Lunsford, RB Eagle Day, QB Don Luzzi, T Wayne Harris, LB Harvey Wylie, DB

1963 (5)

Lovell Coleman, RB Tony Pajaczkowski, G Pete Manning, E Don Luzzi, T Harvey Wylie, DB

1964 (4)

Jerry Keeling, HB Lovell Coleman, RB Tony Pajaczkowski, G Wayne Harris, LB

1965 (5) Lovell Coleman, RB

Tony Pajaczkowski, G Wayne Harris, LB Jerry Keeling, DB Pat Holmes, T

1966 (2) Don Luzzi, T

Wayne Harris, LB

1967 (5) Terry Evanshen, WR Peter Liske, QB Wayne Harris, MLB Jerry Keeling, DB Frank Andruski, DB

1968 (3) Wayne Harris, LB Herm Harrison, TE Frank Andruski, DB

1969 (1) Herm Harrison, TE

1970 (3) Wayne Harris, LB Herm Harrison, TE Hugh McKinnis,

RB**1971 (5)** John Helton, DT Craig Koinzan, DE Granny Liggins, G Frank Andruski, DB Wayne Harris, LB **1972 (1)** John Helton, DT **1973 (1)**

John Helton, DT **1974 (2)** John Helton, DT Roger Goree, LB

1975 (3) John Helton, DT Willie Burden, RB Vernon Roberson, DB

1976 (1) John Helton, DT

1977 (1) Tom Forzani, WR

1978 (4) John Helton, DT James Sykes, RB Harold Holton, OG Reggie Lewis, DE

1979 (4) Willie Armstead, SB Al Burleson, DB Lloyd Fairbanks, OT Reggie Lewis, DE

1980 (3) James Sykes, RB Reggie Lewis, DE Ray Odums, CB

1981 (1) Ray Odums, CB

1982 (3) Ray Odums, CB Danny Bass, LB

Lloyd Fairbanks, OT **1983 (2)**

Danny Bass, LB Richie Hall, DB

1986 (5) Rick Johnson, QB Gary Allen, RB

Gary Allen, ST Bob Poley, C Harold Hallman, DT **1987 (1)**

1987 (1) Emanuel Tolbert, SB **1988 (1)**

Emanuel Tolbert, SB 1990 (2)

Kent Warnock, DT Greg Peterson, S **1991 (4)**

Will Johnson, DE Darryl Hall, DB Junior Thurman, CB Allen Pitts, SB

1992 (6)

Doug Flutie, QB Allen Pitts, SB Rocco Romano, OG Will Johnson, DE Junior Thurman, CB Darryl Hall, DB

1993 (6)

Doug Flutie, QB David Sapunjis, SB Bruce Covernton, OT Harold Hasselbach, DT Will Johnson, DE Karl Anthony, CB

1994 (6)

Doug Flutie, QB Allen Pitts, SB Rocco Romano, OG Mark McLoughlin, K Will Johnson, DE Greg Knox, S

1995 (5)

Allen Pitts, SB David Sapunjis, SB Rocco Romano, OT Will Johnson, DE Alondra Johnson, LB

1996 (5) Al Jordan, CB

Marvin Coleman, CB Fred Childress, OT

Rocco Romano, OG Mark McLoughlin, K **1997 (2)** Marvin Coleman, CB

Fred Childress, OG 1998 (7)

Alondra Johnson, LB Fred Childress, OG Allen Pitts, SB Jeff Garcia, QB Terry Vaughn, WR Kelvin Anderson, RB Tony Martino, P

1999 (6) William Hampton, CB

Rocco Romano, T Travis Moore, WR Allen Pitts, SB Kelvin Anderson, RB Mark McLoughlin, K

2000 (8) Dave Dickenson, QB Travis Moore, WR

Shont'e Peoples, DE Joe Fleming, DT Marvin Coleman, CB Eddie Davis, DB Greg Frers, S Alondra Johnson, LB

2001 (4)

Kelvin Anderson, RB Jay McNeil, G Travis Moore, WR Joe Fleming, DT

2002 (1) Jav McNeil, G

2003 (1) Joe Fleming, DT

2004 (1) John Grace, LB

2005 (3) Joffrey Reynolds, RB

John Grace, LB Sandro DeAngelis, K

2006 (5) Brian Clark, LB Sandro DeAngelis, K Jay McNeil, G Joffrey Reynolds, RB Coby Rhinehart, CB

2008 (4) Ken-Yon Rambo, REC Joffrey Reynolds, RB Brandon Browner, CB Sandro DeAngelis, K

2009 (4)

Jeremaine Copeland, REC Joffrey Reynolds, RB Ben Archibald, OT Brandon Browner, CB

2010 (8)

Henry Burris, QB Nik Lewis, REC Ben Archibald, OT Dimitri Tsoumpas, G Juwan Simpson, LB Dwight Anderson, CB Brandon Browner, CB Burke Dales, P

2011 (3) Nik Lewis, REC

Dimitri Tsoumpas, G Burke Dales, P

2012 (6)

Jon Cornish, RB Nik Lewis, REC Dimitri Tsoumpas, G Charleston Hughes, DE Rene Paredes, K Rob Maver, P

2013 (7)

Stanley Bryant, OT Jon Cornish, RB Charleston Hughes, DE Rob Maver, P Marquay McDaniel, REC Rene Paredes, K Larry Taylor, ST

2014 (5)

Stanley Bryant, OT Jon Cornish, RB Brett Jones, C Brandon Smith, HB

Jamar Wall, HB 2015 (3)

2015 (3) Rene Paredes, K Eric Rogers, REC Spencer Wilson, OL

2016 (9)

Tommie Campbell, CB Derek Dennis, OT Ciante Evans, CB Charleston Hughes, DE Micah Johnson, DT Jerome Messam, RB Bo Levi Mitchell, QB Jamar Wall, DB Spencer Wilson, OG

2017 (6)

Rov Finch, ST

Ciante Evans, CB

Charleston Hughes, DE

Micah Johnson, DT

Rene Paredes, K

Alex Singleton, LB

Micah Johnson, DT

Bo Levi Mitchell, QB

Reggie Begelton, REC

Shane Bergman, OG

Tre Roberson, CB

2021 (3)

Sean McEwen, C

Rene Paredes, K

Mike Rose, DT

2022 (8)

Ka'Deem Carey, RB

Cameron Judge, LB

Shawn Lemon, DE

Sean McEwen C

Rene Paredes, K

153

Mike Rose, DT

Derek Dennis, OT

Cody Grace, P

Alex Singleton, LB

2019 (3)

2018 (3)

WEST DIVISION SEMIFINAL HISTORY

The Stampeders have played in the division semifinal 35 times, compiling a record of 18 wins and 17 losses. Here is a complete rundown of Calgary's semifinal history:

1945	0ct. 27	at Reg.	3-1	W
	Nov. 3	vs Reg.	12-0	W
С	algary win	s two-game to	otal point 1	5-1
1952	Oct. 22	vs Edm.	31-12	W
	Oct. 25	at Edm.	30-7	L
Edmo	nton wins	two-game tota	al point 42-	38
1957	Nov. 9	at Wpg.	13-13	Т
	Nov. 11	vs Wpg.	15-3	L
Winn	nipeg wins	two-game tota	al point 28-	-16
1960	Nov. 2	at Edm.	30-7	L
	Nov. 5 vs	Edm.	40-21	L
Edmo	nton wins	two-game tota	al point 70-	28
1961	Nov. 11	vs Edm.	10-8	W
	Nov. 13 a	ıt Edm.	18-17	L
Calgary wins two-game total point 27-26				
1962	Nov. 10	vs Ssk.	25-0	W
	Nov. 12 a	it Ssk.	18-7	W
Calgary wins two-game total point 43-7				
1963	Nov. 9	vs Ssk.	35-9	W
	Nov. 11 a	ıt Ssk.	39-12	L
Sask. wins two-game total point 48-47				
1964	Nov. 7	at Ssk.	34-25	L
	Nov. 9 vs	Ssk.	51-6	W
Calgary wins two-game total point 76-40				

1968	Nov. 10	vs Edm.	29-13
1969	Nov. 8	at BC	35-21
1970	Nov. 8	at Edm.	16-9
1978	Nov. 12	vs Wpg.	38-4
1979	Nov. 10	vs BC	37-2
1980	Nov. 9	at Wpg.	32-14
1982	Nov. 14	at Wpg.	24-3
1986	Nov. 16	at Edm.	27-18
1987	Nov. 15	at Edm.	30-16
1989	Nov. 12	vs Ssk.	33-26
1991	Nov. 10	vs BC	43-41
1993	Nov. 14	vs BC	17-9
1994	Nov. 13	vs Ssk.	36-3
1995*	Nov. 4	vs Ham.	30-13
1997	Nov. 2	vs Ssk.	33-30

L

W	1999	Nov. 14 vs Edm.	30-17	W
W	2001	Nov. 11 vs BC	28-19	W
W	2005	Nov. 13 vs Edm.	33-26	L
W	2006	Nov. 5 vs Ssk.	30-21	L
W	2007	Nov. 11 at Ssk.	26-24	L
L	2009	Nov. 15 vs Edm.	24-21	W
L	2011	Nov. 13 at Edm.	33-19	L
L	2012	Nov. 11 vs Ssk.	36-30	W
L	2015	Nov. 15 vs BC	35-9	W
L	2019	Nov. 10 vs Wpg.	14-35	L
W	2021	Nov. 28 at Ssk.	30-33 (0	T) L
W	2022	Nov. 6 at BC	16-30	L
W		*Stampeders playe	ed in North Div	vision
W	SEM	IFINAL RECOR	D:	

Edmonton	5-6
Regina/Saskatchewan	5-6
BC	6-1
Winnipeg	1-4
Hamilton	1-0

WEST DIVISION FINAL HISTORY

The Stampeders have played in the division final 37 times, compiling a record of 17 wins and 20 losses. The Stamps have reached the Western Final the past seven seasons, winning the game on five occasions. Here's a complete rundown of Calgary's West final history:

1945	Nov. 10	at Winnipeg	5-9	L
1946	Oct. 26	vs Winnipeg	21-18	W
	Nov. 2	at Winnipeg	0-12	L
Winn	nipeg wins	two-game tot	al point 3	30-21
1947	Nov. 1	at Winnipeg	4-16	L
	Nov. 11	vs Winnipeg	15-3	W
	Nov. 15	at Winnipeg	3-10	L
	Winr	nipeg wins bes	t-of-thre	e 2-1
1948	Nov. 6	at Regina	4-4	Т
	Nov. 11	vs Regina	17-6	W
Ca	lgary wins	two-game tot	al point 2	21-10
1949	Nov. 5	at Regina	18-12	W
	Nov. 11	vs Regina	9-4	L
Ca	lgary wins	two-game tot	al point 2	22-21
1961	Nov. 18	vs Winnipeg	14-1	L
	Nov. 22	at Winnipeg	43-14	L
	Winn	ipeg wins bes	t-of-thre	e 2-0
1962	Nov. 17	vs Winnipeg	20-14	W
	Nov. 21	at Winnipeg	19-11	L
	Nov. 24	at Winnipeg	12-7	L
	Winr	nipeg wins bes	st-of-thre	e 2-1
1964	Nov. 14	vs BC	24-10	L
	Nov. 18	at BC	14-10	W
	Nov. 22	at BC	33-14	L
		BC wins bes	st-of-thre	e 2-1

1965	Nov. 13	vs Winnipeg	27-9	W
	Nov. 17	at Winnipeg	15-11	L
	Nov. 20	vs Winnipeg	19-12	L
	Wini	nipeg wins bes	st-of-thre	e 2-1
1967	Nov. 18	vs Ssk.	15-11	W
	Nov. 22	at Ssk.	11-9	L
	Nov. 26	vs Ssk.	17-13	L
	Saskatch	ewan wins bes	st-of-thre	e 2-1
1968	Nov. 16	at Ssk.	32-0	W
	Nov. 20	vs Ssk.	25-12 (OT)W
	Ca	lgary wins bes	t-of-thre	e 2-0
1969	Nov. 15	at Ssk.	17-11	L
	Nov. 19	vs Ssk.	36-13	L
	Saskatche	ewan wins bes	t-of-thre	e 2-0
1970	Nov. 14	at Ssk.	28-11	W
	Nov. 18	vs Ssk.	11-3	L
	Nov. 22	at Ssk.	15-14	W
	Са	lgary wins bes	st-of-thre	e 2-1
1971	Nov. 13	vs Ssk.	30-21	W
	Nov. 17	at Ssk.	23-21	W
	Ca	lgary wins bes	t-of-thre	e 2-0
1978	Nov. 18	at Edmonton	26-13	L
1979	Nov. 18	at Edmonton	19-7	L
1990	Nov. 18	vs Edmonton	43-23	L
1991	Nov. 17	at Edmonton	38-36	W
1992	Nov. 22	vs Edmonton	23-22	W

1993	Nov. 21	vs Edmonton	29-15	L
1994	Nov. 20	vs BC	37-36	L
1995*	Nov. 12	vs Edmonton	37-4	W
1996	Nov. 17	vs Edmonton	15-12	L
1998	Nov. 15	vs Edmonton	33-10	W
1999	Nov. 21	at BC	26-24	W
2000	Nov. 19	vs BC	37-23	L
2001	Nov. 18	at Edmonton	34-16	W
2008	Nov. 15	vs BC	22-18	W
2009	Nov. 22	at Ssk.	27-17	L
2010	Nov. 21	vs Ssk.	20-16	L
2012	Nov. 18	at BC	34-29	W
2013	Nov. 17	vs Ssk.	35-13	L
2014	Nov. 23	vs Edmonton	43-18	W
2015	Nov. 22	at Edmonton	45-31	L
2016	Nov. 20	vs BC	42-15	W
2017	Nov. 19	vs Edmonton	32-28	W
2018	Nov. 18	vs Winnipeg	22-14	W
	*St	ampeders played	in North Di	vision
TINIA		חחח.		

FINAL RECORD:

Edmonton	7-6
Regina/Saskatchewan	5-5
BC	4-3
Winnipeg	1-6

GREY CUP HISTORY

The Calgary Stampeders have made it to the Grey Cup 17 times in their history and have eight championships to their credit.

The Stamps won their first championship in just their fourth year of existence, claiming the 1948 title. They returned to the Grey Cup in 1949 but this time lost the match to Montreal

That would mark the end of the Stamps' participation in the big game until nearly two full decades later in 1968. Calgary lost the '68 contest but the appearance started a run in which the Red and White advanced to the Grey Cup three times in four seasons, culminating with a victory in 1971.

Then came another drought, this one lasting exactly 20 years before Calgary reached the Grey Cup in 1991. While the Stamps lost the 1991 Grey Cup game to Toronto, the contest nevertheless marked the dawn of an era of Stampeders excellence. The Red and White reached the Grey Cup game six times in the next 11 years and won three titles.

> After a relatively short lull of six seasons, the Stamps returned to the pinnacle in 2008 and won again in 2014 and added another title in 2018.

0				
YEAR	DATE/OPPONENT	LOCATION	SCORE	RESULT
1948	Nov. 27 vs Ottawa	Toronto	12-7	w
1949	Nov. 26 vs Montreal	Toronto	28-15	L
1968	Nov. 30 vs Ottawa	Toronto	24-21	L
1970	Nov. 28 vs Montreal	Toronto	23-10	L
1971	Nov. 28 vs Toronto	Vancouver	14-11	w
1991	Nov. 24 vs Toronto	Winnipeg	36-21	L
1992	Nov. 29 vs Winnipeg	Toronto	24-10	w
1995	Nov. 19 vs Baltimore	Regina	37-20	L
1998	Nov. 22 vs Hamilton	Winnipeg	26-24	w
1999	Nov. 28 vs Hamilton	Vancouver	32-21	L
2001	Nov. 25 vs Winnipeg	Montreal	27-19	w
2008	Nov. 23 vs Montreal	Montreal	22-14	W
2012	Nov. 25 vs Toronto	Toronto	35-22	L
2014	Nov. 30 vs Hamilton	Vancouver	20-16	W
2016	Nov. 27 vs Ottawa	Toronto	39-33 (OT)	L
2017	Nov. 26 vs Toronto	Ottawa	24-27	L
2018	Nov. 25 vs Ottawa	Edmonton	27-16	w

HERE'S A CLOSER LOOK AT THE STAMPS' EIGHT GREY CUP CHAMPIONSHIPS:

STAMPEDERS 12 OTTAWA ROUGH RIDERS

36[™] GREY CUP AT VARSITY STADIUM IN TORONTO

The Stamps capped a 12-0 regular-season record with this win. It remains the only perfect season in CFL history.

SCORING SUMMARY

FIRST QUARTER

OTT — Tony Golab single

SECOND QUARTER

CGY — Norm Hill TD pass from Keith Spaith (Fred Wilmot convert) THIRD QUARTER

OTT — Bob Paffrath TD run (Eric Chipper convert)

FOURTH QUARTER

CGY — Pete Thodos TD run (Wilmot convert)

1971	STAMPEDERS	
	ARGONAUTS	

59TH GREY CUP AT EMPIRE STADIUM IN VANCOUVER

Turnovers and defence were the order of the day as Calgary avenged its loss the previous season. Of course, Leon McQuay's fumble lives on in infamy.

SCORING SUMMARY

FIRST QUARTER

CGY — Herm Harrison 14-yard TD pass from Jerry Keeling (Larry Robinson convert)

SECOND QUARTER

- TOR Ivan MacMillan 11-yard FG
- CGY Jesse Mims 6-yard TD run (Robinson convert)

THIRD QUARTER

TOR - Roger Scales 33-yard fumble-return TD (lateral from Joe Vijuk) (MacMillan convert)

TOR — MacMillan single on missed 27-yard FG

FOURTH QUARTER No scoring

14

11

1992 STAMPEDERS BLUE BOMBERS

80[™] GREY CUP AT SKYDOME IN TORONTO

Doug Flutie passed for 480 yards and a pair of touchdowns while the Stamps received a stellar defensive effort in a convincing win.

SCORING SUMMARY

FIRST QUARTER

- CGY Mark McLoughlin 37-yard FG
- CGY McLoughlin single on 50-yard missed FG
- CGY Dave Sapunjis 35-yard TD catch from Doug Flutie (McLoughlin convert)

SECOND QUARTER

CGY — McLoughlin 17-yard FG CGY — McLoughlin 17-yard FG

THIRD QUARTER

No scoring

FOURTH QUARTER

- CGY Allen Pitts 15-yard TD pass from Flutie (McLoughlin convert) WPG — Troy Westwood 46-yard FG
- WPG Gerald Alphin 27-yard TD pass from Danny McManus (Westwood convert)

1998 STAMPEDERS 26 TIGER-CATS 24

86[™] GREY CUP AT WINNIPEG STADIUM IN WINNIPEG

Mark McLoughlin nailed a 35-yard field goal at the buzzer for the win and quarterback Jeff Garcia played his final CFL game before finding fame in the National Football League.

SCORING SUMMARY

FIRST QUARTER

- CGY Mark McLoughlin single on 48-yard missed FG
- HAM Paul Osbaldiston 24-yard FG
- CGY McLoughlin 34-yard FG

SECOND QUARTER

- CGY Kelvin Anderson 3-yard TD run
- HAM Osbaldiston 20-yard FG
- HAM Ronald Williams 35-yard TD pass from Danny McManus (Osbaldiston convert)
- HAM Osbaldiston 40-yard FG

THIRD QUARTER

- HAM Osbaldiston single on 32-yard missed FG
- HAM Osbaldiston 66- yard punt single
- CGY Jeff Garcia 1-yard TD run (McLoughlin convert)

FOURTH QUARTER

- CGY McLoughlin 22-yard FG CGY — McLoughlin 32-yard FG
- HAM Williams 1-yard TD run
- CGY McLoughlin 35-yard FG

2001 STAMPEDERS 27 BLUE BOMBERS 19

89[™] GREY CUP AT OLYMPIC STADIUM IN MONTREAL

Coming off an 8-10 regular-season record, the Stamps were colossal underdogs against the 14-4 Blue Bombers. It didn't matter, as offence, defence and special teams contributed to the win.

SCORING SUMMARY

FIRST QUARTER

- WPG Troy Westwood 29-yard FG
- WPG Westwood single on missed 49-yard FG

SECOND QUARTER

- CGY Mark McLoughlin 37-yard FG
- CGY Marc Boerigter 68-yard TD pass from Marcus Crandell (McLoughlin convert)
- CGY Travis Moore 9-yard TD pass from Crandell (McLoughlin convert)

THIRD QUARTER

WPG — Arland Bruce III 23-yard TD pass from Khari Jones (Westwood convert) WPG — Westwood single on missed 54-yard FG

FOURTH QUARTER

- CGY Willie Fells 11-yard TD return on blocked punt (McLoughlin convert)
- WPG Milt Stegall 23-yard TD pass from Jones (Westwood convert)
- CGY McLoughlin 24-yard FG

2008 STAMPEDERS 22 ALOUETTES 14

96™ GREY CUP AT OLYMPIC STADIUM IN MONTREAL

After starting the season 5-4, the Stamps won 10 of their last 11 games, including their last six contests. The sixth consecutive triumph was in the Grey Cup against the host Alouettes. It also was the third win over Montreal on the season.

SCORING SUMMARY

24

10

FIRST QUARTER

MTL — Damon Duval 14-yard FG

SECOND QUARTER

- CGY Sandro DeAngelis 44-yard FG
- MTL Avon Cobourne 16-yard TD run (Duval covert)
- MTL Duval 19-yard FG
- CGY Brett Ralph 20-yard TD pass from Henry Burris (DeAngelis convert)

THIRD QUARTER

- CGY DeAngelis 12-yard FG
- MTL Duval 63-yard punt single
- CGY DeAngelis 21-yard FG

FOURTH QUARTER

CGY — DeAngelis 30-yard FG CGY — DeAngelis 50-yard FG

2014	STAMPEDERS	20
2014	TIGER-CATS	16

102ND GREY CUP AT BC PLACE IN VANCOUVER

The offence staked the Stamps to a 17-0 and the defence made several critical stops in the fourth quarter to hold the Tiger-Cats to field goals as Calgary won its seventh Grey Cup championship in franchise history.

SCORING SUMMARY

FIRST QUARTER

CGY — Tate 1-yard TD run (Paredes convert)

SECOND QUARTER

CGY — Tate 1-yard TD run (Paredes convert)

CGY — Paredes 11-yard FG

HAM — Banks 45-yard TD pass from Collaros (Medlock convert)

THIRD QUARTER

CGY — Paredes 20-yard FG

FOURTH QUARTER

HAM	- Medlock 25-yard F	G
HAM	- Medlock 12-yard F	G
	Modlook 27 yord E	c

HAM — Medlock 37-yard FG

STAMPEDERS REDBLACKS

106TH GREY CUP AT COMMONWEALTH STADIUM IN **EDMONTON**

A punt-return touchdown by Terry Williams late in the second guarter staked the Stamps to a 10-point halftime lead and Calgary held the RedBlacks to five second-half points in claiming their eighth championship.

SCORING SUMMARY

FIRST QUARTER

CGY — Jackson 21-yard TD pass from Mitchell (Paredes convert)

SECOND QUARTER

- OTT Ward 30-yard FG
- CGY Durant 17-yard TD pass from Mitchell (Paredes convert)
- OTT ---- Feoli-Gudino 55-yard TD pass from Harris (Beaulieu pass from Harris for two-point convert)
- CGY Williams 97-yard punt-return TD (Paredes convert)

THIRD QUARTER

- OTT Ward 41-yard FG CGY Paredes 34-yard FG

FOURTH QUARTER

- CGY Paredes 29-yard FG
- OTT Maver conceded safety

GREY CUP AWARDS

The following Stamps players have won individual awards at the Grey Cup

MOST VALUABLE PLAYER

2018	Bo Levi Mitchell	
2014	Bo Levi Mitchell	
2008	Henry Burris	
2001	Marcus Crandell	
1998	Jeff Garcia	
1992	Doug Flutie	
1971	Wayne Harris	

MOST OUTSTANDING ΑΝΑΠΙΑΝ

2018	Lemar Durant
2017	Jerome Messam
2008	Sandro DeAngelis
2001	Aldi Henry
1998	Vince Danielsen
1995	David Sapunjis
1992	David Sapunjis
1991	David Sapunjis
1971	Dick Suderman

STAMPEDERS WALL OF FAME

27

16

Instituted in 1985, the Wall of Fame recognizes the great players and important off-field contributors in Stampeders history. The inaugural class of players to have their names and jersey numbers immortalized at McMahon Stadium were Paul Rowe. Wayne (Thumper) Harris and John Helton. Since then, 33 more players and 13 builders have been honoured.

PLAYERS

FLAI	LNJ		
YEAR	NO.	NAME	YEARS
1985	50	Paul Rowe	1945-50
	55	Wayne Harris	1961-72
	77	John Helton	1969-78
1986	62	Don Luzzi	1958-69
	15	Larry Robinson	1961-74
1988	76	Herm Harrison	1964-72
	21	Harvey Wylie	1956-64
1990	10	Jerry Keeling	1961-72
	00	Sugarfoot Anderson	1949-54
1992	10	Willie Burden	1974-81
	53	Harry Langford	1950-58
1994	22	Tom Forzani	1973-83
	27	Earl Lunsford	1956, 1959-63
1996	56	Tony Pajaczkowski	1955-65
	66	Lloyd Fairbanks	1975-82, 1989-91
1999	22	Lovell Coleman	1960-67
	66	George Hansen	1959-66
2002	14	Peter Liske	1966-68, 1973-74
	48	Keith Spaith	1948-54

2004	18	Allen Pitts	1990-2000
2006	25	Dave Sapunjis	1990-96
	2	J.T. Hay	1979-88
2008	20	Doug Flutie	1992-95
	24	Frank Andruski	1966-73
	59	Rocco Romano	1987, 1992-2000
2010	51	Alondra Johnson	1991-2003
	81	Will Johnson	1989-96
	72	Bernie Morrison	1978-88
2012	32	Kelvin Anderson	1996-2002
	7	Jeff Garcia	1994-98
	17	Rudy Linterman	1968-77
	72	Gerry Shaw	1965-74
2014	11	James Sykes	1978-83
	57, 64	Ron Allbright	1956-67
	67	Jamie Crysdale	1993-2005
	75	Stu Laird	1984-96

BUILDERS

YEAR	NAME
2001	Tony Anselmo
	Tom Brook
	Roy Jennings
	George McMahon
	Frank McMahon
2004	Rogers Lehew
	Stan Schwartz
2006	Dr. Vince Murphy
2010	Jim Finks
2012	Normie Kwong
	Sig Gutsche
2014	Pat Clayton
	George Hopkins

STAMPEDERS IN THE HALL OF FAME



John Hufnagel (Builder) was part of the Canadian Football Hall of Fame's 2020 class.

NAME	CATEGORY	YEAR	NAME	CATEGORY	YEAR
Kelvin Anderson	Player	2017	Les Lear	Player	1969
A.G. (Tony) Anselmo	Builder	2009	Alondra Johnson	Player	2009
Danny Bass	Player	2000	Will Johnson	Player	2021
Johnny Bright	Player	1970	Joe Kapp	Player	1984
T.L. (Tom) Brook	Builder	1975	Jerry Keeling	Player	1989
Henry Burris	Player	2020	Normie Kwong	Player	1969
Wally Buono	Builder	2014	Les Lear	Player	1969
Willie Burden	Player	2001	Nik Lewis	Player	2021
Jerry (Soupy) Campbell	Player	1996	Earl Lunsford	Player	1983
Fred Childress	Player	2020	Don Luzzi	Player	1985
Royal Copeland	Player	1988	Danny McManus	Player	2011
Jon Cornish	Player	2019	Doug Mitchell	Builder	2021
Eddie Davis	Player	2015	Ray Nettles	Player	2005
Dave Dickenson	Player	2015	Bob O'Billovich	Builder	2015
Terry Evanshen	Player	1984	Tony Pajaczkowski	Player	1988
Lloyd Fairbanks	Player	2023	Rudy Phillips	Player	2009
Dan Ferrone	Player	2013	Allen Pitts	Player	2006
Doug Flutie	Player	2008	Larry Robinson	Player	1998
Gregory B. Fulton	Builder	1995	Rocco Romano	Player	2007
Miles Gorrell	Player	2013	Paul Rowe	Player	1964
Dean Griffing	Player	1965	Tom Scott	Player	1998
Fritz Hanson	Player	1963	Stan Schwartz	Builder	2017
Rodney Harding	Player	2016	Roy Shivers	Builder	2022
Wayne Harris	Player	1976	Terry Vaughn	Player	2011
Herm Harrison	Player	1993	Greg Vavra	Amateur	2020
John Helton	Player	1986	James West	Player	2016
Dick Huffman	Player	1987	Harvey Wylie	Player	1980
John Hufnagel	Builder	2020			

PRESIDENTS' RING



AWARD RECIPIENTS

The Presidents' Ring is presented annually to the Calgary Stampeders player deemed by his teammates to have best combined excellence on the football field with leadership, inspiration and motivational skills.

Defensive lineman Derek Wiggan was the 2022 winner of the award. Wiggan is a seven-year veteran who has played 120 career regular-season and post-season games for the Red and White. In 2018, he played all 18 games and was part of a defensive unit that led the Canadian Football League in sacks and is among the top teams in run defence and fewest points allowed. Wiggan had 22 tackles including a team-leading four tackles for loss, one sack and one fumble recovery.

The Queen's University alumnus was one of the Stampeders' captains in 2022 and was also the team's representative for the CFL Players Association.

The Presidents' Ring was established in 1967 by team president George McMahon and general manager Rogers Lehew.

1967 – Wayne Harris 1968 – Herm Harrison 1969 – Jerry Keeling 1970 – Wayne Harris 1971 – Jerry Keeling 1972 – Larry Robinson 1973 – Rudy Linterman 1975 – Willie Burden 1976 – Tom Forzani 1977 – Willie Burden 1978 – James Sykes 1980 – James Sykes 1981 – Lloyd Fairbanks 1982 – Ed McAleney 1983 – Danny Bass 1984 – Lyall Woznesensky 1985 – Bernie Morrison 1986 – Bob Poley 1987 – Bernie Morrison 1988 – Stu Laird 1989 – Danny Barrett 1990 – Danny Barrett 1991 – Lloyd Fairbanks 1992 – Stu Laird 1993 – Andy McVey 1994 – Allen Pitts

1995 – Stu Laird 1996 – Danny Barrett 1997 – Rocco Romano 1998 – Mark McLoughlin 1999 – Allen Pitts 2000 – Dave Dickenson 2001 – Alondra Johnson 2002 – Alondra Johnson 2003 – Joe Fleming 2004 – Jamie Crysdale 2005 – Jay McNeil 2006 – Jay McNeil 2007 – Henry Burris

2009 - Henry Burris 2010 - Rob Lazeo 2011 - Keon Raymond 2012 - Keon Raymond 2013 - Rob Cote 2014 - Corey Mace 2015 - Rob Cote 2016 - Deron Mayo 2017 - Joshua Bell 2018 - Micah Johnson 2019 - Brandon Smith 2021 - Jamar Wall 2022 - Derek Wiggan

HERM HARRISON MEMORIAL AWARD

Honouring the memory of one the legendary figures in Stampederss history, the Herm Harrison Memorial Award was instituted in 2014 and recognizes a Stampeders player who distinguishes himself in the field of community service. Harrison passed away on Nov. 2, 2013, at the age of 74.

One of the franchise's all-time greats, Harrison played for the Stampeders from 1964-72 and was a West Division all-star on six occasions and a CFL all-star three times. Harrison settled in Calgary after his playing career and was an active member of numerous community initiatives as an alumnus. Among the many causes he supported, the Special Olympics were a particular favourite. He was added to the Stampeders Wall of Fame in 1983 and inducted into the Canadian Football Hall of Fame in 1993.

In 2022, receiver Colton Hunchak received the award. A Calgary native and an alumnus of Notre Dame High School, Hunchak was an active participant in numerous community initiatives, most notably with the Every Yard Counts program with the Alberta Children's Hospital, Brown Bagging for Calgary's Kids, the Leading Change partnership with the Alberta Council of Women's Shelters and the Big Time Players 7v7 football program.

As a regular member of the Every Yard Counts program, Hunchak and several of his teammates visited the Alberta Children's Hospital the day before home games to spend time with young patients. In addition, the Stampeders invited a patient and their family to attend a game at McMahon Stadium and meet with players afterwards.

Hunchak's work with Brown Bagging for Calgary's Kids consisted of preparing school lunches for students from families with inadequate access to food due to financial constraints. A reported one in 10 households in Alberts faces food insecurity.

The partnership between the Stampeders and the Alberta Council of Women's Shelters dates back to the 2014 season and is dedicated to raising awareness about the violence faced by women and girls.



2018 - Rob Maver

2019 - Rob Maver

2021 - Kamar Jorden

2022 - Colton Hunchak

AWARD RECIPIENTS

2013 – Rob Cote 2014 – Randy Chevrier 2015 – Bo Levi Mitchell 2016 – Bo Levi Mitchell 2017 – Joshua Bell

Stampeders selections since 1985 when the modern era of the CFL draft started following the elimination of territorial exemptions. Current players as of June 5, 2023, are indicated in red.

		PLAYER Cole Tucker Kwadko Boahen Clark Barnes	POS REC DL REC	COLLEGE Northern Illinois Alberta	2017 ROUND	OVERALL 6 17	PLAYER Randy Colling	POS DL WB	COLLEGE Gannon
3 3 4 5 6 6 8 2022 ROUND	22 24 33 42	Kwadko Boahen	DL						
3 4 5 6 8 2022 ROUND	<mark>24</mark> 33 42			Alberta	2	17	had ward a second a	W/D	
4 5 6 8 2022 ROUND	33 42	Clark Barnes	DEO			17	Julan Lynch	WR	Saskatchewar
5 6 8 2022 ROUND	42		REC	Guelph	3	25	Tunde Adeleke	DB	Carleton
6 6 8 2022 ROUND		Alexandre Marcoux	0L	McGill	4	28	Ante Milanovic-Litre	RB	Simon Fraser
6 8 2022 Round	49	Ryan Leder	DL	McMaster	5	43	Felix Gacusana	0L	Simon Fraser
8 2022 Round		Sebastian Howard	TE	Saint Mary's	6	52	Alexandre Gagnon	DL	Sherbrooke
2022 ROUND	51	Campbell Fair	Κ	Ottawa	7	61	Adam Laurensse	DB	Calgary
ROUND	69	Lucas Robertson	FB	UBC	8	70	Richie Sindani	WR	Calgary Colts
	2				2018	5			
	OVERALL	PLAYER	POS	COLLEGE	ROUND	OVERALL	PLAYER	POS	COLLEGE
1	5	Jalen Philpot	REC	Calgary	1	6	Alex Singleton	LB	Montana State
2	14	Josiah Schakel	LB	Alberta	2	15	Juwan Brescacin	WR	Northern Illinois
3	25	Demetri Royer	DB	Western Illinois	4	33	Roman Grozman	0L	Concordia
4	34	Jacob Butler	0L	Queen's	5	38	Jean-Philippe Bolduc	DB	Laval
5	43	Joel Braden	0L	Regina	5	42	Pierre-Luc Caron	LB	Laval
6	52	Rasheed Tucker	RB	Queen's	6	51	Michael Kashak	DL	McMaster
7	61	Shaquille St-Lot	DB	Maine	8	68	Quinn Horton	0L	Simon Fraser
8	70	Daniel Amoako	DB	York	201/	-			
2021					2015 ROUND	OVERALL	PLAYER	POS	COLLEGE
	OVERALL	PLAYER	POS	COLLEGE	1	9	Karl Lavoie	OL	Laval
1	8	Amen Ogbongberniga		Oklahoma State	2	18	Lemar Durant	WR	Simon Fraser
2	11	Bryce Bell	OL	Wilfrid Laurier	3	19	Tyler Varga	RB	Yale
3	26	Charlie Moore	IB		3	22		DB	
				Calgary			Tevaughn Campbell		Okanagan Sun jrs
4	29	Elliot Graham	LB	UBC	3	27	William Langlais	FB	Sherbrooke
5	43	Chuba Hubbard	RB	Oklahoma State	5	44	Dexter Janke	DB	Saskatchewan
5	52	Luther Hakunavanhu	REC	York	6	53	Aaron Picton	0L	Regina
2020)				7	62	Andrew Buckley	QB	Calgary
ROUND	OVERALL	PLAYER	POS	COLLEGE	2014	-			
1	3	Isaac Adayemi-Berglund		Southeastern Louisiana	ROUND	OVERALL	PLAYER	POS	COLLEGE
2	12	Trivel Pinto	REC	UBC	1	1	Pierre Lavertu	0L	Laval
3	21	Rysen John	REC	Simon Fraser	1	7	Quinn Smith	DL	Concordia
3	26	Jonathan Zamora	OL	St. Francis Xavier	2	16	Max Caron	LB	Concordia
4	31	Kurtis Gray	LB	Waterloo	3	19	Laurent Duvernay-Tardif	0L	McGill
4	34	Tyson Middlemost	REC	McMaster	3	24	Adam Thibault	DB	Laval
6	52	Andrew Seinet-Spaulding	j DL	McGill	3	25	Joe Circelli	0L	Western
7	61	Keiran Burnham	Κ	St. Francis Xavier	4	34	Derek Wiggan	DL	Queen's
8	70	Michael Asibuo	DB	Concordia	5	40	Tyler Crapigna	K/P	McMaster
2019					7	61	Brian Marshall	REC	Western
-	OVERALL	PLAYER	POS	COLLEGE	2013	3			
1 2	8 17	Hergy Mayala Vincent Desjardins	REC DL	Connecticut Laval	ROUND	OVERALL	PLAYER	POS	COLLEGE
3	28	Zack Williams		Manitoba	1	7	Brander Craighead	OL	UTEP
4	31	Fraser Sopik	LB	Western	2	13	Ben D'Aguilar	DL	McMaster
4	37		0L		2	16	Brett Jones	01	Regina
	37 46	Jaylan Guthrie	DB	Guelph	3	25	Yannick Morin-Plante	REC	Laval
5		Malcom Lee		UBC	4	28	Charlie Power	REC	Saskatchewan
6	55	Nick Statz	DB	Calgary	6	48	Shane Bergman	OL	Western
7 8	64 73	Job Reinhart Colton Hunchak	LB REC	Guelph York	7	59	Dumitru Ionita	P	Concordia
		CONTENTION	nL0	TOTK	2012	2			
2018 ROUND	OVERALL	PLAYER	POS	COLLEGE	ROUND	OVERALL	PLAYER	POS	COLLEGE
1	0VERALL 8	Ryan Sceviour	OL	Calgary	1	5	Ameet Pall	DL	Wofford
	17	Eric Mezzalira	LB	McMaster	3	15	Keenan MacDougall	DB	Saskatchewan
	25		DB		3	19	Billy Peach	0L	Jacksonville
2	25 28	Royce Metchie		Guelph	4	27	Brad Erdos	0L	Simon Fraser
3		David Brown	OL	Western	4	30	Adam Berger	DB	Simon Fraser
3 4			0L	Alberta	5	31		0L	
3 4 5	59	Justin Lawrence			0	31	Mike Filer	UL	Mount Allison
3 4 5 5	59 42	Dagogo Maxwell	DB	UBC	6	43		DL	
3 4 5 5 6	59 42 50	Dagogo Maxwell Atlee Simon	DB RB	UBC Regina		43	Jordan Spence		Eastern Oregon
3 4 5	59 42	Dagogo Maxwell	DB	UBC	6			DL	

ROUND	OVERALL	PLAYER	POS	COLLEGE
1	3	Anthony Parker	WR	Calgary
2	9	Junior Turner	DL	Bishop's
4	26	Akwasi Antwi	DL	Mount Allison
4	29	Brad Sinopoli	QB	Ottawa
5	34	Matt Walter	RB	Calgary
6	45	Jared Manchulenko	TE	Concordia
2010				
ROUND	OVERALL 5	PLAYER Rob Mayer	POS K/P	COLLEGE Guelph
2	13	Taurean Allen	DB	Wilfrid Laurier
3	17	John Bender	OL	Nevada
3	21	J'Michael Deane	OL	Michigan State
5	37	Karl McCartney	LB	Saint Mary's
6	46	Oamo Culbreath	OL	UBC
200	a			
ROUND	OVERALL	PLAYER	POS	COLLEGE
1	8	Eric Fraser	DB	Central Michigan
2	16	Tristan Black	LB	Wayne State
3	24	John Hashem	OL	Regina
4	28	Spencer Armstrong	REC	Air Force
4	30	Steve Myddelton	OL	St. Francis Xavier
4	32	Scott McHenry	REC	Saskatchewan
5	40	Osie Ukwuoma	DI	Queen's
6	48	John Kanaroski	REC	Regina
200	8			
ROUND	OVERALL	PLAYER	POS	COLLEGE
1	2	Dimitri Tsoumpas	0L	Weber State
1	3	Jesse Newman	0L	Louisiana-Lafayette
2	16	Fernand Kashama	DE	Western Michigan
4	27	Ronald Hilaire	DL	Buffalo
5	35	Jon Gott	0L	Boise State
6	43	Jonathan Lapointe	FB	Montreal
200	7			
ROUND	OVERALL	PLAYER	POS	COLLEGE
1	3	Mike Gyetvai	0L	Michigan State
1	5	Justin Phillips	LB	Wilfrid Laurier
1	6	Jarbari Arthur	REC	Akron
2			REC	Boston College
	14	Kevin Challenger		
3	21	Patrick MacDonald	DL	Alberta
5	21 35	Patrick MacDonald Henry Bekkering	DL REC	Eastern Washington
5 5	21 35 38	Patrick MacDonald Henry Bekkering Ian Hazlett	DL REC LB	Eastern Washington Queens's
5 5 6	21 35 38 45	Patrick MacDonald Henry Bekkering	DL REC	Eastern Washington
5 5 6 200	21 35 38 45	Patrick MacDonald Henry Bekkering Ian Hazlett Greg Hetherington	DL REC LB REC	Eastern Washington Queens's McGill
5 5 6 200 ROUND	21 35 38 45 6 OVERALL	Patrick MacDonald Henry Bekkering Ian Hazlett Greg Hetherington PLAYER	DL REC LB REC POS	Eastern Washington Queens's McGill COLLEGE
5 5 6 200 ROUND	21 35 38 45 6 0VERALL 13	Patrick MacDonald Henry Bekkering Ian Hazlett Greg Hetherington PLAYER Jon Cornish	DL REC LB REC POS RB	Eastern Washington Queens's McGill COLLEGE Kansas
5 5 6 200 Round	21 35 38 45 6 0VERALL 13 27	Patrick MacDonald Henry Bekkering Ian Hazlett Greg Hetherington PLAYER Jon Cornish Riley Clayton	DL REC LB REC POS RB OL	Eastern Washington Queens's McGill COLLEGE Kansas Manitoba
5 5 6 200 ROUND 2 4	21 35 38 45 6 0VERALL 13 27 30	Patrick MacDonald Henry Bekkering Ian Hazlett Greg Hetherington PLAYER Jon Cornish Riley Clayton Gerald Commissiong	DL REC LB REC POS RB OL RB	Eastern Washington Queens's McGill COLLEGE Kansas Manitoba Stanford
5 5 6 2000 ROUND 2 4 4 5	21 35 38 45 6 0VERALL 13 27 30 38	Patrick MacDonald Henry Bekkering Ian Haziett Greg Hetherington PLAYER Jon Cornish Riley Clayton Gerald Commissiong Derek Amstrong	DL REC LB REC POS RB OL RB OL	Eastern Washington Queens's McGill COLLEGE Kansas Manitoba Stanford St. Francis Xavier
5 5 6 2000 ROUND 2 4 4 5 5 6	21 35 38 45 6 0VERALL 13 27 30	Patrick MacDonald Henry Bekkering Ian Hazlett Greg Hetherington PLAYER Jon Cornish Riley Clayton Gerald Commissiong	DL REC LB REC POS RB OL RB	Eastern Washington Queens's McGill COLLEGE Kansas Manitoba Stanford
5 6 2000 ROUND 2 4 4 5 6 6 6	21 35 38 45 6 0VERALL 13 27 30 38 44 46	Patrick MacDonald Henry Bekkering Ian Hazlett Greg Hetherington PLAYER Jon Cornish Riley Clayton Gerald Commissiong Derek Armstrong Andre Knights	DL REC LB REC POS RB OL RB OL DB	Eastern Washington Queens's McGill COLLEGE Kansas Manitoba Stanford St. Francis Xavier Saint Mary's
5 5 6 2000 ROUND 2 4 4 5 5 5 2 2000	21 35 38 45 6 0VERALL 13 27 30 38 44 46 5	Patrick MacDonald Henry Bekkering Ian Haziett Greg Hetherington PLAYER Jon Cornish Riley Clayton Gerald Commissiong Derek Armstrong Andre Knights Marc Trepanier	DL REC LB REC POS RB OL RB OL DB LB	Eastern Washington Queens's McGill Kansas Manitoba Stanford St. Francis Xavier Saint Mary's Montreal
5 5 6 2000 ROUND 2 4 4 5 5 5 7 2000 ROUND	21 35 38 45 6 0VERALL 13 27 30 38 44 46	Patrick MacDonald Henry Bekkering Ian Hazlett Greg Hetherington PLAYER Jon Cornish Riley Clayton Gerald Commissiong Derek Armstrong Andre Knights	DL REC LB REC POS RB OL RB OL DB	Eastern Washington Queens's McGill CoLLEGE Kansas Manitoba Stanford St. Francis Xavier Saint Mary's
5 6 2000 ROUND 2 4 4 5 6 6 8 2000 ROUND	21 35 38 45 6 0VERALL 13 27 30 38 44 46 5 0VERALL	Patrick MacDonald Henry Bekkering Ian Hazlett Greg Hetherington PLAYER Jon Cornish Riley Clayton Gerald Commissiong Derek Armstrong Andre Knights Marc Trepanier PLAYER Miguel Robédé	DL REC LB REC RB OL RB OL BB LB POS DL	Eastern Washington Queens's McGill Kansas Manitoba Stanford St. Francis Xavier Saint Mary's Montreal COLLEGE Laval
5 6 200 ROUND 2 4 4 5 6 6 7 200 ROUND	21 35 38 45 6 0VERALL 13 27 30 38 44 46 5 0VERALL 1	Patrick MacDonald Henry Bekkering Ian Haziett Greg Hetherington PLAYER Jon Cornish Riley Clayton Gerald Commissiong Derek Amstrong Andre Knights Marc Trepanier PLAYER Miguel Robédé Godfrey Ellis	DL REC LB REC POS RB OL RB OL DB LB	Eastern Washington Queens's McGill COLLEGE Kansas Manitoba Stanford St. Francis Xavier Saint Mary's Montreal COLLEGE Laval Acadia
5 6 200 ROUND 2 4 4 5 6 6 7 200 ROUND	21 35 38 45 6 0VERALL 13 27 30 38 44 46 5 0VERALL 10	Patrick MacDonald Henry Bekkering Ian Hazlett Greg Hetherington PLAYER Jon Cornish Riley Clayton Gerald Commissiong Derek Armstrong Andre Knights Marc Trepanier PLAYER Miguel Robédé Godfrey Ellis John Comiskey	DL REC LB REC POS PDS DL DL OL	Eastern Washington Queens's McGill Kansas Manitoba Stanford St. Francis Xavier Saint Mary's Montreal COLLEGE Laval Acadia Windsor
5 6 2000 2 4 4 5 6 6 6 7 2000 ROUND 1 2 3 4	21 35 38 45 OVERALL 13 27 30 38 44 46 5 OVERALL 1 10 19	Patrick MacDonald Henry Bekkering Ian Haziett Greg Hetherington PLAYER Jon Cornish Riley Clayton Gerald Commissiong Derek Amstrong Andre Knights Marc Trepanier PLAYER Miguel Robédé Godfrey Ellis	DL REC LB REC POS OL RB OL DB LB DL OL OL OL	Eastern Washington Queens's McGill COLLEGE Kansas Manitoba Stanford St. Francis Xavier Saint Mary's Montreal COLLEGE Laval Acadia
5 6 2000 ROUND 2 4 4 5 6 6 8 2000 ROUND	21 35 38 45 6 overall 13 27 30 38 44 46 5 overall 1 10 19 27	Patrick MacDonald Henry Bekkering Ian Hazlett Greg Hetherington PLAYER Jon Cornish Riley Clayton Gerald Commissiong Derek Armstrong Andre Knights Marc Trepanier PLAYER Miguel Robédé Godfrey Ellis John Comiskey Kyler Jukes	DL REC LB REC POS RB OL RB OL DB LB DL OL OL OL	Eastern Washington Queens's McGill COLLEGE Kansas Manitoba Stanford St. Francis Xavier Saint Mary's Montreal COLLEGE Laval Acadia Windsor Regina

200	л			
ROUND	OVERALL	PLAYER	POS	COLLEGE
2	11	Tyler Lynem	DL	Calgary
2	16	Pascal Masson	DB	Laval
3	19	Jason Taylor	DL	UBC
4	28	Anthony Forgione	OL	York
5	37	Christian Simmerling	DB	Saint Mary's
5	42	Marc Mitchell	I B	Queen's
6	46	Andrew Gallant	BEC	St. Francis Xavier
-	_			
200.	-			
ROUND	OVERALL	PLAYER	POS	COLLEGE
1	1	Steve Morley	0L	Saint Mary's
1	2	Joe McGrath	0L	Miami
1	5	Wes Lysack	DB	Manitoba
1	7	Marc Calixte	LB	Tennessee-Martin
2	11	Taylor Robertson	0L	Central Florida
2	12	Sandro Sciotino	K	Boston College
3	25	Mike Labinjo	DL	Michigan State
4	29	Hassan Probherbs	REC	Portland State
5	37	Blake Machan	REC	Calgary
5	43	Travis Arnold	0L	Manitoba
6	46	Greg Schafer	0L	UBC
200	-			
ROUND	OVERALL	PLAYER	POS	COLLEGE
1	8	Jon Oosterhuis	DL	New Hampshire
1	9 14	Brian Nugent	REC	York
2		Deitan Dubuc	REC	Michigan
2	18	Scott Gordon	DB	Ottawa
3	27	Reid Seitz	REC	Northern Iowa
4	36	Jeff Almon	RB	Calgary
200	-			
ROUND	OVERALL	PLAYER	POS	COLLEGE
1	6	Kamau Peterson	REC	New Hampshire
2	10	Lawrence Deck	DB	Fresno State
2	14	Duncan O'Mahony	K	UBC
3	22	Farwan Zubedi	REC	Washington State
3	23	Lukas Shaver	DB	Ottawa
4	30	Andrew Carter	0L	Bishop's
5	38 46	Jeffrey Simmer	LB LB	Regina
6		David D'Onofrio	LD	York
200	-			
ROUND	OVERALL	PLAYER	POS	COLLEGE
1 1	5 7	Ibrahim Tounkara Scott Regimbald	REC REC	Ottawa Houston
2	13	Ryan Ward	OL	New Hampshire
2	21	Clinton Wayne	DL	Ohio State
3	29	Kent Ring	LB	Simon Fraser
4 5	29 37	Paul Blenkhorn	OL	Western
5 6				
	45	Brock Balog	DB	Calgary
1999				
ROUND	OVERALL	PLAYER	POS	COLLEGE
1	8	Bobby Singh	0L	Portland State
2	16	Cameron Legault	DL	Carleton
3	24	Evan Davis	RB	Concordia
5	39	Dan Disley	REC	Western
6 Cum	46	Andy Kolaczek	0L	Calgary
Supp.	47	Wayne Blair	LB	Tulane

HISTORY CFL DRAFTS

1998	,			
ROUND	OVERALL	PLAYER	POS	COLLEGE
1	4	Marc Plion	LB	Syracuse
2	10	Andre Arlain	REC	St. Francis Xavier
3	16	Harland Ah You	DL	Brigham Young
4	24	Aubrey Cummings	REC	Acadia
5	32	Gene Stahl	RB	Calgary
6	39	Jodi Bednarek	LB	Calgary
Supp.	45	Constantine Shousha	0L	Ottawa
1997	7			
ROUND	OVERALL	PLAYER	POS	COLLEGE
1	5	Doug Brown	DL	Simon Fraser
1	7	Jason Clemett	LB	Simon Fraser
2	15	Jeff Traversy	DL	Edinboro
3	22	Frank Rocca	0L	Eastern Michigan
4	31	Uzo Ubani	REC	Concordia
5 6	39 46	Trent Bagnail	DB	Saskatchewan
-		Paul Donkersley	RB	Acadia
1996			POS	0011505
ROUND	OVERALL 8	PLAYER Farell Duclair	LB	COLLEGE Concordia
2	o 17	Rob Robinson	DI	Cincinnati
3	21	Jean-Agnes Charles	DL	Michigan
3	26	Cory Stevens	K	Minot State
4	35	Vito Greco	LB	Carleton
5	44	Juna-Yul Kim	OL	Toronto
6	52	David Lane	OL	Simon Fraser
		Baria Eano	02	onnon ridoor
1995 ROUND	OVERALL	PLAYER	POS	COLLEGE
Bonus	7	Kevin Reid	REC	Guelph
1	15	Steve Mattison	RB	Illinois
3	30	Rvan Hudecki	RB	McMaster
4	35	Sheldon Warawa	OL	Minot State
5	46	Mark Clarke	LB	Manitoba
6	54	Brad Fielding	DL	St. Francis Xavier
1994	ļ.			
ROUND	OVERALL	PLAYER	POS	COLLEGE
Bonus	3	Vince Danielsen	REC	UBC
1	8	John Kalin	DB	Calgary
1	11	Ed Philion	DL	Ferris State
2	19	Phil Yeboah-Kodie	LB	Penn State
3	26	Ken Rayner	OL	Weber State
3	27	Craig Brenner	REC	Wilfrid Laurier
4	34	Jay McNeil	0L	Kent State
5	41	Roger Reinson	LB	Calgary
6	48	Cooper Harris	LB	Pittsburgh State
1993	•			
ROUND	OVERALL 6	PLAYER Mark Pearce	POS DL	COLLEGE Cape Breton
2	6 14	Greg Frers	DE	Simon Fraser
2	21	0	REC	Simon Fraser Saskatchewan
3	21	Duane Dmytryshyn Scott McNeill	OL	Boise State
3	30	Bruce Reid	RB	Simon Fraser
4 5	30 38	Mark Williams	RB DL	Simon Fraser Houston
5 6	38 46	Tom Sterkenburg	DE	Rocky Mountain
7	46 54	Mike Freiter	REC	Calgary

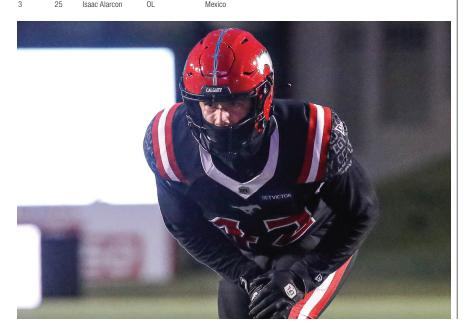
1992	,			
ROUND	OVERALL	PLAYER	POS	COLLEGE
1	1	Bruce Covernton	OL	Weber State
1	7	Tyrone Williams	REC	Western
3	19	Bobby Pandelidis	OL	Eastern Michigan
4	27	Frank Marot	RB	Guelph
4	31	Jean Stiverne	DB	Miami
5	39	Sandy Annunziata	DL	Western
6	47	Greg Knox	DB	Wilfrid Laurier
7	55	Craig Kittleson	RB	Calgary
8	63	James Buchanan	REC	Calgary
1991				
ROUND	OVERALL	PLAYER	POS	COLLEGE
1	6	Duane Forde	RB	Western
2	14	Don Douglas	REC	Western
3	22	Bob Torrance	QB	Calgary
5	38	Earl Knight	DB	New Mexico State
6	46	Nigel Smith	REC	Concordia
7	54	Blair Zerr	RB	San Jose State
8	62	Darren Ferner	REC	Northern State
1990)			
ROUND	OVERALL	PLAYER	POS	COLLEGE
1	5	David Sapunjis	REC	Western
2	13	Mark Singer	LB	Alberta
3	18	Pat Hinds	OL	San Jose State
4	27	Derek Sang	OL	San Diego State
4	29	Richard Chen	DB	Waterloo
5	37	Rob Godley	DB	Western
6 7	45	Kevin Kazan	K	Calgary
8	53	Randy Power Sean Furlong	LB REC	Mount Allison
o Supp.	61 68	Wayne Wylie	LB	Calgary Utah State
		wayne wyne	LD	Utan State
1989				
ROUND 3	OVERALL 18	PLAYER Lou Cafazzo	POS DL	COLLEGE Western
3	20	Richard McCrory	OL	Concordia
4	26	Srrecko Zizakovic	LB	Ohio State
4	28	Brent Pollock	0L	Fresno State
5		Harald Haselbach		
	34		DL	Washington
6	34 42	Dave Mossman	DL DB	Washington Hawaii
6 7				Hawaii
	42	Dave Mossman	DB	
7 8	42 50 58	Dave Mossman Travis Dunkle	DB DB	Hawaii Calgary
7	42 50 58	Dave Mossman Travis Dunkle	DB DB	Hawaii Calgary Simon Fraser
7 8 1988	42 50 58	Dave Mossman Travis Dunkle Brian Steidle PLAYER	DB DB OL	Hawaii Calgary
7 8 1988 ROUND	42 50 58 3 OVERALL	Dave Mossman Travis Dunkle Brian Steidle	DB DB OL POS	Hawaii Calgary Simon Fraser COLLEGE Bishop's Washburn
7 8 1988 <u>ROUND</u> 1 2 2	42 50 58 OVERALL 4	Dave Mossman Travis Dunkle Brian Steidle PLAYER Poly Georganos Chris Bleue Wayne Yearwood	DB DB OL POS OL	Hawaii Calgary Simon Fraser COLLEGE Bishop's
7 8 1988 <u>ROUND</u> 1 2 2 3	42 50 58 OVERALL 4 12 13 20	Dave Mossman Travis Dunkle Brian Steidle PLAYER Poly Georganos Chris Bleue Wayne Yearwood Mark McLoughlin	DB DB OL POS OL REC REC K	Hawaii Calgary Simon Fraser COLLEGE Bishop's Washburn
7 8 1988 <u>ROUND</u> 1 2 2 3 4	42 50 58 OVERALL 4 12 13 20 28	Dave Mossman Travis Dunkle Brian Steidle Poly Georganos Chris Bleue Wayne Yearwood Mark McLoughlin Wally Zatylny	DB DB OL POS OL REC REC K REC	Hawaii Calgary Simon Fraser Bishop's Washburn West Virginia South Dakota Bishop's
7 8 1988 <u>ROUND</u> 1 2 2 3 4 5	42 50 58 OVERALL 4 12 13 20 28 36	Dave Mossman Travis Dunkle Brian Steidle Poly Georganos Chris Bleue Wayne Yearwood Mark McLoughlin Wally Zatylny Jeff Yausie	DB DB OL POS OL REC REC K REC DB	Hawaii Calgary Simon Fraser Bishop's Washburn West Virginia South Dakota Bishop's Saskatchewan
7 8 I988 <u>ROUND</u> 1 2 2 3 4 5 6	42 50 58 OVERALL 4 12 13 20 28 36 44	Dave Mossman Travis Dunkle Brian Steidle Poly Georganos Chris Bleue Wayne Yearwood Mark McLoughlin Wally Zatylny Jeff Yausie Steve Watts	DB DB OL POS OL REC REC K REC DB DB	Hawaii Calgary Simon Fraser Bishop's Washburn West Virginia South Dakota Bishop's Saskatchewan Toronto
7 8 1988 <u>ROUND</u> 1 2 2 3 4 5 6 7	42 50 58 OVERALL 4 12 13 20 28 36 44 52	Dave Mossman Travis Dunkle Brian Steidle Poly Georganos Chris Bleue Wayne Yearwood Mark McLoughlin Wally Zatylny Jeff Yausie Steve Watts Jordan Gagner	DB DB OL POS OL REC REC K REC DB DB DB QB	Hawaii Calgary Simon Fraser Bishop's Washburn West Virginia South Dakota Bishop's Saskatchewan Toronto UBC
7 8 1988 <u>ROUND</u> 1 2 2 3 4 5 6 7 8	42 50 58 OVERALL 4 12 13 20 28 36 44 52 60	Dave Mossman Travis Dunkle Brian Steidle Poly Georganos Chris Bleue Wayne Yearwood Mark McLoughlin Wally Zatylny Jeff Yausie Steve Watts	DB DB OL POS OL REC REC K REC DB DB	Hawaii Calgary Simon Fraser Bishop's Washburn West Virginia South Dakota Bishop's Saskatchewan Toronto
7 8 1988 <u>ROUND</u> 1 2 2 3 4 5 6 7 8 1987	42 50 58 OVERALL 4 12 13 20 28 36 44 52 60	Dave Mossman Travis Dunkle Brian Steidle Poly Georganos Chris Bleue Wayne Yearwood Mark McLoughlin Wally Zatylny Jeff Yausie Steve Watts Jordan Gagner Ian James	DB DB OL POS OL REC REC K REC DB DB QB OL	Hawaii Calgary Simon Fraser Bishop's Washburn West Virginia South Dakota Bishop's Saskatchewan Toronto UBC Calgary
7 8 TIPRE ROUND 1 2 2 3 4 5 6 7 8 TIPRE ROUND	42 50 58 OVERALL 4 12 13 20 28 36 44 52 60 VERALL	Dave Mossman Travis Dunkle Brian Steidle Poly Georganos Chris Bleue Wayne Yearwood Mark McLoughlin Wally Zatylny Jeff Yausie Steve Watts Jordan Gagner Ian James	DB DB OL POS OL REC REC K REC DB DB QB OL POS	Hawaii Calgary Simon Fraser COLLEGE Bishop's Washburn West Virginia South Dakota Bishop's Saskatchewan Toronto UBC Calgary COLLEGE
7 8 IDENT 2 2 3 4 5 6 7 8 IDENT 1 8 IDENT 1	42 50 58 OVERALL 4 12 13 20 28 36 44 52 60 VERALL 5	Dave Mossman Travis Dunkle Brian Steidle Poly Georganos Chris Bleue Wayne Yearwood Mark McLoughlin Wally Zatylny Jeff Yausie Steve Watts Jordan Gagner Ian James PLAYER Rocco Romano	DB DB OL POS OL REC REC K REC DB DB QB OL OL	Hawaii Calgary Simon Fraser Bishop's Washburn West Virginia South Dakota Bishop's Saskatchewan Toronto UBC Calgary COLLEGE Concordia
7 8 IDENT 2 2 3 4 5 6 7 8 IDENT ROUND 1 2	42 50 58 OVERALL 4 12 13 20 28 36 44 52 60 OVERALL 5 14	Dave Mossman Travis Dunkle Brian Steidle Poly Georganos Chris Bleue Wayne Yearwood Mark McLoughlin Wally Zatylny Jaff Yausie Steve Watts Jordan Gagner Ian James PLAYER Rocco Romano Andy McVey	DB DB OL POS OL REC REC DB DB QB OL POS OL RB	Hawaii Calgary Simon Fraser Bishop's Washburn West Virginia South Dakota Bishop's Saskatchewan Toronto UBC Calgary COLLEGE Concordia Toronto
7 8 1986 7 3 4 5 6 7 8 1987 7 8 1987 7 8 1987 7 8 1987 7 8	42 50 58 OVERALL 4 12 13 20 28 36 44 52 60 OVERALL 5 14 32	Dave Mossman Travis Dunkle Brian Steidle Poly Georganos Chris Bleue Wayne Yearwood Mark McLoughlin Wally Zatylny Jordan Gagner Ian James PLAYER Rocco Romano Andy McVey Bruno Geremia	DB DB OL POS OL REC REC K REC DB DB QB OL POS OL RB DB	Hawaii Calgary Simon Fraser Bishop's Washburn West Virginia South Dakota Bishop's Saskatchewan Toronto UBC Calgary COLLEGE Concordia Toronto Calgary
7 8 1988 7 2 2 3 4 5 6 7 8 1987 7 8 1987 7 8 1987 7 8 1987 7 8 1987 7 8 1987 7 8 1988	42 50 58 OVERALL 4 12 13 20 28 36 44 52 60 OVERALL 5 14 32 41	Dave Mossman Travis Dunkle Brian Steidle Poly Georganos Chris Bleue Wayne Yearwood Mark McLoughly Jeff Yausie Steve Watts Jordan Gagner Ian James PLAYER Rocco Romano Andy McVey Bruno Geremia Paul Kerber	DB DB OL REC REC K REC DB DB QB OL OL RB DB OL DB OL	Hawaii Calgary Simon Fraser Bishop's Washburn West Virginia South Dakota Bishop's Saskatchewan Toronto UBC Calgary ColLEGE Concordia Toronto Calgary Calgary Calgary
7 8 1986 7 3 4 5 6 7 8 1987 7 8 1987 7 8 1987 7 8 1987 7 8	42 50 58 overall 4 12 13 20 28 36 44 52 60 overall 5 14 32 41 50	Dave Mossman Travis Dunkle Brian Steidle Poly Georganos Chris Bleue Wayne Yearwood Mark McLoughlin Wally Zatylny Jeff Yausie Steve Watts Jordan Gagner Ian James PLAYER Rocco Romano Andy McVey Bruno Geremia Paul Kerber Tony Pierson	DB DB OL OL REC REC DB DB QB OL BB OL RB DB OL REC	Hawaii Calgary Simon Fraser Bishop's Washburn West Virginia South Dakota Bishop's Saskatchewan Toronto UBC Calgary ColLEGE Concordia Toronto Calgary Calgary Alberta
7 8 ROUND 1 2 2 3 4 5 6 7 8 1987 ROUND 1 2 4 5 6 7 8 1987 8 1987 8 1987 8 1987 8 19 8 19 8 19 8 1 8 19 8 1 8 1 8 1 8 1 8 1 8 1 8 1 8 1 8 1 8 1 8 1 8 1 8 1 8 1 8 1 8 1 8 1 8 1 8 1 8 1 8 1 8 1 8 1 8 1 8 1 8 1 8 1 8 1 8 1 8 1 8 1 8 1 8 1 8 1 8 1 8 1 8 1 8 1 8 1 8 1 8 1 8 1 8 1 8 1 8 1 8 1 8 1 8 1 8 1 8 1 8 1 8 1 8 1 8 1 8 1 8 1 8 1 8 1 8 1 8 1 8 1 8 1 8 1 8 1 8 1 8 1 8 1 8 1 8 1 8 1 8 1 8 1 8 1 8 1 8 1 8 1 8 1 8 1 8 1 8 1 8 1 8 1 8 1 8 1 8 1 8 1 8 1 8 1 8 1 8 1 8 1 8 1 8 1 8 1 8 1 8 1 8 1 8 1 8 1 8 1 8 1 8 1 8 1 8 1 8 1 8 1 8 1 8 1 8 1 8 1 8 1 8 1 8 1 8 1 8 1111111111111	42 50 58 OVERALL 4 12 13 20 28 36 44 52 60 OVERALL 5 14 32 41	Dave Mossman Travis Dunkle Brian Steidle Poly Georganos Chris Bleue Wayne Yearwood Mark McLoughly Jeff Yausie Steve Watts Jordan Gagner Ian James PLAYER Rocco Romano Andy McVey Bruno Geremia Paul Kerber	DB DB OL REC REC K REC DB DB QB OL OL RB DB OL DB OL	Hawaii Calgary Simon Fraser Bishop's Washburn West Virginia South Dakota Bishop's Saskatchewan Toronto UBC Calgary ColLEGE Concordia Toronto Calgary Calgary Calgary

1986	5				1985	5			
ROUND	OVERALL	PLAYER	POS	COLLEGE	ROUND	OVERALL	PLAYER	POS	COLLEGE
1	1	Kent Warnock	DL	Calgary	1	2	Randy Ambrosie	0L	Manitoba
2	14	Andy Stubbert	RB	Queen's	2	11	Garrett Doll	LB	Alberta
3	19	Mike Torresan	0L	UBC	2	15	Tom Spoletini	0L	Calgary
3	21	Dave Pappin	LB	McMaster	3	20	Wes Cooper	RB	Weber State
4	28	Steve Hudson	0L	Queen's	4	29	Scott Bissesar	REC	Queen's
5	37	Tyler Robinson	DB	Calgary	5	38	Terry Cochrane	RB	UBC
6	46	Albert Calaguiro	RB	Concordia	6	47	Joe Mahnic	RB	Saskatchewan
7	55	Keith Holliday	LB	Calgary	7	56	Roger Deslauriers	DB	UBC
8	64	John Smith	LB	Calgary	8	65	James White	REC	Simon Fraser
					9	74	Robin Simpson	OL	Calgary

GLOBAL DRAFT

The first global draft in 2019 had two phases – one drawing players from Mexico's Liga de Futbol Americano Profesional and Mexican universities and the other from Europe. The 2021 draft had a player pool drawing from around the world. Current players as of June 5, 2023, are indicated in red.

202.	3				2019) (Mexi	co)		
ROUND	OVERALL	PLAYER	POS	COUNTRY	ROUND	OVERALL	PLAYER	POS	CLUB
1	6	Isaac Moore	0L	Sweden	1	9	Andrés Salgado	REC	Condors CDMX
2	15	Lino Schröter	LB	Germany	2	18	Oscar Hugo Silva Reta	К	Dinos Saltillo
202	7				3	27	Guillermo Caldéron Leal	DT	UDLAP
202	2				2010) /E	1		
ROUND	OVERALL	PLAYER	POS	COUNTRY	2015) (Euro	pe)		
1	7	Bamidele Olaseni	OL	England	ROUND	OVERALL	PLAYER	POS	COUNTRY
2	12	Ryan Gomes	LB	Brazil	1	9	Roni Salonen	LB	Finland
3	25	Bailey Devine-Scott	DB	Australia					
202	1								
ROUND	OVERALL	PLAYER	POS	COUNTRY					
1	7	Cody Grace	Р	Australia					
2	12	Franklin Agbasimere	DL	Nigeria					
3	21	Aaron Donkor	LB	Germany					
3	25	Isaac Alarcon	0L	Mexico					



ATTACK IN BLACK

The Stampeders have an all-time record of 35-11 (regular season and post-season) while wearing their black jerseys, good for a .761 winning percentage.

The Stamps were the first Canadian Football League team to introduce a permanent third jersey when they unveiled black jerseys for the Labour Day Classic on Sept. 6, 1994. They capped the occasion with a 48-15 win over Edmonton.

Calgary played its first black-jersey playoff game in the 1998 West Division final and defeated Edmonton. A week later, while again sporting black, the Stamps beat Hamilton 26-24 in the Grey Cup.

REGULAR SEASON

YEAR	DATE	OPPONENT	SCORE	RESULT
1994	Sept. 6	Edm.	48-15	Win
1995	Oct. 22	Ssk.	18-15	Win
1996	Oct. 14	Tor.	30-23	Win
1997	Sept. 1	Edm.	27-14	Win
1998	Sept. 7	Edm.	26-8	Win
1999	Oct. 24	BC	14-1	Win
2002	Oct. 18	Wpg.	20-35	Loss
2003	Sept. 6	Edm.	7-25	Loss
2004	Oct. 16	Tor.	29-11	Win
2005	Sept. 5	Edm.	23-25	Loss
2005	Oct. 1	Mtl.	11-32	Loss
2006	Sept. 15	Wpg.	43-9	Win
2007	Sept. 3	Edm.	35-24	Win
2008	Oct. 13	Ssk.	42-5	Win
2009	Sept. 7	Edm.	32-8	Win
2010	Sept. 6	Edm.	52-5	Win
2011	Sept. 5	Edm.	7-35	Loss
2012	Sept. 3	Edm	31-30	Win
2013	Sept. 2	Edm.	37-34	Win
2014	Sept. 1	Edm.	28-13	Win
2014	Nov. 1	Wpg.	13-18	Loss
2015	Sept. 7	Edm.	16-7	Win
2015	Oct. 31	Ssk.	42-19	Win
2016	Sept. 5	Edm.	45-24	Win
2016	Oct. 21	Tor.	31-13	Win
2017	Sept. 4	Edm.	39-18	Win
2017	Oct. 20	Ssk.	30-7	Loss
2018	Sept. 3	Edm.	23-20	Win
2018	Oct. 21	Sask.	24-29	Loss
2019	Sept. 2	Edm.	25-9	Win
2019	Oct. 11	Sask.	30-28	Win
2021	Sept. 6	Edm.	20-23	Loss
2022	Sept. 5	Edm.	26-18	Win
2022	Oct. 29	Ssk.	36-10	Win

POST-SEASON

YEAR	GAME	DATE	OPP.	SCORE	RESULT
1998	West Final	Nov. 15	Edm.	33-10	Win
1998	Grey Cup	Nov. 22	Ham.	26-24	Win
1999	West Semi-final	Nov. 14	Edm.	30-17	Win
2000	West Final	Nov. 19	BC	23-37	Loss
2008	West Final	Nov. 15	BC	22-18	Win
2009	West Semi-final	Nov. 15	Edm.	24-21	Win
2010	West Final	Nov. 21	Ssk.	16-20	Loss
2014	West Final	Nov. 23	Edm.	43-18	Win
2015	West Semi-final	Nov. 15	BC	35-9	Win
2016	West Final	Nov. 20	BC	42-15	Win
2017	West final	Nov. 19	Edm.	32-28	Win
2018	West final	Nov. 18	Wpg.	22-14	Win

LABOUR DAY CLASSIC

Since 1982 and for all but two seasons since 1969, the Calgary Stampeders have been hosting Edmonton in the Labour Day Classic. The Labour Day edition of the Battle of Alberta was first played in Calgary in 1959 and the clubs have met a total of 56 times, with the Stamps holding a record of 29-26-1.

While there is a lot of Labour Day history between Calgary and Edmonton, there is more to the Red and White's tradition on the September holiday than the rivalry with their provincial counterparts.

As a matter of fact, the first Labour Day game was the first regular-season contest the Stampeders ever played. The historic Sept. 2, 1946, game was against the Regina Roughriders at Calgary's Mewata Stadium, with the Stamps winning 9-0.

It was in 1949 that the now-familiar Calgary-Edmonton Labour Day matchup was born. The Alberta teams played five straight years in Edmonton before the series was briefly abandoned. Then, in 1959, the Red and White's rivalry with the Green and Gold was renewed. This time, Calgary was the site of the game and, with only a few exceptions over the years, it is in this form the tradition continues to exist today.

A total of 66 Labour Day games have been played in Calgary over the years, with the Stamps posting a 39-26-1 record. Calgary is 29-26-1 against Edmonton and undefeated against the Blue Bombers (6-0), Argonauts (2-0), Roughriders (1-0) and Lions (1-0).

ALL-TIME LABOUR DAY RESULTS IN CALGARY

YEAR	OPPONENT	RESULT
1946	Regina	W 9-0
1955	Winnipeg	W 12-9
1958	Winnipeg	W 11-3
1959	Edmonton	L 16-10
1960	Edmonton	L 29-28
1961	Edmonton	L 10-9
1962	Edmonton	W 49-17
1963	Edmonton	W 13-11
1964	Winnipeg	W 25-8
1965	Winnipeg	W 35-7
1966	Toronto	W 13-8
1967	Winnipeg	W 39-0
1968	BC	W 26-6
1969	Edmonton	W 16-14
1970	Edmonton	W 28-13
1971	Edmonton	W 23-7
1972	Edmonton	L 31-19
1973	Winnipeg	W 25-24
1974	Edmonton	L 20-16
1975	Edmonton	L 35-31
1976	Edmonton	L 19-17
1977	Edmonton	1 22-8
1978	Edmonton	T 28-28
1979	Edmonton	L 27-1
1980	Edmonton	L 38-23
1981	Toronto	W 23-5
1982	Edmonton	W 32-20
1983	Edmonton	W 18-15
1984	Edmonton	L 30-28
1985	Edmonton	L 34-28
1986	Edmonton	42-19
1987	Edmonton	W 29-20
1988	Edmonton	L 27-11
1989	Edmonton	L 31-14
1990	Edmonton	L 38-4
1991	Edmonton	W 48-36
1992	Edmonton	L 34-21
1993	Edmonton	W 33-13
1994	Edmonton	W 48-15
1995	Edmonton	W 51-26
1996	Edmonton	W 31-13
1997	Edmonton	W 27-14
1998	Edmonton	W 26-8
1999	Edmonton	L 33-30 (OT)
2000	Edmonton	L 30-18
2001	Edmonton	L 33-32
2002	Edmonton	L 28-20
2002	Edmonton	W 28-22
2004	Edmonton	L 25-7
2005	Edmonton	L 25-23

YEAR	OPPONENT	RESULT
2006	Edmonton	W 44-23
2007	Edmonton	W 35-24
2008	Edmonton	L 37-16
2009	Edmonton	W 32-8
2010	Edmonton	W 52-5
2011	Edmonton	L 35-7
2012	Edmonton	W 31-30
2013	Edmonton	W 37-34
2014	Edmonton	W 28-13
2015	Edmonton	W 16-7
2016	Edmonton	W 45-24
2017	Edmonton	W 39-18
2018	Edmonton	W 23-20
2019	Edmonton	W 25-9
2021	Edmonton	L 20-23
2022	Edmonton	W 26-18



CALGARY HIGH SCHOOL ALUMS

Calgary high schools have produced 85 players who played at least one regular-season game for the Stampeders.

Western Canada High School leads the way with 19 including CFL Hall of Famers Normie Kwong, Larry Robinson and Harvey Wylie. St. Francis is second with 13 while Crescent Heights is third with seven.

Two Calgary high schoolers have their numbers retired by the Red and White - Tom Forzani from St. Francis and Stu Laird from Lord Beaverbrook.

SCHOOL	PLAYER	YEARS WITH STAMPS	SCHOOL	PLAYER	YEARS WITH STAMPS
Bishop Carroll	Mark Dewit	2012	St. Francis	Lawrence Deck	2001-03, 2005
Bishop Carroll	Mike Siroishka	1988	St. Francis	John Forzani	1971-76
Bishop Carroll	Dave Van Belleghem	1998	St. Francis	Tom Forzani	1973-83
Bishop Grandin	Greg Vavra	1984-85	St. Francis	Bruno Geremia	1987-88
Bishop Grandin	Bob Viccars	1975-81	St. Francis	Mass Geremia	1987
Bishop O'Byrne	Matt Walter	2012-15	St. Francis	Pat Hinds	1991
Bowness	Ryan Sceviour	2018-present	St. Francis	J.P. Izquierdo	1997
Central	Lionel Gundry-White	1945	St. Francis	Les Kaminski	1984
Central	Gerry Shaw	1965-74	St. Francis	Chris Lewis	1997
Crescent Heights	Barry Cyr	1958-61	St. Francis	Dagogo Maxwell	2019
Crescent Heights	Bob Franks	1951, 1953	St. Francis	Tom Spoletini	1985-90
Crescent Heights	Vern Graham	1947, 1949-51	St. Francis	Tony Spoletini	1989, 1991
Crescent Heights	Al Valdes	1956-58	St. Francis	Anthony Woodson	2017
Crescent Heights	Craig Watson	1988-89	St. Mary's	Joe Forzani	1968-75
Crescent Heights	Harvey Wylie	1956-64	St. Mary's	Michael Klukas	2019
Crescent Heights	Alex Yakunin	1954-55	St. Mary's	Ken Moore	1946, 1951
E.P. Scarlett	Greg Peterson	1984-92	St. Mary's	Mike Palumbo	1985, 1987-90
Ernest Manning	Bob Hornes	1976	Viscount Bennett	Larry Leatham	1977
Father Lacombe	Darcy Kopp	1986-92	Viscount Bennett	Darrell Moir	1979-85
Henry Wise Wood	Miles Gorrell	1978-82	Viscount Bennett	Ron Stewart	1967-68, 1970
Henry Wise Wood	Tom Krebs	1979-83	Viscount Bennett	Brian Strong	1984-85
Henry Wise Wood	Blain Lamoureux	1973-73, 1977-78	Viscount Bennett	Jack Truran	1964
Henry Wise Wood	Spencer Wilson	2011-18	Western	Wayne Aiken	1959-60
J.G. Diefenbaker	Tim Petros	1984-90	Western	George Alexander	1945-47
James Fowler	Mike Juhasz	2003-05	Western	Ron Allbright	1956-67
James Fowler	John Kalin	1997	Western	Mike Bilan	1950-52, 1954
James Fowler	Harry Kruger	1981-83	Western	Gordon Gilkes	1945-46
Lord Beaverbrook	Stu Laird	1985-96	Western	George Hansen	1959-66
Lord Beaverbrook	Brent Matich	1989-91	Western	Harry Hobbs	1945-47
Lord Beaverbrook	Greg Reynard	1988-89	Western	Harry Irving	1948
Lord Beaverbrook	Kent Warnock	1987-92	Western	Andy Jonassen	1976-80
Notre Dame	Colton Hunchak	2019-present	Western	Norm Kwong	1948-50
Notre Dame	Sean McEwen	2021-present	Western	Rudy Linterman	1968-77
Notre Dame	Nick Statz	2021-present	Western	Ken Moore	1946, 1951
Queen Elizabeth	Bill Goods	1965-67	Western	John Prendergast	1956-57
Queen Elizabeth	Scott MacArthur	1981-83	Western	Larry Robinson	1961-74
Queen Elizabeth	Don Moulton	1972-75	Western	Jim Seymour	1949-51
Rundle College	Andrew Buckley	2016-17	Western	Bob Standen	1949
Rundle College	Michael Klassen	2017	Western	Bobby Taylor	1961-65
Sir Winston Churchill	Doug Battershill	1979-84	Western	Fred Wilmot	1948
Sir Winston Churchill	Wayne Harris Jr.	1982	Western	Harvey Wylie	1956-64
Sir Winston Churchill	Bob Lubig	1978-85	William Aberhart	Bob Torrance	1991-92, 1995
Sir Winston Churchill	Tyler Lynem	2004-07			



UNIVERSITY OF CALGARY DINOS ALUMNI

Beginning with offensive lineman/linebacker Craig McLeod in 1971, 50 members of the University of Calgary Dinos have gone on to play at least one regular-season game for the Stampeders. From the time McLeod joined the Red and White in 1971, there has been at least one Dinos alum on the Stamps roster every year, with the exception of the 2000 season.

A total of 14 U of C alumni who played for the Stampeders captured Grey Cup titles while in uniform for the Red and White including Ryan Sceviour and Richie Sindani on the 2018 championship team.

Here is the complete list of players who have played for both the Dinos and Stamps through 2022:

YEAR	OPPONENT	YEAR	OPPONENT
Brian Belway	1986-87	Sean McEwen	2021-present
Brock Balog	2001	Craig McLeod	1971
Don Blair	2002-03	Rohn Meyer	1996-99
Elie Bouka	2022	Darrell Moir	1979-85
Andrew Buckley	2016-17	Charlie Moore	2021-present
Mark Dewit	2012	Don Moulton	1972-75
Dan Federkeil	2013-17	Tim O'Neill	2008-11
Bruno Geremia	1987-88	Anthony Parker	2011-17
Wayne Harris Jr.	1982	Jalen Philpot	2022-present
J.P. Izquierdo	1997	Tim Petros	1984-90
an James	1989	Roger Reinson	1994-99
Andy Jonassen	1976-80	Ryan Sceviour	2018-present
John Kalin	1997	Richie Sindani	2018-present
Vichael Klassen	2017	Mike Siroishka	1988
Vichael Klukas	2019	Tom Spoletini	1985-90
Darcy Kopp	1986-92	Tony Spoletini	1989, 1991
Darcy Krogh	1981	Nick Statz	2021-present
Harry Kruger	1981-83	Willie Thomas	1977-79, 1983-8
Stu Laird	1985-96	Bob Torrance	1991-92, 1995
Chris Lewis	1997	Dave Van Belleghem	1998
lyler Lynem	2004-07	Greg Vavra	1984-85
Scott MacArthur	1981-83	Matt Walter	2012-15
Blake Machan	2003	Kent Warnock	1987-92
Brent Matich	1989-91	Craig Watson	1988-89
Dagogo Maxwell	2019	Anthony Woodson	2017





TOGETHER WE RIDE

ALL-TIME COACHING RECORDS







GREY CUP

3

2

1

1

1

3

2

1

1

1

1

MOST VICTORIES

Wally Buono

Les Lear

MOST LOSSES

Jim Duncan

Wally Buono

Dave Dickenson

John Hufnagel

Jerry Williams

Les Lear

Jim Duncan

John Hufnagel

Dave Dickenson

Jack Gotta

YEARS	HEAD COACH	REGULAR SEASON	PLAYOFFS	GREY CUP
1945-47	Dean Griffing	9-7	4-4	_
1948-52	Les Lear	40-30	3-2-1	1-1
1953	Bob Snyder	3-12-1	_	_
1954	Larry Siemering	8-8	_	_
1955-56	Jack Hennemeier	6-19	_	_
1956-60	Otis Douglas	22-34-2	0-1-1	_
1960	Steve Owen	6-6-1	0-2	_
1961-64	Bobby Dobbs	38-23-3	7-9	_
1965-68, 1981	Jerry Williams	41-26-1	5-4	0-1
1969-73	Jim Duncan	38-38-1	6-3	1-1
1973-75	Jim Wood	11-18	_	_
1975-76	Bob Baker	2-13-1	_	_
1976	Joe Tiller	2-3-1	_	_
1976-79, 1982-83	Jack Gotta	42-34-4	2-3	_
1980-81	Ardell Wiegandt	14-14	0-1	_
1984-85	Steve Buratto	6-15	_	_
1985	Bud Riley	3-8	_	_
1986-87	Bob Vespaziani	13-13	0-1	_
1987-89	Lary Kuharich	24-22	0-2	_
1990-2002	Wally Buono	153-79-2	12-6	3-3
2003	Jim Barker	5-13	_	_
2004	Matt Dunigan	4-14	_	_
2005-07	Tom Higgins	28-25-1	0-3	_
2008-15	John Hufnagel	102-41-1	6-5	2-1
2016-22	Dave Dickenson	73-29-2	3-3	1-2

REGULAR SEASON

MOST GAMES
COACHED

234	Wally Buono
144	John Hufnagel
104	Dave Dickenson
80	Jack Gotta
77	Jim Duncan
70	Les Lear
68	Jerry Williams

64 Bobby Dobbs

MOCT VICTORIEC

MUS	I VILIURIES
153	Wally Buono
102	John Hufnagel
73	Dave Dickenson
42	Jack Gotta
41	Jerry Williams
40	Les Lear
38	Bobby Dobbs
38	Jim Duncan

MOST LOSSES

- 79 Wally Buono
- 41 John Hufnagel
- 38 Jim Duncan
- 34 Jack Gotta
- Otis Douglas 34
- 30 Les Lear

PLAYOFFS

MOST VICTORIES

12 Wally Buono

- Bobby Dobbs 7 Jim Duncan
- 6
- 6 John Hufnagel
- 5 Jerry Williams

4 Dean Griffing

MOST LOSSES Bobby Dobbs 9

6

5

4

4

- Wally Buono
- John Hufnagel
- Dean Griffing
 - Jerry Williams

CORDS ALL-TIME COACHING RECORDS

INDIVIDUAL RECORDS

SCODING (TOTAL DOINTS)

SCL	DRING (TOTA	AL POINTS	5/		
CARE	ER				
2,957	Mark McLoughlin	(664 FG	, 815 Con.,	150 S)	1988-2003
1,944	René Paredes	(494 FG	i, 426 Con.	, 36 S)	2011-22
1,275	J.T. Hay	(282 FG	, 320 Con.,	109 S)	1979-88
1,030	Larry Robinson	(9 TD, 1	71 FG, 362	Con., 101 S)	1961-74
930	Sandro DeAngelis	(218 FG	, 256 Con.,	20 S)	2005-09
710	Allen Pitts	(117 TD	, 4 two-poir	nt conversions)	1990-2000
578	Cyril McFall	(134 FG	, 131 Con.,	45 S)	1974-78
458	Kelvin Anderson	(76 TD,	1 two-point	convert)	1996-2002
404	Nik Lewis	(67 TD,	1 two-point	convert)	2004-14
378	Tom Forzani		3 two-point	converts)	1973-83
366	Joffrey Reynolds	(61 TD)			2004-11
366	Lovell Coleman	(61 TD)			1960-67
346	Travis Moore		2 two-point	converts)	1994, 1996-2002
336	Earl Lunsford	(56 TD)			1956, 1959-63
SEAS		(50.50	00.0 7	0	1005
220	Mark McLoughlin		63 Con., 7		1995
220 217	Mark McLoughlin Sandro DeAngelis		55 Con., 3 61 Con., 6		1996 2008
217	Mark McLoughlin		63 Con., 11		1993
215	Sandro DeAngelis		42 Con., 4		2006
213	René Paredes		49 Con., 2		2000
211	René Paredes		47 Con., 2		2013
209	Mark McLoughlin		56 Con., 18		1990
208	Mark McLoughlin		57 Con., 13		1991
208	Mark McLoughlin		63 Con., 13		1992
203	René Paredes		30 Con., 5		2016
202	Mark McLoughlin		43 Con., 15		1989
199	Mark McLoughlin	(37 FG,	80 Con., 8	S)	1994
199	René Paredes	(53 FG,	35 Con., 5	S)	2017
GAME					
30	Earl Lunsford	(5 TD)		1	vs Edm., Sept. 3, 1962
26	Mark McLoughlin	(8 FG, 2	Con.)		vs Ssk., Aug. 5, 1996
24	Gene Filipski	(4 TD)			at BC, Nov. 5, 1961
24	Herm Harrison	(4 TD)	0		at Wpg., Sept. 2, 1970
23	Sandro DeAngelis	(6 FG, 5			at Ssk., July 8, 2006
21 21	Sandro DeAngelis Mark McLoughlin	(6 FG, 3		1	/s Tor., Sept. 23, 2006
21	Mark McLoughlin	(6 FG, 3 (6 FG, 3			at BC, July 11, 1991 vs Ssk., Nov. 3, 1996
21	René Paredes	(6 FG, 3			at BC, Oct. 16, 2021
21	René Paredes	(6 FG, 3			at BC, Oct. 16, 2021
		(010, 5	6	René Paredes (2	
	DGOALS		0	at Edm., Sept. 1	
664	Mark McLoughlin	1988-2003		at BC, Oct. 16, 2	
494	René Paredes	2011-22	504		
282	J.T. Hay	1979-88		VERTS	
218	Sandro DeAngelis	2005-09	CARE		
171	Larry Robinson	1961-74	815	Mark McLoughli	
134	Cvril McFall	1974-78	426 362	René Paredes Larry Robinson	2011-22 1961-74
SEAS			302	J.T. Hay	1901-74
56	René Paredes	2016	256	Sandro DeAnge	
56	Sandro DeAngelis	2006	131	Cyril McFall	1974-78
54	René Paredes	2013	SEAS		
54 54	René Paredes	2022	80	Mark McLoughli	in 1994
54 53	Mark McLoughlin René Paredes	1996 2017	70	Rob Maver	2010
50	Mark McLoughlin	1995	63	Mark McLoughli	
50	Sandro DeAngelis	2008	63	Mark McLoughli	in 1993
48	Mark McLoughlin	1989	63	Mark McLoughli	in 1995
48	Mark McLoughlin	1999	63	Mark McLoughli	in 2000
47	Mark McLoughlin	1993	61	Sandro DeAnge	
46	Mark McLoughlin	1991	57	Mark MeLoughli	in 1001

1991

1990

57

56

56

55

54

53

51

8

8

8

GAME

Mark McLoughlin

Mark McLoughlin

Mark McLoughlin

Mark McLoughlin

Sandro DeAngelis

Sandro DeAngelis

Mark McLoughlin

Mark McLoughlin

Mark McLoughlin

vs BC, July 29, 1994

at Ott., July 13, 1995

vs Wpg., July 23, 1994

René Paredes



Mark McLoughlin

1991

1990

1998

1996

2005

2014

2007

TOUCHDOWNS

CARE	ER	
117	Allen Pitts	1990-2000
76	Kelvin Anderson	1996-2002
67	Nik Lewis	2004-14
62	Tom Forzani	1973-83
61	Joffrey Reynolds	2004-11
61	Lovell Coleman	1960-67
57	Travis Moore	1994, 1996-2002
56	Earl Lunsford	1956, 1959-63
53	Jon Cornish	2007-15
50	Willie Armstead	1976, 1978-83
49	James Sykes	1978-83
48	Willie Burden	1974-81
47	David Sapunjis	1990-96
43	Jeremaine Copeland	2005-09
43	Herm Harrison	1964-72
43	Terry Evanshen	1966-69
SEASO	ON	
21	Allen Pitts	1994
19	Tony Stewart	1994
17	Terry Evanshen	1967
16	Kelvin Anderson	1998
15	Lovell Coleman	1963
15	Willie Burden	1975
15	James Sykes	1978
15	Derrick Crawford	1990
15	Allen Pitts	1991
15	David Sapunjis	1993
15	Travis Moore	2000
15	Romby Bryant	2010
14	Jon Cornish	2014
14	Kelvin Anderson	1996
13	Jon Cornish	2012
13	Joffrey Reynolds	2009
13	Earl Lunsford	1960
13	Jim Dillard	1963
13	Kevvan Jenkins	1991
13	Allen Pitts	1992
GAME		
5	Earl Lunsford	
	vs Edm., Sept. 3, 19	62
4	Jon Cornish	
	vs Ssk., Aug. 9, 201	3
4	Gene Filipski	
	at BC, Nov. 5, 1961	
4	Herm Harrison	
	at Wpg., Sept. 2, 19	70
4	Romar Morris	
	at Edm., Sept. 8, 20	18
4	Reggie Begelton	
	vs Mtl., Aug. 17, 201	9
4	Tommy Stevens	
	at Edm., Sept. 10,	2022

Mark McLoughlin

Mark McLoughlin

Mark McLoughlin

vs Ssk., Aug. 5, 1996

vs Tor., Sept. 23, 2006

at Ssk., July 8, 2006

at Ssk., Oct. 23, 2005

at BC, July 11, 1991

vs Ssk., Oct. 22, 1995

vs Ssk., Nov. 3, 1996

at Mtl., Aug. 28, 1998

at Wpg., July 14, 2000

Sandro DeAngelis (3 times)

Mark McLoughlin (5 times)

45

8

6

6

GAME

RUSHING

YARE		
CARE		0004.11
9,213 8,292	Joffrey Reynolds Kelvin Anderson	2004-11 1996-2002
6,994	Earl Lunsford	1956, 1959-63
6,844	Jon Cornish	2007-15
6,395	Lovell Coleman	1960-67
6,234	Willie Burden	1974-81
5,361	James Sykes	1978-83
3,724	Henry Burris	1997-99, 2005-11
2,394	Jerome Messam	2015-17
2,379 2,358	Ka'Deem Carey Jeff Garcia	2019-22 1994-98
2.357	Hugh McKinnis	1970-72
2,267	Ted Woods	1964-66, 1968-69
2,228	Tim Petros	1984-90
2,110	Gary Allen	1986-88
2,090	Doug Flutie	1992-95
2,076	Gene Filipski	1958-61
2,051 SEAS(Tony Stewart	1993-95
1,896	Willie Burden	1975
1,813	Jon Cornish	2013
1,794	Earl Lunsford	1961
1,629	Lovell Coleman	1964
1,541	Joffrey Reynolds	2006
1,509	Lovell Coleman	1965
1,504	Joffrey Reynolds	2009
1,457 1,453	Jon Cornish Joffrey Reynolds	2012 2005
1,383	Kelvin Anderson	2003
1,343	Earl Lunsford	1960
1,343	Lovell Coleman	1963
1,325	Kelvin Anderson	1998
1,310	Joffrey Reynolds	2008
1,306	Kelvin Anderson	1999
1,283	Earl Lunsford	1956
1,263 1,231	James Sykes Joffrey Reynolds	1980 2007
1,200	Joffrey Reynolds	2010
GAME	, ,	
238	Lovell Coleman	
	at Ham., Sept. 15	
238		Vpg., Nov. 2, 1975
224	Lovell Coleman	1065
211	vs Edm., Aug. 18, Farl Luneford ve F	dm., Sept. 5, 1960
209	Earl Lunsford vs E	
208	Jon Cornish vs W	
189	Joffrey Reynolds	
	vs Tor., Oct. 16, 2	
185	Jon Cornish at Ed	m., Sept. 7, 2012
185	Joffrey Reynolds	0005
180	vs Ott., Sept. 22,	2005 dm. Sept. 28, 2012
179	Kelvin Anderson	JIII. Jept. 20, 2012
17.5	vs Ham., Oct. 8, 3	2001
175	Jon Cornish vs Ss	
175	Kelvin Anderson	
	vs Edm., Oct. 25,	
174	Jon Cornish vs To	
172	Jon Cornish vs BC	
170 167	Jon Cornish at Ha	m., Aug. 9, 2012
107	Kelvin Anderson at Ham., Oct. 11,	1998
163	Jon Cornish vs Ed	
163	Tommy Stevens	,
	vs Ssk., Oct. 29,	2022
162	Joffrey Reynolds	
	vs Wpg., Sept. 15	
161	Saladin McCullou	
	at Ott., Sept. 26,	2003
	MPTS	
CARE	ER	
1,670	Kelvin Anderson	1996-2002
1,590 1,242	Joffrey Reynolds Willie Burden	2004-11 1974-81
1,2772		1074-01

1,199	Earl Lunsford	1956, 1959-63
1,084	Lovell Coleman	1960-67
1,047	James Sykes	1978-83
1,026 565	Jon Cornish Henry Burris	2007-15 1997-99, 2005-11
488	Tim Petros	1984-90
480	Ted Woods	1964-66, 1968-69
460	Hugh McKinnis	1970-72
449	Jerome Messam	2015-17 1993-95
414 412	Tony Stewart Keyvan Jenkins	1993-95
SEAS	ON	
332	Willie Burden	1975
296 262	Earl Lunsford Kelvin Anderson	1961 1999
262	Kelvin Anderson	2001
260	Lovell Coleman	1964
259 259	Jon Cornish Joffrey Reynolds	2012 2006
258	Jon Cornish	2000
249	Lovell Coleman	1965
247	Joffrey Reynolds	2005
246 240	Kelvin Anderson James Sykes	1997 1981
240	Kelvin Anderson	1996
237	Lovell Coleman	1963
236 235	Kelvin Anderson	1998 2009
235	Joffrey Reynolds Joffrey Reynolds	2009
222	James Sykes	1980
221	Kelvin Anderson	2002
220 217	Willie Burden Joffrey Reynolds	1977 2010
216	Earl Lunsford	1956
215	Jerome Messam	2017
214	Earl Lunsford	1960
214 208	Joffrey Reynolds Tony Stewart	2007 1994
206	Jerome Messam	2016
205	Gary Allen	1986
205 GAME	Hugh McKinnis	1970
36		
36	Lovell Coleman at Wpg., Aug. 12,	
36 34	Lovell Coleman at Wpg., Aug. 12, Willie Burden vs V	Vpg., Nov. 2, 1975
36 34 31	Lovell Coleman at Wpg., Aug. 12, Willie Burden vs V Earl Lunsford vs E	Vpg., Nov. 2, 1975
36 34	Lovell Coleman at Wpg., Aug. 12, Willie Burden vs V Earl Lunsford vs E Joffrey Reynolds vs Ott., Sept. 22,	Vpg., Nov. 2, 1975 3C, Nov. 5, 1961
36 34 31	Lovell Coleman at Wpg., Aug. 12, Willie Burden vs V Earl Lunsford vs E Joffrey Reynolds vs Ott., Sept. 22, Kelvin Anderson	Vpg., Nov. 2, 1975 3C, Nov. 5, 1961 2005
36 34 31 29 29	Lovell Coleman at Wpg., Aug. 12, Willie Burden vs V Earl Lunsford vs E Joffrey Reynolds vs Ott., Sept. 22, Kelvin Anderson vs Edm., Oct. 25,	Vpg., Nov. 2, 1975 3C, Nov. 5, 1961 2005 1998
36 34 31 29	Lovell Coleman at Wpg., Aug. 12, Willie Burden vs V Earl Lunsford vs E Joffrey Reynolds vs Ott., Sept. 22, Kelvin Anderson vs Edm., Oct. 25, Earl Lunsford at E	Vpg., Nov. 2, 1975 3C, Nov. 5, 1961 2005
36 34 31 29 29 26	Lovell Coleman at Wpg., Aug. 12, Willie Burden vs V Earl Lunsford vs E Joffrey Reynolds vs Ott., Sept. 22, Kelvin Anderson vs Edm., Oct. 25,	Vpg., Nov. 2, 1975 IC, Nov. 5, 1961 2005 1998 dm., Oct. 15, 1960
36 34 31 29 29 26	Lovell Coleman at Wpg., Aug. 12, Willie Burden vs W Earl Lunsford vs E Joffrey Reynolds vs Ott., Sept. 22, Kelvin Anderson vs Edm., Oct. 25, Earl Lunsford at E Kelvin Anderson at Wpg., Aug. 14, Kelvin Anderson	Vpg., Nov. 2, 1975 IC, Nov. 5, 1961 2005 1998 dm., Oct. 15, 1960 1997
36 34 31 29 29 26 26 26 26	Lovell Coleman at Wpg, Aug, 12, Willie Burden vs W Earl Lunsford vs E Joffrey Reynolds vs Ott, Sept. 22, Kelvin Anderson vs Edm., Oct. 25, Earl Lunsford at E Kelvin Anderson at Wpg., Aug. 14, Kelvin Anderson at Harn., Oct. 11,	Vpg., Nov. 2, 1975 IC, Nov. 5, 1961 2005 1998 dm., Oct. 15, 1960 1997
36 34 31 29 29 26 26	Lovell Coleman at Wpg., Aug. 12, Willie Burden vs W Earl Lunsford vs E Joffrey Reynolds vs Ott., Sept. 22, Kelvin Anderson vs Edm., Oct. 25, Earl Lunsford at E Kelvin Anderson at Wpg., Aug. 14, Kelvin Anderson	Vpg., Nov. 2, 1975 IC, Nov. 5, 1961 2005 1998 dm., Oct. 15, 1960 1997 1998
36 34 31 29 29 26 26 26 26 26	Lovell Coleman at Wpg., Aug. 12, Willie Burden vs W Earl Lunsford vs E Joffrey Reynolds vs Ott., Sept. 22, Kelvin Anderson vs Edm., Oct. 25, Earl Lunsford at E Kelvin Anderson at Wpg., Aug. 14, Kelvin Anderson at Ham., Oct. 11, Kelvin Anderson vs Ham., Oct. 1, 1	Vpg., Nov. 2, 1975 CC, Nov. 5, 1961 2005 1998 dm., Oct. 15, 1960 1997 1998 999
36 34 31 29 29 26 26 26 26 26	Lovell Coleman at Wpg., Aug. 12, Willie Burden vs W Earl Lunsford vs B Softry Reynolds vs Ott., Sept. 22, Kelvin Anderson vs Edm., Oct. 25, Kelvin Anderson at Wpg., Aug. 14, Kelvin Anderson at Ham., Oct. 11, Kelvin Anderson vs Ham., Oct. 1, 10 ->CARD SEASO	Vpg., Nov. 2, 1975 C, Nov. 5, 1961 2005 1998 dm., Oct. 15, 1960 1997 1998 999 DNS
36 34 31 29 26 26 26 26 26 26 26 26 7	Lovell Coleman at Wpg, Aug. 12, Willie Burden vs W Earl Lunsford vs B Softrey Reynolds vs Ott., Sept. 22, Kelvin Anderson vs Edm., Oct. 25, Earl Lunsford at E Kelvin Anderson vs ham., Oct. 1, Kelvin Anderson vs ham., Oct. 1, 1 D-YARD SEASI ER Kelvin Anderson	Vpg., Nov. 2, 1975 IC, Nov. 5, 1961 2005 1998 dm., Oct. 15, 1960 1997 1998 999 DNS 1996-2002
36 34 31 29 26 26 26 26 26 26 26 26 26 7 6	Lovell Coleman at Wpg., Aug. 12, Willie Burden vs W Earl Lunsford vs E Joffrey Reynolds vs Ott., Sept. 22, Kelvin Anderson vs Edm., Oct. 25, Earl Lunsford at E Kelvin Anderson at Wpg., Aug. 14, Kelvin Anderson vs Ham., Oct. 1, 1 Selvin Anderson vs Ham., Oct. 1, 1 D-YARD SEASI ER Kelvin Anderson Joffrey Reynolds	Vpg., Nov. 2, 1975 C, Nov. 5, 1961 2005 1998 dm., Oct. 15, 1960 1997 1998 999 DNS 1996-2002 2005-11
36 34 31 29 26 26 26 26 26 26 26 26 7	Lovell Coleman at Wpg, Aug. 12, Willie Burden vs W Earl Lunsford vs B Softrey Reynolds vs Ott., Sept. 22, Kelvin Anderson vs Edm., Oct. 25, Earl Lunsford at E Kelvin Anderson vs ham., Oct. 1, Kelvin Anderson vs ham., Oct. 1, 1 D-YARD SEASI ER Kelvin Anderson	Vpg., Nov. 2, 1975 IC, Nov. 5, 1961 2005 1998 dm., Oct. 15, 1960 1997 1998 999 DNS 1996-2002
36 34 31 29 26 26 26 26 26 26 26 26 26 26 26 26 26	Lovell Coleman at Wpg., Aug. 12, Willie Burden vs W Earl Lunsford vs B Softrey Reynolds vs Ott., Sept. 22, Kelvin Anderson vs Edm., Oct. 25, Kelvin Anderson at Wpg., Aug. 14, Kelvin Anderson at Ham., Oct. 11, Kelvin Anderson ot Ham., Oct. 1, 1 ->YARD SEASI ER Kelvin Anderson Joffrey Reynolds Earl Lunsford	Vpg., Nov. 2, 1975 C, Nov. 5, 1961 2005 1998 dm., Oct. 15, 1960 1997 1998 999 DNS 1996-2002 2005-11 1956, 1959-63
36 34 31 29 29 26 26 26 26 26 26 26 26 26 26 26 26 3 3	Lovell Coleman at Wpg., Aug. 12, Willie Burden vs V Earl Lunsford vs E Soffrey Reynolds vs Ott., Sept. 22, Kelvin Anderson vs Edm., Oct. 25, Kelvin Anderson at Wpg., Aug. 14, Kelvin Anderson at Ham., Oct. 11, Kelvin Anderson at Ham., Oct. 11, Kelvin Anderson Joffrey Reynolds Earl Lunsford Joffrey Reynolds Lovell Coleman Jon Cornish	Vpg., Nov. 2, 1975 C, Nov. 5, 1961 2005 1998 dm., Oct. 15, 1960 1997 1998 999 DNS 1996-2002 2005-11 1956, 1959-63 1978-83 1978-83 1960-67 2007-14
36 34 31 29 29 26 26 26 26 26 26 26 26 26 26 26 26 3 3 2	Lovell Coleman at Wpg., Aug. 12, Willie Burden vs V Earl Lunsford vs B Soft, Sept. 22, Kelvin Anderson vs 6tm., Oct. 25, Earl Lunsford at E Kelvin Anderson at Wpg., Aug. 14, Kelvin Anderson at Ham., Oct. 11, Kelvin Anderson vs Ham., Oct. 11, Sept. Sept. 22, Kelvin Anderson Joffrey Reynolds Earl Lunsford Sykes Lovell Coleman Jon Cornish Willie Burden	Vpg., Nov. 2, 1975 C, Nov. 5, 1961 2005 1998 dm., Oct. 15, 1960 1997 1998 999 DNS 1996-2002 2005-11 1956, 1959-63 1978-83 1960-67 2007-14 1974-81
36 34 31 29 26 26 26 26 26 26 26 26 26 26 26 26 3 3 2 2 2	Lovell Coleman at Wpg, Aug. 12, Willie Burden vs V Earl Lunsford vs B Soft, Sept. 22, Kelvin Anderson vs Edm., oct. 25, Earl Lunsford at E Kelvin Anderson at Wpg, Aug. 14, Kelvin Anderson at Ham., oct. 11, Kelvin Anderson vs Ham., oct. 11, Seven Sept. 22, Kelvin Anderson Joffrey Reynolds Earl Lunsford James Sykes Lovel Coleman Jon Cornish Willie Burden Jerome Messam	Vpg., Nov. 2, 1975 C, Nov. 5, 1961 2005 1998 dm., Oct. 15, 1960 1997 1998 999 DNS 1996-2002 2005-11 1956, 1959-63 1978-83 1978-83 1960-67 2007-14
36 34 31 29 26 26 26 26 26 26 26 26 26 26 26 26 26	Lovell Coleman at Wpg., Aug. 12, Willie Burden vs V Earl Lunsford vs E Softrey Reynolds vs Ott., Sept. 22, Kelvin Anderson at Wpg., Aug. 14, Kelvin Anderson at Ham., Oct. 11, Kelvin Anderson vs Ham., Oct. 11, Kelvin Anderson Joffrey Reynolds Earl Lunsford James Sykes Lovell Coleman Jon Cornish Willie Burden Jarome Messam	Vpg., Nov. 2, 1975 C, Nov. 5, 1961 2005 1998 dm., Oct. 15, 1960 1997 1998 999 DNS 1996-2002 2005-11 1956, 1959-63 1978-83 1960-67 2007-14 1974-81 2015-17
36 34 31 29 26 26 26 26 26 26 26 26 26 26 26 26 26	Lovell Coleman at Wpg, Aug. 12, Willie Burden vs V Earl Lunsford vs B Soft, Sept. 22, Kelvin Anderson vs Edm., oct. 25, Earl Lunsford at E Kelvin Anderson at Wpg, Aug. 14, Kelvin Anderson at Ham., oct. 11, Kelvin Anderson vs Ham., oct. 11, Seven Sept. 22, Kelvin Anderson Joffrey Reynolds Earl Lunsford James Sykes Lovel Coleman Jon Cornish Willie Burden Jerome Messam	Vpg., Nov. 2, 1975 C, Nov. 5, 1961 2005 1998 dm., Oct. 15, 1960 1997 1998 999 DNS 1996-2002 2005-11 1956, 1959-63 1978-83 1960-67 2007-14 1974-81 2015-17
36 34 31 29 26 26 26 26 26 26 26 26 26 26 26 7 6 5 5 4 3 3 2 2 2 <i>CONS</i> 7 6	Lovell Coleman at Wpg, Aug. 12, Willie Burden vs V Earl Lunsford vs E Softrey Reynolds vs Ott., Sept. 22, Kelvin Anderson at Wpg., Aug. 14, Kelvin Anderson at Ham., Oct. 11, Kelvin Anderson vs Ham., Oct. 11, Kelvin Anderson Joffrey Reynolds Earl Lunsford James Sykes Lovell Coleman Jon Cornish Willie Burden Jerome Messam SECUTIVE SHAID SEASI Kelvin Anderson Joffrey Reynolds	Vpg., Nov. 2, 1975 C, Nov. 5, 1961 2005 1998 dm., Oct. 15, 1960 1997 1998 999 DNS 1996-2002 2005-11 1956, 1959-63 1960-67 2007-14 1974-81 2015-17 DNS 1996-2002 2005-10
36 34 31 29 26 26 26 26 26 26 26 26 26 26 26 26 26	Lovell Coleman at Wpg., Aug. 12, Willie Burden vs V Earl Lunsford vs E Soffrey Reynolds vs Ott., Sept. 22, Kelvin Anderson at Wpg., Aug. 14, Kelvin Anderson at Wpg., Aug. 14, Kelvin Anderson at Ham., Oct. 11, Kelvin Anderson at Ham., Oct. 11, Sept. 2007 Kelvin Anderson Joffrey Reynolds Earl Lunsford James Sykes Lovell Coleman Jon Cornish Willie Burden Jerome Messam SECUTIVE SHARD SEASI Kelvin Anderson Joffrey Reynolds Earl Lunsford	Vpg., Nov. 2, 1975 C, Nov. 5, 1961 2005 1998 dm., Oct. 15, 1960 1997 1998 999 DNS 1996-2002 2005-11 1956, 1959-63 1978-83 1960-67 2007-14 1974-81 2015-17 DNS 1996-2002 2005-10 1959-62
36 34 31 29 29 26 26 26 26 26 26 26 26 26 26 26 26 26	Lovell Coleman at Wpg., Aug. 12, Willie Burden vs V Earl Lunsford vs E Softrey Reynolds vs Ott., Sept. 22, Kelvin Anderson vs Gtm., Oct. 25, Earl Lunsford at E Kelvin Anderson at Wpg., Aug. 14, Kelvin Anderson at Ham., Oct. 11, Kelvin Anderson vs Ham., Oct. 11, Kelvin Anderson Joffrey Reynolds Earl Lunsford James Sykes Lovell Coleman Jon Cornish	Vpg., Nov. 2, 1975 C, Nov. 5, 1961 2005 1998 dm., Oct. 15, 1960 1997 1998 999 DNS 1996-2002 2005-11 1956, 1959-63 1978-83 1960-67 2007-14 1974-81 2015-17 DNS 1996-2002 2005-10 1959-62 2005-10
36 34 31 29 26 26 26 26 26 26 26 26 26 26 26 26 26	Lovell Coleman at Wpg., Aug. 12, Willie Burden vs V Earl Lunsford vs E Soffrey Reynolds vs Ott., Sept. 22, Kelvin Anderson at Wpg., Aug. 14, Kelvin Anderson at Wpg., Aug. 14, Kelvin Anderson at Ham., Oct. 11, Kelvin Anderson at Ham., Oct. 11, Sept. 2007 Kelvin Anderson Joffrey Reynolds Earl Lunsford James Sykes Lovell Coleman Jon Cornish Willie Burden Jerome Messam SECUTIVE SHARD SEASI Kelvin Anderson Joffrey Reynolds Earl Lunsford	Vpg., Nov. 2, 1975 C, Nov. 5, 1961 2005 1998 dm., Oct. 15, 1960 1997 1998 999 DNS 1996-2002 2005-11 1956, 1959-63 1978-83 1960-67 2007-14 1974-81 2015-17 DNS
36 34 31 29 26 26 26 26 26 7 6 5 4 3 3 2 2 2 CONE 7 6 4 3 3 2 2 2 CONE 7 6 4 3 3 2 2 3 3 3 2 2 5 5 4 3 3 3 2 2 5 5 5 5 5 5 5 5 5 5 5 5 5 5 5	Lovell Coleman at Wpg, Aug. 12, Willie Burden vs V Earl Lunsford vs E Softrey Reynolds vs Ott., Sept. 22, Kelvin Anderson at Wpg., Aug. 14, Kelvin Anderson at Wpg., Aug. 14, Kelvin Anderson at Ham., Oct. 11, Kelvin Anderson vs Ham., Oct. 11, Kelvin Anderson Joffrey Reynolds Earl Lunsford James Sykes Kelvin Anderson Jon Cornish Willie Burden Jerome Messam SECUTIVE Staft Space Staft Kelvin Anderson Joffrey Reynolds Earl Lunsford Jon Cornish Kelvin Anderson Joffrey Reynolds Earl Lunsford Jon Cornish Cornish Kelvin Anderson Joffrey Reynolds Earl Lunsford Jon Cornish Lovell Coleman James Sykes	Vpg., Nov. 2, 1975 C, Nov. 5, 1961 2005 1998 dm., Oct. 15, 1960 1997 1998 999 DNS 1996-2002 2005-11 1956, 1959-63 1960-67 2007-14 1974-81 2015-17 DNS 1996-2002 2005-10 1959-62 2005-10 1959-62 2007-14 1963-65
36 34 31 29 26 26 26 26 26 7 6 5 4 3 3 2 2 2 CONE 7 6 4 3 3 2 2 2 CONE 7 6 4 3 3 2 2 3 3 3 2 2 5 5 4 3 3 3 2 2 5 5 5 5 5 5 5 5 5 5 5 5 5 5 5	Lovell Coleman at Wpg., Aug. 12, Willie Burden vs V Earl Lunsford vs E Soffrey Reynolds vs Ott., Sept. 22, Kelvin Anderson at Wpg., Aug. 14, Kelvin Anderson at Wpg., Aug. 14, Kelvin Anderson at Ham., Oct. 11, Kelvin Anderson at Ham., Oct. 11, Kelvin Anderson at Ham., Oct. 11, Context Soff Kelvin Anderson Joffrey Reynolds Earl Lunsford James Sykes Security Security Security Security Security Security Security Security Security Sykes Kelvin Anderson Joffrey Reynolds Earl Lunsford James Sykes Kelvin Anderson Joffrey Reynolds Earl Lunsford Jon Cornish Willie Burden Jerome Messam Security Securi	Vpg., Nov. 2, 1975 C, Nov. 5, 1961 2005 1998 dm., Oct. 15, 1960 1997 1998 999 DNS 1996-2002 2005-11 1956, 1959-63 1978-83 1960-67 2007-14 1974-81 2015-17 DNS 1996-2002 2005-10 1959-62 2007-14 1959-62 2007-14 1963-65 1980-82
36 34 31 29 29 26 26 26 26 26 26 26 26 26 26	Lovell Coleman at Wpg., Aug. 12, Willie Burden vs V Earl Lunsford vs E Soffrey Reynolds vs Ott., Sept. 22, Kelvin Anderson at Wpg., Aug. 14, Kelvin Anderson at Wpg., Aug. 14, Kelvin Anderson at Ham., Oct. 11, Kelvin Anderson at Ham., Oct. 11, Kelvin Anderson at Ham., Oct. 11, Context Soff Kelvin Anderson Joffrey Reynolds Earl Lunsford James Sykes Security Security Security Security Security Security Security Security Security Sykes Kelvin Anderson Joffrey Reynolds Earl Lunsford James Sykes Kelvin Anderson Joffrey Reynolds Earl Lunsford Jon Cornish Willie Burden Jerome Messam Security Securi	Vpg., Nov. 2, 1975 C, Nov. 5, 1961 2005 1998 dm., Oct. 15, 1960 1997 1998 999 DNS 1996-2002 2005-11 1956, 1959-63 1960-67 2007-14 1974-81 2015-17 DNS 1996-2002 2005-10 1959-62 2005-10 1959-62 2007-14 1963-65

26	Lovell Coleman	1960-67
23	Kelvin Anderson	1996-2002
22	Willie Burden	1974-81
22	Jon Cornish	2007-15
18	James Sykes	1978-83
SEASO)N	
10	Willie Burden	1975
9	Jon Cornish	2013
9	Joffrey Reynolds	2009
8	Lovell Coleman	1964
8	Earl Lunsford	1961
7	Kelvin Anderson	2001
CUNG	ECUTIVE	
	ARD GAMES	
5	Jon Cornish	2013
5	Willie Burden	1975
4	Earl Lunsford	1961
4	Lovell Coleman	1964
4	Willie Burden	1975
4	Kelvin Anderson	2001
	EST RUSHING PLA	
89	Hugh McKinnis at Ssk., Ju	ly 3, 1971
89	Bill Van Burkleo at Edm., Sept. 6, 1971	
87	Lewis Walker at Ott., Sept.	14 1094
	Ed Buchanan at BC, Aug. 3	
86 85	Earl Lunsford	5, 1902
00		
05	vs Edm., Sept. 5, 1960 Lovell Coleman	
85	at Ham., Sept. 15, 1964	
85	Tommy Stevens	
00	vs Ssk., Oct . 29, 2022	
TOUR		
	HDOWNS	
CAREE		0 1050 00
55		6, 1959-63
53	Joffrey Reynolds	2004-11
52 45	Kelvin Anderson	1996-2002 1978-83
	James Sykes	
44	Jon Cornish	2007-15
41	Lovell Coleman	1960-67
39 35		99, 2005-11
	Doug Flutie Willie Burden	1992-95
32 24	Jeff Garcia	1974-81
24	Drew Tate	1994-98 2009-16
24	Jerry Keeling	1961-72
20	Jerome Messam	2015-17
19	Ka'Deem Carey	2013-17 2019-22
SEASC		2010 22
14	Tony Stewart	1994
13	Earl Lunsford	1960
13	Lovell Coleman	1963
13	James Sykes	1978
12	Jon Cornish	2013
11	James Sykes	1982
11	Doug Flutie	1992
11	Doug Flutie	1993
11	Joffrey Reynolds	2009
11 11	Henry Burris	2009
11	Jon Cornish Jerome Messam	2012 2016
10	Earl Lunsford	1959
10	Earl Lunsford	1959
10	Lovell Coleman	1964
10	Willie Burden	1975
10	James Sykes	1980
10	Keyvan Jenkins	1991
10	Kelvin Anderson	1996
10	Joffrey Reynolds	2008
10	Drew Tate	2014
10 CAME	Ka'Deem Carey	2022
GAME 5	Earl Lunsford at Edm., Sep	nt 3 1962
4	Jon Cornish vs Ssk., Aug.	
4	Tommy Stevens	-, 2010
	vs Ssk., Oct. 29, 2022	
3	17 tied at 3; most recent -	
	Jerome Messam vs Ham.,	
	July 29, 2017	

July 29, 2017

PASSING

INDIVIDUAL RECORDS

YARD CAREE		
	Bo Levi Mitchell	2012-22
	Henry Burris	1997-99, 2005-11
	Doug Flutie	1992-95
	Peter Liske	1966-68, 1973-74
	Jeff Garcia	1994-98
13,300	Jerry Keeling	1961-72
11,867	Marcus Crandell	2001-04
11,810	Eagle Day	1961-66
10,347	Danny Barrett	1983-85, 1989-91,
		1996
	Dave Dickenson	1997-2000, 2008
	Keith Spaith	1948-54
	Ken Johnson	1978-81
7,063	John Hufnagel Rick Johnson	1976-79
		1985-88
	Kevin Glenn Biek Wormon	2012-13
6,688 SEASC	Rick Worman	1986-88, 1990
	Doug Flutie	1993
	Doug Flutie	1992
	Doug Flutie	1994
5 385	Bo Levi Mitchell	2016
5,124	Bo Levi Mitchell	2018
	Henry Burris	2008
		2010
4,831	Henry Burris	2009
4,700	Henry Burris Henry Burris Bo Levi Mitchell	2017
4,636	Dave Dickenson	2000
4,573	Jeff Garcia	1997
4,479	Peter Liske	1967
	Henry Burris	2006
4,551	Bo Levi Mitchell Rick Johnson	2015
		1986
	Peter Liske	1968
	Henry Burris	2005
4,279 4,276	Henry Burris Jeff Garcia	2007 1998
4,276	Jeff Garcia	1996
	Kevin Glenn	2012
	Marcus Crandell	2002
	Henry Burris	2011
3,453	Danny Barrett	1991
3,407	Marcus Crandell	2001
3,389	Bo Levi Mitchell	2014
	Jeff Garcia	1995
	Jerry Keeling	1969
	Eagle Day	1963
3,060	Joe Kapp	1960
3,048		1999
	Rick Worman	1987
3,019 GAME	Ken Johnson	1980
556	Doug Flutie at Ott	Δυσ 6 1993
553		k., Sept. 29, 1968
547	Doug Flutie at Ssl	
546	Jeff Garcia vs Edr	
491	Bo Levi Mitchell	
	at Edm., Sept. 8,	2018
487	Doug Flutie at Ssl	k., July 7, 1992
481	Doug Flutie at Wp	
479	Henry Burris at Ed	dm., Aug. 13, 2009
477	Doug Flutie vs To	r., July 28, 1993
476	Dave Dickenson	
	at Ssk., July 28, 2	2000
464	Bo Levi Mitchell	
	at Mtl., Oct. 5, 20)19
457	Dave Dickenson	
454	at Edm., Sept. 10	, 1999
454	Dave Dickenson	2000
452	vs Wpg., Aug. 16 Bo Levi Mitchell	, 2000
402	Bo Levi Mitchell vs Wpg., Aug. 25	2018
447	Doug Flutie	, 2010
	at Sacramento, Ji	ulv 17, 1993
446		Ott., Aug. 22, 1990
-	,	, , , , , , , , , , , , , , , , , , , ,

445 Jeff Garcia

- at Birmingham, Aug. 26, 1995
- 435 Jeff Garcia at Ssk., June 23, 1996
- 434 Don Klosterman
 - at Ssk., Sept. 10, 1955

ATTEMPTS CARFER

CAREE	:R	
	Bo Levi Mitchell	2012-22
3,677	Henry Burris	1997-99, 2005-11
	Doug Flutie	1992-95 1994-98
2,024 1,971	Jeff Garcia Peter Liske	1994-98
1,788	Jerry Keeling	1960-66, 1973-74
	Marcus Crandell	2001-04
	Eagle Day	1961-66
1,289	Danny Barrett	1983-85, 1989-91,
1,200	buility burrott	1996
1,166	Keith Spaith	1948-54
1,079	Ken Johnson	1978-81
1,050	Rick Johnson	1985-88
1,007	Dave Dickenson	1997-2000, 2008
921	John Hufnagel	1976-79
830	Rick Worman	1986-88, 1990
SEASC	DN	
703	Doug Flutie	1993
688	Doug Flutie	1992
659	Doug Flutie	1994
606	Bo Levi Mitchell	2016
604	Rick Johnson	1986
591	Henry Burris	2008
585	Bo Levi Mitchell	2018
571 566	Henry Burris	2009 1997
200 559	Jeff Garcia Henry Burris	2010
555	Bo Levi Mitchell	2010
554	Jeff Garcia	1998
546	Bo Levi Mitchell	2017
537	Henry Burris	2006
537	Jeff Garcia	1996
516	Marcus Crandell	2002
508	Peter Liske	1967
493	Dave Dickenson	2000
487	Kevin Glenn	2012
471	Henry Burris	2007
442	Henry Burris	2011
438	Peter Liske	1968
438	Danny Barrett	1991
435	Henry Burris	2005
417	Bo Levi Mitchell	2014
415	Bo Levi Mitchell	2019
411	Jerry Keeling	1969
GAME		
63 59	Doug Flutie at Ssk Marcus Crandell	., Aug. 7, 1992
55	at Edm., Sept. 10,	2004
57	Danny Barrett vs I	3C, Aug. 8, 1991
56	Doug Flutie at Ssk	., Oct. 23, 1993
52 52	Doug Flutie vs Tor Jeff Garcia at Mtl.	., July 7, 1993
52 51	Doug Flutie at Wp	a., Aug. 13, 1997
51	Marcus Crandell	
	vs Ham., July 4, 2	004
50 50)tt., July 29, 2004
50 49	Bo Levi Mitchell a Ken Johnson at B	t Mtl., July 14, 2017 C. Aug. 29, 1981
49 49	Doug Flutie vs Edi	n., Sept. 6, 1993
49	Doug Flutie	
	vs Baltimore, Aug	
48 48	Peter Liske at Edn	
	Doug Flutie at Edr	n., Aug. 28, 1992
	LISVE LIICKENSON	
	Dave Dickenson at Wpg., July 14, 3	2000
48 48 48	at Wpg., July 14, 3 Bo Levi Mitchell at Ott., June 23, 2	

- Danny Barrett vs Ott., Aug. 22, 1990 Doug Flutie vs BC, July 21, 1995 47 47
- 47 Troy Kopp vs Edm., Sept. 4, 2000
- 46 Henry Burris vs Edm., July 23, 2011
- 46 Bo Levi Mitchell at Edm., Sept. 8, 2018

COMPLETIONS

CARE	FR	
2,496	Bo Levi Mitchell	2012-22
2,267	Henry Burris	1997-99, 2005-11
1,438	Doug Flutie	1992-95
1,250	Jeff Garcia	1994-98
1,145	Peter Liske	1966-68, 1973-74
935	Jerry Keeling	1961-72
864	Marcus Crandell	2001-04
818	Eagle Day	1961-66
678	Danny Barrett	1983-85, 1989-91,
		1996
656	Dave Dickenson	1997-2000, 2008
620	Ken Johnson	1978-81
555	Keith Spaith	1948-54
548	Kevin Glenn	2012-13
508	John Hufnagel	1976-79
5EAS 416		1993
410	Doug Flutie Bo Levi Mitchell	2016
403	Doua Flutie	1994
403 396	Doug Flutie	1994
390 381	Henry Burris	2008
370	Henry Burris	2000
364	Bo Levi Mitchell	2010
356	Bo Levi Mitchell	2013
354	Jeff Garcia	1997
349	Jeff Garcia	1998
349	Bo Levi Mitchell	2017
339	Henry Burris	2009
325	Kevin Glenn	2012
317	Dave Dickenson	2000
315	Jeff Garcia	1996
305	Henry Burris	2006
303	Peter Liske	1967
302	Rick Johnson	1986
285	Henry Burris	2007
281	Henry Burris	2011
274	Bo Levi Mitchell	2019
271	Peter Liske	1968
268	Marcus Crandell	2002
265	Henry Burris	2005
GAME		
37 34	Doug Flutie at Ssl	
34 34	Ken Johnson at B Doug Flutie vs Tor	r. July 28, 1993
34	Marcus Crandell	., ouly 20, 1000
	at Edm., Sept. 10	, 2004
34	Bo Levi Mitchell a	t Mtl., July 14, 2017
33	Peter Liske vs BC	, Oct. 26, 1968
33 33	Jeff Garcia vs Edr Jeff Garcia at Ssk	
33		t Tor., Sept. 20, 2019
32	Gerry Dattilio vs T	
32	Danny Barrett vs	BC, Aug. 8, 1991
32	Doug Flutie vs Ed	m, Sept. 7, 1992
32	Doug Flutie vs Baltimore, Aug	6 1005
τοιι	CHDOWN PAS	
CARE		
203	Henry Burris	1997-99, 2005-11
188	Bo Levi Mitchell	2012-22
140 111	Doug Flutie Jeff Garcia	1992-95 1994-98
106	Peter Liske	1966-68, 1973-74
89	lerry Keeling	1961-72

89

68

Jerry Keeling

Danny Barrett

1961-72

1996

1983-85, 1989-91,

64 61	Dave Dickenson Eagle Dav	1997-2000, 2008 1961-66
58	Ken Johnson	1978-81
57	Marcus Crandell	2001-04
49	Keith Spaith	1948-54
43	Kevin Glenn	2012-13
42	Rick Johnson	1985-88
40	John Hufnagel	1976-79
39 39	Joe Kapp Rick Worman	1959-61 1986-88, 1990
SEAS		1900-00, 1990
48	Doug Flutie	1994
44	Doug Flutie	1993
40	Peter Liske	1967
39	Henry Burris	2008
38	Henry Burris	2010
36	Dave Dickenson	2000
35	Bo Levi Mitchell	2018
34	Henry Burris	2007
33	Jeff Garcia	1997
32	Bo Levi Mitchell	2016
32	Doug Flutie	1992
31	Peter Liske	1968
31	Rick Johnson	1986
28	Jeff Garcia	1998
26	Marcus Crandell	2002
26	Bo Levi Mitchell	2015
25	Kevin Glenn	2012
25	Jeff Garcia	1995
25	Jeff Garcia	1996
23	Henry Burris	2005
23	Henry Burris	2006
23	Bo Levi Mitchell	2017
GAME		og., Oct. 15, 1967
6		og., July 23, 1994
6		m., Sept. 4, 1995
6	Dave Dickenson	
	at Ssk., July 28, 3	
5	Doug Flutie at Wp	og., Aug. 3, 1993
5	Doug Flutie vs Shreveport, Oo	+ 21 100/
5	Dave Dickenson	
	at Wpg., July 24,	1998
5	Jeff Garcia at BC	, Aug. 20, 1998
5	Marcus Crandell	
5	at Wpg., Aug. 23	
5		sk., Sept. 15, 2007 Itl., Sept. 12, 2008
5		/pg., Oct. 18, 2008
гом	PLETION PER	
	ER (MIN. 100 AT	
72.6	Nick Arbuckle	2018-19
71.1	Jake Maier	2021-22
66.7	Kevin Glenn	2012-13
66.4	Drew Tate	2009-16
65.1	Dave Dickenson	1997-2000, 2008
64.6	Bo Levi Mitchell	2012-22
63.9	Mike McCoy	1999
63.6	Kevin Feterik	2001-03
63.4	Ben Sankey	2000-02, 2007-08
61.8	Jeff Garcia	1994-98
61.6	Henry Burris	1997-99, 2005-11
60.4	Doug Flutie	1992-95
58.8	Eagle Day	1961-66
58.6	Joe Barnes	1985
58.1	Peter Liske	1966-68, 1973-74
SEAS		
74.7	Jake Maier	207/277, 2022
73.1	Nick Arbuckle	174/238, 2019
68.0	Bo Levi Mitchell	412/606, 2016
67.1	Doug Flutie	223/332, 1995
66.7	Kevin Glenn	325/487, 2012

00.0	14 1 01	000/005 0010
66.6	Kevin Glenn	223/335, 2013
66.2	Henry Burris	370/559, 2010
66.0	Bo Levi Mitchell	274/415, 2019
65.6	Bo Levi Mitchell	555/364, 2015
64.9	Bo Levi Mitchell	211/325, 2021
64.6	Bo Levi Mitchell	264/417, 2014
64.5	Henry Burris	381/591, 2008
64.3	Dave Dickenson	317/493, 2000
64.0	Kevin Feterik	119/186, 2003
63.9	Drew Tate	101/158, 2011
63.9	Mike McCoy	117/183, 1999
63.9	Bo Levi Mitchell	349/546, 2017
63.8	Dave Dickenson	219/343, 1999
63.6	Henry Burris	281/442, 2011
63.2	Jeff Garcia	230/364, 1995
63.0	Jeff Garcia	349/554, 1998
62.5	Jeff Garcia	354/566, 1997
GAME	(MIN. 10 ATTEMP	S)
90.9	Bo Levi Mitchell, 20/2	2
	at Tor., June 23, 2018	
87.9	Bo Levi Mitchell, 29/3	
	at Wpg., July 26, 201	
86.4	Nick Arbuckle, 19/22	
	at Ssk., July 6, 2019	
86.1	Nick Arbuckle, 31/36	
	vs Mtl., Aug. 17, 2019	1
85.0	Mike McCoy, 17/20	
	at Tor., Oct. 9, 1999	
84.0	Henry Burris, 21/25	
	vs Wpg., Oct. 30, 200	15
82.9	Henry Burris, 29/35	
	at Edm, Sept. 10, 201	0
82.1	Jake Maier, 23/28	
	at Wpg., Aug. 25, 20)22
81.8	Jake Maier, 27/33	_
	at BC, Sept. 24, 202	
81.3	Marcus Crandell, 13/	
01.2	vs Mtl., July 19, 2003 Jake Maier, 13/16	
81.3		22
	vs Ssk., Oct. 29, 20	22
81.1	vs Ssk., Oct. 29, 20 Nick Arbuckle, 30/37	22
81.1	vs Ssk., Oct. 29, 20 Nick Arbuckle, 30/37 at Ott., July 25, 2019	
	vs Ssk., Oct. 29, 20 Nick Arbuckle, 30/37 at Ott., July 25, 2019 Bo Levi Mitchell, 23/2	9
81.1 79.3	vs Ssk., Oct. 29, 20 Nick Arbuckle, 30/37 at Ott., July 25, 2019 Bo Levi Mitchell, 23/2 vs Ssk., Oct. 11, 2019	9
81.1	vs Ssk., Oct. 29, 20 Nick Arbuckle, 30/37 at Ott., July 25, 2019 Bo Levi Mitchell, 23/2 vs Ssk., Oct. 11, 2019 Bo Levi Mitchell, 19/2	9
81.1 79.3	vs Ssk., Oct. 29, 20 Nick Arbuckle, 30/37 at Ott., July 25, 2019 Bo Levi Mitchell, 23/2 vs Ssk., Oct. 11, 2019 Bo Levi Mitchell, 19/2 at Tor., Aug. 3, 2017	9 9 4
81.1 79.3 79.2	vs Ssk., Oct. 29, 20 Nick Arbuckle, 30/37 at Ott., July 25, 2019 Bo Levi Mitchell, 23/2 vs Ssk., Oct. 11, 2019 Bo Levi Mitchell, 19/2 at Tor., Aug. 3, 2017 Kevin Glenn, 15/19 at	9 9 4
81.1 79.3 79.2 78.9	vs Ssk., Oct. 29, 20 Nick Arbuckle, 30/37 at Ott., July 25, 2019 Bo Levi Mitchell, 23/2 vs Ssk., Oct. 11, 2019 Bo Levi Mitchell, 19/2 at Tor., Aug. 3, 2017	9 9 4
81.1 79.3 79.2 78.9	vs Ssk., Oct. 29, 20 Nick Arbuckle, 30/37 at Ott., July 25, 2019 Bo Levi Mitchell, 23/2 vs Ssk., Oct. 11, 2019 Bo Levi Mitchell, 19/2 at Tor., Aug. 3, 2017 Kevin Glenn, 15/19 at Henry Burris, 15/19	9 4 Tor., July 7, 2012
81.1 79.3 79.2 78.9 78.9	vs Ssk., Oct. 29, 20 Nick Arbuckle, 30/37 at Ott., July 25, 2019 Bo Lewi Mitchell, 23/2 vs Ssk., Oct. 11, 2015 Bo Levi Mitchell, 19/2 at Tor., Aug. 3, 2017 Kevin Glenn, 15/19 at Henry Burris, 15/19 vs Ssk., Oct. 1, 2011	9 4 Tor., July 7, 2012
81.1 79.3 79.2 78.9 78.9 78.9 78.9 78.6	vs Ssk., Oct. 29, 20 Nick Arbuckle, 30/37 at Ott., July 25, 2019 Bo Levi Mitchell, 23/2 vs Ssk., Oct. 11, 2015 Bo Levi Mitchell, 19/2 at Tor., Aug. 3, 2017 Kevin Glenn, 15/19 at Henry Burris, 15/19 vs Ssk., Oct. 1, 2011	9 4 Tor., July 7, 2012
81.1 79.3 79.2 78.9 78.9 78.9	vs Ssk., Oct. 29, 20 Nick Arbuckle, 30/37 at Ott., July 25, 2019 Bo Levi Mitchell, 23/2 vs Ssk., Oct. 11, 2015 Bo Levi Mitchell, 19/2 at Tor., Aug. 3, 2017 Kevin Glenn, 15/19 at Henry Burris, 15/19 vs Ssk., Oct. 1, 2011 Henry Burris, 15/19 at Mtl., July 12, 2013 Bo Levi Mitchell, 25/3	9 4 Tor., July 7, 2012 t BC, Oct. 8, 2011 2
81.1 79.3 79.2 78.9 78.9 78.9 78.6 78.1	vs Ssk., Oct. 29, 20 Nick Arbuckle, 30/37 at Ott., July 25, 2019 Bo Levi Mitchell, 23/2 vs Ssk., Oct. 11, 2015 Bo Levi Mitchell, 19/2 at Tor., Aug. 3, 2017 Kevin Glenn, 15/19 at Henry Burris, 15/19 vs Ssk., Oct. 1, 2011 Henry Burris, 15/19 at Kevin Glenn, 22/28 at MtL, July 12, 2013 Bo Levi Mitchell, 25/2 vs Edm., Sept. 5, 201	9 4 Tor., July 7, 2012 t BC, Oct. 8, 2011 2
81.1 79.3 79.2 78.9 78.9 78.9 78.9 78.6	vs Ssk., 0ct. 29, 20 Nick Arbuckle, 30/37 at 0tt., July 25, 2019 Bo Levi Mitchell, 23/2 vs Ssk., 0ct. 11, 2015 Bo Levi Mitchell, 19/2 at Tor., Aug. 3, 2017 Kevin Glenn, 15/19 at Henry Burris, 15/19 vs Ssk., 0ct. 1, 2011 Henry Burris, 15/19 ak Kevin Glenn, 2/28 at Mtl., July 12, 2013 Bo Levi Mitchell, 5/2, vs Edm., Sept. 5, 201 Jake Maier, 14/18	9 4 Tor., July 7, 2012 t BC, Oct. 8, 2011 2 6
 81.1 79.3 79.2 78.9 78.9 78.6 78.1 77.8 	vs Ssk., Oct. 29, 20 Nick Arbuckle, 30/37 at Ott., July 25, 2019 Bo Levi Mitchell, 23/2 vs Ssk., Oct. 11, 2015 Bo Levi Mitchell, 19/2 at Tor., Aug. 3, 2017 Kevin Glenn, 15/19 at Henry Burris, 15/19 vs Ssk., Oct. 1, 2011 Henry Burris, 15/19 at Mtl., July 12, 2013 Bo Levi Mitchell, 25/3 vs Edm., Sept. 5, 201 Jake Maier, 14/18 at Tor., Aug. 20, 202	9 4 Tor., July 7, 2012 t BC, Oct. 8, 2011 2 6 2
81.1 79.3 79.2 78.9 78.9 78.9 78.6 78.1	vs Ssk., Oct. 29, 20 Nick Arbuckle, 30/37 at 0tt., July 25, 2019 Bo Levi Mitchell, 23/2 vs Ssk., Oct. 11, 2015 Bo Levi Mitchell, 19/2 at Tor., Aug. 3, 2017 Kevin Glenn, 15/19 at Henry Burris, 15/19 vs Ssk., Oct. 1, 2011 Henry Burris, 15/19 at Mtl., July 12, 2013 Bo Levi Mitchell, 25/3 vs Edm., Sept. 5, 201 Jake Maier, 14/18 at Tor., Aug. 20, 202 Bo Levi Mitchell, 27/3	9 4 Tor., July 7, 2012 t BC, Oct. 8, 2011 2 6 5
 81.1 79.3 79.2 78.9 78.9 78.6 78.1 77.8 	vs Ssk., Oct. 29, 20 Nick Arbuckle, 30/37 at Ott., July 25, 2019 Bo Levi Mitchell, 23/2 vs Ssk., Oct. 11, 2015 Bo Levi Mitchell, 19/2 at Tor., Aug. 3, 2017 Kevin Glenn, 15/19 at Henry Burris, 15/19 vs Ssk., Oct. 1, 2011 Henry Burris, 15/19 at Mtl., July 12, 2013 Bo Levi Mitchell, 25/3 vs Edm., Sept. 5, 201 Jake Maier, 14/18 at Tor., Aug. 20, 202	9 4 Tor., July 7, 2012 t BC, Oct. 8, 2011 2 6 5
 81.1 79.3 79.2 78.9 78.9 78.6 78.1 77.8 77.1 	vs Ssk., Oct. 29, 20 Nick Arbuckle, 30/37 at 0tt., July 25, 2019 Bo Levi Mitchell, 23/2 vs Ssk., Oct. 11, 2015 Bo Levi Mitchell, 19/2 at Tor., Aug. 3, 2017 Kevin Glenn, 15/19 at Henry Burris, 15/19 vs Ssk., Oct. 1, 2011 Henry Burris, 15/19 at Mtl., July 12, 2013 Bo Levi Mitchell, 25/3 vs Edm., Sept. 5, 201 Jake Maier, 14/18 at Tor., Aug. 20, 202 Bo Levi Mitchell, 27/3	9 4 Tor., July 7, 2012 18C, Oct. 8, 2011 2 6 5 15
 81.1 79.3 79.2 78.9 78.9 78.6 78.1 77.8 77.1 	vs Ssk., 0ct. 29, 20 Nick Arbuckle, 30/37 at 0tt., July 25, 2019 Bo Levi Mitchell, 23/2 vs Ssk., 0ct. 11, 2015 Bo Levi Mitchell, 19/2 at Tor., Aug. 3, 2017 Kevin Glenn, 15/19 at Henry Burris, 15/19 vs Ssk., 0ct. 1, 2011 Henry Burris, 15/19 so Levi Mitchell, 5/2 st Mtl., July 12, 2013 Bo Levi Mitchell, 5/2 Bo Levi Mitchell, 5/2 Bo Levi Mitchell, 5/2 Bo Levi Mitchell, 27/3 Bo Levi Mitchell, 27/3 Bo Levi Mitchell, 27/3	9 4 Tor., July 7, 2012 18C, Oct. 8, 2011 2 6 5 15
 81.1 79.3 79.2 78.9 78.9 78.6 78.1 77.8 77.1 INTE 	vs Ssk., 0ct. 29, 20 Nick Arbuckle, 30/37 at 0tt., July 25, 2019 Bo Levi Mitchell, 23/2 vs Ssk., 0ct. 11, 2015 Bo Levi Mitchell, 19/2 at Tor., Aug. 3, 2017 Kevin Glenn, 15/19 at Henry Burris, 15/19 vs Ssk., 0ct. 1, 2011 Henry Burris, 15/19 so Levi Mitchell, 5/2 st Mtl., July 12, 2013 Bo Levi Mitchell, 5/2 Bo Levi Mitchell, 5/2 Bo Levi Mitchell, 5/2 Bo Levi Mitchell, 27/3 Bo Levi Mitchell, 27/3 Bo Levi Mitchell, 27/3	9 4 Tor., July 7, 2012 18C, Oct. 8, 2011 2 6 5 15
81.1 79.3 79.2 78.9 78.9 78.6 78.1 77.8 77.1	vs Ssk., Oct. 29, 20 Nick Arbuckle, 30/37 at Ott., July 25, 2019 Bo Levi Mitchell, 23/2 vs Ssk., Oct. 11, 2015 Bo Levi Mitchell, 19/2 at Tor., Aug. 3, 2017 Kevin Glenn, 15/19 at Henry Burris, 15/19 vs Ssk., Oct. 1, 2011 Henry Burris, 15/19 at Mtl., July 12, 2013 Bo Levi Mitchell, 25/3 vs Edm., Sept. 5, 201 Jake Maier, 14/18 at Tor., Aug. 20, 202 Bo Levi Mitchell, 27/3 at Wpg., Sept. 25, 20 RCEPTIONS TH ER Jerry Keeling	9 4 Tor., July 7, 2012 t BC, Oct. 8, 2011 2 6 5 15 ROWN
81.1 79.3 79.2 78.9 78.9 78.6 78.1 77.8 77.1 INTE CAREL 127	vs Ssk., Oct. 29, 20 Nick Arbuckle, 30/37 at Ott., July 25, 2019 Bo Levi Mitchell, 23/2 vs Ssk., Oct. 11, 2015 Bo Levi Mitchell, 19/2 at Tor., Aug. 3, 2017 Kevin Glenn, 15/19 at Henry Burris, 15/19 vs Ssk., Oct. 1, 2011 Henry Burris, 15/19 vs Ssk., Oct. 1, 2011 Henry Burris, 15/19 at Mtl., July 12, 2013 Bo Levi Mitchell, 5/27 Jake Maier, 14/18 at Tor., Aug. 20, 200 Bo Levi Mitchell, 27/3 at Wpg., Sept. 25, 20 RCEPTIONS TH En Jerry Keeling Henry Burris 1	9 4 Tor., July 7, 2012 t BC, Oct. 8, 2011 2 6 5 5 5 5 5 5 5 5 5 5 5 5 5 5 5 5 5 5
81.1 79.3 79.2 78.9 78.9 78.9 78.6 78.1 77.8 77.1 INTE <u>CARE</u> 127 111 101 89	vs Ssk., Oct. 29, 20 Nick Arbuckle, 30/37 at Ott., July 25, 2019 Bo Levi Mitchell, 23/2 vs Ssk., Oct. 11, 2015 Bo Levi Mitchell, 19/2 at Tor., Aug. 3, 2017 Kevin Glenn, 15/19 at Kevin Glenn, 15/19 us Kevin Glenn, 22/28 at Mtl., July 12, 2013 Bo Levi Mitchell, 25/3 vs Edm., Sept. 5, 201 Bo Levi Mitchell, 27/3 at Wpg., Sept. 25, 20 RCEPTIONS TH ER Jerry Keeling Henry Burris 1 Peter Liske 19 Bo Levi Mitchell	9 4 Tor., July 7, 2012 LBC, Oct. 8, 2011 2 6 2 2 5 5 15 ROWN 1961-72 997-99, 2005-11 366-68, 1973-74 2012-22
81.1 79.3 79.2 78.9 78.9 78.6 78.1 77.8 77.1 INTEE CAREI 127 111 101 89 86	vs Ssk., Oct. 29, 20 Nick Arbuckle, 30/37 at Ott., July 25, 2019 Bo Levi Mitchell, 23/2 vs Ssk., Oct. 11, 2015 Bo Levi Mitchell, 19/2 at Tor., Aug. 3, 2017 Kevin Glenn, 15/19 at Henry Burris, 15/19 vs Ssk., Oct. 1, 2011 Henry Burris, 15/19 vs Edm., Sept. 5, 201 Jake Maier, 14/18 at Tor., Aug. 20, 202 Bo Levi Mitchell, 27/3 Bo Levi Mitchell, 27/3 Bo Levi Mitchell, 27/3 Jerry Keeling Henry Burris 1 Peter Liske 19 Bo Levi Mitchell	9 4 Tor., July 7, 2012 tBC, Oct. 8, 2011 2 6 5 5 5 5 5 5 5 5 5 5 5 5 5 5 5 5 5 5
81.1 79.3 79.2 78.9 78.9 78.6 78.1 77.8 77.1 INTEE [227 111 101 89 86 71	vs Ssk., Oct. 29, 20 Nick Arbuckle, 30/37 at Ott., July 25, 2019 Bo Levi Mitchell, 23/2 vs Ssk., Oct. 11, 2015 Bo Levi Mitchell, 19/2 at Tor., Aug. 3, 2017 Kevin Glenn, 15/19 at Very Ssk., Oct. 1, 2011 Henry Burris, 15/19 vs Ssk., Oct. 1, 2011 Henry Burris, 15/19 vs Sck., Oct. 1, 2013 Bo Levi Mitchell, 27/3 at Mtl., July 12, 2013 Bo Levi Mitchell, 27/3 at Wpg., Sept. 25, 201 RCEPTIONS TH ER Jerry Keeling Henry Burris 1 Peter Liske 11 Bo Levi Mitchell Keith Spaith Doug Flutie	9 4 Tor., July 7, 2012 t BC, Oct. 8, 2011 2 6 5 5 5 5 5 5 5 5 5 5 5 5 5 5 5 5 5 5
81.1 79.3 79.2 78.9 78.9 78.9 78.6 78.1 77.8 77.1 INTE CARE 127 111 101 89 86 71 60	vs Ssk., Oct. 29, 20 Nick Arbuckle, 30/37 at Ott., July 25, 2019 Bo Levi Mitchell, 23/2 vs Ssk., Oct. 11, 2015 Bo Levi Mitchell, 19/2 at Tor., Aug. 3, 2017 Kevin Glenn, 15/19 at Kevin Glenn, 15/19 at Kevin Glenn, 22/28 at Mtl., July 12, 2013 Bo Levi Mitchell, 25/3 vs Edm., Sept. 5, 201 Jake Maier, 14/18 at Tor., Aug. 20, 202 Bo Levi Mitchell, 27/3 at Wpg., Sept. 25, 200 RCEPTIONS TH ER Jerry Keeling Henry Burris 1 Peter Liske 19 Bo Levi Mitchell Keith Spaith Doug Flutie Marcus Crandell	9 4 Tor., July 7, 2012 4 BC, Oct. 8, 2011 2 6 2 5 5 5 7 8 7 9 7 9 9 7 9 2 0 5 1 9 7 9 7 9 2 0 5 1 9 7 7 7 7 7 7 7 7 7 7 7 7 7
81.1 79.3 79.2 78.9 78.9 78.9 78.6 78.1 77.8 77.1 INTEE CAREL 127 111 101 89 86 71 60 57	vs Ssk., Oct. 29, 20 Nick Arbuckle, 30/37 at Ott., July 25, 2019 Bo Levi Mitchell, 23/2 vs Ssk., Oct. 11, 2016 Bo Levi Mitchell, 19/2 at Tor., Aug. 3, 2017 Kevin Glenn, 15/19 at Henry Burris, 15/19 vs Ssk., Oct. 1, 2011 Henry Burris, 15/19 vs Ssk., Oct. 1, 2011 Henry Burris, 15/19 at Mtl., July 12, 2013 Bo Levi Mitchell, 27/3 at Wpg., Sept. 5, 201 RCEPTIONS TH En Jerry Keeling Henry Burris 1 Peter Liske 1 Bo Levi Mitchell Keith Spaith Doug Flutie Marcus Crandell Rick Johnson	9 4 Tor., July 7, 2012 t BC, Oct. 8, 2011 2 6 2 2 5 5 5 5 5 ROWN 1961-72 997-99, 2005-11 366-68, 1973-74 2012-22 1948-54 1992-95 2001-04 1985-88
81.1 79.3 79.2 78.9 78.9 78.6 78.1 77.8 77.1 INTEE CAREL 127 111 101 89 86 71 60 57 56	vs Ssk., Oct. 29, 20 Nick Arbuckle, 30/37 at Ott., July 25, 2019 Bo Levi Mitchell, 23/2 vs Ssk., Oct. 11, 2015 Bo Levi Mitchell, 19/2 at Tor., Aug. 3, 2017 Kevin Glenn, 15/19 at Kevin Glenn, 15/19 at Kevin Glenn, 22/28 at Mtl., July 12, 2013 Bo Levi Mitchell, 5/20 Bo Levi Mitchell, 27/3 at Mpg., Sept. 25, 201 RCEPTIONSTH ER Jerry Keeling Henry Burris 1 Peter Liske 1! Bo Levi Mitchell Keith Spaith Doug Flutie Marcus Crandell Rick Johnson Eagle Day	9 4 Tor., July 7, 2012 t BC, Oct. 8, 2011 2 6 5 5 5 5 5 5 5 5 5 5 5 5 5 5 5 5 5 5
81.1 79.3 79.2 78.9 78.9 78.6 78.1 77.8 77.1 177.8 77.1 101 89 86 60 57 56 52	vs Ssk., Oct. 29, 20 Nick Arbuckle, 30/37 at Ott., July 25, 2019 Bo Levi Mitchell, 23/2 vs Ssk., Oct. 11, 2015 Bo Levi Mitchell, 19/2 at Tor., Aug. 3, 2017 Kevin Glenn, 15/19 vs Ssk., Oct. 1, 2011 Henry Burris, 15/19 vs Ssk., Oct. 1, 2011 Henry Burris, 15/19 vs Ssk., Oct. 1, 2011 Henry Burris, 15/19 at Mti., July 12, 2013 Bo Levi Mitchell, 25/3 vs Edm., Sept. 25, 201 Bo Levi Mitchell, 27/3 at Wpg., Sept. 25, 201 RCEPTIONS TH Jerry Keeling Henry Burris 1 Peter Liske 11 Bo Levi Mitchell Keith Spaith Doug Flutie Marcus Crandell Rick Johnson Eagle Day Jeff Garcia	9 4 Tor., July 7, 2012 4 BC, Oct. 8, 2011 2 6 2 5 5 5 ROWN 1961-72 997-99, 2005-11 1966-68, 1973-74 2012-22 1948-54 1992-92 2001-04 1985-88 1961-66 1994-98
81.1 79.3 79.2 78.9 78.9 78.6 78.1 77.8 77.1 INTEE CAREL 127 111 101 886 71 60 57 56 52 45	vs Ssk., Oct. 29, 20 Nick Arbuckle, 30/37 at Ott., July 25, 2019 Bo Levi Mitchell, 23/2 vs Ssk., Oct. 11, 2015 Bo Levi Mitchell, 19/2 at Tor., Aug. 3, 2017 Kevin Glenn, 15/19 at Henry Burris, 15/19 vs Ssk., Oct. 1, 2011 Henry Burris, 15/19 vs Ssk., Oct. 1, 2011 Henry Burris, 15/19 at Mtl., July 12, 2013 Bo Levi Mitchell, 5/27 Jake Maier, 14/18 at Tor., Aug. 20, 200 Bo Levi Mitchell, 27/3 at Wpg., Sept. 25, 20 RCEPTIONS TH ER Jerry Keeling Henry Burris 1 Peter Liske 1 Bo Levi Mitchell Keith Spaith Doug Flutie Marcus Crandell Rick Johnson Eagle Day Jeff Garcia Jim Lindsey	9 4 Tor., July 7, 2012 t BC, Oct. 8, 2011 2 6 2 2 5 5 5 5 5 5 7 8 7 9 7 9 9 7 9 9 7 9 9 7 7 7 7 7 7 7 7 7 7 7 7 7
81.1 79.3 79.2 78.9 78.9 78.6 78.1 77.8 77.1 177.8 77.1 101 89 86 60 57 56 52	vs Ssk., Oct. 29, 20 Nick Arbuckle, 30/37 at Ott., July 25, 2019 Bo Levi Mitchell, 23/2 vs Ssk., Oct. 11, 2015 Bo Levi Mitchell, 19/2 at Tor., Aug. 3, 2017 Kevin Glenn, 15/19 at Henry Burris, 15/19 vs Ssk., Oct. 1, 2011 Henry Burris, 15/19 vs Ssk., Oct. 1, 2011 Henry Burris, 15/19 at Mtl., July 12, 2013 Bo Levi Mitchell, 5/27 Jake Maier, 14/18 at Tor., Aug. 20, 200 Bo Levi Mitchell, 27/3 at Wpg., Sept. 25, 20 RCEPTIONS TH ER Jerry Keeling Henry Burris 1 Peter Liske 1 Bo Levi Mitchell Keith Spaith Doug Flutie Marcus Crandell Rick Johnson Eagle Day Jeff Garcia Jim Lindsey	9 4 Tor., July 7, 2012 t BC, Oct. 8, 2011 2 6 2 5 5 5 5 ROWN 1961-72 297-99, 2005-11 366-68, 1973-74 2012-22 1942-95 2001-04 1992-95 2001-04 1992-95 2001-04 1994-98 1991-73 1994-98 1991-73 1994-98 1991-73 1994-99 1991-73 1994-99 1991-73 1983-85, 1989-91,
81.1 79.3 79.2 78.9 78.9 78.9 78.6 78.1 77.8 77.1 INTEE CAREL 127 1101 89 86 77 1001 89 86 77 100 57 56 55 24 52 42	vs Ssk., Oct. 29, 20 Nick Arbuckle, 30/37 at Ott., July 25, 2019 Bo Levi Mitchell, 23/2 vs Ssk., Oct. 11, 2015 Bo Levi Mitchell, 19/2 at Tor., Aug. 3, 2017 Kevin Gienn, 15/19 vs Ssk., Oct. 1, 2011 Henry Burris, 15/19 vs Ssk., Oct. 1, 2011 Henry Burris, 15/19 vs Ssk., Oct. 1, 2011 Henry Burris, 15/19 at Mti., July 12, 2013 Bo Levi Mitchell, 25/20 Bo Levi Mitchell, 25/20 Bo Levi Mitchell, 25/20 RCEPTIONS TH ER Jerry Keeling Henry Burris 1 Peter Liske 11 Bo Levi Mitchell Keith Spaith Doug Flutie Marcus Crandell Rick Johnson Eagle Day Jeff Garcia Jim Lindsey Danny Barrett 15	9 4 Tor., July 7, 2012 4 BC, Oct. 8, 2011 2 6 2 5 5 7 8 7 8 7 9 9 9 9 9 9 9 9 9 9 9 9 9
81.1 79.3 79.2 78.9 78.9 78.9 78.6 77.1 77.8 77.1 77.8 77.1 101 101 89 86 71 101 101 57 56 52 45 42 40	vs Ssk., Oct. 29, 20 Nick Arbuckle, 30/37 at Ott., July 25, 2019 Bo Levi Mitchell, 23/2 vs Ssk., Oct. 11, 2016 Bo Levi Mitchell, 19/2 at Tor., Aug. 3, 2017 Kevin Glenn, 15/19 at Henry Burris, 15/19 vs Ssk., Oct. 1, 2011 Henry Burris, 15/19 vs Ssk., Oct. 1, 2011 Henry Burris, 15/19 at Mtl., July 12, 2013 Bo Levi Mitchell, 25/3 at Mtl., July 12, 2013 Bo Levi Mitchell, 25/3 at Wpg., Sept. 25, 20 RCEPTIONS TH En Jerry Keeling Henry Burris 1 Peter Liske 1 Bo Levi Mitchell Keith Spaith Doug Flutie Marcus Crandell Rick Johnson Eagle Day Jeff Garcia Jim Lindsey Danny Barrett 15	9 4 Tor., July 7, 2012 t BC, Oct. 8, 2011 2 6 2 5 5 5 5 ROWN 1961-72 297-99, 2005-11 366-68, 1973-74 2012-22 1942-95 2001-04 1992-95 2001-04 1992-95 2001-04 1994-98 1991-73 1994-98 1991-73 1994-98 1991-73 1994-99 1991-73 1994-99 1991-73 1983-85, 1989-91,
81.1 79.3 79.2 78.9 78.9 78.9 78.6 78.1 77.8 77.1 INTE CARE 127 111 101 89 86 71 60 57 56 52 42 45 42 40	vs Ssk., Oct. 29, 20 Nick Arbuckle, 30/37 at Ott., July 25, 2019 Bo Levi Mitchell, 23/2 vs Ssk., Oct. 11, 2015 Bo Levi Mitchell, 19/2 at Tor., Aug. 3, 2017 Kevin Glenn, 15/19 at Henry Burris, 15/19 vs Ssk., Oct. 1, 2011 Henry Burris, 15/19 at Mtl., July 12, 2013 Bo Levi Mitchell, 25/3 st Attl., July 12, 2013 Bo Levi Mitchell, 27/3 at Mg., Sept. 25, 201 RCEPTIONS TH ER Jerry Keeling Henry Burris 1 Peter Liske 19 Bo Levi Mitchell Keith Spaith Doug Flutie Marcus Crandell Rick Johnson Eagle Day Jeff Carcia Jim Lindsey Danny Barrett 19	9 4 Tor., July 7, 2012 t BC, Oct. 8, 2011 2 6 2 2 5 5 5 5 ROWN 1961-72 2997-99, 2005-11 366-68, 1973-74 2012-22 1942-95 2001-04 1985-88 1961-66 1994-98 1971-73 1983-85, 1989-91, 1996 1976-79
81.1 79.3 79.2 78.9 78.9 78.9 78.6 77.1 77.8 77.1 77.8 77.1 101 101 89 86 71 101 101 57 56 52 45 42 40	vs Ssk., Oct. 29, 20 Nick Arbuckle, 30/37 at Ott., July 25, 2019 Bo Levi Mitchell, 23/2 vs Ssk., Oct. 11, 2016 Bo Levi Mitchell, 19/2 at Tor., Aug. 3, 2017 Kevin Glenn, 15/19 at Henry Burris, 15/19 vs Ssk., Oct. 1, 2011 Henry Burris, 15/19 vs Ssk., Oct. 1, 2011 Henry Burris, 15/19 at Mtl., July 12, 2013 Bo Levi Mitchell, 25/3 at Mtl., July 12, 2013 Bo Levi Mitchell, 25/3 at Wpg., Sept. 25, 20 RCEPTIONS TH En Jerry Keeling Henry Burris 1 Peter Liske 1 Bo Levi Mitchell Keith Spaith Doug Flutie Marcus Crandell Rick Johnson Eagle Day Jeff Garcia Jim Lindsey Danny Barrett 15	9 4 Tor., July 7, 2012 4 BC, Oct. 8, 2011 2 6 2 5 5 7 8 7 8 7 9 9 9 9 9 9 9 9 9 9 9 9 9

28	Jerry Keeling	1969
27	Jerry Keeling	1972
27	Rick Johnson	1986
25	Peter Liske	1967
24	Eddie LeBaron	1954
22	Gerry Dattilio	1982
21	Jerry Keeling	1970
21	Peter Liske	1973
GAME		
6	Gerry Dattilio at Tor., July	
6	Erik Kramer vs Edm., Oct.	
6	Doug Flutie vs Edm., Sept	
5	Steve Taylor at Edm., Sep	
5	Troy Kopp vs Edm., Sept.	4, 2000
4	Several tied at 4	
REC	EIVING	
RECE	PTIONS	
CAREE	R	
966	Allen Pitts	1990-2000
805	Nik Lewis	2004-14
553	Tom Forzani	1973-83
470		, 1996-2002
468	Vince Danielsen	1994-2001
460	David Sapunjis	1990-96
	Herm Harrison	1990-96
417	Marquay McDaniel	2012-17
406	Ken-Yon Rambo	2005-11
368	Rudy Linterman	1968-77
318	Jeremaine Copeland	2005-09
313	Gerry Shaw	1965-74
308	Terry Vaughn	1995-98
299	Willie Burden	1974-81
294	Kelvin Anderson	1996-2002
292	Willie Armstead	1976-83
291	Terry Evanshen	1966-69
260	Emanuel Tolbert	1985-88
SEASO		
126	Allen Pitts	1994
118	Allen Pitts	1991
111	David Sapunjis	1995
103	Allen Pitts	1992
103	David Sapunjis	1993
102	Reggie Begelton	2019
100	Nik Lewis	2013
100	Allen Pitts	1995
100	Ken-Yon Rambo	2008
97	Allen Pitts	1999
96	Terry Evanshen	1967
96	Allen Pitts	1998
93	Nik Lewis	2011
91	Vince Danielsen	1997
90	Nik Lewis	2010
88	Ray Alexander	1986
87	Eric Rogers	2015
87	Nik Lewis	2008
86	Marquay McDaniel	2015
86	Allen Pitts	1996
85	Eric Rogers	2019
85	Reggie Begelton	2013
83	Vince Danielson	1000
83 83	Vince Danielsen Marguay McDaniel	1998
83	Marquay McDaniel	2016
83 82	Marquay McDaniel David Sapunjis	2016 1996
83 82 81	Marquay McDaniel David Sapunjis Jeremaine Copeland	2016 1996 2009
83 82 81 81	Marquay McDaniel David Sapunjis Jeremaine Copeland Terry Vaughn	2016 1996 2009 1997
83 82 81 81 81	Marquay McDaniel David Sapunjis Jeremaine Copeland	2016 1996 2009
83 82 81 81 81 GAME	Marquay McDaniel David Sapunjis Jeremaine Copeland Terry Vaughn Terry Vaughn	2016 1996 2009 1997
83 82 81 81 81	Marquay McDaniel David Sapunjis Jeremaine Copeland Terry Vaughn Terry Vaughn Brian Wiggins	2016 1996 2009 1997
83 82 81 81 81 GAME 16	Marquay McDaniel David Sapunjis Jeremaine Copeland Terry Vaughn Terry Vaughn Brian Wiggins at Ssk., Oct. 23, 1993	2016 1996 2009 1997
83 82 81 81 81 GAME	Marquay McDaniel David Sapunjis Jeremaine Copeland Terry Vaughn Terry Vaughn Brian Wiggins	2016 1996 2009 1997

RECORDS INDIVIDUAL RECORDS

INDIVIDUAL RECORDS RECORDS

1.0			
5	13	Chuck Holloway	1
		vs Ssk., Sept. 15, 1958	
	13	David Sapunjis	
0	12	at Birmingham, Aug. 26, 1 Marquay McDaniel	995
<u> </u>	12	at BC, Nov. 7, 2014	
	12	Nik Lewis	
		vs Mtl., July 1, 2012	
	12	Terry Evanshen vs Wpg., Sept. 4, 1967	
S	12	Herm Harrison	
		vs Ssk., Sept. 29, 1968	
	12	Allen Pitts at Ssk., Sept. 2	2, 2000
0	12	Ken-Yon Rambo	
2	12	at Ssk., Oct. 13, 2008 Kamar Jorden	
	12	at Edm., Sept. 11, 2021	
	TOUR	HDOWNS	
	CAREE		
Z	117	Allen Pitts	1990-2000
2	65	Nik Lewis	2004-14
	62	Tom Forzani	1973-83
~	57	Travis Moore 1994,	1996-2002
	50	Willie Armstead	1976-82
	46	David Sapunjis	1990-96
2	43	Jeremaine Copeland	2005-09
	43 43	Terry Evanshen Herm Harrison	1966-69 1964-72
	43 39	Ken-Yon Rambo	2005-11
	34	Gerry Shaw	1965-74
	33		1994-2001
	30	Emanuel Tolbert	1985-88
	SEASO)N	
	21	Allen Pitts	1994
	17	Terry Evanshen	1967
	15	Allen Pitts	1991
	15 15	David Sapunjis	1993 2000
	15	Travis Moore Romby Bryant	2010
	13	Allen Pitts	1992
	12	Jeremaine Copeland	2009
	12	Herm Harrison	1970
	12	Gerry Shaw	1972
	12	Will Moore	1993
	12	David Sapunjis	1995
	11	Paul Salata	1952
	11	Emanuel Tolbert	1986
	11	Derrick Crawford Will Moore	1990
	11	Allen Pitts	1994 1995
	11	Allen Pitts	1996
	11	Allen Pitts	1998
	11	Marc Boerigter	2001
	GAME		
	4	Herm Harrison	
	4	at Wpg., Sept. 2, 1970 Reggie Begelton	
	4	vs Mtl., Aug. 17, 2019	
	3	Bobby Taylor vs Ssk., Oct.	17, 1963
	3	Larry Willis at Ssk., Aug. 2	
	3	Larry Willis vs BC, Oct. 14	
	3	Derrick Crawford	
		at Wpg., Aug. 28, 1990	
	3	Brian Wiggins at Ssk., Oct	. 23, 1993
	3	Allen Pitts vs Shreveport, Oct. 21, 19	04
	3	Allen Pitts vs Edm., Sept.	
	3	Travis Moore at Wpg., Aug	
	3	Romby Bryant vs Ham., Oc	
	3	Romby Bryant	
		at Ham., Sept. 25, 2011	
	3	Nik Lewis vs Ssk., July 19	
	3	Maurice Price vs Edm., Se	
	3	Malik Henry at Wpg., Au	g. 25, 2022
	YARD	15	
	CARE		
	14,891	Allen Pitts	1990-2000
	11,250	Nik Lewis	2004-14
174	8,285	Tom Forzani	1973-83

7,536		4, 1996-2002
6,693	Herm Harrison	1964-72
6,586	David Sapunjis	1990-96
6,068		1994-2001
	Ken-Yon Rambo	2005-11
	Marquay McDaniel	2012-17
5,425	Willie Armstead	1976-82
5,298	Jeremaine Copeland	2005-09
4,815	Terry Evanshen	1966-69
4,809	Rudy Linterman	1968-77
4,752	Emanuel Tolbert	1985-88
4,732	Gerry Shaw	1967-74
4,328	Larry Willis	1986-89
4,257	Terry Vaughn	1995-98
SEASO		
2,036	Allen Pitts	1994
1,764	Allen Pitts	1991
1,662	Terry Evanshen	1967
1,655	David Sapunjis	1995
1,591	Allen Pitts	1992
1,590	Ray Alexander	1996
1,492	Allen Pitts	1995
1,484	David Sapunjis	1993
1,477	Larry Willis	1987
1,473	Ken-Yon Rambo	2008
1,451	Larry Willis	1989
1,449	Allen Pitts	1999
1,448	Eric Rogers	2015
1,444	Reggie Begelton	2019
1,431	Travis Moore	2000
1,379	Nik Lewis	2005
1,372	Allen Pitts	1998
1,328	Larry Willis	1988
1,328	Emanuel Tolbert	1988
1,317	David Sapunjis	1992
1,309	Allen Pitts	1996
1,306	Herm Harrison	1968
GAME	Kanan Jandan	
249	Kamar Jorden	
237	vs Wpg., Aug. 25, 2018 Herm Harrison	
231		
230	vs Ssk., Sept. 29, 1968 Brian Wiggins at Ssk., O	at 22 1002
216	Bob Shaw at Edm., Oct.	
210	Romby Bryant vs Edm., 0	
210	Darnell McDonald	001. 20, 2003
210		
208	at Mtl., July 19, 2003 David Sapunjis	
200	at Birmingham, Aug. 26,	1005
200	Derrick Crawford	1333
200	at Wpg., Aug. 28, 1990	
199	Ryan Thelwell vs Edm., A	ug 3 2007
196	Allen Pitts	uy. 3, 2007
150	at Las Vegas, Sept. 16, 1	994
193	Derrick Crawford	
100	at Wpg., Aug. 28, 1990	
192	David Sapunjis at Ott., Ju	ılv 13 1995
190	Travis Moore at Wpg., Au	
190	Marken Michel	-9. 20, 2002
100	vs Ham., July 29, 2017	
CONS	ECUTIVE GAMES	
WITH	A RECEPTION	
166	Nik Lewis	2004-14
85	Allen Pitts	1990-95
82	Allen Pitts	1996-2000
81	Ken-Yon Rambo	2006-2011
78		
60	Marquay McDaniel	2012-17
		2012-17 1968-72
55	Marquay McDaniel Herm Harrison Marquay McDaniel	
55 55	Marquay McDaniel Herm Harrison Marquay McDaniel Larry Willis	1968-72
55 55 Consi	Marquay McDaniel Herm Harrison Marquay McDaniel Larry Willis ECUTIVE SEASONS	1968-72 2012-15
55 55 Consi With	Marquay McDaniel Herm Harrison Marquay McDaniel Larry Willis ECUTIVE SEASONS A RECEPTION	1968-72 2012-15 1986-89
55 55 CONSI WITH 1 11	Marquay McDaniel Herm Harrison Marquay McDaniel Larry Willis CCUTIVE SEASONS A RECEPTION Tom Forzani	1968-72 2012-15 1986-89 1973-83
55 55 CONSI <u>WITH</u> 11	Marquay McDaniel Herm Harrison Marquay McDaniel Larry Willis CUTIVE SEASONS A RECEPTION Tom Forzani Allen Pitts	1968-72 2012-15 1986-89 1973-83 1990-2000
55 55 CONSI <u>WITH</u> 11 11 11	Marquay McDaniel Herm Harrison Marquay McDaniel Larry Willis CUTIVE SEASONS A RECEPTION Tom Forzani Allen Pitts Nik Lewis	1968-72 2012-15 1986-89 1973-83 1990-2000 2004-14
55 55 CONSI <u>WITH</u> 11 11 11 8	Marquay McDaniel Herm Harrison Marquay McDaniel Larry Willis CUTIVE SEASONS A RECEPTION Tom Forzani Allen Pitts Nik Lewis Vince Danielsen	1968-72 2012-15 1986-89 1973-83 1990-2000 2004-14 1994-2001
55 55 CONSI WITH 11 11 11 8 7	Marquay McDaniel Herm Harrison Marquay McDaniel Larry Willis ECUTIVE SEASONS A RECEPTION Tom Forzani Allen Pitts Nik Lewis Vince Danielsen David Sapunjis	1968-72 2012-15 1986-89 1973-83 1990-2000 2004-14 1994-2001 1990-96
55 55 CONSI <u>WITH</u> 11 11 11 8	Marquay McDaniel Herm Harrison Marquay McDaniel Larry Willis CUTIVE SEASONS A RECEPTION Tom Forzani Allen Pitts Nik Lewis Vince Danielsen	1968-72 2012-15 1986-89 1973-83 1990-2000 2004-14 1994-2001

100-YARD GAMES

CARE	ER	
64	Allen Pitts	1990-2000
28	Nik Lewis	2004-14
22	Travis Moore	1994, 1996-2002
19	Herm Harrison	1964-72
17	Larry Willis	1986-89
17	David Sapunjis	1990-96
SEAS		1994
9	Allen Pitts Allen Pitts	
8	Terry Evanshen	1991 1967
8	Allen Pitts	1987
6	David Sapunjis	1993
6	Allen Pitts	1995
6	Allen Pitts	1999
6	Ken-Yon Rambo	2010
5	Allen Pitts	1993
5	David Sapunjis	1995
5	Allen Pitts	1998
5	Travis Moore	1999
5	Travis Moore	2000
5	Travis Moore	2001
5	Ken-Yon Rambo	2008
5	Reggie Begelton	2019
1.01	GEST PASS PL	AVC
109	Terry Evanshen (fr	
109	at Wpg., Sept. 27,	
106	Pee Wee Smith (D	
100	vs Ham., Oct. 30,	
105	Willie Armstead (K	
100	vs Ssk., Nov. 4, 19	
104	Bill McKenna (Don	
	vs Ssk., Oct. 24, 1	
104	Terry Vaughn (Jeff	
	at Ssk., June 23,	
102	Maurice Price (Bo	
	vs Mtl., June 28, 2	2014
101	Willie Armstead (K	
	vs Wpg., Nov. 5, 1	978
100	Lovell Coleman (E	agle Day)
	vs Wpg., Oct. 23,	
100	Ken-Yon Rambo (H	
	vs Mtl., Oct. 1, 20	10
99	Reggie Begelton	
	(Bo Levi Mitchell)	
	at Ham., Sept. 15,	
97	Moody Jackson (P	
05	vs Mtl., Sept. 24,	
95	Rupe Andrews (St	
95	at Ssk., Aug. 23, Ron Robinson (Kei	
90	vs Wpg., Oct. 19,	
	va wpg., oct. 13,	1300
PII	NTING	
101		
PUN	TS	
CARE		
1,001	Tony Martino	1992-2000
921	Rob Maver	2010-19
804	Mike McTague	1979-84
757	Burke Dales	2005-11
707	Jim Furlong	1962-73
605	Keith Spaith	1948-54
461	Glenn Harper	1986-88
451	Duncan O'Mahony	
397	Brent Matich	1989-91
301	Ted Duncan	1957-58, 1961
245	Ron Stewart	1967-68, 1970
SEAS		
165	Glenn Harper	1988
163	J.T. Hay	1985
156	Glenn Harper	1986
153	Mike McTague	1982
152 148	Duncan O'Mahony Ted Duncan	2003 1958
148	Nike McTaque	1958

148

146 144 Mike McTague Mike McTague

Brent Matich

1982 1979

1989

140 Bill Van Burkleo	1971
140 Glenn Harper	1987
138 Tony Martino	2000
137 Jim Furlong	1965
134 Rob Maver	2015
GAME	
14 Ted Duncan at Wpg., Oct. 23,	1961
14 Mike McTague vs BC, Oct. 16,	1983
14 Glenn Harper vs Wpg., Aug. 24	, 1988
13 Jim Furlong vs BC, Sept. 25, 1	965
13 Jim Furlong vs Wpg., Oct. 27,	1965
13 Mike McTague at Wpg., Oct. 8,	1984
13 Glenn Harper at Wpg., July 10,	1987
13 Tony Martino at Edm., Nov. 7,	993
13 Burke Dales at Ssk., July 8, 20	07
12 Tony Martino at Mtl., Aug. 25,	2000
12 Duncan O'Mahony	
vs Mtl., June 17, 2003	
12 Duncan O'Mahony	
at BC, Aug. 8, 2003	
12 Duncan O'Mahony	
at Tor., Oct. 24, 2003	
12 Rob Maver at BC. Nov. 1, 2013	
12 Rob Maver vs Ott., Aug. 15, 20	15
PUNT YARDS	
CAREER	
	2-2000
	010-19

	Tony Martino	1992-2000
41,429	Rob Maver	2010-19
35,470	Mike McTague	1979-84
34,513	Burke Dales	2005-11
28,898	Jim Furlong	1962-73
24,270	Keith Spaith	1948-54
19,349	Duncan O'Mahony	2001-03, 2007
19,157	Glenn Harper	1986-88
16,968	Brent Matich	1989-91
	Ted Duncan	1957-58, 1961
10,141	Cyril McFall	1974-78
10,008		1967-68, 1970
SEASO		
6,796	Mike McTague	1984
6,684	Glenn Harper	1988
6,682	J.T. Hay	1985
6,487	Glenn Harper	1986
6,331	Mike McTague	1979
6,316	Mike McTague	1982
6,290	Duncan O'Mahony	2003
6,180	Ted Duncan	1958
6,118	Rob Maver	2015
6,116	Brent Matich	1989
5,986	Glenn Harper	1987
GAME		
635	Mike McTague vs BC	
594	Mike McTague at Ed	
587	Burke Dales at Ssk.,	
580	Jim Furlong vs Edm.	
580	Mike McTague vs To	
575	Jim Furlong at Ssk.,	
575	Rob Maver at BC, No	
547	Rob Maver vs Ott., A	
513	Tony Martino vs Edm	
509	Burke Dales at BC, C	
506	Burke Dales vs Edm.	
501	Tony Martino vs Ssk	
501	Cody Grace vs Wpg.	
499	Tony Martino at Mtl.,	Aug. 25, 2000
AVER	AGE YARDS	

:KAGE YAK CAREER (MIN. 100 PUNTS)

46.9	Cody Grace	2021-22
45.9	Gerald Kunyk	1975
45.6	Burke Dales	2005-11
45.0	Rob Maver	2010-19
44.1	Mike McTague	1979-84
43.2	Cyril McFall	1974-78
43.0	Tony Martino	1992-2000
42.9	Duncan O'Mahony	2001-03, 2007
42.8	Bob Meyers	1955
42.7	Brent Matich	1989-91
41.8	Bill Van Burkleo	1971
41.6	Glenn Harper	1986-88

SEASC		
48.2	Tony Martino	1998
48.18	Cody Grace	2022
48.0	Mike McTague	1983
47.2	Burke Dales	2011
46.9	Rob Maver	2016
45.6	Cody Grace	2021
46.1	Burke Dales	2008
46.0	Burke Dales	2009
45.9	Gerald Kunyk	1975
45.9	Rob Maver	2018
45.7	Rob Maver	2015
45.7	Rob Maver	2013
45.5	Duncan O'Mahony	2002
45.5	Burke Dales	2010
45.1	Cyril McFall	1978
45.0	Burke Dales	2006
44.6	Tony Martino	1997
GAME		
64.3	Cody Grace at Wpg., Aug. 25,	
60.0	Tony Martino vs Ssk., Nov. 3,	
57.7	Burke Dales vs BC, Sept. 25,	
57.4	Mike McTague vs Ssk., Nov. 6	
57.0	Tony Martino vs Mtl., July 16,	
56.4	Rob Maver vs Ham., June 26,	
56.0	Burke Dales vs Ssk., Oct. 17, 2	
56.0	Burke Dales at Ssk., July 8, 2	
55.8	Tony Martino vs Ssk., Aug. 13	
54.7	Burke Dales at Edm., Sept. 8,	
54.7	Tony Martino at Tor., July 9, 1	
54.4	Burke Dales vs Ham., Aug. 6,	
54.4	Tony Martino vs Ham., Oct. 13	
53.7	Burke Dales vs BC, July 21, 2	
53.6	Tony Martino vs Edm., Oct. 25	
54.2 54.0	Cyril McFall vs Wpg., Nov. 5, 7	1978
54.0	Duncan O'Mahony	
53.8	vs Edm., Sept. 14, 2002 Tony Martino	
00.0	at Sacramento, July 17, 1993	
53.5	Rob Maver vs Ssk., Oct. 20, 20	10
53.5 53.4		
53.4 53.3	Rob Maver vs Edm., Sept. 5, 2 Cody Grace at Edm., Sept. 10,	
52.3	Duncan O'Mahony	2022
02.5	vs Edm., Sept. 2, 2002	
	EST PUNTS	
95	Cyrill McFall vs Wpg., Nov. 5,	
92	Mike McTague vs Edm., Sept.	3, 1984
90	George Alexander	
	at Regina, Sept. 21, 1946	
89	Mike McTague at Wpg., July 2	
89	Charlie Hebert vs Ssk., June 2	
88	Rob Maver vs Mtl., June 28, 2	
87	Jim Furlong vs Ham., July 12,	1963

- 87
- Jim Furlong at Ssk., Oct. 22, 1967 Burke Dales vs Mtl., Oct. 1, 2005 86
- 86 Jim Furlong at Ham., Oct. 24, 1964

KICKOFFS

KICKOFFS

CARE	ER	
1,369	Mark McLoughlin	1988-2003
865	René Paredes	2011-22
577	J.T. Hay	1979-88
544	Larry Robinson	1961-74
451	Sandro DeAngelis	2005-09
214	Cyril McFall	1974-78
190	Rudy Linterman	1968-77
134	Tony Pajaczkowski	1955-65
131	Rob Maver	2010-19
108	Doug Brown	1955, 1958-60
76	Tom Miner	1954-55
64	Duncan O'Mahony	2001-03, 2007
SEAS	ON	
112	Mark McLoughlin	1990
111	Mark McLoughlin	1991
110	Rob Maver	2010
109	Sandro DeAngelis	2009
108	Mark McLoughlin	1994

105	Mark McLoughlin	1995
102	Mark McLoughlin	1992
98	Sandro DeAngelis	2008
96	Mark McLoughlin	1998
94	Mark McLoughlin	1990
91	Mark McLoughlin	1989
90	Mark McLoughlin	1996
90	Mark McLoughlin	2000
88	Mark McLoughlin	1997
88	René Paredes	2011
87	Mark McLoughlin	1993
87	Mark McLoughlin	2001
87	René Paredes	2012
87	René Paredes	2018
84	Sandro DeAngelis	2005
84	Sandro DeAngelis	2006
84	J.T. Hay	1986
YARD	C	
CAREE		1000 0000
	Mark McLoughlin	1988-2003
	René Paredes	2011-22
	J.T. Hay	1979-88
	Larry Robinson	1961-74
	Sandro DeAngelis	2005-09
	Cyril McFall	1974-78
11,777	Rudy Linterman	1968-77
7,691	Rob Maver	2010-19
7,159	Tony Pajaczkowski	1955-65
5,748	Doug Brown	1955, 1958-60
3,964	Tom Miner	1954-55
3,619	Duncan O'Mahony	2001-03, 2007
SEASO		
6,615	Sandro DeAngelis	2009
6,510	Rob Maver	2010
6,502	Mark McLoughlin	1994
6,476	Mark McLoughlin	1990
6,391	Mark McLoughlin	1991
6,126	Mark McLoughlin	1995
5,891	Sandro DeAngelis	2008
5,843	Mark McLoughlin	1998
5,754	Mark McLoughlin	1992
5,748	René Paredes	2018
5,500	René Paredes	2012
5,469	Mark McLoughlin	1989
5,431	Mark McLoughlin	1999
5,397	Mark McLoughlin	1996
5,378	René Paredes	2016
5,313	Mark McLoughlin	2000
5,289	René Paredes	2011
5,286	Mark McLoughlin	1997
5,157	René Paredes	2022
5,147	René Paredes	2013
5,096	René Paredes	2017

PUNT RETURNS

CAREER

Unit	-611	
453	Marvin Coleman	1994-2000
391	Jim Silye	1969-75
287	Lynn Bottoms	1954-60
257	Harvey Wylie	1956-64
231	Pee Wee Smith	1990-95
224	Markus Howell	2006-09
221	Richie Hall	1983-87
193	Larry Taylor	2011-13
186	Rudy Linterman	1968-77
181	Tom Forzani	1973-83
176	Dick Dupuis	1965-67
SEAS	ON	
120	Jim Silye	1970
112	Rudy Linterman	1968
95	Marvin Coleman	2000
89	Jim Silye	1969
84	Deon Murphy	2010
82	Larry Taylor	2013
81	Pee Wee Smith	1992
79	Lynn Bottoms	1959
79	Markus Howell	2007
74	Bob McCarthy	1967
74	Antonio Warren	2001

RECORDS INDIVIDUAL RECORDS

INDIVIDUAL RECORDS RECORDS

74	Peyton Logan	2022
73 71	Roy Finch	2017
71	Roy Finch John Senst	2016 1972
70	Lynn Bottoms	1972
69	Dick Dupuis	1966
69	Marvin Coleman	1995
68	Jim Silye	1971
GAME		
14	Rudy Linterman	
	at Edm., Aug. 28, 1968	
12	Jim Silye vs Ssk., Oct. 1	
10	Bill Miller vs Edm., Aug.	17, 1964
YARD	75	
CARE	ER	
4,695	Marvin Coleman	1994-2000
2,451	Pee Wee Smith	1990-95
2,317	Richie Hall	1983-87
2,196	Jim Silye	1969-75
2,193	Roy Finch	2016-17
2,030 1,788	Markus Howell Lynn Bottoms	2006-09 1954-60
1,637	Larry Taylor	2011-13
1,580	Terry Vaughn	1995-98
1,555	Harvey Wylie	1956-64
1,461	Derrick Crawford	1990-93
1,461	Tom Forzani	1973-83
SEAS		
1,200	Roy Finch	2017
993	Roy Finch	2016
946 796	Marvin Coleman Derrick Crawford	2000 1990
790	Marvin Coleman	1990
783 787	Peyton Logan	2022
768	Gary Allen	1986
764	Antonio Warren	2001
746	Markus Howell	2007
738	Richie Hall	1987
729	Jim Silye	1975
714	Marvin Coleman	1996
713	Pee Wee Smith	1991
710	Terry Williams	2018
679	Terry Williams	2019
668	Rudy Linterman	1968
663	Wane McGarity	2003
647	Marvin Coleman	1999
639 CAME	Dennis Meyer	1976
GAME 181	Marvin Coleman vs BC,	July 20, 1004
174	Roy Finch vs BC, Sept.	
164	Marvin Coleman	10, 2017
101	vs Shreveport, July 28,	1995
164	Roy Finch at Tor., Aug. 3	
155	Gary Allen vs Mtl., Sept	
148	Mark Guy at Ham., Aug.	
147	Wane McGarity	
	vs Mtl., June 17, 2003	
147	Roy Finch vs Ham., July	
140	Shaun Falkner vs Ssk.,	Oct. 30, 1988
139	Marvin Coleman	
107	vs Edm., Sept. 4, 2000	
137	Derrick Crawford	
137	at Edm., Sept. 7, 1990 Pee Wee Smith at Ham.	Aug 2 1001
137	Terry Williams	, nuy. 2, 1991
100	at Tor., June 23, 2018	
132	Marvin Coleman	
	at Wpg., Aug. 27, 1999	
131	Glen Christian vs Ssk., S	Sept. 28, 1954
126	Terry Vaughn at Wpg., J	
123	Gary Allen vs Tor., Oct.	
122	Roy Finch vs Ssk., July	
122	Pee Wee Smith at Tor.,	
119	Wane McGarity vs Tor.,	
117	Larry Taylor vs. Ssk., Ju	
113	Roy Finch vs Edm., Sept	
112	Antonio Warren vs Ham	
111 109	Roy Finch vs Edm., Sepi Roy Finch vs Tor., Aug. 3	
109	Larry Taylor vs Ham., Se	
100	carry rayior vortaill., of	. IO, 2010

TOUCHDOWNS		
CARE	ER	
5	Marvin Coleman	1994-2000
4	Derrick Crawford	1990-93
4	Pee Wee Smith	1990-95
4	Roy Finch	2016-17
3	Terry Williams	2017-19
2	Wane McGarity	2003
2	Tunde Adeleke	2017-18
SEAS		
3	Derrick Crawford	1990
3	Roy Finch	2017
3	Terry Williams	2018
2	Pee Wee Smith	1991
2	Marvin Coleman	1999
2	Wane McGarity	2003
1 01	GEST PUNT RE	TUDNC
105	Jessie Branch vs To	
105		
103	Roy Finch at Tor., A	
102 97	Terry Williams at To Roy Finch vs Ham.,	
97 96		
96 95	Markus Howell at Ssk., Oct. 8, 2007 Rupe Andrews vs Edm., Oct. 2, 1954	
95 95		
95	Lepoleon Ingram at Ott., Oct. 18, 198	24
93		
93 90	Glen Christian vs Ssk., Aug. 28, 1954 Roy Finch vs Edm., Sept. 4, 2017	
90 87	Pee Wee Smith at Ham., Aug. 2, 1991	
85		
85 85	Stacey Dawsey at S Roy Finch vs Edm.,	
80 83		
83 83	Marvin Coleman at	
83 82	Terry Williams at Ha Derrick Crawford	m., sept. 15, 2018
82		00
	at Edm., Sept. 7, 19	190
VIC	KOFF RET	TIDNC
NIC	NUFF NEI	באחט
CARE		
226	Ron Hopkins	1983-91
223	Marvin Coleman	1994-2000
151	Harvey Wylie	1956-64
140	Larry Taylor	2011-13
115	Pee Wee Smith	1990-95
87	James Sykes	1978-83
78	Rudy Linterman	1968-77
75	Markus Howell	2006-09
74	Antonio Warren	2001-02
73	J.R. Ruffin	2006-08
71	Derrick Crawford	1990-93

CARE		
226	Ron Hopkins	1983-91
223	Marvin Coleman	1994-2000
151	Harvey Wylie	1956-64
140	Larry Taylor	2011-13
115	Pee Wee Smith	1990-95
87	James Sykes	1978-83
78	Rudy Linterman	1968-77
75	Markus Howell	2006-09
74	Antonio Warren	2001-02
73	J.R. Ruffin	2006-08
71	Derrick Crawford	1990-93
70	Kelvin Anderson	1996-2001
SEAS		
63	J.R. Ruffin	2006
58	Antonio Warren	2001
53	Larry Taylor	2013
52	Marvin Coleman	1997
50	Ron Hopkins	1990
47	Ron Hopkins	1987
44	Larry Taylor	2012
43	Roy Finch	2016
43	Larry Taylor	2011
43	Marvin Coleman	1998
42	Marvin Coleman	1996
42	Titus Ryan	2009
42	Terry Williams	2019
41	Pee Wee Smith	1992
40	Deon Murphy	2010
37	Ron Hopkins	1989
35	Marvin Coleman	2000
GAM		
8	Scott Deibert at Wpg.,	
8	Larry Taylor at Tor., Ju	
7 7	Andy McVey at BC, Jul	y 22, 1988
/	Derek Holloway	-
7	vs Ham., July 30, 198	
7	Wane McGarity vs Han	
7	Ronney Jenkins vs BC Ronney Jenkins at Ott.	
7	Demetris Summers	, July 16, 2005
1	vs Ssk., Oct. 17, 2009	
7	Larry Taylor at Mtl., Ju	
7	Larry Taylor at Mil., Ju Larry Taylor vs Tor., Se	iy iZ, ZUIZ
'	Larry rayiol VS 101., St	ipt. 21, 2013

YARI		
CARE		
5,331	Marvin Coleman	1994-2000
5,238	Ron Hopkins	1983-91
4,767	Larry Taylor	2011-13
4,293	Harvey Wylie	1956-64
2,458 2,124		1990-95 2016-17
2,028	Roy Finch	1978-83
2,028	James Sykes Antonio Warren	2001-02
1,830	Rudy Linterman	1968-77
1,774	Larry Cates	1974-76
1,672	J.R. Ruffin	2006-08
1.669	Derrick Crawford	1990-93
SEAS		
1,501	Antonio Warren	2001
1,461	J.R. Ruffin	2006
1,297	Marvin Coleman	1997
1,287	Ron Hopkins	1990
1,147	Larry Taylor	2013
1,115	Marvin Coleman	1998
1,098	Ron Hopkins	1987
1,060	Roy Finch	2016
1,039	Marvin Coleman	1996
1,008	Larry Taylor	2011
984	Titus Ryan	2009
953 924	Terry Williams Pee Wee Smith	2019 1992
924 911	Deon Murphy	2010
904	Ron Hopkins	1989
901	Larry Cates	1976
900	Larry Taylor	2012
876	Harvey Wylie	1962
816	Pete Thodes	1952
777	Raymonn Adams	2002
766	Marvin Coleman	2000
GAME		
224	Derrick Crawford	
	at Ham., Oct. 21, 199	
222	Larry Taylor at Tor., Ju	
219	Pete Thodes vs Wpg.,	Oct. 5, 1952
210	Jason Armstead	
000	vs Ham., Oct. 20, 201	
209	Ron Hopkins vs Ham.,	
205 190	Roy Finch vs Wpg., Se	
189	Harvey Wylie vs Ssk., J.R. Ruffin at BC, Oct.	
183	Larry Taylor vs Tor., Se	
182	Antonio Warren at Tor.	
173	James Sykes at Edm.,	July 13 1978
170	Marvin Coleman vs To	r., Aug. 7, 1997
169	Terry Williams	
	vs Edm., Aug 3, 2019	
167	Ronney Jenkins at Ott	., July 16, 2005
166	Marvin Coleman at Tor	., Oct. 18, 1997
161	Antonio Warren vs BC	Oct. 28, 2001
160	Raymonn Adams	
	vs Mtl., July 18, 2002	
156	Marvin Coleman	
	at Edm., Oct. 27, 1996	6
156	Wayne McGarity	
450	at Mtl., July 15, 2004	
156	Peyton Logan vs BC, A	uy. 13, 2022
TOU	CHDOWNS	
CARE		
5	Harvey Wylie	1956-64
2	Ron Hopkins	1983-91
2	David West	1951-52
1	John Henry Johnson	1953
1 1	Eddie Macon	1954
1	Lovell Coleman Kelvin Kirk	1960-67 1978-80
1	Derrick Crawford	
1	Peewee Smith	1990-93 1990-95
1	Marvin Coleman	1990-95
1	Antonio Warren	2001-02
1	James Hundon	2003
1	J.R. Ruffin	2006-08
1	Titus Ryan	2000-00
1	Roc Thomas	2021
1	Peyton Logan	2022
	-	

SEASON

SEA		
1	David West	1951
1	David West	1952
1	John Henry Johnson	1953
1	Eddie Macon	1954
1	Harvey Wylie	1958
1	Harvey Wylie	1959
1	Harvey Wylie	1960
1	Harvey Wylie	1961
1	Harvey Wylie	1962
1	Lovell Coleman	1964
1	Kelvin Kirk	1979
1	Ron Hopkins	1989
1	Ron Hopkins	1990
1	Derrick Crawford	1990
1	Peewee Smith	1991
1	Marvin Coleman	1994
1	Antonio Warren	2002
1	James Hundon	2003
1	J.R. Ruffin	2006
1	Titus Ryan	2009
1	Terry Williams	2019
1	Roc Thomas	2021
1	Peyton Logan	2022
1.01	ICECT	

LONGEST KICKOFF RETURNS

112	Dave West at Ssk., Sept. 13, 1952	
110	Harvey Wylie vs Ssk., Aug. 29, 1960	
105	Harvey Wylie at Wpg., Oct. 5, 1959	
105	Lovell Coleman vs Edm., Aug. 7, 1964	
104	John Henry Johnson	
	vs Edm., Sept. 28, 1953	
104	Harvey Wylie vs Ssk., Aug. 19, 1961	
104	Titus Ryan vs Mtl., July 1, 2009	
103	James Hundon	
	vs Edm., Sept. 1, 2003	
103	Terry Williams	
	vs Edm., Aug 3, 2019	
MIS	SSED FIELD GOAL	
RETURNS		
LONGEST		

LUNGESI	
128	Ron Hopkins vs Wpg., Sept. 14, 1990
126	Wane McGarity
	vs Edm., Sept. 1, 2003
125	Larry Taylor at Tor., July 7, 2012
122	Larry Taylor at BC, Oct. 8, 2011
122	Peyton Logan at Edm., July 7, 2022
121	Jock Sanders at Tor., July 12, 2014
108	Marvin Coleman
	vs Wpg., Sept. 19, 1995
105	Deon Murphy at Ham., July 10, 2010

SACKS

CAREER

99	Will Johnson	1989-96
99	Charleston Hughe	s 2008-17
72	Stu Laird	1984-96
43	Alondra Johnson	1991-2003
41	Micah Johnson	2013-18
38	Kent Warnock	1987-92
38	Harold Hallman	1986-88
38	Shawn Lemon	2013-14, 2021-22
33	Vince Goldsmith	1985-86
33	Joe Fleming	2000-01, 2003-04
32	Cordarro Law	2012-13, 2016,
		2018-19
31	Randy Trautman	1982-85
28	Eugene Belliveau	1985-89
28 SEAS		1985-89
		1985-89
SEAS	ON	1986
SEAS 19	ON Harold Hallman	1986
SEAS 19 18	ON Harold Hallman Charleston Hughe	1986 s 2013
SEAS 19 18 17	ON Harold Hallman Charleston Hughe Will Johnson	1986 2013 1994
SEAS 19 18 17 16	ON Harold Hallman Charleston Hughe Will Johnson Will Johnson	1986 2013 1994 1990 1990
SEAS 19 18 17 16 16	Aarold Hallman Charleston Hughe Will Johnson Will Johnson Kent Warnock	1986 2013 1994 1990 1990 1990 s 2016
SEAS 19 18 17 16 16 16	ON Harold Hallman Charleston Hughe Will Johnson Will Johnson Kent Warnock Charleston Hughe	1986 2013 1994 1990 1990 1990 s 2016
SEAS 19 18 17 16 16 16 16 15	ON Harold Hallman Charleston Hughe Will Johnson Will Johnson Kent Warnock Charleston Hughe Lyall Woznesensk	1986 1994 1994 1990 1990 1990 1990 1990 1990
SEAS 19 18 17 16 16 16 16 15 15	ON Harold Hallman Charleston Hughe Will Johnson Will Johnson Kent Warnock Charleston Hughe Lyall Woznesensk Vince Goldsmith	1986 s 2013 1994 1990 1990 s 2016 y 1984 1986

14	Kent Warnock	1989
14	Cordarro Law	2013
14	Micah Johnson	2018
14	Shawn Lemon	2022
GAME		
4	Harold Hallman	
4	vs Edm., June 24, 19 Stu Laird vs Edm., June 24, 19	
4	Alvis Satele vs Tor., Oct. 13, 1986	
4	Stu Laird at Edm., Nov. 15, 198	
4	Will Johnson vs Las Vegas, Oct. 2.	
4	Anwar Stewart	1994
4	vs BC, Oct. 26, 2012	
3	Many tied at 3; most	
	Isaac Adeyemi-Berglu	
	vs Ssk., Oct. 29, 202	2
Note –	Sacks became an offic	cial CFL statistic
in 1981	1	
TAC	KLES	
CARE	ER	
916	Alondra Johnson	1991-2003
585	Brandon Smith	2008, 2010-19
531	Matt Finlay	1987-95
530	Richie Hall	1983-87
441	Jamar Wall	2012-21
413	Marvin Coleman	1994-2000
406	Charleston Hughes	2008-17
396	Juwan Simpson	2008-15
337	Keon Raymond	2008-15
311	Alex Singleton	2016-18
311	George White	2003-06
SEASO		
123	Alex Singleton	2018
123	Alex Singleton	2017
122	Doug Landry	1989
116	George White	2005
99	Bernie Morrison	1987
98	Alondra Johnson	1991
97	Darnell Sankey	2021
95	Alondra Johnson	1992
92	Joey Boese	2004
89	Kenny Ford	1989
88	Matt Finlay	1992
	Sacks became an offic	CIAI OFL STATISTIC
in 1987	r	

SPECIAL TEAMS

CAREER

1993-2000 Raymond Biggs Aldi Henry 139 1997-2002 105 Greg Frers 1993-95, 1998-2002 96 Roger Reinson 1994-99 93 Karl McCartney 2010-15 91 Marc Calixte 2003-12 83 Rob Cote 2007-17 81 Alondra Johnson 1991-2003 Justin Phillips 2007-13 81 80 Darryl Hall 1990-92, 1996-2000 80 **Charlie Power** 2014-22 SEASON 35 Aldi Henry 33 Dave Sapunjis 1991 31 Raymond Biggs 1996 27 Paul Clatney 1991 Roger Reinson 27 1997 26 Aldi Henry 2000 25 Wynton McManis 2018 25 Raymond Biggs 2000 25 Raymond Biggs 1995 24 1999 Roger Reinson 24 2003 George White 24 Blair Zerr 1992 Note - Special-teams tackles became an official CFL statistic in 1991

115

113

Karl Anthony vs Ssk., Oct. 10, 1993

Nate Terry at Edm., Sept. 9, 2005

INTERCEPTIONS CAREER Larry Robinson 1961-74 1956-64 35 Harvey Wylie 34 Terry Irvin 1977-83 30 Frank Andruski 1966-73 28 Wavne Harris 1961-72 28 Jerry Keelina 1961-72 27 Ron Hopkins 1983-91 26 Al Burleson 1976-81 Howard Starks 1966-67 1969-75 26 24 Keon Raymond 2008-15 24 Ray Odums 1977-84 Darrell Moir 23 1979-85 22 Greg Knox 1992-98 22 Greg Peterson 1984-92 Jackie Kellogg 1995-2001 21 21 Richie Hall 1983-87 20 Marvin Coleman 1994-2000 Bernie Morrison 20 1978-88 SEASON Harvey Wylie 1959 10 Vernon Roberson 1975 10 Chris Maior 1988 Grea Knox 1994 10 Rae Ross 1958 9 9 Larry Robinson 1963 9 Al Burleson 1979 8 Clare Exelby 1960 8 Richie Hall 1986 8 Al Jordan 1996 8 Jackie Kellogg 1998 8 William Hampton 1999 GAME Many players; most recent -Tre Roberson vs Ott., June 15, 2019 **RETURN YARDS** CAREER 756 Keon Raymond 2008-2015 717 Larry Robinson 1961-74 676 Frank Andruski 1966-73 563 Darrell Moir 1979-85 526 Ray Odums 1977-84 1966, 1969-70 509 Howard Starks 473 Terry Irvin 1977-83 432 William Hampton 1997-99 423 Ron Hopkins 1983-91 421 Greg Peterson 1984-92 408 Harvey Wylie 1956-64 389 Wavne Harris 1961-72 384 Richie Hall 1983-87 369 Marvin Coleman 1994-2000 Karl Anthony 338 1990-93 330 Jackie Kellogg 1995-2001 313 Dwight Anderson 2008-10 306 William Fields 2001-04 300 Greg Frers 1993-95. 1998-2002 SEASON Dwight Anderson 2010 246 Keon Raymond 2011 Frank Andruski 204 1973 203 Keon Raymond 2014 202 Darryl Hall 1992 William Hampton 193 1999 192 Darrell Moir 1983 181 William Fields 2001 178 Frank Andruski 1971 177 2004 John Grace 172 Darrell Moir 1984 160 Keon Raymond 2015 159 Terry Irvin 1978 159 William Hampton 1998 158 Larry Robinson 1971 153 Chris Maior 1988 GAME 138 Jackie Kellogg vs Ham., Sept. 16, 2000 131 William Fields at Edm., Sept. 7, 2001 Keon Raymond at Ssk., Aug. 12, 2011

ECORDS INDIVIDUAL RECORDS

112	Mel Jenkins vs Wpg., Sep	+ 11 1000
111		
	Greg Knox vs Ham., Oct.	
106	Darrell Moir vs Edm., Sep	
105	Frank Andruski at Ssk., S	ept. 9, 1973
100	Keon Raymond	
	vs Ham., Oct. 20, 2012	
98	Keon Raymond	
	vs Ham., June 26, 2015	
95	John Grace vs Wpg., Aug	7.2004
92	Brian Clark at Ham., Sept	
90		
	Larry Robinson at Wpg., S	sept. 1, 1971
89	Dwight Anderson	
	vs Edm., Aug. 15, 2010	
88	Darryl Hall vs Ssk., Oct. 1	8, 1992
86	Davis Sanchez	
	vs Wpg., Sept. 14, 2003	
86	Dwight Anderson	
	vs Ham., Oct. 29, 2010	
84	George White vs BC, Sep	t 24 2004
82	John Grace vs Mtl., June	
		27,2004
80	William Hampton	
	at Mtl., July 29, 1999	
79	Anthony Prior	
	vs Ham., Sept. 16, 2000	
79	DaShaun Amos	
	at Edm., Sept. 7, 2019	
78	Marvin Coleman	
	vs Edm., Sept. 2, 1996	
78	Greg Knox (50) to	
10	Anthony McClanahan (28)
		7
	vs Wpg., June 29, 1996	10 1000
77	Derrick Taylor vs Ssk., Au	ig. 10, 1988
74	Darryl Hall at BC, July 23	
73	Terry Irvin vs Ssk., Oct. 1	
71	Cameron Judge vs Tor., O	lct. 1, 2022
DET	URNS FOR TOUCHL	
CARE		
5	William Hampton	1997-99
5	Keon Raymond	2008-15
4	Frank Andruski	1966-73
4	Darrell Moir	1979-85
4	Larry Robinson	1961-74
3	Ray Odums	1977-84
3	Marvin Coleman	1994-99
3	Jackie Kellogg	1995-2001
3	John Grace	2004-06
3	Dwight Anderson	2008-10
3	Jamar Wall	2012-21
2	Greg Peterson	1984-92
2	Greg Frers 1993-95	, 1998-2000
2	Brian Clark	2004-05
2	George White	2004-05
2	Vernon Roberson	1975-76
2		77-83, 1987
2	Karl Anthony	1990-93
2	Mel Jenkins	1984-86
2	Matt Finlay	1987-95
2	Rod Pantages	1948-49
2	Roger Goree	1973-74
2		
	Larry Cates	1974-76
2	Brandon Browner	1974-76 2007-10
	Brandon Browner	
2	Brandon Browner	
2 SEAS	Brandon Browner ON	2007-10
2 SEAS 3	Brandon Browner ON William Hampton	2007-10 1999 1974
2 SEAS 3 2 2	Brandon Browner ON William Hampton Roger Goree Vernon Roberson	2007-10 1999 1974 1975
2 SEAS 3 2 2 2 2	Brandon Browner ON William Hampton Roger Goree Vernon Roberson Larry Cates	2007-10 1999 1974 1975 1975
2 3 2 2 2 2 2	Brandon Browner ON William Hampton Roger Goree Vernon Roberson Larry Cates Darrell Moir	2007-10 1999 1974 1975 1975 1983
2 3 2 2 2 2 2 2 2	Brandon Browner ON William Hampton Roger Goree Vernon Roberson Larry Cates Darrell Moir Marvin Coleman	2007-10 1999 1974 1975 1975 1983 1996
2 3 2 2 2 2 2 2 2 2 2 2	Brandon Browner ON William Hampton Roger Goree Vernon Roberson Larry Cates Darrell Moir Marvin Coleman Jackie Kellogg	2007-10 1999 1974 1975 1975 1983 1996 2000
2 SEAS 3 2 2 2 2 2 2 2 2 2 2 2 2	Brandon Browner ON William Hampton Roger Goree Vernon Roberson Larry Cates Darrell Moir Marvin Coleman Jackie Kellogg Greg Frers	2007-10 1999 1974 1975 1975 1983 1996 2000 2000
2 SEAS 3 2 2 2 2 2 2 2 2 2 2 2 2 2 2	Brandon Browner ON William Hampton Roger Goree Vernon Roberson Larry Cates Darrell Moir Marvin Coleman Jackie Kellogg Greg Frers John Grace	2007-10 1999 1974 1975 1975 1983 1996 2000 2000 2000 2004
2 SEAS 3 2 2 2 2 2 2 2 2 2 2 2 2 2 2 2 2 2 2	Brandon Browner ON William Hampton Roger Goree Vernon Roberson Larry Cates Darrell Moir Marvin Coleman Jackie Kellogg Greg Frers	2007-10 1999 1974 1975 1975 1983 1996 2000 2000
2 SEAS 3 2 2 2 2 2 2 2 2 2 2 2 2 2 2	Brandon Browner ON William Hampton Roger Goree Vernon Roberson Larry Cates Darrell Moir Marvin Coleman Jackie Kellogg Greg Frers John Grace	2007-10 1999 1974 1975 1975 1983 1996 2000 2000 2000 2004
2 SEAS 3 2 2 2 2 2 2 2 2 2 2 2 2 2 2 2 2 2 2	Brandon Browner ON William Hampton Roger Goree Vernon Roberson Larry Cates Darrell Moir Marvin Coleman Jackie Kellogg Greg Frers John Grace Dwight Anderson Keon Raymond	2007-10 1999 1974 1975 1975 1983 1996 2000 2000 2000 2004 2010
2 SEAS 3 2 2 2 2 2 2 2 2 2 2 2 2 2 2 2 2 2 2	Brandon Browner ON William Hampton Roger Goree Vernon Roberson Larry Cates Darrell Moir Marvin Coleman Jackie Kellogg Greg Frers John Grace Dwight Anderson Keon Raymond	2007-10 1999 1974 1975 1975 1983 1996 2000 2000 2000 2004 2010
2 SEAS 2 2 2 2 2 2 2 2 2 2 2 2 2 2 2 2 2 2 2	Brandon Browner ON William Hampton Roger Goree Vernon Roberson Larry Cates Darrell Moir Marvin Coleman Jackie Kellogg Greg Frers John Grace Dwight Anderson Keon Raymond	2007-10 1999 1974 1975 1975 1983 1996 2000 2000 2000 2004 2010
2 SEAS 3 2 2 2 2 2 2 2 2 2 2 2 2 2 2 2 2 2 2	Brandon Browner ON William Hampton Roger Goree Vernon Roberson Larry Cates Darrell Moir Marvin Coleman Jackie Kellogg Greg Frers John Grace Dwight Anderson Keon Raymond Vernon Roberson at BC, Oct. 30, 1975	2007-10 1999 1974 1975 1975 1983 1996 2000 2000 2000 2004 2010
2 SEAS 2 2 2 2 2 2 2 2 2 2 2 2 2 2 2 2 2 2 2	Brandon Browner ON William Hampton Roger Goree Vernon Roberson Larry Cates Darrell Moir Marvin Coleman Jackie Kellogg Greg Frers John Grace Dwight Anderson Keon Raymond Vernon Roberson at BC, Oct. 30, 1975 Jackie Kellogg	2007-10 1999 1974 1975 1975 1983 1996 2000 2000 2000 2004 2010
2 SEAS 3 2 2 2 2 2 2 2 2 2 2 2 2 2 2 2 2 2 2	Brandon Browner ON William Hampton Roger Goree Vernon Roberson Larry Cates Darrell Moir Marvin Coleman Jackie Kellogg Greg Frers John Grace Dwight Anderson Keon Raymond Vernon Roberson at BC, Oct. 30, 1975	2007-10 1999 1974 1975 1975 1983 1996 2000 2000 2000 2004 2010

1.01	GEST INTERCEPTION I	DETLIDNS
117	Keon Raymond at Ssk., A	
115	Karl Anthony vs Ssk., Oct.	
112	Mel Jenkins vs Wpg., Sept	
111	Greg Knox vs Ham., Oct. 3	
110	Jackie Kellogg	0,1001
110	vs Ham., Sept. 16, 2000	
110	William Fields at Edm., Sept. 7, 2001 (2-	nt convert)
106	Darrell Moir vs Edm., Sep	1 3 1984
105	Frank Andruski at Ssk., Se	
100	Keon Raymond	pt: 0, 101 1
	vs Ham., Oct. 20, 2012	
98	Keon Raymond	
00	vs Ham., June 26, 2015	17,0005
92	Brian Clark at Ham., Sept.	
FU	MBLE RETURI	VS
CARE	ER	
24	Wayne Harris	1961-72
21	Harvey Wylie	1956-64
17	Larry Robinson	1961-74
15	Alondra Johnson	1991-03
15	Sugarfoot Anderson	1949-55
14	Matt Finlay	1987-95
13	Bill Pullar 1946-4	18, 1952-56
12	Bernie Morrison	1978-88
11	Darryl Hall 1990-92,	1996-2000
11	Dave Berry	1946-51
11	Stu Laird	1985-96
SEAS	SON	
6	Harvey Wylie	1956
5	Sugarfoot Anderson	1952
5	Larry Carr	1975
5	Vince Goldsmith	1987
5	Willie Fells	2002
5	Cameron Judge	2022
YAR	nc	
CARE		
219	Larry Robinson	1961-74
175	Alondra Johnson	1991-2003
149	Larry Hogue	1983-87
134	Junior Thurman	1989-94
219	Larry Robinson	1961-74
175	Alondra Johnson	1991-2003
149	Larry Hogue	1983-87
134	Junior Thurman	1989-94
117	Sugarfoot Anderson	1949-55
117	Richie Hall	1983-87
114	Matt Finlay	1987-95
114		68, 1970-72
102	Jerry Keeling	1961-72
101		1996-2000
SEAS		
114	Dick Suderman	1970
114	Junior Thurman	1991
102	Jerry Keeling	1964
93	Tre Roberson	2019
90	Paul Rowe	1947
89	Dwaine Carpenter	2009
85	Chuck Zickefoose	1957
85	Willie Fells	2002
82	Larry Robinson	1968
79	Sugarfoot Anderson	1953
77	Jim Furlong	1965
77	Chris Major	1988
76	Larry Robinson	1969
75	Rupe Andrews	1954
73	Larry Hogue	1984
73	Darryl Hall	1996
70	Jayson Bray	2002
του	ICHDOWNS	
CARE		1010.55
4	Sugarfoot Anderson	1949-55
4		18, 1952-56
3	Vince Goldsmith	1985-87
3	Alondra Johnson	1991-2003
3	Junior Thurman Frank Andruski	1989-94
2 2	Frank Andruski Larry Hogue	1966-73 1983-88
2	Latty nogue	1903-00

2	Paul Clatney	1990-92
2	Woody Strode	1948-50
2 2	Nik Lewis Keon Raymond	2004-14 2008-14
2	Malik Jackson	2009-12
2	Keenan MacDouga	
SEASO)N	
2	Woody Strode	1949
2 2	Don Beatty Sugarfoot Anderso	1952 on 1953
2	Vince Goldsmith	1987
2	Junior Thurman	1991
2	Paul Clatney	1991
2	Nik Lewis	2005
LONO	EST FUMBLE	RETURNS
102	Jerry Keeling vs B	C, Sept. 2, 1964
93	Tre Roberson	
	vs Tor., July 18, 20	
90 88	Paul Rowe vs Wpg	I., Sept. 8, 1947
00	Don Luzzi (10 yard Jessie Branch (78)
	at Ott., July 12, 19	
85	Chuck Zickefoose	
	vs BC, Aug. 19, 19	957
80	Dick Suderman	1070
77	at Wpg., Sept. 12, Jim Furlong vs Wp	1970 9 Sopt 6 1065
		_
SEF	SVICE TIM	E
SEASO		-
16	Mark McLoughlin	1988-2003
14	Larry Robinson	1961-74
14	Jay McNeil	1994-2007
13	Stu Laird	1984-96
13 13	Alondra Johnson Jamie Crysdale	1991-2003 1993-2005
12	Ron Allbright	1993-2005
12	Don Luzzi	1958-69
12	Jerry Keeling	1961-72
12	Wayne Harris	1961-72
12	Jim Furlong	1962-73
12 11	Brandon Smith Tom Forzani	2008, 2010-19 1973-83
11	Bernie Morrison	1978-88
11	Lloyd Fairbanks	1975-82, 1989-91
11	Allen Pitts	1990-2000
11	Nik Lewis	2004-14
11 11	Randy Chevrier Rob Cote	2005-15 2007-17
10	René Paredes	2010-19, 2021-22
10	Gerry Shaw	1965-74
10	Rudy Linterman	1968-77
10	John Helton	1969-78
10 10	J.T. Hay Rocco Romano	1979-88
10	Jeff Pilon	1987, 1992-2000 2000-09
10	Charleston Hughe	
10	Rob Maver	2010-19
GAME		
276	Mark McLoughlin	1988-2003
224 223	Larry Robinson Jay McNeil	1961-74 1994-2007
223	Jamie Crysdale	1994-2007
214	Alondra Johnson	1991-2003
193	René Paredes	2010-19, 2021-22
188	Ron Allbright	1956-67
184	Jerry Keeling	1961-72
179 179	Nik Lewis Rob Cata	2004-14
179	Rob Cote Wayne Harris	2007-17 1961-72
178	•• ayno naino	1001-12
	Randy Chevrier	2005-15
176	Randy Chevrier Allen Pitts	2005-15 1990-2000
176 175 172	Randy Chevrier Allen Pitts Rocco Romano Tom Forzani	

Note: For career records, red indicates a current player as of June 5, 2023. For season and game records, red indicates a 2022 mark.

CORDS TEAM RECORDS

TEAM RECORDS



Paul Rowe, Tom Brook and Les Lear (left to right) celebrate the 1948 Grey Cup and the only undefeated season in CFL history.

WINS IN A SEASON

15	1993, 1994, 1995, 2014, 2016
14	2013, 2015
13	1949-y, 1992, 1996, 2008, 2010, 2017,
	2018
12	1948-x, 1964-z, 1965-z, 1967-z, 1979-z,
	1998, 1999, 2000, 2012, 2019, 2022
11	1986, 1990, 1991, 2005, 2011
LO	SSES IN A SEASON
14	2004
13	1985-z, 2003
12	1953-z, 1955-z, 1956-z,
	1976-z, 1977-z, 1988, 2002
x-12	2-game season
y-14	I-game season
z-16	6-game season
М	OST CONSECUTIVE VICTORIES
22	1948-1949
М	OST CONSECUTIVE
HC	ME VICTORIES
27	1992-1995
DC	INTS SCORED
	ASON

SEAS	ON	
698	1994	
646	1993	
631	1995	
626	2010	
608	1996	
607	1992	
604	2000	
596	1991	
595	2008	
588	1990	
586	2016	
562	2022	
558	1998	
549	2013	

GAME	
62	at Mtl., July 10, 1996 (62-22)
62	vs BC, July 29, 1994 (62-21)
60	vs Ham., July 29, 2017 (60-1)
59	vs Mtl., Sept. 29, 2017 (59-11)
58	vs Wpg., July 23, 1994 (58-19)
57	vs Wpg., Sept. 20, 1992 (57-29)
57	at Ott., July 13, 1995 (57-7)
56	vs Edm., Aug. 15, 2010 (56-15)
56	at Edm., Sept. 10, 2022 (56-28)
55	vs Ham., Oct. 17, 1982 (55-48)
55	at BC, Aug. 20, 1998 (55-9)
55	vs Ham., Oct. 29, 2010 (55-24)
54	at BC, Oct. 27, 1990 (54-29)
54	vs Wpg., July 6, 1993 (54-34)
54	vs Ssk., Aug. 19, 1994 (54-15)
54	at Ssk., July 27, 1990 (54-16)

POINTS ALLOWED

SEASO	N
566	1990
552	1991
552	2004
527	2007
517	1987
512	2002
502	2003
495	2000
476	2001
476	2011
GAME	
70	at Tor., Sept. 20, 1990 (18-70)
55	at Ham., Sept. 25, 2011 (36-55)
54	at Edm., June 27, 1987 (16-54)
54	vs Edm., July 21, 1989 (4-54)
53	at Ssk., Oct. 3, 1982 (8-53)
52	at Ott., Sept. 12, 1964 (12-52)
52	at Wpg., Aug. 22, 2003 (17-52)
52	at Ssk., July 28, 2000 (52-52)
52	at Edm., Sept. 22, 1956 (0-52)
52	vs BC, July 31, 1981 (29-52)

HIGH	IEST-SCORING GAME
104	at Ssk., July 28, 2000 (52-52 OT)
103	vs Ham., Oct. 17, 1982 (55-48)
99	at Wpg., Aug. 23, 2002 (48-51 OT)
93	at Ssk., Oct. 23, 1993 (45-48)
91	at Ham., Sept. 25, 2011 (36-55)
90	at Ham., Oct. 21, 1990 (48-42)
90	vs BC, Aug. 17, 2007 (45-45 OT)
90	at Edm., Sept. 8, 2018 (42-48)
88	at Edm., Sept. 6, 1991 (37-51)
88	at Tor., Sept. 20, 1990 (18-70)
88	vs Wpg., July 6, 1993 (54-34)
88	vs Ssk., Oct. 17, 2009 (44-44 0T)
LOW	EST-SCORING GAME
3	at Wpg., Oct. 10, 1949 (3-0)
4	at Wpg., Sept. 9, 1946 (3-1)
4	at Mtl., Sept. 16, 1967 (4-0)
5	at Edm., Sept. 3, 1951 (5-0)
6	vs Wpg., Oct. 12, 1946 (6-0)
6	at Ssk., Sept. 7, 1946 (0-6)
8	at Mtl., Oct. 2, 1961 (6-2)
8	vs Ssk., Sept. 14, 1963 (4-4)
I ARI	GEST MARGIN
	ICTORY
59	vs Ham., July 29, 2017 (60-1)
50	at Ott., July 13, 1995 (57-7)
50	at Tor., Sept. 22, 1963 (50-0)
49	at Tor., Aug. 25, 1994 (52-3)
48	vs Mtl., Sept 29, 2017 (59-11)
47	vs Edm., Sept. 6, 2010 (52-5)
45	vs Ott., Aug. 15, 2015 (48-3)
44	at Tor., Oct. 18, 1993 (51-7)
46	at BC, Aug. 20, 1998 (55-9)
44	at Ott., Sept. 30, 1990 (52-8)
44	vs Shreveport, Oct. 21, 1994 (52-8)
43	at Edmonton, July 7, 2022 (49-6)
42	at Ssk., Sept. 16, 1979 (52-10)
42	vs Ssk., Oct. 17, 1964 (42-0)
42	vs BC, Aug. 18, 1958 (42-0)

	RGEST MA	RGIN	
	Defeat		
52		pt. 20, 1990 (1	
52		ept. 22, 1956 (
50		uly 21, 1989 (4	
46		ug. 3, 1976 (3-	
45		t. 8, 1982 (0-4	
45		ct. 3, 1982 (8-5	
44		1. 8, 2003 (4-4)	
43		oct. 25, 1985 (4	
43	at Wpg., A	ug.18, 1960 (7	-50)
41	at Ssk., Ji	lly 8, 2007 (8-4	9)
40	at Ott., Se	pt. 12, 1964 (1	2-52)
HIG	HEST SH	UTOUT BY	STAMPS
50		pt. 22, 1963	
42		g. 18, 1958	
42		ct. 18, 1964	
41		ug. 30, 1954	
34	vs BC, Sej	ot. 4, 1954	
31	at Tor., Se	pt. 13, 1992	
HIG	HEST SH	UTOUT OF	STAMPS
52		ept. 22, 1956	
45	at Mtl., Oc		
4J 38		ept. 5, 2003	
33 33			
33 33	at SK., U	ct. 27, 1956 uly 4, 1988	
	VEST POI SON	NTS SCOR	ED IN A
14 ga		152	1950
14 ga 16 ga		209	1950
io ya	unes	209	1955
10		221 323	1957
18 ga	lmes		2003
		395	1988
FEV	VEST POI	NTS ALLO	NED IN
A SI	EASON		
14 ga		77	1949
16 ga	imes	165	1954
		209	1970
		218	1971
18 ga	mes	346	2015
		347	2014
		349	2017
		355	1994
		363	2018
τοι	ichdowi	VS SCORED	1
SEAS	SON		
82	1994		
70	1993		
70	2010		
67	1995		
64	1992, 200	00	
63	1991		
61	1990, 199	6, 1998, 2008	
58	2016		
57	2012, 202	2	
56	2018		
56	2014		
56	2005		
GAM			
8		ct. 10, 1959	
		uly 23, 1994	
		y 29, 1994	
		y 13, 1995	
		uly 29, 2017	
7		oct. 15, 1967	
		ept. 16, 1979	
)ct. 17, 1982	
	at BC, Oct		
		ept. 20, 1992	
	at Tor Oc	t. 18, 1993	
		ly 10, 1995	
		J. 20, 1998	
		ug. 15, 2010	
		oct. 29, 2010	
6		Sept. 10, 2022	
υ		most recent ent 8 2018	

TOUCHDOWNS ALLOWED IN A SEASON MOST FIELD GOALS MADE SEASON 2013, 2022 1995, 2008 1989, 1999 1992, 2021 GAME vs Ssk., Aug. 5, 1996 vs Tor., Sept. 23, 2006 at Ssk., July 6, 2006 vs BC, Oct. 31, 1982 at BC, July 11, 1991 vs Ssk., Oct. 22, 1995 vs Ssk., Nov. 3, 1996 at Mtl., Aug. 28, 1998 at Wpg., July 14, 2000 at Edm., Sept. 11, 2021 at BC, Oct. 16, 2021 CONVERTS MADE SEASON 1992, 1993, 1995, 2000 1991, 1998 GAME vs Wpg., July 23, 1994 vs BC, July 29, 1994 at Ott., July 13, 1995 at Ssk., Sept. 16, 1979 vs Ham., Oct. 17, 1990 at BC, Oct. 27, 1990 at Tor., Aug. 25, 1994 at Mtl., July 10, 1996 at BC, Aug. 20, 1998 vs Edm., Aug. 15, 2010 vs Ham., Oct. 29, 2010 SAFETY TOUCHES IN A SEASON 2003, 2005, 2007 1992, 2001, 2002 Δ FIRST DOWNS SEASON

450 1998

445 2010

444	2008
436	1992
421	1993
406	2007
405	1997
403	2009
402	2011
400	2016
395	2012
394	2013
391 390	2000 1991
389	1999
388	1996
GAMI	
42	vs Ssk., Oct. 10, 1959
42	at Ott., July 13, 1995
36	vs Ssk., Aug. 13, 1998
34	at Ssk., Aug. 7, 1992
33	vs Ott., Aug. 21, 1981
33	at Shreveport, July 8, 1995
33	at Ham., Oct. 18, 1998
33	at Edm., Sept. 10, 1999
33	at Edm., Sept. 10, 2010
	ST DOWNS PASSING
SEAS	
319	1995
289	1993
285	1992
282	1994
282	1998
260	2007
253	2010
253	2019
252	2008
247	1997
245 243	1991 2000
GAMI	
32	at Ott., July 13, 1995
29	vs Edm., Sept. 4, 1995
26	at Ssk., Oct. 23, 1993
25	vs Tor., July 7, 1983
25	vs Tor., July 28, 1990
25	at Ssk., Aug. 7, 1992
23	vs Ssk., July 19, 2012
22	at Mtl., July 19, 2003
21	vs Wpg., Aug. 16, 2000
	T DOWNS RUSHING
SEAS	
187	1959
176	1960, 1963
171	1961
165	1964
163	1956
162	2010
160	2013
GAMI	
21	vs BC, Aug. 24, 1971
	at Ssk., Sept. 16, 1979
20	
20 18	vs Ham., July 20, 1996
	vs Ham., July 20, 1996 at BC, Aug. 5, 1975
18	
18 17	at BC, Aug. 5, 1975
18 17 17	at BC, Aug. 5, 1975 vs Ham., Aug. 16, 1992
18 17 17 16	at BC, Aug. 5, 1975 vs Ham., Aug. 16, 1992 Five times; most recent –
18 17 17 16	at BC, Aug. 5, 1975 vs Ham., Aug. 16, 1992 Five times; most recent – vs Ssk., Aug. 13, 1998
18 17 17 16 FIRS IN A 449	at BC, Aug. 5, 1975 vs Ham., Aug. 16, 1992 Five times; most recent – vs Ssk., Aug. 13, 1998 TE DOWNS ALLOWED SEASON 1990
18 17 17 16 FIRS IN A	at BC, Aug. 5, 1975 vs Ham., Aug. 16, 1992 Five times; most recent – vs Ssk., Aug. 13, 1998 T DOWNS ALLOWED SEASON
18 17 17 16 FIRS IN A 449	at BC, Aug. 5, 1975 vs Ham., Aug. 16, 1992 Five times; most recent – vs Ssk., Aug. 13, 1998 TE DOWNS ALLOWED SEASON 1990
18 17 16 FIRS IN A 449 404 395 387	at BC, Aug. 5, 1975 vs Ham., Aug. 16, 1992 Five times; most recent – vs Ssk., Aug. 13, 1998 TDOWNS ALLOWED SEASON 1990 1991 2005 2007
18 17 16 FIRS IN A 449 404 395 387 385	at BC, Aug. 5, 1975 vs Ham., Aug. 16, 1992 Five times; most recent – vs Ssk., Aug. 13, 1998 T DOWNS ALLOWED SEASON 1990 1991 2005 2007 1987
18 17 16 FIRS IN A 449 404 395 387 385 384	at BC, Aug. 5, 1975 vs Ham, Aug. 16, 1992 Five times; most recent – vs Ssk., Aug. 13, 1998 TDOWNS ALLOWED SEASON 1990 1991 2005 2007 1987 1988
18 17 17 16 FIRS IN A 449 404 395 387 385 384 382	at BC, Aug. 5, 1975 vs Ham., Aug. 16, 1992 Five times; most recent – vs Ssk., Aug. 13, 1998 TDOWNS ALLOWED SEASON 1990 1991 2005 2007 1987 1988 2006
18 17 17 16 FIRS IN A 449 404 395 387 385 384 382 382	at BC, Aug. 5, 1975 vs Ham., Aug. 16, 1992 Five times; most recent – vs Ssk., Aug. 13, 1998 T DOWNS ALLOWED SEASON 1990 1991 2005 2007 1987 1988 2006 2002
18 17 17 16 FIRS IN A 449 404 395 387 385 384 385 384 382 382 377	at BC, Aug. 5, 1975 vs Ham, Aug. 16, 1992 Five times; most recent – vs Ssk., Aug. 13, 1998 T DOWNS ALLOWED SEASON 1990 1991 2005 2007 1988 2006 2006 2006 2006 2006
18 17 16 FIRS IN A 449 404 395 387 385 384 382 382 377 376	at BC, Aug. 5, 1975 vs Ham, Aug. 16, 1992 Five times; most recent – vs Ssk., Aug. 13, 1998 TDOWNS ALLOWED SEASON 1990 1991 2005 2007 1987 1988 2006 2002 2002 2009
18 17 17 16 FIRS IN A 449 404 395 387 385 384 385 384 382 382 377	at BC, Aug. 5, 1975 vs Ham, Aug. 16, 1992 Five times; most recent – vs Ssk., Aug. 13, 1998 T DOWNS ALLOWED SEASON 1990 1991 2005 2007 1988 2006 2006 2006 2006 2006

TEAM RECORDS RECORDS

180 6

at Edm., Sept. 8, 2018

YARDS RUSHING

SEASO	DN
3,113	1963
3,095	1964
3,010	1960
2,928	1961
2,911	1959
GAME	
387	at BC, Aug. 16, 1962
332	vs Ssk., July 23, 1980
310	vs Edm., Aug. 18, 1965
310	vs Ssk., Oct. 29, 2022
303	vs BC, Aug. 24, 1971
282	at Ssk., Aug. 14, 1983
280	vs Ham., Oct. 8, 2001
261	vs Wpg., Oct. 5, 2013
247	vs Ssk., July 24, 2010
241	vs Edm., Sept. 28, 2012
236	vs Ham., July 20, 1996
233	at Ham., Aug. 9, 2012
230	vs Ssk., Oct. 1, 2011
228	vs Ssk., Sept. 15, 2007
225	vs Ham., Oct. 3, 2003
223	vs Ssk., Aug. 9, 2013
221	at Ssk., Oct. 17, 2010
219	at BC, July 24, 2009
217	vs Wpg., Nov. 1, 2014
216	vs Mtl., Sept. 29, 2017
RIIS	HING ATTEMPTS
10001	manii Linii 13

SEASON

603	1959
594	1961
570	1956
564	1963
557	1960
GAME	
50	vs BC, Aug. 24, 1971
48	at Ssk., Sept. 15, 1979
47	at BC, Sept. 12, 1971
46	at BC, Aug. 5, 1975
43	vs Ssk., Oct. 1, 1972

YARDS PASSING SEASON

SEASU	JN
6,494	1993
6,398	1995
6,263	1992
6,204	1994
5,655	2016
5,627	2000
5,622	2019
5,529	
5,466	
5,453	1991
5,446	
5,304	2018
5,288	
5,270	2008
-,	1999
GAME	
556	at Ott., Aug. 6, 1993
553	vs Ssk., Sept. 29, 1968
547	at Ssk., Oct. 23, 1993
546	vs Edm., Sept. 4, 1995
493	at Ott., July 13, 1995
491	at Edm., Sept. 8, 2018
487	at Ssk., Aug. 7, 1992
481	at Wpg., Aug. 3, 1993
479	at Edm., Aug. 13, 2009
476	at Ssk., July 28, 2000
475	at Ssk., June 23, 1996
464	at Mtl., Oct. 5, 2019
457	at Edm., Sept. 10, 1999
454	vs Wpg., Aug. 16, 2000
452	at Mtl., July 19, 2003
452	vs Wpg., Aug. 25, 2018
445	at BC, Aug. 20, 1998

PASS ATTEMPTS SEASON GAME at Ssk., Aug. 7, 1992 vs Wpg., July 16, 1987 at Edm., Sept. 10, 2004 vs BC, Aug. 8, 1991 vs BC, Aug. 8, 1993 vs Tor., July 28, 1993 at Mtl., July 9, 1997 at BC, Nov. 4, 1989 at BC, Aug. 3, 1993 at Ssk., Sept. 27, 1998 vs Ham., July 4, 2004 PASS COMPLETIONS SEASON GAME at Ssk., Oct. 23, 1993 at Ott., July 13, 1995 at BC, Aug. 29, 1981 vs Tor., July 28, 1993 at Edm., Sept. 10, 2004 at Mtl., July 14, 2017 vs BC, Oct. 26, 1968 vs Edm., Sept. 4, 1995 at Tor., Sept. 20, 2019 **INTERCEPTIONS** SEASON 1959, 1967, 1970, 2004 1983, 1990, 1994 GAME vs Mtl., Sept. 24, 1972 vs Ssk., Sept. 15, 1975 vs BC, Oct. 25, 1970 vs Wpg., Sept. 15, 1971 at Ott., July 21, 1983 at Edm., Aug. 14, 1990 INTERCEPTION

INTERLEPTION RETURN YARDS

SEAS	ON	
596	1971	
555	1975	
545	2000	
537	1983	
508	2010	

490	1993
483	1988
474	1969
GAME	
217 205	vs Ham., Sept. 16, 2000 at Wpg., Sept. 1, 1971
179	vs Ssk., Oct. 10, 1993
169	at Ssk., Aug. 12, 2011
158	at Wpg., Sept. 11, 1985
155	vs Mtl., Sept. 24, 1972
155 145	at Ssk., Sept. 9, 1973 vs Ssk., Sept. 16, 1975
135	vs Edm., July 5, 2000
131	at Edm., Sept. 7, 2001
PUN	T RETURNS
SEAS	
168	1970
154	1968
147 147	1971 1972
145	1986
GAME	
17	vs Ssk., Sept. 14, 1963
15 15	at Edm., Aug. 28, 1968
14	vs Ham., July 20, 1984 at Ham., Aug. 18, 1968
14	at Tor., July 22, 1987
PI IN	T RETURN YARDS
SEAS	
1,598	2017
1,461	1991
1,447	1986
1,443	1990
1,278	1988
1,267 1,211	1996 1983
1,211	1998
1,195	2018
1,191	2016
1,189	1995
1,133	1984
	1976
1,131	
1,128	1993
	1993 2000
1,128 1,114 GAME 285	1993 2000 at Ham., Aug. 29, 1991
1,128 1,114 GAME 285 229	1993 2000 at Ham., Aug. 29, 1991 vs BC, July 29, 1994
1,128 1,114 GAME 285 229 200	1993 2000 at Ham., Aug. 29, 1991 vs BC, July 29, 1994 vs Mtl., Aug. 14, 1986
1,128 1,114 GAME 285 229 200 187	1993 2000 at Ham., Aug. 29, 1991 vs BC, July 29, 1994 vs Mti., Aug. 14, 1986 vs Mti., June 17, 2003
1,128 1,114 GAME 285 229 200	1993 2000 at Ham., Aug. 29, 1991 vs BC, July 29, 1994 vs Mt, Aug. 14, 1986 vs Mt, June 17, 2003 vs BC, Sept. 16, 2017
1,128 1,114 GAME 285 229 200 187 174	1993 2000 at Ham., Aug. 29, 1991 vs BC, July 29, 1994 vs Mti., Aug. 14, 1986 vs Mti., June 17, 2003
1,128 1,114 GAME 285 229 200 187 174 165 164 164	1993 2000 at Ham., Aug. 29, 1991 vs BC, July 29, 1994 vs Mtl., Aug. 14, 1986 vs Mtl., June 17, 2003 vs BC, Sept. 16, 2017 vs Tor., Oct. 13, 1986 at Tor., Aug. 3, 2017 vs Mtl., Sept. 29, 2017
1,128 1,114 GAME 285 229 200 187 174 165 164 164 164	1993 2000 at Ham, Aug. 29, 1991 vs BC, July 29, 1994 vs Mtl, Aug. 14, 1986 vs Mtl, June 17, 2003 vs BC, Sept. 16, 2017 vs Tor, Oct. 13, 1986 at Tor. Aug. 3, 2017 vs Mtl, Sept. 29, 2017 at BC, Oct. 11, 1987
1,128 1,114 GAME 285 229 200 187 174 165 164 164 160 160	1993 2000 at Ham., Aug. 29, 1991 vs BC, July 29, 1994 vs Mti, Aug. 14, 1986 vs Mti, June 17, 2003 vs BC, Sept. 16, 2017 vs Tor., Oct. 13, 1986 at Tor., Aug. 3, 2017 vs Mti, Sept. 29, 2017 at BC, Oct. 11, 1987 at Ham., Aug. 20, 1993
1,128 1,114 GAME 285 229 200 187 174 165 164 166 160 160 153	1993 2000 at Ham., Aug. 29, 1991 vs BC, July 29, 1994 vs Mti., Aug. 14, 1986 vs Mti., June 17, 2003 vs BC, Sept. 16, 2017 vs Tor., Oct. 13, 1986 at Tor., Aug. 3, 2017 vs Mti., Sept. 29, 2017 at BC, Oct. 11, 1987 at Ham., Aug. 20, 1993 vs Edm., Sept. 4, 2000
1,128 1,114 GAME 285 229 200 187 174 165 164 164 160 160	1993 2000 at Ham., Aug. 29, 1991 vs BC, July 29, 1994 vs Mti, Aug. 14, 1986 vs Mti, June 17, 2003 vs BC, Sept. 16, 2017 vs Tor., Oct. 13, 1986 at Tor., Aug. 3, 2017 vs Mti, Sept. 29, 2017 at BC, Oct. 11, 1987 at Ham., Aug. 20, 1993
1,128 1,114 GAME 285 229 200 187 174 165 164 160 160 153 152 148 147	1993 2000 at Ham., Aug. 29, 1991 vs BC, July 29, 1994 vs Mtl., Aug. 14, 1986 vs Mtl., June 17, 2003 vs BC, Sept. 16, 2017 vs Mtl., Sept. 29, 2017 at BC, Oct. 13, 1986 at Tor., Aug. 32, 2017 vs Mtl., Sept. 29, 2017 at BC, Oct. 11, 1987 at Ham., Aug. 20, 1993 vs Edm., Sept. 4, 2000 vs Wpg., June 29, 1996 at Wpg., July 24, 1998 vs BC, Oct. 11, 1987
1,128 1,114 GAME 285 229 200 187 174 165 164 164 160 153 152 148 147 147	1993 2000 at Ham., Aug. 29, 1991 vs BC, July 29, 1994 vs Mtl., Aug. 14, 1986 vs Mtl., June 17, 2003 vs BC, Sept. 16, 2017 vs BC, Sept. 16, 2017 vs Mtl., Sept. 29, 2017 at BC, Oct. 11, 1987 at Ham., Aug. 20, 1993 vs Edm., Sept. 4, 2000 vs Wpg., June 29, 1996 at Wpg., July 24, 1998 vs Bdm., July 29, 2017
1,128 1,114 GAME 285 229 200 187 174 165 164 164 160 160 153 152 148 147 147 133	1993 2000 at Ham., Aug. 29, 1991 vs BC, July 29, 1994 vs Mt, Aug. 14, 1986 vs Mti., Aug. 14, 1986 vs Mti., June 17, 2003 vs BC, Sept. 16, 2017 vs Tor, Oct. 13, 1986 at Tor., Aug. 3, 2017 vs Mti., Sept. 29, 2017 at BC, Oct. 11, 1987 vs Ham., July 24, 1998 vs Ham., July 29, 2017 at Tor., June 23, 2018
1,128 1,114 GAME 285 229 200 187 174 165 164 164 160 160 153 152 148 147 147 133 132	1993 2000 at Ham., Aug. 29, 1991 vs BC, July 29, 1994 vs ML, Aug. 14, 1986 vs Mtl., Aug. 14, 1986 vs Mtl., June 17, 2003 vs BC, Sept. 16, 2017 vs Tor., Oct. 13, 1986 at Tor., Aug. 3, 2017 vs Mtl., Sept. 29, 2017 at BC, Oct. 11, 1987 vs Edm., Sept. 4, 2000 vs Wpg., June 29, 1996 at Wpg., July 24, 1998 vs BC, Oct. 11, 1987 vs Ham., July 29, 2017 at Tor., June 23, 2018 at Wpg., Aug. 26, 1999
1,128 1,114 285 229 200 187 174 165 164 164 164 160 153 152 148 147 147 133 132 <i>KJCK</i>	1993 2000 at Ham., Aug. 29, 1991 vs BC, July 29, 1994 vs Mt, Aug. 14, 1986 vs Mti., Aug. 14, 1986 vs Mti., June 17, 2003 vs BC, Sept. 16, 2017 vs Tor, Oct. 13, 1986 at Tor., Aug. 3, 2017 vs Mti., Sept. 29, 2017 at BC, Oct. 11, 1987 vs Ham., July 24, 1998 vs Ham., July 29, 2017 at Tor., June 23, 2018
1,128 1,114 285 229 200 187 174 165 164 164 164 160 153 152 148 147 147 133 132 <i>KICK</i> SEAS	1993 2000 at Ham., Aug. 29, 1991 vs BC, July 29, 1994 vs Mtl., Aug. 14, 1986 vs Mtl., June 17, 2003 vs BC, Sept. 16, 2017 vs Stor., Oct. 13, 1986 at Tor., Aug. 3, 2017 vs Mtl., Sept. 49, 2017 at BC, Oct. 11, 1987 at Ham., Aug. 20, 1993 vs Edm., Sept. 4, 2000 vs Wpg., June 29, 1996 at Wpg., June 29, 1996 at Wpg., June 29, 1996 at Wpg., June 29, 1996 at Wpg., June 23, 2018 at Wpg., Aug. 26, 1999 OFF RETURNS DN
1,128 1,114 285 229 200 187 174 165 164 164 164 160 153 152 148 147 147 133 132 <i>KJCK</i>	1993 2000 at Ham., Aug. 29, 1991 vs BC, July 29, 1994 vs Mt, Aug. 14, 1986 vs Mt, June 17, 2003 vs BC, Sept. 16, 2017 vs Tor., Oct. 13, 1986 at Tor., Aug. 3, 2017 vs Mti, Sept. 29, 2017 at BC, Oct. 11, 1987 at Ham., Aug. 20, 1993 vs Edm., Sept. 4, 2000 vs Wpg., June 29, 1996 at Wpg., July 24, 1998 vs BC, Oct. 11, 1987 vs Ham., July 29, 2017 at Tor., June 23, 2018 at Wpg., Jug. 26, 1999 COFF RETURNS DN 1990
1,128 1,114 GAME 285 229 200 187 174 165 164 164 164 164 164 164 153 152 148 147 133 132 KICK SEAS(113 08 91	1993 at Ham., Aug. 29, 1991 vs BC, July 29, 1994 vs ML, Aug. 14, 1986 vs Mt, June 17, 2003 vs BC, Sept. 16, 2017 vs Tor., Oct. 13, 1986 at BC, Oct. 11, 1987 at BC, Oct. 11, 1987 at BC, Oct. 11, 1987 at Ham., Aug. 20, 1993 vs Wpg., June 29, 1996 at Wpg., June 29, 1998 vs Ham., July 24, 1998 vs Btm., July 29, 2017 at Tor, June 23, 2018 at Wpg., Aug. 26, 1999 OFF FRETURNS DN 1990 1991
1,128 1,114 285 229 200 187 174 165 164 164 160 153 152 148 147 147 133 132 KUCK SEAS 113 08 91 90	1993 2000 at Ham., Aug. 29, 1991 vs BC, July 29, 1994 vs Mt, Aug. 14, 1986 vs Mtl., Aug. 14, 1986 vs Mtl., June 17, 2003 vs BC, Sept. 16, 2017 vs Tor, Oct. 13, 1986 at Tor., Aug. 3, 2017 vs Mtl., Sept. 29, 2017 at BC, Oct. 11, 1987 at Ham., Aug. 20, 1993 vs Edm., Sept. 4, 2000 vs Mpg., June 29, 1996 at Wpg., July 24, 1998 vs BC, Oct. 11, 1987 vs Ham., July 29, 2017 at Tor., June 23, 2018 at Wpg., Aug. 26, 1999 OFF RETURNS DN 1990 1991 1987 2009
1,128 1,114 GAME 285 229 200 187 174 165 164 164 164 160 160 153 152 148 147 147 133 132 KICK SEASI 108 91 90 88	1993 2000 at Ham., Aug. 29, 1991 vs BC, July 29, 1994 vs Mtl., Aug. 14, 1986 vs Mtl., Aug. 14, 1986 vs Mtl., June 17, 2003 vs BC, Sept. 16, 2017 vs Tor., Oct. 13, 1986 at Tor., Aug. 3, 2017 vs Mtl., Sept. 29, 2017 at BC, Oct. 11, 1987 at Ham., Aug. 20, 1993 vs Edm., Sept. 4, 2000 vs Wpg., June 29, 1996 at Wpg., July 24, 1998 vs BC, Oct. 11, 1987 vs Ham., July 29, 2017 at Tor., June 23, 2018 at Wpg., Aug. 26, 1999 OFF RETURNS DN 1990 1991 1987 2009
1,128 1,114 285 229 200 187 174 165 164 164 160 153 152 148 147 147 133 152 148 147 147 133 152 148 147 147 147 148 149 190 88 88	1993 2000 at Ham, Aug. 29, 1991 vs BC, July 29, 1994 vs Mtl, Aug. 14, 1986 vs Mtl, June 17, 2003 vs BC, Sept. 16, 2017 vs Stor., Oct. 13, 1986 at Tor., Aug. 3, 2017 vs Mtl, Sept. 29, 2017 at BC, Oct. 11, 1987 at Ham, Aug. 20, 1993 vs Edm, Sept. 4, 2000 vs Wpg., June 29, 1996 at Wpg., July 24, 1998 vs BC, Oct. 11, 1987 vs Ham, July 29, 2017 at Tor., June 23, 2018 at Wpg., Aug. 26, 1999 OFF RETURNS ON
1,128 1,114 GAME 285 229 200 187 174 165 164 164 164 160 160 153 152 148 147 147 133 132 KICK SEASI 108 91 90 88	1993 2000 at Ham., Aug. 29, 1991 vs BC, July 29, 1994 vs Mtl., Aug. 14, 1986 vs Mtl., Aug. 14, 1986 vs Mtl., June 17, 2003 vs BC, Sept. 16, 2017 vs Tor., Oct. 13, 1986 at Tor., Aug. 3, 2017 vs Mtl., Sept. 29, 2017 at BC, Oct. 11, 1987 at Ham., Aug. 20, 1993 vs Edm., Sept. 4, 2000 vs Wpg., June 29, 1996 at Wpg., July 24, 1998 vs BC, Oct. 11, 1987 vs Ham., July 29, 2017 at Tor., June 23, 2018 at Wpg., Aug. 26, 1999 OFF RETURNS DN 1990 1991 1987 2009
1,128 GAME 229 2200 187 174 165 164 160 160 153 152 148 147 133 132 KUCK SEAS 91 90 88 88 82 81 80	1993 at Ham., Aug. 29, 1991 vs BC, July 29, 1994 vs ML, Aug. 14, 1986 vs Mt, June 17, 2003 vs BC, Sept. 16, 2017 vs Tor., Oct. 13, 1986 at DC, L13, 1987 at BC, Oct. 11, 1987 at Ham., Aug. 20, 1993 vs Kdm, Sept. 4, 2000 vs Wpg., June 29, 1996 at Wpg., June 29, 1998 vs Ham., July 24, 1998 vs Btm., July 29, 2017 at Tor, June 23, 2018 at Wpg., Aug. 26, 1999 OFFF RETURNS DN 1990 1997 1987 2004 1992 2012 2003
1,128 1,114 285 229 200 187 174 165 164 164 164 165 160 153 152 148 147 133 132 K/CKK SEAS 113 108 88 88 88 82 81 80 80	1993 at Ham., Aug. 29, 1991 vs BC, July 29, 1994 vs ML, Aug. 14, 1986 vs Mt, June 17, 2003 vs BC, Sept. 16, 2017 vs Tor, Oct. 13, 1986 at Tor., Aug. 3, 2017 vs Mt, Sept. 29, 2017 at BC, Oct. 11, 1987 at BC, Oct. 11, 1987 vs Ham., July 29, 2017 at Tor., June 23, 2018 at Wpg., July 29, 2017 at Tor, June 23, 2018 at Wpg., July 29, 2017 at Tor, June 23, 2018 at Wpg. 1990 1990 1991 1987 2009 1992 2012 2003 2011
1,128 1,114 GAME 229 220 187 174 165 164 166 160 160 153 152 148 147 147 132 KICK SEASE 113 88 88 88 88 88 88 80 79	1993 2000 at Ham, Aug. 29, 1991 vs BC, July 29, 1994 vs Mtl, Aug. 14, 1986 vs Mtl, June 17, 2003 vs BC, Sept. 16, 2017 vs Tor, Oct. 13, 1986 at Tor, Aug. 3, 2017 vs Mtl, Sept. 29, 2017 at Ham, Aug. 20, 1993 vs Edm, Sept. 4, 2000 vs Wpg. June 29, 1996 at Wpg. June 29, 1996 at Wpg. June 29, 1996 at Wpg. June 29, 1998 vs BC, Oct. 11, 1987 vs Ham., June 23, 2018 at Wpg. Aug. 26, 1999 OFF RETURNS DN 1990 1991 1987 2009 1992 2012 2003 2011 1993
1,128 GAME 229 220 187 174 165 164 160 160 160 152 148 147 133 132 KUCK SEAS 113 108 88 82 81 80 80 80 79 79	1993 at Ham., Aug. 29, 1991 vs BC, July 29, 1994 vs ML, Aug. 14, 1986 vs Mt, June 17, 2003 vs BC, Sept. 16, 2017 vs Tor., Oct. 13, 1986 at DC, Aug. 3, 2017 vs Mt, Sept. 29, 2017 at BC, Oct. 11, 1987 at Ham., Aug. 20, 1993 vs Kdm, Sept. 4, 2000 vs Wpg., June 29, 1996 at Wpg., July 24, 1998 vs Got. 11, 1987 vs Ham., July 29, 2017 at Tor, June 23, 2018 at Wpg., Aug. 26, 1999 OFF FRETURNS DN 1990 1991 1987 2004 1992 2012 2003 2011 1993 2012 2003 2011 1993 2014 2005
1,128 1,114 GAME 229 220 187 174 165 164 166 160 160 153 152 148 147 147 132 KICK SEASE 113 88 88 88 88 88 88 80 79	1993 2000 at Ham, Aug. 29, 1991 vs BC, July 29, 1994 vs Mtl, Aug. 14, 1986 vs Mtl, June 17, 2003 vs BC, Sept. 16, 2017 vs Tor, Oct. 13, 1986 at Tor, Aug. 3, 2017 vs Mtl, Sept. 29, 2017 at Ham, Aug. 20, 1993 vs Edm, Sept. 4, 2000 vs Wpg. June 29, 1996 at Wpg. June 29, 1996 at Wpg. June 29, 1996 at Wpg. June 29, 1998 vs BC, Oct. 11, 1987 vs Ham., June 23, 2018 at Wpg. Aug. 26, 1999 OFF RETURNS DN 1990 1991 1987 2009 1992 2012 2003 2011 1993
1,128 1,114 285 229 200 187 174 165 164 164 164 165 160 153 152 148 147 133 132 147 133 132 K/CKK SEASI 108 88 88 88 82 81 80 80 79 79 78	1993 at Ham., Aug. 29, 1991 vs BC, July 29, 1994 vs ML, Aug. 14, 1986 vs Mt, June 17, 2003 vs BC, Sept. 16, 2017 vs Tor, Oct. 13, 1986 at Tor., Aug. 3, 2017 vs Mt, Sept. 29, 2017 at BC, Oct. 11, 1987 at BC, Oct. 11, 1987 vs Ham., July 29, 2017 at Tor., June 23, 2018 at Wpg., July 29, 2017 at Tor., June 23, 2018 at Wpg., Aug. 26, 1999 OFF EETURNS 090 1991 1992 2009 1992 2012 2003 2011 1993 2002 1993 2002 1993 2002 1993 2002 1993

5		
	GAME	
	9 9	at Ssk., Aug. 20, 1976 at Tor., Sept. 18, 1993
6	9	at Ssk., Oct. 23, 1993
	8	Many times; most recent
I		– at Mtl., July 12, 2012
R	KICK SEAS	OFF RETURN YARDS
	2,761	1990
S	2,297	1991
	2,163	1976
2	2,137	2002
õ	1,922	2009
G	1,866 1,862	1989 1987
Ш	1,802	2001
2	1,759	1992
	1,735	1952
~	1,730	2011
Z	1,711	1997
щ	GAME 297	vs BC, Aug. 13, 2022
	287	vs Wpg., Oct. 4, 1952
	258	at Edm., July 20, 1976
	257	at Edm., Aug. 14, 1990
	256	at Ham., Oct. 21, 1990
	246	at Wpg., July 28, 1990
	232 232	at Wpg., Sept. 1, 1976 vs Edm., Sept. 6, 1999
	232	at Tor., Nov. 3, 2002
	229	at Edm., Sept. 6, 1991
	223	vs Ssk., Aug. 20, 1976
	222	vs Tor., Aug. 7, 1997
	222	at Tor., July 7, 2012
	PUN SEAS	
	180	1985
	175	1970
	166 165	1984 1971, 1988
	164	1973
	GAME	
	14	Several times; most recent -
	DUN	vs Wpg., Aug. 24, 1988
	SEAS	T AVERAGE DN
	48.2	1998
	47.5	2022
	47.2 47.1	2011
	47.1	1983 2016
	46.1	2008
	45.9	2009
	45.9	2018
	45.7	2015 2013
	45.6 45.6	2013
	45.5	2002
	45.5	2010
	45.3	2014
	45.1 GAME	1975
	80.0	vs Tor., July 21, 2007
	60.0	vs Ssk., Nov. 3, 1996
	57.4	vs Ssk., Nov. 6, 1983
	57.0	at Tor., July 9, 1998
	56.0 56.0	vs Ssk., Oct. 17, 2009 at Ssk., July 8, 2006
	55.8	vs Ssk., Aug. 13, 1998
	54.7	at Edm., Sept. 8, 2006
	54.4	vs Ham., Oct. 13, 1997
	54.4	vs Ham., Aug. 6, 2011
	54.2 54.0	vs Wpg., Nov. 5, 1978 vs Ott., Sept. 14, 2002
	0.4.0	10 Stil, Oopi, 14, 2002

FUM	IBLES IN A SEASON
48	1991
45	1990
42 41	1956 1989
39	1955
37	1988
36	1960
36	1985
36	1992
34	1983
	IBLES LOST SEASON
33	1955
33	1956
31	1990
29 27	1960 1991
26	1957
25	1971
SAC	KS IN A SEASON
85	1986
63	1987
63	2013
62 59	1989 1995
56	1985
56	2022
54	1982
52	2016
51 50	1990
50 50	2014 2017
	KS ALLOWED
	SEASON
75	1985
73	1987 1991
73 63	1991
59	1999
55	2000
52	1989
52	2006
51 47	1982 2001
	ALTIES
SEAS	ON
242	2004
231 229	2007 1999
213	1991
213	2003
209	1992
209	1995
205	1998
196 194	2002 2006
194	2000
GAME	
22	at Edm., Aug. 4, 2007
22 22	vs Edm., Sept. 2, 1991 at Tor., Nov. 3, 2002
22	vs Edm., Sept. 1, 2003
21	vs Wpg., Oct. 14, 2007
21	vs Wpg., July 18, 1979
21	at Wpg., Aug. 23, 2002
21	vs Mtl., June 27, 2004
20 20	at Edm., July 13, 1978 at Ssk., Aug. 14, 2004
20	

SEAS	ALTY YARDS
1,978	2007
1,891	1999
1,883	2004
1,761	1995
1,714	2002
1,711	1991
1,709	1992
1,646	1993
1,633	2010
1,584	2009
1,572	1997
1,524	2011
1,520	2000 1998
1,504	
1,480 GAME	1990
237	at Ott., Sept. 22, 2002
216	vs Edm., Sept. 2, 1991
211	vs Edm., Sept. 1, 2003
199	at Ssk., Aug. 14, 2004
191	vs Mtl., Sept. 12, 2008
182	at Edm., Aug. 4, 2007
182	vs Ott., Aug. 22, 1990
178	at BC, Nov. 3, 2007
176	at Ssk., Oct. 14, 1995
175	vs Mtl., June 27, 2004
172	vs Wpg., July 18, 1979
ΤΟΤΑ	L YARDS GAINED
SEAS	ON
8,164	1995
7,984	1994
7,894	1992
7,769	2010
7,658	2007
7,553	2000
7,409	2008
7,348	1993
7,167	2016
7,157 7, 094	1998 2018
6,991	2009
6,954	2011
6,902	2013
6,820	1996
6,786	2012
6,731	2022
6,683	1999
6,639	2019
6,624	1997
6,591	2001
6,538	2014
6,512	1963
GAME	
661	vs Ssk., Oct. 10, 1959
654	vs Ssk., Oct. 5, 1957
651	vs Edm., Sept. 4, 1995
634	vs Wpg., July 23, 1994
634	at Ssk., July 28, 2000
622	vs Wpg., Oct. 5, 2013
607 602	at Ssk., Oct. 23, 1993
602 505	at Edm., Sept. 10, 1999
595 505	vs BC, Aug. 21, 1992
595 503	at Ott., July 13, 1995 at Sek July 18, 1992
593 591	at Ssk., July 18, 1992 at Edm. Sent. 8, 2018
	at Edm., Sept. 8, 2018
590 589	vs Ssk., Sept. 19, 1968 vs Ham., July 16, 1992
589 587	at Edm., Sept. 10, 2010
579	vs Edm., Sept. 28, 2012
510	
578	at BC, Aug. 20, 1998

INDIVIDUAL PLAYOFF RECORDS

RUSHING

YARDS		
CAREE	R	
1,074	Lovell Coleman	
824	Earl Lunsford	
744	Ted Woods	
500	Jon Cornish	
461	Joffrey Reynolds	
450	Tony Stewart	
428	Doug Flutie	
423	Kelvin Anderson	
366	James Sykes	
362	Hugh McKinnis	
318	Eagle Day	
283	Jim Dillard	
277	Jerome Messam	
270	Dave Cranmer	
244	Henry Burris	
237	Gene Filipski	
235	Rudy Linterman	
GAME		
159	Lovell Coleman	
	vs Ssk., Nov. 9, 1964 (SF)	
148	Lovell Coleman	
100	vs Wpg., Nov. 20, 1965 (F)	
136	James Sykes	
127	vs Wpg., Nov. 12, 1978 (SF)	
127	Jon Cornish	
107	at Edm., Nov. 13, 2011 (SF)	
127	Joffrey Reynolds	
122	vs Edm., Nov. 15, 2009 (SF)	
122	Dave Cranmer	
119	vs Edm., Nov. 10, 1968 (SF) Lovell Coleman	
119	at Wpg., Nov. 24, 1962 (F)	
119	Lovell Coleman	
119	vs Wpg., Nov. 13, 1965 (F)	
117	Ted Woods	
117	vs Ssk., Nov. 9, 1964 (SF)	
117	Ka'Deem Carey	
117	at Ssk., Nov. 28, 2021 (SF)	
113	Tony Stewart	
115	vs Ham., Nov. 4, 1995 (SF)	
112	Jon Cornish	
112	at BC, Nov. 18, 2012 (F)	
109	Jon Cornish	
100	vs Ssk., Nov. 11, 2012 (SF)	
103	Jesse Mims	
103	at Ssk., Nov. 17, 1971 (F)	
103	Hugh McKinnis	
100	at Ssk., Nov. 17, 1971 (F)	
CARF		
CAREE		
205	Lovell Coleman	

CARE	ER
205	Lovell Coleman
161	Earl Lunsford
127	Ted Woods
103	Kelvin Anderson
92	Eagle Day
89	Hugh McKinnis
82	Joffrey Reynolds
80	Tony Stewart
80	James Sykes
76	Jon Cornish
66	Jim Dillard
66	Rudy Linterman
55	Doug Flutie
55	Jerome Messam
GAM	E
23	Lovell Coleman
	vs Ssk., Nov. 9, 1964 (SF)
22	Ka'Deem Carey
	at Ssk., Nov. 28, 2021 (SF)
21	Kelvin Anderson
	vs Edm., Nov. 14, 1999 (SF)

20	Jim Dillard	7.5		
10	vs Wpg., Nov. 17, 1962 (F)			
19	Dave Cranmer vs Edm., Nov. 10, 1968 (SF)			
19	Hugh McKinnis	7.4		
19	at Edm., Nov. 8, 1970 (SF) Tony Stewart			
19	vs Edm., Nov. 12, 1995 (F)			
	Hugh McKinnis at Ssk., Nov. 14, 1970 (F)			
18	Joffrey Reynolds vs Edm., Nov. 15, 2009 (SF)	7.1		
18	Lovell Coleman	7.0		
18	vs Wpg., Nov. 20, 1965 (F) James Sykes			
	vs Wpg., Nov. 12, 1978 (SF)	PA		
18	Lovell Coleman at Wpg., Nov. 24, 1962 (F)	YAR		
18	Jon Cornish	CAR		
18	at BC, Nov. 18, 2012 (F) Jon Cornish	2,821		
10	vs Ssk., Nov. 11, 2012 (SF)	2,328 2,319		
TOU		1,845		
	CHDOWNS	1,668		
CARE 8	ER Earl Lunsford	1,381		
7	Tony Stewart	1,308		
6	Lovell Coleman	1,085		
4	Henry Burris	844		
4	Jerry Keeling	629		
4	Ted Woods	586		
GAME		559 GAM		
3	Tony Stewart	467		
	vs BC, Nov. 20, 1994 (F)	407		
2	Keith Spaith	448		
~	vs Ssk, Nov. 11, 1948 (F)			
2	Doug Flutie, vs Edm., Nov. 22, 1992 (F)	420		
2	Tony Stewart	400		
	vs Edm., Nov. 12, 1995 (F)	408		
2	Earl Lunsford at Edm., Nov. 13, 1961 (SF)	381		
2	Willie Burden	373		
2	vs Wpg., Nov. 12, 1978 (SF) Earl Lunsford	0.07		
0	vs Ssk., Nov. 9, 1963 (SF)	367		
2	Henry Burris vs Edm., Nov. 13, 2005 (SF)	365		
2	Ka'Deem Carey at Ssk., Nov. 28, 2021 (SF)	363		
VAD				
	DS PER CARRY ER (MIN. 20 CARRIES)	359		
7.8	Doug Flutie	339		
6.8	Gene Filipski			
6.6	Jon Cornish	336		
6.4	Danny Barrett			
6.3	Jesse Mims	323		
5.9	Ted Woods	000		
5.7 5.6	Joffrey Reynolds Tony Stewart	323		
5.5	Dave Cranmer	323		
5.5	Henry Burris	525		
5.3	Ka'Deem Carey	314		
5.2	Lovell Coleman	0.11		
5.2	Ed Buchanan	311		
GAME	(MIN. 10 CARRIES)			
9.1	Jon Cornish	ATT		
	at Edm., Nov. 13, 2011 (SF)	CAR		
8.2	Lovell Coleman	397		
0.0	vs Wpg., Nov. 20, 1965 (F)	297		
8.0	Dave Cranmer at Ssk., Nov. 16, 1968 (F)	255		
7.9	Jesse Mims	225		
	at Ssk., Nov. 17, 1971 (F)	224		
7.6	James Sykes	203		
	vs Wpg., Nov. 12, 1978 (SF)	145		

Danny Barrett

4

Ken Johnson

	Joffrey Reynolds	130	Ken Johnson
	at Ssk., Nov. 22, 2009 (F)	99	Dave Dickenso
	Doug Flutie	74	Jeff Garcia
	vs BC, Nov. 14, 1993 (SF)	60	Joe Kapp
	Howard Waugh	GAME	
	at Wpg., Nov. 9, 1957 (SF)	48	Ken Johnson
	Doug Flutie		at Edm., Nov. 1
	vs Edm., Nov. 22, 1992 (F)	47	Doug Flutie
	Joffrey Reynolds		vs Edm., Nov.
	vs Edm., Nov. 15, 2009 (SF)	46	Ken Johnson
	Tony Stewart		at Wpg., Nov. 9
	vs Ham., Nov. 4, 1995 (SF)	46	Jeff Garcia
	Lovell Coleman		vs Edm., Nov.
	vs Wpg., Nov. 13, 1965 (F)	45	Peter Liske
6	5SING	40	vs Ssk., Nov. 2
1		43	Jerry Keeling at Ssk., Nov. 1
r	15	42	Gerry Dattilio
	ER	72	at Wpg., Nov.
	Eagle Day	40	Doug Flutie
	Jerry Keeling	-	vs Ssk., Nov. 1
	Bo Levi Mitchell	COM	PLETIONS
	Henry Burris	-	
	Doug Flutie	2010 198	Eagle Day
	Peter Liske	160	Bo Levi Mitche
	Danny Barrett	153	Jerry Keeling
	Ken Johnson	130	Doug Flutie
	Dave Dickenson	131	Henry Burris
	Jeff Garcia	110	Peter Liske
	Keith Spaith	76	Danny Barrett
_	Marcus Crandell	74	Ken Johnson
E	Kan Jaharan	66	Dave Dickenso
	Ken Johnson vs BC, Nov. 10, 1979 (SF)	45	Jeff Garcia
	Jeff Garcia	GAME	
	vs Edm., Nov. 15, 1998 (F)	32	Jeff Garcia
	Danny Barrett	00	vs Edm., Nov.
	vs BC, Nov. 10, 1991 (SF)	28	Ken Johnson
	Jerry Keeling	26	vs BC, Nov. 10 Ken Johnson
	at Ssk., Nov. 15, 1969 (F)	20	at Wpg., Nov. 9
	Bo Levi Mitchell	26	Doug Flutie
	at Edm., Nov. 22, 2015 (F)		vs Ssk., Nov. 1
	Danny Barrett	26	Bo Levi Mitche
	at Edm., Nov. 17, 1991 (F)		at Ssk., Nov. 2
	Ken Johnson	25	Bo Levi Mitche
	at Wpg., Nov. 9, 1980 (SF) Bo Levi Mitchell		at Edm., Nov. 2
	vs BC, Nov. 20, 2016 (F)	25	Jerry Keeling
	Drew Tate		at Ssk., Nov. 1
	vs Ssk., Nov. 11, 2012 (SF)	25	Joe Kapp
	Doug Flutie	05	vs Edm., Nov. :
	vs Ssk., Nov. 13, 1994 (SF)	25	Peter Liske vs Edm., Nov.
	Peter Liske	25	Dave Dickenso
	vs Edm., Nov. 10, 1968 (SF)	20	vs Ssk., Nov. 2
	Bo Levi Mitchell	24	Peter Liske
	vs Edm, Nov 23, 2014 (F)		vs Ssk., Nov. 2
	Jerry Keeling	24	Doug Flutie
	vs BC, Nov. 8, 1969 (SF)		vs BC, Nov. 20
	Marcus Crandell at Edm., Nov. 18, 2001 (SF)	23	Gerry Dattilio
	Henry Burris		at Wpg., Nov.
	at Ssk., Nov. 11, 2007 (SF)	23	Danny Barrett
	Joe Kapp		vs BC, Nov. 10
	vs Edm., Nov. 5, 1960 (SF)	του	CHDOWNS
	Doug Flutie	CARE	ER
	vs BC, Nov. 20, 1994 (F)	16	Bo Levi Mitche
r	MPTS	12	Jerry Keeling
		9	Peter Liske
1	En Eagle Day	8	Eagle Day
	Jerry Keeling	8	Danny Barrett
	Bo Levi Mitchell	7	Henry Burris
	Doug Flutie	7	Marcus Crand
	Henry Burris	6	Dave Dickenso
	Peter Liske	6	Doug Flutie
		5	Keith Spaith

ACORDS INDIVIDUAL PLAYOFF RECORDS Dave Dickenson at Edm., Nov. 18, 1979 (F) vs Edm., Nov. 21, 1993 (F) at Wpg., Nov. 9, 1980 (SF) vs Edm., Nov. 15, 1998 (F) vs Ssk., Nov. 20, 1968 (F) at Ssk., Nov. 15, 1969 (F) at Wpg., Nov. 14, 1982 (SF) vs Ssk., Nov. 13, 1994 (SF) Bo Levi Mitchell Dave Dickenson vs Edm., Nov. 15, 1998 (F)

Ken Johnson
vs BC, Nov. 10, 1979 (SF)
Ken Johnson
at Wpg., Nov. 9, 1980 (SF)
Doug Flutie
vs Ssk., Nov. 13, 1994 (SF)
Bo Levi Mitchell
at Ssk., Nov. 28, 2021 (SF)
Bo Levi Mitchell
at Edm., Nov. 22, 2015 (F)
Jerry Keeling
at Ssk., Nov. 15, 1969 (F) Joe Kapp
vs Edm., Nov. 5, 1960 (SF)
Peter Liske
vs Edm., Nov. 10, 1968 (SF)
Dave Dickenson
vs Ssk., Nov. 2, 1997 (SF)
Peter Liske
vs Ssk., Nov. 20, 1968 (F)
Doug Flutie
vs BC, Nov. 20, 1994 (F)
Gerry Dattilio
at Wpg., Nov. 14, 1982 (SF)
Danny Barrett
vs BC, Nov. 10, 1991 (SF)
UCHDOWNS
REER
Bo Levi Mitchell
Jerry Keeling
Peter Liske
Eagle Day
Danny Barrett
Henry Burris
Marcus Crandell
Dave Dickenson
Doug Flutie
Keith Spaith

4	Joe Kapp	
3	Jeff Garcia	65
3	Kevin Glenn	
3	Drew Tate	65
GAME	Darrest Darrest	
5	Danny Barrett vs BC, Nov. 10, 1991 (SF)	IN
4	Marcus Crandell	T
	at Edm., Nov. 18, 2001 (SF)	<u>CA</u> 18
4	Keith Spaith	16
4	vs Edm., Oct. 22, 1952 (SF)	13
4	Bo Levi Mitchell vs Edm., Nov. 23, 2014 (F)	12
3	Bo Levi Mitchell	8
	vs BC, Nov. 20, 2016 (F)	7
3	Kevin Glenn	6 6
0	at BC, Nov. 18, 2012 (F)	5
3	Ken Johnson vs BC, Nov. 10, 1979 (SF)	4
3	Jeff Garcia	GA
	vs Edm., Nov. 15, 1998 (F)	4
3	Doug Flutie	4
0	vs Ssk., Nov. 13, 1994 (SF)	-
3	Joe Kapp vs Edm., Nov. 5, 1960 (SF)	4
3	Marcus Crandell	
-	vs BC, Nov. 11, 2001 (SF)	4
3	Jerry Keeling	4
	at Ssk., Nov. 14, 1970 (F)	-
3	Bo Levi Mitchell vs	3
	Wpg., Nov. 18, 2018 (F)	_
	PLETION	3
CARE	ENTAGE	3
	40 ATTEMPTS)	-
70.2	Marcus Crandell	3
66.7	Dave Dickenson	_
63.3	Joe Kapp	3
62.7	Bo Levi Mitchell	3
60.8	Jeff Garcia	
59.3 58.5	Keith Spaith Henry Burris	3
57.8	Doug Flutie	0
56.9	Ken Johnson	3
56.1	Drew Tate	
54.8	Gerry Dattilio	
54.2 52.4	Peter Liske	
52.4 51.5	Danny Barrett Jerry Keeling	K
	(MIN. 20 ATTEMPTS)	R
77.8	Ken Johnson	CA
	vs BC, Nov. 10, 1979 (SF)	78
75.0	Bo Levi Mitchell	66
75.0	vs BC, Nov. 20, 2016 (F) Marcus Crandell	44 44
10.0	at Edm., Nov. 18, 2001 (SF)	38
72.2	Bo Levi Mitchell	38
	at Ssk., Nov. 28, 2021 (SF)	38
71.4	Dave Dickenson	35
71.0	vs Edm., Nov. 14, 1999 (SF) Jerry Keeling	33
	vs BC, Nov. 8, 1969 (SF)	31
70.8	Dave Dickenson	31
	at BC, Nov. 21, 1999 (F)	30
70.6	at BC, Nov. 21, 1999 (F) Doug Flutie	28
	at BC, Nov. 21, 1999 (F) Doug Flutie vs BC, Nov. 20, 1994 (F)	28 28
70.4	at BC, Nov. 21, 1999 (F) Doug Flutie vs BC, Nov. 20, 1994 (F) Eagle Day vs Ssk., Nov. 9, 1963 (SF)	28 28 23 23
	at BC, Nov. 21, 1999 (F) Doug Flutie vs BC, Nov. 20, 1994 (F) Eagle Day vs Ssk., Nov. 9, 1963 (SF) Doug Flutie	28 28 23 23 21
70.4 70.0	at BC, Nov. 21, 1999 (F) Doug Flutie vs BC, Nov. 20, 1994 (F) Eagle Day vs Ssk., Nov. 9, 1963 (SF) Doug Flutie vs Edm., Nov. 12, 1995 (F)	28 28 23 23 21 21
70.4	at BC, Nov. 21, 1999 (F) Doug Flutie vs BC, Nov. 20, 1994 (F) Eagle Day vs Ssk., Nov. 9, 1963 (SF) Doug Flutie vs Edm., Nov. 12, 1995 (F) Danny Barrett	28 28 23 23 21 21 21
70.4 70.0	at BC, Nov. 21, 1999 (F) Doug Flutie vs BC, Nov. 20, 1994 (F) Eagle Day vs Ssk., Nov. 9, 1963 (SF) Doug Flutie vs Edm., Nov. 12, 1995 (F)	28 28 23 23 21 21
70.4 70.0 69.7 69.6	at BC, Nov. 21, 1999 (F) Doug Flutie vs BC, Nov. 20, 1994 (F) Eagle Day vs Ssk., Nov. 9, 1963 (SF) Doug Flutie vs Edm., Nov. 12, 1995 (F) Danny Barrett vs BC, Nov. 10, 1991 (SF)	28 28 23 21 21 21 21 21
70.4 70.0 69.7	at BC, Nov. 21, 1999 (F) Doug Flutie vs BC, Nov. 20, 1994 (F) Eagle Day vs Ssk., Nov. 9, 1963 (SF) Doug Flutie vs Edm., Nov. 12, 1995 (F) Danny Barrett vs BC, Nov. 10, 1991 (SF) Jeff Garcia vs Edm., Nov. 15, 1998 (F) Peter Liske	28 28 23 21 21 21 21 21 21 21 21 21
70.4 70.0 69.7 69.6 69.4	at BC, Nov. 21, 1999 (F) Doug Flutie vs BC, Nov. 20, 1994 (F) Eagle Day vs Ssk., Nov. 9, 1963 (SF) Doug Flutie vs Edm., Nov. 12, 1995 (F) Danny Barrett vs BC, Nov. 10, 1991 (SF) Jeff Garcia vs Edm., Nov. 15, 1998 (F) Peter Liske vs Edm., Nov. 10, 1968 (SF)	28 23 23 21 21 21 21 21 21 GA
70.4 70.0 69.7 69.6	at BC, Nov. 21, 1999 (F) Doug Flutie vs BC, Nov. 20, 1994 (F) Eagle Day vs Sck., Nov. 9, 1963 (SF) Doug Flutie vs Edm., Nov. 12, 1995 (F) Danny Barrett vs BC, Nov. 10, 1991 (SF) Jaff Garcia vs Edm., Nov. 15, 1998 (F) Peter Liske vs Edm., Nov. 10, 1968 (SF) Joe Kapp	28 28 23 21 21 21 21 21 21 12 12
70.4 70.0 69.7 69.6 69.4	at BC, Nov. 21, 1999 (F) Doug Flutie vs BC, Nov. 20, 1994 (F) Eagle Day vs Ssk., Nov. 9, 1963 (SF) Doug Flutie vs Edm., Nov. 12, 1995 (F) Danny Barrett vs BC, Nov. 10, 1991 (SF) Jeff Garcia vs Edm., Nov. 15, 1998 (F) Peter Liske vs Edm., Nov. 10, 1968 (SF)	28 28 23 21 21 21 21 21 21 21 21 21
70.4 70.0 69.7 69.6 69.4 69.4	at BC, Nov. 21, 1999 (F) Doug Flutie vs BC, Nov. 20, 1994 (F) Eagle Day vs Ssk., Nov. 9, 1963 (SF) Doug Flutie vs Edm., Nov. 12, 1995 (F) Danny Barrett vs BC, Nov. 10, 1991 (SF) Jeff Garcia vs Edm., Nov. 10, 1968 (SF) Joe Kapp vs Edm., Nov. 5, 1960 (SF)	28 28 23 21 21 21 21 21 21 12 12

	vs Ssk., Nov. 21, 2010 (F)
65.7	Bo Levi Mitchell
	at Edm., Nov. 22, 2015 (F)
65.5	Marcus Crandell
	vs BC, Nov. 11, 2001 (SF)
INTE	RCEPTIONS WN
CAREE	
18	Jerry Keeling
16	Eagle Day
13	Peter Liske
12	Henry Burris
8	Doug Flutie
7	Bo Levi Mitchell
6 6	Danny Barrett
ь 5	Ken Johnson Jeff Garcia
4	Mike Cawley
GAME	
4	Peter Liske
	at Ssk., Nov. 22, 1967 (F)
4	Ken Johnson
4	at Edm., Nov. 18, 1979 (F)
4	Doug Flutie vs Ham., Nov. 4, 1995 (SF)
4	Henry Burris
	vs Ssk., Nov. 5, 2006 (SF)
4	Mike Cawley
	vs BC, Nov. 19, 2000 (F)
3	Jeff Tedford
0	at Edm., Nov. 16, 1986 (SF)
3	Jerry Keeling at Ssk., Nov. 15, 1969 (F)
3	Peter Liske
5	vs Ssk., Nov. 20, 1968 (F)
3	Peter Liske
	vs Ssk., Nov. 18, 1967 (F)
3	Jerry Keeling vs Ssk., Nov. 19, 1969 (F)
	vs Ssk., Nov. 19, 1969 (F)
3	Danny Barrett
3	vs Ssk., Nov. 12, 1989 (SF) Jerry Keeling
5	at BC, Nov. 22, 1964 (F)
3	Henry Burris
	at Ssk., Nov. 22, 2009 (F)
3	Bo Levi Mitchell
	vs Wpg., Nov. 10, 2019 (SF)
DEC	EIVING
NEL	
RECE	PTIONS
CAREE	
78	Allen Pitts
66 44	Herm Harrison
	Vince Danielsen Gerry Shaw
38	Jim Dillard
	Nik Lewis
	Pete Manning
35	Travis Moore
33	Terry Evanshen
	Lovell Coleman
	Bob McCarthy David Sapunjis
	Bobby Taylor
28	Rudy Linterman
28	Terry Vaughn
	Kelvin Anderson
23	Willie Armstead
21	Jeremaine Copeland
21 21	Dave Cranmer Marquay McDaniel
21	James Sykes
GAME	
12	Allen Pitts
	ve Seld New 12 1004 (SE)

vs Ssk., Nov. 13, 1994 (SF)

vs BC, Nov. 10, 1979 (SF) Bob McCarthy

at Ssk., Nov. 15, 1969 (F)

vs BC, Nov. 21, 1999 (F)

Willie Armstead

Allen Pitts

8	Pete Manning	2
0	vs Ssk., Nov. 9, 1963 (SF)	2
8	Gerry Shaw	2
8	vs Edm., Nov. 10, 1968 (SF) Vince Danielsen	2
0	vs BC, Nov. 20, 1994 (F)	G
8	VS BC, Nov. 20, 1994 (F) Terry Vaughn	
	vs Ssk., Nov. 2, 1997 (SF)	
8	Kelvin Anderson	18
8	vs Edm., Nov. 15, 1998 (F) Allen Pitts	1
	vs Edm., Nov. 15, 1998 (F)	
8	Travis Moore	1
8	at Edm., Nov. 18, 2001 (SF) Joe West	
0	vs Edm., Nov. 22, 2015 (F)	1
τοιια	HDOWNS	14
CAREE		
8	Eric Rogers	1:
7	Allen Pitts	1:
6	Travis Moore	
5	Terry Evanshen	1:
5	Herm Harrison	
5	Eric Rogers	1:
4 4	Vince Danielsen Marguay McDaniel	
4	Marquay McDaniel Gerry Shaw	1:
3	Romby Bryant	
3	Jim Dillard	13
3	Ken-Yon Rambo	
3	Larry Robinson	1:
3	David Sapunjis	
GAME		1:
3	Eric Rogers vs	1:
0	Wpg., Nov. 18, 2018 (F)	
2	Kamau Peterson at Edm., Nov. 18, 2001 (SF)	1:
2	Marc Boerigter	
2	vs BC, Nov. 11, 2001 (SF)	1
2	Allen Pitts	
	vs BC, Nov. 10, 1991 (SF)	1
2 Ken-Yon Rambo		1
0	at Ssk., Nov. 11, 2007 (SF)	l .
2	2 Bobby Taylor	
2	vs Ssk., Nov. 9, 1964 (SF) Johnny Bright	
	vs Edm., Oct. 22, 1952 (SF)	1
2	Gerry Shaw	1
	vs Ssk., Nov. 13, 1971 (F)	
2	Tom Forzani	1
2	vs Wpg., Nov. 12, 1978 (SF) Emmanuel Tolbert	
2	at Edm., Nov. 16, 1986 (SF)	1
2	Eric Rogers	
	vs Edm., Nov. 23, 2014 (F)	1
2	Eric Rogers	1
	vs BC., Nov. 15, 2015 (SF)	
YARD	15	1
CAREE		
	Allen Pitts	1
1,101	Herm Harrison	
660	Gerry Shaw	1
580	Pete Manning	
549	Vince Danielsen	1
482	Jim Dillard	
436	Traivs Moore	1
436	David Sapunjis	
427	Terry Evanshen	1
421	Bob McCarthy	
413 409	Nik Lewis Terry Vaugho	1
409	Terry Vaughn Bobby Taylor	-1
406	Marquay McDaniel	1
404 397	Willie Armstead	1
391	Romby Bryant	L "
374	Rudy Linterman	
334	Lovell Coleman	N
331	Jeremaine Copeland	as
330	Ken-Yon Rambo	FC /C
310	Maurice Price	(S (F)
306	Peewee Smith	(1)
276	Dave Cranmer	

252	Ernie Warlick
248	Eric Rogers
244	Larry Willis
238	Joe West
220	Kelvin Kirk
GAME	Millia Assessed
197	Willie Armstead vs BC, Nov. 10, 1979 (SF)
183	Allen Pitts
	vs Ssk., Nov. 13, 1994 (SF)
173	Allen Pitts
	vs BC, Nov. 21, 1999 (F)
173	Allen Pitts vs BC, Nov. 10, 1991 (SF)
154	Ken-Yon Rambo
101	at Ssk., Nov. 11, 2007 (SF)
140	Herm Harrison
	vs BC, Nov. 8, 1969 (SF)
139	Herm Harrison
131	at Ssk., Nov. 22, 1967 (F) Marquay McDaniel
101	vs BC, Nov. 20, 2016 (F)
127	Kelvin Kirk
	vs BC, Nov. 10, 1979 (SF)
127	Peewee Smith
126	at Edm., Nov. 17, 1991 (F) Dave Cranmer
120	at Ssk., Nov. 14, 1970 (F)
126	Larry Willis
	vs Ssk., Nov. 12, 1989 (SF)
125	Allen Pitts
124	vs Edm., Nov. 15, 1998 (F) Gerry Shaw
	vs Edm., Nov. 10, 1968 (SF)
123	Bob McCarthy
100	at Ssk., Nov. 15, 1969 (F)
120	Jon Cornish vs Edm., Nov. 23, 2014 (F)
119	Malik Henry
	at BC, Nov. 6, 2022 (SF)
117	Jon Henderson
117	vs Ssk., Nov. 13, 1971 (F) Maurice Price
	vs Ssk., Nov. 11, 2012 (SF)
117	Maurice Price
	at BC, Nov. 18, 2012 (F)
117	Eric Rogers at Edm., Nov. 22, 2015 (F)
115	Kamau Peterson
	at Edm., Nov. 18, 2001 (SF)
113	Allen Pitts
	vs Ssk., Nov. 2, 1997 (SF)
111	Kamar Jorden vs Edm., Nov. 19, 2017 (F)
110	Herm Harrison
	vs Wpg., Nov. 13, 1965 (F)
106	Terry Vaughn
106	vs Edm., Nov. 15, 1998 (F) Joe West
100	vs Edm., Nov. 22, 2015 (F)
105	Willie Armstead
	at Edm., Nov. 18, 1979 (F)
105	Reggie Begelton
104	at Ssk., Nov. 28, 2021 (SF) Ron Robinson
101	at Wpg., Nov. 9, 1980 (SF)
104	Rudy Linterman
	at Ssk., Nov. 17, 1971 (F)
104	Marquay McDaniel at BC, Nov. 18, 2012 (F)
103	Bob McCarthy
	vs Ssk., Nov. 20, 1968 (F)
103	Gerry Shaw
103	vs BC, Nov. 8, 1969 (SF) Terry Vaughn
100	vs Edm., Nov. 12, 1995 (F)
Noto 5-	
Note: For as of June	career records, red indicates a current player 5, 2023.
	records, red indicates a 2022 mark.

I contrast, 2020. For game records, red indicates a 2022 mark. (SF) — Division semifinal (F) — Division final

Henry Burris

67.9

INDIVIDUAL GREY CUP RECORDS

RUS	SHING	11
YARD CAREE		11
155	Kelvin Anderson	11
105	Paul Rowe	11
98 97	Hugh McKinnis Jerome Messam	
91	Pete Thodos	10
79 66	Henry Burris Jon Cornish	10
65	Doug Flutie	
60	Harry Hood	то
53 53	Keyvan Jenkins Don Jackson	CAI
47	Jeff Garcia	2
43 37	Rod Pantages Jesse Mims	1
33	DaVaris Daniels	1
33	Tony Stewart	1
29 GAME	Joffrey Reynolds	1
105	Kelvin Anderson	1
	vs Ham., Nov. 22, 1998	1
79	Henry Burris vs Mtl., Nov. 23, 2008	1
62	Jerome Messam	1
	vs Tor., Nov. 26, 2017	1
57	Jon Cornish vs Tor Nov 25, 2012	GA
54	vs Tor., Nov. 25, 2012 Pete Thodos	2
50	vs Ott., Nov. 27, 1948	4
53	Paul Rowe vs Mtl., Nov. 26, 1949	1
53	Don Jackson	1
52	vs Ott., Nov. 25, 2018	1
52	Paul Rowe vs Ott., Nov. 27, 1948	'
50	Harry Hood	1
50	vs Mtl., Nov. 26, 1949 Hugh McKinnis	1
50	vs Tor., Nov. 28, 1971	
48	Hugh McKinnis	1
47	vs Mtl., Nov. 29, 1970 Jeff Garcia	1
	vs Ham., Nov. 22, 1998	
45	Doug Flutie vs Bal., Nov. 19, 1995	1
37	Pete Thodos	1
	vs Mtl., Nov. 26, 1949	
37	Jesse Mims vs Tor., Nov. 28, 1971	1
CADE		1
CARE		1
CAREE 33	Kelvin Anderson	'
25	Paul Rowe	1
24 24	Hugh McKinnis	
21	Jon Cornish Jerome Messam	Pi
17	Harry Hood	
16 14	Keyvan Jenkins Doug Flutie	YA
14	Don Jackson	CA 1,43
14 11	Rudy Linterman Rod Pantages	1,43
11	Jeff Garcia	377
11	Jesse Mims	328
11 10	Joffrey Reynolds	324
10	Joffrey Reynolds Tony Stewart Pete Thodos	309
GAME		259
18	Kelvin Anderson vs Ham., Nov. 22, 1998	258 230
15	Jon Cornish	GA
- 4	vs Tor., Nov. 25, 2012	480
14	Paul Rowe vs Mtl., Nov. 26, 1949	391
14	Don Jackson	
13	vs Ott., Nov. 25, 2018	377
13	Jerome Messam vs Tor., Nov. 26, 2017	373

Harry Hood

Hugh McKinnis vs Tor., Nov. 28, 1971 Hugh McKinnis

vs Mtl., Nov. 26, 1949

12

12

12

	vs Mtl., Nov. 29, 1970	3		
11	Paul Rowe vs Ott., Nov. 27, 1948			
11	Jesse Mims vs Tor., Nov. 28, 1971			
11	Jeff Garcia			
11	vs Ham., Nov. 22, 1998 Joffrey Reynolds			
10	vs Mtl., Nov. 23, 2008 Doug Flutie			
10	vs Bal., Nov. 19, 1995 Tony Stewart	5 3		
TOUR	vs Bal., Nov. 19, 1995	3		
	HDOWNS	3		
2 2	Drew Tate	3		
1	Kelvin Anderson	<u>6</u> 5		
1	Danny Barrett			
1	Andrew Buckley	4		
1 1	DaVaris Daniels Doug Flutie			
1	Duane Forde	4		
1	Jeff Garcia	4		
1	Harry Hood			
1	Peter Liske	4		
1 1	Hugh McKinnis Jerome Messam	3		
1	Jesse Mims	3		
1	Pete Thodos	3		
GAME				
2	Drew Tate	3		
1	vs Ham., Nov. 30, 2014 Kelvin Anderson			
1	vs Ham., Nov. 22, 1998	6		
1	Jesse Mims	C		
	vs Tor., Nov. 28, 1971	<u>C</u>		
1	Hugh McKinnis	5		
1	vs Mtl., Nov. 29, 1970 Jeff Garcia	3		
1	vs Ham., Nov. 22, 1998	2		
1	Doug Flutie	2		
	vs Bal., Nov. 19, 1995	2		
1	Danny Barrett	2		
1	vs Tor., Nov. 24, 1991 Peter Liske	2		
	vs Ott., Nov. 30, 1968	G		
1	vs Ott., Nov. 30, 1968 Duane Forde	3		
1	vs Ham., Nov. 28, 1999 Pete Thodos	3		
	vs Ott., Nov. 27, 1948	5		
1	Harry Hood	3		
1	vs Mtl., Nov. 26, 1949 Andrew Buckley	2		
	vs Ott., Nov. 27, 2016	2		
1	DaVaris Daniels	2		
	vs Ott., Nov. 27, 2016			
1	Jerome Messam vs Tor., Nov. 26, 2017	2		
		2		
PAS	SING	2		
	-	2		
YARD		2		
CAREE				
1,431 767	Bo Levi Mitchell Doug Flutie			
377	Danny Barrett	1		
328	Henry Burris	<u>7</u>		
324	Keith Spaith			
321	Dave Dickenson			
309	Marcus Crandell			
259 258	Jeff Garcia Peter Liske	2		
230	Jerry Keeling	2		
GAME		1		
480	Doug Flutie	1		
391	vs Wpg., Nov. 29, 1992 Bo Levi Mitchell	1		
231	vs Ott., Nov. 27, 2016	G		
377	Danny Barrett	2		
373	vs Tor., Nov. 24, 1991 Bo Levi Mitchell	2		
515	vs Tor., Nov. 26, 2017			
334	Bo Levi Mitchell	2		
328	vs Ham., Nov 30, 2014 Henry Burris	2		

vs Mtl., Nov. 23, 2008

Dave Dickenson

321

	vs Ham., Nov. 28, 1999	i i
309	Marcus Crandell	2
303	vs Wpg., Nov. 25, 2001	
	2	
ATTE	MPTS	2
CAREE		
165	Bo Levi Mitchell	CON
98	Doug Flutie	PER
56	Danny Barrett	CAR
53	Jerry Keeling	
50	Keith Spaith	75.7
39		70.3
33	Dave Dickenson	68.8
	Henry Burris	61.5
36	Peter Liske	60.7
35	Marcus Crandell	58.3
32	Jeff Garcia	58.0
GAME		57.1
56	Danny Barrett	51.4
	vs Tor., Nov. 24, 1991	GAM
49	Doug Flutie	75.7
	vs Wpg., Nov. 29, 1992	
49	Doug Flutie	73.5
	vs Bal., Nov. 19, 1995	
45	Bo Levi Mitchell	73.3
	vs Tor., Nov. 26, 2017	
41	Bo Levi Mitchell	68.8
	vs Ott., Nov. 27, 2016	00.0
38	Dave Dickenson	68.3
	vs Ham., Nov. 28, 1999	00.0
37	Jerry Keeling	67.3
01	vs Mtl., Nov. 28, 1970	07.5
37	Henry Burris	66.7
57	vs Mtl., Nov. 23, 2008	00.7
	V3 WILL, NOV. 23, 2000	62.0
COMF	PLETIONS	63.2
CAREE		CO 7
116	Bo Levi Mitchell	60.7
56	Doug Flutie	59.4
34	Danny Barrett	
29	Keith Spaith	58.3
28	Henry Burris	
24	Dave Dickenson	
22	Jerry Keeling	INT
22	Jeff Garcia	CAR
21	Peter Liske	7
18		1
	Marcus Crandell	5
GAME		4
34	Danny Barrett	3
	vs Tor., Nov. 24, 1991 Doug Flutie	1
33	Doug Flutie	1
	vs Wpg., Nov. 29, 1992	1
33	Bo Levi Mitchell	1
	vs Tor., Nov. 26, 2017	1
28	Bo Levi Mitchell	GAM
20	vs Ott., Nov. 27, 2016	4
28	Henry Burris	4
20	vs Mtl., Nov. 23, 2008	0
25	Bo Levi Mitchell	3
20		
0.4	vs Ham., Nov. 30, 2014	3
24	Dave Dickenson	
~ 1	vs Ham., Nov. 28, 1999	3
24	Bo Levi Mitchell	
	vs Ott., Nov. 25, 2018	2
23	Doug Flutie	
	vs Bal., Nov. 19, 1995	2
TOUC	HDOWN PASSES	
CAREE	R	DE
7	Bo Levi Mitchell	NL
3	Doug Flutie	
2	Dave Dickenson	REC
2	Marcus Crandell	CAR
2	Marcus oranucii	25
2	Peter Liske	19
2		
1	Keith Spaith	19
1	Jerry Keeling	18
1	Henry Burris	18
1	Danny Barrett	17
GAME		16
2	Doug Flutie	11
	vs Wpg., Nov. 29, 1992	11
2	Dave Dickenson	10
-	vs Ham., Nov. 28, 1999	9
2	Peter Liske	9
-	vs Ott., Nov. 30, 1968	8
2		8
2	Marcus Crandell	7
0	vs Ham., Nov. 25, 2001	7
2	Bo Levi Mitchell	1

	vs Ott., Nov. 27, 2016
	Bo Levi Mitchell
	vs Tor., Nov. 26, 2017
	Bo Levi Mitchell
	vs Ott., Nov. 25, 2018
	FTION
	PLETION
RC	ENTAGE
REE	R (MIN. OF 30 ATTEMPTS)
7	R (MIN. OF 30 ATTEMPTS) Henry Burris
	Bo Levi Mitchell
3 .8	Jeff Garcia
	Dave Dickenson
5 7	Danny Barrett
3	Potor Licko
0	Peter Liske Keith Spaith
1	Doug Flutie
4	
4	Marcus Crandell
IVIE	(MIN. 10 ATTEMPTS) Henry Burris
/	Henry Burris
_	vs Mtl., Nov. 23, 2008
5	Bo Levi Mitchell
	vs Ham., Nov. 30, 2014
3	Bo Levi Mitchell
	vs Tor., Nov. 26, 2017
8	Jeff Garcia
	vs Ham., Nov. 22, 1998
3	Bo Levi Mitchell
	vs Ott., Nov. 27, 2016
3	vs Ott., Nov. 27, 2016 Doug Flutie
	vs Wpg., Nov. 29, 1992
7	Bo Levi Mitchell
	vs Ott., Nov. 25, 2018
2	Dave Dickenson
	vs Ham., Nov. 28, 1999
7	Danny Barrett
	vs Tor., Nov. 24, 1991
4	Keith Spaith
	vs Mtl., Nov. 26, 1949
3	vs Mtl., Nov. 26, 1949 Peter Liske
	vs Ott., Nov. 30, 1968
TEI	RCEPTIONS
REE	R
	Bo Levi Mitchell
	Jerry Keeling
	Keith Spaith
	Danny Barrett
	Doug Flutie
	Dave Dickenson
	Henry Burris
	Peter Liske
	Kevin Glenn
NAL	
ME	Keith Spaith
	vs Mtl., Nov. 26, 1949
	Jerry Keeling
	vs Tor., Nov. 28, 1971
	Danny Barrett
	vs Tor., Nov. 24, 1991
	Bo Levi Mitchell
	vs Ott., Nov. 27, 2016
	Jerry Keeling
	vs Mtl., Nov. 29, 1970
	Bo Levi Mitchell
	vs Ott., Nov. 25, 2018

RECEIVIN<u>G</u>

	CAR	
	25	Allen Pitts
	19	Carl Bland
	19	Dave Sapunjis
	18	DaVaris Daniels
	18	Nik Lewis
	17	Marquay McDaniel
	16	Vince Danielsen
_	11	Kamar Jorden
	11	Eric Rogers
	10	Gerry Shaw
	9	Juwan Brescacin
	9	Travis Moore
	8	Kelvin Anderson
	8	Woody Strode
	7	Travis Beals
	7	Jeremaine Copeland
	7	Maurice Price

7	Peewee Smith
7	Tony Stewart Pete Thodos
7	Pete Thodos
GAME 11	Carl Bland
11	vs Tor., Nov. 24, 1991
11	DaVaris Daniels
	vs Tor., Nov. 26, 2017
11	Nik Lewis,
8	vs Mtl., Nov. 23, 2008 Carl Bland
0	vs Wpg., Nov. 29, 1992
8	Dave Sapuniis
7	vs Bal., Nov. 19, 1995 Gerry Shaw
7	vs Ott Nov 30 1968
7	vs Ott., Nov. 30, 1968 Shawn Beals
_	vs Tor., Nov. 24, 1991
7	Allen Pitts
7	vs Wpg., Nov. 29, 1992 Dave Sapunjis
	vs Wpg., Nov. 29, 1992
7	Tony Stewart
7	vs Bal., Nov. 19, 1995 Jeremaine Copeland
'	vs Mtl., Nov. 23, 2008
7	Marquay McDaniel
	vs Ham., Nov. 30, 2014
YARD	5
CAREE	
364	Allen Pitts
252	Carl Bland
243 235	Dave Sapunjis Nik Lewis
211	Marquay McDaniel
202	DaVaris Daniels
195	Vince Danielsen
192 172	Kamar Jorden Eric Rogers
164	Travis Moore
162	Derrick Crawford
118 114	Gerry Shaw Marc Boerigter
110	Kelvin Anderson
108	Eric Rogers
102	Woody Strode Rudy Linterman
91 86	Rudy Linterman Bob McCarthy
84	Ken-Yon Rambo
GAME	
162	Derrick Crawford
136	vs Wpg., Nov. 29, 1992 Carl Bland
150	vs Tor., Nov. 24, 1991
122	Nik Lewis
117	vs Mtl., Nov. 23, 2008
117	Kamar Jorden vs Tor., Nov. 26, 2017
113	DaVaris Daniels
	vs Tor., Nov. 26, 2017
116	Carl Bland vs Wpg., Nov. 29, 1992
114	Marc Boerigter
	vs Wpg., Nov. 25, 2001
113	David Sapunjis
108	vs Bal., Nov. 19, 1995 Eric Rogers
	vs Ham., Nov. 30, 2014
101	Travis Moore
	vs Ham., Nov. 28, 1999
	HDOWNS
CAREE	
3 3	Allen Pitts Jerome Messam
2	Terry Evanshen
GAME	
2	Terry Evanshen
2	vs Ott., Nov. 30, 1968 Jerome Messam
	vs Tor., Nov 26, 2017
1	Norm Hill
1	vs Ott., Nov. 27, 1948 Herm Harrison
1	vs Tor., Nov. 28, 1971
1	vs Tor., Nov. 28, 1971 Allen Pitts
	Alloli i illo
	vs Tor., Nov. 24, 1991
1	vs Tor., Nov. 24, 1991 Dave Sapunjis
1	vs Tor., Nov. 24, 1991 Dave Sapunjis vs Wpg., Nov. 29, 1992
	vs Tor., Nov. 24, 1991 Dave Sapunjis

	Marvin Pope vs Bal., Nov. 19, 1995 Allen Pitts vs Ham., Nov. 28, 1999 Vince Danielsen vs Wpg., Nov. 28, 1999 Marc Boerigter vs Wpg., Nov. 28, 2001 Travis Moore vs Wpg., Nov. 25, 2001 Frett Ralph, vs Mtl., Nov. 23, 2008 Maurice Price vs Tor., Nov. 25, 2012 Lemar Durant vs Ott., Nov. 27, 2016 Kamar Jorden vs Tot., Nov. 27, 2016 Lemar Durant vs Ott., Nov. 27, 2016 Lemar Durant vs Ott., Nov. 27, 2016 Lemar Durant vs Ott., Nov. 27, 2018
	Don Jackson vs Ott, Nov. 25, 2018
	KOFF URNS
	Larry Taylor Marvin Coleman Roy Finch Kelvin Anderson Peewee Smith
ME	Demetris Summers Ted Woods

K R

1

1

1

1

1

1

1

1

1

1

1

1

CAREE	ER
8	Larry Taylor
7	Marvin Coleman
5	Roy Finch
4	Kelvin Anderson
4	Peewee Smith
4	Demetris Summers
3	Ted Woods
GAME	
7	Larry Taylor
	vs Tor., Nov. 25, 2012
5	Roy Finch
	vs Ott., Nov. 27, 2016
4	Marvin Coleman
	vs Ham., Nov. 28, 1999
4	Demetris Summers
	vs Mtl., Nov. 23, 2008
YARD	15
CARE	-
208	Larry Taylor
123	Marvin Coleman
90	Demetris Summers
89	Roy Finch
73	Ted Woods
	100 100003
GAME	
GAME 208	Larry Taylor
208	Larry Taylor vs Tor., Nov. 25, 2012
	Larry Taylor vs Tor., Nov. 25, 2012 Demetris Summers
208 90	Larry Taylor vs Tor., Nov. 25, 2012 Demetris Summers vs Mtl., Nov. 23, 2008
208	Larry Taylor vs Tor., Nov. 25, 2012 Demetris Summers vs Mtl., Nov. 23, 2008 Roy Finch
208 90 89	Larry Taylor vs Tor., Nov. 25, 2012 Demetris Summers vs Mtl., Nov. 23, 2008 Roy Finch vs Ott., Nov. 27, 2016
208 90	Larry Taylor vs Tor., Nov. 25, 2012 Demetris Summers vs Mtl., Nov. 23, 2008 Roy Finch vs Ott., Nov. 27, 2016 Ted Woods
208 90 89 73	Larry Taylor vs Tor., Nov. 25, 2012 Demetris Summers vs Mtt., Nov. 23, 2008 Roy Finch vs Ott., Nov. 27, 2016 Ted Woods vs Ott., Nov. 30, 1968
208 90 89	Larry Taylor vs Tor., Nov. 25, 2012 Demetris Summers vs MtI., Nov. 23, 2008 Roy Finch vs Ott., Nov. 27, 2016 Ted Woods vs Ott., Nov. 30, 1968 Rod Pantages
208 90 89 73 72	Larry Taylor vs Tor., Nov. 25, 2012 Demetris Summers vs Mtl., Nov. 23, 2008 Roy Finch Ted Woods vs Ott., Nov. 27, 2016 Ted Woods vs Ott., Nov. 30, 1968 Rod Pantages vs Mtl., Nov. 26, 1949
208 90 89 73	Larry Taylor vs Tor., Nov. 25, 2012 Demetris Summers vs Mtl., Nov. 23, 2008 Roy Finch vs Ott., Nov. 27, 2016 Ted Woods vs Ott., Nov. 30, 1968 Rod Pantages vs Mtl., Nov. 26, 1949 Marvin Coleman
208 90 89 73 72 63	Larry Taylor vs Tor., Nov. 25, 2012 Demetris Summers vs Mtt., Nov. 23, 2008 Roy Finch vs Ott., Nov. 27, 2016 Ted WoodS vs Ott., Nov. 30, 1968 Rod Pantages vs Mtt., Nov. 26, 1949 Marvin Coleman vs Ham., Nov. 28, 1999
208 90 89 73 72	Larry Taylor vs Tor., Nov. 25, 2012 Demetris Summers vs Mtl., Nov. 23, 2008 Roy Finch vs Ott., Nov. 27, 2016 Ted Woods vs Ott., Nov. 30, 1968 Rod Pantages vs Mtl., Nov. 26, 1949 Marvin Coleman

PUNT RETURNS

RETURNS CADEED

CAREE	:K
15	Jim Silye
12	Roy Finch
9	Peewee Smith
7 7	Marvin Coleman
7	Derrick Crawford
7	Larry Robinson
GAME	
8	Jim Silye
	vs Mtl., Nov. 29, 1970
8	Roy Finch
	vs Tor., Nov. 26, 2017
7	Larry Robinson
	vs Ott., Nov. 30, 1968
7	Jim Silye
	vs Tor., Nov. 28, 1971
7	Derrick Crawford
	vs Wpg., Nov. 29, 1992

YARDS CADEED

CAREE	
112	Terry Williams
88	Roy Finch
70	Derrick Crawford
67	Jim Sillye
65	Pete Thodos
63	Antonio Warren
54	Marvin Coleman
48	Peewee Smith
GAME	
112	Terry Williams
112	Terry Williams vs Ott., Nov. 25, 2018
112 70	vs Ott., Nov. 25, 2018 Derrick Crawford
	vs Ott., Nov. 25, 2018
	vs Ott., Nov. 25, 2018 Derrick Crawford
70	vs Ott., Nov. 25, 2018 Derrick Crawford vs Wpg., Nov. 29, 1992
70	vs Ott., Nov. 25, 2018 Derrick Crawford vs Wpg., Nov. 29, 1992 Antonio Warren
70 63	vs Útt., Nov. 25, 2018 Derrick Crawford vs Wpg., Nov. 29, 1992 Antonio Warren vs Wpg., Nov. 25, 2001 Jim Silye vs Mtl., Nov. 28, 1970
70 63	vs Ott., Nov. 25, 2018 Derrick Crawford vs Wpg., Nov. 29, 1992 Antonio Warren vs Wpg., Nov. 25, 2001 Jim Silye

PUNTING

PUNTS

CAREE	R
31	Rob Maver
28	Keith Spaith
28	Tony Martino
24	Ron Stewart
14	Jim Furlong
GAME	
16	Keith Spaith
	vs Ott., Nov. 27, 1948
15	Ron Stewart
	vs Mtl., Nov. 28, 1970
14	Jim Furlong
	vs Tor., Nov. 28, 1971
12	Keith Spaith
	vs Mtl., Nov. 26, 1949
YARD	5
CAREE	-
1,375	Rob Maver
1,125	Keith Spaith
992	Tony Martino
919	Ron Stewart
532	Jim Furlong
GAME	onn'r unong
635	Keith Spaith
	vs Ott., Nov. 27, 1948
564	Ron Stewart
	vs Mtl., Nov. 28, 1970
532	Jim Furlong
	vs Tor., Nov. 28, 1971
490	Keith Spaith
	vs Mtl., Nov. 26, 1949
387	Rob Maver
	vs Ott., Nov. 25, 2018
380	Tony Martino
	vs Ham., Nov. 28, 1999
367	Duncan O'Mahony
	vs Wpg., Nov. 25, 2001

FIELD GOALS

ATTEMPTS			
CAREE	R		
20	Mark McLoughlin		
11	René Paredes		
5	Sandro DeAngelis		
4	Larry Robinson		
GAME			
5	Mark McLoughlin		
	vs Wpg., Nov. 29, 1992		
5	Mark McLoughlin		
	vs Ham., Nov. 22, 1998		
5	Sandro DeAngelis		
	vs Mtl., Nov. 23, 2008		
MAD	F		
CARE	-		
13	Mark McLoughlin		
11	René Paredes		
5	Sandro DeAngelis		
2	Larry Robinson		

eAngelis ov. 23, 2008	
oughlin	

		Rene Paredes	
5		Sandro DeAngelis	
2		Larry Robinson	
G	AME		

anyr	1001115011		
Sandro	DeAngelis		

ounuro	Dortingono	
vs Mtl.,	Nov. 23, 2008	

4 Mark McLoughlin vs Ham., Nov. 22, 1998 4 René Paredes vs Tor., Nov. 25, 2012

Mark McLoughlin vs Wpg., Nov. 29, 1992

3

2

1

1

1

1

1

1

1

1

1

1

1

7

INTERCEPTIONS CAREER Frank Andruski

Ciante Evans

Dwight Anderson

Quincy Butler Vern Graham Aldi Henry Harry Hood Vern Graham Shannon James Alondra Johnson Keith Spaith Jamar Wall Tre Roberson GAME 2 Frank Andruski vs Mtl., Nov. 28, 1970 Keith Spaith vs Ott., Nov. 27, 1948 1 Harry Hood vs Ott., Nov. 27, 1948 Vern Graham 1 vs Mtl., Nov. 26, 1949 Greg Perez vs Mtl., Nov. 28, 1970 1 Alondra Johnson vs Wpg., Nov. 29, 1992 1 Aldi Henry vs Ham., Nov. 22, 1998 Shannon James vs Mtl., Nov. 23, 2008 Dwight Anderson vs Mtl., Nov. 23, 2008 Quincy Butler vs Tor., Nov. 25, 2012 Ciante Evans vs Ott., Nov. 27, 2016 Ciante Evans vs Ott., Nov 25, 2018 Tre Roberson vs Ott., Nov 25, 2018 Jamar Wall vs Ott., Nov 25, 2018 YARDS CAREER Frank Andruski 28 26 Aldi Henry 18 Keith Spaith Ciante Evans 15 Quincy Butler Dwight Anderson 2 GAME 28 Frank Andruski vs Mtl., Nov. 28, 1970 26 Aldi Henry vs Ham., Nov. 22, 1998 18 Keith Spaith vs Ott., Nov. 27, 1948 Ciante Evans 10 vs Ott., Nov. 27, 2016 Quincy Butler vs Tor., Nov. 25, 2012 5 Ciante Evans

vs Ott., Nov. 25, 2018 Note: Red indicates a current player as of June 5, 2023.



TOGETHER WE RIDE

BROADCAST TEAM



Catch all the Stampeders action on the Red and White's radio home — QR Calgary.

The broadcast crew will call every play from every pre-season, regular-season and playoff game, with extensive pre-game and post-game coverage as well.

MARK STEPHEN PLAY-BY-PLAY



27th year • Mark is a native Calgarian who began his broadcast career at CFCN Radio-TV. He is in his 27th season as the voice of the Stampeders. In 2013, Mark was inducted into the Canadian Football Hall of Fame for his broadcast work. Along with Greg Peterson, Mark is part of the longest-serving broadcast duo in Canadian Football League history. He has also been the voice of the Western Hockey League's Calgary Wranglers, the National Lacrosse League's Calgary Roughnecks and the Pacific Coast League's Calgary year-round.

GREG PETERSON COLOUR COMMENTATOR



26th year • Greg is in his 26th year as colour commentator and pre- and post-game analyst for the Stampeders' radio broadcasts. Greg played nine years with the Stampeders from 1984 to 1992 and in 1990 was named a CFL all-star and West Division all-star. He was a member of the Stamps' 1992 Grey Cup championship team. Greg played college football at Brigham Young University and was an NCAA academic all-American in 1982. He is actively involved in the Calgary minor football community, currently serving as president and director of the Greater Calgary Amateur Football Association and the Calgary Spring Football Association, and he also has extensive experience as a coach. Greg is a senior partner with a Calgary law firm – Gowling

WLG LLP – and is the head of the firm's corporate finance and private equity group. He and his wife Deborah are the parents of three children.

JOCK WILSON CO-HOST OF PRE-GAME AND POST-GAME SHOWS



18th year • Jock has been involved in the Calgary sports media scene for more than 40 years. He moved to Calgary in 1980 to take the broadcasting program at Mount Royal College. His sports broadcasting career started a year later with 107 KIK FM. He moved over to Calgary Flames Radio in 1990 and served as the host of Flames radio broadcasts for seven seasons. In 1998, Jock hosted Calgary's first ever prime-time sports radio talk show — "Sportstalk with Jock." In 2004, Jock joined 770 CHQR as a co-host of Sportstalk and a year later he also joined the Stampeders broadcast team, first as the sideline host and then as the broadcast host. Jock is married to a third-generation Calgarian and has two active kids.

STAMPEDERS FOUNDATION









The Stampeders Foundation is a community and charitable initiative dedicated to supporting sports, recreation and football at all levels. The Stampeders Foundation consolidates and strengthens the club's longstanding commitment to many charitable endeavours and allows the organization to build upon its relationship with the community.

Through 50/50 ticket sales at Stampeders home games and other fundraising initiatives and events, the Foundation supports grassroots and amateur football programs in southern Alberta. This year, a new football program was introduced by the Stampeders Foundation – The Stampeders Learn to Play Football Camp. The camp promotes the introduction of football to new participants and supports the health and future of amateur and grassroots football teams and associations in our community.

More than \$260,000 was committed to minor and amateur football projects throughout southern Alberta in 2022 and more than \$4 million since 2012. This includes a \$600,000 donation to the Shouldice Shelter at the Shouldice Athletic Park. The Grey Cup Legacy Project – the Shouldice Athletic Park Seasonal Shelter – officially opened in late 2022, giving sports groups a place to play year-round.



<image>

THE STAMPEDERS' OFFICIAL DANCE TEAM

The Outriders dance team consists of committed members who represent the football club on numerous occasions throughout the year.

The Outriders, presented by New West Trucks, are selected through an intensive audition and interview process each winter and are evaluated on dance ability and character.

When not serving as a member of the cheer team, these women are full-time professionals and postsecondary students.

The Outriders attend practices each week as well as pre-game rehearsals from April through November to prepare for each Stampeders home game. As a team, they contribute hundreds of community appearance hours each year.

A highlight of each and every season is the alwayspopular Jr. Outrider program. This special experience consists of a preparation camp for youngsters to learn basic dance routines from the Outriders. Following the rehearsals, all participants perform as the halftime showcase at a Stampeders home game.

The Outriders head coach is Kendra Vickers.

For more information on the Outriders, please visit stampeders.com

QUICK SIX



When the Stamps score a touchdown at McMahon Stadium, the Stampeders Touchdown Horse leads the charge down the East sideline as the crowd erupts in celebration.

What had been a long-standing tradition at Stampeders football games was enhanced in 1993 when the club introduced a white gelding to match the team's trademark logo, the white mustang. Quick Six was introduced in 2003 and continues the tradition to this day.

Chelsea Drake, the other half of the Calgary Stampeders Touchdown Horse tandem, enters her seventh season as Quick Six's rider. She is the daughter of Karyn Drake, who served as the touchdown horse rider for the previous 23 years.

RALPH THE DOG



Ralph the Dog was the first-ever CFL mascot and is the only mascot with six Grey Cup rings. Ralph has been the No. 1 fan of the Stampeders ever since arriving onto the scene in 1975. Now in his 49th season, he has been voted MVP (most valuable pooch) and Fan's Best Friend multiple times during his career. In addition to his game-day activity, Ralph is an active member of the community year-round at various appearances and events. He is part of the Calgary Sports and Entertainment Corporation's mascot family, including Harvey the Hound (NHL's Flames), Farley the Fox (WHL's Hitmen), Howie the Honey Badger (INLL's Roughnecks) and Blasty the Bronco (AHL's Wranglers).

CFL DIRECTORY



CANADIAN FOOTBALL LEAGUE

3rd Floor, 50 Wellington St. East Toronto, 0N M5E 1C8 Tel: 416-322-9650 Fax: 416-322-9651 www.cfl.ca / www.lcf.ca

Lucas Barrett

Senior Director, Communications & Public Affairs 0: 416-865-4066; C: 416-802-7852 E: Ibarrett@cfl.ca



McMahon Stadium, 1817 Crowchild Trail NW Calgary, AB T2M 4R6 Administration: 403-289-0205 Ticket Office: 403-289-0258 Stamps Store: 403-289-4441 www.stampeders.com

Jean Lefebvre

Director, Communications 0: 403-284-6460; C: 403-607-0211 E: jlefebvre@stampeders.com



10605 City Parkway Surrey, BC V3T 4C8 Tel: 604-930-5466 www.bclions.com

Matt Baker

Manager, Communications and Content 0: 604-930-5939; C: 778-873-7605 E: mbaker@bclions.com



11000 Stadium Rd. Edmonton, AB T5H 4E2 Tel: 780-448-1525 www.goelks.com

Evan Daum

Manager, Communications & Media Relations C: 780-719-6820 E: evan.daum@goelks.com



500 Sherman Ave. N. Hamilton, ON L8L 8J6 Football/Administration: 905-547-2287 www.ticats.ca

Brandon Tretter

Manager, Communications & Media Relations C: 647-524-2592 E: btretter@ticats.ca



4549 Pierre-de Coubertin Ave Montréal, QC H1V 0B2 Tel: 514-787-2500 www.montrealalouettes.com

Francis Dupont Communications P: 438-518-8804 E: fdupont@montrealalouettes.com



1015 Bank St. Ottawa, ON K1S 3W7 Tel: 613-232-6767 www.ottawaredblacks.com

Chris Hofley

Manager, Communications 0: 613-232-6767 Ext 8252 C: 613-854-3321 E: chofley@oseg.ca



1734 Elphinstone St. 4th Floor Regina, SK S4T 1K1 Main Office: 306-569-2323 Toll Free: 1-888-474-3377 www.riderville.com

Arielle Zerr

Director, Communications 0: 306-566-4234; C: 306-531-6099 E: arielle.zerr@saskriders.com



45 Manitoba Dr. Toronto, ON M6K 3C3 Tel: 416-341-2700 www.argonauts.ca

Chris Balenovich Manager, Football Media C: 905-933-5956 E: chris.balenovich@mlse.com

WINNIPEG BLUE BOMBERS

315 Chancellor Matheson Rd. Winnipeg, MB R3T 1Z2 Tel: 204-784-2583 www.bluebombers.com

Darren Cameron

Senior Director, Public & Player Relations 0: 204-784-7422; C: 204-292-9587 E: dcameron@bluebombers.com

TOGETHER WERDE 2023 SEASON SCHEDULE

PRE-SE	AS		r <u> </u>	
• MON. • MAY 22	VS	St.	EDMONTON	2 P.M.
THU. • JUNE 1	AT	Be	BC	8:30 P.M.
REGUL	٦R	SE	ASON -	
• THU. • JUNE 8	VS	B	BC	7 P.M.
THU. • JUNE 15	AT	ß	OTTAWA	5:30 P.M.
• SAT. • JUNE 24	VS	S	SASKATCHEWAN	5 P.M.
FRI. • JULY 7	AT	W	WINNIPEG	6:30 P.M.
SAT. • JULY 15	AT	AY	SASKATCHEWAN	5 P.M.
• SUN. • JULY 23	VS	ß	OTTAWA	5 P.M.
SUN. • JULY 30	AT		MONTREAL	5 P.M.
• FRI. • AUG. 4	VS		TORONTO	7 P.M.
SAT. • AUG 12	AT	PC-	BC	5 P.M.
• FRI. • AUG. 18	VS		WINNIPEG	7 P.M.
FRI. • AUG. 25	AT		TORONTO	5:30 P.M.
• MON. • SEP. 4	VS	and the second s	EDMONTON	5 P.M.
SAT. • SEP. 9	AT	T	EDMONTON	5 P.M.
• SAT. • SEP. 23	VS	Ó	MONTREAL	2 P.M.
SAT. • SEP. 30	AT		HAMILTON	5 P.M.
• FRI. • OCT. 13	VS	ay	SASKATCHEWAN	7:30 P.M.
FRI. • OCT 20	AT	B	BC	8 P.M.
• FRI. • OCT. 27	VS	W	WINNIPEG	7 P.M.
PLAYOF	'F'S	S —	XXX X	
SATURDAY • NOV. 4	W	ESTERN S	EMI-FINAL	4:30 P.M.
SATURDAY • NOV. 11		ESTERN FI		4:30 P.M. 4 P.M.
SUNDAY • NOV. 19	IV. 19 110TH GREY CUP IN HAMILTON			

• DENOTES HOME GAME

ALL TIMES ARE LISTED IN MOUNTAIN TIME AND ARE SUBJECT TO CHANGE.



STAMPEDERS.COM · 403-289-0258