

# A PLAYER'S PROGRAM

PAST

CURRENT

**FUTURE** 

### 2018-19 SCHEDULE/RESULTS

201	O 17 SCHEDOLL/RESOLIS
DATE	OPPONENT (TV) TIME/RESULT
10/30	Western New Mexico (Ex.) W, 95-44
11/4	Chaminade (Ex.) W, 75-64
11/7	Houston BaptistW, 90-60
11/11	Cal Poly W, 82-61
11/14	UTEP W, 79-46
	Maui Jim Maui Invitational (Lahaina, Hawai'i)
11/19	vs. Iowa State
11/20	vs. No. 3 GonzagaL, 91-74
11/21	vs. No. 8 AuburnL, 73-57
11/29	Georgia Southern W, 100-70
12/2	at UConnW, 76-72
12/6	Utah Valley W, 80-69
12/9	at Alabama L, 76-73
12/15	Baylor L, 58-49
12/19	Montana W, 61-42
12/22	UC Davis W, 70-68
1/3	Colorado* W, 64-56
1/5	Utah* W, 84-81 (OT)
1/9	at Stanford* W, 75-70
1/12	at California*W, 87-65
1/17	Oregon* L, 59-54
1/19	Oregon State*W, 82-71
1/24	at USC* L, 80-57
1/26	at UCLA* L, 90-69
1/31	at Arizona State*L, 95-88 (OT)
2/7	Washington* L, 67-60
2/9	Washington State* L, 69-55
2/14	at Utah* L, 83-76
2/17	at Colorado* L, 67-60
2/21	California* W, 76-51
2/24	Stanford*W, 70-54
2/28	at Oregon State*W, 74-72
3/2	at Oregon*L, 73-47
3/9	Arizona StateL, 72-64
	Pac-12 Conference Tournament (Las Vegas, Nev.)

No. 8 USC .....L, 78-65

\* indicates Pac-12 conference game
All times shown are MST

3/13

### **END OF SEASON NOTES**



17-15, 8-10 PAC-12 NA/NA 93 Sean Miller 264-89 (10th yr) 384-136 (15th yr) Record Rankings NET Head Coach Record at School Career Record



### **OFF THE TOP**

- Sophomore forward Ira Lee shot .626 from the floor in Pac-12 play this season. That's the highest mark by an Arizona player with at least 75 attempts since Joseph Blair shot .630 in 1993-94.
- Lee finished the season by going 22 of 25 from the field in his final six games of the season. Lee was perfect from the field in three of those games, including going 5 of 5 from the floor in the final game of the season against USC. Lee hit his final eight shots of the season, as he went 3 of 3 from the floor in the regular season finale against Arizona State. The sophomore entered Pac-12 play averaging 4.5 points per game and finished the season averaging 6.6
- Arizona averaged 13,744 fans in 17 home games this season, leading the Pac-12 in attendance for a 35th straight season.
- Freshman Brandon Williams, who averaged 11.3 points per game in 25 contests, was selected as All-Pac-12 All-Freshman honorable mention. Williams missed six conference games with a knee injury, but averaged a team-best 11.7 points per game in conference play.
- In 18 Pac-12 games this season, Arizona's bench outscored the opposition by 115 points. The bench scored at least 20 points in 16 games this season.
- Redshirt junior center Chase Jeter shot .574 from the floor this season, which was the sixth-best mark in the Pac-12 Conference. Jeter connected on 128 of 223 total field goal attempts on the
- Junior guard Dylan Smith shot .405 from 3-point range in Pac-12 games, which ranked 12th in the conference and tops on the team.
- The Wildcats finished the year with a +2.5 turnover margin.

### ARIZONA'S LAST GAME STARTERS

No.	Name	Pos.	CI.	Ht.	Wt.	PPG	RPG	APG	Hometown
2	Brandon Williams	G	Fr.	6-2	190	11.4	2.8	3.4	Los Angeles, Calif.
3	Dylan Smith	G	R-Jr.	6-5	175	7.2	3.7	1.1	Mobile, Ala.
12	Justin Coleman	G	Sr.	5-10	170	8.9	2.6	3.8	Birmingham, Ala.
10	Ryan Luther	F	Sr.	6-9	225	8.4	4.3	1.2	Gibsonia, Pa.
11	Ira Lee	F	So.	6-7	235	6.6	4.2	0.5	Los Angeles, Calif.

### **OFF THE BENCH**

No.	Name	Pos.	CI.	Ht.	Wt.	PPG	RPG	APG	Hometown
1	Devonaire Doutrive	G	Fr.	6-5	175	3.3	3.0	0.7	Dallas, Texas
4	Chase Jeter	C	R-Jr.	6-10	230	10.9	6.6	0.6	Las Vegas, Nev.
5	Brandon Randolph	G	So.	6-6	175	12.4	3.3	1.0	Yonkers, N.Y.
23	Alex Barcello	G	So.	6-2	180	3.3	0.9	0.5	Chandler, Ariz.
50	Alec Spence	G	Fr.	6-6	195	0.0	0.0	0.0	St. Louis, Mo.
52	Kory Jones	G	R.So.	6-3	170	0.0	0.0	0.0	Herndon, Va.
54	Matt Weyand	F	So.	6-5	190	0.5	0.3	0.0	Irvine, Calif.
55	lake Des Jardins	F	lr.	6-6	215	0.9	0.9	0.1	Henderson, Nev

### PRONUNCIATION GUIDE

Alex BARCELLO	Bar-Sell-O
Jake DESJARDINS	Des-JAR-dins
DEVONAIRE DOUTRIVE	Devin-Air DOO-Tree-v

### ARIZONA'S CURRENT STREAKS

All games	3l
At McKale Center	1L
On the road	1L
At neutral sites	31
Non-conference home games	2W
Non-conference road games	1l
Non-conference neutral site games	21
Pac-12 games overall	2L
Pac-12 home games	1L
Pac-12 road games	1L

### 2018-19 HONORS

### **Justin Coleman:**

2018 Maui Jim Maui Invitational All-Tournament Team

### **PAC-12 FINAL STANDINGS**

Rank	Team	Pac-12	Overall
1.	Washington	15-3	24-7
2.	Arizona State	12-6	21-9
3.	Utah	11-7	17-13
4.	Oregon State	10-8	18-12
	Oregon	10-8	19-12
	Colorado	10-8	19-11
7.	UCLA	9-9	16-15
8.	USC	8-10	15-16
	Arizona	8-10	17-14
	Stanford	8-10	15-15
11.	Washington State	4-14	11-20
12.	California	3-15	8-22

### **BENCH PRODUCTION UP**

It hasn't just been the starters producing for Arizona this season. The Wildcats have gotten a lift all year from their bench. Arizona's bench has outscored or tied its opponent in 14 of the past 20 games. Last month, Arizona's bench outscored Cal's and Stanford's 54-10 in the two games at McKale Center. Arizona outscored Cal 31-7 on the Thursday contest, before outscoring the Cardinal's second unit, 23-3. That strong play continued Thursday at Oregon State when Arizona's bench outscored Oregon State's 29-9. Arizona's bench then scored 20 points Saturday in a loss to Oregon and tied ASU's bench 15-15 in Saturday's regular season finale. The second unit has been led lately by Alex Barcello, Ira Lee and Devonaire Doutrive. Brandon Williams has also given the bench a list the past four games. The Wildcats' bench has outscored the opponent in 19 of 31 games this season, and have tied three more times, meaning Arizona's bench has only been outscored nine times this season. The bench has combined for 20 or more points in 10 of the last 17 games. Of Arizona's primary rotation players, only Barcello and Doutrive have come off the bench in every game this season. Lee has come off the bench in 26 of his 30 games, and is averaging 17.6 minutes per game on the year.

### Arizona's Bench by the Numbers:

115: Arizona's bench has outscored the opponent's bench by 115 points in 18 Pac-12 games

**16:** Arizona's bench has scored 20 or more points 16 times this season

19: The Wildcats bench has outscored the opponent 19 times this season

118: Arizona's bench has scored 103 points over the past five games combined

### **Alex Barcello**

Last 10 Games: 4.0 ppg, 11.6 mpg, 9-11 FTs Prior 10 Games: 3.6 ppg, 9.6 mpg, 4-4 FTs

### **Devonaire Doutrive**

Last 10 Games: 4.5 ppg, 5.0 rpg, 12 assists, 14.6 mpg Prior 10 Games: 2.2 ppg, 1.9 rpg, 3 assists, 9.4 mpg

#### Ira Lee

Last 10 Games: 7.9 ppg, 4.6 rpg, 21.4 mpg, .756 FG% Prior 10 Games: 7.6 ppg, 4.1 rpg, 16.8 mpg, .527 FG%

### **LEE IMPROVING GAME BY GAME**

Arizona has seen a rise in production from sophomore forward Ira Lee in Pac-12 play. Lee is averaging 7.8 points per game, 4.4 rebounds a contest and had 17 blocks in the 18 games. The 6-foot-7-inch power forward is 57 of 91 from the floor. Over his last five games, Lee is 17 of 20 from the field. Lee had 10 points late last month against Oregon State. He had eight of his 10 points in the second half. Prior to that, Lee established a new career high with 16 points in 20 minutes against Stanford. He was 6 of 7 from the floor and 4 of 4 from the free throw line. In the weekend sweep of Cal and Stanford, Lee was 9 of 10 from the floor and averaged 11 points per game. Lee has scored five or points in 17 of his last 21 games. Prior to that, Lee had scored more than five points just four times in the previous 10 games. On the season, Lee has 126 rebounds. In 27 total games last season, he had just 62. He's already surpassed his totals in points and blocks as well as free throws made and attempted. Lee shot .626 from the floor in 18 conference games this year. That marks ranks third in the league in conference games only. Lee has played 20 or more minutes in eight of his last 12 games. Prior, Lee had played 20 or more minutes twice in his first 18 games of the season. In Arizona's most recent road game against Oregon, Lee played a career-high 33 minutes and made his third start of the season. Saturday against Arizona State, Lee scored seven points and grabbed three rebounds in 19 minutes.

### Ira Lee Pac-12 Play Production

2017-18: 13 games 6.6 mpg 1.3 rpg 1.1 ppg .500 FG% 2018-19: 18 games 19.9 mpg 4.4 rpg 7.8 ppg .626 FG%

### **MORE ON LEE'S EFFICIENCY**

Sophomore Ira Lee showed amazing efficiency from the floor during the Pac-12 schedule for the Wildcats this season. Lee played in all 18 conference games and shot .626 from the floor, connecting on 57 of 91 shots. His .626 mark is the best by an Arizona player with at least 75 attempts since Joseph Blair in 1993-94 when he shot .630. Lee hasn't missed more than two shots in a game since Feb. 7 versus Washington.

### Highest Field Goal Percentage by an Arizona Player in Conference Play

<u>ivarrie</u>	rieid Goai Percentage	rear	_
Joseph Blair	.630	1993-94	
Ira Lee	.626	2018-19	
Deandre Ayton	.615	2017-18	
Derrick Williams	.606	2009-10	
Channing Frye	.605	2002-03	
Channing Frye	.605	2001-02	

### MCKALE CENTER DOING WHAT IT ALWAYS DOES

The 2018-19 Arizona Basketball season was yet another year of UA leading the Pac-12 Conference in attendance as Arizona averaged 13,744 fans per home game. Arizona has led the conference in average attendance for 35 consecutive seasons and did so by over 2,000 fans per game this season. Arizona averaged 13,744 fans per game in 17 home games this season.

School	# Of Home Games	Average Home Crowd
Arizona	17	13,744
Utah	15	11,067
Arizona State	16	10,538
Oregon	17	8,531
UCLA	18	8,269
Washington	16	7,846
Colorado	15	7,185
California	16	5,627
Oregon State	15	5,119
Stanford	14	3,894
USC	17	3,247

### ASSOCIATED PRESS POLL

(Week 19)					
Rank	Team	Record	Points		
1	Gonzaga (41)	29-2	1,572		
2	Virginia (23)	28-2	1,559		
3	North Carolina	26-5	1,474		
4	Kentucky	26-5	1,373		
5	Duke	26-5	1,298		
6	Michigan State	25-6	1,226		
7	Texas Tech	26-5	1,211		
8	Tennessee	27-4	1,200		
9	LSU	26-5	1,089		
10	Michigan	26-5	1,041		
11	Houston	29-2	963		
12	Florida State	25-6	856		
13	Purdue	23-8	831		
14	Nevada	28-3	684		
15	Kansas State	24-7	680		
16	Virginia Tech	23-7	625		
17	Kansas	23-8	602		
18	Buffalo	28-3	539		
19	Wisconsin	22-9	466		
20	Wofford	28-4	387		
21	Maryland	22-9	319		
22	Auburn	22-9	268		
23	Marquette	23-8	109		
24	Cincinnati	25-6	108		
25	Villanova	22-9	80		
25	Villanova	22-9	80		

Others receiving votes: UCF 62, VCU 53, Mississippi St. 37, Utah St. 34, New Mexico St. 16, Louisville 11, Murray St. 11, lowa St. 8, Temple 4, Clemson 3, Liberty 1.

Dropped from rankings: No. 25 UCF

### **USA TODAY COACHES POLL**

(Week 19)					
Rank	Team	Record	Pts.		
1	Gonzaga (41)	29-2	1,572		
2	Virginia (23)	28-2	1,559		
3	North Carolina	26-5	1,474		
4	Kentucky	26-5	1,373		
5	Duke	26-5	1,298		
6	Michigan State	25-6	1,226		
7	Texas Tech	26-5	1,211		
8	Tennessee	27-4	1,200		
9	LSU	26-5	1,089		
10	Michigan	26-5	1,041		
11	Houston	29-2	963		
12	Florida State	25-6	856		
13	Purdue	23-8	831		
14	Nevada	28-3	684		
15	Kansas State	24-7	680		
16	Virginia Tech	23-7	625		
17	Kansas	23-8	602		
18	Buffalo	28-3	539		
19	Wisconsin	22-9	466		
20	Wofford	28-4	387		
21	Maryland	22-9	319		
22	Auburn	22-9	268		
23	Marquette	23-8	109		
24	Cincinnati	25-6	108		
25	Villanova	22-9	80		

Others receiving votes: UCF 62, VCU 53, Mississippi St. 37, Utah St. 34, New Mexico St. 16, Louisville 11, Murray St. 11, Iowa St. 8. Temple 4. Clemson 3. Liberty 1.

Dropped from rankings: No. 25 Iowa State

Washington State 17

### **CATS AMONG NATION'S BEST IN RECENT WINS**

With the 2018-19 season well underway, Arizona has solidified itself as one of the winningest programs in the nation in the past five seasons. Arizona, Villanova, Gonzaga and Kentucky have jockeyed for the title of winningest program in the nation during this five-year span.

### Most wins in the NCAA since start of 2013-14 season (as of March 11)

10th	Arizona	168 wins
	Wichita State	169 wins
8th	North Carolina	171 wins
	Michigan State	173 wins
6th	Kansas	173 wins
5th	Duke	175 wins
4th	Virginia	178 wins
3rd	Kentucky	182 wins
2nd	Villanova	191 wins
1st	Gonzaga	194 wins

### **LET IT GROW**

Sophomore Brandon Randolph is having a strong sophomore season. Randolph has scored in double figures in 23 of 31 games this season and is averaging a team-leading 12.8 points per game. As a freshman last season, Randolph played in 31 games, drawing four starting assignments. He averaged 3.7 points per game, scoring a total of 116 points. He had 26 rebounds last season and has 104 this year. Randolph scored in double figures in each of the first 17 games of the season, becoming the first Arizona guard since Hassan Adams in 2005-06 to reach double figures in the first 17 games of the season. He was the first Wildcat, regardless of position, to score in double figures in the first 17 games since Derrick Williams in 2010-11. Last week against Oregon State, Randolph had one of his finest games of the conference season. Randolph led Arizona with 15 points and was 7 of 8 from the floor. He played 33 minutes, one shy of Justin Coleman's team-leading 34. Here's a closer look at Randolph's production so far as a sophomore versus his time as a freshman.

2018-19 (Sophomore)	12.8 ppg	3.4 rpg	39 3-pointers	.387 FG%	396 total points
2017-18 (Freshman)	3.7 ppg	0.8 rpg	14 3-pointers	.383 FG%	116 total points

### 1,000 AND COUNTING

Senior Justin Coleman notched his 1,000th career point against Oregon State in January. The Birmingham, Alabama native began his career at Alabama before transferring to Samford and eventually Arizona for his senior season. Coleman had 14 points against the Beavers and eight more against USC. He then popped off for 19 points at Arizona State and was 3 of 5 from 3-point range in the game. Coleman, who led Arizona in scoring against Washington and Washington State now has 1,118 points in his four-year career after a 10-point outing against Oregon State, five against Oregon and nine Saturday against Arizona State. As prolific of a scorer as Coleman has been in his career, it's his playmaking that has really taken off late this season. He's averaging more than five assists over his last five games. Against Colorado, Coleman tied his season high with nine assists, and then followed that up with eight helpers in a win over California. For the season, Coleman is 11th in the conference in assists and sixth in conference games only. He's sixth in assist-to-turnover ratio.

### **WELCOME BACK WILLIAMS**

Freshman guard Brandon Williams has returned to Arizona's lineup after missing six games with a knee injury. Williams returned against Stanford and played 18 minutes in Arizona's win. Williams then played 20 minutes Thursday in a two-point win at Oregon State. He again played 20 minutes against Oregon, scoring 12 points on 3 of 6 shooting. He returned against the Cardinal and had four points, three assists and one rebound. Against Oregon State, his production picked up with 10 points, four rebounds, a pair of assists and one steal. He connected on two of three 3-point attempts. Williams was the team's leading scorer in conference games before the injury at 13.0 points per game. He's averaging 11.3 points per game in 25 games played this season. In conference games, Arizona is 7-4 with Williams in the lineup and 1-5 when he's out. With Williams, Arizona averages 71.1 points per game on .422 shooting in conference games. Without him, the Cats average 69.2 points per game on .408 shooting. Williams was named to the All-Pac-12 All-Freshman honorable mention squad. Williams was the only freshman in the league to earn at least three votes from coaches without making the All-Freshman first-team.

### **LUTHER LEADING THE WAY**

Senior Ryan Luther, a graduate transfer from Pittsburgh, has been more aggressive lately, and it is paying off for the 6-foot-10-inch sharpshooter. Over Arizona's last five games, Luther is the team's leading scorer at 9.6 points per game. During that stretch, he has 10 3-pointers, which leads the team by three over his next closest teammate, Justin Coleman. Luther has scored in double figures in five of his last eight games and six of his last 10. Prior to that, Luther hadn't scored in double figures in back-to-back games the entire season. On the season, Luther has his 3-point percentage up to .373. He's shooting .372 from deep in conference games.

### JETER HAVING STRONG DEBUT SEASON AT ARIZONA

Chase Jeter arrived at Arizona prior to the 2017-18 season after transferring from Duke, but had to sit out the season per NCAA rules. In his first 29 games as a Wildcat, Jeter has been a presence in the paint and a threat down low. Jeter is averaging 11.1 points per game and 6.6 rebounds a contest with five double-doubles. Jeter missed two games with a back injury and played just four minutes against Oregon State after suffering the injury. Jeter is shooting .589 from the floor, having connected on 126 of 214 shot attempts. He's fifth in the Pac-12 in field goal percentage. He entered Pac-12 play with a percentage of 65.7, which is the best by any Arizona player in pre-conference play since Jordan Hill also shot 65.7 percent on 99 attempts in 2007. Jeter has scored in double figures in 19 of the 29 games he has played in. Jeter posted his fifth double-double of the season against Oregon with 12 points and 10 rebounds. Prior to that, he was coming off a career night in Arizona's win

### ARIZONA IN THE ASSOCIATION

### 19 UA Players and Coaches On NBA Rosters

Deandre Ayton Phoenix Suns Rawle Alkins\* Chicago Bulls Kadeem Allen\* **New York Knicks** Jerryd Bayless Minnesota Timberwolves Channing Frye **Cleveland Cavaliers** Aaron Gordon Orlando Magic Solomon Hill New Orleans Pelicans Brooklyn Nets Rondae Hollis-Jefferson Andre Iguodala Golden State Warriors Stanley Johnson **Detroit Pistons** Lauri Markkanen Chicago Bulls T.J. McConnell Philadelphia 76ers Allonzo Trier New York Knicks

\*Signed Two-Way NBA/G-League contract

Steve Kerr Luke Walton **Bret Brielmaier** Jud Buechler Bruce Fraser Miles Simon

Golden State Warriors Head Coach Los Angeles Lakers Head Coach **Brooklyn Nets Assistant Coach** New York Knicks Assistant Coach Golden State Player Development Coach Los Angeles Lakers Assistant Coach

### ARIZONA IN THE NCAA

### As of March 11

Category	Rank (Avg.)
Winning percentage	141st (.548)
Scoring offense	
Scoring defense	95th (68.5)
Scoring margin	145th (+2.5)
Field goal percentage	268th (.427)
Field goal percentage defense	230th (.447)
Three-point field goals per game	208th (7.5)
Three-point field goal percentage	208th (.340)
Three-point field goal percentage defense	86th (.327)
Free throw percentage	131st (.719)
Rebound margin	183rd (+0.4)
Assists per game	251st (12.5)
Assist-to-turnover ratio	135th (1.08)
Blocks per game	315th (2.2)
Steals per game	299th (5.2)
Turnovers per game	55th (11.6)
Turnover margin	39th (+2.7)
Free Throws Attempted	169th (601)
Free Throws Made	148th (432)

over California. Jeter had a career-high 23 points and added nine rebounds in 27 minutes. He was 8 for 11 from the floor and 7 of 8 from the free throw line. On the Bay Area trip, Jeter was 9 for 10 from the free throw line in the two wins and scored in double figures in both games. Jeter returned from injury against Arizona State and played 31 minutes off the bench. He had seven points and eight rebounds. In Arizona's second game against Cal, Jeter had perhaps his best game since returning from injury. He had 13 points on 6 of 8 shooting and added seven rebounds in 23 minutes. He then backed that up with 14 points and four rebounds in 21 minutes against Stanford before fouling out. Jeter was 7 of 10 from the free throw line. The 14 points were the most since he had his 23-point game against Cal in early January. Jeter had six points and six rebounds Thursday against Oregon State. He was limited to just six minutes in Saturday's game at Oregon with a knee bruise. Jeter had 11 points in 28 minutes Saturday against Arizona State.

### **TAKING CHARGE**

Not only has Chase Jeter been productive scoring and rebounding, he's also been Arizona's top charge-getter this season. A play Coach Sean Miller values as much as any in basketball, Jeter has taken 27 charges in 29 games this season. Jeter took four charges in the finale in Maui against Auburn. Jeter had taken at least one charge in every game this season, until the Montana game. He also has at least two charges six times this season. Against Utah, Jeter drew two charges. He drew three against Arizona State on Saturday in the regular season finale. As a team, Arizona has taken 66 charges in 31 total games this season. Dylan Smith is also in double figures in charges with 14 on the season. He's second on the team to Jeter. Smith has taken a charge in three of Arizona's last five games. Against Stanford, sophomore Brandon Randolph took three charges, and then followed that up with another one against Oregon State.

### SMITH'S STRONG SECOND SEASON

The pride of Mobile, Alabama, redshirt junior Dylan Smith is playing some of the best basketball of his career after a slow start to the season. In 13 non-conference games, Smith shot 29 percent from 3-point range, hitting 13 of 45 attempts. He averaged 5.1 points per game and shot 30 percent from the floor all total in 20.6 minutes per game. In 18 conference games, it's been a different story. Smith has greatly improved from deep. He connected on 32 of 79 attempts for a .405 percentage. He is averaging 26.7 minutes per game. Smith has had to play several different positions for the Wildcats with limited personnel at times. Smith started at the power forward position against USC, and often sees time at the small forward spot and shooting guard. Smith is 19 of 23 from the free throw line in Pac-12 games after going 13 for 21 in non-conference play. He has connected on 17 of his last 19 attempts. Smith missed a free throw against Stanford, marking his first miss since Jan. 17 against Oregon. Smith's 32 3-pointers in conference games are tied for most on the team. Smith has also hit at least one 3-pointer in 13 of his last 15 games. Smith has played more than 30 minutes in five of the past eight games. Prior, Smith had surpassed the 30-minute mark just once in the team's first 23 games of the season. Smith has also started nine straight games for Arizona.

Conference Stats (18 games)	8.6 ppg	.405 3-pt FG%	26.7 mpg	.369 FG%	155 total points
Non-Conference Stats (13 games)	5.1 ppg	.289 3-pt FG%	20.6 mpg	.299 FG%	66 total points

### **HOME DOMINANCE**

Arizona's home record of 94-8 (.922) since the start of the 2013-14 season is impressive in its own right. Furthermore, its eight home losses are tied for the third-fewest in the country during that time.

### Programs With Eight or Fewer Home Losses Since Start of 2013-14 season (As of March 7)

School	Record
Kansas	94-6
Villanova	86-6
Kentucky	100-7
Gonzaga	89-7
Arizona	94-8
Duke	92-8

### A DECADE OF WINNING

The Sean Miller era at Arizona continues one of the strongest decades in program history. Here's a look at the Wildcats' record on a decade-by-decade basis and where the current decade of Arizona Basketball ranks among the top five in program history.

260-64 (802) 1990-2000: 2010-present: 248-73 (.773) 1920-1930: 121-36 (.770)

### MR, 500

Arizona coach Sean Miller coached his 500th game earlier this season versus Montana. Miller's record in his first 500 games puts him up with some of the game's elite coaches in their first 500. Below is how Miller stands up against some of the top coaches in the game, both past and present.

	-
Coach	Record at 500th Game Coached
Roy Williams	402-98
Mark Few	401-99
Thad Matta	385-115
Jim Boeheim	383-117
Dean Smith	377-123
Sean Miller	375-125
Eddie Sutton	372-128
Bob Huggins	369-131
Bob Knight	368-132
John Calipari	367-133
Tubby Smith	367-133
Rick Pitino	366-134

### **ARIZONA IN THE PAC-12**

•	ankings	10 12
	_	Conf Only
Category Scoring offense	Overall 9th (70.9)	Conf. Only 10th (69.0)
Scoring defense	4th (68.9)	4th (70.8)
Scoring margin	7th (+2.0)	10th (-1.8)
Free throw %	6th (.719)	4th (.707)
Field goal %	11th (.427)	11th (.411)
Field goal % defense	9th (.448)	10th (.466)
Three-point field goal %	8th (.336)	6th (.349)
Three-point field goal % defense	3rd (.329)	8th (.363)
Rebounding offense	8th (34.8)	7th (34.2)
Rebounding defense	5th (34.2)	7th (34.0)
Rebounding margin	8th (+0.7)	7th (+0.2)
Blocked shots	12th (2.3)	12th (1.9)
Assists	10th (12.4)	10th (12.7)
Steals	10th (5.2)	11th (5.1)
Turnover margin	3rd (+2.5)	3rd (+2.5)
Assist-to-turnover ratio	6th (1.1)	6th (1.1)
Offensive rebounds	5th (10.1)	3rd (10.9)
Defensive rebounds	9th (24.7)	10th (23.2)
Defensive rebound %	2nd (.741)	2nd (.741)
Offensive rebound %	9th (.284)	5th (.297)
Three-point field goals made	7th (7.3)	8th (7.6)
Scoring	Overall	Conf. Only
Brandon Randolph	21st (12.4)	
Brandon Williams	T-27th (11.4)	
	(,	
Rebounding	Overall	Conf. Only
Chase Jeter	12th (6.6)	14th (6.2)
Field Goal Percentage	Overall	Conf. Only
Chase Jeter	6th (.574)	13th (.527)
Ira Lee	011 (.574)	3rd (.626)
na Lee		310 (.020)
Assists	Overall	Conf. Only
Justin Coleman	11th (3.8)	T-6th (4.2)
Brandon Williams	12th (3.3)	
	(,	
Free Throw Percentage	Overall	Conf. Only
Brandon Williams	7th (.819)	
Justin Coleman	11th (.788)	
Steals	Overall	Conf. Only
Three-Point Field Goal Percentage	Overall	Conf. Only
Ryan Luther	T-14th (.375)	
Dylan Smith		12th (.405)
3FG Made Per Game	Overall	Conf. Only
Assist-To-Turnover Ratio	Overall	Conf. Only
Brandon Williams	5th (1.9)	
Justin Coleman	6th (1.8)	7th (1.8)
Blocked Shots	Overall	Conf. Only
Ira Lee	14th (0.7)	11th (0.9)
	_	
Offensive Rebounds	Overall	Conf. Only
Chase Jeter	7th (2.2)	5th (2.4)
Ryan Luther	13th (1.8)	10th (1.9)
Ira Lee		T-12th (1.8)
Defending Dehamida		Court Coul
Defensive Rebounds	Overall	Conf. Only
Chase Jeter	15th (4.4)	
Minutes Per Game	Overall	Conf. Only
tes i ei danie	Sverali	Co.ii. Oiliy

### THE MILLER TREE

There are currently seven Division I head coaches who served as assistants for Sean Miller at some point in their career. Of the six, two are at Power 5 programs and another in the Big East.

### Here's a look at the seven coaches:

Chris Mack, Louisville: Assistant for Miller from 2004-09 at Xavier Archie Miller, Indiana: Assistant for Miller from 2009-11 at Arizona Joe Pasternack, UCSB: Assistant for Miller from 2011-17 at Arizona Lorenzo Romar, Pepperdine: Assistant for Miller from 2017-18 at Arizona Travis Steele, Xavier: Director of Basketball Ops for Miller from 2008-09 at Xavier Damon Stoudamire, Pacific: Assistant for Miller from 2013-15 at Arizona James Whitford, Ball State: Assistant for Miller from 2005-13 at Xavier and Arizona

#### **GETTING TO 250**

In his 10th season at the helm of the Arizona Basketball program, head coach Sean Miller has amassed wins at an impressive rate. Miller has 252 wins at Arizona in 327 games, which ranks among the fastest in college basketball to reach 250 wins at one institution. Here is where Miller ranks among other prominent active head coaches with 250 wins at their current school.

Bill Self (Kansas)

John Calipari (Kentucky)

Mark Few (Gonzaga)

Roy Williams (North Carolina)

Sean Miller (Arizona)

299 games Jan. 11, 2012 at Texas Tech
303 games 2017-18 season opener
314 games Jan. 15, 2009 vs. Santa Clara
316 games Feb. 25, 2012 at Virginia
324 games Nov. 14, 2018 vs. UTEP

### A Breakdown of Miller's 250 wins

Non-conference record: 116-26 Pac-12 record: 121-41 Postseason record: 13-7

1st Win: 87-70 over Northern Arizona in McKale Center on Nov. 15, 2009

100th Win: 100-50 over Fairleigh Dickinson on Nov. 18, 2013

200th Win: 67-62 at California on Dec. 30, 2016

### **CATS SIGN 4 IN EARLY PERIOD**

Head Coach Sean Miller and the Wildcats put together a highly regarded recruiting class this fall, having four Top-100 national recruits sign letters of intent with Arizona. Here's a closer look at those four:

### Terry Armstrong // Guard // 6-6, 185 // Scottsdale, Ariz.

- \* Ranked as a top-ten shooting guard in the country by national recruiting services
- \* Consensus four-star recruit
- \* Ranked as a top-60 overall prospect in the 2019 class by national recruiting services
- "Terry brings a toughness to our program that I think all of us love to have as coaches. He also has great size for a wing and guard. It's not that he does one thing well, it's the versatility that jumps off the page when you watch him and I think the best is yet to come. "-- Miller

### Josh Green // Guard // 6-6, 190 // Bradenton, Fla.

- \* Consensus five-star recruit
- \* Ranked as a top-20 prospect in the nation by national recruiting services
- \* Ranked as the third best prospect in the state of Florida
- \* Averaged 27.9 points per game as a junior with 7.7 rebounds
- "He has a 6-11 wingspan, he's physically strong right now, an excellent defensive player, and is someone who has limitless potential. A lot like Terry and Christian, he is a great teammate, somebody who loves the game that we've known for a long time." Miller

### Christian Koloko // Center // 7-0, 195 // Chatsworth, Calif.

- \* Three-star recruit
- \* Ranked as a top-ten prospect in California by national recruiting services

Ranked as a top-20 center in the country by national recruiting services

"Christian is a player we targeted almost from Day 1 for two reasons: One, he's 7 feet tall and he's got great hands. He started playing basketball in middle school and he's an international student that comes from a great family and also is an excellent student." – Miller

### Nico Mannion // Guard // 6-3, 180 // Phoenix, Ariz.

- \* Ranked as a top-ten prospect in the country by national recruiting services
- \* Consensus five-star recruit
- \* Ranked as the No.1 point guard in the country by national recruiting services
- "I give Nico a lot of credit because he was the first to jump on board. And true to being a great point guard, you lead from both on offense and defense but often times you lead off the court as well...He paved the way for others to join him. Obviously, him and Josh Green are very good friends because they play on the summer circuit together but Nico is somebody that walks in the door with great size and athleticism." -- Miller

### MCDONALD'S ALL-AMERICAN HISTORY

A pair of McDonald's All-Americans joined Arizona as part of the 2017 recruiting class. Deandre Ayton, an incoming freshman and top recruit nationally for the class, is joined by Duke transfer Chase Jeter. Jeter was a McDonald's All-American as part of the 2015 recruiting class. Ayton and Jeter give UA 24 McDonald's All-Americans in program history. After landing 15 All-Americans from 1984 to 2007, Arizona has inked nine since 2012.

The list of McDonald's All-Americans to play at Arizona is as follows (alphabetical order): Hassan Adams (2002), Brandon Ashley (2012), Deandre Ayton (2017), Jerryd Bayless (2007), Mike Bibby (1996), Chase Budinger (2006), Ben Davis (1991), Sean Elliott (1985), Jason Gardner (1999), Aaron Gordon (2013), Rondae Hollis-Jefferson (2013), Richard Jefferson (1998), Grant Jerrett (2012), Chase Jeter (2015), Stanley Johnson (2014), Jawann McClellan (2004), Craig McMillan (1984), Chris Mills (1988), Khalid Reeves (1990), Mustafa Shakur (2003), Kobi Simmons (2016), Allonzo Trier (2015), Brian Williams (1987) and Loren Woods (1996). Two more will be added next season as Nico Mannion and Josh Green were both selected to the 2019 game.

### TRACKING THE WILDCATS

Category	18-19	Miller Era
Overall	17-15	264-89
In the Pac-12	8-10	129-51
In non-conference games	9-4	107-24
In postseason games	0-1	28-14
At McKale Center On the road	12-5	150-19
On the road At a neutral site	4-7 1-3	66-42 48-26
Leads at halftime	14-3	212-28
Trails at halftime	2-9	46-56
Tied at halftime	1-3	6-6
In overtime	1-1	13-9
Shoots .500 or better	5-0	107-7
Shoots less than .500	12-15	154-82
Leads in FG %	11-0	202-18
Trails in FG %	6-15	61-71
Same FG %	0-0	0-0
Leads in three-point FG %	10-4	185-30
Trails in three-point FG %	6-12 0-0	75-61 3-0
Same three-point FG % Makes 10 or more three-point FG	3-2	3-0 43-7
Leads in FT made	12-6	199-34
Trails in FT made	5-8	53-52
Tied in FT made	1-0	13-2
Leads in FT attempts	11-8	197-35
Trails in FT attempts	6-6	66-47
Tied in FT attempts	0-1	9-8
Leads in rebounds	12-4	207-42
Trails in rebounds	4-9	48-40
Tied in rebounds	1-2	9-6
Fewer turnovers than opponent	11-8 4-6	149-31
More turnovers than opponent Same amount of turnovers as opponent	4-6 2-1	93-53 22-5
Leads in bench points	13-6	167-32
Frails in bench points	3-7	90-53
Fied in bench points	1-2	7-4
Has a player score 20 or more points	7-1	122-34
Has a player score 30 or more points	0-0	12-0
No Arizona player fouls out	11-7	188-51
One Arizona player fouls out	4-5	68-24
Two or more Arizona players foul out	2-1	5-10
Plays a ranked opponent	0-2	22-20
Plays in a non-conference multi-game event	1-2 4-3	25-11 72-26
n day games n night games	13-12	192-62
n November	5-2	51-12
In December	4-2	58-12
n January	5-4	62-20
n February	3-4	49-25
n March	0-3	45-20
n April	0-0	0-0
On Sunday	3-2	34-8
On Monday	1-0	11-2
On Tuesday	0-1	18-2
On Wednesday	4-2	32-11
On Thursday On Friday	5-5 0-0	78-24 22-8
On Saturday	4-5	69-34
Final margin is five points or less	6-2	56-37
Final margin is 6-10 points	1-6	52-28
Final margin is 11-20 points	4-4	81-14
Final margin is 21 points or more	6-2	75-9
Scores 59 points or less	0-6	6-22
Scores 60-69 points	2-4	57-31
	8-2	94-26
Scores 70-79 points		
Scores 80-89 points	5-0	64-4
Scores 70-79 points Scores 80-89 points Scores 90-99 points Scores 100 points or more		64-4 32-1 9-1

### **STATISTICAL COMPARISON**

Arizona	Category
70.9	Points per Game
	Opponent Points per Game
.427	Field Goal Percentage
.448	Opponent Field Goal Percentage
.336	Three-Point Field Goal Percentage
.329	Opponent Three-Point Field Goal Percentage
7.3	Three-Point Field Goals per Game
6.7	Opponent Three-Point Field Goals per Game
.719	Free Throw Percentage
+0.6	Rebound Margin
2.3	Blocks per Game
5.2	Steals per Game
	Assists per Game
11.5	Turnovers per Game

### **LAST 10 PAC-12 TOURNAMENT GAMES**

Date	Opponent	Result	UA High Scorer
3/14/2015	(2) Oregon	W, 80-52	Brandon Ashley, 20
3/10/2016	(5) Colorado	W, 82-78	Allonzo Trier, 23
3/11/2016	(1) Oregon	L (OT), 89-95	Gabe York, 21
3/9/2017	(7) Colorado	W, 92-78	Lauri Markkanen, 20
3/10/2017	(3) UCLA	W, 86-75	Lauri Markkanen, 29
3/11/2017	(1) Oregon	W, 83-80	Allonzo Trier, 23
3/8/2018	(8) Colorado	W, 83-67	Allonzo Trier, 22
3/9/2018	(4) UCLA	W, 78-67	Deandre Ayton, 32
3/10/2018	(2) USC	W, 75-61	Deandre Ayton, 32
3/13/2019	(8) USC	L, 78-65	Ryan Luther, 16

### **ARIZONA 2018-19 RECORD BY STARTING LINEUP**

7-2 (.778)
/-2 (.//0)
4-3 (.571)
1-0 (1.000)
1-0 (1.000)
1-0 (1.000)
0-1 (.000)
0-1 (.000)
0-3 (.000)
3-4 (.429)
0-1 (.000)

### **2018-19 SPECIALTY STATS COMPARISON**

			<u> </u>		
Opponent	Paint	Off TO	2nd Chance	Fast Break	Bench
Houston Baptist	42/33	13/4	10/19	18/7	27/30
Cal Poly .	38/20	21/5	9/7	15/0	27/18
UTEP	40/20	15/2	8/13	15/7	12/16
Iowa State	26/40	16/11	8/9	16/20	6/0
Gonzaga	26/42	9/18	2/16	14/21	9/8
Auburn	16/32	8/24	6/9	9/14	4/33
Georgia Southern	52/42	20/7	13/4	18/19	47/33
at UConn	42/34	16/18	2/9	16/13	24/24
Utah Valley	28/32	16/24	10/11	14/11	23/12
at Alabama	30/36	13/17	16/18	4/8	6/29
Baylor	18/32	11/2	2/19	11/9	10/13
Montana	42/16	15/8	5/4	9/0	17/9
UC Davis	28/28	4/3	7/7	3/6	21/4
Colorado	38/18	14/9	11/13	7/11	18/12
Utah	36/34	18/18	7/4	14/5	27/33
at Stanford	34/52	17/10	10/6	8/5	25/7
at California	42/22	19/11	13/14	8/5	17/8
Oregon	22/20	10/11	11/11	12/4	20/12
Oregon State	26/40	21/14	28/9	12/18	25/9
at USC	28/40	12/7	13/16	8/15	16/17
at UCLA	26/42	14/10	12/10	14/13	21/18
at Arizona State	20/36	19/9	11/10	3/14	14/6
Washington	28/28	13/16	12/13	10/12	11/20
Washington State	18/20	16/8	7/10	2/7	18/6
at Utah	34/30	8/5	12/9	10/8	29/29
at Colorado	28/32	14/9	4/6	7/10	7/13
California	28/18	6/6	2/10	17/10	31/7
Stanford	32/28	10/11	12/7	8/8	23/3
at Oregon State	26/20	11/23	20/3	4/2	29/9
at Oregon	14/36	0/15	4/7	6/12	20/27
Arizona State	28/28	14/23	0/1	16/14	15/15
USC	32/33	8/17	4/9	2/9	11/22

### SINGLE GAME HIGHS

Points: 28 - Justin Coleman vs. Gonzaga (11-20-18) **FG Made:** 9 (of 15) - Chase Jeter vs. UC Davis (12-19-18) FG Att: 20 (made 7) - Brandon Randolph at Alabama (12-9-18) FG %: .875 (7-8) - Brandon Randolph at Oregon State (2-28-19) **3FG Made:** 6 - Justin Coleman vs. Gonzaga (11-20-18)

**3FG Att:** 9 (made 6) - Justin Coleman vs. Gonzaga (11-20-18)

**3FG** %: 1.000 (3-3) - Dylan Smith vs. Utah (1-5-19)

FT Made: 10 (of 12) - Chase Jeter vs. Georgia Southern (11-29-18) FT Att: 12 (made 10) - Chase Jeter vs. Georgia Southern (11-29-18)

FT %: 1.000 (9-9) - Brandon Randolph at UConn (12-2-18)

Rebounds: 13 - Chase Jeter vs. Utah (1-5-19) Assists: 9 - Justin Coleman at Arizona State (1-31-19) **Steals:** 5- Justin Coleman vs. Oregon State (1-19-19)

Blocks: 5 - Ira Lee vs. California (1-12-19)

### **Opponents**

Points: 34 - Kris Wilkes, UCLA (1-26-19)

**FG Made:** 13 (of 17) - Nick Rakocevic, USC (1-24-19) FG Att: 19 (made 8) - Marial Shayok, Iowa State (11-19-18) FG %: .889 (8-9) - Brandon Clarke, Gonzaga (11-20-18) **3FG Made:** 7 (of 9) - Robert Franks, Washington State (2-9-19) **3FG Att:** 13 (made 3) - Zach Norvell Jr., Gonzaga (11-20-18) **3FG** %: 1.000 (3-3) - Damion Squire, UC Davis (12-22-18) FT Made: 10 (of 12) - Remy Martin, Arizona State (1-31-19) FT Att: 12 (made 10) - Remy Martin, Arizona State (1-31-19) FT %: 1.000 (8-8) - Ethan Thompson, Oregon State (2-28-19) Rebounds: 22 - Zylan Cheatham, Arizona State (1-31-19)

Assists: 9 - Josh Perkins, Gonzaga (11-20-18) Steals: 5 - Matisse Thybulle, Washington (2-7-19) **Blocks:** 5- Matisse Thybulle, Washington (2-7-19)

Chase Jeter

### BY THE NUMBERS

TIMES LED	ARIZONA	IN SCORING	(incl. ties)

Player	18-19	Career
Dylan Smith	2	3
Brandon Randolph	11	12
Ryan Luther	6	6
Brandon Williams	4	4
Justin Coleman	5	5
Chase Jeter	7	7
Ira Lee	2	2

### TIMES LED ARIZONA IN REBOUNDS (incl. ties)

Player	18-19	Caree
Chase Jeter	15	15
Ira Lee	8	8
Brandon Randolph	3	3
Ryan Luther	5	5
Brandon Williams	1	1
Devonaire Doutrive	3	3
Justin Coleman	1	1
Dylan Smith	1	1

### TIMES LED ARIZONA IN ASSISTS (incl. ties)

Player	18-19	Career
Dylan Smith	0	1
Alex Barcello	0	1
Brandon Williams	11	11
Justin Coleman	18	18
Chase Jeter	1	1
Ryan Luther	2	2
Brandon Randolph	1	1
Devonaire Doutrive	2	2

### TIMES LED ARIZONA IN STEALS (incl. ties)

18-19	Career
6	9
6	8
3	4
3	4
9	9
9	9
8	8
6	6
5	5
	6 6 3 3 9 9

### TIMES LED ARIZONA IN BLOCKS (incl. ties)

Player	18-19	Career
Ira Lee	12	17
Dylan Smith	4	6
Brandon Randolph	6	8
Chase Jeter	9	9
Brandon Williams	3	3
Ryan Luther	3	3
lake Deslardins	1	1

### SCORING MARGIN TRACKER Brandon Randolph

Total	1	2	3	4	5	6	7	8	9	10	11-15	16-20	21+
Win	0	2	1	1	2	0	0	1	0	0	2	1	6
Loss	0	0	1	0	1	0	4	1	1	0	1	3	3

### **DOUBLE-FIGURE SCORING GAMES**

Player	18-19	Caree
Dylan Smith	11	15
Brandon Randolph	23	27
Ira Lee	7	9
Alex Barcello	3	4
Chase Jeter	19	19
Brandon Williams	17	17
Ryan Luther	12	12
Justin Coleman	11	11
Devonaire Doutrive	2	2

### **DOUBLE-FIGURE REBOUNDING GAMES**

Player	18-19	Career
Chase Jeter	5	5
Ryan Luther	1	1
Devonaire Doutrive	1	1
Brandon Williams	1	1

### **DOUBLE-DOUBLES**

Player	18-19	Career
Chase Jeter	5	5
Brandon Williams	1	1
Ryan Luther	1	1
Devonaire Doutrive	1	1
20-POINT GAMES		
Player	18-19	Career

Player	18-19	Care
Brandon Randolph	4	4
Chase Jeter	3	3
Brandon Williams	2	2
Justin Coleman	1	1

### **30-POINT GAMES**

Player	18-19	Career
Piayer	10-19	Career

### ARIZONA'S FIRST SUB

Player	18-19	Career
Dylan Smith	11	32
Ira Lee	16	30
Brandon Randolph	0	9
Alex Barcello	14	20
Ryan Luther	9	9
Brandon Williams	4	4
Justin Coleman	1	1
Chase Jeter	4	4

### **OPENING TIPS**

Player	Taken	Won	
Chase Jeter	26	11	
Ryan Luther	1	0	
Ira Lee	5	3	

### **DUNKS IN ARIZONA GAMES** 18-19

#### <u>Player</u> Career Ira Lee 27 29 3

#### Ryan Luther 4 **Brandon Williams** 1 **Devonaire Doutrive** 3 3 Total 61

23

23

### **CHARGES TAKEN IN ARIZONA GAMES**

Player	18-19	Career
Dylan Smith	15	20
Alex Barcello	4	6
Brandon Randolph	9	11
Chase Jeter	27	27
Jake DesJardins	1	1
Brandon Williams	6	6
Justin Coleman	4	4
Ryan Luther	2	2
Total	63	

### 3-POINT PLAYS IN ARIZONA GAMES

Player	Attempted	Successful
Chase Jeter	10	7
Ryan Luther	5	3
Justin Coleman	4	3
Brandon Randolph	6	4
Ira Lee	4	3
Brandon Williams	4	3
Dylan Smith	3	2
Devonaire Doutrive	1	0
Total	35	23

<sup>\*</sup>Career is Arizona career marks only

### **ARIZONA WINS VS. LOSSES**

/ IIII COI I/ I VI II I S	v .	LOSSES
Category	Wins	Losses
Points per game	77.7	63.2
Opponent points per game	63.2	75.4
Field goal percentage	.468	.379
Opponent field goal percentage	.409	.492
3FG percentage	.354	.318
Opponent 3FG percentage	.286	.375
Free throw percentage	.757	.672
Rebounds per game	36.6	32.9
Rebound margin	+5.1	-4.5
Assists per game	14.1	10.6
Turnovers per game	10.9	12.3
Turnover margin	+3.8	+1.0
Steals per game	4.9	5.5
Blocks per game	2.6	1.9

Scored 20 Points:

Had 10+ Assists:

Had 5+ Steals:

Had 5+ Blocks:

Had 20+ Rebounds:

Had 15-19 Rebounds:

Made 10+ Free Throws:

Scored 20 Points (P12 Only):

Had 7+ Offensive Rebounds:

**ARIZONA** 

As A Team: Scored 100 Points: 100 vs. Georgia Southern (11-29-18) 90 vs. Houston Baptist (11-7-18) 88 at Arizona State (1-31-19) Scored 90 Points: Scored 80 Points: Scored Less Than 50 Points: 47 at Oregon (3-2-19) 39 at UTEP (2-6-65) Scored Less Than 40 Points: Won By 50 Points: Won By 40 Points: Won By 30 Points: Lost By 20 Points: Lost By 30 Points: W, 92-37 vs. Northern Arizona (12-16-15) W, 93-50 vs. Northern Arizona (11-28-12) W, 100-70 vs. Georgia Southern (11-29-18) L, 57-80 at USC (1-24-19) L, 69-99 vs. BYU (12-28-09) 65.2% (30-46) vs. Santa Clara (11-25-08) 61.9% (39-63) at Washington State Shot 65% Or Better: Shot 60% Or Better: 31.3% (15-48) at Oregon (3-2-19) 27.8% (20-72) at USC (1-24-19) Shot Less Than 35%: Shot Less Than 30%: Shot 70% 3FG Or Better: 71.4% (10-14) at Stanford 1-1-17 Shot 60% 3FG Or Better: 62.5% (10-16) vs. Utah (1-27-18) Shot Less Than 30% 3FG: 22.7% (5-22) vs. USC (3-13-19) Shot Less Than 20% 3FG: 16.7% (2-12) vs. Montana (12-19-18) Shot Less Than 15% 3FG: 11.1% (2-18) vs. Buffalo (3-15-18) Made 10 Three-Pointers 11 (of 31) vs. California (2-21-19) Shot 90% On Free Throws: 95.7% (22-23) vs. Colorado (1-25-18) Shot 85% On Free Throws: 88.2% (15-17) at California (1-12-19) Shot Less Than 50% On FTs: 40.0% (4-10) at Colorado (2-17-19) 50 vs. Houston Baptist (11-7-18) Had 50 Rebounds: **Had 20 Offensive Rebounds:** 21 vs. Oregon State (1-19-19) Had 20 Assists: 21 vs. California (2-21-19) Had 20 Turnovers: 20 vs. Washington (2-7-19) Had Less Than 10 Turnovers: 9 vs. Stanford (2-24-19) 11 at UCLA (1-26-19) Had 10 Steals: Had 10 Blocks: 10 vs. Texas A&M (12-17-16) Had Pair of 20-Point Scorers: Brandon Randolph (21) and Chase Jeter (21) vs. Utah (1-5-19) **Had 6 Double-Digit Scorers:** vs. Long Beach State (11-29-17) **Had 5 Double-Digit Scorers:** vs. Oregon State (1-19-19) Had No Double-Digit Scorers: vs. California (2-2-84)
Had Two 10+ Rebounders: vs. UCLA (3-9-18) Deandre Ayton (14) & Dusan Ristic (10) at Washington State (2-3-16) Had Three 10+ Rebounders: Ryan Anderson (12), Kaleb Tarczewski (10) & Mark Tollefsen (10) Scored 50 Points In 1st Half: 53 at Washington State Scored 50 Points In 2nd Half: 50 at Arizona State (1-31-19) Scored 20 Or Fewer In 1st Half: 19 at USC (1-24-19) Scored 20 Or Fewer In 2nd Half: 16 at Oregon (3-2-19) (0-8) at Stanford (1-4-09) 12 vs. Utah Valley (12-6-18) Failed To Make a 3FG: Erased a 10+ point deficit: Won an OT Game: W, 84-81 vs. Utah (1-5-19) Lost an OT Game: L, 95-88 at Arizona State (1-31-19) Won a 20T Game: W, 86-84 vs. USC (3-6-10) Lost a 20T Game: L, 66-69 at Arizona State (2-14-14) Won a 3OT Game: W, 107-105 at California (2-5-11) Lost a 3OT Game: L, 73-77 vs. Colorado (12-20-65) Won a 4OT Game: L, 101-103 at USC (1-9-16) Lost a 4OT Game: **Defeated a Ranked Team:** W, 84-68 vs. No. 3/4 Arizona State (12-30-17) Lost To a Ranked Team: L, 73-57 vs. No. 8/9 Auburn (11-21-18) Ranked AP No. 1: Jan. 27, 2014 Ranked in AP Top 5: 2nd (11-23-17) Ranked in AP Top 10: 9th (1-29-18) Ranked in AP 11-25: 13th (3-12-18) As An Individual: Had a Triple-Double: Andre Iguodala (14 pts, 11 rebs, 10 assts) vs. UCLA (2-14-04) Had a Dbl.-Dbl. (Pts/Reb): Ryan Luther (16 pts, 11 rebs) vs. Oregon State (1-19-19) Parker Jackson-Cartwright (15 pts & 11 assts) Had a Dbl.-Dbl. (Pts/Asst): vs. Northern Colorado (11-21-16) Chase Jeter (21 pts, 13 rebs) vs. Utah (1-5-19) Scored 20+ Pts w/ 10+ Rebs: Deandre Ayton (32 pts, 18 rebs) vs. USC (3-10-18) Scored 30+ Pts w/ 10+ Rebs: Vs. Usc. (3-10-18)
Deandre Ayton (26 pts, 20 rebs)
vs. California (3-5-18)
Deandre Ayton (25 pts, 16 rebs) & Dusan Ristic (12 pts, 10 rebs)
at Arizona State (2-15-18)
Allonzo Trier (32) vs. USC (3-10-18) Scored 20+ Pts w/ 20+ Rebs: Two Doubles-Doubles: Scored 30 Points: Gabe York (32) vs. Stanford (3-5-16) Brandon Williams (20) vs. Oregon State (1-19-19) Scored 30 Points (P12 Only):

Brandon Williams (20) vs. Oregon State (1-19-19)

Deandre Ayton (20) vs. California (3-5-18)

Ryan Luther (7) vs. Oregon State (1-19-19)

Justin Coleman (5) vs. Oregon State (1-19-19)

Chase Jeter (10) vs. Georgia Southern (11-29-18)

Deandre Ayton (18) vs. USC (3-10-18)

Ira Lee (5) at California (1-12-19)

Had 20+ Rebounds: Had 15-19 Rebounds: **Had 7+ Offensive Rebounds:** Had 10+ Assists: Had 5+ Steals: Parker Jackson-Cartwright (11) vs. Northern Colorado (11-21-16) Had 5+ Blocks:

Made 10+ Free Throws:

Made 15+ Free Throws:

**VERSUS ARIZONA** As A Team: **Scored 100 Points:** 103 (4OT) - USC (1-9-16) **Scored 90 Points:** 95 - Arizona State (1-31-19) Scored 80 Points: 83 - Utah (2-14-19) **Scored Less Than 50 Points:** 42- Montana (12-19-18) **Scored Less Than 40 Points:** 37 - Northern Arizona (12-16-15) Shot 65% Or Better: 65.2% (30-46) - Oregon (2-4-17) **Shot 60% Or Better:** 61.1% (33-54) - USC (2-27-13) **Shot 55% Or Better:** 55.8% (24-43) - Colorado (2-17-19) Shot 50% Or Better: 50.0% (26-52) - Utah (2-14-19) Shot Less Than 35%: 30.4% (17-56) - California (2-21-19) Shot Less Than 30%: 26.9% (14-52) - Montana (12-18-19) Shot Less Than 25%: 21.8% (12-55) - Northern Arizona (12-16-15) Shot 60% 3FG Or Better: 64.0% (16-25) - Oregon (2-4-17) Shot 50% 3FG Or Better: 50% (10-20) - USC (1-24-19) 12.5% (1-8) - Stanford (1-9-19) Shot Less Than 20% 3FG: Shot Less Than 10% 3FG: 7.7% (1-13) - California (1-17-18) 15 (of 30) - Buffalo (3-15-18) Made 15 Three-Pointers: **Made 10 Three-Pointers:** 10 (of 24) - Utah (2-14-19) **Shot 90% On Free Throws:** 90.0% (9-10) - Montana (12-19-18) **Shot 85% On Free Throws:** 87.5% (14-16) - Colorado (2-17-19) Shot Less Than 50% On FT's: 40.7% (11-27) - Houston Baptist (11-7-18) 51 - USC (1-24-19) Had 50 Rebounds: **Had 20 Offensive Rebounds:** 20 - SMU (11-23-17) Had 25 Assists: 26 - Oregon (2-4-17) Had 20 Assists: 22 - Gonzaga (11-20-18) 20 - Baylor (12-15-18) **Had 20 Turnovers:** 3 - Oregon (3-2-19) **Had Less Than 10 Turnovers:** Had 10 Steals: 11 - USC (3-10-18) Had 10 Blocks: 11 - Oregon (3-11-16) Had 30-Point & 20-Point Scorers: Elijah Brown (30) & Mikyle McIntosh (20) Oregon (2-24-18) Sedrick Barefield (26) and Donnie Tillman (21) **Had Pair of 20-Point Scorers:** Utah (1-5-19) **Had 6 Double-Digit Scorers:** Kansas (11-27-10) Washington (2-7-19) **Had 5 Double-Digit Scorers:** Had 1 Double-Digit Scorer: California - (1-12-19) **Had No Double-Digit Scorers:** Missouri (12-13-15) Had Two 10+ Rebounders: Nick Rakocevic (12) and Bennie Boatwright (12) USC (1-24-19) Scored 50+ Points In 1st Half: 50 - Purdue (11-24-17) Scored 50+ Points In 2nd Half: 52 - Utah (2-14-19) Scored 20 Or Less In 1st Half: 20 - California (2-21-19) Scored 20 Or Less In 2nd Half: 19 - California (3-5-18) Did Not Score in OT period: UCLA (3-9-18) Failed To Make a 3FG: (0-7) UCLA (1-18-97) As An Individual: Had a Triple-Double: Jason Kidd - California (1-13-94) 17 pts, 11 rebs, 11 assts Had a Dbl-Dbl (Pts/Reb): Jayce Johnson - Utah (2-14-19) 17 pts, 10 rebs Malachi Flynn - Washington State (1-31-18) Had a Dbl-Dbl (Pts/Asst): 11 pts, 11 assts Had 30+ Points & 10+ Rebounds: Brandon McCoy - UNLV (12-2-17) 33 pts, 10 rebs Had 20+ Points & 15+ Rebounds: Drick Bernstine - North Dakota (3-16-17) 20 pts, 15 rebs Had 20+ Points & 10+ Rebounds: Nick Rakocevic- USC (1-24-19) 27 pts, 12 rebs Two Double-Doubles: Nick Rakocevic 27 pts, 12 rebs & Bennie Boatwright 12 pts, 12 rebs USC (1-24-19) Scored 30+ Points in Back-to-Back Games vs. UA: Jimmer Fredette, BYU - 49 points (12-28-09) & 31 points (12-11-10) **Scored 40 Points:** Jared Brownridge (44) - Santa Clara (11-26-15) **Scored 30 Points:** Collin Sexton (30) - Alabama (12-9-17) Scored 30 Points (P12 Only): Robert Franks (31) - Washington State (2-9-19) **Scored 20 Points:** Nick Rakocevic (27) - USC (1-24-19) Scored 20 Points (P12 Only): Tres Tinkle (24) - Oregon State (2-28-19)

Zylan Cheatham (22) - Arizona State (1-31-19)

Malachi Flynn (11) - Washington State (1-31-18)

Matisse Thybulle (5) - Washington (2-7-19)

Remy Martin (10) - Arizona State (1-31-19)

Kylor Kelley (5) - Oregon State (2-28-19)

Elijah Brown (15) -Oregon (2-24-18)

Thomas Welsh (17) - UCLA (3-9-18)

Mark Vital (9) - Baylor (12-15-18)

### Official Basketball Box Score -- Game Totals -- Final Statistics Arizona vs Southern California 03/13/19 12:10pm at T-MOBILE ARENA (LAS VEGAS, NV)

### Arizona 65 • 17-15

			Total	3-Ptr		Rel	boun	ds							
##	Player		FG-FGA	FG-FGA	FT-FTA	Off	Def	Tot	PF	TP	Α	TO	Blk	Stl	Min
10	Ryan Luther	f	7-11	1-2	1-1	3	0	3	2	16	1	0	0	0	25
11	Ira Lee	f	5-5	0-0	1-2	2	3	5	1	11	1	1	1	0	27
02	Brandon Williams	g	2-5	1-4	8-9	0	6	6	1	13	2	1	0	1	29
03	Dylan Smith	g	3-12	1-7	2-2	0	5	5	1	9	1	2	3	2	31
12	Justin Coleman	g	2-5	1-4	0-0	0	2	2	2	5	3	2	0	0	28
01	Devonaire Doutrive		1-3	1-2	0-0	1	2	3	2	3	0	2	1	0	12
04	Chase Jeter		2-9	0-0	2-5	4	3	7	4	6	1	4	1	0	27
05	Brandon Randolph		1-6	0-2	0-0	0	1	1	2	2	2	0	0	0	16
23	Alex Barcello		0-1	0-1	0-0	0	1	1	2	0	0	0	0	0	5
	Team					1	5	6							
	Totals		23-57	5-22	14-19	11	28	39	17	65	11	12	6	3	200

FG % 1st Half: 13-26 50.0% 2nd half: 10-31 32.3% Game: 23-57 40.4% 3FG % 1st Half: 3-8 37.5% 2nd half: 2-14 14.3% Game: 5-22 22.7% FT % 1st Half: 11-14 78.6% 2nd half: 3-5 60.0% Game: 14-19 73.7%

### Southern California 78 • 16-16

		Total	3-Ptr		Reb	oun	ds							
##	Player	FG-FGA	FG-FGA	FT-FTA	Off	Def	Tot	PF	TP	Α	TO	Blk	Stl	Min
25	Bennie Boatwright f	8-18	4-11	2-3	3	8	11	2	22	4	2	1	0	36
31	Nick Rakocevic f	1-5	0-0	4-6	0	2	2	4	6	0	0	1	1	23
00	Shaqquan Aaron g	5-6	0-0	1-1	0	3	3	2	11	1	0	1	0	30
02	Jonah Mathews g	3-9	1-5	2-2	0	3	3	4	9	2	1	0	1	26
03	Elijah Weaver g	3-7	2-4	0-0	1	1	2	1	8	1	1	0	1	22
04	Kevin Porter Jr.	3-6	1-2	2-5	1	3	4	2	9	0	2	1	0	21
05	Derryck Thornton	6-9	0-0	0-0	0	2	2	2	12	2	2	0	3	23
33	J'Raan Brooks	0-0	0-0	0-0	0	2	2	2	0	0	0	1	0	8
34	Victor Uyaelunmo	0-0	0-0	1-2	0	0	0	0	1	0	0	0	0	11
	Team				1	0	1							
	Totals	29-60	8-22	12-19	6	24	30	19	78	10	8	5	6	200

FG % 1st Half: 16-34 47.1% 2nd half: 13-26 50.0% Game: 29-60 48.3% Deadball 3FG % 1st Half: 6-15 Rebounds 40.0% 2nd half: 2-7 28.6% Game: 8-22 36.4% Game: 12-19 63.2% FT % 1st Half: 2-5 40.0% 2nd half: 10-14 71.4%

Officials: Randy McCall, Mike Greenstein, Eric Curry

Technical fouls: Arizona-Chase Jeter. Southern California-None.

Attendance:

Score by periods	1st	2nd	Total
Arizona	40	25	65
Southern California	40	38	78

Off In 2nd Fast **Points** Paint T/O Chance Break Bench ARIZ 8 32 4 2 11 USC 33 17 9 9 22

Last FG - ARIZ 2nd-00:28, USC 2nd-04:01. Largest lead - ARIZ by 6 1st-18:02, USC by 18 2nd-10:34. ARIZ led for 06:03. USC led for 31:52. Game was tied for 02:05.

Score tied - 4 times. Lead changed - 3 times. Deadball

Rebounds 3

4,1

## Official Basketball Box Score -- Game Totals -- Final Statistics Arizona vs Southern California 01/24/19 6:00 pm at

### Arizona 57 • 14-6

		<sub>.</sub> Total	3-Ptr	1	Rel	bour	ıds							
##	Player	FG-FGA	FG-FGA	FT-FTA	Off	Def	Tot	PF	TP	Α	TO	Blk	Stl	Min
10	Ryan Luther	4-12	0-3	0-0	2	3	5	3	8	5	1	0	1	31
02	Brandon Williams	3-13	1-8	1-2	0	4	4	4	8	4	0	0	1	36
03	Dylan Smith	1-8	1-4	2-2	1	4	5	2	5	1	0	0	0	23
05	Brandon Randolph	4-11	2-4	2-4	2	3	5	3	12	0	1	1	1	25
12	Justin Coleman	2-7	1-4	3-4	0	3	3	1	8	0	2	0	0	29
01	Devonaire Doutrive	2-5	0-0	0-0	2	1	3	3	4	0	2	0	3	20
11	Ira Lee	4-11	0-0	4-6	4	3	7	1	12	1	1	2	0	25
23	Alex Barcello	0-5	0-2	0-0	0	3	3	0	0	1	0	0	0	11
	Team				3	1	4							
	Totals	20-72	5-25	12-18	14	25	39	17	57	12	7	3	6	200

FG % 1st Half: 7-33 21.2% 2nd half: 13-39 33.3% Game: 20-72 27.8% Deadball 3FG % 1st Half: 2-13 15.4% 2nd half: 3-12 25.0% Game: 5-25 20.0% Rebounds FT % 1st Half: 3-4 75.0% 2nd half: 9-14 64.3% Game: 12-18 66.7%

### Southern California 80 ● 11-8

		Total	3-Ptr		Rel	ooun	ds							
##	Player	FG-FGA	FG-FGA	FT-FTA	Off	Def	Tot	PF	TP	Α	TO	Blk	Stl	Min
25	Bennie Boatwright	4-13	2-5	2-4	1	11	12	2	12	4	0	2	0	35
31	Nick Rakocevic	13-17	0-0	1-3	2	10	12	1	27	3	3	2	0	35
00	Shaqquan Aaron	2-6	0-2	1-2	5	5	10	2	5	5	2	0	0	24
02	Jonah Mathews	4-10	3-5	1-1	0	3	3	4	12	1	3	1	2	30
05	Derryck Thornton	3-8	1-3	0-0	1	3	4	3	7	5	3	0	1	29
03	Elijah Weaver	0-3	0-0	0-1	1	1	2	1	0	1	0	1	0	21
04	Kevin Porter Jr.	4-7	3-4	3-3	2	1	3	3	14	0	2	1	0	18
12	Devin Fleming	0-0	0-0	0-0	0	0	0	0	0	0	0	0	0	0+
15	McKay Anderson	0-0	0-0	0-0	0	0	0	0	0	0	0	0	0	0+
33	J'Raan Brooks	1-1	1-1	0-0	1	0	1	0	3	0	2	0	0	3
34	Victor Uyaelunmo	0-0	0-0	0-0	0	2	2	2	0	0	0	0	0	5
	Team				0	2	2							
	Totals	31-65	10-20	8-14	13	38	51	18	80	19	15	7	3	200

FG % 1st Half: 14-33 42.4% 2nd half: 17-32 53.1% Game: 31-65 47.7%

3FG % 1st Half: 4-10 40.0% 2nd half: 6-10 60.0% Game: 10-20 50.0%

FT % 1st Half: 4-6 66.7% 2nd half: 4-8 50.0% Game: 8-14 57.1%

Deadball Rebounds

2,1

Officials: Nate Harris, Mike Scyphers, Michael Greenstein

Technical fouls: Arizona-TEAM. Southern California-Bennie Boatwright.

Attendance: 4125

2018-19 Men's Basketball. Round: O. Arizona vs Southern California. Played at

Score by periods	1st	2nd	Total		In	Off	2nd	Fast	
Arizona	19	38	57	Points	Paint	T/O	Chance	Break	Bench
Southern California	36	44	80	ARIZ	28	15	13	8	16
Couciferii Camornia				USC	40	/	10	12	1/

Last FG - ARIZ 2nd-01:51, USC 2nd-00:43. Largest lead - ARIZ by 1 1st-18:39, USC by 23 2nd-09:24. ARIZ led for 00:36. USC led for 38:55. Game was tied for 00:29.

Score tied - 1 time. Lead changed - 2 times.

### **SEASON STATS**

		RECORD: ALL GAMES				OVERALL 17-15			<b>HOME AWAY</b> 12-5 4-7		NEUTRAL 1-3			AL_	_								
				_																			
		CONFE					8-10			5-4 7-1			3-6 1-1				-0						
		NON-C	ONFE	KENC	<i>-</i> C		9-5			/-1			1-1			1	-3						
						Total		3-Poir	nt	F-Thro	W		Rebou	ınds									
##	Player		gp-gs	min	avg	fg-fga	fg%	3fg-fga	3fg%	ft-fta	ft%	off	def	tot	avg	pf	dq	а	to	blk	stl	pts	avg
05	Brandon Rando	olph	32-31	922	28.8	142-370	.384	39-132	.295	75-96	.781	23	82	105	3.3	75	0	32	42	9	22	398	12.4
02	Brandon Willia	ms	26-21			87-231	.377	36-114	.316	86-105	.819	5	67	72	2.8	52	2	88	46	5	21	296	11.4
04	Chase Jeter		30-26	744	24.8	128-223	.574	0-0	.000	71-114	.623	66	131	197	6.6	89	6	18	41	17	14	327	10.9
12	Justin Colemar	า	32-31	987	30.8	89-234	.380	40-111	.360	67-85	.788	7	76	83	2.6	65	1	120	68	0	29	285	8.9
10	Ryan Luther		32-20	796	24.9	99-225	.440	45-120	.375	26-34	.765	59	80	139	4.3	79	2	39	37	5	27	269	8.4
03	Dylan Smith		32-15	780	24.4	75-220	.341	46-131	.351	34-46	.739	13	105	118	3.7	70	3	35	53	10	19	230	7.2
11			31-5			82-133	.617	0-2	.000	41-64	.641	47	84	131	4.2	71	1	14	36	23	5	205	6.6
24	Emmanuel Ako	ot	17-11		19.3	26-66	.394	6-21	.286	6-14	.429	9	39	48	2.8	21	0	18	15	2	4	64	3.8
01	Devonaire Dou	ıtrive	26-0		11.0	31-68	.456	9-20	.450	16-28	.571	32	46	78	3.0	28	0	18	17	1	12	87	3.3
23	Alex Barcello		30-0	288		33-84	.393	14-48	.292	19-22	.864	2	24	26	0.9	38	0	15	10	0	10	99	3.3
55	Jake DesJardir	าร	8-0	23		1-6	.167	0-0	.000	5-12	.417	4	3	7	0.9	6	0	1	0	1	2	7	0.9
54	Matt Weyand		4-0	7		1-1	1.000	0-0	.000	0-0	.000	1	0	1	0.3	0	0	0	0	0	0	2	0.5
50	Alec Spence		1-0	1		0-0	.000	0-0	.000	0-0	.000	0	0	0	0.0	0	0	0	0	0	0	0	0.0
52	Kory Jones		2-0	3	1.5	0-0	.000	0-0	.000	0-0	.000	0	0	0	0.0	0	0	0	0	0	0	0	0.0
_	Team											56	54						5				
	Total		32	6450		794-1861		235-699		446-620	.719	324			34.8	594	15	398	370			2269	70.9
	Opponents		32	6449		787-1756	.448	213-648	.329	418-615	.680	277	818	1095	34.2	621	12	376	450	123	173	2205	68.9
					D. 7					5 .										_			
	AM STATISTIC	<u>S</u>			.RIZ <b>269</b>	OF 220			_	Date		ppone								Scor			Att.
	CORING Points per game				209 70.9	220 68				11/07/18				APTIS	T			W		90-6			749
	Scoring margin				+2.0	00	.5			11/11/18 11/14/18		AL PO TEP	JLΥ					W		82-6 79-4			995 651
	ELD GOALS-AT	Т		794-1		787-175	6			11/19/18		lowa	St					W		79 <del>-4</del> 71-6			400
	ield goal pct				427	.44				11/20/18		Gonz						L		74-9			400
3 F	POINT FG-ATT			235-		213-64				11/21/18		Aubu	•					L		57-7			400
	-point FG pct				336	.32				11/29/18	G	A. SO	UTHE	RN				W	•	100-7	70		486
	-pt FG made per			440	7.3		.7			12/02/18		UCon						W		76-7			603
_	REE THROWS-A	AT I		446-	620 719	418-61 .68				12/06/18		TAH V		Υ				W		80-6			724
	ree throw pct -Throws made p	er name			13.9	13				12/9/18 12/15/18		: Alaba AYLOI						L		73-7 49-5			581 058
	EBOUNDS	or game			115	109				12/19/18		ONTA						L W		49-3 61-4			925
	Rebounds per ga	me			34.8	34				12/22/18		C DAV						W		70-6			576
F	Rebounding marg	gin			+0.6		-			01/03/19		OLOR						W		64-5			511
	SSISTS				398	37			*	01/05/19	U	TAH						Wo		84-8			764
	ssists per game JRNOVERS				12.4 370	11 45				01/09/19		Stanf						W		75-7	_	_	909
	urnovers per ga	me			370 11.6	14				01/12/19 01/17/19		Califo						W		87-6 54-5			868 032
	urnover margin	1110			+2.5		-			01/17/19		REGO						L W		34-3 82-7			410
	ssist/turnover ra	tio			1.1	0	.8			01/24/19				Californ	iia			L		57-8			125
	TEALS				165	17				01/26/19		UCLA						L		69-9			164
	Steals per game				5.2		.4			01-31-19	at	Arizo	na Sta	ate				Lo		88-9			731
	OCKS				73	12				02/07/19		ASHI						L		60-6			732
	Blocks per game			233	2.3 645	3 1093	.8 85			02/09/19			NGTC	N ST.				L		55-6			145 478
	lome games-Avo	g/Game		17-13		11-928				02/14/19 02/17/19		Utah Color	ado					L L		76-8 60-6			478 899
	leutral site-Avg/0			0	-	4-180				02/17/19		ALIFO						W		76-5			737
	· ·									02/24/19		TANF						W		70-5			859
	ore by Periods		st 2n			<u>otals</u>			*	02/28/19		Orego						W		74-7	2	5	468
	zona		33 121			2269				03/02/19		Orego						L		47-7			339
Оp	ponents	100	00 118	4 2	1 2	2205				03/09/19		RIZON			.:-			L		64-7		14	291
										03/13/19	VS	5 South	nern (	Califorr	ııa			L		65-7	Q		0

<sup>\* -</sup> Conference game

### **CONFERENCE STATS**

Home games-Avg/Game Neutral site-Avg/Game

Score by Periods Arizona

Opponents

9-13942

17

21

OT Totals

1242

1275

1st 2nd

559 666

563 691

9-8665 0-0

	RECO	RD:	8-10				VERALL HOME								NEU	IEUTRAL						
	ALL GA	AMES				8-10			5-4			3-6			0	-0		_				
	CONFE	RENC	E			8-10			5-4			3-6			0	-0						
	NON-C	ONFE	RENC	Έ		0-0			0-0			0-0			0	-0						
					Total		3-Poir		F-Thro			Rebou										
##	Player	gp-gs	min	avg	fg-fga	fg%		3fg%	ft-fta	ft%	off	def	tot	avg	pf	dq	а		blk	stl	pts	avg
02	Brandon Williams	12-8	321	26.8	41-98	.418	17-43	.395	41-49	.837	1	25	26	2.2	25	2	36	25	4	9	140	11.7
05	Brandon Randolph	18-18	524	29.1	67-202	.332	18-68	.265	28-43	.651	16	45	61	3.4	44	0	19	20	2	9	180	10.0
10	Ryan Luther	18-13	489	27.2	63-150	.420	32-86	.372	19-25	.760	34	43	77	4.3	48	2	28	24	2	16	177	9.8
04	Chase Jeter	16-13	387	24.2	59-112	.527	0-0	.000	36-55	.655	38	61	99	6.2	45	4	12	19	6	5	154	9.6
03	Dylan Smith	18-13			52-141	.369	32-79	.405	19-23	.826	3	55	58	3.2	43	3	23	31	1		155	8.6
12	Justin Coleman	18-17			44-137	.321	21-64	.328	40-53	.755	6	50	56	3.1	32	1	76	43			149	8.3
11	Ira Lee	18-4		19.9		.626	0-1	.000	26-44	.591	33	46	79	4.4	44	0	7	15	17	3	140	7.8
23	Alex Barcello	16-0		11.3		.382	9-33	.273	13-15	.867	2	16	18	1.1	21	0	8	6	0	6	64	4.0
24	Emmanuel Akot	4-4	80	20.0	7-13	.538	1-2	.500	0-0	.000	1	8	9	2.3	7	0	6	5	1	1	15	3.8
01	Devonaire Doutrive	18-0	228	12.7	21-51	.412	7-16	.438	16-26	.615	28	39	67	3.7	25	0	14	14	0	12	65	3.6
55	Jake DesJardins	5-0	13	2.6	0-1	.000	0-0	.000	3-8	.375	0	1	1	0.2	4	0	0	0	1	2	3	0.6
54	Matt Weyand	2-0	3	1.5	0-0	.000	0-0	.000	0-0	.000	0	0	0	0.0	0	0	0	0	0	0	0	0.0
52	Kory Jones	1-0	2	2.0	0-0	.000	0-0	.000	0-0	.000	0	0	0	0.0	0	0	0	0	0	0	0	0.0
02	Team					.000		.000		.000	35	29	64	0.0	Ŭ	Ŭ		3	Ŭ	Ŭ		0.0
_		18	3650		432-1051	111	137-392	240	241-341	.707	197	418	615	34.2	338	12	229	205	34	02	1242	69.0
	Total																					
	Opponents	18	3650		446-957	.466	126-347	.363	257-357	.720	146	466	612	34.0	336	5	226	246	81	103	12/5	70.8
ТС	AM STATISTICS		٨	RIZ	OF	)D			Date	0	nnon	nt.							Scor	-0		Λ++
	CORING			242	127			*			ppone								Scor			Att.
	oints per game			9.0	70				01/03/19 01/05/19		OLOR TAH	ADO					W		64-5 84-8			511 764
_	coring margin			-1.8	10	.0			01/05/19		⊤A⊓ :Stanf	ord					Wo		04-0 75-7			704 909
	ELD GOALS-ATT		432-1		446-95	57			01/09/19		Califo						W		75-7 87-6			909 868
	ield goal pct			411	.46				01/12/19		REGO						W L		67-0 54-5			000
	POINT FG-ATT		137-		126-34				01/17/19		REGO						W		82-7			410
	-point FG pct			349	.36				01/13/13		South			nia			VV L		57-8			125
	-pt FG made per game			7.6		.0			01/24/19		UCL/		allion	iia			L		69-9			164
	EE THROWS-ATT		241-		257-35				01-31-19		Arizo		ato.				Lo		88-9			731
F	ree throw pct			707	.72	20			02/07/19		/ASHII						L	-	60-6	-		732
F	-Throws made per game		1	3.4	14	.3			02/09/19		/ASHII						L		55-6			145
RE	BOUNDS		(	615	61	12			02/14/19		Utah						L		76-8			478
R	ebounds per game		3	34.2	34	.0			02/17/19		Color	ado					L		60-6			899
R	ebounding margin		+	0.2		-			02/21/19	C	ALIFO	RNIA					W		76-5	1	13	737
AS	SISTS		:	229	22	26			02/24/19		TANF						W		70-5	4		859
	ssists per game			2.7	12			*	02/28/19	at	Oreg	on St.					W		74-7	2		468
TU	RNOVERS			205	24			*	03/02/19	at	Orego	on					L		47-7	3	11	339
	urnovers per game			1.4	13	.7		*	03/09/19		RIZON		ATE				L		64-7	2	14	291
	urnover margin			2.3	_	-																
	ssist/turnover ratio			1.1		.9		* -	Conference	ce gam	ie											
	EALS			92	10																	
	teals per game			5.1		.7																
	OCKS			34		31																
	locks per game		100	1.9		.5																
	TENDANCE		125		7798																	

### **TEAM HIGHS AND LOWS**

### **ARIZONA HIGHS**

POINTS	100		GA. SOUTHERN (11/29/18)
	90		HOUSTON BAPTIST (11/07/18)
	88		at Arizona State (01-31-19)
	87		at California (01/12/19)
	84		UTAH (01/05/19)
FIELD GOALS MADE	35		GA. SOUTHERN (11/29/18)
	32		at California (01/12/19)
	32		CAL POLY (11/11/18)
FIELD GOAL ATTEMPTS	72		at Southern California (01/24/19)
	70		at Alabama (12/9/18)
	70		CAL POLY (11/11/18)
FIELD GOAL PERCENTAGE		(32-57)	at California (01/12/19)
	.509	(27-53)	UTAH (01/05/19)
3 PT FIELD GOALS MADE	14		at Arizona State (01-31-19)
	13		OREGON ST. (01/19/19)
3 PT FG ATTEMPTS	31		CALIFORNIA (02/21/19)
	28		at Arizona State (01-31-19)
	28		BAYLOR (12/15/18)
	28		vs Iowa St. (11/19/18)
3 PT FG PERCENTAGE	.583	(7-12)	at Stanford (01/09/19)
	.545	(12-22)	UTAH VALLEY (12/06/18)
FREE THROWS MADE	28		HOUSTON BAPTIST (11/07/18)
	25		vs Gonzaga (11/20/18)
FREE THROW ATTEMPTS	36		HOUSTON BAPTIST (11/07/18)
	30		UTAH (01/05/19)
	30		vs Gonzaga (11/20/18)
FREE THROW PERCENTAGE	.889	(16-18)	at Stanford (01/09/19)
	.882	(15-17)	at California (01/12/19)
REBOUNDS	50		HOUSTON BAPTIST (11/07/18)
	43		CAL POLY (11/11/18)
ASSISTS	22		GA. SOUTHERN (11/29/18)
	21		CALIFORNIA (02/21/19)
STEALS	11		at UCLA (01/26/19)
	9		OREGON ST. (01/19/19)
BLOCKED SHOTS	7		at California (01/12/19)
	6		vs Southern California (03/13/19)
	6		UTEP (11/14/18)
TURNOVERS	20		WASHINGTON (02/07/19)
	19		vs Auburn (11/21/18)
FOULS	26		at Arizona State (01-31-19)
	25		at Utah (02/14/19)

### **ARIZONA LOWS**

POINTS	47		at Oregon (03/02/19)
	49		BAYLOR (12/15/18)
	54		OREGON (01/17/19)
	55		WASHINGTON ST. (02/09/19)
	57		vs Auburn (11/21/18)
	57		at Southern California (01/24/19)
FIELD GOALS MADE	15		at Oregon (03/02/19)
	19		BAYLOR (12/15/18)
	19		OREGON (01/17/19)
	19		WASHINGTON ST. (02/09/19)
FIELD GOAL ATTEMPTS	47		vs Auburn (11/21/18)
	48		at Oregon (03/02/19)
	48		ARIZONA STATE (03/09/19)
FIELD GOAL PERCENTAGE	.278	(20-72)	at Southern California (01/24/19)
	.311	(19-61)	
3 PT FIELD GOALS MADE	2	,	MONTANA (12/19/18)
	3		at UConn (12/02/18)
3 PT FG ATTEMPTS	12		MONTANA (12/19/18)
	12		at Stanford (01/09/19)
3 PT FG PERCENTAGE	.167	(2-12)	MONTANA (12/19/18)
	.176	(3-17)	at UConn (12/02/18)
FREE THROWS MADE	2	( /	BAYLOR (12/15/18)
, , , , , , , , , , , , , , , , ,	4		at Colorado (02/17/19)
FREE THROW ATTEMPTS	6		BAYLOR (12/15/18)
	9		vs Auburn (11/21/18)
	9		at Alabama (12/9/18)
FREE THROW PERCENTAGE	.333	(2-6)	BAYLOR (12/15/18)
	.400	(4-10)	at Colorado (02/17/19)
REBOUNDS	19	( /	BAYLOR (12/15/18)
1125001150	24		at Colorado (02/17/19)
ASSISTS	3		vs Gonzaga (11/20/18)
,1001010	7		at Oregon (03/02/19)
STEALS	Ó		STANFORD (02/24/19)
STERES	1		UC DAVIS (12/22/18)
BLOCKED SHOTS	ō		CAL POLY (11/11/18)
DECERED SHOTS	0		vs Gonzaga (11/20/18)
	0		vs Auburn (11/21/18)
	0		at Stanford (01/09/19)
	0		at Arizona State (01-31-19)
	0		WASHINGTON ST. (02/09/19)
TURNOVERS	6		UTEP (11/14/18)
TORNOVERS	6		GA. SOUTHERN (11/29/18)
FOULS	12		vs Iowa St. (11/19/18)
10013	12		MONTANA (12/19/18)
	12		HONTON (12/13/10)

### **OPPONENT HIGHS**

POINTS	95		at Arizona State (01-31-19)
	91		vs Gonzaga (11/20/18)
	90		at UCLA (01/26/19)
	83		at Utah (02/14/19)
	81		UTAH (01/05/19)
FIELD GOALS MADE	34		vs Gonzaga (11/20/18)
	33		at UCLA (01/26/19)
FIELD GOAL ATTEMPTS	69		HOUSTON BAPTIST (11/07/18)
	65		at Southern California (01/24/19)
FIELD GOAL PERCENTAGE	.579	(33-57)	at UCLA (01/26/19)
	.566	(30-53)	UTAH (01/05/19)
3 PT FIELD GOALS MADE	11		UTAH (01/05/19)
	10		at Utah (02/14/19)
	10		at Southern California (01/24/19)
	10		CAL POLY (11/11/18)
3 PT FG ATTEMPTS	29		vs Gonzaga (11/20/18)
	26		CALIFORNIA (02/21/19)
	26		UTAH VALLEY (12/06/18)
	26		vs Auburn (11/21/18)
3 PT FG PERCENTAGE	.524	(11-21)	UTAH (01/05/19)
	.500	(10-20)	at Southern California (01/24/19)
FREE THROWS MADE	26		at Arizona State (01-31-19)
	25		at Oregon St. (02/28/19)
FREE THROW ATTEMPTS	35		at Arizona State (01-31-19)
	31		at Oregon St. (02/28/19)
FREE THROW PERCENTAGE	.900	(9-10)	MONTANA (12/19/18)
	.875	(14-16)	at Colorado (02/17/19)
REBOUNDS	51		at Southern California (01/24/19)
	51		BAYLOR (12/15/18)
ASSISTS	22		vs Gonzaga (11/20/18)
	21		at UCLA (01/26/19)
STEALS	11		at Oregon (03/02/19)
	9		WASHINGTON (02/07/19)
BLOCKED SHOTS	8		at Stanford (01/09/19)
	7		at Oregon St. (02/28/19)
	7		at Southern California (01/24/19)
	7		OREGON ST. (01/19/19)
TURNOVERS	22		UTEP (11/14/18)
	20		BAYLOR (12/15/18)
FOULS	30		HOUSTON BAPTIST (11/07/18)
	26		UTEP (11/14/18)

### **OPPONENT LOWS**

POINTS	42		MONTANA (12/19/18)
	46		UTEP (11/14/18)
	51		CALIFORNIA (02/21/19)
	54		STANFORD (02/24/19)
	56		COLORADO (01/03/19)
FIELD GOALS MADE	14		MONTANA (12/19/18)
	16		UTEP (11/14/18)
FIELD GOAL ATTEMPTS	43		at Colorado (02/17/19)
	43		at Oregon St. (02/28/19)
FIELD GOAL PERCENTAGE	.269	(14-52)	
	.304	(17-56)	
3 PT FIELD GOALS MADE	1	,	at Stanford (01/09/19)
	3		GA. SOUTHERN (11/29/18)
3 PT FG ATTEMPTS	8		at Stanford (01/09/19)
	11		UC DAVIS (12/22/18)
3 PT FG PERCENTAGE	.125	(1-8)	at Stanford (01/09/19)
	.167	(3-18)	GA. SOUTHERN (11/29/18)
	.167	(4-24)	
FREE THROWS MADE	5	,	CAL POLY (11/11/18)
	8		at UConn (12/02/18)
	8		OREGON (01/17/19)
	8		at Southern California (01/24/19)
	8		STANFORD (02/24/19)
FREE THROW ATTEMPTS	9		CAL POLY (11/11/18)
	10		MONTANA (12/19/18)
FREE THROW PERCENTAGE	.407	(11-27)	
	.500	(10-20)	
REBOUNDS	19	(10 20)	at Oregon St. (02/28/19)
1125001150	26		UTAH VALLEY (12/06/18)
	26		UTAH (01/05/19)
ASSISTS	7		COLORADO (01/03/19)
, 1001010	7		at California (01/12/19)
	7		CALIFORNIA (02/21/19)
STEALS	2		CAL POLY (11/11/18)
STERES	3		GA. SOUTHERN (11/29/18)
	3		UC DAVIS (12/22/18)
	3		COLORADO (01/03/19)
	3		at Southern California (01/24/19)
	3		WASHINGTON ST. (02/09/19)
BLOCKED SHOTS	0		HOUSTON BAPTIST (11/07/18)
DEGCKED SHOTS	0		CAL POLY (11/11/18)
TURNOVERS	3		at Oregon (03/02/19)
IONIVOVENS	8		UC DAVIS (12/22/18)
	8		at Oregon St. (02/28/19)
FOULS	11		at Colorado (02/17/19)
IOULS	14		at Alabama (12/9/18)
	14		at Miapailla (12/9/10)

### **GAME-BY-GAME COMPARISON**

Opponent	1st	2nd	Score	Mar	Total FG	FG Pct	3-Pointers	3FG Pct	Free Throws	FT Pct	Rebo	unds	Assist	T/Over	Block	Steal	Fouls
HOUSTON BAPTIST	33/24	57/36	90-60	+30	28-57/22-69	.491/.319	6-22/5-22	.273/.227	28-36/11-27	.778/.407	50/39	+11	13/8	13/12	3/0	6/5	20/30
CAL POLY	41/34	41/27	82-61	+21	32-70/23-60	.457/.383	9-23/10-25	.391/.400	9-14/5-9	.643/.556	43/33	+10	16/9	7/17	0/0	8/2	17/17
UTEP	34/23	45/23	79-46	+33	29-59/16-48	.492/.333	4-16/4-13	.250/.308	17-29/10-16	.586/.625	36/35	+1	12/9	6/22	6/1	8/4	18/26
Iowa St.	27/36	44/30	71-66	+5	24-59/26-62	.407/.419	8-28/4-24	.286/.167	15-18/10-13	.833/.769	34/40	(6)	10/12	10/14	2/4	8/8	12/16
Gonzaga	45/37	29/54	74-91	(17)	21-51/34-64	.412/.531	7-23/9-29	.304/.310	25-30/14-21	.833/.667	31/36	(5)	3/22	16/12	0/4	5/8	19/22
Auburn	22/28	35/45	57-73	(16)	20-47/27-50	.426/.540	10-25/9-26	.400/.346	7-9/10-15	.778/.667	25/30	(5)	9/10	19/15	0/2	3/4	22/19
GA. SOUTHERN	45/32	55/38	100-70	+30	35-69/25-64	.507/.391	8-27/3-18	.296/.167	22-29/17-23	.759/.739	42/34	+8	22/9	6/13	3/3	5/3	19/23
UConn	42/38	34/34	76-72	+4	27-59/28-58	.458/.483	3-17/8-24	.176/.333	19-22/8-13	.864/.615	32/32	-	12/12	14/19	4/5	6/4	15/21
UTAH VALLEY	29/41	51/28	80-69	+11	27-54/23-54	.500/.426	12-22/6-26	.545/.231	14-16/17-24	.875/.708	36/26	+10	16/9	16/13	2/5	3/5	24/17
Alabama	30/39	43/37	73-76	(3)	29-70/26-56	.414/.464	9-24/8-19	.375/.421	6-9/16-28	.667/.571	38/40	(2)	10/11	11/15	4/4	6/5	19/14
BAYLOR	23/20	26/38	49-58	(9)	19-53/22-51	.358/.431	9-28/4-19	.321/.211	2-6/10-20	.333/.500	19/51	(32)	15/10	10/20	3/3	7/7	21/17
MONTANA	22/15	39/27	61-42	+19	24-54/14-52	.444/.269	2-12/5-23	.167/.217	11-17/9-10	.647/.900	40/30	+10	10/8	16/16	5/2	4/6	12/20
UC DAVIS	41/30	29/38	70-68	+2	24-51/26-51	.471/.510	6-18/4-11	.333/.364	16-25/12-20	.640/.600	35/27	+8	10/11	9/8	1/4	1/3	21/24
COLORADO	39/24	25/32	64-56	+8	25-58/19-53	.431/.358	5-18/6-17	.278/.353	9-12/12-14	.750/.857	30/36	(6)	13/7	11/17	3/6	4/3	15/16
UTAH	36/36	36/36	84-81	+3	27-53/30-53	.509/.566	7-18/11-21	.389/.524	23-30/10-14	.767/.714	30/26	+4	15/14	11/18	3/1	5/6	15/22
Stanford	40/38	35/32	75-70	+5	26-63/27-50	.413/.540	7-12/1-8	.583/.125	16-18/15-26	.889/.577	31/35	(4)	14/9	10/19	0/8	4/4	22/21
California	40/28	47/37	87-65	+22	32-57/20-58	.561/.345	8-19/8-23	.421/.348	15-17/17-24	.882/.708	38/28	+10	15/7	12/12	7/1	3/5	20/17
OREGON	23/31	31/28	54-59	(5)	19-52/22-57	.365/.386	6-22/7-17	.273/.412	10-15/8-13	.667/.615	40/35	+5	9/11	14/9	1/6	5/7	16/15
OREGON ST.	38/27	44/44	82-71	+11	27-67/25-49	.403/.510	13-27/4-17	.481/.235	15-19/17-23	.789/.739	41/29	+12	17/12	11/15	2/7	9/5	19/22
Southern California	19/36	38/44	57-80	(23)	20-72/31-65	.278/.477	5-25/10-20	.200/.500	12-18/8-14	.667/.571	39/51	(12)	12/19	7/15	3/7	6/3	17/18
UCLA	25/38	44/52	69-90	(21)	22-66/33-57	.333/.579	8-26/9-23	.308/.391	17-25/15-22	.680/.682	30/47	(17)	13/21	9/18	1/3	11/6	20/22
Arizona State	33/36	50/47	88-95	(7)	27-67/30-54	.403/.556	14-28/9-19	.500/.474	20-27/26-35	.741/.743	35/38	(3)	15/18	9/13	0/4	8/5	26/23
WASHINGTON	28/29	32/38	60-67	(7)	20-53/25-49	.377/.510	4-18/7-20	.222/.350	16-23/10-14	.696/.714	32/29	+3	12/12	20/19	3/6	2/9	15/18
WASHINGTON ST.	21/33	34/36	55-69	(14)	19-61/24-53	.311/.453	6-23/9-22	.261/.409	11-20/12-17	.550/.706	39/39	-	8/16	9/12	0/4	6/3	16/22
Utah	32/31	44/52	76-83	(7)	28-62/26-52	.452/.500	8-24/10-24	.333/.417	12-18/21-28	.667/.750	35/33	+2	9/16	7/10	1/4	5/4	25/16
Colorado	28/34	32/33	60-67	(7)	24-54/24-43	.444/.558	8-21/5-14	.381/.357	4-10/14-16	.400/.875	24/31	(7)	14/11	10/15	3/3	8/4	17/11
CALIFORNIA	30/20	46/31	76-51	+25	27-55/17-56	.491/.304	11-31/6-26	.355/.231	11-17/11-16	.647/.688	35/31	+4	21/7	11/12	2/4	6/8	16/20
STANFORD	31/23	39/31	70-54	+16	27-61/21-53	.443/.396	6-20/4-20	.300/.200	10-12/8-11	.833/.727	34/35	(1)	13/13	9/15	1/1	0/5	16/17
Oregon St.	32/35	42/37	74-72	+2	27-54/20-43	.500/.465	8-17/7-18	.471/.389	12-15/25-31	.800/.806	35/19	+16	10/11	13/8	1/7	3/8	24/18
Oregon	31/31	16/42	47-73	(26)	15-48/27-61	.313/.443	8-24/8-22	.333/.364	9-18/11-14	.500/.786	36/36	-	7/9	15/3	2/5	3/11	16/16
ARIZONA STATE	33/33	31/39	64-72	(8)	20-48/25-51	.417/.490	5-19/5-16	.263/.313	19-27/17-25	.704/.680	31/34	(3)	12/13	17/16	1/4	4/7	23/22
Southern California	40/40	25/38	65-78	(13)	23-57/29-60	.404/.483	5-22/8-22	.227/.364	14-19/12-19	.737/.632	39/30	+9	11/10	12/8	6/5	3/6	17/19

Note: Game totals are displayed in the format TEAM/OPPONENT for each category



### MCKALE VEAR-RV-VEAR

<u>MCK</u>	MCKALE YEAR-BY-YEAR						
Year	Games	Record	Total	Avg.			
1972-73	5	4-1	64,975	12,995			
1973-74	15	14-1	184,275	12,285			
1974-75	14	13-1	159,096	11,364			
1975-76	16	16-0	179,523	11,220			
1976-77	16	16-0	199,130	12,446			
1977-78	15	12-3	172,428	11,495			
1978-79	15	13-2	174,831	11,655			
1979-80	16	10-6	181,428	11,339			
1980-81	17	10-7	160,651	9,450			
1981-82	14	6-8	115,272	8,234			
1982-83	14	4-10	87,136	6,224			
1983-84	14	7-7	102,163	7,297			
1984-85	15	12-3	163,980	10,932			
1985-86	16	16-0	179,008	11,188			
1986-87	15	10-5	190,800	12,720			
1987-88	19	19-0	252,649	#13,297			
1988-89	14	14-0	190,675	#13,620			
1989-90	14	14-0	190,949	#13,639			
1990-91	17	17-0	235,051	#13,826			
1991-92	16	15-1	222,347	#13,884			
1992-93	15	14-1	208,185	#13,879			
1993-94	15	14-1	209,592	#13,973			
1994-95	14	11-3	199,589	#14,257			
1995-96	16	13-3	228,064	#14,254			
1996-97	14	13-1	199,899	#14,279			
1997-98	15	15-0	217,953	#14,530			
1998-99	14	14-0	200,885	#14,349			
1999-00	17	16-1	246,237	#14,485			
2000-01	15	13-2	217,996	#14,533			
2001-02	13	9-4	189,072	#14,544			
2002-03	15	14-1	218,427	#14,562			
2003-04	15	13-2	218,418	#14,561			
2004-05	16	15-1	232,926	#14,558			
2005-06	14	12-2	204,213	#14,587			
2006-07	16	11-5	227,239	14,202			
2007-08+	17	0-6	241,703	14,218			
2008-09	17	14-3	232,576	13,681			
2009-10	16	11-5	221,047	13,815			
2010-11	17	17-0	232,561	13,680			
2011-12	18	14-4	244,829	13,602			
2012-13	16	14-2	226,505	14,157			
2013-14	18	18-0	258,749	14,375			
2014-15	17	17-0	248,046	14,591			
2015-16	18	17-1	261,748	14,527			
2016-17	16	15-1	230,650	14,410			
2017-18	16	15-1	230,947	14,434			
2018-19	17	12-5	233,645	13,744			
Totals	713	+603-110	9,464,217	13,296			
		(.846)					

### # Full Capacity

+11 victories were vacated due to NCAA infractions. Actual on-court record was 11-6. Facility win/loss record and winning percentage reflects those vacated victories.

## **MCKALE CENTER**

46TH SEASON » 603-110 (.846) OVERALL

Season	Overall	Pac-12
2009-10	11-5	6-3
2010-11	17-0	9-0
2011-12	14-4	7-2
2012-13	14-2	7-2
2013-14	18-0	9-0
2014-15	17-0	9-0
2015-16	17-1	8-1
2016-17	15-1	8-1
2017-18	15-1	8-1
2018-19	12-5	5-4
Total	149-19	76-14
	(.887)	(.844)

### RECORD HOMECOURT STREAKS

Arizona is the only school in the nation to have two homecourt winning streaks rank among the top 10 in NCAA  $\,$ Division I history. UA's 81-game win streak in Bear Down Gym from 1945-51 ranks fifth, while the 71-game win streak in McKale Center from 1987-92 ranks 10th.

### LONGEST NCAA HOMECOURT WIN STREAKS

Wins	School	Years
129	Kentucky	1943-55
99	St. Bonaventure	1948-61
98	UCLA	1970-76
86	Cincinnati	1957-64
81	Arizona	1945-51
81	Marquette	1967-73
80	Lamar	1978-84
75	Long Beach State	1968-74
72	UNLV	1974-78
71	Arizona	1987-92

### LONGEST UA HOMECOURT WIN STREAKS

Years
1945-195
1987-199
2013-201
1975-197
1997-199
1913-191

### HOME RECORD UNDER MILLER | PAC-12'S TOP HOME COURT DEFENSE

Since the start of the 2010-11 season, Arizona has compiled a 127-9 record at McKale Center for a .933 winning percentage that ranks in the top ten nationally and first in the Pac-12. That timeframe includes three undefeated home seasons in 2010-11, 2013-14 and 2014-15.

### PAC-12 HOME-COURT WINNING PERCENTAGE SINCE 2011 (ENTERING THE 2018-19 SEASON)

	(1111	- I I I I I I I I I I I I I I I I I I I	L/130/11/
	School	Record	Win Pct.
1.	Arizona	127-9	.933
2.	Oregon	132-21	.863
3.	UCLA	118-21	.849
4.	Colorado	113-22	.837
5.	Stanford	105-34	.756
6.	Utah	104-33	.759
7.	California	103-39	.725
8.	Washington	101-40	.716
9.	Arizona State	95-42	.693
10.	Oregon State	91-48	.655
11.	USC	85-49	.634
12.	Washington State	77-53	.592

### MORE ON MCKALE

- Led Pac-12 in attendance in last 33 consecutive seasons
- Ranked in Top 25 in NCAA in attendance in last 32 straight years
- \$30 million dollar renovation completed during 2014-15 season By the end of the 2015-16 season. total attendance in 44 seasons stood at 8,792,556
- UA has posted 12 undefeated seasons at home
- Hosted NCAA Tournament Regionals in 1974 and 1980, first and second rounds on ten different occasions and played host to the 2011 NCAA Tournament second and third rounds.



### THE MILLER FILE

Date of Birth: Nov. 17, 1968 Hometown: Beaver Falls, Pa. Education: Pittsburgh '92 (B.A.)

Hired at Arizona: April 7, 2009 Career Record: 384-136 (.738) Record at Arizona: 264-89 (.748) Pac-12 Record: 129-51 (.717)

Playing Experience: Pittsburgh, 1987-91

### Coaching Experience

Wisconsin, assistant coach - 1992-93 Miami (Ohio), assistant coach - 1993-95 Pittsburgh, assistant coach - 1995-96 N.C. State, associate head coach - 1996-2001 Xavier, associate head coach - 2001-04 Xavier, head coach - 2004-09 Arizona, head coach - 2009-present

### **Coaching Honors**

NABC District 10 Coach of the Year - 2008 Atlantic-10 Coach of the Year - 2008 Pac-10 Coach of the Year - 2011 NABC District 20 Coach of the Year - 2011, 2014 Pac-12 Coach of the Year - 2014 USBWA District IX Coach of the Year - 2014 Jim Phelan Award finalist - 2015 USA Basketball National Co-Coach of the Year - 2015 Pac-12 Coach of the Year - 2017

### MILLER'S CAREER RECORD

Year	w	- 1	Pct.	Postseason
				. 0515045011
Xavier				
2004-05	17	12	.586	
2005-06	21	11	.656	NCAA 1st Rd.
2006-07	25	9	.735	NCAA 2nd Rd.
2007-08	30	7	.811	NCAA Elite Eight
2008-09	27	8	.771	NCAA Sweet 16
Total	120	47	.719	Four apps.
Arizona				
2009-10	16	15	.516	
2010-11	30	8	.789	NCAA Elite Eight
2011-12	23	12	.657	NIT 1st Rd.
2012-13	27	8	.771	NCAA Sweet 16
2013-14	33	5	.868	NCAA Elite Eight
2014-15	34	4	.895	NCAA Elite Eight
2015-16	25	9	.735	NCAA 1st Rd.
2016-17	32	5	.865	NCAA Sweet 16
2017-18	27	8	.771	NCAA 1st Rd.
2018-19	17	15	.548	
Total	264	89	.748	Seven apps.
Head Coad	h Total			
Total	384	136	.738	11 apps.

## **SEAN MILLER**

### **HEAD COACH » 10TH SEASON (PITTSBURGH '92)**

### MILLER AMONG ELITE FEW WITH NO LOSING SEASONS AS A HEAD COACH

In 14 seasons as a Division I head coach, Sean Miller has yet to suffer through a losing season, making him one of just seven current Division I head coaches with at least 10 years of experience who can make that claim. He is the only Pac-12 head coach on the list.

NO LOSING SEASONS, CURRENT DIVISION I HEAD COACHES WITH AT LEAST 10 SEASONS EXPERIENCE  $Mike\ Anderson\ (Arkansas), Jim\ Boeheim\ (Syracuse), Jamie\ Dixon\ (TCU), Mark\ Few\ (Gonzaga), Tom\ Izzo\ (Mlchigan\ State), \textbf{Sean}$ Miller (Arizona), Roy Williams (North Carolina)

### A HISTORY OF GOLD MEDALS WITH TEAM USA AS A PLAYER AND A COACH

Sean Miller led Team USA to a gold medal to the 2015 FIBA U-19 World Championships as head coach with a roster that included Arizona Wildcat Allonzo Trier. This came one summer after he helped guide the U.S. U-18 National Team to a gold medal at the FIBA Americas Championship as an assistant coach. The pair of gold medals he has earned as a coach are team with a third that he won one as a player at the 1991 World University Games in England.

### MILLER AMONG NATION'S ELITE AT ADVANCING IN NCAA TOURNAMENT

Head coach Sean Miller has directed Arizona to its 18th Sweet 16 appearance in 2017, marking the program's fourth Sweet 16 appearance in the last five seasons. He led Xavier to Sweet 16 appearances in 2008 and 2009, giving him seven for his career. Since 2008, Miller is one of five coaches nationally to lead a team to seven Sweet 16 berths. He also has a 15-2 (.882) career record in the NCAA Tournament against lower-seeded teams.

### **SWEET 16 APPEARANCES SINCE 2008**

1.	John Calipari (Memphis/Kentucky)	8
	Bill Self (Kansas)	8
3.	Sean Miller (Xaver/Arizona)	7
	Tom Izzo (Michigan State)	7
	Roy Williams (North Carolina)	7
6.	Mike Krzyzewski (Duke)	7

### **GRADUATION AND FOCUS ON ACADEMICS**

Kadeem Allen, the lone senior on the 2016-17 roster, extended the program's impressive graduation streak. All 20 of the UA seniors who have completed their eligibility under Sean Miller has earned their college diploma. The impressive streak extends beyond Arizona for Sean Miller. Every one of the 37 college seniors that have played for Miller at Xavier or Arizona have fulfilled the requirements for their undergraduate degrees.

#### MILLER'S NBA DRAFT PICKS MILLER'S ALL-AMERICANS

2009

Derrick Brown, 40th overall to Charlotte

2011

Derrick Williams, 2nd overall to Minnesota

Solomon Hill, 23rd overall to Indiana Grant Jerrett, 40th overall to Oklahoma City (via Portland)

Aaron Gordon, 4th overall to Orlando Nick Johnson, 42nd overall to Houston

2015

Stanley Johnson, 8th overall to Detroit

Lauri Markkanen, 7th overall to Chicago (via Minnesota)

Rondae Hollis-Jefferson, 23rd overall to Brooklyn (via Portland)

Kadeem Allen, 53rd overall to Boston

2018

Deandre Ayton, 1st overall to Phoenix

### MILLER ON UA COACHING **WINS LIST**

1.	Lute Olson (1983-2007)	589
2.	Fred Enke (1925-61)	509
3.	Sean Miller (2009-present)	264
4.	Fred Snowden (1972-82)	167
5.	Bruce Larson (1961-72)	136

### **UA COACHES, AVERAGE** WINS PER SEASON

(After the 2018-19 season)

1.	Sean Miller (2009-present)	26.4
2.	Lute Olson (1983-2007)	24.5
3.	Fred Snowden (1972-82)	16.7
4.	Fred Enke (1925-61)	14.1
5.	Bruce Larson (1961-72)	12.4
(Mini	mum four coacons at Arizona)	

(Minimum four seasons at Arizona)

Derrick Williams, 1st (Wooden)/2nd (AP, USBWA, NABC, Sporting News)

Nick Johnson, 1st (Sporting News, NABC, USBWA, Wooden)/2nd (AP) Aaron Gordon, 3rd (Sporting News)

2015

Stanley Johnson, 3rd (NABC)

Lauri Markkanen, 3rd (AP, USA Today, NABC & Sporting News)

Deandre Ayton, 1st (Consensus) Allonzo Trier, HM (AP)

### **WINNING IN THE PAC-12**

Win	ning percentage in Pac-12 games, min	imum 6 season
1.	John Wooden (27 seasons)	810
2.	Lute Olson (24 seasons)	764
3.	Jim Harrick (8 seasons)	743
4.	Sean Miller (9+ seasons)	717
5	Pete Newell (6 seasons)	708

### MILLER VS. THE PAC

Arizona State	15-7
California	15-4
Colorado	15-6
Oregon	10-9
Oregon State	14-4
Stanford	18-0
UCLA	12-11
USC	13-6
Utah	13-2
Washington	10-7
Washington State	13-3
(Includes tenure as head coach at Arizona & X	'avier)

### **THE 2018-19 ARIZONA WILDCATS**

No.	Name	Pos	Height	Weight	Year	Previous School	Hometown
1	Devonaire Doutrive	G	6-5	175	Fr.	Birmingham HS (Calif.)	Dallas, Texas
2	Brandon Williams	G	6-2	190	Fr.	Crespi Carmelite HS	Los Angeles, Calif.
3	Dylan Smith	G	6-5	170	R-Jr.	UNC Asheville	Mobile, Ala.
4	Chase Jeter	C	6-10	230	R-Jr.	Duke University	Las Vegas, Nev.
5	Brandon Randolph	G	6-6	175	So.	Westtown School (Pa.)	Yonkers, N.Y.
10	Ryan Luther	F	6-9	225	Sr.	University of Pittsburgh	Gibsonia, Pa.
11	Ira Lee	F	6-7	235	So.	Crossroads School	Los Angeles, Calif.
12	Justin Coleman	G	5-10	170	Sr.	Samford University	Birmingham, Ala.
13	Stone Gettings	F	6-9	235	Sr.	Cornell University	Malibu, Calif.
23	Alex Barcello	G	6-2	180	So.	Corona del Sol HS	Chandler, Ariz.
50	Alex Spence	G	6-6	195	Fr.	Saint Louis Country Day HS	St. Louis, Mo.
52	Kory Jones	G	6-3	170	R-So.	Westfield HS	Herndon, Va.
54	Matt Weyand	F	6-5	190	So.	Mater Dei HS	Irvine, Calif.
55	Jake DesJardins	F	6-6	215	Jr.	Coronado HS	Henderson, Nev.

**BY POSITION** 

(14 Total)

**Head Coach:** Sean Miller (10th Season -- Pittsburgh '92) **Assistant Coaches:** Mark Phelps, Justin Gainey, Danny Peters

**Director of Operations:** Ryan Reynolds

Athletic Trainer: Justin Kokoskie

**Assistant Director of Operations:** Austin Carroll **Strength and Conditioning Coach:** Chris Rounds

### **BY HEIGHT**

6′10″

Chase Jeter

6'9"

Ryan Luther Stone Gettings

6′7″

Ira Lee

6'6"

Jake DesJardins Brandon Randolph Alec Spence

6'5"

Dylan Smith Devonaire Doutrive Matt Weyand

6'3"

**Kory Jones** 

6'2"

Alex Barcello Brandon Williams

5'10"

Justin Coleman

### **BY CLASS**

(14 Total)

Seniors: (3) Centers: (1)
Juniors: (3) Forwards: (5)
Sophomores: (5) Guards: (8)

Freshmen: (3)

### **ALPHABETICAL ROSTER**

		,	<u> </u>		
No.	Name	Pos	Height	Weight	Year
23	Alex Barcello	G	6-2	180	Sophomore
12	Justin Coleman	G	5-10	170	Senior
55	Jake DesJardins	F	6-6	215	Junior
1	<b>Devonaire Doutrive</b>	G	6-5	175	Freshman
13	Stone Gettings	F	6-9	235	Senior
4	Chase Jeter	C	6-10	230	RS-Junior
52	Kory Jones	G	6-3	170	RS-Sophomore
11	Ira Lee	F	6-7	235	Sophomore
10	Ryan Luther	F	6-9	225	Senior
5	Brandon Randolph	G	6-6	175	Sophomore
3	Dylan Smith	G	6-5	170	RS-Junior
50	Alec Spence	G	6-6	195	Freshman
54	Matt Weyand	F	6-5	190	Sophomore
2	Brandon Williams	G	6-2	190	Freshman



## **#23 ALEX BARCELLO**

# SOPHOMORE » GUARD » 6-2 » 180 CHANDLER, ARIZ. (CORONA DEL SOL HS)

- Scored 14 points versus Cal, establishing new Pac-12 career high
- Registered second career double figure scoring game at Utah (2-14-19)
- Scored a career-high 16 points versus Georgia Southern
- Given title of best shooter on the team by head coach Sean Miller
- 2015 and 2017 Arizona Gatorade Player of the Year

### **GAME-BY-GAME**

			To	tal	3-Poir	iters	Free th	rows		Rebou	nds								
Opponent	Date	gs m	n fg-fga	pct	3fg-fga	pct	ft-fta	pct	off	def	tot	avg	pf	а	t/o	blk	stl	pts	avg
HOUSTON BAPTIST	11/07/18	1	5 1-5	.200	1-3	.333	4-4	1.000	0	3	3	3.0	2	2	0	0	0	7	7.0
CAL POLY	11/11/18	1.	2 1-4	.250	0-3	.000	0-0	.000	0	0	0	1.5	3	2	0	0	1	2	4.5
UTEP	11/14/18	1	3 0-0	.000	0-0	.000	0-0	.000	0	2	2	1.7	0	0	1	0	0	0	3.0
vs Iowa St.	11/19/18	5	0-1	.000	0-1	.000	0-0	.000	0	0	0	1.3	2	0	0	0	1	0	2.3
vs Gonzaga	11/20/18	5	0-0	.000	0-0	.000	0-0	.000	0	0	0	1.0	1	0	0	0	0	0	1.8
vs Auburn	11/21/18	2	0-0	.000	0-0	.000	0-0	.000	0	0	0	0.8	0	0	0	0	0	0	1.5
GA. SOUTHERN	11/29/18	1	3 6-10	.600	2-3	.667	2-3	.667	0	1	1	0.9	3	1	0	0	1	16	3.6
at UConn	12/02/18	4	1-1	1.000	0-0	.000	0-0	.000	0	0	0	0.8	0	1	0	0	0	2	3.4
UTAH VALLEY	12/06/18	1	1 1-3	.333	1-2	.500	0-0	.000	0	0	0	0.7	3	0	1	0	0	3	3.3
at Alabama	12/9/18	2	0-0	.000	0-0	.000	0-0	.000	0	0	0	0.6	0	0	0	0	0	0	3.0
BAYLOR	12/15/18	8	0-2	.000	0-1	.000	0-0	.000	0	0	0	0.5	0	1	0	0	0	0	2.7
MONTANA	12/19/18	6	1-1	1.000	0-0	.000	0-0	.000	0	0	0	0.5	1	0	1	0	1	2	2.7
UC DAVIS	12/22/18	6	1-1	1.000	1-1	1.000	0-0	.000	0	1	1	0.5	0	0	1	0	0	3	2.7
COLORADO	01/03/19	8	1-3	.333	0-2	.000	0-0	.000	0	2	2	0.6	0	0	0	0	0	2	2.6
at California	01/12/19	6	3-4	.750	0-1	.000	0-0	.000	0	1	1	0.7	2	0	1	0	0	6	2.9
OREGON	01/17/19	1	1 1-2	.500	1-2	.500	0-0	.000	0	2	2	0.8	1	0	0	0	1	3	2.9
OREGON ST.	01/19/19	1	7 2-5	.400	2-3	.667	0-0	.000	1	0	1	0.8	1	1	0	0	0	6	3.1
at Southern California	01/24/19	1	1 0-5	.000	0-2	.000	0-0	.000	0	3	3	0.9	0	1	0	0	0	0	2.9
at UCLA	01/26/19	1:	2 1-2	.500	1-2	.500	4-4	1.000	0	1	1	0.9	0	1	1	0	1	7	3.1
at Arizona State	01-31-1	1-	4 1-5	.200	1-3	.333	2-4	.500	0	1	1	0.9	4	0	1	0	1	5	3.2
WASHINGTON	02/07/19	1	5 1-1	1.000	0-0	.000	0-0	.000	0	0	0	0.9	1	0	1	0	0	2	3.1
WASHINGTON ST.	02/09/19	1-	4 2-6	.333	0-3	.000	0-0	.000	0	2	2	0.9	1	1	0	0	0	4	3.2
at Utah	02/14/19	1	8 5-8	.625	2-5	.400	0-0	.000	0	1	1	0.9	4	1	0	0	0	12	3.6
at Colorado	02/17/19	7	0-2	.000	0-2	.000	0-0	.000	0	0	0	0.9	1	1	0	0	1	0	3.4
CALIFORNIA	02/21/19	1	3-7	.429	1-5	.200	7-7	1.000	0	2	2	0.9	3	1	0	0	1	14	3.8
STANFORD	02/24/19	8	1-1	1.000	1-1	1.000	0-0	.000	0	0	0	0.9	1	0	0	0	0	3	3.8
at Oregon St.	02/28/19	5	0-1	.000	0-0	.000	0-0	.000	0	0	0	0.9	1	1	0	0	0	0	3.7
at Oregon	03/02/19	6	0-2	.000	0-1	.000	0-0	.000	0	1	1	0.9	0	0	1	0	1	0	3.5
ARIZONA STATE	03/09/19	1	1 0-1	.000	0-1	.000	0-0	.000	1	0	1	0.9	1	0	1	0	0	0	3.4
vs Southern California	03/13/19	Ę	0-1	.000	0-1	.000	0-0	.000	0	1	1	0.9	2	0	0	0	0	0	3.3
Totals		0 28	8 33-84	.393	14-48	.292	19-22	.864	2	24	26	0.9	38	15	10	0	10	99	3.3

Games played: 30 Minutes/game: 9.6 Points/game: 3.3 FG Pct: 39.3 3FG Pct: 29.2 FT Pct: 86.4 Rebounds/game: 0.9 Assists/game: 0.5 Turnovers/game: 0.3 Assist/turnover ratio: 1.5 Steals/game: 0.3

### **SEASON HIGHS**

Dainta	16 Carraia Cauthana (11 20 10)
	16 vs. Georgia Southern (11-29-18)
Total Rebounds	3 (2x) last time at USC (1-24-19)
Offensive Rebs	1 (2x) last time vs. Arizona State (3-9-19)
Defensive Rebs	3 (2x) last time at USC (1-24-19)
Field Goals	6 vs. Georgia Southern (11-29-18)
Field Goal Att	
3-Point Field Goals	2 (3x) last time at Utah (2-14-19)
3-Point Field Goal Att	5 (2x) last time vs. California (2-21-19)
Free Throws	7 vs. California (2-21-19)
Free Throw Att	7 vs. California (2-21-19)
Assists	2 (2x) last time vs. Cal Poly (11-11-18)
Blocks	N/A
Steals	
Minutes	18 (2x) last time vs. California (2-21-19)

### **CAREER HIGHS**

Points	
Total Rebounds	5 vs. UMBC (11-12-17)
Offensive Rebs	1 (3x) last time vs. Oregon State (1-19-19)
Defensive Rebs	4 vs. UMBC (11-12-17)
Field Goals	6 vs. Georgia Southern (11-29-18)
Field Goal Att	10 vs. Georgia Southern (11-29-18)
3-Point Field Goals	3 vs. Long Beach State (11-29-17)
3-Point Field Goal Att	5 at Utah (2-14-19)
Free Throws	7 vs. California (2-21-19)
Free Throw Att	7 vs. California (2-21-19)
Assists	6 vs. UMBC (11-12-17)
Blocks	N/A
Steals	
Minutes	


### **SPECIALTY STATS**

SeasonCareerDouble-digit scoring games34Led UA in assists01Led UA in steals01

### **CONFERENCE CAREER STATS**

			Total		3-Point		F-Throw	/S		Rebo	unds								Scori	ng
Season	gp-gs	min/avg	fg-fga	pct	fg-fga	pct	ft-fta	pct	off	def	tot	avg	pf	fo	ast	to	blk	stl	pts	avg
2017-18	9-0	40/4.4	4-9	.444	0-2	.000	1-2	.500	0	3	3	0.3	10	0	1	3	0	1	9	1.0
2018-19	16-0	181/11.3	21-55	.382	9-33	.273	13-15	.867	2	16	18	1.1	21	0	8	6	0	6	64	4.0
TOTAL	25-0	221/8.8	25-64	.391	9-35	.257	14-17	.824	2	19	21	0.8	31	0	9	9	0	7	73	2.9

			Total		3-Point		F-Throw	/S		Rebo	unds								Scori	ng	
Season	gp-gs	min/avg	fg-fga	pct	fg-fga	pct	ft-fta	pct	off	def	tot	avg	pf	fo	ast	to	blk	stl	pts	avg	
2017-18	21-0	202/9.6	18-46	.391	8-26	.308	6-8	.750	3	19	22	1.0	26	0	20	8	0	3	50	2.4	
2018-19	30-0	288/9.6	33-84	.393	14-48	.292	19-22	.864	2	24	26	0.9	38	0	15	10	0	10	99	3.3	
TOTAL	51-0	490/9.6	51-130	.392	22-74	.297	25-30	.833	5	43	48	0.9	64	0	35	18	0	13	149	2.9	



## **#12 JUSTIN COLEMAN**

# SENIOR » GUARD » 5-10 » 170 BIRMINGHAM, ALA. (SAMFORD UNIVERSITY)

- Started 30 games for Arizona this season; 1st on team with 120 assists
- Posted a season-high nine assists at Arizona State; Played career-high 44 minutes
- All-Tournament Team selection at Maui Invitational; Averaged 20.7 PPG in tourney
- Voted captain for the season by his teammates and coaches
  - Second Team All-Southern Conference last season

### **GAME-BY-GAME**

				Total		3-Point	ers	Free th	rows		Rebou	nds								
Opponent	Date	gs	min	fg-fga	pct	3fg-fga	pct	ft-fta	pct	off	def	tot	avg	pf	а	t/o	blk	stl	pts	avg
HOUSTON BAPTIST	11/07/18	*	25	3-4	.750	0-0	.000	2-2	1.000	0	3	3	3.0	2	2	4	0	2	8	8.0
CAL POLY	11/11/18	*	23	1-7	.143	1-3	.333	0-0	.000	0	1	1	2.0	2	3	0	0	1	3	5.5
UTEP	11/14/18	*	26	3-8	.375	0-3	.000	1-3	.333	0	3	3	2.3	3	4	1	0	0	7	6.0
vs Iowa St.	11/19/18	*	34	7-13	.538	4-8	.500	0-0	.000	0	1	1	2.0	0	3	1	0	1	18	9.0
vs Gonzaga	11/20/18	*	32	7-12	.583	6-9	.667	8-8	1.000	1	0	1	1.8	0	1	3	0	1	28	12.8
vs Auburn	11/21/18	*	34	6-10	.600	4-7	.571	0-0	.000	0	1	1	1.7	3	5	1	0	0	16	13.3
GA. SOUTHERN	11/29/18	*	26	2-4	.500	0-1	.000	1-2	.500	0	1	1	1.6	3	3	1	0	1	5	12.1
at UConn	12/02/18	*	28	3-7	.429	0-3	.000	0-0	.000	0	3	3	1.8	3	2	4	0	3	6	11.4
UTAH VALLEY	12/06/18	*	24	3-6	.500	1-2	.500	8-8	1.000	0	0	0	1.6	4	3	1	0	0	15	11.8
at Alabama	12/9/18	*	35	2-5	.400	0-1	.000	4-4	1.000	0	5	5	1.9	4	6	5	0	3	8	11.4
BAYLOR	12/15/18	*	34	2-6	.333	1-4	.250	2-2	1.000	0	1	1	1.8	1	3	0	0	0	7	11.0
MONTANA	12/19/18	*	30	3-6	.500	0-0	.000	0-1	.000	0	3	3	1.9	2	4	2	0	0	6	10.6
UC DAVIS	12/22/18	*	25	1-4	.250	1-2	.500	1-2	.500	0	2	2	1.9	4	2	0	0	0	4	10.1
COLORADO	01/03/19		4	0-1	.000	0-0	.000	0-0	.000	0	1	- 1	1.9	0	2	1	0	0	0	9.4
UTAH	01/05/19	*	33	1-8	.125	0-3	.000	2-3	.667	0	3	3	1.9	2	3	3	0	1	4	9.0
at Stanford	01/09/19	*	39	3-8	.375	1-2	.500	2-3	.667	0	2	2	1.9	2	4	1	0	0	9	9.0
at California	01/12/19	*	32	4-7	.571	2-3	.667	3-4	.750	0	1	1	1.9	1	5	3	0	1	13	9.2
OREGON	01/17/19	*	32	1-4	.250	1-4	.250	0-1	.000	- 1	4	5	2.1	- 1	4	4	0	1	3	8.9
OREGON ST.	01/19/19	*	35	5-10	.500	3-6	.500	1-1	1.000	1	3	4	2.2	0	5	2	0	5	14	9.2
at Southern California	01/24/19	*	29	2-7	.286	1-4	.250	3-4	.750	0	3	3	2.2	- 1	0	2	0	0	8	9.1
at UCLA	01/26/19	*	31	0-3	.000	0-2	.000	0-0	.000	0	0	0	2.1	1	4	2	0	1	0	8.7
at Arizona State	01-31-1	*	44	5-14	.357	3-5	.600	6-6	1.000	- 1	0	1	2.0	3	9	2	0	1	19	9.1
WASHINGTON	02/07/19	*	37	4-8	.500	1-4	.250	7-10	.700	0	5	5	2.2	0	4	1	0	0	16	9.4
WASHINGTON ST.	02/09/19	*	38	5-14	.357	1-4	.250	3-4	.750	0	3	3	2.2	3	3	3	0	1	14	9.6
at Utah	02/14/19	*	29	2-9	.222	1-4	.250	2-2	1.000	0	1	1	2.2	4	2	4	0	3	7	9.5
at Colorado	02/17/19	*	37	0-2	.000	0-1	.000	1-2	.500	0	1	- 1	2.1	2	9	2	0	0	1	9.2
CALIFORNIA	02/21/19	*	31	1-5	.200	1-4	.250	0-0	.000	1	5	6	2.3	1	8	5	0	2	3	9.0
STANFORD	02/24/19	*	35	4-13	.308	2-7	.286	4-4	1.000	0	7	7	2.4	0	5	2	0	0	14	9.1
at Oregon St.	02/28/19	*	34	3-9	.333	3-5	.600	1-2	.500	1	2	3	2.4	3	3	2	0	0	10	9.2
at Oregon	03/02/19	*	31	2-6	.333	0-3	.000	1-3	.333	- 1	4	5	2.5	3	2	3	0	0	5	9.0
ARIZONA STATE	03/09/19	*	32	2-9	.222	1-3	.333	4-4	1.000	0	5	5	2.6	5	4	1	0	1	9	9.0
vs Southern California	03/13/19	*	28	2-5	.400	1-4	.250	0-0	.000	0	2	2	2.6	2	3	2	0	0	5	8.9
Totals		31	987	89-234	.380	40-111	.360	67-85	.788	7	76	83	2.6	65	120	68	0	29	285	8.9

Games played: 32 Minutes/game: 30.8 Points/game: 8.9 FG Pct: 38.0 3FG Pct: 36.0 Rebounds/game: 2.6 Assists/game: 3.8 Turnovers/game: 2.1 Assist/turnover ratio: 1.8

3-Point

### **SEASON HIGHS**

Points	28 vs. Gonzaga (11-20-18)
Total Rebounds	7 vs. Stanford (2-24-19)
Offensive Rebs	
Defensive Rebs	7 vs. Stanford (2-24-19)
Field Goals	
Field Goal Att	. 14 (2x) last time vs. Washington State (2-9-19)
3-Point Field Goals	6 vs. Gonzaga (11-20-18)
3-Point Field Goal Att	9 vs. Gonzaga (11-20-18)
Free Throws	
Free Throw Att	
Assists	9 (2x) last time at Colorado (2-17-19)
Blocks	N/A
Steals	5 vs. Oregon State (1-19-19)
Minutes	44 at Arizona State (1-31-19)

### **CAREER HIGHS** (With Samford University and Arizona)

Points	28 (2x) last time vs. Gonzaga (11-20-18)
Total Rebounds	8 at East Tennessee State (2-1-18)
Offensive Rebs	2 (2x) last time at Memphis (12-5-17)
Defensive Rebs	7 (3x) last time 7 vs. Stanford (2-24-19)
Field Goals	12 vs. Chattanooga (12-30-17)
Field Goal Att	17 at East Tennessee State (2-1-18)
3-Point Field Goals	6 vs. Gonzaga (11-20-18)
3-Point Field Goal Att	9 (2x) last time vs. Gonzaga (11-20-18)
Free Throws	9 vs. Chattanooga (3-2-18)
Free Throw Att	11 vs. Chattanooga (3-2-18)
Assists	15 vs. Chattanooga (3-2-18)
Blocks	N/A
Steals	5 vs. Oregon State (1-19-19)
Minutes	44 at Arizona State (1-31-19)

### **SPECIALTY STATS**

	<u>Season</u>	<u>Career</u>
20-Point games	1	8
Double-Doubles		4
Double-digit scoring games	11	47

### **CONFERENCE CAREER STATS**

				3-Point				Re	ebs								
Year G-S	Min/Avg	FG-FGA	Pct	FG-FGA	Pct	FT-FTA	Pct	0	D	Tot	AVG	AST	TO	BLK	STL	PF-D	PTS/AVG
2014-15 (SEC) 18-3	298/16.5	15-72	.208	12-54	.222	27-36	.750	4	14	18	1.0	21	15	0	10	20-0	69/3.8
2015-16 (SEC) 18-2	463/25.7	34-117	.291	19-69	.275	34-39	.872	2	30	32	1.8	54	28	0	10	27-0	121/6.7
2017-18 (SoCon)18-17	619/34.4	84-194	.433	32-89	.360	57-68	.838	5	48	53	2.9	128	51	0	18	23-0	257/14.3

### **CONFERENCE CAREER STATS** (With University of Arizona)

			Total		3-Point	- 1	F-Throw	'S		Rebo	ounds								Scori	ng
Season	gp-gs	min/avg	fg-fga	pct	fg-fga	pct	ft-fta	pct	off	def	tot	avg	pf	fo	ast	to	blk	stl	pts	avg
2018-19	18-17	583/32.4		.321	-	.328		.755				3.1			76	43	0	17		8.3
TOTAL	18-17	583/32.4	44-137	.321	21-64	.328	40-53	.755	6	50	56	3.1	32	1	76	43	0	17	149	8.3


Rebs

### **CAREER STATS**

Year	G-S	Min/Avg	FG-FGA	Pct	FG-FGA	Pct	FT-FTA	Pct	0	D	Tot	AVG	AST	TO	BLK	STL	PF-D	PTS/AVG
2014-15	34-9	614/18.1	41-158	.259	26-109	.239	39-52	.750	8	28	36	1.1	48	37	0	19	33-0	147/4.3
2015-16	33-7	866/26.2	73-243	.300	41-147	.272	73-82	.890	8	57	65	2.0	110	65	0	23	47-0	259/7.8
2017-18	32-27	1040/32.5	146-336	.435	57-157	.370	83-103	.806	11	78	89	2.8	210	87	0	37	41-0	432/13.5
TOTAL	99-43	2520/25.5	260-737	.353	124-413	.300	195-237	.823	27	163	190	1.9	368	189	0	79	121-0	838-8.5

### **CAREER STATS** (With University of Arizona)

			Total		3-Point		F-Throws	S		Rebo	unds								Scorin	ng
Season	gp-gs	min/avg	fg-fga	pct	fg-fga	pct	ft-fta	pct	off	def	tot	avg	pf	fo	ast	to	blk	stl	pts	avg
2018-19	32-31	987/30.8	89-234	.380	40-111	.360	67-85	.788	7	76	83	2.6	65	1	120	68	0	29	285	8.9
TOTAL	32-31	987/30.8	89-234	.380	40-111	.360	67-85	.788	7	76	83	2.6	65	1	120	68	0	29	285	8.9



## **#55 JAKE DESJARDINS**

# JUNIOR » FORWARD » 6-6 » 215 HENDERSON, NEV. (CORONADO HS)

- Saw first Pac-12 action of the season against Oregon State, scoring one point
- Posted a career high three points and four rebounds in opener versus HBU
- Awarded a scholarship prior to the 2018-19 season by head coach Sean Miller
  - Walked on for two seasons at Arizona in 2016-17 and 2017-18

### **GAME-BY-GAME**

				Tota	al	3-Point	ters	Free th	rows		Rebou	ınds								
Opponent	Date	gs	min	fg-fga	pct	3fg-fga	pct	ft-fta	pct	off	def	tot	avg	pf	а	t/o	blk	stl	pts	avg
HOUSTON BAPTIST	11/07/18		5	1-2	.500	0-0	.000	1-2	.500	2	2	4	4.0	1	0	0	0	0	3	3.0
CAL POLY	11/11/18		4	0-3	.000	0-0	.000	1-2	.500	2	0	2	3.0	1	0	0	0	0	1	2.0
GA. SOUTHERN	11/29/18		1	0-0	.000	0-0	.000	0-0	.000	0	0	0	2.0	0	1	0	0	0	0	1.3
OREGON ST.	01/19/19		0	0-0	.000	0-0	.000	1-2	.500	0	0	0	1.5	0	0	0	0	0	1	1.3
at UCLA	01/26/19		3	0-1	.000	0-0	.000	0-2	.000	0	1	1	1.4	3	0	0	0	1	0	1.0
at Utah	02/14/19		2	0-0	.000	0-0	.000	0-0	.000	0	0	0	1.2	1	0	0	0	0	0	0.8
CALIFORNIA	02/21/19		2	0-0	.000	0-0	.000	0-0	.000	0	0	0	1.0	0	0	0	0	1	0	0.7
at Oregon	03/02/19	1	6	0-0	.000	0-0	.000	2-4	.500	0	0	0	0.9	0	0	0	1	0	2	0.9
Totals		0	23	1-6	.167	0-0	.000	5-12	.417	4	3	7	0.9	6	1	0	1	2	7	0.9

Games played: 8 Minutes/game: 2.9 Points/game: 0.9 FG Pct: 16.7 FT Pct: 41.7 Rebounds/game: 0.9 Assists/game: 0.1 Assist/turnover ratio: 99.9 Steals/game: 0.3 Blocks/game: 0.1

### **SEASON HIGHS**

Points	
Total Rebounds	4 vs. Houston Baptist (11-7-18)
Offensive Rebs	2 (2x) last time vs. Cal Poly (11-11-18)
Defensive Rebs	
Field Goals	
Field Goal Att.	3 vs. Cal Poly (11-11-18)
3-Point Field Goals	N/A
3-Point Field Goal Att	N/A
Free Throws	2 at Oregon (3-2-19)
Free Throw Att	4 at Oregon (3-2-19)
Assists	
Blocks	1 at Oregon (3-2-19)
Steals	1 (2x) last time vs. California (2-21-19)
Minutes	6 at Oregon (3-2-19)

### **CAREER HIGHS**

Points	3 vs. Houston Baptist (11-7-18)
Total Rebounds	4 vs. Houston Baptist (11-7-18)
Offensive Rebs	2 (2x) last time vs. Cal Poly (11-11-18)
Defensive Rebs	3 vs. Northern Arizona (11-10-17)
Field Goals	1 (2x) last time vs. Houston Baptist (11-7-18)
Field Goal Att	3 vs. Cal Poly (11-11-18)
3-Point Field Goals	N/A
3-Point Field Goal Att.	N/A
Free Throws	
Free Throw Att	4 at Oregon (3-2-19)
Assists	. 1(2x) last time vs. Georgia Southern (11-29-18)
Blocks	1 at Oregon (3-2-19)
Steals	1 (2x) last time vs. California (2-21-19)
Minutes	6 at Oregon (3-2-19)

### **SPECIALTY STATS**

<u>Season</u> <u>Career</u>

### **CONFERENCE CAREER STATS**

			Lotal	- 1	3-Point		F-Ihrow	/S		Rebo	ounds							1	Scori	ng	
Season	gp-gs	min/avg	fg-fga	pct	fg-fga	pct	ft-fta	pct	off	def	tot	avg	pf	fo	ast	to	blk	stl	pts	avg	
2016-17	2-0	3/1.5	0-0	.000	0-0	.000	0-0	.000	0	0	0	0.0	1	0	0	0	0	0	0	0.0	
2017-18	1-0	1/1.0	0-1	.000	0-0	.000	0-0	.000	0	0	0	0.0	0	0	0	0	0	0	0	0.0	
2018-19	5-0	13/2.6	0-1	.000	0-0	.000	3-8	.375	0	1	1	0.2	4	0	0	0	1	2	3	0.6	
TOTAL	8-0	17/2.1	0-2	.000	0-0	.000	3-8	.375	0	1	1	0.1	5	0	0	0	1	2	3	0.4	

			Total		3-Point		F-Throv	VS		Rebo	ounds								Scori	ng
Season	gp-gs	min/avg	fg-fga	pct	fg-fga	pct	ft-fta	pct	off	def	tot	avg	pf	fo	ast	to	blk	stl	pts	avg
2016-17	7-0	12/1.7	0-2	.000	0-0	.000	2-2	1.000	0	1	1	0.1	3	0	0	2	0	0	2	0.3
2017-18	3-0	7/2.3	1-2	.500	0-0	.000	0-0	.000	0	3	3	1.0	2	0	1	1	0	0	2	0.7
2018-19	8-0	23/2.9	1-6	.167	0-0	.000	5-12	.417	4	3	7	0.9	6	0	1	0	1	2	7	0.9
TOTAL	18-0	42/2.3	2-10	.200	0-0	.000	7-14	.500	4	7	11	0.6	11	0	2	3	1	2	11	0.6



## **#1 DEVONAIRE DOUTRIVE**

# FRESHMAN » GUARD » 6-5 » 175 DALLAS, TEXAS (BIRMINGHAM HS (CALIF.))

- Saw action in all 18 Pac-12 games
- Scored career-high 11 points vs. California
- Posted first career double-double vs. Washington State with 10 points & 11 rebounds
  - Saw extended action against Georgia Southern; scoring 8 points in 11 minutes
- Played a career-high 20 minutes at USC

### **GAME-BY-GAME**

		- 1	Tota	al	3-Poin	ters	Free th	rows		Rebou	nds								
Opponent	Date g:	s min	fg-fga	pct	3fg-fga	pct	ft-fta	pct	off	def	tot	avg	pf	а	t/o	blk	stl	pts	avg
HOUSTON BAPTIST	11/07/18	7	2-2	1.000	1-1	1.000	0-0	.000	0	0	0	0.0	0	1	0	0	0	5	5.0
CAL POLY	11/11/18	8	1-2	.500	0-0	.000	0-2	.000	0	3	3	1.5	0	0	0	0	0	2	3.5
UTEP	11/14/18	6	1-1	1.000	0-0	.000	0-0	.000	0	0	0	1.0	0	0	0	0	0	2	3.0
vs Aubum	11/21/18	1	0-0	.000	0-0	.000	0-0	.000	0	0	0	0.8	0	0	0	0	0	0	2.3
GA. SOUTHERN	11/29/18	11	4-6	.667	0-0	.000	0-0	.000	1	2	3	1.2	1	2	0	0	0	8	3.4
at Alabama	12/9/18	dnp	-	-	-	-	-	-	-	-	-	-	-	-	-	-	-	-	-
MONTANA	12/19/18	8	1-2	.500	0-0	.000	0-0	.000	0	0	0	1.0	0	0	1	0	0	2	3.2
UC DAVIS	12/22/18	4	0-1	.000	0-1	.000	0-0	.000	2	0	2	1.1	0	1	0	0	0	0	2.7
COLORADO	01/03/19	12	3-5	.600	0-1	.000	2-2	1.000	3	1	4	1.5	1	0	3	0	0	8	3.4
UTAH	01/05/19	6	1-1	1.000	0-0	.000	0-0	.000	1	0	1	1.4	0	0	0	0	0	2	3.2
at Stanford	01/09/19	7	0-0	.000	0-0	.000	0-1	.000	0	1	1	1.4	1	1	0	0	0	0	2.9
at California	01/12/19	12	0-2	.000	0-1	.000	0-0	.000	1	0	1	1.4	1	1	0	0	0	0	2.6
OREGON	01/17/19	6	0-1	.000	0-0	.000	0-0	.000	0	0	0	1.3	0	0	0	0	0	0	2.4
OREGON ST.	01/19/19	5	0-2	.000	0-0	.000	0-0	.000	2	1	3	1.4	0	0	2	0	0	0	2.2
at Southern California	01/24/19	20	2-5	.400	0-0	.000	0-0	.000	2	1	3	1.5	3	0	2	0	3	4	2.4
at UCLA	01/26/19	14	2-4	.500	1-1	1.000	1-2	.500	2	2	4	1.7	3	0	1	0	3	6	2.6
at Arizona State	01-31-19	8	0-1	.000	0-1	.000	2-2	1.000	0	2	2	1.7	4	1	1	0	1	2	2.6
WASHINGTON	02/07/19	15	0-1	.000	0-0	.000	1-2	.500	2	4	6	1.9	1	1	0	0	0	1	2.5
WASHINGTON ST.	02/09/19	19	3-10	.300	0-2	.000	4-8	.500	7	4	11	2.4	1	1	0	0	2	10	2.9
at Utah	02/14/19	18	1-3	.333	1-1	1.000	3-4	.750	2	4	6	2.6	3	4	0	0	0	6	3.1
at Colorado	02/17/19	11	0-2	.000	0-0	.000	0-0	.000	1	2	3	2.7	2	0	0	0	0	0	2.9
CALIFORNIA	02/21/19	19	3-5	.600	2-4	.500	3-5	.600	2	4	6	2.8	1	3	0	0	2	11	3.3
STANFORD	02/24/19	12	0-0	.000	0-0	.000	0-0	.000	0	2	2	2.8	1	0	1	0	0	0	3.1
at Oregon St.	02/28/19	15	4-4	1.000	1-1	1.000	0-0	.000	2	3	5	2.9	3	0	0	0	0	9	3.4
at Oregon	03/02/19	24	2-4	.500	2-3	.667	0-0	.000	1	7	8	3.1	0	2	4	0	1	6	3.5
ARIZONA STATE	03/09/19	5	0-1	.000	0-1	.000	0-0	.000	0	1	1	3.0	0	0	0	0	0	0	3.4
vs Southern California	03/13/19	12	1-3	.333	1-2	.500	0-0	.000	1	2	3	3.0	2	0	2	1	0	3	3.3
Totals	0	285	31-68	.456	9-20	.450	16-28	.571	32	46	78	3.0	28	18	17	1	12	87	3.3

Games played: 26 Minutes/game: 11.0 Points/game: 3.3 FG Pct: 45.6 3FG Pct: 45.0 FT Pct: 57.1 Rebounds/game: 3.0 Assists/game: 0.7 Turnovers/game: 0.7 Assist/turnover ratio: 1.1 Steals/game: 0.5 Blocks/game: 0.0

### **SEASON HIGHS**

11 vs. California (2-21-19)
11 vs. Washington State (2-9-19)
7 vs. Washington State (2-9-19)
7 at Oregon (3-2-19)
st time at Oregon State (2-28-19)
10 vs. Washington State (2-9-19)
(2x) last time at Oregon (3-2-19)
4 vs. California (2-21-19)
4 vs. Washington State (2-9-19)
8 vs. Washington State (2-9-19)
4 at Utah (2-14-19)
1 vs. USC (3-13-19)
3 (2x) last time at UCLA (1-26-19)
24 at Oregon (3-2-19)

### **CAREER HIGHS**

11 vs. California (2-21-19)
11 vs. Washington State (2-9-19)
7 vs. Washington State (2-9-19)
7 at Oregon (3-2-19)
) last time at Oregon State (2-28-19)
10 vs. Washington State (2-9-19)
2 (2x) last time at Oregon (3-2-19)
4 vs. California (2-21-19)
4 vs. Washington State (2-9-19)
8 vs. Washington State (2-9-19)
4 at Utah (2-14-19)
1 vs. USC (3-13-19)
3 (2x) last time at UCLA (1-26-19)
24 at Oregon (3-2-19)
-

### **SPECIALTY STATS**

Double-digit scoring gamesSeasonCareerDouble-Doubles22Duble-Doubles11

### **CONFERENCE CAREER STATS**

			Total		3-Point		F-Throw	'S		Rebo	unds								Scori	ng
Season	gp-gs	min/avg	fg-fga	pct	fg-fga	pct	ft-fta	pct	off	def	tot	avg	pf	fo	ast	to	blk	stl	pts	avg
2018-19	18-0	228/12.7	21-51	.412	7-16	.438	16-26	.615	28	39	67	3.7	25	0	14	14	0	12	65	3.6
TOTAL	18-0	228/12.7	21-51	.412	7-16	.438	16-26	.615	28	39	67	3.7	25	0	14	14	0	12	65	3.6

			Total		3-Point	1	F-Throw	rs		Rebo	unds							- 1	Scori	ng
Season	gp-gs	min/avg	fg-fga	pct	fg-fga	pct	ft-fta	pct	off	def	tot	avg	pf	fo	ast	to	blk	stl	pts	avg
2018-19	26-0	285/11.0	31-68	.456	9-20	.450	16-28	.571	32	46	78	3.0	28	0	18	17	1	12	87	3.3
TOTAL	26-0	285/11.0	31-68	.456	9-20	.450	16-28	.571	32	46	78	3.0	28	0	18	17	1	12	87	3.3



## **#4 CHASE JETER**

## RS-JUNIOR » CENTER » 6-10 » 230 LAS VEGAS, NEV. (DUKE)

- Returned from injury against Arizona State and played 31 minutes
- Scored in double figures in 19 of his 30 games this season
- Notched five double-doubles
  - Led the team in rebounds (197) and is second in field goals made
    - Voted captain for the 2018-19 season by players and coaches

### **GAME-BY-GAME**

				Tota	ıl	3-Point	ers	Free th	rows		Rebou	nds								
Opponent	Date	gs	min	fg-fga	pct	3fg-fga	pct	ft-fta	pct	off	def	tot	avg	pf	а	t/o	blk	stl	pts	avg
HOUSTON BAPTIST	11/07/18	*	20	4-5	.800	0-0	.000	3-5	.600	1	9	10	10.0	2	0	1	0	1	11	11.0
CAL POLY	11/11/18	*	23	6-10	.600	0-0	.000	4-4	1.000	3	3	6	8.0	1	0	3	0	1	16	13.5
UTEP	11/14/18	*	25	7-9	.778	0-0	.000	1-3	.333	1	4	5	7.0	3	0	0	2	0	15	14.0
vs Iowa St.	11/19/18	*	32	5-7	.714	0-0	.000	0-2	.000	3	9	12	8.3	4	0	0	2	0	10	13.0
vs Gonzaga	11/20/18	*	19	1-4	.250	0-0	.000	1-2	.500	1	4	5	7.6	5	0	1	0	0	3	11.0
vs Auburn	11/21/18	*	30	5-9	.556	0-0	.000	4-6	.667	3	2	5	7.2	4	1	3	0	1	14	11.5
GA. SOUTHERN	11/29/18	*	18	4-4	1.000	0-0	.000	10-12	.833	1	9	10	7.6	1	0	2	2	1	18	12.4
at UConn	12/02/18	*	25	6-9	.667	0-0	.000	2-4	.500	1	6	7	7.5	5	0	2	1	1	14	12.6
UTAH VALLEY	12/06/18	*	25	2-3	.667	0-0	.000	0-0	.000	1	8	9	7.7	3	2	0	1	1	4	11.7
at Alabama	12/9/18	*	34	9-16	.563	0-0	.000	1-3	.333	4	5	9	7.8	4	0	0	2	0	19	12.4
BAYLOR	12/15/18	*	26	3-4	.750	0-0	.000	0-3	.000	1	1	2	7.3	4	1	2	0	3	6	11.8
MONTANA	12/19/18	*	25	9-15	.600	0-0	.000	3-4	.750	2	4	6	7.2	0	0	3	0	0	21	12.6
UC DAVIS	12/22/18	*	28	6-7	.857	0-0	.000	4-6	.667	2	3	5	7.0	4	1	1	0	0	16	12.8
COLORADO	01/03/19	*	31	3-6	.500	0-0	.000	1-1	1.000	1	7	8	7.1	3	0	0	2	1	7	12.4
UTAH	01/05/19	*	39	8-12	.667	0-0	.000	5-7	.714	4	9	13	7.5	3	4	2	0	0	21	13.0
at Stanford	01/09/19	*	19	4-9	.444	0-0	.000	2-2	1.000	5	0	5	7.3	5	0	0	0	0	10	12.8
at California	01/12/19	*	27	8-11	.727	0-0	.000	7-8	.875	3	6	9	7.4	2	0	0	1	0	23	13.4
OREGON	01/17/19	*	31	5-12	.417	0-0	.000	2-5	.400	3	7	10	7.6	2	1	1	0	1	12	13.3
OREGON ST.	01/19/19	*	4	0-1	.000	0-0	.000	0-0	.000	1	0	1	7.2	0	0	0	0	0	0	12.6
at Arizona State	01-31-19		31	1-5	.200	0-0	.000	5-8	.625	5	3	8	7.3	3	1	2	0	1	7	12.4
WASHINGTON	02/07/19	*	26	4-6	.667	0-0	.000	4-4	1.000	1	2	3	7.0	5	0	3	2	0	12	12.3
WASHINGTON ST.	02/09/19	*	26	0-4	.000	0-0	.000	0-1	.000	2	4	6	7.0	2	1	0	0	0	0	11.8
at Utah	02/14/19	*	23	3-7	.429	0-0	.000	2-5	.400	2	4	6	7.0	5	1	1	0	0	8	11.6
at Colorado	02/17/19	*	28	5-11	.455	0-0	.000	0-0	.000	6	2	8	7.0	4	1	1	0	2	10	11.5
CALIFORNIA	02/21/19	*	25	6-8	.750	0-0	.000	1-2	.500	2	5	7	7.0	2	0	1	1	0	13	11.6
STANFORD	02/24/19	*	22	7-10	.700	0-0	.000	0-1	.000	1	3	4	6.9	5	1	2	0	0	14	11.7
at Oregon St.	02/28/19	*	22	2-6	.333	0-0	.000	2-3	.667	2	4	6	6.9	2	0	4	0	0	6	11.5
at Oregon	03/02/19		6	0-0	.000	0-0	.000	0-0	.000	0	1	1	6.6	0	0	0	0	0	0	11.1
ARIZONA STATE	03/09/19		27	3-4	.750	0-0	.000	5-8	.625	0	4	4	6.6	2	2	2	0	0	11	11.1
vs Southern California	03/13/19		27	2-9	.222	0-0	.000	2-5	.400	4	3	7	6.6	4	1	4	1	0	6	10.9
Totals		26	744	128-223	.574	0-0	.000	71-114	.623	66	131	197	6.6	89	18	41	17	14	327	10.9

Games played: 30 Minutes/game: 24.8 Points/game: 10.9 FG Pct: 57.4 FT Pct: 62.3

Rebounds/game: 6.6 Assists/game: 0.6 Turnovers/game: 1.4 Assist/turnover ratio: 0.4 Steals/game: 0.5 Blocks/game: 0.6

### **SEASON HIGHS**

Points	23 at California (1-12-19)
Total Rebounds	13 vs. Utah (1-5-19)
Offensive Rebs	6 at Colorado (2-17-19)
Defensive Rebs	
Field Goals	9 (2x) last time vs. Montana (12-19-18)
Field Goal Att	16 at Alabama (12-9-18)
3-Point Field Goals	N/A
3-Point Field Goal Att	N/A
Free Throws	
Free Throw Att	
Assists	4 vs. Utah (1-5-19)
Blocks	2 (6x) last time vs. Washington (2-7-19)
Steals	3 vs. Baylor (12-15-18)
Minutes	39 vs. Utah (1-5-19)

### **CAREER HIGHS**

Points	23 at California (1-12-19)
Total Rebounds	13 vs. Utah (1-5-19)
Offensive Rebs	5 (3x) last time at Arizona State (1-31-19)
Defensive Rebs	9 (4x) last time vs. Utah (1-5-19)
Field Goals	9 (2x) last time vs. Montana (12-19-18)
Field Goal Att	16 at Alabama (12-9-18)
3-Point Field Goals	N/A
3-Point Field Goal Att	N/A
Fue a Thursuna	
Free Inrows	10 vs. Georgia Southern (11-29-18)
Free Throw Att	, ,
Free Throw Att.	
Free Throw Att Assists Blocks	
Free Throw Att	

### **SPECIALTY STATS**

Double-digit scoring games Double-digit rebounding games Double-Doubles

Season 19

Arizona Career

### **CONFERENCE CAREER STATS**

					3-Point				K(	ebs								
Year	G-S	Min/Avg	FG-FGA	Pct	FG-FGA	Pct	FT-FTA	Pct	0	D	Tot	AVG	AST	TO	BLK	STL	PF-D	PTS/AVG
2015-16 (ACC	2) 16-0	100/6.3	5-10	.500	0-0	.000	7-13	.538	7	12	19	1.2	1	6	2	1	29-1	17/1.1
2016-17 (ACC	2) 3-0	48/16.0	0-2	.000	0-0	.000	1-3	.333	4	5	9	3.0	0	3	4	1	6-0	1/0.3

### **CONFERENCE CAREER STATS** (With University of Arizona)

Season	gp-gs	min/avg	fg-fga	pct	fg-fga	pct	ft-fta	pct	off	def	tot	avg	pf	fo	ast	to	blk	stl	pts	avg
2018-19	16-13	387/24.2	59-112	.527	0-0	.000	36-55	.655	38	61	99	6.2	45	4	12	19	6	5	154	9.6
TOTAL	16-13	387/24.2	59-112	.527	0-0	.000	36-55	.655	38	61	99	6.2	45	4	12	19	6	5	154	9.6

### **CAREER STATS**

					3-Point				Re	ebs								
Year	G-S	Min/Avg	FG-FGA	Pct	FG-FGA	Pct	FT-FTA	Pct	0	D	Tot	AVG	AST	TO	BLK	STL	PF-D	PTS/AVG
2015-16	31-0	245/7.9	20-36	.556	0-0	.000	20-37	.541	24	34	58	1.9	4	19	9	3	57-2	60/1.9
2016-17	16-6	238/14.9	13-26	.500	0-0	.000	15-27	.556	18	25	43	2.7	6	17	17	7	31-0	41/2.6
TOTAL	47-6	483/10.3	33-62	.532	0-0	.000	35-64	.547	42	59	111	2.4	10	36	26	10	88-2	101/2.1

### **CAREER STATS** (With University of Arizona)

			Total		3-Point		F-Throw	/S		Rebo	unds								Scori	ng
Season	gp-gs	min/avg	fg-fga	pct	fg-fga	pct	ft-fta	pct	off	def	tot	avg	pf	fo	ast	to	blk	stl	pts	avg
2018-19	30-26	744/24.8	128-223	.574	0-0	.000	71-114	.623	66	131	197	6.6	89	6	18	41	17	14	327	10.9
TOTAL	30-26	744/24.8	128-223	.574	0-0	.000	71-114	.623	66	131	197	6.6	89	6	18	41	17	14	327	10.9



## #11 IRA LEE

## **SOPHOMORE » FORWARD » 6-7 » 235** LOS ANGELES, CALIF. (CROSSROADS SCHOOL)

- Averaged 7.8 points per game in Pac-12 play after averaging 4.5 in non-conference play
- Shot 63 percent from the field in Pac-12 play Converted on 39 of his final 50 field goal attempts Shot 62 percent from the field for the season
- - Played a career-high 30 minutes at UCLA

### **GAME-BY-GAME**

				Tota	al	3-Point	ers	Free th	rows		Rebou	nds								
Opponent	Date	gs	min	fg-fga	pct	3fg-fga	pct	ft-fta	pct	off	def	tot	avg	pf	а	t/o	blk	stl	pts	avg
CAL POLY	11/11/18		14	3-6	.500	0-0	.000	0-0	.000	2	6	8	8.0	5	0	0	0	0	6	6.0
UTEP	11/14/18		15	3-5	.600	0-1	.000	1-2	.500	3	4	7	7.5	2	0	2	1	0	7	6.5
vs Iowa St.	11/19/18		14	1-1	1.000	0-0	.000	2-2	1.000	1	1	2	5.7	2	0	1	0	1	4	5.7
vs Gonzaga	11/20/18		17	1-3	.333	0-0	.000	5-6	.833	0	6	6	5.8	4	0	4	0	0	7	6.0
vs Auburn	11/21/18		19	0-1	.000	0-0	.000	2-2	1.000	0	1	1	4.8	2	0	3	0	0	2	5.2
GA. SOUTHERN	11/29/18		22	2-3	.667	0-0	.000	1-2	.500	1	5	6	5.0	2	4	0	1	0	5	5.2
at UConn	12/02/18		11	1-2	.500	0-0	.000	0-0	.000	2	1	3	4.7	2	1	2	1	1	2	4.7
UTAH VALLEY	12/06/18		8	0-0	.000	0-0	.000	0-0	.000	1	0	1	4.3	1	0	4	0	0	0	4.1
at Alabama	12/9/18		5	1-2	.500	0-0	.000	0-0	.000	0	0	0	3.8	1	0	2	0	0	2	3.9
BAYLOR	12/15/18		20	2-5	.400	0-0	.000	0-0	.000	0	5	5	3.9	3	0	1	1	0	4	3.9
MONTANA	12/19/18		12	3-3	1.000	0-0	.000	1-2	.500	0	6	6	4.1	0	0	1	1	0	7	4.2
UC DAVIS	12/22/18		12	3-6	.500	0-0	.000	2-2	1.000	2	0	2	3.9	2	1	0	0	0	8	4.5
COLORADO	01/03/19		13	2-3	.667	0-1	.000	1-1	1.000	1	2	3	3.8	0	1	0	1	0	5	4.5
UTAH	01/05/19		13	2-3	.667	0-0	.000	2-2	1.000	0	0	0	3.6	0	0	0	1	1	6	4.6
at Stanford	01/09/19		17	5-8	.625	0-0	.000	2-2	1.000	1	3	4	3.6	4	0	1	0	0	12	5.1
at California	01/12/19		15	2-4	.500	0-0	.000	0-0	.000	2	5	7	3.8	2	0	0	5	0	4	5.1
OREGON	01/17/19		18	3-4	.750	0-0	.000	3-3	1.000	1	1	2	3.7	3	0	1	1	0	9	5.3
OREGON ST.	01/19/19		13	0-2	.000	0-0	.000	2-2	1.000	2	1	3	3.7	4	0	1	0	0	2	5.1
at Southern California	01/24/19		25	4-11	.364	0-0	.000	4-6	.667	4	3	7	3.8	1	1	1	2	0	12	5.5
at UCLA	01/26/19	*	30	5-11	.455	0-0	.000	1-3	.333	4	3	7	4.0	4	1	1	1	0	11	5.8
at Arizona State	01-31-1	*	19	4-6	.667	0-0	.000	0-0	.000	3	2	5	4.0	4	0	1	0	0	8	5.9
WASHINGTON	02/07/19		23	3-6	.500	0-0	.000	2-2	1.000	5	1	6	4.1	4	0	2	1	0	8	6.0
WASHINGTON ST.	02/09/19		15	2-2	1.000	0-0	.000	0-1	.000	2	2	4	4.1	2	0	1	0	0	4	5.9
at Utah	02/14/19		23	5-7	.714	0-0	.000	1-3	.333	2	6	8	4.3	3	0	0	0	0	11	6.1
at Colorado	02/17/19		18	3-4	.750	0-0	.000	1-2	.500	1	1	2	4.2	1	0	0	2	0	7	6.1
CALIFORNIA	02/21/19		21	3-3	1.000	0-0	.000	0-3	.000	0	4	4	4.2	3	2	0	0	0	6	6.1
STANFORD	02/24/19		20	6-7	.857	0-0	.000	4-4	1.000	1	4	5	4.2	2	0	1	0	0	16	6.5
at Oregon St.	02/28/19		23	4-5	.800	0-0	.000	2-2	1.000	1	1	2	4.1	4	1	2	1	1	10	6.6
at Oregon	03/02/19	*	33	1-2	.500	0-0	.000	0-4	.000	3	4	7	4.2	2	0	1	1	1	2	6.4
ARIZONA STATE	03/09/19	*	19	3-3	1.000	0-0	.000	1-4	.250	0	3	3	4.2	-1	1	2	1	0	7	6.5
vs Southern California	03/13/19	*	27	5-5	1.000	0-0	.000	1-2	.500	2	3	5	4.2	_1	1	1	1	0	11	6.6
Totals		5	554	82-133	.617	0-2	.000	41-64	.641	47	84	131	4.2	71	14	36	23	5	205	6.6

Games played: 31 Minutes/game: 17.9 Points/game: 6.6 3FG Pct: 0.0 FT Pct: 64.1

Rebounds/game: 4.2 Assists/game: 0.5 Turnovers/game: 1.2 Assist/turnover ratio: 0.4 Blocks/game: 0.7

## Steals/game: 0.2

### **SEASON HIGHS**

D 1 4	45 5: 5 1/2 24 40)
Points	16 vs. Stanford (2-24-19)
Total Rebounds	8 (2x) last time at Utah (2-14-19)
Offensive Rebs	5 vs. Washington (2-7-19)
Defensive Rebs	6 (4x) last time at Utah (2-14-19)
Field Goals	6 vs. Stanford (2-24-19)
Field Goal Att	11 (2x) last time at UCLA (1-26-19)
3-Point Field Goals	N/A
3-Point Field Goal Att	1 vs. UTEP (11-14-18)
Free Throws	5 vs. Gonzaga (11-20-18)
	6 (2x) last time at USC (1-24-19)
Assists	4 vs. Georgia Southern (11-29-18)
Blocks	5 at California (1-12-19)
Steals	1 (5x) last time at Oregon (3-2-19)
Minutes	33 at Oregon (3-2-19)

### **CAREER HIGHS**

16 vs. Stanford (2-24-19)
8 (2x) last time at Utah (2-14-19)
5 vs. Washington (2-7-19)
6 (4x) last time at Utah (2-14-19)
6 vs. Stanford (2-24-19)
11 (2x) last time at UCLA (1-26-19)
1 vs. Long Beach State (11-29-17)
1 (2x) last time vs. UTEP (11-14-18)
5 vs. Gonzaga (11-20-18)
6 (3x) last time at USC (1-24-19)
4 vs. Georgia Southern (11-29-18)
5 at California (1-12-19)
2 (2x) last time at UNLV (12-2-17)
33 at Oregon (3-2-19)

### **SPECIALTY STATS**

Career 9 <u>Season</u> Double-digit scoring games Led UA in blocks 10 15 Led UA in steals 8 Led UA in rebounds

### **CONFERENCE CAREER STATS**

			Total		3-Point		F-Throw	/S		Rebo	unds								Scori	ng
Season	gp-gs	min/avg	fg-fga	pct	fg-fga	pct	ft-fta	pct	off	def	tot	avg	pf	fo	ast	to	blk	stl	pts	avg
2017-18	13-0	86/6.6	4-8	.500	0-0	.000	6-11	.545	2	15	17	1.3	19	1	2	2	5	0	14	1.1
2018-19	18-4	358/19.9	57-91	.626	0-1	.000	26-44	.591	33	46	79	4.4	44	0	7	15	17	3	140	7.8
TOTAL	31-4	444/14.3	61-99	.616	0-1	.000	32-55	.582	35	61	96	3.1	63	1	9	17	22	3	154	5.0

			Total		3-Point		F-Throw	VS		Rebo	ounds								Scori	ng
Season	gp-gs	min/avg	fg-fga	pct	fg-fga	pct	ft-fta	pct	off	def	tot	avg	pf	fo	ast	to	blk	stl	pts	avg
2017-18	27-0	276/10.2	24-52	.462	1-2	.500	15-25	.600	19	43	62	2.3	50	2	10	13	12	5	64	2.4
2018-19	31-5	554/17.9	82-133	.617	0-2	.000	41-64	.641	47	84	131	4.2	71	1	14	36	23	5	205	6.6
TOTAL	58-5	830/14.3	106-185	.573	1-4	.250	56-89	.629	66	127	193	3.3	121	3	24	49	35	10	269	4.6



## **#10 RYAN LUTHER**

### SENIOR » FORWARD » 6-9 » 225 GIBSONIA, PA. (PITTSBURGH)

- Appeared in all 32 games this season, with 20 starts
- Scored in double figures in six of the final nine games of the season
- Hit career-high five three pointers at Arizona State; Scored season-high 19 points
- Notched double-double against Oregon State with 16 points, 11 rebounds
  - Grad transfer who averaged 12.7 points and 10.1 rebounds per game last year before injury

### **GAME-BY-GAME**

			•	Tota	nl	3-Poin	ters	Free th	rows		Rebou	nds								
Opponent	Date	gs	min	fg-fga	pct	3fg-fga	pct	ft-fta	pct	off	def	tot	avg	pf	а	t/o	blk	stl	pts	avg
HOUSTON BAPTIST	11/07/18	*	25	3-7	.429	0-3	.000	0-1	.000	2	6	8	8.0	4	2	2	0	1	6	6.0
CAL POLY	11/11/18	*	20	7-9	.778	3-5	.600	0-0	.000	2	3	5	6.5	0	1	1	0	3	17	11.5
UTEP	11/14/18	*	24	1-2	.500	1-2	.500	0-0	.000	1	5	6	6.3	2	1	0	1	1	3	8.7
vs Iowa St.	11/19/18	*	29	4-8	.500	2-5	.400	2-2	1.000	3	5	8	6.8	3	0	1	0	3	12	9.5
vs Gonzaga	11/20/18	*	30	0-2	.000	0-1	.000	0-0	.000	1	7	8	7.0	4	0	3	0	1	0	7.6
vs Auburn	11/21/18	*	22	0-3	.000	0-1	.000	0-0	.000	1	2	3	6.3	1	1	0	0	0	0	6.3
GA. SOUTHERN	11/29/18		15	3-5	.600	2-3	.667	0-0	.000	1	0	1	5.6	2	1	1	0	1	8	6.6
at UConn	12/02/18		20	3-7	.429	0-2	.000	4-5	.800	2	2	4	5.4	2	1	0	0	0	10	7.0
UTAH VALLEY	12/06/18		21	3-5	.600	1-2	.500	0-0	.000	1	2	3	5.1	2	0	1	0	0	7	7.0
at Alabama	12/9/18		19	2-6	.333	0-2	.000	0-0	.000	4	2	6	5.2	1	0	2	1	1	4	6.7
BAYLOR	12/15/18		19	0-1	.000	0-1	.000	0-0	.000	0	1	1	4.8	4	1	1	0	0	0	6.1
MONTANA	12/19/18		22	1-6	.167	1-3	.333	0-0	.000	4	2	6	4.9	2	2	1	1	0	3	5.8
UC DAVIS	12/22/18		16	2-3	.667	2-2	1.000	0-0	.000	0	0	0	4.5	2	0	0	0	0	6	5.8
COLORADO	01/03/19		20	1-3	.333	1-2	.500	0-0	.000	1	1	2	4.4	2	2	0	0	2	3	5.6
UTAH	01/05/19		18	2-2	1.000	2-2	1.000	2-4	.500	1	1	2	4.2	3	0	2	0	1	8	5.8
at Stanford	01/09/19		23	4-9	.444	1-3	.333	1-1	1.000	1	2	3	4.1	3	3	1	0	1	10	6.1
at California	01/12/19		11	2-2	1.000	0-0	.000	0-0	.000	1	3	4	4.1	1	0	2	0	1	4	5.9
OREGON	01/17/19	*	24	1-7	.143	0-5	.000	2-2	1.000	3	0	3	4.1	3	1	4	0	1	4	5.8
OREGON ST.	01/19/19		30	6-12	.500	2-5	.400	2-3	.667	7	4	11	4.4	5	1	3	0	1	16	6.4
at Southern California	01/24/19	*	31	4-12	.333	0-3	.000	0-0	.000	2	3	5	4.5	3	5	1	0	1	8	6.5
at UCLA	01/26/19	*	32	2-9	.222	0-2	.000	5-6	.833	3	2	5	4.5	2	1	0	0	1	9	6.6
at Arizona State	01-31-19	*	39	6-10	.600	5-8	.625	2-2	1.000	5	4	9	4.7	1	3	1	0	2	19	7.1
WASHINGTON	02/07/19	*	25	3-11	.273	0-3	.000	0-1	.000	1	1	2	4.6	2	1	1	0	0	6	7.1
WASHINGTON ST.	02/09/19	*	29	3-9	.333	3-9	.333	2-2	1.000	0	2	2	4.5	3	1	0	0	1	11	7.3
at Utah	02/14/19	*	25	5-9	.556	4-6	.667	0-0	.000	1	2	3	4.4	2	0	1	1	2	14	7.5
at Colorado	02/17/19	*	34	6-13	.462	4-9	.444	1-2	.500	0	2	2	4.3	2	1	3	0	2	17	7.9
CALIFORNIA	02/21/19	*	29	7-10	.700	5-8	.625	0-0	.000	1	4	5	4.3	1	2	1	1	0	19	8.3
STANFORD	02/24/19	*	35	3-7	.429	1-3	.333	0-0	.000	4	2	6	4.4	2	2	1	0	0	7	8.3
at Oregon St.	02/28/19	*	27	2-7	.286	1-5	.200	2-2	1.000	1	5	6	4.4	5	2	0	0	0	7	8.2
at Oregon	03/02/19	*	23	1-5	.200	1-4	.250	0-0	.000	0	4	4	4.4	4	2	2	0	0	3	8.0
ARIZONA STATE	03/09/19	*	34	5-13	.385	2-9	.222	0-0	.000	2	1	3	4.4	4	1	1	0	0	12	8.2
vs Southern California	03/13/19	*	25	7-11	.636	1-2	.500	1-1	1.000	3	0	3	4.3	2	1	0	0	0	16	8.4
Totals		20	796	99-225	.440	45-120	.375	26-34	.765	59	80	139	4.3	79	39	37	5	27	269	8.4

Games played: 32 Minutes/game: 24.9 Points/game: 8.4 FG Pct: 44.0 Rebounds/game: 4.3 Assists/game: 1.2 Turnovers/game: 1.2 Assist/turnover ratio: 1.1 Steals/game: 0.8

3-Point

### **SEASON HIGHS**

Points	19 (2x) last time vs. California (2-21-19)
Total Rebounds	11 vs. Oregon State (1-19-19)
Offensive Rebs	7 vs. Oregon State (1-19-19)
Defensive Rebs	7 vs. Gonzaga (11-20-18)
Field Goals	7 (3x) last time vs. USC (3-13-19
Field Goal Att	13 (2x) last time vs. Arizona State (3-9-19)
3-Point Field Goals	5 (2x) last time vs. California (2-21-19)
3-Point Field Goal Att	9 (3x) last time vs. Arizona State (3-9-19)
Free Throws	5 at UCLA (1-26-19)
Free Throw Att	6 at UCLA (1-26-19)
Assists	5 at USC (1-24-19)
Steals	3 (2x) last time vs. Iowa State (11-19-18)
Minutes	39 at Arizona State (1-31-19)

### **CAREER HIGHS**

Points	20 vs. Rice (12-17-16)
Total Rebounds	16 vs. Mount St. Mary's (12-5-17)
Offensive Rebs	8 vs. Mount St. Mary's (12-5-17)
Defensive Rebs	8 (3x) last time vs. West Virginia (12-9-17)
Field Goals	8 (2x) last time vs. Montana (11-13-17)
Field Goal Att	15 (2x) last time vs. Duquesne (12-1-17)
3-Point Field Goals	5 at Arizona State (1-31-19)
3-Point Field Goal Att	8 at Arizona State (1-31-19)
Free Throws	8 vs. Lehigh (11-25-17)
Free Throw Att	9 vs. Lehigh (11-25-17)
Assists	5 (2x) last time at USC (1-24-19)
	3 (3x) last time vs. High Point (11-28-17)
Steals	3 (4x) last time vs. lowa State (11-19-18)
Minutes	39 at Arizona State (1-31-19)

### **SPECIALTY STATS**

	<u>Season</u>	Career
Double-digit scoring games	12	29
10+ Rebounds	1	7
Double-Doubles	1	6

### **CONFERENCE CAREER STATS**

Year	G-S	Min/Avg	FG-FGA	Pct	FG-FGA	Pct	FT-FTA	Pct	0	D	Tot	AVG	AST	TO	BLK	STL	PF-D	PTS/AVG
2014-15 (ACC)	10-0	39/3.9	1-5	.200	0-1	.000	0-0	.000	3	4	7	0.7	0	1	1	0	6-0	2/0.2
2015-16 (ACC)	17-0	238/14.0	36-61	.590	7-10	.700	12-15	.800	23	22	45	2.6	9	18	4	10	28-0	91/5.4
2016-17 (ACC)	6-1	111/18.5	8-18	.444	2-5	.400	7-10	.700	9	10	19	3.2	3	13	3	2	15-0	25/4.2
2017-18 (ACC)	_	_	_	_	_	_	_	_	_	_	_	_	-	_	_	_	_	_

Rebs

### **CAREER CONFERENCE STATS** (With University of Arizona)

Season	gp-gs	min/avg	fg-fga	pct	fg-fga	pct	ft-fta	pct	off	def	tot	avg	pf	fo	ast	to	blk	stl	pts	avg
2018-19	18-13	489/27.2	63-150	.420	32-86	.372	19-25	.760	34	43	77	4.3	48	2	28	24	2	16	177	9.8
TOTAL	18-13	489/27.2	63-150	.420	32-86	.372	19-25	.760	34	43	77	4.3	48	2	28	24	2	16	177	9.8

### **CAREER STATS**

					3-Point				Re	ebs								
Year	G-S	Min/Avg	FG-FGA	Pct	FG-FGA	Pct	FT-FTA	Pct	0	D	Tot	AVG	AST	TO	BLK	STL	PF-D	PTS/AVG
2014-15	23-0	185/8.0	18-35	.514	5-11	.455	3-7	.429	13	11	24	1.0	7	5	4	1	22-0	44/1.9
2015-16	32-0	421/13.2	63-108	.583	8-18	.444	26-39	.667	44	49	93	2.9	14	29	11	13	51-0	160/5.0
2016-17	21-2	406/19.3	42-78	.538	9-22	.409	27-36	.750	25	57	82	3.9	15	33	14	5	48-2	120/5.7
2017-18	10-10	325/32.5	48-105	.457	12-31	.387	19-29	.655	36	65	101	10.1	28	19	7	16	28-1	127/12.7
TOTAL	86-12	1337/15.5	171-326	.525	34-82	.415	75-111	.676	118	182	300	3.5	64	86	36	35	149-3	451/5.2

### **CAREER STATS** (With University of Arizona)

			Total		3-Point	3-Point		S		Rebo	unds								Scorii	ng
Season	gp-gs	min/avg	fg-fga	pct	fg-fga	pct	ft-fta	pct	off	def	tot	avg	pf	fo	ast	to	blk	stl	pts	avç
2018-19	32-20	796/24.9	99-225	.440	45-120	.375	26-34	.765	59	80	139	4.3	79	2	39	37	5	27	269	8.4
TOTAL	32-20	796/24.9	99-225	.440	45-120	.375	26-34	.765	59	80	139	4.3	79	2	39	37	5	27	269	8.4



## **#5 BRANDON RANDOLPH**

## SOPHOMORE » GUARD » 6-6 » 175 YONKERS, N.Y. (WESTTOWN SCHOOL (PA.)

- Played a career-high 43 minutes at Arizona State; Scored 17 points
- Scored in double figures in 23 of 32 games on the season
- Established a new career high in points in season opener vs. HBU with 25 points
  - Averaged 10.0 points per game in Pac-12 play; Averaged 1.9 last year
  - Finished the season as the team's leading scorer at 12.4 points per game

### **GAME-BY-GAME**

				Total		3-Point	ers	Free th	rows		Rebou	nds								
Opponent	Date	gs	min	fg-fga	pct	3fg-fga	pct	ft-fta	pct	off	def	tot	avg	pf	а	t/o	blk	stl	pts	avg
HOUSTON BAPTIST	11/07/18	*	31	8-12	.667	2-5	.400	7-8	.875	1	3	4	4.0	2	0	2	1	1	25	25.0
CAL POLY	11/11/18	*	26	3-8	.375	0-2	.000	4-4	1.000	0	2	2	3.0	2	0	1	0	0	10	17.5
UTEP	11/14/18	*	26	7-12	.583	1-2	.500	6-6	1.000	2	2	4	3.3	3	3	1	1	1	21	18.7
vs Iowa St.	11/19/18	*	32	5-14	.357	1-3	.333	0-0	.000	0	4	4	3.5	0	0	3	0	1	11	16.8
vs Gonzaga	11/20/18	*	32	9-15	.600	0-5	.000	1-3	.333	0	2	2	3.2	2	0	1	0	2	19	17.2
vs Auburn	11/21/18	*	27	6-10	.600	5-8	.625	1-1	1.000	0	5	5	3.5	4	0	3	0	- 1	18	17.3
GA. SOUTHERN	11/29/18	*	22	4-10	.400	0-6	.000	6-6	1.000	0	4	4	3.6	1	2	0	0	0	14	16.9
at UConn	12/02/18	*	36	5-15	.333	1-4	.250	9-9	1.000	0	2	2	3.4	1	1	0	1	0	20	17.3
UTAH VALLEY	12/06/18	*	32	5-11	.455	4-6	.667	2-2	1.000	1	1	2	3.2	4	0	3	1	0	16	17.1
at Alabama	12/9/18	*	30	7-20	.350	3-9	.333	0-0	.000	1	1	2	3.1	1	3	2	0	2	17	17.1
BAYLOR	12/15/18	*	28	6-16	.375	3-8	.375	0-0	.000	0	0	0	2.8	3	1	0	1	2	15	16.9
MONTANA	12/19/18	*	27	5-9	.556	0-1	.000	5-6	.833	1	3	4	2.9	3	1	2	1	2	15	16.8
UC DAVIS	12/22/18	*	33	4-10	.400	1-3	.333	6-8	.750	1	7	8	3.3	3	0	4	1	1	15	16.6
COLORADO	01/03/19	*	26	4-8	.500	1-2	.500	2-2	1.000	0	2	2	3.2	4	1	1	0	0	11	16.2
UTAH	01/05/19	*	39	7-19	.368	1-9	.111	6-6	1.000	0	2	2	3.1	3	1	1	0	1	21	16.5
at Stanford	01/09/19	*	34	4-15	.267	3-4	.750	6-6	1.000	3	5	8	3.4	2	1	0	0	0	17	16.6
at California	01/12/19	*	24	4-9	.444	3-5	.600	1-1	1.000	0	4	4	3.5	4	2	0	0	0	12	16.3
OREGON	01/17/19	*	30	2-9	.222	1-4	.250	0-0	.000	0	5	5	3.6	3	1	0	0	0	5	15.7
OREGON ST.	01/19/19	*	30	5-15	.333	0-4	.000	0-0	.000	3	2	5	3.6	3	4	1	0	2	10	15.4
at Southern California	01/24/19	*	25	4-11	.364	2-4	.500	2-4	.500	2	3	5	3.7	3	0	1	1	1	12	15.2
at UCLA	01/26/19	*	22	4-16	.250	0-4	.000	1-3	.333	1	3	4	3.7	2	0	0	0	0	9	14.9
at Arizona State	01-31-19	*	43	6-17	.353	2-6	.333	3-5	.600	0	2	2	3.6	2	0	0	0	1	17	15.0
WASHINGTON	02/07/19	*	31	2-13	.154	0-6	.000	2-4	.500	3	0	3	3.6	2	5	6	0	-1	6	14.6
WASHINGTON ST.	02/09/19	*	25	1-7	.143	0-1	.000	0-2	.000	1	3	4	3.6	2	1	0	0	-1	2	14.1
at Utah	02/14/19	*	25	1-5	.200	0-2	.000	0-0	.000	0	2	2	3.6	2	1	0	0	0	2	13.6
at Colorado	02/17/19	*	34	4-11	.364	0-3	.000	1-4	.250	1	2	3	3.5	0	1	1	0	2	9	13.4
CALIFORNIA	02/21/19	*	32	3-10	.300	1-4	.250	0-0	.000	0	3	3	3.5	4	1	2	0	0	7	13.2
STANFORD	02/24/19	*	27	4-10	.400	2-3	.667	0-0	.000	1	1	2	3.5	3	0	0	1	0	10	13.1
at Oregon St.	02/28/19	*	33	7-8	.875	0-0	.000	1-2	.500	1	2	3	3.4	1	0	2	0	0	15	13.1
at Oregon	03/02/19	*	17	1-9	.111	1-4	.250	0-0	.000	0	- 1	1	3.4	2	0	2	0	0	3	12.8
ARIZONA STATE	03/09/19	*	27	4-10	.400	1-3	.333	3-4	.750	0	3	3	3.4	2	0	3	0	0	12	12.8
vs Southern California	03/13/19		16	1-6	.167	0-2	.000	0-0	.000	0	1	1	3.3	2	2	0	0	0	2	12.4
Totals		31	922	142-370	.384	39-132	.295	75-96	.781	23	82	105	3.3	75	32	42	9	22	398	12.4

Games played: 32 Minutes/game: 28.8 Points/game: 12.4 FG Pct: 38.4 3FG Pct: 29.5 FT Pct: 78.1 Rebounds/game: 3.3 Assists/game: 1.0 Turnovers/game: 1.3 Assist/turnover ratio: 0.8 Steals/game: 0.7 Blocks/game: 0.3

### **SEASON HIGHS**

Points	25 vs. Houston Baptist (11-7-18)
Total Rebounds	8 vs. UC Davis (12-22-18)
Offensive Rebs	3 (2x) last time vs. Washington (2-7-19)
Defensive Rebs	7 vs. UC Davis (12-22-18)
Field Goals	9 vs. Gonzaga (11-20-18)
Field Goal Att	
3-Point Field Goals	5 vs. Auburn (11-21-18)
3-Point Field Goal Att	
Free Throws	9 at UConn (12-2-18)
Free Throw Att	9 at UConn (12-2-18)
Assists	5 vs. Washington (2-7-19)
Blocks	1 (9x) last time vs. Stanford (2-24-19)
Steals	2 (6x) last time at Colorado (2-17-19)
Minutes	

### **CAREER HIGHS**

Points	
Total Rebounds	8 vs. UC Davis (12-22-18)
Offensive Rebs	3 vs. Oregon State (1-19-19)
Defensive Rebs	7 vs. UC Davis (12-22-18)
Field Goals	9 vs. Gonzaga (11-20-18)
Field Goal Att	
3-Point Field Goals	5 vs. Auburn (11-21-18)
3-Point Field Goal Att	9 at Alabama (12-9-18)
Free Throws	9 at UConn (12-2-18)
Free Throw Att	at UConn (12-2-18)
Assists	5 vs. Washington (2-7-19)
Blocks	1 (13x) last time vs. Stanford (2-24-19)
Steals	3 vs. Oregon State (1-11-18)
Minutes	

### **SPECIALTY STATS**

	<u>Season</u>	<u>Career</u>
Double-digit scoring games	23	27
Led UA in scoring	7	8
Led UA in blocks	0	3
Led UA in steals	4	7
Led UA in rebounding	1	1

### **CONFERENCE CAREER STATS**

			Total		3-Point	3-Point		S		Rebo	unds							- 1	Scori	ng
Season	gp-gs	min/avg	fg-fga	pct	fg-fga	pct	ft-fta	pct	off	def	tot	avg	pf	fo	ast	to	blk	stl	pts	avg
2017-18	17-0	157/9.2	12-42	.286	3-19	.158	5-7	.714	3	10	13	0.8	22	0	14	14	2	3	32	1.9
2018-19	18-18	524/29.1	67-202	.332	18-68	.265	28-43	.651	16	45	61	3.4	44	0	19	20	2	9	180	10.0
TOTAL	35-18	681/19.5	79-244	.324	21-87	.241	33-50	.660	19	55	74	2.1	66	0	33	34	4	12	212	6.1

			Total		3-Point			VS		Rebo	ounds								Scori	ng
Season	gp-gs	min/avg	fg-fga	pct	fg-fga	pct	ft-fta	pct	off	def	tot	avg	pf	fo	ast	to	blk	stl	pts	avg
2017-18		361/11.6		.383		.326		-			26	0.8		0	26		4	12		3.7
2018-19	32-31	922/28.8	142-370	.384	39-132	.295	75-96	.781	23	82	105	3.3	75	0	32	42	9	22	398	12.4
TOTAL	63-35	1283/20.4	183-477	.384	54-178	.303	94-122	.770	27	104	131	2.1	112	0	58	63	13	34	514	8.2



## **#3 DYLAN SMITH**

## RS-JUNIOR » GUARD » 6-5 » 170 **MOBILE, ALA. (UNC ASHEVILLE)**

- Shot 40 percent from 3 in Pac-12 play
- Scored season-high 16 in back-to-back games against Utah and Colorado
- Played season-high 35 minutes against Oregon State Played 30-plus minutes in each of his final three games of the season
  - Earned Defender of the Game honors for Arizona's first two games of the season

### **GAME-BY-GAME**

				Tota	1	3-Poin	ters	Free th	rows		Rebou	inds								
Opponent	Date	gs	min	fg-fga	pct	3fg-fga	pct	ft-fta	pct	off	def	tot	avg	pf	а	t/o	blk	stl	pts	avg
HOUSTON BAPTIST	11/07/18		19	1-5	.200	0-2	.000	1-3	.333	3	6	9	9.0	3	0	1	2	1	3	3.0
CAL POLY	11/11/18		19	4-8	.500	4-7	.571	0-0	.000	2	5	7	8.0	0	2	2	0	0	12	7.5
UTEP	11/14/18		18	0-5	.000	0-2	.000	1-6	.167	0	4	4	6.7	2	1	1	1	2	1	5.3
vs Iowa St.	11/19/18		11	0-2	.000	0-2	.000	2-2	1.000	0	2	2	5.5	0	0	2	0	0	2	4.5
vs Gonzaga	11/20/18		14	0-2	.000	0-2	.000	0-0	.000	0	2	2	4.8	1	0	1	0	0	0	3.6
vs Auburn	11/21/18		19	0-4	.000	0-3	.000	0-0	.000	1	1	2	4.3	3	0	1	0	0	0	3.0
GA. SOUTHERN	11/29/18		24	4-11	.364	2-7	.286	0-0	.000	1	5	6	4.6	3	1	0	0	0	10	4.0
at UConn	12/02/18		21	3-6	.500	2-5	.400	2-2	1.000	1	4	5	4.6	0	2	1	0	1	10	4.8
UTAH VALLEY	12/06/18		26	4-8	.500	2-3	.667	3-4	.750	0	4	4	4.6	4	2	3	0	0	13	5.7
at Alabama	12/9/18		23	0-3	.000	0-1	.000	0-0	.000	1	3	4	4.5	3	0	0	1	0	0	5.1
BAYLOR	12/15/18		21	3-5	.600	3-5	.600	0-0	.000	0	2	2	4.3	1	2	3	1	0	9	5.5
MONTANA	12/19/18	*	29	0-4	.000	0-4	.000	2-2	1.000	0	3	3	4.2	2	0	3	1	1	2	5.2
UC DAVIS	12/22/18		24	1-4	.250	0-2	.000	2-2	1.000	1	4	5	4.2	4	1	2	0	0	4	5.1
COLORADO	01/03/19	*	29	2-9	.222	2-5	.400	1-2	.500	0	3	3	4.1	2	0	2	0	0	7	5.2
UTAH	01/05/19		29	4-4	1.000	3-3	1.000	0-0	.000	0	4	4	4.1	3	3	2	0	0	11	5.6
at Stanford	01/09/19		23	1-3	.333	0-0	.000	1-1	1.000	0	1	1	3.9	3	2	3	0	1	3	5.4
at California	01/12/19		19	1-6	.167	1-5	.200	0-0	.000	0	2	2	3.8	2	1	0	0	1	3	5.3
OREGON	01/17/19		17	3-5	.600	2-3	.667	0-1	.000	0	2	2	3.7	1	0	2	0	0	8	5.4
OREGON ST.	01/19/19	*	35	4-10	.400	3-5	.600	2-2	1.000	0	6	6	3.8	5	1	1	0	1	13	5.8
at Southern California	01/24/19	*	23	1-8	.125	1-4	.250	2-2	1.000	1	4	5	3.9	2	- 1	0	0	0	5	5.8
at UCLA	01/26/19		24	2-7	.286	2-7	.286	2-2	1.000	1	3	4	3.9	4	3	1	0	1	8	5.9
at Arizona State	01-31-19	*	27	4-9	.444	3-5	.600	0-0	.000	0	3	3	3.9	5	- 1	1	0	1	11	6.1
WASHINGTON	02/07/19	*	28	3-7	.429	3-5	.600	0-0	.000	0	3	3	3.8	0	1	6	0	1	9	6.3
WASHINGTON ST.	02/09/19	*	34	3-9	.333	2-4	.500	2-2	1.000	0	5	5	3.9	2	0	4	0	1	10	6.4
at Utah	02/14/19	*	35	6-14	.429	0-6	.000	4-4	1.000	0	3	3	3.8	1	0	1	0	0	16	6.8
at Colorado	02/17/19	*	31	6-9	.667	4-6	.667	0-0	.000	0	1	1	3.7	5	1	2	1	1	16	7.2
CALIFORNIA	02/21/19	*	23	1-7	.143	1-6	.167	0-0	.000	0	1	1	3.6	1	4	2	0	0	3	7.0
STANFORD	02/24/19	*	23	1-9	.111	0-4	.000	0-1	.000	0	3	3	3.6	2	2	0	0	0	2	6.8
at Oregon St.	02/28/19	*	21	2-6	.333	1-3	.333	2-2	1.000	0	1	1	3.5	0	1	1	0	1	7	6.8
at Oregon	03/02/19	*	30	5-14	.357	3-6	.500	1-1	1.000	1	3	4	3.5	2	1	0	0	0	14	7.1
ARIZONA STATE	03/09/19	*	30	3-5	.600	1-2	.500	2-3	.667	0	7	7	3.6	3	1	3	0	3	9	7.1
vs Southern California	03/13/19	*	31	3-12	.250	1-7	.143	2-2	1.000	0	5	5	3.7	1	1	2	3	2	9	7.2
Totals		15	780	75-220	.341	46-131	.351	34-46	.739	13	105	118	3.7	70	35	53	10	19	230	7.2

Games played: 32 Minutes/game: 24.4 Points/game: 7.2 FG Pct: 34.1 3FG Pct: 35.1 FT Pct: 73.9

Rebounds/game: 3.7 Assists/game: 1.1 Turnovers/game: 1.7 Assist/turnover ratio: 0.7 Steals/game: 0.6 Blocks/game: 0.3

### **SEASON HIGHS**

3 vs. Houston Baptist (11-7-18)
7 vs. Arizona State (3-9-19)
14 (2x) last time at Oregon (3-2-19)
4 (2x) last time at Colorado (2-17-19)
7 (3x) last time at UCLA (1-26-19)
4 at Utah (2-14-19)
6 vs. UTEP (11-14-18)
4 vs. California (2-21-19)
3 vs. USC (3-13-19)
3 vs. Arizona State (3-9-19)

### **CAREER HIGHS**

10 at Coastal Carolina (1-27-16)*
3 vs. Houston Baptist (11-7-18)
8 at Coastal Carolina (1-27-16)*
9 at Charleston Southern (1-9-16)*
22 at Coastal Carolina (1-27-16)*
6 vs. Johnson & Wales (12-5-15)*
14 at Coastal Carolina (1-27-16)*
11 vs. Campbell (12-13-15)*
12 vs. Campbell (12-13-15)*
5 (4x) last time vs. Villanova (3-18-16)*
3 vs. USC (3-13-19)
3 (4x) last time vs. Arizona State (3-9-19)
40 at Radford (1-14-16)*

<sup>\*</sup>Career mark set with UNC Asheville


### SPECIALTY STATS

<u>Season</u> Career Double-digit scoring games 41 3 Led UA in blocks

### **CONFERENCE CAREER STATS** (With UNC Asheville)

					3-Point				F	₹ebs										
Year	G-S	Min/Avg	FG-FGA	Pct	FG-FGA	Pct	FT-FTA	Pct	0	D	Tot	AVG	AST	TO	BLK	STL	. PI	F-D	PTS/	/AVG
2014-15	18-15	542/30.1	73-227	.322	37-137	.270	74-89	.831	9	41	50	2.8	28	54	7	20	50	0-2	257/	/14.3
CONFE	RENC	E CAREE	R STAT	<b>S</b> _(With	n University	of Ariz	ona)													
			Tota		3-Poin	t	F-Thi	OWS		R	ebound	ds							Scori	ng
Season	gp-gs	s min/avg	fg-fga	pct	fg-fga	pct	ft-f	ta p	ct (	off d	ef	tot a	/g p	f fo	ast	to	blk	stl	pts	avg
2017-18	18-6	3 275/15.3	29-72	.403	22-55	.400	6	-7 .85	57	8 2	21	29 1	.6 2	7 1	20	19	3	4	86	4.8
2018-19	18-13	3 481/26.7	52-141	.369	32-79	.405	19-2	23 .82	26	3 5	55	58 3	.2 4	3	23	31	1	12	155	8.6
TOTAL	36-19				54-134	.403	25-3	30 .83	3	11 7	76	87 2	.4 7	) 4	43	50	4	16	241	6.7
CAREE	R STAT	S (With UN	NC Asheville	)			•						•							
					3-Point				R	lebs										
Year	G-S	Min/Avg	FG-FGA	Pct	FG-FGA	Pct	FT-FTA	Pct	0	D	Tot	AVG	AST	TO	BLK	STL	PF	-D	PTS/	AVG
2014-15	34-19	929/27.3	134-363	.369	81-232	.349	111-135	.822	13	77	90	2.6	63	88	11	34	81	l-3	460/	13.5
<b>CAREE</b>	R STAT	<b>S</b> (With Ur	niversity of A	Arizona)																

			Lotal		3-Point		F-Ihrow	/S		Rebo	ounds								Scori	ng
Season	gp-gs	min/avg	fg-fga	pct	fg-fga	pct	ft-fta	pct	off	def	tot	avg	pf	fo	ast	to	blk	stl	pts	avg
2017-18	34-8	498/14.6	49-135	.363	32-97	.330	17-21	.810	12	41	53	1.6	49	1	36	31	7	5	147	4.3
2018-19	32-15	780/24.4	75-220	.341	46-131	.351	34-46	.739	13	105	118	3.7	70	3	35	53	10	19	230	7.2
TOTAL	66-23	1278/19.4	124-355	.349	78-228	.342	51-67	.761	25	146	171	2.6	119	4	71	84	17	24	377	5.7



## **#2 BRANDON WILLIAMS**

# FRESHMAN » GUARD » 6-2 » 190 LOS ANGELES, CALIF. (CRESPI CARMELITE HS)

- Scored in double figures in 17 of 26 games
- Led Arizona in assists in 11 games; second on team with 88 assists
- First Arizona freshman since Khalid Reeves in 1990 to post 8 assists/0 turnovers in a game
- Scored 21 points in win over UTEP
- Registered first-career double-double versus Utah Valley on Dec. 6

### **GAME-BY-GAME**

				Total		3-Poin	ters	Free th	rows		Rebou	nds								
Opponent	Date	gs	min	fg-fga	pct	3fg-fga	pct	ft-fta	pct	off	def	tot	avg	pf	а	t/o	blk	stl	pts	avg
HOUSTON BAPTIST	11/07/18	*	29	2-11	.182	1-6	.167	8-9	.889	0	2	2	2.0	3	5	0	0	0	13	13.0
CAL POLY	11/11/18	*	31	4-9	.444	1-3	.333	0-0	.000	0	2	2	2.0	2	8	0	0	2	9	11.0
UTEP	11/14/18	*	26	6-12	.500	2-3	.667	7-9	.778	0	1	1	1.7	1	3	0	0	4	21	14.3
vs Iowa St.	11/19/18	*	34	2-11	.182	1-7	.143	9-10	.900	0	1	- 1	1.5	1	6	2	0	1	14	14.3
vs Gonzaga	11/20/18	*	34	3-10	.300	1-5	.200	8-9	.889	0	1	1	1.4	2	2	3	0	0	15	14.4
vs Auburn	11/21/18	*	30	2-7	.286	1-5	.200	0-0	.000	0	3	3	1.7	4	1	5	0	1	5	12.8
GA. SOUTHERN	11/29/18	*	24	5-12	.417	2-6	.333	2-2	1.000	2	3	5	2.1	2	6	1	0	0	14	13.0
at UConn	12/02/18	*	27	2-6	.333	0-2	.000	2-2	1.000	0	1	- 1	2.0	2	3	3	1	0	6	12.1
UTAH VALLEY	12/06/18	*	30	6-13	.462	2-6	.333	1-2	.500	2	8	10	2.9	1	5	2	0	1	15	12.4
at Alabama	12/9/18	*	31	6-11	.545	4-7	.571	0-0	.000	0	4	4	3.0	2	1	0	0	0	16	12.8
BAYLOR	12/15/18	*	29	1-9	.111	1-7	.143	0-1	.000	0	3	3	3.0	3	4	3	0	2	3	11.9
MONTANA	12/19/18		23	1-7	.143	1-4	.250	0-0	.000	0	5	5	3.2	1	3	1	0	0	3	11.2
UC DAVIS	12/22/18	*	34	4-10	.400	1-6	.167	0-3	.000	0	2	2	3.1	2	3	0	0	0	9	11.0
COLORADO	01/03/19	*	33	6-17	.353	0-4	.000	2-4	.500	1	1	2	3.0	1	6	2	0	1	14	11.2
UTAH	01/05/19	*	28	2-3	.667	1-1	1.000	6-8	.750	0	1	- 1	2.9	0	3	1	1	1	11	11.2
at Stanford	01/09/19	*	25	4-7	.571	2-3	.667	2-2	1.000	0	2	2	2.8	2	1	2	0	1	12	11.3
at California	01/12/19	*	31	5-7	.714	2-3	.667	4-4	1.000	0	1	- 1	2.7	1	4	5	1	0	16	11.5
OREGON	01/17/19	*	31	3-8	.375	1-4	.250	3-3	1.000	0	7	7	2.9	2	2	2	0	1	10	11.4
OREGON ST.	01/19/19	*	31	5-10	.500	3-4	.750	7-9	.778	0	1	- 1	2.8	1	5	1	2	0	20	11.9
at Southern California	01/24/19	*	36	3-13	.231	1-8	.125	1-2	.500	0	4	4	2.9	4	4	0	0	1	8	11.7
at UCLA	01/26/19	*	32	6-13	.462	4-8	.500	3-3	1.000	0	0	0	2.8	1	3	3	0	3	19	12.0
STANFORD	02/24/19		18	1-4	.250	0-2	.000	2-2	1.000	0	1	- 1	2.7	0	3	2	0	0	4	11.7
at Oregon St.	02/28/19		20	3-8	.375	2-3	.667	2-2	1.000	0	4	4	2.7	5	2	2	0	1	10	11.6
at Oregon	03/02/19		21	3-6	.500	1-3	.333	5-6	.833	0	1	- 1	2.7	3	0	2	0	0	12	11.6
ARIZONA STATE	03/09/19		15	0-2	.000	0-0	.000	4-4	1.000	0	2	2	2.6	5	3	3	0	0	4	11.3
vs Southern California	03/13/19	*	29	2-5	.400	1-4	.250	8-9	.889	0	6	6	2.8	1	2	1	0	_1	13	11.4
Totals		21	732	87-231	.377	36-114	.316	86-105	.819	5	67	72	2.8	52	88	46	5	21	296	11.4

Games played: 26 Minutes/game: 28.2 Points/game: 11.4 FG Pct: 37.7 3FG Pct: 31.6 FT Pct: 81.9 Rebounds/game: 2.8 Assists/game: 3.4 Turnovers/game: 1.8 Assist/turnover ratio: 1.9 Steals/game: 0.8 Blocks/game: 0.2

### **SEASON HIGHS**

Points	21 vs. UTEP (11-14-18)
Total Rebounds	10 vs. Utah Valley (12-6-18)
Offensive Rebs	2 (2x) last time vs. Utah Valley (12-6-18)
Defensive Rebs	8 vs. Utah Valley (12-6-18)
Field Goals	6 (4x) last time at at UCLA (1-26-19)
Field Goal Att	17 vs. Colorado (1-3-19)
3-Point Field Goals	4 at Alabama (12-9-18)
3-Point Field Goal Att	8 at USC (1-24-19)
Free Throws	9 vs. Iowa State (11-19-18)
Free Throw Att	10 vs. Iowa State (11-19-18)
Assists	8 vs. Cal Poly (11-11-18)
Blocks	2 vs. Oregon State (1-19-19)
Steals	4 vs. UTEP (11-14-18)
Minutes	36 at USC (1-24-19)

### **CAREER HIGHS**

Points	21 vs. UTEP (11-14-18)
Total Rebounds	10 vs. Utah Valley (12-6-18)
Offensive Rebs	2 (2x) last time vs. Utah Valley (12-6-18)
Defensive Rebs	8 vs. Utah Valley (12-6-18)
Field Goals	6 (3x) last time at Alabama (12-9-18)
Field Goal Att	
3-Point Field Goals	4 at Alabama (12-9-18)
3-Point Field Goal Att	8 at USC (1-24-19)
Free Throws	9 vs. Iowa State (11-19-18)
Free Throw Att	10 vs. Iowa State (11-19-18)
Assists	8 vs. Cal Poly (11-11-18)
Blocks	2 vs. Oregon State (1-19-19)
Steals	4 vs. UTEP (11-14-18)
Minutes	36 at USC (1-24-19)

### **SPECIALTY STATS**

SeasonCareerDouble-Digit Scoring1717Led UA in assists1010

### **CONFERENCE CAREER STATS**

			Total		3-Point		F-Throw	S		Rebo	unds								Scori	ng
Season	gp-gs	min/avg	fg-fga	pct	fg-fga	pct	ft-fta	pct	off	def	tot	avg	pf	fo	ast	to	blk	stl	pts	avg
2018-19	12-8	321/26.8	41-98	.418	17-43	.395	41-49	.837	1	25	26	2.2	25	2	36	25	4	9	140	11.7
TOTAL	12-8	321/26.8	41-98	.418	17-43	395	41-49	.837	1	25	26	2.2	25	2	36	25	4	9	140	11.7

			Total		3-Point		F-Throw	'S		Rebo	unds								Scoring
Season	gp-gs	min/avg	fg-fga	pct	fg-fga	pct	ft-fta	pct	off	def	tot	avg	pf	fo	ast	to	blk	stl	pts avg
2018-19	20.04	720/00 0	07.004	077	00 444	040	00 10-	0 4 0		^-		اء م		_			_	- 4	000 44 4
2010-19	26-21	732/28.2	87-231	.377	36-114	.316	86-105	.819	5	67	72	2.8	52	2	88	46	5	21	296 11.4



## **#52 KORY JONES**

# RS-SOPHOMORE » GUARD » 6-3 » 170 HERNDON, VA. (WESTFIELD HS)

- Recorded first NCAA points on made three-pointer at Stanford (1-1-2017)
- Walked on to Arizona prior to the 2016-17 season

### **GAME-BY-GAME**

Opponent	Date gs	min	fg-fga	pct	3fg-fga	pct	ft-fta	pct	off	def	tot	avg	pf	а	t/o	blk	stl	pts	avg
CAL POLY	11/11/18	1	0-0	.000	0-0	.000	0-0	.000	0	0	0	0.0	0	0	0	0	0	0	0.0
at Oregon	03/02/19	2	0-0	.000	0-0	.000	0-0	.000	0	0	0	0.0	0	0	0	0	0	0	0.0
Totals	0	3	0-0	.000	0-0	.000	0-0	.000	0	0	0	0.0	0	0	0	0	0	0	0.0


Games played: 2 Minutes/game: 1.5

### **CAREER HIGHS**

Points	3 at Stanford (1-1-17)
	, ,
	N/A
Offensive Rebs	N/A
Defensive Rebs	N/A
Field Goals	1 at Stanford (1-1-17)
Field Goal Att.	1 at Stanford (1-1-17)
3-Point Field Goals	1 at Stanford (1-1-17)
3-Point Field Goal Att	1 at Stanford (1-1-17)
Free Throws	N/A
Free Throw Att	N/A
Assists	N/A
Blocks	N/A
Steals	N/A
Minutes	. 2 (3x) last time at Stanford (1-1-17)

### **CAREER STATS**

Season	gp-gs	min/avg	fg-fga	pct	fg-fga	pct	ft-fta	pct	off	def	tot	avg	pf	fo	ast	to	blk	stl	pts	avg
2016-17	4-0	7/1.8	1-1	1.000	1-1	1.000	0-0	.000	0	0	0	0.0	0	0	0	0	1	0	3	8.0
2018-19	2-0	3/1.5	0-0	.000	0-0	.000	0-0	.000	0	0	0	0.0	0	0	0	0	0	0	0	0.0
TOTAL	6-0	10/1.7	1-1	1.000	1-1	1.000	0-0	.000	0	0	0	0.0	0	0	0	0	1	0	3	0.5



## **#50 ALEC SPENCE**

FRESHMAN » GUARD » 6-6 » 195

ST. LOUIS, MO (SAINT LOUIS COUNTRY DAY SCHOOL)

Joined Arizona as a walk-on prior to the 2018-19 season

### **GAME-BY-GAME**

Totale		Λ	1	0-0	nnn	0-0	nnn	0-0	nnn	Λ	Λ	۸	0.0	Λ	Λ	Λ	n	n	Λ	0.0
CAL POLY	11/11/18	,	1	0-0	.000	0-0	.000	0-0	.000	0	0	0	0.0	0	0	0	0	0	0	0.0
Opponent	Date	gs	min	fg-fga	pct	3fg-fga	pct	ft-fta	pct	off	def	tot	avg	pf	а	t/o	blk	stl	pts	avg
				Total		3-Point	ers	Free the	rows		Rebou	nds								

### **CAREER HIGHS**

Points	N/A
Total Rebounds	N/A
Offensive Rebs	N/A
Defensive Rebs	N/A
Field Goals	N/A
Field Goal Att.	N/A)
3-Point Field Goals	N/A
3-Point Field Goal Att	N/A
Free Throws	
Free Throw Att	N/A
Assists	N/A
Blocks	N/A
Steals	N/A
Minutes	N/A

Season	gp-gs	min/avg	fg-fga	pct	fg-fga	pct	ft-fta	pct	off	def	tot	avg	pf	fo	ast	to	blk	stl	pts	avg
2018-19	1-0	1/1.0	0-0	.000	0-0	.000	0-0	.000	0	0	0	0.0	0	0	0	0	0	0	0	0.0
TOTAL	1-0	1/1.0	0-0	.000	0-0	.000	0-0	.000	0	0	0	0.0	0	0	0	0	0	0	0	0.0



## **#54 MATT WEYAND**

# SOPHOMORE » FORWARD » 6-5 » 195 IRVINE, CALIF. (MATER DEI HS)

Joined program as a walk-on from Mater Dei HS, the same high school as Stanley Johnson

### **GAME-BY-GAME**

			Total	al	3-Point	ters	Free th	rows		Rebou	nds								
Opponent	Date gs	min	fg-fga	pct	3fg-fga	pct	ft-fta	pct	off	def	tot	avg	pf	а	t/o	blk	stl	pts	avg
HOUSTON BAPTIST	11/07/18	2	1-1	1.000	0-0	.000	0-0	.000	1	0	1	1.0	0	0	0	0	0	2	2.0
CAL POLY	11/11/18	2	0-0	.000	0-0	.000	0-0	.000	0	0	0	0.5	0	0	0	0	0	0	1.0
at Utah	02/14/19	2	0-0	.000	0-0	.000	0-0	.000	0	0	0	0.3	0	0	0	0	0	0	0.7
at Oregon	03/02/19	1	0-0	.000	0-0	.000	0-0	.000	0	0	0	0.3	0	0	0	0	0	0	0.5
Totals	0	7	1-1	1.000	0-0	.000	0-0	.000	1	0	1	0.3	0	0	0	0	0	2	0.5

Games played: 4 Minutes/game: 1.8 Points/game: 0.5 Rebounds/game: 0.3

### **CAREER HIGHS**

Points	2 vs. Houston Baptist (11-7-18)
Total Rebounds	1 vs. Houston Baptist (11-7-18)
Offensive Rebs	1 vs. Houston Baptist (11-7-18)
Defensive Rebs	N/A
Field Goals	1 vs. Houston Baptist (11-7-18
Field Goal Att	1 vs. Houston Baptist (11-7-18)
3-Point Field Goals	N/A
3-Point Field Goal Att	N/A
	N/A
Free Throw Att	N/A
Assists	N/A
Blocks	N/A
Steals	N/A
Minutes	2 (3x) last time at Utah (2-14-19)

Season	gp-gs	min/avg	fg-fga	pct	fg-fga	pct	ft-fta	pct	off	def	tot	avg	pf	fo	ast	to	blk	stl	pts	avg
2017-18	1-0	1/1.0	0-0	.000	0-0	.000	0-0	.000	0	0	0	0.0	0	0	0	0	0	0	0	0.0
2018-19	4-0	7/1.8	1-1	1.000	0-0	.000	0-0	.000	1	0	1	0.3	0	0	0	0	0	0	2	0.5
TOTAL	5-0	8/1.6	1-1	1.000	0-0	.000	0-0	.000	1	0	1	0.2	0	0	0	0	0	0	2	0.4

## **HEADSHOT LINEUP**



#1 DEVONAIRE DOUTRIVE 6-5 // 175 // Fr. // G Dallas, Texas



#2 BRANDON WILLIAMS 6-2 // 190 // Fr. // G Los Angeles, Calif.



**#3 DYLAN SMITH** 6-5 // 170 // R-Jr. // G Mobile, Ala.



#4 CHASE JETER 6-10 // 230 // R-Jr. // C/F Las Vegas, Nev.



#5 BRANDON RANDOLPH 6-6 // 175 // So. // G Yonkers, N.Y.



#10 RYAN LUTHER 6-9 // 225 // Sr. // F Gibsonia, Pa.



**#11 IRA LEE** 6-7 // 235 // So. // F Los Angeles, Calif.



#12 JUSTIN COLEMAN 5-10 // 190 // Sr. // G Birmingham, Ala.



#13 STONE GETTINGS 6-9 // 235 // Sr. // F Malibu, Calif.



#23 ALEX BARCELLO 6-2 // 180 // So. // G Chandler, Ariz.



#50 ALEC SPENCE 6-6 // 195 // Fr. // G St. Louis, Mo.



#52 KORY JONES 6-3 // 170 // R-So. // G Herndon, Va.



**#54 MATT WEYAND** 6-5 // 190 // Fr. // F Irvine, Calif.



#55 JAKE DESJARDINS 6-6 // 215 // Jr. // F Henderson, Nev.