

A PLAYER'S PROGRAM PAST CURRENT FUTURE

2014-15 SCHEDULE/RESULTS

DATE	OPPONENT (TV)	TIME/RESULT
<u>N9</u>	Cal Poly Pomona (EX) (Pac-12 Networks)	W, 67-51
<u>N14</u>	Mt. St. Mary's (Pac-12 Networks)	W, 78-55
N16	1-Cal State Northridge (Pac-12 Networks)	W, 86-68
N19	UC Irvine (Pac-12 Networks)	W, 71-54
N24	2-vs. Missouri (ESPN2)	W, 72-53
N25	2-vs. Kansas State (ESPN)	W, 72-68
N26	2-vs. San Diego State (ESPN)	W, 61-59
D2	Gardner-Webb (Pac-12 Networks)	W, 91-65
D6	Gonzaga (ESPN)	W, 66-63 (OT)
D9	Utah Valley (Pac-12 Networks)	W, 87-56
D13	Michigan (ESPN)	W, 80-53
D16	Oakland (Pac-12 Networks)	W, 101-64
D19	at UTEP (Fox Sports 1)	W, 60-55
D23	at UNLV (CBS Sports Network)	L, 67-71
<u>J</u> 4	Arizona State (Fox Sports 1)	W, 73-49
<u>J8</u>	at Oregon (Pac-12 Networks)	W, 80-62
<u>J11</u>	at Oregon State (Fox Sports 1)	L, 56-58
<u>J15</u>	Colorado (ESPN)	W, 68-54
<u>J17</u>	Utah (Pac-12 Networks)	W, 69-51
<u>J22</u>	at Stanford (ESPN2)	W, 89-82
<u>J24</u>	at California (Pac-12 Networks)	W, 73-50
<u>J28</u>	Oregon (Pac-12 Networks)	W, 90-56
<u>J30</u>	Oregon State (Pac-12 Networks)	W, 57-34
F7	at Arizona State (FOX)	L, 78-81
F13	at Washington (ESPN)	W, 86-62
F15	at Washington State (Fox Sports 1)	W, 86-59
F19	USC (Pac-12 Networks)	W, 87-57
F21	UCLA (ESPN)	W, 57-47
F26	at Colorado (ESPN)	W, 82-54
F28	at Utah (ESPN)	W, 63-57
M5	California (ESPN/ESPN2)	W, 99-60
<u>M7</u>	Stanford (CBS)	W, 91-69
<u>M12</u>	3 - vs. California (Pac-12 Networks)	W, 73-51
<u>M13</u>	3 - vs. UCLA (Pac-12 Networks)	W, 70-64
<u>M14</u>	3 - vs. Oregon (ESPN)	W, 80-52
<u>M19</u>	4 - vs. Texas Southern (TNT)	W, 93-72
<u>M21</u>	4 - vs. Ohio State (CBS)	W, 73-58
<u>M26</u>	5 - vs. Xavier (TBS)	W, 68-60
<u>M28</u>	5 - vs. Wisconsin (TBS)	L, 78-85

2014-15 SEASON REVIEW

PAC-12 REGULAR-SEASON CHAMPIONS » PAC-12 TOURNAMENT CHAMPIONS



POINTS OF EMPHASIS

» Arizona won the second-most games in program history (34) and captured both the Pac-12 regular-season and tournament titles en route to advancing to its second-straight Elite Eight, a feat accomplished only once before in program history.

» The Wildcats have been ranked in 60-consecutive AP polls, including the last 40 in the top 10, and 63-straight coaches polls; only Arizona, Duke, Kansas and Louisville have been ranked in every AP poll over the last three years.

» Arizona has 147 victories since the start of the 2010-11 season, the sixth-best total nationally; UA has won 30 games in consecutive seasons for the first time in program history and owns three 30-win seasons under Sean Miller.

» UA was the nation's best team at getting to the line, leading the nation in both free throw attempts (974) and makes (700); four of UA's starters shot at least 150 free throws as UA set a program record for attempts in a season.

» With McConnell ranked in the top 15 nationally in assist average, steals average and assist-to-turnover ratio, Arizona was one of two teams nationally in the top 10 in both offensive and defensive efficiency (also Kentucky).

» Arizona shot 48.8 percent from the floor as a team to rank fifth nationally; UA outscored opponents by an average of 10.2 points per game in the paint, 6.3 per game off of turnovers and 5.5 per game on second chances.

» Ranked third nationally in defensive efficiency in 2014-15, UA has held 80 of its last 83 opponents under the 80-point mark; the Wildcats held 22 opponents under 60 points this season.

» Led by T.J. McConnell (2.2) and Stanley Johnson (1.5), Arizona averaged 7.2 steals per game, which ranked second in the Pac-12 and marked UA's highest average in Miller's tenure as head coach.

» The Wildcats ranked second in the nation with a +8.8 rebound margin and ranked first nationally in defensive rebound percentage at 77.6; Arizona is 126-22 (.851) in Miller's tenure when it wins the battle on the glass.

» Arizona was 26-1 this season when its bench outscored the opponent's reserves; UA got an average of 20.7 points per game from its bench and outscored the opponent's bench by an average margin of 7.4 points per game.

2014-15 ARIZONA ROSTER

No.	Name	Pos.	CI.	Ht.	Wt.	PPG	RPG	APG	Hometown
0	Parker Jackson-Cartwright	G	Fr.	5-10	160	2.9	1.4	1.8	Los Angeles, Calif.
1	Gabe York	G	Jr.	6-3	185	9.2	2.1	1.2	West Covina, Calif.
4	T.J. McConnell	G	Sr.	6-1	195	10.4	3.8	6.3	Pittsburgh, Pa.
5	Stanley Johnson	F	Fr.	6-7	245	13.8	6.5	1.7	Fullerton, Calif.
12	Ryan Anderson	F	Sr.	6-9	230	-	-	-	Lakewood, Calif.
14	Dusan Ristic	С	Fr.	7-0	245	3.4	2.1	0.1	Novi Sad, Serbia
20	Kadeem Allen	G	Jr.	6-3	195	-	-	-	Wilmington, N.C.
21	Brandon Ashley	F	Jr.	6-9	230	12.2	5.2	0.7	San Francisco, Calif.
23	Rondae Hollis-Jefferson	F	So.	6-7	220	11.2	6.8	1.6	Chester, Pa.
24	Elliott Pitts	G	So.	6-5	185	3.5	1.0	0.4	Dublin, Calif.
31	Matt Korcheck	F	Sr.	6-10	235	1.2	0.8	0.1	Tucson, Ariz.
35	Kaleb Tarczewski	С	Jr.	7-0	245	9.3	5.2	0.3	Claremont, N.H.
44	Trey Mason	G	So.	6-2	180	0.3	0.1	0.0	Los Angeles, Calif.
50	Jacob Hazzard	G	Jr.	6-0	160	0.1	0.0	0.1	Los Angeles, Calif.
55	Drew Mellon	F	Sr.	6-6	205	0.0	0.3	0.0	Santa Ana, Calif.

Schedule Key

1 - EA Sports Maui Invitational Opening Round (Tucson, Ariz.)

2 - EA Sports Maui Invitational Championship Round (Lahaina, Hawaii)

- 3 Pac-12 Tournament (Las Vegas, Nev.)
- 4 NCAA second and third rounds (Portland, Ore.)
- 5 NCAA regional rounds (Los Angeles, Calif.)

PRONUNCIATION GUIDE

RONDAE Hollis-Jefferson	Ron-day
Matt KORCHECK	
Drew MELLON	(like the fruit)
DUSAN RISTIC	Doo-sahn Wrist-itch
Kaleb TARCZEWSKI	Tar-zoo-ski

ARIZONA'S CURRENT STREAKS

All games	1 L
At McKale Center	38 W
On the road	4 W
At neutral sites	1 L
Non-conference home games	24 W
Non-conference road games	1 L
Pac-12 games overall	8 W
Pac-12 home games	
Pac-12 road games	4 W

2014-15 HONORS

Brandon Ashley

Honorable mention All-Pac-12 Pac-12 Tournament MOP Pac-12 Tournament All-Tournament Team Naismith Trophy Watch List Wooden Award Preseason Top 50 Lute Olson Award Watch List

Rondae Hollis-Jefferson

NCAA All-West Regional Team First-team All-Pac-12 Pac-12 All-Defensive Team Pac-12 Tournament All-Tournament Team EA Sports Maui Invitational All-Tournament Team Pac-12 Player of the Week (2-16-15) Karl Malone Award Finalist Naismith Trophy Watch List Wooden Award Preseason Top 50

Stanley Johnson

Julius Erving Small Forward of the Year Third-team NABC All-American USBWA Freshman All-American USBWA All-District IX NABC first-team All-District 20 Pac-12 Freshman of the Year First-team All-Pac-12 Pac-12 All-Freshman Team Pac-12 Tournament All-Tournament Team EA Sports Maui Invitational MVP EA Sports Maui Invitational All-Tournament Team Wayman Tisdale National Freshman of the Week (1-19-15) Pac-12 Player of the Week (12-1-14, 1-19-15) NCAA.com Player of the Week (1-19-15) Julius Erving Award Finalist Naismith Trophy Midseason Top 30 Naismith Trophy Watch List Robertson Trophy Midseason Watch List Wooden Award Late Season Top 20 Wooden Award Midseason Top 25 Wooden Award Preseason Top 50 Wayman Tisdale Award Finalist Wayman Tisdale Award Midseason Watch List

T.J. McConnell

NBC CollegeBasketballTalk Third-Team All-American NCAA All-West Regional Team USBWA All-District IX NABC first-team All-District 20 First-teamAll-Pac-12 Pac-12 All-Defensive Team Pac-12 Tournament All-Tournament Team NCAA.com Player of the Week (3-9-15) Cousy Award Finalist Cousy Award Watch List

Sean Miller

Jim Phelan Award Finalist

ARIZONA'S POSSIBLE STARTING LINEUP

23	Ronda 6-7 • 22	e Hollis- . 0 • So. • Ch	Jefferso lester, Pa.	n
F	PPG	RPG	SPG	MPG
	11.2	6.8	1.2	28.7

21		on Ashle 0 • Jr. • Sar		o, Calif.	
F	<u>PPG</u> 12.2	RPG 5.2	BPG 0.7	<u>MPG</u> 27.8	
35		Tarczews 5 • Jr. • Cla		I.H.	
С	<u>PPG</u> 9.3	RPG 5.2	BPG 0.6	<u>MPG</u> 26.0	
-	TIM	Connoll			

4		5 • Sr. • Pitt	tsburgh, P	a.	
G	<u>PPG</u> 10.4	RPG 3.8	APG 6.3	<u>MPG</u> 30.5	
					_

5		y Johnso 5 • Fr. • Ful		lif.	
F	PPG	RPG	SPG	MPG	
F	13.8	6.5	1.5	28.4	

THE ARIZONA BENCH

0		Jackson 60 • Fr. • Lo		2
	PPG	RPG	APG	MPG
D	29	1.4	18	96

 Gabe York

 6-3 • 185 • Jr. • West Covina, Calif.

 PPG
 RPG
 APG
 MPG

 9.2
 2.1
 1.2
 23.1

- Dusan Ristic

 7-0 · 245 · Fr. · Novi Sad, Serbia

 PPG
 RPG
 BPG
 MPG

 3.4
 2.1
 0.3
 8.6
- 20 Kadeem Allen 6-3 · 195 · Jr. · Wilmington, N.C. G <u>PPG RPG APG MPG</u>

 Elliott Pitts 6-5 • 185 • So. • Dublin, Calif.

 G
 PPG
 RPG
 APG
 MPG

 3.5
 1.0
 0.4
 14.9

- Matt Korcheck

 6-10 · 235 · Sr. · Tucson, Ariz.

 PPG
 RPG
 BPG
 MPG

 1.2
 0.8
 0.3
 3.7
- Prey Mason

 6-2 180 So. Los Angeles, Calif.

 PPG
 RPG
 APG
 MPG

 0.3
 0.1
 0.0
 1.3
- Jacob Hazzard

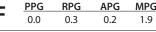
 6-0 · 160 · Jr. · Los Angeles, Calif.

 G
 <u>PPG
 RPG
 APG
 MPG

 0.1
 0.0
 0.1
 1.6

 </u>

55 Drew Mellon 6-6 • 205 • Sr. • Santa Ana, Calif. PPG RPG APG M





First-team All-Pac-12 and Pac-12 All-Defensive Team ... Had four double-doubles on the year and six for his career ... Shot .502 from the floor to rank 12th in P12 ... Scored 10+ points 27 times this season, and 31 of UA's last 42 games ... Shot .707 from the line and ranked second in P12 with 205 free throw attempts.

Pac-12 Tournament MOP ... Reached double figures 28 times with four 20-point efforts ... Scored in double figures in 16 of UA's last 21 games ... Ranked second on the team in scoring and blocks ... Attempted a career-high 172 free throws, third-most on the team ... Ranked ninth in P12 in field goal percentage (.514).



First-team All-P12 and P12 All-Defensive Team ... Ranked 11th nationally in assists/gm (6.3) and assist-to-turnover ratio (3.05) ... Ranked 2nd on UA single-season chart in assists (238) and 3rd in steals (83) ... Had three point/assist double-doubles this year ... Owns UA career record with 3.03 assist-to-turnover ratio.

Julius Erving Small Forward of the Year ... NABC third-team All-American ... USBWA Freshman All-American ... Pac-12 Freshman of the Year and first-team All-Pac-12 ... Ranked third among freshmen nationally in FTA (178) ... Scored in double figures 30 times and had three double-doubles.

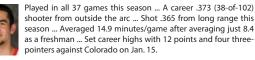


Played in 34 games ... Missed four games at the beginning of February due to a concussion ... Had a 2.61 assist-to-turnover ratio (60/23) in 9.6 mpg this season ... Averaged one turnover per 14.3 minutes played ... Shot .453 from the floor and .391 from the there-point line.

Scored in double figures 18 times and led the team in scoring four times on the year ... Shot .400 from long range to rank ninth in the P12 ... Made a team-high 1.8 three-pointers per game to rank 11th in the P12 ... Shot a career-best .811 from the line, including .829 (29-of-35) in P12 games.

Saw action off the bench in 36 games this season ... Averaged 4.4 points on .636 shooting in conference play ... Shot 61.5 percent from the field, the best by a UA freshman under Sean Miller ... Averaged 15.7 points per 40 minutes played ... Had 12 first-half points on 4-of-4 shooting in the win over UCLA on Feb. 21.

Redshirted his first season in the Arizona program ... Named 2014 National JUCO Player of the Year by both the NABC and NJCAA ... A first-team JUCO All-American by both the NABC and NJCAA in both of his seasons at Hutch.



Saw action in 21 games on the year ... Made his first-career start against Stanford on March 7 ... Set a career-high with four points against Gardner-Webb and matched it three more times ... More than a third of his career rebounds (17-of-47) came on the offensive glass.

Saw action in nine games this season, averaging 0.3 points and o.1 rebounds ... Second-year walk-on who saw action in 10 games in 2013-14 ... Mother played volleyball at UA and father was a member of Wildcats' 1988 Final Four team.



Saw action in 17 games this season ... Third-year walk-on ... Has seen action in 36-career games ... Averaged 1.5 points and shot 47.1 percent from the floor in 2013-14 ... Represented UA on the Pac-12's tour of China during the summer of 2014.



Saw action in a career-high 12 games this season ... Fourth-year walk-on ... Saw action in 25-career games ... Had career averages of 0.1 points and 0.2 rebounds in 1.8 minutes per appearance.

ASSOCIATED PRESS POLL

Rank	Team	Record	Pts.
1.	Kentucky (65)	34-0	1,625
2.	Villanova	32-2	1,522
3.	Wisconsin	31-3	1,460
4.	Duke	29-4	1,406
5.	Arizona	31-3	1,405
6.	Virginia	29-3	1,333
7.	Gonzaga	32-2	1,229
8.	Notre Dame	29-5	1,178
9.	lowa State	25-8	1,043
10.	Kansas	26-8	995
<u>11.</u>	Northern Iowa	30-3	979
12.	Maryland	27-6	935
13.	Oklahoma	22-10	740
14.	Wichita State	28-4	737
15.	North Carolina	24-11	703
16.	Baylor	24-9	680
17.	Louisville	24-8	614
18.	SMU	27-6	485
19.	Utah	24-8	455
20.	West Virginia	23-9	398
21.	Arkansas	26-8	373
22.	Georgetown	21-10	177
23.	Michigan State	23-11	159
24.	Butler	22-10	142
25.	VCU	26-9	109

Others receiving votes: Oregon 91; Providence 62; Xavier 18; Davidson 16; Ohio State 12; Stephen F. Austin 12; Wyoming 6; Boise State 5; LSU 5; Valpo 3; BYU 3; Murray State 2; Harvard 2; Wofford 2; Colorado State 1; Dayton 1; Iowa 1; Purdue 1.

USA TODAY COACHES POLL

Rank	Team	Record	Pts.
1.	Duke (29)	35-4	773
2.	Wisconsin	36-4	739
3.	Kentucky (2)	38-1	720
4.	Arizona	34-4	659
5.	Notre Dame	32-6	614
6.	Gonzaga	35-3	608
7.	Michigan State	27-12	572
<u>8.</u>	Virginia	30-4	525
9.	Villanova	33-3	500
<u>10.</u>	Louisville	27-9	474
<u>11.</u>	Wichita State	30-5	452
12.	North Carolina	26-12	403
<u>13.</u>	Oklahoma	24-11	360
14.	Northern Iowa	31-4	350
15.	Utah	26-9	342
16.	Maryland	28-7	331
17.	Kansas	27-9	330
18.	West Virginia	25-10	286
19.	Iowa State	25-9	243
20.	Arkansas	27-9	143
21.	Baylor	24-10	112
22.	Xavier		
23.	Butler	23-11	89
24.	North Carolina State	22-14	88
25.	Oregon	26-10	56

Others receiving votes: SMU 55; Georgetown 45; UCLA 39; VCU 13; San Diego State 12; Ohio State 10; Dayton 8; Iowa 7; Providence 3; Purdue 2; Cincinnati 2; LSU 2; UAB 1; Murray State 1.

STATISTICAL COMPARISON

ARIZONA RECORD BY STARTING LINEUP

McConnell, Johnson, Hollis-Jefferson, Ashley, Tarczewski
McConnell, York, Johnson, Ashley, Tarczewski12-1 (.923)
McConnell, Pitts, Hollis-Jefferson, Ashley, Tarczewski
McConnell, Johnson, Hollis-Jefferson, Ashley, Korcheck

2014-15 SPECIALTY STATS COMPARISON

Opponent	Paint	OffTO	2nd Chance	Fast Break	Bench
Mount St. Mary's	40/16	27/4	8/4	19/0	28/15
Cal State Northridge	34/28	11/23	14/5	6/4	38/16
UC Irvine	28/24	17/12	18/5	4/0	24/8
vs. Missouri	26/20	24/8	8/15	8/4	27/11
vs. Kansas State	30/26	13/19	12/6	7/5	8/13
vs. San Diego State	18/24	22/9	12/14	11/2	21/16
Gardner-Webb	44/14	13/3	14/6	6/0	33/13
Gonzaga	24/30	12/11	5/4	6/0	13/8
Utah Valley	44/14	23/6	17/7	12/0	45/25
Michigan	42/16	17/10	10/4	12/6	23/11
Oakland	38/26	21/4	21/5	8/0	37/19
at UTEP	22/30	11/15	13/10	9/3	6/11
at UNLV	34/34	19/18	8/19	11/6	6/19
Arizona State	26/16	21/20	10/6	4/4	28/17
at Oregon	32/26	13/6	15/11	6/7	11/16
at Oregon State	22/22	14/9	5/2	6/0	13/14
Colorado	30/14	16/7	17/4	4/6	15/4
Utah	34/14	16/11	18/3	2/4	6/11
at Stanford	38/32	16/10	10/11	0/2	26/15
at California	28/22	20/12	5/6	4/4	24/0
Oregon	44/18	23/10	14/4	12/4	33/13
Oregon State	30/14	18/8	11/6	8/0	13/9
at Arizona State	40/36	13/11	13/6	2/2	8/26
at Washington	46/20	15/13	11/8	15/11	20/10
at Washington State	46/12	15/3	11/3	4/11	14/6
USC	30/18	25/15	20/14	14/8	26/21
UCLA	22/16	11/13	16/0	3/6	27/0
at Colorado	30/16	15/10	10/8	3/6	25/25
at Utah	18/16	8/4	16/6	4/0	14/17
California	42/22	22/6	13/4	12/2	34/16
Stanford	28/16	25/10	13/4	5/2	41/15
vs. California	26/26	13/3	6/4	2/2	12/11
vs. UCLA	20/32	8/11	12/9	4/9	8/7
vs. Oregon	36/18	15/8	13/3	6/0	18/5
vs. Texas Southern	48/30	14/17	12/9	0/8	9/23
vs. Ohio State	30/22	20/7	12/3	8/8	24/10
vs. Xavier	18/34	13/10	12/8	2/4	14/22
vs. Wisconsin	38/26	8/12	6/5	3/0	13/5
TOTALS	1226/840	627/388	461/251	252/140	785/503

PAC-12 STANDINGS (THRU APRIL 6)

Rank	Team	Pac-12	Overall
<u>1.</u>	Arizona	16-2	34-4
2.	Utah	13-5	26-9
	Oregon	13-5	26-10
4.	UCLA	11-7	22-14
5.	Stanford	9-9	24-13
	Arizona State	9-9	18-16
7.	Oregon State	8-10	17-14
8.	California	7-11	18-15
	Colorado	7-11	16-18
	Washington State	7-11	13-18
<u>11.</u>	Washington	5-13	16-15
<u>12.</u>	USC	3-15	12-20

PAC-12 PLAYER OF THE WEEK

Nov. 17	Tyrone Wallace (California)
Nov. 24	Norman Powell (UCLA)
Dec. 1	Stanley Johnson (Arizona)
Dec. 8	
Dec. 15	Delon Wright (Utah)
Dec. 22	Elijah Stewart (USC)
Dec. 29	Anthony Brown (Stanford)
Jan. 5	Chasson Randle (Stanford)
Jan. 12	Kevon Looney (UCLA)
	Stanley Johnson (Arizona)
Jan. 26	Gary Payton II (Oregon State)
	Norman Powell (UCLA)
Feb. 9	Joseph Young (Oregon)
Feb. 16	Rondae Hollis-Jefferson (Arizona)
Feb. 23	Andrew Andrews (Washington)
March 2	Norman Powell (UCLA)
March 9	Shaquielle McKissic (Arizona State)

THIS WEEK IN THE PAC-12

MILLER'S PROCESS PAYING DIVIDENDS IN TUCSON

Arizona head coach Sean Miller stressed the importance of "honoring the process" upon taking the reigns of the UA program in 2009, and over the last six seasons, that process has paid off in a major way.

Since the start of the 2010-11 campaign, Miller has guided the Wildcats to a 147-37 (.799) record, marking both the most wins and the best winning percentage in the Pac-12 over that time. Arizona has won three regular-season conference titles and a Pac-12 Tournament crown, made four Sweet 16s and advanced to three Elite Eights during that timeframe.

Miller's 2010-11, 2013-14 and 2014-15 Arizona squads are the only Pac-12 teams to reach 30 wins or advance to the Elite Eight since the beginning of the 2010-11 season. UA was also the first Pac-12 team to attain the No. 1 ranking in the Associated Press poll since January 2006, holding it for eight-straight weeks during the 2013-14 campaign.

Since 2009, Miller has also signed 19 recruits ranked in the top 100 of ESPN RecruitingNation's individual charts - the second-most in the nation over that span. UA and Kentucky are the only schools in the nation to pull in five-straight top-10 recruiting classes from 2011-15.

WILDCATS CAP SPECIAL TWO-YEAR RUN WITH SECOND-STRAIGHT ELITE EIGHT

With its appearance in the NCAA West Regional in each of the last two seasons, Arizona has played in consecutive Elite Eights for just the second time in program history, and the first since 1997 and 1998.

UA's latest Elite Eight berth came on the heels of sweeping the Pac-12 regular-season and tournament titles for te first time since 1990, and the first time in the conference 2008. Arizona's back-to-back Pac-12 regular-season titles are the program's first since 1993 and 1994.

The Wildcats' 67 wins over the last two seasons were the most in program history over a two-year period, while their .882 winning percentage over the last two campaigns marked the second-best in program history in a two-year span.

UA CAPTURES SECOND-STRAIGHT PAC-12 TITLE, THIRD IN FIVE YEARS

The Wildcats' win over California on March 5 wrapped up the outright 2015 Pac-12 regular-season championship, UA's second in a row and third in five years. The crown was Arizona's 14th Pac-12 regular-season title and the 31st conference championship of any kind in program history.

The league titles in the last two seasons marked the first time UA has won back-to-back Pac-12 championships since capturing two in a row from 1993-94. Since joining the Pac-12, Arizona has won the regular season title an average of every 2.1 years. The Wildcats have won at least three championships per decade since the 1980s, their first full decade in the Pac-12.

UA's win over Stanford on March 7 moved the Wildcats to 16-2 in the Pac-12, Arizona's best Pac-21 record since 2003 and the best final league record by any Pac-12 team since the 2007-08 campaign.

ARIZONA WINS FIFTH PAC-12 TOURNAMENT TITLE

UA ended a 13-year drought of Pac-12 Tournament championships this season with the first of the Sean Miller Era, winning its three games in Las Vegas by an average of 18.7 points per game to claim the 32nd conference title in program history.

While Arizona averaged 74.3 points and 15.0 assists per game, while shooting .473 as a team, the championship was fueled by defensive effort in typical UA fashion. The Wildcats limited their three Pac-12 Tournament opponents to 55.7 points and .390 shooting from the floor, both tournament bests.

After winning three conference tournament titles in a row from 1988-90, UA hadn't won a Pac-10/12 Tournament championship since claiming the first edition of the revived event in 2002.

ASHLEY COLLECTS PAC-12 TOURNAMENT MOP HONORS

The fourth-leading scorer in the tournament with an average of 19.7 points per game, Brandon Ashley was recognized as the Pac-12 Tournament Most Outstanding Player in a vote by the media covering the event.

Ashley's 19.7 points per game came on 73.1 percent shooting from the field, fifth-best at the tournament, and he also knocked down 21-of-24 free throws. He scored a career-high 24 points on 9-of-11 shooting to power UA to a 70-64 win over UCLA in the semifinals, and put up 20 points on 6-of-8 shooting from the floor and 8-of-10 shooting from the line as an encore in the finals win over Oregon.

The San Francisco native was joined on the Pac-12 Tournament All-Tournament team by teammates Rondae Hollis-Jefferson, Stanley Johnson and T.J. McConnell.

JOHNSON CLEANS UP DURING INDIVIDUAL AWARDS SEASON

Following one of the best individual seasons in the country in 2014-15, Stanley Johnson was a popular choice for individual awards befitting the leading scorer and second-leading rebounder on one of the nation's top teams.

The Fullerton, Calif., native was named the winner of the inaugural Julius Erving Small Forward of the Year Award presented at the first-ever ESPN College Basketball Awards Show. Johnson beat out the likes of Justin Anderson (Virginia), Sam Dekker (Wisconsin), LaDontae Henton (Providence) and Justise Winslow (Duke) for the prestigious honor.

He also became the 28th All-American in Arizona history, and the fourth in the Sean Miller Era, when he was recognized as a third-team selection by the NABC. Prior to that accolade, Johnson garnered inclusion on the five-man Freshman All-America by the USBWA.

Johnson is the first Arizona player named to the USBWA Freshman All-America Team, which is in its third year of existence.

FOUR WILDCATS HONORED BY PAC-12, JOHNSON NAMED FOY

Stanley Johnson became the eighth player in Arizona men's basketball history to earn Pac-12 Freshman of the Year honors on March 9, joining Brandon Ashley, Rondae Hollis-Jefferson and T.J. McConnell as UA players to earn All-Pac-12 honors. Hollis-Jefferson and McConnell were also named to the Pac-12 All-Defensive Team.

TRACKING THE WILDCATS

Category	14-15	Miller Era
Overall In the Pac-12	34-4	163-52
In the Pac-12 In non-conference games	<u>16-2</u> 18-2	<u>79-29</u> 84-23
At McKale Center	17-0	91-11
On the road	8-3	40-26
At a neutral site	9-1	31-14
Leads at halftime	29-3	131-18
Trails at halftime	2-1	29-32
Tied at halftime	3-0	3-2
In overtime	1-0	8-5
Shoots .500 or better	17-1	62-2
Shoots less than .500	17-3	101-50
Leads in FG pct.	27-1	121-9
Trails in FG pct.	6-3	41-43
Same FG pct. Leads in three-point FG pct.	<u>0-0</u> 21-1	<u> </u>
Trails in three-point FG pct.	12-3	48-30
Same three-point FG pct.	12-5	2-0
Makes 10 or more three-point FG	1-0	26-3
Leads in FT made	30-3	123-19
Trails in FT made	1-1	31-31
lied in FT made	3-0	9-2
Leads in FT attempts	27-2	125-20
Trails in FT attempts	4-2	40-29
Tied in FT attempts	3-0	8-3
Leads in rebounds	30-2	126-22
Trails in rebounds	3-2	32-27
Tied in rebounds	1-0	5-3
Fewer turnovers than opponent	30-2	99-17
More turnovers than opponent	3-1	53-33
Same amount of turnovers as opponent	1-1	11-2
Leads in bench points Trails in bench points	<u>26-1</u> 7-3	<u>111-19</u> 48-32
Tied in bench points	1-0	40-32
Has a player score 20 or more points	8-1	71-21
Has a player score 30 or more points	0-0	5-0
No Arizona player fouls out	24-0	113-32
One Arizona player fouls out	10-3	48-14
Two or more Arizona players foul out	0-1	2-6
Plays a ranked opponent	5-1	12-11
Plays in an in-season tournament	4-0	18-4
On television	34-4	163-52
In day games	9-1	50-18
In night games	25-2	113-33
In November	6-0	30-5
In December	<u>6-1</u> 8-1	35-9
In January In February	<u>8-1</u> 6-1	<u> </u>
In March	8-1	30-13
In April	0-0	0-0
On Sunday	3-1	23-6
On Monday	1-0	7-2
On Tuesday	4-1	13-1
On Wednesday	3-0	18-7
On Thursday	9-0	47-12
On Friday	5-0	13-4
On Saturday	9-2	42-20
Final margin is five points or less	4-3	36-24
Final margin is 6-10 points	5-1	32-14
Final margin is 11-20 points	7-0	45-10
Final margin is 21 points or more	18-0	50-4
Scores 59 points or less	2-1	6-14
Scores 60-69 points	7-1	<u>38-20</u>
Scores 70-79 points Scores 80-89 points	<u>9-2</u> 10-0	<u>62-16</u> 39-1
Scores 90-99 points	5-0	14-0
Scores 100 points or more	1-0	4-0
		ŕV

With three players on the All-Pac-12 first team, the league champion Wildcats were the only program with multiple first-team honorees, and Arizona's four total All-Pac-12 selections were also a league high. UA was the only program with multiple players on the five-man Pac-12 All-Defensive Team.

The league's freshman leader in scoring, steals, free throws made and free throw attempts, Johnson is the second-straight Pac-12 Freshman of the Year for Arizona after Aaron Gordon claimed the award in 2014. He was also the lone freshman named to the All-Pac-12 first team.

ARIZONA AMONG NATION'S WINNINGEST PROGRAMS OVER LAST FOUR YEARS

While Sean Miller and Co. arrived in Tucson for the 2009-10 season, the 2010-11 campaign effectively marks the beginning of the Miller Era. Five years ago, the Wildcats claimed their first conference championship under Miller and made a run to the Elite Eight that only ended at the hands of eventual national champion Connecticut.

A winning culture has been restored at Arizona, and over the last five years, few nationally have been better at winning than Miller's Wildcats.

MOST WINS NATIONALLY SINCE 2010-11 (THROUGH APRIL 6)

1.	Kentucky	155
2.	Wichita State	151
3.	Duke	150
	Kansas	150
5.	Louisville	148
6.	Arizona	147
	Gonzaga	147
8.	Ohio State	143
9.	San Diego State	141
10.	Wisconsin	140

UA HAS LEAGUE'S MOST 25-WIN SEASONS SINCE MILLER'S ARRIVAL

Arizona's win at Colorado on Feb. 26 was its 25th of the 2014-15 season, marking the fourth time in head coach Sean Miller's tenure that the Wildcats have reached the 25-win mark.

In that same timeframe, the rest of the Pac-12 has combined to produce just seven 25-win campaigns. Miller's 2010-11, 2013-14 and 2014-15 Arizona squads are the lone Pac-12 teams to win 30 games since he arrived in Tucson to start the 2009-10 season.

25-WIN SEASONS BY PAC-12 TEAMS, MILLER ERA (FINAL)

Arizona	4
UCLA	2
Oregon	2
Stanford	1
Washington	1
Utah	1

1.

2.

4.

1. 2. 4.

CONTINUING A WINNING TRADITION

At Arizona, winning isn't simply expected - it's part of the program's culture. Since the 1984-85 campaign, the Wildcats have strung together a Pac-12-best 31-consecutive on-court winning seasons.

Over that same time span, UA ranks fourth nationally in terms of 20-win seasons with 28 such performances. The Wildcats have won an average of more than 25 games per season during that time.

20-WIN SEASONS, 1985-PRESENT (FINAL)

Kansas	30
Syracuse	29
Duke	29
Arizona	28
North Carolina	28

UA LOCKS UP ANOTHER OF PROGRAM'S TOP FOUR-YEAR RUNS

In 2013-14, Arizona capped what was then the second-best four-year in the history of the program, totaling 113 wins from 2011-14.

The Wildcats topped that with the four-year period ending this season, winning 117 games from 2012-15 to tie for the best four-year win total in UA history.

TOP FOUR-YEAR WIN TOTALS, UA HISTORY

1.	1988-91	117
	2012-15	117
3.	2011-14	113
4.	1987-90	107
	1998-2001	107
	2000-03	107

The Wildcats' 34 wins in 2014-15 are the second-most in UA history. Three of the six winningest seasons in UA history have come under the direction of Sean Miller. With 33 wins in 2013-14 and 34 this season, UA won 30 games in back-to-back seasons for the first time in program history.

TOP SINGLE-SEASON WIN TOTALS, UA HISTORY 35 34

1987-	88		
2014	4 -		

2014-15

1. 2.

MILLER ERA GAME HIGHS AND LOWS

ARIZONA GAME HIGHS

ARIZONA GAME HIGHS	
Points	
Field goals	
Field goal attempts	74 at California (2/5/11)
Field goal percentage	
Three-point field goals	
Three-point field goal attempts	
Three-point field goal percentage	
Free throws	34 vs. Northern Colorado (11/21/10)
Free throw attempts	
Free throw percentage	1.000 (12-12) at California (2/1/14)
Rebounds	55 vs. Fairleigh Dickinson (11/18/13)
Assists	.25 vs. Charleston Southern (11/11/12)
Steals	
Blocked shots	
Turnovers	27 vs. Southern Mississippi (12/4/12)
Fouls	

ARIZONA GAME LOWS

Points	
Field goals	
Field goal attempts	
Field goal percentage	
Three-point field goals	
Three-point field goal attempts	5 at California (1/24/15)
Three-point field goal percentage	
Free throws	
Free throw attempts	
Free throw percentage	
Rebounds	19 vs. Northern Arizona (12/16/10)
Assists	
Steals	0 at Washington (2/18/12)
Blocked shots	
Turnovers	5, 3x, last at Oregon State (1/11/15)
Fouls	

OPPONENT GAME HIGHS

Points	
Field goals	
Field goal attempts	73, 2x, last New Mexico State (11/29/11)
Field goal percentage	
Three-point field goals	14, 2x, last Long Beach State (11/19/12)
Three-point field goal attempts	32, 2x, last Long Beach State (11/19/12)
Three-point field goal percentage	e
Free throws	
Free throw attempts	
	1.000, 2x, last Oral Roberts (12/18/12)
Rebounds	
Steals	
Blocked shots	
Turnovers	
Fouls	

OPPONENT GAME LOWS

Points	
Field goals	
Field goal attempts	
Three-point field goals	1, 11x, last Texas Tech (12/3/13)
Three-point field goal percentage	
Free throws	1, California (1/24/15)
Free throw attempts	4, California (1/24/15)
Free throw percentage	
Rebounds	
Assists	4, 3x, last San Diego State (3/27/14)
Steals	0, 2x, last Gardner-Webb (12/2/14)
Turnovers	
Fouls	

2013-14	33
1997-98	30
2004-05	30
2010-11	30

UA TOPS PAC-12 IN HOMECOURT WIN PERCENTAGE SINCE 2010-11

Since the start of the 2010-11 season, Arizona has a 80-6 record at McKale Center, translating to a Pac-12best .930 home winning percentage.

That timeframe includes three undefeated home seasons: 17-0 in 2010-11, 18-0 in 2013-14 and 17-0 in 2014-15. Prior to the Wildcats' first unblemished home season under Sean Miller in 2010-11, UA hadn't gone unbeaten at home since the 1998-99 campaign.

TOP HOMECOURT WINNING PERCENTAGE, PAC-12 SINCE 2010-11 (THROUGH APRIL 6)

1.	Arizona	.930 (80-6)
2.	UCLA	.865 (77-12)
3.	Colorado	.837 (72-14)
4.	Oregon	.818 (81-18)
5.	Stanford	.773 (68-20)

2

ARIZONA ENDS SEASON WITH LENGTHY HOME WINNING STREAK

Arizona was 17-0 at home in 2014-15, marking the program's third unblemished home slate under head coach Sean Miller and the 12th in the history of McKale Center. UA is 91-11 (.892) at McKale Center with Miller at the helm.

The Wildcats' current 38-game home winning streak is the third-longest in program history. UA's 81 and 71game home winning streaks currently rank fifth and 10th in NCAA history, respectively. UA's 38-game streak is the longest active run of consecutive home wins in the nation.

ARIZONA'S LONGEST HOME WINNING STREAKS, MODERN HISTORY

1.	1945-51	81
2.	1987-92	71
3.	2013-present	38
4.	1975-77	37

1975-77	37
1996-99	37

Arizona has also won 24-consecutive regular-season non-conference games at home, a streak that ranks as the nation's seventh-longest.

LONGEST REGULAR-SEASON NON-CONFERENCE HOME WINNING STREAKS NATIONALLY (THROUGH APRIL 6)

Duke	116
Minnesota	43
III in a in	26

3.	Illinois	36
4.	Wichita State	31

Pittsburgh	31
lowa State	28

24

6. Iowa State

Arizona 7.

UA AGAIN AMONG ADJUSTED DEFENSIVE EFFICIENCY LEADERS

Bolstered by a defensive effort that ranked fourth nationally in field goal percentage defensive and sixth in scoring defense, UA ranked first nationally in adjusted defense in 2013-14.

The Wildcats ranked third nationally in that department this season, allowing less points per 100 possessions less than last season's nation-leading average.

Arizona's harassment of opposing ballhandlers was one of the catalysts for its high-level defensive efficiency in 2014-15, as UA ranked second in the Pac-12 with an average of 7.2 steals per game.

ARIZONA ADJUSTED DEFENSIVE EFFICIENCY SINCE 2009-10

		National Rank	Rating
	2009-10	108th	97.9
	2010-11	71st	96.4
	2011-12	43rd	93.8
	2012-13	32nd	91.8
	2013-14	1st	88.5
	2014-15	3rd	88.3

EASY POINTS HARD TO COME BY FOR ARIZONA'S OPPONENTS

Arizona has held 80 of its last 83 opponents under the 80-point mark, dating to March 2, 2013. Forty-one opponents during that time have failed to reach 60 points against the Wildcats.

Arizona ranked sixth nationally in scoring defense in 2013-14, yielding just 58.6 points per game to also lead the Pac-12

UA allowed 59.7 points per game this season to rank third in the Pac-12 and 18th nationally, and held 22-of-38 opponents (57.9 percent) under 60 points.

ARIZONA STINGY WITH SECOND-CHANCE OPPORTUNITIES

In each of the last three seasons, Arizona has ranked among the national leaders in defensive rebound percentage with a mark of better than 72 percent each season.

The Wildcats are secured 77.6 percent of available defensive rebounds this season, the top mark in the country.

UA CAREER SCORING

<u>U</u>	CAREER SCORING
1.	Sean Elliott (1986-89)2,555
2.	Bob Elliott (1974-77) 2,131
3.	Jason Gardner (2000-03) 1,984
4.	Salim Stoudamire (2002-05) 1,960
5.	Khalid Reeves (1991-94) 1,925
6. 7.	Damon Stoudamire (1992-95) 1,849 Hassan Adams (2003-06) 1,818
7. 8.	Michael Dickerson (1995-98) 1,791
9.	Channing Frye (2002-05)
10.	Al Fleming (1973-76)
11.	Chase Budinger (2007-09) 1,697
12.	Miles Simon (1995-98) 1,664
13.	Chris Mills (1991-93) 1,619
14.	Anthony Cook (1986-89) 1,590
15.	Sean Rooks (1989-92)
16. 17.	Michael Wright (1999-01) 1,491 Bill Warner (1969-71) 1,462
17.	Jason Terry (1996-99)
19.	Steve Kerr (1984-88)
20.	Solomon Hill (2010-13) 1,430
21.	Joe Nehls (1978-80) 1,409
22.	Ernie McCray (1958-60)1,349
23.	Kyle Fogg (2009-12) 1,341
24.	Nick Johnson (2012-14)
25. 26.	Frank Smith (1980-83)
20. 27.	Ivan Radenovic (2004-07)
27.	Nic Wise (2007-10)
29.	Link Richmond (1944-49)
30.	Derrick Williams (2010-11) 1,227
30.	Ed Nymeyer (1956-58) 1,225
32.	Jordan Hill (2007-09) 1,208
33.	Coniel Norman (1973-74) 1,194
34.	Luke Walton (2000-03) 1,179
35. 36.	Ray Owes (1992-95)
30. 37.	Roger Johnson (1949-52)
38.	Herman Harris (1974-77) 1,158
39.	Jud Buechler (1987-90) 1,144
40.	Phil Taylor (1975-78) 1,127
41.	Gilbert Arenas (2000-01) 1,105
42.	A.J. Bramlett (1996-99) 1,098
43. 44.	Joseph Blair (1993-96)
44. 45.	Matt Othick (1989-92)
46.	Roger Johnson (1950-52)
47.	Joe Skaisgir (1961-62) 1,036
48.	Albert Johnson (1963-65) 1,034
49.	Matt Muehlebach (1988-91) 1,006
50.	Ed Stokes (1990-93)984
51.	Brandon Ashley (2013-present)
52.	Rick Anderson (1998-03)
53. 54.	Mickey Foster (1967-70)966 Tom Lee (1968-71)962
54. 55.	Tom Tolbert (1987-88)
55. 56.	Jim Rappis (1973-76)
57.	Richard Jefferson (1998-01)
58.	Kaleb Tarczewski (2013-present)
59.	Junior Crum (1945-49)940
60.	Bob Mueller (1955-58)
61.	Marcus Williams (2005-07)
62.	Warren Rustand (1962-65)
63. 64.	Reggie Geary (1993-96)894 Eric Money (1972-74)
64. 65.	Eddie Smith (1983-85)
66.	Ron Davis (1979-81)
67.	Bob Honea (1948-51)857
68.	Leon Blevins (1948-50)852
69.	Eddie Myers (1968-71)832
70.	Jamelle Horne (2008-11)
72	Brian Williams (1989-91)
72. 73.	Bill Kemmeries (1950-53)814 Bruce Anderson (1969-72)806
73. 74.	Bruce Anderson (1969-72)806 Bill Davis (1966-68)805
74.	Jawann McClellan (2005-08) 794

75. Jawann McClellan (2005-08)......794

The lack of second-shot opportunities led UA to outscore its opponents by an average of +3.8 second-chance points per game in 2013-14. The Wildcats were even better in that department this season with an average margin of +5.5 second-chance points per contest.

ARIZONA DEFENSIVE REBOUND PERCENTAGE SINCE 2012-13

			SHILL TOTE IS
	Percentage	National Rank	Major Conf.
2012-13	73.3	T7th	1st
2013-14	72.7	13th	3rd
2014-15	77.6	1st	1st

REBOUND MARGIN LEADS TO WILDCAT WINS

Arizona was 30-2 (.938) this season and is 126-22 (.851) under head coach Sean Miller when it holds an edge in the rebound column.

UA had a +8.8 rebounding margin this season to lead the Pac-12 and rank second nationally. It was also the best rebound margin by a Miller-coached team.

The Wildcats ranked ninth nationally in 2013-14 with a +7.1 average rebound, at the time the second-best by a Sean Millercoached team and the top mark of Miller's tenure at Arizona.

TOP FIVE REBOUND MARGINS UNDER SEAN MILLER

1.	2014-15 (Arizona)	+8.8
2.	2008-09 (Xavier)	+8.3
3.	2013-14 (Arizona)	+7.1
4.	2012-13 (Arizona)	+6.3
5.	2007-08 (Xavier)	+5.1

WILDCATS RECORD BEST STEALS SEASON OF MILLER ERA

Not known as a team that jumps passing lanes to pile up a high number of steals, Arizona more often picks up steals as a result of tough on-ball pressure and forcing teams into mistakes.

However those steals happened, UA had its best steals season under head coach Sean Miller in 2014-15 with an average of 7.2 per game that ranked second in the Pac-12.

T.J. McConnell led UA and ranked second in the Pac-12 with an average of 2.2 steals per game. His 83 total steals on the year were the best single-season total by an Arizona player under Miller and the third-best single-season total in program history. He had a career-best eight steals against Oregon State on Jan. 30, a Pac-12 single-game high this season.

Stanley Johnson led Pac-12 freshmen and ranked sixth in the league overall with an average of 1.5 steals per game. His 57 total steals were the third-most by a freshman in Arizona history and the most by a UA freshman in Miller's tenure.

HIGHEST STEALS AVERAGE, MILLER ERA

1.	2014-15	7.2
2.	2012-13	6.7
3.	2009-10	6.0
4.	2013-14	5.9
5.	2011-12	5.6

ARIZONA A HANDFUL INSIDE THE ARC ON BOTH ENDS

UA was able to impose its will inside the arc on both ends of the floor this season, outscoring its opponents by an average of 12.8 points per game and shooting 10.6 percent better than its opponents from two-point territory.

The quartet of Brandon Ashley, Rondae Hollis-Jefferson, Stanley Johnson and Kaleb Tarczewski is combining to shoot 53.5 percent (541-of-1,011) from inside the arc, pacing UA to a clip of 53.3 percent from two-point range and an average margin of +10.2 points per game in the paint.

Arizona threw down 122 dunks this season for an average of 3.2 per game, and 301 in 76 games since the start of the 2013-14 campaign (4.0/game).

Conversely, UA clamped down on opponents inside the arc, allowing them to shoot just 42.7 percent from two-point range to rank 18th nationally.

UA THE NATION'S BEST AT GETTING TO THE FREE THROW LINE

Arizona is shot 71.9 percent from the free throw line in 2014-15, an increase of 6.0 percent from the 2013-14 campaign. UA averaged 25.6 free throw attempts per game, an increase of 2.7 per game over last season's numbers.

The Wildcats' total of 974 free throw attempts and 700 free throw makes both ranked first nationally, while its free throw rate of 47.1 ranked ninth in the country.

UA's 974 free throw attempts were a program record for a single season, while its 700 makes ranked second on the program's single-season chart.

UA WINGS GETTING TO THE LINE AT A HIGH RATE

Having two explosive talents on the wing in Rondae Hollis-Jefferson and Stanley Johnson paid off for Arizona in numerous ways in 2014-15, perhaps none more glaring than at the free throw line.

Hollis-Jefferson and Johnson draw 5.5 and 5.2 fouls per 40 minutes played, which led to them leading the Wildcats in free throw attempts at 205 and 178, respectively.

Hollis-Jefferson and Johnson ranked second and fourth, respectively, in the Pac-12 in free throw attempts, which was also good for 38th and 99th nationally, respectively.

ARIZONA IN THE PAC-12 (THRU APRIL 6)

ARIZONA IN THE PAC-12		<u> 17 NIL 0/</u>
Category	Overall	Conf. Only
Scoring offense	1st (76.6)	1st (76.9)
Scoring defense	3rd (59.7)	2nd (57.9)
Scoring margin	<u>1st (+16.9)</u>	<u>1st (+19.0)</u>
Free throw percentage	4th (.719)	<u>3rd (.734)</u>
Field goal percentage Field goal percentage defense	<u>1st (.488)</u> 3rd (.398)	<u>1st (.485)</u> 2nd (.390)
Three-point field goal percentage	5th (.360)	7th (.341)
Three-point field goal percentage defense	6th (.335)	4th (.329)
Rebounding offense	4th (36.8)	1st (37.6)
Rebounding defense	1st (28.0)	1st (27.3)
Rebounding margin	1st (+8.8)	1st (+10.2)
Blocked shots	<u>9th (3.4)</u>	7th (3.6)
Assists	4th (13.9)	<u>3rd (13.3)</u>
<u>Steals</u> Turnover margin	2nd (7.2) 2nd (+2.7)	<u>2nd (6.3)</u> 1st (+3.3)
Assist-to-turnover ratio	1st (1.3)	3rd (1.2)
Offensive rebounds	5th (10.8)	3rd (11.6)
Defensive rebounds	2nd (26.0)	1st (25.9)
Defensive rebound percentage	1st (.776)	1st (.788)
Offensive rebound percentage	1st (.345)	1st (.363)
Three-point field goals made	12th (5.1)	12th (4.4)
Scoring	Overall	Conf. Only
Stanley Johnson Brandon Ashley	<u>14th (13.8)</u> 22nd (12.2)	<u> </u>
Rondae Hollis-Jefferson	27th (11.2)	24th (11.8) 26th (11.1)
T.J. McConnell		27th (11.1)
		27 (11 (1111)
Rebounding	Overall	Conf. Only
Rondae Hollis-Jefferson	10th (6.8)	8th (6.7)
Stanley Johnson	13th (6.5)	9th (6.4)
Brandon Ashley	-	20th (5.2)
		6 (A)
Field Goal Percentage Kaleb Tarczewski	Overall 4th (572)	Conf. Only
Brandon Ashley	4th (.572) 9th (.514)	<u>3rd (.568)</u>
Rondae Hollis-Jefferson	12th (.502)	11th (.512)
T.J. McConnell	14th (.498)	7th (.543)
Assists	Overall	Conf. Only
T.J. McConnell	1st (6.3)	1st (6.3)
	0	
Free Throw Percentage Stanley Johnson	Overall	<u>Conf. Only</u> 8th (.810)
Starliey Jorifison	-	0(11(.010)
Steals	Overall	Conf. Only
T.J. McConnell	2nd (2.2)	4th (1.8)
Stanley Johnson	6th (1.5)	
Rondae Hollis-Jefferson	14th (1.2)	T9th (1.3)
Three-Point Field Goal Percentage	Overall	Conf. Only
Gabe York	9th (.400)	8th (.403)
Three-Point Field Goals Made	Overall	Conf Only
Gabe York		13th (1.7)
	1101(110)	<u> </u>
Blocked Shots	Overall	Conf. Only
Assist-To-Turnover Ratio		
T.J. McConnell	1st (3.1)	1st (3.1)
Offensive Rebounds	0	Canf Only
Rondae Hollis-Jefferson		
Stanley Johnson		
Brandon Ashley		6th (2.1)
-		<u>.</u>
Defensive Rebounds	Overall	Conf. Only
Rondae Hollis-Jefferson	8th (4.8)	T7th (4.8)
Stanley Johnson	10th (4.5)	<u>11th (4.4)</u>
Minutes Disus d	0	Cont Only
Minutes Played	Overall	Cont. Unly

ARIZONA LOOKING TO GET OUT AND RUN

Turning defense into offense has always been a central part of Sean Miller's coaching philosophy, and his teams consistenly look to push the ball off of opponents' misses and turnovers

The Wildcats averagied 6.6 points per game on the fastbreak and allowed just 3.7 fastbreak points to its opponents, translating to an average margin of +2.9 points per game in that area.

UA tied or outscored its opponents on the break in 73.7 percent of its games this season (28-of-38), while 11 opponents were shut out in the fastbreak-points column this season.

WILDCATS ONCE AGAIN BALANCED ON THE OFFENSIVE END

With a margin of just 4.6 points per game between its leading scorer and its No. 6 scorer, UA once again proved to feature the balanced scoring attack that head coach Sean Miller seeks to employ.

Each of those top six scorers averaged at least 9.2 points and between 5.7-10.3 field goal attempts per game.

Since the start of the 2013-14 season, Arizona has had at least four players reach double figures in 47-of-76 games (61.8 percent), including 21 games with five or more double-digit scorers during that time.

MCCONNELL TOPS PAC-12 ACTIVE ASSIST LEADERS

In his first year on the court in the Pac-12, T.J. McConnell handed out 202 assists, good for sixth on Arizona's single-season chart.

His total of 440 led active Pac-12 players at the end of the 2014-15 season despite the fact that McConnell played only 76 games at a Pac-12 institution (5.8/game). He led the Pac-12 with an average of 6.3 assists per game in 2014-15, and his 238 assists ranked second on UA's single-season chart.

In his tenure at UA, the Wildcats were 49-4 (.925) when McConnell recorded at least five assists in a game.

ACTIVE PAC-12 | FADERS IN ASSISTS (THROUGH APRIL 6)

1.	T.J. McConnell (Arizona)	440
2	Delon Wright (LItah)	355

Ζ.	Delon Wright (Otan)	222
3.	Chasson Randle (Stanford)	354

4.	Askia Booker (Colorado)	335
5	Nigel Williams-Goss (Washington)	311

5 Nigel Williams-Goss (Washington)

In each of his two seasons with the Wildcats, McConnell led the Pac-12 in assist-to-turnover ratio, posting the second and third-best single-season ATR numbers in program history.

UA SINGLE-SEASON ASSIST-TO-TURNOVER LEADERS (MIN. 100 ASSISTS)

1.	Steve Kerr (1988)	4.17 (150/36)
2.	T.J. McConnell (2015)	3.05 (238/78)
3.	T.J. McConnell (2014)	3.01 (202/67)
4.	Matt Othick (1991)	2.98 (182/61)
5.	Matt Muehlebach (1990)	2.87 (181/63)

DEFENSIVE PRESSURE PRODUCES RESULTS FOR MCCONNELL

Having played two seasons at Duquesne, senior guard T.J. McConnell doesn't top the list of the Pac-12's active steal leaders despite the fact that his 324-career thefts roughly doubled the league's top active total (167) at the end of the 2014-15 season.

McConnell piled up a team-high 64 steals in 2013-14, good enough to rank fourth in the Pac-12 with an average of 1.7 per game. He ranked second in the Pac-12 with an average of 2.2 per game this season, and his total of 147 steals at UA was fifth among active Pac-12 players.

His 83 steals this season placed him third on Arizona's single-season chart.

ACTIVE PAC-12 LEADERS IN STEALS (THROUGH APRIL 6)

1.	Chasson Randle (Stanford)	167
2.	Norman Powell (UCLA)	158
3.	Askia Booker (Colorado)	155
4	Delon Wright (Utah)	154

T.J. McConnell (Arizona) 5.

MCCONNELL'S ARRIVAL COINCIDES WITH IMPROVED BALL SECURITY

Paced by T.J. McConnell's league-leading 3.0 assist-to-turnover ratio, Arizona ranked 12th nationally in 2013-14 with a 1.48 ATR that also marked the best in the Sean Miller Era. UA's 10.2 turnover average in 2013-14 was the best in program history, eclipsing the mark of 10.5 set in 1985-86.

147

Two of the five best seasons in program history in terms of turnovers per game have come since McConnell arrived on campus (including his redshirt year in 2012-13 in which he practiced with the team).

The Wildcats averaged 11.0 turnovers per game in 2014-15, giving McConnell a hand in three of the five least turnover-prone seasons in Arizona history.

FEWEST TURNOVERS PER GAME, SINGLE SEASON UA HISTORY

1.	2013-14	10.2
2.	1985-86	10.5
3.	2014-15	11.0
4.	1979-80	12.3
5.	2012-13	13.1

Once again the Pac-12 with a 3.05 assist-to-turnover ratio, McConnell recorded a 3.03 assist-to-turnover ratio at Arizona, which shattered the previous program record in that department.

ARIZONA IN THE NCAA (THRU APRIL 6)

Category	Rank (Avg.)
Winning percentage	6th (.895)
Scoring offense	20th (76.6)
Scoring defense	18th (59.7)
Scoring margin	3rd (16.9)
Field goal percentage	5th (48.8)
Field goal percentage defense	43rd (39.8)
Three-point field goals per game	291st (5.1)
Three-point field goal percentage	92nd (36.0)
Three-point field goal percentage defense	137th (33.5)
Free throw percentage	82nd (71.9)
Rebound margin	2nd (8.8)
Assists per game	81st (13.9)
Assist-to-turnover ratio	45th (1.26)
Blocks per game	168th (3.4)
Steals per game	61st (7.2)
Turnovers per game	43rd (11.0)
Turnover margin	28th (+2.7)
Personal fouls per game	155th (17.9)
Rebounds per game	
Rondae Hollis-Jefferson	183rd (6.8)
Stanley Johnson	229th (6.5)
Assists per game	
T.J. McConnell	11th (6.3)
Assist-to-turnover ratio	
T.J. McConnell	11th (3.05)

Steals per game T.J. McConnell14th (2.18) Stanley Johnson.....163rd (1.50)

NCAA RPI (THRU APRIL 6)

Rank	Previous	Team	Record
1	6	Duke	35-4
2	4	Wisconsin	36-4
3	1	Kentucky	38-1
4	5	Arizona	34-4
5	3	Kansas	27-9
6	2	Villanova	33-3
7	7	Virginia	30-4
8	8	Gonzaga	35-3
9	11	North Carolina	26-12
10	16	Notre Dame	32-6
11	14	Northern Iowa	31-4
12	17	Wichita State	30-5
13	19	Utah	26-9
14	13	Maryland	28-7
15	23	Michigan State	27-12
16	9	lowa State	25-9
17	10	Baylor	24-10
18	12	SMU	27-7
19	21	Louisville	27-9
20	18	Oklahoma	24-11
21	15	VCU	26-10
22	24	West Virginia	25-10
23	20	Arkansas	27-9
24	25	Georgetown	22-11
25	22	Providence	22-12

UA CAREER ASSIST-TO-TURNOVER LEADERS (MIN. 300 ASSISTS) T.J. McConnel 45) 1.

T.J. McConnell (2014-present)	3.03 (440/145)
Steve Kerr (1984-88)	2.64 (443/168)
Matt Muehlebach (1988-91)	2.20 (458/208)
Matt Othick (1989-92)	2.18 (552/253)
Mike Bibby (1997-98)	2.12 (377/178)

MCCONNELL PRODUCING PROLIFIC TWO-YEAR STRETCH

A major factor on both ends of the floor since the time he became eligible at Arizona, T.J. McConnell has put together the third-best two-year assist total in UA history. He also owns the third-best two-year steals total in program annals.

TOP TWO-YEAR ASSIST TOTALS, ARIZONA HISTORY

1. Russell Brown (1979-80) 447

2.

3. 4.

5.

- Russell Brown (1978-79) 2. 444
- T.J. McConnell (2014-pres.) 440 3.
- Damon Stoudamire (1994-95) 428 4.
- 5. Mustafa Shakur (2006-07) 369

TOP TWO-YEAR STEAL TOTALS, ARIZONA HISTORY

1.	Mike Bibby (1997-98)	160
2.	Hassan Adams (2005-06)	151
3	T I McConnell (2014-pres.)	147

- T.J. McConnell (2014-pres.) 146
- 4. Jason Terry (1997-98)
- Jason Terry (1998-99) 5.

JOHNSON IN SELECT COMPANY AMONG FRESHMEN NATIONALLY

141

Arizona's leading scorer and second-leading rebounder this season, Stanley Johnson was one of two freshmen to average at least 13.5 points and 6.5 rebounds per night in the six major basketball conferences.

The leading freshman scorer in the Pac-12 reached double figures in 30-of-38 games, leading UA in scoring 15 times, shooting .446 from the floor and .742 from the line with three double-doubles. He also led freshmen in the Pac-12 with an average of 1.5 steals per game.

FRESHMEN AVERAGING AT LEAST 13.5 PTS/6.5 REBS, MAJOR CONFERENCES (THROUGH APRIL 6)

Stanley Johnson (Arizona) Jahlil Ökafor (Duke)

13.8 points, 6.5 rebounds	
17.3 points, 8.5 rebounds	

Johnson ranked among the top 20 freshmen nationally in five different categories, leading Pac-12 freshmen in free throws made, free throw attempts, scoring and steals.

JOHNSON STATISTICAL RANKS AMONG FRESHMEN (THROUGH APRIL 6)

	Total/Average	Nationally	Pac-12
FTA	178	3rd	1st
FTM	132	4th	1st
Steals	1.5	11th	1st
Scoring	13.8	14th	1st
Rebounds	6.5	17th	3rd

TOUGH ASSIGNMENTS NOTHING NEW FOR HOLLIS-JEFFERSON

As if defending different players at multiple positions over the course of a single game wasn't challenging enough, Rondae Hollis-Jefferson usually had the honor of guarding the opponent's top offensive weapon each time Arizona took the floor.

With his combination of length, athleticism and tenacity, Hollis-Jefferson managed to frustrate some of the league's top players during Pac-12 play.

HOLLIS-JEFFERSON NOTABLE DEFENSIVE PERFORMANCES

Date	Opponent	Result	Season Avg. Going In
Jan. 4, 2015	McKissic (Arizona State)	8 pts, 2-7 shooting	11.3 pts, .470 shooting
Jan. 8, 2015	Young (Oregon)	12 pts, 4-15 shooting, 4 TO	18.7 pts, .432 shooting
Jan. 17, 2015	Wright (Utah)	10 pts, 4-9 shooting, 4 TO	14.4 pts, .541 shooting
Jan. 24, 2015	Wallace (California)	13 pts, 6-12 shooting, 6 TO	17.7 pts, .440 shooting
Jan. 28, 2015	Young (Oregon)	12 pts, 4-9 shooting	18.7 pts, .432 shooting
Jan. 30, 2015	Payton II (Oregon State)	6 pts, 3-13 shooting, 5 TO	12.8 pts, .491 shooting
Feb. 13, 2015	Williams-Goss (Washington)	7 pts, 1-10 shooting, 4 TO	15.0 pts, .438 shooting
Feb. 19, 2015	Reinhardt (USC)	2 pts, 1-7 shooting, 4 TO	12.0 pts, .365 shooting
Feb. 21, 2015	Powell (UCLA)	11 pts, 5-13 shooting	16.0 pts, .446 shooting
Feb. 26, 2015	Booker (Colorado)	14 pts, 5-16 shooting, 3 TO	17.0 pts, .392 shooting
March 5, 2015	Mathews (California)	3 pts, 1-5 shooting	14.2 pts, .453 shooting
March 12, 2015	Mathews (California)	3 pts, 1-7 shooting	13.9 pts, .452 shooting

DISRUPTIVE HOLLIS-JEFFERSON A CATALYST FOR UA WINS

With his length, athleticism and work ethic, Rondae Hollis-Jefferson has established himself as one of the country's elite defenders.

The Chester, Pa., native led Arizona with an average of 0.8 blocks per game this season, swatting a team-best 3.4 percent of opponents' two-point shots while on the floor. In 76-career games, he blocked 72 shots (0.9/game) and led UA in blocks 34 times (44.7 percent).

Hollis-Jefferson also averaged a career-best 1.2 steals per game this season, and ranked ninth in the Pac-12 with an average of 1.3 per game in league play.

Arizona was 10-0 in his career and 7-0 this season when Hollis-Jefferson recorded at least three blocks or at least three steals in a game.

2014 SIGNING CLASS

Head coach Sean Miller and the Arizona men's basketball staff saw their continued efforts to build a successful future for A Player's Program come to fruition once again with the signing one of the nation's top-ranked recruiting classes.

CHANCE COMANCHE

Center // 6-10 // 205 // Beverly Hills, Calif. (Beverly Hills)

 $\, {\rm > } \,$ Ranked as the No. 97 overall recruit and the No. 16 center in his class by ESPN

» An all-state honoree by both MaxPreps and Cal-Hi Sports as a junior in 2013-14

 $\, \times \,$ Named 2014 Los Angeles City Section Division V Player of the Year

Miller on Comanche: "Chance has a bright future. When he gets bigger and stronger, the sky is the limit because he already has a great feel and skill level. As somebody who can make shots, score around the basket and run the court, we love where he's going to be down the road."

JUSTIN SIMON

Guard // 6-5 // 185 // Temecula, Calif. (Brewster Academy)

 $\,$ > Ranked as the No. 27 overall recruit and No. 2 player from California in his class by ESPN

» Named an honorable mention Junior All-American by MaxPreps in 2014

» A first-team Division II all-state and all-state underclass honoree by Cal-Hi Sports in 2014

Miller on Simon: "Justin is the ultimate versatile player in that he can play, and defend, as many as three positions. His disposition and length give him a chance to be a special defensive player. He's an exceptional passer who has a great feel for making his teammates better, and he fits our style of play in a number of different areas."

RAY SMITH

Forward // 6-6 // 180 // Las Vegas, Nev. (Las Vegas)

 $\, {\rm \! > }\,$ Rated as the No. 24 overall recruit and No. 5 small forward in his class by ESPN

» A 2014 honorable mention MaxPreps Junior All-American

» Garnered first-team all-state honors and shared Northeast League MVP honors as a junior

Miller on Smith: "Ray was hit with a setback when he tore his ACL in July. If there's a gift to that happening, it's when it happened. He has a great chance to be 100 percent by the time school begins for him as a freshman at Arizona. Ray is a terrific athlete who can really get up and down the floor. He has the size you want as a small forward and he can really pass, shoot and dribble."

ALLONZO TRIER

Guard // 6-5 // 190 // Seattle, Wash. (Findlay Prep)

 $\, {\rm > } \,$ Ranked as the No. 17 prospect and No. 3 shooting guard in his class by ESPN

» Teamed with UA head coach Sean Miller and current freshman Stanley Johnson to help lead the U.S. to a gold medal at the 2014 FIBA Americas U18 Championship

» A MaxPreps Junior All-American and the Gatorade Maryland Player of the Year as a junior in 2013-14

Miller on Trier: "I know Allonzo well, having been one of his coaches last summer with USA Basketball. He has a natural way of scoring that's striking as a coach. He gets to the foul line as well as anyone I've seen at his age, and he has a physicality to his game that makes him incredibly efficient. He's a very good passer and can play more than one position. He has a bright future ahead of him."

ASHLEY TURNS IN PRODUCTIVE JUNIOR SEASON

Brandon Ashley didn't take long to get back into the swing of things following last season's foot injury, ranking second on the team in scoring (12.2/game) and third in rebounds (5.2/game).

He ranked fourth on the team in minutes played (27.8/game) and has played 30 or more in 14 games this season.

He shot .514 from the floor on the season and took the third-most free throws on the squad with a career-high 172. On the defensive end of the floor, he put up career-high totals in both blocks (25) and steals (23).

Ranked fourth on the team in rebounding at 5.2 per game, Ashley had a career average of 5.4 boards per contest, including a clip of 1.7 per game on the offensive glass. More than 30 percent of his career rebounds (164-of-510) came on the offensive boards.

TARCZEWSKI AN UNSUNG PRESENCE ON OFFENSIVE END

After leading Arizona in rebounding as a freshman and ranking second on the team in that category as a sophomore, Kaleb Tarczewski developed a reputation as a glass cleaner and defensive presence.

The junior has also quietly established himself as a factor on the offensive end of the floor, as evidenced by the fact that UA is 41-7 (.854) during Tarczewski's tenure when he scores in double figures.

Tarczewski has proven to be ultra-efficient in his 48-career double-figure scoring games, shooting 64.8 percent from the floor (208-321) and averaging just 6.7 field goal attempts in those contests. He currently ranks 58th on Arizona's career scoring list with 941 points.

WILDCATS CONTINUE TO BUILD ON RANKINGS STREAK

The Wildcats have been ranked in 60-consecutive AP polls and 63-straight coaches polls. Since the start of the 2012-13 season, Arizona has spent 53 weeks ranked in the top 10 of the AP poll, including each of the last 40 polls.

UA took over the No. 1 ranking in the Dec. 9, 2013, AP poll, marking its first top ranking since 2003 and the first time a Pac-12 team had garnered the top spot since 2006. The Wildcats held the top spot for a program-record eight-straight weeks.

UA was the nation's lone team to be ranked in the top 10 of every AP poll during the 2013-14 season, and one of just five schools to be ranked in the top 10 in every poll during the 2014-15 campaign.

Only four schools - Arizona, Duke, Kansas and Louisville - have been ranked in every AP poll over the last three seasons.

WILDCATS NOT AFRAID TO HEAD AWAY FROM MCKALE

Since Sean Miller took over the reigns of the Arizona program in 2009-10, Arizona has compiled a 40-26 (.606) record in true road games, averaging 6.7 true road wins per season in his tenure.

UA's 40 total road wins are the most in the league over that span, and its 32 Pac-12 road victories are also the most in the league over the last six years.

OVERALL TRUE ROAD WINS BY PAC-12 TEAMS SINCE 2009-10 (FINAL)

	Arizona	40
2.	California	32
3.	Oregon	31

2

3

4.

5.

Washington 26 UCLA 24

TRUE ROAD WINS IN PAC-12 PLAY SINCE 2009-10 (FINAL)

1.	Arizona	32
2.	California	27
	Oregon	27
4.	UCLA	24
5.	Washington	22

ARIZONA NO STRANGER TO SUCCESS AGAINST MAJOR CONFERENCES UNDER MILLER

Arizona has played 29 non-conference games against teams from the other power conferences under head coach Sean Miller, going 19-10 (.655) in those contests. The Wildcats' best mark against another power league is its 7-0 mark against the ACC, including its win over Duke in the final of the 2013 NIT Season Tip-Off.

UA UNDER MILLER VS. OTHER POWER CONFERENCES (FINAL)*

vs. ACC	7-0	1.000	
vs. Big 12	5-2	.714	
vs. Big East	2-1	,667	
vs. Big Ten	3-4	.429	
vs. SEC	2-3	.400	
Total	19-10	.655	
* - conferenc	e affiliatio	n at time of ga	me

WILDCATS CONTINUE TO BE LEAGUE'S BIGGEST DRAW, EVEN AWAY FROM HOME

Aside from the fact that Arizona's average home attendance was nearly 2,500 fans higher than the next Pac-12 school in 2014-15, the Wildcats continued to be the league's biggest draw when they played on the road.

Average attendance at Pac-12 schools increased by an average of 30 percent in 2013-14 when Arizona came to town, including an increase of more than 60 percent at one league opponent's venue.

This season, attendance increased at every Pac-12 arena when UA came to town, including four increases of more than 50 percent. Arizona was the biggest draw of the season for seven of the nine Pac-12 teams it played on the road this season.

The Wildcats averaged 14,591 fans per home game in 2014-15, equating to a 99.6 percent capacity of McKale Center for the season. This season's average home attendance was the highest in McKale Center history, eclipsing the previous record of 14,587 set in 2005-06.

UA MISCELLANEOUS STATS

TIMES LED ARIZONA IN SCORING (incl. ties)

TIMES LED ARIZONA IN SCORING (Incl. ties)				
Player	14-15	Career		
Brandon Ashley	11	19		
Stanley Johnson	15	15		
Rondae Hollis-Jefferson	7	9		
T.J. McConnell	5	8		
Kaleb Tarczewski	4	6		
Gabe York	4	6		
TIMES LED ARIZONA IN REB	OUNDS (inc	. ties)		
Player	14-15	Career		
Kaleb Tarczewski	10	33		
Rondae Hollis-Jefferson	15	21		
Brandon Ashley	5	19		
Stanley Johnson	13	13		
T.J. McConnell	2	2		
Gabe York	0	1		
TIMES LED ARIZONA IN ASSISTS (incl. ties)				
Player	14-15	Career		
T.J. McConnell	36	65		
Rondae Hollis-Jefferson	1	3		
Parker Jackson-Cartwright	2	2		
Stanley Johnson	2	2		
Gabe York	0	1		

36 1 2 2 0 Parker Jackson-Cartwright Stanley Johnson Gabe York

TIMES LED ARIZONA IN STEALS (incl. ties)

Player	14-15	Career
T.J. McConnell	21	43
Stanley Johnson	16	16
Brandon Ashley	4	13
Rondae Hollis-Jefferson	7	13
Gabe York	3	7
Kaleb Tarczewski	4	5
Elliott Pitts	2	2

TIMES LED ARIZONA IN BLOCKS (incl. ties)

Player	14-15	Career
Rondae Hollis-Jefferson	15	34
Kaleb Tarczewski	11	34
Brandon Ashley	10	24
Stanley Johnson	8	8
T.J. McConnell	2	7
Gabe York	5	7
Matt Korcheck	4	6
Dusan Ristic	5	5
Parker Jackson-Cartwright	1	1
Elliott Pitts	1	1
Craig Victor	1	1

DOUBLE-FIGURE SCORING GAMES

Player	14-15	Career
T.J. McConnell	22	74^
Brandon Ashley	28	55
Kaleb Tarczewski	20	48
Rondae Hollis-Jefferson	27	45
Stanley Johnson	30	30
Gabe Ýork	18	28
Dusan Ristic	4	4
Elliott Pitts	2	2
Parker Jackson-Cartwright	1	1
^ - 36 at Duquesne		

DOUBLE-FIGURE REBOUNDING GAMES

Player	14-15	Career
Kaleb Tarczewski	3	11
Rondae Hollis-Jefferson	5	7
Brandon Ashley	1	6
Stanley Johnson	5	5
T.J. McConnell	0	2^
Gabe York	0	1
^ - 2 at Duquesne		

DOUBLE-FIGURE ASSIST GAMES

Player T.J. McConnell ^ - 2 at Duquesne	14-15 4	Career 8^
DOUBLE-DOUBLES		
Player	14-15	Career

riayei	14-13	Career
Rondae Hollis-Jefferson	4	6
T.J. McConnell	3	5^
Kaleb Tarczewski	3	5
Brandon Ashley	0	4
Stanley Johnson	3	3
^ - 2 at Duguesne		
-		

TRIPLE-DOUBLES

Player	14-15	Career
T.J. McConnell	0	1^
^ - 1 at Duquesne		

THE LAST TIME ...

ARIZONA PLAYERS:
40 or more points 40, Damon Stoudamire at Washington State (3/2/95)
30 or more points
5+ double-figure scorersAshley (17)/Hollis-Jefferson (17)/McConnell (14)/Tarczewski (11)/Yorkl (11) vs. Wisconsin (3/28/15)
Two or more 20+ scorersRondae Hollis-Jefferson (23)/Stanley Johnson (22) vs. Texas Southern (3/19/15)
20 or more rebounds
15-19 rebounds
Seven or more offensive rebounds
Two 10+ rebounders
Made 10+ free throws 10, Rondae Hollis-Jefferson at Oregon State (1/11/15)
10 or more assists
Five or more steals5, TJ. McConnell vs. Ohio State (3/21/15)
Five or more blocked shots
Double-double Kaleb Tarczewski, 12p/12r vs. Xavier (3/26/15)
Two+ double-doublesKaleb Tarczewski (13p/13r)/Aaron Gordon (13p/10r) at Arizona State (2/14/14)

ARIZONA TEAM:

100 or more points	101 vs. Oakland (12/16/14)
30-point+ win	
65 percent shooting	
60 percent shooting	
50 percent shooting	
Beat a ranked opponent	
Lost to a ranked opponent	78-85 vs. No. 3/3 Wisconsin (3/28/15)
Won overtime game	
Lost overtime game	
Won double overtime game	
Lost double overtime game	
Won triple overtime game	107-105 at California (2/5/11)
Lost triple overtime game	
Overcome 10+-point deficit	
Ranked AP No. 1	Jan. 27, 2014
Ranked in AP top 10 Ranked in AP 11-25	5th (3/16/15)
Ranked in AP 11-25	

OPPOSING PLAYERS:

40 or more points
30 or more points
Two 20+ scorers Frank Kaminsky (29)/Sam Dekker (27), Wisconsin (3/28/15)
20 or more rebounds
15-19 rebounds16, Joel Bolomboy, Weber State (3/21/14)
Seven or more offensive rebounds
Two 10+ reboundersEric Moreland (12)/Devon Collier (11), Oregon State (3/5/14)
Made 10+ free throws 10, Frank Kaminsky, Wisconsin (3/28/15)
10 or more assists
Five or more steals5, Kyle Anderson, UCLA (3/15/13)
Five or more blocked shots
Double-double

OPPOSING TEAM:

100 or more points	
30-point+ win	
60 percent shooting	
50 percent shooting	

UA MISCELLANEOUS STATS

20-POINT GAMES

20-POINT GAMES		
Player	14-15	Career
Brandon Ashley	4	5
T.J. McConnell	2 2	5^ 2
Stanley Johnson Rondae Hollis-Jefferson	1	1
Gabe York	0	1
^ - 3 at Duquesne	Ũ	
30-POINT GAMES		
Player	14-15	Career
OPENING TIPS		
Player	Taken	Won
Kaleb Tarczewski	37	28
Matt Korcheck	1	1
ARIZONA'S FIRST SUB		
Player	14-15	Career
Gabe York Rondae Hollis-Jefferson	19 13	43 40
Elliott Pitts	18	26
Brandon Ashley	0	12
Dusan Ristic	12	12
Kaleb Tarczewski	1	2
Stanley Johnson Matt Korcheck	1 0	1
	0	I
DUNKS		
<u>Player</u> Kaleb Tarczewski	<u>14-15</u> 42	<u>Career</u> 120
Rondae Hollis-Jefferson	43	72
Brandon Ashley	13	28
Stanley Johnson	16	16
Gabe York	3 2	8
Matt Korcheck Craig Victor	2	4
Elliott Pitts	1	1
Dusan Ristic	1	1
Total	122	-
Opponents	39	-
CHARGES TAKEN		
<u>Player</u> Elliott Pitts	<u>14-15</u> 7	<u>Career</u> 11
Rondae Hollis-Jefferson	8	11
Kaleb Tarczewski	10	11
T.J. McConnell Gabe York	3 1	10 4
Brandon Ashley	3	3
Parker Jackson-Cartwright	1	1
Total	32	
Opponents	41	
THREE-POINT PLAYS		
Player	Attempted	Successful
Brandon Ashley	18	9
Rondae Hollis-Jefferson Parker Jackson-Cartwright	20 3	14 2
	18	10
Stanley Johnson T.J. McConnell	1	1
Elliott Pitts	3	3
Dusan Ristic	4	0 7
Kaleb Tarczewski Craig Victor	10 2	7 1
Gabe York	3	2
Total	82	48
Opponents	55	36

ARIZONA WINS VS. LOSSES

Category	Wins	Losses
Points per game	77.4	69.8
Opponent points per game	58.0	73.8
Field goal percentage	.492	.451
Opponent field goal percentage	.387	.497
3FG percentage	.365	.315
Opponent 3FG percentage	.319	.491
Free throw percentage	.719	.714
Rebounds per game	37.7	29.5
Rebound margin	+10.3	-3.7
Assists per game	14.2	11.0
Turnovers per game	11.1	10.5
Turnover margin	+2.9	+1.5
Steals per game	7.4	5.5
Blocks per game	3.6	2.5

CAREER RECORDS WATCH

POINTS SCORED

1 0 11	ITS SCORED	
49.	Matt Muehlebach (1988-91) 1,006	
50.	Ed Stokes (1990-93)984	
51.	Brandon Ashley (2013-present)	
52.	Rick Anderson (1998-03)968	
53.	Mickey Foster (1967-70)966	
54.	Tom Lee (1968-71)962	
55.	Tom Tolbert (1987-88)954	
56.	Jim Rappis (1973-76)953	
57.	Richard Jefferson (1998-01)944	
58.	Kaleb Tarczewski (2013-present)	
59.	Junior Crum (1945-49)	
60.	Bob Mueller (1955-58)931	
61.	Marcus Williams (2005-07)927	
ASSISTS		
8.	Jason Terry (1996-99)493	

Matt Muehlebach (1988-91)458 9. 10. Miles Simon (1995-98).....

.....455

BLOCKS

NR.	Kaleh Tarczewski (2013-present)	81
10.	Frank Smith (1980-93)	
9.	Hassan Adams (2003-06)	
8.	Joseph Blair (1993-96)	101

NR. Rondae Hollis-Jefferson (2014-present)........72

GAMES STARTED

FRESHMAN RECORDS WATCH

POINTS

1.	Jerryd Bayless (2008)	592
2.	Coniel Norman (1973)	576
3.	Gilbert Arenas (2000)	523
	Stanley Johnson (2015)	
5.	Sean Elliott (1986)	499

FIELD GOALS MADE

3.	Aaron Gordon (2014)	
4.	Sean Elliott (1986)	
	Gilbert Arenas (2000)	
6.	Chase Budinger (2007)	176
7.	Stanley Johnson (2015)	
8.	Jerryd Bayless (2008)	173

THREE-POINT FIELD GOALS MADE

4.	Jerryd Bayless (2008)	59
5.	Chase Budinger (2007)	50
6.	Stanley Johnson (2015)	43
7.	Nick Johnson (2012)	40
8.	Jordin Mayes (2011)	

FREE THROWS MADE

2.	Derrick Williams (2010)	158
3.	Michael Wright (1999)	134
4.	Stanley Johnson (2015)	
5.	Sean Elliott (1986)	

FREE THROW ATTEMPTS

1.	Derrick Williams (2010)	232
2.	Jerryd Bayless (2008)	
3.	Michael Wright (1999)	
4.	Aaron Gordon (2014)	
5.	Stanley Johnson (2015)	
6.	Sean Elliott (1986)	

TOTAL REBOUNDS

2.	Bob Elliott (1974)	
3.	Al Fleming (1973)	257
4.	Michael Wright (1999)	254
5.	Stanley Johnson (2015)	
6.	Derrick Williams (2010)	219

STEALS

1.	Mike Bibby (1997)	76
2.	Gilbert Arenas (2000)	
3.	Stanley Johnson (2015)	57
4.	Jason Gardner (2000)	

R

P

FR	ESHMEN UNDER MILLER
DOUNT	
	rs scored
	Stanley Johnson (2015)
	Derrick Williams (2010)486
3.	Aaron Gordon (2014)470
FIFI D	GOALS MADE
	Aaron Gordon (2014)
	Stanley Johnson (2015) 174
	Derrick Williams (2010)
5.	Derrick Williams (2010)
THREE	E-POINT FIELD GOALS MADE
1.	Stanley Johnson (2015) 43
	Nick Johnson (2012)
	Jordin Mayes (2011)
	THROWS MADE
	Derrick Williams (2010)158
	Stanley Johnson (2015)132
3.	Rondae Hollis-Jefferson (2014)103
EDEET	THROW ATTEMPTS
	Derrick Williams (2010)
	Aaron Gordon (2014)
	Stanley Johnson (2015)
5.	Starliey Johnson (2013) 178
ΤΟΤΑΙ	L REBOUNDS
1.	Aaron Gordon (2014)
2.	Stanley Johnson (2015)
3.	Derrick Williams (2010)
4.	Rondae Hollis-Jefferson (2014)
	NSIVE REBOUNDS
	Rondae Hollis-Jefferson (2014)
3.	Stanley Johnson (2015)
4.	Kaleb Tarczewski (2013)73
DEEEN	NSIVE REBOUNDS
	Aaron Gordon (2014)201
	Stanley Johnson (2015)
	Derrick Williams (2010)
51	
ASSIS	
3.	Josiah Turner (2012)
	Stanley Johnson (2015) 63
	Parker Jackson-Cartwright (2015)
6.	Rondae Hollis-Jefferson (2014)
STEAL	c
	-5 Stanley Johnson (2015)57
	Aaron Gordon (2014)
2.	Aaron Gordon (2014)

	, - , - , ,	
3.	Josiah Turner (2012) 3	;1

SEASON RECORDS WATCH

ASSISTS

7,351	515				
1.	Russell Brown (1979)	247			
2.	T.J. McConnell (2015)	238			
3.	Reggie Geary (1996)				
4.	Damon Stoudamire (1995)	220			
5.	Mustafa Shakur (2007)	215			
STEA	ILS				
1.	Mike Bibby (1998)				
2.	Jason Terry (1997)				
3.	T.J. McConnell (2015)	83			
4.	Hassan Adams (2006)	82			
5.	Jason Terry (1999)	80			
FREE	THROWS MADE				
10.	Eddie Smith (1985)	152			
NR.	Rondae Hollis-Jefferson (2015)	145			
FREE	THROW ATTEMPTS				

10.	Sean Rooks (1992)	.215
NR.	Rondae Hollis-Jefferson (2015)	.205



McKALE YEAR-BY-YEAR

Year	Games	Record	Total	Avg.
1972-73	5	4-1	64,975	12,995
1973-74	15	14-1	184,275	12,285
1974-75	14	13-1	159,096	11,364
1975-76	16	16-0	179,523	11,220
1976-77	16	16-0	199,130	12,446
1977-78	15	12-3	172,428	11,495
1978-79	15	13-2	174,831	11,655
1979-80	16	10-6	181,428	11,339
1980-81	17	10-7	160,651	9,450
1981-82	14	6-8	115,272	8,234
1982-83	14	4-10	87,136	6,224
1983-84	14	7-7	102,163	7,297
1984-85	15	12-3	163,980	10,932
1985-86	16	16-0	179,008	11,188
1986-87	15	10-5	190,800	12,720
1987-88	19	19-0	252,649	#13,297
1988-89	14	14-0	190,675	#13,620
1989-90	14	14-0	190,949	#13,639
1990-91	17	17-0	235,051	#13,826
1991-92	16	15-1	222,347	#13,884
1992-93	15	14-1	208,185	#13,879
1993-94	15	14-1	209,592	#13,973
1994-95	14	11-3	199,589	#14,257
1995-96	16	13-3	228,064	#14,254
1996-97	14	13-1	199,899	#14,279
1997-98	15	15-0	217,953	#14,530
1998-99	14	14-0	200,885	#14,349
1999-00	17	16-1	246,237	#14,485
2000-01	15	13-2	217,996	#14,533
2001-02	13	9-4	189,072	#14,544
2002-03	15	14-1	218,427	#14,562
2003-04	15	13-2	218,418	#14,561
2004-05	16	15-1	232,926	#14,558
2005-06	14	12-2	204,213	#14,587
2006-07	16	11-5	227,239	14,202
2007-08+	17	0-6	241,703	14,218
2008-09	17	14-3	232,576	13,681
2009-10	16	11-5	221,047	13,815
2010-11	17	17-0	232,561	13,680
2011-12	18	14-4	244,829	13,602
2012-13	16	14-2	226,505	14,157
2013-14	18	18-0	258,749	14,375
2014-15	17	17-0	248,046	14,591
Totals	657	+544-102	8,531,078	12,985
		(.842)		

Full Capacity

+11 victories were vacated due to NCAA infractions. Actual on-court record was 11-6. Facility win/loss record and winning percentage reflects those vacated victories.

A3RD SEASON » 544-102 (.842) OVERALL*

UA HOME RECORD UNDER SEAN MILLER

Season	Overall	Pac-12
2009-10	11-5	6-3
2010-11	17-0	9-0
2011-12	14-4	7-2
2012-13	14-2	7-2
2013-14	18-0	9-0
2014-15	17-0	9-0
Total	91-11	47-7
	(.892)	(.870)

Arizona has led the Pac-12 in attendance every year since 1984-85, a streak of 30-consecutive seasons.

Arizona is the only school in the nation to have two homecourt winning streaks rank among the top 10 in NCAA Division I history. UA's 81-game win streak in Bear Down Gym from 1945-51 ranks fifth, while the 71-game win streak in McKale Center from 1987-92 ranks 10th.

LONGEST NCAA HOMECOURT WIN STREAKS

Wins	School	Years	
129	Kentucky	1943-55	
99	St. Bonaventure	1948-61	
98	UCLA	1970-76	
86	Cincinnati	1957-64	
81	Arizona	1945-51	
81	Marquette	1967-73	
80	Lamar	1978-84	
75	Long Beach State	1968-74	
72	UNLV	1974-78	
71	Arizona	1987-92	

ARIZONA TOPS PAC-12 IN HOME-COURT WINNING PERCENTAGE SINCE 2011

Since the start of the 2010-11 season, Arizona has compiled a 80-6 record at McKale Center for a .930 winning percentage that ranks first in the Pac-12. That timeframe includes three undefeated home seasons, a 17-0 mark in 2010-11, an 18-0 showing in 2013-14 and a 17-0 record this season.

PAC-12 HOME-COURT WINNING PERCENTAGE SINCE 2011 (FINAL)

	School	Record	Win Pct.
1.	Arizona	80-6	.930
2.	UCLA	77-12	.865
3.	Colorado	72-14	.837
4.	Oregon	81-18	.818
5.	Stanford	68-20	.773
б.	Washington	65-22	.747
7.	California	65-23	.739
8.	Arizona State	62-25	.713
9.	Utah	60-25	.706
10.	Oregon State	59-28	.678
11.	Washington State	52-29	.642
12.	USC	42-39	.519
12.	USC	42-39	.519



THE MILLER FILE

Date of Birth: Nov. 17, 1968 Hometown: Beaver Falls, Pa. Education: Pittsburgh '92 (B.A.)

Hired at Arizona: April 7, 2009 Career Record: 283-99 (.741) Record at Arizona: 163-52 (.758) Pac-12 Record: 79-29 (.731)

Playing Experience: Pittsburgh, 1987-91

Coaching Experience

Wisconsin, assistant coach – 1992-93 Miami (Ohio), assistant coach – 1993-95 Pittsburgh, assistant coach – 1995-96 N.C. State, associate head coach – 1996-2001 Xavier, associate head coach – 2001-04 Xavier, head coach – 2004-09 Arizona, head coach – 2009-present

Coaching Honors

USBWA District IX Coach of the Year - 2014 NABC District 20 Coach of the Year - 2011, 2014 NABC District 10 Coach of the Year - 2008 Pac-12 Coach of the Year - 2014 Pac-10 Coach of the Year - 2011 Atlantic-10 Coach of the Year - 2008 Jim Phelan Award finalist - 2015

MILLER'S CAREER RECORD

Year	W	L	Pct.	Postseason
Xavier				
2004-05	17	12	.586	-
2005-06	21	11	.656	NCAA 1st Rd.
2006-07	25	9	.735	NCAA 2nd Rd.
2007-08	30	7	.811	NCAA Elite Eight
2008-09	27	8	.771	NCAA Sweet 16
Total	120	47	.719	Four apps.
Arizona				
2009-10	16	15	.516	
2010-11	30	8	.789	NCAA Elite Eight
2011-12	23	12	.657	NIT 1st Rd.
2012-13	27	8	.771	NCAA Sweet 16
2013-14	33	5	.868	NCAA Elite Eight
2014-15	34	4	.895	NCAA Elite Eight
Total	163	52	.758	Five apps.
Head Coac	h Total			
Total	283	99	.741	Eight apps.

SEAN MILLER

HEAD COACH » 6TH SEASON (PITTSBURGH '92)

MILLER AMONG ELITE FEW WITH NO LOSING SEASONS AS A HEAD COACH

In his 11th season as a Division I head coach, Sean Miller has yet to suffer through a losing season, making him one of just 10 current Division I head coaches with at least 10 years of experience who can make that claim. He is the only Pac-12 head coach on the list.

NO LOSING SEASONS, CURRENT DIVISION I HEAD COACHES WITH AT LEAST 10 SEASONS EXPERIENCE

Mike Anderson (Arkansas) Jim Boeheim (Syracuse) Jamie Dixon (Pitsburgh) Mark Few (Gonzaga) Tom Izzo (MIchigan State) Thad Matta (Ohio State) Sean Miller (Arizona) Bo Ryan (Wisconsin) John Thompson III (Georgetown) Roy Williams (North Carolina)

MILLER ADDS SECOND GOLD MEDAL TO HIS INTERNATIONAL BASKETBALL RESUME

Head coach Sean Miller ventured back into the international basketball arena in the summer of 2014 as an assistant coach with the U.S. U18 National Team, helping the team capture a gold medal at the FIBA Americas Championship in Colorado Springs.

The gold medal was Miller's second as a member of the USA Basketball program, as he won one as a player at the 1991 World University Games in England.

MILLER TAPPED FOR ANOTHER USA BASKETBALL COACHING ASSIGNMENT

After helping coach the 2014 USA Basketball Men's U18 National Team to a gold medal at the 2014 FIBA Americas U18 Championship, Arizona head coach Sean Miller will reprise his role as an assistant coach for the team, working alongside Ed Cooley (Providence) to assist head coach Billy Donovan (Florida) at the 2015 FIBA U19 World Championship in Greece.

Defending U19 gold medalists, the USA squad will attempt to replicate that feat at the 2015 FIBA U19 World Championship, which will be held from June 27-July 5.

MILLER AMONG NATION'S ELITE AT ADVANCING IN NCAA TOURNAMENT

Head coach Sean Miller has directed Arizona to its 17th Sweet 16 appearance in 2015, marking the program's third in a row and fourth in five years. He led Xavier to Sweet 16 appearances in 2008 and 2009, giving him six for his career.

Since 2008, Miller is one of four coaches nationally to lead a team to six or more Sweet 16 berths. He also has a 13-1 (.929) career record in the NCAA Tournament against lower-seeded teams, the best record in the history of the event.

SWEET 16 APPEARANCES SINCE 2008

5		
1.	Tom Izzo (Michigan State)	7
2.	John Calipari (Memphis/Kentucky)	6
	Mike Krzyzewski (Duke)	6
	Sean Miller (Xaver/Arizona)	6
5.	Bill Self (Kansas)	5

MILLER VS. ALL OPPONENTS

MILLER VJ. ALL OF FORLIN	15
Alabama	0-1
American	1-0
Arizona State	<u>9-5</u> 2-0
Auburn Ball State	1-0
Belmont	2-0
Bethune-Cookman	1-0
Brigham Young	1-2
Bryant	1-0
Bucknell	0-2
Butler	0-1
California	8-3
Cal Poly	1-0
Cal State Fullerton Cal State Northridge	<u>1-0</u> 1-0
Charleston Southern	1-0
Charlotte	5-1
Cincinnati	3-2
Clemson	2-0
Coastal Carolina	1-0
Colorado	9-3
Connecticut	0-1
Coppin State	2-0
Creighton	<u>1-3</u> 9-3
Dayton Delaware State	<u>9-3</u> 1-0
Detroit	1-0
Drexel	1-0
Duke	2-1
Duquesne	5-2
East Tennessee State	1-0
Eastern Illinois	1-0
Eastern Kentucky	1-0
Fairleigh Dickinson Florida	<u>1-0</u> 1-1
Florida A&M	1-0
Fordham	6-1
Gardner-Webb	1-0
George Washington	6-1
Georgia	1-0
Gonzaga	2-2
Harvard	1-0
Idaho State	1-0
Illinois Indiana	<u>1-1</u> 1-0
IPFW	2-0
lowa State	1-0
Kansas	0-1
Kansas State	3-0
Kent State	1-0
LaSalle	5-2
Lehigh	1-0
Lipscomb	1-0
Long Beach State Louisiana State	2-0
Louisiana Tech	<u>1-0</u> 1-0
Marshall	1-0
Massachusetts	4-2
Memphis	2-0
Miami (Fla.)	2-0
Miami (Ohio)	3-2
Michigan	2-0
Mississippi State	0-2
Missouri Mount St. Manu's	2-0
Mount St. Mary's New Mexico State	<u>1-0</u> 3-0
North Carolina State	2-0
Northern Arizona	5-0
Northern Colorado	1-0
Oakland	4-0
Ohio	<u>1-0</u>
Ohio State	1-2
Oklahoma Oral Paharta	1-1
Oral Roberts	<u>1-0</u> 8-3
Oregon Oregon State	<u>8-3</u> 8-4
Pittsburgh	0-1
Portland State	1-0
Purdue	2-0
Rhode Island	6-1
Rice	2-0
Richmond	5-1
Robert Morris	2-0
St. Bonaventure	5-0
<u>St. John's</u>	1-0

5-6
4-3
4-2
1-0
1-0
2-0
1-0
10-0
2-4
0-2
1-0
1-0
2-0
1-0
1-0
1-0
8-8
1-2
8-3
9-0
1-0
2-0
1-0
1-0
2-0
1-0
1-0
6-5
8-2
1-0
1-0
1-0
1-3
1-0

MILLER'S NBA DRAFT PICKS

2009 Derrick Brown, 40th overall to Charlotte

2011 Derrick Williams, 2nd overall to Minnesota

2013 Solomon Hill, 23rd overall to Indiana Grant Jerrett, 40th overall to Oklahoma City (via Portland)

2014 Aaron Gordon, 4th overall to Orlando Nick Johnson, 42nd overall to Houston

MILLER'S ALL-AMERICANS

2011

Derrick Williams, 1st (Wooden)/2nd (AP, USBWA, NABC, Sporting News)

2014 Nick Johnson, 1st (Sporting News, NABC, USBWA, Wooden)/2nd (AP) Aaron Gordon, 3rd (Sporting News)

2015

Stanley Johnson, 3rd (NABC)

MILLER ON UA COACHING WINS LIST

1.	Lute Olson (1983-2007)	589
2.	Fred Enke (1925-61)	509
3.	Fred Snowden (1972-82)	167
4.	Sean Miller (2009-present)	163

UA COACHES, AVERAGE WINS PER SEASON

1.	Sean Miller (2009-present)	25.8
2.	Lute Olson (1983-2007)	
3.	Fred Snowden (1972-82)	
4.	Fred Enke (1925-61)	
5.	Bruce Larson (1961-72)	

(Minimum four seasons at Arizona)



#12 RYAN ANDERSON SENIOR » FORWARD » 6-9 » 230 LAKEWOOD, CALIF. (BOSTON COLLEGE)

As a Senior (2014-15)

Sitting out the 2014-15 season in accordance with NCAA transfer rules and will have one season of eligibility left in 2015-16.

ANDERSON'S CAREER HIGHS

Points	
Total Rebounds	
Offensive Rebs	8, 2x, last vs. New Hampshire (12/16/12)^
Defensive Rebs	
Field Goals	
Field Goal Att.	
3-Point Field Goals	
3-Point Field Goal Att	
Free Throw Att	
Assists	
Blocks	
Steals	4 at Georgia Tech (2/13/14)^
Minutes	

ANDERSON'S 2014-15 SEASON HIGHS

Points	0
	0
Total Rebounds	at
Offensive Rebs	at
Defensive Rebs	at
Field Goals	U
Field Goal Att.	U
3-Point Field Goals	at
	at
3-Point Field Goal Att	C
Free Throws	St
Free Throw Att	VS
Assists	VS
	VS
Blocks	VS
Steals	VS
Minutes	VS
WIIIIU(C)	VS
	¥

2014-15 GAME-BY-GAME

Opponent	Min.	FG-A	Pct.	3FG-A	Pct.	FT-A	Pct.	RB	PF	А	то	В	s	PTS
Mt. St. Mary's		DNP												
Cal St. Northridge		DNP												
UC Irvine		DNP												
vs. Missouri		DNP												
vs. Kansas State		DNP												
vs. San Diego State		DNP												
Gardner-Webb		DNP												
Gonzaga		DNP												
Utah Valley		DNP												
Michigan		DNP												
Oakland		DNP												
at UTEP		DNP												
at UNLV		DNP												
Arizona State		DNP												
at Oregon		DNP												
at Oregon State		DNP												
Colorado		DNP												
Utah		DNP												
at Stanford		DNP												
at California		DNP												
Oregon		DNP												
Oregon State		DNP												
at Arizona State		DNP												
at Washington		DNP												
at Washington Stat	e	DNP												
USC		DNP												
UCLA		DNP												
at Colorado		DNP												
at Utah		DNP												
California		DNP												
Stanford		DNP												
vs. California		DNP												
vs. UCLA		DNP												
vs. Oregon		DNP												
vs. Texas Southern		DNP												
vs. Ohio State		DNP												
vs. Xavier		DNP												
vs. Wisconsin		DNP												
* - Game started														

CAREER STATS

					3-Point				Re	ebs								
Year	G-S	Min/Avg	FG-FGA	Pct	FG-FGA	Pct	FT-FTA	Pct	0	D	Tot	AVG	AST	то	BLK	STL	PF-D	PTS/AVG
2011-12^	31-28	926/29.9	125-289	.433	23-84	.274	74-110	.673	49	180	229	7.4	30	48	17	14	47-0	347/11.2
2012-13^	32-32	1012/31.6	182-382	.476	3-14	.214	110-177	.621	85	170	255	8.0	50	62	16	21	53-1	477/14.9
2013-14^	32-32	1004/31.4	149-305	.489	4-15	.267	156-211	.739	76	156	232	7.3	45	61	20	25	65-0	458/14.3
2014-15	-	-	-	-	-	-	-	-	-	-	-	-	-	-	-	-	-	-
TOTAL	95-92	2942/31.0	456-976	.467	30-113	.265	340-498	.683	210	506	716	7.5	125	171	53	60	165-1	1282/13.5
^ - at Boston 0	College																	

_

					3-Point				Re	ebs								
Year	G-S	Min/Avg	FG-FGA	Pct	FG-FGA	Pct	FT-FTA	Pct	0	D	Tot	AVG	AST	то	BLK	STL	PF-D	PTS/AVG
2014-15	-		-	-	-	-	-	-	-	-	-	-	-	-	-	-	-	-
TOTAL	-	-	-	-	-	-	-	-	-	-	-	-	-	-	-	-	-	-



#31 MATT KORCHECK SENIOR » FORWARD » 6-10 » 235 TUCSON, ARIZ. (COCHISE COLLEGE)

As a Senior (2014-15)

Collected a rebound in the win over Texas Southern in the second round of the NCAA Tournament ... Had a rebound in the win over Oregon as UA claimed the Pac-12 Tournament championship ... Made his first-career start in the win over Stanford on Senior Day, finishing with two points and two boards ... Tied his career highs with four points and two blocks in the home win over California ... Scored two points and pulled down to rebounds in the win at Colorado ... Tallied two points, two boards and two blocks in the home win over USC ... Scored two points and grabbed a rebound in the win at Washington State ... Saw seven minutes of action in the win at Washington ... Played one minute in the home win over

Oregon State ... Had two points, an assist and a block in the home win over Oregon ... Played two minutes in the win at California ... Came up huge in the win at No. RV/25 Stanford, tying his career high with four points and grabbing two rebounds as UA battled frontcourt foul trouble ... Played one minute in the home win over No. 8/8 Utah ... Had a block in the home win over Colorado ... Played one minute in the home win over Arizona State ... Matched his career high with four points and grabbed two rebounds in the win over Oakland ... Had two rebounds and an assist in the win over Utah Valley ... Scored a career-high four points and grabbed a rebound in the win over Gardner-Webb ... Played three minutes in the win over CSUN.

KORCHECK'S CAREER HIGHS

Points	
Total Rebounds	
Offensive Rebs	
Defensive Rebs	
Field Goals	
Field Goal Att.	3, 2x, last vs. Fairleigh Dickinson (11/18/13)
3-Point Field Goals	
3-Point Field Goal Att	
Free Throws	2, 6x, last vs. California (3/5/15)
Free Throw Att	
Assists	1, 5x, last vs. Stanford (3/7/15)
Blocks	2, 2x, last vs. California (3/5/15)
Steals	
Minutes	

KORCHECK'S 2014-15 SEASON HIGHS

4, 4x, last vs. California (3/5/15)
2 vs. USC (2/19/15)
2, 2x, last vs. Stanford (3/7/15)
2, 2x, last at Stanford (1/22/15)
2, 3x, last vs. California (3/5/15)
2, 3x, last vs. California (3/5/15)
1, 3x, last vs. Stanford (3/7/15)
2 vs. USC (2/19/15)
1 vs. USC (2/19/15)
8 at Washington State (2/15/15)

2014-15 GAME-BY-GAME

2014 13 07			UAIM											
Opponent	Min.	FG-A	Pct.	3FG-A	Pct.	FT-A	Pct.	RB	PF	Α	то	В	S	PTS
Mt. St. Mary's		DNP												
Cal St. Northridge	3	0-0	.000	0-0	.000	0-0	.000	0	0	0	0	0	0	0
UC Irvine		DNP												
vs. Missouri		DNP												
vs. Kansas State		DNP												
vs. San Diego State		DNP												
Gardner-Webb	3	1-1	1.000	0-0	.000	2-2	1.000	1	0	0	0	0	0	4
Gonzaga		DNP												
Utah Valley	5	0-0	.000	0-0	.000	0-0	.000	2	1	1	0	0	0	0
Michigan	2	0-0	.000	0-0	.000	0-0	.000	0	0	0	0	0	0	0
Oakland	4	2-2	1.000	0-0	.000	0-0	.000	2	1	0	0	0	0	4
at UTEP		DNP												
at UNLV		DNP												
Arizona State	1	0-0	.000	0-0	.000	0-0	.000	0	0	0	0	0	0	0
at Oregon		DNP												
at Oregon State		DNP												
Colorado	2	0-0	.000	0-0	.000	0-0	.000	0	0	0	0	1	0	0
Utah	1	0-0	.000	0-0	.000	0-0	.000	0	0	0	0	0	0	0
at Stanford	5	2-2	1.000	0-0	.000	0-0	.000	2	0	0	0	0	0	4
at California	2	0-0	.000	0-0	.000	0-0	.000	0	0	0	0	0	0	0
Oregon	3	1-1	1.000	0-0	.000	0-0	.000	0	1	1	0	1	0	2
Oregon State	1	0-0	.000	0-0	.000	0-0	.000	0	0	0	0	0	0	0
at Arizona State		DNP												
at Washington	7	0-1	.000	0-0	.000	0-0	.000	0	1	0	0	0	0	0
at Washington State		1-2	.500	0-0	.000	0-0	.000	1	3	0	0	0	0	2
USC	5	0-2	.000	0-0	.000	2-2	1.000	2	0	0	0	2	1	2
UCLA		DNP												
at Colorado	4	1-1	1.000	0-0	.000	0-0	.000	2	0	0	1	0	0	2
at Utah	1	0-0	.000	0-0	.000	0-0	.000	0	0	0	0	0	0	0
California	6	1-1	1.000	0-0	.000	2-2	1.000	1	2	0	0	2	0	4
Stanford*	5	1-1	1.000	0-0	.000	0-0	.000	2	0	1	0	1	0	2
vs. California		DNP												
vs. UCLA		DNP												
vs. Oregon	3	0-0	.000	0-0	.000	0-0	.000	1	0	0	0	0	0	0
vs. Texas Southern	6	0-0	.000	0-0	.000	0-0	.000	1	0	0	0	0	0	0
vs. Ohio State		DNP												
vs. Xavier		DNP												
vs. Wisconsin		DNP												
* - Game started														

CAREER STATS

					3-Point				Re	ebs								
Year	G-S	Min/Avg	FG-FGA	Pct	FG-FGA	Pct	FT-FTA	Pct	0	D	Tot	AVG	AST	то	BLK	STL	PF-D	PTS/AVG
2013-14	22-0	102/4.6	8-12	.667	0-0	.000	8-12	.667	10	20	30	1.4	2	6	5	2	17-0	24/1.1
2014-15	21-1	77/3.7	10-14	.714	0-0	.000	6-6	1.000	7	10	17	0.8	3	1	7	1	9-0	26/1.2
TOTAL	43-1	179/4.2	18-26	.692	0-0	.000	14-18	.778	17	30	47	1.1	5	7	12	3	26-0	50/1.2

				3-Point						ebs								
Year	G-S	Min/Avg	FG-FGA	Pct	FG-FGA	Pct	FT-FTA	Pct	0	D	Tot	AVG	AST	то	BLK	STL	PF-D	PTS/AVG
2012-13	11-0	41/3.7	4-4	1.000	0-0	.000	4-6	.667	5	6	11	1.0	0	2	3	2	8-0	12/1.1
2014-15	14-1	51/3.6	7-11	.636	0-0	.000	4-4	1.000	4	6	10	0.7	2	1	7	1	7-0	18/1.3
TOTAL	25-1	92/3.7	11-15	.733	0-0	.000	8-10	.800	9	12	21	0.8	2	3	10	3	15-0	30/1.2



#4 T.J. MCCONNELL SENIOR » GUARD » 6-1 » 195 PITTSBURGH, PA. (DUQUESNE)

As a Senior (2014-15)

As a Senior (2014-15) Third-team All-American (NBC Sports) ... NABC first-team All-District 20 ... USBWA All-District IX ... NCAA West Regional All-Tournament Team ... First-team All-Pac-12 ... Pac-12 All-Defensive Team ... Pac-12 Tournament All-Tournament Team ... Cousy Award finalist ... Cousy Award watch list ... Scored 14 points, dished out five assists and picked up two steals against Wisconsin in the Elite Eight ... Led UA with 17 points and added seven rebounds and five assists in the win over Xavier in the Sweet 16 ... Had 19 points, six boards, six assists and five steals in the win over Ohio State in the third round of the NCAA Tournament history in which a player recorded at least 15 points, five rebounds, five assists and five steals ... Put up 12 points, four assists and four steals in the win over Texas Southern in the second round of the NCAA Tournament ... Dropped 12 points and six assists in 12 Tourne et Chearting bits.

12 points, four assists and four steals in the win over Texas Southern in the second round of the NCAA Tournament ... Dropped 12 points and six assists in the win over Oregon as UA claimed the Pac-12 Tournament Championship ... Registered his third double-double of the year in the win over UCLA in the semifinals of the Pac-12 Tournament, finishing with 10 points and 11 assists to go with six rebounds and three steals ... Put up 13 points, six assists and three steals ... Put forth a signature performance in the home win over California, finishing with 10 points, five rebounds and three steals ... Put forth a signature performance in the home win over California, finishing with 10 points, five rebounds and five assists ... Played just 19 minutes in the win at Vassists of the Second of USC, finishing with 10 points and 11 assists to go along with three steals in the final 1:14 to help seal the home win over UCLA, also adding five assists ... Played just 19 minutes in the home rout of USC, finishing with 10 points and seven assists to go along with three steals in the win at Washington ... Tried to will UA to victory at Arizona State with a season-high 25 points on 11-of-19 shooting, five rebounds and four assists ... Scored seven points, handed out six assists in the win at California ... Had 10 points and five assists in the win at California ... Had 10 points and five assists in the win at California ... Had 10 points and five assists in the win at California ... Had 10 points and five assists in the win at Oregon ... Finished with 13 points, six assists in the home win over Oregon State ... Finished with 13 points, six assists in the home win over Oregon ... Finished with 13 points, six assists and gue a career-high eight stasists in the home win over Colorado ... Finished with 13 points, six assists and five assists in the home win over Oregon ... Recorded seven points, and three assists and three steals in the win at Oregon ... Recorded for 21 points on 9-of-14 shooting, five rebounds and three assists in th

McCONNELL'S CAREER HIGHS

Points	
Total Rebounds	
Offensive Rebs	
Defensive Rebs	9, 2x, last vs. Dist. of Columbia (11/18/11)^
Field Goals	
Field Goal Att.	
3-Point Field Goals	5, 2x, last at USC (1/12/14)
3-Point Field Goal Att	8 at Massachusetts (2/16/11)^
Free Throws	
Free Throw Att	7 vs. Gonzaga (12/6/14)
Assists	
Blocks	
Steals	8 vs. Oregon State (1/30/15)
Minutes	

McCONNELL'S 2014-15 SEASON HIGHS

Points	
Total Rebounds	9 vs. UC Irvine (11/19/14)
Offensive Rebs	
Defensive Rebs	
Field Goals	11 at Arizona State (2/7/15)
Field Goal Att.	
3-Point Field Goals	
3-Point Field Goal Att.	6 vs. Xavier (3/26/15)
Free Throws	6, 2x, last vs. Wisconsin (3/28/15)
Free Throw Att	7 vs. Gonzaga (12/6/14)
Assists	11, 3x, last vs. UCLA (3/13/15)
Blocks	1, 3x, last vs. Xavier (3/26/15)
Steals	8 vs. Oregon State (1/30/15)
Minutes	39, 2x, last vs. Ohio State (3/21/15)

2014-15 GAME-BY-GAME

Opponent	Min.	FG-A	Pct.	3FG-A	Pct.	FT-A	Pct.	RB	PF	Α	то	В	S	PTS
Mt. St. Mary's*	28	3-10	.300	0-2	.000	0-0	.000	5	1	7	1	0	4	6
Cal St. Northridge*	23	2-7	.286	1-3	.333	2-2	1.000	5	4	8	3	0	2	7
UC Irvine*	36	4-11	.364	2-4	.500	2-2	1.000	9	1	4	0	0	6	12
vs. Missouri*	30	2-11	.182	0-5	.000	2-2	1.000	3	2	9	2	0	3	6
vs. Kansas State*	33	3-5	.600	1-1	1.000	0-1	.000	4	3	6	3	0	2	7
vs. San Diego State*		4-6	.667	1-1	1.000	2-3	.667	3	3	3	3	0	0	11
Gardner-Webb*	28	2-6	.333	1-2	.500	0-0	.000	3	1	8	0	0	1	5
Gonzaga*	31	4-10	.400	1-4	.250	3-7	.429	3	4	2	3	0	3	12
Utah Valley*	15	3-4	.750	0-1	.000	0-0	.000	1	3	3	2	0	3	6
Michigan*	23	0-3	.000	0-2	.000	0-0	.000	6	1	7	3	0	0	0
Oakland*	26	2-3	.667	0-0	.000	0-0	.000	5	1	10	0	1	3	4
at UTEP*	35	4-8	.500	0-1	.000	1-2	.500	7	1	8	3	0	3	9
at UNLV*	39	6-10	.600	0-2	.000	2-2	1.000	4	3	7	1	0	3	14
Arizona State*	26	3-6	.500	1-2	.500	0-0	.000	1	3	3	3	0	1	7
at Oregon*	34	9-14	.643	1-1	1.000	2-2	1.000	5	2	3	1	0	1	21
at Oregon State*	35	6-12	.500	0-3	.000	1-2	.500	6	2	6	2	0	2	13
Colorado*	33	3-9	.333	2-3	.667	0-0	.000	7	1	6	2	0	0	8
Utah*	32	8-10	.800	0-1	.000	0-2	.000	3	1	6	2	0	1	16
at Stanford*	31	4-7	.571	0-1	.000	2-2	1.000	0	2	5	2	0	1	10
at California*	28	3-6	.500	0-0	.000	0-0	.000	0	0	6	2	0	0	6
Oregon*	28	5-5	1.000	0-0	.000	0-0	.000	1	1	5	0	0	1	10
Oregon State*	30	3-9	.333	1-2	.500	0-0	.000	4	2	6	1	1	8	7
at Arizona State*	34	11-19	.579	3-4	.750	0-0	.000	5	4	4	4	0	1	25
at Washington*	31	4-7	.571	0-1	.000	2-2	1.000	5	1	10	3	0	3	10
at Washington State		6-11	.545	2-3	.667	0-0	.000	5	1	8	3	0	4	14
USC*	19	3-4	.750	1-2	.500	3-3	1.000	1	1	7	3	0	1	10
UCLA*	36	3-8	.375	0-2	.000	5-6	.833	2	2	5	1	0	1	11
at Colorado*	26	3-6	.500	0-0	.000	0-0	.000	3	1	6	2	0	2	6
at Utah*	37	2-6	.333	0-1	.000	3-4	.750	5	3	5	3	0	0	7
California*	25	4-5	.800	0-0	.000	0-0	.000	4	2	11	0	0	2	8
Stanford*	25	2-7	.286	0-2	.000	6-6	1.000	2	3	11	2	0	3	10
vs. California*	29	4-8	.500	1-3	.333	4-4	1.000	3	1	6	2	0	3	13
vs. UCLA*	37	3-9	.333	2-5	.400	2-2	1.000	6	2	11	5	0	3	10
vs. Oregon*	33	5-8	.625	2-2	1.000	0-0	.000	3	0	6	0	0	0	12
vs. Texas Southern*	27	5-8	.625	0-1	.000	2-2	1.000	4	2	4	3	0	4	12
vs. Ohio State*	39	8-13	.615	1-3	.333	2-2	1.000	6	1	6	1	0	5	19
vs. Xavier*	36	6-14	.429	1-6	.167	4-4	1.000	7	1	5	4	1	1	17
vs. Wisconsin*	38	4-8	.500	0-2	.000	6-6	1.000	0	1	5	3	0	2	14
* - Game started														

CAREER STATS

			3-Point Rebs															
Year	G-S	Min/Avg	FG-FGA	Pct	FG-FGA	Pct	FT-FTA	Pct	0	D	Tot	AVG	AST	то	BLK	STL	PF-D	PTS/AVG
2010-11^	32-30	979/30.6	132-265	.498	39-97	.402	41-60	.683	23	98	121	3.8	140	56	5	91	56-1	344/10.8
2011-12^	31-31	1062/34.3	135-265	.509	38-88	.432	46-55	.836	27	108	135	4.4	171	80	8	86	51-0	354/11.4
2013-14	38-38	1225/32.2	127-280	.454	36-100	.360	31-50	.620	19	117	136	3.6	202	67	8	64	83-0	321/8.4
2014-15	38-38	1158/30.5	156-313	.498	25-78	.321	58-70	.829	25	121	146	3.8	238	78	3	83	68-0	395/10.4
TOTAL	139-137	4423/31.8	550-1124	.489	138-363	.380	176-235	.749	94	444	538	3.9	751	281	24	324	258-1	1414/10.2
^ - at Duques	sne																	

				3-Point Rebs														
Year	G-S	Min/Avg	FG-FGA	Pct	FG-FGA	Pct	FT-FTA	Pct	0	D	Tot	AVG	AST	то	BLK	STL	PF-D	PTS/AVG
2012-13	18-18	601/33.4	71-156	.455	18-56	.321	14-20	.700	10	55	65	3.6	88	32	5	35	45-0	174/9.7
2014-15	18-18	540/30.0	82-151	.543	11-28	.393	24-29	.828	11	48	59	3.3	113	36	1	32	32-0	199/11.1
TOTAL	36-36	1141/31.7	153-307	.498	29-84	.345	38-49	.776	21	103	124	3.4	201	68	6	67	77-0	373/10.4



#55 DREW MELLON SENIOR » FORWARD » 6-6 » 205 SANTA ANA, CALIF. (MATER DEI)

As a Senior (2014-15)

Played two minutes in the win over Oregon as UA claimed the Pac-12 Tournament championship ... Played three minutes in the Senior Day win over Stanford ... Had an assist in the home win over California ... Played two minutes in the home win over USC ... Recorded a rebound in the win at Washington State ... Played one minute in the win at Washington ... Recorded an assist in the home win over Oregon State ... Played one minute in the home win over No. 8/8 Utah ... Collected a rebound in the win over Oakland ... Grabbed a rebound in the win over Otakland ... Grabbed and the win over CSUN.

MELLON'S CAREER HIGHS

Offensive Rebs	
Defensive Rebs	1, 2x, last at Washington State (2/15/15)
Field Goals	
Field Goal Att.	4 vs. Stanford (3/7/15)
3-Point Field Goals	
3-Point Field Goal Att	1, 3x, last vs. Stanford (3/7/15)
Free Throws	1 vs. Long Beach State (11/11/13)
Free Throw Att	
Assists	
Blocks	
Steals	
Minutes	4 vs. California (3/5/15)

MELLON'S 2014-15 SEASON HIGHS

Points	
Total Rebounds 1, 3x, last at Washington State (2/	15/15)
Offensive Rebs1 vs. Oakland (12/	16/14)
Defensive Rebs1, 2x, last at Washington State (2/	15/15)
Field Goals	
Field Goal Att 4 vs. Stanford (3	/7/15)
3-Point Field Goals	
3-Point Field Goal Att	/7/15)
Free Throws	
Free Throw Att	
Assists1, 2x, last vs. California (3	/5/15)
Blocks	
Steals	
Minutes4 vs. California (3	/5/15)


2014-15 GAME-BY-GAME

2014-13 07														
Opponent	Min.	FG-A	Pct.	3FG-A	Pct.	FT-A	Pct.	RB	PF	Α	то	В	S	PTS
Mt. St. Mary's		DNP												
Cal St. Northridge	1	0-0	.000	0-0	.000	0-0	.000	0	0	0	0	0	0	0
UC Irvine		DNP												
vs. Missouri		DNP												
vs. K ansas State		DNP												
vs. San Diego State		DNP												
Gardner-Webb		DNP												
Gonzaga		DNP												
Utah Valley	3	0-1	.000	0-1	.000	0-0	.000	1	0	0	0	0	0	0
Michigan	5	DNP		• •		00		·	Ũ	Ŭ	Ŭ	Ŭ	Ŭ	0
Oakland	2	0-0	.000	0-0	.000	0-0	.000	1	0	0	0	0	0	0
at UTEP	2	DNP	.000	00	.000	00	.000		0	Ŭ	0	Ŭ	Ŭ	0
at UNLV		DNP												
Arizona State		DNP												
at Oregon		DNP												
at Oregon State		DNP												
Colorado		DNP												
Utah	1	0-0	.000	0-0	.000	0-0	.000	0	1	0	0	0	0	0
at Stanford	'	DNP	.000	0-0	.000	0-0	.000	0	'	0	0	0	0	0
at California		DNP												
Oregon	1	0-0	.000	0-0	.000	0-0	.000	0	0	0	0	0	0	0
Oregon State	1	0-0	.000	0-0	.000	0-0	.000	0	0	1	0	0	0	0
at Arizona State	'	DNP	.000	0-0	.000	0-0	.000	0	0		0	0	0	0
at Washington	1	0-0	.000	0-0	.000	0-0	.000	0	0	0	0	0	0	0
at Washington State		0-1	.000	0-0	.000	0-0	.000	1	0	0	0	0	0	0
USC	2	0-1	.000	0-0	.000	0-0	.000	0	0	0	0	0	0	0
UCLA	Z	DNP	.000	0-1	.000	0-0	.000	0	0	0	0	0	0	0
at Colorado		DNP												
at Utah		DNP												
California	4	0-0	.000	0-0	.000	0-0	.000	0	0	1	0	0	0	0
Stanford	4	0-0		0-0				0	0	0	0	0	0	0
vs. California	3	DNP	.000	0-1	.000	0-0	.000	0	0	0	0	0	0	0
vs. UCLA	2	DNP	000	0.0	000	0.0	000	0	0	0	0	0	0	~
vs. Oregon	2	0-0	.000	0-0	.000	0-0	.000	0	0	0	0	0	0	0
vs. Texas Southern		DNP												
vs. Ohio State		DNP												
vs. Xavier		DNP												
vs. Wisconsin		DNP												
* - Game started														

CAREER STATS

					3-Point				Re	ebs								
Year	G-S	Min/Avg	FG-FGA	Pct	FG-FGA	Pct	FT-FTA	Pct	0	D	Tot	AVG	AST	то	BLK	STL	PF-D	PTS/AVG
2011-12	1-0	1/1.0	0-0	.000	0-0	.000	0-0	.000	0	0	0	0.0	0	0	0	0	1-0	0/0.0
2012-13	6-0	10/1.7	0-0	.000	0-0	.000	0-0	.000	0	0	0	0.0	0	1	0	1	0-0	0/0.0
2013-14	6-0	12/2.0	0-1	.000	0-0	.000	1-2	.500	1	0	1	0.2	1	0	0	0	0-0	1/0.2
2014-15	12-0	23/1.9	0-7	.000	0-3	.000	0-0	.000	1	2	3	0.3	2	0	0	0	1-0	0/0.0
TOTAL	25-0	46/1.8	0-8	.000	0-3	.000	1-2	.500	2	2	4	0.2	3	1	0	1	2-0	1/0.1

					3-Point				Re	ebs								
Year	G-S	Min/Avg	FG-FGA	Pct	FG-FGA	Pct	FT-FTA	Pct	0	D	Tot	AVG	AST	то	BLK	STL	PF-D	PTS/AVG
2011-12	1-0	1/1.0	0-0	.000	0-0	.000	0-0	.000	0	0	0	0.0	0	0	0	0	1-0	0/0.0
2012-13	2-0	3/1.5	0-0	.000	0-0	.000	0-0	.000	0	0	0	0.0	0	0	0	0	0-0	0/0.0
2013-14	2-0	4/2.0	0-0	.000	0-0	.000	0-0	.000	0	0	0	0.0	1	0	0	0	0-0	0/0.0
<u>2014-15</u>	8-0	15/1.9	0-6	.000	0-2	.000	0-0	.000	0	1	1	0.1	2	0	0	0	1-0	0/0.0
TOTAL	13-0	23/1.8	0-6	.000	0-2	.000	0-0	.000	0	1	1	0.1	3	0	0	0	2-0	0/0.0



#20 KADEEM ALLEN JUNIOR » GUARD » 6-3 » 195 WILMINGTON, N.C. (HUTCHINSON CC)

As a Junior (2014-15) Will redshirt his first season as a member of the Arizona program.

ALLEN'S CAREER HIGHS

Points
Total Rebounds
Offensive Rebs
Defensive Rebs
Field Goals
Field Goal Att.
3-Point Field Goals
3-Point Field Goal Att
Free Throws
Free Throw Att
Assists
Blocks
Steals
Minutes

ALLEN'S 2014-15 SEASON HIGHS

Points	0
Total Rebounds	0
	at
Offensive Rebs	at
Defensive Rebs	at
Field Goals	U
Field Goal Att.	U
	at
3-Point Field Goals	at
3-Point Field Goal Att	C
Free Throws	St
Free Throw Att	VS
Assists	VS
ASSISIS	VS
Blocks	VS
Steals	VS
Minutes	VS
	VS

CAREER STATS

					3-Point				Re	ebs								
Year	G-S	Min/Avg	FG-FGA	Pct	FG-FGA	Pct	FT-FTA	Pct	0	D	Tot	AVG	AST	то	BLK	STL	PF-D	PTS/AVG
2014-15	-	-	-	-	-	-	-	-	-	-	-	-	-	-	-	-	-	-
TOTAL	-	-	-	-	-	-	-	-	-	-	-	-	-	-	-	-	-	-

PAC-12 CAREER STATS

					3-Point				Re	ebs								
Year	G-S	Min/Avg	FG-FGA	Pct	FG-FGA	Pct	FT-FTA	Pct	0	D	Tot	AVG	AST	то	BLK	STL	PF-D	PTS/AVG
2014-15	-	-	-	-	-	-	-	-	-	-	-	-	-	-	-	-	-	-
TOTAL	-	-	-	-	-	-	-	-	-	-	-	-	-	-	-	-	-	-

2014-15 GAME-BY-GAME

Opponent	Min.	FG-A	Pct.	3FG-A	Pct.	FT-A	Pct.	RB	PF	Α	то	В	s	PTS
Mt. St. Mary's		DNP												
Cal St. Northridge		DNP												
UC Irvine		DNP												
vs. Missouri		DNP												
vs. Kansas State		DNP												
vs. San Diego State		DNP												
Gardner-Webb		DNP												
Gonzaga		DNP												
Utah Valley		DNP												
Michigan		DNP												
Oakland		DNP												
at UTEP		DNP												
at UNLV		DNP												
Arizona State		DNP												
at Oregon		DNP												
at Oregon State		DNP												
Colorado		DNP												
Utah		DNP												
at Stanford		DNP												
at California		DNP												
Oregon		DNP												
Oregon State		DNP												
at Arizona State		DNP												
at Washington		DNP												
at Washington State	5	DNP												
USC		DNP												
UCLA		DNP												
at Colorado		DNP												
at Utah		DNP												
California		DNP												
Stanford		DNP												
vs. California		DNP												
vs. UCLA		DNP												
vs. Oregon		DNP												
vs. Texas Southern		DNP												
vs. Ohio State		DNP												
vs. Xavier		DNP												
vs. Wisconsin		DNP												
* - Game started														



#21 BRANDON ASHLEY JUNIOR » FORWARD » 6-9 » 230 SAN FRANCISCO, CALIF. (FINDLAY PREP)

As a Junior (2014-15)

Honorable mention All-Pac-12 ... Pac-12 Tournament Most Outstanding Player ... Pac-12 Tournament All-Tournament Team ... Naismith Trophy Watch List ... Wooden Award Preseason Top 50 ... Lute Olson Award Watch List ... Put up 17 points and four rebounds against Wisconsin in the Elite Eight ... Had eight points and two rebounds in the Sweet 16 win over Xavier ... Scored seven points in the win over Ohio State in the third round of the NCAA Tournament ... Tallied 14 points and four boards in the win over Texas Southern in the second round of the NCAA Tournament ... Netted a game-high 20 points and added five rebounds in the win over Oregon as UA claimed the Pac-12 Tournament championship ... Torched UCLA for

a career-high 24 points to go along with seven rebounds in the Pac-12 Tournament semifinal win ... Scored 15 points and tallied seven rebounds in the win over Cal in the quarterfinals of the Pac-12 Tournament ... Had a team-high 15 points and a game-high nine rebounds in the home win over Stanford ... Matched his career high with 21 points to go along with six rebounds in the win over California ... Scored seven points and matched his career high with three blocks in the win at No. 13/12 Utah ... Totaled 11 points and six rebounds in the home win over USC ... Put up 17 points, eight rebounds and two blocks in the win at Washington State ... Tallied 11 points and pulled down seven rebounds in the home win over USC ... Put up 17 points, eight rebounds and two blocks in the win at Washington State ... Tallied 11 points and three boards in the home win over Oregon ... Poured in 17 points, eight rebounds in the home win over Oregon ... Poured in 17 points, the win at No. RV/25 Stanford despite playing just 16 minutes due to foul trouble ... Put up 14 points and eight boards in the home win over Oregon ... Poured in 17 points in the win over Aliford ... Chipped in 10 points in the win at Oregon ... Matched his career high with three three-pointers en route to a 13-point night in the home win over Aliford ... Chipped in 10 points in the win at UIEP ... Tallied 15 points and eight boards in the home win over No. 9/8 GonzagaScored seven points and shared game-high honors with eight rebounds in the win over Wichigan ... Posted a team-high 14 points and six points, five rebounds in the over two in over No. 9/8 GonzagaScored seven points and shared game-high honors with eight rebounds in the win over Califord ... Chipped in 15 points and six boards in the win over Colorado ... Chipped in 15 points and eight boards in the win over No. 9/8 GonzagaScored seven points and shared game-high honors with eight rebounds in the win over Kolorado ... Chipped in 15 points and two locks as UA beat No. 15 San Diego State to win the EA S

ASHLEY'S CAREER HIGHS

Points	24 vs. UCLA (3/13/15)
Total Rebounds	
Offensive Rebs	6 at Washington State (2/15/15)
Defensive Rebs	
Field Goals	
Field Goal Att.	17 at Washington State (2/15/15)
3-Point Field Goals	
3-Point Field Goal Att	4 vs. Arizona State (1/4/15)
Free Throw Att	12 vs. Charleston Southern (11/11/12)
Assists	
Blocks	
Steals	3 at Utah (2/17/13)
Minutes	

ASHLEY'S 2014-15 SEASON HIGHS

Points	
Total Rebounds	
Offensive Rebs	6 at Washington State (2/15/15)
Defensive Rebs	
Field Goals	
Field Goal Att.	
3-Point Field Goals	3 vs. Arizona State (1/4/15)
3-Point Field Goal Att.	4 vs. Arizona State (1/4/15)
Free Throws	8 vs. Oregon (3/14/15)
Free Throw Att	
Assists	
Blocks	3 at Utah (2/28/15)
Steals	2, 5x, last vs. Gardner-Webb (12/2/14)
Minutes	

2014-15 GAME-BY-GAME

Opponent	Min.	FG-A	Pct.	3FG-A	Pct.	FT-A	Pct.	RB	PF	Α	то	В	S	PTS
Mt. St. Mary's*	28	9-10	.900	0-0	.000	3-6	.500	6	1	1	2	0	2	21
Cal St. Northridge*	28	4-6	.667	0-1	.000	5-7	.714	3	1	1	1	0	2	13
UC Irvine*	33	3-10	.300	0-1	.000	5-6	.833	6	2	2	3	0	2	11
vs. Missouri*	25	5-9	.556	0-1	.000	5-7	.714	2	4	0	1	0	0	15
vs. Kansas State*	34	3-8	.375	0-1	.000	4-5	.800	5	2	1	6	1	1	10
vs. San Diego State		3-6	.500	0-0	.000	0-0	.000	5	4	0	3	2	2	6
Gardner-Webb*	27	3-8	.375	0-1	.000	1-2	.500	8	5	0	1	0	2	7
Gonzaga*	38	6-11	.545	2-2	1.000	0-0	.000	5	4	2	0	1	0	14
Utah Valley*	21	2-5	.400	1-1	1.000	2-3	.667	4	1	0	3	1	1	7
Michigan*	24	4-6	.667	1-2	.500	1-3	.333	6	3	0	0	1	1	10
Oakland*	27	5-7	.714	2-3	.667	3-5	.600	8	3	1	1	0	0	15
at UTEP*	32	4-7	.571	1-1	1.000	1-4	.250	6	4	0	1	1	0	10
at UNLV*	36	4-11	.364	0-3	.000	5-7	.714	9	2	3	2	0	0	13
Arizona State*	24	4-10	.400	3-4	.750	2-2	1.000	3	2	1	2	0	1	13
at Oregon*	29	3-8	.375	0-1	.000	4-6	.667	2	4	0	1	1	1	10
at Oregon State*	29	2-8	.250	0-1	.000	1-2	.500	3	2	0	1	1	0	5
Colorado*	30	3-9	.333	0-2	.000	1-1	1.000	11	2	0	0	0	0	7
Utah*	31	6-9	.667	0-1	.000	2-3	.667	8	1	0	1	1	0	14
at Stanford*	16	5-7	.714	1-1	1.000	6-8	.750	3	4	0	1	0	0	17
at California*	19	1-5	.200	0-0	.000	4-4	1.000	2	5	0	0	0	0	6
Oregon*	24	5-9	.556	0-2	.000	3-4	.750	4	2	2	2	0	0	13
Oregon State*	31	5-9	.556	0-0	.000	2-3	.667	6	1	0	2	1	0	12
at Arizona State*	30	5-12	.417	0-3	.000	3-6	.500	6	2	0	2	1	0	13
at Washington*	20	4-9	.444	0-0	.000	3-7	.429	3	3	2	0	1	1	11
at Washington State		8-17	.471	0-1	.000	1-3	.333	8	3	0	1	2	0	17
USC*	28	4-7	.571	0-0	.000	3-4	.750	7	2	1	0	1	0	11
UCLA*	19	2-10	.200	0-0	.000	1-4	.250	3	3	0	1	0	1	5
at Colorado*	25	3-8	.375	1-1	1.000	4-4	1.000	6	3	1	1	0	1	11
at Utah*	30	3-5	.600	0-0	.000	1-3	.333	3	3	0	2	3	1	7
California*	26	8-12	.667	0-1	.000	5-6	.833	6	2	2	1	1	1	21
Stanford*	29	5-7	.714	0-0	.000	5-6	.833	9	2	1	3	0	1	15
vs. California*	29	4-7	.571	0-0	.000	7-7	1.000	7	3	0	2	2	0	15
vs. UCLA*	34	9-11	.818	0-0	.000	6-7	.857	7	3	0	0	1	0	24
vs. Oregon*	29	6-8	.750	0-0	.000	8-10	.800	5	3	1	2	1	0	20
vs. Texas Southern*	29	5-9	.556	0-0	.000	4-5	.800	4	4	1	2	0	1	14
vs. Ohio State*	19	3-8	.375	0-0	.000	1-2	.500	2	5	1	2	1	0	7
vs. Xavier*	33	3-7	.429	0-1	.000	2-3	.667	2	3	1	2	0	1	8
vs. Wisconsin*	21	5-8	.625	0-0	.000	7-7	1.000	4	4	0	0	0	0	17
* - Game started														

CAREER STATS

					3-Point				Re	ebs								
Year	G-S	Min/Avg	FG-FGA	Pct	FG-FGA	Pct	FT-FTA	Pct	0	D	Tot	AVG	AST	то	BLK	STL	PF-D	PTS/AVG
2012-13	35-21	719/20.5	93-177	.525	3-3	1.000	72-98	.735	54	132	186	5.3	24	54	18	18	95-4	261/7.5
2013-14	22-22	609/27.7	93-178	.522	11-29	.379	56-74	.757	41	86	127	5.8	22	37	16	14	70-2	253/11.5
<u>2014-15</u>	38-38	1055/27.8	166-323	.514	12-36	.333	121-172	.703	69	128	197	5.2	25	55	25	23	107-3	465/12.2
TOTAL	95-81	2383/25.1	352-678	.519	26-68	.382	249-344	.724	164	346	510	5.4	71	146	59	55	272-9	979/10.3

					3-Point				Re	ebs								
Year	G-S	Min/Avg	FG-FGA	Pct	FG-FGA	Pct	FT-FTA	Pct	0	D	Tot	AVG	AST	то	BLK	STL	PF-D	PTS/AVG
2012-13	18-11	351/19.5	44-87	.506	2-2	1.000	28-40	.700	28	55	83	4.6	9	20	3	11	55-3	118/6.6
2013-14	9-9	243/27.0	31-64	.484	3-11	.273	25-32	.781	10	26	36	4.0	14	16	6	5	26-0	90/10.0
2014-15	18-18	473/26.3	76-161	.472	5-18	.278	51-76	.671	38	45	93	5.2	10	21	13	8	46-1	208/11.6
TOTAL	45-38	1067/23.7	151-312	.484	10-31	.323	104-148	.703	76	136	212	4.7	33	57	22	24	127-4	416/9.2



#50 JACOB HAZZARD JUNIOR » GUARD » 6-0 » 160 LOS ANGELES, CALIF. (LOYOLA)

As a Junior (2014-15)

Played one minute in the win over Oregon as UA claimed the Pac-12 Tournament championship ... Played one minute in the win over Cal in the quarterfinals of the Pac-12 Tournament ... Scored two points in the home win over California ... Played a season-high four minutes in the win at Colorado ... Played two minutes in the home win over USC ... Played two minutes in the win over Washington ... Played one minute in the home win over USC ... Played wore minute in the win over Washington ... Played one minute in the home win over Ose of a season-high four minutes in the home win over Ose of the home win over Ose of the home win over Ose of the wore of the home win over No. 8/8 Utah ... Played one minute in the home win over Colorado ... Had an assist in the win over Cakland ... Played one minute in the win over Michigan ...

Played a minute in the home win over Utah Valley ... Played one minute in the win over Gardner-Webb ... Saw two minutes of action in the win over CSUN ... Played a minute of action in the season-opening win over Mount St. Mary's.

HAZZARD'S CAREER HIGHS

Total Rebounds	8 vs. Fairleigh Dickinson (11/18/13) 1, 4x, last vs. Arizona State (1/16/14)
Defensive Rebs	1, 4x, last vs. Arizona State (1/16/14)
Field Goals	3 vs. Fairleigh Dickinson (11/18/13)
	4 vs. Fairleigh Dickinson (11/18/13)
3-Point Field Goals	2 vs. Fairleigh Dickinson (11/18/13)
3-Point Field Goal Att.	3 vs. Fairleigh Dickinson (11/18/13)
Free Throws	
Free Throw Att	
Assists	
Blocks	
Minutes	5 vs. Fairleigh Dickinson (11/18/13)

HAZZARD'S 2014-15 SEASON HIGHS

Points	2 vs. California (3/5/15)
Total Rebounds	
Offensive Rebs	
Defensive Rebs	
Field Goals	1 vs. California (3/5/15)
Field Goal Att.	2 vs. Oakland (12/16/14)
3-Point Field Goals	
3-Point Field Goal Att.	1, 6x, last at Colorado (2/26/15)
Free Throws	
Free Throw Att	
Assists	1 vs. Oakland (12/16/14)
Blocks	
Steals	
Minutes	

2014-15 GAME-BY-GAME

2014 13 0/			Gran											
Opponent	Min.	FG-A	Pct.	3FG-A	Pct.	FT-A	Pct.	RB	PF	Α	то	В	S	PTS
Mt. St. Mary's	1	0-0	.000	0-0	.000	0-0	.000	0	0	0	0	0	0	0
Cal St. Northridge	2	0-0	.000	0-0	.000	0-0	.000	0	0	0	2	0	0	0
UC Irvine		DNP												
vs. Missouri		DNP												
vs. Kansas State		DNP												
vs. San Diego State		DNP												
Gardner-Webb	1	0-1	.000	0-1	.000	0-0	.000	0	0	0	0	0	0	0
Gonzaga		DNP												
Utah Valley	1	0-0	.000	0-0	.000	0-0	.000	0	0	0	0	0	0	0
Michigan	1	0-0	.000	0-0	.000	0-0	.000	0	0	0	1	0	0	0
Oakland	2	0-2	.000	0-1	.000	0-0	.000	0	0	1	0	0	0	0
at UTEP		DNP												
at UNLV		DNP												
Arizona State		DNP												
at Oregon		DNP												
at Oregon State		DNP												
Colorado	1	0-1	.000	0-1	.000	0-0	.000	0	0	0	0	0	0	0
Utah	1	0-0	.000	0-0	.000	0-0	.000	0	0	0	0	0	0	0
at Stanford		DNP												
at California		DNP												
Oregon	2	0-1	.000	0-0	.000	0-0	.000	0	0	0	0	0	0	0
Oregon State	1	0-0	.000	0-0	.000	0-0	.000	0	0	0	0	0	0	0
at Arizona State		DNP												
at Washington	2	0-1	.000	0-0	.000	0-0	.000	0	0	0	0	0	0	0
at Washington State	2 3	0-1	.000	0-1	.000	0-0	.000	0	1	0	0	0	0	0
USC	2	0-1	.000	0-1	.000	0-0	.000	0	0	0	0	0	0	0
UCLA		DNP												
at Colorado	4	0-1	.000	0-1	.000	0-0	.000	0	0	0	1	0	0	0
at Utah		DNP												
California	1	1-1	1.000	0-0	.000	0-0	.000	0	0	0	0	0	0	2
Stanford		DNP												
vs. California	1	0-0	.000	0-0	.000	0-0	.000	0	0	0	0	0	0	0
vs. UCLA		DNP												
vs. Oregon	1	0-0	.000	0-0	.000	0-0	.000	0	0	0	1	0	0	0
vs. Texas Southern		DNP												
vs. Ohio State		DNP												
vs. Xavier		DNP												
vs. Wisconsin		DNP												
* - Game started														

CAREER STATS

					3-Point				Re	ebs								
Year	G-S	Min/Avg	FG-FGA	Pct	FG-FGA	Pct	FT-FTA	Pct	0	D	Tot	AVG	AST	то	BLK	STL	PF-D	PTS/AVG
2012-13	6-0	11/1.8	0-6	.000	0-2	.000	0-0	.000	0	1	1	0.2	1	2	0	0	0-0	0/0.0
2013-14	13-0	29/2.2	8-17	.471	4-9	.444	0-0	.000	0	3	3	0.2	3	4	0	2	2-0	20/1.5
2014-15	17-0	27/1.6	1-10	.100	0-6	.000	0-0	.000	0	0	0	0.0	1	5	0	0	1-0	2/0.1
TOTAL	36-0	67/1.9	9-33	.273	4-17	.235	0-0	.000	0	4	4	0.1	5	10	0	2	3-0	22/0.6

- - .

					3-Point				Re	ebs								
Year	G-S	Min/Avg	FG-FGA	Pct	FG-FGA	Pct	FT-FTA	Pct	0	D	Tot	AVG	AST	то	BLK	STL	PF-D	PTS/AVG
2012-13	2-0	4/2.0	0-3	.000	0-2	.000	0-0	.000	0	0	0	0.0	0	1	0	0	0-0	0/0.0
2013-14	6-0	13/2.2	4-8	.500	2-4	.500	0-0	.000	0	1	1	0.2	1	3	0	2	0-0	10/1.7
2014-15	9-0	17/1.9	1-7	.143	0-4	.000	0-0	.000	0	0	0	0.0	0	1	0	0	1-0	2/0.2
TOTAL	17-0	33/1.9	5-18	.278	2-10	.200	0-0	.000	0	1	1	0.1	1	5	0	2	1-0	12/0.7



#35 KALEB TARCZEWSKI JUNIOR » CENTER » 7-0 » 245 CLAREMONT, N.H. (ST. MARK'S SCHOOL)

As a Junior (2014-15)

Finished with 11 points and two rebounds against Wisconsin in the Elite Eight ... Turned in his third double-double of the season in the Sweet 16 win over Xavier, finishing with 12 points and 12 boards ... Scored eight points, grabbed nine rebounds and blocked two shots in the win over Ohio State in the third round of the NCAA Tournament ... Scored 12 points and tied his career high with three assists in the win over Texas Southern in the second round of the NCAA Tournament ... Chipped in nine points and four rebounds in the win over Oregon as UA claimed the Pac-12 Tournament championship ... Had four points and seven rebounds in the win over Cal in the quarterfinals of the Pac-12 Tournament ... Came off

the bench to score 13 points and grab five rebounds in the home win over Stanford ... Scored 14 points and led UA with eight rebounds in the home win over California .. Netted a team-high 13 points and added six rebounds in the win at No. 13/12 Utah ... Scored 14 points on 6-of-8 shooting in the win at Colorado ... Ripped down nine rebounds and added five points in the home win over UCLA ... Turned in game highs of 15 points and nine rebounds in the home win over USC ... Finished with 17 points on 6-of-6 shooting and added five points in the win at Washington State ... Had eight points and three rebounds in the win at Washington ... Posted 11 points and five boards in the home win over Oregon ... Scored 10 points and grabbed three rebounds in the win at California ... Regiestered seven points and five boards in the home win over No. 8/8 Utah ... Tallied 14 points in the home win over Colorado ... Notched his fourth-career double-double with 11 points and 10 rebounds in the win at Oregon ... Had eight points ard four rebounds in the home win over Arizona State ... Scored 10 points and blocked two shots at UNLV ... Had five points and five rebounds in the win at UTEP ... Finished with 12 points, seven rebounds in the win over No. 9/8 Gonzaga ... Put up 10 points and seven boards in the win over Gardner-Webb ... Tied his career high with 18 points in the win over Kansas State in the Maui Invitational series ... Had seven points and grabbed seven rebounds in the win over Kansas State in the Maui Invitational series ... Had seven points and grabbed seven rebounds in the win over Kansas State in the Maui Invitational series ... Had seven points and a game-high tight rebounds in the win over CSUN ... Posted his third-career double-double with 10 points and 10 points and grabbed seven rebounds in the win over Mustational series ... Had seven points and a game-high tight rebounds in the win over Michigan ... Had 11 points and a team-high seven rebounds in the win over No. 9/8 Gonzaga ... Put up 10 points and seven board

TARCZEWSKI'S CAREER HIGHS

Points	18, 2x, last vs. Kansas State (11/25/14)
Total Rebounds	13, 4x, last at Arizona State (2/14/14)
Offensive Rebs	7 vs. Utah (1/5/13)
Defensive Rebs	
Field Goals	7, 3x, last vs. Kansas State (11/25/14)
Field Goal Att.	12 vs. Drexel (11/27/13)
3-Point Field Goals	
3-Point Field Goal Att	
Free Throws	
Free Throw Att	
Assists	3, 2x, last vs. Texas Southern (3/19/15)
Blocks	5 vs. Weber State (3/21/14)
Steals	
Minutes	45 at Arizona State (2/14/14)

TARCZEWSKI'S 2014-15 SEASON HIGHS

Points	
Offensive Rebs	
Defensive Rebs	
Field Goals	7 vs. Kansas State (11/25/14)
Field Goal Att.	11 vs. USC (2/19/15)
3-Point Field Goals	
3-Point Field Goal Att.	
Free Throws7,	2x, last vs. Texas Southern (3/19/15)
Free Throw Att	
Assists	
Blocks	3 vs. Mount St. Mary's (11/14/14)
Steals	3, 2x, last vs. Oakland (12/16/14)
Minutes	

2014-15 GAME-BY-GAME

2014 13 07		יוט												
Opponent	Min.	FG-A	Pct.	3FG-A	Pct.	FT-A	Pct.	RB	PF	Α	то	В	S	PTS
Mt. St. Mary's*	28	5-6	.833	0-0	.000	0-0	.000	10	2	0	2	3	1	10
Cal St. Northridge*	24	1-2	.500	0-0	.000	1-4	.250	4	4	1	2	0	3	3
UC Irvine*	31	2-4	.500	0-0	.000	2-2	1.000	7	2	0	1	1	0	6
vs. Missouri*	28	2-3	.667	0-0	.000	3-4	.750	8	5	0	1	0	0	7
vs. Kansas State*	32	7-9	.778	0-0	.000	4-8	.500	3	3	1	0	0	0	18
vs. San Diego State*	27	0-3	.000	0-0	.000	3-4	.750	1	5	1	2	1	1	3
Gardner-Webb*	26	5-8	.625	0-0	.000	0-1	.000	7	3	0	2	0	0	10
Gonzaga*	38	4-7	.571	0-0	.000	3-3	1.000	7	2	1	3	0	0	11
Utah Valley*	19	1-2	.500	0-0	.000	2-2	1.000	2	0	1	2	1	0	4
Michigan*	27	5-6	.833	0-0	.000	5-6	.833	7	2	0	1	1	0	15
Oakland*	24	5-8	.625	0-0	.000	2-2	1.000	7	4	0	1	0	3	12
at UTEP*	31	2-4	.500	0-0	.000	1-2	.500	5	5	0	5	0	0	5
at UNLV*	27	4-5	.800	0-0	.000	2-3	.667	3	4	0	3	2	0	10
Arizona State*	25	3-7	.429	0-0	.000	2-2	1.000	4	2	0	2	1	1	8
at Oregon*	28	5-7	.714	0-0	.000	1-2	.500	10	1	0	1	0	0	11
at Oregon State*	23	1-3	.333	0-0	.000	2-4	.500	0	2	0	0	0	0	4
Colorado*	25	5-7	.714	0-0	.000	4-6	.667	2	4	0	2	0	0	14
Utah*	26	2-6	.333	0-0	.000	3-4	.750	5	5	0	2	0	1	7
at Stanford*	23	2-7	.286	0-0	.000	1-4	.250	3	4	0	0	2	1	5
at California*	20	3-6	.500	0-0	.000	4-4	1.000	3	3	0	2	0	1	10
Oregon*	25	4-5	.800	0-0	.000	3-3	1.000	5	1	0	3	1	1	11
Oregon State*	23	2-4	.500	0-0	.000	2-3	.667	2	2	0	1	0	0	6
at Arizona State*	31	1-6	.167	0-0	.000	0-0	.000	9	4	1	2	1	0	2
at Washington*	24	3-7	.429	0-0	.000	2-2	1.000	3	4	0	0	0	0	8
at Washington State		6-6	1.000	0-0	.000	5-7	.714	4	3	0	1	1	1	17
USC*	21	6-11	.545	0-0	.000	3-5	.600	9	4	1	3	1	0	15
UCLA*	29	2-3	.667	0-0	.000	1-2	.500	9	4	1	2	1	1	5
at Colorado*	23	6-8	.750	0-0	.000	2-2	1.000	3	3	0	2	0	0	14
at Utah*	33	3-4	.750	0-0	.000	7-9	.778	6	4	0	1	1	0	13
California*	22	5-9	.556	0-0	.000	4-11	.364	8	1	0	0	0	0	14
Stanford	27	4-5	.800	0-0	.000	5-7	.714	5	4	1	1	0	0	13
vs. California*	24	1-6	.167	0-0	.000	2-2	1.000	7	2	0	0	0	0	4
vs. UCLA*	23	1-3	.333	0-0	.000	3-6	.500	1	5	0	0	0	0	5
vs. Oregon*	22	4-6	.667	0-0	.000	1-4	.250	4	2	0	0	0	1	9
vs. Texas Southern*	20	3-4	.750	0-0	.000	7-8	.875	3	3	3	2	1	0	13
vs. Ohio State*	28	2-5	.400	0-0	.000	4-4	1.000	9	0	0	0	2	0	8
vs. Xavier*	32	3-8	.375	0-0	.000	6-6	1.000	12	4	0	0	0	1	12
vs. Wisconsin*	25	3-5	.600	0-0	.000	5-5	1.000	2	4	1	1	1	0	11
* - Game started														

CAREER STATS

					3-Point				Re	ebs								
Year	G-S	Min/Avg	FG-FGA	Pct	FG-FGA	Pct	FT-FTA	Pct	0	D	Tot	AVG	AST	то	BLK	STL	PF-D	PTS/AVG
2012-13	35-35	769/22.0	84-156	.538	0-0	.000	62-98	.633	73	139	212	6.1	14	54	23	10	87-6	230/6.6
2013-14	36-35	1020/28.3	128-219	.584	0-0	.000	102-135	.756	75	151	226	6.3	19	63	36	5	92-2	358/9.9
<u>2014-15</u>	38-37	988/26.0	123-215	.572	0-0	.000	107-153	.699	62	137	199	5.2	13	53	22	17	116-5	353/9.3
TOTAL	109-107	2777/25.5	335-590	.568	0-0	.000	271-386	.702	210	427	637	5.8	46	170	81	32	295-13	941/8.6

					3-Point				Re	ebs								
Year	G-S	Min/Avg	FG-FGA	Pct	FG-FGA	Pct	FT-FTA	Pct	0	D	Tot	AVG	AST	то	BLK	STL	PF-D	PTS/AVG
2012-13	18-18	392/21.8	42-85	.494	0-0	.000	41-59	.695	38	68	106	5.9	4	29	10	5	37-2	125/6.9
2013-14	18-18	538/29.9	61-105	.581	0-0	.000	64-85	.753	39	80	119	6.6	9	28	14	2	49-1	186/10.3
2014-15	18-17	452/25.1	63-111	.568	0-0	.000	51-77	.662	32	58	90	5.0	4	25	9	7	55-1	177/9.8
TOTAL	54-53	1382/25.6	166-301	.551	0-0	.000	156-220	.709	109	206	315	5.8	17	82	33	14	141-4	488/9.0



#1 GABE YORK JUNIOR » GUARD » 6-3 » 185 WEST COVINA, CALIF. (ORANGE LUTHERAN)

As a Junior (2014-15)

Knocked down 3-of-5 shots, including two triples, to finish with 11 points and two steals against Wisconsin in the Elite Eight ... Tallied nine points and two steals in the Sweet 16 win over Xavier ... Torched Ohio State for 19 points on 5-of-9 shooting from deep in UA's win in the third round of the NCAA Tournament ... Scored eight points in the win over Oregon as UA claimed the Pac-12 Tournament championship ... Netted six points in the win over UCLA in the semifinals of the Pac-12 Tournament ... Had eight points and two assists in the win over Cal in the quarterfinals of the Pac-12 Tournament ... Knocked down three triples on his way to 13 points in the home win over Stanford ... Chipped in 11 points in the home win

over California ... Tallied 12 huge points off the bench, including a put-back of his own missed free throw to give Arizona the lead for good, and added four rebounds in the win at No. 13/12 Utah ... Ripped Colorado for 14 points, knocking down 4-of-5 from long range, and added five rebounds in the win in Boulder ... Led UA with 13 points in the home win over UCLA, knocking down 3-of-5 shots from deep ... Tallied nine points and six rebounds in the win at Washington State ... Recorded 13 points and six rebounds in the win at Washington ... Scored eight points at Arizona State ... Chipped in four points and two steals in the home win over Oregon State ... Shared game-high honors with 16 points and added three rebounds in the home win over Oregon ... Finished with three points, six rebounds and two assists in the win at California ... Scored 13 points in the win at No. RV/25 Stanford, sinking 7-of-8 free throws ... Scored nine points at Oregon State ... Had seven points and two rebounds in the win at California ... Scored 13 points in the win at No. RV/25 Stanford, sinking 7-of-8 free throws ... Scored nine points at Oregon State ... Had seven points and two rebounds in the win at Oregon ... Finished with 11 points and two assists in the win over UtaP ... Finished with 15 points and three assists in the win over Oakland ... Chipped in with 15 points and four assists in the win over Michigan ... Had 11 points and two assists in the win over UtaP Walley ... Scored five points in the over time home win over Gardner-Webb ... Reeled off 15 points in the win over Kansas State in the Maui Invitational semis ... Had three points and three rebounds in the win over Missouri in Maui ... Put up eight points and a career-high three blocks in the win over UC Irvine ... Scored eight points in the win over CSUN ... Put up five points and four assists in the season-opening win over Mount St. Mary's.

YORK'S CAREER HIGHS

Points	
Total Rebounds	
Offensive Rebs	
Defensive Rebs	
Field Goals	
Field Goal Att.	12 vs. Michigan (12/13/14)
3-Point Field Goals	
3-Point Field Goal Att	
Free Throws	
Free Throw Att	
Assists	6 vs. Long Beach State (11/11/13)
Blocks	
Steals	
Minutes	

YORK'S 2014-15 SEASON HIGHS

Points	
Total Rebounds	6, 3x, last at Washington State (2/15/15)
Offensive Rebs	
Defensive Rebs	6, 2x, last at Washington State (2/15/15)
Field Goals	
Field Goal Att.	12 vs. Michigan (12/13/14)
3-Point Field Goals	5 vs. Ohio state (3/21/15)
3-Point Field Goal Att	9 vs. Ohio State (3/21/15)
Free Throws	
Free Throw Att	
Assists	
Blocks	
Steals	
Minutes	

2014-15 GAME-BY-GAME

2014 13 07			JAIN											
Opponent	Min.	FG-A	Pct.	3FG-A	Pct.	FT-A	Pct.	RB	PF	Α	то	В	S	PTS
Mt. St. Mary's*	28	2-6	.333	1-5	.200	0-0	.000	0	1	4	0	0	1	5
Cal St. Northridge*	22	3-5	.600	2-4	.500	0-0	.000	1	1	1	4	1	1	8
UC Irvine*	28	1-6	.167	1-4	.250	5-6	.833	0	1	0	0	3	2	8
vs. Missouri*	23	1-4	.250	1-4	.250	0-0	.000	3	2	1	0	0	0	3
vs. Kansas State*	25	6-10	.600	2-4	.500	1-2	.500	1	2	0	0	0	0	15
vs. San Diego State*	11	0-2	.000	0-1	.000	2-2	1.000	2	4	0	0	0	0	2
Gardner-Webb*	21	6-10	.600	3-5	.600	3-4	.750	1	0	2	0	0	0	18
Gonzaga*	18	2-7	.286	0-2	.000	1-2	.500	0	1	1	0	0	0	5
Utah Valley*	20	4-10	.400	2-8	.250	1-2	.500	0	2	2	0	1	1	11
Michigan*	22	6-12	.500	3-7	.429	0-1	.000	1	2	4	0	0	1	15
Oakland*	21	3-6	.500	2-3	.667	7-8	.875	3	1	3	3	1	0	15
at UTEP*	25	4-7	.571	1-4	.250	4-4	1.000	1	1	0	3	0	1	13
at UNLV*	28	4-10	.400	3-7	.429	0-0	.000	0	0	2	0	0	0	11
Arizona State	20	1-2	.500	0-1	.000	0-0	.000	0	1	2	2	0	0	2
at Oregon	24	2-4	.500	1-3	.333	2-2	1.000	2	3	0	0	0	1	7
at Oregon State	25	3-8	.375	3-7	.429	0-0	.000	3	0	0	0	1	1	9
Colorado		DNP												
Utah	6	0-1	.000	0-1	.000	0-0	.000	0	0	1	1	0	0	0
at Stanford	20	2-3	.667	2-3	.667	7-8	.875	2	2	1	1	0	0	13
at California	23	1-4	.250	1-2	.500	0-0	.000	6	0	2	1	0	0	3
Oregon	22	6-11	.545	3-6	.500	1-1	1.000	3	1	0	1	0	1	16
Oregon State	24	1-5	.200	1-4	.250	1-2	.500	3	2	0	3	1	2	4
at Arizona State	21	3-6	.500	1-3	.333	1-2	.500	1	4	1	2	0	0	8
at Washington	30	3-10	.300	2-8	.250	5-6	.833	6	1	1	1	0	1	13
at Washington State		3-6	.500	1-4	.250	2-2	1.000	6	0	1	2	0	0	9
USC	22	1-6	.167	1-5	.200	0-1	.000	3	2	1	1	1	0	3
UCLA	28	4-9	.444	3-5	.600	2-2	1.000	3	1	2	0	0	1	13
at Colorado	23	4-6	.667	4-5	.800	2-2	1.000	5	2	3	0	1	0	14
at Utah	25	4-9	.444	1-6	.167	3-4	.750	4	1	1	0	2	0	12
California	24	4-8	.500	2-4	.500	1-1	1.000	3	0	1	2	0	1	11
Stanford	24	4-7	.571	3-5	.600	2-2	1.000	4	2	2	4	0	1	13
vs. California	27	3-7	.429	2-3	.667	0-0	.000	1	0	2	1	1	1	8
vs. UCLA	24	2-6	.333	2-6	.333	0-0	.000	0	0	1	1	0	0	6
vs. Oregon	15	3-6	.500	2-5	.400	0-0	.000	2	4	1	2	0	1	8
vs. Texas Southern	28	0-2	.000	0-1	.000	0-0	.000	2	2	0	0	0	0	0
vs. Ohio State	29	5-9	.556	5-9	.556	4-4	1.000	2	0	1	0	0	0	19
vs. Xavier	20	3-8	.375	3-8	.375	0-0	.000	1	0	0	0	0	2	9
vs. Wisconsin	33	3-5	.600	2-3	.667	3-4	.750	2	1	1	2	0	2	11
* - Game started														

CAREER STATS

					3-Point				Re	ebs								
Year	G-S	Min/Avg	FG-FGA	Pct	FG-FGA	Pct	FT-FTA	Pct	0	D	Tot	AVG	AST	то	BLK	STL	PF-D	PTS/AVG
2012-13	15-0	87/5.8	13-32	.406	8-23	.348	2-4	.500	0	5	5	0.3	9	2	0	2	2-0	36/2.4
2013-14	38-12	829/21.8	82-221	.371	57-148	.385	35-52	.673	15	70	85	2.2	61	21	4	18	56-0	256/6.7
<u>2014-15</u>	37-13	856/23.1	107-243	.440	66-165	.400	60-74	.811	6	71	77	2.1	45	37	13	22	45-0	340/9.2
TOTAL	90-25	1772/19.7	202-496	.407	131-336	.390	97-130	.746	21	146	167	1.9	115	60	17	42	103-0	632/7.0

					3-Point				Re	ebs								
Year	G-S	Min/Avg	FG-FGA	Pct	FG-FGA	Pct	FT-FTA	Pct	0	D	Tot	AVG	AST	то	BLK	STL	PF-D	PTS/AVG
2012-13	6-0	33/5.5	4-12	.333	4-11	.364	1-3	.333	0	1	1	0,2	2	0	0	0	0-0	13/2.2
2013-14	18-5	392/21.8	36-99	.364	27-69	.391	16-24	.667	10	35	45	2.5	32	11	1	5	26-0	115/6.4
2014-15	17-0	388/22.8	46-105	.438	29-72	.403	29-35	.829	4	50	54	3.2	19	21	6	9	22-0	150/8.8
TOTAL	41-5	813/19.8	86-216	.398	60-152	.395	46-62	.742	14	86	100	2.4	53	32	7	14	48-0	278/6.8



#23 RONDAE HOLLIS-JEFFERSON SOPHOMORE » FORWARD » 6-7 » 220 CHESTER, PA. (CHESTER)

As a Sophomore (2014-15)

NCAA West Region All-Tournament Team ... First-team All-Pac-12 ... Pac-12 All-Defensive Team ... Pac-12 Tournament All-Tournament Team ... EA Sports Maui Invitational All-Tournament Team ... Karl Malone Award finalist... Naismith Trophy Watch List ... Wooden Award Preseason Top 50 ... Pac-12 Player of the Week (2-16-15) ... Scored 17 points and pulled down a game-high eight rebounds against Wisconsin in the Elite Eight ... Fought through injury to record five points and three steals in the Sweet 16 win over Xavier ... Recorded his sixth-career double-double with 11 points and 10 rebounds, to go along with five assists, in the win over Ohio State in the third round of the NCAA Tournament ... Netted a careerhigh 23 points and added 10 rebounds to record his fifth-career double-double in the win over Texas Southern in the second round of the NCAA

Tournament ... Scored seven points, grabed a game-high nine rebounds and passed out five assists in the win over Oregon as UA claimed the Pac-12 Tournament championship ... Collected a career-high 12 rebounds and scored eight points in the win over UUCL in the semifinals of the Pac-12 Tournament ... The energy source for the win over Cal in the quarterfnals of the Pac-12 Tournament, posting 10 points, six boards, two blocks and two steals ... Finished with 14 points and seven rebounds in the win at No. 13/12 Utah ... Scored 11 points and picked up a career-high four steals in the home win over California ... Notched 10 points, all in the second half, and eight rebounds in the win at No. 13/12 Utah ... Scored 11 points and picked up a state with 17 points and to boards ... Put up 17 points and nine rebounds in the win at Washington ... Posted his second double-double of the season in the win at Washington state with 17 points and two steals in the home win over Oregon State ... Scored 11 points, four rebounds and three steals in the home win over Oregon... Finished with nine points, five rebounds and three steals in the win at California ... Put up 12 points, four rebounds and three steals in the home win over Oregon... Finished with veo blocks and two steals ... Finished the win at Vregon ... Kate with 12 points, five rebounds and three steals in the win at UTEP with six points, five boards and two steals ... Finished the win over Arizona State, finishing with game highs of 13 points, eight rebounds and four assists ... Finished the win at UTEP with six points, five boards and two steals ... Finished the win over Cardener-Web ... B4G Gonzaga ... Collected 11 points, six rebounds in the win over Gardner-Web ... Butted his way to 14 points, six rebounds and three blocks as the over time home win over Nichigan ... Posted his first double-double with 13 points and six points and six rebounds in the win over Gardner-Web ... Batted his way to 14 points, six rebounds and two assists in the owin at seven teodows and tw

HOLLIS-JEFFERSON'S CAREER HIGHS

Points	
Total Rebounds	
Offensive Rebs	
Defensive Rebs	
Field Goals	8 at Washington State (2/15/15)
Field Goal Att.	13, 2x, last vs. San Diego State (11/26/14)
3-Point Field Goals	
3-Point Field Goal Att	3 vs. Oregon (3/14/15)
Free Throws	11 vs. UC Irvine (11/19/14)
Free Throw Att	13, 2x, last at Oregon State (1/11/15)
Assists	
Blocks	
Steals	4 vs. California (3/5/15)
Minutes	

HOLLIS-JEFFERSON'S 2014-15 SEASON HIGHS

Points	
Total Rebounds	12 vs. UCLA (3/13/15)
Offensive Rebs	5, 2x, last vs. Ohio State (3/21/15)
Defensive Rebs	8, 2x, last at Washington State (2/15/15)
Field Goals	8 at Washington State (2/15/15)
Field Goal Att.	13 vs. San Diego State (11/26/14)
3-Point Field Goals	1, 5x, last vs. Oregon (3/14/15)
3-Point Field Goal Att	3 vs. Oregon (3/14/15)
Free Throws	11 vs. UC Irvine (11/19/14)
Free Throw Att	13, 2x, last at Oregon State (1/11/15)
Assists	5, 2x, last vs. Ohio State (3/21/15)
Blocks	3, 2x, last vs. San Diego State (11/26/14)
Steals	4 vs. California (3/5/15)
Minutes	

2014-15 GAME-BY-GAME

Opponent	Min.	FG-A	Pct.	3FG-A	Pct.	FT-A	Pct.	RB	PF	А	то	В	s	PTS
Mt. St. Mary's	21	6-8	.750	0-0	.000	3-7	.429	4	0	1	0	2	3	15
Cal St. Northridge	22	5-8	.625	0-1	.000	4-5	.800	8	3	3	2	0	1	14
UC Irvine	29	4-7	.571	0-1	.000	11-13	.846	6	3	1	3	1	0	19
vs. Missouri	23	5-6	.833	1-1	1.000	4-4	1.000	6	4	0	0	0	0	15
vs. Kansas State	30	2-4	.500	0-1	.000	2-2	1.000	8	1	3	1	3	0	6
vs. San Diego State	32	5-13	.385	0-2	.000	4-5	.800	6	0	2	1	3	1	14
Gardner-Webb	23	5-8	.625	1-1	1.000	0-0	.000	6	3	4	3	1	1	11
Gonzaga	37	2-5	.400	1-2	.500	3-4	.750	6	2	2	2	0	1	8
Utah Valley	21	4-6	.667	0-1	.000	4-7	.571	10	2	1	4	0	0	12
Michigan	25	3-6	.500	1-2	.500	3-4	.750	7	2	1	2	0	0	10
Oakland	23	3-6	.500	0-1	.000	7-11	.636	6	0	1	2	1	1	13
at UTEP	25	2-7	.286	0-1	.000	2-5	.400	5	4	2	0	1	2	6
at UNLV	18	1-3	.333	0-0	.000	1-4	.250	4	5	0	0	1	2	3
Arizona State*	27	4-6	.667	0-1	.000	5-7	.714	8	3	4	3	1	1	13
at Oregon*	25	4-8	.500	0-0	.000	5-6	.833	9	2	1	2	1	2	13
at Oregon State*	34	2-5	.400	0-1	.000	10-13	.769	6	4	2	0	1	1	14
Colorado*	30	0-3	.000	0-1	.000	2-2	1.000	7	3	2	1	2	0	2
Utah*	31	1-6	.167	0-0	.000	6-8	.750	7	4	1	3	2	0	8
at Stanford*	37	5-8	.625	0-0	.000	2-6	.333	4	1	Ö	2	ō	3	12
at California*	31	2-6	.333	0-1	.000	5-5	1.000	5	2	0	2	0	3	9
Oregon*	30	5-9	.556	0-1	.000	1-2	.500	7	3	2	2	õ	1	11
Oregon State*	32	3-7	.429	0-0	.000	5-5	1.000	4	2	0	5	2	2	11
at Arizona State*	37	6-10	.600	0-0	.000	2-4	.500	8	3	3	Õ	ō	1	14
at Washington*	32	7-10	.700	0-0	.000	3-4	.750	9	2	2	3	1	2	17
at Washington State		8-9	.889	0-0	.000	1-6	.167	10	3	1	3	1	1	17
USC*	25	4-8	.500	1-1	1.000	3-3	1.000	7	3	1	õ	ò	1	12
UCLA*	28	1-6	.167	0-1	.000	0-0	.000	5	3	1	3	1	1	2
at Colorado*	24	3-4	.750	0-0	.000	5-6	.833	8	2	1	Ő	1	ò	11
at Utah*	29	2-6	.333	0-0	.000	6-8	.750	8	3	1	0	0	0	10
California*	25	3-7	.429	0-1	.000	4-6	.667	2	2	1	Ō	1	4	10
Stanford*	29	5-9	.556	0-0	.000	4-5	.800	7	2	0	0	0	0	14
vs. California*	27	4-7	.571	0-0	.000	2-4	.500	6	2	1	ĩ	2	2	10
vs. UCLA*	36	2-10	.200	0-1	.000	4-6	.667	12	0	2	2	2	2	8
vs. Oregon*	35	3-7	.429	1-3	.333	0-0	.000	9	1	5	3	ō	1	7
vs. Texas Southern*		7-9	.778	0-1	.000	9-10	.900	10	4	1	1	õ	0	23
vs. Ohio State*	34	3-12	.250	0-1	.000	5-8	.625	10	3	5	3	1	1	11
vs. Xavier*	30	1-4	.250	0-1	.000	3-4	.750	2	3	1	0	ò	3	5
vs. Wisconsin*	37	6-12	.500	0-0	.000	5-6	.833	8	5	ò	õ	ŏ	0	17
* - Game started	5,	0 12	.500	00	.000	50	.000	0	2	0	0	v	Ŭ	.,
Same stanted														

CAREER STATS

					3-Point				Re	ebs								
Year	G-S	Min/Avg	FG-FGA	Pct	FG-FGA	Pct	FT-FTA	Pct	0	D	Tot	AVG	AST	то	BLK	STL	PF-D	PTS/AVG
2013-14	38-6	960/25.3	121-247	.490	2-10	.200	103-151	.682	83	132	215	5.7	55	44	40	28	92-3	347/9.1
2014-15	38-25	1090/28.7	138-275	.502	6-29	.207	145-205	.707	77	183	260	6.8	59	59	32	44	94-2	427/11.2
TOTAL	76-31	2050/27.0	259-522	.496	8-39	.205	248-356	.697	160	315	475	6.3	114	103	72	72	186-5	774/10.2

					3-Point				Re	ebs								
Year	G-S	Min/Avg	FG-FGA	Pct	FG-FGA	Pct	FT-FTA	Pct	0	D	Tot	AVG	AST	то	BLK	STL	PF-D	PTS/AVG
2013-14	18-3	469/26.1	55-123	.447	1-5	.200	39-63	.619	42	61	103	5.7	25	30	21	12	42-1	150/8.3
2014-15	18-18	538/29.9	65-127	.512	1-8	.125	69-96	.719	34	87	121	6.7	23	29	14	23	47-0	200/11.1
TOTAL	36-21	1007/28.0	120-250	.480	2-13	.154	108-159	.679	76	148	224	6.2	48	59	35	35	89-1	350/9.7



#44 TREY MASON SOPHOMORE » GUARD » 6-2 » 180 LOS ANGELES, CALIF. (LOYOLA)

As a Sophomore (2014-15)

Played one minute in the win over Oregon as UA claimed the Pac-12 Tournament championship ... Equaled his career highs with three points and one rebound in the home win over Oregon State ... Saw one minute of action in the home win over Oregon ... Played one minute in the home win over No. 8/8 Utah ... Played one minute in the home win over Colorado ... Played one minute in the win over Michigan ... Played one minute in the win over Gardner-Webb ... Played three minutes in the win over CSUN ... Saw a minute of action in the season-opening win over Mount St. Mary's.

MASON'S CAREER HIGHS

Points	
Total Rebounds	
Offensive Rebs	
Defensive Rebs	
Field Goals	
3-Point Field Goals	
Free Throws	
Free Throw Att	
Assists	1, 3x, last vs. Utah (3/13/14)
Blocks	
Steals	
Minutes	4, 2x, last vs. Washington State (1/2/14)

MASON'S 2014-15 SEASON HIGHS

Points	
Total Rebounds	1 vs. Oregon State (1/30/15)
Offensive Rebs	
Defensive Rebs	1 vs. Oregon State (1/30/15)
Field Goals	1 vs. Oregon State (1/30/15)
Field Goal Att.	
3-Point Field Goals	1 vs. Oregon State (1/30/15)
3-Point Field Goal Att.	1 vs. Oregon State (1/30/15)
Free Throws	-
Free Throw Att	
Assists	
Blocks	
Steals	

2014-15 GAME-BY-GAME

2014 13 07		יוט	UAIVI											
Opponent	Min.	FG-A	Pct.	3FG-A	Pct.	FT-A	Pct.	RB	PF	Α	то	В	S	PTS
Mt. St. Mary's	1	0-0	.000	0-0	.000	0-0	.000	0	0	0	0	0	0	0
Cal St. Northridge	3	0-2	.000	0-0	.000	0-0	.000	0	0	0	1	0	0	0
UC Irvine		DNP												
vs. Missouri		DNP												
vs. Kansas State		DNP												
vs. San Diego State		DNP												
Gardner-Webb	1	0-0	.000	0-0	.000	0-0	.000	0	0	0	0	0	0	0
Gonzaga		DNP												
Utah Valley		DNP												
Michigan	1	0-0	.000	0-0	.000	0-0	.000	0	0	0	0	0	0	0
Oakland		DNP												
at UTEP		DNP												
at UNLV		DNP												
Arizona State		DNP												
at Oregon		DNP												
at Oregon State		DNP												
Colorado	1	0-0	.000	0-0	.000	0-0	.000	0	0	0	0	0	0	0
Utah	1	0-0	.000	0-0	.000	0-0	.000	0	0	0	0	0	0	0
at Stanford		DNP												
at California		DNP												
Oregon	2	0-0	.000	0-0	.000	0-0	.000	0	0	0	0	0	0	0
Oregon State	1	1-1	1.000	1-1	1.000	0-0	.000	1	0	0	0	0	0	3
at Arizona State		DNP												
at Washington		DNP												
at Washington State	è	DNP												
USC		DNP												
UCLA		DNP												
at Colorado		DNP												
at Utah		DNP												
California		DNP												
Stanford		DNP												
vs. California		DNP												
vs. UCLA		DNP												
vs. Oregon	1	0-0	.000	0-0	.000	0-0	.000	0	0	0	0	0	0	0
vs. Texas Southern		DNP												
vs. Ohio State		DNP												
vs. Xavier		DNP												
vs. Wisconsin		DNP												
* - Game started														

CAREER STATS

					3-Point				Re	ebs								
Year	G-S	Min/Avg	FG-FGA	Pct	FG-FGA	Pct	FT-FTA	Pct	0	D	Tot	AVG	AST	то	BLK	STL	PF-D	PTS/AVG
2013-14	10-0	22/2.2	2-3	.667	1-1	1.000	0-0	.000	0	3	3	0.3	3	2	0	0	3-0	5/0.5
2014-15	9-0	12/1.3	1-3	.333	1-1	1.000	0-0	.000	0	1	1	0.1	0	1	0	0	0-0	3/0.3
TOTAL	19-0	34/1.8	3-6	.500	2-2	1.000	0-0	.000	0	4	4	0.2	3	3	0	0	3-0	8/0.4

					3-Point				Re	ebs								
Year	G-S	Min/Avg	FG-FGA	Pct	FG-FGA	Pct	FT-FTA	Pct	0	D	Tot	AVG	AST	то	BLK	STL	PF-D	PTS/AVG
2013-14	4-0	8/2.0	0-0	.000	0-0	.000	0-0	.000	0	1	1	0.3	1	0	0	0	1-0	0/0.0
2014-15	4-0	5/1.3	1-1	1.000	1-1	1.000	0-0	.000	0	1	1	0.3	0	0	0	0	0-0	3/0.8
TOTAL	8-0	13/1.6	1-1	1.000	1-1	1.000	0-0	.000	0	2	2	0.3	1	0	0	0	1-0	3/0.4



#24 ELLIOTT PITTS SOPHOMORE » GUARD » 6-5 » 185 DUBLIN, CALIF. (DE LA SALLE)

As a Sophomore (2014-15)

Chipped in three points in the Sweet 16 win over Xavier ... Scored five points in the win over Ohio State in the third round of the NCAA Tournament ... Had two points and an assist in the win over Texas Southern in the second round of the NCAA Tournament ... Scored three points and picked up a steal in the win over Oregon as UA claimed the Pac-12 Tournament championship ... Had two points and a steal in the win over Cal in the quarterfinals of the Pac-12 Tournament ... Scored eight points in the home win over Stanford ... Had two points and three rebounds in the home win over UCLA ... Totaled three points and three boards in the home win over USC ... Had three points and three rebounds in the win at

Washington State ... Posted seven points and two steals in the win at Washington ... Finished with six points and two assists in the home win over Oregon State ... Had three points and a steal in the home win over Oregon ... Scored two points in the home win over No. 8/8 Utah ... Racked up a career-high 12 points in the home win over Colorado, knocking down four triples ... Had four points and two rebounds at Oregon State ... Made his first-career start in the home win over Arizona State, finishing with four points and two rebounds ... Scored three points at UNLV ... Scored eight points in the win over Oakland ... Had three points and a steal in the win over Arizona State, finishing with four points and two assists in the win over Utah Valley ... Chipped in three points and a steal in the win over No. 9/8 Gonzaga ... Had five points and two rebounds in the vin over Utah Valley ... Chipped in three points and a steal in the Over two points and two boards as UA beat No. 15 San Diego State to win the EA Sports Maui Invitational ... Recorded three points and a steal in win over Missouri in Maui ... Had three points and a rebound in the win over UC Irvine ... Received off a career-high 10 points on 3-of-5 shooting in the win over CSUN ... Scored three points in the season-opening win over Mount St. Mary's.

PITTS' CAREER HIGHS

Points	
Total Rebounds	
Offensive Rebs	
Defensive Rebs	3, 2x, last at Washington State (2/15/15)
Field Goals	4 vs. Colorado (1/15/15)
Field Goal Att	7 vs. Colorado (1/15/15)
3-Point Field Goals	4 vs. Colorado (1/15/15)
3-Point Field Goal Att	6 vs. Colorado (1/15/15)
Free Throws	2, 9x, last vs. Ohio State (3/21/15)
Free Throw Att	4 vs. Arizona State (1/16/14)
Assists	
Blocks	1, 2x, last at Washington (2/13/15)
Steals	
Minutes	

PITTS' 2014-15 SEASON HIGHS

Points	
Total Rebounds	
Offensive Rebs	
Defensive Rebs	
Field Goals	
Field Goal Att.	7 vs. Colorado (1/15/15)
3-Point Field Goals	4 vs. Colorado (1/15/15)
3-Point Field Goal Att.	6 vs. Colorado (1/15/15)
Free Throws	
Free Throw Att.	
Assists	
Blocks	1, 2x, last at Washington (2/13/15)
Steals	
Minutes	

2014-15 GAME-BY-GAME

Opponent	Min.	FG-A	Pct.	3FG-A	Pct.	FT-A	Pct.	RB	PF	Α	то	В	S	PTS
Mt. St. Mary's	17	1-2	.500	1-2	.500	0-0	.000	1	1	1	1	0	0	3
Cal St. Northridge	16	3-5	.600	2-4	.500	2-3	.667	1	3	1	0	0	0	10
UC Irvine	10	1-1	1.000	1-1	1.000	0-0	.000	1	1	0	0	0	0	3
vs. Missouri	17	1-3	.333	1-2	.500	0-0	.000	0	2	0	0	0	1	3
vs. Kansas State	7	0-0	.000	0-0	.000	0-0	.000	1	2	0	0	0	0	0
vs. San Diego State	14	1-2	.500	1-2	.500	0-0	.000	2	0	1	0	0	0	3
Gardner-Webb	14	2-4	.500	1-2	.500	0-1	.000	2	1	1	0	0	1	5
Gonzaga	15	1-3	.333	1-2	.500	0-0	.000	1	2	0	0	0	1	3
Utah Valley	20	2-5	.400	2-4	.500	1-2	.500	2	1	2	0	0	0	7
Michigan	16	1-2	.500	0-1	.000	1-2	.500	0	2	0	1	0	1	3
Oakland	17	2-4	.500	2-4	.500	2-2	1.000	1	1	0	1	0	0	8
at UTEP	10	0-0	.000	0-0	.000	0-0	.000	1	1	0	0	0	0	0
at UNLV	10	1-3	.333	1-1	1.000	0-0	.000	0	1	0	1	0	0	3
Arizona State*	20	1-1	1.000	0-0	.000	2-2	1.000	2	1	1	0	1	0	4
at Oregon	11	0-2	.000	0-2	.000	0-0	.000	0	3	1	1	0	0	0
at Oregon State	17	1-4	.250	0-3	.000	2-3	.667	2	1	0	0	0	1	4
Colorado	21	4-7	.571	4-6	.667	0-0	.000	1	1	1	1	0	1	12
Utah	23	1-3	.333	0-2	.000	0-0	.000	1	2	0	0	0	0	2
at Stanford	18	0-4	.000	0-3	.000	2-2	1.000	1	1	2	0	0	0	2
at California	15	1-3	.333	0-1	.000	0-0	.000	0	1	0	1	0	0	2
Oregon	12	1-3	.333	1-2	.500	0-0	.000	1	1	0	0	0	1	3
Oregon State	16	2-4	.500	1-3	.333	1-1	1.000	1	0	2	0	0	0	6
at Arizona State	11	0-1	.000	0-1	.000	0-0	.000	1	1	0	0	0	0	0
at Washington	26	3-4	.750	1-2	.500	0-0	.000	2	4	1	1	1	2	7
at Washington State		1-3	.333	1-3	.333	0-0	.000	3	2	0	0	0	0	3
USC	20	1-4	.250	1-2	.500	0-0	.000	3	2	0	1	0	0	3
UCLA	12	1-4	.250	0-2	.000	0-0	.000	3	1	0	0	0	1	2
at Colorado	15	0-3	.000	0-1	.000	2-2	1.000	1	2	0	0	0	0	2
at Utah	10	0-1	.000	0-1	.000	2-2	1.000	0	3	0	0	0	0	2
California	6	1-2	.500	0-1	.000	0-0	.000	1	0	0	0	0	0	2
Stanford	14	3-4	.750	2-3	.667	0-0	.000	0	1	0	0	0	0	8
vs. California	15	1-1	1.000	0-0	.000	0-0	.000	1	2	1	1	0	1	2
vs. UCLA	5	1-4	.250	0-3	.000	0-0	.000	0	2	0	0	0	0	2
vs. Oregon	14	1-3	.333	1-3	.333	0-0	.000	1	2	0	1	0	1	3
vs. Texas Southern	17	1-5	.200	0-2	.000	0-0	.000	0	4	1	0	0	0	2
vs. Ohio State	14	1-3	.333	1-2	.500	2-2	1.000	1	1	0	0	0	0	5
vs. Xavier	8	1-2	.500	1-1	1.000	0-0	.000	0	0	0	1	0	0	3
vs. Wisconsin	17	0-0	.000	0-0	.000	0-0	.000	0	1	1	0	0	0	0
* - Game started														

CAREER STATS

					3-Point				Re	ebs								
Year	G-S	Min/Avg	FG-FGA	Pct	FG-FGA	Pct	FT-FTA	Pct	0	D	Tot	AVG	AST	то	BLK	STL	PF-D	PTS/AVG
2013-14	24-0	201/8.4	15-35	.429	11-28	.393	3-8	.375	7	17	24	1.0	6	6	0	4	20-0	44/1.8
2014-15	38-1	565/14.9	43-109	.394	27-74	.365	19-24	.792	15	24	39	1.0	17	12	2	12	57-0	132/3.5
TOTAL	62-1	766/12.4	58-144	.403	38-102	.373	22-32	.688	22	41	63	1.0	23	18	2	16	77-0	176/2.8

					3-Point				Re	ebs								
Year	G-S	Min/Avg	FG-FGA	Pct	FG-FGA	Pct	FT-FTA	Pct	0	D	Tot	AVG	AST	то	BLK	STL	PF-D	PTS/AVG
2013-14	11-0	113/10.3	6-18	.333	5-14	.357	0-0	.000	4	12	16	1.5	2	3	0	1	7-0	19/1.7
2014-15	18-1	292/16.2	21-56	.375	11-38	.289	11-12	.917	10	13	23	1.3	8	5	2	6	27-0	64/3.6
TOTAL	29-1	405/14.0	27-75	.360	16-52	.308	11-12	.917	14	25	39	1.3	10	8	2	7	34-0	83/2.9



#0 PARKER JACKSON-CARTWRIGHT FRESHMAN » GUARD » 5-10 » 160 LOS ANGELES, CALIF. (SIERRA CANYON)

As a Freshman (2014-15)

Scored two points against Wisconsin in the Elite Eight ... Had two points and two assists in the Sweet 16 win over Xavier ... Chipped in three points, an assist, a block and a steal in the win over Texas Southern in the second round of the NCAA Tournament ... Scored a point, grabbed four rebounds and dished out three assists in the win over Oregon as UA claimed the Pac-12 Tournament championship ... Registered two points, two boards and an assist in the win over Cal in the quarterfinals of the Pac-12 Tournament ... Had three points and three assists in the home win over Stanford ... Put up four points and five assists in the home win over California ... Finished with six points, three boards and two assists in the win

at Colorado ... Retured from injury to score 11 points and hand out two assists in the win over USC ... Had seven points and two rebounds in the win at California ... Tallied seven points in the win at No. RV/25 Stanford ... Dealt out two assists in the home win over No. 8/8 Utah ... Recorded three points and four assists in the home win over Colorado ... Had two points and an assist in the home win over Arizona State ... Finished with four points and four assists in the win over Michigan ... Posted seven points and three assists in the win over Utah Valley ... Had two points and three assists in the over time home win over No. 9/8 Gonzaga ... Reeled off five points and seven assists in the win over Gardner-Webb ... Tallied two points, three rebounds and two assists as UA beat No. 15 San Diego State to win the EA Sports Maui Invitational ... Collected two points and an assist in the win over Kansas State in the Maui Invitational semis ... Had two points, two assists and two steals in the win over Missouri in Maui ... Registered seven points, four rebounds and two assists in the win over CSUN ... Tallied eight points and two assists in the win over Mount St. Mary's.

JACKSON-CARTWRIGHT'S CAREER HIGHS 2014-15 GAME-BY-GAME

Points	
Offensive Rebs	1, 6x, last vs. Ohio State (3/21/15)
Defensive Rebs	
Field Goals	
Field Goal Att	5 vs. Michigan (12/13/14)
	2 vs. Mount St. Mary's (11/14/14)
3-Point Field Goal Att.	3 vs. Mount St. Mary's (11/14/14)
Free Throws	
Free Throw Att	6 vs. USC (2/19/15)
Assists	7 vs. Gardner-Webb (12/2/14)
Blocks	1 vs. Texas Southern (3/19/15)
Steals	2 vs. Missouri (11/24/14)
Minutes	

JACKSON-CARTWRIGHT'S 2014-15 SEASON HIGHS

Points	
Defensive Rebs	
Field Goals	
Field Goal Att.	5 vs. Michigan (12/13/14)
3-Point Field Goals	
3-Point Field Goal Att.	
Free Throws	
Free Throw Att	6 vs. USC (2/19/15)
Assists	7 vs. Gardner-Webb (12/2/14)
Blocks	1 vs. Texas Southern (3/19/15)
Steals	2 vs. Missouri (11/24/14)
Minutes	

Opponent	Min.	FG-A	Pct.	3FG-A	Pct.	FT-A	Pct.	RB	PF	Α	то	В	s	PTS
Mt. St. Mary's	11	3-4	.750	2-3	.667	0-0	.000	0	1	2	0	0	0	8
Cal St. Northridge	14	2-4	.500	1-2	.500	2-4	.500	4	0	2	0	0	1	7
UC Irvine	4	0-0	.000	0-0	.000	0-0	.000	0	0	1	0	0	0	0
vs. Missouri	10	1-2	.500	0-0	.000	0-0	.000	2	3	2	1	0	2	2
vs. Kansas State	7	0-0	.000	0-0	.000	2-2	1.000	0	0	1	0	0	0	2
vs. San Diego State	9	1-4	.250	0-1	.000	0-0	.000	3	1	2	0	0	0	2
Gardner-Webb	13	2-2	1.000	1-1	1.000	0-0	.000	3	0	7	1	0	1	5
Gonzaga	9	1-2	.500	0-1	.000	0-0	.000	2	0	3	1	0	0	2
Utah Valley	24	3-4	.750	0-1	.000	1-2	.500	2	2	3	1	0	1	7
Michigan	16	2-5	.400	0-1	.000	0-0	.000	1	1	4	1	0	1	4
Oakland	7	1-3	.333	0-1	.000	0-2	.000	3	5	2	0	0	0	2
at UTEP	5	0-1	.000	0-0	.000	0-0	.000	1	1	0	1	0	0	0
at UNLV	2	0-0	.000	0-0	.000	0-0	.000	0	0	1	0	0	0	0
Arizona State	16	0-4	.000	0-1	.000	2-2	1.000	1	0	1	0	0	0	2
at Oregon	10	0-3	.000	0-2	.000	2-2	1.000	0	1	1	3	0	1	2
at Oregon State	7	0-1	.000	0-0	.000	0-0	.000	1	0	0	1	0	0	0
Colorado	14	1-2	.500	1-2	.500	0-1	.000	2	1	4	1	0	1	3
Utah	7	0-3	.000	0-0	.000	0-0	.000	0	1	2	0	0	0	0
at Stanford	11	3-4	.750	0-0	.000	1-2	.500	0	1	1	1	0	1	7
at California	12	3-3	1.000	0-0	.000	1-2	.500	2	0	1	1	0	0	7
Oregon	8	1-2	.500	0-0	.000	1-1	1.000	0	1	0	0	0	0	3
Oregon State		DNP												
at Arizona State		DNP												
at Washington		DNP												
at Washington State	5	DNP												
USC	16	3-4	.750	1-2	.500	4-6	.667	1	4	2	0	0	1	11
UCLA	5	0-0	.000	0-0	.000	0-0	.000	0	1	1	0	0	0	0
at Colorado	15	1-2	.500	0-0	.000	4-4	1.000	3	2	2	2	0	0	6
at Utah	3	0-0	.000	0-0	.000	0-0	.000	1	0	0	1	0	0	0
California	18	1-2	.500	1-1	1.000	1-2	.500	3	0	5	2	0	0	4
Stanford	11	1-3	.333	1-2	.500	0-0	.000	3	1	3	2	0	0	3
vs. California	10	1-3	.333	0-0	.000	0-0	.000	2	0	1	0	0	0	2
vs. UCLA	2	0-0	.000	0-0	.000	0-0	.000	1	0	0	0	0	0	0
vs. Oregon	8	0-2	.000	0-1	.000	1-2	.500	4	3	3	0	0	0	1
vs. Texas Southern	13	1-3	.333	1-1	1.000	0-0	.000	0	2	1	2	1	1	3
vs. Ohio State	2	0-1	.000	0-0	.000	0-0	.000	1	0	0	0	0	0	0
vs. Xavier	5	1-1	1.000	0-0	.000	0-0	.000	0	0	2	0	0	0	2
vs. Wisconsin	4	1-1	1.000	0-0	.000	0-0	.000	1	1	0	1	0	0	2
* - Game started														

CAREER STATS

					3-Point				Re	ebs								
Year	G-S	Min/Avg	FG-FGA	Pct	FG-FGA	Pct	FT-FTA	Pct	0	D	Tot	AVG	AST	то	BLK	STL	PF-D	PTS/AVG
2014-15	34-0	328/9.6	34-75	.453	9-23	.391	22-34	.647	6	41	47	1.4	60	23	1	11	33-1	99/2.9
TOTAL	34-0	328/9.6	34-75	.453	9-23	.391	22-34	.647	6	41	47	1.4	60	23	1	11	33-1	99/2.9

					3-Point				Re	ebs								
Year	G-S	Min/Avg	FG-FGA	Pct	FG-FGA	Pct	FT-FTA	Pct	0	D	Tot	AVG	AST	то	BLK	STL	PF-D	PTS/AVG
2014-15	14-0	153/10.9	14-33	.424	4-10	.400	16-22	.727	2	15	17	1.2	23	14	0	4	13-0	48/3.4
TOTAL	14-0	153/10.9	14-33	.424	4-10	.400	16-22	.727	2	15	17	1.2	23	14	0	4	13-0	48/3.4



#5 STANLEY JOHNSON FRESHMAN » FORWARD » 6-7 » 245 FULLERTON, CALIF. (MATER DEI)

As a Freshman (2014-15)

Julius Erving Small Forward of the Year NABC third-team All-American ... USBWA Freshman All-American ... NABC first-team All-District 20 ... USBWA All-District 1X ... Pac-12 Freshman of the Year ... First-team All-Pac-12 ... Pac-12 All-Freshman Team ... Pac-12 Tournament All-Tournament Team ... EA Sports Maui Invitational MVP ... EA Sports Maui Invitational All-Tournament Team ... Julius Erving Award finalist ... Naismith Trophy Midseason Top 30 ... Naismith Trophy Watch List ... Wooden Award Late Season Top 20 ... Wooden Award Midseason Top 25 ... Wooden Award Presson Top 50 ... Robertson Trophy Midseason Watch List ... Wayman Tisdale Award finalist ... Wayman Tisdale Award Midseason Watch List ... Wayman Tisdale National Freshman of the Week (1-19-15) ... Pac-12 Player of the Week (12-1-14,

1-19-15) ... Posted 12 points and six rebounds in the Sweet 16 win over Xavier ... Finished with four points, 10 rebounds and two steals in the win over Ohio State in the third round of the NCAA Tournament ... Matched his season high with 22 points, shooting 4-of-5 from deep, and added five boards in the win over Texas Southern in the second round of the NCAA Tournament ... Scored 14 points and ripped three steals in the win over Oregon as UA claimed the Pac-12 Tournament championship ... Registered 15 points, nine rebounds and three assists in the win over UCLA in the semifinals of the Pac-12 Tournament ... Shared game-high honors with 19 points and added seven rebounds in the win over Cal in the quarterfinals of the Pac-12 Tournament ... Finished with 12 points and five boards in the home win over California ... Battled to his third double-double of the season in the win at No. 13/12 Utah, finishing with 12 points and 11 rebounds ... Tallied a game-high 15 points and added two steals in the win at Colorado ... Scored seven points and pulled down a game-high 10 rebounds in the home win over UCLA ... Had 13 points, seven rebounds and six assists in the home win over USC ... Led all scorers with 20 points and added eight rebounds in the win at Washington ... Netted 16 points at Arizona State ... Scored eight points and grabbed a game-high nine rebounds in the home win over Oregon State ... Had 12 points, six rebounds and five assists in the home win over Oregon ... Scored a game-high 18 points and added nine rebounds and two steals in the win at California ... Led UA with 19 points and seven rebounds in the win at No. RV/25 Stanford ... Reeled off 18 points, nine rebounds and two steals - all in the second half - in the home win over No. 8/8 Utah ... Poured in 22 points and added eight rebounds in the home win over Colorado ... Put up 14 points and seven rebounds in the win at Oregon ... Shared game-high honors with 13 points and added seven rebounds in the home win over Arizona State ... Recorded his second double-double with 13 points and 13 rebounds at UNLV ... Scored a team-high 17 points and shared game-high honors with four steals in the win at UTEP ... Scored a team-high 18 points and corralled five rebounds in the win over Oakland ... Netted a game-high 17 points and shared game-high honors with seven rebounds in the win over Michigan ... Led UA with 14 points and added seven rebounds in the win over Utah Valley ... Finished with 11 points, six boards and two steals in the overtime home win over No. 9/8 Gonzaga ... Shared game-high honors with 18 points and eight boards in the win over Gardner-Webb ... Led all participants with 18 points, nine rebounds and three steals to earn tournament MVP honors as UA beat No. 15 San Diego State to win the EA Sports Maui Invitational ... Finshed with 14 points and seven rebounds in the win over Kansas State in the Maui Invitational semis ... Scored 14 points and recorded three steals in the win over Missouri in Maui ... Notched his first-career double-double with 10 points and 10 boards in the win over UC Irvine ... Led UA with 17 points on 7-of-10 shooting in the win over CSUN ... Scored eight points and grabbed six boards in the win over Mount St. Mary's.

JOHNSON'S CAREER HIGHS

Points	22, 2x, last vs. Texas Southern (3/19/15)
Total Rebounds	13 at UNLV (12/23/14)
Offensive Rebs	8 at Utah (2/28/15)
Defensive Rebs	
Field Goals	
Field Goal Att.	
3-Point Field Goals	
3-Point Field Goal Att	6 vs. UCLA (3/13/15)
Free Throws	
Free Throw Att	11 at UNLV (12/23/14)
Assists	6 vs. USC (2/19/15)
Blocks	
Steals	
Minutes	

JOHNSON'S 2014-15 SEASON HIGHS

Points	22, 2x, last vs. Texas Southern (3/19/15)
Total Rebounds	
Offensive Rebs	8 at Utah (2/28/15)
Defensive Rebs	
Field Goals	
Field Goal Att.	
3-Point Field Goals	4 vs. Texas Southern (3/19/15)
3-Point Field Goal Att	6 vs. UCLA (3/13/15)
Free Throws	
Free Throw Att	11 at UNLV (12/23/14)
Assists	6 vs. USC (2/19/15)
Blocks	
Steals	
Minutes	

2014-15 GAME-BY-GAME

Oppoppent Min EGA Det 2EGA Det ETA Det DR DE A TO R S DTS														
Opponent	Min.	FG-A	Pct.	3FG-A	Pct.	FT-A	Pct.	RB	PF	Α	то	В	S	PTS
Mt. St. Mary's*	24	2-8	.250	0-4	.000	4-6	.667	6	3	1	2	0	0	8
Cal St. Northridge*	25	7-10	.700	2-3	.667	1-3	.333	1	3	0	3	1	0	17
UC Irvine*	27	3-8	.375	0-3	.000	4-4	1.000	10	3	3	5	0	1	10
vs. Missouri*	29	4-8	.500	1-2	.500	5-8	.625	4	3	2	1	1	3	14
vs. Kansas State*	25	3-8	.375	1-2	.500	7-8	.875	7	4	0	1	0	1	14
vs. San Diego State*	37	4-14	.286	1-1	1.000	9-10	.900	9	2	1	2	1	3	18
Gardner-Webb*	26	6-9	.667	3-4	.750	3-4	.750	8	0	1	1	0	2	18
Gonzaga*	35	3-7	.429	1-4	.250	4-6	.667	6	2	2	4	0	2	11
Utah Valley*	21	5-7	.714	1-3	.333	3-7	.429	7	2	3	3	1	3	14
Michigan*	27	8-10	.800	1-2	.500	0-1	.000	7	2	3	1	1	1	17
Oakland*	23	7-14	.500	1-3	.333	3-6	.500	5	4	3	2	0	0	18
at UTEP*	34	4-10	.400	3-4	.750	6-9	.667	6	2	0	4	0	4	17
at UNLV*	36	3-11	.273	1-2	.500	6-11	.545	13	3	3	7	0	3	13
Arizona State	25	5-8	.625	1-1	1.000	2-2	1.000	7	4	2	3	0	1	13
at Oregon*	33	3-7	.429	0-2	.000	8-10	.800	7	4	3	2	0	1	14
at Oregon State*	26	2-4	.500	1-2	.500	2-3	.667	3	4	0	1	0	0	7
Colorado*	32	7-15	.467	0-3	.000	8-9	.889	8	0	3	1	0	2	22
Utah*	28	6-12	.400	1-2	.500	5-7	.714	9	2	1	1	0	2	18
at Stanford*	28	7-11	.636	2-4	.500	3-4	.750	7	3	1	3	1	0	19
at California*	30	5-10	.500	0-0	.000	8-9	.889	9	2	0	3	0	2	18
Oregon*	30	4-10	.400	1-3	.333	3-3	1.000	6	4	5	2	0	2	12
Oregon State*	32	3-10	.300	0-2	.000	2-2	1.000	9	1	2	1	0	0	8
at Arizona State*	33	6-17	.353	2-5	.400	2-2	1.000	2	5	3	2	1	2	16
at Washington*	27	7-10	.700	1-2	.500	5-5	1.000	8	2	2	0	2	0	20
at Washington State		3-7	.429	0-2	.000	1-2	.500	3	3	1	1	0	1	7
USC*	25	6-12	.500	1-4	.250	0-0	.000	7	2	6	6	0	3	13
UCLA*	32	1-9	.111	0-3	.000	5-7	.714	10	2	1	3	0	0	7
at Colorado*	26	6-11	.545	0-2	.000	3-3	1.000	2	2	1	2	0	2	15
at Utah*	29	3-19	.158	1-4	.250	5-7	.714	11	2	0	1	1	2	12
California*	25	5-12	.417	1-3	.333	1-2	.500	5	4	1	1	1	1	12
Stanford*	26	3-6	.500	2-4	.500	1-2	.500	3	4	1	1	1	2	9
vs. California*	26	8-14	.571	3-5	.600	0-0	.000	7	4	0	3	0	1	19
vs. UCLA*	35	4-12	.333	3-6	.500	4-6	.667	9	0	3	1	2	1	15
vs. Oregon*	30	6-13	.462	1-5	.200	1-2	.500	3	2	1	0	0	3	14
vs. Texas Southern*	29	8-11	.727	4-5	.800	2-2	1.000	5	1	2	2	1	2	22
vs. Ohio State*	31	1-12	.083	0-4	.000	2-2	1.000	10	3	1	2	0	2	4
vs. Xavier*	32	4-10	.400	2-5	.400	2-2	1.000	6	2	1	1	0	1	12
vs. Wisconsin*	25	2-4	.500	0-1	.000	2-2	1.000	2	5	0	3	0	1	6
* - Game started														

CAREER STATS

				3-Point					Rebs									
Year	G-S	Min/Avg	FG-FGA	Pct	FG-FGA	Pct	FT-FTA	Pct	0	D	Tot	AVG	AST	то	BLK	STL	PF-D	PTS/AVG
2014-15	38-37	1081/28.4	174-390	.446	43-116	.371	132-178	.742	75	172	247	6.5	63	82	15	57	100-2	523/13.8
TOTAL	38-37	1081/28.4	174-390	.446	43-116	.371	132-178	.742	75	172	247	6.5	63	82	15	57	100-2	523/13.8

					3-Point	Rebs												
Year	G-S	Min/Avg	FG-FGA	Pct	FG-FGA	Pct	FT-FTA	Pct	0	D	Tot	AVG	AST	то	BLK	STL	PF-D	PTS/AVG
2014-15	18-17	504/28.0	82-190	.432	14-48	.292	64-79	.810	37	79	116	6.4	33	34	7	23	50-1	242/13.4
TOTAL	18-17	504/28.0	82-190	.432	14-48	.292	64-79	.810	37	79	116	6.4	33	34	7	23	50-1	242/13.4



#14 DUSAN RISTIC FRESHMAN » CENTER » 7-0 » 245 NOVI SAD, SERBIA (SUNRISE CHRISTIAN)

As a Freshman (2014-15)

Finished with four points and two boards in the win over Texas Southern in the second round of the NCAA Tournament ... Had six points and three boards in the win over Oregon as UA claimed the Pac-12 Tournament championship ... Posted 11 points and a season-high eight rebounds in the home win over California ... Scored 12 points and grabbed three rebounds in 11 minutes of work in the home win over UCLA ... Returned from illness to score seven points and grab four rebounds in the home win over USC ... Tallied nine points, five rebounds and an assist in the home win over No. 8/8 Utah ... Posted four points, five rebounds in the home win over No. 8/8 Utah ...

Scored two points and grabbed three rebounds in the win at Oregon ... Put up nine points and five rebounds in the home win over Arizona State ... Grabbed five rebounds in the win over Oakland ... Had six points and two rebounds in the win over Michigan ... Scored 13 points, grabbed seven rebounds and blocked two shots in the win over Utah Valley ... Finished with six points in the win over Gardner-Webb ... Recorded two points and a rebound as UA beat No. 15 San Diego State to win the EA Sports Maui Invitational ... Had seven points and two boards in the win over Missouri in Maui ... Scored two points in the win over UC Irvine ... Totaled three points and two rebounds in the win over CSUN ... Had three rebounds in the win over Mount St. Mary's.

RISTIC'S CAREER HIGHS

Points	
Total Rebounds	8 vs. California (3/5/15)
Offensive Rebs	4 vs. Utah Valley (12/9/14)
Defensive Rebs	7 vs. California (3/5/15)
Field Goals	
Field Goal Att	8 vs. California (3/5/15)
3-Point Field Goals	
3-Point Field Goal Att.	
Free Throws	4 vs. UCLA (2/21/15)
Free Throw Att	5 vs. Utah Valley (12/9/14)
Assists	1, 2x, last vs. California (3/5/15)
Blocks	2 vs. Utah Valley (12/9/14)
Steals	
Minutes	

RISTIC'S 2014-15 SEASON HIGHS

Points	
Total Rebounds	8 vs. California (3/5/15)
Offensive Rebs	4 vs. Utah Valley (12/9/14)
Defensive Rebs	7 vs. California (3/5/15)
Field Goals	5, 3x, last vs. California (3/5/15)
Field Goal Att	8 vs. California (3/5/15)
3-Point Field Goals	1, 4x, last vs. USC (2/19/15)
3-Point Field Goal Att.	1, 5x, last vs. USC (2/19/15)
Free Throws	4 vs. UCLA (2/21/15)
Free Throw Att	5 vs. Utah Valley (12/9/14)
Assists	1, 2x, last vs. California (3/5/15)
Blocks	2 vs. Utah Valley (12/9/14)
Steals	1, 2x, last vs. Ohio State (3/21/15)
Minutes	

2014-15 GAME-BY-GAME

Opponent	Min.	FG-A	Pct.	3FG-A	Pct.	FT-A	Pct.	RB	PF	Α	то	В	S	PTS
Mt. St. Mary's	7	0-0	.000	0-0	.000	0-2	.000	3	1	0	0	0	0	0
Cal St. Northridge	9	0-1	.000	0-0	.000	3-4	.750	2	1	0	0	0	0	3
UC Irvine	2	1-1	1.000	0-0	.000	0-1	.000	0	1	0	1	0	0	2
vs. Missouri	8	3-6	.500	1-1	1.000	0-0	.000	2	1	0	0	0	0	7
vs. Kansas State	7	0-1	.000	0-1	.000	0-0	.000	1	1	0	0	0	0	0
vs. San Diego State	3	1-2	.500	0-0	.000	0-0	.000	1	0	0	0	0	0	2
Gardner-Webb	12	3-6	.500	0-0	.000	0-2	.000	1	3	0	0	1	0	6
Gonzaga	4	0-0	.000	0-0	.000	0-0	.000	0	0	0	0	0	0	0
Utah Valley	18	5-6	.833	0-0	.000	3-5	.600	7	4	0	0	2	0	13
Michigan	12	3-3	1.000	0-0	.000	0-2	.000	2	0	0	1	0	0	6
Oakland	14	0-1	.000	0-0	.000	1-2	.500	5	0	0	0	0	0	1
at UTEP	3	0-0	.000	0-0	.000	0-0	.000	1	0	0	0	0	0	0
at UNLV	4	0-1	.000	0-0	.000	0-0	.000	0	2	0	1	0	0	0
Arizona State	11	4-6	.667	0-0	.000	1-2	.500	5	2	0	0	0	0	9
at Oregon	6	1-3	.333	0-0	.000	0-0	.000	3	1	0	1	0	0	2
at Oregon State	4	0-0	.000	0-0	.000	0-0	.000	0	1	0	0	0	0	0
Colorado	11	0-2	.000	0-0	.000	0-0	.000	1	3	0	0	0	0	0
Utah	12	2-3	.667	0-0	.000	0-0	.000	5	1	0	0	1	0	4
at Stanford	11	0-1	.000	0-0	.000	0-0	.000	2	5	0	0	0	0	0
at California	19	5-6	.833	1-1	1.000	1-2	.500	2	1	0	1	1	0	12
Oregon	13	3-3	1.000	1-1	1.000	2-3	.667	5	1	1	0	0	0	9
Oregon State	8	0-0	.000	0-0	.000	0-0	.000	1	1	0	2	0	0	0
at Arizona State	3	0-0	.000	0-0	.000	0-0	.000	0	2	0	0	0	0	0
at Washington		DNP												
at Washington State		DNP												
USC	15	3-5	.600	1-1	1.000	0-2	.000	4	1	0	1	0	0	7
UCLA	11	4-4	1.000	0-0	.000	4-4	1.000	3	0	0	0	1	0	12
at Colorado	15	0-1	.000	0-0	.000	1-2	.500	0	2	0	0	1	1	1
at Utah	3	0-1	.000	0-0	.000	0-0	.000	1	1	0	0	0	0	0
California	18	5-8	.625	0-0	.000	1-2	.500	8	2	1	0	1	0	11
Stanford	7	1-1	1.000	0-0	.000	2-4	.500	1	4	0	0	0	0	4
vs. California	12	0-2	.000	0-0	.000	0-0	.000	2	0	0	0	1	0	0
vs. UCLA	4	0-0	.000	0-0	.000	0-0	.000	0	1	0	0	0	0	0
vs. Oregon	7	2-2	1.000	0-0	.000	2-2	1.000	3	0	0	1	0	0	6
vs. Texas Southern	7	2-2	1.000	0-0	.000	0-0	.000	2	1	0	0	0	0	4
vs. Ohio State	4	0-0	.000	0-0	.000	0-0	.000	0	0	0	0	0	1	0
vs. Xavier	4	0-0	.000	0-0	.000	0-0	.000	1	1	0	0	0	0	0
vs. Wisconsin	0+	0-0	.000	0-0	.000	0-0	.000	1	0	0	0	0	0	0
* - Game started														

CAREER STATS

					3-Point	Rebs												
Year	G-S	Min/Avg	FG-FGA	Pct	FG-FGA	Pct	FT-FTA	Pct	0	D	Tot	AVG	AST	то	BLK	STL	PF-D	PTS/AVG
2014-15	36-0	308/8.6	48-78	.615	4-5	.800	21-41	.512	21	54	75	2.1	2	9	9	2	45-1	121/3.4
TOTAL	36-0	308/8.6	48-78	.615	4-5	.800	21-41	.512	21	54	75	2.1	2	9	9	2	45-1	121/3.4

					3-Point				Re	ebs								
Year	G-S	Min/Avg	FG-FGA	Pct	FG-FGA	Pct	FT-FTA	Pct	0	D	Tot	AVG	AST	то	BLK	STL	PF-D	PTS/AVG
2014-15	16-0	167/10.4	28-44	.636	3-3	1.000	12-21	.571	11	30	41	2.6	2	5	5	1	28-1	71/4.4
TOTAL	16-0	167/10.4	28-44	.636	3-3	1.000	12-21	.571	11	30	41	2.6	2	5	5	1	28-1	71/4.4

BRANDON ASHLEY

Date	Opponent		FG	3FG	FT	O-D-T	PF	Α	то	В	s	PTS
	Arizona State											
1/19/13	3	17	1-5	0-0	0-0	0-3-3	3	1	1	0	0	2
3/9/13		18 30	2-3 4-9	0-0 0-1	2-3 2-3	4-2-6 0-5-5	2 3	0 4	0 1	1 0	0 0	6 10
1/16/14	ŧ	30 24	4-9 4-10	0-1 3-4	2-3 2-2	0-5-5 1-2-3	3 2	4	2	0	1	10
2/7/15		24 30	4-10 5-12	0-3	2-2 3-6	3-3-6	2	0	2	1	0	13
AVG	1	19-23.8	16-39	<u>3-8</u>	<u>9-14</u>	23-4.6	12	6	6	2	1	44-8.8
AVG	California	19-23.0	10-35	2-0	2-14	23-4.0	12	0	0	2	•	0.0
2/10/13		29	4-10	0-0	4-5	5-4-9	2	0	1	0	2	12
2/1/14		2	0-2	0-1	0-0	1-0-1	0	0	1	0	0	0
1/24/15	5	19	1-5	0-0	4-4	0-2-2	5	0	0	0	0	6
3/5/15		26	8-12	0-1	5-6	2-4-6	2	2	1	1	1	21
<u>3/12/15</u>		29	4-7	0-0	7-7	0-7-7	3	0	2	2	0	15
AVG		05-21.0	17-36	0-2	20-22	25-5.0	12	2	5	3	3	54-10.8
1/2/12	Colorado	10	0.1				2			~	~	
1/3/13 2/14/13	,	19 14	0-1 1-2	0-0 0-0	1-2 1-2	0-3-3 0-2-2	3 3	1 0	1 3	0 0	0 0	1 3
3/14/13		17	3-9	0-0	2-2	2-3-5	4	3	1	2	1	8
1/23/14		31	6-7	1-1	2-2	0-4-4	3	1	3	1	2	15
1/15/15	-	30	3-9	0-2	1-1	4-7-11	2	0 0	0	0	0	7
2/26/15		25	3-8	1-1	4-4	1-5-6	3	1	1	0	1	11
AVG		36-22.7	16-36	2-4	11-13	31-5.2	18	6	9	3	4	45-7.5
	Oregon											
1/10/13	3	17	1-5	0-0	1-1	0-1-1	3	0	1	0	0	3
1/8/15		29	3-8	0-1	4-6	1-1-2	4	0	1	1	1	10
1/28/15		24	5-9	0-2	3-4	1-3-4	2	2	2	0	0	13
3/14/15		29	6-8	0-0	8-10	1-4-5	3	1	2	1	0	20
AVG		99-24.8	15-30	0-3	16-21	12-3.0	12	3	6	2	1	46-11.5
1/12/13	Oregon State	e 22	6-8	0-0	0-0	3-4-7	4	1	2	0	1	12
1/11/15		29	2-8	0-1	1-2	2-1-3	2	0	1	1	0	5
1/30/15		31	5-9	0-0	2-3	3-3-6	1	Ő	2	1	0	12
AVG		82-27.3	13-25	0-1	3-5	16-5.3	7	1	5	2	1	29-9.7
	Stanford											
2/6/13		13	2-8	0-0	2-3	0-3-3	5	0	0	0	0	6
1/29/14		32	3-9	1-3	3-3	0-3-3	3	0	2	1	1	10
1/22/15	5	16	5-7	1-1	6-8	2-1-3	4	0	1	0	0	17
3/7/15		29	5-7	0-0	5-6	3-6-9	2	1	3	0	1	15
AVG	UCLA	90-22.5	15-31	2-4	16-20	18-4.5	14	1	6	1	2	48-12.0
1/24/13		24	3-6	0-0	3-6	3-5-8	4	0	1	0	2	9
3/2/13	,	17	0-1	0-0	0-0	2-2-4	3	2	1	õ	0	0
3/15/13	3	25	7-8	0-0	1-1	1-2-3	2	1	4	0	1	15
1/9/14		29	2-5	0-1	5-6	0-3-3	4	1	4	0	0	9
2/21/15	5	19	2-10	0-0	1-4	1-2-3	3	0	1	0	1	5
<u>3/13/15</u>		34	9-11	0-0	6-7	3-4-7	3	0	0	1	0	24
AVG		48-24.7	23-41	0-1	16-24	28-4.7	19	4	11	1	4	62-10.3
	USC											
1/26/13		25 19	3-6 1-3	1-1 0-0	4-4 0-0	0-7-7 0-3-3	2 0	0 0	1 2	0 0	1 0	11 2
1/12/14		31	7-10	0-0	5-8	1-1-2	3	4	2	1	1	19
2/19/15		28	4-7	0-0	3-4	4-3-7	2	1	0	1	0	11
AVG		03-25.8	15-26	1-2	12-16	19-4.8	7	5	5	2	2	43-10.8
	Utah											
1/5/13		19	5-7	1-1	0-0	2-2-4	1	0	0	0	1	11
2/17/13		22	4-5	0-0	2-3	2-2-4	4	1	0	0	3	10
1/26/14		30	4-9	1-1	2-2	4-3-7	3	0	0	1	0	11
1/17/15		31	6-9	0-1	2-3	3-5-8	1	0	1	1	0	14
2/28/15 AVG		30 32-26.4	3-5 22-35	<u>0-0</u> 2-3	<u>1-3</u> 7-11	<u>1-2-3</u> 26-5.2	3 12	0	2 3	3 5	1 5	7 53-10.6
AVG	Washington	32-20.4	22-33	2-3	7-11	20-3.2	12	'	2	5	5	55-10.0
1/31/13		22	1-3	0-0	1-2	3-3-6	2	0	2	0	0	3
2/20/13		20	3-5	0-0	4-4	2-3-5	4	1	0	0	0	10
1/4/14		29	2-5	0-0	5-6	2-1-3	4	2	2	1	1	9
2/13/15	5	20	4-9	0-0	3-7	0-3-3	3	2	0	1	1	11
AVG		91-22.8	10-22	0-0	13-19	17-4.3	13	5	4	2	2	33-8.3
	Washington						_		-			
2/2/13		18	4-5	0-0	2-3	2-3-5	5	1	2	0	0	10
2/23/13	5	16 29	3-4	0-0	1-2 1-2	0-3-3 2-6-8	5 3	1 2	2 1	1 1	0 0	7 7
1/2/14 2/15/15		29 33	3-8 8-17	0-2 0-1	1-2	2-6-8 6-2-8	3	2	1	2	0	17
<u>2/15/15</u> AVG		96-24.0	18-34	0-1	5-10	24-6.0	16	4	6	4	0	41-10.3
			10.04	0-5	5-10	24-0.0	.0	-	0	-1	0	1110.0

JACOB HAZZARD

Date Opp	onent MIN	FG	3FG	FT	O-D-T	PF	А	то	В	s	PTS
	na State										
3/9/13	1	0-0	0-0	0-0	0-0-0	0	0	1	0	0	0
1/16/14	2	0-0	0-0	0-0	0-1-1	0	0	1	0	0	0
AVG	3-1.5	0-0	0-0	0-0	1-0.5	0	0	2	0	0	0-0.0
Califo	ornia										
2/26/14	3	1-3	1-2	0-0	0-0-0	0	0	2	0	0	3
3/5/15	1	1-1	0-0	0-0	0-0-0	0	0	0	0	0	2
3/12/15	1	0-0	0-0	0-0	0-0-0	0	0	0	0	0	0
AVG	5-1.7	2-4	1-2	0-0	0-0.0	0	0	2	0	0	5-1.7
Color											
2/22/14	2	2-2	1-1	0-0	0-0-0	0	1	0	0	1	5
1/15/15	1	0-1	0-1	0-0	0-0-0	0	0	0	0	0	0
2/26/15	4	0-1	0-1	0-0	0-0-0	0	0	1	0	0	0
AVG	7-2.3	2-4	1-2	0-0	0-0.0	0	1	1	0	1	5-1.7
Oreg											
1/28/15	2	0-1	0-0	0-0	0-0-0	0	0	0	0	0	0
3/14/15	1	0-0	0-0	0-0	0-0-0	0	0	1	0	0	0
AVG	3-1.5	0-1	0-0	0-0	0-0.0	0	0	1	0	0	0-0.0
	on State										
2/9/14	1	0-0	0-0	0-0	0-0-0	0	0	0	0	0	0
1/30/15	1	0-0	0-0	0-0	0-0-0	0	0	0	0	0	0
AVG	2-1.0	0-0	0-0	0-0	0-0.0	0	0	0	0	0	0-0.0
Stanf											
3/2/14	1	0-0	0-0	0-0	0-0-0	0	0	0	0	1	0
AVG	1-1.0	0-0	0-0	0-0	0-0.0	0	0	0	0	1	0-0.0
USC											
1/26/13	3	0-3	0-2	0-0	0-0-0	0	0	0	0	0	0
2/19/15	2	0-1	0-1	0-0	0-0-0	0	0	0	0	0	0
AVG	5-2.5	0-4	0-3	0-0	0-0.0	0	0	0	0	0	0-0.0
Utah											
1/17/15	1	0-0	0-0	0-0	0-0-0	0	0	0	0	0	0
AVG	1-1.0	0-0	0-0	0-0	0-0.0	0	0	0	0	0	0-0.0
	ington										
2/13/15	2	0-1	0-0	0-0	0-0-0	0	0	0	0	0	0
AVG	2-2.0	0-1	0-0	0-0	0-0.0	0	0	0	0	0	0-0.0
	ington State					~	~	~	~	~	2
1/2/14	4	1-3	0-1	0-0	0-0-0	0	0	0	0	0	2
2/15/15	3	0-1	0-1	0-0	0-0-0	1	0	0	0	0	0
AVG	7-3.5	1-4	0-2	0-0	0-0.0	1	0	0	0	0	2-1.0

RONDAE HOLLIS-JEFFERSON PARKER JACKSON-CARTWRIGHT

Arizona State 1/16/14 23 4-7 0-0 3-7 3-5-8	PF	Α	то	В	S	PTS
	2	2	2	1	1	11
2/14/14 45 3-4 0-0 3-4 3-5-8		1	2	1	2	9
1/4/15 27 4-6 0-1 5-7 1-7-8		4	2	1	1	13
2/7/15 37 6-10 0-0 2-4 3-5-8		3	0	0	1	14
AVG 132-33.0 17-27 0-1 13-22 32-8.0		10	7	3	5	47-11.8
California	10	10		5	5	47-11.0
2/1/14 31 4-8 0-0 2-2 3-4-7	' 1	1	1	2	1	10
2/26/14 25 4-10 0-1 4-4 2-8-10		1	1	1	0	12
1/24/15 31 2-6 0-1 5-5 0-5-5		0	2	0	3	.2
3/5/15 25 3-7 0-1 4-6 1-1-2		1	0	1	4	10
3/12/15 27 4-7 0-0 2-4 0-6-6		1	1	2	2	10
AVG 139-27.8 17-38 0-3 17-21 30-6.0		4	5	6	10	51-10.2
Colorado						
1/23/14 25 2-6 0-1 0-0 2-3-5	3	1	1	1	2	4
2/22/14 15 2-5 0-0 0-3 0-2-2	5	0	1	1	0	4
3/14/14 28 4-8 0-1 4-4 3-5-8	3	1	1	1	1	12
1/15/15 30 0-3 0-1 2-2 1-6-7	3	2	1	2	0	2
2/26/15 24 3-4 0-0 5-6 1-7-8	2	1	0	1	0	11
AVG 122-24.4 11-26 0-3 11-15 30-6.0	16	5	4	6	3	33-6.6
Oregon						
2/6/14 34 6-10 0-0 2-2 4-6-10		3	1	2	1	14
3/8/14 23 1-3 0-0 0-0 0-5-5		0	3	1	0	2
1/8/15 25 4-8 0-0 5-6 4-5-9		1	2	1	2	13
1/28/15 30 5-9 0-1 1-2 3-4-7		2	2	0	1	11
3/14/15 35 3-7 1-3 0-0 2-7-9		5	3	0	1	7
AVG 147-29.4 19-37 1-4 8-10 40-8.0	9	11	11	4	5	47-9.4
Oregon State 2/9/14 29 6-13 0-0 4-5 3-2-5	3	3	1	~	2	10
		3 0	1 2	0 2	2	16
3/5/14 28 4-7 0-1 5-8 3-3-6 1/11/15 34 2-5 0-1 10-13 3-3-6		2	2	2	1	13 14
1/30/15 32 3-7 0-0 5-5 3-3-6		0	5	2	2	14
AVG 123-30.8 15-32 0-2 24-31 23-5.8		5	8	5	6	54-13.5
Stanford	. 10	2	Ŭ	2	Ŭ	54 15.5
1/29/14 23 2-7 0-0 4-9 2-1-3	1	1	3	1	0	8
3/2/14 27 2-7 0-0 4-6 0-3-3		4				
3/2/14 27 2-7 0-0 4-6 0-3-3 1/22/15 37 5-8 0-0 2-6 1-3-4	4		0	3 0	0	8 12
	4	4	0	3	0	8
1/22/15 37 5-8 0-0 2-6 1-3-4	4 1 2	4 0	0 2	3 0	0 3	8 12
1/22/15 37 5-8 0-0 2-6 1-3-4 3/7/15 29 5-9 0-0 4-5 2-5-7 AVG 116-29.0 14-31 0-0 14-26 17-4.3 UCLA CLA CLA <thcla< th=""> CLA <thcla< th=""></thcla<></thcla<>	4 1 2 8	4 0 0	0 2 0	3 0 0	0 3 0 3	8 12 14
1/22/15 37 5-8 0-0 2-6 1-3-4 3/7/15 29 5-9 0-0 4-5 2-5-7 AVG 116-29.0 14-31 0-0 14-26 174-3 UCLA 1 1-5 0-0 0-2 3-4-7	4 1 7 2 8 8 7 4	4 0 5 3	0 2 0 5 3	3 0 0 4 0	0 3 0 3 0	8 12 <u>14</u> 42-10.5 2
1/22/15 37 5-8 0-0 2-6 1-3-4 3/7/15 29 5-9 0-0 4-5 2-5-7 AVG 116-29.0 14-31 0-0 14-26 17-4.3 UCLA 1 1-5 0-0 0-2 3-4-7 3/15/14 28 2-6 0-0 2-3 1-7-8	4 1 2 8 8 8 8 4 3 2	4 0 5 3 0	0 2 0 5 3 3	3 0 4 0 0	0 3 0 3 0 1	8 12 <u>14</u> 42-10.5 2 6
1/22/15 37 5-8 0-0 2-6 1-3-4 3/7/15 29 5-9 0-0 4-5 2-5-7 AVG 116-29.0 14-31 0-0 14-26 17-4.3 UCLA 1 1-5 0-0 0-2 3-4-7 1/9/14 21 1-5 0-0 0-2 3-4-7 2/21/15 28 1-6 0-1 0-0 1-4-5	4 1 2 8 8 8 8 4 3 2 3	4 0 5 3 0 1	0 2 0 5 3 3 3	3 0 4 0 0 1	0 3 0 3 0 1 1	8 12 14 42-10.5 2 6 2
1/22/15 37 5-8 0-0 2-6 1-3-4 3/7/15 29 5-9 0-0 4-5 2-5-7 AVG 116-29.0 14-31 0-0 14-26 17-4.3 UCLA 1 1-5 0-0 0-2 3-4-7 3/15/14 21 1-5 0-0 0-2 3-4-7 3/13/15 28 1-6 0-1 0-0 1-4-5 3/13/15 36 2-10 0-1 4-6 5-7-12	4 1 2 8 8 4 2 3 3 2 0	4 0 5 3 0 1 2	0 2 0 5 3 3 3 2	3 0 4 0 0 1 2	0 3 0 3 0 1 1 2	8 12 14 42-10.5 2 6 2 8
1/22/15 37 5-8 0-0 2-6 1-3-4 3/7/15 29 5-9 0-0 4-5 2-5-7 AVG 116-29.0 14-31 0-0 14-26 17-4.3 UCLA 1 1-5 0-0 0-2 3-4-7 3/15/14 28 2-6 0-0 2-3 1-7-8 2/21/15 28 1-6 0-1 0-0 1-4-5 3/13/15 36 2-10 0-1 4-6 5-7-12 AVG 113-28.3 6-27 0-2 6-11 32-8.0	4 1 2 8 8 4 2 3 3 2 0	4 0 5 3 0 1	0 2 0 5 3 3 3	3 0 4 0 0 1	0 3 0 3 0 1 1	8 12 14 42-10.5 2 6 2
1/22/15 37 5-8 0-0 2-6 1-3-4 3/7/15 29 5-9 0-0 4-5 2-5-7 AVG 116-29.0 14-31 0-0 14-26 17-4.3 UCLA 1 1-5 0-0 0-2 3-4-7 3/15/14 21 1-5 0-0 0-2 3-4-7 2/21/15 28 2-6 0-0 0-2 3-4-7 3/13/15 36 2-10 0-1 4-6 5-7-12 AVG 113-28.3 6-27 0-2 6-11 32.8.0 USC USC 113-28.3 6-27 0-2 6-11 32-8.0	4 1 2 8 8 4 2 3 2 0 9	4 0 5 3 0 1 2 6	0 2 0 5 3 3 3 2 11	3 0 4 0 0 1 2 3	0 3 0 3 0 1 1 2 4	8 12 44-10.5 2 6 2 8 18-4.5
1/22/15 37 5-8 0-0 2-6 1-3-4 3/7/15 29 5-9 0-0 4-5 2-5-7 AVG 116-29.0 14-31 0-0 14-26 17-4.3 UCLA 1 1-5 0-0 0-2 3-4-7 3/15/14 28 2-6 0-0 0-2 3-4-7 2/21/15 28 1-6 0-1 0-0 1-4-5 3/13/15 36 2-10 0-1 4-6 5-7-12 AVG 113-28.3 6-27 0-2 6-11 32-8.0 USC USC 112/14 21 2-7 0-1 0-0 5-1-6	4 1 2 8 8 4 2 3 2 0 9 9	4 0 5 3 0 1 2 6 3	0 2 0 5 3 3 3 2 11 2	3 0 4 0 0 1 2 3 1	0 3 0 3 0 1 1 2 4 1	8 12 44-10.5 2 6 2 8 18-4.5 4
1/22/15 37 5-8 0-0 2-6 1-3-4 3/7/15 29 5-9 0-0 4-5 2-5-7 AVG 116-29.0 14-31 0-0 14-26 17-4.3 UCLA 1 1-5 0-0 0-2 3-4-7 3/15/14 28 2-6 0-0 2-3 1-7-8 2/21/15 28 1-6 0-1 0-0 1-45 5-7-12 AVG 113-28.3 6-27 0-2 6-11 32-8.0 USC USC USC USC USC USC 2/19/15 25 4-8 1-1 3-3 1-6-7	4 1 2 8 8 4 2 3 3 0 9 9 9	4 0 5 3 0 1 2 6 3 1	0 2 0 5 3 3 3 2 11 2 0	3 0 4 0 0 1 2 3 1 0	0 3 0 3 0 1 1 2 4 1 1	8 12 14 42-10.5 2 6 2 8 18-4.5 4 12
1/22/15 37 5-8 0-0 2-6 1-3-4 3/7/15 29 5-9 0-0 4-5 2-5-7 AVG 116-29.0 14-31 0-0 14-26 17-4.3 UCLA 1 1-5 0-0 0-2 3-4-7 3/15/14 28 2-6 0-0 2-3 1-7-8 2/21/15 28 1-6 0-1 0-0 1-45 5-7-12 AVG 113-28.3 6-27 0-2 6-11 32.8.0 0-0 USC 112/21 2-7 0-1 0-0 5-1-6 2/19/15 25 4-8 1-1 3-3 1-6-7 AVG 46-23.0 6-15 1-2 3-3 13-6.5	4 1 2 8 8 4 2 3 3 0 9 9 9	4 0 5 3 0 1 2 6 3	0 2 0 5 3 3 3 2 11 2	3 0 4 0 0 1 2 3 1	0 3 0 3 0 1 1 2 4 1	8 12 44-10.5 2 6 2 8 18-4.5 4
1/22/15 37 5-8 0-0 2-6 1-3-4 3/7/15 29 5-9 0-0 4-5 2-5-7 AVG 116-29.0 14-31 0-0 14-26 17-4.3 UCLA 1 1-5 0-0 0-2 3-4-7 3/15/14 28 2-6 0-0 0-2 3-4-7 2/2/1715 28 1-6 0-1 0-0 1-4-5 3/13/15 36 2-10 0-1 4-6 5-7-12 AVG 113-28.3 6-27 0-2 6-11 328.0 USC USC 112/14 21 2-7 0-1 0-0 5-1-6 2/19/15 25 4-8 1-1 3-3 1-6-7 AVG 46-23.0 6-15 1-2 3-3 13-6.5	4 1 2 3 8 8 4 4 3 2 3 3 4 3 2 0 9 9 9 9 5 5	4 0 5 3 0 1 2 6 3 1 4	0 2 0 5 3 3 3 2 11 2 0 2	3 0 4 0 0 1 2 3 3 1 0 1	0 3 0 1 1 2 4 1 1 2 2	8 12 14 42-10.5 2 6 2 8 18-4.5 4 12 16-8.0
1/2/115 37 5-8 0-0 2-6 1-3-4 3/7/15 29 5-9 0-0 4-5 2-5-7 AVG 116-29.0 14-31 0-0 14-26 17-4.3 UCLA 11 1-5 0-0 0-2 3-4-7 3/15/14 28 2-6 0-0 2-3 1-7-8 2/21/15 28 1-6 0-1 0-0 1-4-5 3/13/15 36 2-10 0-1 4-6 5-7-12 AVG 113-28.3 6-27 0-2 6-11 32-8.0 USC 112/14 21 2-7 0-1 0-0 5-1-6 2/19/15 25 4-8 1-1 3-3 1-6-7 AVG 46-23.0 6-15 1-2 3-3 13-6.5 Utah 1/26/14 24 4-6 0-0 2-3 5-2-7	4 1 2 8 8 8 4 3 2 0 9 9 9 9 9 9 9 9 9 4 3 5 5	4 0 5 3 0 1 2 6 3 1 4 1	0 2 0 5 3 3 3 2 11 2 0 2 1	3 0 4 0 0 1 2 3 3 1 0 1 0	0 3 0 1 1 2 4 1 1 2 0	8 12 14 42-10.5 2 6 2 2 8 18-4.5 18-4.5 4 12 16-8.0 10
1/22/15 37 5-8 0-0 2-6 1-3-4 3/7/15 29 5-9 0-0 4-5 2-5-7 AVG 116-29.0 14-31 0-0 14-26 17-4.3 UCLA 1 1-5 0-0 0-2 3-4-7 3/15/14 28 2-6 0-0 2-3 1-7-8 2/21/15 28 1-6 0-1 0-0 1-45 5-7-12 AVG 113-28.3 6-27 0-2 6-11 32-8.0 0-0 1-1 3-2 8-0 0-0 1-1 3-2 1-6-7 AVG 113-28.3 6-27 0-2 3-3 1-6-7 AVG 1-3-3 1-6-7 AVG 46-23.0 6-15 1-2 3-3 13-6.5 1-1 Utah Utah Utah Utah 1-1 2-3 1-3-4	4 1 2 8 8 4 4 2 3 3 2 0 9 9 9 5 2 3 5 5 4 4 4	4 0 5 3 0 1 2 6 3 1 4 1 1	0 2 0 5 3 3 3 2 11 2 0 2 1 3	3 0 4 0 0 1 2 3 3 1 0 1 1 0	0 3 0 1 1 2 4 1 1 2 0 0 0	8 12 14 42-10.5 2 6 2 2 6 2 8 8 8 18-4.5 12 16-8.0 10 13
1/22/15 37 5-8 0-0 2-6 1-3-4 3/7/15 29 5-9 0-0 4-5 2-5-7 AVG 116-29.0 14-31 0-0 14-26 17-4.3 UCLA 1 1-5 0-0 0-2 3-4-7 3/15/14 28 2-6 0-0 0-2 3-4-7 2/21/15 28 1-6 0-1 0-0 1-4-5 3/13/15 36 2-10 0-1 4-6 5-7-12 AVG 113-28.3 6-27 0-2 6-11 3-28.0 USC 11/2/14 21 2-7 0-1 0-0 5-1-6 2/19/15 25 4-8 1-1 3-3 1-6-7 AVG 46-23.0 6-15 1-2 3-3 13-6-7 AVG 46-23.0 6-15 1-2 3-3 13-6-7 AVG 46-23.0 6-15 1-2 3-3 13-6-7 AVG 46-23.0	4 1 2 8 8 4 2 3 3 2 0 9 9 5 5 5 4 4 4 4 4 4 4	4 0 5 3 0 1 2 6 3 1 4 4 1 1 0	0 2 0 5 3 3 3 2 11 2 0 2 1 3 0	3 0 4 0 0 1 2 3 3 1 0 1 0 1 0	0 3 0 1 1 2 4 1 1 2 0 0 1 1 2 1 1 2 4 1 1 2 1 1 2 4 1 1 2 1 1 1 2 1 1 1 1 1 2 1 1 1 1 1 1 1 1 1 1 1 1 1	8 12 14 42-10.5 2 6 2 8 18-4.5 4 12 16-8.0 10 13 7
$\begin{array}{c ccccccccccccccccccccccccccccccccccc$	4 1 2 8 8 4 2 3 3 0 9 9 9 9 9 9 9 9 9 9 9 9 9 9 9 4 4 4 4	4 0 5 3 0 1 2 6 3 1 4 1 1	0 2 0 5 3 3 3 2 11 2 0 2 1 3	3 0 4 0 0 1 2 3 3 1 0 1 1 0	0 3 0 1 1 2 4 1 1 2 0 0 0	8 12 14 42-10.5 2 6 2 2 6 2 8 8 8 18-4.5 12 16-8.0 10 13
$\begin{array}{c ccccccccccccccccccccccccccccccccccc$	4 1 2 8 8 4 2 3 0 9 9 9 9 9 9 9 9 9 9 9 9 9 9 9 9 9 9	4 0 5 5 3 0 1 2 6 3 1 4 4 1 1 0 1	0 2 0 5 5 3 3 3 2 2 11 2 0 2 1 3 0 3 3	3 0 4 0 1 2 3 1 0 1 0 1 0 1 0 2	0 3 0 1 1 2 4 1 1 2 0 0 1 0 1 0 1 0 0 1 1 2 4 1 1 2 4 0 0 1 1 2 4 0 0 0 1 1 1 2 4 0 0 0 0 0 0 0 0 0 0 0 0 0	8 12 14 42-10.5 2 6 2 8 18-4.5 4 12 16-8.0 10 13 7 8
$\begin{array}{c ccccccccccccccccccccccccccccccccccc$	4 1 2 8 8 4 2 3 0 9 9 9 9 9 9 9 9 9 9 9 9 9 9 9 9 9 9	4 0 5 5 6 3 1 2 6 3 1 4 1 1 0 1 1	0 2 0 0 5 5 3 3 3 2 2 11 1 2 0 0 2 1 1 3 0 3 3 0 0	3 0 4 0 1 2 3 1 0 1 0 1 0 1 0 2 0	0 3 0 1 1 2 4 1 1 2 0 0 1 0 0 1 0 0 0 0 0 0 0 0 0 0 0 0 0	8 12 14 42-10.5 2 6 2 8 18-4.5 4 12 16-8.0 10 13 7 8 10
$\begin{array}{c ccccccccccccccccccccccccccccccccccc$	4 1 2 3 3 4 2 3 3 4 2 3 3 0 9 9 9 9 9 9 9 9 9 9 9 9 9 9 9 9 9	4 0 5 5 6 3 1 2 6 3 1 4 1 1 0 1 1	0 2 0 0 5 5 3 3 3 2 2 11 1 2 0 0 2 1 1 3 0 3 3 0 0	3 0 4 0 1 2 3 1 0 1 0 1 0 1 0 2 0	0 3 0 1 1 2 4 1 1 2 0 0 1 0 0 1 0 0 0 0 0 0 0 0 0 0 0 0 0	8 12 14 42-10.5 2 6 2 8 18-4.5 4 12 16-8.0 10 13 7 8 10
$\begin{array}{c ccccccccccccccccccccccccccccccccccc$	4 1 2 2 3 3 4 2 5 3 6 5 7 4 4 4 4 4 4 4 4 4 4 4 4 4 4 4 4 4 4 4 4 4 4 4 4 4 4 4 1 19	4 0 5 3 0 1 2 6 3 1 4 4 1 1 0 1 1 1 4	0 2 5 3 3 3 2 11 2 0 2 1 3 0 3 0 7	3 0 4 0 1 2 3 1 0 1 1 0 2 0 3	0 3 0 1 1 2 4 1 1 2 0 0 1 0 0 1 1 2 1 1 2 1 1 2 1 1 2 1 1 1 2 1 1 1 2 1 1 1 1 1 1 1 1 1 1 1 1 1	8 12 44 42-10.5 2 6 2 2 8 18-4.5 4 10 10 13 7 8 10 48-9.6
$\begin{array}{c c c c c c c c c c c c c c c c c c c $	4 1 2 2 4 1 4 2 5 3 6 2 6 2 7 4 4 4 1 2	4 0 5 3 0 1 2 6 3 1 4 1 1 1 4 0 1 1 1 4 0	0 2 3 3 3 2 2 11 2 0 2 2 1 3 0 3 0 7 7	3 0 4 0 0 1 2 3 1 0 1 0 1 0 2 0 3 3	0 3 0 1 1 2 4 1 1 2 0 0 0 1 0 0 1 1 1 2 1 1 1 1 1 1 1 1 1 1 1 1 1	8 12 14 42-10.5 2 6 2 8 18-4.5 18-4.5 18-4.5 10 13 7 7 8 10 48-9.6 4
1/22/15 37 5-8 0-0 2-6 1-3-4 3/7/15 29 5-9 0-0 4-5 2-5-7 AVG 116-29.0 14-31 0-0 14-26 17-4.3 UCLA 1 1-5 0-0 0-2 3-4-7 3/15/14 28 2-6 0-0 0-2 3-4-7 3/15/14 28 2-6 0-0 0-2 3-4-7 3/15/15 36 2-10 0-1 4-6 5-7-12 AVG 113-28.3 6-27 0-2 6-11 328.0 USC 112/14 21 2-7 0-1 0-0 5-1-6 2/19/15 25 4-8 1-1 3-3 1-6-7 AVG 46-23.0 6-15 1-2 3-3 13-6-5 Utah 21 2-7 0-1 0-0 2-3 5-2-7 AVG 46-23.0 6-15 1-12 3-3 1-6-7 AVG	4 1 2 2 4 1 2 2 3 0 9 9 5 2 3 5 4 4 4 4 4 4 4 4 4 4 1 1 2 2 3 3	4 0 5 3 0 1 2 6 3 1 1 4 4 1 1 0 1 1 1 4 0 2 2	0 2 0 3 3 3 2 2 11 2 0 2 2 1 3 0 3 0 0 7 7 1 3 4	3 0 4 0 0 1 2 3 1 0 1 0 1 0 2 0 3 3 1 1 2 2	0 3 0 1 1 2 4 1 1 2 0 0 0 1 0 0 1 1 2 3 3 3 3 3 3 3 3 3 3 3 3 3	8 12 14 42-10.5 2 6 2 8 18-4.5 4 12 16-8.0 10 13 7 8 10 48-9.6 4 4 17 21-10.5
1/2/1/5 37 5-8 0-0 2-6 1-3-4 3/7/15 29 5-9 0-0 4-5 2-5-7 AVG 116-29.0 14-31 0-0 14-26 17-4.3 UCLA 11-5 0-0 0-2 3-4-7 3/15/14 28 2-6 0-0 2-3 1-7-8 2/21/15 28 1-6 0-1 0-0 1-4-5 5-7-12 AVG 113-28.3 6-27 0-2 6-11 32-8.0 USC 1/2/14 21 2-7 0-1 0-0 5-1-6 1/12/14 21 2-7 0-1 0-0 5-1-6 2/19/15 25 4-8 1-1 3-3 1-6-7 AVG 46-23.0 6-15 1-2 3-3 13-6.5 Utah 2 3-6 0-0 2-3 5-2-7 AVG 46-23.0 6-15 1-2 3-3 13-6.5 Utah 2 <	i 4 1 i 1 2 i 2 8 i 2 3 i 2 3 i 5 5 i 4 4 i 4 i 3 i 19 i 3 i 3 i 1 i 3 i 1	4 0 5 3 0 1 2 6 3 1 1 4 4 1 1 1 1 4 0 2 2 0	0 2 0 5 5 3 3 3 2 2 1 1 2 0 0 1 1 1 2 0 0 1 1 1 2 0 1 1 1 2 0 1 1 1 1	3 0 4 0 1 2 3 1 0 1 0 1 0 1 0 2 0 3 3 1 1 2 2 2	0 3 0 1 1 2 4 1 1 2 4 1 1 2 0 0 0 1 1 0 0 1 1 2 3 3 0	8 12 14 42-10.5 2 6 2 2 18-4.5 18-4.5 16-8.0 10 13 7 7 8 10 48-9.6 4 17 21-10.5 6
1/22/15 37 5-8 0-0 2-6 1-3-4 3/7/15 29 5-9 0-0 4-5 2-5-7 AVG 116-29.0 14-31 0-0 14-26 17-4.3 UCLA 1 1-5 0-0 0-2 3-4-7 3/15/14 28 2-6 0-0 0-2 3-4-7 3/15/14 28 2-6 0-0 0-2 3-4-7 3/15/15 36 2-10 0-1 4-6 5-7-12 AVG 113-28.3 6-27 0-2 6-11 328.0 USC 112/14 21 2-7 0-1 0-0 5-1-6 2/19/15 25 4-8 1-1 3-3 1-6-7 AVG 46-23.0 6-15 1-2 3-3 13-6-5 Utah 21 2-7 0-1 0-0 2-3 5-2-7 AVG 46-23.0 6-15 1-12 3-3 1-6-7 AVG	i 4 i 1 i 2 i 8 i 3 i 2 i 3 i 5 j 2 i 3 i 5 j 1 j 2 i 3 i 3 i 3 i 1 j 3 i 1 j 3	4 0 5 3 0 1 2 6 3 1 1 4 4 1 1 0 1 1 1 4 0 2 2	0 2 0 3 3 3 2 2 11 2 0 2 2 1 3 0 3 0 0 7 7 1 3 4	3 0 4 0 0 1 2 3 1 0 1 0 1 0 2 0 3 3 1 1 2 2	0 3 0 1 1 2 4 1 1 2 0 0 0 1 0 0 1 1 2 3 3 3 3 3 3 3 3 3 3 3 3 3	8 12 14 42-10.5 2 6 2 8 18-4.5 4 12 16-8.0 10 13 7 8 10 48-9.6 4 4 17 21-10.5

Date Opponent	MIN	FG	3FG	FT	O-D-T	PF	А	то	В	s	PTS
Arizona Sta	te										
<u>1/4/15</u>	16	0-4	0-1	2-2	0-1-1	0	1	0	0	0	2
AVG	16-16.0	0-4	0-1	2-2	1-1.0	0	1	0	0	0	2-2.0
California											
1/24/15	12	3-3	0-0	1-2	1-1-2	0	1	1	0	0	7
3/5/15	18	1-2	1-1	1-2	0-3-3	0	5	2	0	0	4
3/12/15	10	1-3	0-0	0-0	0-2-2	0	1	0	0	0	2
AVG	40-13.3	5-8	1-1	2-4	7-2.3	0	7	3	0	0	13-4.3
Colorado											
1/15/15	14	1-2	1-2	0-1	0-2-2	1	4	1	0	1	3
2/26/15	15	1-2	0-0	4-4	0-3-3	2	2	2	0	0	6
AVG	29-14.5	2-4	1-2	4-5	5-2.5	3	6	3	0	1	9-4.5
Oregon											
1/8/15	10	0-3	0-2	2-2	0-0-0	1	1	3	0	1	2
1/28/15	8	1-2	0-0	1-1	0-0-0	1	0	0	0	0	3
3/14/15	8	0-2	0-1	1-2	1-3-4	3	3	0	0	0	1
AVG	26-8.7	1-7	0-3	4-5	4-1.3	5	4	3	0	1	6-2.0
Oregon Stat	te										
<u>1/11/15</u>	7	0-1	0-0	0-0	0-1-1	0	0	1	0	0	0
AVG	7-7.0	0-1	0-0	0-0	1-1.0	0	0	1	0	0	0-0.0
Stanford											
1/22/15	11	3-4	0-0	1-2	0-0-0	1	1	1	0	1	7
3/7/15	11	1-3	1-2	0-0	1-2-3	1	3	2	0	0	3
AVG	22-11.0	4-7	1-2	1-2	3-1.5	2	4	3	0	1	10-5.0
UCLA											
2/21/15	5	0-0	0-0	0-0	0-0-0	1	1	0	0	0	0
<u>3/13/15</u>	2	0-0	0-0	0-0	0-1-1	0	0	0	0	0	0
AVG	7-3.5	0-0	0-0	0-0	1-0.5	1	1	0	0	0	0-0.0
USC											
<u>2/19/15</u>	16	3-4	1-2	4-6	0-1-1	4	2	0	0	1	11
AVG	16-16.0	3-4	1-2	4-6	1-1.0	4	2	0	1	1	11-11.0
Utah											
1/17/15	7	0-3	0-0	0-0	0-0-0	1	2	0	0	0	0
2/28/15	3	0-0	0-0	0-0	0-1-1	0	0	1	0	0	0
AVG	10-5.0	0-3	0-0	0-0	1-0.5	1	2	1	0	0	0-0.0

STANLEY JOHNSON

Date	Opponent	MIN	FG	3FG	FT	O-D-T	PF	Α	то	В	s	PTS
	Arizona Stat	te										
1/4/15		25	5-8	1-1	2-2	2-5-7	4	2	3	0	1	13
2/7/15		33	6-17	2-5	2-2	1-1-2	5	3	2	1	2	16
AVG		58-29.0	11-25	3-6	4-4	9-4.5	9	5	5	1	3	29-14.5
	California											
1/24/1	5	30	5-10	0-0	8-9	3-6-9	2	0	3	0	2	18
3/5/15		25	5-12	1-3	1-2	1-4-5	4	1	1	1	1	12
3/12/1	5	26	8-14	3-5	0-0	1-6-7	4	0	3	0	1	19
AVG		81-27.0	18-36	4-8	9-11	21-7.0	10	1	7	1	4	49-16.3
	Colorado											
1/15/1		32	7-15	0-3	8-9	5-3-8	0	3	1	0	2	22
2/26/1	5	26	6-11	0-2	3-3	1-1-2	2	1	2	0	2	15
AVG		58-29.0	13-26	0-5	11-12	10-5.0	2	4	3	0	4	37-18.5
	Oregon											
1/8/15		33	3-7	0-2	8-10	2-5-7	4	3	2	0	1	14
1/28/1	5	30	4-10	1-3	3-3	2-4-6	4	5	2	0	2	12
3/14/1	5	30	6-13	1-5	1-2	0-3-3	2	1	0	0	3	14
AVG		93-31.0	13-30	2-10	12-15	16-5.3	10	9	4	0	6	40-13.3
	Oregon Stat	te										
1/11/1	5	26	2-4	1-2	2-3	0-3-3	4	0	1	0	0	7
1/30/1	5	32	3-10	0-2	2-2	0-9-9	1	2	1	0	0	8
AVG		58-29.0	5-14	1-4	4-5	12-6.0	5	2	2	0	0	15-7.5
	Stanford											
1/22/1	5	28	7-11	2-4	3-4	1-6-7	3	1	3	1	0	19
<u>3/7/15</u>		26	3-6	2-4	1-2	0-3-3	4	1	1	1	2	9
AVG		54-27.0	10-17	4-8	4-6	10-5.0	7	2	4	2	2	28-14.0
	UCLA											
2/21/1	5	32	1-9	0-3	5-7	4-6-10	2	1	3	0	0	7
3/13/1	5	35	4-12	3-6	4-6	3-6-9	0	3	1	2	1	15
AVG		67-33.5	5-21	3-9	9-13	19-9.5	2	4	4	2	1	22-11.0
	USC											
2/19/1	5	25	6-12	1-4	0-0	1-6-7	2	6	6	0	3	13
AVG		25-25.0	6-12	1-4	0-0	7-7.0	2	6	6	0	3	13-13.0
	Utah											
1/17/1	5	28	6-12	1-2	5-7	4-5-9	2	1	1	0	2	18
2/28/1	5	29	3-19	1-4	5-7	8-3-11	2	0	1	1	2	12
AVG		57-28.5	9-31	2-6	10-14	20-10.0	4	1	2	1	4	30-15.0
	Washington	1 I										
2/13/1	5	27	7-10	1-2	5-5	1-7-8		2	0	2	0	20
			7-10	1-2	5-5	8-8.0	2	2	0	2	0	20-20.0
	Washington	State										
2/15/1	5	17	3-7	0-2	1-2	1-2-3	3	1	1	0	1	7
AVG		17-17.0	3-7	0-2	1-2	3-3.0	3	1	1	0	1	7-7.0

MATT KORCHECK

	. .									_	-	
Date	Opponent		FG	3FG	FT	0-D-T	PF	A	то	В	S	PTS
	Arizona State						~	~	~	~		2
1/16/1		3	1-1	0-0	0-0	1-0-1	0	0	0	0	1	2
2/14/1	4	1	0-0	0-0	0-0	0-0-0	1	0	0	0	1	0
<u>1/4/15</u> AVG		1 5-1.7	<u>0-0</u> 1-1	<u>0-0</u>	0-0	<u>0-0-0</u> 1-0.3	0	0	0	0	0 2	0 2-0.7
AVG	California	5-1./	1-1	0-0	0-0	1-0.3		0	0	0	2	2-0.7
2/1/14	California	1	0-0	0-0	0-0	0-0-0	0	0	0	0	0	0
2/1/14	4	5	1-1	0-0	0-0	1-0-1	0	0	1	1	0	2
1/24/1		2	0-0	0-0	0-0	0-0-0	0	0	0	0	0	0
3/5/15		6	1-1	0-0	2-2	1-0-1	2	0	0	2	0	4
AVG		14-3.5	2-2	0-0	2-2	2-0.5	2	0	1	3	0	6-1.5
	Colorado	14 5.5		00		2 0.5	-	Ŭ	•	5	v	0 1.5
2/22/1	4	12	1-1	0-0	0-0	0-2-2	3	0	0	0	0	2
1/15/1		2	0-0	0-0	0-0	0-0-0	0	0	0	1	0	0
2/26/1	5	4	1-1	0-0	0-0	0-2-2	0	0	1	0	0	2
AVG		20-6.7	2-2	0-0	0-0	4-1.3	3	0	1	1	0	4-1.3
	Oregon											
3/8/14		1	0-0	0-0	0-0	0-1-1	1	0	0	0	0	0
1/28/1	5	3	1-1	0-0	0-0	0-0-0	1	1	0	1	0	2
<u>3/14/1</u>	5	3	0-0	0-0	0-0	0-1-1	0	0	0	0	0	0
AVG		7-2.3	1-1	0-0	0-0	2-0.7	2	1	0	1	0	2-0.7
	Oregon State	•										
2/9/14		5	0-0	0-0	2-4	2-0-2	0	0	1	0	0	2
3/5/14		1	0-0	0-0	0-0	0-0-0	1	0	0	0	0	0
1/30/1	5	1	0-0	0-0	0-0	0-0-0	0	0	0	0	0	0
AVG		7-2.3	0-0	0-0	2-4	2-0.7	1	0	1	0	0	2-0.7
	Stanford											
3/2/14	_	5	0-0	0-0	2-2	1-1-2	0	0	0	0	0	2
1/22/1	5	5	2-2	0-0	0-0	1-1-2	0	0	0	0	0	4
3/7/15		5	1-1	0-0	0-0	0-2-2	0	1	0	1	0	2
AVG	1166	15-5.0	3-3	0-0	2-2	6-2.0	0	1	0	1	0	8-2.7
2/10/1	USC	5	0.0			2 0 2	~	~	~	2		2
2/19/1 AVG	5	5-5.0	0-2 0-2	<u>0-0</u>	<u>2-2</u> 2-2	<u>2-0-2</u> 2-2.0	0 0	0 0	<u>0</u>	2 2	1	<u>2</u> 2-2.0
AVG	Utah	5-5.0	0-2	0-0	2-2	2-2.0	0	0	0	2		2-2.0
2/19/1		2	1-1	0-0	0-0	0-0-0	0	0	0	1	0	2
3/13/1		11	0-0	0-0	0-0	0-0-0	0	0	1	0	0	0
1/17/1		1	0-0	0-0	0-0	0-0-0	0	0	0	0	0	0
2/28/1		1	0-0	0-0	0-0	0-0-0	ő	0	0	0	0	0
AVG	5	15-3.8	1-1	0-0	0-0	4-1.0	ŏ	0	1	1	0	2-0.5
	Washington	15 510	• •				· ·	· ·		•	· ·	2 0.5
2/13/1		7	0-1	0-0	0-0	0-0-0	1	0	0	0	0	0
AVG		7-7.0	0-1	0-0	0-0	0-0.0	1	0	0	0	0	0-0.0
	Washington S						-	-	2	-	-	
1/2/14	J	5	0-0	0-0	0-0	0-2-2	2	0	0	1	0	0
2/15/1	5	8	1-2	0-0	0-0	0-1-1	3	0	0	0	0	2
AVG		13-6.5	1-2	0-0	0-0	3-1.5	5	0	0	1	0	2-1.0

TREY MASON

Date Opp	onent MIN	FG	3FG	FT	O-D-T	PF	Α	то	В	S	PTS
Arizo	ona State										
1/16/14	2	0-0	0-0	0-0	0-0-0	0	0	0	0	0	0
AVG	2-2.0	0-0	0-0	0-0	0-0.0	0	0	0	0	0	0-0.0
Calif	ornia										
2/26/14	1	0-0	0-0	0-0	0-0-0	0	0	0	0	0	0
AVG	1-1.0	0-0	0-0	0-0	0-0.0	0	0	0	0	0	0-0.0
Colo	rado										
<u>1/15/15</u>	1	0-0	0-0	0-0	0-0-0	0	0	0	0	0	0
AVG	1-1.0	0-0	0-0	0-0	0-0.0	0	0	0	0	0	0-0.0
Oreg	jon										
1/28/15	2	0-0	0-0	0-0	0-0-0	0	0	0	0	0	0
3/14/15	1	0-0	0-0	0-0	0-0-0	0	0	0	0	0	0
AVG	3-1.5	0-0	0-0	0-0	0-0.0	0	0	0	0	0	0-0.0
Oreg	on State										
2/9/14	1	0-0	0-0	0-0	0-0-0	1	0	0	0	0	0
1/30/15	1	1-1	1-1	0-0	0-1-1	0	0	0	0	0	3
AVG	2-1.0	1-1	1-1	0-0	1-0.5	1	0	0	0	0	3-1.5
Utah											
3/13/14	2	0-0	0-0	0-0	0-1-1	1	1	0	0	0	0
1/17/15	1	0-0	0-0	0-0	0-0-0	0	0	0	0	0	0
AVG	3-1.5	0-0	0-0	0-0	1-0.5	1	1	0	0	0	0-0.0
Wash	nington State										
1/2/14	4	0-0	0-0	0-0	0-1-1	0	1	0	0	0	0
AVG	4-4.0	0-0	0-0	0-0	1-1.0	0	1	0	0	0	0-0.0

T.J. McCONNELL

DateOpponentMINFGS FGFTO-D-TPFATOBSPTSArizona State1/16/14244.52.30.00.11.1362131012/14/152.63.61.20.00.11.1333011772/7/153.411.193.40.004.1544401772/7/153.411.193.40.00.1-120100213301772/7/152.82.54.59.140.00.1-120100213311000631.52000													
11/61/14 24 4-5 2.3 0.0 0-1-1 3 6 2 1 3 1 1 21/4/14 47 7.75 3.5 0.2 1.4-5 3 2 6 1 1 7 2/71/5 3.4 11-19 3.4 0-0 0-1-1 3 3 0 0 1 7 2/71/15 3.4 11-19 3.4 0-0 0.1-1 2 0 1 0 2 13 2/71/14 33 6-10 1.3 0-0 0.1-1 2 0 1 0 2 0	Date	Opponent	MIN	FG	3FG	FT	O-D-T	PF	Α	TO	В	S	PTS
21/4/14477.153.50.21.4.532611111/4/1526361.20.00.1.13301727/153411.193.40.04.1.544401727/153411.193.40.04.1.544401252011356-121.30.00.4.4201002132/26/14336-101.30.00.4.421000 <td></td>													
1/1/15 26 3-6 1-2 0-0 0-1-1 3 3 3 0 1 7 2/7/15 34 11-19 3-4 0-0 1-1-1 2 0 0 1 2 6 5 5 2/101 35 6-12 1-3 0-0 0-1-1 2 0 1 0 2 13 2/26/14 33 6-10 1-3 0-0 0-44 2 1 0 0 2 0 0 3/5/15 25 4-5 0-0 0-0 0 4 2 0 1 0 0 2 0 3/2/15 29 4-8 1-3 4-4 0-3.3 1 6 0 0 0 4 3/2/15 29 4-8 1-3 4-4 10-2.4 7 29 6 0 10 5 1/23/14 30 1-5 0-2 0-1 1-1.3 3 3 1 1 2 2 2/21/14 31 3-7 1-3 2.5 0 0 0 1-12 1 1.6 2 0 0 1 1 1 <td></td> <td></td> <td></td> <td></td> <td></td> <td></td> <td>- · ·</td> <td></td> <td></td> <td></td> <td></td> <td></td> <td></td>							- · ·						
2/1/153411-193-40-04-15444012AVG131-32.325-459-140-212.30131515152659-14.82/1/14356-121.30-00-142010021333<		4											
ANG131-32.825-459-140-212-30131515269-14.82/1/14336-101-30-00-1-120102132/26/14336-121-30-00-4426103131/24/15283-600-00-4421620063/5/15294-81-412-247296010311AVG150-30.02-413-34-412-247296010310122/21/14313-71-32-20-1-11.51.004911122111 </td <td></td>													
2/1/14 35 6-10 1-3 0-0 0-1-1 2 0 1 0 2 13 2/26/14 33 6-10 1-3 0-0 0-44 2 16 1 0 2 3 13 3/5/15 25 4-5 0-0 0-0 0-44 2 11 0 0 2 3 13 AVG 150-30.0 23-41 3-9 4-4 12-24 7 29 6 0 10 53-11.0 Colorado 133 3-7 1-3 2-2 0-1-1 1 10 0 4 9 3/2/14 31 3-7 1-3 2-2 0-1-1 1 10 0 0 1 12 2 2/22/14 31 3-7 1-7 2-3 0-0 0-7-7 1 6 2 0 0 1 21 1 1 0 0 1 10 2 1 1 1 2 1 1 1 1 2													
2/26/14 33 6-10 1-3 0-0 0-44 2 6 1 0 3 13 1/24/15 28 3-6 0-0 0-00 0-44 2 11 0 0 2 8 3/12/15 29 4-8 1-3 4-4 0-3-3 1 6 2 0 3 13 3/12/15 29 4.4 1-2-2.4 7 2 6 0 1.0 53-10.6 Colorado 1-5 0-2 0-1 1-2-3 3 3 1 1 0 0 4 9 3/14/14 30 3-7 1-3 2.2 0-1-1 1 1 6 2 0 0 1 122 1/55/15 33 3-9 7 2 0-1 0-1 1-3 3 3 1 0 0 0 0 1 10 12 1 12 12 1 12 3 1.3 3 1 0 0 0 0 <t< td=""><td></td><td></td><td></td><td></td><td></td><td></td><td></td><td></td><td></td><td></td><td></td><td></td><td></td></t<>													
1/24/15 28 3-6 0-0 0-0-0 0 6 6 2 0 0 6 2/5/15 29 4-5 0-0 0-4-4 2 11 0 0 2 8 2/12/15 29 4-8 1-3 4-4 12-34 7 29 6 0 10 53-10.6 Coloredo 1 3 3 3 3 1 1 2 2 2/21/4 31 3-7 1-3 2.2 0-1 1-2.3 3 3 1 1 2 2 2 2/21/4 31 3-7 1.3 2.2 0-0 1-2.3 1 6 2 0 0 8 2/26/15 26 3-6 0-0 0-1-2.3 3 3 1 0 0 6 3 3 1 1 0 1 21 1 1 1 1 1 1 1 1 1 1 1 1 1 1 1													
3/5/15254-50-00-00-4421000283/12/15294.81-34-40-3-31620113A/G150-30.023-413-94-412-2472960100101053-106Colorado11-2-3331110004492/22/14301-50-20-11-3-43316200111/15/15333-92-30-00-7-7162001212/26/15263-60-00-11-3-3331000632/26/15263-60-00-1-1333310001112/3/14374-71-20-10-3-3331001103/8/14374-71-20-10-3-3342001113/3/15349-141-12-21-4-5233101103/8/14358-130-00-1-14810110113/5/14305-80-21-23-													
3/12/15 29 4-8 1-3 4-4 0-3-3 1 6 2 0 1 1 1 AVG 150-30.0 23-41 39 4-4 12-24 7 29 6 0 10 53-10.6 1/23/14 30 1-5 0-2 0-1 1-2-3 3 3 1 1 2 2 2/22/14 31 3-7 1-3 2-2 0-1-1 1 3 5 0 0 1 122 2/22/15 26 3-6 0-0 0-0 1-2-3 1.6 2 0 1 12 1/15/15 33 3-9 2-3 0-0 0-1-2-3 3 3 1 0 0 6 3 3 1 <t< td=""><td></td><td>5</td><td></td><td></td><td></td><td></td><td></td><td></td><td></td><td></td><td></td><td></td><td></td></t<>		5											
AVG 150-30.0 23-41 3-9 4-4 12-24, 7 29 6 0 10 53-10.5 Colorado Colorado 0 1-53 3. 3 1 1 2 2 2/22/14 31 3.7 1-3 2.2 0-11 1.4 10 0.0 0 4 9 3/14/14 32 5.8 0.2 0.0 1.72.3 1 6 2 0 0 1.23 2/26/15 2.6 3.40 0.1 1.53 5.11 0.23 1.3 3.3 4 2.0 0 0 0 1.23 3/8/14 37 4.7 1.2 0.10 0.3.3 3 1 0 0 1 100 3/8/14 37 4.7 1.2 0.10 0.11 1.3 3.58 1.2 1.0 2.1 1.0 2.1 1.0 2.1 1.0 2.1 1.0 <th< td=""><td></td><td>5</td><td></td><td></td><td></td><td></td><td></td><td></td><td></td><td>-</td><td>-</td><td>-</td><td></td></th<>		5								-	-	-	
colspacecolspace1/23/14301.50.20.11.2.333311100493/14/14325.82.30.01.3.435001121/15/15333.92.30.00.7.71620262/26/15263.60.00.01.2.31620262/26/15263.60.00.01.2.316200572/26/15285.50.00.00.1.115001121/28/15349.141.12.21.4.5231001113/14/15335.82.20.00.1.1150001113/14/15335.80.21.23.3.6001141121.4.1121.4.1121.4.11121.4.11121.4.1121.4.11121.1.1													
222/14 31 3-7 1-3 2-2 0-1-1 1 10 0 0 4 9 3/14/14 32 5-8 2-3 0-0 1-7.4 3 5 0 0 1 12 1/15/15 33 3-9 2-3 0-0 0.7.7 1 6 2 0 2 6 AVG 152-30.4 15-35 5-11 2-3 18-36 9 30 5 1 0 0 0 6 3/14/14 36 2-9 2-6 0-0 2-1-1-3 3 3 1 0 1 0 1 1 1 0 1 0 1 1 1 0 1 0 1 1 1 0 1 1 1 0 1 1 1 0 1 1 1 0 0 0 1 1 1 1 1 1 1 1 1 1 1 1 1 1 1 1 1													
3/14/14 32 5-88 2-3 0-0 1-3-4 3 5 0 0 1 12 1/15/15 33 3-9 2-3 0-0 0-7-7 1 6 2 0 2 6 AVG 15-35 5-11 2-3 18-3.6 9 30 5 1 9 37.7.4 Oregon	.,, .	-					. = =	-	-			_	-
1/15/15 33 3-9 2-3 0-0 0-7-7 1 6 2 0 0 8 2/26/15 26 3-6 0-0 0-0 1-2-3 1 6 2 0 0 0 2 6 AVG 15230.4 1535 5-11 2-3 18-36 9 30 5 1 9 37.74 Oregon 2/6/14 36 2-9 2-6 0-0 2-1-3 3 3 1 0 0 0 0 1 21 3/8/14 37 4.7 1.2 0-1 0-3-3 3 4 0 0 1													
2/26/15 26 3-6 0-0 1-2-3 1 6 2 0 2 6 AVG 152-30.4 15-35 5-11 2.3 18-36 9 30 5 1 9 37-74 Oregon 2/6/14 36 2-9 2-6 0-0 2-1-3 3 3 4 2 1 0 0 6 3/8/14 37 4-7 1-2 0-1 0-3-3 3 4 2 1 0 1 1 2 1/8/15 38 5-5 0-0 0-0 0-1-1 1 5 0 0 1 2 5 5.1 0 0 1 2 5 5.1 1 3 3 4 4 1 2 5 5.1 1 3 3 3 1 0 2 1 1 3 3 4 1 1 1 1 3 3 3 3 3 3 3 3 3 3 3 3<								-		-	-	-	
AVG 152-30.4 15-35 5-11 2-3 18-3.6 9 30 5 1 9 377.4 Oregon 2/6/14 36 2-9 2-6 0.0 2-1-3 3 3 1 0 0 6 3/8/14 37 4-7 1-2 0-1 0-3-3 3 4 2 1 0 0 6 0 0 1 210 1/28/15 248 5-5 0-0 0-0 0-1-1 1 5 0 0 0 0 0 1 2 58-116 0/14/15 35 6-12 0-3 1-2 0-0 0-1-1 4 8 1 0 2 111 3/5/14 30 5-8 1-3 0-0 0-1-1 4 8 1 3 5-8 1/30/15 30 3-9 1-2 0-0 0-44 2 6 1 1 8													
Oregon 2/6/14 36 2-9 2-6 0-0 2-1-3 3 3 1 0 0 9 1/8/15 34 9-14 1-1 2-2 1-4-5 2 3 1 0 1 211 1/28/15 28 5-5 0-0 0-1-1 1 5 0 0 1 102 3/14/15 33 5-8 2-2 0-0 2-1-3 0 6 1 0 2 58-11.2 3/14/15 33 5-8 0-2 1-2 3-3-6 1 6 1 0 2 58-11.3 3/5/14 34 2-9 0-3 0-0 0-1-1 4 8 1 0 2 58-11.3 1/30/15 30 3-9 1-2 0-0 0-4 2 6 2 0 1 111 1/30/15 30 5-5 1-0 0 0													
3/8/14 37 4-7 1-2 0-1 0-3-3 3 4 2 1 0 9 1/8/15 34 9-14 1-1 2-2 1-4-5 2 3 1 0 1 101 3/14/15 33 5-8 2-2 0-0 0-1-1 1 5 0 0 0 1 10 3/14/15 33 5-8 2-2 0-0 2-1-3 0 6 0 0 0 12 AVG 168-33.6 25-43 6-11 2.3 15-30 9 21 4 4 8 1<0													
1/8/15 34 9-14 1-1 2-2 1-4-5 2 3 1 0 1 21 1/28/15 28 5-5 0-0 0-0 0-1-1 1 5 0 0 1 10 3/14/15 33 5-8 2-2 0-0 2-1-3 0 6 0 0 0 12 AVG 168-33.6 25-43 6-11 2.3 15-3.0 9 21 4 1 2 5-8-1.12 3/5/14 34 2-9 0-3 0-0 0-1-1 4 8 1 0 2 11 3/5/14 34 2-9 0-3 1-2 1-5-6 2 6 2 0 2 8 7 3/5/14 31 3-7 10 2-4 17.43 9 26 5 1 1 3 3-8.8 1/29/14 35 5-8 1-3 0-0 0-8-8 3 4 0 0 7 4 1 1 11 3/2													
1/28/15 28 5-5 0-0 0-0 0-1-1 1 5 0 0 1 10 3/14/15 33 5-8 2-2 0-0 2-1-3 0 6 0 0 1 12 AVG 168-33.6 25-43 6-11 2-3 15-30 9 21 4 0 2 58-11.6 Oregon State 2/9/14 30 5-8 0-2 1-2 3-3-6 1 6 1 0 2 11 3/5/14 34 2-9 0-3 0-0 0-1-1 4 8 1 0 2 13 1/30/15 30 3-9 1-2 0-0 0-44 2 6 1 1 8 3 4 0 0 1 111 3/2/14 32 5-8 1-3 0-0 0-8-8 3 4 0 0 1 111 3/2/14 32 5-7 0-0 0-4-8 3 4 2 0 1 111													
3/14/15 33 5-8 2-2 0-0 2-1-3 0 6 0 0 12 AVG 168-33.6 25-43 6-11 2-3 15-3.0 9 21 4 1 2 58-11.6 2/9/14 30 5-8 0-2 1-2 3-3-6 1 6 1 0 2 111 3/5/14 34 2-9 0-3 0-0 0-1-1 4 8 1 0 2 11 3/5/14 34 2-9 0-3 1-2 1-56 2 6 2 0 2 13 3/30/15 30 3-9 1-2 0-0 0-44 2 6 1 1 8 7 AVG 129-32.3 16-38 1-10 2-4 17-4.3 9 26 5 1 1 1 13 35-8.8 Stanford 122/14 35 5-8 1-3 0-0 0-8-8 3 4 0 0 1 11 3/2/14 32 <td></td> <td>-</td> <td></td> <td></td> <td></td> <td></td> <td></td> <td></td> <td></td> <td></td> <td>-</td> <td>-</td> <td></td>		-									-	-	
AVG 168-33.6 25-43 6-11 2-3 15-3.0 9 21 4 1 2 58-11.6 Oregon State .													
Oregon State 2/9/14 30 5-8 0-2 1-2 3-3-6 1 6 1 0 2 111 3/5/14 34 2-9 0-3 0-0 0-1-1 4 8 1 0 2 113 3/5/14 35 6-12 0-3 1-2 0-0 0-44 2 6 1 1 8 7 AVG 129-32.3 16-38 1-10 2-4 17-4.3 9 26 5 1 13 35-88 Stanford 129-32.3 16-38 1-3 0-0 0-8-8 3 4 0 0 1 111 3/2/14 32 5-10 0-1 4.4 1-1-2 3 4 0 0 2 14 1/2/14 32 5-10 0-1 4.12 10 1 10 1 10 3/15/14 32 2-5 1-2 0-3 <										-	-		
3/5/14 34 2-9 0-3 0-0 0-1-1 4 8 1 0 1 4 1/11/15 35 6-12 0-3 1-2 1-5-6 2 6 0 2 13 1/30/15 30 3-9 1-2 0-0 0-44 2 6 1 1 8 7 AVG 129-32.3 16-38 1-10 2.4 174.3 9 26 5 1 1 3 35-85 1/29/14 35 5-8 1-3 0-0 0-8-8 3 4 0 0 1 111 3/2/14 32 5-10 0-1 4.4 1-1-2 3 4 2 0 1 110 3/7/15 25 2.7 0-2 6-6 0-22 3 11 2 0 3 100 AVG 123-30.8 16-32 1-7 12-12 12-30 11 14 4 0 2 8 3/15/14 32 2-5 2-2 0-77 4 7 4 0 1 1 3/13/14 36 3-8 0-2 5-6 2-02 2													
1/11/15 35 6-12 0-3 1-2 1-5-6 2 6 2 0 2 13 1/30/15 30 3-9 1-2 0-0 0-4-4 2 6 1 1 8 7 AVG 129-32.3 16-38 1-10 2-4 17-43.9 9 26 5 1 13 35-88. Stamford 1/29/14 35 5-8 1-3 0-0 0-8-8 3 4 0 0 1 111 3/2/14 32 5-10 0-1 4-4 1-12 3 4 20 0 1 111 3/2/15 25 2-7 0-2 6-6 0-22 3 11 2 0 3 10 AVG 123-30.8 16-32 1-7 12-12 12-30 11 24 6 0 2 8 3/15/14 32 2-5 1-2 1-2 0-33 3 6 2 0 2 6 3 10 3/15/14 </td <td></td>													
1/30/15 30 3-9 1-2 0-0 0-4-4 2 6 1 1 8 7 AVG 129-32.3 16-38 1-10 2-4 17-4.3 9 26 5 1 1 3 35-8.8 1/29/14 35 5-8 1-3 0-0 0-8-8 3 4 0 0 1 111 3/2/14 32 5-10 0-1 4.4 1-1-2 3 4 0 0 1 111 3/2/15 31 4-7 0-1 2-2 0-00 2 5 2 0 3 100 AVG 123-30.8 16-32 1-7 12-12 12-30.0 11 24 6 0 7 45-11.3 MCLA 31 3-6 0-2 2-2 0-7-7 4 7 4 0 2 6 3/13/15 37 3-9 2-5 2-2 2-4-6		_							-		-		-
AVG 129-32.3 16-38 1-10 2.4 17-4.3 9 2.6 5 1 13 35-8.8 Stanford Stanford 35 5-8 1-3 0.00 0-8-8 3 4 0 0 1 11 32/14 32 5-10 0-1 2.4 0-10 2 5 2 0 1 110 3/2/15 31 4-7 0-1 2.2 0-00 2 5 2 0 1 10 3/7/15 25 2-7 0-2 6-6 0-22 3 11 2 0 3 10 AVG 123-30.8 16-32 1-7 12-12 12-12 13 3 6 2 1 11 10 2 6 VICLA 3 4.63 0-2 2-5 2-2 2-46 2 11 5 0 3 10 1 11 3/13/15<													
Stanford Stanford 1/29/14 35 5-8 1-3 0-0 0-8-8 3 4 0 0 1 111 3/2/14 32 5-10 0-1 44 1-12-2 3 4 2 0 2 14 1/22/15 31 4-7 0-1 2-2 0-0-0 2 5 2 0 3 100 AVG 123-30.8 16-32 1-7 12-12 12-30 11 24 6 0 7 45-11.3 UCLA 123-30.8 16-32 2-5 1-2 1-2.0 0-3-3 3 6 2 0 2 8 3/15/14 32 2-5 1-2 1-2 0-3-3 3 6 2 0 2 8 1/21/15 37 3-9 2-5 2-2 2-4-6 2 11 5 0 1 11 AVG 139-34.8 11-2 <td></td>													
1/29/14 35 5-8 1-3 0-0 0-8-8 3 4 0 0 1 111 3/2/14 32 5-10 0-1 4-4 1-1-2 3 4 2 0 2 14 1/22/15 31 4-7 0-1 2-2 0-0-0 2 5 2 0 1 10 3/7/15 25 2-7 0-2 6-6 0-2-2 3 11 2 0 3 10 AVG 123-30.8 16-32 1-7 12-12 12-30 11 24 6 0 7 45-11.3 UCLA	AVG		29-32.3	10-38	1-10	2-4	17-4.5	9	20	5	'	15	33-0.0
1/22/15 31 4-7 0-1 2-2 0-0-0 2 5 2 0 1 10 3/7/15 25 2-7 0-2 6-6 0-2-2 3 11 2 0 3 10 AVG 123-30.8 16-32 1-7 12-12 12-30.8 11 2 0 7 45-11.3 UCLA 1 34 3-6 0-2 2-2 0-7-7 4 7 4 0 2 8 3/15/14 32 2-5 1-2 1-2 0-3-3 3 6 2 0 3 10 3/15/14 32 2-5 2-2 2-4-6 2 11 5 0 3 10 AVG 139-34.8 11-28 3-11 10-12 18-4.5 11 29 12 0 8 35-8.8 USC 11/2/14 36 7-12 5-7 0-0 0-4-4 1 6 2 0 3 1 10 AVG 55-27.5 1	1/29/14		35	5-8	1-3	0-0	0-8-8	3	4	0	0	1	11
3/7/15 25 2-7 0-2 6-6 0-2-2 3 11 2 0 3 10 AVG 123-30.8 16-32 1-7 12-12 12-30.0 11 24 6 0 7 45-11.3 UCLA 12-12 12-30.0 11 24 6 0 0 2 8 3/15/14 32 2-5 1-2 0-3-3 3 6 2 0 1 111 3/15/15 36 3-8 0-2 5-6 2-0-2 2 5 1 0 1 111 3/13/15 37 3-9 2-5 2-2 2-46 2 11 5 0 3 10 AVG 139-34.8 11-28 3-11 10-12 18-45 11 29 12 0 8 3-88.8 USC 11 3 3 4 1-2 3-3 0-11<	3/2/14		32	5-10	0-1	4-4	1-1-2	3	4	2	0	2	14
AVG 123-30.8 16-32 1-7 12-12 12-30. 11 24 6 0 7 45-11.3 UCLA 4 7 4 0 2 8 3/15/14 32 2-5 1-2 0-3-3 3 6 2 0 2 6 2/17/15 36 3-8 0-2 5-6 2-0-2 2 5 1 0 1 111 3/13/15 37 3-9 2-5 2-2 2-4-6 2 11 5 0 3 10 AVG 139-34.8 11-28 3-11 10-12 18-45 11 29 12 0 8 358.8 USC 1 36 7.12 5.7 0-0 0-4.4 1 6 2 0 3 291 15 USC 1 3.3													
UCLA 1/9/14 34 3-6 0-2 2-2 0-7.7 4 7 4 0 2 8 3/15/14 32 2-5 1-2 1-2 0-3-3 3 6 2 0 2 6 2/21/15 36 3-8 0-2 5-6 2-02 2 5 1 0 1 11 3/13/15 37 3-9 2-5 2-2 2-4-6 2 11 5 0 3 10 AVG 139-34.8 11-28 3-11 10-12 184.5 11 29 0 8 35-8.8 USC 1 3 4 1 6 2 0 2 19 2/19/15 19 3-4 1-2 3-3 0-1-1 1 7 3 0 1 10 AVG 55-27.5 10-16 6-9 3-3 5-2.5 2 13 5 <td></td>													
1/9/14 34 3-6 0-2 2-2 0-7-7 4 7 4 0 2 8 3/15/14 32 2-5 1-2 1-2 0-3-3 3 6 2 0 2 6 2/21/15 36 3-8 0-2 5-6 2-02 2 5 1 0 1 11 3/13/15 37 3-9 2-5 2-2 2-4-6 2 11 5 0 3 10 AVG 139-34.8 11-28 3-11 10-12 18-4.5 11 29 12 0 8 35-8.8 USC 11 1 6 2.0 2 19 2/19/15 19 3-4 1-2 3-3 0-1-1 1 7 3 0 1 10 AVG 55-27.5 10-16 6-9 3-3 5-25 2 13 5 0 3 11 3/13/14 24 6-8 1-3 0-0 0-44 2 4 2	AVG		23-30.8	16-32	1-7	12-12	12-3.0	11	24	6	0	7	45-11.3
3/15/14 32 2-5 1-2 1-2 0-3-3 3 6 2 0 2 6 2/21/15 36 3-8 0-2 5-6 2-0-2 2 5 1 0 1 111 3/13/15 37 3-9 2-5 2-2 2-4-6 2 11 5 0 1 111 3/13/15 37 3-9 2-5 2-2 2-4-6 2 11 5 0 3 10 AVG 139-34.8 11-28 3-11 10-12 18.4.5 11 29 12 0 8 35-8.8 USC 11 36 7-12 5-7 0-0 0-4-4 1 6 2 0 1 10 2/19/15 19 3-4 1-2 3-3 0-1-1 1 7 3 0 1 10 AVG 55-27.5 10-16 6-9 3-3 5-2.5 2 13 5 0 3 11 1/26/14 36 2-9 1-5 0-0 1-3-4 3 4 4 0 1 5 2/19/14 40 5-13 0-2 1-2 <td>1/0/14</td> <td>UCLA</td> <td>24</td> <td>2.6</td> <td>0.2</td> <td>2.2</td> <td>077</td> <td>4</td> <td>7</td> <td>4</td> <td>0</td> <td>2</td> <td>0</td>	1/0/14	UCLA	24	2.6	0.2	2.2	077	4	7	4	0	2	0
2/2//15 36 3-8 0-2 5-6 2-0-2 2 5 1 0 1 11 3/13/15 37 3-9 2-5 2-2 2-4-6 2 1 5 0 3 10 AVG 139-34.8 11-28 3-11 10-12 18-45 1 29 12 0 8 35-8.8 USC 1 36 7-12 5-7 0-0 0-4+4 1 6 2 0 2 19 2/19/15 19 3-4 1-2 3-3 0-1-1 1 7 3 0 1 10 AVG 55-27.5 10-16 6-9 3-3 5-25 2 13 5 0 3 11 1/26/14 36 2-9 1-5 0-0 1-3-4 3 4 4 0 13 1/17/15 32 8-10 0-1 0-2 0-3-3 1 6 <td></td> <td>4</td> <td></td>		4											
3/13/15 37 3-9 2-5 2-2 2-4-6 2 11 5 0 3 10 AVG 139-34.8 11-28 3-11 10-12 184.5 11 29 12 0 8 35-8.8 USC 11/2/14 36 7-12 5-7 0-0 0-4-4 1 6 2 0 2 19 2/19/15 19 3-4 1-2 3-3 0-1-1 1 7 3 0 1 10 AVG 55-27.5 10-16 6-9 3-3 5-25 2 13 5 0 3 29-145 Utah 1 6 2.9 1-5 0-0 1-3-4 3 4 4 0 1 5 2/19/14 36 2-9 1-5 0-0 1-3-4 3 4 4 0 1 5 3/13/14 24 6-8 1-3 0-0 0-4													
USC 1/12/14 36 7-12 5-7 0-0 0-44 1 6 2 0 2 199 2/19/15 19 3-4 1-2 3-3 0-1-1 1 6 2 0 2 199 2/19/15 19 3-4 1-2 3-3 0-1-1 1 7 3 0 1 10 AVG 55-27.5 10-16 6-9 3-3 5-25.5 2 13 5 0 3 29-14.5 Utah	3/13/1	5	37	3-9	2-5	2-2	2-4-6	2	11	5	0	3	10
1/12/14 36 7-12 5-7 0-0 0-4-4 1 6 2 0 2 19 2/19/15 19 3-4 1-2 3-3 0-1-1 1 7 3 0 1 10 AVG 55-27.5 10-16 6-9 3-3 5-2.5 2 13 5 0 3 29-14.5 Utah 1 6 2.9 1-5 0-0 1-3-4 3 4 4 0 1 5 2/19/14 36 2-9 1-5 0-0 1-3-4 3 4 4 0 1 5 2/19/14 40 5-13 0-2 1-2 0-3-3 3 6 0 0 3 11 3/13/14 24 6-8 1-3 0-0 0-4-4 2 4 2 0 0 13 3/13/14 24 6-8 1-3 0-0 0-4-4 2 4 2 0 0 16 2/28/15 37 2-6 0-1 3-4 2-3-5 3 5 3 0 0 7 AVG 169-38. 23-46 2-12 4-8 1	AVG		39-34.8	11-28	3-11	10-12	18-4.5	11	29	12	0	8	35-8.8
2/19/15 19 3-4 1-2 3-3 0-1-1 1 7 3 0 1 10 AVG 55-27.5 10-16 6-9 3-3 5-2.5 2 13 5 0 3 29-14.5 Utah													
AVG 55-27.5 10-16 6-9 3-3 5-2.5 2 13 5 0 3 29-14.5 Utah 3 5-2.5 2 13 5 0 3 29-14.5 1/26/14 36 2-9 1-5 0-0 1-3-4 3 4 4 0 1 5 2/19/14 40 5-13 0-2 1-2 0-3-3 3 6 0 0 1 51 3/13/14 24 6-8 1-3 0-0 0-44 2 4 2 0 0 13 1/17/15 32 8-10 0-1 0-2 0-3-3 1 6 2 0 0 7 AVG 169-33.8 23-46 2-12 4-8 19-38 12 25 11 0 5 52-10.4 1/2/14 35 1-5 0-1													
Utah 1/26/14 36 2-9 1-5 0-0 1-34 3 4 4 0 1 5 2/19/14 40 5-13 0-2 0-12 0-33 3 6 0 0 1 5 2/19/14 40 5-13 0-2 0-33 3 6 0 0 3 11 3/13/14 24 6-8 1-3 0-0 0-44 2 4 2 0 1 16 2/28/15 37 2-6 0-1 3-4 2-35 3 5 3 0 0 7 AVG 169-33.8 2-46 2-12 A-8 19-38 12 25 11 0 5 52-10.4 1/4/14 35 1-5 0-1 2-2 0-5-5 1 10 3 0 1 4 4 2/13/15 31 4-7 0-1 2-2 0-5													
2/19/14 40 5-13 0-2 1-2 0-3-3 3 6 0 0 3 11 3/13/14 24 6-8 1-3 0-0 0-4-4 2 4 2 0 0 13 1/17/15 32 8-10 0-1 0-2 0-3-3 1 6 2 0 0 13 1/17/15 32 8-10 0-1 0-2 0-3-3 1 6 2 0 0 1 2/28/15 37 2-6 0-1 3-4 2-3-5 3 5 3 0 7 2 AVG 169-33.8 23-46 2-12 4-8 19-3.8 12 25 11 0 5 52-10.4 Washington 35 1-5 0-1 2-2 0-5-5 2 6 2 1 4 4 2/13/15 31 4-7 0-1 2-2 0-5-5 1 10 3 0 3 10 AVG 66-33.0 5-12 0-2 <td></td> <td></td> <td></td> <td></td> <td></td> <td></td> <td></td> <td>-</td> <td></td> <td>-</td> <td>-</td> <td>-</td> <td></td>								-		-	-	-	
3/13/14 24 6-8 1-3 0-0 0-4-4 2 4 2 0 0 13 1/17/15 32 8-10 0-1 0-2 0-3-3 1 6 2 0 1 16 2/28/15 37 2-6 0-1 3-4 2-3-5 3 5 3 0 0 7 AVG 169-33.8 23-46 2-12 4-8 19-38 12 25 11 0 5 52-10.4 Washington 1/4/14 35 1-5 0-1 2-2 0-5-5 2 6 2 1 4 4 2/13/15 31 4-7 0-1 2-2 0-5-5 1 10 3 0 3 10 AVG 66-33.0 5-12 0-2 4-4 10-5.0 3 16 5 1 7 14-7.0 Washington State 21-3-4 3 3	1/26/14	4			1-5	0-0	1-3-4		4	4			
1/17/15 32 8-10 0-1 0-2 0-3-3 1 6 2 0 1 16 2/28/15 37 2-6 0-1 3-4 2-3-5 3 5 3 0 0 7 AVG 169-33.8 23-46 2-12 4-8 19-3.8 12 25 11 0 5 52-10.4 Washington 1 4.7 0-1 2-2 0-5-5 2 6 2 1 4 4 2/13/15 31 4-7 0-1 2-2 0-5-5 1 10 3 0 3 10 AVG 66-33.0 5-12 0-2 4-4 10-5.0 3 16 5 1 7 14-7.0 1/2/14 24 3-6 0-3 2-2 1-3-4 3 3 2 0 2 8 1/2/14 24 3-6 0-3 2-2 1-3-4 3 3 2 0 2 8 2/15/15 29 6-11 2-3 0-0 0-5-5 1 8 3 0 4 14													
2/28/15 37 2-6 0-1 3-4 2-3-5 3 5 3 0 0 7 AVG 169-33.8 23-46 2-12 4-8 19-3.8 12 25 11 0 5 52-10.4 Washington 1/4/14 35 1-5 0-1 2-2 0-5-5 2 6 2 1 4 4 2/13/15 31 4-7 0-1 2-2 0-5-5 1 10 3 0 3 10 AVG 66-33.0 5-12 0-2 4-4 10-5.0 3 16 5 1 7 14-7.0 Washington State												-	
AVG 169-33.8 23-46 2-12 4-8 19-3.8 12 25 11 0 5 52-10.4 Washington 1/4/14 35 1-5 0-1 2-2 0-5-5 2 6 2 1 4 4 2/13/15 31 4-7 0-1 2-2 0-5-5 1 10 3 0 3 10 AVG 66-33.0 5-12 0-2 4-4 10-5.0 3 16 5 1 7 14-7.0 Washington State													
Washington 1/4/14 35 1-5 0-1 2-2 0-5-5 2 6 2 1 4 2/13/15 31 4-7 0-1 2-2 0-5-5 1 10 3 0 3 10 AVG 66-33.0 5-12 0-2 4-4 10-5.0 3 16 5 1 7 14-7.0 Washington State													
1/4/14 35 1-5 0-1 2-2 0-5-5 2 6 2 1 4 4 2/13/15 31 4-7 0-1 2-2 0-5-5 1 10 3 0 3 10 AVG 66-33.0 5-12 0-2 4-4 10-5.0 3 16 5 1 7 14-7.0 Washington State				23 43	2 12	40	12 5.0		25	••	v	5	52 10.4
AVG 66-33.0 5-12 0-2 4-4 10-5.0 3 16 5 1 7 14-7.0 Washington State		-											
Washington State 1/2/14 24 3-6 0-3 2-2 1-3-4 3 2 0 2 8 2/15/15 29 6-11 2-3 0-0 0-5-5 1 8 3 0 4 14											<u> </u>		
1/2/14 24 3-6 0-3 2-2 1-3-4 3 3 2 0 2 8 2/15/15 29 6-11 2-3 0-0 0-5-5 1 8 3 0 4 14	AVG			5-12	0-2	4-4	10-5.0	3	16	5	1	7	14-7.0
2/15/15 29 6-11 2-3 0-0 0-5-5 1 8 3 0 4 14	1/2/14	Washingto		36	0.2		134	2	3	n	^	n	0
		5											
								<u> </u>					

DREW MELLON

Date	Opponent	MIN	FG	3FG	FT	O-D-T	PF	Α	то	В	S	PTS
	Arizona State											
3/9/13		1	0-0	0-0	0-0	0-0-0	0	0	0	0	0	0
AVG		1-1.0	0-0	0-0	0-0	0-0.0	0	0	0	0	0	0-0.0
	California											
2/26/14		1	0-0	0-0	0-0	0-0-0	0	0	0	0	0	0
3/5/15		4	0-0	0-0	0-0	0-0-0	0	1	0	0	0	0
AVG		5-2.5	0-0	0-0	0-0	0-0.0	0	1	0	0	0	0-0.0
	Oregon											
1/28/15		1	0-0	0-0	0-0	0-0-0	0	0	0	0	0	0
3/14/15		2	0-0	0-0	0-0	0-0-0	0	0	0	0	0	0
AVG		3-1.5	0-0	0-0	0-0	0-0.0	0	0	0	0	0	0-0.0
	Oregon State											
1/30/15		1	0-0	0-0	0-0	0-0-0	0	1	0	0	0	0
AVG		1-1.0	0-0	0-0	0-0	0-0.0	0	1	0	0	0	0-0.0
	Stanford											
3/7/15		3	0-4	0-1	0-0	0-0-0	0	0	0	0	0	0
AVG		3-3.0	0-4	0-1	0-0	0-0.0	0	0	0	0	0	0-0.0
	USC											
1/26/13		2	0-0	0-0	0-0	0-0-0	0	0	0	0	0	0
<u>2/19/15</u>		2	0-1	0-1	0-0	0-0-0	0	0	0	0	0	0
AVG		4-2.0	0-1	0-1	0-0	0-0.0	0	0	0	0	0	0-0.0
	Utah											
<u>1/17/15</u>		1	0-0	0-0	0-0	0-0-0	0	0	0	0	0	0
AVG		1-1.0	0-0	0-0	0-0	0-0.0	0	0	0	0	0	0-0.0
	Washington											
2/13/15		1	0-0	0-0	0-0	0-0-0	0	0	0	0	0	0
AVG		1-1.0	0-0	0-0	0-0	0-0.0	0	0	0	0	0	0-0.0
	Washington S											
1 /26/12		1	0-0	0-0	0-0	0-0-0	1	0	0	0	0	0
1/2/14		3	0-0	0-0	0-0	0-0-0	0	1	0	0	0	0
2/15/15		2	0-1	0-0	0-0	0-1-1	0	0	0	0	0	0
AVG		6-2.0	0-1	0-0	0-0	1-0.3	1	1	0	0	0	0-0.0

ELLIOTT PITTS

Date	Opponent	MIN	FG	3FG	FT	O-D-T	PF	Α	TO	В	S	PTS
	Arizona Stat	e										
1/16/14		3	0-0	0-0	2-4	0-0-0	0	1	0	0	0	2
2/14/14	1	5	0-2	0-0	0-0	0-0-0	1	0	0	0	0	0
1/4/15		20	1-1	0-0	2-2	0-2-2	1	1	0	1	0	4
2/7/15		11	0-1	0-1	0-0	0-1-1	1	0	0	0	0	0
AVG	c	39-9.8	1-4	0-1	4-6	3-0.8	3	2	0	1	0	6-1.5
2/1/14	California	3	0-0	0-0	0-0	0-0-0	0	0	0	0	0	0
2/1/14 2/26/14	4	3 13	1-2	1-2	0-0	0-0-0	1	0	1	0	0	3
1/24/15		15	1-2	0-1	0-0	0-2-2	1	0	1	0	0	2
3/5/15)	6	1-3	0-1	0-0	1-0-1	0	0	0	0	0	2
3/12/15	5	15	1-1	0-0	0-0	1-0-1	2	1	1	0	1	2
AVG		52-10.4	4-8	1-4	0-0	4-0.8	4	1	3	0	1	9-1.8
	Colorado	52		• •			•	•		Ŭ	•	2 110
2/22/14		13	2-3	2-3	0-0	0-1-1	0	0	0	0	0	6
3/14/14	1	7	0-0	0-0	0-0	0-0-0	1	0	1	0	1	0
1/15/15	5	21	4-7	4-6	0-0	0-1-1	1	1	1	0	1	12
2/26/15	5	15	0-3	0-1	2-2	1-0-1	2	0	0	0	0	2
AVG		56-14.0	6-13	6-10	2-2	3-0.8	4	1	2	0	2	20-5.0
	Oregon											
2/6/14		12	1-3	1-3	0-0	1-2-3	0	0	0	0	0	3
3/8/14		12	1-1	0-0	0-0	0-2-2	1	0	1	0	1	2
1/8/15		11	0-2	0-2	0-0	0-0-0	3	1	1	0	0	0
1/28/15	5	12	1-3	1-2	0-0	0-1-1	1	0	0	0	1	3
3/14/15		14	1-3	1-3	0-0	0-1-1	2	0	1	0	1	3
AVG		61-12.2	4-12	3-10	0-0	7-1.4	7	1	3	0	3	11-2.2
	Oregon State											
2/9/14		14	0-3	0-3	0-0	0-3-3	0	0	0	0	0	0
3/5/14	_	10	0-0	0-0	0-0	0-0-0	0	0	0	0	0	0
1/11/15		17	1-4	0-3	2-3	0-2-2	1	0	0	0	1	4
1/30/15		16	2-4	1-3	1-1	1-0-1	0	2	0	0	0	6
AVG		57-14.3	3-11	1-9	3-4	6-1.5	1	2	0	0	1	10-2.5
3/2/14	Stanford	15	1.2	1-2	0.0	2-1-3	2	1	1	0	0	2
3/2/14	-	15 18	1-2 0-4	0-3	0-0 2-2	2-1-3 0-1-1	2	1	0	0	0	3 2
3/7/15	0	18 14	0-4 3-4	2-3	2-2 0-0	0-1-1	1	2	0	0	0	2
3/7/13 AVG		47-15.7	4-10	3-8	2-2	4-1.3	4	3	1	0	0	13-4.3
AVG	UCLA	47-15.7	4-10	2-0	2-2	4-1.5	4	2		0	0	15-4.5
3/15/14		5	1-2	1-2	0-0	0-0-0	0	0	0	0	0	3
2/21/15		12	1-4	0-2	0-0	2-1-3	1	0	Ő	õ	1	2
3/13/15		5	1-4	0-3	0-0	0-0-0	2	0	Ő	Ő	0	2
AVG		22-7.3	3-10	1-7	0-0	3-1.0	3	0	0	0	1	7-2.3
	USC											
2/19/15	5	20	1-4	1-2	0-0	3-0-3	2	0	1	0	0	3
AVG		20-20.0	1-4	1-2	0-0	3-3.0	2	0	1	0	0	3-3.0
	Utah											
2/19/14	1	13	0-2	0-1	0-0	1-1-2	2	0	0	0	0	0
3/13/14	1	16	1-2	0-1	0-0	1-0-1	1	1	0	0	0	2
1/17/15		23	1-3	0-2	0-0	0-1-1	2	0	0	0	0	2
2/28/15		10	0-1	0-1	2-2	0-0-0	3	0	0	0	0	2
AVG		62-12.4	2-8	0-5	2-2	4-1.0	8	1	0	0	0	6-1.5
	Washington										-	_
2/13/15		26	3-4	1-2	0-0	2-0-2	4	1	1	1	2	7
AVG		26-26.0	3-4	1-2	0-0	2-2.0	4	1	1	1	2	7-7.0
2/15/2	Washington			1 2	~ ~	0.2.2	~	~	^	~	~	2
2/15/15		25	1-3	1-3	0-0	0-3-3	2	0	0	0	0	3
AVG		25-25.0	1-3	1-3	0-0	3-3.0	2	0	0	0	0	3-3.0

DUSAN RISTIC

Date C	Opponent	MIN	FG	3FG	FT	O-D-T	PF	Α	то	В	S	PTS
A	rizona State											
1/4/15		11	4-6	0-0	1-2	2-3-5	2	0	0	0	0	9
2/7/15		3	0-0	0-0	0-0	0-0-0	2	0	0	0	0	0
AVG		14-7.0	4-6	0-0	1-2	5-2.5	4	0	0	0	0	9-4.5
	alifornia											
1/24/15		19	5-6	1-1	1-2	1-1-2	1	0	1	1	0	12
3/5/15		18	5-8	0-0	1-2	1-7-8	2	1	0	1	0	11
3/12/15		12	0-2	0-0	0-0	1-1-2	0	0	0	1	0	0
AVG		9-16.3	10-16	1-1	2-4	12-4.0	3	1	1	3	0	23-7.7
	olorado											
1/15/15		11	0-2	0-0	0-0	1-0-1	3	0	0	0	0	0
2/26/15		15	0-1	0-0	1-2	0-0-0	2	0	0	1	1	1
AVG		26-13.0	0-3	0-0	1-2	1-0.5	5	0	0	1	1	0-0.5
	Dregon											
1/8/15		6	1-3	0-0	0-0	0-3-3	1	0	1	0	0	2
1/28/15		13	3-3	1-1	2-3	1-4-5	1	1	0	0	0	9
<u>3/14/15</u>		7	2-2	0-0	2-2	2-1-3	0	0	1	0	0	6
AVG		26-8.7	6-8	1-1	4-5	11-3.7	2	1	2	0	0	17-5.7
	Oregon State											
1/11/15		4	0-0	0-0	0-0	0-0-0	1	0	0	0	0	0
<u>1/30/15</u>		8	0-0	0-0	0-0	0-1-1	1	0	2	0	0	0
AVG		12-6.0	0-0	0-0	0-0	1-0.5	2	0	2	0	0	0-0.0
	tanford						-	~	~	~	~	
1/22/15		11 7	0-1	0-0	0-0	0-2-2	5	0	0	0	0	0
<u>3/7/15</u> AVG		/ 18-9.0	<u>1-1</u> 1-2	0-0 0-0	2-4 2-4	0-1-1 3-1.5	4 9	0	0	0	0	4 4-2.0
	JCLA	18-9.0	1-2	0-0	2-4	3-1.5	9	0	0	0	0	4-2.0
2/21/15		11	4-4	0-0	4-4	1-2-3	0	0	0	1	0	12
3/13/15		4	0-0	0-0	4-4 0-0	0-0-0	1	0	0	0	0	0
AVG		15-7.5	4-4	0-0	4-4	3-1.5	1	0	0	1	0	12-6.0
	ISC	15-7.5	4-4	0-0	4-4	5-1.5		0	0		0	12-0.0
2/19/15	,5C	15	3-5	1-1	0-2	2-2-4	1	0	1	0	0	7
AVG	1	5-15.0	3-5	1-1	0-2	4-4.0	1	0	1	0	0	7-7.0
	Jtah '	5-15.0	5-5	1-1	0-2			0		0	0	7-7.0
1/17/15		12	2-3	0-0	0-0	2-3-5	1	0	0	1	0	4
2/28/15		3	0-1	0-0	0-0	0-1-1	1	0	0	0	0	0
AVG		15-7.5	2-4	0-0	0-0	6-3.0	2	0	0	1	0	4-2.0
			- 1			0 0.0	-	•	-	•	•	

KALEB TARCZEWSKI

	nt MIN	FG	3FG	FT	O-D-T	PF	А	то	в	s	PTS
Arizona St											
1/19/13	22	1-3	0-0	3-5	3-5-8	4	0	1	0	1	5
3/9/13	26	4-4	0-0	1-2	2-6-8	2	1	3	0	0	9
1/16/14	25	5-9	0-0	2-2	2-6-8	2	0	2	2	0	12
2/14/14	45	3-8	0-0	7-10	6-7-13	4	0	2	0	0	13
1/4/15	25	3-7	0-0	2-2	1-3-4	2	0	2	1	1	8
2/7/15	31	1-6	0-0	0-0	2-7-9	4	1	2	1	0	2
AVG	174-29.0	17-38	0-0	15-21	50-8.3	18	2	12	4	2	49-8.2
California											
2/10/13	16	2-2	0-0	2-3	1-1-2	1	0	2	2	0	6
2/1/14	35	3-8	0-0	12-12	1-5-6	2	1	0	1	0	18
2/26/14	29	7-9	0-0	2-2	0-3-3	2	1	1	1	0	16
1/24/15	20	3-6	0-0	4-4	1-2-3	3	0	2	0	1	10
3/5/15	22	5-9	0-0	4-11	3-5-8	1	0	0	0	0	14
<u>3/12/15</u>	24	1-6	0-0	2-2	1-6-7	2	0	0	0	0	4
AVG	146-24.3	21-40	0-0	26-34	29-4.8	11	2	5	4	1	68-11.3
Colorado											
1/3/13	23	4-7	0-0	2-4	2-2-4	1	0	0	1	0	10
2/14/13	21	2-5	0-0	2-2	2-4-6	4	0	1	0	0	6
3/14/13	23 26	2-4 3-4	0-0 0-0	0-0 1-2	2-3-5	3 2	0 2	0 0	0 1	0	4
1/23/14	26 26	3-4 5-7	0-0	3-5	3-5-8 1-5-6	4	2	3	1	0	7 13
2/22/14				3-5 1-2		4	0		0	0	5
3/14/14	26 25	2-4 5-7	0-0		2-5-7	3 4	0	6 2	0	0	5 14
1/15/15 <u>2/26/15</u>	23	6-8	0-0 0-0	4-6 2-2	1-1-2 3-0-3	4	0	2	0	0	14
AVG	193-24.1	29-46	0-0	15-23	41-5.1	24	4	14	3	0	73-9.1
Oregon	175 24.1	20 40		15 25	41 5.1	24	-	14	5	Ŭ	/ 5 /.1
1/10/13	21	2-6	0-0	0-0	1-5-6	0	0	0	1	0	4
2/6/14	36	4-9	0-0	4-5	5-2-7	2	1	2	1	0	12
3/8/14	31	5-8	0-0	2-4	3-2-5	3	0	4	0	0	12
1/8/15	28	5-7	0-0	1-2	2-8-10	1	Ő	1	õ	Ő	11
1/28/15	25	4-5	0-0	3-3	2-3-5	1	0	3	1	1	11
3/14/15	22	4-6	0-0	1-4	2-2-4	2	0	0	0	1	9
AVG	163-27.2	24-41	0-0	11-18	37-6.2	9	1	10	3	2	59-9.8
Oregon St	ate										
1/12/13	22	1-3	0-0	3-3	2-3-5	1	0	5	0	1	5
2/9/14	31	4-6	0-0	0-3	1-6-7	2	0	1	0	0	8
3/5/14	31	3-4	0-0	6-9	1-8-9	4	0	2	0	0	12
1/11/15	23	1-3	0-0	2-4	0-0-0	2	0	0	0	0	4
1/30/15	23	2-4	0-0	2-3	0-2-2	2	0	1	0	0	6
AVG	130-26.0	11-20	0-0	13-22	23-4.6	11	0	9	0	1	35-7.0
Stanford											
2/6/13	13	0-1	0-0	1-4	1-1-2	0	0	3	0	0	1
1/29/14	26	1-4	0-0	3-3	1-3-4	4	1	1	0	1	5
3/2/14	16	3-3	0-0	4-6	1-5-6	5	0	1	1	0	10
1/22/15	23	2-7	0-0	1-4	2-1-3	4	0	0	2	1	5
3/7/15	27	4-5	0-0	5-7	2-3-5	4	1	1	0 3	0	13
AVG	105-21.0			14-24	20-4.0	17	2	6		-	
		10-20	0-0						5	2	34-6.8
UCLA	15			0.0		2	0				
1/24/13	15	0-2	0-0	0-0	1-0-1	2	0	1	2	0	0
1/24/13 3/2/13	26	0-2 2-4	0-0 0-0	2-2	1-0-1 2-8-10	0	0	1 2	2 2	0 0	0 6
1/24/13 3/2/13 3/15/13	26 27	0-2 2-4 2-4	0-0 0-0 0-0	2-2 2-4	1-0-1 2-8-10 4-9-13	0 5	0 1	1 2 0	2 2 1	0 0 0	0 6 6
1/24/13 3/2/13 3/15/13 1/9/14	26 27 33	0-2 2-4 2-4 6-6	0-0 0-0 0-0 0-0	2-2 2-4 4-6	1-0-1 2-8-10 4-9-13 3-5-8	0 5 2	0 1 0	1 2 0 2	2 2 1	0 0 0 0	0 6 16
1/24/13 3/2/13 3/15/13 1/9/14 3/15/14	26 27 33 36	0-2 2-4 2-4 6-6 6-9	0-0 0-0 0-0 0-0 0-0	2-2 2-4 4-6 0-0	1-0-1 2-8-10 4-9-13 3-5-8 1-6-7	0 5 2 0	0 1 0 0	1 2 0 2 0	2 2 1 1 0	0 0 0 0	0 6 16 12
1/24/13 3/2/13 3/15/13 1/9/14 3/15/14 2/21/15	26 27 33 36 29	0-2 2-4 2-4 6-6 6-9 2-3	0-0 0-0 0-0 0-0 0-0 0-0	2-2 2-4 4-6 0-0 1-2	1-0-1 2-8-10 4-9-13 3-5-8 1-6-7 2-7-9	0 5 2 0 4	0 1 0 0 1	1 2 0 2 0 2	2 2 1 1 0 1	0 0 0 0 1	0 6 16 12 5
1/24/13 3/2/13 3/15/13 1/9/14 3/15/14	26 27 33 36	0-2 2-4 2-4 6-6 6-9	0-0 0-0 0-0 0-0 0-0	2-2 2-4 4-6 0-0	1-0-1 2-8-10 4-9-13 3-5-8 1-6-7	0 5 2 0	0 1 0 0	1 2 0 2 0	2 2 1 1 0	0 0 0 0	0 6 16 12
1/24/13 3/2/13 3/15/13 1/9/14 3/15/14 2/21/15 3/13/15	26 27 33 36 29 23	0-2 2-4 2-4 6-6 6-9 2-3 1-3	0-0 0-0 0-0 0-0 0-0 0-0 0-0	2-2 2-4 4-6 0-0 1-2 <u>3-6</u>	1-0-1 2-8-10 4-9-13 3-5-8 1-6-7 2-7-9 0-1-1	0 5 2 0 4 5	0 1 0 0 1 0	1 2 0 2 0 2 0	2 2 1 1 0 1 0	0 0 0 0 1 0	0 6 16 12 5 5
1/24/13 3/2/13 3/15/13 1/9/14 3/15/14 2/21/15 3/13/15 AVG	26 27 33 36 29 23	0-2 2-4 2-4 6-6 6-9 2-3 1-3	0-0 0-0 0-0 0-0 0-0 0-0 0-0	2-2 2-4 4-6 0-0 1-2 <u>3-6</u>	1-0-1 2-8-10 4-9-13 3-5-8 1-6-7 2-7-9 0-1-1	0 5 2 0 4 5	0 1 0 0 1 0	1 2 0 2 0 2 0 7 2	2 2 1 1 0 1 0	0 0 0 0 1 0	0 6 16 12 5 5
1/24/13 3/2/13 3/15/13 1/9/14 3/15/14 2/21/15 3/13/15 AVG USC	26 27 33 6 29 23 189-27.0	0-2 2-4 2-4 6-6 6-9 2-3 1-3 19-31	0-0 0-0 0-0 0-0 0-0 0-0 0-0 0-0	2-2 2-4 4-6 0-0 1-2 <u>3-6</u> 12-20	1-0-1 2-8-10 4-9-13 3-5-8 1-6-7 2-7-9 0-1-1 49-7.0	0 5 2 0 4 5 18	0 1 0 1 1 0 2	1 2 0 2 0 2 0 7	2 2 1 1 0 1 0 7	0 0 0 1 0 1	0 6 16 12 5 <u>5</u> 50-7.1
1/24/13 3/2/13 3/15/13 1/9/14 3/15/14 2/21/15 <u>3/13/15</u> AVG USC 1/26/13	26 27 33 6 29 23 189-27.0 22	0-2 2-4 2-4 6-6 6-9 2-3 1-3 19-31 3-7	0-0 0-0 0-0 0-0 0-0 0-0 0-0 0-0	2-2 2-4 4-6 0-0 1-2 <u>3-6</u> 12-20 4-7	1-0-1 2-8-10 4-9-13 3-5-8 1-6-7 2-7-9 0-1-1 49-7.0 3-4-7 2-6-8 0-5-5	0 5 2 0 4 5 18 2	0 1 0 1 0 2 0	1 2 0 2 0 2 0 7 2	2 2 1 1 0 1 0 7 0	0 0 0 1 0 1 1 1	0 6 16 12 5 5 5 50-7.1
1/24/13 3/2/13 3/15/13 1/9/14 3/15/14 2/21/15 3/13/15 AVG USC 1/26/13 2/27/13 1/12/14 2/19/15	26 27 33 36 29 23 189-27.0 22 25 32 21	0-2 2-4 2-4 6-6 6-9 2-3 1-3 19-31 3-7 2-6 1-1 6-11	0-0 0-0 0-0 0-0 0-0 0-0 0-0 0-0 0-0 0-0	2-2 2-4 4-6 0-0 1-2 <u>3-6</u> 12-20 4-7 4-4 0-0 <u>3-5</u>	1-0-1 2-8-10 4-9-13 3-5-8 1-6-7 2-7-9 0-1-1 49-7.0 3-4-7 2-6-8 0-5-5 5-4-9	0 5 2 0 4 5 18 2 5 3 4	0 1 0 1 0 2 0 1 0 1 0 1	1 2 0 2 0 2 0 7 7 2 2 1 3	2 2 1 1 0 1 0 7 7 0 0 1 1	0 0 0 1 0 1 1 1 1 0 0	0 6 16 12 5 5 5 5 -7.1 10 8 2 15
1/24/13 3/2/13 3/15/13 1/9/14 3/15/14 2/21/15 3/13/15 AVG USC 1/26/13 2/27/13 1/12/14 2/19/15 AVG	26 27 33 36 29 23 189-27.0 22 25 32	0-2 2-4 2-4 6-6 6-9 2-3 1-3 19-31 3-7 2-6 1-1	0-0 0-0 0-0 0-0 0-0 0-0 0-0 0-0 0-0 0-0	2-2 2-4 4-6 0-0 1-2 <u>3-6</u> 12-20 4-7 4-4 0-0	1-0-1 2-8-10 4-9-13 3-5-8 1-6-7 2-7-9 0-1-1 49-7.0 3-4-7 2-6-8 0-5-5	0 5 2 0 4 5 18 2 5 3	0 1 0 1 0 2 0 1 0	1 2 0 2 0 2 0 7 2 2 2 1	2 2 1 1 0 1 0 7 0 0 1	0 0 0 1 0 1 1 1 1 0	0 6 16 12 5 5 5 5 5 7 5 7 7.1
1/24/13 3/2/13 3/15/13 1/9/14 3/15/14 2/21/15 3/13/15 AVG USC 1/26/13 2/27/13 1/12/14 2/19/15 AVG Utah	26 27 33 6 29 23 189-27.0 22 25 32 21 100-25.0	0-2 2-4 6-6 6-9 2-3 1-3 19-31 3-7 2-6 1-1 6-11 12-25	0-0 0-0 0-0 0-0 0-0 0-0 0-0 0-0 0-0 0-0	2-2 2-4 4-6 0-0 1-2 3-6 12-20 4-7 4-4 0-0 3-5 11-16	1-0-1 2-8-10 4-9-13 3-5-8 1-6-7 2-7-9 0-1-1 49-7.0 3-4-7 2-6-8 0-5-5 5-4-9 20-7.3	0 5 2 0 4 5 18 2 5 3 4 14	0 1 0 1 0 2 0 1 0 1 0 1 2 2	1 2 0 2 0 7 2 2 2 1 3 8	2 2 1 1 0 1 0 7 7 0 0 1 1 1 2	0 0 0 1 1 1 1 1 0 0 2	0 6 16 12 5 5 5 5 7 5 7 7.1 10 8 8 2 15 35-8.8
1/24/13 3/2/13 3/15/13 1/9/14 3/15/14 2/21/15 3/13/15 AVG USC 1/26/13 2/27/13 1/12/14 2/19/15 AVG Utah 1/5/13	26 27 33 36 29 23 189-27.0 22 25 32 21 100-25.0 25	0-2 2-4 6-6 9-23 1-3 19-31 3-7 2-6 1-1 6-11 12-25 2-8	0-0 0-0 0-0 0-0 0-0 0-0 0-0 0-0 0-0 0-0	2-2 2-4 4-6 0-0 1-2 <u>3-6</u> 12-20 4-7 4-4 0-0 <u>3-5</u> 11-16 0-0	1-0-1 2-8-10 4-9-13 3-5-8 1-6-7 2-7-9 0-1-1 49-7.0 3-4-7 2-6-8 0-5-5 5-4-9 20-7.3 7-2-9	0 5 2 0 4 5 18 2 5 3 4 14 2	0 1 0 1 2 0 1 0 1 0 1 2 0 1 0	1 2 0 2 0 7 2 2 2 1 3 8 8 2	2 2 1 1 0 1 0 7 7 0 0 1 1 1 2 1	0 0 0 1 0 1 1 1 1 0 0 2 0	0 6 16 12 5 5 50-7.1 10 8 2 15 35-8.8 4
1/24/13 3/2/13 3/15/13 1/9/14 3/15/14 2/21/15 3/13/15 AVG USC 1/26/13 2/27/13 1/12/14 2/19/15 AVG Utah 1/5/13 2/27/13	26 27 33 29 23 189-27.0 22 25 32 21 100-25.0 25 18	0-2 2-4 2-4 6-6 6-9 2-3 1-3 19-31 3-7 2-6 1-1 6-11 12-25 2-8 4-5	0-0 0-0 0-0 0-0 0-0 0-0 0-0 0-0 0-0 0-0	2-2 2-4 4-6 0-0 1-2 <u>3-6</u> 12-20 4-7 4-4 0-0 <u>3-5</u> 11-16 0-0 1-2	1-0-1 2-8-10 4-9-13 3-5-8 1-6-7 2-7-9 2-7-9 3-4-7 49-7.0 3-4-7 2-6-8 0-5-5 5-4-9 20-7.3 7-2-9 2-2-4	0 5 2 0 4 5 18 2 5 3 4 14 2 0	0 1 0 1 2 0 1 0 1 0 1 2 0 0 0 0	1 2 0 2 0 7 7 2 2 1 3 8 8 2 1	2 2 1 1 0 1 0 7 7 0 0 1 1 1 2 1 1	0 0 0 1 0 1 1 1 1 0 0 2 0 0	0 6 16 12 5 5 50-7.1 10 8 8 2 15 35-8.8 4 9
1/24/13 3/2/13 3/15/13 1/9/14 3/15/14 2/21/15 3/13/15 AVG USC 1/26/13 2/27/13 1/12/14 2/19/15 AVG Utah 1/5/13 2/17/13 1/26/14	26 27 33 36 29 23 189-27.0 22 25 32 21 100-25.0 25 18 27	0-2 2-4 2-4 6-6 6-9 2-3 1-3 19-31 3-7 2-6 1-1 6-11 12-25 2-8 4-5 1-1	0-0 0-0 0-0 0-0 0-0 0-0 0-0 0-0 0-0 0-0	2-2 2-4 4-6 0-0 1-2 <u>3-6</u> 12-20 4-7 4-4 4-0 0 <u>3-5</u> 11-16 0-0 1-2 2-2	1-0-1 2-8-10 4-9-13 3-5-8 1-6-7 2-7-9 0-1-1 49-7.0 3-4-7 2-6-8 0-5-5 5-4-9 20-7.3 7-2-9 2-2-4 1-2-3	0 5 2 0 4 5 18 2 5 3 4 14 2 0 1	0 1 0 1 0 2 0 1 0 1 0 1 2 0 0 0 0 0 0	1 2 0 2 0 7 7 2 2 2 1 3 3 8 8 2 1 1	2 2 1 1 0 1 0 7 7 0 0 0 1 1 1 2 1 1 0	0 0 0 1 0 1 1 1 1 0 0 0 2 0 0 0	0 6 16 12 5 5 50-7.1 10 8 2 15 35-8.8 4 9 4
1/24/13 3/2/13 3/15/13 1/9/14 3/15/14 2/17/15 3/13/15 AVG USC 1/26/13 2/27/13 1/12/14 2/19/15 AVG Utah 1/5/13 2/17/13 1/26/14 2/19/14	26 27 33 36 29 23 189-27.0 22 25 32 21 100-25.0 25 18 27 7 40	0-2 2-4 6-6 6-9 2-3 1-3 19-31 3-7 2-6 1-1 1-1 12-25 2-8 4-5 1-1 2-5	0-0 0-0 0-0 0-0 0-0 0-0 0-0 0-0 0-0 0-0	2-2 2-4 4-6 0-0 1-2 3-6 12-20 4-7 4-7 4-7 4-7 0-0 3-5 11-16 0-0 1-2 2-2 4-4	1-0-1 2-8-10 4-9-13 3-5-8 1-6-7 2-7-9 0-1-1 49-7.0 3-4-7 2-6-8 0-5-5 5-4-9 20-7.3 7-2-9 2-2-4 1-2-3 4-6-10	0 5 2 0 4 5 7 8 7 8 7 8 7 8 7 8 7 8 7 8 7 8 7 8 7	0 1 0 2 0 1 0 1 0 1 0 1 2 0 0 0 0 0 0	1 2 0 2 0 2 0 7 7 7 2 2 1 3 8 8 2 1 1 2	2 2 1 1 0 1 0 7 7 0 0 0 1 1 1 2 1 1 0 3	0 0 0 0 1 0 1 1 1 1 1 1 0 0 2 2 0 0 0 0	0 6 16 12 5 5 50-7.1 10 8 2 15 35-8.8 4 9 4 9 4 8
1/24/13 3/2/13 3/15/13 1/9/14 3/15/14 2/21/15 3/13/15 AVG USC 1/26/13 2/27/13 1/12/14 2/19/15 AVG Utah 1/5/13 2/17/13 1/26/14 2/19/14 3/13/14	26 27 33 36 29 23 189-27.0 189-27.0 100-25.0 25 18 27 40 40 23	0-2 2-4 6-6 6-9 2-3 19-31 19-31 3-7 2-6 1-1 6-11 12-25 2-8 4-5 1-1 2-8 4-5 1-1 2-5 3-5	0-0 0-0 0-0 0-0 0-0 0-0 0-0 0-0 0-0 0-0	2-2 2-4 4-6 0-0 1-2 <u>3-6</u> 12-20 4-7 4-4 0-0 <u>3-5</u> 11-16 0-0 1-2 2-2 2-2 4-4 3-4	1-0-1 2-8-10 4-9-13 3-5-8 1-6-7 2-7-9 0-1-1 49-7.0 3-4-7 2-6-8 0-5-5 5-4-9 20-7.3 7-2-9 2-2-4 1-2-3 4-6-10 1-4-5	0 5 2 0 4 5 7 8 7 8 7 8 7 8 7 8 7 8 7 8 7 8 7 8 7	0 1 0 2 2 0 1 0 1 0 1 0 1 2 0 0 0 0 0 0	1 2 0 2 0 2 0 7 7 2 2 1 3 8 8 2 1 1 2 1	2 2 1 1 0 1 0 7 7 0 0 1 1 2 1 1 0 3 0	0 0 0 0 1 0 1 1 1 1 1 1 0 0 2 2 0 0 0 0	0 6 16 12 5 5 50-7.1 10 8 2 15 35-8.8 4 9 4 8 9
1/24/13 3/2/13 3/15/13 1/9/14 3/15/14 2/21/15 3/13/15 AVG USC 1/26/13 2/27/13 1/12/14 2/19/15 AVG Utah 1/5/13 2/17/13 1/26/14 2/19/14 3/13/14 1/17/15	26 27 33 36 29 23 189-27.0 189-27.0 22 21 100-25.0 18 25 18 27 40 23 26	0-2 2-4 6-6 6-9 2-3 19-31 3-7 2-6 1-1 6-11 12-25 2-8 4-5 1-1 2-5 3-5 2-6	0-0 0-0 0-0 0-0 0-0 0-0 0-0 0-0 0-0 0-0	2-2 2-4 4-6 0-0 1-2 <u>3-6</u> 12-20 4-7 4-4 0-0 <u>3-5</u> 11-16 0-0 1-2 2-2 2-2 4-4 3-4 3-4 3-4	1-0-1 2-8-10 4-9-13 3-5-8 1-6-7 2-7-9 0-1-1 49-7.0 3-4-7 2-6-8 0-5-5 5-4-9 20-7.3 7-2-9 2-2-4 1-2-3 4-6-10 1-4-5 3-2-5	0 5 2 0 4 5 18 2 5 3 4 14 2 0 1 1 2 1 5	0 1 0 1 0 2 0 1 0 1 0 1 2 0 0 0 0 0 0 0	1 2 0 2 0 2 0 7 7 2 2 1 3 8 8 2 1 1 2 1 2	2 2 1 1 0 1 0 7 7 0 0 1 1 1 2 1 1 0 3 0 0	0 0 0 1 1 1 1 1 0 0 2 0 0 0 0 0 0 1	0 6 6 16 12 5 5 5 0-7.1 10 8 2 5 35-8.8 4 9 4 4 8 9 4 4 8 9 7
1/24/13 3/2/13 3/15/13 1/9/14 3/15/14 2/21/15 3/13/15 AVG USC 1/26/13 2/27/13 1/12/14 2/19/15 AVG Utah 1/5/13 2/17/13 1/26/14 2/19/14 3/13/14 1/17/15 2/28/15	26 27 33 36 29 23 189-27.0 22 25 32 21 100-25.0 25 18 27 40 23 26 33	0-2 2-4 6-6 6-9 2-3 1-3 19-31 3-7 2-6 1-1 6-11 6-11 12-25 3-5 3-5 3-5 3-5 3-6 3-4	0-0 0-0 0-0 0-0 0-0 0-0 0-0 0-0	2-2 2-4 4-6 0-0 1-2 3-6 12-20 4-7 4-4 4-7 4-4 0-0 3-5 11-16 0-0 1-2 2-2 4-4 3-4 3-4 3-4 7-9	1-0-1 2-8-10 4-9-13 3-5-8 1-6-7 2-7-9 0-1-1 49-7.0 3-4-7 2-6-8 0-5-5 5-4-9 20-7.3 7-2-9 2-2-4 1-2-3 4-6-10 1-4-5 3-2-5 3-2-5 3-2-5 5-2-1-5-6	0 5 2 0 4 5 7 8 2 5 3 4 18 2 6 1 1 2 0 1 2 1 5 4	0 1 0 1 0 2 0 1 0 1 0 1 2 0 0 0 0 0 0 0	1 2 0 2 0 2 0 7 7 2 2 1 3 8 8 2 1 1 2 1 2 1 2	2 2 1 1 0 1 0 7 7 0 0 0 1 1 1 2 1 1 0 3 0 0 0 1	0 0 0 1 1 1 1 1 0 0 0 0 0 0 0 0 0 0 0 0	0 6 16 2 5 5 50-7.1 10 8 2 5 50-7.1 10 8 2 5 35-8.8 4 9 4 4 8 9 4 4 8 9 7 7 13
1/24/13 3/2/13 3/15/13 1/9/14 3/15/14 2/21/15 3/13/15 AVG USC 1/26/13 2/27/13 1/12/14 2/19/15 AVG Utah 1/5/13 2/17/13 1/26/14 2/19/14 3/13/14 1/17/15 2/28/15 AVG	26 27 33 36 29 23 189-27.0 22 32 21 100-25.0 25 18 27 40 23 26 33 3 192-27.4	0-2 2-4 6-6 6-9 2-3 19-31 3-7 2-6 1-1 6-11 12-25 2-8 4-5 1-1 2-5 3-5 2-6	0-0 0-0 0-0 0-0 0-0 0-0 0-0 0-0 0-0 0-0	2-2 2-4 4-6 0-0 1-2 <u>3-6</u> 12-20 4-7 4-4 0-0 <u>3-5</u> 11-16 0-0 1-2 2-2 2-2 4-4 3-4 3-4 3-4	1-0-1 2-8-10 4-9-13 3-5-8 1-6-7 2-7-9 0-1-1 49-7.0 3-4-7 2-6-8 0-5-5 5-4-9 20-7.3 7-2-9 2-2-4 1-2-3 4-6-10 1-4-5 3-2-5	0 5 2 0 4 5 18 2 5 3 4 14 2 0 1 1 2 1 5	0 1 0 1 0 2 0 1 0 1 0 1 2 0 0 0 0 0 0 0	1 2 0 2 0 2 0 7 7 2 2 1 3 8 8 2 1 1 2 1 2	2 2 1 1 0 1 0 7 7 0 0 1 1 1 2 1 1 0 3 0 0	0 0 0 1 1 1 1 1 0 0 2 0 0 0 0 0 0 1	0 6 6 16 12 5 5 5 0-7.1 10 8 2 5 35-8.8 4 9 4 4 8 9 4 4 8 9 7
1/24/13 3/2/13 3/15/13 1/9/14 3/15/14 2/21/15 3/13/15 AVG USC 1/26/13 2/27/13 1/12/14 2/19/15 AVG Utah 1/5/13 1/26/14 2/17/13 1/26/14 2/19/14 3/13/14 1/17/15 2/28/15 AVG Washingto	26 27 33 36 29 23 189-27.0 22 25 32 21 100-25.0 25 18 27 40 23 26 33 192-27.4 20 33	0-2 2-4 2-4 6-6 6-9 2-3 19-31 3-7 2-6 1-1 6-11 12-25 2-8 4-5 1-1 2-5 3-5 2-6 3-4 17-34	0-0 0-0 0-0 0-0 0-0 0-0 0-0 0-0 0-0 0-0	2-2 2-4 4-6 0-0 1-2 3-6 12-20 4-7 4-4 0-0 3-5 11-16 0-0 1-2 2-2 2-2 4-4 3-4 3-4 3-4 3-4 7-9 20-25	1-0-1 2-8-10 4-9-13 3-5-8 1-6-7 2-7-9 0-1-1 49-7.0 3-4-7 2-6-8 0-5-5 5-4-9 20-7.3 7-2-9 2-2-4 1-2-3 4-6-10 1-4-5 3-2-5 1-5-6 42-6.0	0 5 2 0 4 5 5 3 4 2 5 3 4 14 2 0 1 2 1 5 4 4 15	0 1 0 1 2 0 1 0 1 0 1 2 0 0 0 0 0 0 0 0 0 0 0 0 0	1 2 0 2 0 2 0 7 7 2 2 2 1 3 8 8 2 1 1 2 1 2 1 2 1 2 1 2 1 2 1 2 1 2	2 2 1 1 0 1 0 7 7 0 0 1 1 2 1 1 0 3 0 0 1 1 6	0 0 0 1 0 1 1 1 1 1 0 0 2 0 0 0 0 0 0 0	0 6 6 5 5 50-7.1 10 8 2 5 50-7.1 10 8 2 5 55-8.8 4 9 4 8 9 4 4 8 9 7 7 13 55-77.7
1/24/13 3/2/13 3/15/13 1/9/14 3/15/14 2/21/15 3/13/15 AVG USC 1/26/13 2/27/13 1/12/14 2/17/13 1/22/14 2/17/13 1/26/14 2/17/13 1/26/14 2/19/14 3/13/14 1/17/15 2/28/15 AVG Washingto 1/31/13	26 27 33 36 29 23 189-27.0 22 25 32 21 100-25.0 25 8 27 40 23 26 33 192-27.4 on 29	0-2 2-4 2-4 6-6 6-9 2-3 1-3 19-31 3-7 2-6 1-1 6-11 6-11 12-25 3-5 1-1 2-5 3-5 2-6 3-4 17-34 2-5	0-0 0-0 0-0 0-0 0-0 0-0 0-0 0-0 0-0 0-0	2-2 2-4 4-6 0-0 1-2 3-6 12-20 4-7 4-4 0-0 <u>3-5</u> 11-16 0-0 1-2 2-2 2-2 2-2 2-2 2-2 4-4 3-4 3-4 3-4 7-9 20-25 6-7	1-0-1 2-8-10 4-9-13 3-5-8 1-6-7 2-7-9 0-1-1 49-7.0 3-4-7 2-6-8 0-5-5 5-4-9 20-7.3 7-2-9 20-7.3 7-2-9 20-7.3 7-2-9 2-2-4 1-2-3 4-6-10 1-4-5 3-2-5 1-5-6 42-6.0 3-5-8	0 5 2 0 4 5 3 3 4 18 2 5 3 4 14 2 0 1 2 1 5 4 15 5 5	0 1 0 2 0 1 0 1 0 1 0 0 0 0 0 0 0 0 0 0	1 2 0 2 0 2 2 0 7 7 2 2 2 1 3 8 8 2 1 1 2 1 2 1 2 1 2 1 2 1 2 2 1 3 8 8 2 1 2 1 2 2 2 2 2 2 2 2 2 2 0 2 2 0 2 2 0 2 2 0 2 2 0 2 0 2 0 2 0 2 0 2 0 2 0 2 0 2 0 2 0 2 0 2 0 2 0 0 2 0 0 2 0 0 2 0 0 2 0 0 2 0 0 2 0 0 2 0 0 2 0 0 2 0 0 2 0 0 2 0 0 2 0 0 2 0 0 2 0 0 2 0 0 0 2 0 0 0 2 0 0 0 2 0	2 2 1 1 0 1 0 7 7 0 0 1 1 2 1 1 0 3 0 0 1 1 6 0	0 0 0 1 1 1 1 1 1 0 0 2 0 0 0 0 0 0 0 0	0 6 6 16 12 5 5 5 0-7.1 10 8 2 5 5 0-7.1 10 8 35-8.8 4 9 4 4 8 9 7 7 13 54-7.7 10
1/24/13 3/2/13 3/15/13 1/9/14 3/15/14 2/21/15 3/13/15 AVG USC 1/26/13 2/27/13 1/12/14 2/19/15 AVG Utah 1/5/13 2/17/13 1/26/14 2/17/13 1/26/14 2/17/13 1/26/14 2/17/13 1/26/14 2/17/13 1/26/14 2/17/15 2/17/15 3/13/14 1/17/15 2/28/15 AVG Washingto 1/31/13 2/20/13	26 27 33 36 29 23 189-27.0 22 25 32 21 100-25.0 25 18 27 40 23 26 33 192-27.4 20 33	0-2 2-4 2-4 6-6 9-3 19-31 3-7 2-6 1-1 6-11 12-25 2-8 4-5 1-1 2-5 3-5 2-6 3-4 17-34 2-5 4-6	0-0 0-0 0-0 0-0 0-0 0-0 0-0 0-0 0-0 0-0	2-2 2-4 4-6 0-0 1-2 3-6 12-20 4-7 4-7 4-4 0-0 <u>3-5</u> 11-16 0-0 1-2 2-2 4-4 3-4 3-4 3-4 3-4 3-4 3-4 3-4 3-4 3-4	1-0-1 2-8-10 4-9-13 3-5-8 1-6-7-9 0-1-1 49-7.0 3-4-7 2-6-8 0-5-5 5-4-9 20-7.3 7-2-9 2-2-4 1-2-3 4-6-10 1-4-5 3-2-5 3-2-5 42-6.0 3-5-8 3-5-8 3-5-8	0 5 2 0 4 5 5 3 4 2 5 3 4 14 2 0 1 2 1 5 4 4 15	0 1 0 1 2 0 1 0 1 0 1 2 0 0 0 0 0 0 0 0 0 0 0 0 0	1 2 0 2 0 2 0 7 7 2 2 2 1 3 8 8 2 1 1 2 1 2 1 2 1 2 1 2 1 2 1 2 1 2	2 2 1 1 0 1 0 7 7 0 0 1 1 2 1 1 0 3 0 0 1 1 6	0 0 0 1 0 1 1 1 1 1 0 0 2 0 0 0 0 0 0 0	0 6 6 16 12 5 5 50-7.1 10 8 2 15 35-8.8 4 9 9 4 4 8 9 7 7 13 54-7.7 10 10
1/24/13 3/2/13 3/15/13 1/9/14 3/15/14 2/21/15 3/13/15 AVG USC 1/26/13 2/27/13 1/12/14 2/17/13 1/22/14 2/17/13 1/26/14 2/17/13 1/26/14 2/19/14 3/13/14 1/17/15 2/28/15 AVG Washingto 1/31/13	26 27 33 36 29 23 189-27.0 22 25 32 21 100-25.0 25 18 27 40 0 23 3 192-27.4 20 23 20 23 20 25 25 25 20 25 25 20 25 25 20 25 20 25 20 25 20 25 20 20 20 20 20 20 20 20 20 20 20 20 20	0-2 2-4 2-4 6-6 6-9 2-3 1-3 19-31 3-7 2-6 1-1 6-11 6-11 12-25 3-5 1-1 2-5 3-5 2-6 3-4 17-34 2-5	0-0 0-0 0-0 0-0 0-0 0-0 0-0 0-0 0-0 0-0	2-2 2-4 4-6 0-0 1-2 3-6 12-20 4-7 4-4 0-0 <u>3-5</u> 11-16 0-0 1-2 2-2 2-2 2-2 2-2 2-2 4-4 3-4 3-4 3-4 7-9 20-25 6-7	1-0-1 2-8-10 4-9-13 3-5-8 1-6-7 2-7-9 0-1-1 49-7.0 3-4-7 2-6-8 0-5-5 5-4-9 20-7.3 7-2-9 20-7.3 7-2-9 20-7.3 7-2-9 2-2-4 1-2-3 4-6-10 1-4-5 3-2-5 1-5-6 42-6.0 3-5-8	0 5 2 0 4 5 3 3 4 2 5 3 4 1 4 14 2 0 1 1 2 1 5 4 15 5 4 5 2	0 1 0 2 0 1 0 1 0 1 0 0 0 0 0 0 0 0 0 0	1 2 0 2 0 2 0 7 7 7 2 2 2 1 2 2 1 3 8 8 2 1 1 2 1 2 1 2 1 2 1 2 0 0 7 7 7 7 7 7 7 7 7 7 7 9 9 9 9 9 9 9	2 2 1 1 0 7 7 0 0 0 1 1 1 2 1 1 0 3 0 0 1 1 6 0 0	0 0 0 1 1 1 1 1 1 0 0 0 0 0 0 0 0 0 0 0	0 6 6 16 12 5 5 50-7.1 10 8 2 5 50-7.1 10 8 2 5 35-8.8 4 9 4 4 8 9 7 13 54-7.7 10
1/24/13 3/2/13 3/15/13 1/9/14 3/15/14 2/21/15 3/13/15 AVG USC 1/26/13 2/27/13 1/12/14 2/19/15 AVG Utah 1/5/13 1/26/14 2/17/13 1/26/14 2/19/14 3/13/14 1/17/15 2/28/15 AVG Washingto 1/31/13 2/20/13 1/4/14	26 27 33 36 29 23 189-27.0 22 25 32 21 100-25.0 25 18 27 40 0 23 26 33 26 33 192-27.4 9 9 25 27	0-2 2-4 2-4 6-6 6-9 2-3 19-31 3-7 2-6 1-1 1-1 12-25 2-8 4-5 1-1 2-5 3-5 2-6 3-4 17-34 17-34	0-0 0-0 0-0 0-0 0-0 0-0 0-0 0-0 0-0 0-0	2-2 2-4 4-6 0-0 1-2 3-6 12-20 4-7 4-4 0-0 <u>3-5</u> 11-16 0-0 1-2 2-2 2-2 2-2 2-2 4 4 3-4 3-4 3-4 3-4 3-4 3-4 3-4 3-4 3-4	1-0-1 2-8-10 4-9-13 3-5-8 1-6-7 2-7-9 0-1-1 49-7.0 3-4-7 2-6-8 0-5-5 5-4-9 20-7.3 7-2-9 2-2-4 1-2-3 4-6-10 1-4-5 3-2-5 1-5-6 42-6.0 3-5-8 3-5-8 3-5-8 3-5-8 3-5-8	0 5 2 0 4 5 5 3 4 18 2 5 3 4 14 2 0 1 2 1 5 4 15 5 2 4	0 1 0 1 2 2 0 1 1 0 1 2 2 0 0 0 0 0 0 0	1 2 0 2 0 2 0 7 7 2 2 1 1 2 2 1 2 1 2 1 1 2 1 2 1 2 1	2 2 1 1 0 7 7 0 0 0 1 1 2 1 1 0 3 0 0 1 1 6 0 0 0	0 0 0 0 1 1 1 1 1 0 0 0 0 0 0 0 0 0 0 0	0 6 6 16 12 5 5 50-7.1 10 8 2 15 35-8.8 4 9 4 4 8 9 4 4 8 9 7 7 35-8.8 7 7 13 35-8.7 7 10 10 7 7 7 13 5 5 5 7 7 1 7 1 7 7 1 7 5 5 5 5 5 5 5 5
1/24/13 3/2/13 3/15/13 1/9/14 3/15/14 2/21/15 3/13/15 AVG USC 1/26/13 2/27/13 1/12/14 2/19/15 AVG Utah 1/5/13 2/17/13 1/26/14 2/17/13 1/26/14 2/19/14 3/13/14 1/17/15 2/28/15 AVG Washingto 1/31/13 2/20/13 1/4/14 2/13/15	26 27 33 36 29 23 189-27.0 100-25.0 25 18 27 40 23 26 33 192-27.4 29 25 27 20 25 27 20 25 27 20 25 27 24 20 25 27 20 25 27 20 25 27 20 25 20 25 20 20 25 20 20 25 20 20 20 20 20 20 20 20 20 20 20 20 20	0-2 2-4 2-4 6-6 6-9 2-3 1-3 19-31 3-7 2-6 1-1 6-11 12-25 2-8 4-5 1-1 2-5 3-4 3-4 17-34 2-5 4-6 3-4 17-34	0-0 0-0 0-0 0-0 0-0 0-0 0-0 0-0 0-0 0-0	2-2 2-4 4-6 -00 1-2 3-6 12-20 4-7 4-4 0-0 3-5 11-16 0-0 1-2 2-2 4-4 3-4 7-9 20-25 6 -7 2-5 3-3 3-2-2	1-0-1 2-8-10 4-9-13 3-5-8 1-6-7 2-7-9 0-1-1 49-7.0 3-4-7 2-6-8 0-5-5 <u>5-4-9</u> 20-7.3 7-2-9 2-2 -4 1-2-3 4 -6-10 1-4-5 <u>3-2-5</u> <u>1-5-6</u> 42-6.0 3-5-8 3	0 5 2 0 4 5 5 3 4 18 2 5 3 4 14 2 0 1 2 1 5 4 4 15 5 2 4 4 4	0 1 0 0 1 0 1 0 1 0 1 0 1 0 0 0 0 0 0 0 0 0 0 0 0 0	1 2 0 2 0 2 0 2 2 2 2 1 3 8 8 8 2 1 1 2 1 2 1 2 1 2 1 2 0 2 0 2 0 2 0 2	2 2 1 1 0 0 0 0 1 1 0 0 0 1 1 2 1 1 0 0 0 1 1 0 0 0 1 6 0 0 0 0 0 0 0 0	0 0 0 1 1 1 1 1 0 0 0 0 0 0 0 0 0 0 0 0	0 6 6 16 12 5 5 50-7.1 10 8 2 15 35-8.8 4 9 4 4 8 9 4 4 8 9 7 7 13 54-7.7 10 10 0 7 8
1/24/13 3/2/13 3/15/13 1/9/14 3/15/14 2/21/15 3/13/15 AVG USC 1/26/13 2/27/13 1/12/14 2/17/13 1/2/14 2/19/15 AVG Utah 1/5/13 2/17/13 1/26/14 2/19/14 3/13/14 1/17/15 2/28/15 AVG Washington 1/31/13 2/20/13 1/4/14 2/13/15 AVG	26 27 33 36 29 23 189-27.0 22 25 32 21 100-25.0 25 18 27 40 23 26 33 192-27.4 0 192-27.4 0 29 25 27 7 24 105-26.3 00 State 20	0-2 2-4 2-4 6-6 6-9 2-3 1-3 19-31 3-7 2-6 1-1 1-1 1-1 1-1 1-1 1-1 1-1 2-5 3-5 2-6 3-4 17-34 2-5 4-6 3-4 17-34 2-5 3-5 3-7 11-28 3-5	0-0 0-0 0-0 0-0 0-0 0-0 0-0 0-0 0-0 0-0	2-2 2-4 4-7 1-2 3-6 12-20 4-7 4-4 0-0 3-5 11-16 0-0 1-2 2-2 4-4 3-4 3-4 7-9 20-25 6-7 2-5 3-3 3 2-2 13-17 4-4	1-0-1 2-8-10 4-9-13 3-5-8 1-6-7 2-7-9 0-1-1 49-7.0 3-4-7 2-6-8 0-5-5 <u>5-4-9</u> 20-7.3 7-2-9 2-2 -4 1-2-3 4 -6-10 1-4-5 <u>3-2-5</u> <u>1-5-6</u> 42-6.0 3-5-8 3	0 5 2 0 4 5 5 3 4 2 5 3 4 1 4 2 0 1 2 1 5 4 1 5 2 4 4 4 5 5 2 4 4 4 5 5 2 8 3 4 4 5 5 3 4 4 5 5 5 3 4 4 5 5 5 3 4 4 5 5 5 6 6 6 9 6 9 6 9 10 9 10 10 10 10 10 10 10 10 10 10 10 10 10	0 1 0 0 1 0 1 0 1 0 1 0 1 0 0 0 0 0 0 0 0 0 0 0 0 0	1 2 0 2 0 2 0 2 2 2 2 1 3 8 8 8 2 1 1 2 1 2 1 2 1 2 1 2 0 2 0 2 0 2 0 2	2 2 1 1 0 7 7 0 0 0 1 1 2 1 1 0 3 0 0 0 1 6 0 0 0 0 0 0 0 0 0 0 0	0 0 0 0 1 1 1 1 1 0 0 0 0 0 0 0 0 0 0 0	0 6 6 16 12 5 5 50-7.1 10 8 2 15 35-8.8 4 9 4 4 8 9 4 4 8 9 7 7 13 54-7.7 10 10 0 7 8
1/24/13 3/2/13 3/15/13 1/9/14 3/15/14 2/21/15 3/13/15 AVG USC 1/26/13 2/27/13 1/12/14 2/19/15 AVG Utah 1/5/13 2/17/13 1/26/14 2/19/14 2/19/14 3/13/14 1/17/15 2/28/15 AVG Washingto 2/13/15 AVG Washingto 2/23/13	26 27 33 36 29 23 189-27.0 22 25 32 21 100-25.0 25 18 27 40 23 26 33 192-27.4 29 25 27 40 23 30 192-27.4 29 25 27 24 40 23 30 192-27.0 24 25 27 30 26 25 30 27 30 26 27 30 27 30 26 27 30 27 40 27 27 30 27 27 40 27 27 27 27 40 27 27 27 40 27 27 27 27 27 27 27 27 27 27 27 27 27	0-2 2-4 2-4 6-6 9-2-3 1-3 19-31 3-7 2-6 1-1 6-11 12-25 2-8 4-5 1-1 2-5 3-5 3-5 3-5 3-5 3-4 6 2-10 2-10 2-5 4-6 2-10 2-5 3-7 11-28 3-7 2-5 4-6 3-4 2-5 3-7 3-7 2-5 3-7 3-7 2-5 3-7 3-7 2-5 3-7 3-7 2-5 3-7 3-7 2-5 3-7 3-7 2-5 3-5 3-7 2-5 3-7 3-7 2-5 3-7 3-7 2-5 3-7 3-7 2-5 3-7 3-7 2-5 3-7 3-7 2-5 3-7 3-7 2-5 3-5 3-5 3-7 2-5 3-5 3-5 3-7 2-5 3-5 3-5 3-5 3-7 3-7 2-5 3-5 3-5 3-5 3-5 3-5 3-7 3-7 3-7 3-7 3-7 3-7 3-7 3-7 3-7 3-7	0-0 0-0 0-0 0-0 0-0 0-0 0-0 0-0 0-0 0-0	2-2 2-4 4-6 0-0 1-2 3-6 12-20 4-7 4-4 0-0 <u>3-5</u> 11-16 0-0 1-2 2-2 2-2 2-2 2-2 2-2 2-2 2-2 2-2 2-2	1-0-1 2-8-10 4-9-13 3-5-8 1-6-7 2-7-9 0-1-1 49-7.0 3-4-7 2-6-8 0-5-5 5-4-9 20-7.3 7-2-9 2-2-4 1-2-3 4-6-10 1-4-5 3-2-5 42-6.0 3-5-8 1-2-3 3-5-8 1-2-3 1-2-9	0 5 2 0 4 5 5 3 4 18 2 5 3 4 14 2 0 1 2 1 5 4 15 5 2 4 4 4 15 4 2 5 2 4 4 4 2 5 2 10 10 10 10 10 10 10 10 10 10 10 10 10	0 1 0 0 1 0 2 2 0 1 0 1 0 0 0 0 0 0 0 0 0 0 0 0 0	1 2 0 2 0 2 2 0 7 7 2 2 2 1 3 8 8 8 2 1 1 2 2 0 2 0 2 0 2 0 7 7 7 7 7 7 7 7 7 7 7	2 2 1 1 0 7 7 0 0 0 1 1 1 2 1 1 0 3 0 0 1 1 6 0 0 0 0 0 0 0 0 0 0 0 0 0 0 0	0 0 0 0 1 1 1 1 1 1 0 0 0 0 0 0 0 0 0 0	0 6 6 16 12 5 5 5 0-7.1 10 8 2 15 35-8.8 4 9 4 4 9 4 4 8 9 7 13 5-8.7 10 10 7 8 35-8.8 8 35-8.8 10 12
1/24/13 3/2/13 3/15/13 1/9/14 3/15/14 2/21/15 3/13/15 AVG USC 1/26/13 2/27/13 1/12/14 2/19/15 AVG Utah 1/5/13 2/17/13 1/26/14 2/17/13 1/26/14 2/19/14 3/13/14 1/17/15 2/28/15 AVG Washingto 2/2/13	26 27 33 36 29 23 189-27.0 22 25 32 21 100-25.0 25 18 27 40 23 26 33 192-27.4 0 192-27.4 0 29 25 27 7 24 105-26.3 00 State 20	0-2 2-4 2-4 6-6 6-9 2-3 1-3 19-31 3-7 2-6 1-1 1-1 1-1 1-1 1-1 1-1 1-1 2-5 3-5 2-6 3-4 17-34 2-5 4-6 3-4 17-34 2-5 4-6 6-10 3-7 11-28 3-5	0-0 0-0 0-0 0-0 0-0 0-0 0-0 0-0 0-0 0-0	2-2 2-4 4-6 0-0 1-2 3-6 12-20 4-7 4-7 4-4 0-0 3-5 11-16 0-0 1-2 2-2 4-4 3-4 3-4 3-4 3-4 3-4 7-9 20-25 6-7 2-5 3-3 3-3 2-2 13-17 4-4 4-4 4-5 5-6	1-0-1 2-8-10 4-9-13 3-5-8 1-6-7 2-7-9 0-1-1 49-7.0 3-4-7 2-6-8 0-5-5 <u>5-4-9</u> 20-7.3 7 -2-9 2-2-4 1-2-3 4 -6-10 1-4-5 3-2-5 <u>1-5-6</u> 42-6.0 3-5-8 3-7-3 3-5-8 3-7-6 3-7-7 3-7-6 3-7-7 3-7-6 3-7-7 3-7	0 5 2 0 4 5 7 8 7 8 7 7 7 7 7 7 7 7 7 7 7 7 7 7 7	0 1 0 0 1 2 0 1 0 0 0 0 0 0 0 0 0 0 0 0 0	1 2 0 2 0 2 0 2 0 2 0 7 7 2 2 2 1 3 8 8 2 1 1 2 1 2 1 2 1 2 1 2 0 0 2 0 0 2 0 2	2 2 1 1 0 7 7 0 0 0 1 1 2 1 1 0 3 0 0 0 1 6 0 0 0 0 0 0 0 0 0 0 0	0 0 0 0 1 1 1 1 1 0 0 0 0 0 0 0 0 0 0 0	0 6 6 5 5 5 5 0-7.1 10 8 2 5 35-8.8 4 9 4 4 8 9 4 4 8 9 4 4 8 9 7 7 13 5 5-77 7 10 10 0 7 7 35-8.8 8 9 4 35-8.8 8 9 4 35-8.8 8 9 4 35-8.8 9 4 9 4 8 9 4 8 9 4 8 9 4 8 9 4 8 9 8 9
1/24/13 3/2/13 3/15/13 1/9/14 3/15/14 2/21/15 3/13/15 AVG USC 1/26/13 2/27/13 1/12/14 2/19/15 AVG Utah 1/5/13 1/26/14 2/17/13 1/26/14 2/17/13 1/26/14 2/17/13 1/26/14 2/13/15 AVG Washingto 1/31/13 2/20/13 1/4/14 2/13/15 AVG Washingto 2/2/13 2/23/13 1/2/14 2/15/15	26 27 33 36 29 23 189-27.0 22 25 32 21 100-25.0 25 18 27 40 23 26 33 192-27.4 27 40 23 26 33 192-27.4 29 25 27 20 33 192-27.0 20 20 20 20 20 20 20 20 20 20 20 20 20	0-2 2-4 2-4 6-6 6-9 2-3 19-31 3-7 2-6 1-1 1-1 12-25 2-8 4-5 1-1 2-5 3-5 3-5 2-6 3-4 17-34 2-5 4-6 2-10 3-7 11-28 3-5 4-6 2-10 3-7 11-28	0-0 0-0 0-0 0-0 0-0 0-0 0-0 0-0 0-0 0-0	2-2 2-4 4-7 	1-0-1 2-8-10 4-9-13 3-5-8 1-6-7 2-7-9 0-1-1 49-7.0 3-4-7 2-6-8 0-5-5 5-4-9 20-7.3 7 -2-9 2-2-4 1-2-3 4 -6-10 1-4-5 3-2-5 1-5-6 42-60 3 -5-8 3-5-8 3-5-8 3 -5-8 3 -5-8	0 5 2 0 4 5 5 3 4 1 2 5 3 4 1 1 2 0 1 2 1 5 4 1 5 2 4 4 1 5 2 4 4 1 5 2 1 5 3 4 1 8 1 8 1 8 1 9 1 9 1 9 1 9 1 9 1 9 1 9	0 1 0 0 1 0 1 0 1 0 1 0 0 0 0 0 0 0 0 0 0 0 0 0	1 2 0 2 0 2 2 0 7 7 2 2 2 0 7 7 2 2 2 1 3 8 8 2 1 1 2 1 2 1 2 0 0 2 0 2 0 2 0 2 0 2 2 0 2 2 0 2 2 0 2 2 0 2 2 0 2 0 2 0 2 0 2 0 2 0 2 0 2 0 2 0 2 0 2 0 2 0 2 0 2 0 2 0 2 0 2 0 2 0 0 2 0 2 0 0 2 0 2 0 0 2 0 2 0 0 2 0 2 0 0 2 0 2 0 0 2 0 2 0 0 0 2 0 0 0 2 0 0 2 0 0 0 2 0	2 2 1 1 0 7 0 0 1 1 2 7 0 0 1 1 2 1 1 0 3 0 0 1 1 6 0 0 0 0 0 0 0 0 1 1 1	0 0 0 0 1 1 1 1 0 0 0 0 0 0 0 0 0 0 0 0 0	0 6 6 16 12 5 5 50-7.1 10 8 2 15 35-8.8 4 9 4 4 8 9 4 4 8 9 4 4 8 9 7 7 13 35-8.8 10 10 7 8 35-8.8 10 10 7 7 13 35-8.8 10 10 8 9 4 9 4 10 10 8 2 5 5 5 5 5 5 5 5 5 5 7 7 1 10 8 2 5 5 5 5 5 5 5 7 7 1 10 8 2 5 5 5 5 5 5 7 7 1 10 8 2 5 5 5 5 5 5 5 5 5 5 5 7 7 1 1 9 9 4 4 8 9 4 7 5 5 5 5 5 5 5 5 5 5 5 5 5 5 5 5 5 5
1/24/13 3/2/13 3/15/14 3/15/14 2/21/15 3/13/15 AVG USC 1/26/13 2/27/13 1/12/14 2/19/15 AVG Utah 1/5/13 2/17/13 1/26/14 2/19/14 3/13/14 1/17/15 2/28/15 AVG Washingto 1/31/13 2/20/13 1/4/14 2/13/15 AVG Washingto 2/2/13 2/23/13 1/2/14	26 27 33 36 29 23 189-27.0 22 25 32 21 100-25.0 25 18 27 40 23 26 33 192-27.4 27 24 105-26.3 27 24 105-26.3 27 24 105-27.3 26 25 27 24 25 27 24 25 25 27 24 25 25 27 24 25 25 27 24 25 25 27 26 25 26 27 26 25 26 27 26 25 26 27 26 25 26 27 26 26 27 26 26 27 26 26 27 26 26 26 27 26 27 26 26 26 26 26 27 26 26 26 26 27 27 26 26 27 26 26 26 27 26 26 26 26 26 26 26 26 26 26 26 26 27 26 26 26 26 26 26 26 26 26 26 26 26 26	0-2 2-4 2-4 6-6 6-9 2-3 19-31 3-7 2-6 1-1 6-11 12-25 2-8 4-5 1-1 2-8 4-5 1-1 2-8 4-5 3-5 2-6 3-5 3-4 4-6 2-10 3-7 11-28 2-5 4-6 2-10 3-7 3-7 2-5 4-6 3-3	0-0 0-0 0-0 0-0 0-0 0-0 0-0 0-0 0-0 0-0	2-2 2-4 4-6 0-0 1-2 3-6 12-20 4-7 4-7 4-4 0-0 3-5 11-16 0-0 1-2 2-2 4-4 3-4 3-4 3-4 3-4 3-4 7-9 20-25 6-7 2-5 3-3 3-2 2-2 13-17 4-4 4-4 4-5 5-6	1-0-1 2-8-10 4-9-13 3-5-8 1-6-7 2-7-9 0-1-1 49-7.0 3-4-7 2-6-8 0-5-5 5-4-9 20-7.3 7-2-9 2-2-4 1-2-3 4-6-10 1-4-5 3-2-5 3-2-5 4-2-6.0 3-5-8 3-5-8 3-5-8 3-5-8 3-5-8 3-5-8 3-5-8 3-5-8 3-5-8 3-5-8 3-5-8 3-5-8 3-5-8 3-5-8 3-5-8 3-5-8 3-5-8 3-5-8 3-5-8 3-5-8 3-5-8 3-5-8 3-5-8 3-5-8 3-5-8 3-5-8 3-5-8 3-5-8 3-5-8 3-5-8 3-5-8 3-5-8 3-5-8 3-5-8 3-5-8 3-5-8 3-5-8 3-5-8 3-5-8 3-5-8 3-5-8 3-5-8 3-5-8 3-5-8 3-5-8 3-5-8 3-5-8 3-5-8 3-5-8 3-5-8 3-5-8 3-5-8 3-5-8 3-5-8 3-5-8 3-5-8 3-5-8 3-5-8 3-5-8 3-5-8 3-5-8 3-5-8 3-5-8 3-5-8 3-5-8 3-5-8 3-5-8 3-5-8 3-5-8 3-5-8 3-5-8 3-5-8 3-5-8 3-5-8 3-5-8 3-5-8 3-5-8 3-5-8 3-5-8 3-5-8 3-5-8 3-5-8 3-5-8 3-5-8 3-5-8 3-5-8 3-5-8 3-5-8 3-5-8 3-5-8 3-5-8 3-5-8 3-5-8 3-5-8 3-5-8 3-5-8 3-5-8 3-5-8 3-5-8 3-5-8 3-5-8 3-5-8 3-5-8 3-5-8 3-5-8 3-5-8 3-5-8 3-5-8 3-5-8 3-5-8 3-5-8 3-5-8 3-5-8 3-5-8 3-5-8 3-5-8 3-5-8 3-5-8 3-2-3 1-2-3 1-2-3 1-2-3 1-2-3 1-2-3 1-2-3 1-2-3 1-2-3 1-2-3 1-2-3 1-2-3 1-2-3 1-2-3 1-2-3 1-2-3 1-2-3 1-2-3 1-2-3 1-2-3 1-2-3 1-2-3 1-2-3 1-2-3 1-2-3 1-3 1-5-6 1-5-6 1-5-7 1-5-7 1-5-7 1-5-7 1-5-7 1-5-7 1-5-7 1-5-7 1-5-7 1-5-7 1-5-7 1-5-7 1-5-7 1-5-7 1-5-7 1-5-7 1-5-7 1-5-7 1-5-7 1-5-7 1-5-7 1-5-7 1-5-7 1-5-7 1-5-7 1-5-7 1-5-7 1-5-7 1-5-7 1-5-7 1-5-7 1-5-7 1-5-7 1-5-7 1-5-7 1-5-7 1-5-7 1-5-7 1-5-7 1-5-7 1-5-7 1-5-7 1-5-7 1-5-7 1-5-7 1-5-7 1-5-7 1-5-7 1-5-7 1-5-7 1-5-7 1-5-7 1-5-7 1-5-7 1-5-7 1-5-7 1-5-7 1-5-7 1-5-7 1-5-7 1-5-7 1-5-7 1-5-7 1-5-7 1-5-7 1-5-7 1-5-7 1-5-7 1-5-7 1-5-7 1-5-7 1-5-7 1-5-7 1-5-7 1-5-7 1-5-7 1-5-7 1-5-7 1-5-7 1-5-7 1-5-7 1-5-7 1-5-7 1-5-7 1-5-7 1-5-7 1-5-7 1-5-7 1-5-7 1-5-7 1-5 1-5-7 1-5 1	0 5 2 0 4 5 7 8 7 8 7 7 7 7 7 7 7 7 7 7 7 7 7 7 7	0 1 0 0 1 2 0 1 0 0 1 2 0 0 0 0 0 0 0 0 0 0 0 0 0	1 2 0 2 0 2 0 2 0 2 2 0 7 7 2 2 2 1 3 8 8 2 1 1 2 2 1 1 2 2 1 1 2 2 0 0 2 0 2 0 2	2 2 1 1 0 0 7 7 0 0 1 1 1 0 7 7 0 0 1 1 1 0 3 0 0 0 1 6 0 0 0 0 0 0 0 0 0 1 1	0 0 0 0 1 1 1 1 1 0 0 0 0 0 0 0 0 0 0 0	0 6 6 16 12 5 5 50-7.1 10 8 2 15 35-8.8 4 9 4 4 9 4 4 8 9 7 7 35-8.8 54-7.7 10 10 7 54-7.7 10 10 7 54-7.7 11

WILDCATS' CAREER STATS VS. PAC-12 TEAMS

GABE YORK

Date	Opponen Arizona Sta		FG	3FG	FT	O-D-T	PF	Α	то	В	S	PTS
1/16/14		21	3-7	3-5	1-2	1-3-4	4	2	1	0	0	10
2/14/14		14	0-6	0-4	0-0	2-1-3	2	0	1	0	0	0
1/4/15		20	1-2	0-1	0-0	0-0-0	1	2	2	0	0	2
2/7/15		21	3-6	1-3	1-2	0-1-1	4	1	2	0	0	8
AVG	California	76-19.0	7-21	4-13	2-4	8-2.0	11	5	6	0	0	20-5.0
2/1/14		20	2-4	1-2	0-0	1-1-2	2	0	1	0	0	5
2/26/14		26	1-7	1-3	0-0	4-1-5	2	5	0	0	0	3
1/24/15	5	23	1-4	1-2	0-0	0-6-6	0	2	1	0	0	3
3/5/15	_	24	4-8	2-4	1-1	0-3-3	0	1	2	0	1	11
<u>3/12/15</u> AVG		27 120-24.0	<u>3-7</u> 11-30	2-3 7-14	0-0	0-1-1 17-3.4	0	2	1	1	1 2	8 30-6.0
AVG	Colorado	120-24.0	11-30	7-14	1-1	17-3.4	4	10	5		2	30-6.0
1/23/14		21	3-9	2-7	1-2	0-2-2	1	3	0	0	0	9
2/22/14		30	1-4	1-3	1-2	0-10-10	3	2	0	0	0	4
3/14/14	1	27	1-5	1-5	0-0	0-1-1	2	2	1	1	0	3
2/26/15	5	23	4-6	4-5	2-2	0-5-5	2	3	0	1	0	14
AVG		101-25.3	9-24	8-20	4-6	18-4.5	8	10	1	2	0	30-7.5
	Oregon											
2/6/14		24	2-3	1-2	3-6	0-1-1	1	3	1	0	0	8
3/8/14		28	0-3	0-2	0-0	0-4-4	0	3	1	0	3	0
1/8/15 1/28/15	-	24 22	2-4 6-11	1-3 3-6	2-2 1-1	0-2-2 0-3-3	3 1	0	0 1	0 0	1 1	7 16
3/14/15		15	3-6	2-5	0-0	1-1-2	4	1	2	0	1	8
AVG	,	113-22.6	13-27	7-18	6-9	12-2.4	9	7	5	0	6	39-7.8
	Oregon Sta			,			-			•	Ŭ	55 710
2/9/14		23	1-4	1-2	0-0	0-1-1	2	2	1	0	0	3
3/5/14		27	4-9	4-9	0-0	0-0-0	0	1	0	0	0	12
1/11/15	5	25	3-8	3-7	0-0	0-3-3	0	0	0	1	1	9
1/30/15	5	24	1-5	1-4	1-2	1-2-3	2	0	3	1	2	4
AVG		99-24.8	9-26	9-22	1-2	7-1.8	4	3	4	2	3	28-7.0
1/20/1	Stanford	1.6	1.2					2	~	~	~	-
1/29/14 3/2/14	ł	16 24	1-2 4-9	1-2 3-5	2-2 1-1	0-1-1 0-3-3	1 0	2	0	0 0	0	5 12
1/22/15		24	2-3	2-3	7-8	0-3-3	2	1	1	0	0	12
3/7/15		20	4-7	3-5	2-2	1-3-4	2	2	4	0	1	13
AVG		84-21.0	11-21	9-15	12-13	10-2.5	5	5	6	0	1	43-10.8
	UCLA											
1/9/14		18	3-6	3-6	3-4	1-0-1	1	2	0	0	0	12
3/15/14		20	4-8	3-7	0-0	0-1-1	2	0	0	0	1	11
2/21/15		28	4-9 2-6	3-5	2-2	0-3-3	1	2	0	0 0	1 0	13
<u>3/13/15</u> AVG)	24 90-22.5	13-29	<u>2-6</u> 11-24	<u>0-0</u> 5-6	<u>0-0-0</u> 5-1.3	<u>0</u> 4	 5	11	0	2	6 42-10.5
////0	USC	50 22.5	15 25	11 24	50	5 1.5	-	5	•	Ŭ	-	42 10.5
1/26/13	3	8	2-5	2-5	1-2	0-0-0	0	0	0	0	0	7
2/27/13	3	3	0-0	0-0	0-0	0-0-0	0	0	0	0	0	0
1/12/14		11	0-4	0-3	2-2	0-1-1	3	1	1	0	0	2
2/19/15	5	22	1-6	1-5	0-1	0-3-3	2	1	1	1	0	3
AVG	14-6	44-11.0	3-15	3-13	3-5	4-1.0	5	2	2	1	0	12-3.0
1/26/14	Utah 1	14	1-4	0-3	1-1	0-1-1	0	1	0	0	0	3
2/19/14		36	6-10	0-5 3-6	0-0	1-3-4	2	2	2	0	1	15
3/13/14		30	2-8	2-6	0-0	0-1-1	3	2	0	0	2	6
1/17/15		6	0-1	0-1	0-0	0-0-0	0	1	1	0	0	0
2/28/15	5	25	4-9	1-6	3-4	1-3-4	1	1	0	2	0	12
AVG		111-22.2	13-32	6-22	4-5	10-2.0	6	7	3	2	3	36-7.2
	Washingto											
1/31/13		2	0-0	0-0	0-0	0-0-0	0	0	0	0	0	0
1/4/14		17 30	2-5	1-2	0-0	0-1-1	1	1	0	1	0	5
2/13/15 AVG	0	<u>30</u> 49-16.3	3-10 5-15	<u>2-8</u> 3-10	<u>5-6</u> 5-6	1-5-6 7-2.3	1 2	 2	1	0	1	13 18-6.0
AVG	Washingto		5-15	3-10	5-0	7-2.5	2	2	'		'	10-0.0
2/2/13		6	1-4	1-3	0-0	0-0-0	0	1	0	0	0	3
2/23/13	3	6	0-1	0-1	0-0	0-0-0	0	0	0	0	0	0
1/2/14		22	2-3	2-3	1-2	0-1-1	1	2	1	0	1	7
2/15/15	5	27	3-6	1-4	2-2	0-6-6	0	1	2	0	0	9
AVG		61-15.3	6-14	4-11	3-4	7-1.8	1	4	3	0	1	19-4.8



Mount St. Mary's #2/2 Arizona Attendance: 14,655

McKale Center/Tucson, Ariz.														
Мо	unt St. Mary's	FG	3FG	FT	O-D-R	PF	ΤР	Α	то	В	s	MIN		
13	Krajina	5-12	1-3	2-3	0-1-1	3	13	0	0	0	0	17		
15	Graves	1-4	0-1	1-2	1-5-6	3	3	0	2	0	0	21		
50	Danaher	4-6	1-1	0-0	1-2-3	4	9	2	1	0	1	28		
2	Ashe	4-11	2-5	2-2	0-4-4	3	12	1	2	0	0	24		
3	Robinson	0-3	0-2	3-5	0-3-3	0	3	4	8	0	0	27		
0	Martin	2-8	1-5	0-0	0-3-3	0	5	1	2	0	0	33		
1	Sallah	0-0	0-0	0-0	0-1-1	1	0	0	1	0	0	6		
4	Nwandu	2-4	0-0	0-0	0-1-1	1	4	0	0	0	0	8		
5	McManimon	0-1	0-1	0-0	0-0-0	0	0	0	0	0	0	1		
11	Miller	2-3	2-3	0-0	0-1-1	1	6	0	0	0	0	27		
12	Glover	0-0	0-0	0-0	0-0-0	0	0	0	0	0	0	1		
21	Howard	0-0	0-0	0-0	0-0-0	0	0	0	0	0	0	1		
34	Brown	0-0	0-0	0-0	0-0-0	0	0	0	0	0	0	1		
35	Wray	0-0	0-0	0-0	1-0-1	1	0	0	0	0	1	5		
	Team				1-3-4									
Tot	als	20-52	7-21	8-12	4-24-28	17	55	8	16	0	2	200		
Ari	zona	FG	3FG	FT	O-D-R	PF	ΤР	А	то	в	s	MIN		
5	Johnson	2-8	0-4	4-6	0-6-6	3	8	1	2	0	0	24		
21	Ashlev	9-10	0-0	3-6	4-2-6	1	21	1	2	0	2	28		
35	Tarczewski	5-6	0-0	0-0	2-8-10	2	10	0	2	3	1	28		
1	York	2-6	1-5	0-0	0-0-0	1	5	4	0	0	1	28		
4	McConnell	3-10	0-2	0-0	0-5-5	1	6	7	1	0	4	28		
0	JCartwright	3-4	2-3	0-0	0-0-0	1	8	2	0	0	0	11		
3	Victor	0-0	0-0	2-4	0-0-0	0	2	0	0	0	0	6		
14	Ristic	0-0	0-0	0-2	1-2-3	1	0	0	0	0	0	7		
23	Hollis-Jefferson	6-8	0-0	3-7	0-4-4	0	15	1	0	2	3	21		
24	Pitts	1-2	1-2	0-0	0-1-1	1	3	1	1	0	0	17		
44	Mason	0-0	0-0	0-0	0-0-0	0	0	0	0	0	0	1		
50	Hazzard	0-0	0-0	0-0	0-0-0	0	0	0	0	0	0	1		

Team	0-0-0										
Totals	31	-54 4-	16 12-25	7-28-35	11	78	17	8	5	11	200
	1st	2nd	от	FG	%	3FG	%	FT9	6		
Mount St. Mary's	25	30	-	38	.5	33.	3	66.	7		
Arizona	40	38	-	57	.4	25.	0	48.0	D		

Officials: Tommy Nunez, Ruben Ramos, Melvin Landry

RECAP

TUCSON, Ariz. (AP) - Brandon Ashley scored a career-high 21 points in his return the lineup, and No. 2 Arizona shook off a shaky start to open the season with a 78-55 win over Mount St. Mary's Friday night.

rizona was out of sorts early before closing the first half with a big run to build a 15-point lead that was barely challenged.

Ashley played confidently and moved freely, finishing 9 of 10 from the floor in his return from missing the final 16 games last season with a broken foot.

Rondae Hollis-Jefferson lifted the Wildcats out of their funk with harassing defense and an array of soaring dunks, finishing with 15 points.

An NCAA Tournament team a year ago, Mount St. Mary's managed to keep Arizona within reach for most of the first half. Once the bigger, more athletic Wildcats turned up the pressure, the Mountaineers couldn't keep up.

Kristijan Krajina led Mount St. Mary's with 13 points and Byron Ashe added 12.

The Wildcats entered the season with lofty expectations, even for a storied program like theirs.

Arizona returned five key players from a team that fell a few seconds short of the Final Four last season and coach Sean Miller added another stellar recruiting class, headed by Stanley Johnson.

But before the Wildcats could start their expected romp through the schedule, Miller issued a warning: The preseason hype may have been overhyped, at least for now.

Citing a lack of cohesiveness and depth, along with an "identity crisis" on defense, Miller said the Wildcats were nowhere near the airy preseason predictions

Early on against Mount St. Mary's, it seemed to be onto something as Arizona looked a bit disjointed on offense, struggling with turnovers - five in the first six minutes - and getting good looks at the basket.

And, after needing 4 1-2 minutes to get its first field goal, Mount St. Mary's started hitting a few shots and was still within 28-25 late in the first half.

Then Arizona hit the accelerator.

Running off three straight steals and breakaway dunks in 45 seconds - Hollis-Jefferson's tomahawk was particularly nice - the Wildcats closed the first half with a 12-0 run to lead 40-25.

Mount St. Mary's had one more run in it, using a 6-0 spurt to pull within seven

Arizona erased that hope quickly, using a 12-0 run to push the lead to 63-44 before cruising to the victory.

Nov 16 2014

55

78

#2/2 Arizona Attendance: 14,655

CSUN

	I	ИсКа	le C	ente	r/Tucs	on,	Ar	iz.						
<u>csu</u>	CSUN FG 3FG FT O-D-R PF TP A TO B S MIN													
21	Maxwell	8-14	0-0	3-4	2-2-4	4	19	0	3	0	2	30		
11	Hale-Edmersor	5-8	0-1	1-2	0-4-4	4	11	4	2	1	2	35		
2	Drew	1-5	1-3	0-0	0-3-3	4	3	3	1	0	2	24		
3	Hicks	0-5	0-0	4-4	0-0-0	3	4	1	2	0	1	23		
14	Parks	3-11	0-3	9-12	0-3-3	4	15	2	3	0	1	30		
0	Webb	2-3	0-0	3-4	1-0-1	2	7	4	2	0	0	16		
5	Douglas	1-1	0-0	0-0	0-4-4	2	2	1	0	0	1	14		
13	Efferson	0-0	0-0	0-0	0-0-0	0	0	1	1	0	0	8		
15	Elliott	2-5	1-3	2-2	1-2-3	2	7	0	2	0	1	20		
	Team				2-2-4									
Tota	ls	22-52	2-10	22-28	6-20-26	25	68	16	16	1	10	200		
Ariz		FG	3FG	FT	O-D-R	PF	TP		TO	B	S			
5	Johnson	7-10	2-3	1-3	0-1-1	3	17	0	3	1	0	25		
21	Ashley	4-6	0-1	5-7	3-0-3	1	13	1	1	0	2	28		
35	Tarczewski	1-2	0-0	1-4	0-4-4	4	3	1	2	0	3	24		
1	York	3-5	2-4	0-0	0-1-1	1	8	1	4	1	1	22		
4	McConnell	2-7	1-3	2-2	1-4-5	4	7	8	3	0	2	23		
1	JCartwright	2-4	1-2	2-4	0-4-4	0	7	2	0	0	1	14		
3	Victor	1-2	0-0	2-3	3-0-3	1	4	0	0	0	1	8		
14	Ristic	0-1	0-0	3-4	0-2-2	1	3	0	0	0	0	9		
23	Hollis-Jefferson	5-8	0-1	4-5	3-5-8	3	14	3	2	0	1	22		
24	Pitts	3-5	2-4	2-3	0-1-1	3	10	1	0	0	0	16		
31	Korcheck	0-0	0-0	0-0	0-0-0	0	0	0	0	0	0	3		
44	Mason	0-2	0-0	0-0	0-0-0	0	0	0	1	0	0	3		
50	Hazzard	0-0	0-0	0-0	0-0-0	0	0	0	2	0	0	2		
55	Mellon	0-0	0-0	0-0	0-0-0	0	0	0	0	0	0	1		
	Team				0-3-3									
Tota	ls	28-52	8-18	22-35	10-25-35	21	86	17	18	2	11	200		
		1st 2	nd (от	FG	96	3FG	06	FT9	6				
CSU				-	42		20.		78.6					
C30			10		42		20.		70.0					

45 49 42.3 53.8 20.0 44.4 78.6 62.9 Arizona

Officials: Deron White, Michael Eggers, Tom Nally

RECAP

TUCSON, Ariz. (AP) - Freshman Stanley Johnson scored 17 points, Rondae Hollis-Jefferson added 14 and No. 2 Arizona rolled to an 86-68 win over Cal State Northridge on Sunday night

Arizona (2-0) got off to a shaky start and struggled from the perimeter in its opener against Mount St. Mary's on Friday before pulling away.

The Wildcats had few problems against Northridge (1-1), building a big early lead and cruising to their 23rd straight home win.

Hollis-Jefferson gave Arizona a lift off the bench for the second straight game, scrapping for loose balls and rebounds while making a variety of acrobatic shots in the lane

Brandon Ashley followed up his successful return from a broken foot with another solid game, scoring 13 points. T.J. McConnell orchestrated Arizona's more-fluid offense, finishing with seven points, eight assists and seven rebounds.

Northridge had trouble with Arizona's length and athleticism in its second game against a ranked team, forcing up shots early and making 2 of 10 from 3-point range overall.

Stephen Maxwell led the Matadors with 19 points and Aaron Parks added 15.

Arizona shook off its nervous start against Mount St. Mary's with a flurry of steals and dunks during a late first-half run turned the game into a rout.

The Matadors started the season with a brutal two-step, facing the Wildcats at McKale Center after opening with a 79-58 loss at San Diego State

Northridge suited up 10 players against San Diego State while it sorts through possible rules violation involving several pares. The Matadoms were down to eight players against SDSU after Landon Drew was injured midway through the second half and Tre Hale-Edmerson fouled out.

Even with Drew back in the starting lineup, the Matadors stood little chance against the Wildcats

Unlike the first game, Arizona was sharp from the opening tip, working the ball around on offense to get good looks at the basket, forcing Northridge into difficult shots at the other end.

The Wildcats struggled from the perimeter in the opener, going 4 for 16 from 3-point range. They had it dialed in from the arc a little better against the Matadors, making 5 of 11 in the first half while methodically building a 37-23 lead.

Arizona kept on the accelerator in the second half, pushing the lead to 29 points before pulling back. The Wildcats finished 8 for 18 from 3-point range.

7	UC Irvine	54
5	#2/2 Arizona	71
Nov. 19, 2014	Attendance: 14,655	

McKale Center/Tucson, Ariz.												
UC	Irvine	FG	3FG	FT	O-D-R	PF	ΤР	А	то	В	s	MIN
3	Davis II	3-8	0-0	1-3	2-3-5	1	7	0	2	0	0	26
34	Ndiaye	3-5	0-0	3-4	1-4-5	4	9	0	1	1	0	25
1	Young	3-9	1-3	1-2	1-3-4	1	8	3	2	0	1	36
2	Souza	4-7	3-5	0-0	0-1-1	2	11	0	2	0	0	22
10	Nelson	4-14	1-6	2-2	0-1-1	4	11	б	5	0	1	37
12	Dimakopoulos	0-1	0-1	0-0	0-1-1	1	0	0	0	0	0	5
24	Dunning	1-1	0-0	2-2	1-2-3	2	4	1	2	0	1	10
25	Ryan	0-2	0-0	0-0	1-0-1	3	0	2	1	0	0	9
32	Wright	0-3	0-0	0-0	1-0-1	2	0	0	0	0	0	15
33	Best	2-4	0-0	0-0	0-2-2	4	4	0	0	0	1	15
_	Team				3-3-6							
Tot	als	20-54	5-15	9-13	10-20-30	24	54	12	15	1	4	200
Ariz	ona	FG	3FG	FT	O-D-R	PF	ТР	Α	то	В	s	MIN
5	Johnson	3-8	0-3	4-4	3-7-10	3	10	3	5	0	1	27
-	Johnson Ashley	3-8 3-10	0-3 0-1	4-4 5-6	3-7-10 2-4-6	3 2	10 11	3 2	5 3	0 0	1 2	27 33
-						-				-		
21	Ashley	3-10	0-1	5-6	2-4-6	2	11	2	3	0	2	33
21 35 1	Ashley Tarczewski	3-10 2-4	0-1 0-0	5-6 2-2	2-4-6 2-5-7	2	11 6	2 0	3 1	0	2 0	33 31
21 35 1 4	Ashley Tarczewski York	3-10 2-4 1-6	0-1 0-0 1-4	5-6 2-2 5-6	2-4-6 2-5-7 0-0-0	2 2 1	11 6 8	2 0 0	3 1 0	0 1 3	2 0 2	33 31 28
21 35 1 4	Ashley Tarczewski York McConnell	3-10 2-4 1-6 4-11	0-1 0-0 1-4 2-4	5-6 2-2 5-6 2-2	2-4-6 2-5-7 0-0-0 1-8-9	2 2 1 1	11 6 8 12	2 0 0 4	3 1 0 0	0 1 3 0	2 0 2 6	33 31 28 36
21 35 1 4 0 14	Ashley Tarczewski York McConnell JCartwright	3-10 2-4 1-6 4-11 0-0 1-1	0-1 0-0 1-4 2-4 0-0	5-6 2-2 5-6 2-2 0-0	2-4-6 2-5-7 0-0-0 1-8-9 0-0-0	2 2 1 1 0	11 6 8 12 0	2 0 4 1	3 1 0 0	0 1 3 0 0	2 0 2 6 0	33 31 28 36 4
1 4 0	Ashley Tarczewski York McConnell JCartwright Ristic	3-10 2-4 1-6 4-11 0-0 1-1	0-1 0-0 1-4 2-4 0-0 0-0	5-6 2-2 5-6 2-2 0-0 0-0	2-4-6 2-5-7 0-0-0 1-8-9 0-0-0 0-0-0	2 2 1 1 0 1	11 6 8 12 0 2	2 0 4 1 0	3 1 0 0 0 1	0 1 3 0 0 0	2 0 2 6 0	33 31 28 36 4 2
21 35 1 4 0 14 23	Ashley Tarczewski York McConnell JCartwright Ristic Hollis-Jefferson	3-10 2-4 1-6 4-11 0-0 1-1 4-7	0-1 0-0 1-4 2-4 0-0 0-0 0-1	5-6 2-2 5-6 2-2 0-0 0-0 11-13	2-4-6 2-5-7 0-0-0 1-8-9 0-0-0 0-0-0 4-2-6	2 2 1 1 0 1 3	11 6 8 12 0 2 19	2 0 4 1 0 1	3 1 0 0 1 3	0 1 3 0 0 0 1	2 0 2 6 0 0 0	33 31 28 36 4 2 29
21 35 1 4 0 14 23	Ashley Tarczewski York McConnell JCartwright Ristic Hollis-Jefferson Pitts Team	3-10 2-4 1-6 4-11 0-0 1-1 4-7	0-1 0-0 1-4 2-4 0-0 0-0 0-0 0-1 1-1	5-6 2-2 5-6 2-2 0-0 0-0 11-13 0-0	2-4-6 2-5-7 0-0-0 1-8-9 0-0-0 0-0-0 4-2-6 1-0-1	2 2 1 1 0 1 3	11 6 8 12 0 2 19	2 0 4 1 0 1	3 1 0 0 1 3	0 1 3 0 0 0 1	2 0 2 6 0 0 0	33 31 28 36 4 2 29
21 35 1 4 0 14 23 24	Ashley Tarczewski York McConnell JCartwright Ristic Hollis-Jefferson Pitts Team als	3-10 2-4 1-6 4-11 0-0 1-1 4-7 1-1 19-48	0-1 0-0 1-4 2-4 0-0 0-0 0-1 1-1 4-14	5-6 2-2 5-6 2-2 0-0 0-0 11-13 0-0	2-4-6 2-5-7 0-0-0 1-8-9 0-0-0 0-0-0 4-2-6 1-0-1 0-1-1	2 2 1 1 0 1 3 1 1 4	11 6 8 12 0 2 19 3	2 0 4 1 0 1 0 11	3 1 0 0 1 3 0	0 1 3 0 0 0 1 0 5	2 0 2 6 0 0 0 0	33 31 28 36 4 2 29 10
21 35 1 4 0 14 23 24 Tot	Ashley Tarczewski York McConnell JCartwright Ristic Hollis-Jefferson Pitts Team als	3-10 2-4 1-6 4-11 0-0 1-1 4-7 1-1 19-48 1st 2	0-1 0-0 1-4 2-4 0-0 0-0 0-1 1-1 4-14	5-6 2-2 5-6 2-2 0-0 0-0 11-13 0-0 29-34	2-4-6 2-5-7 0-0-0 1-8-9 0-0-0 0-0-0 4-2-6 1-0-1 0-1-1 13-27-40	2 2 1 1 0 1 3 1 14 %	11 6 8 12 0 2 19 3 71	2 0 4 1 0 1 0 11 %	3 1 0 0 1 3 0 13	0 1 3 0 0 0 1 0 5 6	2 0 2 6 0 0 0 0	33 31 28 36 4 2 29 10

Officials: John Higgins, Tony Padilla, Brett Nansel

RECAP

68

86

TUCSON, Ariz. (AP) - Rondae Hollis-Jefferson scored 19 points and No. 2 Arizona used a stifling defense in a decisive second-half run to give the Wildcats a 71-54 victory over Cal-Irvine on Wednesday night.

The Wildcats (3-0) trailed from late in the first half until their defense intensified in a 15-0 run midway through the second half. The Anteaters (2-1) went six minutes without a point and committed five turnovers during the outburst.

Arizona's best offense was at the foul line, where the Wildcats made 29 of 34, 11 of 13 by Hollis-Jefferson. Cal-Irvine was 9 of 13 at the line

T.J. McConnell scored 12 points and Brandon Ashley 11 for the Wildcats. Freshman Stanley Johnson had 10 points and 10 rebounds

e Nelson and Travis Souza scored 11 apiece for UC-Irvine.

Mamadou Ndiaye, the Anteaters' 7-foot-6 center, scored nine and was a formidable obstacle in the middle of the team's zone defense. Hollis-Jefferson had an emphatic dunk over the Anteaters' big man.

Arizona outscored UC-Irvine 30-8 in the last 10 1/2 minutes.

Mike Best scored on a layup and the Anteaters led 46-41 with 10:30 to play.

Then came the run the big, loud McKale Center crowd had anticipated all night.

The first seven points of the run came from the foul line, four by Hollis-Jefferson, who also missed a pair. His two free throws with 7:53 to play gave Arizona a 47-46 lead, its first since Ndiaye's inside basket put UC-Irvine up 26-24 with 2:40 left in the first half.

The Anteaters finished the first half with a 7-2 spurt to lead 29-26 at the break.

UC-Irvine, with four starters back from last season's Big West Conference regular-season championship team, used a 10-0 run to go up 19-14 on Alex Young's 3-pointer with 6:33 to play.

TJ. McConnell sank a 3-pointer to ignite a 10-2 Arizona spurt and the Wildcats were back on top, 24-22, after Hollis-Jefferson's bank shot from inside the lane with 4:05 left in the half.

But that was Arizona's last field goal of the half.

#3/4 Arizona



#3/4 Arizona

Missouri

Nov. 24, 2014 Attendance: 2,400													
Lahain Civic Center/Lahaina, Hawaii													
Mis	souri	FG	3F	G FT	O-D-R	PF	ΤР	А	то	В	s	MIN	
3	Williams III	5-1	1 0-3	2 1-4	1-4-5	3	11	0	3	1	0	28	
44	Rosburg	2-4	0-1	0-0	1-4-5	5	4	0	0	1	0	14	
13	Gill-Caesar	2-7	1-3	2 8-12	2-2-4	3	13	0	1	0	0	29	
14	Shamburger	3-6	0-3	3 5-6	0-2-2	1	11	3	4	0	1	31	
15	Clark	1-6	1-3	2 0-0	0-1-1	0	3	1	3	0	1	29	
2	Bello	0-0	0-0	0-0	0-2-2	2	0	1	1	0	0	8	
4	Isabell	0-2	0-2	2 0-0	0-0-0	0	0	1	1	0	0	9	
5	Allen	1-3	0-1	0-0	1-2-3	2	2	0	0	0	0	13	
12	Wright	1-3	1-3	2 0-0	0-4-4	1	3	0	2	0	0	14	
45	Post	1-2	0-1	0 4-4	2-5-7	3	6	1	2	0	0	25	
	Team				1-0-1								
Tot	als	16-4	4 3-1	3 18-2	6 8-26-34	20	53	7	17	2	2	200	
Aria	zona	FG	3F	G FT	O-D-R	PF	ΤР	А	то	В	s	MIN	
5	Johnson	4-8	1-3	2 5-8	2-2-4	3	14	2	1	1	3	29	
21	Ashley	5-9	0-	1 5-7	0-2-2	4	15	0	1	0	0	25	
35	Tarczewski	2-3	0-1	0 3-4	3-5-8	5	7	0	1	0	0	28	
1	York	1-4	1-	4 0-0	0-3-3	0	3	1	0	0	0	23	
4	McConnell	2-1			0-3-3	2	6	9	2	0	3	30	
0	JCartwright	1-2			0-2-2	3	2	2	1	0	2	10	
3	Victor	0-1			0-1-1	1	0	0	0	0	1	7	
14	Ristic	3-6			1-1-2	1	7	0	0	0	0	8	
23	Hollis-Jeffersor				1-5-6	4	15	0	0	0	0	23	
24	Pitts	1-3	1-3	2 0-0	0-0-0	2	3	0	0	0	1	17	
	Team				0-1-1								
Tot	als	24-5	3 5-1	6 19-2	5 7-25-32	2 25	72	14	6	1	10	200	
		1st	2nd	от	F	G%	3FG	%	FT9	6			
Mis	souri	25	28	-		36.4	23.		69.				
\riz	ona	32	40	-		15.3	31.	2	76.0	n			

Officials: Tommy Nunez, Ruben Ramos, Melvin Landry

RECAP

LAHAINA, Hawaii (AP) - Rondae Hollis-Jefferson and Brandon Ashley each scored 15 points, helping No. 2 Arizona wear down Missouri for a 72-53 victory in the opening round the Maui Invitational on Monday.

Arizona (4-0) has struggled shooting from the perimeter this season and had another rough day from behind the arc, hitting a couple shots late to finish 5 of 16 from 3-point range.

The Wildcats made up for it on defense, holding Missouri (2-2) to 36 percent shooting while scoring 24 points off the Tigers' 17 turnovers.

Freshman Stanley Johnson had 14 points for Arizona and T.J. McConnell nine assists to offset a 2-for-11 game from the floor.

Montaque Gill-Caesar led Missouri with 13 points

Arizona got off to slow starts in two of its three games, pulling away in the second half to beat Mount St. Mary's and UC Irvine.

The young Tigers opened the season with a frustrating 69-61 loss to Missouri-Kansas City, but bounced back with victories over Valparaiso and Oral Roberts. Missouri showed off its shooting proves against Oral Roberts, hitting 8 of 9 3-pointers in second half to pull away from Oral Roberts for a 78-64 win.

Neither team could hit much of anything early in Maui.

Arizona has struggled from the perimeter this season and it continued against the active Tigers. The Wildcats missed their first eight 3-pointers before getting a couple to drop late in the first half to take a 32-25 lead.

The Tigers had trouble with Arizona's length and athleticism, struggling to get good looks inside and clanking a couple of long 3-pointers high off the glass. Missouri shot 8 of 24 in the first half.

Arizona started to find the range a bit by getting the ball inside, hitting five of its first 10 shots to build the lead to 11 early in the second half.

The Wildcats kept dropping shots - 11 of 23 in the half - but kept stretching the lead for a spot in the Maui semifinals.

Lahain Civic Center/Lahaina, Hawaii													
Kans	sas State	FG	3FG	FT	O-D-R	PF	ΤР	А	то	в	s	MIN	
11	Williams	3-10	0-0	3-3	0-1-1	5	9	2	0	0	1	31	
42	Gipson	3-4	0-0	3-3	0-2-2	2	9	0	0	0	0	23	
1	Thomas	2-3	0-0	1-1	0-2-2	3	5	3	1	0	1	24	
2	Foster	7-14	6-9	3-4	0-1-1	3	23	0	3	0	1	34	
25	lwundu	3-5	0-0	3-4	2-3-5	2	9	2	4	0	0	29	
5	Harris	0-1	0-0	0-0	0-0-0	1	0	0	0	0	0	6	
10	Harris	1-2	0-0	0-0	0-0-0	2	2	0	2	0	0	8	
14	Edwards	0-4	0-1	1-3	1-1-2	1	1	0	0	1	1	11	
21	Bolden	0-0	0-0	0-0	0-0-0	0	0	0	0	0	0	1	
23	Johnson	1-1	1-1	3-6	1-1-2	1	6	1	0	0	1	17	
41	Hurt	2-5	0-1	0-0	1-3-4	3	4	0	1	0	0	16	
	Team				2-2-4								
Tota	ls	22-49	7-12	17-24	7-16-23	23	68	8	11	1	5	200	
Arizo	ona	FG	3FG	FT	O-D-R	PF	ТР	Α	то	В	s	MIN	
5	Johnson	3-8	1-2	7-8	2-5-7	4	14	0	1	0	1	25	
21	Ashley	3-8	0-1	4-5	1-4-5	2	10	1	6	1	1	34	
35	Tarczewski	7-9	0-0	4-8	3-0-3	3	18	1	0	0	0	32	
1	York	6-10	2-4	1-2	0-1-1	2	15	0	0	0	0	25	
4	McConnell	3-5	1-1	0-1	0-4-4	3	7	6	3	0	2	33	
	JCartwright	0-0	0-0	2-2	0-0-0	0	2	1	0	0	0	7	
	Ristic	0-1	0-1	0-0	0-1-1	1	0	0	0	0	0	7	
23	Hollis-Jefferson	2-4	0-1	2-2	2-6-8	1	б	3	1	3	0	30	
24	Pitts	0-0	0-0	0-0	0-1-1	2	0	0	0	0	0	7	
	Team				0-0-0				1				
Tota	ls	24-45	4-10	20-28	8-22-30	18	72	12	12	4	4	200	
	1	st 2	nd C	т	FG	i%	3FG	%	FT9	6			
Kans	as State 3	30 3	8	-	44	.9	58.	3	70.8	3			
	ona 🤤	31 4	11		53		40.0		71.4				

Officials: Dave Hall, Randy McCall, Tim Nestor

RECAP

53

72

LAHAINA, Hawaii (AP) - Kaleb Tarczewski scored 18 points, Gabe York added 15 and No. 3 Arizona hung on to win its first close game of the season, beating Kansas State 72-68 Tuesday in the Maui Invitational semifinals.

Arizona (5-0) had rolled through its first four games despite some slow starts and shot 53 percent against Kansas State, yet couldn't shake the scrappy Wildcats.

Trailing by nine in the second half, Kansas State (3-2) whittled the lead down to a single possession in the final minute.

Arizona went up 69-64 after three free throws by Stanley Johnson and York, but Marcus Foster cut the lead to two on a 3-pointer with 11 seconds left.

Rondae Hollis-Jefferson finally helped Arizona secure a spot in Wednesday night's championship game by hitting two free throws with 4 seconds left.

Johnson finished with 14 points and seven rebounds.

Foster scored 23 points and went 6 for 9 from 3-point range for Kansas State.

Arizona has been plagued by slow starts this season, and the Maui opener against Missouri was no different. The Wildcats, as they did in previous games, pulled away in the second half for a 19-point win - but they probably couldn't afford another uninspired start against Kansas State.

In their tournament opener, the Wildcats jumped on Purdue early, creating easy scoring opportunities through turnovers while building a 15-point lead. Kansas State let up down the stretch to let the Boilermakers back in it, but pulled out a physical victory.

A fast start was no problem for either team in the semifinals.

Playing quickly in both directions, Arizona and Kansas State traded athletic plays - Johnson's tomahawk dunk down the lane was a highlight - and baskets in an entertaining opening 10 minutes.

Neither team was able to get much separation, and the half ended with Stephen Hurt jamming in a putback at the buzzer to pull Kansas State to 31-30.

The second half continued the same way until T.J. McConnell and York hit consecutive 3-pointers to put Arizona up 52-43 midway through.

Kansas State clawed its way back, pulling to 66-64 on a 3-pointer by Foster with 2:30 left.

K-State kept fighting back each time, but couldn't complete the comeback as Arizona hit six of eight free throws in the final 22 seconds.

6	#3/4 Arizona	61
6	#15/15 San Diego State	59
Nov. 26, 2014	Attendance: 2,400	

Lahain Civic Center/Lahaina, Hawaii													
Ariz	zona	FG	3FG	FT	O-D-R	PF	ΤР	А	то	в	s	MIN	
5	Johnson	4-14	1-1	9-10	5-4-9	2	18	1	2	1	3	37	
21	Ashley	3-6	0-0	0-0	0-5-5	4	6	0	3	2	2	35	
35	Tarczewski	0-3	0-0	3-4	0-1-1	5	3	1	2	1	1	27	
1	York	0-2	0-1	2-2	0-2-2	4	2	0	0	0	0	11	
4	McConnell	4-6	1-1	2-3	0-3-3	3	11	3	3	0	0	32	
0	JCartwright	1-4	0-1	0-0	1-2-3	1	2	2	0	0	0	9	
14	Ristic	1-2	0-0	0-0	0-1-1	0	2	0	0	0	0	3	
23	Hollis-Jefferson	5-13	0-2	4-5	3-3-6	0	14	2	1	3	1	32	
24	Pitts	1-2	1-2	0-0	2-0-2	0	3	1	0	0	0	14	
_	Team				2-0-2								
Tota	als	19-52	3-8	20-24	13-21-34	19	61	10	11	7	7	200	
San	Diego State	FG	3FG	FT	O-D-R	PF	ТР	Α	то	в	s	MIN	
0	Spencer	0-0	0-0	1-4	0-0-0	3	1	0	0	1	1	19	
5	Polee II	3-6	1-2	4-5	1-3-4	1	11	2	1	1	1	31	
13	Shepard	6-12	1-1	1-3	0-6-6	1	14	0	1	0	1	33	
20	O'Brien	1-4	0-1	1-2	2-4-6	4	3	1	2	0	0	31	
12	Kell	4-10	1-3	5-7	0-4-4	4	14	1	3	0	1	26	
2	Zabo	0-3	0-0	0-1	0-2-2	0	0	2	1	0	1	14	
3	Chol	2-4	0-0	1-2	1-0-1	2	5	1	3	2	0	17	
4	Allen	2-2	0-0	0-0	0-0-0	0	4	0	2	0	0	7	
10	Quinn	2-6	0-1	0-0	3-2-5	4	4	0	0	0	0	20	
21	Pope	1-1	1-1	0-0	0-0-0	0	3	0	1	0	0	2	
	Team				4-0-4								
Tota	als	21-48	4-9	13-24	11-21-32	19	59	7	14	4	5	200	
		1st 2	nd (от	FG	%	3FG	%	FT%	6			
Ariz	ona	32 2	9	-	36	.5	37.	5	83.3	3			
c	Diego State	31 2	8		43	0	44.		54.2				

Officials: Dave Hall, Mike Scyphers, Tim Nestor

RECAP

68

72

LAHAINA, Hawaii (AP) - Stanley Johnson had 18 points and nine rebounds, helping No. 3 Arizona gut out a 61-59 victory over No. 15 San Diego State for its second Maui Invitational Wednesday night.

Arizona (6-0) survived a stiff semifinal challenge against Kansas State and faced a bigger one against the athletic Aztecs (5-1).

The Wildcats traded blows in this heavyweight bout in paradise, coming up with the big plays down the stretch to win their 33rd straight regular-season non-conference game.

Rondae Hollis-Jefferson gave Arizona his usual exuberant boost and scored 14 points, while the Wildcats closed in around San Diego State defensively in the second half to add to the Maui title they won in 2000.

Trey Kell had a four-point play with 17 seconds to go and Winston Shepard hit a 3 with less than a second left, but it wasn't enough for the Aztecs.

Kell and Shepard had 14 points each to lead San Diego State, which made 11 of 29 shots in the second half.

An Arizona-San Diego State title game was what college basketball fans hoped for when the Maui Invitational brackets came out.

San Diego State got here by outlasting BYU in double overtime and dominating Pittsburgh in the semifinals.

Arizona pulled away from Missouri in its opener and pulled out a tight one against Kansas State.

That set up a marquee matchup in a budding rivalry.

Arizona has gotten the best of SDSU in recent years, winning three straight, including a thriller in Honolulu in 2012 and the Sweet 16 of the NCAA tournament last season.

The game lived up to the under-the-spotlight billing, two athletic teams trading baskets, elbows and floor burns in front of a packed-and-rowdy Lahaina Civic Center crowd.

San Diego State was in control early, patiently and effectively probing Arizona's defense. The Aztecs made 10 of 19 shots in the half.

The Wildcats kept up with volume shooting, fueled by their ability to get to the offensive glass. Arizona made 11 of 33 shots, but had 13 points off 11 offensive rebounds, including five by Johnson.

That allowed Arizona to lead 32-31 at halftime despite Gabe York and T.J. McConnell sitting late in the half with three fouls each.

Little changed in the second half, other than Arizona's shooting percentage.

The Aztecs and Wildcats continued to trade athletic plays, neither able to gain much traction on the other, tension building with each basket or swatted shot.

Hollis-Jefferson gave Arizona a little room blocking a 3-pointer by Dwayne Polee II and racing out for a breakaway dunk that made it 53-49.

#9/8 Gonzaga

#3/3 Arizona



#3/3 Arizona Attendances 14 150

Gardner-Webb

Dec. 2, 2014 Attendance: 14,150													
McKale Center/Tucson, Ariz.													
Gar	dner-Webb	FG	3FG	FT	O-D-R	PF	ΤР	А	то	В	s	MIN	
34	Hill	5-10	0-1	3-8	1-5-6	3	13	6	2	0	0	30	
20	Nelson	5-14	0-0	5-8	2-6-8	5	15	0	0	0	0	35	
2	Strange	5-7	5-6	0-0	0-2-2	1	15	6	3	0	0	31	
15	Davis	2-9	2-8	0-0	0-2-2	4	6	1	1	0	0	20	
23	Burbage	1-4	1-4	0-0	0-1-1	1	3	0	0	0	0	32	
4	McBride	4-7	2-4	0-0	0-1-1	0	10	2	2	0	0	16	
5	Poston	0-3	0-3	0-0	1-2-3	0	0	0	1	0	0	10	
21	Aholode	0-0	0-0	0-0	0-0-0	1	0	0	0	0	0	2	
24	lvey	0-3	0-3	3-3	0-1-1	0	3	2	0	0	0	14	
33	Hensley	0-1	0-0	0-0	0-0-0	3	0	0	2	0	0	10	
	Team				2-1-3								
Tot	als	22-58	10-29	11-19	6-21-27	18	65	17	11	0	0	200	
Aria	zona	FG	3FG	FT	O-D-R	PF	ΤР	А	то	в	s	MIN	
5	Johnson	6-9	3-4	3-4	3-5-8	0	18	1	1	0	2	26	
21	Ashley	3-8	0-1	1-2	1-7-8	5	7	0	1	0	2	27	
35	Tarczewski	5-8	0-0	0-1	4-3-7	3	10	0	2	0	0	26	
1	York	6-10	3-5	3-4	0-1-1	0	18	2	0	0	0	21	
4	McConnell	2-6	1-2	0-0	0-3-3	1	5	8	0	0	1	28	
0	JCartwright	2-2	1-1	0-0	0-3-3	0	5	7	1	0	1	13	
3	Victor	1-1	0-0	0-2	1-0-1	0	2	0	0	0	0	5	
14	Ristic	3-6	0-0	0-2	0-1-1	3	6	0	0	1	0	12	
23	Hollis-Jeffersor	5-8	1-1	0-0	2-4-6	3	11	4	3	1	1	23	
24	Pitts	2-4	1-2	0-1	0-2-2	1	5	1	0	0	1	14	
31	Korcheck	1-1	0-0	2-2	1-0-1	0	4	0	0	0	0	3	
44	Mason	0-0	0-0	0-0	0-0-0	0	0	0	0	0	0	1	
50	Hazzard	0-1	0-1	0-0	0-0-0	0	0	0	0	0	0	1	
	Team				0-2-2								
Tot	als	36-64	10-17	9-18	12-31-43	16	91	23	8	2	8	200	
		1st 2	nd O	т	FG	%	3FG	%	FT9	6			
Gar			37 -		37		34.		57.9				
			51 .		56		58		50 (

Gardner-Webb Arizona	28 40	37	-	37.9 56.3	34.5 58.8	57.9 50.0	
		51		30.5	20.0	50.0	
Officials: Dick Car	tmell, E	ric Curi	rv, Keith Kimble				

RECAP

TUCSON, Ariz. (AP) - Stanley Johnson and Gabe York each scored 18 points, and No. 3 Arizona blitzed Gardner-Webb during a 16-0 second-half run to roll over the Bulldogs 91-65 Tuesday night.

Arizona (7-0) needed to shake out the cobwebs after the holiday break and had to rally from a sluggish start with a big run to end the first half. The Wildcats again w flat to open the second half, but had an even bigger run in them, hitting 11 straight shots during an 18-2 stretch that put the game out of reach.

Arizona shot 56 percent and made 10 of 17 from 3-point range to extend its home winning streak to 25 games

Gardner-Webb (3-4) made the game close with a strong start to the second half before wilting under Arizona's athleticism

Tyler Strange and Tyrell Nelson each had 15 points to lead the Bulldogs

Arizona's main goal was to avoid a letdown against Gardner-Webb after winning three tough games for a second Maui Invitational title just before Thanksgiving. It figured to be a little tougher with a marquee match-up against No. 9 Gonzaga coming up on Saturday.

Gardner-Webb has played a tough non-conference schedule in its second season under Tim Craft and held up reasonably well before its trip to the desert, picking up a win over Clemson last week in the U.S Virgin Islands.

The Wildcats looked rusty after a five-day break, throwing up shots that barely nicked the rim, sailed high off the backboard or missed everything, as Johnson did on an open 3-pointer

Gardner-Webb had the clanking thing going early, too, putting up shots that were woefully short or caromed off the backboard without hitting rin

Arizona found the range late in the half. Gardner-Webb couldn't against the Wildcats' pressure

Arizona hit 5 of 9 shots from 3-point range in the first half, closing with a 14-4 run to take a 40-28 lead.

The Bulldogs hit 10 of 31 shots in the half, going 4 for 15 from 3-point range.

But Gardner-Webb still had some fight left.

The Bulldogs hit their first five shots of the second half, including three 3-pointers while opening with a 13-2 run that cut Arizona's lead to 42-41.

Once Arizona turned up the pressure that was it

Smothering the Bulldogs with their pressure defense, Arizona set up easy shots in transition, scoring 16 straight points to go up 67-48.

Rondae Hollis-Jefferson and Brandon Ashley had the highlights of the run with a pair of backboard-shaking dunks; Hollis-Jefferson two-handed on an alley-oop from York Ashley one-handed on a drive down the lane.



65

91

	Dec. 6, 2014	At	tenda	nce: 1	4,655							
	I	ИсКа	le C	ente	r/Tucso	on,	Ar	iz.				
Goi	nzaga	FG	3FG	FT	O-D-R	PF	ΤР	А	то	в	s	MIN
33	Wiltjer	6-16	1-6	2-2	3-4-7	0	15	1	0	0	0	34
24	Karnowski	5-7	0-0	0-0	4-7-11	2	10	1	3	0	1	36
4	Pangos	3-10	1-3	1-2	0-3-3	4	8	6	4	0	0	43
5	Bell Jr.	4-8	1-3	3-4	0-3-3	3	12	1	1	0	1	36
22	Wesley	3-8	1-2	3-7	2-2-4	4	10	1	2	1	0	37
0	Melson	0-2	0-1	0-0	0-0-0	0	0	0	0	0	0	7
2	Nunez	0-0	0-0	0-0	0-0-0	1	0	0	0	0	0	3
3	Dranginis	1-4	0-2	0-0	1-1-2	4	2	1	0	0	2	12
11	Sabonis	1-3	0-0	4-4	1-3-4	4	б	0	3	0	1	17
_	Team				3-2-5							
Tot	als	23-58	4-17	13-19	14-25-39	22	63	11	13	1	5	225
Ari:	tona	FG	3FG	FT	O-D-R	PF	ΤР	Α	то	В	s	MIN
<u>Ari:</u> 5	zona Johnson	FG 3-7	3FG 1-4	FT 4-6	0-D-R 1-5-6	PF 2	<u>тр</u> 11	A 2	<u>то</u> 4	<u>В</u> 0	s 2	MIN 35
5	Johnson	3-7	1-4	4-6	1-5-6	2	11	2	4	0	2	35
5 21	Johnson Ashley	3-7 6-11	1-4 2-2	4-6 0-0	1-5-6 1-4-5	2 4	11 14	2 2	4 0	0 1	2 0	35 38
5 21 35	Johnson Ashley Tarczewski	3-7 6-11 4-7	1-4 2-2 0-0	4-6 0-0 3-3	1-5-6 1-4-5 2-5-7	2 4 2	11 14 11 5 12	2 2 1 1 2	4 0 3	0 1 0	2 0 0	35 38 38
5 21 35 1	Johnson Ashley Tarczewski York	3-7 6-11 4-7 2-7	1-4 2-2 0-0 0-2	4-6 0-0 3-3 1-2	1-5-6 1-4-5 2-5-7 0-0-0	2 4 2 1	11 14 11 5	2 2 1 1	4 0 3 0	0 1 0 0	2 0 0	35 38 38 18
5 21 35 1 4	Johnson Ashley Tarczewski York McConnell	3-7 6-11 4-7 2-7 4-10	1-4 2-2 0-0 0-2 1-4	4-6 0-0 3-3 1-2 3-7	1-5-6 1-4-5 2-5-7 0-0-0 0-3-3	2 4 2 1 4	11 14 11 5 12	2 2 1 1 2	4 0 3 0 3	0 1 0 0	2 0 0 0 3	35 38 38 18 31
5 21 35 1 4 0	Johnson Ashley Tarczewski York McConnell JCartwright	3-7 6-11 4-7 2-7 4-10 1-2 0-0	1-4 2-2 0-0 0-2 1-4 0-1	4-6 0-0 3-3 1-2 3-7 0-0	1-5-6 1-4-5 2-5-7 0-0-0 0-3-3 0-2-2	2 4 2 1 4 0 0 2	11 14 11 5 12 2 0 8	2 2 1 1 2 3	4 0 3 0 3 1 0 2	0 1 0 0 0	2 0 0 3 0	35 38 38 18 31 9
5 21 35 1 4 0 14	Johnson Ashley Tarczewski York McConnell JCartwright Ristic	3-7 6-11 4-7 2-7 4-10 1-2 0-0	1-4 2-2 0-0 0-2 1-4 0-1 0-0	4-6 0-0 3-3 1-2 3-7 0-0 0-0	1-5-6 1-4-5 2-5-7 0-0-0 0-3-3 0-2-2 0-0-0	2 4 2 1 4 0 0	11 14 11 5 12 2 0	2 2 1 2 3 0	4 0 3 0 3 1 0	0 1 0 0 0 0 0	2 0 0 3 0 0	35 38 38 18 31 9 4
5 21 35 1 4 0 14 23	Johnson Ashley Tarczewski York McConnell JCartwright Ristic Hollis-Jefferson	3-7 6-11 4-7 2-7 4-10 1-2 0-0 2-5	1-4 2-2 0-0 0-2 1-4 0-1 0-0 1-2	4-6 0-0 3-3 1-2 3-7 0-0 0-0 3-4	1-5-6 1-4-5 2-5-7 0-0-0 0-3-3 0-2-2 0-0-0 2-4-6	2 4 2 1 4 0 0 2	11 14 11 5 12 2 0 8	2 1 1 2 3 0 2 0	4 0 3 0 3 1 0 2 0	0 1 0 0 0 0 0 0	2 0 0 3 0 1	35 38 38 18 31 9 4 37
5 21 35 1 4 0 14 23	Johnson Ashley Tarczewski York McConnell JCartwright Ristic Hollis-Jefferson Pitts Team	3-7 6-11 4-7 2-7 4-10 1-2 0-0 2-5 1-3	1-4 2-2 0-0 0-2 1-4 0-1 0-0 1-2	4-6 0-0 3-3 1-2 3-7 0-0 0-0 3-4	1-5-6 1-4-5 2-5-7 0-0-0 0-3-3 0-2-2 0-0-0 2-4-6 1-0-1	2 4 2 1 4 0 0 2	11 14 11 5 12 2 0 8	2 1 1 2 3 0 2 0	4 0 3 0 3 1 0 2	0 1 0 0 0 0 0 0	2 0 0 3 0 1	35 38 38 18 31 9 4 37
5 21 35 1 4 0 14 23 24	Johnson Ashley Tarczewski York McConnell JCartwright Ristic Hollis-Jefferson Pitts Team als	3-7 6-11 4-7 2-7 4-10 1-2 0-0 2-5 1-3 23-52	1-4 2-2 0-0 0-2 1-4 0-1 0-0 1-2 1-2 6-17	4-6 0-0 3-3 1-2 3-7 0-0 0-0 3-4 0-0	1-5-6 1-4-5 2-5-7 0-0-0 0-3-3 0-2-2 0-0-0 2-4-6 1-0-1 0-1-1	2 4 2 1 4 0 2 2 17	11 14 11 5 12 2 0 8 3	2 2 1 2 3 0 2 0 13	4 0 3 0 3 1 0 2 0	0 1 0 0 0 0 0 0 0 1	2 0 0 3 0 1 1	35 38 38 31 9 4 37 15
5 21 35 1 4 0 14 23 24 Tot	Johnson Ashley Tarczewski York McConnell JCartwright Ristic Hollis-Jefferson Pitts Team als	3-7 6-11 4-7 2-7 4-10 1-2 0-0 2-5 1-3 23-52 1st 2	1-4 2-2 0-0 0-2 1-4 0-1 0-0 1-2 1-2 1-2 6-17 nd C	4-6 0-0 3-3 1-2 3-7 0-0 0-0 3-4 0-0 14-22	1-5-6 1-4-5 2-5-7 0-0-0 0-3-3 0-2-2 0-0-0 2-4-6 1-0-1 0-1-1 7-24-31	2 4 2 1 4 0 2 2 2 17 %	11 14 11 5 12 2 0 8 3 66	2 2 1 2 3 0 2 0 1 3 %	4 0 3 1 0 2 0 13	0 1 0 0 0 0 0 0 0 0 1	2 0 0 3 0 1 1	35 38 38 31 9 4 37 15

Officials: Michael Greenstein, Deldre Carr, Kevin Br

RECAP

TUCSON, Ariz, (AP) - T.J. McConnell scored six of h Arizona held on for a 66-63 victory over No. 9 Gor the first of three missed free throws with 3.3 second

Arizona (8-0) rallied from a poor-shooting first has second half to force overtime. McConnell, limited i assertive in the extra period, leading the Wildcats to their 26th straight home win.

ndon Ashley had 14 points for Arizona, which has won 35 straight regular-seasor non-conference games.

Gonzaga (7-1) shot well inside, but went 4 for 17 from 3-point range and had two key turnovers late in overtime

Wesley had a chance to tie the game after being fouled on a 3-pointer, but was well rt on his first attempt and clanged away the other two.

Kyle Wiltjer led the Bulldogs with 15 points. Kevin Pangos had six assists, but was held to eight points on 3-of-10 shooting

Arizona rolled Gonzaga in the round of 32 in last season's NCAA tournament, and the rematch was a marquee matchup of deep, talented teams butting heads in one of college basketball's best venues.

Arizona's forte has been defense. Even when the Wildcats have struggled on offense, the defense has come to the rescue, leading to impressive wins over Kansas State and San Diego State on the way to the Maui Invitational title last week.

Gonzaga, which won the NIT Season Tip-Off, has gotten to this point behind one of the nation's most efficient offenses, ranking third nationally with 54 percent shooting while winning by an average of 29.4 points per game.

Wiltjer kicked off the game with an air ball on an open jumper, a prelude for what was a physical, don't-give-an-inch first half.

Arizona struggled against Gonzaga's pack-it-in defense, missing 11 of its first 14 shots mostly from outside - while going 9 of 27 in the first half.

a short stint to go up seven, and then struggled again to finish the first half at 9 of 29 from the field

scored on a spinning drive and found Elliott Pitts on a kick-out 3-pointer to tie it at 27

big shots instead of clanks.

offensive rebounds

tying it on a jumper by Ashley with 1:25 left

the corner just missed.

	I	иска	ile C	ente	r/Tucs	on,	Ar	IZ.				
Uta	h Valley	FG	3FG	FT	O-D-R	PF	ТР		то	В	s	MIN
15	Bruneel	2-5	0-0	1-6	3-3-6	1	5	2	2	0	0	29
20	Evans	0-2	0-0	0-0	0-2-2	5	0	0	1	0	1	16
2	Davis	2-4	0-1	6-6	0-3-3	2	10	3	2	0	0	21
3	Williams	0-3	0-1	8-8	0-2-2	4	8	1	5	0	0	25
21	Nelson	3-8	2-4	0-0	0-0-0	0	8	0	3	1	0	26
5	Jackson	1-5	1-2	0-0	0-0-0	2	3	1	0	0	0	14
11	Robison	2-4	1-1	0-0	0-0-0	0	5	1	1	0	0	8
14	Cardwell	0-0	0-0	0-0	0-0-0	0	0	0	0	0	0	1
22	Ross	5-7	2-2	0-2	0-1-1	3	12	0	1	0	0	18
24	Carr	0-2	0-2	1-2	1-1-2	4	1	2	0	0	0	22
42	Hamilton	2-6	0-0	0-0	0-2-2	3	4	1	2	0	0	13
45	Gubler	0-1	0-0	0-0	0-1-1	5	0	0	1	1	0	7
	Team				2-2-4							
Tota	als	17-47	6-13	16-24	6-17-23	29	56	11	18	2	1	200
Ariz	zona	FG	3FG	FT	O-D-R	PF	тр	А	то	в	s	MIN
5	Johnson	5-7	1-3	3-7	1-5-7	2	14	3	3	1	3	21
21	Ashley	2-5	1-1	2-3	0-4-4	1	7	0	3	1	1	21
35	Tarczewski	1-2	0-0	2-2	0-2-2	0	4	1	2	1	0	19
1	York	4-10	2-8	1-2	0-0-0	2	11	2	0	1	1	20
4	McConnell	3-4	0-1	0-0	0-1-1	3	6	3	2	0	3	15
0	JCartwright	3-4	0-1	1-2	0-2-2	2	7	3	1	0	1	24
3	Victor	2-2	0-0	2-2	0-1-1	0	6	0	0	2	0	12
14	Ristic	5-6	0-0	3-5	4-3-7	4	13	0	0	2	0	18
23	Hollis-Jefferson	4-6	0-1	4-7	2-8-10	2	12	1	4	0	0	21
24	Pitts	2-5	2-4	1-2	0-2-2	1	7	2	0	0	0	20
31	Korcheck	0-0	0-0	0-0	1-1-2	1	0	1	0	0	0	5
50	Hazzard	0-0	0-0	0-0	0-0-0	0	0	0	0	0	0	1
55	Mellon	0-1	0-1	0-0	0-1-1	0	0	0	0	0	0	3
	Team				1-0-1							
	als	31-52	6-20	19-32	10-30-40	19	87	16	15	8	9	200
Tota												
Tota		1ct 2	nd C	т	FG	06	3EG	06	ET 9	6		
				DT -	FG 36		3FG 46.		FT% 66.3			

.ehiah

RECAP

TUCSON, Ariz. (AP) - Freshman Stanley Johnson's 14 points led a balanced attack for No. 3 Arizona in the Wildcats' 87-56 win over Utah Valley on Tuesday night

Rondae Hollis-Jefferson scored 12 points and pulled down 10 rebounds, Dusan Ristic scored 13 points and Gabe York added 11 for the Wildcats (9-0). Ristic and Johnson each had seven rebounds.

Utah Valley went seven minutes of the second half without a point, trailing 62-30 at the 12-minute mark. Arizona continued to pull away, leading by 34 points at one point.

The win gave Arizona 36 straight regular-season non-conference victories, the longest streak in the nation.

The Wildcats used a 12-0 run over 3 1/2 minutes of the first half to take a commanding lead, going from a 16-14 deficit at the 13:04 mark to a 26-16 lead a short time later or Parker Jackson-Cartwright's steal and layup.

The Wolverines (3-5) led 16-14 after guard Jaden Jackson hit a 3-pointer with 13:24 to go in the first half, but they never held a lead again. Utah Valley lost its fourth straight game.

Arizona's defense was the major difference, as the Wildcats forced Utah Valley into 17-of-47 shooting for the game and shut off the penetration lanes and got eight blocked shots

An alley-oop from Johnson to Kaleb Tarczewski for a dunk with 6:24 to play in the first half gave the Wildcats a 34-24 lead. Arizona took its largest lead of the half on a 3-pointer from the right baseline by Elliott Pitts that made it 42-28 at halftime.

Arizona opened the second half on a 20-2 run, ignited by 3-pointers from Johnson and York and a dunk by York at 16:40. That slammed the door on Utah Valley's chances.

Chad Ross led the Wolverines with 12 points and Marcel Davis added 10. It was the first meeting between the two schools and the highest-ranked team Utah Valley has ever played.

63 66 Dec 9 2014

Utah Valley #3/3 Arizona Attendance: 14,321 56

87

									Gubici	01	00	00	0
R	PF	TP	Α	то	В	S	MIN		Team				2-2
	2	11	2	4	0	2	35	Tota	als	17-47	6-13	16-24	6-17
	4	14	2	0	1	0	38						
	2	11	1	3	0	0	38	Ariz	ona	FG	3FG	FT	0-[
	1	5	1	0	0	0	18	5	Johnson	5-7	1-3	3-7	1-5
	4	12	2	3	0	3	31	21	Ashley	2-5	1-1	2-3	0-4
	0	2	3	1	0	0	9	35	Tarczewski	1-2	0-0	2-2	0-2
	0	0	0	0	0	0	4	1	York	4-10	2-8	1-2	0-0
	2	8	2	2	0	1	37	4	McConnell	3-4	0-1	0-0	0-1
	2	3	0	0	0	1	15	0	JCartwright	3-4	0-1	1-2	0-2
								3	Victor	2-2	0-0	2-2	0-1
1	17	66	13	13	1	7	225	14	Ristic	5-6	0-0	3-5	4-3
								23	Hollis-Jefferson	4-6	0-1	4-7	2-8
FC	%	3FG	%	FT%	6			24	Pitts	2-5	2-4	1-2	0-2
39	9.7	23.	5	68.4	1			31	Korcheck	0-0	0-0	0-0	1-1
44	1.2	35.	3	63.6	5			50	Hazzard	0-0	0-0	0-0	0-0
								55	Mellon	0-1	0-1	0-0	0-1
rill									Team				1-(
								Tota	als	31-52	6-20	19-32	10-3
his	12 p	oints	in o	overt	ime	e an	d No. 3					т	
nza	aga a	fter B	yro	n We	sley	/ air	-balled				28 -	-	
nd	s left	on Sa	iture	day.				Ariz	ona -	42 4	15 ()	
alt	fand	a co	unl	e of	def	icite	in the	Offi	cials: Mike Reed,	Mark W	/hitehe	ad, Sha	wn Le
							ole, was						

Gonzaga struggled early on against Arizona's all-over pressure. It found a rhythm for

The Wildcats went on a short run to end the half behind Ashley, who hit a 3-pointer,

The second half was completely different, with the teams trading athletic plays and

Gonzaga did most of its damage inside, getting into the lane and crashing for

The Zags pushed the lead to 60-54 on a putback by Wiltjer, but Arizona fought back,

Wiltjer had a chance to win it at the end of regulation, but his turning 3-pointer from

Oakland



#3/3 Arizona

RV/RV Michigan

McKale Center/Tucson, Ariz. Michigan FG 3FG FT O-D-R PF TP A TO B S Min 3 Chatman 3:8 1:4 1:2 O-4:4 4:8 2:2 0:3 19 34 Donnal 2:2 1:1 0:0 1:0 1:2 5:0 0:0 0:0 1:4 Hayes 21 Irvin 6-13 2:6 0:0 2:4:2 2:1 1:0 0:24 1:1 Danial 23 LeVert 2:9 2:2 2:4:0:1 0:0 0:0 0:0 2:2 Colored 0:1 1:0 0:0 1:0 0:0 1:0 0:0 1:0 0:0 0:0 1:0 0:0 1:0 0:0 <t< th=""><th>1</th><th>Dec. 13, 2014</th><th>At</th><th>tenda</th><th>nce: 1</th><th>4,655</th><th></th><th></th><th></th><th></th><th></th><th></th><th></th><th>1</th><th>Dec. 16</th></t<>	1	Dec. 13, 2014	At	tenda	nce: 1	4,655								1	Dec. 16
3 Chatman 3.8 1.4 1.2 0.4.4 4 8 2 2 0 3 1 Hayes 34 Donnal 2.2 1.1 0.0 1.0-1 2 5 0 0 0 1 23 McCun 10 Walton Jr. 2.7 0.2 3.7 0.3.3 0 7 5 0 0 0 1 42 Petros 21 Irvin 6.13 2.6 0.0 2.2-2.2 2 1.4 0 0 2.0 0 2.0 0 2.0 0 2.0 1 1 0 0 1 10 10 10 10 10 10 </th <th></th> <th>N</th> <th>1cKa</th> <th>le C</th> <th>ente</th> <th>r/Tucs</th> <th>on,</th> <th>Ar</th> <th>iz.</th> <th></th> <th></th> <th></th> <th></th> <th>· —</th> <th></th>		N	1cKa	le C	ente	r/Tucs	on,	Ar	iz.					· —	
34 Donnal 2-2 1-1 0-0 1-0-1 2 5 0 0 0 10 23 McZund 10 Walton Jr. 2-7 0-2 3-7 0-3-3 0 7 5 0 0 1 34 10 Walton Jr. 2-7 0-2 3-7 0-3-3 0 7 5 0 0 1 34 23 LeVert 2-9 2-5 2-2 0-3-3 1 3 0 0 1 26 Felder 24 Abbrecht 1-3 0-0 0-0 0 0 0 0 0 2 0 1 16 10 10 0 24 Welten 1 10 10 0 2 0 0 2 0 10 0 2 10 10 10 10 10 10 0 1 10 10 10 10 10 10 10 10 10 10 10 10 10 10 10 </th <th>Mic</th> <th>:higan</th> <th>FG</th> <th>3FG</th> <th>FT</th> <th>O-D-R</th> <th>PF</th> <th>ΤР</th> <th></th> <th>то</th> <th>В</th> <th>s</th> <th>MIN</th> <th>Oal</th> <th>kland</th>	Mic	:higan	FG	3FG	FT	O-D-R	PF	ΤР		то	В	s	MIN	Oal	kland
10 Walton Jr. 2-7 0-2 3-7 0-3-3 0 7 5 0 0 1 34 42 Petros 21 Irvin 6-3 2-6 0-0 2-0-2 2 14 0 1 0 1 34 11 Daniels 21 Irvin 6-3 2-6 0-0 2-0-2 2 14 0 1 0 1 35 20 Felder 2 Abdur-Ahkman 0-0 0-0 0-0 0-1-1 0 1 1 10 Holding 10 Holding 0 0 1 1 1 1 1 1 1 1 1 10 0 1 1 1 10 0 1 1 1	3	Chatman		1-4	1-2		4				0			4	
21 Irvin. 6-13 2-6 0-0 2-0-2 2 14 0 1 0 24 23 LeVert 29 2-5 2-2 0-3-3 2 8 2 5 0 1 35 0 0 24 20 Felder 23 LeVert 2-9 2-5 2-2 0-3-3 1 3 0 0 1 26 Felder 24 Dawkins 0-0 0-0 0-0 0-1-1 0 0 0 0 2 0 0 2 0 0 2 0 0 2 0 0 2 0 0 2 0 0 2 0 0 2 0 0 2 0 0 2 0 0 2 0 0 0 1 1 1 0 2 0 0 1 1 0 2 0 0 <td>34</td> <td>Donnal</td> <td>2-2</td> <td>1-1</td> <td></td> <td>1-0-1</td> <td>2</td> <td></td> <td>0</td> <td>0</td> <td>0</td> <td></td> <td></td> <td>23</td> <td>McCun</td>	34	Donnal	2-2	1-1		1-0-1	2		0	0	0			23	McCun
23 LeVert 2-9 2-5 2-2 0-3-3 1 3 3 0 0 1 35 0 1 15 0 Hill 12 Abdur-Rahkman 0-0 0-0 0-1-1 0 1 1 11 10 10 10 0 1 1 11 1 10 10 0 1 1 11 10 10 10 1 1 11 10 10 10 11 1 11 10 10 10 11 1 11 10 10 10 11 10 10 10 10 10 10 10 </td <td>10</td> <td>Walton Jr.</td> <td>2-7</td> <td>0-2</td> <td>3-7</td> <td></td> <td></td> <td>7</td> <td>5</td> <td>0</td> <td>0</td> <td>1</td> <td></td> <td>42</td> <td>Petros</td>	10	Walton Jr.	2-7	0-2	3-7			7	5	0	0	1		42	Petros
2 Albrecht 1-3 1-3 0-0 0-3-3 1 3 3 0 0 1 26 0 Hill 12 Abdru-Rahkman 0-0 0-0 0-0 0-1-1 0 1 1 1 1 Hoppe 25 Olyo 22 0 0 1											0	0		11	
12 Abdur-Rahkman 0-0 0-0 0-1-1 0 <td>23</td> <td>LeVert</td> <td>2-9</td> <td>2-5</td> <td>2-2</td> <td>0-3-3</td> <td>2</td> <td>8</td> <td>2</td> <td>5</td> <td>0</td> <td>1</td> <td>35</td> <td>20</td> <td>Felder</td>	23	LeVert	2-9	2-5	2-2	0-3-3	2	8	2	5	0	1	35	20	Felder
20 Lonergan 0.0 0.0 0.0 0.1 0 1 <th1< th=""> <th1< th=""> 1</th1<></th1<>	2	Albrecht	1-3	1-3	0-0	0-3-3	1	3	3	0	0	1	26	0	Hill
24 Dawkins 0-3 0-3 0-0 0-0-0 2 0 0 1 1 2 2 0 0 2 0 0 1 1 3 3 8 0 1 0 0 2 3 3 8 0 1 0 0 2 3 3 Weave Team	12	Abdur-Rahkman	0-0	0-0	0-0	0-1-1	0	0	0	0	0	0	4	2	William
322 Doyle 3-5 0-0 2-2 1-2-3 3 8 0 1 0 0 2.3 44 Bielfeldt 0-4 0-2 0-0 0-1-1 2 0 0 1 1 11 1 11 Team -2-2-4 - 1 - 1 7 200 0 0 1 1 11 1 11 1 11 1 11 1 11 1 1 11 1 11 1 11 1 11 1 11 1 1 11 1	20	Lonergan	0-0	0-0	0-0	0-1-1	0	0	0	0	0	0	2	10	Hoope
44 Bieffeldt 0-4 0-2 0-0 0-1-1 2 0 0 1 1 Team Totals 19-54 7-26 8-13 6-22-26 18 53 12 12 1 7 200 Arizona FG 3FG FT 0-0-R PF TP A TO B S MIN 5 Johnson 8-10 1-2 0-1 1-6-7 2 17 3 1 1 27 35 Tarczew 35 Tarczewski 5-6 0-0 5-6 2.5-7 2 15 0 1 1 27 4 McConell 3 Victor 0-2 0-0 0-1-1 2 15 0 0 1 1 27 4 McConell 3 0 0 2.3 17 10 10 2.1 17 10 12 4 McCon 3 3.1	24	Dawkins	0-3	0-3	0-0	0-0-0	2	0	0	2	0	0	12	25	Olujob
Team 2-2-4 1 Totals Totals Arizona FG 3FG FT O-D-R PF TP A TO 8 S MIX Arizona FG 3FG FT O-D-R PF TP A TO 8 S MIX 21 Ashley 4-6 1-2 0-1 1-6-7 2 1 1 1 24 Ashley 21 Ashley 4-6 1-2 1-3 2-4-6 3 10 0 0 1 1 24 Ashley 35 Tarczewski 5-6 0-0 5-6 2-5-7 2 15 0 0 224 4 McCon 1 York 6-12 3 0 0 1 1 0 224 0 0 1 24 1 KorCon 0 0 0 0 0 1 1 1 1 1 1 <	32	Doyle	3-5	0-0	2-2	1-2-3	3	8	0	1	0	0	23	33	Weave
Totals 19-54 7-26 8-13 6-20-26 18 53 12 12 1 7 200 Arizona FG 3FG FT O-D-R PF TP A TO B S MIN 5 Johnson 8-10 1-2 0-1 1-6-7 2 17 3 1 1 2/d Ashley 4-6 1 0 0 1 1 2/d Ashley 4-6 1 0 0 1 1 2/d Ashley 4-6 1 0 0 1 1 0 2/d Ashley 4-6 1 0 0 1 1 0 2/d Ashley 4 0 1 1 0 2/d Ashley 4 McCon 4 McCon 1 1 0 1 1/d 3 Victor 0 0 0 0 0 0 0 1 1/d	44	Bielfeldt	0-4	0-2	0-0	0-1-1	2	0	0	0	1	1	11	_	Team
Arizona FG 3FG FT O-D-R PF TP A TO B S MIN 5 Johnson 8-10 1-2 1-1 1-6-7 2 17 3 1 1 2.7 2 Ashley 5 Johnson 8-10 1-2 2-1 1-6-7 2 17 3 1 1 2.7 2 Ashley 3 1 1 2.7 2 3 1 1 2.7 2.7 3 1 1 2.7 1 3 1 1 2.7 1 3 1 1 2.7 1 3 3 1 1 2.7 1 3 3 1 1 2.7 1 1 0 0 1 2.7 1 1 0 1 2 1 1 1 1 1 1 1 1 1 1 1 1 1 1 1 <t< td=""><td></td><td>Team</td><td></td><td></td><td></td><td>2-2-4</td><td></td><td></td><td></td><td>1</td><td></td><td></td><td></td><td>Tot</td><td>als</td></t<>		Team				2-2-4				1				Tot	als
Arizona FG 3FG FT O-D-R PF TP A TO B S MIN 5 Johnson 5 Johnson 46 10 1-2 1-3 1-6-7 2 17 3 1 1 2 2 1 Ashley 21 Ashley 4-6 1-2 2 17 3 1 1 2.1 Ashley 35 Tarczewski 5-6 0-0 5-6 2.5-7 2 15 0 0 2.2 1 3 0 2.25 4 0 1 2.2 4 McCon 4 McCon 0 0 0 1 1 0 2.3 0	Tot	als	19-54	7-26	8-13	6-20-26	18	53	12	12	1	7	200		
5 Johnson 8-10 1-2 0-1 1-6-7 2 17 3 1 1 1 21 Ashley 4-6 1-2 1-3 24-6 3 10 0 0 1 1 27 3 1 1 1 24 Ashley 4-6 1-2 1-3 24-6 3 10 0 0 1 1 24 Ashley 35 Tarczew 35 Tarczew 35 Tarczew 35 Tarczew 35 Tarczew 36 0 0 1 1 24 4 McConnell 0-3 0 0 1 1 27 4 McConnell 0-3 0 0 1 1 0 1														Aria	zona
21 Ashley 4-6 1-2 1-3 2-4-6 3 10 0 0 1 1 24 35 Tarczew 35 Tarczewski 5-6 0-0 5-6 2-5-7 2 15 0 1 1 24 1 York 4 McConnell 0-3 0-2 0-0 1-5-6 1 0 7 0-1 1 21 4 4 1 0 27 4 McConnell 0-3 0-2 0-0 1-5-6 1 0 7 4 4 1 0 1 4 1 3 0 0 22 0 0 1 1 61/2 3 Victor 3 Victor 0-2 0-0 0-1 1-0.7 1 0 0 0 0 1 1 61/2 3 Victor 3 Victor 0-2 0-2 0-2 0 0 1 1 0 0 1 1 0 1 1 1 1 1 1 1 1 1 1 1 1 1 1 1 1 1 1 1	Ari	zona	FG	3FG	FT	O-D-R	PF	TP	Α	то	В	S	MIN	5	Johnso
35 Tarczewski 5-6 0-0 5-6 2-5-7 2 15 0 1 1 0 Z 1 York 6-12 3-7 0-1 0-1-1 2 15 4 0 1 1 0 Z 4 McCon 3 Victor 0 1 16 3	5	Johnson	8-10	1-2	0-1	1-6-7	2	17	3	1	1	1	27	21	Ashley
1 York 6-12 3-7 0-1 0-1-1 2 15 4 0 0 1 222 4 McCon 4 McConnell 0-3 0-2 0-0 1-5-6 1 0 7 3 0 0 222 0 0 1.5-6 1 0 7 3 0 0 223 0 1 6 1 4 1 0 1 6 1.5-6 1 0 0 1 22 4 McCon 3 Victor 0-2 0-0 0-1 1-1 1 4 1 0 0 1 1 1 1 16 3 Victor 14 Ristic 3-3 0-0 0-2 0-1 1	21	Ashley	4-6	1-2	1-3	2-4-6	3	10	0	0	1	1	24	35	Tarczev
4 McConnell 0-3 0-2 0-0 1-5-6 1 0 7 3 0 2 3 0 1 0 J.Carthy 0 J.Carthyright 2-5 0-1 0-0 0-1-1 1 4 4 0 1 16 3 Victor 14 Ristic 3-3 0-0 0-2 0-2-2 0 6 0 1 1 16 3 Victor 24 Holts-Jefferson 3-6 1-2 3-4 1-6 7 1 0 0 0 0 0 0 2 24 Hits 31 Korcheck 0-0 0-1 1-6 1 1 16 31 Korcheck 0-0 0-0 0-0 0 0 0 1 16 31 Korcheck 0-0 0-0 0-0 0 0 0 1 16 31 Korcheck 0-0 0-0 0 0<	35	Tarczewski	5-6	0-0	5-6	2-5-7	2	15	0	1	1	0	27	1	York
0 JCartwright 2-5 0-1 0-0 0-1-1 1 4 4 1 0 1 16 14 Ristic 3 Victor 0-2 0-0 0-1 1-0-1 0 0 0 0 0 1 16 14 Ristic 14 Ristic 3-3 0-0 0-2 2-2 0 0 1 0 1 16 14 Ristic 14 Ristic 3-3 0-0 0-2 2-2 0 0 0 0 1 12 34 Holls 32 Holls 32 Holls 32 Holls 33 Korche 16 0-1 0-1 1-2 0-0-0 0 0 0 0 0 1 16 31 Korche 16 Norcheck 0-0 0-0 0-0 0-0 0-0 0 0 0 0 1 16 35	1	York	6-12	3-7	0-1	0-1-1	2	15	4	0	0	1	22	4	McCon
3 Victor 0-2 0-0 0-1 1-0-1 0 0 0 0 0 14 Ristic 23 00 0-2 0-2-2 0 6 0 1 0 0 0 14 Ristic 23 00 0-2 0-2-2 0 6 0 1 0 0 1 2 23 Hollis-Jefferson 3-6 1-2 3-4 1-6-7 2 10 1 1 0 1 1 0 1	4	McConnell	0-3	0-2	0-0	1-5-6	1	0	7	3	0	0	23	0	JCartv
14 Ristic 3-3 0-0 0-2 0-2-2 0 6 0 1 0 0 1.2 23 Hollis-J 23 Hollis-Jefferson 3-6 1-2 3-4 1-6-7 2 10 1 2 0 0 2.5 24 Hits 24 Pitts 1-2 0-1 1-2 0-0-0 2 3 1 0 1 2.4 Nts Ncorcheck 0-0 0-0 0-0-0 0 0 0 0 0 1 5 Macon 0 0-0 0-0 0 0 0 0 0 1 5 Macon 0 0 0 0 0 0 0 0 0 0 1 1 1 1 3 5 Macon 1 1 1 1 1 1 1 1 1 1 1 1 1 1 1 1	0	JCartwright	2-5	0-1	0-0	0-1-1	1	4	4	1	0	1	16	3	Victor
23 Hollis-Jefferson 3-6 1-2 3-4 1-6-7 2 10 1 2 0 0 25 24 Pitts 24 Pitts 1-2 0-1 1-2 0-0-0 2 3 0 1 16 31 Korcheck 31 Korcheck 0-0 0-0 0-0 0-0 0 0 0 0 0 1 16 31 Korcheck 31 Korcheck 00 0 <t< td=""><td>3</td><td>Victor</td><td>0-2</td><td>0-0</td><td>0-1</td><td>1-0-1</td><td>0</td><td>0</td><td>0</td><td>0</td><td>0</td><td>0</td><td>4</td><td>14</td><td>Ristic</td></t<>	3	Victor	0-2	0-0	0-1	1-0-1	0	0	0	0	0	0	4	14	Ristic
24 Pitts 1-2 0-1 1-2 0-0-0 2 3 0 1 0 1 16 31 Korcheck 31 Norcheck 0 0 0 0 0 0 0 0 0 0 2 3 0 1 0 1 16 50 Hazzard 50 Hazzard 0 0-0 0-0 0-0 0 0 0 0 0 1 0 1 Team Totals 32-55 6-17 10-20 9-31-40 15 80 19 11 3 5 200	14	Ristic	3-3	0-0	0-2	0-2-2	0	6	0	1	0	0	12	23	Hollis-J
31 Korcheck 0.0	23	Hollis-Jefferson	3-6	1-2	3-4	1-6-7	2	10	1	2	0	0	25	24	Pitts
44 Mason 0-0 0-0 0-0 0-0 1 55 Mellon 50 Hazzard 0-0 0-0 0-0 0 0 0 0 1 0 1 Team 1-1-2	24	Pitts	1-2	0-1	1-2	0-0-0	2	3	0	1	0	1	16	31	Korche
50 Hazzard 0-0 0-0 0-0 0-0-0 0 0 1 Team Team 1-1-2 1-1-2 Totals Totals Totals Output Totals Output Output Output Output Totals Totals Output Output <t< td=""><td>31</td><td>Korcheck</td><td>0-0</td><td>0-0</td><td>0-0</td><td>0-0-0</td><td>0</td><td>0</td><td>0</td><td>0</td><td>0</td><td>0</td><td>2</td><td>50</td><td>Hazzar</td></t<>	31	Korcheck	0-0	0-0	0-0	0-0-0	0	0	0	0	0	0	2	50	Hazzar
Team 1-1-2 Totals 32-55 6-17 10-20 9-31-40 15 80 19 11 3 200 1st 2nd OT FG% 3FG% FT% Oakland	44	Mason	0-0	0-0	0-0	0-0-0	0	0	0	0	0	0	1	55	Mellon
Totals 32-55 6-17 10-20 9-31-40 15 80 19 11 3 5 200 1st 2nd OT FG% 3FG% FT% Oakland	50	Hazzard	0-0	0-0	0-0	0-0-0	0	0	0	1	0	0	1		Team
1st 2nd OT FG% 3FG% FT% Oakland		Team				1-1-2								Tot	
	Tot	als	32-55	6-17	10-20	9-31-40	15	80	19	11	3	5	200		
		1	st 2	nd C	т	FG	i %	3FG	%	FT9	6			Oal	kland
	Mic										-				

	1st	2nd	от	FG%	3FG%	FT%
Michigan	25	28	-	35.2	26.9	61.5
Arizona	36	44	-	58.2	35.3	50.0

Officials: Randy McCall, David Hall, Kelly Self

RECAP

TUCSON, Ariz. (AP) - Stanley Johnson scored 17 points, Gabe York added 15 and No. 3 Arizona crushed struggling Michigan 80-53 on Saturday

Arizona (10-0) got off to a rare fast start and kept the accelerator down, quickly turning a highly-anticipated nonconference game into a rout.

The Wildcats dominated inside, outscoring Michigan 42-16 in the paint and grabbing 14 more rebounds for their 28th consecutive home win

Kaleb Tarczewski had 15 points and seven rebounds for Arizona, which shot 58 percent to win its 37th straight regular-season nonconference game.

Michigan (6-4) capped off a disappointing week with a dismal performance

The Wolverines fell into a quick double-digit hole and struggled against Arizona's defense all day, shooting 35 percent for their first three-game losing streak since 2010-11.

Zak Irvin led Michigan with 14 points.

Arizona has won some tough games to this point, knocking off Kansas State and San Diego State to win the Maui Invitational before outlasting No. 9 Gonzaga in overtime last week.

Michigan had taken a pretty big stumble over the past week, leaving the Wildcats a little wary of the Wolverines.

Michigan was the victim last weekend in one of college basketball's biggest upsets in recent years, losing 72-20 to New Jersey Institute of Technology, a 24-point underdog. The hangover still lingering, the Wolverines lost to Eastern Michigan after scoring 42 points against the neighboring school.

What worried Arizona was a bounce-back game by Michigan.

The Wolverines played in the Elite Eight last season - as did Arizona - and beat Syracuse earlier this year, so they're still a talented team. They also figured to be a little angr after two unexpected home losses.

The Wildcats made their mood a little worse

Plaqued by slow starts this season, Arizona made eight of its first nine shots to go up 20-9. The Wildcats kept dropping shtost and filling up the highlight reel, going up 33-17 on a jump-out-of-the-gym, one-handed alley-oop by Johnson on a feed from York in transition.

Arizona made 15 of shots 24 in the first half, building a 36-25 lead.

Michigan kept up for the first few minutes, but faded quickly against Arizona's pressure

The Wolverines went more than 7 minutes without a field goal and shot 7 of 22 in the opening half.

Little changed to start the second half.

Michigan missed its first six shots while Arizona had the fans leaping out of their seats every few trips down the floor

The Wildcats opened with an 11-0 run highlighted by Ashley's two-handed alley-oop on an inbound play and York's 3-pointer from the corner.



53

80

5, 2014	#3	3/3 /	Arizo							
M	lcKa	le Ce	ente	r/Tucs	on,	Ar	iz.			
	FG	3FG	FT	O-D-R	PF	ΤР	А	то	в	
	1-1	0-0	0-0	0-0-0	4	2	0	0	0	
ne	3-10	1-3	3-4	1-2-3	4	10	0	2	0	
	4-8	0-0	4-6	3-5-8	5	12	0	2	0	

Daniels	0-3	0-1	1-2	1-1-2	3	1	0	1	0	1	20
Felder	6-15	0-4	8-10	1-0-1	3	20	9	3	0	4	36
Hill	2-3	2-3	0-0	0-0-0	1	6	0	2	0	0	18
Williams	3-9	1-6	0-1	0-2-2	4	7	0	1	0	1	25
Hooper	2-5	2-5	0-0	0-2-2	1	6	0	0	0	0	21
Olujobi	0-3	0-1	0-0	0-0-0	1	0	0	3	0	0	9
Weaver	0-2	0-2	0-0	0-2-2	0	0	0	0	0	0	5
Team				1-1-2	2						
Team als	21-59	6-25	16-23	<u>1-1-2</u> 7-15-22		64	9	14	0	7	200
	21-59 FG	6-25 3FG	16-23 FT			64 TP	9 A	14 TO	0 B	7 5	200 MIN
als				7-15-22	28		-		-		
als zona	FG	3FG	FT	7-15-22 O-D-R	28 PF	ТР	A	то	В	s	MIN
als zona Johnson	FG 7-14	3FG 1-3	FT 3-6	7-15-22 O-D-R 2-3-5	28 PF 4	TP 18	A 3	<u>TO</u> 2	<u>В</u>	, s 0	<u>MIN</u> 23
	Felder Hill Williams Hooper Olujobi	Felder 6-15 Hill 2-3 Williams 3-9 Hooper 2-5 Olujobi 0-3	Felder 6-15 0-4 Hill 2-3 2-3 Williams 3-9 1-6 Hooper 2-5 2-5 Olujobi 0-3 0-1	Felder 6-15 0-4 8-10 Hill 2-3 2-3 0-0 Williams 3-9 1-6 0-1 Hooper 2-5 2-5 0-0 Olujobi 0-3 0-1 0-0	Felder 6-15 0-4 8-10 1-0-1 Hill 2-3 2-3 0-0 0-0-0 Williams 3-9 1-6 0-1 0-2-2 Hooper 2-5 2-5 0-0 0-2-2 Olujobi 0-3 0-1 0-0-0	Felder 6-15 0-4 8-10 1-0-1 3 Hill 2-3 2-3 0-0 0-0-0 1 Williams 3-9 1-6 0-1 0-2-2 4 Hooper 2-5 2-5 0-0 0-2-2 1 Olujobi 0-3 0-1 0-0 0-0 1	Felder 6-15 0-4 8-10 1-0-1 3 20 Hill 2-3 2-3 0-0 0-0-0 1 6 Williams 3-9 1-6 0-1 0-2-2 4 7 Hooper 2-5 5-00 0-2-2 1 6 Olujobi 0-3 0-1 0-0 0-0-0 1 0	Felder 6-15 0-4 8-10 1-0-1 3 20 9 Hill 2-3 2-3 0-0 0-0-0 1 6 0 Williams 3-9 1-6 1 0-22 4 7 0 Hooper 2-5 2-5 0-0 0-2-2 1 6 0 Olujobi 0-3 0-1 0-0 0-2-2 1 6 0	Felder 6-15 0-4 8-10 1-0-1 3 20 9 3 Hill 2-3 2-3 0-0 0-0-0 1 6 0 2 Williams 3-9 1-6 0-1 0-2-2 4 7 0 1 Hooper 2-5 0-0 0-2-2 1 6 0 0 Olujobi 0-3 0-1 0-0 0-2-2 1 6 0 3	Felder 6-15 0-4 8-10 1-0-1 3 20 9 3 0 Hill 2-3 2-3 0-0 0-0-0 1 6 0 2 0 0 0-0 1 6 0 2 0 0 0 0 0 1 0 1 0 1 0 0 1 0 1 0 0 1 0	Felder 6-15 0.4 8-10 1-0-1 3 20 9 3 0 4 Hill 2-3 2-3 0-0 0-0-0 1 6 0 2 0 0 Williams 3-9 1-6 0-1 0-2-2 4 7 0 1 0 1 1 1 Hooper 2-5 5-00 0-2-2 1 6 0 0 0 0 0 0 0 0 1 0 1

4	McConnell	2-3	0-0	0-0	0-5-5	1	4	10	0	1	3	26
0	JCartwright	1-3	0-1	0-2	1-2-3	5	2	2	0	0	0	7
3	Victor	3-4	0-0	3-5	0-1-1	0	9	0	1	0	1	10
14	Ristic	0-1	0-0	1-2	0-5-5	0	1	0	0	0	0	14
23	Hollis-Jefferson	3-6	0-1	7-11	4-2-6	0	13	1	2	1	1	23
24	Pitts	2-4	2-4	2-2	0-1-1	1	8	0	1	0	0	17
31	Korcheck	2-2	0-0	0-0	1-1-2	1	4	0	0	0	0	4
50	Hazzard	0-2	0-1	0-0	0-0-0	0	0	1	0	0	0	2
55	Mellon	0-0	0-0	0-0	1-0-1	0	0	0	0	0	0	2
_	Team				2-1-3							
Tot	als	33-60	7-16	28-43	15-35-50	20	101	21	11	3	8	200

	1st	2nd	OT	FG%	3FG%	FT%
akland	25	39	-	35.6	24.0	69.6
rizona	45	56	-	55.0	43.8	65.1
IZOIId	45	20	-	55.0	45.0	05.1

Officials: Verne Harris, Tony Padilla, Keith Kimble

RECAP

TUCSON, Ariz. (AP) - Freshman Stanley Johnson matched his season high with 18 points and the No. 3-ranked Wildcats wrapped up their nonconference home schedule with a 101-64 rout of Oakland on Tuesday night

The Wildcats (11-0) shot out to a 26-4 lead and were up by 33-8 with 7:14 left in the first half.

Brandon Ashley added and Gabe York added 15 points apiece for the Wildcats.

Kahlil Felder scored 20 for Oakland (4-7).

Grizzlies coach Greg Kampe was ejected after drawing a second technical with 11 1/2 minutes to play, arms flailing as he stormed out the tunnel at McKale Center.

Rondae Hollis-Jefferson scored 13 and Kaleb Tarczewski 12 for the Wildcats. T.J. McConnell had 10 assists.

The 101 points were the most in regulation for Arizona in coach Sean Miller's five-plus seasons in Tucson.

Arizona held Oakland to a season-low 35.6 percent shooting. The Wildcats dominated on the boards 50-22, led by Ashley's eight rebounds, and in points off turnovers 21-4

Arizona put this one away in a hurry. Oakland missed 16 straight shots after Jalen Hayes' opening basket as the Wildcats blew open a 24-3 lead. York's two free throws gave Arizona its biggest lead of the half, 33-8, with 7:14 left in the half.

Oakland mounted a 12-3 run but still trailed 36-20 after Tommie McCune's driving layup 3:31 before the break

McConnell's steal and layup on a goal-tending call, followed by Ashley's tip-in, put Arizona back up 41-20 and the Wildcats led 45-25 at the break

The Grizzlies, from Rochester, Mich., shot 26 percent in the first half (8-for-31), making six of their last 14 after their 1-for-17 start.

	#3/3 Arizona	60
12	UTEP	55
Dec. 19, 2014	Attendance: 12,000	

	Do	n Has	kins	Cen	ter/El	Pas	50,	Fe	kas			
Aria	zona	FG	3FG	FT	O-D-R	PF	ΤР	А	то	в	s	MIN
5	Johnson	4-10	3-4	6-9	3-3-6	2	17	0	4	0	4	34
21	Ashley	4-7	1-1	1-4	2-4-6	4	10	0	1	1	0	32
35	Tarczewski	2-4	0-0	1-2	0-5-5	5	5	0	5	0	0	31
1	York	4-7	1-4	4-4	0-1-1	1	13	0	3	0	1	25
4	McConnell	4-8	0-1	1-2	2-5-7	1	9	8	3	0	3	35
0	JCartwright	0-1	0-0	0-0	0-1-1	1	0	0	1	0	0	5
14	Ristic	0-0	0-0	0-0	0-1-1	0	0	0	0	0	0	3
23	Hollis-Jeffersor	n 2-7	0-1	2-5	1-4-5	4	6	2	0	1	2	25
24	Pitts	0-0	0-0	0-0	0-1-1	1	0	0	0	0	0	10
	Team				1-0-1							
Tot	als	20-44	5-11	15-26	9-25-34	19	60	10	17	2	10	200
	-	50	250			05	TD		то		~	
UTE 31		FG 2-2	3FG 0-0	FT 3-4	0-D-R 2-3-5	2 2	<u>TP</u> 7	<u>A</u>	0 TO	<u>В</u> 1	<u>S</u>	<u>MIN</u> 24
31	Lang Hunter	2-2 8-18	0-0	3-4 2-6	2-3-5 8-4-12	2	18	2	5	0	2	24 28
52 41	Willms	2-3	0-0	2-0	0-4-12	3	6	1	2	1	0	28
41	Washburn	2-5	1-2	2-5 0-1	0-4-4	3	5	2	2	0	0	20 36
5	Cooper	2-5 4-8	0-2	0-1	1-1-2	1	8	5	3	0	2	36
2	Harris	4-0	2-3	0-2	1-1-2	2	10	0	3	0	4	29
13	Stallworth	0-2	0-1	0-0	1-0-1	1	0	1	0	0	0	1
20	Morris	0-2	0-1	1-2	0-0-0	5	1	0	1	0	1	18
20	Team	0-5	0-2	1-2	0-0-0	5		0	1	0		10
Tot		22-54	3-10	8-18	13-21-34	22	55	11	18	2	10	200
		22.5.	5.10	0.0	15 21 51		55			~		200
		1st 2	nd C	т	FG	%	3FG	%	FT%	6		
Ariz	rona		32	-	45		45.		57.7			
UTE			10	-	40		30.	-	44.4			
					40		50.			•		

Officials: John Higgins, Kipp Kissinger, Tom O'Neill

RECAP

64

101

S MIN 0

0

26

EL PASO, Texas (AP) - Stanley Johnson scored 17 points to help No. 3 Arizona win in its first true road game of the season, pulling away late for a 60-55 victory against UTEP on Friday night.

Gabe York scored 13 points and Brandon Ashley added 10 for the Wildcats (12-0), who played eight of their first 11 games at home and three neutral-site games at the Maui Invitational.

Vince Hunter scored 18 points before fouling out with more than eight minutes remaining to lead the Miners (6-4), who were hosting a top-3 team for the first time in program history. Omega Harris added 10 points.

Arizona made six of its first seven shots, including a dunk by Johnson to take a 15-2 with 14:46 remaining in the first half. But the game changed after Johnson missed a 3-pointer the next time down the court and Ashley missed two free throws.

UTEP stepped up its defensive intensity to help fuel a 16-4 run that saw the Miners pull to a 21-all tie after a dunk by Cedrick Lang with 3:11 to go in the first half.

Arizona led 28-25 at halftime and the game remained tight in the second half, as the Miners led 40-38 lead with 12:41 to go on an inside bucket by Hunter.

But it was all Wildcats after that. Arizona held UTEP without a basket for more than 5 minutes while it pushed its lead up to 48-41 with a 10-1 run



	Thom	as & l	Mac	k Cei	nter/La	ıs V	/eg	as	, N	ev		
Ariz	ona	FG	3FG	FT	O-D-R	PF	ΤР	А	то	В	s	MIN
5	Johnson	3-11	1-2	6-11	4-9-13	3	13	3	7	0	3	36
21	Ashley	4-11	0-3	5-7	1-8-9	2	13	3	2	0	0	36
35	Tarczewski	4-5	0-0	2-3	0-3-3	4	10	0	3	2	0	27
1	York	4-10	3-7	0-0	0-0-0	0	11	2	0	0	0	28
4	McConnell	6-10	0-2	2-2	1-3-4	3	14	7	1	0	3	39
1	JCartwright	0-0	0-0	0-0	0-0-0	0	0	1	0	0	0	2
14	Ristic	0-1	0-0	0-0	0-0-0	2	0	0	1	0	0	4
23	Hollis-Jeffersor	າ 1-3	0-0	1-4	1-3-4	5	3	0	0	1	2	18
24	Pitts	1-3	1-1	0-0	0-0-0	1	3	0	1	0	0	10
	Team				0-0-0							
Tota	als	23-54	5-15	16-27	7-26-33	20	67	16	15	3	8	200
UNI	V	FG	3FG	FT	O-D-R	PF	ТР	А	то	В	s	MIN
1	Vaughn	9-21	2-5	1-3	1-4-5	2	21	3	2	1	3	36
5	Wood	10-17	0-3	4-4	5-5-10	3	24	1	1	2	0	34
11	Okonoboh	1-2	0-0	5-10	4-5-9	4	7	1	1	2	2	35
22	Kendrick	0-1	0-0	0-1	0-2-2	2	0	2	1	0	1	22
45	Doolin	0-2	0-1	0-0	0-3-3	3	0	2	5	0	2	22
2	McCaw	4-11	2-4	3-4	1-6-7	2	13	2	3	0	0	31
3	Cornish	1-2	0-0	2-2	0-1-1	2	4	0	0	0	0	9
15	Morgan	1-3	0-0	0-0	1-1-2	2	2	0	2	0	0	11
	Team				2-5-7							
Tota	als	26-59	4-13	15-24	14-32-46	20	71	11	15	5	8	200
		1st 2	nd (от	FG	%	3FG	%	FT9	6		

#3/3 Arizona

Attendance: 15,387

UNLV

Dec 23 2014

	150	znu	01	FG%	210.00	F170	
Arizona	41	26	-	42.6	33.3	59.3	
UNLV	36	35	-	44.1	30.8	62.5	

Officials: Randy McCall, David Hall, Mike Scyphers

RECAP

LAS VEGAS (AP) - Christian Wood had 24 points and 10 rebounds, Rashad Vaughn added 21 points and UNLV pulled off one of its biggest wins in recent years by knocking off No. 3 Arizona 71-67 Tuesday night.

Trailing by five with 2:19 left, Arizona (12-1) fought its way back, pulling within 68-67 on T.J. McConnell's putback with a minute left.

The Wildcats had a couple of chances in the final minute, but Brandon Ashley's jumper bounced out and Stanley Johnson was stripped by Patrick McCaw in the open court.

McCaw, who had 13 points, hit two free throws, sending the fans rushing onto the court after the buzzer sounded.

Johnson had 13 points and 13 rebounds. McConnell finished with 14 points and seven rebounds.

The Wildcats lost super sub Rondae Hollis-Jefferson when he fouled out with 7:14 left and UNLV grabbed a 65-62 lead 3 minutes later when Vaughn scored on a difficult drive to the basket.

Vaughn stretched the lead to 68-63 on a jumper and Arizona, a strong finishing team all season, couldn't come up with the big plays down the stretch this time.



Arizona State #8/7 Arizona Attendance: 14,655

Ariz	ona State	FG	3FG	FT	O-D-R	PF	ΤР	А	то	в	s	MIN
11	Goodman	0-3	0-0	2-2	0-3-3	4	2	0	2	0	1	19
40	McKissic	2-7	1-3	3-3	0-2-2	1	8	1	1	0	0	31
21	Jacobsen	1-5	0-0	3-4	1-3-4	3	5	2	2	0	2	34
1	Scott	4-6	0-2	0-0	0-2-2	4	8	0	5	0	1	25
4	Blakes	3-9	0-3	3-4	0-2-2	2	9	1	8	0	0	33
0	Holder	0-1	0-0	2-2	0-0-0	1	2	1	1	0	0	12
2	Atwood	0-4	0-1	1-2	0-2-2	1	1	0	0	0	0	10
3	Murray	0-0	0-0	0-0	0-0-0	1	0	1	1	0	0	6
31	Gilling	2-5	2-5	0-0	0-3-3	1	6	0	0	0	1	15
33	Barnes	2-3	2-3	0-0	1-0-1	3	6	0	1	0	1	10
44	Justice	0-0	0-0	0-0	1-0-1	0	0	1	1	0	0	3
55	MacDougall	0-0	0-0	2-2	0-0-0	0	2	0	0	0	0	2
	Team				3-0-3							
Tota	ls	14-43	5-17	16-19	6-17-23	21	49	7	22	0	6	200
Ariz	ona	FG	3FG	FT	O-D-R	PF	ΤР	А	то	в	s	MIN
21	Ashley	4-10	3-4	2-2	1-2-3	2	13	1	2	0	1	24
23	Hollis-Jefferson	4-6	0-1	5-7	1-7-8	3	13	4	3	1	1	27
35	Tarczewski	3-7	0-0	2-2	1-3-4	2	8	0	2	1	1	25
4	McConnell	3-6	1-2	0-0	0-1-1	3	7	3	3	0	1	26
24	Pitts	1-1	0-0	2-2	0-2-2	1	4	1	0	1	0	20
0	JCartwright	0-4	0-1	2-2	0-1-1	0	2	1	0	0	0	16
1	York	1-2	0-1	0-0	0-0-0	1	2	2	2	0	0	20
3	Victor	1-1	0-0	0-0	1-0-1	2	2	0	0	0	0	5
	Johnson	5-8	1-1	2-2	2-5-7	4	13	2	3	0	1	25
5	Ristic	4-6	0-0	1-2	2-3-5	2	9	0	0	0	0	11
5 14		0-0	0-0	0-0	0-0-0	0	0	0	0	0	0	1
	Korcheck	0-0	00									
14 31	Team	0-0	5-10	16-19	0-1-1		73		15	3	5	200

	1st	2nd	OT	FG%	3FG%	FT%	
Arizona State	25	24	-	32.6	29.4	84.2	
Arizona	45	28	-	51.0	50.0	84.2	

Officials: Tony Padilla, Mark Whitehead, Bob Staffen

RECAP

TUCSON, Ariz. (AP) - Rondae Hollis-Jefferson had 13 points and eight rebounds, and No. 8 Arizona opened the Pac-12 season with a 73-49 rout over Arizona State on Sunday night.

Arizona (12-1) was sharp after an extended break, dominating Arizona State at both ends to quickly turn its rivalry game into a runaway.

The Wildcats took control with a big early run while building a 20-point halftime lead and kept the pressure up to get their conference season off to a rousing start.

Arizona had a rare good night from the free-throw line, making 16 of 19, and shot 51 percent despite a sloppy second half. Brandon Ashley and Stanley Johnson scored 13 points each.

Arizona State (8-6) beat then-No. 2 Arizona in Tempe last season, but had no chance at repeating the upset after finishing with more turnovers (22) than field goals (14).

Gerry Blakes had nine points to lead the Sun Devils, who shot 32 percent.

Arizona won its first 12 games before a surprising loss at UNLV on Dec. 23, ending a 39-game nonconference winning streak.

Coach Sean Miller spent the 11 days between game honing the Wildcats' focus and working on their problems areas, namely offensive rebounding and free-throw shooting.

Arizona State coach Herb Sendek shifted his team's momentum by shuffling his lineup.

Coming off a triple-overtime home loss to Lehigh, Sendek put Savon Goodman and Roosevelt Scott in the starting lineup and shifted Blakes to point guard. The Sun Devils followed with two of their most impressive victories of the season, beating Detroit by 39 and Harvard by 10.

Miller also shifted his lineup open the conference season, starting Hollis-Jefferson and Elliott Pitts over Johnson and Gabe York.

The change seemed to help Arizona's shooting, particularly from the perimeter early. The Wildcats took their first five shots from the 3-point line and made four, with Hollis-

Jefferson adding three free throws after being fouled on another. Arizona was just as sharp defensively and raced away from Arizona State with a 15-1

run to go up 21-8.

Arizona State had trouble just getting into its offense, some of it from Arizona's pressure, but also because of sloppiness.

The Sun Devils had eight field goals (on 21 shots) and 13 turnovers in the first half.

Arizona hit 17 of 29 shots and led 45-25 behind Johnson's 13 points.

Arizona wasn't nearly as efficient offensively in the second half, but neither was Arizona State.

#7/6 Arizona	80
-/RV Oregon	71
Attendance: 8,829	
	-/RV Oregon

	Matthew Knight Arena/Eugene, Ore.												
Ariz	zona	FG	3FG	FT	O-D-R	PF	ΤР	А	то	в	s	MIN	
5	Johnson	3-7	0-2	8-10	2-5-7	4	14	3	2	0	1	33	
21	Ashley	3-8	0-1	4-6	1-1-2	4	10	0	1	1	1	29	
23	Hollis-Jefferson	4-8	0-0	5-6	4-5-9	2	13	1	2	1	2	25	
35	Tarczewski	5-7	0-0	1-2	2-8-10	1	11	0	1	0	0	28	
4	McConnell	9-14	1-1	2-2	1-4-5	2	21	3	1	0	1	34	
0	JCartwright	0-3	0-2	2-2	0-0-0	1	2	1	3	0	1	10	
1	York	2-4	1-3	2-2	0-2-2	3	7	0	0	0	1	24	
14	Ristic	1-3	0-0	0-0	0-3-3	1	2	0	1	0	0	6	
24	Pitts	0-2	0-2	0-0	0-0-0	3	0	1	1	0	0	11	
	Team				0-2-2								
Tota	als	27-56	2-11	24-30	10-30-40	21	80	9	12	2	7	200	
<u>Ore</u>	gon	FG	3FG	FT	O-D-R	PF	ТР	А	то	В	s	MIN	
1	Bell	3-5	0-0	5-9	1-4-5	3	11	0	0	3	1	32	
23	Cook	3-5	0-0	0-0	1-1-2	5	6	0	1	0	0	11	
24	Brooks	2-9	0-2	5-5	1-3-4	3	9	2	5	4	1	34	
2	Benson	1-2	1-2	5-5	1-0-1	0	8	0	1	0	1	19	
3	Young	4-15	2-7	2-2	0-3-3	3	12	2	4	0	3	36	
0	Benjamin	2-8	0-4	0-0	1-2-3	1	4	0	1	0	1	18	
14	Rorie	3-5	1-2	0-0	0-1-1	1	7	0	0	0	0	21	
15	Abdul-Bassit	1-5	0-3	1-1	1-2-3	3	3	3	1	0	1	22	
25	Chandler	1-2	0-0	0-0	1-2-3	1	2	0	0	0	0	7	
	Team				1-1-2								
Tota	als	20-56	4-20	18-22	8-19-27	20	62	7	13	7	8	200	
		1st 2	nd C	т	FG	%	3FG	%	FT%	6			
Ariz	ona	39 4	1	-	48	.2	18.2	2	80.0)			
Ore	gon	34 2	8	-	35	.7	20.0)	81.8	3			

Officials: David Hall, Verne Harris, Dick Cartmell

RECAP

49

73

EUGENE, Ore. (AP) - With all the offensive weapons that No. 7 Arizona possesses, point guard T.J. McConnell figured it was only a matter of time before he would be called on to score.

McConnell took advantage of Oregon's defensive tactics Thursday night for a seasonhigh 21 points, and all five Wildcats scored in double figures during an 80-62 victory over the Ducks.

"I kind of knew when Pac-12 play started that they were going to try to force me to score," McConnell said. "When I was driving they kind of stayed on their man, so it freed up the shot for me and I just knocked them down tonight."

The win was the second for Arizona (14-1, 2-0) in its last five meetings with the Ducks (11-4, 1-1), and its first at Matthew Knight Arena, which opened in 2011.

"This is a hard place to play," Wildcats coach Sean Miller said. "Obviously a fantastic arena and a tough crowd, but most important, a very good team."

The Wildcats made it look easy at times. They got 14 points from Stanley Johnson, 13 from Rondae Hollis-Jefferson in his second start of the season and 11 from Kaleb Tarczewski. Brandon Ashley scored 10.

Joseph Young, the Pac-12's leading scorer at 20.1 points per game, led Oregon with 12. Jordan Bell added 11.

"Rondae did an excellent job on Joe Young," Miller said. "His length and his determination were a big reason we won."

Arizona had a 40-27 edge in rebounds, led by Tarczewski with 10 and Hollis-Jefferson with nine. The Wildcats shot 27 of 56 from the field (48.2 percent).

McConnell, who had 12 points in the second half, took advantage of the way Oregon defended him when his teammates set picks for him at the top of the key or on the wings.

"I was setting a lot of high ball screens for him," Tarczewski said, "and I saw that their guy was going under, so I moved my ball screen down a little bit and it got him open. "He did a great job of being aggressive on offense. I think everyone did that."

The Wildcats hit their comfort zone with an 11-3 run to start the second half that pushed their lead back to double digits at 50-37. That grew to 55-41 minutes later when the pesky McConnell found Gabe York on the left wing for a wide-open 3-pointer.

The Ducks cut it to 58-48 on Bell's layup and Young's dunk off a steal midway through the second half, but after Elgin Cook fouled out with 8:31 left, the air mostly was gone from Oregon's balloon.

Young's 3 brought the Ducks within nine with 5:32 to go, but they got no closer as the Wildcats paraded to the foul line, hitting 24 of 30 for the game.

"We're a better free throw shooting team than we've shown for most of this year," said Miller, whose team came in shooting 65.9 percent from the line.

Oregon didn't have a player in double figures until Bell, whose three blocks tied him with Tony Woods for Oregon's single-season record with 51 in just 15 games, made two free throws with 6:42 to play.

"Ball movement was not good tonight," Oregon coach Dana Altman said. "The physicality of the game got to us. We got outrebounded terribly.

"Their athleticism really hurt us there. We got out of whack. We had a lot of bad offensive possessions."

Colorado

#10/9 Arizona



Oregon State Attendance: 6,191 56

58

#7/6 Arizona

					~		~					
		Gill C	olise	eum/	Corva	llis	, Or	e.				
Aria	zona	FG	3FG	FT	O-D-R	PF	ТР	Α	то	В	s	MIN
5	Johnson	2-4	1-2	2-3	0-3-3	4	7	0	1	0	0	26
21	Ashley	2-8	0-1	1-2	2-1-3	2	5	0	1	1	0	29
23	Hollis-Jeffersor	n 2-5	0-1	10-13	3-3-6	4	14	2	0	1	1	34
35	Tarczewski	1-3	0-0	2-4	0-0-0	2	4	0	0	0	0	23
4	McConnell	6-12	0-3	1-2	1-5-6	2	13	6	2	0	2	35
0	JCartwright	0-1	0-0	0-0	0-1-1	0	0	0	1	0	0	7
1	York	3-8	3-7	0-0	0-3-3	0	9	0	0	1	1	25
14	Ristic	0-0	0-0	0-0	0-0-0	1	0	0	0	0	0	4
24	Pitts	1-4	0-3	2-3	0-2-2	1	4	0	0	0	1	17
	Team				1-1-2							
Tot	als	17-45	4-17	18-27	7-19-26	16	56	8	5	3	5	200
Ore	gon State	FG	3FG	FT	O-D-R	PF	ΤР	А	то	в	s	MIN
					0-0-1					D	2	
	Gomis	2-5	0-0	2-2	0-3-3	0	6	0	1	2	0	28
14 30												
14 30	Gomis	2-5	0-0	2-2	0-3-3	0	6	0	1	2	0	28
14	Gomis Schaftenaar	2-5 3-5	0-0 3-5	2-2 0-0	0-3-3 1-3-4	0 3	6 9	0 0	1 0	2 0	0 1	28 32
14 30 1 11	Gomis Schaftenaar Payton II	2-5 3-5 4-9	0-0 3-5 0-3	2-2 0-0 2-3	0-3-3 1-3-4 2-7-9	0 3 1	6 9 10	0 0 3	1 0 3	2 0 1	0 1 2	28 32 40
14 30 1 11 13	Gomis Schaftenaar Payton II Duvivier	2-5 3-5 4-9 2-7	0-0 3-5 0-3 0-0	2-2 0-0 2-3 3-5	0-3-3 1-3-4 2-7-9 0-1-1	0 3 1 4	6 9 10 7	0 0 3 3	1 0 3 4	2 0 1 0	0 1 2 0	28 32 40 30
14 30 1	Gomis Schaftenaar Payton II Duvivier Morris-Walker	2-5 3-5 4-9 2-7 5-7	0-0 3-5 0-3 0-0 2-3	2-2 0-0 2-3 3-5 0-0	0-3-3 1-3-4 2-7-9 0-1-1 0-8-8	0 3 1 4 4	6 9 10 7 12	0 0 3 3 1	1 0 3 4 0	2 0 1 0 0	0 1 2 0 0	28 32 40 30 33
14 30 1 11 13 4 15	Gomis Schaftenaar Payton II Duvivier Morris-Walker Robbins	2-5 3-5 4-9 2-7 5-7 2-2	0-0 3-5 0-3 0-0 2-3 0-0	2-2 0-0 2-3 3-5 0-0 4-5	0-3-3 1-3-4 2-7-9 0-1-1 0-8-8 0-3-3	0 3 1 4 4 4	6 9 10 7 12 8	0 3 3 1	1 0 3 4 0 0	2 0 1 0 0 0	0 1 2 0 0 0	28 32 40 30 33 18
14 30 1 11 13 4	Gomis Schaftenaar Payton II Duvivier Morris-Walker Robbins Sanders	2-5 3-5 4-9 2-7 5-7 2-2 0-1	0-0 3-5 0-3 0-0 2-3 0-0 0-0	2-2 0-0 2-3 3-5 0-0 4-5 0-0	0-3-3 1-3-4 2-7-9 0-1-1 0-8-8 0-3-3 0-0-0	0 3 1 4 4 4 4 1	6 9 10 7 12 8 0	0 3 3 1 1 0	1 0 3 4 0 0 0	2 0 1 0 0 0 0	0 1 2 0 0 0 0 0	28 32 40 30 33 18 3
14 30 1 11 13 4 15 32	Gomis Schaftenaar Payton II Duvivier Morris-Walker Robbins Sanders Reid Team	2-5 3-5 4-9 2-7 5-7 2-2 0-1	0-0 3-5 0-3 0-0 2-3 0-0 0-0 0-0	2-2 0-0 2-3 3-5 0-0 4-5 0-0	0-3-3 1-3-4 2-7-9 0-1-1 0-8-8 0-3-3 0-0-0 0-3-3	0 3 1 4 4 4 4 1	6 9 10 7 12 8 0	0 3 3 1 1 0	1 0 3 4 0 0 0	2 0 1 0 0 0 0	0 1 2 0 0 0 0 0	28 32 40 30 33 18 3
14 30 1 11 13 4 15	Gomis Schaftenaar Payton II Duvivier Morris-Walker Robbins Sanders Reid Team als	2-5 3-5 4-9 2-7 5-7 2-2 0-1 2-3 20-39	0-0 3-5 0-3 0-0 2-3 0-0 0-0 0-0 5-11	2-2 0-0 2-3 3-5 0-0 4-5 0-0 2-2	0-3-3 1-3-4 2-7-9 0-1-1 0-8-8 0-3-3 0-0-0 0-3-3 0-1-1	0 3 1 4 4 4 1 1 1 8	6 9 10 7 12 8 0 6	0 3 3 1 1 0 0	1 0 3 4 0 0 0 1 1	2 0 1 0 0 0 1 4	0 1 2 0 0 0 0 1	28 32 40 30 33 18 3 16
14 30 1 11 13 4 15 32 Tot	Gomis Schaftenaar Payton II Duvivier Morris-Walker Robbins Sanders Reid Team als	2-5 3-5 4-9 2-7 5-7 2-2 0-1 2-3 20-39 1st 2	0-0 3-5 0-3 0-0 2-3 0-0 0-0 0-0 5-11	2-2 0-0 2-3 3-5 0-0 4-5 0-0 2-2 13-17	0-3-3 1-3-4 2-7-9 0-1-1 0-8-8 0-3-3 0-0-0 0-3-3 0-1-1 3-29-32	0 3 1 4 4 1 1 1 18 %	6 9 10 7 12 8 0 6 58	0 3 3 1 0 0 8 %	1 0 3 4 0 0 0 1 1 1 10	2 0 1 0 0 0 1 4	0 1 2 0 0 0 0 1	28 32 40 30 33 18 3 16

CORVALLIS, Ore. (AP) – Langston Morris-Walker made a go-ahead layup with 26 seconds left, lifting Oregon State over No. 7 Arizona on Sunday night for its first win over a Top 10 team since 2000.

Arizona's T.J. McConnell missed an off-balance shot with 1 second left, and Oregon

Morris-Walker had 12 points and eight rebounds, and Gary Payton II had 10 points

McConnell had 13 points and six assists, and Rondae Hollis-Jefferson scored 14 points

for the Wildcats (14-2, 2-1), the third top-ranked team to lose Sunday. No. 2 Duke lost

to N.C. State and fourth-ranked Wisconsin was defeated by Rutgers.

Officials: Mike Reed, Randy McCall, Deron White

State fans rushed the court at Gill Coliseum

and nine rebounds for the Beavers (11-4, 2-1 Pac-12).

RECAP

-	Jan 15, 2015	At	tenda	nce: 1	4,655							
	Ν	ЛсКа	le C	ente	r/Tucs	on,	Ar	iz.				
Col	orado	FG	3FG	FT	O-D-R	PF	ΤР	А	то	в	s	MIN
1	Gordon	1-2	0-0	1-2	1-4-5	5	3	1	1	0	0	25
10	Fletcher	2-5	1-2	0-3	0-2-2	2	5	0	2	0	0	21
13	Thomas	2-4	0-0	0-0	2-3-5	4	4	3	0	0	0	27
0	Booker	11-17	6-9	2-2	0-4-4	1	30	3	2	0	1	32
23	Hopkins	4-9	0-2	0-0	0-2-2	2	8	1	0	1	1	33
3	Talton	1-6	0-3	0-0	0-2-2	1	2	0	1	0	1	26
5	Stalzer	0-1	0-1	0-0	0-0-0	1	0	0	0	0	0	4
14	Miller	0-0	0-0	2-2	0-0-0	3	2	0	1	0	0	14
15	Collier	0-5	0-1	0-1	0-1-1	1	0	0	1	0	1	18
_	Team				1-4-5				2			
Tot	als	21-49	7-18	5-10	4-22-26	20	54	8	10	1	4	200
Ariz	zona	FG	3FG	FT	O-D-R	PF	ΤР	А	то	в	s	MIN
21	Ashley	3-9	0-2	1-1	4-7-11	2	7	0	0	0	0	30
23	Hollis-Jefferson	0-3	0-1	2-2	1-6-7	3	2	2	1	2	0	30
35	Tarczewski	5-7	0-0	4-6	1-1-2	4	14	0	2	0	0	25
4	McConnell	3-9	2-3	0-0	0-7-7	1	8	6	2	0	0	33
5	Johnson	7-15	0-3	8-9	5-3-8	0	22	3	1	0	2	32
0	JCartwright	1-2	1-2	0-1	0-2-2	1	3	4	1	0	1	14
14	Ristic	0-2	0-0	0-0	1-0-1	3	0	0	0	0	0	11
24	Pitts	4-7	4-6	0-0	0-1-1	1	12	1	1	0	1	21
31	Korcheck	0-0	0-0	0-0	0-0-0	0	0	0	0	1	0	2
44	Mason	0-0	0-0	0-0	0-0-0	0	0	0	0	0	0	1
50	Hazzard	0-1	0-1	0-0	0-0-0	0	0	0	0	0	0	1
_	Team				1-1-2							
Tot		22.55	7 10	15 10	12 29 41	15	60	16	0	2	4	2

23-55 7-18 15-19 13-28-41 15 68 16 8 3 4 200 Totals EG% 3FG% FT% 1st 2nd OT Colorado 25 29 42.9 38.9 50.0 Arizona 35 33 41.8 38.9 78.9

Officials: Mike Scyphers, Gregory Nixon, Larry Spaulding

RECAP

TUCSON, Ariz. (AP) - Stanley Johnson scored 22 points, Kaleb Tarczewski added 14 and No. 10 Arizona pulled away for a 68-54 victory over short-handed Colorado on Thursday night.

Arizona (15-2, 3-1 Pac-12) struggled offensively at times without injured guard Gabe York and had a hard time containing Askia Booker after losing to Oregon State in its last game.

The Wildcats pulled out their 31st straight home win by dominating inside, outscoring Colorado by 16 in the paint while grabbing 15 more rebounds.

Booker had a career-high 30 points on 11-of-17 shooting, including 6 of 9 from 3-point range. That helped the Buffaloes (9-7, 2-2) keep it close early despite playing without Josh Scott (back) and Xavier Johnson (ankle), their second and third-leading scorers.

No one else scored more than eight points, though, leaving Colorado winless on the road (0-5).

Arizona coach Sean Miller was concerned about his team's defense after a road loss to UNLV.

The Wildcats were solid in wins over Arizona State and Oregon to open the Pac-12 season, but their defensive woes cropped up again in a road loss to unranked Oregon State last week.

Taking advantage of individual defensive mismatches, the Beavers shot 51 percent overall in the 58-56 victory, prompting Miller, a staunch man-to-man coach, to suggest the Wildcats might try playing zone.

Arizona didn't go to the zone against Colorado, but didn't need to. Well, against everyone except Booker.

Colorado's leading scorer hit 7 of 9 of shots - all four of his 3-pointers - and had 18 points by halftime. The rest of the Buffaloes combined for seven points on 3-of-13 shooting.

Arizona got off to a slow offensive start without York, missing 11 of its first 15 shots. The Wildcats began to find a rhythm, with some help from their non-Booker defense, using an 11-0 run to build a 35-25 halftime lead.

Booker kept hitting shots and his teammates joined him, making 7 of their first 12 in the second half to pull within 47-42.

Arizona wouldn't let the Buffaloes get any closer.

TJ. McConnell hit a 3-pointer and Johnson scored inside, pushing Arizona's lead to 55-44. Colorado never got closer.

10	#8/8 L
δΙ	#10/9
Jan 17, 2015	Attendar

54

68

#8/8 Utah #10/9 Arizona

51

69

n 17, 2015 Attendance: 14,655

McKale Center/Tucson, Ariz.													
Uta	h	F	3	3FG	FT	O-D-R	PF	ΤР	А	то	В	s	MIN
20	Reyes	0-	0	0-0	1-2	2-1-3	1	1	0	1	0	0	16
21	Loveridge	3-	6	3-5	2-2	0-2-2	1	11	1	1	0	0	27
42	Poeltl	3-	6	0-0	0-1	0-4-4	2	6	0	2	3	1	29
11	Taylor	4-	9	4-7	0-0	0-2-2	3	12	4	1	0	1	32
55	Wright	4-	9	1-2	1-2	1-3-4	2	10	7	4	0	1	34
0	Chapman	1-	3	1-2	4-5	0-1-1	2	7	0	1	0	0	20
1	Wright	0-	1	0-0	0-0	0-0-0	0	0	1	0	0	0	10
14	Tucker	1-	4	0-2	0-0	0-0-0	1	2	0	0	0	1	14
15	Eastman	0-	0	0-0	0-0	0-0-0	0	0	0	0	0	0	1
31	Bachynski	0-	2	0-0	0-0	0-0-0	3	0	0	0	0	0	9
35	Kuzma	0-	1	0-1	2-2	0-1-1	3	2	0	1	1	0	6
41	Olsen	0-	0	0-0	0-0	0-0-0	0	0	0	0	0	0	2
	Team					1-1-2				2			
Tota	als	16-	41	9-19	10-14	4-15-19	18	51	13	13	4	4	200
Ariz	ona	F	3	3FG	FT	O-D-R	PF	ТР	А	то	в	s	MIN
21	Ashlev	6-	9	0-1	2-3	3-5-8	1	14	0	1	1	0	31
23	Hollis-Jeffersor	1-	6	0-0	6-8	4-3-7	4	8	1	3	2	0	31
35	Tarczewski	2-	6	0-0	3-4	3-2-5	5	7	0	2	0	1	26
4	McConnell	8-1	0	0-1	0-2	0-3-3	1	16	6	2	0	1	32
5	Johnson	6-1	2	1-2	5-7	4-5-9	2	18	1	1	0	2	28
0	JCartwright	0-	3	0-0	0-0	0-0-0	1	0	2	0	0	0	7
1	York	0-	1	0-1	0-0	0-0-0	0	0	1	1	0	0	6
14	Ristic	2-	3	0-0	0-0	2-3-5	1	4	0	0	1	0	12
24	Pitts	1-	3	0-2	0-0	0-1-1	2	2	0	0	0	0	23
31	Korcheck	0-	0	0-0	0-0	0-0-0	0	0	0	0	0	0	1
44	Mason	0-	0	0-0	0-0	0-0-0	0	0	0	0	0	0	1
50	Hazzard	0-	0	0-0	0-0	0-0-0	0	0	0	0	0	0	1
55	Mellon	0-	0	0-0	0-0	0-0-0	1	0	0	0	0	0	1
	Team					1-1-2							
Tota	als	26-	53	1-7	16-24	17-23-40	18	69	11	10	4	4	200
		1st	2	nd C	т	FC	i %	3FG	%	FT%	'n		
Uta		26			-		0.0	47.		71.4			
Ariz		31		18	-	49		14.		66.7			

Officials: Tony Padilla, Michael Greenstein, Tom O'Neill

RECAP

TUCSON, Ariz. (AP) - Stanley Johnson scored all 18 of his points in the second half, T.J. McConnell added 16 points in a rare display of offensive aggression and No. 10 Arizona rolled over No.8 Utah 69-51 on Saturday.

Arizona (16-2, 4-1 Pac-12) came out shaky at both ends in the Pac-12's first game between Top 10 teams in nearly seven years. The Wildcats rallied behind McConnell, the pass-first point guard who created his own shots while still setting up his teammates.

Johnson took over in the second half and the Wildcats shot 49 percent against one of the nation's toughest defensive teams to win their 32nd straight home game.

The Wildcats also outworked the Pac-12's best rebounding team, grabbing 21 more than the Utes (14-3, 4-1), including 17 on the offensive glass that led to 18 second-chance points.

McConnell had six assists, and Brandon Ashley added 14 points and eight rebounds.

Brandon Taylor had 12 points and Jordan Loveridge scored all of his 11 points in the second half for Utah.

Coming off victory over Colorado, Arizona coach Sean Miller said the Wildcats would be home underdogs against the up-in-your-face Utes. That wasn't completely true; the Utes were six-point underdogs according to the Glantz-Culver line.

Still, Miller had a point.

Utah entered McKale Center with a higher ranking and leading the Pac-12. The Utes also were among the national leaders in defensive scoring and shooting percentage, and have the dynamic duo of Delon Wright and Loveridge.

Utah sure looked like the better team early, starting with Wright's steal and breakaway dunk on the game's opening possession.

The Utes jammed up the Wildcats inside and they had no answer, missing seven of their first eight shots while Utah opened with a 10-2 run, with Wright having a hand in all 10 points.

The Wildcats clawed back behind their feisty bulldog of point guard, McConnell, who dribbled in and out of traffic to set up himself and his teammates.

McConnell had 12 points - two on a jumper over the 7-foot reach of Jakob Poeltl - two assists and set up his teammates for five free throws by halftime, helping Arizona build a 31-26 lead after its early funk.

Johnson took over in the second half, scoring nine quick points, including a breakaway dunk off a steal. McConnell added in a nifty no-look pass to Dusan Ristic for a layup that put the Wildcats up 46-32.

Arizona turned up the defensive pressure on Utah to close out the first half and continued to hound the Utes, making every possession a battle to get a shot off.

The Wildcats were particularly effective against Wright, who had three points after his early flurry.

#7/7 Arizona

California



RV/25 Stanford Attendance: 6,943 89

82

#7/7 Arizona

	Maples Pavilion/Stanford, Calif.												
Ariz	zona	FG	3FC	i FT	O-D-R	PF	ΤР	А	то	В	s	MIN	
5	Johnson	7-11	2-4	3-4	1-6-7	3	19	1	3	1	0	28	
21	Ashley	5-7	1-1	6-8	2-1-3	4	17	0	1	0	0	16	
23	Hollis-Jeffersor	n 5-8	0-0	2-6	1-3-4	1	12	0	2	0	3	37	
35	Tarczewski	2-7	0-0	1-4	2-1-3	4	5	0	0	2	1	23	
4	McConnell	4-7	0-1	2-2	0-0-0	2	10	5	2	0	1	31	
0	JCartwright	3-4	0-0	1-2	0-0-0	1	7	1	1	0	1	11	
1	York	2-3	2-3	7-8	0-2-2	2	13	1	1	0	0	20	
14	Ristic	0-1	0-0	0-0	0-2-2	5	0	0	0	0	0	11	
24	Pitts	0-4	0-3	2-2	0-1-1	1	2	2	0	0	0	18	
31	Korcheck	2-2	0-0	0-0	1-1-2	0	4	0	0	0	0	5	
	Team				0-1-1								
Tota	als	30-54	5-12	2 24-36	7-18-25	23	89	10	10	3	6	200	
Sta	nford	FG	3FC	i FT	O-D-R	PF	ТР	А	то	В	s	MIN	
21	Brown	6-11	3-7	3-4	0-9-9	4	18	2	2	2	0	30	
25	Allen	1-4	1-2	2-4	0-1-1	4	5	1	2	0	1	22	
4	Nastic	3-5	0-0	4-8	2-4-6	4	10	0	2	0	0	27	
5	Randle	7-18	2-7	10-10	1-0-1	2	26	4	1	0	2	40	
15	Allen	4-4	0-0	0-0	0-2-2	4	8	0	2	0	1	28	
1	Sanders	0-1	0-0	0-0	0-0-0	1	0	1	1	0	0	4	
2	Cartwright	1-1	1-1	0-0	1-2-3	2	3	0	1	0	0	12	
10	Humphrey	1-3	0-1	2-2	1-1-2	4	4	0	0	0	1	12	
11	Picken	2-3	1-2	3-3	0-0-0	1	8	0	3	0	1	21	
40	Bullock	0-0	0-0	0-0	0-1-1	2	0	0	0	0	0	4	
	Team				2-2-4								
Tota	als	25-50	8-20	0 24-31	7-22-29	28	82	8	14	2	6	200	
		1st 2	2nd	от	FG	.0%	3FG	06	FT9	6			
Ariz	rona			-					66				
	ona nford	39	50 41		55	5.6	41. 40.	7	66. 77.	7			

Officials: David Hall, Kevin Brill, Larry Spaulding

RECAP

STANFORD, Calif. (AP) - Stanley Johnson had 19 points and seven rebounds and No. 7 Arizona handed Stanford its first home loss of the season with an 89-82 victory Thursday night.

Brandon Ashley added 17 points while playing with foul trouble in the Wildcats' 10th straight win in the rivalry.

Arizona (17-2, 5-1 Pac-12) tied the game at 52 with 14:34 left on Ashley's three-point play and went ahead on his 3-pointer the next time down the floor in a decisive sequence that helped the Wildcats pull away.

Chasson Randle scored 26 points and became just the third Stanford player to reach 2,000 points and 15th in conference history. UCLA's Jason Kapono was the last to reach the milestone in 2003.

Anthony Brown added 18 points and nine rebounds as the Cardinal (13-5, 4-2) dropped to 9-1 at home in Maples Pavilion and had a three-game winning streak snapped with just their second defeat in nine games.

Arizona moved back into a first-place tie in the Pac-12 standings, holding Stanford close to its 7.3. Isocing average with a large contingent of Wildcats fans among the near-sellout of 6,943 fans.

Ashley scored Arizona's initial six points, and the Wildcats crashed the offensive boards to create second and third chances early.

Arizona hit 11 of its first 16 shots on the way to a 26-17 lead midway through the first half. But Stanford capitalized when the Wildcats cooled off - during a 1-for-7 stretch - and tied the game at 31 on Randle's two free throws with 4:36 left in the half.

Stanford outshot Arizona 54.5 percent to 53.8 on the way to a 41-39 halftime edge.

About 18 scouts representing 16 NBA franchises were credentialed for the game, which was part of Coaches vs. Cancer week with coaches sporting sneakers and suits.

	Jan. 24, 2015	Att	enda	nce: 1	1,877							
	Н	laas l	Pavi	lion/	Berkel	ey,	Ca	lif.				
Aria	zona	FG	3FG	FT	O-D-R	PF	ΤР	А	то	в	s	MIN
5	Johnson	5-10	0-0	8-9	3-6-9	2	18	0	3	0	2	30
21	Ashley	1-5	0-0	4-4	0-2-2	5	6	0	0	0	0	19
23	Hollis-Jefferson	2-6	0-1	5-5	0-5-5	2	9	0	2	0	3	31
35	Tarczewski	3-6	0-0	4-4	1-2-3	3	10	0	2	0	1	20
4	McConnell	3-6	0-0	0-0	0-0-0	0	6	6	2	0	0	28
0	JCartwright	3-3	0-0	1-2	1-1-2	0	7	1	1	0	0	12
1	York	1-4	1-2	0-0	0-6-6	0	3	2	1	0	0	23
14	Ristic	5-6	1-1	1-2	1-1-2	1	12	0	1	1	0	19
24	Pitts	1-3	0-1	0-0	0-0-0	1	2	0	1	0	0	15
31	Korcheck	0-0	0-0	0-0	0-0-0	0	0	0	0	0	0	2
	Team				1-1-2				1			
Tot	als	24-49	2-5	23-26	7-24-31	14	73	9	14	1	6	200
Cal	ifornia	FG	3FG	FT	O-D-R	PF	ΤР	А	то	в	s	MIN
1	Tarwater	0-0	0-0	0-0	0-0-0	5	0	1	0	0	0	17
45	Kravish	8-18	0-0	0-0	2-9-11	4	16	2	4	1	0	35
3	Wallace	6-12	0-1	1-4	0-4-4	4	13	4	6	0	2	32
	Wallace Bird								6 0	0		32 36
3		6-12	0-1	1-4	0-4-4	4	13	4	-	-	2	
3 23	Bird	6-12 2-6	0-1 1-5	1-4 0-0	0-4-4 0-0-0	4	13 5	4 2	0	0	2 0	36
3 23 24	Bird Mathews	6-12 2-6 7-16	0-1 1-5 2-6	1-4 0-0 0-0	0-4-4 0-0-0 0-1-1	4 2 3	13 5 16	4 2 2	0	0	2 0 0	36 33
3 23 24 2	Bird Mathews Singer	6-12 2-6 7-16 0-0	0-1 1-5 2-6 0-0	1-4 0-0 0-0 0-0	0-4-4 0-0-0 0-1-1 1-3-4	4 2 3 1	13 5 16 0	4 2 2 2	0 2 3	0 0 0	2 0 0 0	36 33 21
3 23 24 2 10	Bird Mathews Singer Chauca	6-12 2-6 7-16 0-0 0-0	0-1 1-5 2-6 0-0 0-0	1-4 0-0 0-0 0-0 0-0	0-4-4 0-0-0 0-1-1 1-3-4 0-0-0	4 2 3 1 1	13 5 16 0 0	4 2 2 2 0	0 2 3 2	0 0 0 0	2 0 0 0	36 33 21 5
3 23 24 2 10 12	Bird Mathews Singer Chauca Moute a Bidias Behrens Okoroh	6-12 2-6 7-16 0-0 0-0 0-0	0-1 1-5 2-6 0-0 0-0 0-0	1-4 0-0 0-0 0-0 0-0 0-0	0-4-4 0-0-0 0-1-1 1-3-4 0-0-0 0-0-0	4 2 3 1 1 0	13 5 16 0 0	4 2 2 0 0	0 2 3 2 0	0 0 0 0 0	2 0 0 1 0	36 33 21 5 1
3 23 24 2 10 12 14 22	Bird Mathews Singer Chauca Moute a Bidias Behrens Okoroh Team	6-12 2-6 7-16 0-0 0-0 0-0 0-1 0-0	0-1 1-5 2-6 0-0 0-0 0-0 0-0 0-0 0-0	1-4 0-0 0-0 0-0 0-0 0-0 0-0	0-4-4 0-0-0 0-1-1 1-3-4 0-0-0 0-0-0 1-0-1	4 2 3 1 1 0 0	13 5 16 0 0 0 0 0	4 2 2 0 0 0 0	0 2 3 2 0 0 1 1	0 0 0 0 0 0 0 0	2 0 0 1 0 0 0	36 33 21 5 1 6
3 23 24 2 10 12 14	Bird Mathews Singer Chauca Moute a Bidias Behrens Okoroh Team	6-12 2-6 7-16 0-0 0-0 0-0 0-1	0-1 1-5 2-6 0-0 0-0 0-0 0-0 0-0 0-0	1-4 0-0 0-0 0-0 0-0 0-0 0-0	0-4-4 0-0-0 0-1-1 1-3-4 0-0-0 0-0-0 1-0-1 0-1-1	4 2 3 1 1 0 0	13 5 16 0 0 0	4 2 2 0 0 0	0 2 3 2 0 0	0 0 0 0 0 0 0 0	2 0 0 1 0 0	36 33 21 5 1 6
3 23 24 2 10 12 14 22	Bird Mathews Singer Chauca Moute a Bidias Behrens Okoroh Team als	6-12 2-6 7-16 0-0 0-0 0-0 0-1 0-0 23-53	0-1 1-5 2-6 0-0 0-0 0-0 0-0 0-0 0-0 3-12	1-4 0-0 0-0 0-0 0-0 0-0 0-0 0-0 0-0 1-4	0-4-4 0-0-0 0-1-1 1-3-4 0-0-0 0-0-0 1-0-1 0-1-1 <u>3-0-3</u> 7-18-25	4 2 3 1 1 0 0 1 21	13 5 16 0 0 0 0 0 50	4 2 2 0 0 0 0 13	0 2 3 2 0 1 1 19	0 0 0 0 0 1 2	2 0 0 1 0 0 0	36 33 21 5 1 6 15
3 23 24 2 10 12 14 22 Tot	Bird Mathews Singer Chauca Moute a Bidias Behrens Okoroh Team als	6-12 2-6 7-16 0-0 0-0 0-0 0-1 0-0 23-53	0-1 1-5 2-6 0-0 0-0 0-0 0-0 0-0 0-0 3-12	1-4 0-0 0-0 0-0 0-0 0-0 0-0 0-0	0-4-4 0-0-0 0-1-1 1-3-4 0-0-0 0-0-0 1-0-1 0-1-1 <u>3-0-3</u>	4 2 3 1 1 0 0 1 21	13 5 16 0 0 0 0 0	4 2 2 0 0 0 0 0 13 %	0 2 3 2 0 0 1 1	0 0 0 0 0 1 2	2 0 0 1 0 0 0	36 33 21 5 1 6 15

Officials: Mike Reed, Rick Batsell, Shawn Lehigh

RECAP

BERKELEY, Calif. (AP) - Stanley Johnson had 18 points and nine rebounds, Dusan Ristic scored 12 points and No. 7 Arizona avenged last season's loss in Berkeley by crushing California 73-50 on Saturday night.

The Wildcats (18-2, 6-1 Pac-12) overcame early foul trouble to their frontcourt to finish the first half ahead by 10. They came out of the break with another big burst, going ahead by 24 points and cruising to their fourth consecutive win.

It was a small slice of redemption for Arizona after Cal upset the top-ranked and undefeated Wildcats 60-58 on Justin Cobbs' last-second shot a season ago at Haas Pavilion.

The Golden Bears (11-9, 1-6) are far from that team now. They've lost six straight and eight of nine games, falling into last place in the conference.

Jordan Mathews scored 16 points, and David Kravish had 16 points and 11 rebounds for the Bears, who lacked the bodies to match up against a deep and talented Arizona team.

The Wildcats outshot the Bears 49 to 43 percent and outrebounded them 31 to 25. They also showed off their depth, outscoring Cal's bench 24-0.

Cal was coming off an embarrassing 79-44 home loss to Arizona State - the secondworst home loss in school history - on Thursday in a battle of last-place teams in the conference. Wildcats coach Sean Miller warned his team not to take the Bears lightly, especially with what happened here last year.

Cal could hardly run its offense in the opening minutes as Arizona's smothering defense disrupted plays before they ever took shape. The Wildcats, though, had their share of miscues, including five consecutive turnovers that stalled its momentum.

Center Kaleb Tarczewski and Ashley also sat out much of the half in foul trouble.

The Bears briefly took the lead before Arizona regrouped, putting together a 14-2 run over the final four minutes of the first half sparked by their transition game. The Wildcats led 29-19 at the break and moved ahead 42-25 early in the second half.

Together, it was a 27-8 run between the end of the first half and the start of the second that put Arizona in control. Wildcats fans took over, too, with chants of "U-of-Al" that drowned out the home crowd.

About 19 people representing 15 NBA franchises were credentialed for the game, which was part of Coaches vs. Cancer week with coaches sporting sneakers and suits.

Golden State Warriors coach and former Wildcats standout Steve Kerr also was in attendance along with most of his coaching staff. Kerr's daughter, Maddy, is a sophomore on Cal's volleyball team.

	Oregon	56
21	#6/6 Arizona	90
Jan 28, 2015	Attendance: 14,655	

	I	McKa	le C	ente	r/Tucs	on,	Ar	iz.				
Ore	gon	FG	3FG	FT	O-D-R	PF	ΤР	А	то	в	s	MIN
1	Bell	3-4	0-0	0-0	0-4-4	4	6	0	1	1	1	21
23	Cook	7-11	1-2	1-3	1-3-4	3	16	2	3	0	0	33
3	Young	4-9	2-3	2-2	0-0-0	0	12	2	1	0	2	32
14	Rorie	0-4	0-2	1-2	0-1-1	1	1	1	3	0	0	20
15	Abdul-Bassit	3-4	2-2	0-0	0-0-0	0	8	1	1	0	0	19
0	Benjamin	0-3	0-1	0-0	0-3-3	1	0	1	0	0	2	20
2	Benson	0-1	0-1	0-2	0-1-1	1	0	1	2	0	0	17
24	Brooks	2-10	0-4	7-9	1-1-2	3	11	1	1	0	0	22
25	Chandler	0-0	0-0	2-2	0-1-1	1	2	0	0	0	0	9
41	Sorkin	0-1	0-1	0-0	0-1-1	0	0	0	2	0	0	7
_	Team				2-1-3				2			
Tot	als	19-47	5-16	13-20	4-16-20	14	56	9	16	1	5	200
Aria	zona	FG	3FG	FT	O-D-R	PF	ТР	А	то	В	s	MIN
5	Johnson	4-10	1-3	3-3	2-4-6	4	12	5	2	0	2	30
21	Ashley	5-9	0-2	3-4	1-3-4	2	13	2	2	0	0	24
23	Hollis-Jefferson	5-9	0-1	1-2	3-4-7	3	11	2	2	0	1	30
35	Tarczewski	4-5	0-0	3-3	2-3-5	1	11	0	3	1	1	25
4	McConnell	5-5	0-0	0-0	0-1-1	1	10	5	0	0	1	28
0	JCartwright	1-2	0-0	1-1	0-0-0	1	3	0	0	0	0	8
1	York	6-11	3-6	1-1	0-3-3	1	16	0	1	0	1	22
14	Ristic	3-3	1-1	2-3	1-4-5	1	9	1	0	0	0	13
24	Pitts	1-3	1-2	0-0	0-1-1	1	3	0	0	0	1	12
31	Korcheck	1-1	0-0	0-0	0-0-0	1	2	1	0	1	0	3
44	Mason	0-0	0-0	0-0	0-0-0	0	0	0	0	0	0	2
50	Hazzard	0-1	0-0	0-0	0-0-0	0	0	0	0	0	0	2
55	Mellon	0-0	0-0	0-0	0-0-0	0	0	0	0	0	0	1
	Team				0-2-2							
Tot	als	35-59	6-15	14-17	9-25-34	16	90	16	10	2	7	200
		1st 2	nd C	от	FG	i %	3FG	%	FT9	б		
Ore	gon	27 2	29	-	40).4	31.	3	65.0)		

oregon	21	27		40.4	51.5	05.0
Arizona	42	48	-	59.3	40.0	82.4

Officials: Gerry Pollard, Randy McCall, Rick Randall

RECAP

73

50

TUCSON, Ariz. (AP) - Gabe York scored 16 points, Brandon Ashley added 13 and No. 6 Arizona put on an offensive show to dismantle Oregon 90-56 Wednesday night.

After routing Oregon earlier this season behind its defense, Arizona (19-2, 7-1 Pac-12) ran away from the Ducks a second time with one of its best offensive performances of the season.

The Wildcats had their way with Oregon inside and out, shooting 59 percent while outscoring the Ducks 44-18 in the paint. Arizona led by 15 in the first half and crushed Oregon's hopes with a big run midway through the second to win its 33rd straight home game.

Stanley Johnson had 12 points, six rebounds and five assists for the Wildcats. TJ. McConnell scored all 10 of his points in the first half and had five assists.

Elgin Cook had 16 points and Joseph Young added 12 for Oregon (14-7, 4-4).

Arizona handed the Ducks their worst loss of the season in the teams' first meeting, limiting the Ducks to 4-of-20 from 3-point range in the 80-62 victory on Jan. 8 in Eugene.

The Wildcats were particularly effective against Young, holding him to 12 points on 4-of-15 shooting.

Oregon bounced back with its best offensive game the last time out, shooting 62 percent, including 9 of 13 from 3-point range in a rout of UCLA.

Young had a hard time getting untracked again, taking four first-half shots. Cook didn't, scoring 13 points on 6-of-8 shooting.

It wasn't close to good enough against the Wildcats and their bulldog of a point guard, McConnell.

In sync from the start, Arizona hit six of its first seven shots and barely slowed the pace, hitting 18 of 30 in the first half.

McConnell was the catalyst, though with his scoring even more than his distributing.

Attacking Oregon's defense whenever he saw an opening, McConnell hit all five of his shots in the first half and scored 10 points, with three assists. The Wildcats had a few careless turnovers from trying to force passes through traffic, but still managed to build a 42-27 halftime lead.

Oregon tried to shoot its way back, making seven of its first eight shots and going on an 8-0 run to cut Arizona's lead to 56-46.

York put an end to the run and the Ducks' hopes, hitting a pair of 3-pointers and turning a steal into a three-point play during a 14-0 run that pushed the lead to 19.

#6/6 Arizona

Arizona State

Attendance: 10,876



Oregon State #6/6 Arizona Attendance: 14.655

_		1											
_	N	/lcKa	le C	ente	r/lucs	on,	Ar	IZ.					
30 Schaftenaar 2-6 2-3 2-2 2-4-6 1 8 0 3 0 0 3/4 1 PaytonII 3-13 0-3 0-0 3-2-5 2 6 2 5 2 3 3 0 0 3/4 1 PaytonII 3-13 0-3 0-0 0-2-2 2 6 2 5 2 3 3 0 0 1 40 13 Morris-Walker 0-6 0-3 0-0 0-2-2 4 0 1 0													
14	Gomis	2-4	0-0	0-0	1-3-4	4	4	0	1	4	0	20	
30	Schaftenaar	2-6	2-3	2-2	2-4-6	1	8	0	3	0	0	34	
1	Payton II	3-13	0-3	0-0	3-2-5	2	6	2	5	2	3	39	
11	Duvivier	3-8	1-4	0-0	0-3-3	1	7	3	3	0	1	40	
13	Morris-Walker	0-6	0-3	0-0	0-2-2	4	0	1	2	0	0	25	
5	N'Diaye	1-1	0-0	0-0	0-2-2	5	2	0	0	1	0	9	
15	Sanders	0-1	0-1	0-0	0-0-0	0	0	0	1	0	0	1	
32	Reid	3-9	0-0	1-3	1-1-2	1	7	0	1	0	2	27	
40	Stangel	0-0	0-0	0-0	0-0-0	0	0	0	0	0	0	1	
51	Livesay	0-1	0-1	0-0	0-0-0	1	0	0	0	0	0	3	
52	Dahlen	0-0	0-0	0-0	0-0-0	0	0	0	0	0	0	1	
	Team				3-0-3				1				
Tot	als	14-49	3-15	3-5	10-17-27	19	34	6	17	7	6	200	
Aria	zona	FG	3FG	FT	O-D-R	PF	ΤР	А	то	в	s	MIN	
5	Johnson	3-10	0-2	2-2	0-9-9	1	8	2	1	0	0	32	
21	Ashley	5-9	0-0	2-3	3-3-6	1	12	0	2	1	0	31	
23	Hollis-Jefferson	3-7	0-0	5-5	2-2-4	2	11	0	5	2	2	32	
35	Tarczewski	2-4	0-0	2-3	0-2-2	2	6	0	1	0	0	23	
4	McConnell	3-9	1-2	0-0	0-4-4	2	7	6	1	1	8	30	
1	York	1-5	1-4	1-2	1-2-3	2	4	0	3	1	2	24	
14	Ristic	0-0	0-0	0-0	0-1-1	1	0	0	2	0	0	8	
24	Pitts	2-4	1-3	1-1	1-0-1	0	6	2	0	0	0	16	
31	Korcheck	0-0	0-0	0-0	0-0-0	0	0	0	0	0	0	1	
44	Mason	1-1	1-1	0-0	0-1-1	0	3	0	0	0	0	1	
50	Hazzard	0-0	0-0	0-0	0-0-0	0	0	0	0	0	0	1	
55	Mellon	0-0	0-0	0-0	0-0-0	0	0	1	0	0	0	1	
	Team				5-1-6				1				
Tot		20-49	4-12	13-16	12-25-37	11	57	11	16	5	12	200	
	1	st 2	nd C	т	FG	%	3FG	%	FT9	6			
.			1			6	201		60 (-			

	1st	2nd	OT	FG%	3FG%	FT%
Oregon State	13	21	-	28.6	20.0	60.0
Arizona	24	33	-	40.8	33.3	81.3

RECAP

TUCSON, Ariz. (AP) - Brandon Ashley scored 12 points and T.J. McConnell had a career-high eight steals to spark No. 6 Arizona's smothering defense, lifting the Wildcats to a 57-34 victory over Oregon State on Friday night

Arizona (20-2, 8-1) held Oregon, the Pac-12's top-scoring team, to 56 points on Wednesday and was even better against the methodical Beavers

The Wildcats limited Oregon State to 28 percent shooting and shut down Beavers leading scorer Gary Payton II to win their 34th straight home game

McConnell also had seven points and six assists, while Elliott Pitts hit a couple of big shots in the second half for the Wildcats.

Oregon State (14-7, 5-4) handed Arizona its only conference loss earlier this month by attacking Arizona's defense. The Beavers were the ones on their heels in the rematch, unable to get anything to fall inside or out, finishing 3 for 15 from 3-point range.

Olaf Schaftenaar led Oregon State with eight points. Payton finished with six on 3-of-13 shooting.

The Beavers pulled off the upset of the Pac-12 season so far, knocking off Arizona 58-56 on Jan. 11 for their first win over a top-10 team in 15 years

Oregon State gave the Wildcats fits with its zone in that game, holding Arizona to 37 ercent shooting, including 4 for 17 from 3-point range, and a season low in points

The Beavers also took advantage of individual matchups at the other end, exploiting weak links in Arizona's defense

But that game was in Corvallis. This one was at McKale Center, one of the toughest road venues in college basketball.

The Wildcats also were coming off one of their best games of the season, a 90-56 rout over Oregon, and Oregon State just had one of its worst, a 73-55 loss at Arizona State.

The patient Beavers managed to keep the game at their pace in the first half, working the shot clock down to keep it close.

The Wildcats shifted the tide late in the half behind their defense, holding Oregon State scoreless over the final 7:45.

The Beavers hit 6 of 20 shots in the first half, including 1 for 8 from 3-point range. The Beavers also had 11 turnovers, five of those on steals by McConnell.

Arizona scored the final 11 points of the half to lead 24-13

The second half was even more defensively dominated

Arizona missed its first nine shots, while Oregon State opened 1 of 8.

Pitts gave the Wildcats a quick lift, scoring on a three-point play and 3-pointer in transition, and Arizona stretched the lead to 34-21.

The Beavers struggle against Arizona's pressure, finishing 8 of 29 in the second half to spoil any chance of a comeback



34

57

		1 / 14			0,070										
	W	ells F	argo	o Are	na/Ter	np	e, A	\ri:	z.						
Ariz	B Hollis-Jefferson 6-10 0-00 2-4 3-5-8 3 14 3 0 0 1 37 5 Tarczewski 1-6 0-0 0-0 2-7-9 4 2 1 2 1 3 3 1 3 1 3 1 3 3 1 1 0 0 0 0 0 0 0 0 0 0 0 0 0 0 0 0 0 1 3 1 1 3 1 1 1 1 <td< th=""></td<>														
5	Johnson	6-17	2-5	2-2	1-1-2	5	16	3	2	1	2	33			
21	Ashley	5-12	0-3	3-6	3-3-6	2	13	0	2	1	0	30			
23	Hollis-Jefferson	6-10	0-0	2-4	3-5-8	3	14	3	0	0	1	37			
35	Tarczewski	1-6	0-0	0-0	2-7-9	4	2	1	2	1	0	31			
4	McConnell	11-19	3-4	0-0	4-1-5	4	25	4	4	0	1	34			
1	York	3-6	1-3	1-2	0-1-1	4	8	1	2	0	0	21			
14	Ristic	0-0	0-0	0-0	0-0-0	2	0	0	0	0	0	3			
24	Pitts	0-1	0-1	0-0	0-1-1	1	0	0	0	0	0	11			
Tota	als	32-71	6-16	8-14	18-19-37	25	78	12	12	3	4	200			
Ariz	zona State	FG	3FG	FT	O-D-R	PF	ТР	А	то	В	s	MIN			
11	Goodman	7-9	0-0	1-5	4-5-9	4	15	0	3	1	0	26			
40	McKissic	2-7	0-2	1-2	1-4-5	1	5	2	1	0	2	26			
21	Jacobsen	2-3	0-0	2-2	1-6-7	5	6	0	0	2	0	27			
0	Holder	3-10	1-2	8-9	0-2-2	2	15	8	2	0	0	36			
4	Blakes	5-12	2-4	2-2	0-3-3	1	14	1	4	0	2	31			
2	Atwood	1-1	0-0	0-0	1-1-2	0	2	0	0	0	0	6			
3	Murray	0-0	0-0	0-0	0-0-0	0	0	0	0	0	0	4			
31	Gilling	2-3	2-3	0-0	0-1-1	4	6	1		0	0	21			
33		4-7	2-4	8-8		3	18	0	_	0	1	23			
	Team				1-1-2				1						
Tota	als	26-52	7-15	22-28	9-25-34	20	81	12	14	3	5	200			
		1st 2	nd C	т	FG	%	3FG	%	FT9	6					
Ariz	ona	34 4	14	-	45	.1	37.	5	57.	1					
Ariz	ona State	41 4	10	-	50	.0	46.	7	78.6	5					

Officials: Michael Greenstein, Eric Curry, Michael Eggers

RECAP

TEMPE, Ariz. (AP) - Bo Barnes scored 18 points, including a key 3-pointer late, and Arizona State pulled off the upset over its rival by holding off No. 6 Arizona 81-78 on Saturday.

Arizona State (12-1, 4-6 Pac-12) shook off a lopsided loss to Arizona (20-3, 8-2) a month earlier by out-scrapping the Wildcats and playing a solid offensive game against one of nation's best defensive teams.

The Sun Devils hit 7 of 15 from 3-point range and made 22 of 28 free throws, including some big ones down the stretch, to set off a court-storming in Tempe. Arizona was 6 of 16 from 3-point range and converted eight free throws on just 14 attempts.

Savon Goodman had 15 points and nine rebounds for Arizona State. Tra Holder added 15 points and eight assists

T.J. McConnell had 25 points and Stanley Johnson added 16 for the Wildcats.

Arizona State already played the Wildcats once this season and didn't fare too well, blown out 73-49 in Tucson to open the Pac-12 season on Jan. 4.

Holder, who had two points in 12 minutes the first game, was the catalyst, repeatedly beating Arizona defenders off the dribble.

The freshman had a hand in every point during a 9-0 run, finishing the first half with 10 points and five assists. The Sun Devils hit 15 of 29 shots, including 4 of 9 from 3-point range, and led 41-34 at halftime after a steal led to a last-second putback by Willie Atwood.

rizona was good offensively early, but became a bit discombobulated when McConnell went to the bench with his second foul midway through

odman helped Arizona State keep its cushion early in the second half, bulling his way to the rim for eight points in the opening 4 1-2 minutes.

Arizona chipped away at the lead as the game became more chippy, getting it within a single possession with just under 4 minutes left.

The Sun Devils kept them at arm's length from there

Gerry Blakes, who had 14 points, hit a 3-pointer to put Arizona State up 68-63 and Barnes helped seal the upset, hitting a fadeaway 3-pointer with just under a minute left.

27	#7/7 Arizona
24	Washington
Feb. 13, 2015	Attendance: 6,999

78

81

	Alas	ka A	irlin	es Ar	ena/Se	at	tle,	W	asł	۱.		
Aria	zona	FG	3FG	i FT	O-D-R	PF	ΤР	А	то	В	s	MIN
5	Johnson	7-10	1-2	5-5	1-7-8	2	20	2	0	2	0	27
21	Ashley	4-9	0-0	3-7	0-3-3	3	11	2	0	1	1	20
23	Hollis-Jefferson	n 7-10	0-0	3-4	3-6-9	2	17	2	3	1	2	32
35	Tarczewski	3-7	0-0	2-2	1-2-3	4	8	0	0	0	0	24
4	McConnell	4-7	0-1	2-2	0-5-5	1	10	10	3	0	3	30
1	York	3-10	2-8	5-6	1-5-6	1	13	1	1	0	1	30
24	Pitts	3-4	1-2	0-0	2-0-2	4	7	1	1	1	2	26
31	Korcheck	0-1	0-0	0-0	0-0-0	1	0	0	0	0	0	7
50	Hazzard	0-1	0-0	0-0	0-0-0	0	0	0	0	0	0	2
55	Mellon	0-0	0-0	0-0	0-0-0	0	0	0	0	0	0	1
	Team				1-0-1							
Tot	als	31-5	9 4-13	3 20-26	9-28-37	18	86	18	8	5	9	200
Wa	shington	FG	3FG	FT	O-D-R	PF	ТР	А	то	В	s	MIN
40	Kemp Jr.	5-10	0-0	3-4	0-1-1	4	13	0	1	1	0	30
5	Williams-Goss	1-10	1-3	4-4	0-5-5	1	7	6	4	0	0	36
11	Anderson	2-5	0-2	4-5	2-3-5	3	8	3	2	0	2	36
12	Andrews	5-13	2-4	6-6	3-8-11	3	18	4	3	0	1	40
42	Dorsey	2-5	2-5	0-0	0-2-2	3	6	1	0	0	0	21
1	Johnson	0-2	0-1	0-0	0-1-1	1	0	0	1	0	0	7
2	Winters	2-7	0-4	0-0	1-1-2	3	4	1	1	0	0	17
10	Kingma	1-1	1-1	1-2	0-0-0	0	4	0	0	0	0	4
22	Bowman	0-0	0-0	0-0	0-0-0	0	0	0	0	0	0	1
34	Dierickx	1-1	0-0	0-0	0-0-0	2	2	0	0	2	0	8
	Team				2-1-3	1						
Tot	ale	10 E	1 6-20) 18-21	8-22-30	21	62	15	12	3	3	200
100	dis	19-54	+ 0-20	10-21	0-22-30	21	02	15	12	5	5	200
100	ais			0T	6-22-30 FG		3FG		FT9	-	0 0 2 24 3 30 1 30 0 1 30 0 0 1 30 0 0 7 0 0 1 2 0 0 1 1 2 26 0 0 7 0 0 1 1 3 0 0 1 1 3 0 0 1 1 3 0 3 0 3 0 3 0 3 0 3 0 3 0 3 0	
	ona					i%		%		6	5	200

Officials: David Hall, Dick Cartmell, Kipp Kissinger

RECAP

SEATTLE (AP) - Stanley Johnson scored 20 points to lead five Arizona players in double figures, and the seventh-ranked Wildcats rebounded from last weekend's upset loss to rout Washington 86-62 on Friday night.

The Wildcats (21-3, 9-2 Pac-12) used hot shooting and a huge first-half run to pull away from the undermanned Huskies. Rondae Hollis-Jefferson added 17 points, Gabe York scored 13 off the bench and T.J. McConnell orchestrated it all with 10 points and 10 assists, his first double-double of the season.

Washington (14-10, 3-9) lost its sixth straight game, the longest losing streak of Lorenzo Romar's tenure as the Huskies' head coach. Washington's last win came Jan. 22 at Colorado, before center Robert Upshaw was dismissed from the team for a violation of team rules.

Andrew Andrews led the Huskies with 18 points and 11 rebounds, and Shawn Kemp Jr. added 13 as Washington's 11-0 start to the season became even more of a fleeting

The Wildcats went on a 21-2 run midway through the first half, turning a 10-9 lead into a 20-point advantage. Arizona took advantage of Washington's limited front court size and shot 60 percent for most of the half. Whether it was Hollis-Jefferson, Johnson McConnell, the Wildcats had their way with nearly everything they ran on the offensive end.

Equally impressive was Arizona's defense. Even when Washington went with a five-guard lineup, Arizona's defense made it difficult to get open shots on the perimeter Kemp shot 4 of 6 and had 11 points in the first half, but his teammates were a combined 5-of-23 shooting.

The 43 first-half points were the most for Arizona since scoring 45 in its blowout win over Arizona State on Jan. 4.

Washington put together one run midway through the second half, cutting Arizona's 19-point lead to 11. Andrews hit consecutive 3s in transition and Washington was within 65-54 with 8:16 left, the closest the Huskies had been since 22-11.

The hope Washington would make a challenge was short-lived. Hollis-Jefferson flashed open for a dunk, McConnell hit a pair of free throws and Elliott Pitts broke open for a layup and quickly the Wildcats were back ahead by 17.

86 62

nce: 6,999



#7/7 Arizona Washington State Attendance: 5,331

	-					,	PF TP A TO B S MIN 3 7 1 1 0 1 17 3 17 0 1 2 0 33 3 17 0 1 1 1 32 3 17 0 1 1 2 4 29 0 1 2 0 0 2 2 2 0 0 2 2 3 0 0 0 2 2 3 0 0 0 2 2 3 0 0 0 2 2 3 0 0 0 2 2 3 0 0 0 2 3 1 1 2 0 0 2 2 3 0 0 0 3 3 1 1 0 0 3 3 1 0 0 0 <									
	Bea	asl	ey	Col	iseun	n/Pulln	nar	n, V	Va	sh.						
Ariz	ona		FG	3FG	FT	O-D-R	$\begin{array}{cccccccccccccccccccccccccccccccccccc$									
5	Johnson	3	3-7	0-2	1-2	1-2-3	3	7	1	1	0	1	17			
21	Ashley	8	-17	0-1	1-3	6-2-8	3	17	0	1	2	0	33			
23	Hollis-Jeffersor	n 8	3-9	0-0	1-6	2-8-10	3	17	1	3	1	1	32			
35	Tarczewski	6	5-6	0-0	5-7	1-3-4	3	17	0	1	1	1	24			
4	McConnell	6	-11	2-3	0-0	0-5-5	1	14	8	3	0	4	29			
1	York	3	3-6	1-4	2-2	0-6-6	0	9	1		0	0	27			
24	Pitts	1	1-3	1-3	0-0	0-3-3			0	0	0	0				
31	Korcheck	1	1-2	0-0	0-0	0-1-1	3	2	0	0	0	0				
50	Hazzard	()-1	0-1	0-0	0-0-0	1	0	0	0	0	0				
55	Mellon	()-1	0-0	0-0	0-1-1	0	0	0	0	0	0	2			
	Team					2-1-3										
Tota	als	36	5-63	4-14	10-20	12-32-44	19	86	11	11	4	7	200			
Was	hington State		FG	3FG	FT	O-D-R	PF	ΤР	А	то	в	s	MIN			
24	Hawkinson	3	3-6	0-2	0-0	0-6-6	2	6	1	2	0	0	21			
4	Railey	4	1-8	0-0	1-4	2-2-4	3	9	0	1	0	2	29			
0	Iroegbu	()-4	0-0	0-2	0-0-0	0	0	4	2	0	0	21			
10	Kernich-Drew	6	-12	6-9	2-2	0-3-3			0	1	0	0	33			
25	Lacy	6	-14	1-4	3-5	0-1-1	2		3	1	0	0				
1	Davis	1	1-1	0-0	0-0	0-2-2	0		0		0	0				
3	Redding	(0-0	0-0	2-4	0-3-3			4			0				
11	Dunbar	()-1	0-0	0-0	1-0-1	0	0	1	3	0	0				
15	Longrus	(0-0	0-0	0-0	0-0-0	1	0	0	0	1	1				
20	Cheatum	(0-0	0-0	0-3	0-0-0			0	0	0	1				
32	Johnson	1	1-3	0-2	0-0	0-1-1		2	0	0	0	1	18			
33	Boese	()-3	0-3	0-0	0-0-0	2	0	1	1	0	0	12			
_	Team					2-1-3										
Tota	als	22	2-52	7-20	8-20	4-19-23	18	59	14	14	1	5	200			
		1st	21	nd	от	FG	%	3FG	%	FT%	6					
Ariz	ona	53	3	3	-	57	.1	28.	б							
Was	hington State	19		0	-	42		35.		40.						

Officials: Gregory Nixon, Tony Padilla, Deron White

RECAP

PULLMAN, Wash. (AP) - Brandon Ashley, Rondae Hollis-Jefferson and Kaleb Tarczewski each scored 17 points as No. 7 Arizona routed Washington State 86-59 on Sunday night.

T.J. McConnell added 14 points for Arizona (22-3, 10-2 Pacific 12), which plays WSU only once this season. The Wildcats led by 34 points after the first half.

Dexter Kernick-Drew scored 20 points and DaVonte Lacy scored 18 for Washington State (11-14, 5-8), which was coming off a win over Arizona State on Thursday. The Cougars were done in by woeful shooting in the first half.

Arizona has won two straight after being upset by Arizona State. Arizona won the rebound battle 44-23 and outscored the Cougars in the paint 46-12.

The Wildcats came out strong in the first half and took control early

McConnell had five points as the Wildcats jumped to an 18-8 lead over the coldshooting Cougars.

Consecutive dunks by Ashley put Arizona up 26-12 at the midpoint of the first. Washington State made only 6 of 17 shots to open the game, and then got worse.

Hollis-Jefferson had three baskets and Tarczewski scored a basket and three free throws during a 15-0 run that put Arizona ahead 41-13. Washington State was scoreless for more than six minutes and its shooting percentage dropped into the 200

Washington State went more than eight minutes without a field goal before Que Johnson hit a short jumper to cut Arizona's lead to 44-16. But Ashley, who had 13 points in the first, replied with a basket immediately to push Arizona's lead to 30 points.

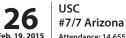
Arizona led 53-19 at halftime, after shooting 60 percent and out-rebounding the Cougars 30-9. They outscored the Cougars 26-6 in the paint.

Washington State shot just 27 percent in the first half, and the shooting woes were universal as they made just 1 of 11 3-pointers and 2 of 6 free throws

Both teams shot well in the second half.

Lacy made his first two field goals of the game to open the second half, but Arizona kept scoring. McConnell hit a 3-pointer and followed with a steal and layup for a 61-25 lead.

Kernich-Drew sank four 3-pointers for WSU early in the second half, but the Cougars still trailed by 28. Arizona immediately pushed its lead back over 30, and the Cougars could not reduce the margin much despite shooting 63.6 percent in the second half. Arizona shot 53.8 percent in the second half.



86

59

1	eb. 19, 2015	At	tenda	ance: 1	4,655									
		McKa	ale C	ente	r/Tucs	on,	Ar	iz.						
USC	$ \begin{array}{c c c c c c c c c c c c c c c c c c c $													
0	Clark	1-3	0-1	1-2	3-0-3	1	3	1	1	0	0	20		
32	Jovanovic	4-9	0-0	3-5	4-3-7	4	11	0	2	1	0	28		
1	Reinhardt	1-7	0-4	0-0	0-2-2	3	2	1	4	0	1	23		
12	Jacobs	3-8	0-2	7-10	1-5-6	0	13	4	1	0	0	33		
30	Stewart	2-7	2-5	1-2	0-3-3	3	7	2	4	2	0	29		
2	Martin	5-9	1-3	4-6	3-3-6	1	15	0	0	0	1	21		
3	USC FG 3FG FT O-D.R PF TP A TO B S MIN 0 Clark 1-3 0-1 1-2 3-0-3 1 3 1 1 0 0 20 32 Jovanovic 4-9 0-0 3-5 4-3-7 4 11 0 0 2 1 4 0 1 23 1 4 0 1 23 12 Jacobs 3-8 0-2 7-10 1-5-6 0 13 4 1 0 0 2													
5	MacKale Center/Tucson, Ariz. Sign Pr 0-D-R Pr 19 A TO 8 5 MID O Clark 1-3 0-1 1-2 3-0-3 1 1 0 2 1 0 2 Mail 1 0 2 1 0 0 20 10 Clark 1-3 0-1 1-2 3-0-3 1 1 0 2 1 0 2 1 0 2 1 0 2 1 0 2 1 0 2 1 0 2 1 0 2 1 0 2 1 0 2 1 0 2 1 0													
13	Image: Second													
14	Gavrilovic	1-3				1			1	0	0			
21	Pflueger	0-1	0-0	0-0	1-0-1	1	0	0	0	0	0	3		
24	Marquetti	0-1	0-1	0-0	0-0-0	5	0	0	1	0	2	11		
	Team													
Tot	als	18-57	5-22	16-25	15-19-34	22	57	9	16	3	4	200		
Ari:	zona	FG	3FG	FT	O-D-R	PF	ΤР	А	то	в	s	MIN		
21	Ashley	4-7	0-0	3-4	4-3-7	2	11	1	0	1	0	28		
23	Hollis-Jefferson	n 4-8	1-1	3-3	1-6-7	3	12	1	0	0	1	25		
35	Tarczewski	6-11	0-0	3-5	5-4-9	4	15	1	3	1	0	21		
4	McConnell	3-4	1-2	3-3	0-1-1	1	10	7	3	0	1	19		
5	Johnson	6-12	1-4	0-0	1-6-7	2	13	6	6	0	3	25		
0	JCartwright	3-4	1-2	4-6	0-1-1	4	1	2	0	0	1	16		
1	York	1-6	1-5	0-1	0-3-3	2	3	1	1	1	0	22		
14	Ristic	3-5	1-1	0-2	2-2-4	1	7	0	1	0	0	15		
24	Pitts	1-4	1-2	0-0	3-0-3	2	3	0	1	0	0	20		
31	Korcheck	0-2	0-0	2-2	2-0-2	0	2	0	0	2	1	5		
50	Hazzard	0-1	0-1	0-0	0-0-0	0	0	0	0	0	0	2		
55	Mellon	0-1	0-1	0-0	0-0-0	0	0	0	0	0	0	2		
	Team				4-2-6									
Tot	als	31-65	7-19	18-26	22-28-50	21	87	19	15	5	7	200		
		1st 2	nd (от	FG	%	3FG	%	FT9	6				
USC	-	31	26	-	31		22.		64.0)				
Ariz	zona		38	-	47		36.		69.3					

Officials: Randy McCall, Verne Harris, John Higgins

RECAP

TUCSON, Ariz. (AP) - Kaleb Tarczewski scored 15 points, Stanley Johnson added 13 in another strong all-around game and No. 7 Arizona jumped on Southern California early in an 87-57 rout Thursday night.

Arizona (23-3, 11-2 Pac-12) did what it was supposed to at home against the conference's last-place team, overwhelming the Trojans with a slew of dunks and easy baskets at the rim. The Wildcats led by 18 at halftime and didn't let up to win their 35th straight home game.

Johnson had seven rebounds and six assists, and Tarczewski finished with 10 rebounds. Rondae Hollis-Jefferson added 12 points, and T.J. McConnell had 10 points and seven assists.

USC (10-16, 2-12) held its own through the opening 10 minutes. Once the Wildcats hit the throttle, the Trojans stood no chance

Malik Martin had 15 points to lead USC, which shot 31 percent and was 5 of 22 from 3-point range.

Arizona's main objective against the young Trojans was to avoid a letdown with a showdown against UCLA coming up on Saturday.

USC entered Thursday's game with two Pac-12 wins, the latest over Oregon State on Saturday to snap a nine-game losing streak. The Trojans have had trouble finishing games, losing by single digits in five of their past seven.

No need to worry about closing this one out.

USC did manage to keep it close early by knocking down shots, tying the game at 18-all after hitting seven of their first 14 shots.

Then the blowout beg

Overpowering the Trojans inside and getting out on the break after turnovers, Arizona reeled off an 18-4 run to take a 36-22 lead

Tarczewski did the most damage, throwing down a one-handed dunk over Nikola Jovanovich and a soaring two-hander in transition to score 13 points by halftime

Wildcats were at their sharing best, too, with 13 assists - six each by McConnell and Johnson - on their 19 first-half field goals to lead 49-31.

USC missed its first five shots of the second half as Arizona opened with a 12-0 run making sure the Wildcats could cruise the rest of the way.

27	UCLA	47
Z	#7/7 Arizona	57
Feb. 21, 2015	Attendance: 14,655	

cson,	Ar	iz.											
R PF	ΤР	А	то	В	s	MIN							
45	10	0	2	2	0	29							
15	2	0	3	0	2	16							
4 Powell 5-13 0-2 1-2 0-5-5 3 11 1 2 1 0 4 10 Hamilton 1-6 0-2 0-0 0-1-1 2 2 2 0 2 2 0 2 3 1 1 1 0 4 4 10 Hamilton 1-6 0-2 0-0 0 1-1 2 2 2 0 0 3 20 Alford 7-13 3-7 5-7 0-44 2 22 3 1 0 0 0 3 14 Goloman 0-0 0-0 0-1-1 4 0<													
5 Looney 3-8 2-3 2-2 1-3-4 5 10 0 2 2 0 2 23 Parker 0-1 0-0 2-2 0-1-1 5 2 0 3 0 2 1 4 4 4 Powell 5-13 0-2 1-2 0-1-1 5 2 0 3 0 2 1 4 10 Hamilton 1-6 0-2 0-0 0-1-1 2 2 2 0 0 3 3 7 5-7 0-4-4 2 2 2 0 0 3 3 3 3 1 0													
5 Looney 3-8 2-3 2-2 1-3-4 5 10 0 2 2 0 2 23 Parker 0-1 0-0 2-2 0-1-1 5 2 0 3 0 2 0 2 2 0 1 1 2 1 1 1 1 0 4 4 Powell 5-13 0-2 1-2 0-11 2 2 2 0 0 0 1 1 2 2 2 0													
UCLA FG 3FG FT O-D-R PF TP A TO B S MII 5 Looney 3-8 2-3 2-2 1-3-4 5 10 0 2 2 0 25 23 Parker 0-1 0-0 2-2 1-3-4 5 10 0 2 2 0 25 2 0 2 2 0 2 2 0 2 2 0 2 0 2 0 2 0 2 0 2 0 10 4 0 0 2 2 0 10 4 0 0 2 2 0 10 4 0													
1 1	0	0	0	0	0	8							
35	0	0	0	0	0	19							
3													
23 27	47	6	12	3	4	200							
R PF	ΤР	А	то	В	s	MIN							
0 2	7	1	3	0	0	32							
3 3	5	0	1	0	1	19							
53	2	1	3	1	1	28							
94	5	1	2	1	1	29							
2 2	11	5	1	0	1	36							
) 1	0	1	0	0	0	5							
31	13	2	0	0	1	13							
3 0	12	0	0	1	0	11							
31	2	0	0	0	1	12							
2													
40 17	57	11	10	3	6	200							
40 17													
FG%	3FG	%	FT9	6									
	3FG 35.		FT9 76.9										
	R PF 5 3 5 3 4 2 4 1 3 5 3 23 23 27 R PF 0 2 3 3 5 3 9 4 20 2 3 3 6 3 9 4 2 2 1 3 3 0 4 1	R PF TU 5 10 5 10 5 2 3 11 1 2 2 1 1 0 3 1 1 2 2 1 4 0 3 5 0 1 1 0 3 3 5 5 0 2 7 47 7 3 3 5 5 2 2 1 0 0 7 7 3 3 5 5 2 2 1 0 0 7 7 3 3 2 2 1 0 3 1 1 3 3 2 2 1 1 0 3 1 1 3 3 1 2 1 1 0 3 1 1 3 3 1 2 1 1 1 3 3 1 2 3 1 2 </td <td>R PF PA 4 5 10 0 5 2 0 0 3 11 1 2 2 4 0 0 1 1 2 1 4 0 0 1 1 0 0 3 4 0 0 3 5 0 0 23 27 47 6 6 7 1 8 3 5 0 0 2 2 1 9 4 5 1 0 0 1 1 9 4 5 1 0 1 1 9 4 5 1 1 1 2 9 1 13 2 3 1 1 3 8 1 13 2 3 1 2 0 </td> <td>PF P A IO 5 10 0 2 5 2 0 2 3 11 1 2 2 2 2 2 4 0 0 2 1 4 0 0 2 3 11 1 2 2 2 2 1 4 0 0 2 2 3 1 4 0 0 0 0 0 3 3 5 12 23 27 47 6 12 3 3 5 0 1 3 3 5 0 1 3 2 1 3 3 2 1 2 2 2 1 1 2 0 3 3 2 1 3 2 0 3 1 2 0 3 <td< td=""><td>PF TP A TO B 5 10 0 2 2 5 2 0 3 11 1 2 2 2 2 0 1 1 2 2 2 2 0 0 0 1 4 0 0 0 0 0 0 0 5 0 0 0 0 0 0 0 6 5 0 0 0 0 0 0 8 PF TP A TO B 3 1 3 1 0 2 7 6 1 2 1 3 1 0 2 7 1 0 0 3 1 1 2 1 1 1 0 0 1 1 1 1 1 1 1 1</td><td>PF TP A TO B Z Q Q Z Q Q Z Q</td></td<></td>	R PF PA 4 5 10 0 5 2 0 0 3 11 1 2 2 4 0 0 1 1 2 1 4 0 0 1 1 0 0 3 4 0 0 3 5 0 0 23 27 47 6 6 7 1 8 3 5 0 0 2 2 1 9 4 5 1 0 0 1 1 9 4 5 1 0 1 1 9 4 5 1 1 1 2 9 1 13 2 3 1 1 3 8 1 13 2 3 1 2 0	PF P A IO 5 10 0 2 5 2 0 2 3 11 1 2 2 2 2 2 4 0 0 2 1 4 0 0 2 3 11 1 2 2 2 2 1 4 0 0 2 2 3 1 4 0 0 0 0 0 3 3 5 12 23 27 47 6 12 3 3 5 0 1 3 3 5 0 1 3 2 1 3 3 2 1 2 2 2 1 1 2 0 3 3 2 1 3 2 0 3 1 2 0 3 <td< td=""><td>PF TP A TO B 5 10 0 2 2 5 2 0 3 11 1 2 2 2 2 0 1 1 2 2 2 2 0 0 0 1 4 0 0 0 0 0 0 0 5 0 0 0 0 0 0 0 6 5 0 0 0 0 0 0 8 PF TP A TO B 3 1 3 1 0 2 7 6 1 2 1 3 1 0 2 7 1 0 0 3 1 1 2 1 1 1 0 0 1 1 1 1 1 1 1 1</td><td>PF TP A TO B Z Q Q Z Q Q Z Q</td></td<>	PF TP A TO B 5 10 0 2 2 5 2 0 3 11 1 2 2 2 2 0 1 1 2 2 2 2 0 0 0 1 4 0 0 0 0 0 0 0 5 0 0 0 0 0 0 0 6 5 0 0 0 0 0 0 8 PF TP A TO B 3 1 3 1 0 2 7 6 1 2 1 3 1 0 2 7 1 0 0 3 1 1 2 1 1 1 0 0 1 1 1 1 1 1 1 1	PF TP A TO B Z Q Q Z Q Q Z Q							

Officials: Gregory Nixon, Michael Greenstein, Bill Vinovich

RECAP

57

87

TUCSON, Ariz. (AP) - Gabe York scored 13 points and Dusan Ristic added 12, providing No. 7 Arizona (24-3, 11-2 Pac-12) an unexpected lift in a difficult 57-47 victory over UCLA on Saturday night.

Ristic and York helped Arizona out of its first-half funk, combining for 22 of Arizona's 32 points

T.J. McConnell scored six of his 11 points in the final 1:14 to help the Wildcats seal it, stretching their home-winning streak to 36 games

UCLA (16-12, 8-7) responded to a dismal first half with an almost-unheard-of run at McKale Center in the second, scoring the first 17 points to take the lead.

e Bruins wore down, though, unable to keep up after Tony Parker, Kevon Looney and Thomas Welsh fouled out

Bryce Alford had 22 points and Norman Powell 11 for UCLA.

While Arizona is fighting for a high seed in the NCAA tournament, UCLA is still scrapping for a spot in the bracket

A win at Arizona would go a long way to boost the Bruins' chances.

UCLA played as if it had something to prove at the start, hounding Arizona's ballhandlers and forcing tough shots.

The Wildcats missed their first eight shots and had four turnovers in their opening nine possessions, looking like a nervous road team, not the nation's seventh-ranked team playing at home.

A pair of backups finally got Arizona going

Ristic hit two free throws at 13:55 for Arizona's first points, then popped in consecutive jump hooks. York hit a couple of 3-pointers off the bench and added another a couple minutes later

Ristic had 12 points and York 10 to help Arizona build a 32-18 halftime lead.

The Wildcats' defense was good from the start and really locked down UCLA down after seeing a few shots fall at the other end.

The Bruins made 5 of 20 shots in the first half: four by Alford, who had 11 points, and none over the final 4:43

The start of the second half looked a lot like the first: Arizona missed its first 10 shots and UCLA hit 6 of 8 to take a 35-32 lead.

The Wildcats righted themselves a bit after that, gradually stretching the lead to eight. UCLA cut the deficit to 51-47, but McConnell hit a jumper and four free throws in the final 1:14 to help Arizona pull out the victory.

#13/12 Utah



	Coors Events Center/Boulder, Colo.														
	ona	FG	3FG	FT	O-D-R	PF	TP	Α		В	S	MIN			
5	Johnson	6-11	0-2	3-3	1-1-2	2	15	1	2	0	2	26			
21	Ashley	3-8	1-1	4-4	1-5-6	3	11	1	1	0	1	25			
23	Hollis-Jeffersor	3-4	0-0	5-6	1-7-8	2	11	1	0	1	0	24			
35	Tarczewski	6-8	0-0	2-2	3-0-3	3	14	0	2	0	0	23			
4	McConnell	3-6	0-0	0-0	1-2-3	1	6	6	2	0	2	26			
0	JCartwright	1-2	0-0	4-4	0-3-3	2	6	2	2	0	0	15			
1	York	4-6	4-5	2-2	0-5-5	2	14	3	0	1	0	23			
14	Ristic	0-1	0-0	1-2	0-0-0	2	1	0	0	1	1	15			
24	Pitts	0-3	0-1	2-2	1-0-1	2	2	0	0	0	0	15			
31	Korcheck	1-1	0-0	0-0	0-2-2	0	2	0	1	0	0	4			
50	Hazzard	0-1	0-1	0-0	0-0-0	0	0	0	1	0	0	4			
	Team				1-4-5										
lota	als	27-51	5-10	23-25	9-29-38	19	82	14	11	3	6	200			
							-				~				
<u>LOIC</u> 1	orado Gordon	FG 0-0	3FG 0-0	FT 1-2	0-D-R 1-1-2	<u>PF</u> 2	<u>TP</u>	A 2	0 0	<u>B</u> 3	5	18			
))	Johnson	1-3	0-0	1-2	0-1-1	2	3	_	1	3 0	1				
2 40						0	3 9	0	2	4	0	23			
40 0	Scott	4-6	0-0	1-2 4-4	3-3-6 0-3-3	0	9 14	0	2	4	0	25 28			
0 23	Booker	5-16 1-5	0-2 0-0	4-4 0-1	0-3-3	-	2	-	3 1	0	1	28 16			
23 3	Hopkins Talton	3-7	1-3	0-1	0-2-2	1	2	0		0	0	18			
3 5	Stalzer	3-7 0-0	0-0	0-0	0-0-0	1	0	1	1	0	0	18			
5 10	Fletcher	1-3	0-0	0-0	0-0-0	0	2	2	2	0	0	23			
10	Thomas	2-5	0-1	3-5	1-1-2	4	2	2	2	0	1	23			
13 14	Miller	2-5 2-6	0-0	3-5 2-2	1-1-2	4	6	0	0	1	1	23			
14	Collier	2-0				2	3	0	2	0					
15		1-1	1-1	0-0	0-1-1	2	3	0	2	0	0	11			
Tota	Team	20-52	2-9	12-21	2-1-3 8-17-25	16	54	6	12	8	4	200			
iola	115	20-32	2-9	12-21	0-17-23	10	J4	0	12	0	4	200			
		1st 2	nd C	т	FG	i %	3FG	%	FT%	6					
Ariz			15	-		.9	50.		92.0						
- ī			29			3.5	22.		57.1						

#7/7 Arizona

Attendance: 11,120

Colorado

Officials: Randy McCall, Keith Kimble, D.G. Nelson

RECAP

BOULDER, Colo. (AP) - Stanley Johnson scored 11 of his 15 points in the second half and No. 7 Arizona easily beat struggling Colorado 82-54 on Thursday night.

Kaleb Tarczewski scored 14 points on his 22nd birthday and Gabe York also had 14 points for the Wildcats, who had five players score in double figures.

Arizona, which has won five straight, can clinch the Pac-12 title with a win at Utah on Saturday. The 13th-ranked Utes hosted Arizona State late Thursday.

The Wildcats (25-3, 13-2) led by 12 at halftime and quickly stretched the lead to 43-30 at the start of the second half. Tarczewski then scored eight straight points to give Arizona a 51-32 lead with 14:30 left.

Colorado (12-15, 5-9) had trouble taking care of the ball in the second half. The Buffs committed four turnovers in the first 20 minutes and then coughed it up six times in the first 10 minutes of the second half.

Arizona took advantage and went ahead 57-36 on Johnson's layup.

Two free throws by Johnson and a 3-pointer by York, his first points in the second half, gave Arizona 64-40 lead with 7:16 left.

The lead grew to 71-46 on a three-point play by Johnson with 4:01 left before Arizona emptied its bench.

Colorado coach Tad Boyle was called for a technical with 1:33 left and his team trailing 75-54.

F	eb. 28, 2015	At	tenda	nce: 1	5,165										
	Huntsman Center/Salt Lake City, Utah														
\riz	ona	FG	3FG	FT	O-D-R	PF	ΤР	А	то	в	s	MIN			
;	Johnson	3-19	1-4	5-7	8-3-11	2	12	0	1	1	2	29			
1	Ashley	3-5	0-0	1-3	1-2-3	3	7	0	2	3	1	30			
3	Hollis-Jefferson	2-6	0-0	6-8	1-7-8	3	10	1	0	0	0	29			
5	Tarczewski	3-4	0-0	7-9	1-5-6	4	13	0	1	1	0	33			
ł.	McConnell	2-6	0-1	3-4	2-3-5	3	7	5	3	0	0	37			
)	JCartwright	0-0	0-0	0-0	0-1-1	0	0	0	1	0	0	3			
	York	4-9	1-6	3-4	1-3-4	1	12	1	0	2	0	25			
4	Ristic	0-1	0-0	0-0	0-1-1	1	0	0	0	0	0	3			
4	Pitts	0-1	0-1	2-2	0-0-0	3	2	0	0	0	0	10			
1	Korcheck	0-0	0-0	0-0	0-0-0	0	0	0	0	0	0	1			
	Team				2-3-5										
ot	als	17-51	2-12	27-37	16-28-44	20	63	7	8	7	3	200			

Uta	h	FG	3	FG	FT	O-D-R	PF	TP	Α	то	В	S	MIN
20	Reyes	0-4	1 0	-0	1-2	0-2-2	2	1	0	1	0	0	13
21	Loveridge	3-9	92	-5	2-2	1-5-6	4	10	1	1	1	0	30
42	Poeltl	2-4	1 0	-0	0-0	3-2-5	5	4	0	1	0	0	12
11	Taylor	3-1	0 2	-7	0-0	0-1-1	2	8	1	2	0	1	28
55	Wright	3-1	0 1	-3	10-12	2-3-5	2	17	5	0	3	1	36
0	Chapman	2-2	2	-4	0-0	0-0-0	5	6	0	1	0	0	15
1	Wright	0-1	0	-1	3-3	0-0-0	1	3	4	1	0	1	21
14	Tucker	0-3	3 0	-2	0-0	0-2-2	1	0	0	1	1	0	17
31	Bachynski	4-6	5 0	-0	0-0	1-4-5	3	8	0	1	1	0	25
41	Olsen	0-1	0	-0	0-2	1-0-1	1	0	0	0	0	0	3
_	Team					4-4-8							
Tot	als	17-	55 7-	22	16-21	12-23-35	26	57	11	9	6	3	200
		1st	2nd	C	DT	FG	i%	3FG	%	FT9			
Ariz	ona	29	34		-	33	.3	16.	7	73.0	0		
Uta	h	28	29		-	30).9	31.	8	76.2	2		

Officials: David Hall, Bob Staffen, Larry Spaulding

RECAP

SALT LAKE CITY (AP) - Gabe York scored five of his 12 points in the final 2 minutes as No. 7 Arizona scored the last eight points to rally past No. 13 Utah 63-57 on Saturday night.

Brandon Taylor made a 3-pointer with 1:57 remaining to give Utah a 57-55 lead. York then drew Jakob Poeltl's fifth foul and made one free throw and then rebounded his miss on the second attempt and put it in to give the Wildcats a 58-57 lead with 1:39 to play.

Hollis-Jefferson, who had 10 points, made 3 of 4 free throws in the final minute and York hit two more to clinch the Wildcats' 13th straight win over Utah (22-6, 12-4 Pac-12).

Kaleb Taczewski led Arizona (26-3, 14-2) with 13 points while Stanley Johnson had 12 points and 11 rebounds. The Wildcats now lead the conference standings by two games with two games remaining.

After dominating Utah 69-51 earlier in the season thanks to a big rebounding advantage, the Wildcats again bullied the Utes on the boards, 44-35, to overcome 33-percent shooting.

Delon Wright had 17 points and Jordan Loveridge scored 10 before fouling out as the Utes finished the season 16-1 at home.

Taylor, Utah's second leading scorer, got his first points of the game on a 3-pointer to put the Utes up 47-41, with 8:11 remaining and get the sellout crowd roaring.

But York hit a 3 and Hollis-Jefferson dunked to draw within one point again. It was back-and-forth from there as the game had seven lead changes in the last 7 minutes.

The first half was the physical battle many expected between the conference's two best defensive team. Arizona jumped out to a 17-8 lead but the Utes fought back and took a short lead before the half ended with Arizona ahead 29-28. The teams were whistled for a combined 25 fouls.

30 March 5, 2015	California #5/6 Arizona Attendance: 14,655
March 3, 2013	Attenuance. 14,055

63

57

	McKale Center/Tucson, Ariz.											
	, in	ncita	ie c	ente	i/ iucs	<u>оп,</u>		12.				
	ifornia	FG	3FG	FT	O-D-R	PF	TP	Α	TO	В	S	MIN
14	Behrens	2-5	0-0	1-2	4-6-10	4	5	0	0	0	0	30
45	Kravish	5-9	0-0	0-0	0-4-4	5	10	0	2	0	0	17
3	Wallace	7-18	0-2	2-3	1-4-5	1	16	3	3	0	1	32
23	Bird	3-9	1-2	3-4	1-4-5	2	10	1	2	1	0	28
24	Mathews	1-5	1-4	0-0	0-3-3	1	3	1	2	0	0	24
1	Tarwater	0-1	0-0	0-0	0-0-0	3	0	0	2	0	0	10
2	Singer	5-8	0-0	3-3	0-4-4	4	13	1	3	0	1	22
10	Chauca	1-4	1-2	0-0	0-0-0	0	3	0	0	0	0	14
12	Moute a Bidias	0-2	0-0	0-0	0-0-0	0	0	0	1	0	0	8
22	Okoroh	0-2	0-0	0-0	1-0-1	4	0	1	1	3	0	15
_	Team				1-0-1							
Tot	als	24-63	3-10	9-12	8-25-33	24	60	7	16	4	2	200
Ari	zona	FG	3FG	FT	O-D-R	PF	ΤР	А	то	в	s	MIN
5	Johnson	5-12	1-3	1-2	1-4-5	4	12	1	1	1	1	25
21	Ashlev	8-12	0-1	5-6	2-4-6	2	21	2	1	1	1	26
23	Hollis-Jefferson	3-7	0-1	4-6	1-1-2	2	10	1	o.	1	4	25
23 35		3-7 5-9	0-1 0-0	4-6 4-11				_				25 22
	Hollis-Jefferson				1-1-2	2	10	1	0	1	4	
35	Hollis-Jefferson Tarczewski McConnell	5-9	0-0	4-11	1-1-2 3-5-8	2 1	10 14	1 0	0	1 0	4 0	22
35 4	Hollis-Jefferson Tarczewski	5-9 4-5	0-0 0-0	4-11 0-0	1-1-2 3-5-8 0-4-4	2 1 2	10 14 8	1 0 11	0 0 0	1 0 0	4 0 2	22 25
35 4 0	Hollis-Jefferson Tarczewski McConnell JCartwright	5-9 4-5 1-2	0-0 0-0 1-1	4-11 0-0 1-2	1-1-2 3-5-8 0-4-4 0-3-3	2 1 2 0	10 14 8 4	1 0 11 5	0 0 0 2	1 0 0 0	4 0 2 0	22 25 18
35 4 0 1	Hollis-Jefferson Tarczewski McConnell JCartwright York	5-9 4-5 1-2 4-8	0-0 0-0 1-1 2-4	4-11 0-0 1-2 1-1	1-1-2 3-5-8 0-4-4 0-3-3 0-3-3	2 1 2 0 0	10 14 8 4 11	1 0 11 5 1	0 0 0 2 2	1 0 0 0 0	4 0 2 0 1	22 25 18 24
35 4 0 1 14	Hollis-Jefferson Tarczewski McConnell JCartwright York Ristic	5-9 4-5 1-2 4-8 5-8	0-0 0-0 1-1 2-4 0-0	4-11 0-0 1-2 1-1 1-2	1-1-2 3-5-8 0-4-4 0-3-3 0-3-3 1-7-8	2 1 2 0 0 2	10 14 8 4 11 11	1 0 11 5 1 1	0 0 2 2 0	1 0 0 0 1	4 0 2 0 1 0	22 25 18 24 18
35 4 0 1 14 24	Hollis-Jefferson Tarczewski McConnell JCartwright York Ristic Pitts	5-9 4-5 1-2 4-8 5-8 1-2	0-0 0-0 1-1 2-4 0-0 0-1	4-11 0-0 1-2 1-1 1-2 0-0	1-1-2 3-5-8 0-4-4 0-3-3 0-3-3 1-7-8 1-0-1	2 1 2 0 0 2 0	10 14 8 4 11 11 2	1 0 11 5 1 1 0	0 0 2 2 0 0	1 0 0 0 1 0	4 0 2 0 1 0 0	22 25 18 24 18 6
35 4 0 1 14 24 31	Hollis-Jefferson Tarczewski McConnell JCartwright York Ristic Pitts Korcheck	5-9 4-5 1-2 4-8 5-8 1-2 1-1	0-0 0-0 1-1 2-4 0-0 0-1 0-0	4-11 0-0 1-2 1-1 1-2 0-0 2-2	1-1-2 3-5-8 0-4-4 0-3-3 0-3-3 1-7-8 1-0-1 1-0-1	2 1 2 0 2 0 2 0 2	10 14 8 4 11 11 2 4	1 0 11 5 1 1 0 0	0 0 2 2 0 0 0	1 0 0 0 1 0 2	4 0 2 0 1 0 0 0	22 25 18 24 18 6 6
35 4 0 1 14 24 31 50	Hollis-Jefferson Tarczewski McConnell JCartwright York Ristic Pitts Korcheck Hazzard	5-9 4-5 1-2 4-8 5-8 1-2 1-1 1-1	0-0 0-0 1-1 2-4 0-0 0-1 0-0 0-0	4-11 0-0 1-2 1-1 1-2 0-0 2-2 0-0	1-1-2 3-5-8 0-4-4 0-3-3 0-3-3 1-7-8 1-0-1 1-0-1 1-0-1 0-0-0	2 1 0 0 2 0 2 0	10 14 8 4 11 11 2 4 2	1 0 11 5 1 1 0 0 0	0 0 2 2 0 0 0 0	1 0 0 0 1 0 2 0	4 0 2 0 1 0 0 0 0 0	22 25 18 24 18 6 6 1
35 4 0 1 14 24 31 50	Hollis-Jefferson Tarczewski McConnell JCartwright York Ristic Pitts Korcheck Hazzard Mellon Team	5-9 4-5 1-2 4-8 5-8 1-2 1-1 1-1	0-0 0-0 1-1 2-4 0-0 0-1 0-0 0-0 0-0	4-11 0-0 1-2 1-1 1-2 0-0 2-2 0-0 0-0 0-0	1-1-2 3-5-8 0-4-4 0-3-3 0-3-3 1-7-8 1-0-1 1-0-1 1-0-1 0-0-0 0-0-0	2 1 0 0 2 0 2 0	10 14 8 4 11 11 2 4 2	1 0 11 5 1 1 0 0 0	0 0 2 2 0 0 0 0	1 0 0 0 1 0 2 0	4 0 2 0 1 0 0 0 0 0	22 25 18 24 18 6 6 1
35 4 0 14 24 31 50 55	Hollis-Jefferson Tarczewski McConnell JCartwright York Ristic Pitts Korcheck Hazzard Mellon Team als	5-9 4-5 1-2 4-8 5-8 1-2 1-1 1-1 0-0 38-67	0-0 0-0 1-1 2-4 0-0 0-1 0-0 0-0 0-0 0-0 4-11	4-11 0-0 1-2 1-1 1-2 0-0 2-2 0-0 0-0 19-32	1-1-2 3-5-8 0-4-4 0-3-3 0-3-3 1-7-8 1-0-1 1-0-1 1-0-1 0-0-0 0-0-0 0-1-1 10-32-42	2 1 2 0 2 0 2 0 2 0 0 15	10 14 8 4 11 11 2 4 2 0 99	1 0 11 5 1 1 0 0 0 1 23	0 0 2 2 0 0 0 0 0 0 0	1 0 0 0 1 0 2 0 0 0 6	4 0 2 0 1 0 0 0 0 0 0	22 25 18 24 18 6 6 1 4
35 4 0 1 14 24 31 50 55 Tot	Hollis-Jefferson Tarczewski McConnell JCartwright York Ristic Pitts Korcheck Hazzard Mellon Team als	5-9 4-5 1-2 4-8 5-8 1-2 1-1 1-1 0-0 38-67 st 2	0-0 0-0 1-1 2-4 0-0 0-1 0-0 0-0 0-0 4-11	4-11 0-0 1-2 1-1 1-2 0-0 2-2 0-0 0-0 19-32	1-1-2 3-5-8 0-4-4 0-3-3 0-3-3 1-7-8 1-0-1 1-0-1 1-0-1 0-0-0 0-0-0 0-1-1	2 1 2 0 2 0 2 0 0 2 0 0 15 %	10 14 8 4 11 11 2 4 2 0	1 0 11 5 1 0 0 0 1 23 %	0 0 2 2 0 0 0 0 0 0	1 0 0 0 1 0 2 0 0 0 6	4 0 2 0 1 0 0 0 0 0 0	22 25 18 24 18 6 6 1 4

Officials: Mike Scyphers, Deron White, Bill Vinovich

RECAP

TUCSON, Ariz. (AP) - Brandon Ashley matched his career high with 21 points, TJ. McConnell tied his career best with 11 assists and No. 5 Arizona made certain it would finish alone atop the Pac-12 in the regular season for the second year in a row with a 95-60 rout of California on Thursday night.

The Wildcats (27-3, 15-2) already had clinched at least a tie for the conference title and the No. 1 seed in next week's Pac-12 tournament.

It was the most one-sided victory for Arizona and most lopsided loss for Cal this season.

Kaleb Tarczewski added 14 points and Stanley Johnson had 12 for the Wildcats, who had six players in double figures in their seventh straight win. McConnell finished without a turnover.

The Wildcats won their 37th straight at home, the longest active streak in NCAA Division I.

Cal kept up very briefly, then Arizona turned it on, outscoring the Bears 29-8 to go up 41-20 on Tarczewski's two free throws with 3:13 left in the half.

The Wildcats finished the half in spectacular fashion. With 4.9 seconds left, McConnell drove the length of the court and passed to Tarczewski for a dunk at the buzzer and a 48-27 lead.

Ashley matched his career best of 21 points with an inside basket that doubled the score at 58-29. The Bears trailed by as many as 38 points in the second half.

60 99

(8) California

Attendance:

#5/6 (1) Arizona



Attendance: 14,655

McKale Center/Tucson, Ariz.												
Star	nford	FG	3FG	FT	O-D-R	PF	ΤР	А	то	В	s	MIN
21	Brown	6-12	2-3	0-0	2-3-5	3	14	1	3	0	1	29
22	Travis	0-0	0-0	3-6	0-0-0	3	3	1	2	0	0	26
4	Nastic	2-4	0-0	10-10	1-4-5	5	14	4	4	0	0	20
5	Randle	4-13	2-5	6-8	0-0-0	5	16	2	3	0	0	35
15	Allen	3-4	0-1	1-3	0-2-2	3	7	1	1	0	1	22
1	Sanders	0-1	0-0	0-0	0-1-1	0	0	0	0	0	0	4
2	Cartwright	0-3	0-2	0-0	0-2-2	0	0	1	0	0	0	15
11	Pickens	2-4	1-2	0-0	1-1-2	1	5	0	0	0	0	14
20	Morgan	0-0	0-0	0-0	0-1-1	0	0	0	0	0	0	1
25	Allen	2-10	2-5	4-4	1-3-4	3	10	0	1	0	0	31
40	Bullock	0-0	0-0	0-0	0-0-0	3	0	0	0	0	0	3
_	Team				3-2-5				1			
Tota	als	19-51	7-18	24-31	8-19-27	26	69	10	15	0	2	200
A	ona	FG	3FG	FT	O-D-R	PF	ТР	А	то	в	s	MIN
5	Johnson	3-6	2-4	<u>- rı</u> 1-2	0-3-3	4	9	1	1	<u>р</u> 1	2	26
21	Ashley	5-7	0-0	5-6	3-6-9	2	15	1	3	0	1	20
23	Hollis-Jeffersor		0-0	4-5	2-5-7	2	14	0	0	0	0	29
31	Korcheck	1-1	0-0	0-0	0-2-2	0	2	1	0	1	0	5
4	McConnell	2-7	0-2	6-6	0-2-2	3	10	11	2	0	3	25
0	JCartwright	1-3	1-2	0-0	1-2-3	1	3	3	2	0	0	11
1	York	4-7	3-5	2-2	1-3-4	2	13	2	4	0	1	24
14	Ristic	1-1	0-0	2-4	0-1-1	4	4	0	0	0	0	7
24	Pitts	3-4	2-3	0-0	0-0-0	1	8	0	0	0	0	14
35	Tarczewski	4-5	0-0	5-7	2-3-5	4	13	1	1	0	0	27
55	Mellon	0-4	0-1	0-0	0-0-0	0	0	0	0	0	0	3
55	Team	54	51	00	0-1-1	0	0	5	5	5	5	5
Tota		29-54	8-17	25-32	9-28-37	23	91	20	13	2	7	200
		1st 2	2nd C	DT	FG	i%	3FG	%	FT%	6		
Star	nford		38 44	-	37 53		38. 47.		77.4			

Officials: Dick Cartmell, Tony Padilla, Eric Curry

RECAP

TUCSON, Ariz. (AP) - T.J. McConnell had 10 points and 11 assists in his final home game, helping No. 5 Arizona close out the regular season with a 91-69 victory over Stanford on Saturday.

na (28-3, 16-2 Pac-12) led by 16 points at halftime despite McConnell being in foul trouble and fought through a chippy second half to extend the nation's longest home winning streak to 38 games.

Brandon Ashley had 15 points and Rondae Hollis-Jefferson added 14 for the Wildcats, the No. 1 seed in next week's Pac-12 Tournament after ending the season with an eight-game winning streak

McConnell left to a standing ovation and kissed the McKale Center "A" logo at center court after leaving the game with about 3 minutes left.

Chasson Randle had 16 points and Stefan Nastic added 14 for Stanford (18-12, 9-9), which lost seven of its final 10 games.

Arizona had little to gain from this game other than maintaining momentum into next week's Pac-12 Tournament after wrapping up its second straight conference title with Thursday's 39-point win over California.

Stanford needed a big boost to have any shot at making the NCAA Tournament

The Cardinal dented their chances with a 67-62 loss to Arizona State on Thursday and lost starting forward Michael Humphrey to a sprained left ankle 4 minutes into the game. The 6-foot-9 freshman was out against Arizona and is questionable for the start of the Pac-12 Tournament.

Stanford managed to hang with the Wildcats well into the first half, overcoming a slow start to pull within 27-25.

Arizona took over after that, forcing the Cardinal into one tough shot after another during a 13-0 run that made it 42-27

The Wildcats made 16 of 29 shots - 5 of 9 from 3-point range - and led 47-31 at halftime after York hit a 3-pointer at the buzzer. And they did it without much help from McConnell, who played 8 minutes after picking up two fouls.

The game got physical to open the second half, with players pushing, shoving and falling to the court as the crowd grew animated.

It did nothing to change the outcome

Stanford managed to pull within 12, but Arizona stretched the lead again behind a three-point play on a two-handed dunk by Hollis-Jefferson and another two-hander by Kaleb Tarczewski over Nastic.

March 12 2015

69

91

Cal	ifornia	FG	3FG	FT	O-D-R	PF	TP	А	то	В	s	MIN
1	Tarwater	0-2	0-1	2-2	0-3-3	2	2	1	1	1	0	25
45	Kravish	3-13	0-0	0-0	4-8-12	2	6	0	3	2	0	37
3	Wallace	8-20	1-4	2-4	0-2-2	2	19	5	4	0	1	37
23	Bird	4-10	2-4	0-0	0-2-2	2	10	0	3	0	2	30
24	Mathews	1-7	1-4	0-0	2-7-9	1	3	1	2	0	1	30
2	Singer	2-5	0-1	1-2	1-1-2	2	5	2	1	0	0	21
10	Chauca	1-1	0-0	0-0	0-0-0	0	2	0	0	0	0	2
12	Moute a Bidias	0-0	0-0	0-0	0-0-0	0	0	0	0	0	0	1
14	Behrens	1-2	0-0	0-0	0-0-0	3	2	0	0	0	0	10
22	Okoroh	1-1	0-0	0-0	0-1-1	1	2	0	0	1	0	7
_	Team				2-3-5							
Tot	als	21-61	4-14	5-8	9-27-36	15	51	9	14	4	4	200
Ari	zona	FG	3FG	FT	O-D-R	PF	ΤР	А	то	В	s	MIN
5	Johnson	8-14	3-5	0-0	1-6-7	4	19	0	3	0	1	26
21	Ashley	4-7	0-0	7-7	0-7-7	3	15	0	2	2	0	29
23	Hollis-Jefferson	4-7	0-0	2-4	0-6-6	2	10	1	1	2	2	27
35	Tarczewski	1-6	0-0	2-2	1-6-7	2	4	0	0	0	0	24
4	McConnell	4-8	1-3	4-4	0-3-3	1	13	б	2	0	3	29
0	JCartwright	1-3	0-0	0-0	0-2-2	0	2	1	0	0	0	10
1	York	3-7	2-3	0-0	0-1-1	0	8	2	1	1	1	27
14	Ristic	0-2	0-0	0-0	1-1-2	0	0	0	0	1	0	12
24	Pitts	1-1	0-0	0-0	1-0-1	2	2	1	1	0	1	15
50	Hazzard	0-0	0-0	0-0	0-0-0	0	0	0	0	0	0	1
_	Team				1-0-1							
Tot	als	26-55	6-11	15-17	5-32-37	14	73	11	10	6	8	200
		1st 2	nd (DT	FG	%	3FG	%	FT9	6		
Cal			nd 0 24	от -	FG 34		3FG 28.0		FT% 62.5	-		

Officials: Michael Greenstein, Deron White, Kevin Brill

RECAP

LAS VEGAS (AP) - Arizona was unable to get much of a flow against California's physical defense in the first half.

Once the Wildcats got rolling, there was no stopping them.

Stanley Johnson had 19 points, Brandon Ashley added 15 and No. 5 Arizona ran away rom Cal in the second half for a 73-51 victory in the Pac-12 tournament quarterfinal Thursday.

The familiarity, the intensity (of conference tournaments) can sometimes catch you off-guard," Arizona coach Sean Miller said. "I don't know if it necessarily caught us off guard, in the first half, but we really regained who we are in the second half.

Top-seeded Arizona (29-3) had trouble shaking the Bears in a rough first half before taking control with a run sparked by its defense early in the second.

Rondae Hollis-Jefferson had 10 points, six rebounds and was the catalyst for Arizona's

T.J. McConnell added 13 points and six rebounds for the Wildcats, who move on to face the winner between USC and UCLA in Friday's semifinals

They played well in the first half and we kind of stagnated," McConnell said. "Credit Cal for that, but we made the plays when we needed to."

seed Cal (18-15) played better than it did in two blowout losses to Arizona during the regular season, but faded after the Wildcats made their second-half run.

ne Wallace had 19 points to lead the Bears, who shot 34 percent. David Kravish had 12 rebounds, but was held to six points on 3-of-13 shooting.

"It's tough when you don't establish a post presence," Cal coach Cuonzo Martin said. "We need spacing around the floor and move the ball out of the post to find shooters."

Arizona won its second straight Pac-12 regular-season title and is trying to add mething that had been elusive: The conference tournament title

The Wildcats have reached the title game three times in Miller's six seasons, but have not won the championship since 2002, when Luke Walton was tournament MVP.

The first step was to knock off Cal, a team they beat by a combined 62 points in two games this season

The Bears rolled over Washington State in the opening round with an impressive offensive show and stood toe to toe with Arizona in a physical first half

Cal didn't shoot particularly well, but limited Arizona's second chances and was steady defensively to stay within 33-27 at halftime.

"We were battling. When shots went up, we were trying to find bodes," Wallace said. 'On the offensive end we were able to get some shots dow

Hollis-Jefferson was the spark for Arizona. The athletic forward is always revved up, but seemed to have it in an extra gear against Cal.

He soared in for a tomahawk dunk over Kingsley Okoroh, blocked Wallace from behind and guarded different players on three straight possessions during one stretch.

Hollis-Jefferson also got tangled with Dwight Tarwater, which led to a shove and some jawing, and had to be escorted away by the officials after colliding with two players diving for a loose ball.

Hollis-Jefferson continued to fight for every inch and loose ball, and had a dunk in transition during a 9-0 run that put Arizona up 46-32.

"Rondae does everything for us," Miller said. "He made some big plays defensively for us and a couple times in transition really ignited us."

Arizona stretched the lead after its early run, smothering the Bears defensively to reach the tournament semifinals for the fifth straight year.

22	(4) UCLA
55	#5/6 (1) Arizona
March 13, 2015	Attendance: -

	MGM G	rand	Gar	den /	Arena/	La	s Ve	ga	as,	Ne	ev.	
UCL	A	FG	3FG	FT	O-D-R	PF	ΤР	А	то	в	s	MIN
5	Looney	2-6	1-2	0-0	0-4-4	3	5	1	0	0	1	30
23	Parker	4-8	0-0	7-9	2-2-4	4	15	0	3	1	0	21
4	Powell	8-17	1-1	4-4	1-3-4	2	21	2	2	1	1	40
10	Hamilton	3-3	0-0	0-0	1-0-1	5	6	0	2	0	3	15
20	Alford	3-12	2-6	2-2	0-4-4	2	10	2	3	0	1	35
14	Goloman	0-2	0-0	0-0	0-1-1	4	0	1	0	1	0	15
22	Allen	0-1	0-1	0-0	1-1-2	1	0	1	1	0	0	25
40	Welsh	3-4	0-0	1-2	1-3-4	2	7	2	0	0	0	19
	Team				2-4-6							
Tota	als	23-53	4-10	14-17	8-22-30	23	64	9	11	3	6	200
Ariz	zona	FG	3FG	FT	O-D-R	PF	ТР	А	то	в	s	MIN
5	Johnson	4-12	3-6	4-6	3-6-9	0	15	3	1	2	1	35
21	Ashley	9-11	0-0	6-7	3-4-7	3	24	0	0	1	0	34
23	Hollis-Jeffersor	n 2-10	0-1	4-6	5-7-12	0	8	2	2	2	2	36
35	Tarczewski	1-3	0-0	3-6	0-1-1	5	5	0	0	0	0	23
4	McConnell	3-9	2-5	2-2	2-4-6	2	10	11	5	0	3	37
0	JCartwright	0-0	0-0	0-0	0-1-1	0	0	0	0	0	0	2
1	York	2-6	2-6	0-0	0-0-0	0	6	1	1	0	0	24
14	Ristic	0-0	0-0	0-0	0-0-0	1	0	0	0	0	0	4
24	Pitts	1-4	0-3	0-0	0-0-0	2	2	0	0	0	0	5
	Team				2-1-3							
Tota	als	22-55	7-21	19-27	15-24-39	13	70	17	9	5	6	200
		1st 2	nd (от	FG	%	3FG	%	FT%	6		
UCI	A	27	37	-	43	.4	40.	0	82.4	1		

Officials: Randy McCall, Mike Reed, Dick Cartmell

RECAP

51

73

LAS VEGAS (AP) - Arizona opened with a big run, UCLA fought back and went on a run of its own. The Bruins had the next run, and the Wildcats went on a bigger one, only to have UCLA claw back again.

The Pac-12's two storied programs, one epic game. And it was only the semifinals.

Brandon Ashley scored a career-high 24 points and No. 5 Arizona withstood a late rally to beat UCLA 70-64 on Friday night to earn a return trip to the Pac-12 Tournament championship game.

We knew we were going to play in a game like we were going to play tonight," Arizona coach Sean Miller said.

Arizona (30-3) started strong, then sputtered against UCLA's zone for long stretch before putting together a 15-0 run in the second half as the huge contingent of Arizona fans made the MGM Grand Arena feel like a home game for the Wildcats

UCLA (20-13) rallied, pulling within 66-64 behind a 3-pointer by Norman Powell and another by Kevon Looney with 19 seconds left, but Arizona closed it out from there

T.J. McConnell hit two free throws, Rondae Hollis-Jefferson blocked Looney and Ashley hit two more free throws to seal it.

Now the Wildcats are headed into Saturday's championship game against Oregon or No. 17 Utah after being knocked out by UCLA the past two seasons.

You could say last year we didn't get over that hump, but today we did," said McConnell, who had 10 points and 11 assists

UCLA struggled with foul trouble and never made it all the way back after Arizona's

Isaac Hamilton, who scored 36 points in the quarterfinals, fouled out and was limited to six points in 15 minutes. Parker scored 15, but also had foul issues.

ell finished with 21 points and Tony Parker added 15 for the Bruins, who now must wait for Selection Sunday to see if they'll get into the NCAA Tournament.

"I like our chances," UCLA coach Steve Alford said. "We're like a lot of people going to sit and wait. I've been doing this a long time watching throughout the country that there's 31 better at-large teams than what we are."

UCLA ended Arizona's bid to win the regular-season and tournament titles a year ago, beating the Wildcats in the championship game.

Arizona raced past California in the quarterfinals after a slow-starting first half and UCLA blew past rival Southern California into the semifinals.

The Wildcats won the teams' lone meeting 57-47 on Feb. 21 in a gritty game. Arizona's an unexpected lifts from Dusan Ristic and Gabe York, who combined for 25 points.

Arizona had no trouble getting going in the semifinals, jumping out to an 11-2 lead in the opening four minutes

Then it was back to struggling against UCLA's zone and finishing at the rim, with usually-efficient McConnell turning it over four times.

Arizona turned it back for a little while, going on a small run after Hamilton and Parker each went to the bench with three fouls. UCLA fought back and tied it at 27 after Alford turned a steal into a buzzer-beating 3-pointer.

The Bruins fed off the last-second shot, making seven of their first 10 shots to build a 47-40 lead.

But then, with a flick of a switch, Arizona turned McKale Center West into a mosh pit, ear-ringing roars coming with each made shot during the 15-0 run that put the Wildcats up 55-47.

We were down 47-40, and we all just said we have to dig deep for this one, whatever heart you have, you have to give more," McConnell said. "And we went on a run, and ns were behind us."

Powell shot the Bruins back into it, hitting a big 3-pointer from the corner and finding Parker under the basket with 1:02 left. UCLA hit a couple more big shots, but neve was able to finish it off.

64 70

#RV/RV (2) Oregon #5/6 (1) Arizona

141	arch 14, 2015	Ati	tenda	ince: I	2,916							
	MGM Grand Garden Arena/Las Vegas, Nev.											
Ore	gon	FG	3FG	FT	O-D-R	PF	ΤР	А	то	В	s	MIN
1	Bell	2-4	0-0	0-0	0-2-2	3	4	2	1	0	1	26
23	Cook	4-6	0-0	0-1	2-2-4	3	8	1	3	0	1	39
24	Brooks	3-5	2-2	5-5	0-4-4	3	13	1	4	0	0	28
3	Young	7-19	3-8	2-2	0-1-1	1	19	4	2	0	1	38
15	Abdul-Bassit	1-4	1-3	0-0	0-3-3	3	3	0	0	1	0	21
0	Benjamin	0-4	0-1	2-2	0-2-2	3	2	0	0	0	1	25
2	Benson	1-2	1-1	0-0	0-0-0	0	3	0	1	0	1	15
14	Rorie	0-0	0-0	0-0	0-1-1	0	0	0	1	0	0	5
25	Chandler	0-0	0-0	0-0	0-0-0	0	0	0	0	0	0	1
41	Sorkin	0-1	0-1	0-0	0-1-1	0	0	0	0	0	0	2
	Team				1-1-2							
Tota	als	23-53	4-10	14-17	8-22-30	23	64	9	11	3	6	200
Ariz	ona	FG	3FG	FT	O-D-R	PF	ΤР	А	то	В	s	MIN
5	Johnson	6-13	1-5	1-2	0-3-3	2	14	1	0	0	3	30
21	Ashley	6-8	0-0	8-10	1-4-5	3	20	1	2	1	0	29
23	Hollis-Jefferson	3-7	1-3	0-0	2-7-9	1	7	5	3	0	1	35
35	Tarczewski	4-6	0-0	1-4	2-2-4	2	9	0	0	0	1	22
4	McConnell	5-8	2-2	0-0	2-1-3	0	12	6	0	0	0	33
D	JCartwright	0-2	0-1	1-2	1-3-4	3	1	3	0	0	0	8
1	York	3-6	2-5	0-0	1-1-2	4	8	1	2	0	1	15
14	Ristic	2-2	0-0	2-2	2-1-3	0	6	0	1	0	0	7
24	Pitts	1-3	1-3	0-0	0-1-1	2	3	0	1	0	1	14
31	Korcheck	0-0	0-0	0-0	0-1-1	0	0	0	0	0	0	3
44	Mason	0-0	0-0	0-0	0-0-0	0	0	0	0	0	0	1
50	Hazzard	0-0	0-0	0-0	0-0-0	0	0	0	1	0	0	1
55	Mellon	0-0	0-0	0-0	0-0-0	0	0	0	0	0	0	2
	Team				1-1-2							
Tota	als	30-55	7-19	13-20	12-25-37	17	80	17	10	1	7	200

lotals	30	-55 /-	19 13-20) 12-25-3/ 1/	00 17	10 1	'	200
	1st	2nd	от	FG%	3FG%	FT%		
Oregon	21	31	-	40.0	43.8	90.4		
Arizona	36	44	-	54.5	36.8	65.0		

Officials: Verne Harris, David Hall, Mike Reed

RECAP

LAS VEGAS (AP) - Brandon Ashley scored 20 points, Stanley Johnson added 14 and No. 5 Arizona crushed Oregon 80-52 Saturday night to win its first Pac-12 tournament title in 13 years.

Top-seeded Arizona (31-3) rolled over Oregon in a dominating first half, building a 15-point lead with a flurry of 3-pointers and baskets in transition.

The Wildcats let up a little defensively in the second half, but were even better on offense to polish off their first Pac-12 championship since Lute Olson was coach and Luke Walton was tournament MVP in 2002.

T.J. McConnell had 12 points and six assists for the Wildcats, who shot 54 percent.

Oregon (25-9) was out of it almost from the start after Arizona went on two big firsthalf runs. The Ducks played better offensively in the second half, but had no chances of catching the racing Wildcats.

Joseph Young had 19 for Oregon, which still should be in good position to get an NCAA Tournament invite on Selection Sunday.

Arizona has been in this spot before; the Wildcats were playing in their fourth Pac-12 championship game in Sean Miller's six years as coach.

Winning it has been another story. Arizona Pac 12 title drought included a loss to UCLA in the championship game last season.

The Wildcats won the regular-season title and got to this year's championship game by beating California and UCLA.

Oregon had a strong finish to the regular season, then beat Colorado and Utah to strengthen its NCAA Tournament chances.

Arizona rolled over the Ducks twice during the regular season, winning by 18 in Eugene and 24 in Tucson.

The Wildcats did it to the Ducks again, blowing past them with a 14-0 run in the first half and another 10-0 spurt to lead 36-21 at halftime.

Arizona hit 15 of 31 shots, had eight offensive rebounds and held the Ducks to 7-of-25 shooting. The Wildcats also hounded Young, holding him to seven points - two after a quick flurry to start the game - on 2-of-10 shooting.

Oregon played better offensively in the second half and Young got untracked. The Ducks made 11 of 20 shots and Young confidently stroked in jumpers, scoring 13 in the half.

Oregon never put a dent in Arizona's lead, though, because it couldn't stop the Wildcats.

Arizona made 15 of 24 shots in the second half, stretching the lead even more as the clock wound down.

2014-15 GAME RECAPS



52

80

 #5/4 (2) Arizona

 2015
 Attendance: 13, 616

Τον	as Southern	FG	3FG	FT	O-D-R	PF	ТР	Δ	то	R	s	MIN
2	Thomas	5-10	0-1	3-4	2-0-2	3	13	1	2	0	0	25
11	Rilev	3-9	0-2	2-4	2-2-4	5	8	0	0	1	1	31
23	Carter	1-2	1-1	0-0	0-0-0	5	3	0	0	0	1	12
1	Biggs	4-7	1-1	1-2	0-4-4	1	10	0	2	0	2	30
3	Gibbs	6-11	0-0	3-5	0-0-0	3	15	3	3	0	1	40
12	Collier	3-9	2-6	2-3	2-2-4	1	10	0	2	0	0	24
15	Blanks	1-1	1-1	6-10	0-3-3	1	9	1	0	0	0	29
33	Shepherd	1-2	0-0	2-2	0-0-0	0	4	0	0	2	0	9
_	Team				2-0-2							
Tot	als	24-51	5-12	19-30	8-11-19	19	72	5	9	3	5	200
Aria	zona	FG	3FG	FT	O-D-R	PF	ΤР	A	то	в	s	MIN
5	Johnson	8-11	4-5	2-2	0-5-5	1	22	2	2	1	2	29
21	Ashley	5-9	0-0	4-5	2-2-4	4	14	1	2	0	1	29
23	Hollis-Jefferson	7-9	0-1	9-10	4-6-10	4	23	1	1	0	0	24
35	Tarczewski	3-4	0-0	7-8	2-1-3	3	13	3	2	1	0	20
4	McConnell	5-8	0-1	2-2	0-4-4	2	12	4	3	0	4	27
0	JCartwright	1-3	1-1	0-0	0-0-0	2	3	1	2	1	1	13
1	York	0-2	0-1	0-0	1-1-2	2	0	0	0	0	0	28
14	Ristic	2-2	0-0	0-0	1-1-2	1	4	0	0	0	0	7
24	Pitts	1-5	0-2	0-0	0-0-0	4	2	1	0	0	0	17
31	Korcheck	0-0	0-0	0-0	0-1-1	0	0	0	0	0	0	6
21	T				2-2-4							
	Team											
Tot		32-53	5-11	24-27	12-23-35	23	93	13	12	3	8	200
_	als			24-27 T	12-23-35 FG		93 3FG		12 FT%	-	8	200

 Texas Southern
 33
 39
 47.1
 41.7
 63.3

 Arizona
 54
 39
 60.4
 45.5
 88.9

Officials: Lamar Simpson, Terry Moore, Rodrick Dixon

RECAP

PORTLAND, Ore. (AP) - Rondae Hollis-Jefferson had 23 points, 16 in the first half, along with 10 rebounds and the second-seeded Arizona Wildcats overwhelmed No. 15 seed Texas Southern from the start for a 93-72 victory in their NCAA Tournament opener on Thursday.

Pac-12 freshman of the year Stanley Johnson added 22 points for the balanced Wildcats (32-3), who led by as many as 27 points at Portland's Moda Center. Arizona goes on to meet the winner of Thursday's game between seventh-seeded VCU and No. 10 seed Ohio State.

Madarious Gibbs had 15 points for Texas Southern (22-13), which won an automatic bid as the winner of the Southwestern Athletic Conference Tournament. Gibbs, also the Tigers' top scorer during the regular season, was the SWAC Player of the year.

It was the 12th straight win for the Wildcats, who were coming off an 80-52 thrashing of Oregon in the Pac-12 Tournament championship game last weekend.

Brandon Ashley added 14 points for Arizona. The junior forward missed Arizona's run to the Elite Eight in last year's NCAA Tournament because of a foot injury, but was named the conference tournament's most outstanding player after averaging 19.6 points and 6.3 rebounds in three games.

Texas Southern was making its second straight appearance in the tournament after a 62-58 victory over Southern for the SWAC Tournament title. Last season the Tigers fell to Cal Polv in their NCAA Tournament opener.

The Wildcats rolled through last year's tournament with victories over Weber State, Gonzaga and San Diego State before falling to Wisconsin in the round of eight. Gone from that team are Aaron Gordon and Nick Johnson.

The teams had never met, but Arizona was wary going into the game because of Texas Sothern's regular-season upsets at Michigan State and Kansas State. The Wildcats, meanwhile, had dropped games to unranked challengers UNLV, Oregon State and Arizona State.

The Wildcats took a 15-2 lead, subduing the smaller Tigers from the start. Ashley's dish to Dusan Ristic under the basket for a layup extended the lead to 17-4.

Deverell Biggs' steal and fast-break layup narrowed the gap slightly to 21-11 for Texas Southern. But Arizona responded to go up 40-20 on Hollis-Jefferson's dunk with 4:15 left in the half.

Hollis-Jefferson led all players with 16 points and 7 rebounds at the break, and the Wildcats led 54-33. Tonnie Collier had eight points in 7 first-half minutes off the bench for the Tigers. He finished with 10 points.

Arizona stretched the lead to 66-39 on Elliott Pitts' layup in the second half, but coach Sean Miller was judicious with his starters. The Wildcats outrebounded the Tigers 35-19.

26	(1
50	#5
March 21, 2015	Att

72

93

(10) RV/RV Ohio State #5/4 (2) Arizona

March 21, 2015 Attendance: 13, 616

Moda Center/Portland, Ore.												
Ohi	io State	FG	3FG	FT	O-D-R	PF	ΤР	А	то	в	s	MIN
1	Tate	3-5	0-0	1-2	2-2-4	3	7	0	1	0	0	28
12	Thompson	6-11	2-5	4-4	0-3-3	4	18	1	2	2	1	35
23	Williams	1-2	0-0	2-2	0-4-4	2	4	1	1	1	1	24
0	Russell	3-19	1-7	2-2	0-7-7	2	9	6	1	0	0	37
3	Scott	3-6	1-3	3-4	0-1-1	4	10	1	4	0	1	34
2	Loving	3-8	1-2	1-1	2-1-3	2	8	0	2	0	0	18
15	Williams	0-0	0-0	0-0	0-0-0	0	0	0	0	0	0	9
33	Bates-Diop	0-0	0-0	0-0	0-0-0	0	0	0	0	0	1	5
55	McDonald	1-1	0-0	0-0	1-0-1	0	2	0	1	0	0	10
	Team				2-1-3							
Tot	als	20-52	5-17	13-15	7-19-26	17	58	9	12	3	4	200
Aria	zona	FG	3FG	FT	O-D-R	PF	ТР	A	то	в	s	MIN
5	Johnson	1-12	0-4	2-2	5-5-10	3	4	1	2	0	2	31
21	Ashley	3-8	0-0	1-2	1-1-2	5	7	1	2	1	0	19
23	Hollis-Jeffersor	3-12	0-1	5-8	5-5-10	3	11	5	3	1	1	34
35	Tarczewski	2-5	0-0	4-4	2-7-9	0	8	0	0	2	0	28
4	McConnell	8-13	1-3	2-2	3-3-6	1	19	6	1	0	5	39
0	JCartwright	0-1	0-0	0-0	1-0-1	0	0	0	0	0	0	2
1	York	5-9	5-9	4-4	0-2-2	0	19	1	0	0	0	29
14	Ristic	0-0	0-0	0-0	0-0-0	0	0	0	0	0	1	4
24	Pitts	1-3	1-2	2-2	0-1-1	1	5	0	0	0	0	14
	Team				1-1-2							
		22.62	7-19	20.24	18-25-43	13	73	14	8	4	9	200
Tot	als	23-03	7-19	20-24	10 25 45	15			-			
Tot				20-24)T	FG		3FG	%	FT9	6		
		1st 2				%			FT9 86.3	-		

Officials: Roger Ayres, Mike Reed, DJ Carstensen

RECAP

PORTLAND, Ore. (AP) - Gabe York made five 3-pointers and finished with 19 points, T.J. McConnell also scored 19 points and second-seeded Arizona advanced to the Sweet 16 for the third straight year with a 73-58 victory over 10th-seeded Ohio State on Saturday.

The Wildcats (33-3) overcame a sluggish start until their outside shooting busted the Buckeyes' zone defense, which they rarely used during the regular season but broke out for the NCAR Tournament. The Pac-12 champions went ahead by 15 points with 6:34 remaining and held off Ohio State (24-11) in the closing minutes.

Arizona will face the winner of Xavier-Georgia State in the West Regional semifinals Thursday in Los Angeles.

The Buckeyes gave the Wildcats all they could handle, even with standout freshman and likely NBA lottery pick D'Angelo Russell struggling with his shot. Russell scored nine points and made just 3 of 19 shots after going for 28 points in Ohio State's overtime win over VCU in its tournament opener.

Russell had seven rebounds and six assists in what was probably his final collegiate game. He wore a bandage to cover the five stitches he received above his left eye after taking an elbow in Thursday's game and spent the final minutes on the bench listening to Arizona's fans chant "U-of-AI" as their team ran away.

Sam Thompson added 18 points and Shannon Scott scored 10 for the Buckeyes, who led by six points in the first half but never could match Arizona's size. The Wildcats won the rebounding battle 43-26.

It was sweet redemption for the Wildcats and coach Sean Miller, who lost on a lastsecond shot to Ohio State in the regional semifinals two years ago. And it was the first time in three tries Miller beat close friend and Ohio State coach Thad Matta, who also handed Miller's Xavier team a last-second defeat in the 2007 tournament.

The Wildcats remain on track for another revenge game: a rematch against Wisconsin in the regional final. The Big Ten champions, who eliminated Arizona in last year's regional final, are the top seed in the West.

And if they can continue to turn in these types of performances, the Wildcats like their chances.

Miller had pleaded with his team to improve its defense after beating Texas Southern 93-72 in its opening game. Arizona answered its coach's call, though the offense took longer to come around this time.

The Wildcats looked slow and stagnant most of the first half against Ohio State's smothering zone. In the second half, they worked the ball at a blistering pace and started hitting shots from outside.

York hit four 3-pointers during one stretch. He finished 5 of 9 from long range to help Arizona go up 59-44 with 6:34 to play during the clinching stretch.

58 73

2014-15 GAME RECAPS #5/4 (2) Arizona

#3/3 (1) Wisconsin

78

85



#RV/RV (6) Xavier #5/4 (2) Arizona Attendance: 18, 809

_												
	Staples Center/Los Angeles, Calif.											
Xav	ier	FG	3FG	FT	O-D-R	PF	ΤР	А	то	В	s	MIN
2	Farr	1-3	0-1	0-0	1-0-1	2	2	0	1	0	0	16
5	Bluiett	1-6	0-4	0-0	1-0-1	1	2	0	1	0	0	23
40	Stainbrook	6-11	0-1	5-7	1-9-10	4	17	2	3	2	1	34
10	Abell	1-4	1-3	2-2	1-3-4	1	5	0	0	0	1	27
11	Davis	5-7	1-2	1-2	0-3-3	4	12	4	4	0	2	38
0	Austin	0-0	0-0	0-0	0-0-0	0	0	0	0	0	0	2
1	Reynolds	5-9	0-0	2-2	2-1-3	4	12	0	0	1	0	28
15	Davis	2-7	1-3	3-3	2-3-5	0	8	2	2	0	2	21
55	Macura	1-4	0-3	0-0	0-0-0	0	2	1	1	0	1	11
	Team				0-4-4							
Totals		22-51	3-17	13-16	8-23-31	16	60	9	12	3	7	200
<u>Ari</u>	ona	FG	3FG	FT	O-D-R	PF	TP	Α	TO	В	S	MIN
5	Johnson	4-10	2-5	2-2	1-5-6	2	12	1	1	0	1	32
21	Ashley	3-7	0-1	2-3	2-0-2	3	8	1	2	0	1	33
23	Hollis-Jeffersor	n 1-4	0-1	3-4	0-2-2	3	5	1	0	0	3	30
35	Tarczewski	3-8	0-0	6-6	5-7-12	4	12	0	0	0	1	32
4	McConnell	6-14	1-6	4-4	1-6-7	1	17	5	4	1	1	36
0	JCartwright	1-1	0-0	0-0	0-0-0	0	2	2	0	0	0	5
1	York	3-8	3-8	0-0	0-1-1	0	9	0	0	0	2	20
14	Ristic	0-0	0-0	0-0	0-1-1	1	0	0	0	0	0	4
24	Pitts	1-2	1-1	0-0	0-0-0	0	3	0	1	0	0	8
	Team				1-1-2							
Tot	als	22-54	7-22	17-19	10-23-33	14	68	10	8	1	9	200
				DT	FG		3FG		FT9			
Xav	ier ona	28	32	от - -	FG 43 40	.1	3FG 17.0 31.8	б	FT% 81.3 89.3	3		

Officials: Roger Avres, Ron Groover, Keith Kimble

RECAP

LOS ANGELES (AP) - Just when Arizona appeared to be in serious trouble against underdog Xavier, T.J. McConnell sparked his Wildcats back to the brink of the Final Four.

McConnell scored 13 of his 17 points in the second half, freshman Stanley Johnson added 12 points, and second-seeded Arizona made a dominant late rally for a 68-60 victory over sixth-seeded Xavier in the West Regional semifinals on Thursday night.

Kaleb Tarczewski had 12 points and 12 rebounds as the Wildcats (34-3) weathered a major scare from the Musketeers (23-14) and clamped down defensively during a game-ending 19-7 run.

With its third Elite Eight berth in five years, Arizona gets another shot its first Final Four under coach Sean Miller, who led Xavier for five years until 2009.

The Wildcats will face top-seeded Wisconsin (34-3) on Saturday at Staples Center in a rematch of last season's West final.

"It's almost as if we had a summer to think about it, and we have to somehow make that to our advantage," Miller said

Matt Stainbrook had 17 points and 10 rebounds in his final game for Xavier, which fell just short of its first trip to the Elite Eight since 2008. Those Musketeers were coached by Miller and assistant Chris Mack, who replaced his boss.

With its 14th straight victory, Arizona has another chance to reach its first the Final Four since 2001 - but only after getting a late boost from McConnell, the senior who turned 23 on Wednesday. The point guard is Miller's surrogate on the court, and he made all the right moves down the stretch.

Xavier moved ahead early in the second half and led 53-49 with seven minutes remaining - but with their season in danger, the Wildcats finally went to work

Arizona's sizable crowd awoke as the Wildcats made an 11-2 run that included a 3-pointer from McConnell with 4:18 to play. Even more importantly, Arizona held the Musketeers without a field goal for an 8:35 stretch in the final minutes after getting shredded on the interior earlier in the game.

Johnson, the Orange County product likely headed to the NBA after one season at Arizona, managed just two points after halftime. The Wildcats' upperclassmen took charge late, with McConnell and Tarczewski scoring the biggest points and leading the defensive effort.

Arizona largely shut down Stainbrook, the Musketeers' glasses-wearing, Uber-driving MBA student and leading scorer. He made just one field goal after halftime, part of their 9-for-23 performance from the field.

The game was a bittersweet reunion for Miller, who reluctantly left Xavier for a bigger Job at Arizona. At Miller's urging, the Musketers gave the job to Mack, who has led Xavier to three Sweet 16 berths during six winning seasons while navigating the school's move to the Big East.

After an even first half, the game appeared to be bending toward Xavier, which took a lead early in the second. The Musketeers even managed to get points on a possession featuring two air-balled 3-point shots, when Stainbrook caught the second miss and got fouled.

Neither team made a major move in the first half, which ended in a 28-28 tie Although Johnson scored 10 points, his four fellow Arizona starters were a combined 5 for 19, and the Wildcats couldn't score in the final 3:47.

Xavier appeared to be thoroughly unintimidated by the enormity of the stage, comfortably keeping pace with 10 points from Stainbrook and solid interior play. Only an 0-for-7 effort on 3-pointers prevented the Musketeers from taking a halftime lead



60

68

м	arch 28, 201	5 At	tenda	nce: 1	9, 125							
	Sta	ples	Cen	ter/L	os Ang	gel	es,	Ca	lif.			
Ariz	tona	FG	3FG	FT	O-D-R	PF	ΤР	А	то	в	s	MIN
5	Johnson	2-4	0-1	2-2	0-2-2	5	6	0	3	0	1	25
21	Ashley	5-8	0-0	7-7	1-3-4	4	17	0	0	0	0	21
23	Hollis-Jefferso	n 6-12	0-0	5-6	1-7-8	5	17	0	0	0	0	37
35	Tarczewski	3-5	0-0	5-5	0-2-2	4	11	1	1	1	0	25
4	McConnell	4-8	0-2	6-6	0-0-0	1	14	5	3	0	2	38
0	JCartwright	1-1	0-0	0-0	0-1-1	1	2	0	1	0	0	4
1	York	3-5	2-3	3-4	0-2-2	1	11	1	2	0	2	33
14	Ristic	0-0	0-0	0-0	0-1-1	0	0	0	0	0	0	0+
24	Pitts	0-0	0-0	0-0	0-0-0	1	0	1	0	0	0	17
	Team				1-1-2							
Tota	als	24-43	2-6	28-30	3-19-22	22	78	8	10	1	5	200
										_	_	
	consin	FG	3FG	FT	O-D-R	PF	TP	A	TO	B	S	MIN
10	Hayes	3-6	2-4	0-0	0-3-3	4	8	4	1	0	1	26
15	Dekker	8-11	5-6	6-7	1-4-5	2	27	1	1	0	0	37
44	Kaminsky	9-20	1-2	10-12	1-5-6	4	29	1	3	1	1	38
21	Gasser	3-4	2-3	2-4	0-2-2	3	10	2	0	0	2	36
24	Koenig	1-1	1-1	3-4	0-1-1	4	6	3	2	0	0	33
3	Showalter	0-0	0-0	0-0	0-0-0	1	0	0	0	0	1	4
12	Jackson	0-1	0-0	0-0	0-0-0	0	0	0	1	0	0	7
13	Dukan	1-2	1-2	2-4	0-1-1	3	5	0	0	0	0	18
30	Brown	0-0	0-0	0-0	0-0-0	0	0	0	0	0	0	1
	Team				2-1-3							
Tota	als	25-45	12-18	23-31	4-17-21	21	85	11	9	1	5	200
		1st 2	nd C	т	FG	.04	3FG	0/	FT9	,		
Aria	ona			-	55		33.		93.3			
	consin		+5 55	-	55		66.	-	74.2	-		
VVIS	CONSIN	50 5	55	-	55	0.0	00.	/	/4.	2		

Officials: Michael Stephens, Pat Adams, Mike Eades

RECAP

LOS ANGELES (AP) - Frank Kaminsky and the Wisconsin Badgers hung on to make the Final Four again.

"Frank the Tank" scored 29 points. Sam Dekker added his second straight career high of 27 and the West Regional's top seed beat No. 2 Arizona 85-78 on Saturday to reach consecutive Final Fours for the first time in school history.

The Badgers (35-3) denied the Wildcats (34-4) a Final Four berth for the second straight year, having beaten them by one point in overtime in Anaheim a year ago when their seeds were reversed.

Wisconsin and 67-year-old coach Bo Ryan head to Indianapolis next week hoping for another shot at undefeated and top-seeded Kentucky, which beat the Badgers by one point in the national semifinals last year.

Rondae Hollis-Jefferson and Brandon Ashley scored 17 points each for the Wildcats. T.J. McConnell added 14 points in his last college game and Kaleb Tarczewski and Gabe York had 11 each.

The Badgers hit 10 of 12 3-point attempts in the second half, outscoring the Wildcats 30-3 from long range

Arizona pressured full court in the last 4 minutes, making for some perilous possessions by the Badgers as they darted and passed trying to safely get the ball down court. A long inbounds pass by Wisconsin was nearly intercepted before Josh Gasser grabbed it, got fouled and made both free throws to keep the Badgers ahead by 10 points

The Wildcats twice got within five points in the last 2 1/2 minutes, but both times Dekker dashed their hopes with arcing 3-pointers

Kaminsky led the Badgers' offensive outburst to start the second half. He scored eight of their 14 points, working their inside-outside game to perfection in finding Dekker for a 3-pointer to put Wisconsin ahead 44-36.

Hollis-Jefferson and Tarczewski picked up their third fouls and freshman Stanley Johnson left the game to have his contact lens adjusted, all in quick succession. It didn't faze the Wildcats, who went on a 10-3 run to close to 47-46

Dekker hit Wisconsin's fifth 3-pointer of the second half, launching a 10-2 spurt that gave the Badgers a 57-48 lead. Nigel Hayes added a 3 and Kaminsky scored on a reverse layup before getting called for his third foul.

Arizona led 33-30 at halftime after missing 7 of 8 field goals to start the game.

The Badgers jumped to a 10-2 lead to start the game, with Ashley going to the bench after two guick fouls. He soon returned, scoring six straight points that tied the game and gave the Wildcats a stronger presence in defending Kaminsky, who had 13 points in the half

2014-15 Arizona Basketball Arizona Combined Team Statistics (as of Mar 28, 2015) All games

Overall record: 34-4 Conf: 16-2 Home: 17-0 Away: 8-3 Neutral: 9-1

					Total		2 Dain		C Three			, Dahai										
##	Dlavor	an ac	min	21/0	Total fa fao		3-Poin 3fg-fga	it 3fg%	F-Thro ft-fta	w ft%	off	Rebou def		21/0	nf	da	•	to	hlk	ctl	nte	21/0
<u>##</u> 05	Player Johnson, Stanley	gp-gs 38-37	<u>min</u> 1081	28 /	fg-fga 174-390	<u>fg%</u> .446	43-116		132-178	.742	75	172	<u>tot</u> 247	avg 6.5	100	<u>dq</u> 2	<u>a</u> 63	82	blk 15	57	<u>pts</u> 523	avg 13.8
21	Ashley, Brandon				166-323	.514	12-36		121-172	.703	69	128	197	5.2	107	3	25	55	25		465	12.2
23	Hollis-Jefferson, R.				138-275	.502	6-29		145-205	.703	77	183	260	6.8	94	2	59	59	32		427	11.2
04	McConnell, T.J.				156-313	.498	25-78	.321		.829	25	121	146	3.8	68	0	238	78		83	395	10.4
35	Tarczewski, Kaleb	38-37			123-215	.572	0-0		107-153	.699	62	137	199	5.2	116	5	13	53	22		353	9.3
01	York, Gabe	37-13			107-243	.440	66-165	.400	60-74	.811	6	71	77	2.1	45	0	45	37	13		340	9.2
24	Pitts, Elliott	38-1			43-109	.394	27-74	.365	19-24	.792	15	24	39	1.0	57	0	17	12		12	132	3.5
14	Ristic, Dusan	36-0	308	8.6	48-78	.615	4-5	.800		.512	21	54	75	2.1	45	1	2	9	9	2	121	3.4
03	Victor, Craig	8-0	57	7.1	8-13	.615	0-0	.000	9-17	.529	6	3	9	1.1	4	0	0	1	2	3	25	3.1
00	Jackson-Cartwright	34-0	328	9.6	34-75	.453	9-23	.391	22-34	.647	6	41	47	1.4	33	1	60	23	1	11	99	2.9
31	Korcheck, Matt	21-1	77	3.7	10-14	.714	0-0	.000	6-6	1.000	7	10	17	0.8	9	0	3	1	7	1	26	1.2
44	Mason, Trey	9-0	12	1.3	1-3	.333	1-1	1.000	0-0	.000	0	1	1	0.1	0	0	0	1	0	0	3	0.3
50	Hazzard, Jacob	17-0	27	1.6	1-10	.100	0-6	.000	0-0	.000	0	0	0	0.0	1	0	1	5	0	0	2	0.1
55	Mellon, Drew	12-0	23	1.9	0-7	.000	0-3	.000	0-0	.000	1	2	3	0.3	1	0	2	0	0	0	0	0.0
	Team	•			• .		•••		•••		41	41	82	0.0	1	•	-	3	•	•	· ·	0.0
	Total	38	7625		1009-2068	.488	193-536	.360	700-974	.719	411			36.8	681	14	528	419	131	275	2911	76.6
	Opponents	38	7625		777-1951		206-615		508-728	.698	285		1065			26	369	523			2268	59.7
	AM STATISTICS			RIZ	OP				Date	Op	opone	ent							Scor	e		Att.
	ORING			911	226				11/14/14	M	JUNT	ST. I	MARY'	'S			W		78-5			655
	oints per game			6.6	59	.7			11/16/14		SUN						W		86-6			655
	coring margin			6.9		-			11/19/14								W		71-5			655
	ELD GOALS-ATT	1	1009-20		777-195				11-24-14								W		72-5			400
	ield goal pct			188	.39				11-25-14 11-26-14				STATE				W W		72-6 61-5			400 400
3 F	POINT FG-ATT		193-		206-61				12/2/14			ER-W		11L			Ŵ		91-6			150
3	-point FG pct			360	.33				12/6/14		ONZA						Wo		66-6			655
	-pt FG made per game			5.1	5				12/9/14	UT	TAH V	'ALLE	Y				W		87-5	6	143	321
	EE THROWS-ATT		700-9		508-72				12/13/14		CHIG						W		80-5			655
	ree throw pct			719	.69				12/16/14								W		01-6			405
	-Throws made per game			8.4	13				12/19/14 12/23/14		UTEF UNL\						WL		60-5 67-7			000 387
	BOUNDS			399	106			*	1/4/15			, IA ST.	ATF				W		73-4		14	655
	ebounds per game			6.8	28	.0		*	01-08-15		Orego						Ŵ		80-6			829
	ebounding margin			8.8		-		*	1/11/15			on Sta	ate				L		56-5			191
	SISTS			528	36			*	1/15/15		DLOR	ADO					W		68-5			655
	ssists per game			3.9	9			*	1/17/15	-	TAH ,						W		69-5			655
	RNOVERS			119	52			*	1/22/15 1/24/15		Stanf	ora FORN	11 A				W W		89-8: 73-5			943 877
	urnovers per game			1.0	13	.8		*	1/24/15		REGC		IIA				W		90-5			655
	urnover margin			2.7	0	-		*	1/30/15			N ST	ATE				Ŵ		57-34			655
	ssist/turnover ratio			1.3	0			*	02-07-15			na Sta					L		78-8	1	108	876
-	EALS			275	18			*	02/13/15			ingtor					W		86-6			999
5	teals per game			7.2	4			*	02/15/15	at	Wash	ingtor	n State	Э			W		86-5	•		331
	OCKS			131		97		*	2/19/15	US							W		87-5		14	655 555
	locks per game			3.4	2			*	2/21/15 02/26/15		CLA Color	ohe					W W		57-4 82-5		140	655 120
	TENDANCE		2480		19975			*	2/27/15				of Utah	n			Ŵ		63-5			165
	ome games-Avg/Game		17-14	591	11-1006			*	3/5/15			RNIA		-			Ŵ		99-6		140	655
N	eutral site-Avg/Game			-	10-890	14		*	3/7/15	ST	ANF						W		91-6	9	14(655
6.	ara hu Dariada d		4 07	- т-	tala				03-12-15		Cal						W		73-5			0
		st 2n			otals				03-13-15		UCLA						W		70-6		40	0
		71 153 22 124			2911				03-14-15 3/19/15	VS	Oreg	on s Sou	thorn				W W		80-5 93-7		12	916 516
Ορ	ponents 102	22 124	J 3) 2	2268				3/21/15			State					W		93-7 73-5		17:	370
									03/26/15		Xavie						Ŵ		68-6		18	809
									03/28/15		Wisc						L		78-8		19	125

* - Conference game

2014-15 Arizona Basketball Arizona Combined Team Statistics (as of Mar 07, 2015) Conference games

RECORD:	OVERALL	HOME	AWAY	NEUTRAL
ALL GAMES	16-2	9-0	7-2	0-0
CONFERENCE	16-2	9-0	7-2	0-0
NON-CONFERENCE	0-0	0-0	0-0	0-0

					Total		3-Poir	nt	F-Thro	w		Rebou	nds									
##	Player	gp-gs	min	avg	fg-fga	fg%	3fg-fga	3fg%	ft-fta	ft%	off	def	tot	avg	pf	dq	а	to	blk	stl	pts	avg
05	Johnson, Stanley	18-17	504	28.0	82-190	.432	14-48	.292	64-79	.810	37	79	116	6.4	50	1	33	34	7	23	242	13.4
21	Ashley, Brandon	18-18	473	26.3	76-161	.472	5-18	.278	51-76	.671	38	55	93	5.2	46	1	10	21	13	8	208	11.6
23	Hollis-Jefferson, R.	18-18	538	29.9	65-127	.512	1-8	.125	69-96	.719	34	87	121	6.7	47	0	23	29	14	23	200	11.1
04	McConnell, T.J.	18-18	540	30.0	82-151	.543	11-28	.393	24-29	.828	11	48	59	3.3	32	0	113	36	1	32	199	11.1
35	Tarczewski, Kaleb	18-17	452	25.1	63-111	.568	0-0	.000	51-77	.662	32	58	90	5.0	55	1	4	25	9	7	177	9.8
01	York, Gabe	17-0	388	22.8	46-105	.438	29-72	.403	29-35	.829	4	50	54	3.2	22	0	19	21	6	9	150	8.8
14	Ristic, Dusan	16-0	167	10.4	28-44	.636	3-3	1.000	12-21	.571	11	30	41	2.6	28	1	2	5	5	1	71	4.4
24	Pitts, Elliott	18-1	292	16.2	21-57	.368	11-38	.289	11-12	.917	10	13	23	1.3	27	0	8	5	2	6	64	3.6
00	Jackson-Cartwright	14-0	153	10.9	14-33	.424	4-10	.400	16-22	.727	2	15	17	1.2	13	0	23	14	0	4	48	3.4
03	Victor, Craig	1-0	5	5.0	1-1	1.000	0-0	.000	0-0	.000	1	0	1	1.0	2	0	0	0	0	0	2	2.0
31	Korcheck, Matt	14-1	51	3.6	7-11	.636	0-0	.000	4-4	1.000	4	6	10	0.7	7	0	2	1	7	1	18	1.3
44	Mason, Trey	4-0	5	1.3	1-1	1.000	1-1	1.000	0-0	.000	0	1	1	0.3	0	0	0	0	0	0	3	0.8
50	Hazzard, Jacob	9-0	17	1.9	1-7	.143	0-4	.000	0-0	.000	0	0	0	0.0	1	0	0	1	0	0	2	0.2
55	Mellon, Drew	8-0	15	1.9	0-6	.000	0-2	.000	0-0	.000	0	1	1	0.1	1	0	2	0	0	0	0	0.0
	Team										25	24	49					2				
	Total	18	3600		487-1005	.485	79-232	.341	331-451	.734	209	467	676	37.6	331	4	239	194	64	114	1384	76.9
	Opponents	18	3600		353-905	.390	98-298	.329	238-334	.713	126	366	492	27.3	379	15	169	254	59	78	1042	57.9

TEAM STATISTICS	ARIZ	OPP		Date	Opponent		Score	Att.
SCORING	1384	1042	*	1/4/15	ARIZONA STATE	W	73-49	14655
Points per game	76.9	57.9	*	01-08-15	at Oregon	W	80-62	8829
Scoring margin	+19.0	-	*		at Oregon State	L	56-58	6191
FIELD GOALS-ATT	487-1005	353-905	*	1/15/15	COLORADO	W	68-54	14655
Field goal pct	.485	.390	*	1/17/15	UTAH	W	69-51	14655
3 POINT FG-ATT	79-232	98-298	*	1/22/15	at Stanford	W	89-82	6943
3-point FG pct	.341	.329	*		at CALIFORNIA	W	73-50	11877
3-pt FG made per game	4.4	5.4	*	1/28/15	OREGON	W	90-56	14655
FREE THROWS-ATT	331-451	238-334	*	1/30/15	OREGON STATE	W	57-34	14655
Free throw pct	.734	.713	*	02-07-15	at Arizona State	L	78-81	10876
F-Throws made per game	18.4	13.2	*	02/13/15	at Washington	W	86-62	6999
REBOUNDS	676	492	*	02/15/15	at Washington State	W	86-59	5331
Rebounds per game	37.6	27.3	*	2/19/15	USC	W	87-57	14655
Rebounding margin	+10.2	-	*	2/21/15	UCLA	W	57-47	14655
ASSISTS	239	169	*	02/26/15	at Colorado	W	82-54	11120
Assists per game	13.3	9.4	*	2/27/15	at University of Utah	W	63-57	15165
TURNOVERS	194	254	*	3/5/15	CALIFORNÍA	W	99-60	14655
Turnovers per game	10.8	14.1	*	3/7/15	STANFORD	W	91-69	14655
Turnover margin	+3.3	-						
Assist/turnover ratio	1.2	0.7	*	- Conference	game			
STEALS	114	78			-			
Steals per game	6.3	4.3						
BLOCKS	64	59						
Disclusion and a second	2.0	2.2						

Home games-Avg/Gar Neutral site-Avg/Game	ę	9-14655	
Score by Periods	1st	2nd	Totals
Score by Periods Arizona	1st 677	2nd 707	Totals 1384

Blocks per game

3.6

131895

3.3

0-0

83331

9-9259

2014-15 Arizona Basketball Arizona Team High/Low Analysis (as of Mar 28, 2015) All games

Arizona - TEAM GAME HIGHS

POINTS	101		OAKLAND (12/16/14)
	99		CALIFORNIA (3/5/15)
	93		vs Texas Southern (3/19/15)
	91		STANFORD (3/7/15)
	91		GARDNER-WEBB (12/2/14)
FIELD GOALS MADE	38		CALIFORNIA (3/5/15)
	36		at Washington State (02/15/15)
	36		GARDNER-WEBB (12/2/14)
FIELD GOAL ATTEMPTS	71		at Arizona State (02-07-15)
	67		CALIFORNIA (3/5/15)
FIELD GOAL PERCENTAGE	.604	(32-53)	vs Texas Southern (3/19/15)
	.596	(31-52)	UTAH VALLEY (12/9/14)
3 PT FIELD GOALS MADE	10	(0 · 0 –)	GARDNER-WEBB (12/2/14)
	8		STANFORD (3/7/15)
	8		CSUN (11/16/14)
3 PT FG ATTEMPTS	22		vs Xavier (03/26/15)
	21		vs UCLA (03-13-15)
3 PT FG PERCENTAGE	.588	(10-17)	GARDNER-WEBB (12/2/14)
	.545	(6-11)	vs Cal (03-12-15)
FREE THROWS MADE	29	(-)	UC IRVINE (11/19/14)
	28		vs Wisconsin (03/28/15)
	28		OAKLAND (12/16/14)
FREE THROW ATTEMPTS	43		OAKLAND (12/16/14)
	37		at University of Utah (2/27/15)
FREE THROW PERCENTAGE	.933	(28-30)	vs Wisconsin (03/28/15)
	.920	(23-25)	at Colorado (02/26/15)
REBOUNDS	50	· · · ·	USC (2/19/15)
	50		OAKLAND (12/16/14)
ASSISTS	23		CALIFORNIA (3/5/15)
	23		GARDNER-WEBB (12/2/14)
STEALS	12		OREGON STATE (1/30/15)
	11		UC IRVINE (11/19/14)
	11		CSUN (11/16/14)
	11		MOUNT ST. MARY'S (11/14/14)
BLOCKED SHOTS	8		UTAH VALLEY (12/9/14)
	7		at University of Utah (2/27/15)
	7		vs SAN DIEGO STATE (11-26-14)
TURNOVERS	18		CSUN (11/16/14)
	17		at UTEP (12/19/14)
FOULS	25		at Arizona State (02-07-15)
	25		vs MISSOURI (11-24-14)

2014-15 Arizona Basketball Arizona High/Low Analysis (as of Mar 28, 2015) All games

Opponent - GAME HIGHS

POINTS	85		vs Wisconsin (03/28/15)
	82		at Stanford (1/22/15)
	81		at Arizona State (02-07-15)
	72		vs Texas Southern (3/19/15)
	71		at UNLV (12/23/14)
FIELD GOALS MADE	26		at Arizona State (02-07-15)
	26		at UNLV (12/23/14)
FIELD GOAL ATTEMPTS	63		CALIFORNIA (3/5/15)
	61		vs Cal (03-12-15)
FIELD GOAL PERCENTAGE	.556	(25-45)	vs Wisconsin (03/28/15)
	.513	(20-39)	at Oregon State (1/11/15)
3 PT FIELD GOALS MADE	12	. ,	vs Wisconsin (03/28/15)
	10		GARDNER-WEBB (12/2/14)
3 PT FG ATTEMPTS	29		GARDNER-WEBB (12/2/14)
	26		MICHIGAN (12/13/14)
3 PT FG PERCENTAGE	.667	(12-18)	vs Wisconsin (03/28/15)
	.583	(7-12)	vs KANSAS STATE (11-25-14)
FREE THROWS MADE	24		STANFORD (3/7/15)
	24		at Stanford (1/22/15)
FREE THROW ATTEMPTS	31		vs Wisconsin (03/28/15)
	31		STANFORD (3/7/15)
	31		at Stanford (1/22/15)
FREE THROW PERCENTAGE	.900	(9-10)	vs Oregon (03-14-15)
	.867	(13-15)	vs Ohio State (3/21/15)
REBOUNDS	46		at UNLV (12/23/14)
	39		GONZAGA (12/6/14)
ASSISTS	17		GARDNER-WEBB (12/2/14)
	16		CSUN (11/16/14)
STEALS	10		at UTEP (12/19/14)
	10		CSUN (11/16/14)
BLOCKED SHOTS	8		at Colorado (02/26/15)
	7		OREGON STATE (1/30/15)
	7		at Oregon (01-08-15)
TURNOVERS	22		ARIZONA STATE (1/4/15)
	19		at CALIFORNIA (1/24/15)
FOULS	29		UTAH VALLEY (12/9/14)
	28		at Stanford (1/22/15)
	28		OAKLAND (12/16/14)

2014-15 Arizona Basketball Arizona High/Low Analysis (as of Mar 28, 2015) All games

Arizona - GAME LOWS

POINTS	EC		at Oragon State (1/11/1E)
POINTS	56		at Oregon State (1/11/15)
	57		OREGON STATE (1/30/15)
	57		UCLA (2/21/15)
	60		at UTEP (12/19/14)
FIELD GOALS MADE	61		vs SAN DIEGO STATE (11-26-14)
FIELD GOALS MADE	17		at Oregon State (1/11/15)
	17		at University of Utah (2/27/15)
FIELD GOAL ATTEMPTS	43		vs Wisconsin (03/28/15)
	44		at UTEP (12/19/14)
FIELD GOAL PERCENTAGE	.333	(17-51)	at University of Utah (2/27/15)
	.340	(18-53)	UCLA (2/21/15)
3 PT FIELD GOALS MADE	1		UTAH (1/17/15)
	2		at Oregon (01-08-15)
	2		at CALIFORNIA (1/24/15)
	2		at University of Utah (2/27/15)
	2		vs Wisconsin (03/28/15)
3 PT FG ATTEMPTS	5		at CALIFORNIA (1/24/15)
	6	<i></i>	vs Wisconsin (03/28/15)
3 PT FG PERCENTAGE	.143	(1-7)	UTAH (1/17/15)
	.167	(2-12)	at University of Utah (2/27/15)
FREE THROWS MADE	8		at Arizona State (02-07-15)
	9		GARDNER-WEBB (12/2/14)
FREE THROW ATTEMPTS	14		at Arizona State (02-07-15)
	16		OREGON STATE (1/30/15)
FREE THROW PERCENTAGE	.480	(12-25)	MOUNT ST. MARY'S (11/14/14)
	.500	(9-18)	GARDNER-WEBB (12/2/14)
	.500	(10-20)	MICHIGAN (12/13/14)
	.500	(10-20)	at Washington State (02/15/15)
REBOUNDS	22		vs Wisconsin (03/28/15)
	25		at Stanford (1/22/15)
ASSISTS	7		at University of Utah (2/27/15)
	8		at Oregon State (1/11/15)
	8		vs Wisconsin (03/28/15)
STEALS	3		at University of Utah (2/27/15)
	4		vs KANSAS STATE (11-25-14)
	4		COLORADO (1/15/15)
	4		UTAH (1/17/15)
	4		at Arizona State (02-07-15)
BLOCKED SHOTS	1		vs MISSOURI (11-24-14)
	1		GONZAGA (12/6/14)
	1		at CALIFORNIA (1/24/15)
	1		vs Oregon (03-14-15)
	1		vs Xavier (03/26/15)
	1		vs Wisconsin (03/28/15)
TURNOVERS	5		at Oregon State (1/11/15)
	6		vs MISSOURI (11-24-14)
	6		CALIFORNIA (3/5/15)
FOULS	11		MOUNT ST. MARY'S (11/14/14)
	11		OREGON STATE (1/30/15)

2014-15 Arizona Basketball Arizona High/Low Analysis (as of Mar 28, 2015) All games

Opponent - GAME LOWS

POINTS	34		OREGON STATE (1/30/15)
	47		UCLA (2/21/15)
	49		ARIZONA STATE (1/4/15)
	50		at CALIFORNIA (1/24/15)
	51		UTAH (1/17/15)
	51		vs Cal (03-12-15)
FIELD GOALS MADE	14		ARIZONA STATE (1/4/15)
	14		OREGON STATE (1/30/15)
FIELD GOAL ATTEMPTS	39		at Oregon State (1/11/15)
	41		UTAH (1/17/15)
FIELD GOAL PERCENTAGE	.286	(14-49)	OREGON STATE (1/30/15)
HEED GOVET ENGENTIVOE	.309	(17-55)	at University of Utah (2/27/15)
3 PT FIELD GOALS MADE	.000	(17.00)	CSUN (11/16/14)
	2		at Colorado (02/26/15)
3 PT FG ATTEMPTS	9		vs SAN DIEGO STATE (11-26-14)
STITICATIEMITO	9		at Colorado (02/26/15)
3 PT FG PERCENTAGE	.176	(3-17)	vs Xavier (03/26/15)
STITUTEROENTAGE	.200	(2-10)	CSUN (11/16/14)
	.200	(3-15)	OREGON STATE (1/30/15)
	.200	(4-20)	at Oregon (01-08-15)
FREE THROWS MADE	.200	(+ 20)	at CALIFORNIA (1/24/15)
	3		OREGON STATE (1/30/15)
FREE THROW ATTEMPTS	4		at CALIFORNIA (1/24/15)
	5		OREGON STATE (1/30/15)
FREE THROW PERCENTAGE	.250	(1-4)	at CALIFORNIA (1/24/15)
THEE THROW TERBENTAGE	.400	(8-20)	at Washington State (02/15/15)
REBOUNDS	19	(0 20)	UTAH (1/17/15)
	19		vs Texas Southern (3/19/15)
ASSISTS	5		vs Texas Southern (3/19/15)
	6		OREGON STATE (1/30/15)
	6		UCLA (2/21/15)
	6		at Colorado (02/26/15)
STEALS	0		GARDNER-WEBB (12/2/14)
	1		UTAH VALLEY (12/9/14)
BLOCKED SHOTS	0		MOUNT ST. MARY'S (11/14/14)
	0		GARDNER-WEBB (12/2/14)
	0		OAKLAND (12/16/14)
	0		ARIZONA STATE (1/4/15)
	0		STANFORD (3/7/15)
TURNOVERS	9		at University of Utah (2/27/15)
	9		vs Texas Southern (3/19/15)
	9		vs Wisconsin (03/28/15)
FOULS	14		OREGON (1/28/15)
	15		vs Cal (03-12-15)