

# A PLAYER'S PROGRAM

PAST

**CURRENT** 

**FUTURE** 

#### SCHEDULE/RESULTS

O28	AUGUSTANA (EXH)^	W, 84-52
N8	CAL POLY^	W, 73-62
NII	LONG BEACH STATE <sup>^</sup>	W, 91-57
NI4	at San Diego State~	W, 69-60
NI8	FAIRLEIGH DICKINSON#+	W, 100-50
NI9	RHODE ISLAND#+	W, 87-59
N27	vs. Drexel#+	W, 66-62
N29	vs. Duke#%	W, 72-66
D3	TEXASTECH <sup>^</sup>	W, 79-58
D7	UNLY@	W, 63-58
DII	NEW MEXICO STATE <sup>^</sup>	W, 74-48
DI4	at Michigan&	W, 72-70
DI9	SOUTHERN^	W, 69-43
D23	NORTHERN ARIZONA^	W, 77-44
J2	WASHINGTON STATE <sup>^</sup>	W, 60-25
J4	WASHINGTON <sup>^</sup>	W, 71-62
<u>J9</u>	at UCLA%	W, 79-75
J12	at USC^	W, 73-53
J16	ARIZONA STATE!	W, 91-68
J23	COLORADO@	W, 69-57
J26	UTAH!	W, 65-56
J29	at Stanford@	W, 60-57
FL	at California^	L, 58-60
F6	OREGON%	W, 67-65
F9	OREGON STATE <sup>^</sup>	W, 76-54
F14	at Arizona State%	L, 66-69 (2OT)
F19	at Utah!	W, 67-63 (OT)
F22	at Colorado%	W, 88-61
F26	CALIFORNIA@	W, 87-59
M2	STANFORD+	W, 79-66
M5	at Oregon State!	W, 74-69
M8	at Oregon&	L, 57-64
M13	vs. Utah^	W, 71-39
<u>MI4</u>	vs. Colorado^	W, 63-43
M15	vs. UCLA!	L, 71-75
M21	vs.Weber State?	W, 68-59
M 23	vs. Gonzaga>	W, 84-61
M 27	vs. San Diego State>	W, 70-64
M 29	vs.Wisconsin>	L, 63-64 (OT)

#### # NIT Season Tip-Off (Tucson, Ariz./New York, N.Y.)

čκ	CB2
%	ESPN

#### @ ESPN2 + ESPNU

#### ^ Pac-I2 Networks

#### ! Fox Sports I

~ CBS Sports Network

?TNT

>TBS

#### ARIZONA COMMUNICATIONS SERVICES

Men's Basketball SID: Cory Walton Office: (520) 621-4163

Fax: (520) 621-2681
Twitter: @APlayersProgram

## MEDIA INFORMATION

#### **SEASON STORYLINES**

» In one of the most successful seasons in the storied history of the Arizona men's basketball program, the Wildcats won 33 games, claimed their 13th Pac-12 regular-season title, secured a No. I seed in the NCAA Tournament, advanced to their 10th Elite Eight and made their 16th appearance in the Sweet 16.

» In three NCAA Tournament trips under head coach Sean Miller, UA has compiled an 8-3 (.727) record, advanced to three Sweet 16s and played in a pair of Elite Eights; Arizona earned a No. I seed this year for the sixth time in program history and the first since 2003.

» Since 2008, Miller is one of just five coaches nationally to coach in at least five Sweet 16 games (also Calipari, Izzo, Krzyzewski and Self).

» This season marked Arizona's 27th 20-win campaign since 1985, tied for fourth nationally in that time; UA's 33 victories this year marked the second-best single-season total in program history.

» Since the start of the 2012-13 season, Arizona has spent 33 weeks ranked in the top 10 of the AP poll; the Wildcats are one of seven teams nationally that have been ranked in every AP poll over the last two seasons.

» Miller continues to honor a process that has seen him lead UA to a Pac-12-best 113-33 (.774) record since the start of the 2010-11 campaign; the Wildcats have the only two 30-win seasons since Miller took over in Tucson (2011, 2014).

» Arizona ranked fourth nationally in field goal percentage defense (38.0) and sixth nationally in scoring defense (58.6); the Wildcats led the nation in effective defensive efficiency, allowing just 88.5 points per 100 possessions.

» The Wildcats were the first UA team to lead the Pac-12 in scoring defense since the school joined the league in 1978; its mark of 58.2 per game was its best since allowing just 55.3 per contest in 1950-51.

» Arizona's interior defense was stellar, limiting opponents to 40.2 percent shooting inside the arc to rank second nationally in two-point field goal percentage defense; UA also ranked 20th nationally at just 16.6 fouls per game.

» UA employed a balanced offensive attack, having at least four double-figure scorers in 24 of its 38 games; the Wildcats got double-doubles from five different players this season, tied for the most in the Pac-12.

» Paced by T.J. McConnell's league-leading 3.01 assist-to-turnover ratio, Arizona ranked 12th nationally with a 1.48 ATR on the season; UA also established a program record with an average of just 10.2 turnovers per game.

» Arizona has won the rebounding battle 27 times in 38 games and ranked ninth nationally with a +7.1 rebound margin; UA was one of only five teams to rank in the top 30 nationally in both offensive and defensive rebound percentage.

## 2013-14 ARIZONA ROSTER

No.	Name	Pos.	CI.	Ht.	Wt.	PPG	RPG	APG	Hometown
1	Gabe York	G	So.	6-3	180	6.7	2.2	1.6	West Covina, Calif.
4	T.J. McConnell	G	Jr.	6- I	195	8.4	3.6	5.3	Pittsburgh, Pa.
Ш	Aaron Gordon	F	Fr.	6-9	225	12.4	8.0	2.0	San Jose, Calif.
13	Nick Johnson	G	Jr.	6-3	200	16.3	4.1	2.8	Gilbert, Ariz.
20	Jordin Mayes	G	Šr.	6-3	190	1.3	0.5	0.5	Los Angeles, Calif.
21	Brandon Ashley	F	So.	6-8	230	11.5	5.8	1.0	San Francisco, Calif.
23	Rondae Hollis-Jefferson	F	Fr.	6-7	215	9.1	5.7	1.5	Chester, Pa.
24	Elliott Pitts	G	Fr.	6-5	180	1.8	1.0	0.3	Dublin, Calif.
31	Matt Korcheck	F	Jr.	6-10	230	1.1	1.4	0.1	Tucson, Ariz.
33	Zach Peters	F	R-Fr.	6-10	240	0.0	0.4	0.0	Plano, Texas
35	Kaleb Tarczewski	С	So.	7-0	235	9.9	6.3	0.5	Claremont, N.H.
44	Trey Mason	G	Fr.	6-2	185	0.5	0.3	0.3	Los Angeles, Calif.
50	Jacob Hazzard	G	So.	6-0	160	1.5	0.2	0.2	Los Angeles, Calif.
52	Chris Johnson	F	Jr.	6-6	215	1.0	0.0	0.0	Gilbert, Ariz.
54	Eric Conklin	F	Fr.	6-6	235	0.6	0.1	0.0	Scottsdale, Ariz.
55	Drew Mellon	F	Jr.	6-6	205	0.2	0.2	0.2	Santa Ana, Calif.

#### PRONUNCIATION GUIDE

RONDAE Hollis-Jefferson	Ron-day
Matt KORCHECK	Core-check
Drew MELLON	(like the fruit)
Kaleb TARCZEWSKI	Tar-zoo-ski

#### ARIZONAS GURRENT STREAKS

All games	I L
At McKale Center	21 W
On the road	I L
At neutral sites	I L
Non-conference home games	16 W
Non-conference road games	4 W
Pac-12 games overall	I L
Pac-12 home games	12 W
Pac-12 road games	I L
Non-conference road games Pac-12 games overall	4W 1 L

#### 2013-14 HONORS AND AWARDS

**Brandon Ashley** Fiesta Bowl Classic MVP

**Aaron Gordon**USA Basketball Male Athlete of the Year Member of USA Basketball Team of the Year Third-team Sporting News All-American USBWA All-District IX Second-team NABC All-District 20 Pac-12 Freshman of the Year First-team All-Pac-12 Pac-I2 All-Freshman Team Pac-12 Tournament All-Tournament Team Wooden Award Midseason Top 25 Wooden Award Preseason Top 50 Naismith Trophy Midseason 30 Naismith Trophy Early Season Watch List Robertson Trophy midseason watch list Robertson Trophy watch list Tisdale Award finalist Tisdale Award midseason watch list Tisdale Award preseason watch list Tisdale National Freshman of the Week (3-4-14) NIT Season Tip-Off All-Tournament Team

Rondae Hollis-Jefferson Pac-12 All-Freshman Team

**Nick Johnson** 

First-team NABC All-American
First-team Sporting News All-American
First-team USBWA All-American Second-team Sports Illustrated All-American USBWA District IX Player of the Year USBWA All-District IX First-team NABC All-District 20 Pac-12 Player of the Year First-team All-Pac-12 Pac-12 All-Defensive Team Pac-12 Tournament All-Tournament Team Pac-12 Player of the Week (12-2-13)
NIT Season Tip-Off Most Outstanding Player
NIT Season Tip-Off All-Tournament Team Wooden Award finalist Wooden Award Midseason Top 25 Naismith Trophy finalist Naismith Trophy semifinalist Naismith Trophy Midseason 30 Robertson Trophy finalist Robertson trophy midseason watch list NABC Good Works Team nominee

T.J. McConnell

Second-Team All-Pac-12 Pac-12 All-Defensive Team Cousy Award finalist Cousy Award watch list

Sean Miller


NABC District 20 Coach of the Year USBWA District IX Coach of the Year Pac-12 Coach of the Year

Kaleb Tarczewski

Honorable mention Pac-12 All-Academic

#### PROJECTED ARIZONA STARTING LINEUP

**Nick Johnson** 6-3 • 200 • Jr. • Gilbert, Ariz.





Notes: Earned four first-team All-America honors ... Finalist for Naismith Trophy and Wooden Award ... Pac-12 Player of the Year and first-team All-Pac-12 ... 618 points were the 2ndbest single-season total in Miller Era ... Had a 1.9 ATR in Pac-12 games, good for 5th in the league.

**Aaron Gordon** 6-9 • 225 • Fr. • San Jose, Calif.

MPG **PPG RPG** APG 12.4 8.0 2.0 31.2

Notes: Third-team Sporting News All-American ... Pac-12 Freshman of the Year and first-team All-Pac-12 ... Averaged 14.3 ppg and 9.5 rpg in NCAA Tourney ... Had eight doubledoubles on the year ... Broke a 40 year-old UA frosh record and posted UA's 10th-best single-season rebound total (303).

Kaleb Tarczewski 7-0 • 235 • So. • Claremont, N.H.

PPG RPG BPG **MPG** 28.3 6.3 1.0



Notes: Shot .581 from the floor in Pac-12 games to lead the league ... Ranked fourth among P12 frontcourt players in FT% (.756) ... Made more FTs as a soph (102) than he attempted as a frosh (98) ... 53 of 128 FGs on the year were dunks (41.4 pct.) ... Averaged 8.9 rebounds per 40 minutes played.

T.J. McConnell 6-1 • 195 • Jr. • Pittsburgh, Pa. **RPG** APG **MPG** PPG G



Notes: Second-team All-Pac-12 and Pac-12 All-Defensive Team ... Cousy Award finalist ... Has already eclipsed the 1,000-point and 500-assist marks for his college career ... Had a 3.01 ATR on the season to rank 13th nationally ... Averaged 1.7 steals per game to rank 4th in P12.

Gabe York 1 6-3 • 180 • So. • West Covina, Calif. RPG APG **MPG** 

2.2

3.6

5.3

1.6

32.2



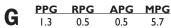
Notes: Started 11 of UA's last 13 games ... Scored in double figures 10 times on the season ... Knocked down 57-of-148 (.385) 3FG attempts to rank 14th in the Pac-12 in 3FG% ... Averaged 1.5 3FG/game ... Averaged 39.5 minutes played per turnover committed (21 turnovers in 829 minutes).

#### **KEY RESERVES**

8.4

G


Jordin Mayes 6-3 • 190 • Sr. • Los Angeles, Calif.





Notes: Averaged 4.0 points per game at the Pac-12 Tournament ... Averaged 1.2 points per game in Pac-12 play ... A career 35.1 percent shooter from outside the arc ... Ranks third on Arizona's list for career games played (136) ... Averaged 3.7 assists per 40 minutes played.

**Brandon Ashley** 6-8 • 230 • So. • San Francisco, Calif.





Notes: Lost for the season to a foot injury sustained at Cal on Feb. I ... Shot .522 overall and .550 from two-point range on the season ... Netted double figures 16 times on the year ... Averaging career highs in points, rebounds, assists, blocks and minutes per game when he was injured.

Rondae Hollis-Jefferson 6-7 • 215 • Fr. • Chester, Pa.

PPG	RPG	APG	MPG
9.1	5.7	1.4	25.3



Notes: Pac-12 All-Freshman Team ... Got 10.4% of offensive boards while on floor ... Shot .667 from the floor and .870 from the line in NCAA Tourney ... Ranked third among Pac-12 frosh in rebounds/gm (5.7) and FG% (.490) ... Ranked fourth on UA's frosh blocks chart (40) and 10th in P12 (1.1/game).

**Elliott Pitts** 6-5 • 180 • Fr. • Dublin, Calif.

			,	
	PPG	RPG	APG	MPG
G	1.8	1.0	0.3	8.4



Notes: Played in 24 games off the bench ... Part of first sub group eight times ... Knocked down 11-of-28 (.393) shots from long distance ... Ranked second on the team with four charges drawn ... Scored a season-high six points on two 3FG at Colorado on Feb. 22.

**Matt Korcheck** 6-10 • 230 • Ir. • Tucson, Ariz.

PPG	RPG	BPG	MPG
1.1	1.4	0.2	4.6



Notes: Played in 22 games, including 12 of the last 15 ... Averaged 11.8 rebounds per 40 minutes played ... 10 of his 30 total rebounds came on the offensive glass ... Played II minutes in the NCAA Tournament win over Gonzaga, finishing with two points and two boards.

Zach Peters 6-10 • 240 • R-Fr. • Plano, Texas

		, .	
PPG	RPG	APG	MPG
0.0	0.4	0.0	2.8



Notes: Played in 11 games, totaling 31 minutes of action ... Received a waiver from the NCAA in October to play this season and was medically cleared for contact in early November ... Enrolled at Kansas for the 2012-13 season but announced his intention to transfer in November 2012.

#### <u> VRIZONA RECORD BY STARTING LINEUP</u>

McConnell, N. Johnson, Hollis-Jefferson, Gordon, Ashley	2-0 (1.000)
McConnell, York, N. Johnson, Gordon, Ashley	
McConnell, Mayes, Johnson, Gordon, Tarczewski	
McConnell, N. Johnson, Gordon, Ashley, Tarczewski	18-1 (.947)
McConnell, York, N. Johnson, Gordon, Tarczewski	9-2 (.818)
McConnell, N. Johnson, Hollis-Jefferson, Gordon, Tarczewski	2-2 (.500)

## ASSOCIATED PRESS POLL

Rank	Team	Record	Pts.
<u>1.</u>	Florida (50)	32-2	1,610
2.	Wichita State (15)	34-0	1,571
3.	Virginia	28-6	1,430
4.	Arizona	30-4	1,422
5.	Louisville	29-5	
6.	Villanova	28-4	
7.	Michigan	25-8	1,162
8.	Duke	26-8	1,121
9.	Iowa State	26-7	1,055
10.	Kansas	24-9	1,045
Ш	Michigan State	26-8	950
12.	Wisconsin	26-7	892
13.	San Diego State	29-4	890
14.	Syracuse	27-5	757
<u>15.</u>	Cincinnati	27-6	720
16.	Creighton		
17.	New Mexico	27-6	623
18.	Connecticut	26-8	503
19.	North Carolina	23-9	424
20.	UCLA	26-8	413
21.	Oklahoma	23-9	265
22.	Ohio State	25-9	167
23.	Baylor	24-11	148
24.	VCU	26-8	140
25.	Saint Louis	26-6	131

Others receiving votes: Memphis 101; Gonzaga 83; Kentucky 77; Stephen F. Austin 46; Harvard 30; Saint Joseph's 14; Texas 13; Oregon 8; Providence 6; Massachusetts 3; Tennessee 2; Western Michigan 1; North Carolina Central 1.

#### USA TODAY COACHES POLL

Rank	Team	Record	Pts.
<u>I.</u>	Connecticut (30)	32-8	791
2.	Kentucky (I)	29-11	759
3.	Florida	36-3	735
4.	Wisconsin	30-8	637
5.	Arizona	33-5	637
6.	Michigan	28-9	594
7	Wichita State (1)	35-I	583
8.	Michigan State	25-9	553
9.	Louisville	31-6	545
10.	Virginia	30-7	539
П.	Iowa State	28-8	457
12.	San Diego State	31-5	453
13.	Villanova	29-5	367
14.	Kansas	25-10	341
15.	UCLA	28-9	297
16.	Duke	26-9	276
<u>17.</u>	Syracuse	28-6	263
18.	Baylor	26-12	246
19.	Dayton	26-11	246
20.	Creighton	27-8	190
21.	North Carolina	24-10	156
22.	Cincinnati	27-7	126
23.	Tennessee	24-13	122
24.	Stanford	23-13	104
25.	Saint Louis	27-7	75
Others	receiving votes. New	Mexico 50:	Oklahoma 33:

Others receiving votes: New Mexico 50; Oklahoma 33; Memphis 23; Ohio State 21; Harvard 21; Oregon 14; Texas 12; VCU 11; Pittsburgh 10; Gonzaga 10; Saint Joseph's 9; Stephen F. Austin 7; SMU 7; Minnesota 7; Florida State 4; Clemson 1; North Dakota State 1.

# **TONIGHT'S MATCHUP**

STATISTICAL COMPARISON

#### COACHES

## SERIES HISTORY

#### ARIZONA VS. TBD - LAST 10 GAMES

#### **UP NEXT**

#### PAG-12 STANDINGS (FINAL)

Rank	Team	Pac-12	Overall
<u>I.</u>	Arizona	15-3	33-5
2.	UCLA	12-6	28-9
3.	Oregon	10-8	24-10
	Colorado	10-8	23-12
	Stanford	10-8	23-13
	Arizona State	10-8	21-12
	California	10-8	21-13
8.	Utah	9-9	21-12
	Washington	9-9	17-15
10.	Oregon State	8-10	16-16
11.	Washington State	3-15	10-21
12.	USC	2-16	11-21

#### PAG-12 PLAYER OF THE WEEK

Nov. 11	Tyron Wallace (California)
Nov. 18	Roberto Nelson (Oregon State)
Nov. 25	Jahii Carson (Arizona State)
Dec. 2	Nick Johnson (Arizona)
Dec. 9	Askia Booker (Colorado)
Dec. 16	Jordan Loveridge (Utah)
Dec. 23	Chasson Randle (Stanford)
Dec. 30	Roberto Nelson (Oregon State)
Jan. 6	Askia Booker (Colorado)
Jan. 13	Justin Cobbs (California)
Jan. 20	Delon Wright (Utah)
Jan. 27	Kyle Anderson (UCLA)
Feb. 3	Justin Cobbs (California)
Feb. 10	Jordan Bachynski (Arizona State)
Feb. 17	Jermaine Marshall (Arizona State)
Feb. 24	Josh Huestis (Stanford)
March 3	Mike Moser (Oregon)
March 10	Mike Moser (Oregon)

#### THIS WEEK IN THE PAG-12

#### MILLER'S PROCESS PAYING DIVIDENDS IN TUCSON

Arizona head coach Sean Miller stressed the importance of "honoring the process" upon taking the reigns of the UA program in 2009, and over the last five seasons, that process has paid off in a major way.

Since the start of the 2010-11 campaign, Miller has guided the Wildcats to a 113-33 (.774) record, marking both the most wins and the best winning percentage in the Pac-12 over that time. Arizona has captured two regular-season conference titles, made a three Sweet 16s and advanced to two Elite Eights during that time frame, as well.

Miller's 2010-11 and 2013-14 Arizona squads are the only Pac-12 teams to reach 30 wins or advance to the Elite Eight since the beginning of that season. UA is also the first Pac-12 team to attain the No. I ranking in the Associated Press poll since January 2006.

Since 2009, Miller has also signed 19 recruits ranked in the top 100 of ESPN RecruitingNation's individual charts - the second-most in the nation over that span. UA and Kentucky are the only schools in the nation to pull in three-straight top-10 recruiting classes from 2011-13.

#### MILLER AMONG NATION'S ELITE AT ADVANCING IN NCAA TOURNAMENT

Head coach Sean Miller directed Arizona to its 16th Sweet 16 appearance this season, marking the program's second in a row and third in the last four years.

Since 2008, Miller is one of five coaches nationally to lead a team to five or more Sweet 16 berths.

#### **SWEET 16 APPEARANCES SINCE 2008**

١.	Tom Izzo (Michigan State)	6
2.	John Calipari (Memphis/Kentucky)	5
	Mike Krzyzewski (Duke)	5
	Sean Miller (Xaver/Arizona)	5
	Bill Self (Kansas)	5

#### **WILDCATS DOMINATE PAC-12 POSTSEASON AWARDS**

After racing through the conference at 15-3 and claiming the regular-season title, Arizona was rewarded with a total of 10 Pac-12 postseason awards - more than double the next-closest team's total.

#### ARIZONA PAC-12 POSTSEASON AWARDS SUMMARY

Pac-12 Player of the Year - Nick Johnson

Pac-12 Freshman of the Year - Aaron Gordon

Pac-12 Coach of the Year - Sean Miller

First-team All-Pac-12 - Nick Johnson, Aaron Gordon

Second-team All-Pac-12 - T.J. McConnell

Pac-12 All-Defensive Team - Nick Johnson, T.J. McConnell

Pac-12 All-Freshman Team - Aaron Gordon, Rondae Hollis-Jefferson

The Wildcats' 2014 haul marked the first time in program history it has captured the POY, FOY and COY awards in the same season. The Player of the Year, Freshman of the Year and Coach of the Year honors are all the second for UA since Sean Milller took the reins in Tucson, and the Wildcats have now placed two players on the All-Pac-12 first team in each of the last three seasons.

Johnson was the seventh Arizona player to be named Pac-12 Player of the Year and Gordon was the seventh to earn Freshman of the Year.

#### **CONTINUING A WINNING TRADITION**

At Arizona, winning isn't simply expected - it's part of the program's culture. Since the 1984-85 campaign, the Wildcats have strung together a Pac-12-best 30-consecutive on-court winning seasons.

Over that same time span, UA is tied for fourth nationally in terms of 20-win seasons with 27 such performances. The Wildcats have won an average of 25.0 games per season during that time.

#### 20-WIN SEASONS, 1985-PRESENT (FINAL)

Ι.	Syracuse	29
	Kansas	29
3.	Duke	28
4.	Arizona	27
	North Carolina	27

#### **UA HAS LEAGUE'S MOST 25-WIN SEASONS SINCE MILLER'S ARRIVAL**

Arizona's win at Colorado on Feb. 22 was its 25th of the 2013-14 season, marking the third time in head coach Sean Miller's tenure that the Wildcats reached the 25-win mark.

In that same timeframe, the rest of the Pac-12 has combined to produce just five 25-win campaigns. Miller's 2010-11 and 2013-14 Arizona squads are the lone Pac-12 teams to win 30 games since he arrived in Tucson to start the 2009-10 season.

#### 25-WIN SEASONS BY PAC-12 TEAMS, MILLER ERA (FINAL)

١.	Arizona	3
2.	UCLA	2
3.	Oregon	- 1
	Stanford	- 1
	Washington	1

#### **UA PUTTING TOGETHER ONE OF TOP RUNS IN PROGRAM HISTORY**

The Wildcats have won 113 games since the start of the 2010-11 season, the most in the Pac-12. The current UA squad also put together the second-best four-year stretch in the storied history of the Arizona program.

#### **TOP FOUR-YEAR WIN TOTALS, UA HISTORY**

1. 1988-91 117

Category	13-14	Miller Era
<b>Category</b> Overall	33-5	129-48
n the Pac-12	15-3	63-27
n non-conference games	18-2	66-21
At McKale Center	18-0	74-11
On the road	8-3	32-23
At a neutral site	7-2	
Leads at halftime	25-3	102-15
Trails at halftime	8-2	27-31 0-2
Tied at halftime In overtime	0-0 I-2	7-5
Shoots .500 or better	13-0	7-5 45-1
Shoots less than .500	20-5	84-47
Leads in FG pct.	25-2	94-8
Trails in FG pct.	8-3	35-40
Same FG pct.	0-0	0-0
Leads in three-point FG pct.	23-2	92-21
Trails in three-point FG pct.	10-3	36-27
Same three-point FG pct.	0-0	1-0
Makes 10 or more three-point FG	2-0	25-3
Leads in FT made	20-3	93-16
Trails in FT made	11-2	30-30
Tied in FT made	2-0	6-2
Leads in FT attempts	20-3   -	98-18 36-27
Trails in FT attempts Tied in FT attempts	2-1	5-3
Leads in rebounds	24-3	96-20
Trails in rebounds	7-I	29-25
Tied in rebounds	2-1	4-3
Fewer turnovers than opponent	22-4	69-15
More turnovers than opponent	10-1	50-32
Same amount of turnovers as opponent	1-0	10-1
Leads in bench points	19-3	85-18
Trails in bench points	14-2	41-29
Tied in bench points	0-0	3-1
Has a player score 20 or more points		63-20
Has a player score 30 or more points		5-0
No Arizona player fouls out One Arizona player fouls out	23-5 10-0	89-32 38-11
One Arizona piayer fouls out Two or more Arizona players foul out	0-0	2-5
Plays a ranked opponent	2-1	7-10
Plays in an in-season tournament		
On television	33-5	
n day games	5-2	
n night games	28-3	88-31
n November	7-0	24-5
n December	6-0	29-8
n January	8-0	28-10
n February	5-2	26-13
n March	7-3	
n April	0-0	
On Sunday	5-0	20-5
On Monday On Tuesday	3-0 2-0	6-2 9-0
On Wednesday  On Wednesday	6-0	
On Thursday	9-0	
On Friday	4-1	
On Saturday		
Final margin is five points or less		
Final margin is 6-10 points	6- I	
Final margin is 11-20 points		38-10
Final margin is 21 points or more	14-0	
Scores 59 points or less		4-13
Scores 60-69 points		
Scores 70-79 points		
00 00into	4-0	29-1
Scores 80-89 points Scores 90-99 points	2-0	

2.	2011-14	113
3.	1998-2001	107
	2000-03	107
5.	1989-92	106

This year's team ranked second on Arizona's single-season victories list. Two of the top five winningest seasons in UA history have come under the direction of Sean Miller, who is in just his fifth year at the school.

#### TOP SINGLE-SEASON WIN TOTALS, UA HISTORY

١.	1987-88	35
2.	2013-14	33
3.	1997-98	30
	2004-05	30
	2010-11	30

Arizona was 18-0 at home this season, marking the program's second unblemished home slate under Miller and the 11th in the history of McKale Center.

## WILDCATS CONTINUE TO BE LEAGUE'S BIGGEST DRAW, EVEN AWAY FROM HOME

Aside from the fact that Arizona's average home attendance is more than 4,000 fans higher than the next Pac-12 school, the Wildcats continue to be the league's biggest draw when they play on the road.

Average attendance at Arizona's road games this season was 10,897 overall and 10,527 in conference play, both league highs. UA was been the biggest home draw for eight of the 11 teams it has played on the road, including six of nine Pac-12 teams.

In conference play, attendance for the Arizona game was an average of 2,827 fans per game more than each team's average home attendance.

#### **UA AMONG NATION'S ELITE IN SCORING DEFENSE**

Arizona ranked sixth nationally in scoring defense in 2013-14, yielding just 58.6 points per game to also lead the Pac-12.

Since UA joined the league in 1978, no Arizona team had ever led the Pac-12 in scoring defense. The Wildcats' average of 58.6 points allowed per game was also their best since joining the conference, and the top mark for the program since averaging 55.3 points allowed per game during the 1950-51 season.

#### 2013-14 NCAA SCORING DEFENSE LEADERS (FINAL)

6.	Arizona	58.6
5.	Clemson	58.4
4.	Cincinnati	58.4
3.	Florida	57.8
2.	San Diego State	57.0
١.	Virginia	55.7

#### ARIZONA PUNISHING OPPONENTS IN THE PAINT

Whether through dribble penetration or getting the ball to its bigs on the block, Arizona powered its way to an average margin of  $\pm 10.8$  points in the paint this season. The Wildcats averaged 33.8 points per game in the paint, translating to 46.4 percent of its total points this season.

The frontcourt quartet of Aaron Gordon, Brandon Ashley, Kaleb Tarczewski and Rondae Hollis-Jefferson combined to shoot 51.8 percent (531-of-1,026) overall and 53.9 percent (502-of-932) from two-point territory this season.

Arizona threw down 180 dunks in 38 games (4.7/game), with Tarczewski (53) and Gordon (59) combining for 60.6 percent of that total.

Conversely, UA clamped down on opponents inside the arc, allowing them to shoot just 40.2 percent from two-point range to rank second nationally. The Wildcats also led the nation with a 42.3 effective field goal percentage defense.

#### WILDCATS PILING UP SECOND-CHANCE POINTS

Arizona head coach Sean Miller and his staff place high priority on crashing the offensive glass, and this season, that emphasis translated into a significant advantage for the Wildcats.

UA turned its Pac-12-best average of 12.2 offensive rebounds into 11.8 points per game, outscoring its opponents by an average of +3.8 points on second-shot opportunities. More than 16 percent of Arizona's total points this season were second-chance points with each of UA's top four frontcourt players averaging at least 1.9 offensive rebounds per game.

#### **UA LEADS THE NATION IN ADJUSTED DEFENSIVE EFFICIENCY**

While known for its offensive prowess and lofty scoring numbers, Arizona has actually improved its adjusted defensive efficiency in each of Sean Miller's first five seasons in Tucson.

From a national rank of 108th in his first campaign at UA, Miller has brought a defensive emphasis

that saw the Wildcats move up to 32nd nationally in 2012-13.

Bolstered by a defensive effort that ranked fourth nationally in field goal percentage defensive and sixth in scoring defense, while holding 30 of 38 opponents to 65 points or fewer, UA ranked first nationally in adjusted defense.

#### MILLER ERA GAME HIGHS AND LOWS

#### ARIZONA GAME HIGHS

ANIZONA GALIE INGLIS	
Points	107 at California (2/5/11)
Field goals	37 vs. Fairleigh Dickinson (11/18/13)
Field goal attempts	74 at California (2/5/11)
Field goal percentage	
Three-point field goals	
Three-point field goal attempts	34 at California (2/5/11)
Three-point field goal percentage	
Free throws	34 vs. Northern Colorado (11/21/10)
Free throw attempts	
Free throw percentage	1.000 (12-12) at California (2/1/14)
Rebounds	55 vs. Fairleigh Dickinson (11/18/13)
Assists	25 vs. Charleston Southern (11/11/12)
Steals	15 vs. Gonzaga (3/23/14)
Blocked shots	12 vs.Weber State (3/21/14)
Turnovers	27 vs. Southern Mississippi (12/4/12)
Fouls	31 at California (2/5/11)

#### **ARIZONA GAME LOWS**

Points	46 at San Diego State (12/12/09)
Field goals	15, 2x, last vs. UCLA (3/8/12)
Field goal attempts	40 vs. Arizona State (2/21/10)
Field goal percentage	
Three-point field goals	
Three-point field goal attempts	9 vs.Washington (1/4/14)
Three-point field goal percentage	
Free throws	4 vs. UNLV (12/7/13)
Free throw attempts	8 vs. UNLV (12/7/13)
Free throw percentage	
Rebounds	19 vs. Northern Arizona (12/16/10)
Assists	2 at USC (2/24/11)
Steals	0 at Washington (2/18/12)
Blocked shots	
Turnovers5, 2x	, last vs. Northern Arizona (12/23/13)
Fouls	9 vs. Northern Arizona (12/3/11)

#### **OPPONENT GAME HIGHS**

Points	105, California (2/5/11)
Field goals	37, BYU (12/28/09)
Field goal attempts	73, 2x, last New Mexico State (11/29/11)
Field goal percentage	
Three-point field goals	14, 2x, last Long Beach State (11/19/12)
Three-point field goal attempts	32, 2x, last Long Beach State (11/19/12)
Three-point field goal percentage	
Free throws	30, California (2/5/11)
Free throw attempts	42, 2x, last California (2/5/11)
Free throw percentage	1.000, 2x, last Oral Roberts (12/18/12)
Rebounds	47, Florida (12/7/11)
Assists	23, California (2/5/11)
Steals	14, Miami (12/23/12)
Blocked shots	12, Clemson (12/8/12)
Turnovers	24, Santa Clara (11/26/10)
Fouls	

#### **OPPONENT GAME LOWS**

Points	25, Washington State (1/2/14)
Field goals	
Field goal attempts	38, Bethune-Cookman (11/23/10)
Field goal percentage	
Three-point field goals	
Three-point field goal attempts	6, Northern Arizona (12/16/10)
Three-point field goal percentage	
Free throws	2, Northern Arizona (12/3/11)
Free throw attempts	5, 2x, last Clemson (12/10/11)
Free throw percentage	333, San Diego State (11/23/11)
Rebounds	15, UTEP (11/15/12)
Assists	4, 3x, last San Diego State (3/27/14)
Steals	0, Washington State (1/26/12)
Blocked shots	
Turnovers	5, 3x, last Drexel (11/27/13)
Fouls	10, 2x, last UCLA (3/15/13)

#### ARIZONA ADJUSTED DEFENSIVE EFFICIENCY SINCE 2009-10 (FINAL)

	National Rank	Rating
2009-10	I 08th	97.9
2010-11	71st	96.4
2011-12	43rd	93.8
2012-13	32nd	91.8
2013-14	lst	88.5

#### WILDCATS WERE A MODEL OF SCORING BALANCE

Noted as one of the nation's most balanced scoring teams throughout the season, Arizona had a gap of just 9.6 points per game between its leading scorer and its No. 7 scorer this season.

Nick Johnson led UA in scoring at 16.3 points per game, while Gabe York checked in seventh at 6.7 per outing. Each of those seven scorers averages between 5.8-12.5 field goal attempts per game, with all but one shooting better than 40 percent from the field.

Arizona had at least four players reach double figures in 24 games this season, including eight games with five or more double-digit scorers. The Wildcats rotation rarely stretched past eight players, yet six different players led UA in scoring in at least one game this season.

#### WILDCATS BOTH UNSELFISH AND SECURE WITH THE BALL

Paced by T.J. McConnell's league-leading 3.0 assist-to-turnover ratio, Arizona ranked 12th nationally with a 1.48 ATR that also marked the best in the Sean Miller Era.

Arizona's top three guards (Johnson/McConnell/York) and two forwards with the green light to push in transition (Gordon/Hollis-Jefferson) combined for a 1.99 ATR on the year.

UA assisted on 58.2 percent of its field goals this season, a mark that ranked second in Miller's tenure.

In Pac-12 play, the Wildcats had a  $\pm 3.1$  average turnover margin after posting just a  $\pm 0.8$  margin prior to league action.

UA's 10.2 turnover average was the best in program history, eclipsing the mark of 10.5 set in 1985-86.

#### YEAR-BY-YEAR ATR, ASSIST RATE UNDER MILLER (FINAL)

	ATR	Assist Rate	TO/Game
2009-10	0.88	51.5%	14.1
2010-11	1.11	55.3%	12.7
2011-12	1.08	59.5%	12.5
2012-13	1.04	54.1%	13.1
2013-14	1.48	57.6%	10.2

#### WILDCATS TAKING CARE OF THE GLASS ON BOTH ENDS

Ranked ninth nationally with a +7.1 rebound margin, Arizona was consistently one of the country's top rebouding teams on both ends of the floor this season.

UA averaged 12.2 offensive rebounds per game and grabbed 36.4 percent of available offensive rebounds on the season, a mark that ranked 27th nationally. The Wildcats had four players average at least 1.9 offensive rebounds per game each.

Arizona also ranked 13th nationally in defensive rebound percentage (.727), making it one of only five schools in the nation to rank in the top 30 in both categories (also Indiana, Morehead State, Quinnipiac and Tennessee).

#### ARIZONA CLEARS DEFENSIVE GLASS AT ELITE RATE

Arizona corralled nearly three of every four defensive rebounds available this season, checking in with a .727 defensive rebound percentage to rank 13th nationally and third among teams from major conferences.

Arizona also cleared the defensive glass at an elite rate in 2012-13, ripping down 73.3 percent of available defensive rebounds. That figure tied for seventh nationally and was also the best mark among schools in the major conferences.

The Wildcats have collected at least 70 percent of available defensive rebounds in each of the last four seasons.

#### **REBOUND MARGIN LEADS TO WILDCAT WINS**

Arizona was 24-3 (.889) this season and 96-20 (.828) under head coach Sean Miller when it holds an edge in the rebound column. The Wildcats ranked 19th nationally in 2012-13 with a +6.3 average rebound margin.

The Wildcats were +7.1 on the glass this season, good for ninth nationally and the second-best mark by a Miller-coached team. The Wildcats limited opponents to just 31.1 rebounds per game, the best mark in the Pac-12.

#### TOP FIVE REBOUND MARGINS UNDER SEAN MILLER

	TIVE REDUCIND MARK	31143 0
I.	2008-09 (Xavier)	+8.3
2.	2013-14 (Arizona)	+7.I
3.	2012-13 (Arizona)	+6.3
4.	2007-08 (Xavier)	+5.1
5.	2010-11 (Arizona)	+4.0

#### **UA STIFLING OPPONENTS WITH SECOND-HALF DEFENSE**

The second half was not kind to opponents looking to score against Arizona this season, as the Wildcats limited teams to just 30.9 points (1,176 total) on 38.0 percent shooting (385-of-1,013) after halftime. Opponents shot just 31.7 percent (89-of-281) on second-half threes against UA this season.

#### ARIZONA CAREER SCORING

l. 2.	Sean Elliott (1986-89)	
3.	Jason Gardner (2000-03)	2,131 1.984
4.	Salim Stoudamire (2002-05)	1,960
5.	Khalid Reeves (1991-94)	1,925
6.	Damon Stoudamire (1992-95)	
7. 8.	Hassan Adams (2003-06)	
9.	Channing Frye (2002-05)	
10.	Al Fleming (1973-76)	1,765
П.	Chase Budinger (2007-09)	
12.	Miles Simon (1995-98)	
13. 14.	Chris Mills (1991-93) Anthony Cook (1986-89)	
15.	Sean Rooks (1989-92)	
16.	Michael Wright (1999-01)	1,49
17.	Bill Warner (1969-71)	
18.	Jason Terry (1996-99)	
19. 20.	Steve Kerr (1984-88) Solomon Hill (2010-13)	
21.	loe Nehls (1978-80)	
22.	Ernie McCray (1958-60)	
23.	Kyle Fogg (2009-12)	
24.	Nick Johnson (2012-present) I	
25. 26.	Frank Smith (1980-83)	
26. 27.	Ivan Radenovic (2004-07)	
28.	Nic Wise (2007-10)	
29.	Link Richmond (1944-49)	
30.	Derrick Williams (2010-11)	1,227
30.	Ed Nymeyer (1956-58)	
32. 33.	Jordan Hill (2007-09) Coniel Norman (1973-74)	
34.	Luke Walton (2000-03)	
35.	Ray Owes (1992-95)	1,178
36.	Craig McMillan (1985-88)	
37. 20	Herman Harris (1974-77)	
38. 39.	Jud Buechler (1987-90) Phil Taylor (1975-78)	
40.	Gilbert Arenas (2000-01)	
41.	A.J. Bramlett (1996-99)	
42.	Joseph Blair (1993-96)	1,086
43.	Mike Bibby (1997-98)	
44. 45.	Matt Othick (1989-92) Roger Johnson (1950-52)	
46.	loe Skaisgir (1961-62)	
47.	Albert Johnson (1963-65)	
48.	Matt Muehlebach (1988-91)	
49.	Albert Johnson (1962-65)	
50. 51.	Ed Stokes (1990-93) Rick Anderson (1998-03)	
52.	Mickey Foster (1967-70)	
53.	Tom Lee (1968-71)	962
54.	Tom Tolbert (1987-88)	
55.	Jim Rappis (1973-76)	
56. 57.	Richard Jefferson (1998-01) Junior Crum (1945-49)	
58.	Bob Mueller (1955-58)	
59.	Marcus Williams (2005-07)	
60.	Warren Rustand (1962-65)	
61.	Reggie Geary (1993-96)	
62. 63.	Eric Money (1972-74) Eddie Smith (1983-85)	
64.	Ron Davis (1979-81)	
65.	Bob Honea (1948-51)	
66.	Leon Blevins (1948-50)	852
67.	Eddie Myers (1968-71)	
68.	Jamelle Horne (2008-11) Brian Williams (1989-91)	
70.	Bill Kemmeries (1989-91)	
71.	Bruce Anderson (1969-72)	
72.	Bill Davis (1966-68)	805
73.	Jawann McClellan (2005-08)	
74. 75	Pete Williams (1983-85) Loren Woods (2000-01)	
75.	LOI CII YYOOUS (2000-01)	/ 83

Arizona outscored opponents by an average of 7.0 points (264 total) in the second half this season.

#### **SECOND-HALF DEFENSIVE NOTABLES**

- Limited Drexel to 14-of-38 shooting in erasing a nine-point halftime deficit on Nov. 27
- Held UNLV to 16 points and 7-of-25 (.280) shooting in the second half on Dec. 7
- Held New Mexico State to 5-of-21 (.238) shooting in the second half on Dec. 11
- Held Washington to 10-of-33 (.303) from the field and 0-7 from the arc after halftime on Jan. 4
- Forced USC into 0-of-5 shooting from three-point territory in the second half on Jan. 12
- Held Stanford to .301 shooting (9-of-29) in the second half on Jan. 29
- Forced Oregon into .200 shooting (2-of-10) from outside the arc in the second half on Feb. 6
- Held Oregon State to .333 shooting from the floor and .250 three-point shooting in the second half on Feb. 9
- Limited Utah to .250 (2-of-8) three-point shooting after halftime on Feb. 19
- Forced Cal into .250 (2-of-8) three-point shooting after halftime on Feb. 26
- Held Colorado to .227 shooting (5-of-22) from the floor in the second half on March 14
- Harrassed Gonzaga into a .320 shooting (8-of-25) in the second half on March 23

#### GORDON'S GAME NOT PREDICATED ON SCORING ALONE

As many anticipated, freshman Aaron Gordon quickly established himself not only as one of Arizona's go-to players, but also one of its most well-rounded.

The third-team Sporting News All-American ranked either first or second among both Arizona players and Pac-12 freshmen in six different categories.

Gordon grabbed a team-best 19.3 percent of available defensive rebounds when he was on the floor for the Wildcats, and ranked second on the squad with a 10.4 percent offensive rebound rate.

He established a new program freshman record with 303 rebounds on the year - good for 10th on UA's single-season list - and ranked third on the Wildcats' freshman charts in field goals (189), fifth in blocks (39) and eighth in both scoring (470) and field goal percentage (.495).

#### **AARON GORDON TEAM RANKS (FINAL)**

Av	erage/Total	Team Rank	Pac-12 Frosh
Total rebounds	8.0	lst	lst
Off. rebounds	2.7	lst	lst
Def. rebounds	5.3	lst	lst
Double-doubles	8	lst	lst
FTA	180	2nd	lst
Scoring	12.4	2nd	2nd

#### JOHNSON EFFICIENT IN PACING WILDCATS IN SCORING

Junior guard Nick Johnson become the 48th member of Arizona's 1,000-point club early in the first half of the Wildcats' win over Arizona State on Jan. 16.

Arizona was 27-1 (.964) this season when Johnson shot 40 percent or better from the field, and is 55-9 (.859) in his career on those occasions.

In Johnson's 11 20-point performances this season, he was a total of 94-of-187 (.503) from the field and 50-of-68 (.735) from the line.

#### NICK JOHNSON YEAR-BY-YEAR SHOOTING PERCENTAGES

	2011-12	2012-13	2013-14
FG Pct.	36.9	44.8	43.5
3FG Pct.	32.0	39.3	36.7
FT Pct.	67.9	71.3	78. I

#### **JOHNSON AMONG PAC-12'S MOST PROLIFIC THEIVES**

Junior guard Nick Johnson had a breakout year on the defensive end in 2012-13, piling up 68 steals and ranking fourth in the Pac-12 with an average of 1.9 per game. Despite playing a different role for Arizona this season, he managed to post a 1.1 steals per game average that ranked 14th in the Pac-12.

Johnson currently has 137-career steals to his credit, the third-most among active Pac-12 players (while playing at a Pac-12 school).

#### PAC-12 ACTIVE STEALS LEADERS (FINAL)

Ι.	Jordan Adams (UCLA)	170
2.	Johnathan Loyd (Oregon)	152
3.	Nick Johnson (Arizona)	137
4.	Dwight Powell (Stanford)	125
5.	Devon Collier (Oregon State)	109

Arizona junior T.J. McConnell's steal total of 241 far eclipses the active Pac-12 leaders, though 177 of those steals came over two seasons at Duquesne. McConnell piled up a team-high 64 steals this season, ranking fourth in the Pac-12 with a mark of 1.7 per game.

#### WILDCATS WIN WHEN JOHNSON DISTRIBUTES THE BALL

Junior guard Nick Johnson has dished out five or more assists on 19 occasions in his tenure in Tucson, and UA has posted a 16-3 (.842) record in those contests, including a 5-0 mark this season.

Johnson led Arizona with 112 assists in 2012-13, becoming the first UA player in three years to crack the century mark. His average of 3.2 assists per game ranked 10th in the Pac-12, and his 1.7 assist-to-turnover ratio was the fourth-best mark in the league.

Despite playing more off the ball due to the arrival of T.J. McConnell in the lineup, he had 107 assists (2.8/game) and a 1.67 assist-to-turnover ratio on the year. His 1.80 ATR in Pac-12 play ranked fifth in the league, as he averaged 3.0 assists per game in league play.

#### ARIZONA OFFENSIVE FEELS THE MCCONNELL EFFECT

As has been routinely noted, junior T.J. McConnell is the first "true" point guard to run Arizona's offense during head coach Sean Miller's tenure in Tucson. While the definition of the postion may be subjective, McConnell's presence provided concrete returns for UA on the offensive end in 2013-14.

ARIZONA INTHE PAG-12	2 (FINAL)	
Category	Overall	Conf. Only
Scoring offense	7th (72.9)	6th (71.5)
Scoring defense	Ist (58.6)	Ist (60.2)
Scoring margin Free throw percentage	lst (+14.3) 11th (.659)	1st (+11.3) 12th (.650)
Field goal percentage	5th (.469)	4th (.449)
Field goal percentage defense	Ist (.380)	Ist (.395)
Three-point field goal percentage	6th (.364)	9th (.331)
Three-point field goal percentage defense	3rd (.320)	3rd (.330)
Rebounding offense Rebounding defense	lst (38.1) lst (31.1)	<u>Ist (37.9)</u> 2nd (32.7)
Rebounding margin	lst (+7.1)	Ist (+5.2)
Blocked shots	4th (4.6)	7th (3.8)
Assists	4th (15.1)	3rd (14.8)
Steals	5th (5.9)	4th (6.2)
Turnover margin Assist-to-turnover ratio	2nd (+2.2) 3rd (1.5)	2nd (+3.1) 3rd (1.5)
Offensive rebounds	lst (12.2)	lst (12.6)
Defensive rebounds	4th (25.9)	2nd (25.4)
Defensive rebound percentage	2nd (.727)	<u>lst (.724)</u>
Offensive rebound percentage	Ist (.364)	Ist (.353)
Three-point field goals made	10th (5.4)	T10th (4.8)
Scoring	Overall	Conf. Only
Nick Johnson	8th (16.3)	10th (16.2)
Aaron Gordon	22nd (12.4)	23rd (12.2)
	, ,	` ,
Rebounding	Overall	
Aaron Gordon	7th (8.0)	8th (7.9)
Kaleb Tarczewski Rondae Hollis-lefferson	15th (6.3) 19th (5.7)	13th (6.6) 20th (5.7)
Kondae i ionis-jenerson	1701 (5.7)	20th (3.7)
Field Goal Percentage	Overall	Conf. Only
Kaleb Tarczewski	2nd (.584)	lst (.581)
Aaron Gordon	14th (.495)	14th (.476)
Rondae Hollis-Jefferson	15th (.490)	
Assists	Overall	Conf. Only
T.J. McConnell		T3rd (4.9)
Nick Johnson	14th (2.8)	14th (3.0)
Free Throw Percentage	Overall	Conf. Only
Steals	Overall	Conf. Only
T.J. McConnell	4th (1.7)	3rd (1.9)
Nick Johnson	14th (1.1)	T7th (1.5)
Three-Point Field Goal Percentage Gabe York	Overall 14th (.385)	Conf. Only 13th (.391)
Gabe fork	1401 (.363)	13th (.371)
Three-Point Field Goals Made	Overall	Conf. Only
Nick Johnson Gabe York	11th (1.6)	T15th (1.4)
Gabe York	12th (1.5)	T13th (1.5)
Display Chase	0	Cf Oli-
Blocked Shots Rondae Hollis-Jefferson	Inth (III)	9th (1.2)
Aaron Gordon	11th (1.0)	-
Kaleb Tarczewski	T12th (1.0)	
Assist-To-Turnover Ratio T.J. McConnell		
Nick Johnson		
. Nex joinson		36.1 (1.10)
Offensive Rebounds		
Aaron Gordon	4th (2.7)	5th (2.7)
Rondae Hollis-Jefferson	9th (2.2)	8th (2.3)
<u>Kaleb Tarczewski</u>	11th (2.1)	12th (2.2)
Defensive Rebounds	Overall	Conf. Only
Aaron Gordon	11th (5.3)	10th (5.2)
Kaleb Tarczewski	15th (4.2)	
Minutes Played	Overall	Conf. Only

Individually, he led the Pac-12 with a 3.0 assist-to-turnover ratio and ranked third with an average of 5.3 assists per game (all games). More importantly, he helped UA become more efficient on offense than it was a year ago.

#### ARIZONA ASSIST/TURNOVER IMPROVEMENT IN 2013-14

	2012-13	2013-14	Difference
Assists/game	13.6	15.1	+1.5
ATR	1.04	1.48	+0.44
Assist rate	54. I	57.6	+3.5%
TO/game	13.1	10.2	-2.9
TO margin	-0.2	+2.2	+2.4

#### **HOLLIS-JEFFERSON FLIES UNDER THE RADAR**

Freshman Rondae Hollis-Jefferson played at least 20 minutes in 35 of Arizona's 38 games, and his averages of 9.1 points and 5.7 rebounds didn't paint the whole picture of the energy he provided the Wildcats.

Hollis-Jefferson ranked in the top eight among Pac-12 freshmen in seven categories, and ranked second only to teammate Aaron Gordon in free throw attempts by a Pac-12 rookie. His two double-doubles tied for second among Pac-12 freshmen.

The Pac-12 All-Freshman Team selection led Arizona with a 10.4 offensive rebound percentage. Eighty-three of his 215 total rebounds (38.6 percent) came on the offensive glass. His 40 blocked shots ranked fourth on UA's freshman chart and his 215 rebounds ranked sixth on the school's rookie ledger.

#### HOLLIS-JEFFERSON AMONG PAC-12 FRESHMEN (FINAL)

	Average	Rank
Blocks/game	1.0	2nd
FT percentage	.682	2nd
FG percentage	.490	3rd
Rebounds/game	5.7	3rd
Points/game	9.1	5th
Assists/game	1.5	8th
Steals/game	0.7	8th

#### FTA AMONG PAC-12 FRESHMEN (FINAL)

I.	. Aaron Gordon (Arizona)	
2.	Rondae Hollis-Jefferson (Arizona)	15
3.	Bryce Alford (UCLA)	102
4.	Jordan Mathews (California)	84
5.	Nigel Williams-Goss (Washington)	83

#### TARCZEWSKI GETS COMFORTABLE AT THE LINE

After shooting 63.3 percent from the line as a freshman, Kaleb Tarczewski blossomed as a free throw shooter in 2013-14. He ranked third on the team with a .756 mark from the line overall, and shot .762 in Pac-12 games to lead UA players with at least 50 attempts.

He tied a program record in the game at Cal on Feb. I with a 12-of-12 performance from the stripe, and ranked fourth among Pac-12 frontcourt players in free throw percentage this season (min. 100 attempts).

2013=14AR	IZONA <i>s</i> pe	CIALTYS	TATS COMP	ARISON	
Opponent	Paint	OffTO	2nd Chance	Fast Break	Bench
Cal Poly	36/16	19/13	11/8	4/4	21/11
Long Beach State	46/14	17/8	13/15	10/0	35/21
at San Diego State	34/26	14/9	12/7	4/4	11/8
Fairleigh Dickinson	50/20	19/6	27/2	14/4	49/14
Rhode Island	48/28	20/12	12/6	6/2	24/21
vs. Drexel	34/30	6/10	13/12	12/4	6/8
vs. Duke	32/31	14/16	15/4	4/7	14/11
Texas Tech	26/28	18/13	15/6	10/8	17/34
UNLV	44/22	15/21	9/6	8/2	9/19
New Mexico State	36/18	15/18	21/6	8/6	17/7
at Michigan	34/28	8/9	8/9	0/4	7/12
Southern	34/12	17/2	17/3	10/0	10/23
Northern Arizona	32/16	23/2	14/7	6/0	20/16
Washington State	24/8	7/6	11/5	4/2	21/9
Washington	42/30	20/13	10/10	10/0	9/14
at UCLA	42/22	9/21	12/10	2/0	14/31
at USC	26/40	23/8	8/9	2/10	6/12
Arizona State	38/18	12/11	17/3	4/6	26/27
Colorado	44/26	23/11	12/10	8/4	15/8
Utah	38/24	17/16	19/6	2/6	13/10
at Stanford	16/18	4/8	7/7	2/2	13/2
at California	26/24	14/12	14/4	4/4	15/2
Oregon	32/24	11/11	16/11	4/2	11/23
Oregon State	40/12	16/3	13/0	6/2	14/17
at Arizona State	26/28	12/18	5/3	6/2	0/5
at Utah	26/34	16/13	4/13	13/8	15/24
at Colorado	38/14	13/2	8/12	6/0	19/30
California	30/28	11/6	13/7	6/8	20/16
Stanford	30/24	12/7	15/4	16/0	25/4
at Oregon State	24/34	21/12	9/15	6/4	13/24
at Oregon	32/20	17/14	8/8	17/2	4/26
vs. Utah	32/20	13/4	10/7	12/2	18/16
vs. Colorado	24/18	10/15	9/11	2/2	18/6
vs. UCLA	28/28	7/7	6/9	2/6	14/9
vs.Weber State	34/14	14/17	11/16	10/8	15/12
vs. Gonzaga	48/28	31/2	6/9	26/12	20/18
vs. San Diego State	28/24	17/6	6/18	0/2	18/13
vs.Wisconsin	30/26	5/3	14/8	0/0	17/9
TOTALS	1,284/875	560/393	450/306	266/139	613/582

#### ARIZONA IN THE NGAA (FINAL)

Category	Rank (Avg.)
Winning percentage	
Scoring offense	108th (72.9)
Scoring defense	
Scoring margin	5th (14.3)
Field goal percentage	
Field goal percentage defense	
Three-point field goals per game	259th (5.4)
Three-point field goal percentage	
Three-point field goal percentage defense	
Free throw percentage	
Rebound margin	
Assists per game	
Assist-to-turnover ratio	
Blocks per game	
Steals per game	
Turnovers per game	
Turnover margin	
Personal fouls per game	
Points per game	
Nick Johnson	174th (16.3)
•	( /
Field goal percentage	
Nick Johnson	226th (43.2)
•	( /
Free throw percentage	
Nick Johnson	244th (78.1)
, ,	
Rebounds per game	
Aaron Gordon	94th (8.0)
Assists per game	
T.J. McConnell	40th (5.3)
.,	
Assist-to-turnover ratio	
T.J. McConnell	13th (3.01)
.,	(3.31)
Steals per game	
T.J. McConnell	86th (1.68)
.,	
Double-doubles	
Double-doubles	

#### NCAVA RPI (AS OF MARCH 17)

Aaron Gordon.....

.93rd (8)

Rank	Previous	Team	Record
	2	Florida	32-2
2	ı	Arizona	30-4
3	3	Kansas	24-9
4	4	Wichita State	34-0
5	5	Villanova	28-4
6	6	Wisconsin	26-7
7	8	Iowa State	26-7
8		Virginia	28-6
9	7	Duke	26-8
_10	10	Creighton	26-7
	9	Michigan	25-8
12	13	New Mexico	27-6
_13	12	VCU	26-8
14	14	UCLA	26-8
_15	15	San Diego State	29-4
_16	16	Syracuse	27-5
_17	17	Kentucky	24-10
18	21	Michigan State	26-8
_19	18	Louisville	29-5
20	19	Gonzaga	28-6
21	20	Cincinnati	27-6
22	22	Connecticut	26-8
23	23	Massachusetts	24-8
24	24	Ohio State	25-9
25	25	North Carolina	23-9

#### FREE THROW PCT. AMONG PAC-12 FRONTCOURT PLAYERS (FINAL; MIN 100 FTA)

Ι.	Josh Scott (Colorado)	.810 (175-216)
2.	Jordan Loveridge (Utah)	.804 (115-143)
3.	Angus Brandt (Oregon State)	.757 (81-107)
4.	Kaleb Tarczewski (Arizona)	.756 (102-135
5.	Jordan Bachynski (Arizona State)	.693 (113-163)

#### TARCZEWSKI A CONSISTENT PRESENCE ON THE GLASS

Arizona's rebounding leader as a freshman in 2012-13, sophomore Kaleb Tarczewski continued to show consistent production on the glass this season.

He ranked 15th in the Pac-12 with an average of 6.3 boards per game, translating to an average of 8.9 per 40 minutes played, and reached double digits on the glass four times this season (eight in his career).

#### HARD WORK PAYS OFF FOR YORK

After rarely playing for a guard-oriented team a year ago, sophomore Gabe York dedicated himself to improving on both ends of the floor over the summer. The hard work paid dividends, as York made 12 starts and was the first player off the UA bench in 24 games this season.

He averaged 1.5 made three-pointers per game, connecting on 57-of-148 (.385) attempts to rank 14th in the Pac-12 in three-point percentage (all games). The playmaker had a 2.9 assist-to-turnover ratio and scored in double figures 10 times.

#### GABE YORK STATISTICAL COMPARISON, FRESHMAN YEAR TO SOPHOMORE YEAR

2012-13	2013-1
36	256
2.4	6.7
40.6	37. I
34.8	38.5
0.3	2.2
0.6	1.6
	36 2.4 40.6 34.8 0.3

#### MILLER NAMED ASSISTANT FOR 2014 USA MEN'S U18 NATIONAL TEAM

Arizona head men's basketball coach has been selected as an assistant coach for the 2014 USA Basketball Men's U18 National Team, which will compete at the FIBA Americas U18 Championship. Miller will assist head coach Billy Donovan (Florida) and serve alongside fellow assistant Ed Cooley (Providence).

Miller served as a court coach at the 2011 USA Basketball Men's World University Games Team training camp and won a gold medal while playing for USA Basketball at the 1991 World University Games.

While the location and dates for the 2014 FIBA Americas U18 Championship are still to be announced, the competition will feature a U18 national team from eight countries throughout the FIBA Americas zone, including Argentina, Brazil, Canada, Dominican Republic, Mexico, Puerto Rico, the USA and Uruguay.

#### GORDON NAMED USA BASKETBALL MALE ATHLETE OF THE YEAR

After leading the U.S. to a gold medal as the MVP of the FIBA U19 World Championship, Aaron Gordon was named the USA Basketball Male Athlete of the Year on Jan. 14.

Gordon averaged 12.6 points and 6.2 rebounds per game off the bench in pacing Team USA to just its third gold medal at the event since 1991. That team was also named USA Basketball's 2013 Team of the Year on Jan. 16.

The award put Gordon in an elite fraternity of USA Basketball Male Athlete of the Year winners that includes Michael Jordan, Isaiah Thomas, David Robinson, Danny Manning, Alonzo Mourning, Shaquille O'Neal, Ray Allen, Scottie Pippen, Gary Payton, Reggie Miller, Carmelo Anthony, Jason Kidd, Kevin Durant and LeBron James.

#### **UA WRAPS UP RECORD RUN AT NO. 1**

Arizona rose to the No. I spot in the Associated Press poll on Dec. 9, marking the first time since March 10, 2003, that the Wildcats were the nation's top-ranked team. UA has now spent a total of 37 weeks at No. I in program history, the second-most of any Pac-12 team and tied for the eighth-most in NCAA history.

The Wildcats' string of eight-straight weeks at No. I established a new program record, eclipsing the previous mark of six-consecutive weeks set at the start of the 2002-03 season. Arizona was the first Pac-I2 school to ascend to No. I in the AP poll since Jan. 6, 2006.

#### TOTAL WEEKS AS AP NO. 1, PAC-12 HISTORY (FINAL)

١.	UCLA	134
2.	Arizona	37
3.	Stanford	16
4.	Oregon State	5

#### TOTAL WEEKS AS AP NO. 1, NCAA SINCE 1949 (FINAL)

١.	UCLA	134
2.	Duke	127
3.	North Carolina	108
4.	Kentucky	101
5.	Kansas	58
6.	Indiana	54
7.	Cincinnati	45
8.	Ohio State	37
	Arizona	37
10.	UNLV	32

#### 2013 SIGNING CLASS

Head coach Sean Miller and the Arizona men's basketball staff took a major step in building for the future of A Player's Program over the last week, signing a nationally-ranked recruiting class that will arrive on campus for the 2014-15 season.

#### **KADEEM ALLEN**

#### Guard // 6-3 // 180 // Wilmington, N.C. (Hutchinson CC)

- » Named the 2014 NJCAA Preseason Player of the Year by the Sporting News
- » Named a first-team NJCAA All-American and a first-team NABC All-American in 2013 after averaging 17.3 points, 5.3 rebounds and 3.8 assists as a freshman at Hutchinson
- » Picked up Jayhawk Western Division Player of the Year and Freshman of the Year honors, as well as first-team allconference and all-region accolades in 2013

Miller on Allen: "When you look at him defensively, he can really guard a variety of players and pressure the basketball. On offense, he has a great feel for how to play the game. With that feel and his ability to defend, Kadeem is going to be able to contribute in a lot of ways and play with endless combinations of players."

#### PARKER JACKSON-CARTWRIGHT

#### Guard // 5-8 // 150 // Los Angeles, Calif. (Loyola)

- » Given a four-star rating, and ranked as the No. 60 overall prospect, No. 12 point guard and No. 5 player in California in his class by ESPN
- » An honorable mention MaxPreps Junior All-American in 2013; earned Cal-Hi Sports all-state junior second-team and All-CIF Southern Section honors in 2013
- » Earned first-team All-CIF Southern Section and California Freshman of the Year accolades in 2011

**Miller on Jackson-Cartwright:** "We identified Parker a long time ago as a priority for us. The point guard position, in particular, is a real key in programs sustaining excellence over a long period of time. Parker is the consummate point guard. He sees the floor as well as any young player I've ever watched, he thrives in transition and his style on offense is a great fit for our style as a program."

#### **STANLEY JOHNSON**

#### Forward // 6-7 // 220 // Santa Ana, Calif. (Mater Dei)

- » Rated a five-star recruit and ranked the No. 9 overall prospect, No. 2 small forward and No. I player in the state of California in his class by ESPN
- » Named MaxPreps National Junior of the Year, CIF Division I State Player of the Year and State Junior of the Year, CIF Division I-AA co-Player of the Year and Orange County Register Player of the Year in 2013
- » Helped lead Team USA to gold at the 2012 FIBA U17 World Championship in Lithuania; member of the 2011 U.S. U16 National Team that captured the FIBA Americas championship

**Miller on Johnson:** "I haven't seen many players with Stanley's combination of skill level and physical attributes. His physicality and athleticism speak for themselves, but you very seldom see that type of player really know how to play the game, be that smart and that skilled of a player. It's that combination of skill and intelligence matched with that physicality that makes him an exceptional talent."

#### **CRAIG VICTOR**

#### Forward // 6-8 // 220 // New Orleans, La. (Findlay Prep)

- » Given a four-star rating, and ranked as the No. 29 overall prospect, No. 6 power forward and No. I player from Louisiana in his class by ESPN
- $^{\rm w}$  An honorable mention MaxPreps Junior All-American in 2013; named the 2013 NOLA.com Large School Player of the Year
- » Earned first-team all-state honors from both the Louisiana Sports Writers Association and USA Today in 2013

Miller on Victor: "Craig Victor is a forward with tremendous versatility. So often, the word 'motor' is used when describing players, especially forwards. Craig Victor has a high motor. He has the intangibles of a winner and he does a lot of things on the court.We look for players whose style of play is a good fit for our style of play at Arizona, and Craig's versatility caught our eye."

#### WILDCATS CONTINUE TO BUILD ON RANKINGS STREAK

The Wildcats have been ranked in 40-consecutive AP polls and 42-straight coaches polls. Since the start of the 2012-13 season, Arizona has spent 33 weeks ranked in the top 10 of the AP poll.

UA took over the No. I ranking in the Dec. 9, 2013, AP poll, marking its first top ranking since 2003 and the first time a Pac-12 team had garnered the top spot since 2006. The Wildcats held the top spot for a program-record eight-straight weeks.

Arizona was one of just 11 programs in the nation to appear in all 20 Associated Press polls in 2012-13, and one of just eight programs nationally to do so in 2013-14. Only seven schools - Arizona, Duke, Florida, Kansas, Louisville, Michigan State and Syracuse - have been ranked in every AP poll over the last two seasons.

UA was the nation's lone team to be ranked in the top 10 of every AP poll during the 2013-14 season.

#### WILDCATS NOT AFRAID TO HEAD AWAY FROM MCKALE

Since Sean Miller took over the reigns of the Arizona program in 2009-10, Arizona has compiled a 32-23 (.582) record in true road games, averaging 6.4 true road wins per season in his tenure.

UA's 32 total road wins are the most in the league over that span, and its 25 Pac-12 road victories are also the most in the league over the last five years.

#### **OVERALL TRUE ROAD WINS BY PAC-12 TEAMS SINCE 2009-10 (FINAL)**

١.	Arizona	32
2.	California	27
3.	Oregon	25
4.	Washington	23
5.	UCLA	22

#### TRUE ROAD WINS IN PAC-12 PLAY SINCE 2009-10 (FINAL)

١.	Arizona	25
2.	California	24
3.	Oregon	22
	UCLA	22
5.	Washington	20

#### ARIZONA NO STRANGER TO SUCCESS AGAINST MAJOR CONFERENCES UNDER MILLER

Arizona has played 23 non-conference games against teams from the other power conferences under head coach Sean Miller, going 14-9 (.609) in those contests. The Wildcats' best mark against another power league is its 7-0 mark against the ACC, including its win over Duke in the final of the 2013 NIT Season Tip-Off.

#### **UA UNDER MILLER VS. OTHER POWER CONFERENCES (FINAL)\***

Total	14-9	.609
vs. SEC	I-3	.250
vs. Big Ten	1-3	.250
vs. Big East	1-1	,500
vs. Big 12	4-2	.667
vs.ACC	7-0	1.000

<sup>\* -</sup> conference affiliation at time of game

#### **UA POSTS BEST START IN SCHOOL HISTORY**

The 2013-14 edition of the Wildcats posted the best start in the history of Arizona men's basketball with its 21-0 run to start the campaign. The Wildcats eclipsed the school's previous best start on Jan. 12 in a 73-53 win at USC.

UA has also been victorious in 27-consecutive regular-season non-conference games, a streak that started with an 85-73 win over Oakland on Dec. 20, 2011.

#### BEST STARTS, ARIZONA HISTORY

ı.	2013-14	21-0
2.	1931-32	16-0
3.	2012-13	14-0
4.	1987-88	12-0
5.	1914-15	9-0
	1921-22	9-0

#### WILDCATS ESTABLISH PROGRAM'S LONGEST WINNING STREAK

Having already established a new program standard for starts to a season, this year's Arizona squad also put a school-record winning streak in the history books at the outset of the 2013-14 campaign.

#### LONGEST WINNING STREAKS, ARIZONA HISTORY

Ι.	Nov. 8, 2013-Jan. 29, 2014	21 game
2.	Dec. 28, 1992-Feb. 27, 1993	19 games
	Dec. 28, 1997-Feb. 28, 1998	19 games
4.	Dec. 31, 1928-Feb. 14, 1929	17 games
5.	Dec. 4, 1931-Feb. 13, 1932	16 games

## ARIZONA MISC. STATS

#### TIMES LED ARIZONA IN SCORING (incl. ties)

Player	13-14	Career
Nick Johnson	21	32
Aaron Gordon	9	9
Brandon Ashley	5	8
T.J. McConnell	3	3
Rondae Hollis-Jefferson	2	2
Kaleb Tarczewski	2	2
Gabe York	2	2
Jordin Mayes	0	I

#### TIMES LED ARIZONA IN REBOUNDS (incl. ties)

Player	13-14	Career
Kaleb Tarczewski	H	23
Aaron Gordon	18	18
Brandon Ashley	3	14
Rondae Hollis-Jefferson	6	6
Nick Johnson	2	4
Gabe York	1	1

#### TIMES LED ARIZONA IN ASSISTS (incl. ties)

Player	13-14	Career
Nick Johnson	9	31
T.J. McConnell	31	31
Aaron Gordon	5	5
Jordin Mayes	0	4
Rondae Hollis-Jefferson	2	2
Gabe York	1	1

#### **TIMES LED ARIZONA IN STEALS (incl. ties)**

Player	13-14	Career
Nick Johnson	12	40
T.J. McConnell	22	22
Jordin Mayes	1	12
Brandon Áshley	4	9
Aaron Gordon	9	9
Rondae Hollis-Jefferson	6	6
Gabe York	3	4

#### TIMES LED ARIZONA IN BLOCKS (incl. ties)

Player	13-14	Career
Nick Johnson	10	28
Kaleb Tarczewski	13	23
Rondae Hollis-Jefferson	20	20
Aaron Gordon	18	18
Brandon Ashley	8	14
T.J. McConnell	5	5
Matt Korcheck	2	2
Gabe York	2	2
Jordin Mayes	0	I

#### **DOUBLE-FIGURE SCORING GAMES**

Player	13-14	Career
Nick Johnson	35	69
T.J. McConnell	16	52^
Aaron Gordon	28	28
Brandon Ashley	16	27
Kaleb Tarczewski	21	27
Rondae Hollis-Jefferson	18	18
Gabe York	11	H
Jordin Mayes	0	4
^ - 36 at Duquesne		

#### **DOUBLE-FIGURE REBOUNDING GAMES**

<u>Player</u>	13-14	<u>Career</u>
Aaron Gordon	11	- 11
Kaleb Tarczewski	4	8
Brandon Ashley	2	5
Rondae Hollis-Jefferson	2	2
T.J. McConnell	0	2^
Nick Johnson	1	1
Gabe York	1	1
^ - 2 at Duquesne		

#### **DOUBLE-FIGURE ASSIST GAMES**

Player	13-14	Career
T.J. McConnell	2	4^
^ - 2 at Duquesne		

#### DOUBLE-DOUBLES

Player	13-14	Career
Aaron Gordon	8	8
Brandon Ashley	2	4
Rondae Hollis-Jefferson	2	2
T.I. McConnell	0	2^
Kaleb Tarczewski	2	2
Nick Johnson	I	- 1
^ - 2 at Duquesne		

#### TRIPLE-DOUBLES

Player	13-14	Career
T.J. McConnell	0	1^

<sup>^ -</sup> I at Duquesne

#### THE LAST TIME...

60 percent shooting......

ARIZONA PLAYERS:	
40 or more points	
30 or more points	
5+ double-figure scorersGordon (18)/Hollis-Jef	ferson (18)/Johnson (17)/McConnell (12)/York (11) vs. Gonzaga (3/23/14)
Two or more 20+ scorers	Aaron Gordon (23)/Nick Johnson (20) at Colorado (2/22/14)
20 or more rebounds	22, Jordan Hill vs. UAB (11/18/08)
15-19 rebounds	
Seven or more offensive rebounds	7, Aaron Gordon vs. Utah (1/26/14)
Two 10+ rebounders	Kaleb Tarczewski (13)/Aaron Gordon (10) at Arizona State (2/14/14)
Made 10+ free throws	
	10,T.J. McConnell at Colorado (2/22/14)
Five or more steals	
Double-double	
	Tarczewski (13p/13r)/Aaron Gordon (13p/10r) at Arizona State (2/14/14)
ARIZONA TEAM:	
100 or more points	
·	71-39 vs. Utah (3/13/14)
•	
,	
,	70-64 vs. No. 13/11 San Diego State (3/27/14)
· ·	
•	86-84 vs. USC (3/6/10)
· ·	
•	
,	
,	
•	lan. 27, 2014
	4th (3/17/14)
'	2lst (3/18/13)
	,
OPPOSING PLAYERS:	
40 or more points	
•	
	21, Curtis Borchardt, Stanford (2/2/02)
	Eric Moreland (12)/Devon Collier (11), Oregon State (3/5/14)
	Frank Kaminsky, 28p/11r, Wisconsin (3/29/14)
	(3,2711)
OPPOSING TEAM:	
	105, California (3OT) (2/5/11)
·	
r* '''''	(J/2/107)

#### ARIZONA MISC. STATS CONT.

#### **20-POINT GAMES**

Player	13-14	Career
Nick Johnson	П	14
Aaron Gordon	3	3
T.J. McConnell	0	3^
Brandon Ashley	0	1
Gabe York ´	1	1
^ - 3 at Duquesne		

#### **30-POINT GAMES**

Player	13-14	Career

#### **OPENING TIPS**

Player	Taken	Won
Kaleb Tarczewski	35	20
Aaron Gordon	3	3

#### **ARIZONA'S FIRST SUB**

Player	13-14	Career
Jordin Mayes	I	50
Rondae Hollis-Jefferson	27	27
Gabe York	24	24
Brandon Ashley	0	12
Elliott Pitts	8	8
Nick Johnson	0	5
Matt Korcheck	I	1
Kaleb Tarczewski	1	1

#### DUNKS

Player	13-14	Career
Kaleb Tarczewski	53	78
Nick Johnson	30	68
Aaron Gordon	56	56
Rondae Hollis-Jefferson	28	28
Brandon Ashley	7	15
Gabe York '	4	5
Matt Korcheck	2	2
Total	180	-
Opponents	34	-

#### **CHARGES TAKEN**

Player	13-14	
T.J. McConnell	7	
Nick Johnson	4	
Elliott Pitts	4	
Aaron Gordon	3	
Rondae Hollis-Jefferson	3	
Gabe York	3	
Jordin Mayes	I	
Kaleb Tarczewski	I	
Total	26	
Opponents	22	

#### **THREE-POINT PLAYS**

Attempted	Successful
2	1
21	10
16	8
12	8
I	0
13	7
4	2
72	36
63	34
	2 21 16 12 1 13 4 <b>72</b>

#### ARIZONA WINS VS. LOSSES

Category	Wins	Losses
Points per game	74.4	63.0
Opponent points per game	57. <del>4</del>	66.4
Field goal percentage	.482	.389
Opponent field goal percentage	.374	.416
3FG percentage	.372	.306
Opponent 3FG percentage	.306	.405
Free throw percentage	.663	.622
Rebounds per game	37.7	41.1
Rebound margin	+7.3	+5.6
Assists per game	15.8	10.8
Turnovers per game	10.1	10.6
Turnover margin	+2.5	+0.0
Steals per game	5.9	5.6
Blocks per game	4.7	3.4

#### CAREEER RECORDS WATCH

**POINTS SCORED** 

22.	Ernie McCray (1958-60)	
23.	Kyle Fogg (2009-12)1,341	
24.	Nick Johnson 1,333	
25.	Frank Smith (1980-83)	
	EE-POINT FIELD GOALS	
8.	Khalid Reeves (1991-94)186	
9.	Miles Simon (1995-98) 176	
10.	Matt Muehlebach (1988-91)163	
NR.	Nick Johnson 144	
STE/	ALS	
8.	Damon Stoudamire (1992-95) 174	
9.	Nic Wise (2007-10)	
10.	Mike Bibby (1997-98)	
NR.	Nick Johnson137	
CAMES DI AVED		
GAM	IEC DI AVED	
	Kylo Fogg (2009 12)	
GAM I.	Kyle Fogg (2009-12)139	
I.	Kyle Fogg (2009-12)	
	Kyle Fogg (2009-12)       139         Solomon Hill (2010-13)       139         Jason Gardner (2000-03)       136	
1. 3.	Kyle Fogg (2009-12)       139         Solomon Hill (2010-13)       139         Jason Gardner (2000-03)       136         Jordin Mayes       136	
I.	Kyle Fogg (2009-12)       139         Solomon Hill (2010-13)       139         Jason Gardner (2000-03)       136         Jordin Mayes       136         Sean Elliott (1986-89)       133	
1. 3.	Kyle Fogg (2009-12)       139         Solomon Hill (2010-13)       139         Jason Gardner (2000-03)       136         Jordin Mayes       136	
1. 3. 5.	Kyle Fogg (2009-12)       139         Solomon Hill (2010-13)       139         Jason Gardner (2000-03)       136         Jordin Mayes       136         Sean Elliott (1986-89)       133         Anthony Cook (1986-89)       133         Channing Frye (2002-05)       133	
1. 3. 5.	Kyle Fogg (2009-12)       139         Solomon Hill (2010-13)       139         Jason Gardner (2000-03)       136         Jordin Mayes       136         Sean Elliott (1986-89)       133         Anthony Cook (1986-89)       133         Channing Frye (2002-05)       133	
<ol> <li>3.</li> <li>5.</li> <li>GAM 8.</li> </ol>	Kyle Fogg (2009-12)       139         Solomon Hill (2010-13)       139         Jason Gardner (2000-03)       136         Jordin Mayes       136         Sean Elliott (1986-89)       133         Anthony Cook (1986-89)       133         Channing Frye (2002-05)       133         IES STARTED         Salim Stoudamire (2002-05)       117	
1. 3. 5. <b>GAM</b> 8. 9.	Kyle Fogg (2009-12)       139         Solomon Hill (2010-13)       139         Jason Gardner (2000-03)       136         Jordin Mayes       136         Sean Elliott (1986-89)       133         Anthony Cook (1986-89)       133         Channing Frye (2002-05)       133         IES STARTED       Salim Stoudamire (2002-05)       117         Craig McMillan (1985-88)       109	
1. 3. 5. <b>GAM</b> 8. 9. 10.	Kyle Fogg (2009-12)       139         Solomon Hill (2010-13)       139         Jason Gardner (2000-03)       136         Jordin Mayes       136         Sean Elliott (1986-89)       133         Anthony Cook (1986-89)       133         Channing Frye (2002-05)       133         IES STARTED       3         Salim Stoudamire (2002-05)       117         Craig McMillan (1985-88)       109         Frank Smith (1980-83)       103	
1. 3. 5. <b>GAM</b> 8. 9.	Kyle Fogg (2009-12)       139         Solomon Hill (2010-13)       139         Jason Gardner (2000-03)       136         Jordin Mayes       136         Sean Elliott (1986-89)       133         Anthony Cook (1986-89)       133         Channing Frye (2002-05)       133         IES STARTED       Salim Stoudamire (2002-05)       117         Craig McMillan (1985-88)       109	
1. 3. 5. <b>GAM</b> 8. 9. 10.	Kyle Fogg (2009-12)       139         Solomon Hill (2010-13)       139         Jason Gardner (2000-03)       136         Jordin Mayes       136         Sean Elliott (1986-89)       133         Anthony Cook (1986-89)       133         Channing Frye (2002-05)       133         IES STARTED       3         Salim Stoudamire (2002-05)       117         Craig McMillan (1985-88)       109         Frank Smith (1980-83)       103	
1. 3. 5. <b>GAM</b> 8. 9. 10.	Kyle Fogg (2009-12)       139         Solomon Hill (2010-13)       139         Jason Gardner (2000-03)       136         Jordin Mayes       136         Sean Elliott (1986-89)       133         Anthony Cook (1986-89)       133         Channing Frye (2002-05)       133         IES STARTED       3         Salim Stoudamire (2002-05)       117         Craig McMillan (1985-88)       109         Frank Smith (1980-83)       103	

#### FRESHMAN RECORDS WATCH

#### **POINTS** Eric Money (1973)......492 Derrick Williams (2010) ......486 Chase Budinger (2007) ...... 484 Aaron Gordon......470 9. Mike Bibby (1997) ......458 FIELD GOALS Coniel Norman (1973) ......242 Eric Money (1973)......197 Aaron Gordon......189 3. Sean Elliott (1986) 187 Gilbert Arenas (2000) 187 FREE THROW ATTEMPTS

## 2. Jerryd Bayless (2008)......223 Michael Wright (1999).......182

4.	Aaron Gordon	180
5.	Sean Elliott (1986)	167
6.	Jason Gardner (2000)	166
7.	Bob Elliott (1974)	157
8.	Rondae Hollis-Jefferson	151
9.	Gilbert Arenas (2000)	148
тот	TAL REPOLINDS	

Ι.	Aaron Gordon	303
2.	Bob Elliott (1974)	278
3.	AI Fleming (1973)	257
4.	Michael Wright (1999)	254
5.	Derrick Williams (2010)	219
6.	Rondae Hollis-Jefferson	215
7.	Channing Frye (2002)	214
Ω	Kaleh Tarczewski (2013)	212

BLO	CKS	
3.	Ed Stokes (1990)	49
4.	Rondae Hollis-Jefferson	40
5.	Aaron Gordon	39
6.	Grant Jerrett (2013)	33
	• ` '	

#### MINUTES PLAYED

Ι.	Jason Gardner (2000)	244
2.	Aaron Gordon	187
3.	Mike Bibby (1997)	,110

#### ERECHMENIUMDER MILLER

יודו	
POIN	TS SCORED
1.	Derrick Williams (2010)486
2.	Aaron Gordon (2014)
3.	Rondae Hollis-Jefferson (2014)347
<b>4</b> .	Nick Johnson (2012)312
т.	TVICK JOHNSON (2012)
FIELD	GOALS
I.	Aaron Gordon (2014)189
2.	Derrick Williams (2010)
3.	Rondae Hollis-Jefferson (2014) 121
4.	Nick Johnson (2012)99
	. tiek <b>j</b> elinden ( <b>20</b> i <b>2</b> )
FREE	THROWS
I.	Derrick Williams (2010) 158
2.	Rondae Hollis-Jefferson (2014) 103
3.	Aaron Gordon (2014)76
4.	Nick Johnson (2012)74
	•
FREE	THROW ATTEMPTS
Ι.	Derrick Williams (2010)
2.	Aaron Gordon (2014)180
3.	Rondae Hollis-Jefferson (2014)151
TOTA	L REBOUNDS
I.	Aaron Gordon (2014)303
2.	Derrick Williams (2010)219
3.	Rondae Hollis-Jefferson (2014)215
4.	Kaleb Tarczewski (2013)212
	NSIVE REBOUNDS
Ι.	Aaron Gordon (2014)
2.	Rondae Hollis-Jefferson (2014) 83
3.	Kaleb Tarczewski (2013)73
DEFE	NSIVE REBOUNDS
I.	Aaron Gordon (2014)201
2.	Derrick Williams (2010)
3.	Kaleb Tarczewski (2013)
4.	Brandon Ashley (2013)
	Rondae Hollis-Jefferson (2014)132
ASSI	CTC
l.	Nick Johnson (2012)85
2.	
	Aaron Gordon (2014)
3.	Josiah Turner (2012)70
4.	Rondae Hollis-Jefferson (2014)55
5.	Solomon Hill (2010)52
BLOG	rks
I.	Rondae Hollis-Jefferson (2014)40
2.	Aaron Gordon (2014)
3.	Grant Jerrett (2013)
J.	Oranc jerrece (2013)

### SEASON RECORDS WATCH

#### **POINTS** Michael Dickerson (1997)......642 NR. Nick Johnson ......618 **FREE THROWS** NR. Nick Johnson ...... 146 REBOUNDS Joe Skaisgir (1962)...... Ben Davis (1996)......313 10. Aaron Gordon......303 **ASSISTS** 4. Mustafa Shakur (2007) ......215 Russell Brown (1980)......200 Ken Lofton (1989).....67

Reggie Geary (1996).....67 NR. T.J. McConnell......64

#### THEMILLERFILE

Date of Birth: Nov. 17, 1968 Hometown: Beaver Falls, Pa. Education: Pittsburgh '92 (B.A.) Wife: Amv

Children: Austin, Cameron, Braden

Hired at Arizona: April 7, 2009 Career Record: 249-95 (.724) Record at Arizona: 129-48 (.729) Pac-12 Record: 63-27 (.700)

Playing Experience: Pittsburgh, 1987-91

#### **Coaching Experience**

Wisconsin, assistant coach - 1992-93 Miami (Ohio), assistant coach - 1993-95 Pittsburgh, assistant coach - 1995-96 N.C. State, associate head coach - 1996-2001 Xavier, associate head coach - 2001-04 Xavier, head coach - 2004-09 Arizona, head coach - 2009-present

#### **Coaching Honors**

USBWA District IX Coach of the Year - 2014 NABC District 20 Coach of the Year - 2011, 2014 NABC District 10 Coach of the Year - 2008 Pac-12 Coach of the Year - 2014 Pac-10 Coach of the Year - 2011 Atlantic-10 Coach of the Year - 2008

#### MILLER'S CAREER RECORD

<u>Year</u>	W	L	Pct.	Postseason
Xavier				
2004-05	17	12	.586	
2005-06	21	Ш	.656	NCAA Ist Rd.
2006-07	25	9	.735	NCAA 2nd Rd.
2007-08	30	7	1 118.	NCAA Elite Eight
2008-09	27	8	.771	NCAA Sweet 16
Totals	120	47	.719	Four apps.
Arizona				
2009-10	16	15	.516	<u>-</u>
2010-11	30	8	.789 1	NCAA Elite Eight
2011-12	23	12	.657	NIT 1st Rd.
2012-13	27	8	.771	NCAA Sweet 16
2013-14	33	5	.868 1	NCAA Elite Eight
Totals	129	48	.729	Four apps.
Head Co	ach Tota	ıls		
Totals	249	95	.724	Eight apps.



# SEAN MILLER

## **HEAD COACH** 5TH SEASON (PITTSBURGH '92)

Now in year five at the helm of the University of Arizona men's basketball program, Sean Miller has recent history to show that his multifaceted approach to building a program has paid lasting dividends in Tucson. The facts certainly justify the assertion:

His 96 wins in his first four years are more than any UA coach and more than any other current Pac-12 coach in his first four seasons in the league. Arizona is averaging 24 wins per season under Miller, an improvement over the average of 20.0 victories per year in the four seasons before his arrival.

Arizona has compiled a 48-24 (.667) league record in Miller's first four seasons in the Pac-12. Not only does that record tie for the best in the Pac-12 in that span, but since the conference expanded to 10 teams in 1978-79, Miller is one of only two coaches to win 48 conference games in his first four seasons in the league, joining UCLA's Steve Lavin, who went 49-23 (.681) from 1996-2000.

No Pac-12 team has more road wins in conference than Arizona's 19 since Miller took the reins of the program.

After allowing 72.0 points per game in 2009-10, UA has yielded fewer than 70 points on average in each of the last three seasons: 67.9 in 2010-11, 62.7 in 2011-12 and 63.6 in 2012-13. The Wildcats have held opponents to 60 points or less on 40 occasions during Miller's tenure.

UA has been one of the nation's top teams at defending the three-point line under Miller's guidance, allowing opponents to shoot just .312 from long range in that time. In 2010-11 and 2011-12, Arizona opponents shot just a combined .289 from the arc.

Arizona's climb back to the elite level of college basketball began on April 7, 2009, when Sean Miller was named just the program's sixth appointed head coach in the last 87 years. In the time since that announcement, Miller has given the Wildcats the stability, confidence, focus and guidance of a leader who's found success everywhere he's been.

## PAG-12 AND NCAA STATISTICAL CHAMPIONS UNDER

# 2010-11 Pac-12 field goal percentage, all games (.469) Pac-12 three-point field goal percentage, all games (.397) Pac-12 three-point field goal percentage, conference only (.409) Pac-12 three-point field goal percentage, conference only (.409) Pac-12 three-point field goal percentage defense, all games (.293) Pac-12 tree-point field goal percentage defense, conference only (.265) Pac-12 free throw percentage, all games (.746) Pac-12 rebounding defense, all games (30.7) Pac-12 rebounding defense, conference only (31.2) Pac-12 defensive rebound percentage, conference only (.729) Derrick Williams - Pac-12 three-point field goal percentage, all games (.568)

## Pac-12 field goal percentage defense, conference only (.408) Pac-12 three-point field goal percentage defense, all games (.285) Pac-12 three-point field goal percentage defense, conference only (.281) Pac-12 three-point field goal percentage defense, conference only (.281) Pac-12 three-point field goals per game, all games (7.4) Brendon Lavender - Pac-12 three-point field goal percentage, all games (.487) Brendon Lavender - Pac-12 three-point field goal percentage, conference only (.500) Jesse Perry - Pac-12 offensive rebounds per game, conference only (2.83)

# Pac-12 scoring margin, all games (+9.8) Pac-12 scoring margin, an garnes (72.0) Pac-12 storing margin, conference only (+5.0) Pac-12 three-point field goal percentage, all games (.371) Pac-12 three-point field goals per game, all games (7.7) Pac-12 rebounding defense, all games (30.0) Pac-12 rebounding margin, all games (+6.3) Pac-12 defensive rebound percentage, all games (.733)

Pac-12 defensive rebound percentage, conference only (.731 Mark Lyons - Pac-12 free throw percentage, all games (.856)

#### 2013-14

Pac-12 scoring defense, all games (58.6)
Pac-12 scoring defense, conference only (60.2) Pac-12 scoring margin, all games (+14.3)
Pac-12 scoring margin, conference only (+11.3)
Pac-12 field goal percentage defense, all games (.380) Pac-12 field goal percentage defense, conference only (.395) Pac-12 rebounding offense, all games (38.1) Pac-12 rebounding offense, conference only (37.9) Pac-12 rebounding defense, all games (31.1) Pac-12 rebounding margin, all games (+7.1) Pac-12 rebounding margin, conference only (+5.2) Pac-12 offensive rebounds, all games (12.2) Pac-12 offensive rebounds, conference only (12.6) Pac-12 defensive rebound percentage, conference only (.742) Pac-12 offensive rebound percentage, all games (.364) Pac-12 offensive rebound percentage, conference only (.353) T.J. McConnell - Pac-12 assist-to-turnover ratio, all games (3.0)
T.J. McConnell - Pac-12 assist-to-turnover ratio, conference only (2.8) Kaleb Tarczewski - Pac-12 field goal percentage, conference only (.581)

#### MILLERVS ALL OPPONENTS 0-I 1-0 <u>American</u> 8-4 Arizona State Auburn 2-0 Ball State 1-0 2-0 <u>Belmont</u> Bethune-Cookman 1-0 Brigham Young 1-2 1-0 Bryant Bucknell 0-2 Butler 0-I 5-3 California 1-0 Cal Poly Cal State Fullerton 1-0 Charleston Southern 1-0 **Charlotte** 5-I Cincinnati 3-2 Clemson 2-0 Coastal Carolina 1-0 Colorado 7-3 Connecticut 0-1 Coppin State 2-0 Creighton 1-3 **Dayton** 9-3 Delaware State 1-0 Detroit 1-0 Drexel 1-0 Duke 2-1 5-2 Duquesne East Tennessee State 1-0 1-0 Eastern Illinois 1-0 Eastern Kentucky Fairleigh Dickinson 1-0 1-1 <u>Florida</u> Florida A&M 1-0 <u>Fordham</u> 6-I George Washington 6-1 Georgia 1-0 1-2 **Gonzaga** Harvard 1-0 <u>Idaho State</u> 1-0 Illinois 1-1 <u>Indiana</u> 1-0 <u>IPFW</u> 2-0 Iowa State 1-0 0-I Kansas Kansas State 2-0 Kent State 1-0 <u>LaSalle</u> 5-2 **Lehigh** 1-0 Lipscomb 1-0 Long Beach State 2-0 Louisiana State 1-0 Louisiana Tech 1-0 Marshall 1-0 Massachusetts 4-2 Memphis 2-0 Miami (Fla.) 2-0 Miami (Ohio) 3-2 Michigan 1-0 Mississippi State 0-2 Missouri 1-0 New Mexico State 3-0 2-0 North Carolina State Northern Arizona 5-0 Northern Colorado 1-0 Oakland 3-0 Ohio 1-0 Ohio State 0-2 Oklahoma 1-1 Oral Roberts 1-0 Oregon 5-3 Oregon State 7-3 **Pittsburgh** 0- I 1-0 Portland State

<u> </u>	
Purdue	2-0
Rhode Island	6-I
Rice	2-0
Richmond	<u>5-1</u>
Robert Morris	2-0
St. Bonaventure	5-0
St. John's	1-0
Saint Joseph's	5-6
Saint Louis	4-3
San Diego State	3-2
Santa Clara	1-0
Southeast Missouri State	1-0
Southern	2-0
Southern Mississippi	1-0
Stanford	8-0
Temple	2-4
<u>Tennessee</u>	0-2
Texas	1-0
Texas-El Paso	1-0
Texas Tech	2-0
Troy	1-0
Toledo	1-0
UCLA	6-8
UNLV	1-1
USC	7-3
<b>Utah</b>	7-0
<u>Valparaiso</u>	1-0
Villanova	1-0
Virginia	2-0
Virginia Commonwealth	1-0
Virginia Tech	1-0
Washington	5-5
Washington State	7-2
Weber State	1-0
West Virginia	1-0
Western Carolina	1-0
Wisconsin	1-2

## NBA DRAFT PICKS UNDER MILLER

#### 2009

Derrick Brown, 40th overall to Charlotte

#### 20 I I

Derrick Williams, 2nd overall to Minnesota

#### 201

Solomon Hill, 23rd overall to Indiana

Grant Jerrett, 40th overall to Oklahoma City (via Portland)

## ALL-AMERICANS UNDER MILUER

#### 2011

Derrick Williams, 1st (Wooden)/2nd (AP, USBWA, NABC, Sporting News)

#### 2013

Nick Johnson, 1st (Sporting News, NABC, USBWA, Wooden)/2nd (AP)

Aaron Gordon, 3rd (Sporting News)

# ARIZONAYS HOME REGORD UNDER MILLER

Season	Overall	Pac-12
2009-10	11-5	6-3
2010-11	17-0	9-0
2011-12	14-4	7-2
2012-13	14-2	7-2
2013-14	18-0	9-0
Total	74-11	38-7
	(.871)	(.844)

# MILLER ON WAYS COACHING WINS LIST

5.	Sean Miller (2009-present)	129
4.	Bruce Larson (1961-72)	136
3.	Fred Snowden (1972-82)	167
2.	Fred Enke (1925-61)	509
Ι.	Lute Olson (1983-2007)	589

## WA GOACHES AVERAGE WINS PERSEASON

١.	Lute Olson (1983-2007)	24.5
2.	Sean Miller (2009-present)	24.0
3.	Fred Snowden (1972-82)	16.7
4.	Fred Enke (1925-61)	14.1
5.	Bruce Larson (1961-72)	12.4

(Minimum four seasons at Arizona)



# **#20 JORDIN MAYES**

## SENIOR // GUARD // 6-3 // 190 LOS ANGELES, CALIF. (WESTCHESTER)

#### As a Senior (2013-14)

Scored four points and recorded a rebound against Wisconsin in the Elite Eight ... Handed out an assist in the Sweet 16 win over San Diego State ... Had an assist in the win over Weber State in the second round of the NCAA Tournament ... Scored six points, grabbed two rebounds and had an assist in the win over Colorado in the Pac-12 Tournament semis ... Put up six points and a rebound in the win over Utah in the Pac-12 Tournament quarters ... Had an assist and a steal in the win at Oregon State ... Started and played a season-high 15 minutes in the Senior Night win over Stanford as Arizona clinched the Pac-12 regular-season title ... Grabbed two rebounds in the home win over California ... Tallied two points, three assists and

two steals in the win at Colorado ... Had an assist and a steal in the win at Utah ... Sparked UA with a season-high nine points off the bench, making a career-high six free throws, in the home win over Oregon State ... Scored two points in the home win over Colorado ... Passed out an assist in the home win over Arizona State ... Had a rebound and an assist in the win at UCLA ... Recorded four points and four rebounds in the home win over Washington State ... Had five points, two boards and two assists in the home win over Northern Arizona ... Saw nine minutes of action in the home win over Southern ... Played two minutes in the win at No. 25 Michigan ... Tallied a rebound and an assist in the home win over Texas Tech ... Recorded a steal in the win over No. 6/5 Duke in the NIT Season Tip-Off championship game ... Had a steal in the win over Drexel in the NIT semifinals ... Posted two rebounds and two assists in the NIT Season Tip-Off win over Fairleigh Dickinson ... Had a steal in the road win over San Diego State ... Knocked down 3-of-4 shots from the floor as part of a six-point night in the win over Long Beach State ... Had an assist in the home win over Cal Poly.

#### **MAYES' CAREER HIGHS**

5 vs. Colorado (3/9/12)
3x, last vs. Washington State (1/2/14)
5 vs. Colorado (3/9/12)
6, 2x, last vs. Duquesne (11/9/11)
10 vs. Duquesne (11/9/11)
4, 2x, last vs. Duquesne (11/9/11)
7 vs. Duquesne (11/9/11)
6 vs. Oregon State (2/9/14)
6 vs. Oregon State (2/9/14)
4 vs. Idaho State (11/14/10)
3, 2x, last at Texas Tech (12/1/12)
27 vs. Duquesne (11/9/11)

#### **MAYES' 2013-14 SEASON HIGHS**

Points	9 vs. Oregon State (2/9/14)
Total Rebounds	4 vs. Washington State (1/2/14)
Offensive Rebs	2 vs. Washington State (1/2/14)
Defensive Rebs	2, 3x, last vs. Colorado (3/14/14)
Field Goals	3, 2x, last vs. Utah (3/13/14)
Field Goal Att	5 vs. Utah (3/13/14)
3-Point Field Goals	1, 3x, last vs. Colorado (3/14/14)
3-Point Field Goal Att	3 vs. Colorado (3/14/14)
Free Throws	6 vs. Oregon State (2/9/14)
Free Throw Att	6 vs. Oregon State (2/9/14)
Assists	3 at Colorado (2/22/14)
Blocks	
	2 at Colorado (2/22/14)
Minutes	15 vs. Stanford (3/2/14)

#### **2013-14 GAME-BY-GAME**

Opponent	Min.	FG-A	Pct.	3FG-A	Pct.	FT-A	Pct.	RB	PF	Α	TO	В	<u>S</u>	PTS
Cal Poly	4	0- I	.000	0- I	.000	0-0	.000	0	0	- 1	3	0	0	0
Long Béach State	14	3-4	.750	0-1	.000	0-0	.000	0	3	- 1	- 1	0	0	6
at San Diego State	5	0- I	.000	0-0	.000	0-0	.000	0	0	0	0	0	- 1	0
Fairleigh Dickinson	- 11	0-4	.000	0- I	.000	0-0	.000	2	0	2	- 1	0	0	0
Rhode Island	2	0-0	.000	0-0	.000	0-0	.000	0	- 1	0	- 1	0	0	0
vs. Drexel	4	0-0	.000	0-0	.000	0-0	.000	0	- 1	0	0	0	- 1	0
vs. Duke	4	0- I	.000	0-0	.000	0-0	.000	0	0	0	- 1	0	- 1	0
Texas Tech	6	0-0	.000	0-0	.000	0-0	.000	- 1	- 1	- 1	0	0	0	0
UNLV	3	0- I	.000	0-0	.000	0-0	.000	0	- 1	0	0	0	0	0
New Mexico State	3	0-I	.000	0-0	.000	0-0	.000	0	- 1	0	0	0	0	0
at Michigan	2	0-0	.000	0-0	.000	0-0	.000	0	0	0	0	0	0	0
Southern	9	0-2	.000	0-0	.000	0-0	.000	0	0	0	0	0	0	0
Northern Arizona	9	1-2	.500	0-0	.000	3-4	.750	2	0	2	0	0	- 1	5
Washington State	10	1-2	.500	1-2	.500	1-2	.500	4	- 1		0	0	0	4
Washington		DNP												
at UCLĂ	3	0- I	.000	0- I	.000	0-0	.000	- 1	- 1	- 1	0	0	0	0
at USC	- 1	0-0	.000	0-0	.000	0-0	.000	0	0	0	0	0	0	0
Arizona State	4	0-2	.000	0-0	.000	0-0	.000	0	2	- 1	0	0	0	0
Colorado	2	1-2	.500	0-0	.000	0-I	.000	0	0	0	0	0	0	2
Utah		DNP												
at Stanford	- 1	0- I	.000	0-0	.000	0-0	.000	0	0	0	- 1	0	0	0
at California		DNP												
Oregon		DNP												
Oregon State	5	1-2	.500	1-2	.500	6-6	1.000		- 1	0	0	0	0	9
at Arizona State	2	0-0	.000	0-0	.000	0-0	.000	0	0	0	0	0	0	0
at Utah	5	0- I	.000	0-0	.000	0-0	.000	0	0	- 1	0	0	- 1	0
at Colorado	7	1-1	1.000	0-0	.000	0-0	.000	0	- 1	3	0	0	2	2
California	5	0-0	.000	0-0	.000	0-2	.000	2	- 1	0	0	0	0	0
Stanford*	15	0-2	.000	0-2	.000	0-0	.000	0	- 1	0	- 1	0	0	0
at Oregon State	2	0-I	.000	0-0	.000	0-0	.000	0	0	- 1	- 1	0	- 1	0
at Oregon	3	0- I	.000	0-0	.000	0-0	.000	0	- 1	0	0	0	- 1	0
vs. Utaĥ	13	3-5	.600	0-2	.000	0-0	.000		0	0	ı	0	0	6
vs. Colorado	10	2-4	.500	1-3	.333	1-2	.500	2	- 1	- 1	0	0	0	6
vs. UCLA	3	0-0	.000	0-0	.000	0-0	.000	0	0	0	0	0	0	0
vs.Weber State	7	0-0	.000	0-0	.000	0-0	.000	0	- 1		ı	0	0	0
vs. Gonzaga	9	0-I	.000	0-0	.000	0-0	.000	0	2	0	0	0	0	0
vs. San Diego State	7	0-0	.000	0-0	.000	0-0	.000	0	0	- 1	0	0	0	0
vs.Wisconsin	5	2-2	1.000	0-0	.000	0-0	.000	- 1	2	0	- 1	0	0	5

<sup>\* -</sup> Game started

#### **CAREER STATS**

					3-Point Rebs													
Year	G-S	Min/Avg	FG-FGA	Pct	FG-FGA	Pct	FT-FTA	Pct	0	D	Tot	AVG	AST	то	BLK	STL	PF-D	PTS/AVG
2010-11	38-0	543/14.3	67-152	.441	39-86	.453	14-28	.500	6	28	34	0.9	47	29	0	12	41-0	187/4.9
2011-12	29-16	512/17.7	46-131	.351	20-69	.290	24-3 I	.774	8	38	46	1.6	31	28	2	26	44-0	136/4.7
2012-13	35-0	414/11.8	33-93	.355	16-52	.308	15-20	.750	5	23	28	0.8	33	27	- 1	17	37-0	97/2.8
2013-14	34-I	195/5.7	15-45	.333	3-15	.200	11-17	.647	5	12	17	0.5	18	13	0	9	23-0	44/1.3
TOTAL	134-17	1444/12 2	161-421	383	78_222	351	64-06	667	24	101	125	0.0	129	97	3	6.4	145-0	161/3 1

					3-Point				R	ebs								
<b>Y</b> ear	G-S	Min/Avg	FG-FGA	Pct	FG-FGA	Pct	FT-FTA	Pct	0	D	Tot	AVG	AST	то	BLK	STL	PF-D	PTS/AVG
2010-11	18-0	246/13.7	24-66	.364	13-35	.371	4-9	.444	2	14	16	0.9	13	12	0	5	18-0	65/3.6
2011-12	12-1	182/15.2	13-41	.317	3-19	.158	8-10	.800	2	12	14	1.2	17	- 11	0	12	15-0	37/3.I
2012-13	18-0	182/10.1	12-38	.316	5-23	.217	5-9	.556	2	11	13	0.7	12	7	1	6	13-0	34/1.9
2013-14	14-1	65/4.6	4-16	.250	2-7	.286	7-11	.636	2	6	8	0.6	8	3	0	5	9-0	17/1.2
TOTAL	62-2	675/10.9	53-161	.329	23-84	.274	24-39	.615	8	43	51	0.8	50	33	- 1	28	55-0	153/2.5



# **#52 CHRIS JOHNSON**

## JUNIOR // FORWARD // 6-6 // 215 GILBERT, ARIZ. (CAL STATE SAN BERNARDINO)

REG-A Pct

#### As a Junior (2013-14)

Knocked down a three-pointer in the win over Utah in the Pac-12 Tournament quarters ... Played a minute in the home win over California ... Logged one minute of action in the home win over Oregon State ... Made his UA debut in the home win over Arizona State, scoring one point in two minutes of action.

#### **JOHNSON'S CAREER HIGHS**

#### **2013-14 GAME-BY-GAME**

Points	3 vs. Utah (3/13/14)	Opponent	Min.	FG-A	Pct.	3FG-A	Pct.	FT-A	Pct.	RB	PF	Α_	то	В	<u>S P</u>	<u>'TS</u>
		Cal Poly Long Beach State		DNP DNP												
		at San Diego State		DNP												
		Fairleigh Dickinson		DNP												
		Rhode Island		DNP												
Field Goals		vs. Drexel vs. Duke		DNP DNP												
Field Goal Att	I vs. Utah (3/13/14)	vs. Duke Texas Tech		DNP												
3-Point Field Goals	I vs. Utah (3/13/14)	UNLV		DNP												
	I vs. Utah (3/13/14)	New Mexico State		DNP												
Free Throws		at Michigan		DNP												
	2 vs. Arizona State (1/16/14)	Southern Northern Arizona		DNP DNP												
		Washington State		DNP												
		Washington		DNP												
		at UCLĀ		DNP												
		at USC Arizona State	2	DNP 0-0	.000	0-0	.000	1-2	.500	٥	٥	٥	٥	٥	٥	
Minutes		Colorado		DNP	.000	0-0	.000	1-2	.500	U	U	U	U	U	U	'
IOHNSON'S 2013-	-14 SEASON HIGHS	Utah		DNP												
<u> </u>	14 SEASON IIIGIIS	at Stanford		DNP												
Points	3 vs. Utah (3/13/14)	at California Oregon		DNP DNP												
		Oregon State	- 1	0-0	.000	0-0	.000	0-0	.000	0	0	0	0	0	0	0
		at Arizona State		DNP												
		at Utah		DNP												
	I vs. Utah (3/13/14)	at Colorado California	- 1	DNP 0-0	.000	0-0	.000	0-0	.000	٥	٥	٥	٥	٥	٥	٥
		Stanford	'	DNP	.000	0-0	.000	0-0	.000	U	U	U	U	U	U	U
Field Goal Att		at Oregon State		DNP												
	vs. Utah (3/13/14)	at Oregon	_	DNP						_	_	_	_	_	_	_
	I vs. Utah (3/13/14)	vs. Utah vs. Colorado	2	I-I DNP	1.000	1-1	1.000	0-0	.000	0	0	0	0	0	0	3
		vs. UCLA		DNP												
Free Throw Att	2 vs. Arizona State (1/16/14)	vs.Weber State		DNP												
Assists		vs. Gonzaga		DNP												
Blocks		vs. San Diego State vs. Wisconsin		DNP DNP												
		vs. vvisconsin		אוער												
		* - Game started														
: ::::utc3	2, 21, 1ast vs. Otali (3/13/17)															

#### **CAREER STATS**

					3-Point				Re	ebs								
Year	G-S	Min/Avg	FG-FGA	Pct	FG-FGA	Pct	FT-FTA	Pct	0	D	Tot	AVG	AST	TO	BLK	STL	PF-D	PTS/AVG
2013-14	4-0	6/1.5	1-1	1.000	1-1	1.000	1-2	.500	0	0	0	0.0	0	0	0	0	0-0	4/1.0
TOTAL	4-0	6/1.5	1-1	1.000	1-1	1.000	1-2	.500	0	0	0	0.0	0	0	0	0	0-0	4/1.0

#### **PAC-12 CAREER STATS**

					3-Foint				- R	ebs								
<b>Y</b> ear	G-S	Min/Avg	FG-FGA	Pct	FG-FGA	Pct	FT-FTA	Pct	0	D	Tot	AVG	AST	то	BLK	STL	PF-D	PTS/AVG
2013-14	3-0	4/1.3	0-0	.000	0-0	.000	1-2	.500	0	0	0	0.0	0	0	0	0	0-0	1/0.3
TOTAL	3-0	4/1.3	0-0	.000	0-0	.000	1-2	.500	0	0	0	0.0	0	0	0	0	0-0	1/0.3

D - L -

2 Dai: 4



# **#13 NICK JOHNSON**

## JUNIOR // GUARD // 6-3 // 200 GILBERT, ARIZ. (FINDLAY PREP)

As a Junior (2013-14)

First-team Sporting News All-American ... First-team NABC All-American ... First-team Wooden Award All-American ... Second-team AP All-American ... USBWA District IX Player of the Year ... USBWA All-District IX ... First-team NABC All-District 20 ... Pac-12 Player of the Year ... First-team NABC All-District 20 ... Pac-12 Player of the Year ... First-team NABC All-District 20 ... Pac-12 Player of the Year ... First-team NABC All-District 20 ... Pac-12 Player of the Week (12-2-13) ... Nowoden Award finalist ... Wooden Award Midseason Top-0ff All-Tournament Team ... Pac-12 Player of the Week (12-2-13) ... Wooden Award finalist ... Wooden Award Midseason Top-05. Naismith Trophy finalist ... Naismith Trophy semifinalist ... Naismith Trophy Midseason 30 ... Robertson Trophy finalist ... Robertson Trophy midseason watch list ... NABC Good Works Team nominee ... Led UA with 16 points and three assists to go along with four rebounds against Wisconsin in the Elite Eight ... Knocked down 10-0f-10 free throws en route to a 15-point, eight-rebound night in the

Sweet 16 win over San Diego State ... Scored 17 points, grabbed five rebounds, handed out five assists, tied his career high with four blocks and picked up three steals in the win over Gonzaga in the third round of the NCAA Tournament ... Knocked down 4-of-6 shots from deep on his way to 18 points in the win over Weber State in the second round of the NCAA Tournament ... Netted a game-high 12 points, grabbed five rebounds and blocked three shots against UCLA in the Pac-12 Tournament finals ... Scored a game-high 16 points, grabbed four rebounds and passed out four assists in the win over Colorado in the Pac-12 Tournament semis ... Scored a game-high 14 points and fave rebounds at Oregon ... Willed UA to victory at Oregon State, scoring a career-high 25 points, grabbing six rebounds, handing out four assists and picking up three steals ... Had 11 points and five rebounds at Oregon ... Willed UA to victory at Oregon State, scoring a career-high 25 points, grabbing six rebounds, handing out four assists and picking up three steals ... Had 11 points and five rebounds at Oregon ... Willed UA to victory at Oregon State, scoring a career-high 25 points, grabbing six rebounds and five assists in the home win over California ... Ripped off 20 points, six assists and five rebounds in the win at Colorado ... Shared game-high honors with 15 points in the win at Uah ... Had 14 points and nine rebounds at Arizona State ... Finished with 10 points, three assists and two steals in the home win over Oregon ... Scored 16 points, including the go-ahead three-pointer with 51 seconds left, and dealt out four assists in the win at Stanford ... Ripped off a game-high 22 points in a career-high 38 minutes in the home win over Utah ... Scored 18 points to pace the Wildcast to the home win over Colorado ... Tallied a team-high 17 points and became the 48th member of Arizona's 1,000-point club in the home win over Arizona State ... Scored 16 points and four rebounds in the win at USC ... Notched 22 points and four rebounds in the win at

#### **JOHNSON'S CAREER HIGHS**

#### 

#### **JOHNSON'S 2013-14 SEASON HIGHS**

Points	25 at Oregon State (3/5/14)
Total Rebounds	10 vs. Rhode Island (11/19/13)
Offensive Rebs	3, 2x, last vs. UCLA (3/15/14)
Defensive Rebs	9, 2x, last at Arizona State (2/14/14)
Field Goals	9, 3x, last vs. UCLA (3/15/14)
Field Goal Att	20, 2x, last vs. UCLA (3/15/14)
3-Point Field Goals	4, 2x, last vs. Weber State (3/21/14)
3-Point Field Goal Att.	9 vs. UNLV (12/7/13)
Free Throws	10 vs. San Diego State (3/27/14)
Free Throw Att	11, 2x, last vs. Oregon (2/6/14)
Assists	6, 2x, last at Colorado (2/22/14)
Blocks	4 vs. Gonzaga (3/23/14)
Steals	5 at USC (1/12/14)
Minutes	45 at Arizona State (2/14/14)

#### **2013-14 GAME-BY-GAME**

Opponent	Min.	FG-A	Pct.	3FG-A	Pct.	FT-A	Pct.	RB	PF	Α	то	В		PTS
Cal Poly*	34	5-7	.714	1-2	.500	0-0	.000	2	- 1	2	- 1	0	0	- 11
Long Beach State*	25	5-10	.500	0-2	.000	4-4	1.000	5	0	0	3	- 1	0	14
at San Diego State*	31	8-15	.533	1-6	.167	6-8	.750	4	4	- 1	2	2	0	23
Fairleigh Dickinson*	20	5-7	.714	3-4	.750	3-4	.750	3	0	2	- 1	3	2	16
Rhode Island*	26	7-12	.583	2-4	.500	4-4	1.000	10	2	6	2	0	- 1	20
vs. Drexel*	36	5-12	.417	1-6	.167	9-10	.900	5	2	4	2	0	0	20
vs. Duke*	31	4-10	.400	2-6	.333	5-7	.714	2	3	3	4	2	2	15
Texas Tech*	31	5-9	.556	4-6	.667	4-6	.667		- 1	- 1	2	0	0	18
UNLV*	37	4-15	.267	2-9	.222	2-2	1.000	5	- 1	- 1	5	0	2	12
New Mexico State*	25	4-7	.571	0-0	.000	0-0	.000		5	4	2	- 1	0	8
at Michigan*	36	3-9	.333	2-4	.500	6-6	1.000	5	- 1	4	- 1	0	- 1	14
Southern*	34	4-8	.500	0- I	.000	9-11	.818	4	0	2	0	0	0	17
Northern Arizona*	31	7-10	.700	3-5	.600	3-4	.750		- 1	2	0	0	- 1	20
Washington State*	24	2-9	.222	1-3	.333	3-5	.600	2	2	- 1	2	- 1	3	8
Washington*	36	8-18	.444	1-5	.200	7-8	.875	4	- 1	4	3	0	2	24
at UCLĂ*	35	9-15	.600	3-7	.429	1-2	.500	4	- 1	2	3	0	- 1	22
at USC*	35	6-13	.462	3-7	.429	0-0	.000	2	- 1	3	0	0	5	15
Arizona State*	27	6-9	.667	3-5	.600	2-2	1.000	2	4	2	Ĺ	2	0	17
Colorado*	33	7-14	.500	0-3	.000	4-6	.667	3	2	3	2	- 1	0	18
Utah*	38	9-18	.500	1-4	.250	3-5	.600	4	2	2	3	0	- 1	22
at Stanford*	33	4-9	.444	3-4	.750	5-9	.556	5	3	4	0	- 1	- 1	16
at California*	35	1-14	.071	0-5	.000	2-2	1.000	8	4	- 1	5	0	2	4
Oregon*	39	5-16	.313	0-5	.000	8-11	.727	2	2	5	0	0	2	18
Oregon State*	28	4-10	.400	0-2	.000	2-2	1.000	2	4	3	- 1	0	2	10
at Arizona State*	45	5-20	.250	1-6	.167	3-6	.500	9	3	3	3	0	2	14
at Utah*	38	4-10	.400	1-2	.500	6-7	.857	2	- 1	0	- 1	0	0	15
at Colorado*	34	8-15	.533	1-5	.200	3-4	.750	5	- 1	6	- 1	0	- 1	20
California*	31	7-14	.500	2-4	.500	6-8	.750	7	2	5	0	- 1	- 1	22
Stanford*	33	3-13	.231	2-4	.500	3-4	.750	3	0	4	2	- 1	0	- 11
at Oregon State*	33	8-18	.444	3-6	.500	6-9	.667	6	3	4	- 1	0	3	25
at Oregon*	32	4-12	.333	1-3	.333	2-2	1.000	5	4	2	2	- 1	- 1	- 11
vs. Utah*	26	4-6	.667	2-3	.667	4-4	1.000	3	2	3	2	- 1	0	14
vs. Colorado*	34	5-12	.417	2-5	.400	4-4	1.000	4	- 1	4	- 1	0	Ĺ	16
vs. UCLA*	39	9-20	.450	3-8	.375	1-3	.333	5	4	2	- 1	3	- 1	22
vs. Weber State*	34	6-12	.500	4-6	.667	2-2	1.000	2	3	- 1	2	0	- 1	18
vs. Gonzaga*	34	7-17	.412	2-4	.500	Ī-2	.500	5	2	5	Ī	4	3	ĺŽ.
vs. San Diego State*		2-12	.167	1-5	.200	10-10	1.000	8	Ī	3	- 1	0	Ĭ	15
vs.Wisconsin*	43	6-17	.353	1-3	.333	3-4	.750	4	2	3	- 1	Ō	0	16

k - Game started

#### **CAREER STATS**

					3-Point				R	ebs								
<b>Y</b> ear	G-S	Min/Avg	FG-FGA	Pct	FG-FGA	Pct	FT-FTA	Pct	0	D	Tot	AVG	AST	TO	BLK	STL	PF-D	PTS/AVG
2011-12	35-28	983/28.Ĭ	99-268	.369	40-125	.320	74-109	.679	19	95	114	3.3	85	67	19	26	79-3	312/8.9
2012-13	35-35	1099/31.4	137-306	.448	42-107	.393	87-122	.713	14	113	127	3.6	112	66	20	68	65-I	403/11.5
2013-14	38-38	1255/33.0	205-474	.432	62-169	.367	146-187	.781	31	123	154	4.1	107	64	25	43	76-I	618/16.3
TOTAL	108-101	3337/30.9	441-1048	.421	144-401	.359	307-418	.734	64	331	395	3.7	304	197	64	137	220-5	1333/12.3

					3-Point				R	ebs								
Year	G-S	Min/Avg	FG-FGA	Pct	FG-FGA	Pct	FT-FTA	Pct	0	D	Tot	AVG	AST	TO	BLK	STL	PF-D	PTS/AVG
2011-12	18-17	506/28.Ĭ	48-135	.356	22-65	.338	37-56	.661	15	57	72	4.0	38	37	8	13	46-2	155/8.6
2012-13	18-18	578/32.I	67-161	.416	17-54	.315	44-65	.677	9	56	65	3.6	59	32	15	32	37-I	195/10.8
2013-14	18-18	609/33.8	100-247	.405	26-80	.325	66-92	.717	17	58	75	4.2	54	30	8	27	40-0	292/16.2
TOTAL	54-53	1693/31.4	215-543	.396	65-199	.327	147-213	.690	41	171	212	3.9	151	99	31	72	123-3	642/11.9



# **#31 MATT KORCHECK**

# JUNIOR // FORWARD // 6-10 // 230 TUCSON, ARIZ. (COCHISE COLLEGE)

#### As a Junior (2013-14)

Had two points and two boards in the win over Gonzaga in the third round of the NCAA Tournament ... Grabbed a rebound in the win over Weber State in the second round of the NCAA Tournament ... Pulled down a rebound in the win over Colorado in the Pac-12 Tournament semis ... Had a career-high four rebounds in the win over Utah in the Pac-12 Tournament quarters ... Had a rebound at Oregon ... Finished with two points and two boards in the home win over Stanford as UA clinched the regular-season Pac-12 title ... Had two points, a rebound and a block in the home win over California ... Put up two points and two boards in the win at Colorado ... Chipped in two points and a block in the win at Utah ... Had a steal at

Arizona State ... Posted two points and two rebounds in the home win over Oregon State ... Played one minute at Cal ... Tallied two points, a rebound and a steal in the home win over Arizona State ... Had a pair of rebounds and a block in the home win over Washington State ... Scored two points and grabbed a rebound in the home win over Northern Arizona ... Had a point and three rebounds in the home win over Southern ... Recorded two points, a rebound and an assist in the home win over New Mexico State ... Played one minute in the home win over Texas Tech ... Recorded a rebound and a block in the NIT win over Rhode Island ... Had three points and three rebounds in the NIT Season Tip-Off win over Fairleigh Dickinson ... Made his UA debut in the home win over Long Beach State, finishing with two points, two rebounds and an assist.

#### **KORCHECK'S CAREER HIGHS**

Points	
	4 vs. Utah (3/13/14)
	2 vs. Oregon State (2/9/14)
Defensive Rebs	4 vs. Utah (3/13/14)
Field Goals	I, 8x, last vs. Gonzaga (3/23/14)
Field Goal Att3	2x, last vs. Fairleigh Dickinson (11/18/13)
3-Point Field Goals	
3-Point Field Goal	Att
Free Throws	2, 3x, last vs. Stanford (3/2/14)
Free Throw Att	4 vs. Oregon State (2/9/14)
Assists	, 2x, last vs. New Mexico State (12/11/13)
Blocks	
Steals	
Minutes	

#### **KORCHECK'S 2013-14 SEASON HIGHS**

Points	3 vs. Fairleigh Dickinson (11/18/13)
Total Rebounds	4 vs. Utah (3/13/14)
Offensive Rebs	2 vs. Oregon State (2/9/14)
Defensive Rebs	4 vs. Utah (3/13/14)
Field Goals	I, 8x, last vs. Gonzaga (3/23/14)
Field Goal Att3, 2	x, last vs. Fairleigh Dickinson (11/18/13)
3-Point Field Goals	
3-Point Field Goal A	t <b>t.</b>
Free Throws	2, 3x, last vs. Stanford (3/2/14)
Free Throw Att	4 vs. Oregon State (2/9/14)
Assists	2x, last vs. New Mexico State (12/11/13)
Steals	I, 2x, last at Arizona State (2/14/14)
Minutes	

#### **2013-14 GAME-BY-GAME**

Opponent	Min.	FG-A	Pct.	3FG-A	Pct.	FT-A	Pct.	RB	PF	Α	то	В	S	PTS
Cal Poly		DNP												
Long Beach State	7	1-3	.333	0-0	.000	0-0	.000	2	0	- 1	0	0	0	2
at San Diego State		DNP												
Fairleigh Dickinson	8	1-3	.333	0-0	.000	1-2	.500	3	0	0	0	0	0	3
Rhode Island	3	0-0	.000	0-0	.000	0-0	.000	- 1	0	0	0	- 1	0	0
vs. Drexel		DNP												
vs. Duke		DNP												
Texas Tech	- 1	0-0	.000	0-0	.000	0-0	.000	0	0	0	0	0	0	0
UNLV		DNP												
New Mexico State	3	0-0	.000	0-0	.000	2-2	1.000	ı	- 1	- 1	0	0	0	2
at Michigan		DNP												
Southern	7	0-0	.000	0-0	.000	1-2	.500	3	3	0	2	0	0	- 1
Northern Arizona	7	1-1	1.000	0-0	.000	0-0	.000	- 1	- 1	0	0	- 1	0	2
Washington State	5	0-0	.000	0-0	.000	0-0	.000	2	2	0	0	- 1	0	0
Washington		DNP												
at UCLĂ		DNP												
at USC		DNP												
Arizona State	3	1-1	1.000	0-0	.000	0-0	.000	- 1	0	0	0	0	- 1	2
Colorado		DNP												
Utah		DNP												
at Stanford		DNP												
at California	- 1	0-0	.000	0-0	.000	0-0	.000	0	0	0	0	0	0	0
Oregon		DNP												
Oregon State	5	0-0	.000	0-0	.000	2-4	.500	2	0	0	- 1	0	0	2
at Arizona State	- 1	0-0	.000	0-0	.000	0-0	.000	0	- 1	0	0	0	- 1	0
at Utah	2	1-1	1.000	0-0	.000	0-0	.000	0	0	0	0	- 1	0	2
at Colorado	12	1-1	1.000	0-0	.000	0-0	.000	2	3	0	0	0	0	2
California	5	1-1	1.000	0-0	.000	0-0	.000	- 1	0	0	- 1	- 1	0	2
Stanford	5	0-0	.000	0-0	.000	2-2	1.000	2	0	0	0	0	0	2
at Oregon State	- 1	0-0	.000	0-0	.000	0-0	.000	0	- 1	0	0	0	0	0
at Oregon	- 1	0-0	.000	0-0	.000	0-0	.000	- 1	- 1	0	0	0	0	0
vs. Utah	- 11	0-0	.000	0-0	.000	0-0	.000	4	0	0	Ĺ	0	0	0
vs. Colorado	2	0-0	.000	0-0	.000	0-0	.000	- 1	0	0	0	0	0	Ó
vs. UCLA		DNP												
vs. Weber State	- 1	0-0	.000	0-0	.000	0-0	.000	- 1	- 1	0	0	0	0	0
vs. Gonzaga	Ĥ	Ĭ-Ĭ	1.000	0-0	.000	0-0	.000	2	3	Õ	Ĭ	Õ	Ö	2
vs. San Diego State		DNP												
vs.Wisconsin		DNP												
		-												

 $<sup>\</sup>ast$  - Game started


2 Dai: 4

#### **CAREER STATS**

					3-Point				Re	ebs								
Year	G-S	Min/Avg	FG-FGA	Pct	FG-FGA	Pct	FT-FTA	Pct	0	D	Tot	AVG	AST	TO	BLK	STL	PF-D	PTS/AVG
2013-14	22-0	102/4.6	8-12	.667	0-0	.000	8-12	.667	10	20	30	1.4	2	6	5	2	17-0	24/1.1
TOTAL	22-0	102/4.6	8-12	.667	0-0	.000	8-12	.667	10	20	30	1.4	2	6	5	2	17-0	24/1.1

#### **PAC-12 CAREER STATS**

					3-Foint				- R	ebs								
Year	G-S	Min/Avg	FG-FGA	Pct	FG-FGA	Pct	FT-FTA	Pct	0	D	Tot	AVG	AST	TO	BLK	STL	PF-D	PTS/AVG
2012-13	11-0	41/3.7	4-4	1.000	0-0	.000	4-6	.667	5	6	- 11	1.0	0	2	3	2	8-0	12/1.1
TOTAL	11-0	41/3.7	4-4	1.000	0-0	.000	4-6	.667	5	6	Ш	1.0	0	2	3	2	8-0	12/1.1



# **#4 T.J. McCONNELL**

## JUNIOR // GUARD // 6-1 // 195 PITTSBURGH, PA. (DUQUESNE)

As a Junior (2013-14)

Second-team All-Pac-12 ... Pac-12 All-Defensive Team ... Cousy Award finalist ... Cousy Award watch list ... Had nine points, three rebounds and two assists against Wisconsin in the Elite Eight ... Totaled 11 points, four boards and three assists in the Sweet 16 win over San Diego State ... Recorded 12 points, six assists and three steals in the win over Gonzaga in the third round of the NCAA Tournament ... Had six points, six assists and two steals against UCLA in the Pac-12 Tournament finals ... Put up 12 points, four rebound and five assists in the win over Colorado in the Pac-12 Tournament semis ... Had 13 points on 6-of-8 shooting and added four assists in the win over Utah in the Pac-12 Tournament quarters ... Tallied nine points and four assists at Oregon ... Scored four points and handed

out eight assists with just one turnover in the win at Oregon State ... Had 14 points, four assists and two steals in the home win over Stanford as UA clinched the regular-season Pac-12 title ... Rolled his way to 13 points, six assists, four rebounds and three steals in the home win over California ... Picked apart the Buffs for nine points, four steals and 10 assists with no turnovers in the win at Colorado ... Tallied 11 points, six rebounds and a game-high six assists without turning the ball over and picked up three steals in the win at Utah ... Scored a team-high 17 points and grabbed five rebounds at Arizona State ... Tallied 11 points, six rebounds and a game-high six assists in the home win over Oregon State ... Scored six points, including the go-ahead three-pointer with 90 seconds to play, and handed out three assists in the home win over Oregon ... Posted 13 points and two steals at Cal ... Flirted with a double-double in the win at Stanford, finishing with 11 points, eight rebounds and four assists ... Had five points, four assists and four rebounds in the home win over Utah ... Chipped in two points, three assists and two steals in the home win over Colorado ... Had a 10-point, six-assist, three-steal night in the home win over Arizona State ... Torched USC for 19 points, making 5-of-7 three-pointers, and six assists in the victory at Galen Center ... Nearly had a triple-double in the win at UCLA, finishing with eight points, seven rebounds and seven assists ... Tallied four points, six assists and four steals in the home win over Northern Arizona ... Had a game-high six assists and two steals in the home win over Southern ... Finished with five points, five assists and four rebounds in the win at No. 25 Michigan ... Had a steady nine points, six assists and three steals in the home win over Northern Arizona ... Had a game-high six assists and two steals in the home win over Texa Tech ... Narrowly missed a double-double in the win at No. 25 Michigan ... Had a steady nine points, six assists and th

#### McCONNELL'S CAREER HIGHS

#### 

## Minutes......47 at Arizona State (2/14/14) MCCONNELL'S 2013-14 SEASON HIGHS

Points	19 at USC (1/12/14)
Total Rebounds	8 at Stanford (1/29/14)
Offensive Rebs	3 vs. Oregon State (2/9/14)
Defensive Rebs	8 at Stanford (1/29/14)
Field Goals	7, 2x, last at Arizona State (2/14/14)
Field Goal Att	15 at Arizona State (2/14/14)
3-Point Field Goals	5 at USC (1/12/14)
3-Point Field Goal Att.	7 at USC (1/12/14)
Free Throws	6 vs. Duke (11/29/13)
Free Throw Att	6 vs. Duke (11/29/13)
Assists	10, 2x, last at Colorado (2/22/14)
Blocks	. I, 7x, last at Arizona State (2/14/14)
Steals	4, 2x, last at Colorado (2/22/14)
Minutes	47 at Arizona State (2/14/14)

#### **2013-14 GAME-BY-GAME**

Opponent	Min.	FG-A	Pct.	3FG-A	Pct.	FT-A	Pct.	RB	PF	Α	то	В	S	PTS
Cal Poly*	34	2-5	.400	1-2	.500	0-3	.000	2	- 1	6	2	0	2	5
Long Beach State*	25	1-2	.500	1-1	1.000	0-2	.000	2	2	8	2	0	0	3
at San Diego State*	33	2-7	.286	0-I	.000	3-4	.750	4		6	2	0	0	7
Fairleigh Dickinson*	22	2-3	.667	0-0	.000	0-0	.000	4	2	9	- 1	- 1	2	4
Rhode Island*	28	3-4	.750	1-2	.500	0-0	.000	2	2	5	3	- 1	3	7
vs. Drexel*	28	4-6	.667	2-3	.667	1-2	.500	4	3	3	2	0	- 1	- 11
vs. Duke*	39	2-7	.286	0-2	.000	6-6	1.000	6	- 1	8	2	0	- 1	10
Texas Tech*	26	2-6	.333	1-5	.200	0-0	.000	5	3	10	3	- 1	3	5
UNLV*	35	6-10	.600	0-2	.000	1-2	.500	7	- 1	6	- 1	0	3	13
New Mexico State*	32	4-8	.500	1-2	.500	0-0	.000	3	- 1	6	2	0	3	9
at Michigan*	35	2-4	.500	1-1	1.000	0-0	.000	4	3	5	2	0	- 1	5
Southern*	31	1-6	.167	0-2	.000	0-0	.000	2	0	6	2	0	2	2
Northern Arizona*	27	1-4	.250	0-1	.000	1-2	.500	4	Ĺ	6	- 1	0	- 1	3
Washington State*	24	3-6	.500	0-3	.000	2-2	1.000	4	3	3	2	0	2	8
Washington*	35	Ĭ-Š	.200	0- Ī	.000	2-2	1.000	5	2	6	2	Ĭ	4	4
at UCLA*	34	3-6	.500	0-2	.000	2-2	1.000	7	4	7	4	0	2	8
at USC*	36	7-12	.583	5-7	.714	0-0	.000	4	Ĺ	6	2	ō	2	19
Arizona State*	24	4-5	.800	2-3	.667	0-0	.000	- i		6	2	ĭ	3	ió
Colorado*	30	1-5	.200	0-2	.000	0- I	.000	3	3	3	ī	Ĺ	2	2
Utah*	36	2-9	.222	Ĭ-5	.200	0-0	.000	4	3	4	4	ò	ī	5
at Stanford*	35	5-8	.625	i-3	.333	0-0	.000	8	3	4	ó	ŏ	- i	ŭ
at California*	35	6-12	.500	1-3	.333	0-0	.000	ĭ	2	Ö	ĭ	ŏ	2	13
Oregon*	28	2-9	.222	2-6	.333	0-0	.000	3	3	3	i	ŏ	ō	6
Oregon State*	30	5-8	.625	0-2	.000	1-2	.500	6	ĭ	6	i	ŏ	2	ĬĬ
at Arizona State*	47	7-15	.467	3-5	.600	0-2	.000	5	3	2	6	ĭ	ī	17
at Utah*	40	5-13	.385	0-2	.000	1-2	.500	3	3	6	Õ	ò	3	ii
at Colorado*	31	3-7	.429	Ĭ-3	.333	2-2	1.000	ĭ	ĭ	10	ŏ	ŏ	4	9
California*	33	6-10	.600	i-3	.333	0-0	.000	4	2	6	ĭ	ŏ	3	ĺ3
Stanford*	32	5-10	.500	0-1	.000	4-4	1.000	2	3	4	2	ŏ	2	14
at Oregon State*	34	2-9	.222	0-3	.000	0-0	.000	ī	4	8	ī	ŏ	ī	4
at Oregon*	37	4-7	.571	1-2	.500	0-1	.000	3	3	4	2	ĭ	ò	9
vs. Utah*	24	6-8	.750	1-3	.333	0-0	.000	4	2	4	2	ò	Ö	13
vs. Colorado*	32	5-8	.625	2-3	.667	0-0	.000	4	3	5	ō	ŏ	ĭ	12
vs. UCLA*	32	2-5	.400	1-2	.500	1-2	.500	3	3	6	2	Ö	2	6
vs. Weber State*	33	0-4	.000	0-2	.000	0-1	.000	4	2	4	2	0	0	0
vs. Gonzaga*	34	4-8	.500	3-4	.750	1-2	.500	0	ĺ	6	0	0	3	12
vs. Guilzaga		5-9	.556	1-1	1.000	0-0	.000	4	Ö	3	2	0	J	11
vs. San Diego State* vs. Wisconsin*	35 39	2-10	.200	2-5	.400	3-4	.750	3	3	2	2	0	0	9
A2" AAI2COU2III	37	2-10	.200	2-3	.400	3-4	./30	3	3	4	7	U	U	7

 $<sup>\</sup>ast$  - Game started

2 Dai: 4

#### **CAREER STATS**

					3-Point				R	ebs								
Year	G-S	Min/Avg	FG-FGA	Pct	FG-FGA	Pct	FT-FTA	Pct	0	D	Tot	AVG	AST	TO	BLK	STL	PF-D	PTS/AVG
2010-11^	32-30	979/30.6	132-265	.498	39-97	.402	41-60	.683	23	98	121	3.8	140	56	5	91	56-I	344/10.8
2011-12^	31-31	1062/34.3	135-265	.509	38-88	.432	46-55	.836	27	108	135	4.4	171	80	8	86	51-0	354/11.4
2013-14	38-38	1225/32.2	127-280	.454	36-100	.360	31-50	.620	19	117	136	3.6	202	67	8	64	83-0	321/8.4
TOTAL	101-99	3266/32.3	394-810	.486	113-285	.396	118-165	.715	69	323	392	3.9	513	203	21	241	190-1	1019/10.1

<sup>^ -</sup> at Duquesne

#### **PAC-12 CAREER STATS**

					3-Foint				L/C	ebs								
Year	G-S	Min/Avg	FG-FGA	Pct	FG-FGA	Pct	FT-FTA	Pct	0	D	Tot	AVG	AST	TO	BLK	STL	PF-D	PTS/AVG
2012-13	18-18	601/33.4	71-156	.455	18-56	.321	14-20	.700	10	55	65	3.6	88	32	5	35	45-0	174/9.7
TOTAL	18-18	601/33.4	71-156	.455	18-56	.321	14-20	.700	10	55	65	3.6	88	32	5	35	45-0	174/9.7



# **#55 DREW MELLON**

## JUNIOR // FORWARD // 6-6 // 205 SANTA ANA, CALIF. (MATER DEI)

#### As a Junior (2013-14)

Played a minute in the home win over California ... Notched an assist in the home win over Washington State ... Saw a minute of action in the home win over Northern Arizona ... Played one minute in the home win over Southern ... Logged three minutes in the NIT Season Tip-Off win over Fairleigh Dickinson ... Had his first-career point and his first-career rebound in the home win over Long Beach State.

#### **MELLON'S CAREER HIGHS**

#### 

#### **MELLON'S 2013-14 SEASON HIGHS**

MELLON 3 2013	- 14 SEASON HIGHS
Points	
Total Rebounds	I vs. Long Beach State (11/11/13)
Offensive Rebs	I vs. Long Beach State (11/11/13)
Defensive Rebs	
Field Goals	
Field Goal Att	I vs. Fairleigh Dickinson (11/18/13)
3-Point Field Goals	
3-Point Field Goal Att.	
Free Throws	I vs. Long Beach State (11/11/13)
Free Throw Att	2 vs. Long Beach State (11/11/13)
Assists	
Blocks	
Steals	
Minutes 3	3x, last vs. Washington State (1/2/14)

#### **2013-14 GAME-BY-GAME**

Opponent	Min.	FG-A	Pct.	3FG-A	Pct.	FT-A	Pct.	RB	PF	Α	TO	В	<u>S</u>	PTS
Cal Poly		DNP												
Long Beach State	3	0-0	.000	0-0	.000	1-2	.500	- 1	0	0	0	0	0	ı
at San Diego State		DNP												
Fairleigh Dickinson	3	0-I	.000	0-0	.000	0-0	.000	0	0	0	0	0	0	0
Rhode Island		DNP												
vs. Drexel		DNP												
vs. Duke		DNP												
Texas Tech		DNP												
UNLV		DNP												
New Mexico State		DNP												
at Michigan		DNP												
Southern	I	0-0	.000	0-0	.000	0-0	.000	0	0	0	0	0	0	0
Northern Arizona	I	0-0	.000	0-0	.000	0-0	.000	0	0	0	0	0	0	0
Washington State	3	0-0	.000	0-0	.000	0-0	.000	0	0	- 1	0	0	0	0
Washington		DNP												
at UCLĀ		DNP												
at USC		DNP												
Arizona State		DNP												
Colorado		DNP												
Utah		DNP												
at Stanford		DNP												
at California		DNP												
Oregon		DNP												
Oregon State		DNP												
at Arizona State		DNP												
at Utah		DNP												
at Colorado		DNP	000	0.0	000	0.0	000	^	^	^	^	^	^	•
California	ı	0-0	.000	0-0	.000	0-0	.000	0	0	0	0	0	0	0
Stanford		DNP DNP												
at Oregon State		DNP												
at Oregon vs. Utah		DNP												
vs. Otan vs. Colorado		DNP												
vs. UCLA		DNP												
vs. Weber State		DNP												
vs. Gonzaga		DNP												
vs. San Diego State		DNP												
vs. Wisconsin		DNP												
¥3. ¥ ¥ 13COH3H1		ואום												
* - Game started														

#### **CAREER STATS**

					3-Point				Re	ebs								
Year	G-S	Min/Avg	FG-FGA	Pct	FG-FGA	Pct	FT-FTA	Pct	0	D	Tot	AVG	AST	TO	BLK	STL	PF-D	PTS/AVG
2011-12	1-0	1/1.0	0-0	.000	0-0	.000	0-0	.000	0	0	0	0.0	0	0	0	0	1-0	0/0.0
2012-13	6-0	10/1.7	0-0	.000	0-0	.000	0-0	.000	0	0	0	0.0	0	- 1	0	- 1	0-0	0/0.0
2013-14	6-0	12/2.0	0-I	.000	0-0	.000	1-2	.500	- 1	0	- 1	0.2		0	0	0	0-0	1/0.2
TOTAL	13-0	23/1.8	0- I	.000	0-0	.000	1-2	.500		0		0.1			0		1-0	1/0.1

					3-Point				Re	ebs								
<b>Y</b> ear	G-S	Min/Avg	FG-FGA	Pct	FG-FGA	Pct	FT-FTA	Pct	0	D	Tot	AVG	AST	TO	BLK	STL	PF-D	PTS/AVG
2011-12	1-0	1/1.0	0-0	.000	0-0	.000	0-0	.000	0	0	0	0.0	0	0	0	0	1-0	0/0.0
2012-13	2-0	3/1.5	0-0	.000	0-0	.000	0-0	.000	0	0	0	0.0	0	0	0	0	0-0	0/0.0
2013-14	2-0	4/2.0	0-0	.000	0-0	.000	0-0	.000	0	0	0	0.0	- 1	0	0	0	0-0	0/0.0
TOTAL	5-0	8/1.6	0-0	.000	0-0	.000	0-0	.000	0	0	0	0.0	- 1	0	0	0	I-0	0/0.0



# **#21 BRANDON ASHLEY**

# SOPHOMORE // FORWARD // 6-8 // 230 SAN FRANCISCO, CALIF. (FINDLAY PREP)

As a Sophomore (2013-14)

Fiesta Bowl Classic MVP ... Was lost for the season after suffering a foot injury two minutes into the game at Cal ... Tallied 10 points in the win at Stanford ... Finished with 11 points, seven rebounds and a block in the home win over Utah ... Ripped off 15 points on 6-of-7 shooting and had four rebounds in the home win over Colorado ... Had 10 points, five rebounds and a career high-tying four assists in the home win over Arizona State ... Shared game-high honors with 19 points and dealt out a career-high four assists in the win at USC ... Chipped in with nine points and three rebounds in the win at UCLA ... Had nine points and three boards in the home win over Washington ... Put up seven points and eight rebounds in the

home win over Washington State ... Recorded 11 points and nine boards in the home win over Northern Arizona ... Had his second double-double of the year in the home win over Southern with 11 points and 10 boards ... Led UA with 18 points and two steals, while adding six rebounds, in the win at No. 25 Michigan ... Torched New Mexico State for 15 points in the home win over the Aggies, knocking down 3-of-3 shots from deep to go with six rebounds ... Came up with 13 points and five boards in the home win over UNLV ... Powered his way to his first double-double of the season in the home win over Texas Tech, finishing with 18 points and 10 rebounds ... Scored 13 points on 6-of-8 shooting in the win over No. 6/5 Duke in the NIT Season Tip-Off championship game ... Had four points and seven rebounds in the win over Drexel in the NIT semifinals ... Scored 16 points and corralled six rebounds in the NIT win over Rhode Island ... Put up 11 points and eight rebounds in the NIT Season Tip-Off win over Fairleigh Dickinson ... Had six points and six boards in the road win over San Diego State ... Named MVP of the Fiesta Bowl Classic, scoring a game-high 16 points, grabbing seven rebounds and blocking two shots in the home win over Long Beach State ... Narrowly missed a double-double in the home win over Cal Poly, finishing with 11 points and nine boards.

#### **ASHLEY'S CAREER HIGHS**

# Points 20 vs. Long Beach State (11/19/12) Total Rebounds 11 vs. Northern Arizona (11/28/12) Offensive Rebs 5, 2x, last vs. Fairleigh Dickinson (11/18/13) Defensive Rebs 10 vs. Northern Arizona (11/28/12) Field Goals 8 at Michigan (12/14/13) Field Goal Att 16 at Michigan (12/14/13) 3-Point Field Goal Att 3 vs. New Mexico State (12/11/13) 3-Point Field Goal Att 3, 3x, last at Stanford (1/29/14) Free Throws 8, 2x, last vs. Long Beach State (11/19/12) Free Throw Att 12 vs. Charleston Southern (11/11/12) Assists 4, 2x, last vs. Arizona State (1/16/14) Blocks 3, 2x, last vs. Oral Roberts (12/18/12) Steals 3 at Utah (2/17/13) Minutes 34 at Michigan (12/14/13)

#### **ASHLEY'S 2013-14 SEASON HIGHS**

Points	
Total Rebounds	10 vs. Texas Tech (12/3/13)
Offensive Rebs	5 vs. Fairleigh Dickinson (11/18/13)
Defensive Rebs	7 vs. Cal Poly (11/8/13)
Field Goals	8 at Michigan (12/14/13)
Field Goal Att	16 at Michigan (12/14/13)
3-Point Field Goals	3 vs. New Mexico State (12/11/13)
3-Point Field Goal Att	
Free Throws	6 vs. Rhode Island (11/19/13)
Free Throw Att	8 vs. Rhode Island (11/19/13)
Assists	4, 2x, last vs. Arizona State (1/16/14)
Blocks	2 vs. Long Beach State (11/11/13)
Steals	2, 3x, last vs. Colorado (1/23/14)
Minutes	34 at Michigan (12/14/13)

#### **2013-14 GAME-BY-GAME**

2013 14 0	MIAII	<u>- DI</u>	ONIN	11										
Opponent	Min.	FG-A	Pct.	3FG-A	Pct.	FT-A	Pct.	RB	PF	Α	то	В	S	PTS
Cal Poly*	29	4-5	.800	0-0	.000	3-4	.750	9	4	0	2	- 1	- 1	- 11
Long Beach State*	21	7-9	.778	0-0	.000	2-3	.667	7	5	2	- 1	2	- 1	16
at San Diego State*	25	2-4	.500	0-2	.000	2-2	1.000	6	4	0	- 1	0	- 1	6
Fairleigh Dickinson*	24	5-7	.714	0-0	.000	1-2	.500	8	4	0	0	0	- 1	- 11
Rhode Island*	31	5-8	.625	0-I	.000	6-8	.750	6	3	0	2	- 1	0	16
vs. Drexel*	30	1-8	.125	0- I	.000	2-4	.500	7	2	- 1	3	- 1	0	4
vs. Duke*	26	6-8	.750	1-1	1.000	0-0	.000	2	5	0	3	- 1	2	13
Texas Tech*	28	6-8	.750	2-2	1.000	4-5	.800	10	2	- 1	2	0	0	18
UNLV*	30	6-13	.462	1-2	.500	0-0	.000	5	4	2	2	0	0	13
New Mexico State*	26	5-7	.714	3-3	1.000	2-2	1.000	6	3	- 1	4	- 1	0	15
at Michigan*	34	8-16	.500	0-I	.000	2-2	1.000	6	4	- 1	0	- 1	2	18
Southern*	30	3-9	.333	0-3	.000	5-8	.625	10	2	0	0	- 1	0	- 11
Northern Arizona*	32	4-12	.333	1-2	.500	2-2	1.000	9	2	0	ı	- 1	- 1	- 11
Washington State*	29	3-8	.375	0-2	.000	1-2	.500	8	3	2	- 1	- 1	0	7
Washington*	29	2-5	.400	0-0	.000	5-6	.833	3	4	2	2	- 1	- 1	9
at UCLA*	29	2-5	.400	0- I	.000	5-6	.833	3	4	- 1	4	0	0	9
at USC*	31	7-10	.700	0- I	.000	5-8	.625	2	3	4	2	- 1	- 1	19
Arizona State*	30	4-9	.444	0-I	.000	2-3	.667	5	3	4	- 1	0	0	10
Colorado*	31	6-7	.857	1-1	1.000	2-2	1.000	4	3	- 1	3	- 1	2	15
Utah*	30	4-9	.444	1-1	1.000	2-2	1.000	7	3	0	0	- 1	0	- 11
at Stanford*	32	3-9	.333	1-3	.333	3-3	1.000	3	3	0	2	- 1	- 1	10
at California*	2	0-2	.000	0- I	.000	0-0	.000		0	0	- 1	0	0	0
Oregon		DNP												
Oregon State		DNP												
at Arizona State		DNP												
at Utah		DNP												
at Colorado		DNP												
California		DNP												

Stanford at Oregon State at Oregon

vs. Utah vs. Colorado vs. UCLA vs.Weber State

vs. Gonzaga vs. San Diego State

#### **CAREER STATS**

					3-Point				R	ebs								
Year	G-S	Min/Avg	FG-FGA	Pct	FG-FGA	Pct	FT-FTA	Pct	0	D	Tot	AVG	AST	TO	BLK	STL	PF-D	PTS/AVG
2012-13	35-21	719/20.5	93-177	.525	3-3	1.000	72-98	.735	54	132	186	5.3	24	54	18	18	95-4	261/7.5
2013-14	22-22	609/27.7	93-178	.522	11-29	.379	56-74	.757	41	86	127	5.8	22	37	16	14	70-2	253/11.5
TOTAL	57-43	1328/23.3	186-355	.524	14-32	.438	128-172	.744	95	218	313	5.5	46	91	34	32	165-6	514/9.0

DNP DNP

DNP DNP

DNP

					3-Point				R	ebs								
Year	G-S	Min/Avg	FG-FGA	Pct	FG-FGA	Pct	FT-FTA	Pct	0	D	Tot	AVG	AST	TO	BLK	STL	PF-D	PTS/AVG
2012-13	18-11	351/19.5	44-87	.506	2-2	1.000	28-40	.700	28	55	83	4.6	9	20	3	- 11	55-3	118/6.6
2013-14	9-9	243/27.0	31-64	.484	3-11	.273	25-32	.781	10	26	36	4.0	14	16	6	5	26-0	90/10.0
TOTAL	27-20	594/22.0	75-151	.497	5-13	.385	53-72	.736	38	81	119	4.4	23	36	9	16	81-3	208/7.7

vs.Wisconsin

\* - Game started



# **#50 JACOB HAZZARD**

## SOPHOMORE // GUARD // 6-0 // 160 LOS ANGELES, CALIF. (LOYOLA)

#### As a Sophomore (2013-14)

Played a minute in the win over Gonzaga in the third round of the NCAA Tournament ... Had a steal in the home win over Stanford as UA clinched the regular-season Pac-12 title ... Knocked down a triple in the home win over California ... Scored five points, handed out an assist and picked up a steal in the win at Colorado ... Played a minute in the home win over Oregon State ... Recorded a rebound in the home win over Arizona State ... Scored two points in the home win over Washington State ... Played two minutes in the home win over Northern Arizona ... Recorded an assist in the home win over Southern ... Played one minute in the home win over Texas Tech ... Notched an assist in the NIT win over Rhode Island ... Exploded for eight

points on 3-of-4 shooting in the NIT Season Tip-Off win over Fairleigh Dickinson ... Scored two points and pulled in a rebound in the home win over Long Beach State.

#### **HAZZARD'S CAREER HIGHS**

Points 8 v	rs. Fairleigh Dickinson (11/18/13)
Total Rebounds	x, last vs. Arizona State (1/16/14)
Offensive Rebs	
Defensive Rebs, 1, 4:	x, last vs. Arizona State (1/16/14)
Field Goals3 v	rs. Fairleigh Dickinson (11/18/13)
Field Goal Att4 v	rs. Fairleigh Dickinson (11/18/13)
3-Point Field Goals2 v	rs. Fairleigh Dickinson (11/18/13)
3-Point Field Goal Att 3 v	rs. Fairleigh Dickinson (11/18/13)
Free Throws	
Free Throw Att	
Assists	1, 4x, last at Colorado (2/22/14)
Blocks	
	I, 2x, last vs. Stanford (3/2/114)
Minutes 5 v	rs. Fairleigh Dickinson (11/18/13)

#### **HAZZARD'S 2013-14 SEASON HIGHS**

HAZZAND 3 ZUI3-14 SEASON HIGHS
<b>Points</b> 8 vs. Fairleigh Dickinson (11/18/13)
Total Rebounds
Offensive Rebs.
Defensive Rebs
Field Goals3 vs. Fairleigh Dickinson (11/18/13)
Field Goal Att4 vs. Fairleigh Dickinson (11/18/13)
<b>3-Point Field Goals</b> 2 vs. Fairleigh Dickinson (11/18/13)
3-Point Field Goal Att 3 vs. Fairleigh Dickinson (11/18/13)
Free Throws
Free Throw Att.
<b>Assists</b>
Blocks
<b>Steals</b>
Minutes5 vs. Fairleigh Dickinson (11/18/13)

#### **2013-14 GAME-BY-GAME**

Opponent	Min.	FG-A	Pct.	3FG-A	Pct.	FT-A	Pct.	RB	PF	Α	то	В	S	PTS
Cal Poly	_	DNP								_	_	_	_	_
Long Beach State	3	1-3	.333	0-2	.000	0-0	.000	- 1	- 1	0	0	0	0	2
at San Diego State		DNP												
Fairleigh Dickinson	5	3-4	.750	2-3	.667	0-0	.000	- 1	0	0	0	0	0	8
Rhode Island	3	0-1	.000	0-0	.000	0-0	.000	0	- 1	- 1	0	0	0	0
vs. Drexel		DNP												
vs. Duke		DNP												
Texas Tech	- 1	0-0	.000	0-0	.000	0-0	.000	0	0	0	0	0	0	0
UNLV		DNP												
New Mexico State		DNP												
at Michigan		DNP												
Southern	- 1	0-0	.000	0-0	.000	0-0	.000	0	0	- 1	- 1	0	0	0
Northern Arizona	2	0-1	.000	0-0	.000	0-0	.000	0	0	0	0	0	0	0
Washington State	4	1-3	.333	0-I	.000	0-0	.000	0	0	0	0	0	0	2
Washington		DNP												
at UCLA		DNP												
at USC		DNP												
Arizona State	2	0-0	.000	0-0	.000	0-0	.000	- 1	0	0	- 1	0	0	0
Colorado		DNP												
Utah		DNP												
at Stanford		DNP												
at California		DNP												
Oregon		DNP												
Oregon State	- 1	0-0	.000	0-0	.000	0-0	.000	0	0	0	0	0	0	0
at Arizona State	•	DNP		0 0		• •		•	•	•	•	•	•	•
at Utah		DNP												
at Colorado	2	2-2	1.000	1-1	1.000	0-0	.000	0	0	- 1	0	0	- 1	5
California	3	1-3	.333	i-2	.500	0-0	.000	ő	Ö	ò	2	ŏ	Ö	3
Stanford	ĭ	0-0	.000	0-0	.000	0-0	.000	Ô	Ô	Õ	Ô	Õ	ĭ	0
at Oregon State	'	DNP	.000	0-0	.000	0-0	.000	U	٠	•	U	v	•	U
at Oregon		DNP												
vs. Utah		DNP												
vs. Colorado		DNP												
vs. UCLA		DNP												
vs. Weber State		DNP												
vs. Gonzaga	- 1	0-0	.000	0-0	.000	0-0	.000	0	0	0	0	0	0	0
vs. San Diego State	'	DNP	.000	0-0	.000	0-0	.000	U	U	U	U	J	U	J
vs. San Diego State		DNP												
vs. vvisconsin		DINP												

<sup>\* -</sup> Game started

#### **CAREER STATS**

					3-Point				R	ebs								
Year	G-S	Min/Avg	FG-FGA	Pct	FG-FGA	Pct	FT-FTA	Pct	0	D	Tot	AVG	AST	TO	BLK	STL	PF-D	PTS/AVG
2012-13	6-0	11/1.8	0-6	.000	0-2	.000	0-0	.000	0		I	0.2		2	0	0	0-0	0/0.0
2013-14	13-0	29/2.2	8-17	.471	4-9	.444	0-0	.000	0	3	3	0.2	3	4	0	2	2-0	20/1.5
TOTAL	19-0	40/2.I	8-23	.348	4-11	.364	0-0	.000	0	4	4	0.2	4	6	0	2	2-0	20/1.1

					3-Point				R	ebs								
Year	G-S	Min/Avg	FG-FGA	Pct	FG-FGA	Pct	FT-FTA	Pct	0	D	Tot	AVG	AST	TO	BLK	STL	PF-D	PTS/AVG
2012-13	2-0	4/2.0	0-3	.000	0-2	.000	0-0	.000	0	0	0	0.0	0		0	0	0-0	0/0.0
2013-14	6-0	13/2.2	4-8	.500	2-4	.500	0-0	.000	0		- 1	0.2		3	0	2	0-0	10/1.7
TOTAL	9-0	17/1.9	4-11	.364	2-6	.333	0-0	.000	0	- 1	- 1	0.1	- 1	4	0	2	0-0	10/1.1



# **#35 KALEB TARCZEWSKI**

## SOPHOMORE // CENTER // 7-0 // 235 CLAREMONT, N.H. (ST. MARK'S SCHOOL)

#### As a Sophomore (2013-14)

Honorable mention Pac-12 All-Academic ... Scored 12 points, grabbed four rebounds and blocked a shot against Wisconsin in the Elite Eight ... Battled foul trouble to finish with seven points and two blocks in the Sweet 16 win over San Diego State ... Had six points, five boards and two steals in the win over Gonzaga in the third round of the NCAA Tournament ... Scored 10 points, grabbed four boards and blocked a career-high five shots in the win over Weber State in the second round of the NCAA Tournament ... Put up 12 points and seven boards and the Pac-12 Tournament finals ... Had five points and seven boards in the win over Colorado in the Pac-12 Tournament semis ... Scored nine points and corralled five rebounds in the win over Utah in the

Pac-12 Tournament quarters ... Had 12 points and five rebounds at Oregon ... Scored 12 points and reeled in a team-high nine rebounds in the win at Oregon State ... Battled foul trouble to score 10 points and grab six rebounds in the home win over Stanford as UA clinched the regular-season Pac-12 title ... Poured in 16 points and grabbed three rebounds in the home win over California ... Put up 13 points and six rebounds in the win at Colorado ... Scored eight points and posted game highs of 10 rebounds and three blocks in the win at Utah ... Recorded his second double-double of the season at Arizona State, scoring 13 points and tying his career high with 13 rebounds ... Finished with eight points and seven rebounds in the home win over Oregon State ... Put up 12 points and seven rebounds in the home win over Oregon State ... Put up 12 points and seven rebounds in the win at Stanford ... Made most of his impact on the defensive end in the home win over Utah, finishing with four points and three rebounds ... Scored seven points and corralled a team-high eight rebounds in the home win over Colorado ... Narrowly missed a double-double in the home win over Arizona State, finishing with 12 points and eight boards to go along with a pair of blocks ... Had two points and five rebounds in the win at USC ... Reeled off a career-high 16 points on 6-of-6 shooting from the floor and brought down eight rebounds in the win at UCLA ... Chipped in with seven points and eight rebounds in the win at UCLA ... Chipped in with seven points and eight rebounds ... Nearly put up a double-double in the win at No. 25 Michigan, scoring 14 points and corralling nine rebounds ... Had 14 points on 5-of-5 shooting from the floor and grabbed five rebounds in the home win over Washington son 5-of-5 shooting from the floor and grabbed five rebounds in the home win over New Mexico State ... Scored 12 points and shared team-high honors with eight boards in the home win over UNLV ... Battled foul trouble to finish with two points and five rebounds

#### **TARCZEWSKI'S CAREER HIGHS**

Points	
Total Rebounds	. 13, 4x, last at Arizona State (2/14/14)
Offensive Rebs	7 vs. Utah (1/5/13)
Defensive Rebs	10 at Texas Tech (12/1/12)
Field Goals	7, 2x, last vs. California (2/26/14)
Field Goal Att	12 vs. Drexel (11/27/13)
3-Point Field Goals	
3-Point Field Goal Att.	
Free Throws	
Free Throw Att	
Assists	3 at San Diego State (11/14/13)
Blocks	5 vs.Weber State (3/21/14)
Steals	
Minutes	45 at Arizona State (2/14/14)

#### **TARCZEWSKI'S 2013-14 SEASON HIGHS**

Points	
Total Rebounds	
Offensive Rebs	6 at Arizona State (2/14/14)
Defensive Rebs	9 vs. Long Beach State (11/11/13)
Field Goals	7, 2x, last vs. California (2/26/14)
Field Goal Att	
3-Point Field Goals	
3-Point Field Goal Att	
Free Throws	
Free Throw Att	12 at Cal (2/1/14)
Assists	3 at San Diego State (11/14/13)
Blocks	5 vs.Weber State (3/21/14)
Steals	2 vs. Gonzaga (3/23/14)
Minutes	

#### **2013-14 GAME-BY-GAME**

Opponent	Min.	FG-A	Pct.	3FG-A	Pct.	FT-A	Pct.	RB	PF	Α	то	В	S	PTS
Cal Poly	19	3-5	.600	0-0	.000	5-6	.833	0	3	0	0	- 1	0	- 11
Long Beach State*	19	3-6	.500	0-0	.000	3-4	.750	10	2	0	0	0	0	9
at San Diego State*	35	3-7	.429	0-0	.000	0-0	.000	6	4	3	4	2	0	6
Fairleigh Dickinson*	19	2-3	.667	0-0	.000	6-6	1.000	8	- 1	- 1	2	3	0	10
Rhode Island*	24	4-5	.800	0-0	.000	0-1	.000	4	5	2	0	2	0	8
vs. Drexel*	29	7-12	.583	0-0	.000	1-3	.333	10	2	0	4	4	0	15
vs. Duke*	28	2-4	.500	0-0	.000	6-6	1.000	9	2	- 1	4	- 1	0	10
Texas Tech*	25	1-4	.250	0-0	.000	0-2	.000	5	4	0	3	- 1	0	2
UNLV*	30	6-9	.667	0-0	.000	0-2	.000	8	- 1	0	2	0	- 1	12
New Mexico State*	32	5-5	1.000	0-0	.000	4-4	1.000	5	- 1	0	2	0	0	14
at Michigan*	26	5-10	.500	0-0	.000	4-4	1.000	9	3	0		0	0	14
Southern		DNP												
Northern Arizona		DNP												
Washington State*	22	3-3	1.000	0-0	.000	5-6	.833	3		0		- 1	0	- 11
Washington*	27	2-10	.200	0-0	.000	3-3	1.000	8	4	- 1	2	0	- 1	7
at UCLĂ*	33	6-6	1.000	0-0	.000	4-6	.667	8	2	0	2	- 1	0	16
at USC*	32	1-1	1.000	0-0	.000	0-0	.000	5	3	0		- 1	0	2
Arizona State*	25	5-9	.556	0-0	.000	2-2	1.000	8	2	0	2	2	0	12
Colorado*	26	3-4	.750	0-0	.000	1-2	.500	8	2	2	0	- 1	0	7
Utah*	27	1-1	1.000	0-0	.000	2-2	1.000	3		0		0	0	4
at Stanford*	26	1-4	.250	0-0	.000	3-3	1.000	4	4	- 1	- 1	0	- 1	5
at California*	35	3-8	.375	0-0	.000	12-12	1.000	6	2	- 1	0	- 1	0	18
Oregon*	36	4-9	.444	0-0	.000	4-5	.800	7	2	- 1	2	- 1	0	12
Oregon State*	31	4-6	.667	0-0	.000	0-3	.000	7	2	0	- 1	0	0	8
at Arizona State*	45	3-8	.375	0-0	.000	7-10	.700	13	4	0	2	0	0	13
at Utah*	40	2-5	.400	0-0	.000	4-4	1.000	10	2	0	2	3	0	8
at Colorado*	26	5-7	.714	0-0	.000	3-5	.600	6	4	2	3	- 1	0	13
California*	29	7-9	.778	0-0	.000	2-2	1.000	3	2	- 1		- 1	0	16
Stanford*	16	3-3	1.000	0-0	.000	4-6	.667	6	5	0	- 1	- 1	0	10
at Oregon State*	31	3-4	.750	0-0	.000	6-9	.667	9	4	0	2	0	0	12
at Oregon*	31	5-8	.625	0-0	.000	2-4	.500	5	3	0	4	0	0	12
vs. Utah*	23	3-5	.600	0-0	.000	3-4	.750	5	- 1	0	- 1	0	0	9
vs. Colorado*	26	2-4	.500	0-0	.000	1-2	.500	7	3	0	6	0	0	5
vs. UCLA*	36	6-9	.667	0-0	.000	0-0	.000	7	0	0	0	0	0	12
vs.Weber State*	32	4-7	.571	0-0	.000	2-2	1.000	4	2	2	- 1	5	0	10
vs. Gonzaga*	27	3-8	.375	0-0	.000	0-0	.000	5	3	0	- 1	0	2	6
vs. San Diego State*	20	3-3	1.000	0-0	.000	1-2	.500	- 1	4	- 1	2	2	0	7
vs.Wisconsin*	32	5-8	.625	0-0	.000	2-3	.667	4	2	0	2	- 1	0	12

k - Game started

2 Dai:--4

#### **CAREER STATS**

				3-Point						ebs								
Year	G-S	Min/Avg	FG-FGA	Pct	FG-FGA	Pct	FT-FTA	Pct	0	D	Tot	AVG	AST	TO	BLK	STL	PF-D	PTS/AVG
2012-13	35-35	769/22.0	84-156	.538	0-0	.000	62-98	.633	73	139	212	6.1	14	54	23	10	87-6	230/6.6
2013-14	36-35	1020/28.3	128-219	.584	0-0	.000	102-135	.756	75	151	226	6.3	19	63	36	5	92-2	358/9.9
TOTAL	71-70	1789/25.2	212-375	.565	0-0	.000	164-233	.704	148	290	438	6.2	33	117	59	15	179-8	588/8.3

#### **PAC-12 CAREER STATS**

					3-Point				R	ebs								
Year	G-S	Min/Avg	FG-FGA	Pct	FG-FGA	Pct	FT-FTA	Pct	0	D	Tot	AVG	AST	TO	BLK	STL	PF-D	PTS/AVG
2012-13	18-18	392/21.8	42-85	.494	0-0	.000	41-59	.695	38	68	106	5.9	4	29	10	5	37-2	125/6.9
2013-14	18-18	538/29.9	61-105	.581	0-0	.000	64-85	.753	39	80	119	6.6	9	28	14	2	49-I	186/10.3
TOTAL	36-36	930/25.8	103-190	.542	0-0	.000	105-143	.734	77	148	225	6.3	13	57	24	7	86-3	311/8.6



# **#1 GABE YORK**

## SOPHOMORE // GUARD // 6-3 // 180 WEST COVINA, CALIF. (ORANGE LUTHERAN)

#### As a Sophomore (2013-14)

Had four points and four assists in the Sweet 16 win over San Diego State ... Netted 11 points and handed out two assists in the win over Gonzaga in the third round of the NCAA Tournament ... Had nine points, four boards and three assists in the win over Weber State in the second round of the NCAA Tournament ... Scored 11 points against UCLA in the Pac-12 Tournament finals ... Finished with three points, two assists and a block in the win over Colorado in the Pac-12 Tournament semis ... Scored six points, dished out two assists and picked up two steals in the win over Utah in the Pac-12 Tournament quarters ... Knocked down four triples in the win at Oregon State, finishing with 12 points ... Shot his way to a 12-point night in

the home win over Stanford as UA clinched the Pac-12 regular-season title ... Fought through a tough shooting night to post five assists and five rebounds to go with three points in the home win over California ... Led all participants with a career-high 10 rebounds to go along with four points and two assists in the win at Colorado ... Drew his first Pac-12 start and responded with 15 points, four rebounds and two assists in the win at Utah ... Had three points and two assists in the home win over Oregon State ... Chipped in eight points and three assists in the home win over Oregon ... Scored five points and three assists in the home win over Utah ... Scored nine points and dealt out three assists in the home win over Colorado ... Posted 10 points, four rebounds and two assists in the home win over Arizona State ... Logged 12 points, including two free throws to ice the game, and two assists in the win at UCLAScored five points in the home win over Washington ... Had seven points and two assists in the home win over Washington State ... Active in the home win over Northern Arizona, finishing with 10 points, four assists and a career-high four steals ... Finished with six points, three rebounds and two assists in the home win over Southern ... Had four points and a rebound in the win at No. 25 Michigan ... Helped out with three rebounds and a pair of blocks in the home win over New Mexico State ... Scored eight points and passed out two assists in the home win over Texas Tech ... Contributed seven points to the win over No. 6/5 Duke in the NIT Season Tip-Off championship game ... Had eight points in the NIT win over Rhode Island ... Registered his first-career 20-point game with 20 on 8-of-11 shooting in the NIT Season Tip-Off win over Fairleigh Dickinson ... Chipped in with four points and three boards in the road win over San Diego State ... Showed off his playmaking ability to the tune of 14 points, four rebounds and six assists in the home win over Long Beach State ... Drew the first start of his career in

#### YORK'S CAREER HIGHS

Points	20 vs. Fairleigh Dickinson (11/18/13)
Total Rebounds	
Offensive Rebs	4 vs. California (2/26/14)
Defensive Rebs	10 at Colorado (2/22/14)
Field Goals	8 vs. Fairleigh Dickinson (11/18/13)
Field Goal Att	I I vs. Fairleigh Dickinson (11/18/13)
3-Point Field Goals	4, 3x, last at Oregon State (3/5/14)
3-Point Field Goal At	t9 at Oregon State (3/5/14)
	4 vs. Cal Poly (11/8/13)
Free Throw Att	7 vs. Cal Poly (11/8/13)
Assists	6 vs. Long Beach State (11/11/13)
Blocks	2 vs. New Mexico State (12/11/13)
Steals	4 vs. Northern Arizona (12/23/13)
Minutes	36 at Utah (2/19/14)

#### YORK'S 2013-14 SEASON HIGHS

Points	20 vs. Fairleigh Dickinson (11/18/13)
Total Rebounds	
Offensive Rebs	4 vs. California (2/26/14)
Defensive Rebs	
Field Goals	8 vs. Fairleigh Dickinson (11/18/13)
Field Goal Att	II vs. Fairleigh Dickinson (11/18/13)
3-Point Field Goals	4, 3x, last at Oregon State (3/5/14)
3-Point Field Goal At	tt9 at Oregon State (3/5/14)
Free Throws	4 vs. Cal Poly (11/8/13)
	7 vs. Cal Poly (11/8/13)
Assists	6 vs. Long Beach State (11/11/13)
Blocks	2 vs. New Mexico State (12/11/13)
Steals	4 vs. Northern Arizona (12/23/13)
Minutes	36 at Utah (2/19/14)
	,

#### **2013-14 GAME-BY-GAME**

Opponent	Min.	FG-A	Pct.	3FG-A	Pct.	FT-A	Pct.	RB	PF	Α	то	В	S	PTS
Cal Poly*	26	3-6	.500	2-4	.500	4-7	.571	5		- 1	- 1	0	0	12
Long Béach State	23	4-7	.571	4-7	.571	2-2	1.000	4	3	6	0	0	2	14
at San Diego State	22	1-5	.200	0-2	.000	2-2	1.000	3	- 1	0	- 1	0	0	4
Fairleigh Dickinson	19	8-11	.727	4-6	.667	0-0	.000	2	- 1	0	0	0	0	20
Rhode Island	21	3-6	.500	2-4	.500	0-0	.000	- 1	- 1		- 1	0	- 1	8
vs. Drexel	14	0-6	.000	0-2	.000	2-2	1.000	2	0	0	0	0	0	2
vs. Duke	14	2-5	.400	1-4	.250	2-2	1.000	- 1	0	0	0	0	0	7
Texas Tech	20	3-10	.300	2-6	.333	0-0	.000	2	2	2	- 1	0	0	8
UNLV	6	0- I	.000	0- I	.000	0-0	.000	0	0	0	- 1	0	0	0
New Mexico State	23	0-3	.000	0-2	.000	1-2	.500	3	2	0	- 1	2	0	- 1
at Michigan	13	I-6	.167	1-3	.333	1-2	.500	- 1	- 1	0	- 1	0	0	4
Southern	22	2-4	.500	2-3	.667	0-0	.000	3		2	- 1	0	0	6
Northern Arizona	26	4-7	.571	2-4	.500	0-0	.000	- 1	2	4	0	0	4	10
Washington State	22	2-3	.667	2-3	.667	1-2	.500	- 1	- 1	2	- 1	0	- 1	7
Washington	17	2-5	.400	1-2	.500	0-0	.000	- 1	- 1	- 1	0	- 1	0	5
at UCLĂ	18	3-6	.500	3-6	.500	3-4	.750	- 1	- 1	2	0	0	0	12
at USC	11	0-4	.000	0-3	.000	2-2	1.000	- 1	3	- 1	- 1	0	0	2
Arizona State	21	3-7	.429	3-5	.600	1-2	.500	4	4	2	- 1	0	0	10
Colorado	21	3-9	.333	2-7	.286	1-2	.500	2	- 1	3	0	0	0	9
Utah	14	1-4	.250	0-3	.000	1-1	1.000	- 1	0	- 1	0	0	0	3
at Stanford	16	1-2	.500	1-2	.500	2-2	1.000	- 1	- 1	2	0	0	0	5
at California	20	2-4	.500	1-2	.500	0-0	.000	2	2	0	- 1	0	0	5
Oregon	24	2-3	.667	1-2	.500	3-6	.500	- 1	- 1	3	- 1	0	0	8
Oregon State	23	1-4	.250	1-2	.500	0-0	.000	- 1	2	2	- 1	0	0	3
at Arizona State	14	0-6	.000	0-4	.000	0-0	.000	3	2	0	- 1	0	0	0
at Utah*	36	6-10	.600	3-6	.500	0-0	.000	4	2	2	2	0	- 1	15
at Colorado*	30	1-4	.250	I-3	.333	1-2	.500	10	3	2	0	0	0	4
California*	26	1-7	.143	1-3	.333	0-0	.000	5	2	5	0	0	0	3
Stanford	24	4-9	.444	3-5	.600	1-1	1.000	3	0	0	- 1	0	0	12
at Oregon State*	27	4-9	.444	4-9	.444	0-0	.000	0	0		0	0	0	12
at Oregon*	28	0-3	.000	0-2	.000	0-0	.000	4	0	3	- 1	0	3	0
vs. Utah*	30	2-8	.250	2-6	.333	0-0	.000	- 1	3	2	0	0	2	6
vs. Colorado*	27	Ī-5	.200	Ī-Š	.200	0-0	.000	Ĺ	2	2	Ĭ	Ĭ	ō	3
vs. UCLA*	20	4-8	.500	3-7	.429	0-0	.000	Ĺ	2	0	Ô	Ó	Ĭ	ĬĬ
vs.Weber State*	30	3-6	.500	2-4	.500	1-2	.500	4	3	3	Ĺ	Ō	Ĺ	9
vs. Gonzaga*	25	4-10	.400	Ī-5	.200	2-3	.667	Ĺ	Ĭ	2	Ö	Ö	2	Ĥ
vs. San Diego State*		1-6	.167	1-4	.250	1-2	.500	2	2	4	Ō	Ō	0	4
vs.Wisconsin*	29	0-2	.000	0-0	.000	i-2	.50	2	2	0	Ō	Ō	Õ	Ĺ
	•					_		_	_	-	-	-	-	-

<sup>\* -</sup> Game started

#### **CAREER STATS**

					3-Point				Re	ebs								
Year	G-S	Min/Avg	FG-FGA	Pct	FG-FGA	Pct	FT-FTA	Pct	0	D	Tot	AVG	AST	TO	BLK	STL	PF-D	PTS/AVG
2012-13	15-0	87/5.8	13-32	.406	8-23	.348	2-4	.500	0	5	5	0.3	9	2	0	2	2-0	36/2.4
2013-14	38-12	829/21.8	82-221	.371	57-148	.385	35-52	.673	15	70	85	2.2	61	21	4	18	56-0	256/6.7
TOTAL	53-12	916/17.3	95-253	.375	65-171	.380	37-56	.661	15	75	90	1.7	70	23	4	20	58-0	292/5.5

					3-Point				K	ebs								
Year	G-S	Min/Avg	FG-FGA	Pct	FG-FGA	Pct	FT-FTA	Pct	0	D	Tot	AVG	AST	TO	BLK	STL	PF-D	PTS/AVG
2012-13	6-0	33/5.5					I-3						2		0	0	0-0	13/2.2
2013-14	18-5	392/21.8	36-99	.364	27-69	.391	16-24	.667	10	35	45	2.5	32	- 11	- 1	5	26-0	115/6.4
TOTAL	24-5	425/17.7	40-111	.360	31-80	.388	17-27	.630	10	36	46	1.9	34	- 11	- 1	5	26-0	128/5.3



# **#33 ZACH PETERS**

# REDSHIRT FRESHMAN // FORWARD // 6-10 // 240 PLANO, TEXAS (KANSAS)

#### As a Redshirt Freshman (2013-14)

Played two minutes in the win over Gonzaga in the third round of the NCAA Tournament ... Played a minute in the win over Colorado in the Pac-12 Tournament semis ... Had a rebound in the win over Utah in the Pac-12 Tournament quarters ... Logged three minutes in the home win over California ... Played three minutes in the win at Colorado ... Played a minute in the home win over Oregon State ... Saw a minute of action in the home win over Arizona State ... Played one minute in the home win over Texas Tech ... Came up with two rebounds in the NIT win over Rhode Island ... Played five minutes in the NIT Season Tip-Off win over Fairleigh Dickinson ... Made his collegiate debut in the home win over Long Beach State and recorded

a rebound.

#### **PETERS' CAREER HIGHS**

Points	
Total Rebounds	2 vs. Rhode Island (11/19/13)
Offensive Rebs	
Defensive Rebs	2 vs. Rhode Island (11/19/13)
Field Goals	
Field Goal Att	2, 2x, last vs. Gonzaga (3/23/14)
3-Point Field Goals	
3-Point Field Goal Att	2, 2x, last vs. Gonzaga (3/23/14)
Free Throws	
Free Throw Att	
Assists	
Blocks	
Steals	
	7 vs. Long Beach State (11/11/13)

#### PETERS' 2013-14 SEASON HIGHS

	1 1 5 2 7 1 5 6 1 1 1 1 1 6 1 1 5
Points	
Total Rebounds	2 vs. Rhode Island (11/19/13)
Offensive Rebs	
Defensive Rebs	2 vs. Rhode Island (11/19/13)
Field Goals	
Field Goal Att	
3-Point Field Goals	
3-Point Field Goal At	t 2, 2x, last vs. Gonzaga (3/23/14)
Free Throws	
Free Throw Att	
Assists	
Blocks	
Steals	

#### **2013-14 GAME-BY-GAME**

Long Beach State   Total Colorado   Long Beach State   Long	Opponent	Min.	FG-A	Pct.	3FG-A	Pct.	FT-A	Pct.	RB	PF	Α	TO	В	<u>S</u>	PTS
At San Diego State   DNP   Fairleigh Dickinson   S	Cal Poly		DNP												
Fairleigh Dickinson Rhode Island 3 0-0 .000 0-1 .000 0-0 .000 0 2 0 0 0 0 0 0 0 0 0 0 0 0 0 0 0		7		.000	0-2	.000	0-0	.000	- 1	0	0	0	0	0	0
Rhode   Island   Substitute															
vs. Drexel vs. Duke DNP Texas Tech I 0-0 .000 0-0 .000 0-0 .000 0 0 0 0 0 0	Fairleigh Dickinson														
VS. Duke Texas Tech I 0-0 .000 0-0 .000 0-0 .000 0 0 0 0 0 0		3		.000	0-0	.000	0-0	.000	2	0	0	- 1	0	0	0
Texas Tech UNIV DNP															
UNLV New Mexico State at Michigan Southern Northern Arizona Washington State UCLA Tizona State UCLA DNP At Stanford At Stanford DNP Oregon DNP Oregon DNP At Utah DNP At California DNP At Clorado  3 0-0 000															
New Mexico State at Michigan		- 1		.000	0-0	.000	0-0	.000	0	0	0	0	0	0	0
at Michigan															
Southern															
Northern Arizona   DNP   Washington State   DNP   Washington   DNP															
Washington State         DNP Adaption         DNP Adapt	Southern														
Washington at UCLA         DNP at USC         DNP at Stanford         DNP at Stanford         DNP at Stanford         DNP at Stanford         DNP at California         DNP at California         DNP at Colorado         DNP at Usah         DNP at Arizona State         DNP at Colorado         DNP at Oregon State         DNP at Oregon State         DNP at Oregon State         DNP at Oregon State         DNP at Oregon DNP at Oregon State         DNP at Oregon DNP at Oregon DNP at Oregon State         DNP at Oregon DNP at DNP at Oregon DNP at DNP	Northern Arizona														
at UCLĀ DNP at USC DNP Arizona State I 0-0 .000 0-0 .000 0-0 .000 0 0 0 0 0 0	Washington State														
at USC Arizona State I 0-0 .000 0-0 .000 0-0 .000 0 0 0 0 0 0															
Arizona State I 0-0 .000 0-0 .000 0-0 .000 0 0 0 0 0 0															
Colorado															
Utah         DNP at Stanford         DNP DNP Oregon         DNP DNP Oregon         DNP DNP At Arizona State         DNP DNP at Utah         DNP DNP at Colorado         0.000         0-0	Arizona State	- 1		.000	0-0	.000	0-0	.000	0	0	0	0	0	0	0
at Stanford															
at California DNP Oregon DNP Oregon State at Arizona State DNP at Colorado 3 0-0 .000 0-0 .000 0-0 .000 0-0 .000 0 0 0															
Oregon Oregon State         I         0-0         .000         .000         <															
Oregon State at Arizona State at Arizona State at Lath DNP at Colorado         I 0-0 000 0-0 000 0-0 000 0-0 000 0 0 0	at California														
at Arizona State at Utah at Clorado 3 0-0 .000 0-0 .000 0-0 .000 0 0 0 0 0 0															
at Utah at Colorado 3 0-0 .000 0-0 .000 0-0 .000 0 0 0 1 0 0 0 0 0 0 0 0 0 0 0 0 0	Oregon State	- 1		.000	0-0	.000	0-0	.000	0	0	0	0	0	0	0
at Colorado 3 0-0 .000 0-0 .000 0-0 .000 0 0 0 1 0 0 0 0 0 0 0 0 0 0 0 0 0															
California 3 0-0 .000 0-0 .000 0-0 .000 0 2 0 0 0 0 0 Stanford DNP at Oregon State at Oregon DNP vs. Utah 4 0-1 .000 0-1 .000 0-0 .000 1 0 0 0 0 0 0 0 0 0 0 0 0 0 0 0 0															
Stanford DNP at Oregon State DNP vs. Utah 4 0-1 .000 0-1 .000 0-0 .000 1 0 0 0 0 0 0 0 0 0 0 0 0 0 0 0 0															
at Oregon State at Oregon DNP vs. Utah 4 0-1 .000 0-1 .000 0-0 .000 1 0 0 0 0 0 0 vs. Colorado 1 0-0 .000 0-0 .000 0-0 .000 0 0 0 0 0 0 vs. UCLA DNP vs. Weber State vs. Gonzaga 2 0-2 .000 0-2 .000 0-0 .000 0 1 0 0 0 0 vs. Wisconsin DNP	California	3		.000	0-0	.000	0-0	.000	0	2	0	0	0	0	0
at Oregon	Stanford														
vs. Utah 4 0-1 .000 0-1 .000 0-0 .000 I 0 0 0 0 0 0 0 vs. Colorado I 0-0 .000 0-0 .000 0-0 .000 0 0 0 0 0 0															
vs. Colorado I 0-0 .000 0-0 .000 0-0 .000 0 0 0 0 0 0															
vs. UCLA DNP vs. Weber State DNP vs. Gonzaga 2 0-2 .000 0-2 .000 0-0 .000 0 I 0 0 0 0 0 vs. San Diego State DNP vs. Wisconsin DNP															
vs. Weber State		- 1		.000	0-0	.000	0-0	.000	0	0	0	0	0	0	0
vs. Gonzaga 2 0-2 .000 0-2 .000 0-0 .000 0 I 0 0 0 0 0 vs. San Diego State DNP vs. Wisconsin DNP															
vs. San Diego State DNP vs. Wisconsin DNP															
vs.Wisconsin DNP	vs. Gonzaga	2		.000	0-2	.000	0-0	.000	0	- 1	0	0	0	0	0
	vs. San Diego State		DNP												
* 6	vs.Wisconsin		DNP												
	* Camp started														

<sup>\* -</sup> Game started

2 Dain4

#### **CAREER STATS**

					3-Point				Re	ebs								
Year	G-S	Min/Avg	FG-FGA	Pct	FG-FGA	Pct	FT-FTA	Pct	0	D	Tot	AVG	AST	TO	BLK	STL	PF-D	PTS/AVG
2013-14	11-0	31/2.8	0-6	.000	0-6	.000	0-0	.000	0	4	4	0.4	0	2	0	0	5-0	0/0.0
TOTAL	11-0	31/2.8	0-6	.000	0-6	.000	0-0	.000	0	4	4	0.4	0	2	0	0	5-0	0/0.0

#### **PAC-12 CAREER STATS**

					3-Foint				- R	ebs								
<b>Y</b> ear	G-S	Min/Avg	FG-FGA	Pct	FG-FGA	Pct	FT-FTA	Pct	0	D	Tot	AVG	AST	TO	BLK	STL	PF-D	PTS/AVG
2013-14	4-0	8/2.0	0-0	.000	0-0	.000	0-0	.000	0	0	0	0.0	0	- 1	0	0	2-0	0/0.0
TOTAL	4-0	8/2.0	0-0	.000	0-0	.000	0-0	.000	0	0	0	0.0	0	- 1	0	0	2-0	0/0.0



# **#54 ERIC CONKLIN**

## FRESHMAN // FORWARD // 6-6 // 235 SCOTTSDALE, ARIZ. (CHAPARRAL)

Min. FG-A Pct. 3FG-A Pct. FT-A Pct. RB PF A TO B S PTS

#### As a Freshman (2013-14)

Played a minute in the home win over Arizona State ... Netted two points in the home win over Washington State ... Saw a minute of action in the home win over Northern Arizona ... Grabbed a rebound in the home win over Southern ... Scored the first two points of his career in the home win over New Mexico State ... Played three minutes in the NIT Season Tip-Off win over Fairleigh Dickinson ... Logged three minutes in the home win over Long Beach State.

#### **CONKLIN'S CAREER HIGHS**

#### 

#### **CONKLIN'S 2013-14 SEASON HIGHS**

CONTREMEDED	<u> JE/150111110115</u>
<b>Points</b>	t vs. Washington State (1/2/14)
Total Rebounds	I vs. Southern (12/19/13)
Offensive Rebs	
Defensive Rebs	I vs. Southern (12/19/13)
Field Goals I, 2x, las	t vs. Washington State (1/2/14)
Field Goal Att I, 2x, las	t vs. Washington State (1/2/14)
3-Point Field Goals	
3-Point Field Goal Att	
Free Throws	
Free Throw Att	
Assists	
Blocks	
Steals	
Minutes	4 vs.Washington State (1/2/14)

#### **2013-14 GAME-BY-GAME**

Cal Poly		DNP													
Long Beach State	3	0-0	.000	0-0	.000	0-0	.000	0	0	0	0	0	0	0	
at San Diego State		DNP													
Fairleigh Dickinson	3	0-0	.000	0-0	.000	0-0	.000	0	0	0	0	0	0	0	
Rhode Island		DNP													
vs. Drexel		DNP													
vs. Duke		DNP													
Texas Tech		DNP													
UNLV		DNP													
New Mexico State	3	1-1	1.000	0-0	.000	0-0	.000	0	0	0	0	0	0	2	
at Michigan		DNP													
Southern	2	0-0	.000	0-0	.000	0-0	.000		0	0	0	0	0	0	
Northern Arizona	- 1	0-0	.000	0-0	.000	0-0	.000	0	0	0	0	0	0	0	
Washington State	4	1-1	1.000	0-0	.000	0-0	.000	0	0	0	0	0	0	2	
Washington		DNP													
at UCLĂ		DNP													
at USC		DNP													
Arizona State	I	0-0	.000	0-0	.000	0-0	.000	0	- 1	0	0	0	0	0	
Colorado		DNP													
Utah		DNP													
at Stanford		DNP													
at California		DNP													
Oregon		DNP													
Oregon State		DNP													
at Arizona State		DNP													
at Utah		DNP													
at Colorado		DNP													
California		DNP													
Stanford		DNP													
at Oregon State		DNP													
at Oregon		DNP													
vs. Utah		DNP													
vs. Colorado		DNP													
vs. UCLA		DNP													
vs.Weber State		DNP													
vs. Gonzaga		DNP													
vs. San Diego State		DNP													
vs.Wisconsin		DNP													

#### **CAREER STATS**

					3-Point					ebs								
Year	G-S	Min/Avg	FG-FGA	Pct	FG-FGA	Pct	FT-FTA	Pct	0	D	Tot	AVG	AST	TO	BLK	STL	PF-D	PTS/AVG
2013-14	7-0	17/2.4	2-2	1.000	0-0	.000	0-0	.000	0		- 1	0.1	0	0	0	0	1-0	4/0.6
TOTAL	7-0	17/2.4	2-2	1.000	0-0	.000	0-0	.000	0	I	I	0.1	0	0	0	0	1-0	4/0.6

\* - Game started

2 Dain4

#### **PAC-12 CAREER STATS**

					3-Point				- R	ebs								
<b>Y</b> ear	G-S	Min/Avg	FG-FGA	Pct	FG-FGA	Pct	FT-FTA	Pct	0	D	Tot	AVG	AST	то	BLK	STL	PF-D	PTS/AVG
2013-14	2-0	5/2.5	1-1	1.000	0-0	.000	0-0	.000	0	0	0	0.0	0	0	0	0	1-0	2/1.0
TOTAL	2-0	5/2.5	1-1	1.000	0-0	.000	0-0	.000	0	0	0	0.0	0	0	0	0	I-0	2/1.0



# **#11 AARON GORDON**

## FRESHMAN // FORWARD // 6-9 // 225 SAN JOSE, CALIF. (ARCHBISHOP MITTY)

As a Freshman (2013-14)

Third-team Sporting News All-American ... USBWA All-District IX ... Second-team NABC All-District 20 ... Pac-12 Freshman of the Year ... First-team All-Pac-12 ... Pac-12 All-Freshman Team ... Pac-12 Tournament All-Tournament Team ... NIT Season Tip-Off All-Tournament Team ... Tisdale National Freshman of the Week (3-4-14) ... Wooden Award Midseason Top 25 ... Naismith Trophy Midseason 30 ... Robertson Trophy midseason watch list ... Robertson Trophy watch list ... Tisdale Award finalist ... Tisdale Award midseason watch list ... Tisdale Award preseason watch list ... Set a UA NCAA Tournament record with 18 rebounds to go along with eight points, two assists and two blocks against Wisconsin in the Elite Eight ... Put up 15 points, six boards and two blocks in the Sweet 16 win over San Diego State ... Reeled

off 18 points, six rebounds, six assists and four steals in the win over Gonzaga in the third round of the NCAA Tournament ... Scored 16 points, grabbed eight boards and blocked five shots in the win over Weber State in the second round of the NCAA Tournament ... Almost had a triple-double against UCLA in the Pac-12 Tournament finals, finishing with 11 points, eight rebounds and eight assists ... Filled the box score with nine points, nine rebounds, three assists, three steals and three blocks in the win over Colorado in the Pac-12 Tournament semis ... Tallied 11 points, seven boards and two blocks in the win over Utah in the Pac-12 Tournament quarters ... Netted a game-high 21, grabbed eight rebounds and passed out three assists at Oregon ... Recorded his eighth double-double with 19 points and a season-high 15 boards in the home win over Stanford as UA clinched the regular-season Pac-12 title ... Tallied 13 points and four boards in the home win over California .. Scored 21 of his game and season-high 23 points in the second half, and also had eight rebounds, in the win at Colorado ... Had his seventh double-double of the season at Arizona State, finishing with 13 points and 10 rebounds ... Scored a game-high 17 and added five rebounds in the home win over Oregon State ... Had six points and eight rebounds in the home win over Oregon ... Stuffed the box score with eight points, 13 rebounds and six assists at Cal ... Had five points and nine rebounds in the win at Stanford ... Fought through a tough shooting night in the home win over Utah to post his sixth double-double, finishing with 10 points, 12 rebounds and two blocks ... Tallied 12 points, three assists and two steals in the home win over Colorado ... Registered 16 points on 7-of-12 shooting and added six rebounds in the home win over Arizona State ... Went for 12 points and eight boards in the win at USC ... Posted 10 points, six rebounds and two assists in the win at UCLA ... Had an 18-point, 11-rebound day in the home win over Washington to notch his fifth double-double ... Recorded five points, 10 rebounds and two assists in the home win over Washington State ... Had nine points and five boards in the home win over Northern Arizona ... Made 8-of-11 shots on his way to a 21-point night in the home win over Southern ... Posted 14 points, five rebounds and two assists in win at No. 25 Michigan ... Had 11 points and four rebounds in the home win over New Mexico State ... Shared team-high honors with eight rebounds to go with four points in the home win over UNLY ... Led UA with 19 points and added eight rebounds in the home win over Texas Tech ... Had 10 points, seven boards, four assists and two blocks in the win over No. 6/5 Duke in the NIT Season Tip-Off championship game ... Posted his fourth double-double in the win over Drexel in the NIT semfinals, finishing with 10 points and 13 rebounds ... Had 12 points, seven rebounds and a pair of blocks in the NIT win over Rhode Island ... Recorded his third double-double of the year with 10 points and 10 boards in the NIT Season Tip-Off win over Fairleigh Dickinson ... Sparked Arizona with with 16 points, eight rebounds and three steals in the road win over San Diego State ... Ripped off his second-straight double-double in the home win over Long Beach State with 14 points and 10 rebounds ... Posted a double-double in his collegiate debut, finishing with 13 points, 10 boards and four blocks in the home win over Cal Poly.

#### **GORDON'S CAREER HIGHS**

#### 

#### **GORDON'S 2013-14 SEASON HIGHS**

Points	23 at Colorado (2/22/14)
Total Rebounds	18 vs.Wisconsin (3/29/14)
Offensive Rebs	7 vs. Utah (1/26/14)
Defensive Rebs	12 vs.Wisconsin (3/29/14)
Field Goals	10 at Colorado (2/22/14)
Field Goal Att	
3-Point Field Goals	2, 2x, last at Colorado (2/22/14)
3-Point Field Goal Att	4 at Oregon (3/8/14)
Free Throws	7 at Oregon (3/8/14)
Free Throw Att	12, 2x, last at Oregon (3/8/14)
Assists	8 vs. UCLA (3/15/14)
Blocks	5 vs.Weber State (3/21/14)
Steals	4 vs. Gonzaga (3/23/14)
Minutes	

#### **2013-14 GAME-BY-GAME**

Opponent	Min.	FG-A	Pct.	3FG-A	Pct.	FT-A	Pct.	RB	PF	Α	то	В	S	PTS
Cal Poly*	33	5-11	.455	1-2	.500	2-6	.333	10	2	0	2	4	0	13
Long Beach State*	25	6-8	.750	1-1	1.000	1-2	.500	10	- 1	2	2	- 1	0	14
at San Diego State*	31	7-12	.583	2-2	1.000	0-2	.000	8	4	2	- 1	2	3	16
Fairleigh Dickinson*	25	3-11	.273	0- I	.000	4-8	.500	10	- 1	- 1	0	0	0	10
Rhode Island*	29	5-12	.417	0-2	.000	2-3	.667	7	- 1	2	- 1	2	0	12
vs. Drexel*	35	2-6	.333	0-0	.000	6-7	.857	13	2	0	3	0	0	10
vs. Duke*	31	4-6	.667	1-1	1.000	1-1	1.000	7	4	4	- 1	2	0	10
Texas Tech*	34	7-10	.700	1-3	.333	4-12	.333	8	0	- 1	3	0	0	19
UNLV*	31	2-10	.200	0- I	.000	0-0	.000	8	2	- 1	2	- 1	0	4
New Mexico State*	27	5-12	.417	0-3	.000	1-6	.167	4	0	- 1	- 1	- 1	- 1	- 11
at Michigan*	33	7-11	.636	0-1	.000	0-0	.000	5	2	2	3	- 1	- 1	14
Southern*	29	8-11	.727	1-1	1.000	4-10	.400	4	3	2	0	- 1	2	21
Northern Arizona*	30	3-8	.375	0-0	.000	3-5	.600	5	- 1	0	3	0	0	9
Washington State*	26	2-6	.333	0-0	.000	1-2	.500	10	- 1	2	2	0	0	5
Washington*	35	8-11	.727	0- I	.000	2-5	.400	- 11	- 1	- 1	- 1	0	- 1	18
at UCLĂ*	27	4-8	.500	0- I	.000	2-4	.500	6	4	2	- 1	- 1	- 1	10
at USC*	33	4-11	.364	0- I	.000	4-6	.667	8	- 1	0	0	- 1	- 1	12
Arizona State*	32	7-12	.583	0-I	.000	2-6	.333	6	- 1	3	- 1	0	0	16
Colorado*	32	6-12	.500	0-I	.000	0-0	.000	4	2	3	0	0	2	12
Utah*	31	3-13	.231	0- I	.000	4-10	.400	12	2	2	- 1	2	- 1	10
at Stanford*	34	2-10	.200	0-2	.000	1-3	.333	9	3	0	- 1	- 1	0	5
at California*	38	4-14	.143	0-0	.000	0-0	.000	13	2	6	- 1	- 1	- 1	8
Oregon*	27	2-5	.400	0-0	.000	2-11	.182	8	4	0	2	0	0	6
Oregon State*	31	8-12	.667	1-1	1.000	0- I	.000	5	- 1	- 1	2	- 1	- 1	17
at Arizona State*	46	5-9	.556	0-I	.000	3-8	.375	10	4	3		0	0	13
at Utah*	20	I-3	.333	0-0	.000	1-3	.333	3	5 3	2	5	- 1	2	3
at Colorado*	27	10-13	.769	2-2	1.000	1-3	.333	8		0	0	- 1	0	23
California*	24	4-7	.571	0- I	.000	5-6	.833	4	2	- 1	0	0	- 1	13
Stanford*	32	8-13	.615	0-0	.000	3-6	.500	15	2	2	0	- 1	- 1	19
at Oregon State*	34	3-9	.333	0-0	.000	2-4	.500	2	5	- 1	- 1	0	2	8
at Oregon*	33	7-17	.412	0-4	.000	7-12	.583	8	3	3	- 1	0	- 1	21
vs. Utah*	27	4-9	.444	1-1	1.000	2-4	.500	7	3 2 2	2	- 1	2	2	- 11
vs. Colorado*	33	4-8	.500	0-0	.000	1-4	.250	9		3	2	3	3	9
vs. UCLA*	37	4-11	.364	1-3	.333	2-8	.250	8	4	8	- 1	0	2	- 11
vs.Weber State*	34	7-11	.636	1-1	1.000	1-4	.250	8	4	3	3	5	0	16
vs. Gonzaga*	23	8-10	.800	1-2	.500	1-3	.333	6	4	6	3	0	4	18
vs. San Diego State*	39	7-9	.778	1-1	1.000	0-3	.000	6	4	2	- 1	2	0	15
vs.Wisconsin*	39	3-11	.273	1-2	.500	1-2	.500	18	- 1	2	- 1	2	- 1	8

 $<sup>\</sup>ast$  - Game started

2 Dain4

#### **CAREER STATS**

					3-Point				K	ebs								
Year	G-S	Min/Avg	FG-FGA	Pct	FG-FGA	Pct	FT-FTA	Pct	0	D	Tot	AVG	AST	TO	BLK	STL	PF-D	PTS/AVG
2013-14	38-38	1187/31.2	189-382	.495	16-45	.356	76-180	.422	102	201	303	8.0	75	55	39	34	90-2	470/12.4
TOTAL	38-38	1187/31.2	189-382	.495	16-45	.356	76-180	.422	102	201	303	8.0	75	55	39	34	90-2	470/12.4

#### **PAC-12 CAREER STATS**

					3-1 OIIIC				174	CD3								
Year	G-S	Min/Avg	FG-FGA	Pct	FG-FGA	Pct	FT-FTA	Pct	0	D	Tot	AVG	AST	TO	BLK	STL	PF-D	PTS/AVG
2013-14	18-18	562/31.2	89-185	.481	3-17	.176	40-90	.444	48	94	142	7.9	31	21	10	15	46-2	219/12.2
TOTAL	18-18	562/31.2	89-185	.481	3-17	.176	40-90	.444	48	94	142	7.9	31	21	10	15	46-2	219/12.2



## **#23 RONDAE HOLLIS-JEFFERSON**

## FRESHMAN // FORWARD // 6-7 // 215 CHESTER, PA. (CHESTER)

Pct 3EG-A Pct FT-A Pct RR PE A TO R S PTS

#### As a Freshman (2013-14)

Pac-12 All-Freshman Team ... Scored 10 points, hauled in four rebounds and blocked two shots against Wisconsin in the Elite Eight ... Registered 15 points and six rebounds in the Sweet 16 win over San Diego State ... Scored a season-high 18 points, grabbed five rebounds, passed out five assists and blocked four shots in the win over Gonzaga in the third round of the NCAA Tournament ... Finished with 13 points, four rebounds and two blocks in the win over Weber State in the second round of the NCAA Tournament ... Scored six points and grabbed eight rebounds against UCLA in the Pac-12 Tournament finals ... Nearly had a double-double with 12 points and eight rebounds in the win over Colorado in the Pac-12 Tournament semis ... Scored seven points and pulled down a game-

high eight rebounds in the win over Utah in the Pac-12 Tournament quarters ... Came up big with 13 points, six rebounds and two blocks in the win at Oregon State ... Put forth an aggressive performance in the home win over Stanford as UA clinched the Pac-12 regular-season title, finishing with eight points, four assists and three blocks ... Turned out his second double-double with 12 points and 10 rebounds in the home win over California ... Registered 13 points, including six in overtime, and four rebounds in the win at Utah ... Put up nine points, eight rebounds and two steals at Arizona State ... Had a 16-point, five-rebound night in the home win over Oregon State ... Posted his first-career double-double in the home win over Oregon, finishing with 14 points and 10 rebounds to go along with three assists and two blocks ... Reeled off 10 points, seven boards and two blocks off the bench at Cal ... Put up eight points and three rebounds in the win at Stanford ... Nearly had a double-double off the bench in the home win over Utah, finishing with 10 points and seven rebounds ... Had four points, five rebounds and two steals in the home win over Colorado ... Came up just shy of a double-double in the home win over Arizona State, tallying 11 points and eight rebounds ... Had four points, six rebounds and three assists in the win at USC ... Fought through a tough shooting night to finish with seven rebounds and three assists in the win at UCLA ... Tallied four points and two rebounds in the home win over Washington State ... Started for a second time in the home win over Northern Arizona, finishing with 14 points and eight rebounds ... Made his first-career start and had eight points and eight boards in the home win over Southern ... Had three points and a pair of blocks in the home win over Northern Arizona, finishing with 14 points and eight rebounds ... Made his first-career start and had eight points and eight boards in the home win over Northern Arizona, finishing with 14 points and eight rebounds ... Made his

#### **HOLLIS-JEFFERSON'S CAREER HIGHS**

#### **2013-14 GAME-BY-GAME**

Points	
Total Rebounds	10, 2x, last vs. California (2/26/14)
Offensive Rebs	5, 2x, last vs. Utah (1/26/14)
Defensive Rebs	8 vs. California (2/26/14)
Field Goals	6, 3x, last vs. Oregon State (2/9/14)
Field Goal Att	13 vs. Oregon State (2/9/14)
3-Point Field Goals	
3-Point Field Goal Att.	1, 9x, last vs. Colorado (3/14/14)
Free Throws	8 vs. Gonzaga (3/23/14)
Free Throw Att	
Assists	6 vs. UNLV (12/7/13)
Blocks	4 vs. Gonzaga (3/23/14)
Steals	3 vs. Long Beach State (11/11/13)
Minutes	45 at Arizona State (2/14/14)

#### **HOLLIS-JEFFERSON'S 2013-14 SEASON HIGHS**

Points	18 vs. Gonzaga (3/23/14)
Total Rebounds	10, 2x, last vs. California (2/26/14)
Offensive Rebs	5, 2x, last vs. Utah (1/26/14)
Defensive Rebs	8 vs. California (2/26/14)
Field Goals	6, 3x, last vs. Oregon State (2/9/14)
Field Goal Att	13 vs. Oregon State (2/9/14)
3-Point Field Goals	
3-Point Field Goal Att	1, 9x, last vs. Colorado (3/14/14)
Free Throws	8 vs. Gonzaga (3/23/14)
Free Throw Att	10 vs. Cal Poly (11/8/13)
Assists	6 vs. UNLV (12/7/13)
Blocks	4 vs. Gonzaga (3/23/14)
Steals	3 vs. Long Beach State (11/11/13)
Minutes	45 at Arizona State (2/14/14)

Opponent	Mın.	FG-A	Pct.	3FG-A	Pct.	F I-A	Pct.	KB	<u>PF</u>	_A_	10	B	S	<u> </u>
Cal Poly	21	2-2	1.000	0-0	.000	6-10	.600	5	3	2	0	- 1	- 1	10
Long Beach State	22	2-3	.667	0-0	.000	3-5	.600	0	- 1	2	- 1	- 1	3	7
at San Diego State	18	2-5	.400	0-0	.000	3-4	.750	5	5	- 1	0	0	0	7
Fairleigh Dickinson	18	6-8	.750	0-0	.000	1-2	.500	7	0	- 1	0	- 1	0	13
Rhode Island	22	5-7	.714	1-1	1.000	2-4	.500	2	2	- 1	- 1	- 1	0	13
vs. Drexel	24	1-3	.333	0- I	.000	2-2	1.000	2	0	0	0	0	0	4
vs. Duke	27	3-6	.500	0-0	.000	1-4	.250	6	3	2	- 1	2	0	7
Texas Tech	26	1-3	.333	0-0	.000	7-8	.857	8	4	0	- 1	0	- 1	9
UNLV	28	4-8	.500	0- I	.000	1-2	.500	7	2	6	- 1	0	- 1	9
New Mexico State	23	5-12	.417	0-0	.000	2-3	.667	8	2	3	- 1	2	- 1	12
at Michigan	21	1-5	.200	0-0	.000	1-1	1.000	3	4	2	0	0	0	3
Southern*	27	3-7	.429	0- I	.000	2-4	.500	8	2	0	- 1	- 1	- 1	8
Northern Arizona*	27	4-8	.500	0-0	.000	6-7	.857	8	- 1	2	0	- 1	- 1	14
Washington State	23	2-4	.500	0-0	.000	2-3	.667	5		0	2	2	0	6
Washington	21	1-3	.333	0-0	.000	2-2	1.000	2	- 1	0	- 1	- 1	- 1	4
at UCLÁ	21	1-5	.200	0-0	.000	0-2	.000	7	4	3	3	0	0	2
at USC	21	2-7	.286	0- I	.000	0-0	.000	6	2	3	2	- 1	- 1	4
Arizona State	23	4-7	.571	0-0	.000	3-7	.429	8	2	2	2	- 1	ı	Ш
Colorado	25	2-6	.333	0-I	.000	0-0	.000	5	3	- 1	- 1	- 1	2	4
Utah	24	4-6	.667	0-0	.000	2-3	.667	7	4	ı	- 1	0	0	10
at Stanford	23	2-7	.286	0-0	.000	4-9	.444	3	- 1	- 1	3	- 1	0	8
at California	31	4-8	.500	0-0	.000	2-2	1.000	7	- 1	- 1	- 1	2	- 1	10
Oregon*	34	6-10	.600	0-0	.000	2-2	1.000	10	2	3	- 1	2	- [	14
Oregon State*	29	6-13	.462	0-0	.000	4-5	.800	5	3	3	- 1	0	2	16
at Arizona State*	45	3-4	.750	0-0	.000	3-4	.750	8	2	- 1	2	- 1	2	9
at Utah	31	5-11	.455	1-1	1.000	2-3	.667	4	4	I	3	- !	0	13
at Colorado	15	2-5	.400	0-0	.000	0-3	.000	2	5	0	- !	- [	0	4
California	25	4-10	.400	0- I	.000	4-4	1.000	10	Ţ	I.	I	I	0	12
Stanford	27	2-7	.286	0-0	.000	4-6	.667	3	4	4	0	3	0	8
at Oregon State	28	4-7	.571	0-I	.000	5-8	.625	6	- !	0	2	2	ı.	13
at Oregon	23	1-3	.333	0-0	.000	0-0	.000	5	Ţ	0	3	I	0	2
vs. Utah	22	3-6	.500	0-0	.000	1-2	.500	8	4	0	0	0		7
vs. Colorado	28	4-8	.500	0-I	.000	4-4	1.000	8	3	I	I	I		12
vs. UCLA*	28	2-6	.333	0-0	.000	2-3	.667	8	2	0	3	0	I	6
vs.Weber State	22	5-5	1.000	0-0	.000	3-5	.600	4	3	Ī	2	2	2	13
vs. Gonzaga	27	5-7	.714	0-0	.000	8-8	1.000	5	Ī	5	0	4	I	18
vs. San Diego State	29	4-8	.500	0-0	.000	7-8	.875	6	5	0	I	0	0	15
vs.Wisconsin	31	4-7	.571	0-0	.000	2-2	1.000	4	3	I	0	2	I	10

<sup>\* -</sup> Game started

2 Dai: 4

#### **CAREER STATS**

					3-Point				R	ebs								
<b>Y</b> ear	G-S	Min/Avg	FG-FGA	Pct	FG-FGA	Pct	FT-FTA	Pct	0	D	Tot	AVG	AST	TO	BLK	STL	PF-D	PTS/AVG
2013-14	38-6	960/25.3	121-247	.490	2-10	.200	103-151	.682	83	132	215	5.7	55	44	40	28	92-3	347/9.1
TOTAL	38-6	960/25.3	121-247	.490	2-10	.200	103-151	.682	83	132	215	5.7	55	44	40	28	92-3	347/9.1

#### **PAC-12 CAREER STATS**

					3-Foint				L/C	ebs								
Year	G-S	Min/Avg	FG-FGA	Pct	FG-FGA	Pct	FT-FTA	Pct	0	D	Tot	AVG	AST	TO	BLK	STL	PF-D	PTS/AVG
2013-14	18-3	469/26. Ĭ	55-123	.447	1-5	.200	39-63	.619	42	61	103	5.7	25	30	21	12	42-I	150/8.3
TOTAL	18-3	469/26.1	55-123	.447	1-5	.200	39-63	.619	42	61	103	5.7	25	30	21	12	42-I	150/8.3



# **#44 TREY MASON**

## FRESHMAN // GUARD // 6-2 // 185 LOS ANGELES, CALIF. (LOYOLA)

#### As a Freshman (2013-14)

Had a rebound and an assist in the win over Utah in the Pac-12 Tournament quarters ... Saw a minute of time in the home win over California ... Played a minute in the home win over Oregon State ... Played two minutes in the home win over Arizona State ... Logged a rebound and an assist in the home win over Washington State ... Played two minutes in the home win over Northern Arizona ... Scored two points in the home win over Southern ... Played two minutes in the NIT win over Rhode Island ... Recorded an assist in the NIT Season Tip-Off win over Fairleigh Dickinson ... Had three points and a rebound in the home win over Long Beach State.

#### **MASON'S CAREER HIGHS**

#### **2013-14 GAME-BY-GAME**

<b>Points</b> vs. Long Beach State (11/11/13)	<u>Opponent</u>	Min.	FG-A	Pct.	3FG-A	Pct.	FT-A	Pct.	RB	PF	Α	TO	В	<u>S</u>	PTS
	Cal Poly		DNP												
<b>Total Rebounds</b>	Long Beach State	3	1-1	1.000	1-1	1.000	0-0	.000	ı	0	0	ı	0	0	3
Offensive Rebs.	at San Diego State		DNP	000	0.0	000	0.0	000	^	_		_	_	^	^
<b>Defensive Rebs.</b>	Fairleigh Dickinson Rhode Island	4	0-1 0-0	.000	0-0 0-0	.000	0-0 0-0	.000	0	Ü	0	Ų	0	0	0
Field Goals	vs. Drexel	2	DNP	.000	0-0	.000	0-0	.000	U	1	U	- 1	U	U	U
Field Goal Att	vs. Duke		DNP												
	Texas Tech		DNP												
3-Point Field Goals vs. Long Beach State (11/11/13)	UNLV		DNP												
3-Point Field Goal Att vs. Long Beach State (11/11/13)	New Mexico State		DNP												
Free Throws	at Michigan		DNP						_		_	_	_	_	_
Free Throw Att.	Southern	ı	1-1 0-0	1.000	0-0	.000	0-0	.000	0	0	0	0	0	0	2
<b>Assists</b>	Northern Arizona Washington State	2 4	0-0	.000	0-0 0-0	.000	0-0 0-0	.000	0	0	0	0	0	0	0
	Washington	7	DNP	.000	0-0	.000	0-0	.000		U	'	U	U	U	U
Blocks	at UCLA		DNP												
Steals	at USC		DNP												
Minutes	Arizona State	2	0-0	.000	0-0	.000	0-0	.000	0	0	0	0	0	0	0
	Colorado		DNP												
MASON'S 2013-14 SEASON HIGHS	Utah at Stanford		DNP DNP												
	at California		DNP												
<b>Points</b> 3 vs. Long Beach State (11/11/13)	Oregon		DNP												
<b>Total Rebounds</b>	Oregon State	- 1	0-0	.000	0-0	.000	0-0	.000	0	- 1	0	0	0	0	0
Offensive Rebs.	at Arizona State		DNP												
<b>Defensive Rebs.</b>	at Utah		DNP												
	at Colorado California		DNP 0-0	.000	0-0	.000	0-0	.000	^	^	^	^	^	^	٥
Field Goals	Stanford	'	DNP	.000	0-0	.000	0-0	.000	U	U	U	U	U	U	U
Field Goal Att	at Oregon State		DNP												
3-Point Field Goals vs. Long Beach State (11/11/13)	at Oregon		DNP												
3-Point Field Goal Att vs. Long Beach State (11/11/13)	vs. Utah	2	0-0	.000	0-0	.000	0-0	.000	- 1	- 1	- 1	0	0	0	0
Free Throws	vs. Colorado		DNP												
Free Throw Att.	vs. UCLA vs. Weber State		DNP DNP												
	vs. Vveder State vs. Gonzaga		DNP												
Assists	vs. San Diego State		DNP												
Blocks	vs.Wisconsin		DNP												
Steals															

#### **CAREER STATS**

					3-Point				Re	ebs								
Year	G-S	Min/Avg	FG-FGA	Pct	FG-FGA	Pct	FT-FTA	Pct	0	D	Tot	AVG	AST	TO	BLK	STL	PF-D	PTS/AVG
2013-14	10-0	22/2.2	2-3	.667	1-1	1.000	0-0	.000	0	3	3	0.3	3	2	0	0	3-0	5/0.5
TOTAL	10-0	22/2.2	2-3	.667	1-1	1.000	0-0	.000	0	3	3	0.3	3	2	0	0	3-0	5/0.5

#### **PAC-12 CAREER STATS**

Minutes...... 4, 2x, last vs. Washington State (1/2/14)

					3-Foint					ebs								
<b>Y</b> ear	G-S	Min/Avg	FG-FGA	Pct	FG-FGA	Pct	FT-FTA	Pct	0	D	Tot	AVG	AST	то	BLK	STL	PF-D	PTS/AVG
2013-14	4-0	8/2.0	0-0	.000	0-0	.000	0-0	.000	0	- 1	- 1	0.3	- 1	0	0	0	1-0	0/0.0
TOTAL	4-0	8/2.0	0-0	.000	0-0	.000	0-0	.000	0	- 1	- 1	0.3	- 1	0	0	0	I-0	0/0.0

D - L -

2 Dain4



# **#24 ELLIOTT PITTS**

## FRESHMAN // GUARD // 6-5 // 180 DUBLIN, CALIF. (DE LA SALLE)

#### As a Freshman (2013-14)

Had three points and two rebounds against Wisconsin in the Elite Eight ... Knocked down a triple in the Sweet 16 win over San Diego State ... Grabbed two rebounds in the win over Gonzaga in the third round of the NCAA Tournament ... Had two points and a rebound in the win over Weber State in the second round of the NCAA Tournament ... Scored three points against UCLA in the Pac-12 Tournament finals ... Picked up a steal in the win over Colorado in the Pac-12 Tournament semis ... Had two points and an assist in the win over Utah in the Pac-12 Tournament quarters ... Scored two points and grabbed two boards at Oregon ... Had three points, three rebounds and an assist in the home win over Stanford as UA clinched the

regular-season Pac-12 title ... Chipped in three points and two boards in the home win over California ... Scored six points in the win at Colorado ... Corralled two rebounds in the win at Utah ... Grabbed three rebounds in the home win over Oregon State ... Recorded three points and three rebounds in the home win over Oregon ... Played three minutes at Cal ... Had two points and an assist in the home win over Arizona State ... Scored three points in the home win over Northern Arizona ... Had a point and a steal in the home win over Southern ... Saw three minutes of action in the home win over New Mexico State ... Played one minute in the home win over Texas Tech ... Had three points in the NIT win over Rhode Island ... Made his regular-season debut in the NIT Season Tip-Off win over Fairleigh Dickinson, finishing with five points and two assists.

#### **PITTS' CAREER HIGHS**

6 at Colorado (2/22/14)
2 vs. Stanford (3/2/14)
3 vs. Oregon State (2/9/14)
4 vs. Fairleigh Dickinson (11/18/13)
2 at Colorado (2/22/14)
3, 4x, last at Colorado (2/22/14)
2 vs.Arizona State (1/16/14)
4 vs. Arizona State (1/16/14)
2 vs. Fairleigh Dickinson (11/18/13)
I, 4x, last vs. Colorado (3/14/14)

#### PITTS' 2013-14 SEASON HIGHS

Points	6 at Colorado (2/22/14)
Total Rebounds	
Offensive Rebs	2 vs. Stanford (3/2/14)
Defensive Rebs	3 vs. Oregon State (2/9/14)
Field Goals	2, 2x, last at Colorado (2/22/14)
Field Goal Att	4 vs. Fairleigh Dickinson (11/18/13)
3-Point Field Goals	2 at Colorado (2/22/14)
3-Point Field Goal Att	3, 4x, last at Colorado (2/22/14)
Free Throws	2 vs.Arizona State (1/16/14)
Free Throw Att	4 vs.Arizona State (1/16/14)
Assists	2 vs. Fairleigh Dickinson (11/18/13)
Blocks	
Steals	1, 4x, last vs. Colorado (3/14/14)
Minutes	16 vs. Utah (3/13/14)

#### **2013-14 GAME-BY-GAME**

Opponent	Min.	FG-A	Pct.	3FG-A	Pct.	FT-A	Pct.	RB	PF	Α	то	В	S	PTS
Cal Poly		DNP												
Long Beach State		DNP												
at San Diego State		DNP												
Fairleigh Dickinson	14	2-4	.500	1-3	.333	0-2	.000	- 1	2	2	0	0	- 1	5
Rhode Island	6	1-2	.500	1-2	.500	0-0	.000	- 1	2	- 1	- 1	0	0	3
vs. Drexel		DNP												
vs. Duke		DNP												
Texas Tech	ı	0-0	.000	0-0	.000	0-0	.000	0	0	0	0	0	0	0
UNLV		DNP												
New Mexico State	3	0-0	.000	0-0	.000	0-0	.000	0	0	0	0	0	0	0
at Michigan		DNP												
Southern	6	0-0	.000	0-0	.000	1-2	.500	0	3	0		0	- 1	- 1
Northern Arizona	5	1-1	1.000	1-1	1.000	0-0	.000	0	- 1	0	0	0	0	3
Washington State		DNP												
Washington		DNP												
at UCLÁ		DNP												
at USC		DNP												
Arizona State	3	0-0	.000	0-0	.000	2-4	.500	0	0	- 1	0	0	0	2
Colorado		DNP												
Utah		DNP												
at Stanford		DNP												
at California	3	0-0	.000	0-0	.000	0-0	.000	0	0	0	0	0	0	0
Oregon	12	1-3	.333	1-3	.333	0-0	.000	3	0	0	0	0	0	3
Oregon State	14	0-3	.000	0-3	.000	0-0	.000	3	0	0	0	0	0	0
at Arizona State	5	0-2	.000	0-0	.000	0-0	.000	0	- 1	0	0	0	0	0
at Utah	13	0-2	.000	0-I	.000	0-0	.000	2	2	0	0	0	0	0
at Colorado	13	2-3	.667	2-3	.667	0-0	.000	- 1	0	0	0	0	0	6
California	13	1-2	.500	1-2	.500	0-0	.000	2	- 1	0	- 1	0	0	3
Stanford	15	1-2	.500	1-2	.500	0-0	.000	3	2	- 1	- 1	0	0	3
at Oregon State	10	0-0	.000	0-0	.000	0-0	.000	0	0	0	0	0	0	0
at Oregon	12	1-1	1.000	0-0	.000	0-0	.000	2	- 1	0	- 1	0	- 1	2
vs. Utah	16	1-2	.500	0- I	.000	0-0	.000	Ţ	- [	Ţ	0	0	0	2
vs. Colorado	7	0-0	.000	0-0	.000	0-0	.000	0	- 1	0	- 1	0	- 1	0
vs. UCLA	5	1-2	.500	1-2	.500	0-0	.000	0	0	0	0	0	0	3
vs.Weber State	7	1-2	.500	0- I	.000	0-0	.000	- 1	- 1	0	0	0	0	2
vs. Gonzaga	7	0-I	.000	0- I	.000	0-0	.000	2	0	0	0	0	0	0
vs. San Diego State	4	1-1	1.000	1-1	1.000	0-0	.000	0	0	0	0	0	0	3
vs.Wisconsin	7	1-2	.500	1-2	.500	0-0	.000	2	2	0	0	0	0	3

<sup>\* -</sup> Game started

2 Dai: 4

#### **CAREER STATS**

					3-Point				R	ebs								
Year	G-S	Min/Avg	FG-FGA	Pct	FG-FGA	Pct	FT-FTA	Pct	0	D	Tot	AVG	AST	TO	BLK	STL	PF-D	PTS/AVG
2013-14	24-0	201/8.4	15-35	.429	11-28	.393	3-8	.375	7	17	24	1.0	6	6	0	4	20-0	44/1.8
TOTAL	24-0	201/8.4	15-35	.429	11-28	.393	3-8	.375	7	17	24	1.0	6	6	0	4	20-0	44/1.8

#### **PAC-12 CAREER STATS**

				3-FUIIL					- N	ens								
Year	G-S	Min/Avg	FG-FGA	Pct	FG-FGA	Pct	FT-FTA	Pct	0	D	Tot	AVG	AST	TO	BLK	STL	PF-D	PTS/AVG
2013-14	11-0	113/10.3	6-18	.333	5-14	.357	0-0	.000	4	12	16	1.5	2	3	0	ı	7-0	19/1.7
TOTAL	11-0	113/10.3	6-18	.333	5-14	.357	0-0	.000	4	12	16	1.5	2	3	0	ı	7-0	19/1.7

Dobo

## **BRANDON ASHLEY**

Date	Opponent MIN	FG	3FG	FT	O-D-T	PF	Α	то	В	S	PTS
	Arizona State										
1/19/13		1-5	0-0	0-0	0-3-3	3	- 1	- 1	0	0	2
3/9/13	18	2-3	0-0	2-3	4-2-6	2	0	0	I	0	6
1/16/14	30	4-9	0-I	2-3	0-5-5	3	4		0	0	10
AVG	65-21.7	7-17	0- I	4-6	14-4.7	8	5	2	ı	0	18-6.0
	California					_	_			_	
2/10/13		4-10	0-0	4-5	5-4-9	2	0	I	0	2	12
2/1/14		0-2	0-1	0-0			0		0	0	0
AVG	231-15.5	4-12	0-I	4-5	10-5.0	2	0	2	0	2	12-6.0
	Colorado										
1/3/13		0-1	0-0	1-2	0-3-3	3	I	1	0	0	1
2/14/13		1-2	0-0	1-2	0-2-2	3	0	3	0	0	3
3/14/13	3 17 4 31	3-9	0-0	2-2	2-3-5	4	3	- 1	2	- 1	8
		6-7	-	2-2		3		3		2	15
AVG	81-20.3	10-19	1-1	6-8	14-3.5	13	5	8	3	3	27-6.8
	Oregon					_	_		_	_	_
1/10/13	3 17	1-5	0-0	1-1		3	0		0	0	3
AVG	17-17.0	1-5	0-0	1-1	1-1.0	3	0	I	0	0	3-3.0
	Oregon State										
	3 22	6-8		0-0	3-4-7	4		2	0		12
AVG	22-22.0	6-8	0-0	0-0	7-7.0	4	I	2	0	I	12-12.0
	Stanford										
2/6/13	13	2-8	0-0	2-3	0-3-3	5	0	0	0	0	6
	1 32	3-9	1-3	3-3	0-3-3	3	0	2			10
AVG		5-17	1-3	5-6	6-3.0	8	0	2	ı	I	16-8.0
	UCLA						_		_	_	_
1/24/13		3-6	0-0	3-6	3-5-8	4	0	I	0	2	9
3/2/13	17	0- I	0-0	0-0	2-2-4	3	2	- 1	0	0	0
3/15/13		7-8	0-0	1-1	1-2-3	2	- 1	4	0	I	15
1/9/14		2-5	0-I	5-6		4		4	0	0	9
AVG	95-23.8	12-20	0- I	9-13	18-4.5	13	4	10	0	3	33-8.3
	USC					_	_				
1/26/13		3-6	1-1	4-4	0-7-7	2	0	I	0	I	11
2/27/13		1-3	0-0	0-0	0-3-3	0	0	2	0	0	2
1/12/14		7-10	0-1	5-8		3	4	2	<u> </u>		19
AVG	75-25.0	11-19	1-2	9-12	12-4.0	5	4	5	ı	2	32-10.7
	Utah										
1/5/13		5-7	1-1	0-0	2-2-4	I	0	0	0	I	11
2/17/13		4-5	0-0	2-3	2-2-4	4	I	0	0	3	10
1/26/14		4-9	1-1	2-2	4-3-7	3	0	0	<u> </u>	0	
AVG		13-21	2-2	4-5	15-5.0	8	I	0	ı	4	32-10.7
	Washington				224						
1/31/13		1-3	0-0	1-2	3-3-6	2	0	2	0	0	3
2/20/13		3-5	0-0	4-4	2-3-5	4	I	0	0	0	10
1/4/14	29	2-5	0-0	5-6	2-1-3	4	2	2			9
AVG	71-23.7	6-13	0-0	10-12	14-4.7	10	3	4	ı	I	22-7.3
0 /0 / -	Washington State					_		_		_	
2/2/13		4-5	0-0	2-3	2-3-5	5	- !	2	0	0	10
2/23/13		3-4	0-0	1-2	0-3-3	5	I	2	1	0	7
1/2/14		3-8	0-2	1-2		3	2			0	7
AVG	63-21.0	10-17	0-2	4-7	16-5.3	13	4	5	2	0	24-8.0

## **ERIC CONKLIN**

Date Oppor	nent MIN	FG	3FG	FT (	<u> </u>	PF	Α.	<u>TO</u>	В	S	PTS
- Ar	izona State										
1/16/14	I	0-0	0-0	0-0	0-0-0	- 1	0	0	0	0	0
AVG	1-1.0	0-0	0-0	0-0	0-0.0	ı	0	0	0	0	0-0.0
Washi	ngton State										
1/2/14	4	1-1	0-0	0-0	0-0-0	0	0	0	0	0	2
AVG	4-4.0	1-1	0-0	0-0	0-0.0	0	0	0	0	0	2-2.0

## **AARON GORDON**

Date	Opponent M	IN	FG	3FG	FT	O-D-T	PF	Α	то	В	S	PTS
	Arizona State											
1/16/14	1	32	7-12	0-1	2-6	1-5-6	- 1	3	- 1	0	0	16
2/14/14	1	46	5-9	0- I	3-8	0-10-10	4	3		0	0	13
AVG	78-3	9.0	12-21	0-2	5-14	16-8.0	5	6	2	0	0	29-14.5
	California											
2/1/14		38	4-14	0-0	0-0	6-7-13	2	6	- 1	- 1	- 1	8
2/26/14	1	24	4-7	0-I	5-6	2-2-4	2	0		0		13
AVG	62-3	1.0	8-21	0-I	5-6	17-8.5	4	6	2	- 1	2	21-10.5
	Colorado											
1/23/14	1	32	6-12	0-I	0-0	1-3-4	2	3	0	0	2	12
2/22/14	1	27	10-13	2-2	1-3	3-5-8	3	0	0	- 1	0	23
3/14/14	1	33	4-8	0-0	1-4	5-4-9	2	3	2	3	3	9
AVG	92-3	0.7	20-33	2-3	2-7	21-7.0	7	6	2	4	5	44-14.7
	Oregon											
2/6/14			2-5	0-0	2-11	3-5-8	4	0	2	0	0	6
3/8/14		33	7-17	0-4	7-12	4-4-8		3		0		21
AVG	60-3	0.0	9-22	0-4	9-23	16-8.0	7	3	3	0	ı	27-13.5
	Oregon State											
2/9/14		31	8-12	1-1	0-I	2-3-5	- 1	- 1	2	- 1	- 1	17
3/5/14		34		0-0	2-4	0-2-2	5			0	2	8
AVG	65-3	2.5	11-21	1-1	2-5	7-3.5	6	2	3	- 1	3	25-12.5
	Stanford											
1/29/14	1	34	2-10	0-2	1-3	2-7-9	3	0	- 1	- 1	0	5
3/2/14	•		8-13	0-0		4-11-15	2	2	0			19
AVG	66-3	3.0	10-23	0-2	4-9	24-12.0	5	2	- 1	2	ı	24-12.0
	UCLA											
1/9/14		27	4-8	0-1	2-4	2-4-6	4	2	- 1	- 1	- 1	10
3/15/14	1	37	4-11	1-3	2-8	1-7-8	4	8		0	2	- 11
AVG	64-3	2.0	8-19	1-4	4-12	14-7.0	8	10	2	- 1	3	21-10.5
	USC											
1/12/14	1	33	4-11	0- I	4-6	4-4-8	L	0	0			12
AVG	33-3	3.0	4-11	0-I	4-6	8-8.0	- 1	0	0	- 1	- 1	12-12.0
	Utah											
1/26/14	1	31	3-13	0-I	4-10	7-5-12	2	2	- 1	2	- 1	10
2/19/14	1	20	1-3	0-0	1-3	0-3-3	5	2	5	- 1	2	3
3/13/14	1	27	4-9	1-1	2-4	1-6-7	2	2		2	2	
AVG	78-2	6.0	8-25	1-2	7-17	22-7.3	9	6	7	5	5	24-8.0
	Washington											
1/4/14			8-11	0-1	2-5	4-7-11				0		18
AVG	35-3	5.0	8-11	0-I	2-5	11-11.0	- 1	- 1	- 1	0	- 1	18-18.0
1/2/14						3-7-10		2	2	0	0	5
AVG	26-2	6.0	2-6	0-0	1-2	10-10.0	I	2	2	0	0	5-5.0

## **JACOB HAZZARD**

Date	Opponent	MIN	FG	3FG	FT	O-D-T	PF	Α	то	В	S	PTS
	Arizona Stat	e										
3/9/13		- 1	0-0	0-0	0-0	0-0-0	0	0	- 1	0	0	0
1/16/14		2	0-0	0-0	0-0	0-1-1	0	0		0	0	0
AVG		3-1.5	0-0	0-0	0-0	1-0.5	0	0	2	0	0	0-0.0
	California											
2/26/14		3	1-3	1-2	0-0	0-0-0	0	0	2	0	0	3
AVG		3-3.0	1-3	1-2	0-0	0-0.0	0	0	2	0	0	3-3.0
	Colorado											
2/22/14		2	2-2	1-1	0-0	0-0-0	0		0	0		5
AVG		2-2.0	2-2	1-1	0-0	0-0.0	0	ı	0	0	- 1	5-5.0
	Oregon State	е										
2/9/14			0-0	0-0	0-0	0-0-0	0	0	0	0	0	0
AVG		1-1.0	0-0	0-0	0-0	0-0.0	0	0	0	0	0	0-0.0
	Stanford											
3/2/14			0-0	0-0	0-0	0-0-0	0	0	0	0		0
AVG		1-1.0	0-0	0-0	0-0	0-0.0	0	0	0	0	- 1	0-0.0
	USC											
1/26/13		3	0-3	0-2	0-0	0-0-0	0	0	0	0	0	0
AVG		3-3.0	0-3	0-2	0-0	0-0.0	0	0	0	0	0	0-0.0
	Washington	State										
1/2/14		4	1-3	0-I	0-0	0-0-0	0	0	0	0	0	2
AVG		4-4.0	1-3	0- I	0-0	0-0.0	0	0	0	0	0	2-2.0

## **RONDAE HOLLIS-JEFFERSON**

Date Oppo	onent MIN	FG	3FG	FT	O-D-T	PF	Α	то	В	S	PTS
	na State										
1/16/14	23	4-7	0-0	3-7	3-5-8	2	2	2	- 1	- 1	- 11
2/14/14	45	3-4	0-0	3-4	3-5-8	2		2		2	9
AVG	68-34.0	7-11	0-0	6-11	16-8.0	4	3	4	2	3	20-10.0
Califo	rnia										
2/1/14	31	4-8	0-0	2-2	3-4-7	- 1	- 1	- 1	2	- 1	10
2/26/14	25	4-10	0-1	4-4	2-8-10					0	12
AVG	56-28.0	8-18	0-I	6-6	17-8.5	2	2	2	3	- 1	22-11.0
Color											
1/23/14	25	2-6	0-I	0-0	2-3-5	3	- 1	- 1	- 1	2	4
2/22/14	15	2-5	0-0	0-3	0-2-2	5	0	- 1	- 1	0	4
3/14/14		4-8	0- I	4-4	3-5-8	3					12
AVG	68-22.7	8-19	0-2	4-7	15-5.0	П	2	3	3	3	20-6.7
Orego											
2/6/14	34	6-10	0-0	2-2	4-6-10	2	3	- 1	2	- 1	14
	23	1-3	0-0	0-0	0-5-5		0	3		0	2
AVG	57-28.5	7-13	0-0	2-2	15-7.5	3	3	4	3	ı	16-8.0
	on State										
2/9/14	29	6-13	0-0	4-5	3-2-5	3	3	- 1	0	2	16
	28	4-7	0-I	5-8			0	2	2		13
AVG	57-28.5	10-20	0- I	9-13	11-5.5	4	3	3	2	3	29-14.5
Stanfo								_		_	_
1/29/14	23	2-7	0-0	4-9	2-1-3	I	I	3	I	0	8
3/2/14		2-7	0-0	4-6		4	4_	0	3_4	0	8
AVG	50-25.0	4-14	0-0	8-15	6-3.0	5	5	3	4	0	16-8.0
UCLA	A. 21	1-5	0-0	0-2	3-4-7	4	3	3	0	0	2
	28			2-3		2	0	3	0	I	
3/15/1 <del>4</del> AVG	49-24.5	2-6 3-11	0-0 <b>0-0</b>	2-5	1-7-8 15-7.5	- 6	3		0	$\dashv$	8-4.0
USC	47-24.3	3-11	0-0	2-3	15-7.5	0	3	0	U	٠,	0-4.0
1/12/14	21	2-7	0-I	0-0	5-1-6	2	3	2	1	- 1	4
AVG	21-21.0	2-7	0-I	0-0	6-6.0	2	3	2	Ť	i	4-4.0
Utah	21-21.0		٠	0-0	0-0.0	-	•	-	•	•	1-1.0
1/26/14	24	4-6	0-0	2-3	5-2-7	4	- 1	- 1	0	0	10
2/19/14	31	5-11	1-1	2-3	1-3-4	4	i	3	ĭ	0	13
3/13/14		3-6	0-0	1-2	3-5-8	4	0	0	0	i	7
	77-25.7	12-23	1-1	5-8	19-6.3	12	2	4	ĭ	ī	30-10.0
Wash				•	.,		_		•	•	
1/4/14	21	1-3	0-0	2-2	1-1-2	- 1	0	- 1	- 1	- 1	4
	21-21.0	1-3	0-0	2-2	2-2.0	i	0	i	i	ì	4-4.0
Wash	ington State										
	23	2-4	0-0	2-3	2-3-5	- 1	0	2	2	0	6

## **CHRIS JOHNSON**

Date Opp	onent MIN	FG	3FG	FT	O-D-T	PF	Α	то	В	S	PTS
Ariz	ona State										
1/16/14	2	0-0	0-0	1-2	0-0-0	0	0	0	0	0	
AVG	2-2.0	0-0	0-0	I-2	0-0.0	0	0	0	0	0	1-1.0
Calif	ornia										
2/26/14	I.	0-0	0-0	0-0	0-0-0	0	0	0	0	0	0
AVG	1-1.0	0-0	0-0	0-0	0-0.0	0	0	0	0	0	0-0.0
Oreg	gon State										
2/9/14		0-0	0-0	0-0	0-0-0	0	0	0	0	0	0
AVG	1-1.0	0-0	0-0	0-0	0-0.0	0	0	0	0	0	0-0.0
Utah	1										
3/13/14	2	1-1	1-1	0-0	0-0-0	0	0	0	0	0	3
AVG	2-2.0	1-1	1-1	0-0	0-0.0	0	0	0	0	0	3-3.0

## **NICK JOHNSON**

Date	Opponent MIN	FG	3FG	FT	O-D-T	PF	Α	то	В	s	PTS
12/31/1	Arizona State	5-8	3-5	1-2	1-1-2	4	1	- 1	0	1	14
3/4/12	24	1-5	0-3	3-4	1-4-5	4	2	4	0	2	5
1/19/13		7-13	2-3	3-4	0-2-2	2	2	2	ĭ	2	19
3/9/13	36	6-11	2-4	3-4	0-4-4	2	3	0	0	3	17
1/16/14	27	6-9	3-5	2-2	1-1-2	4	2	Ĺ	2	0	17
2/14/14	45	5-20	1-6	3-6	0-9-9	3	3	3	0	2	14
AVG	199-33.2 California	30-66	11-26	15-22	24-4.0	19	13	П	3	10	86-14.3
2/2/12	30	3-9	2-3	3-6	1-2-3	2	5	2	- 1	- 1	11
2/8/13	37	2-8	1-2	2-4	0-2-2	2	5	0	0	2	7
2/1/14	35	1-14	0-5	2-2	1-7-8	4	1	5	0	2	4
2/26/14 <b>AVG</b>	133-33.3	7-14 13-45	2-4 5-14	6-8 13-20	2-5-7	2 10	<u>5</u>	0	2	6	44-11.0
AVG	Colorado	13-43	3-14	13-20	20-5.0	10	10	,	2	•	44-11.0
1/21/12		1-5	0-3	0-0	1-3-4	3	2	2	0	0	2
2/9/12	34	1-7	1-5	6-8	0-5-5	5	2	4	- 1	0	9
3/10/12		2-10	1-6	0-1	0-1-1	I	0	2	0	0	5
1/3/13	37	2-11 3-5	I-6 I-2	7-8 2-2	0-5-5 0-4-4	4	4	1 4	0	3 I	12 9
2/14/13 3/14/13		3-3 6-7	2-2	4-5	0-4-4	J	3	2	ı	i	18
1/23/14		7-14	0-3	4-6	2-1-3	2	3	2	i	0	18
2/22/14		8-15	1-5	3-4	1-4-5	ī	6	ī	0	ĭ	20
3/14/14		5-12	2-5	4-4	0-4-4	i_	4	Ĺ	Ō	_ i	16
AVG	289-32.1	35-86	9-37	30-38	32-3.6	21	28	19	3	7	109-12.1
1/14/12	Oregon 22	2-6	1-4	2-2	0-3-3	2	2	- 1	2	0	7
1/10/13		5-9	1-3	1-3	1-5-6	3	2	4	2	3	12
2/6/14	39	5-16	0-5	8-11	0-2-2	2	5	0	0	2	18
3/8/14	32	4-12	1-3	2-2	0-5-5	4	2	2	Ĺ	ī	11
AVG	128-32.0	16-43	3-15	13-18	16-4.0	П	П	7	5	6	48-12.0
1/12/12	Oregon State	5-10	3-4	6-11	2-2-4	- 1	2	- 1	0	0	19
3/9/12	36	3-11	1-4	2-4	0-3-3	2	5	i	Ĭ	Ĭ	9
1/12/13	35	4-9	1-3	5-7	0-6-6	4	5	- 1	- 1	- 1	14
2/9/14	28	4-10	0-2	2-2	1-1-2	4	3	- 1	0	2	10
3/5/14	33	8-18	3-6	6-9	3-3-6	3	4		0	3	25
AVG	161-32.2	24-58	8-19	21-33	21-4.2	14	19	5	2	7	77-15.4
2/4/12	Stanford 33	4-9	0-2	2-6	0-7-7	0	0	- 1	1	0	10
2/6/13	30	1-5	0-2	0-0	0-7-7	2	3	i	2	i	2
1/29/14		4-9	3-4	5-9	0-5-5	3	4	0	Ī	i	16
3/2/14	33	3-13	2-4	3-4	1-2-3	0	4	2		0	
AVG	129-32.3 UCLA	12-36	5-12	10-19	17-4.3	5	П	4	5	2	39-9.8
1/5/12	27	1-6	0-4	0-0	0-1-1	1	- 1	1	0	0	2
2/25/12	. 23	1-6	1-3	0-0	1-2-3	2	- 1	0	0	- 1	3
3/8/12	31	1-4	0- I	3-4	1-2-3	- 1	- 1	2	4	0	5
1/24/13		9-19	1-5	4-4	3-2-5	5	2	I	0	2	23
3/2/13	30 34	4-10	2-5	0-0	0-3-3	!	2 5	2	0	0	10 10
3/15/13 1/9/14	35	3-12 9-15	2-2 3-7	2-2 1-2	1-2-3 2-2-4	l I	2	3	0	I	22
3/15/14		9-20	3-8	1-2	3-2-5	4	2	I	3	i	22
AVG	252-31.5	37-92		11-15	27-3.4	16	16	13	7	6	97-12.1
1/8/12	USC 28	2-9	0-2	0-0	1-6-7	5	- 1	3	0	0	4
2/23/12		3-6	2-3	1-2	0-5-5	4	3	4	Ĭ	I	9
1/26/13		6-8	0- I	2-4	0-2-2	2	0	4	2	2	14
2/27/13	23	2-6	0-2	0-I	1-2-3	- 1	3	3	0	- 1	4
1/12/14		6-13	3-7	0-0	0-2-2		3	0	0	5	15
AVG	135-27.0 Utah	19-42	5-15	3-7	19-3.8	13	10	14	3	9	46-9.2
1/19/12		4-7	3-4	0-0	2-2-4	- 1	3	4	0	- 1	11
2/11/12	. 33	5-11	3-7	5-5	1-3-4	4	3	0	0	3	18
1/5/13	30	2-9	1-3	2-2	0-2-2	I	I	- 1	- 1	I	7
2/17/13		1-3	1-3	1-4	1-3-4	2	4	0	0	4	4
1/26/14		9-18 4-10	I-4 I-2	3-5 6-7	0-4-4	2 1	2	3 I	0	0	22
2/19/14 3/13/14		4-10	2-3	6-7 4-4	2-0-2 0-3-3	2	3	2	I	0	15 14
AVG	225-32.1	29-64		21-27	23-3.3	13	16	ΙÎ	2	10	91-13.0
1/20/12	Washington 27	1-4	0-1	0-0	1-2-3	3	1	2	1	1	2
1/28/12 2/18/12		6-14	2-5	6-7	2-2-4	0	4	3	0	0	20
1/31/13		4-12	1-2	6-8	1-5-6	2	3	3	3	4	15
2/20/13		5-13	1-3	1-3	0-4-4	0	5	3	2	0	12
1/4/14	36	8-18	1-5	7-8	1-3-4		4	3	0	2	24
AVG	161-32.2 Washington State	24-61	5-16	20-26	21-4.2	6	17	14	6	7	73-14.6
1/26/12		2-8	1-4	2-2	0-4-4	2	2	2	0	2	7
2/16/12	30	1-5	0-3	0-1	1-3-4	3	3	2	Ĭ	0	2
2/2/13	31	2-5	0-2	2-2	0-3-3	0	5	0	0	0	6
2/23/13		2-6	1-3	3-5	2-0-2	I	6	2	- [	I	8
1/2/14	142 29 4	2-9	1-3	3-5	0-2-2	2		2		3	21.62
AVG	143-28.6	8-28	3-15	10-16	15-3.0	8	17	8	3	6	31-6.2

## **MATT KORCHECK**

Date	Opponent	MIN	FG	3FG	FT	O-D-T	PF	Α	то	В	S	PTS
	Arizona Sta											
1/16/14		3	1-1	0-0	0-0	1-0-1	0	0	0	0	- 1	2
2/14/14			0-0	0-0	0-0	0-0-0		0	0	0		0
AVG		4-2.0	1-1	0-0	0-0	1-0.5	- 1	0	0	0	2	2-1.0
	California											
2/1/14		1	0-0	0-0	0-0	0-0-0	0	0	0	0	0	0
2/26/14		5	1-1	0-0	0-0	1-0-1	0	0		- 1	0	2
AVG		6-3.0	1-1	0-0	0-0	1-0.5	0	0	- 1	- 1	0	2-1.0
	Colorado											
2/22/14		12	1-1	0-0	0-0	0-2-2	3	0	0	0	0	2
3/14/14		2	0-0	0-0	0-0	0-1-1	0	0	0	0	0	0
AVG		14-7.0	1-1	0-0	0-0	3-1.5	3	0	0	0	0	2-1.0
	Oregon											
3/8/14			0-0	0-0	0-0	0-1-1		0	0	0	0	0
AVG		1-1.0	0-0	0-0	0-0	1-1.0	- 1	0	0	0	0	0-0.0
	Oregon Star	te										
2/9/14	•	5	0-0	0-0	2-4	2-0-2	0	0	- 1	0	0	2
3/5/14			0-0	0-0	0-0	0-0-0		0	0	0	0	0
AVG		6-3.0	0-0	0-0	2-4	2-1.0	- 1	0	- 1	0	0	2-1.0
	Stanford											
3/2/14		5	0-0	0-0	2-2	1-1-2	0	0	0	0	0	2
AVG		5-5.0	0-0	0-0	2-2	2-2.0	0	0	0	0	0	2-2.0
	Utah											
2/19/14		2	1-1	0-0	0-0	0-0-0	0	0	0	- 1	0	2
3/13/14		Ш	0-0	0-0	0-0	0-4-4	0	0		0	0	0
AVG		13-6.5	1-1	0-0	0-0	4-2.0	0	0	- 1	- 1	0	2-1.0
	Washington	State										
1/2/14		5	0-0	0-0	0-0	0-2-2	2	0	0		0	0
AVG		5-5.0	0-0	0-0	0-0	2-2.0	2	0	0	- 1	0	0-0.0

## **TREY MASON**

Date Opponen	t MIN	FG	3FG	FT (	O-D-T	PF	Α	то	В	S	PTS
Arizona St	ate										
1/16/14	2	0-0	0-0	0-0	0-0-0	0	0	0	0	0	0
AVG	2-2.0	0-0	0-0	0-0	0-0.0	0	0	0	0	0	0-0.0
California											
2/26/14	1	0-0	0-0	0-0	0-0-0	0	0	0	0	0	0
AVG	1-1.0	0-0	0-0	0-0	0-0.0	0	0	0	0	0	0-0.0
Oregon State											
2/9/14		0-0	0-0	0-0	0-0-0		0	0	0	0	0
AVG	1-1.0	0-0	0-0	0-0	0-0.0	- 1	0	0	0	0	0-0.0
Utah											
3/13/14	2	0-0	0-0	0-0	0-1-1	- 1	- 1	0	0	0	0
AVG	2-2.0	0-0	0-0	0-0	1-1.0	- 1	- 1	0	0	0	0-0.0
Washingto	n State										
1/2/14	4	0-0	0-0	0-0	0-1-1	0		0	0	0	0
AVG	4-4.0	0-0	0-0	0-0	1-1.0	0	ı	0	0	0	0-0.0

## **JORDIN MAYES**

								_				
Date	Opponen		FG	3FG	FT (	O-D-T	PF	Α	то	В	S	PTS
	Arizona St											_
1/15/11 2/13/11		15 13	1-2 3-5	I-I I-3	0-0 0-0	0-3-3 0-0-0	0 I	2	I	0	0	3 7
12/31/1	ı	22	3-3 2-6	2-4	2-2	0-0-0	2	3	0 2	0	2	8
3/4/12	!	6	0-0	0-0	0-0	0-0-0	2	0	0	0	Ī	0
1/19/13		13	0-0	0-0	0-0	0-1-1	0	Ĭ	0	0	0	Ō
3/9/13		12	2-3	1-2	1-2	0-0-0	I	0	I	0	I	6
1/16/14		4	0-2	0-0	0-0	0-0-0	2	I	0	0	0	0
2/14/14 AVG		87-10.9	0-0 <b>8-18</b>	0-0 <b>5-10</b>	0-0 <b>3-4</b>	0-0-0 <b>6-0.8</b>	0 <b>8</b>	<u>0</u> 7	<u>0</u>	0	0 4	24-3.0
AVG	California	07-10.7	0-10	3-10	3-4	0-0.0	0	,	7	U	7	24-3.0
1/6/11	Camorina	13	0-2	0- I	0-0	0-0-0	2	- 1	0	0	0	0
2/5/11		17	3-8	3-4	0-0	1-1-2	0	- 1	- 1	0	0	9
2/2/12		13	2-3	0-0	2-2	2-0-2	0	I	1	0	0	6
2/10/13		7	0-1	0-0	2-2	0-1-1	0	I	0	0	I	2
2/26/14 <b>AVG</b>		55-11.0	0-0 <b>5-14</b>	0-0 <b>3-5</b>	0-2 <b>4-6</b>	0-2-2 <b>7-1.4</b>	3	0	0 2	0 0	0 I	17-3.4
AVG	Colorado	33-11.0	3-14	3-3	4-0	7-1.4	,	7	-	U	•	17-3.4
1/21/12		14	0-5	0-4	0-0	0-0-0	2	0	0	0	0	0
3/10/12		23	0-2	0- I	0-0	0-5-5	- 1	2	- 1	0	0	0
1/3/13		Ш	2-4	0-1	0-0	0-2-2	I	- 1	0	0	2	4
2/14/13		. 8	0-1	0-1	0-0	0-0-0	2	I	0	0	0	0
3/14/13 1/23/14		11	3-7 1-2	2-3 0-0	0-0 0-1	1-0-1 0-0-0	2	0	0	0	0	8 2
2/22/14		7	1-1	0-0	0-0	0-0-0	ĭ	3	0	0	2	2
3/14/14		10	2-4	1-3	1-2	0-2-2	i	Ĭ	Ö	Ö	0	6
AVG		86-10.8	9-26	3-13	1-3	10-1.3	10	8	2	0	4	22-2.8
	Oregon										_	_
12/30/1	0	17	2-4	0-1	1-1	0-1-1	ı.	!	0	0	0	5
3/5/11 1/14/12		12 13	I-3 I-2	1-2 0-1	0-0 0-0	0-1-1 0-1-1	l I	1 2	1 2	0	0 I	3 2
1/14/12		13	1-2 1-2	U-1  -	0-0	0-1-1	i	0	I	0	0	3
3/8/14		3	0- I	0-0	0-0	0-0-0	i	0	0	Ö	ĭ	0
AVG		58-11.6	5-12	2-5	1-1	3-0.6	5	4	4	0	2	13-2.6
	Oregon St								_		_	_
1/2/11		14	1-3	1-3	0-0	0-0-0	l I	I	2	0	0	3
3/3/11 3/10/11		10 13	1-2 1-4	0-1 0-2	0-0 2-3	0-0-0 0-0-0	i	0 I	0 I	0	0	2 4
1/12/12		22	1-7	0-2 0-1	3-4	0-0-0	i	2	3	0	ĺ	5
3/9/12		20	1-3	0-2	0-0	1-2-3	i	Ī	0	0	i	2
1/12/13		9	1-2	0- I	1-3	0-0-0	0	2	- 1	0	0	3
2/9/14		5	1-2	1-2	6-6	0-1-1	- 1	0	0	0	0	9
3/5/14		2	0-1	0-0	0-0	0-0-0	0			0		0
AVG	Stanford	95-11.9	7-19	2-12	12-16	5-0.6	6	8	8	0	5	28-3.5
1/9/11	Stanioru	13	0-3	0-2	0-0	0-2-2	- 1	3	- 1	0	0	0
2/3/11		14	0-2	0-1	0-0	0-0-0	i	Ĭ	0	0	0	0
2/6/13		14	1-3	0-2	0-0	0-1-1	0	0	0	0	2	2
1/29/14		- 1	0- I	0-0	0-0	0-0-0	0	0	I	0	0	0
3/2/14		15	0-2	0-2	0-0	0-0-0		0	<del>_</del>	0_	0	0
AVG	UCLA	57-11.4	1-11	0-7	0-0	3-0.6	3	4	3	0	2	2-0.4
1/27/11	UCLA	12	3-4	1-1	1-2	0-0-0	- 1	0	- 1	0	2	8
2/26/11		18	2-5	0-2	0-0	0-0-0	2	0	0	0	0	4
1/5/12		15	0-4	0-3	0-0	0-1-1	I	- 1	0	0	0	0
3/8/12		25	0-6	0-1	0-0	0-2-2	I	2	2	0	2	0
1/24/13		9	0-3	0-1	0-0	1-0-1	0	I	!	0	0	0
3/2/13 3/15/13		13 11	3-6 0-1	1-2 0-0	1-2 0-0	0-0-0 0-1-1	I 0	2	I I	0	0	8
1/9/14		3	0-1 0-1	0-0 0-1	0-0	0-1-1	i	Ī	0	0	0	0
3/15/14		3	0-0	0-0	0-0	0-0-0	0	0	0	0	0	0
AVG		109-12.1	8-30	2-11	2-4	6-0.7	7	7	6	0	4	20-2.2
. /00 ::	USC			• -					_	_		_
1/29/11		20 15	3-4	2-3	0-0	0-1-1	0 I	I 0	0	0	0	8
3/11/11		15	1-2 3-6	1-2 2-3	0-0 0-0	0-2-2 0-2-2	4	3	0	0	0	3 8
1/8/12		22	2-7	0-3	0-0 0-1	0-2-2	2	3	Ī	0	2	4
2/13/12		2	1-1	0-0	0-0	0-0-0	0	0	0	0	0	2
1/26/13		16	0-3	0-3	0-0	0-2-2	2	2	0	I	0	0
2/27/13		8	1-1	1-1	0-0	0-0-0	3	0	0	0	0	3
1/12/14 AVG		96-12.0	0-0 11-24	0-0 <b>6-15</b>	0-0 <b>0-1</b>	0-0-0 11-1.4	0	<u>0</u>	0 I	0	0 3	28-3.5
Α, σ	Utah	70-12.0		0-15	0-1			,	•	٠	•	20-3.3
1/19/12		22	3-6	1-1	1-1	0-1-1	- 1	- 1	0	0	2	8
1/5/13		12	0-3	0-3	0-0	0-1-1	0	- 1	0	0	0	0
2/17/13		5	0- I	0-1	0-0	0-0-0	0	0	I	0	0	0
2/19/14 3/13/14		5 13	0-1 3-5	0-0 0-2	0-0 0-0	0-0-0 0-1-1	0	I 0	0 I	0	0	0 6
AVG		57-11.4	6-16	I-7	I-I	3-0.6	Ī	3	2	0	3	14-2.8
	Washingto		5-10	,	121	3-3.0	•	,	-	٠	-	2.0
1/20/11	9	10	1-3	0-2	0-4	0-2-2	3	- 1	2	0	0	2
2/19/11		10	1-7	1-2	0-0	1-0-1	- 1	0	2	0	I	3
3/12/11		17	2-2	2-2	0-0	0-2-2	- [	- !	2	0	0	6
1/28/12		13 3	0-3 0-0	0-1 0-0	0-0 0-0	0-1-1 0-0-0	I 0	0	I	0	I 0	0
2/20/13		3 6	0-0 0-1	0-0	0-0	0-0-0 1-0-1	0	0	0	0	0	0
AVG		59-9.8	4-16	3-7	0-4	7-1.2	6	3	8	0	2	11-1.8
	Washingto	n State										
1/22/11	-	12	1-4	1-2	0-0	0-0-0	0	0	0	0	0	3
2/17/11		11	0-3	0-2	2-2	0-1-1	I	0	- !	0	1	2
1/26/12 2/2/13		18 21	1-2 1-4	0-1 1-4	0-0 0-0	0-1-1 0-3-3	2	3	I 0	0	2	2
2/2/13		21	0-0	0-0	0-0	0-3-3	0	0	0	0	0	0
1/2/14		10	1-2	1-2	I-2	2-2-4	i	ı	0	0	0	4
AVG		74-12.3	4-15	3-11	3-4	9-1.5	6	4	2	0	3	14-2.3

## T.J. McCONNELL

Date	Opponent MIN	FG	3FG	FT	O-D-T	PF	Α	то	В	S	PTS
Arizona State											
1/16/14	24	4-5	2-3	0-0	0-1-1	3	6	2	- 1	3	10
2/14/14	47	7-15	3-5	0-2	1-4-5	3	2	6		Ĺ	17
AVG	71-35.5	11-20	5-8	0-2	6-3.0	6	8	8	2	4	27-13.5
	California										
2/1/14	35	6-12	1-3	0-0	0-1-1	2	0	- 1	0	2	13
2/26/14	33	6-10	1-3	0-0	0-4-4	2	6		0	3	13
AVG	68-34.0	12-22	2-6	0-0	5-2.5	4	6	2	0	5	26-13.0
	Colorado										
1/23/14		1-5	0-2	0- I	1-2-3	3	3	- 1	- 1	2	2
2/22/14		3-7	1-3	2-2	0-1-1	- 1	10	0	0	4	9
	32	5-8	2-3	0-0	1-3-4	3	5	0	0		12
AVG		9-20	3-8	2-3	8-2.7	7	18	I	- 1	7	23-7.7
	Oregon										
2/6/14	36 37	2-9	2-6	0-0	2-1-3	3	3	1	0	0	6
		4-7	1-2	0- I		3	4	2		0	9
AVG	73-36.5	6-16	3-8	0-I	6-3.0	6	7	3	- 1	0	15-7.5
	Oregon State										
2/9/14	30	5-8	0-2	1-2	3-3-6	- 1	6	1	0	2	Ш
3/5/14			0-3	0-0		4_	8		0		4
AVG	64-32.0	7-17	0-5	1-2	7-3.5	5	14	2	0	3	15-7.5
	Stanford					_					
1/29/14		5-8	1-3	0-0	0-8-8	3	4	0	0	I	H
		5-10	0- I		1-1-2	3	4	2	0	2	14
AVG	67-33.5	10-18	I-4	4-4	10-5.0	6	8	2	0	3	25-12.5
	UCLA										
1/9/14	34	3-6	0-2	2-2	0-7-7	4	7	4	0	2	8
	32	2-5	1-2	1-2		3	6		0	2	6
AVG	66-33.0	5-11	1-4	3-4	10-5.0	7	13	6	0	4	14-7.0
	USC										
	36			0-0			6		0	2	19
AVG	36-36.0	7-12	5-7	0-0	4-4.0	ı	6	2	0	2	19-19.0
	Utah					_			_		_
1/26/14		2-9	1-5	0-0	1-3-4	3	4	4	0	- 1	5
2/19/14	40	5-13	0-2	1-2	0-3-3	3	6	0	0	3	11
3/13/14	24	6-8	1-3	0-0	0-4-4	2	4	2	0	0	13
AVG	100-33.3	13-30	2-10	1-2	11-3.7	8	14	6	0	4	29-9.7
1/4/14	Washington			2.2	0.5.5	_	,	_			
	35			2-2		2	6			4	4
AVG	35-35.0	1-5	0-I	2-2	5-5.0	2	6	2	I	4	4-4.0
	Washington State										
1/2/14	Washington State 24	2 /	0-3	2-2	1-3-4	2	2	2	٥	2	ρ
AVG	24-24.0	3-6 <b>3-6</b>	0-3	2-2		3	3	2 2	0 0	2	8-8.0
AVG	24-24.0	3-0	0-3	2-2	4-4.0	3	3		U		0-0.0

## **DREW MELLON**

Date Opponen	t MIN	FG	3FG	FT	O-D-T	PF	Α	TO	В	S	PTS
Arizona St	ate										
3/9/13		0-0	0-0	0-0	0-0-0	0	0	0	0	0	0
AVG	1-1.0	0-0	0-0	0-0	0-0.0	0	0	0	0	0	0-0.0
California											
2/26/14	1	0-0	0-0	0-0	0-0-0	0	0	0	0	0	0
AVG	1-1.0	0-0	0-0	0-0	0-0.0	0	0	0	0	0	0-0.0
USC											
1/26/13	2	0-0	0-0	0-0	0-0-0	0	0	0	0	0	0
AVG	2-2.0	0-0	0-0	0-0	0-0.0	0	0	0	0	0	0-0.0
Washingto	n State										
1/26/12	- 1	0-0	0-0	0-0	0-0-0	- 1	0	0	0	0	0
1/2/14	3	0-0	0-0	0-0	0-0-0	0		0	0	0	0
AVG	4-2.0	0-0	0-0	0-0	0-0.0	- 1	- 1	0	0	0	0-0.0

# **ZACH PETERS**

Date Opponer	nt MIN	FG	3FG	FT	O-D-T	PF	Α	то	В	S	PTS
Arizona S	tate										
1/16/14		0-0	0-0	0-0	0-0-0	0	0	0	0	0	0
AVG	1-1.0	0-0	0-0	0-0	0-0.0	0	0	0	0	0	0-0.0
California											
2/26/14	3	0-0	0-0	0-0	0-0-0	2	0	0	0	0	0
AVG	3-3.0	0-0	0-0	0-0	0-0.0	2	0	0	0	0	0-0.0
Colorado											
2/22/14	3	0-0	0-0	0-0	0-0-0	0	0	- 1	0	0	0
3/14/14		0-0	0-0	0-0	0-0-0	0	0	0	0	0	0
AVG	4-2.0	0-0	0-0	0-0	0-0.0	0	0	- 1	0	0	0-0.0
Oregon St	ate										
2/9/14		0-0	0-0	0-0	0-0-0	0	0	0	0	0	0
AVG	1-1.0	0-0	0-0	0-0	0-0.0	0	0	0	0	0	0-0.0
Utah											
3/13/14	4	0- I	0- I	0-0	0-1-1	0	0	0	0	0	0
AVG	4-4.0	0-I	0-I	0-0	1-1.0	0	0	0	0	0	0-0.0

# **ELLIOTT PITTS**

Date (	Opponent	MIN	FG	3FG	FT	O-D-T	PF	Α	то	В	S	PTS
	Arizona Sta	ite										
1/16/14		3	0-0	0-0	2-4	0-0-0	0	- 1	0	0	0	2
2/14/14		5	0-2	0-0	0-0	0-0-0		0	0	0	0	0
AVG		8-4.0	0-2	0-0	2-4	0-0.0	- 1	- 1	0	0	0	2-1.0
(	California											
2/1/14		3	0-0	0-0	0-0	0-0-0	0	0	0	0	0	0
2/26/14		13	1-2	1-2	0-0	0-2-2		0		0	0	3
AVG		16-8.0	1-2	1-2	0-0	2-1.0	- 1	0	- 1	0	0	3-1.5
(	Colorado											
2/22/14		13	2-3	2-3	0-0	0-1-1	0	0	0	0	0	6
3/14/14		7	0-0	0-0	0-0	0-0-0		0		0		0
AVG		20-10.0	2-3	2-3	0-0	1-0.5	- 1	0	- 1	0	- 1	6-3.0
(	Oregon											
2/6/14		12	1-3	1-3	0-0	1-2-3	0	0	0	0	0	3
3/8/14		12	1-1	0-0	0-0	0-2-2		0		0		2
AVG		24-12.0	2-4	1-3	0-0	5-2.5	- 1	0	- 1	0	- 1	5-2.5
(	Oregon Sta	te										
2/9/14		14	0-3	0-3	0-0	0-3-3	0	0	0	0	0	0
3/5/14		10	0-0	0-0	0-0	0-0-0	0	0	0	0	0	0
AVG		24-12.0	0-3	0-3	0-0	3-1.5	0	0	0	0	0	0-0.0
	Stanford											
3/2/14		15	1-2	1-2	0-0	2-1-3	2			0	0	3
AVG		15-15.0	I-2	1-2	0-0	3-3.0	2	- 1	- 1	0	0	3-3.0
	UCLA											
3/15/14		5	1-2	1-2	0-0	0-0-0	0	0	0	0	0	3
AVG		5-5.0	I-2	1-2	0-0	0-0.0	0	0	0	0	0	3-3.0
- 1	Utah											
2/19/14		13	0-2	0- I	0-0	1-1-2	2	0	0	0	0	0
3/13/14		16	1-2	0- I	0-0	1-0-1			0	0	0	2
AVG		29-14.5	1-4	0-2	0-0	3-1.5	3	I	0	0	0	2-1.0

# **KALEB TARCZEWSKI**

Date	Opponent MIN	FG	3FG	FT	O-D-T	PF	Α	то	В	S	PTS
	Arizona State								_		_
1/19/13		1-3	0-0	3-5	3-5-8	4	0	- 1	0	- 1	5
3/9/13	26	4-4	0-0	1-2	2-6-8	2	I	3	0	0	9
1/16/14		5-9	0-0	2-2	2-6-8	2	0	2	2	0	12
2/14/14		3-8	0-0	7-10	6-7-13	4	0	2	0	0	13
AVG	118-29.5	13-25	0-0	13-19	37-9.3	12	I	8	2	I	39-9.8
2/10/12	California	2.2	0.0	2.2	1-1-2	- 1	0	2	2	^	,
2/10/13	16 35	2-2 3-8	0-0 0-0	2-3 12-12	1-1-2	2	I	2	2 1	0	6 18
2/1/14		3-6 7-9	0-0	2-12	0-3-3	2	i	ı	i	0	16
AVG	80-26.7	12-19	0-0	16-17	11-3.7	- 5	2	3	4	0	40-13.3
AVG	Colorado	12-17	0-0	10-17	11-3.7	3	_	,	7	U	40-13.3
1/3/13	23	4-7	0-0	2-4	2-2-4	- 1	0	0	- 1	0	10
2/14/13		2-5	0-0	2-7	2-4-6	4	0	ĭ	0	0	6
3/14/13		2-4	0-0	0-0	2-3-5	3	0	Ö	0	0	4
1/23/14		3-4	0-0	1-2	3-5-8	2	2	0	ĭ	0	7
2/22/14		5-7	0-0	3-5	1-5-6	4	2	3	- i	0	13
3/14/14	1 26	2-4	0-0	1-2	2-5-7	3	0	6	0	0	5
AVG	145-24.2	18-31	0-0	9-15	36-6.0	17	4	10	3	ō	45-7.5
	Oregon						-		-	-	
1/10/13		2-6	0-0	0-0	1-5-6	0	0	0	- 1	0	4
2/6/14	36	4-9	0-0	4-5	5-2-7	2	Ĺ	2	- 1	0	12
3/8/14	31	5-8	0-0	2-4	3-2-5	3	0	4	0	0	12
AVG	88-29.3	11-23	0-0	6-9	18-6.0	5	- 1	6	2	0	28-9.3
	Oregon State										
1/12/13		1-3	0-0	3-3	2-3-5	- 1	0	5	0	- 1	5
2/9/14	31	4-6	0-0	0-3	1-6-7	2	0	- 1	0	0	8
3/5/14	31	3-4	0-0	6-9	1-8-9	4	0	2	0	0	12
AVG	84-28.0	8-13	0-0	9-15	21-7.0	7	0	8	0	- 1	25-8.3
	Stanford										
2/6/13	13	0-I	0-0	1-4	1-1-2	0	0	3	0	0	- 1
1/29/14	26	1-4	0-0	3-3	1-3-4	4	- 1	- 1	0	- 1	5
3/2/14	16	3-3	0-0	4-6	1-5-6	5	0			0	10
AVG	55-18.3	4-8	0-0	8-13	12-4.0	9	ı	5	- 1	ı	16-5.3
	UCLA										
1/24/13		0-2	0-0	0-0	1-0-1	2	0	- 1	2	0	0
3/2/13	26	2-4	0-0	2-2	2-8-10	0	0	2	2	0	6
3/15/13		2-4	0-0	2-4	4-9-13	5	I	0	- 1	0	6
1/9/14	33	6-6	0-0	4-6	3-5-8	2	0	2	I	0	16
3/15/14		6-9	0-0	0-0	1-6-7	0 <b>9</b>	0 	0 <b>5</b>	0	0	12
AVG	137-27.4 USC	16-25	0-0	8-12	39-7.8	y	- 1	5	6	0	40-8.0
1/26/13		3-7	0-0	4-7	3-4-7	2	0	2	0	1	10
2/27/13		2-6	0-0	4-7 4-4	3-4-7 2-6-8	5	I	2	0	i	8
1/12/14		2-6  -	0-0	0-0	0-5-5	3	0	Z I	ı	0	2
AVG	79-26.3	6-14	0-0	8-11	20-6.7	10	ī	5	Ť	2	20-6.7
713	Utah	0-14	0-0	0-11	20-0.7		•	,	•	_	20-0.7
1/5/13	25	2-8	0-0	0-0	7-2-9	2	0	2	1	0	4
2/17/13		4-5	0-0	1-2	2-2-4	0	0	ĺ	i	0	9
1/26/14		1-1	0-0	2-2	1-2-3	i	0	i	0	0	4
2/19/14		2-5	0-0	4-4	4-6-10	2	0	2	3	0	8
3/13/14		3-5	0-0	3-4	1-4-5	ĺ	0	ĺ	0	0	9
AVG	133-26.6	12-24	0-0	10-12	31-6.2	6	0	7	5	0	34-6.8
	Washington										
1/31/13		2-5	0-0	6-7	3-5-8	5	0	2	0	0	10
2/20/13		4-6	0-0	2-5	3-5-8	2	0	0	0	Ī	10
1/4/14		2-10	0-0	3-3	4-4-8	4	Ĺ	2	0		7
AVG	81-27.0	8-21	0-0	11-15	24-8.0	- 11	- 1	4	0	2	27-9.0
	Washington State										
2/2/13	20	3-5	0-0	4-4	0-4-4	4	0	- 1	0	0	10
2/23/13		4-6	0-0	4-5	1-5-6	2	2	- 1	0	0	12
1/2/14	22	3-3	0-0	5-6	2-1-3	- 1	0	- 1		0	
AVG	65-21.7	10-14	0-0	13-15	13-4.3	7	2	3	- 1	0	33-11.0

# **GABE YORK**

Date	Opponer	nt MIN	FG	3FG	FT	O-D-T	PF	Δ	то	В	S	PTS
Duce	Arizona St			J. U		<u> </u>	•••					
1/16/14		21	3-7	3-5	1-2	1-3-4	4	2	- 1	0	0	10
					0-0		2	0	i	0	0	0
AVG		35-17.5	3-13	3-9	1-2	7-3.5	6	2	2	0	0	10-5.0
	California						-	_	_	-	-	
2/1/14		20	2-4	1-2	0-0	1-1-2	2	0	- 1	0	0	5
2/26/14		26	1-7	1-3	0-0	4-1-5	2	5	0	0	0	3
AVG		46-23.0	3-11	2-5	0-0	7-3.5	4	5	ī	0	0	8-4.0
	Colorado											
1/23/14		21	3-9	2-7	1-2	0-2-2	- 1	3	0	0	0	9
2/22/14		30	1-4	1-3	1-2	0-10-10	3	2	0	0	0	4
3/14/14		27	1-5	1-5	0-0	0-1-1	2	2	I	- 1	0	3
			5-18	4-15	2-4	13-4.3	6	7	- 1	- 1	0	16-5.3
2/6/14	•	24	2-3	1-2	3-6	0-1-1	- 1	3	- 1	0	0	8
3/8/14		28	0-3	0-2	0-0	0-4-4	0	3	- 1	0	3	0
AVG		52-26.0	2-6	1-4	3-6	5-2.5	- 1	6	2	0	3	8-4.0
	Oregon St	ate										
2/9/14	•	23	1-4	1-2	0-0	0-1-1	2	2	- 1	0	0	3
3/5/14		27	4-9	4-9	0-0	0-0-0	0		0	0	0	12
AVG		50-25.0	5-13	5-11	0-0	1-0.5	2	3	- 1	0	0	15-7.5
	Stanford											
1/29/14		16	1-2	1-2	2-2	0-1-1	- 1	2	0	0	0	5
3/2/14		24	4-9	3-5	1-1	0-3-3	0	0		0	0	12
AVG		40-20.0	5-11	4-7	3-3	4-2.0	- 1	2	ı	0	0	17-8.5
	UCLA											
1/9/14		18	3-6	3-6	3-4	1-0-1	- 1	2	0	0	0	12
3/15/14		20	4-8	3-7	0-0	0-1-1	2	0	0	0	$\perp$	
AVG		38-19.0	7-14	6-13	3-4	2-1.0	3	2	0	0	- 1	23-11.5
	USC											
1/26/13		8	2-5	2-5	1-2	0-0-0	0	0	0	0	0	7
2/27/13		3	0-0	0-0	0-0	0-0-0	0	0	0	0	0	0
1/12/14			0-4	0-3	2-2	0-1-1				0	0	2
AVG		22-7.3	2-9	2-8	3-4	1-0.3	3	I	- 1	0	0	9-3.0
	Utah											
1/26/14		14	1-4	0-3	1-1	0-1-1	0	- 1	0	0	0	3
2/19/14		36	6-10	3-6	0-0	1-3-4	2	2	2	0	- 1	15
3/13/14		30	2-8		0-0	0-1-1	3	2	0	0	2	6
AVG		80-26.7	9-22	5-15	1-1	6-2.0	5	5	2	0	3	24-8.0
	Washingto	on 2						_		_	_	_
1/31/13		. 2	0-0	0-0	0-0	0-0-0	0	0	0	0	0	0
1/4/14		17			0-0				0		0	5
			2-5	I-2	0-0	1-0.5	I	- 1	0	ı	0	5-2.5
	Washingto									_		_
2/2/13		6	1-4	1-3	0-0	0-0-0	0	I	0	0	0	3
2/23/13		6	0-1	0-1	0-0	0-0-0	0	0	0	0	0	0
1/2/14		22	2-3	2-3	1-2	0-1-1		2		0	_	7
AVG		34-11.3	3-8	3-7	1-2	1-0.3	I	3	ı	0	I	10-3.3

1	Cal Poly
	#6/5 Arizona
Nov. 8, 2013	Attendance: 14,545

ıl Poly	FG	3FG	FT	O-D-R	PF	TP	Α	то	В	s	MIN	
Nwaba	4-10	0-0	4-5	2-2-4	3	12	0	0	0	1	28	
Eversley	4-15	3-7	6-6	1-4-5	4	17	2	2	0	0	38	
Gordon	0-1	0-0	0-0	0-2-2	4	0	0	2	0	0	8	
Johnson	0-1	0-I	1-2	2-1-3	2	- 1	3	2	0	0	23	
Odister	7-14	7-14	0-0	1-2-3	- 1	21	- 1	0	0	-1	34	
Love	2-3	0-0	0-0	1-1-2	- 1	4	5	-1	0	2	20	
Shipley	0-0	0-0	0-0	0-0-0	0	0	0	0	0	0	4	
Awich	1-2	0-1	0-0	0-3-3	3	2	0	0	0	0	13	
Bolden	2-2	1-1	0-0	0-0-0	- 1	5	-1	-1	0	0	10	
Bennett	0-5	0-1	0-0	1-1-2	5	0	-1	2	0	0	20	
Silvestri	0-1	0-1	0-0	0-0-0	2	0	0	0	0	0	2	

McKale Center/Tucson, Ariz.

Tot	als	20-54	11-26	11-13	10-16-26	26	62	13	П	0	4	200	
Ari	izona	FG	3FG	FT	O-D-R	PF	ТР	Α	то	В	s	MIN	
11	Gordon	5-11	1-2	2-6	5-5-10	2	13	0	2	4	0	33	
21	Ashley	4-5	0-0	3-4	2-7-9	4	-11	0	2	-1	1	29	
1	York	3-6	2-4	4-7	0-5-5	- 1	12	- 1	- 1	0	0	26	
4	McConnell	2-5	1-2	0-3	0-2-2	- 1	5	6	2	0	2	34	
13	Johnson	5-7	1-2	0-0	0-2-2	- 1	-11	2	- 1	0	0	34	
20	Mayes	0-1	0-I	0-0	0-0-0	0	0	- 1	3	0	0	4	
23	Hollis-Jefferson	2-2	0-0	6-10	2-3-5	3	10	2	0	-1	-1	21	
35	Tarczewski	3-5	0-0	5-6	0-0-0	3	-11	0	0	- 1	0	19	

|-0-| | 24-42 5-11 | 20-36 | 10-24-34 | 15 | 73 | 12 | 11 | 7 | 4 | 200

	İst	2nd	ОТ	FG%	3FG%	FT%
Cal Poly	34	28	-	37.1	42.3	84.6
Arizona	37	36	-	57.1	45.5	55.6

Officials: Tommy Nunez, Shawn Lehigh, D.G. Nelson

#### RECAP

Team

TUCSON, Ariz. (AP) - Aaron Gordon scored 13 points, grabbed 10 rebounds and blocked four shots in his collegiate debut for No. 6 Arizona and the Wildcats opened their season with a 73-62 victory over pesky Cal Polv on Friday night.

Arizona took the lead for good with just under 11 minutes left in the first half but the Mustangs, who beat UCLA last season, stayed close until the final minutes.

Six players reached double figures for the Wildcats.

Gabe York scored 12 points, Brandon Ashley, Kaleb Tarczewski and Nick Johnson had 11 apiece and Rondae Hollis-Jefferson added 10 for the Wildcats, who were 20 of 36 from the free throw line.

Kyle Odister scored 21 points for Cal Poly on 7-of-14 shooting from 3-point range. Chris Eversley added 17 points for the Mustangs, who were 11 of 26 on 3-pointers.

Arizona led 37-34 at halftime and didn't get the lead to double digits until Gordon blocked a shot, then converted a three-point play at the other end to put the Wildcats ahead 56-45 with 9:47 to play. Cal Poly never got closer than seven points after that.

Gordon had a tip-in and a 3-pointer, but two missed free throws, in the first 4 minutes as Arizona took an 11-4 lead.

But a 9-0 run on three straight 3-pointers, two by Odister and one by Michael Bolden, put Cal Poly up 19-17 with 12 1-2 minutes left in the half.

C.J. McConnell, the point guard transfer from Duquesne, hit a 3 from the corner to put Arizona back on top 20-19 and the Wildcats led the rest of the way. Hollis-Jefferson, like Gordon a freshman, made two free throws with 6:19 to play in the half gave Arizona a 26-19 lead, then the Mustangs twice cut it to one before the break.

Eversley's 3-pointer with 46 seconds left made it 35-34, then Ashley made two free throws to put Arizona ahead 37-34 at halftime.

Dave Nwaba scored all 12 of his points in the first half for the Mustangs.

York's 3-pointer started a 7-0 spurt that put Arizona up 44-36 barely 4 minutes into the second half. Eversley's 3-pointer cut it to 51-45 with 11:54 to play, then Johnson made a 10-footer and Gordon, after blocking a shot, came down the court, scored and was fouled for the three-point play that made it 56-45.

The Wildcats led by as many as 15 down the stretch.

Cal Poly has beaten Pac-12 teams each of the last two seasons, then-No. I I UCLA last season and Southern California two years ago. Arizona was the highest-ranked team the Mustangs ever have played.

2 Long Beach S #6/5 Arizona Nov. 11, 2013 Attendance: 14,087

62

73

Long Beach State 57 #6/5 Arizona 91

McKale Center/Tucson, Ariz.

_												
Lo	ng Beach State	FG	3FG	FT	O-D-R	PF	TP	Α	то	В	s	MIN
П	Samuels	0-7	0-1	3-4	3-4-7	3	3	-1	0	0	0	25
35	Jennings	4-10	0-0	8-10	6-2-8	4	16	-1	2	1	-1	27
2	Gulley	1-5	1-4	0-1	0-2-2	3	3	-1	0	0	0	17
5	Caffey	2-10	0-2	2-3	1-0-1	2	6	2	4	0	2	28
31	LaSalle	2-7	2-7	2-3	0-3-3	3	8	-1	0	0	0	22
14	Jones	1-5	1-4	2-2	0-0-0	2	5	5	2	0	-1	24
15	Spencer	0-1	0-1	0-0	0-0-0	- 1	0	0	-1	0	0	8
20	Ross	1-4	0-2	0-0	2-1-3	- 1	2	0	0	0	0	15
21	Griggs-Williams	2-7	0-0	1-3	0-1-1	- 1	5	0	0	0	0	15
22	Watson	1-3	1-2	0-0	0-1-1	0	3	-1	0	0	1	6
33	Shepherd	3-4	0-0	0-0	2-0-2	0	6	0	0	0	0	13
_	Team				I-0-I							
Tot	tals	17-63	5-23	18-26	15-14-29	20	57	12	9	1	5	200
Ari	izona	FG	3FG	FT	O-D-R	PF	TP			В	S	MIN
П	Gordon	6-8	1-1	1-2	3-7-10	- 1	14	2	2	1	0	25
21	Ashley	7-9	0-0	2-3	4-3-7	5	16	2	- 1	2	- 1	21
35												
	Tarczewski	3-6	0-0	3-4	1-9-10	2	9	0	0	0	Ö	19
4	McConnell	3-6 1-2	0-0 1-1	3-4 0-2				_	2			19 25
4 13					1-9-10	2	9	0		0	0	
	McConnell	1-2	1-1	0-2	1-9-10 1-1-2	2	9	0	2	0	0	25
13	McConnell Johnson	1-2 5-10	1-1 0-2	0-2 4-4	1-9-10 1-1-2 0-5-5	2 2 0	9 3 14	0 8	2	0 0 1	0	25 25
13 1	McConnell Johnson York	1-2 5-10 4-7	1-1 0-2 4-7	0-2 4-4 2-2	1-9-10 1-1-2 0-5-5 0-4-4	2 2 0 3	9 3 14 14	0 8 0 6	2 3 0	0 0 1 0	0 0 0 2	25 25 23
13 1 20	McConnell Johnson York Mayes	1-2 5-10 4-7 3-4	1-1 0-2 4-7 0-1	0-2 4-4 2-2 0-0	1-9-10 1-1-2 0-5-5 0-4-4 0-0-0	2 2 0 3 3	9 3 14 14 6	0 8 0 6 1	2 3 0 1	0 0 1 0	0 0 0 2	25 25 23 14
13 1 20 23	McConnell Johnson York Mayes Hollis-Jefferson	1-2 5-10 4-7 3-4 2-3	1-1 0-2 4-7 0-1 0-0	0-2 4-4 2-2 0-0 3-5	1-9-10 1-1-2 0-5-5 0-4-4 0-0-0 0-0-0	2 2 0 3 3	9 3 14 14 6 7	0 8 0 6 1 2	2 3 0 1	0 0 1 0 0	0 0 0 2 0 3	25 25 23 14 22
13 1 20 23 31	McConnell Johnson York Mayes Hollis-Jefferson Korcheck	1-2 5-10 4-7 3-4 2-3 1-3	1-1 0-2 4-7 0-1 0-0 0-0	0-2 4-4 2-2 0-0 3-5 0-0	1-9-10 1-1-2 0-5-5 0-4-4 0-0-0 0-0-0 1-1-2	2 2 0 3 3 1	9 3 14 14 6 7 2	0 8 0 6 1 2	2 3 0 1 1	0 0 1 0 0 1	0 0 0 2 0 3	25 25 23 14 22 7
13 1 20 23 31 33	McConnell Johnson York Mayes Hollis-Jefferson Korcheck Peters	1-2 5-10 4-7 3-4 2-3 1-3 0-2	1-1 0-2 4-7 0-1 0-0 0-0 0-2	0-2 4-4 2-2 0-0 3-5 0-0 0-0	1-9-10 1-1-2 0-5-5 0-4-4 0-0-0 0-0-0 1-1-2 0-1-1	2 2 0 3 3 1 0	9 3 14 14 6 7 2	0 8 0 6 1 2 1	2 3 0 1 1 0 0	0 0 1 0 0 1 0 0	0 0 0 2 0 3 0	25 25 23 14 22 7 7
13 1 20 23 31 33 44	McConnell Johnson York Mayes Hollis-Jefferson Korcheck Peters Mason	1-2 5-10 4-7 3-4 2-3 1-3 0-2 1-1	1-1 0-2 4-7 0-1 0-0 0-0 0-2 1-1	0-2 4-4 2-2 0-0 3-5 0-0 0-0	1-9-10 1-1-2 0-5-5 0-4-4 0-0-0 0-0-0 1-1-2 0-1-1	2 2 0 3 3 1 0 0	9 3 14 14 6 7 2 0 3	0 8 0 6 1 2 1 0	2 3 0 1 1 0 0	0 0 0 0 0 0	0 0 0 2 0 3 0 0	25 25 23 14 22 7 7 3
13 1 20 23 31 33 44 50	McConnell Johnson York Mayes Hollis-Jefferson Korcheck Peters Mason Hazzard	1-2 5-10 4-7 3-4 2-3 1-3 0-2 1-1 1-3	1-I 0-2 4-7 0-I 0-0 0-0 0-2 I-I 0-2	0-2 4-4 2-2 0-0 3-5 0-0 0-0 0-0	1-9-10 1-1-2 0-5-5 0-4-4 0-0-0 0-0-0 1-1-2 0-1-1 0-1-1	2 2 0 3 3 1 0 0 0	9 3 14 14 6 7 2 0 3 2	0 8 0 6 1 2 1 0 0	2 3 0 1 1 0 0 1	0 0 1 0 0 0 0 0	0 0 0 2 0 3 0 0 0	25 25 23 14 22 7 7 3 3

	İst	2nd	ОТ	FG%	3FG%	FT%
Long Beach State	18	39	-	27.0	21.7	69.2
Arizona	44	47	-	58.6	41.2	66.7

0-1-1

34-58 7-17 16-24 11-34-45 18 91 22 11 5 6 200

Officials: Gregory Nixon, Mike Reed, Michael Greenstein

#### RECAP

Team

Totals

**TUCSON, Ariz. (AP)** - Arizona hounded ballhanders, collapsed on post players, turned every shot into a struggle.

The Wildcats' defense is their calling card and when it's going good, they can be unstoppable.

Freshman Aaron Gordon had 14 points and 10 rebounds, Brandon Ashley added 16 points and No. 6 Arizona used a dominating defense to roll over Long Beach State 91-57 on Monday night.

"Our identity is to be an outstanding defensive team," Arizona coach Sean Miller said.
"That feeds into our fast break and you saw that."

After a so-so opener against Cal Poly, Arizona (2-0) looked more like the team everyone expected, dominating Long Beach State from the opening tip.

Gordon and T.J. McConnell, who had eight assists, got it started by keying a big opening

Gabe York, a little-used player a year ago, kept it going by dropping in four 3-pointers, finishing with 14 points and six assists. Nick Johnson added 14 points and Arizona shot 58 percent from the field.

The defense triggered it all.

Playing Miller's aggressive man defense to near perfection, the Wildcats barely gave Long Beach State room to breathe, much less get off good shots, while racing out to an early double drive led

Arizona's defense flustered the 49ers, leading to numerous airballs and shots that caromed high off the glass.

Long Beach State (1-1) hit a few shots in the second half when the game was well out of reach, but still finished at 27 percent from the floor and made 5 of 23 from 3-point range.

"Arizona came out with a passion and they came out playing harder than us," said Dan Jennings, who led Long Beach State with 16 points. "They did well."

Arizona came into this season loaded with expectations, largely because of the talented players they added to a strong core - namely Gordon and McConnell.

Gordon came in with the potential, an unfreshman-like frame and work ethic accentuating his athleticism.

McConnell was the known quantity. A transfer from Duquesne who sat out last season, he gave the Wildcats an immediate dose of smarts and grit, not to mention everywhere-at-the-same-time defense and the pass-first point guard they had been missing.

Gordon had a solid opener, getting 13 points and 10 rebounds in the win over Cal Poly, and McConnell had six assists, though Miller would have liked him to look for his shot more.

Together, they got the rout started against Long Beach State.

McConnell got it rolling by snaring a pass near the baseline and floating an alley-oop pass to Gordon, who threw it down emphatically.

McConnell set up York for a 3-pointer with an up-fake, while Gordon scored on a putback and an acrobatic reverse.

Gordon stroked in a 3-pointer, on a feed from McConnell, and a putback at the buzzer for 11 points at halftime. McConnell had seven assists and York hit four 3-pointers for 12 points to help Arizona build a 44-18 halftime lead.

**3** Nov. 14, 2013 #6/5 Arizona San Diego State Attendance: 12,414 69 60

Viejas Arena at Aztec Bowl/San Diego, Calif.

_								_	<u> </u>			
Ari	zona	FG	3FG	FT	O-D-R	PF	TP	Α	то	В	s	MIN
П	Gordon	7-12	2-2	0-2	2-6-8	4	16	2	- 1	2	3	31
21	Ashley	2-4	0-2	2-2	0-6-6	4	6	0	- 1	0	- 1	25
35	Tarczewski	3-7	0-0	0-0	3-3-6	4	6	2	4	2	0	35
4	McConnell	2-7	0-2	3-4	2-2-4	2	7	6	2	0	0	33
13	Johnson	8-15	1-6	6-8	1-3-4	4	23	- 1	2	2	0	31
1	York	1-5	0-2	2-2	0-3-3	- 1	4	0	- 1	0	0	22
20	Mayes	0-1	0-0	0-0	0-0-0	0	0	0	0	0	- 1	5
23	Hollis-Jefferson	2-5	0-0	3-4	3-2-5	5	7	- 1	0	0	0	18
_	Team				2-1-3							
Tot	als	25-56	3-13	16-22	13-26-39	24	69	13	П	6	5	200
Sar	Diego State	FG	3FG	FT	O-D-R	PF	ТР	Α	то	В	s	MIN
0	Spencer	0-0	0-0	0-0	0-2-2	2	0	0	0	1	0	21
20	O'Brien	6-12	0-3	7-11	2-4-6	2	19	1	2	1	1	36
22	Davis	1-7	0-0	0-0	2-2-4	2	2	1	2	0	0	33
2	Thames	5-16	2-4	7-9	1-4-5	- 1	19	2	3	0	2	36
13	Shepard	4-10	1-3	3-4	1-1-2	- 1	12	0	2	0	1	26
4	Allen	1-2	0-0	1-2	1-1-2	4	3	0	0	-1	0	20
П	Williams	0-0	0-0	0-0	0-1-1	3	0	2	0	0	0	9
12	Johnson	0-0	0-0	0-0	0-0-0	- 1	0	0	0	0	2	3
40	Shrigley	1-2	1-1	2-3	0-1-1	- 1	5	0	0	0	0	16
_	Team				2-3-5							
Tot	als	18-50	4-11	20-29	9-19-28	17	60	6	9	3	6	200
		lst 2	nd C	т	FG	1%	3FG	%	FT9	%		
Ari	zona	39 3	30	-	44	.6	23.	1	72.7	7		
San	Diego State	28 3	32	-	36	.0	36.	4	69.0	)		

Officials: Dick Cartmell, Tony Padilla, Eric Curry

#### RECAP

SAN DIEGO (AP) - No. 6 Arizona knew it was in for a tough game even if San Diego State wasn't ranked. The Wildcats were on the road.

"Playing at home or away is a completely different story and I think to play a true road game is something that we are proud we did," Wildcats coach Sean Miller said after Arizona's 69-60 victory Thursday night. "San Diego State has an incredible crowd and a fantastic home arena and a very-well coached team and a team that is used to winning."

Nick Johnson scored 23 points and freshman Aaron Gordon added 16 points and eight rehounds for the Wildcats (3-0).

"We knew it was going to be a tough game," Johnson said. "It's big to win at San Diego State because they have a great home record. But we battled."

JJ O'Brien and Xavier Thames had 19 points each for the Aztecs (1-1), who had won two of the last three meetings with Arizona, the loss coming in the final seconds of last year's Diamond Head Classic.

"Oh my gosh, that crowd was crazy," Gordon said. "The whole student section was jumping up and down."

Arizona had a 14-point lead midway through the second half, but San Diego State rallied, closing within four points on Thames' layup with less than 2 minutes remaining.

"We had a chance," Thames said. "But we couldn't make the next play and good teams don't let you make that good play. They're good, they are very good, and they change shors."

Gordon then had a soaring dunk off an inbounds pass from T. J. McConnell to put away the Aztecs.

At first McConnell looked for Johnson. Then he saw Gordon take flight and hit him with a perfect pass above the rim.

"I've never seen anything like that before," McConnell said. "Well, maybe Blake Griffin, but what he did was amazing."

Gordon, who is considered one of the top players in a well-stocked freshman class,

"T.J. threw it, I saw it going up and it worked out well," he said.

Arizona prevailed despite four players being in foul trouble early in the second half.

"We didn't talk about the fouls," said Gordon, who finished with four. "We talked about to just keep on fighting."

It easy to do when Gordon is on your side.

"He's an incredible player," Miller said. "What separates him is how he is as a person. He is fun guy to coach, a fun teammate and a very hard worker. We're lucky to have him."

The Wildcats finished with a 39-28 rebound advantage.

"I don't think it was a lack of fight but at halftime we had one offensive rebound and we had missed 13 shots." San Diego State coach Steve Fisher said. "They scored nine points off their offensive rebounds in the first half."

The Wildcats used an 8-0 run - with a 3-pointer by Gordon the big shot - to take a 24-I I lead. Gordon went to the bench when he picked up his second foul and the Aztecs took advantage to get within six points on two free throws by Matt Shrigley with 4:33 left in the half.

Johnson's three-point play put Arizona in front 31-22.

Gabe York, Arizona's sparkplug off the bench, made a driving layup and another basket to give the Wildcats their largest lead of the half at 39-25. Shrigley hit a 3-pointer just before the halftime buzzer to cut the deficit to 11 points.

In the end, it was the Wildcats' rebounding and lack of turnovers - II total; just three in the second half - that was the difference.

"To me," Miller said, "it's those two statistics that made us winners tonight."

Nov. 18, 2013

**Fairleigh Dickinson** #5/4 Arizona

Nov. 19, 2013

50

100

**Rhode Island** #5/4 Arizona

N

59

87

Drexel izona

62 66

#### McKale Center/Tucson, Ariz. Enimaria Dialimana EC 2EC ET ODB BE TRATOR S MIN

Attendance: 13,529

Fai	rleigh Dickinsor	n FG	3FG	FT	O-D-R	PF	TP	Α	TO	В	<u>s</u>	MIN
22	Seilund	0-7	0-3	0-0	0-2-2	- 1	0	-1	-1	1	1	30
25	Gillette	1-1	0-0	0-0	1-2-3	3	2	0	0	0	2	9
3	MacDonald	4-8	3-6	0-0	0-2-2	2	П	0	2	0	0	32
23	Sanders	8-14	0-2	0-2	0-3-3	- 1	16	3	4	0	0	28
24	Jones	2-5	2-3	1-1	0-0-0	2	7	0	0	0	1	24
2	Nix	0-4	0-2	2-2	0-3-3	- 1	2	2	0	0	0	17
5	Dawson	0-3	0-1	0-0	0-0-0	2	0	0	2	0	0	5
13	Kingsley	1-5	1-3	4-4	0-0-0	- 1	7	0	0	0	0	12
20	Harris	2-6	0-0	1-2	2-1-3	2	5	0	2	0	0	17
21	Mann	0-1	0-0	0-0	1-0-1	0	0	0	0	0	0	4
35	Owona	0-4	0-0	0-0	1-4-5	4	0	0	0	5	0	22
	Team				2-0-2							
Tot	als	18-58	6-20	8-11	7-17-24	19	50	6	П	6	4	200
Ari	zona	FG	3FG	FT	O-D-R	PF	TP	Α	то	В	s	MIN
П	Gordon	3-11	0-1	4-8	3-7-10	- 1	10	1	0	0	0	25
21	Ashley	5-7	0-0	1-2	5-3-8	4	П	0	0	0	1	24
35	Tarczewski	2-3	0-0	6-6	2-6-8	- 1	10	-1	2	3	0	19
4	McConnell	2-3	0-0	0-0	0-4-4	2	4	9	- 1	1	2	22
13	Johnson	5-7	3-4	3-4	0-3-3	0	16	2	- 1	3	2	20
1	York	8-11	4-6	0-0	0-2-2	- 1	20	0	0	0	0	19
20	Mayes	0-4	0-1	0-0	1-1-2	0	0	2	- 1	0	0	- 11
23	Hollis-Jefferson	6-8	0-0	1-2	4-3-7	0	13	- 1	0	-1	0	18
24	Pitts	2-4	1-3	0-2	0-1-1	2	5	2	0	0	1	14
31	Korcheck	1-3	0-0	1-2	1-2-3	0	3	0	0	0	0	8
33	Peters	0-I	0-1	0-0	0-0-0	2	0	0	0	0	0	5
44	Mason	0-I	0-0	0-0	0-0-0	0	0	- 1	0	0	0	4
50	Hazzard	3-4	2-3	0-0	0-1-1	0	8	0	0	0	0	5
54	Conklin	0-0	0-0	0-0	0-0-0	0	0	0	0	0	0	3
55	Mellon	0-I	0-0	0-0	0-0-0	0	0	0	0	0	0	3
_	Team				4-2-6							
Tot	als	24-42	5-11	20-36	10-24-34	15	73	12	П	7	4	200

	lst	2nd	OT	FG%	3FG%	FT%
Fairleigh Dickinson	24	26	-	31.0	30.0	72.7
Arizona	51	49	-	54.4	52.6	61.5

Officials: Tony Padilla, Wilson Holland, Deron White

#### RECAP

TUCSON, Ariz. (AP) - Gabe York scored 20 points, Nick Johnson added 16 and No. 5 Arizona crushed Fairleigh Dickinson 100-50 to open the NIT Season Tip-Off on Monday night.

Arizona (4-0) allowed the Knights to stay close early before blowing open the game with runs of 18-3 and 18-2 in the first half, keyed by Rondae Hollis-Jefferson and T.J. McConnell.

Hollis-Jefferson finished with 13 points, McConnell had nine assists with one turnover and Arizona shot 54 percent to help Sean Miller become the fifth coach to win 100 games in Tucson.

The Wildcats move on to face Rhode Island on Tuesday night with a trip to Madison Square Garden on the line

Sidney Sanders Jr. had 16 points to lead Fairleigh Dickinson (1-3), which shot 31 percent.

Arizona followed easy opening wins over Cal Poly and Long Beach State by passing its first test of the season, winning 69-60 at San Diego State on Thursday

The Wildcats weren't expected to face much of a challenge in the two games at the McKale Center before heading to New York for the semifinals next week

Fairleigh Dickinson had been outscored by an average of 25 points in 11 straight I to ranked opponents since 1996 and had lost 10 straight overall on the road after falling 74-60 at Hartford on Friday

The Knights didn't seem intimidated by the opponent or playing in one of college basketball's most difficult road venues in the early going, though, aggressively driving to the basket and confidently pulling up for 3-pointer

Sanders, FDU's 5-foot-II point guard, repeatedly took his man off the dribble to get to the rim, scoring eight points in the first 5 minutes to keep the Knights tied at 10

The left-hander wasn't quite as heralded as teammate Aaron Gordon coming in, but was still one of the nation's best incoming freshmer

Hollis-Jefferson showed off his all-around game against FDU, blocking a shot, scoring on hard drive and hustling to keep another possession alive with two rebounds. He followed with a soaring rebound slam, then put Arizona up 25-13 on a three-point play by getting an off-balance shot to fall after being hit on a drive.

Then it was McConnell's turn

He set up York for a 3-pointer with a baseline drive-and-kick, had a steal that led to a tomahawk dunk by York and set up another basket with a no-look pass in transition.

McConnell and Hollis-Jefferson punctuated the first half together: An alley pass from the point guard to the freshman, who brought the crowd to its feet with a dunk over FDI I's Mathias Seilund

Hollis-Jefferson had 11 points, McConnell had five assists and Arizona led 51-24 after making 18 of 32 shots.

McKale	Center/Tucson	Ariz
IVICITALE	· center/ rucson	ı, Arız.

Attendance: 13,354

Rho	ode Island	FG	3FG	FT	O-D-R	PF	TP	Α	то	В	s	MIN
2	Reischel	3-7	0-1	0-2	0-3-3	3	6	0	2	0	0	31
14	Onyekaba	0-1	0-0	0-0	0-0-0	2	0	0	1	0	0	10
55	Biruta	4-9	0-1	0-0	1-5-6	4	8	1	2	1	2	34
1	Powell	0-2	0-1	2-2	0-3-3	0	2	0	0	0	0	16
5	Munford	7-18	1-6	7-9	0-4-4	0	22	0	1	0	1	36
0	Matthews	0-6	0-1	3-4	0-0-0	4	3	2	1	0	1	24
10	Minnis	3-5	1-1	2-4	0-2-2	4	9	3	3	0	0	21
11	Butler	0-0	0-0	0-0	0-0-0	0	0	0	1	0	0	- 1
12	Martin	0-1	0-0	0-0	0-0-0	- 1	0	0	1	0	0	11
13	Buchanan	2-3	0-1	3-4	1-1-2	- 1	7	0	0	0	1	13
34	Aaman	1-2	0-0	0-0	1-0-1	0	2	0	0	0	0	3
_	Team				3-2-5							
Tot	als	20-54	2-12	17-25	6-20-26	19	59	6	12	1	5	200
	zona		3FG	FT	O-D-R							MIN
П	Gordon	5-12	0-2	2-3	3-4-7	- 1	12	2	1	2	0	29
21	Ashley	5-8	0-I	6-8	0-6-6	3	16	0	2	ı	0	31
35	Tarczewski	4-5	0-0	0-I	1-3-4	5	8	2	0	2	0	24
4	McConnell	3-4	1-2	0-0	0-2-2	2	7	5	3	1	3	28
13	Johnson	7-12	2-4	4-4	1-9-10	2	20	6	2	0	-1	26
1	York	3-6	2-4	0-0	0-1-1	- 1	8	-1	1	0	-1	21
20	Mayes	0-0	0-0	0-0	0-0-0	- 1	0	0	1	0	0	2
23	Hollis-Jefferson	5-7	1-1	2-4	1-1-2	2	13	-1	1	1	0	22
24	Pitts	1-2	1-2	0-0	0-1-1	2	3	- 1	1	0	0	6
31	Korcheck	0-0	0-0	0-0	0-1-1	0	0	0	0	1	0	3
33	Peters	0-0	0-0	0-0	0-2-2	0	0	0	1	0	0	3
44	Mason	0-0	0-0	0-0	0-0-0	- 1	0	0	1	0	0	2
50	Hazzard	0-I	0-0	0-0	0-0-0	- 1	0	1	0	0	0	3
_	Team				2-0-2							
Tot	als	33-57	7-16	14-20	8-30-38	21	87	19	14	8	5	200
	I	st 2	nd C	T	FG	%	3FG	%	FT9	6		

Officials: Verne Harris, Larry Spaulding, Frank Harvey

19 43

#### RECAP

Rhode Island

Arizona

TUCSON, Ariz. (AP) - Nick Johnson had 20 points, a career-high 10 rebounds and six assists to lead No. 5 Arizona to an 87-59 rout of Rhode Island Tuesday night and a trip to New York City for the semifinals of the NIT Season Tip-off.

37.0 16.7 43.8

Brandon Ashley added 16 points, Rondae Hollis-Jefferson 13 and Aaron Gordon 12 for the Wildcats (5-0), who play Drexel in the tournament semifinals Nov. 27 in Madison Square Garden. No. 6 Duke plays Alabama in the other semifinal.

Xavier Munford scored 20 on 6 for 16 shooting for the Rams, who never led. No other Rhode Island player reached double figures

The Rams (3-2) lost their 21st straight against a ranked team.

The Wildcats led by 24 at halftime and as many as 32 after that.

Arizona got off to a sloppy start, with four early turnovers, and was up only 10-6 after Rhode Island's Biggie Minnis scored with 10:50 left in the game.

But the Wildcats scored six quick points, four by Johnson, in a 13-3 spurt that made it 23-9 on Rondae Hollis-lefferson's dunk on a lob from T.I. McConnell with 6:54 left in the 23-7 of Norlace I now Spelles of State (No. 14 of Norlace). And the Muniford's basket cut the lead to 23-11, then the Wildcats crupted in a 14-3 run. Gordon had a reverse dunk on a lob from McConnell, then Hollis-Jefferson sank a 3. Arizona led 37-14 and the rout was on.

In the final minute of the half, McConnell sank a 3 and Ashley made two from the foul line to put the Wildcats up 43-19 at the break

The Rams shot 25 percent in the first half (7 for 28) to Arizona's 56 percent (18 of 32)

Arizona outscored Rhode Island 13-6 to start the second half to go up 56-25 on lohnson's two free throws with 15:20 to play.

The Rams, who struggled to beat Metro State 66-63 in the first round Monday night put together a 19-7 run that cut the lead to 63-44 on a pair of free throws by Munford with 8:46 to play. Rhode Island had a chance to get closer but Gordon blocked Matthew Butler's shot and Gabe York sank a 3-pointer. Rhode Island never got it under 20 again

Rhode Island's last victory over a ranked team came against then-No. 25 Utah on Dec 2, 1998.

0	#4/3 Ari
ov. 27, 2013	Attendance

Madison Square Garden/New York, N.Y.													
Dre	exel	FG	3FG	FT	O-D-R	PF	ΤP	Α	то	В	s	MIN	
24	Williams	1-3	0-0	0-0	2-8-10	5	2	0	- 1	4	-1	35	
35	Ruffin	0-0	0-0	0-0	0-5-5	4	0	1	- 1	0	-1	25	
3	Fouch	11-27	3-11	4-6	3-2-5	4	29	2	2	0	0	35	
4	Massenat	7-18	2-5	1-1	0-1-1	- 1	17	2	0	0	-1	37	
14	Lee	3-10	0-3	0-0	0-2-2	2	6	2	0	1	-1	23	
П	Allen	3-12	0-I	0-0	1-1-2	- 1	6	1	0	0	0	22	
13	Pantovic	0-0	0-0	0-0	1-0-1	- 1	0	0	0	2	-1	7	
15	Bah	1-1	0-0	0-0	3-1-4	3	2	0	0	1	-1	13	
25	Canady	0-0	0-0	0-0	0-2-2	- 1	0	0	0	0	0	3	
_	Team				1-4-5								
Tot	als	26-71	5-20	5-7	11-26-37	22	62	8	5	8	6	200	
Ari	zona	FG	3FG	FT	O-D-R	PF	TP	Α	то	В	s	MIN	
П	Gordon	2-6	0-0	6-7	4-9-13	2	10	0	3	0	0	35	
21	Ashley	1-8	0-I	2-4	0-7-7	2	4	1	3	1	0	30	
35	Tarczewski	7-12	0-0	1-3	4-6-10	2	15	0	4	4	0	29	
4	McConnell												
7	PicConneil	4-6	2-3	1-2	0-4-4	3	11	3	2	0	-1	28	
13	Johnson	4-6 5-12	2-3 1-6	1-2 9-10	0-4-4 1-4-5	2	11 20	3 4	2	0	0	36	
-										-			
13	Johnson	5-12	1-6	9-10	1-4-5	2	20	4	2	0	0	36	
13 1	Johnson York	5-12 0-6	I-6 0-2	9-10 2-2	1-4-5 1-1-2	2	20	4	2	0	0	36 14	
13 1 20	Johnson York Mayes	5-12 0-6 0-0 1-3	1-6 0-2 0-0 0-1	9-10 2-2 0-0 2-2	1-4-5 1-1-2 0-0-0 1-1-2 2-1-3	2 0 1 0	20 2 0 4	4 0 0 0	2 0 0 0	0 0 0 0	0 0 1 0	36 14 4	
13 1 20	Johnson York Mayes Hollis-Jefferson Team	5-12 0-6 0-0 1-3	1-6 0-2 0-0 0-1	9-10 2-2 0-0 2-2	I-4-5 I-I-2 0-0-0 I-I-2	2 0 1	20 2 0	4 0 0	0	0 0	0 0 1	36 14 4	
13 1 20 23	Johnson York Mayes Hollis-Jefferson Team	5-12 0-6 0-0 1-3	1-6 0-2 0-0 0-1	9-10 2-2 0-0 2-2	1-4-5 1-1-2 0-0-0 1-1-2 2-1-3	2 0 1 0	20 2 0 4	4 0 0 0	2 0 0 0	0 0 0 0	0 0 1 0	36 14 4 24	
13 1 20 23	Johnson York Mayes Hollis-Jefferson Team	5-12 0-6 0-0 1-3 20-53	1-6 0-2 0-0 0-1	9-10 2-2 0-0 2-2 23-30	1-4-5 1-1-2 0-0-0 1-1-2 2-1-3 13-33-46	2 0 1 0	20 2 0 4	4 0 0 0 8 8	2 0 0 0	0 0 0 0 5	0 0 1 0	36 14 4 24	

20 46 -Officials: Brian O'Connell, Roger Ayres, Bo Borowski

#### RECAP

NEW YORK (AP) - Arizona was on the wrong end of a big score and finally did enough things right to advance to the championship game of the NIT Season Tip-Off.

The fourth-ranked Wildcats were down 27-8 to Drexel with 7 minutes left in the first half Wednesday night. They closed the deficit to nine at halftime and then went on to much tougher than expected 66-62 victory.

"I think the story line for this game may be that Arizona was overlooking Drexel but that's the furthest thing from the truth," Arizona coach Sean Miller said. "We watched every tape and invested a lot of time and it became apparent to me we were in for a handful."

Nick Johnson scored 20 points and freshman Aaron Gordon had 10 points and 13 rebounds for the Wildcats, who used a 25-4 run spanning halftime to wipe out the 19-point deficit and take their first lead of the game, 33-31 on a basket by Brandon Ashley with 16:11 to play

was the first of 11 lead changes in a span of 8 1-2 minutes as the Dragons stayed around a lot longer than most thought they would

"Down 19 points is a pretty good lesson right there," Miller said. "We were on the verge of getting blown out. In the second half we shared the ball and we were patient. That's what we did in the second half.

The Wildcats (6-0) will face the winner of the No. 6 Duke-Alabama semifinal on Friday night for the championship at Madison Square Garden.

"We're a program that has come to expect success in tournaments and we know we have to play better in the championship game but we're looking forward to the opportunity," Miller said,

Kaleb Tarczewski had 15 points and 10 rebounds for Arizona, which shot 46.7 percent in the second half (14 of 30) after shooting 26.1 percent (6 of 23) in the first hal

"We kind of came out flat in the first half but we wanted to come out strong in the second half," Tarczewski said. "Our guards did a great job of getting me the ball. I missed some shots early but they did a good job.;;

Chris Fouch led Drexel with 29 points on 11-of-27 shooting and Frantz Massenat

Drexel (3-2) had the start double-digit underdogs can only dream of. The Dragons scored the first nine points of the game and combined their hot start from the field with Arizona's miss after miss to take a 27-8 lead with 7 minutes to go in the first half.

Drexel made 11 of its first 21 shots from the field in taking the 19-point lead while the Wildcats started 3 of 17 and they uncharacteristically didn't take care of the ball.

They finished the half with 10 turnovers, their average for a game this season. They

Even though Drexel cooled off - the Dragons missed 10 straight shots after the hot start - the closest Arizona could get was 27-19 on an 11-0 run in which Johnson had

The Dragons led 29-20 at halftime, the first time this season Arizona was behind after

Arizona, which came in averaging 84 points a game, took the lead for good at 46-45 on a dunk by Tarczewski with 7:21 to play. The Wildcats finally opened some space by taking a 54-47 lead as Drevel continued to struggle with its shooting. The Dragons finished at 36.6 percent (26 of 71).

Nov. 29, 2013

Duke

#6/5 Duke #4/3 Arizona Attendance: 13,266

8 Dec. 3, 2013

66

**72** 

**Texas Tech** #2/2 Arizona Attendance: 14,545

9 Dec. 7, 2013

58

79

**UNLV** #2/2 Arizona 58 63

#### Madison Square Garden/New York, N.Y.

FG 3FG FT O-D-R PF TP A TO B S MIN

13 1 20 23 <b>Tot</b>	York Mayes Hollis-Jefferson Team	2-5 0-1 3-6	0-0 0-0	2-2 0-0 1-4	0-1-1 0-0-0 1-5-6 3-0-3 8-28-36	0 0 3	7 0 7 <b>7</b>	0 0 2	0 1	0 0 2	0 1 0	14 4 27 <b>200</b>
20 23	Mayes Hollis-Jefferson Team	2-5 0-1 3-6	0-0 0-0	2-2 0-0 1-4	0-1-1 0-0-0 1-5-6 3-0-3	0 0 3	7 0 7	0 0 2	0	0 0 2	0	4 27
I 20	Mayes Hollis-Jefferson	2-5 0-1	1-4 0-0	2-2 0-0	0-1-1 0-0-0 1-5-6	0	7	0	-	0	Ī	4
Ī		2-5	1-4	2-2	0-1-1	0	7	0	-	0	-	
	York					-		-	-	_	0	14
13				٠,	0-2-2	,		,	7	-		
	Johnson	4-10	2-6	5-7	0-2-2	3	15	3	4	2	2	31
4	McConnell	2-7	0-2	6-6	0-6-6	- 1	10	8	2	0	1	39
35	Tarczewski	2-4	0-0	6-6	3-6-9	2	10	- 1	4	1	0	28
21	Ashley	6-8	1-1	0-0	1-1-2	5	13	0	3	1	2	26
П	Gordon	4-6	1-1	1-1	0-7-7	4	10	4	-1	2	0	31
Ari	zona	FG	3FG	FT	O-D-R	PF	TP	Α	то	В	s	MIN
Tot	als	25-58	4-14	12-18	10-18-28	20	66	П	П	2	5	200
_	Team				3-2-5					_	_	
40	Plumlee	0-0	0-0	0-0	0-0-0	0	0	0	0	0	0	ı
34	Dawkins	1-1	1-1	0-0	0-0-0	0	3	0	0	0	0	4
21	Jefferson	0-I	0-0	0-3	3-1-4	3	0	ı	- 1	0	ı	19
14	Sulaimon	2-8	1-2	3-3	0-0-0	3	8	ı	0	0	I	24
13	Jones	0-1	0-0	0-0	0-0-0	0	0	0	0	0	0	2
3	Thornton	1-3	0-1	0-0	0-2-2	5	2	3	-1	0	1	23
2	Cook	6-9	1-2	0-0	1-2-3	3	13	3	2	0	0	31
15	Hairston	0-0	0-0	0-0	0-3-3	2	0	- 1	0	0	0	20
	Hood	8-14	1-3	4-5	2-6-8	2	21	-1	2	0	1	38
5		7-21	0-5	5-7	1-2-3	2	19				- 1	38

Officials: Ed Corbett, Mike Stephens, Ron Groover

#### RECAP

Duke

NEW YORK (AP) - Nick Johnson scored all but two of his 15 points in the second half and No. 4 Arizona beat No. 6 Duke 72-66 on Friday night in the championship game of the NIT Season Tip-Off.

28.6 35.7

The game was expected to be a matchup of two of the best freshmen in the country and, although Aaron Gordon of Arizona and Jabari Parker of Duke didn't spend a lot of time covering each other, they were both key factors in the outcome.

Gordon, the quiet forward, finished with 10 points and seven rebounds and came up big late with a dunk on an alley-oop pass and then fed Rondae Hollis-Jefferson for a dunk less than a minute later to give the Wildcats (7-0) a 61-51 lead with 3:59 to play.

Parker, who had 19 points for his first game with fewer than 20 points this season, struggled against Arizona's physical defense and was 7 of 21 from the field. He came into the game shooting 60 percent from the field.

The victory gave Arizona its fourth NIT Season Tip-Off title, tying Duke for the most

Johnson, the Wildcats' leading scorer at 17.3 per game, shook off a quiet first half to become the focal point of Arizona's offense. His 3-pointer with 11.07 to play tied the game at 45. He hit another 3 with 6:22 left to give Arizona a 57-48 lead.

vas chosen the tournament MVP.

The Wildcats, who finished with a 36-28 rebound advantage, had five players in double figures. Brandon Ashley had 13 points and Kalen Tarczewski and TJ. McConnell both scored 10.Tarczewski had nine rebounds and McConnell had eight assists.

Rodney Hood led Duke (6-2) with 21 points and eight rebounds. The Blue Devils' other loss was to No. 2 Kansa

Gordon, who came in averaging 12.5 points and 9.7 rebounds, had a big block of Rasheed Sulaimon with 45 seconds left and the Wildcats leading 65-59.

McKala	Center/Tucson	A.i.
wickale	center/ rucson	. Arız.

Tex	as Tech	FG	3FG	FT	O-D-R	PF	TP	Α	то	В	s	MIN
П	Kravic	1-2	0-0	0-0	0-2-2	0	2	0	-1	0	0	-11
30	Crockett	5-10	1-1	0-0	1-2-3	4	П	0	1	0	0	32
32	Tolbert	2-5	0-I	2-2	1-2-3	5	6	0	3	1	0	16
2	Hannahs	0-2	0-I	0-0	0-0-0	- 1	0	0	1	0	0	14
14	Turner	2-10	0-3	1-2	0-1-1	2	5	4	1	0	2	22
1	Onwuasor	2-4	0-0	3-4	0-1-1	3	7	3	3	0	-1	23
5	Mays	0-0	0-0	0-0	0-0-0	0	0	0	0	0	0	- 1
12	Tapsoba	4-7	0-0	3-3	1-2-3	4	П	0	- 1	-1	2	20
13	Adams	0-2	0-I	0-0	0-0-0	0	0	0	0	0	0	- 1
15	Ross	4-5	0-I	2-3	0-2-2	2	10	2	- 1	-1	0	25
20	Gotcher	0-2	0-1	1-2	0-0-0	- 1	- 1	0	0	0	0	10
23	Williams	0-2	0-2	3-3	1-1-2	- 1	3	0	- 1	0	-1	22
34	Foster	0-0	0-0	0-0	0-0-0	0	0	0	0	0	0	2
35	Lammert	1-2	0-0	0-0	3-0-3	0	2	0	0	0	0	- 1
_	Team				2-1-3							
Tot	als	21-53	1-11	15-19	9-14-23	23	58	9	13	3	6	200
Ari	zona	FG	3FG	FT	O-D-R	PF	TP	Α	то	В	s	MIN
II	Gordon	7-10	1-3	4-12	2-6-8	0	19	Т	3	0	0	34
21	Ashley	6-8	2-2	4-5	4-6-10	2	18	1	2	0	0	28
35	Tarczewski	1-4	0-0	0-2	3-2-5	4	2	0	3	1	0	25
4	McConnell	2-5	1-5	0-0	1-4-5	3	5	10	3	1	3	26
13	Johnson	5-9	4-6	4-6	1-0-1	- 1	18	-1	2	0	0	31
1	York	3-10	2-6	0-0	2-0-2	2	8	2	1	0	0	20
20	Mayes	0-0	0-0	0-0	0-1-1	- 1	0	-1	0	0	0	6
23	Hollis-Jefferson	1-3	0-0	7-8	4-4-8	4	9	0	1	0	-1	26
24	Pitts	0-0	0-0	0-0	0-0-0	0	0	0	0	0	0	- 1
31	Korcheck	0-0	0-0	0-0	0-0-0	0	0	0	0	0	0	- 1
33	Peters	0-0	0-0	0-0	0-0-0	0	0	0	0	0	0	- 1
50	Hazzard	0-0	0-0	0-0	0-0-0	0	0	0	0	0	0	- 1
	Team				0-3-3							
					0-3-3					_		

33 44 Officials: Mark Whitehead Tom O'Neill, Keith Kimble

lst 2nd OT

25 35

Texas Tech

TUCSON, Ariz. (AP) - Aaron Gordon scored 19 points, Nick Johnson and Brandon Ashley added 18 each and No. 2 Arizona beat Texas Tech 79-58 on Tuesday night in the Wildcats' first game since beating Duke for the NIT Season Tip-off championship.

FG% 3FG% FT% 9.1 78.9 45.5 57.6

Johnson made a career-best 4 3-pointers in 6 attempts. Ashley grabbed 10 rebounds one shy of his career high.

The Wildcats (8-0) scored the first 10 points of the game and led by 10 points after a sloppy first half. They were up by as many as 23 points in the second hal

Arizona moved up two spots to second in the poll this week after the win over Duke at Madison Square Garden last Friday

Kader Tapsoba and Jaye Crockett scored 11 points each for the Red Raiders (6-3) and Aaron Ross added 10.

It was the highest-scoring game of the season for Gordon, a freshman who was 7 of 10 from the field but just 4 of 12 from the free throw line. He had eight rebounds as Arizona dominated the boards 43-23. Arizona's T.J. McConnell had 10 assists, one short

Of Johnson's two missed 3-pointers, one came from midcourt at the halftime buzzer.

Leading 35-25 at halftime, Arizona opened the second half with a 12-2 run. After Gordon's dunk, McConnell stole the ball in the backcourt and passed to Johnson, who made his fourth 3-pointer to put the Wildcats ahead 44-27 with 17:15 to play. Ashley's two free throws capped the run and put the Wildcats up 47-27 with 16:35 to go.

Texas Tech, in its first season under coach Tubby Smith, never got closer than 15 points

A 6-0 spurt cut the Arizona lead to 60-45 with 8:33 left, but after Gordon missed two free throws, he grabbed a rebound at the other and drove the length of the court for a dunk to make it 62-45 with 7:42 remaining.

The Wildcats, opening a three-game home stand, scored the first 10 points of the game six by Gordon

A three-point play by Tapsoba and Crockett's inside basket cut the lead to 23-18 with 5:18 left in the half.

Johnson hit three 3-pointers in an 11-2 run that gave Arizona a 35-21 lead with 1:56 left

But after the Wildcats' 11th turnover, Crockett hit a 10-footer and Randy Onwuaso throws to slice the lead to 35-25 at halftin

The Red Raiders shot 32 percent in the first half (8 for 25) and were outrebounded

After committing II turnovers in the first half, the Wildcats had just four in the second

Attendance: 14,545

McKale Center/Tucson, Ariz.												
UN	ILV	FG	3FG	FT	O-D-R	PF	TP	Α	то	В	s	MIN
T	Smith	4-7	0-0	2-2	1-5-6	- 1	10	- 1	3	0	-1	35
2	Birch	4-7	0-0	4-6	3-7-10	3	12	- 1	3	2	1	30
3	Olekaibe	3-6	1-4	0-0	0-0-0	- 1	7	2	0	0	- 1	23
15	Smith	3-5	0-0	0-0	0-0-0	0	6	- 1	- 1	0	0	23
22	Kendrick	2-6	0-1	0-0	0-3-3	- 1	4	0	5	0	0	27
5	Wood	1-2	1-2	0-0	0-1-1	0	3	0	- 1	0	- 1	14
10	Cook	0-1	0-1	0-0	0-0-0	4	0	0	- 1	0	0	12
13	Dejean-Jones	6-16	2-6	2-2	0-2-2	2	16	2	- 1	0	0	30
33	Smith	0-0	0-0	0-0	0-1-1	- 1	0	0	- 1	0	0	6
_	Team				1-5-6							
Tot	als	23-50	4-14	8-10	5-24-29	13	58	7	16	2	4	200
۸:	zona	FG	3FG	FT	O-D-R	PF	TP	^	то	В		MIN
II	Gordon	2-10	0-I	0-0	4-4-8	2	4	î	2	ī	0	31
21	Ashley	6-13	1-2	0-0	3-2-5	4	13	2	2	0	0	30
35	Tarczewski	6-9	0-0	0-2	4-4-8	- i	12	0	2	0	ĭ	30
4	McConnell	6-10	0-2	1-2	0-7-7	- i	13	6	ĩ	0	3	35
13	Johnson	4-15	2-9	2-2	2-3-5	- i	12	ĭ	5	0	2	37
i	York	0-1	0-1	0-0	0-0-0	0	0	0	ī	0	0	6
20	Mayes	0-1	0-0	0-0	0-0-0	ī	0	0	0	0	0	3
23	Hollis-Jefferson	4-8	0-1	1-2	4-3-7	2	9	6	Ĭ	0	ī	28
	Team				1-0-1							
Tot	als	28-67	3-16	4-8	18-23-41	12	63	16	14	T	7	200
		1 3		_		-0/	350	0/	FTO	,		
			nd O	-	FC		3FG		FT9			
UN			6 -		46		28.		80.0			
Aria	zona	39 2	24 -	-	41	.8	18.	В	50.0	)		

Officials: David Hall, Verne Harris, Randy McCall

TUCSON, Ariz. (AP) - T.J. McConnell had 13 points, six assists and seven rebounds, making critical plays down the stretch, and No. 2 Arizona escaped with a 63-58 victory over UNLV on Saturday.

Brandon Ashley also had 13 points, and Nick Johnson and Kaleb Tarczewski added 12 apiece for the Wildcats. Ho ver, Johnson shot just 4 for 15.

Bryce DeJean-Jones scored 16 points, Khem Birch had 12 and Roscoe Smith 10 for the Rebels (3-4) in their first road game of the season.

The Wildcats (9-0) have a shot at moving to the top of the rankings after No. I Michigan State lost to North Carolina.

But they were challenged all day by UNLV in a game that had 18 lead changes and neither team led by more than si

McConnell, a transfer point guard from Duquesne, sank a 15-footer with 3:10 to play to put Arizona up for good, 58-57. After Dejean-Jones missed a 3-pointer, McConnell's pretty bounce pass to Rondae Hollis-Jefferson for a dunk made it 60-57 with 2:20 to play

UNLY managed one field goal in the final six minutes, Birch's rebound basket that gave the Rebels their last lead at 57-56 with 3:30 to play.

Birch made one of two free throws with 1:52 to go to cut Arizona's lead to 60-58, but McConnell found Ashley for a basket with 27 seconds to go to make it 62-58. McConnell made one of two free throws with 15.3 seconds to go to wrap up the

There were 30 turnovers in the game, 16 by UNLV and 14 by Arizona

The Rebels shot 64 percent in the first half (16 for 25) to Arizona's 52 percent (17 of

The scoring dropped drastically in the second half, with Arizona outscoring UNLY 24-16. The Rebels shot 28 percent (7 for 25) in the second half while Arizona was at 32 percent (11 of 34).

There were 19 turnovers in the first 20 minutes, 10 by UNLV and nine by the Wildcats. Every one of the seven Arizona players who played in the first half had at least one

The Wildcats led 37-31 on T.J. McConnell's reverse layup on a pass from Hollis-Jefferson with 3:35 to play. Arizona was up 39-35 on Hollis-Jefferson's spin move inside with just under two minutes to go, but Roscoe Smith sank a 17-footer, Kevin Olekaibe hit a 3 and Kendall Smith scored on a reverse layup to give UNLV its three-point halftime cushion.

Arizona scored the first six points of the second half to go up 45-42, but the Rebels scored the next six to lead 48-45 on Dejean-Jones' 16-footer with 15:36 to play

A 5-0 spurt regained the lead for Arizona, Aaron Gordon's emphatic dunk on a pass from Ashley made it 52-49 with 12:05 to go. Again, the Rebels responded, scoring the next six and the back-and-forth battle persisted.

10 Dec. 11, 2013

### New Mexico State #1/1 Arizona Attendance: 14,545

#RV/25 Michi
Dec. 14, 2013 Attendance: 12,707

48

74

## #1/1 Arizona #RV/25 Michigan

72 70 Southern #1/1 Arizona Attendance: 14,149 43 69

#### McKale Center/Tucson, Ariz.

Ne	w Mexico State	FG	3FG	FT	O-D-R	PF	TP	Α	то	В	s	MIN
15	Nephawe	2-9	0-0	4-6	1-4-5	4	8	-1	-1	0	2	26
2	Bhullar	1-3	0-0	1-2	3-4-7	3	3	-1	2	2	-1	27
1	Eldridge	2-8	1-4	0-0	2-1-3	0	5	0	2	0	2	27
12	Ross-Miller	2-5	1-1	2-2	0-1-1	2	7	-1	3	0	0	25
23	Mullings	6-14	0-3	6-7	2-0-2	2	18	3	6	0	-1	35
0	Landry	0-I	0-1	1-2	0-0-0	0	- 1	-1	- 1	0	0	15
5	Aronis	0-4	0-2	2-3	0-1-1	- 1	2	0	0	0	0	15
20	Buovac	0-0	0-0	0-0	0-0-0	- 1	0	0	0	0	0	6
25	Dixon	2-2	0-0	0-0	0-0-0	3	4	-1	- 1	0	0	24
_	Team				2-1-3							
Tot	als	15-46	2-11	16-22	10-12-22	16	48	8	16	2	6	200
Ari	zona	FG	3FG	FT	O-D-R	PF	TP	Α	то	В	S	MIN
П	Gordon	5-12	0-3	1-6	1-3-4	0	П	- 1	- 1	-1	- 1	27
21	Ashley	5-7	3-3	2-2	4-2-6	3	15	- 1	4	-1	0	26
35	Tarczewski	5-5	0-0	4-4	3-2-5	- 1	14	0	2	0	0	32
4	McConnell	4-8	1-2	0-0	0-3-3	- 1	9	6	2	0	3	32
13	Johnson	4-7	0-0	0-0	0-1-1	5	8	4	2	-1	0	25
1	York	0-3	0-2	1-2	0-3-3	2	- 1	0	- 1	2	0	23
20	Mayes	0-I	0-0	0-0	0-0-0	- 1	0	0	0	0	0	3
23	Hollis-Jefferson	5-12	0-0	2-3	2-6-8	2	12	3	- 1	2	-1	23
24	Pitts	0-0	0-0	0-0	0-0-0	0	0	0	0	0	0	3
31	Korcheck			2.2	0-1-1	- 1	2	- 1	0	0	0	3
	Korcneck	0-0	0-0	2-2	0-1-1			- 1	U	U	U	
54	Conklin	0-0 I-I	0-0	0-0	0-0-0	0	2	0	0	0	0	3

Officials: Tony Padilla, Rick Randall, Mike Scyphers

#### RECAP

Arizona

New Mexico State 24

TUCSON, Ariz. (AP) - Brandon Ashley scored 15 points, Kaleb Tarczewski added 14 and No. I Arizona shook off a slow start to dominate New Mexico State 74-48 on Wednesday night.

FG% 3FG% FT%

18.2 72.7 40.0 63.2

32.6 51.8

Arizona (10-0) labored out of the gate in its first game as the nation's top-ranked team before pulling away from the Aggies for another impressive all-around victory.

The Wildcats shot 52 percent, dominated the glass (38-22) and held their fifth opponent under 60 points to open 10-0 for the second straight season.

T.J. McConnell had nine points and six assists while orchestrating Arizona's offense, and do-it-all freshman Rondae Hollis-Jefferson provided a big lift with 12 points and eight rebounds.

Daniel Mullings had 18 points to lead New Mexico State (7-5), which made 2 of 11 from 3-point range and shot 33 percent to lose its fourth straight.

Arizona reeled off an impressive list of victories during its opening nine-game winning streak, including at San Diego State, Duke at Madison Square Garden to win the NIT Season Tip-off and a grind-ti-cout win over UNIXI sats week.

With former No. I Michigan State's loss to North Carolina last week, the Wildcats moved atop The Associated Press poll for the first time since 2003 and became the Pac-12's first top-ranked team since UCLA in 2006.

They didn't get much time to celebrate with two difficult opponents this week, including Michigan in Ann Arbor on Saturday.

Before Arizona hits the road, though, it had to deal with the Aggies and Sim Bhullar, their paint-filling 7-foot-5 center.

Bhullar wasn't much of a factor, but the Wildcats got off to a ragged start, turning it over three times in the first 4 minutes while missing seven of their first nine shots.

Arizona shifted into gear behind its defense, forcing the Aggies to go deep into the shot clock on nearly every possession and force up difficult shots during a 13-3 run.

Ashley keyed the Wildcats' offense early - 10 points in 10 minutes - and Hollis-Jefferson

The freshman hit a pull-up jumper, tracked down a rebound and throwing a ball off a New Mexico State player to keep a possession alive, then found Aaron Gordon for a

Hollis-Jefferson followed with one of the most spectacular dunks so far this season, throwing down a left-handed tomahawk over Renaldo Dixon that drew a huge "Ohh!" from the McKale Center crowd and earned him a three-point play.

New Mexico State tried to keep it close, but was hurt by rebounding again.

provided an energy boost after that.

Opponents averaged 16 offensive rebounds against the Aggies the previous three games and Arizona had nine by halftime, leading to 10 points and a 32-24 lead.

The Wildcats extended the lead after halftime by dominating both ends.

McConnell hit a 3-pointer and pull-up jumper, Nick Johnson hit another jumper, then Ashley hit a 3 and found Tarczewski for a dunk that made it 46-31.

Arizona made 17 of 29 shots in the second half while holding the Aggies to 5-of-21 shooting.

Johnson punctuated the runaway with about 5 minutes left, throwing down a two-handed, 360 dunk on a breakaway to put Arizona up 67-45.

#### Crisler Center/Ann Arbor, Mich.

Ari	zona	FG	3FG	FT	O-D-R	PF	TP	Α	то	В	S	MIN
21	Ashley	8-16	0-I	2-2	3-3-6	4	18	-1	0	1	2	34
11	Gordon	7-11	0-I	0-0	2-3-5	2	14	2	3	1	-1	33
35	Tarczewski	5-10	0-0	4-4	2-7-9	3	14	0	1	0	0	26
4	McConnell	2-4	1-1	0-0	2-2-4	3	5	5	2	0	-1	35
13	Johnson	3-9	2-4	6-6	2-3-5	- 1	14	4	1	0	-1	36
23	Hollis-Jefferson	1-5	0-0	1-1	1-2-3	4	3	2	0	0	0	21
1	York	1-6	1-3	1-2	1-0-1	- 1	4	0	1	0	0	13
20	Mayes	0-0	0-0	0-0	0-0-0	0	0	0	0	0	0	2
_	Team				4-0-4							
Tot	als	27-61	4-10	14-15	17-20-37	18	72	14	9	2	5	200
Mic	higan	FG	3FG	FT	O-D-R	PE	TP	Δ	то	R	•	MIN
23	LeVert	6-15	2-5	1-1	0-0-0	2	15	2	2	ī	ī	38
ī	Robinson III	8-9	2-2	2-3	0-4-4	ĩ	20	0	2	ò	0	37
4	McGary	2-3	0-0	4-4	3-1-4	3	8	0	2	0	0	23
10	Walton Jr.	0-3	0-1	1-2	0-0-0	2	i	i	1	0	0	14
Пi	Stauskas	4-11	1-4	5-5	1-5-6	2	14	2	1	i	0	38
15	Horford	1-2	0-0	0-0	1-3-4	3	2	0	1	4	i	17
2	Albrecht	3-4	3-4	1-2	0-3-3	1	10	4	2	0	1	25
21	Irvin	0-1	0-1	0-0	0-0-0	2	0	0	0	0	0	5
52	Morgan	0-0	0-0	0-0	0-0-0	1	0	0	0	0	0	3
l	Team				1-2-3							
Tot	als	24-48	8-17	14-17	6-18-24	17	70	9	П	6	3	200
		Ist 2	nd C	т	FG	1%	3FG	%	FT9	6		
Ariz	zona	28 4	14		44	.3	40.0	)	93.3	3		

Officials: Mike Kitts, Mike Sanzere, Larry Scirotto

#### RECAP

ANN ARBOR, Mich. (AP) - Nick Johnson made six free throws over the final 25 seconds, and No. I Arizona held on for a 72-70 victory over Michigan on Saturday after rallying from an II-point deficit in the second half.

The Wolverines (6-4) led by one when Johnson drew a foul on a drive with 24.6 seconds left. He made both free throws, and Michigan's Nik Stauskas missed at the other end. After a tie-up, the possession arrow gave the Wildcats (11-0) the ball with 9.5 seconds remaining.

Johnson pushed the lead to three with two more free throws, and Arizona fouled Spike Albrecht at the other end. Albrecht made only one of two free throws, and after two more free throws by Johnson made it 71-67, Albrecht made a 3-pointer with 2 seconds left. Arizona's Gabe York added a free throw to end the scoring.

Brandon Ashley scored 18 points for Arizona, which finally wore down Michigan inside in the final minutes. The Wildcats finished with 17 offensive rebounds, and although they only outscored the Wolverines 34-28 in the paint, that was enough.

Glenn Robinson III had 20 points for Michigan, but he did most of his damage in the first half. Caris LeVert contributed 15 points for the Wolverines, but this game was decided by Arizona's late free throws and the one miss by Stauskas when Michigan had a chance to go back ahead.

Michigan led 37-28 at halftime, and Mitch McGary pushed the lead to double digits with a dunk for the first points of the second half. But Arizona went on an 11-2 run to pull within two.

Michigan led 58-50, but the Wildcats again had an answer. Aaron Gordon and Ashley made consecutive baskets, and a dunk by Ashley cut the lead to two.

Johnson, Gordon and Kaleb Tarczewski had 14 points each for Arizona. Tarczewski went down with what looked like a right leg injury around the midpoint of the second half, but he was able to return.

It's been a quiet start to the season for Robinson, who showed enough potential in 2012-13 that he considered a jump to the NBA after his freshman year. Against Arizona, he showed why he's a definite candidate to play at the next level.

Robinson made all seven of his shots from the field in the first half, including a contested 3-pointer in the final seconds that gave Michigan the nine-point halftime lead.

Opponents were shooting only 27 percent from 3-point range against Arizona coming into the game, but the Wolverines were 6 of 11 in the first half. They finished 8 of 17.

The Wildcats rallied late when they finally started converting around the basket. A three-point play with 2:32 to play by Rondae Hollis-Jefferson gave Arizona its first lead of the second half at 63-62.

The lead changed hands four more times after that - for good when Johnson made it 67-66 with the first of his six late free throws.

McK	ماد	Cant	or/Tu	cson.	Δriz

Sou	uthern	FG	3FG	FT	O-D-R	PF	TP	Α	то	В	s	MIN
1	Goodwin	1-3	0-1	1-4	1-1-2	3	3	1	- 1	0	1	14
44	Mitchell	2-7	0-0	0-0	2-4-6	3	4	0	2	0	0	30
3	Banks	0-6	0-4	0-2	0-4-4	- 1	0	3	2	0	0	25
23	Johnson	1-3	0-2	0-1	0-2-2	- 1	2	2	- 1	0	0	22
33	Miller	4-11	2-7	1-1	0-6-6	2	11	0	- 1	1	0	29
0	Hyder	1-3	0-0	0-0	0-1-1	3	2	2	- 1	0	1	24
10	Monroe	0-1	0-0	0-0	1-0-1	2	0	0	2	0	0	5
12	Clark	0-2	0-0	0-0	0-0-0	- 1	0	0	0	0	0	3
20	Godfrey	5-6	0-0	1-5	0-2-2	3	11	0	1	1	0	16
22	Snow	0-0	0-0	0-0	0-1-1	4	0	0	- 1	1	0	8
30	Lynch	3-8	3-7	1-2	0-3-3	2	10	- 1	2	0	0	24
_	Team				3-2-5							
Tot	als	17-50	5-21	4-15	7-26-33	25	43	9	14	3	2	200
Ari	zona	FG	3FG	FT	O-D-R	PF	TP	Α	то	В	s	MIN
II	Gordon	8-11	1-1	4-10	2-2-4	3	21	2	0	Т	2	29
21	Ashley	3-9	0-3	5-8	2-8-10	2	11	0	0	1	0	30
23	Hollis-Jefferson	3-7	0-1	2-4	3-5-8	2	8	0	1	1	1	27
4	McConnell	1-6	0-2	0-0	0-2-2	0	2	6	2	0	2	31
13	Johnson	4-8	0-1	9-11	1-3-4	0	17	2	0	0	0	34
1	York	2-4	2-3	0-0	0-3-3	- 1	6	2	- 1	0	0	22
20	Mayes	0-2	0-0	0-0	0-0-0	0	0	0	0	0	0	9
24	Pitts	0-0	0-0	1-2	0-0-0	3	-1	0	- 1	0	1	6
31	Korcheck	0-0	0-0	1-2	1-2-3	3	-1	0	2	0	0	7
44	Mason	1-1	0-0	0-0	0-0-0	0	2	0	0	0	0	- 1
50	Hazzard	0-0	0-0	0-0	0-0-0	0	0	- 1	- 1	0	0	- 1
54	Conklin	0-0	0-0	0-0	0-1-1	0	0	0	0	0	0	2
55	Mellon	0-0	0-0	0-0	0-0-0	0	0	0	0	0	0	- 1
_	Team				0-4-4							
Tot	als	22-48	3-11	22-37	9-30-39	14	69	13	8	3	6	200
		st 2	nd O	т	FG	3%	3FG	%	FT9	6		
Sou			24 .		34		23.8		26.7			
Ariz	zona	34 3	35 -		45	8.6	27.3	3	59.5	5		

Officials: Verne Harris, Tony Padilla, Rick Randall

#### RECAP

TUCSON, Ariz. (AP) - Aaron Gordon scored 21 points, Nick Johnson added 17 and Arizona opened its second week at No. 1 with a 69-43 rout over Southern on Thursday night.

Arizona (12-0) had no trouble with the Jaguars early on, racing out to a 15-point halftime lead while playing without injured center Kaleb Tarczewski. The second half wasn't quite as smooth and the Wildcats went 22 of 37 on free throws, but it was good enough to get them to 12-0 for the second straight season.

Brandon Ashley had 11 points and 10 rebounds for Arizona.

Southern (3-8) fought back after a miserable first half, but fell in too deep of a hole to make a game of it. Malcolm Miller and Calvin Godfrey had II points each for the Jaguars.

Arizona moved to the top of The Associated Press poll last week for the first time since 2003 and immediately faced two difficult tests.

The Wildcats passed both, racing past New Mexico State after stumbling early against the Aggies' quirky defenses, then rallying from an II-point deficit to beat Michigan on the road for what may be their biggest win of an already impressive season.

Arizona's task over its next two games - the Wildcats face Northern Arizona on Monday - was to avoid complacency and looking ahead to the holiday break and the Pac-I 2 season.

Southern didn't figure to pose much of a threat to the long, athletic Wildcats.

The Jaguars nearly pulled off a monumental upset in the first round of last year's NCAA tournament, leading No. I Gonzaga late before losing to the Zags.

Southern is a much different team this year after losing four seniors and with Godfrey ailing because of an elbow injury.

It went about as expected early.

Even without Tarczewski, who sprained his ankle against Michigan on Saturday, Arizona dominated Southern from the start, building a 12-point by the midpoint of the first half.

 $The Wildcats \ kept \ rolling \ behind \ the \ wheeling \ and \ dealing \ of T.J. \ McConnell \ (five \ assists) \ and \ inside \ game \ of \ Gordon, \ who \ had \ eight \ of \ his \ 10 \ first-half \ points \ on \ layups \ or \ dunks.$ 

Southern tried to work inside-out on offense, without much luck; Arizona had an 18-2 advantage in the paint in the first half.

The Jaguars couldn't seem to hit much from anywhere, shooting 7 of 24, including 3 of 11 from the 3-point arc, in the opening 20 minutes.

The Wildcats, on the other hand, had little trouble scoring, hitting 13 of 24 shots from the floor. Had they been a little better without pressure - 6 of 16 on free throws - the lead would have been even more than 34-19 at halffurn

Southern was better offensively to open the second half and chipped the lead down to 10.

The Jaguars had no answer for Gordon.

The freshman phenom used his long arms to reach over defenders for offensive rebounds and his strength to bull past them for putbacks. Gordon added a 3-pointer from the wing and hit three straight free throws after going 0 for 4 in the first half, drawing cheers from the home fans.

That turned out to be the only excitement in the second half as Arizona prevented the laguars from getting any closer.

### **Northern Arizona** #1/1 Arizona Attendance: 14,545

14 Jan. 2, 2014

77

## **Washington State** #1/1 Arizona

Attendance: 14,545

25 60 Washington #1/1 Arizona Attendance: 14,545 62 71

# McKale Center/Tucson, Ariz.

No	rthern Arizona	FG	3FG	FT	O-D-R	PF	ΤP	Α	то	В	s	MIN
32	Bewernick	3-9	0-0	0-0	1-3-4	0	6	1	4	-1	0	31
33	Jacobsen	1-4	0-0	1-2	2-2-4	4	3	-1	4	0	0	23
15	Springs	1-4	0-0	1-2	2-2-4	4	3	0	0	3	0	27
1	Dixon	3-8	3-7	0-0	0-1-1	0	9	- 1	4	0	0	28
2	Upshur	3-8	1-5	0-0	0-5-5	3	7	0	3	0	-1	24
3	Miller	0-3	0-0	3-4	0-1-1	- 1	3	0	- 1	0	-1	13
4	Yanku	2-2	0-0	1-2	0-2-2	2	5	0	2	0	0	20
5	Meeker	0-0	0-0	0-0	0-0-0	0	0	0	0	0	0	2
10	Heine	0-0	0-0	0-0	0-0-0	0	0	0	0	0	0	2
П	Kaluna	2-3	1-1	0-0	1-1-2	0	5	0	0	0	0	10
14	Reynolds	1-3	1-1	0-0	0-0-0	0	3	0	0	0	0	3
23	Banks	0-0	0-0	0-0	0-0-0	0	0	- 1	0	0	0	2
24	Stecca	0-0	0-0	0-0	0-0-0	0	0	0	0	0	0	2
34	Martin	0-0	0-0	0-0	0-3-3	3	0	0	0	0	0	13
_	Team				4-0-4							
Tot	als	16-44	6-14	6-10	10-20-30	17	44	4	18	4	2	200
Ari	zona	FG	3FG	FT	O-D-R	PF	TP	Α	то	В	s	MIN
П	Gordon	3-8	0-0	3-5	3-2-5	-1	9	0	3	0	0	30
21	Ashley	4-12	1-2	2-2	3-6-9	2	П	0	-1	-1	1	32
23	Hollis-Jefferson	4-8	0-0	6-7	3-5-8	- 1	14	2	0	-1	1	27
4	McConnell	1-4	0-1	1-2	0-4-4	- 1	3	6	-1	0	1	27
13	Johnson	7-10	3-5	3-4	0-1-1	-1	20	2	0	0	1	31
1	York	4-7	2-4	0-0	1-0-1	2	10	4	0	0	4	26
20	Mayes	1-2	0-0	3-4	1-1-2	0	5	2	0	0	-1	9
24	Pitts	1-1	1-1	0-0	0-0-0	- 1	3	0	0	0	0	5
31	Korcheck	1-1	0-0	0-0	1-0-1	- 1	2	0	0	-1	0	7
44	Mason	0-0	0-0	0-0	0-0-0	0	0	0	0	0	0	2
50	Hazzard	0-1	0-0	0-0	0-0-0	0	0	0	0	0	0	2
50 54	Hazzard Conklin	0-1 0-0	0-0 0-0	0-0 0-0	0-0-0 0-0-0	0	0	0	0	0	0	2 1

27 36 Officials: Randy McCall, Bill Vinovich, Casey McClellan

0-0 0-0 0-0

2nd OT

#### RECAP

55 Mellon

Totals

Arizona

TUCSON, Ariz. (AP) - Nick Johnson scored 20 points, Rondae Hollis-Jefferson a 14 and top-ranked Arizona rolled over Northern Arizona 77-44 on Monday night to complete its second straight undefeated non-conference season.

0-0-0 0 0 0 0 0 0 1

FG% 3FG% FT%

42.9 53.8

75.0

0-0-0 26-54 7-13 18-24 12-19-31 10 77 16 5 3 9 200

48.1

Arizona (13-0) played its second straight game without injured center Kaleb Tarczewski, but didn't really need him, grabbing control with a 27-4 first-half run.

The Wildcats dominated the small-program Lumberjacks defensively, holding them 36 percent shooting while scoring 18 points off 23 turnovers. Arizona has won 27 straight non-conference games.

Brandon Ashley had 11 points and nine rebounds for the Wildcats, who don't play again until their Pac-12 opener against Washington State on Jan. 2.

m Dixon had nine points for Northern Arizona (3-8)

Northern Arizona is plenty familiar with trip south, playing in Tucson every season but one since 2002

It hasn't gone too well for the Lumberjacks. Other than a five-point game in 2010, Arizona has beaten Northern Arizona in routs, including a 93-50 runaway last season.

The Lumberjacks faced an even bigger hill this time around.

Northern Arizona had a huge setback just before the season started, when sophomore guard Dwayne Russell, the team's top returning scorer, decided to transfer.

The Lumberiacks managed to play close games against Southern California and Fresno State, but those teams are nothing like what they were up against at the McKale Center.

Arizona had rolled through its non-conference schedule to this point, knocking off teams like Duke and Michigan to move atop The Associated Press poll two weeks ago. The Wildcats are long, athletic, versatile and one of the best defensive teams in the

Northern Arizona held its own early while Arizona struggled on offense, playing to an I I-all tie with the Wildcats in the opening 8 minute

Arizona turned into a rout after that, scoring 17 straight points during its big run to go up 38-15.

Johnson keyed it, hitting consecutive 3-pointers at the start and adding another to put the Wildcats up 15. The junior guard had 14 points by halftime to help Arizona to a 41-17 lead

The Lumberjacks managed to hit a few shots early to hang with Arizona before succumbing to the Wildcats' relentless pressure.

Northern Arizona had two field goals over the final 10 minutes and shot 7 of 19 from the floor. Worse for the Lumberjacks, they had no assists in the half and 12 turnovers that led to 18 points for Arizona.

Arizona filled the second half with dunks, layups and a few more 3-pointers to keep NAU from mounting any kind of run.

### McKale Center/Tucson, Ariz.

Wa	shington State	FG	3FG	FT	O-D-R	PF	TP	Α	то	В	S	MIN
15	Longrus	2-6	0-1	2-6	3-1-4	3	6	0	0	1	2	26
23	Shelton	1-7	0-2	0-0	0-3-3	0	2	0	2	0	0	24
20	Railey	0-5	0-0	1-2	2-1-3	3	- 1	2	1	0	0	21
22	Woolridge	1-6	0-0	2-4	0-1-1	2	4	2	1	0	0	33
32	Johnson	1-5	1-4	0-0	0-2-2	3	3	-1	4	0	0	23
0	Iroegbu	1-8	0-3	0-0	0-4-4	2	2	0	1	0	-1	25
5	Dilorio	1-1	1-1	0-0	0-1-1	2	3	0	0	0	0	29
13	Hunter	1-2	0-0	0-1	0-0-0	0	2	0	0	0	0	2
21	Ballard	0-1	0-0	0-0	0-0-0	- 1	0	-1	0	0	0	3
24	Hawkinson	1-3	0-0	0-0	1-0-1	0	2	0	2	0	0	7
33	Boese	0-1	0-1	0-0	0-0-0	0	0	0	1	0	0	7
_	Team				5-4-9				2			
Tot	als	9-45	2-12	5-13	11-17-28	16	25	6	14	1	3	200
Α:	zona	FG	3FG	FT	O-D-R	PF	TP		то	ь	s	MIN
		2-6	0-0	1-2	3-7-10	1	5	2	2	0		26
11	Gordon					-				-	0	
21	Ashley	3-8	0-2	1-2	2-6-8	3	7	2	1	Ī	0	29
21 35	Ashley Tarczewski	3-8 3-3	0-2 0-0	1-2 5-6	2-6-8 2-1-3	3	7 11	2	I I	Ī	0	29 22
21 35 4	Ashley Tarczewski McConnell	3-8 3-3 3-6	0-2 0-0 0-3	1-2 5-6 2-2	2-6-8 2-1-3 1-3-4	3 I 3	7 11 8	2 0 3	1 1 2	I I 0	0 0 2	29 22 24
21 35 4 13	Ashley Tarczewski McConnell Johnson	3-8 3-3 3-6 2-9	0-2 0-0 0-3 1-3	1-2 5-6 2-2 3-5	2-6-8 2-1-3 1-3-4 0-2-2	3 1 3 2	7 11 8 8	2 0 3 1	I I 2 2	I I 0 I	0 0 2 3	29 22 24 24
21 35 4 13 1	Ashley Tarczewski McConnell Johnson York	3-8 3-3 3-6 2-9 2-3	0-2 0-0 0-3 1-3 2-3	I-2 5-6 2-2 3-5 I-2	2-6-8 2-1-3 1-3-4 0-2-2 0-1-1	3 1 3 2 1	7 11 8 8 7	2 0 3 1 2	I I 2 2 I	I I 0 I 0	0 0 2 3 1	29 22 24 24 22
21 35 4 13 1 20	Ashley Tarczewski McConnell Johnson York Mayes	3-8 3-3 3-6 2-9 2-3 1-2	0-2 0-0 0-3 1-3 2-3 1-2	1-2 5-6 2-2 3-5 1-2 1-2	2-6-8 2-1-3 1-3-4 0-2-2 0-1-1 2-2-4	3 1 3 2 1	7 11 8 8 7 4	2 0 3 1 2	I I 2 2 I 0	I I 0 I 0 0	0 0 2 3 1	29 22 24 24 22 10
21 35 4 13 1 20 23	Ashley Tarczewski McConnell Johnson York Mayes Hollis-Jefferson	3-8 3-3 3-6 2-9 2-3 1-2 2-4	0-2 0-0 0-3 1-3 2-3 1-2 0-0	1-2 5-6 2-2 3-5 1-2 1-2 2-3	2-6-8 2-1-3 1-3-4 0-2-2 0-1-1 2-2-4 2-3-5	3 1 3 2 1 1	7 11 8 8 7 4 6	2 0 3 1 2 1 0	1 2 2 1 0 2	I 0 1 0 0 2	0 0 2 3 1 0	29 22 24 24 22 10 23
21 35 4 13 1 20 23 31	Ashley Tarczewski McConnell Johnson York Mayes Hollis-Jefferson Korcheck	3-8 3-3 3-6 2-9 2-3 1-2 2-4 0-0	0-2 0-0 0-3 1-3 2-3 1-2 0-0	1-2 5-6 2-2 3-5 1-2 1-2 2-3 0-0	2-6-8 2-1-3 1-3-4 0-2-2 0-1-1 2-2-4 2-3-5 0-2-2	3 1 3 2 1 1 1	7 11 8 8 7 4 6	2 0 3 1 2 1 0	I 2 2 1 0 2 0	I 0 1 0 0 2 1	0 0 2 3 1 0 0	29 22 24 24 22 10 23 5
21 35 4 13 1 20 23 31 44	Ashley Tarczewski McConnell Johnson York Mayes Hollis-Jefferson Korcheck Mason	3-8 3-3 3-6 2-9 2-3 1-2 2-4 0-0 0-0	0-2 0-0 0-3 1-3 2-3 1-2 0-0 0-0	1-2 5-6 2-2 3-5 1-2 1-2 2-3 0-0 0-0	2-6-8 2-1-3 1-3-4 0-2-2 0-1-1 2-2-4 2-3-5 0-2-2 0-1-1	3 1 3 2 1 1 1 2 0	7 11 8 8 7 4 6 0	2 0 3 1 2 1 0 0	I 2 2 1 0 2 0 0	I 0 1 0 0 2 1 0	0 0 2 3 1 0 0 0	29 22 24 24 22 10 23 5 4
21 35 4 13 1 20 23 31 44 50	Ashley Tarczewski McConnell Johnson York Mayes Hollis-Jefferson Korcheck Mason Hazzard	3-8 3-3 3-6 2-9 2-3 1-2 2-4 0-0 0-0 1-3	0-2 0-0 0-3 1-3 2-3 1-2 0-0 0-0 0-0	1-2 5-6 2-2 3-5 1-2 1-2 2-3 0-0 0-0	2-6-8 2-1-3 1-3-4 0-2-2 0-1-1 2-2-4 2-3-5 0-2-2 0-1-1 0-0-0	3 1 3 2 1 1 1 2 0 0	7 11 8 8 7 4 6 0 0	2 0 3 1 2 1 0 0 1	I 2 2 1 0 2 0 0 0	1 0 0 0 0 2 1 0 0	0 0 2 3 1 0 0 0 0	29 22 24 24 22 10 23 5 4
21 35 4 13 1 20 23 31 44 50 54	Ashley Tarczewski McConnell Johnson York Mayes Hollis-Jefferson Korcheck Mason Hazzard Conklin	3-8 3-3 3-6 2-9 2-3 1-2 2-4 0-0 0-0 1-3 1-1	0-2 0-0 0-3 1-3 2-3 1-2 0-0 0-0 0-0 0-1 0-0	1-2 5-6 2-2 3-5 1-2 1-2 2-3 0-0 0-0 0-0	2-6-8 2-1-3 1-3-4 0-2-2 0-1-1 2-2-4 2-3-5 0-2-2 0-1-1 0-0-0 0-0-0	3 1 3 2 1 1 1 2 0 0	7 11 8 8 7 4 6 0 0 2 2	2 0 3 1 2 1 0 0 1 0	I 2 2 1 0 2 0 0 0	I I 0 I 0 0 2 I 0 0 0	0 0 2 3 1 0 0 0 0	29 22 24 24 22 10 23 5 4 4
21 35 4 13 1 20 23 31 44 50	Ashley Tarczewski McConnell Johnson York Mayes Hollis-Jefferson Korcheck Mason Hazzard Conklin Mellon	3-8 3-3 3-6 2-9 2-3 1-2 2-4 0-0 0-0 1-3	0-2 0-0 0-3 1-3 2-3 1-2 0-0 0-0 0-0	1-2 5-6 2-2 3-5 1-2 1-2 2-3 0-0 0-0	2-6-8 2-1-3 1-3-4 0-2-2 0-1-1 2-2-4 2-3-5 0-2-2 0-1-1 0-0-0 0-0-0	3 1 3 2 1 1 1 2 0 0	7 11 8 8 7 4 6 0 0	2 0 3 1 2 1 0 0 1	I 2 2 1 0 2 0 0 0	1 0 0 0 0 2 1 0 0	0 0 2 3 1 0 0 0 0	29 22 24 24 22 10 23 5 4
21 35 4 13 1 20 23 31 44 50 54	Ashley Tarczewski McConnell Johnson York Mayes Hollis-Jefferson Korcheck Mason Hazzard Conklin Mellon Team	3-8 3-3 3-6 2-9 2-3 1-2 2-4 0-0 0-0 1-3 1-1	0-2 0-0 0-3 1-3 2-3 1-2 0-0 0-0 0-1 0-0 0-0	1-2 5-6 2-2 3-5 1-2 1-2 2-3 0-0 0-0 0-0	2-6-8 2-1-3 1-3-4 0-2-2 0-1-1 2-2-4 2-3-5 0-2-2 0-1-1 0-0-0 0-0-0	3 1 3 2 1 1 1 2 0 0	7 11 8 8 7 4 6 0 0 2 2	2 0 3 1 2 1 0 0 1 0	I 2 2 1 0 2 0 0 0	I I 0 I 0 0 2 I 0 0 0	0 0 2 3 1 0 0 0 0	29 22 24 24 22 10 23 5 4 4

Washington State 20.0 Arizona 28 32 28.6

Officials: Randy McCall, Dick Cartmell, Randy Heimerman

#### RECAP

TUCSON, Ariz. (AP) - Kaleb Tarczewski scored II points and No. I Arizona opened its Pac-12 season with a 60-25 rout of Washington State on Thursday night, shattering the McKale Center record for fewest points by a team.

3FG% FT%

FG%

The 25 points were the fewest for Washington State since the Cougars had that many at Idaho on Ian. 15, 1938.

The previous McKale record for fewest points was 37 by Northern Arizona in 1989.

The Wildcats (14-0, 1-0) took a 21-2 lead and were up 28-7 at halftime

The Cougars (7-6, 0-1) shot 9 for 45 from the field and they needed to make a series of shots late to reach that.

Washington State was without leading scorer DaVonte Lacy, who underwent an emergency appendectomy on Saturday. Junior Longrus led the Cougars with six points.

Tarczewski, back after missing two games with a sprained ankle, was the only Ariz player to score in double figures

Washington State's nine field goals were also a McKale record, breaking the previous mark of 13, also set by Northern Arizona in that 1989 game. So was the Cougars' 20 percent shooting, breaking the mark of 20.3 percent set by NAU that night 24 years ago.

The Cougars missed their first 17 shots before Royce Woolridge made a layup with 6:42 left in the half. Arizona led 21-2 on Johnson's 3-pointer with 8:18 to go until the break.

Washington State made it 21-7 before the Wildcats scored the final seven points of the half to lead 28-7.

The Cougars were 2 of 20 from the field in the first half, breaking the McKale record of four field goals set twice, most recently by Arizona State in 1991. It was also a record for fewest points by a team in a half and fewest combined points in a half. The old record was 37 against Oregon in 1985.

The 9.5 percent shooting percentage was also an arena record for a half.

Washington State officials were unsure what the team records for fewest points or field goals in a half were but said Thursday's totals were the lowest since at least 2001.

Arizona officials didn't know if the Washington State marks were an opponent low for any Wildcats' game, including those before McKale was built.

McKale	Cent	ter/T	ucsor	ı, Ar	iz.

Wa	shington	FG	3FG	FT	O-D-R	PF	TP	Α	то	В	s	MIN
2	Blackwell	5-7	0-0	2-2	5-7-12	4	12	-1	2	0	0	34
5	Williams-Goss	4-12	0-2	1-1	1-1-2	2	9	4	3	0	0	37
- 11	Anderson	0-2	0-I	0-0	0-3-3	- 1	0	0	0	0	-1	23
12	Andrews	3-9	0-3	1-2	0-1-1	2	7	5	2	0	2	35
23	Wilcox	8-19	2-6	2-2	2-4-6	2	20	3	3	0	0	36
1	Johnson	1-4	0-0	0-0	0-2-2	- 1	2	0	- 1	0	2	9
30	Simmons	0-3	0-0	3-4	1-0-1	2	3	0	2	0	0	16
40	Kemp	4-4	0-0	1-1	2-1-3	5	9	0	- 1	-1	0	10
_	Team				2-2-4							
Tot	als	25-60	2-12	10-12	13-21-34	19	62	13	15	1	5	200
١								_		_	_	
	zona	FG	3FG	FT	O-D-R	PF						MIN
Ш	Gordon	8-11	0-1	2-5	4-7-11	- 1	18	- 1	- 1	0	- 1	35
21	Ashley	2-5	0-0	5-6	2-1-3	4	9	2	2	- 1	- 1	29
35	Tarczewski	2-10	0-0	3-3	4-4-8	4	7	ı	2	0	ı	27
4	McConnell	1-5	0-I	2-2	0-5-5	2	4	6	2	ı	4	35
13	Johnson	8-18	1-5	7-8	1-3-4	- 1	24	4	3	0	2	36
1	York	2-5	1-2	7-8	0-1-1	- 1	5	- 1	0	- 1	0	17
23	Hollis-Jefferson	1-3	0-0	2-2	1-1-2	- 1	4	0	I	ı	ı	21
_	Team				2-2-4					_		
Tot	als	24-57	2-9	21-26	14-24-38	14	71	15	П	4	10	200
		lst 2	nd C	т	FG	%	3FG	%	FT?	6		
W <sub>2</sub>					41		16.		83.3			
			-		42		22.		80.8			
l			_									

Officials: Gregory Nixon, Gerry Pollard, Eric Curry

#### RECAP

TUCSON, Ariz. (AP) - Nick Johnson scored 24 points, Aaron Gordon had 18 points and 11 rebounds, and top-ranked Arizona pulled away late to hold off Washington 71-62 on Saturday.

Arizona (15-0, 2-0 Pac-12) had a hard time shaking the Huskies before stretching the lead behind its defense in the final three minutes. The Wildcats had 10 dunks among their 44 field goals and hit 7 of 8 free throws in the final two minutes to remain undefeated. They're off to their best start since the 1931-32 team set a school record by opening with 16 straight wins.

T.J. McConnell overcame a poor shooting game with six assists, five rebounds and four steals while teaming with Johnson to hound the Huskies at the top of Arizona's defense.

Washington (9-6, I-I) kept up with the bigger Wildcats well into the second half behind good shooting and strong inside play.

The Huskies went cold down the stretch, though, shooting 10 of 33 in the second half while missing all seven of their 3-point attempts

C.J. Wilcox led Washington with 20 points. Perris Blackwell had 12 points and 12 rebounds and knocked around Kaleb Tarczewski inside, helping to hold Arizona's center to seven points on 2-of-10 shooting.

Washington had a tough non-conference schedule and opened Pac-12 play with an impressive road win, racing past Arizona State early for a 76-65 victory.

The Huskies faced a much stiffer challenge against Arizona

The Wildcats have been No. I for a month and have one of the nation's best defenses behind a group of versatile, athletic players.

Arizona was at its defensive best in its conference opener Thursday, setting McKale Center records by holding Washington State to 25 points, nine field goals and 20 percent shooting.

The Huskies were able to keep up with the Wildcats in the first half, scoring inside and outrebounding them to lead 35-33.

Washington took a quick six-point lead in the second half, but Arizona turned up the defensive pressure, holding the Huskies to one field goal in a 10-minute span.

Gordon was quiet in the first half and, at the urging of his coaches, became more aggressive, scoring some big baskets while grabbing 10 rebounds.

Johnson was good at both ends, following a 360 dunk in the first half with a couple more acrobatic moves in the second. He and McConnell also keyed Arizona's defensive effort in the second half, creating havoc and steals with their constant pressure.

Washington point guard Nigel Williams-Goss had a hard time shaking Arizona's two best perimeter defenders, hitting 4 of 12 shots for nine points while committing three turnovers.

16 Jan. 9, 2014 #1/1 Arizona #RV/25 UCLA 79 75

Attendance: 13,283

#### Pauley Pavilion/Los Angeles, Calif.

Ari	izona	FG	3FG	FT	O-D-R	PF	TP	Α	то	В	s	MIN
П	Gordon	4-8	0-I	2-4	2-4-6	4	10	2	-1	-1	1	27
21	Ashley	2-5	0-I	5-6	0-3-3	4	9	-1	4	0	0	29
35	Tarczewski	6-6	0-0	4-6	3-5-8	2	16	0	2	-1	0	33
4	McConnell	3-6	0-2	2-2	0-7-7	4	8	7	4	0	2	34
13	Johnson	9-15	3-7	1-2	2-2-4	-1	22	2	3	0	1	35
1	York	3-6	3-6	3-4	1-0-1	-1	12	2	0	0	0	18
20	Mayes	0-1	0-I	0-0	0-1-1	-1	0	-1	0	0	0	3
23	Hollis-Jefferson	1-5	0-0	0-2	3-4-7	4	2	3	3	0	0	21
_	Team				0-0-0							
Tot	als	28-52	6-18	17-26	11-26-37	21	79	18	17	2	4	200

										_	-	
UC	LA	FG	3FG	FT	O-D-R	PF	ТР	Α	то	В	s	MIN
12	Wear	2-4	0-0	0-0	1-1-2	3	4	- 1	0	0	2	16
24	Wear	3-6	0-0	0-0	1-1-2	4	6	1	0	-1	0	24
3	Adams	4-15	1-6	3-6	6-5-11	5	12	3	-1	0	3	34
4	Powell	3-3	0-0	0-0	0-0-0	4	6	- 1	-1	0	1	13
5	Anderson	6-15	0-I	4-6	2-9-11	4	16	6	4	2	3	36
14	LaVine	3-9	1-4	2-4	0-1-1	2	9	3	-1	0	2	29
20	Alford	2-6	2-2	6-6	0-0-0	0	12	-1	2	0	1	27
23	Parker	3-7	0-0	4-4	5-3-8	2	10	0	0	0	0	10
_	Team				1-0-1							
Tot	als	26-65	4-13	19-26	16-20-36	24	75	16	9	3	12	200

	lst	2nd	ОТ	FG%	3FG%	FT%
Arizona	42	37	-	53.8	33.3	65.4
UCLA	38	37	-	40.0	30.8	73.I

Officials: Verne Harris, John Higgins, Tom O'Neill

#### RECAP

LOS ANGELES (AP) - Nick Johnson scored 22 points and No. I Arizona withstood UCLA's late 15-1 run to beat the Bruins 79-75 Thursday night, equaling the best start in school history at 16-0.

The Wildcats (3-0 Pac-12) held on despite blowing a 13-point lead with 6:16 to play and committing a season-worst 17 turnovers.

Kaleb Tarczewski made all six of his field goal attempts and scored 16 points for the Wildcats, who snapped a three-game skid against the Bruins in the lone regular-season meeting between the longtime conference powers.

The 1931-32 Wildcats also began the season 16-0.

Freshman Zach LaVine hit a 3-pointer that got UCLA to 77-75 with 15 seconds left, but he missed another one with 2 seconds to go that would have left the Bruins down one.

Kyle Anderson had 16 points and 11 rebounds, and Jordan Adams added 12 points and 11 rebounds for the Bruins (12-3, 1-1). They haven't beaten a top-ranked team since March 13, 2003, when they took down Arizona in overtime in the Pac-12 tournament.

Buoyed by loud chants of "U of A" in Pauley Pavilion, the Wildcats pulled away to a 12-point lead midway through the second half after UCLA kept it close in the first 20 minutes. Arizona starters Aaron Gordon, Brandon Ashley and T.J. McConnell all played with four fouls in the second half.

Johnson's dunk gave Arizona its largest lead of the game, 68-55.

That's when the Bruins reeled off a 15-1 run, including 13 consecutive points, to take their last lead at 70-69.

Adams hit a 3-pointer for a 68-all tie. He, Anderson and Bryce Alford combined to outscore the Wildcats, who made just one free throw during that stretch. Alford finished with 12 points.

The Wildcats were limited to one field goal over the final 1:27, when they went 8 of 10 from the free throw line to hang on.

The Bruins' 79 points were the most scored by an Arizona opponent this season. They missed five straight free throws before their big run.

Arizona controlled the boards, 37-36, as it has done in all 16 games so far.

Arizona led 42-38 at the break, hitting three 3-pointers over the final 2:56, when UCLA twice field the game

Retired Lakers coach Phil Jackson and Clippers coach Doc Rivers attended the game, along with former Bruins Baron Davis, Jordan Farmar and Ryan Hollins. Injured Lakers guard Steve Nash, actor John Lithgow, who sat with Jackson, and Red Hot Chili Peppers bassist Flea were there. too.

#1/1 Arizona USC Jan. 12, 2014 Attendance: 8,347

### Galen Center/Los Angeles, Calif.

Ari	zona	FG	3FG	FT	O-D-R	PF	TP	Α	то	В	s	MIN
П	Gordon	4-11	0-I	4-6	4-4-8	- 1	12	0	0	- 1	-1	33
21	Ashley	7-10	0-I	5-8	1-1-2	3	19	4	2	- 1	-1	31
35	Tarczewski	1-1	0-0	0-0	0-5-5	3	2	0	-1	- 1	0	32
4	McConnell	7-12	5-7	0-0	0-4-4	- 1	19	6	2	0	2	36
13	Johnson	6-13	3-7	0-0	0-2-2	- 1	15	3	0	0	5	35
1	York	0-4	0-3	2-2	0-1-1	3	2	-1	-1	0	0	- 11
20	Mayes	0-0	0-0	0-0	0-0-0	0	0	0	0	0	0	- 1
23	Hollis-Jefferson	2-7	0-I	0-0	5-1-6	2	4	3	2	- 1	-1	21
_	Team				2-0-2							
Tot	als	27-58	8-20	11-16	12-18-30	14	73	17	8	4	10	200
	_										_	
US		FG	3FG	FT	O-D-R	PF			то			MIN
32	Jovanovic	4-8	0-1	0-0	2-2-4	2	8	- 1	5	0	0	28
55	Oraby	1-4	0-0	0-1	1-4-5	3	2	0	2	- 1	0	32
10	Howard	2-7	0-2	0-0	1-2-3	2	4	5	4	0	- 1	33
12	Jacobs	4-7	1-2	0-0	0-2-2	- 1	9	4	2	- 1	4	34
22	Wesley	7-14	0-I	4-4	2-4-6	3	18	2	2	0	2	37
5	Dukes	0-0	0-0	0-0	0-1-1	0	0	0	0	0	0	2
14	Gavrilovic	3-7	1-3	3-3	1-3-4	2	10	- 1	0	0	0	19
20	Terrell	1-5	0-I	0-0	1-2-3	4	2	0	1	0	0	13
21	Pflueger	0-0	0-0	0-0	0-0-0	0	0	0	1	0	0	- 1
33	Haley	0-0	0-0	0-0	0-0-0	0	0	0	0	0	0	2
_	Team				2-0-2							
Tot	als	22-52	2-10	7-8	10-20-30	17	53	13	18	2	7	200
		Ist 2	nd O	т	FG	9/	3FG	0/	FT?	v		
۸۰۰۰	zona		39		46		40.0		68.8			
USC			22	-	42		20.0		87.5			
030	-	31 4		-	42	د.	∠0.1	J	0/.5	•		

Officials: Gregory Nixon, Keith Kimble, Kevin Brill

#### RECAP

LOS ANGELES (AP) - For all of Arizona's decorated basketball history, the 2013-14 Wildcats have done something none of their predecessors accomplished.

Brandon Ashley and T.J. McConnell each scored a season-high 19 points and No. I Arizona beat Southern California 73-53 Sunday night to improve to 17-0 for the best start in school history.

"We're really excited about it, we really are," Arizona coach Sean Miller said."We talked about it and it's something I think all of us will really cherish. Any school record you break at Arizona in the basketball program is a real record because of the great tradition that we have."

The 1931-32 Wildcats held the previous record for best start at 16-0.

"It feels great to know we got the record," said McConnell, who also had six assists. "But we have to move on because we have another game on Thursday."  $\frac{1}{2} \frac{1}{2} \frac{$ 

Arizona didn't pull away and secure the record until the final minutes. The Wildcats led just 34-31 at halfitme and 48-43 with nine minutes to play, but then they reeled fran 18-6 run - highlighted by eight points from McConnell - to finally put USC (9-7, 0-3 Pac-12) away.

All in all, Arizona outscored the Trojans 25-10 over the final 8:33 to turn the close game into a rout and improve to 4-0 in the conference.

"We were just trying to stay poised the last few minutes of the game and really just had a defensive mindset to really lock down," guard Nick Johnson said. "They're a good team and we knew that coming in.They gave us their best shot and they had us for a little bit, but we rallied back and stayed with it."

Johnson chipped in 15 points and Aaron Gordon had 12 for the Wildcats, the second straight game they've had four players reach double figures in scoring.

Arizona didn't outrebound its opponent for the first time this season, with each team getting 30 boards apiece. But the Wildcats shot 46.6 percent (27 of 58) from the field, including 50 percent in the second half, to pick up the victory.

Ashley shot 7 of 10 from the field and McConnell was 7 of 12, including 5 of 7 from 3-point range, to pace the Wildcats.

"Usually I try to set up the offense and get other people the ball, but tonight they were playing off me and I just hit shots," said McConnell, a junior point guard. "If they don't think I can shoot I'm going to try and prove them wrong, and if they close out I'll go around them and get other people the ball."

Byron Wesley scored 18 points and reserve Strahinja Gavrilovic added a career-high 10 points to lead the Trojans, who have lost three straight and four of their last six.

The Trojans were held to a season-low 53 points by Arizona, which entered the game allowing the fifth-fewest points per game in the country. USC also took a season-low eight free throw attempts and turned the ball over 18 times.

"We definitely turned the ball over too many times and had too many possessions where we didn't score," Trojans coach Andy Enfield said. "Against a good team like Arizona, you have to convert ... They wore us down a bit. When we cut it to five midway in the second half we had a chance to stay in the game, but we didn't do that."

Arizona completed its first road sweep of the conference's Los Angeles schools since 2004-05, having beaten UCLA 79-75 Thursday night.

18 Jan. 14, 2014

**73** 

53

Arizona State #1/1 Arizona Attendance: 14,545 68 91

	N	1cKa	le C	ente	r/Tucs	on,	, Ar	iz.	•			
Ari	zona State	FG	3FG	FT	O-D-R	PF	TP	Α	то	В	s	MIN
31	Gilling	1-5	1-3	2-2	0-3-3	2	5	0	2	0	0	24
32	Kearney	1-6	1-1	0-0	1-2-3	2	3	0	2	0	- 1	24
40	McKissic	3-10	0-2	4-6	0-2-2	3	10	0	- 1	0	0	26
13	Bachynski	0-3	0-0	3-4	2-4-6	3	3	0	2	3	2	23
1	Carson	7-19	0-1	6-7	0-2-2	0	20	5	2	0	1	34
3	Murray	1-2	1-1	3-4	0-0-0	- 1	6	0	3	0	0	13
4	Barnes	3-5	3-5	4-6	0-2-2	3	13	- 1	- 1	0	1	17
5	Edwards	1-1	1-1	0-0	0-1-1	- 1	3	0	0	0	0	8
П	Robinson	0-0	0-0	0-0	0-0-0	0	0	0	- 1	0	0	2
15	Koulechov	0-1	0-0	1-2	1-0-1	- 1	- 1	- 1	2	0	0	8
21	Jacobsen	1-1	0-0	2-2	1-2-3	5	4	0	- 1	-1	0	19
22	Upchurch	0-0	0-0	0-0	1-0-1	0	0	0	0	0	0	2
_	Team				3-3-6							
Tot	als	18-53	7-14	25-33	9-21-30	21	68	7	18	4	5	200
Ari	zona	FG	3FG	FT	O-D-R	PF	TP	Α	то	В	s	MIN
П	Gordon	7-12	0-1	2-6	1-5-6	- 1	16	3	- 1	0	0	32
21	Ashley	4-9	0-1	2-3	0-5-5	3	10	4	- 1	0	0	30
35	Tarczewski	5-9	0-0	2-2	2-6-8	2	12	0	2	2	0	25
4	McConnell	4-5	2-3	0-0	0-1-1	3	10	6	2	-1	3	24
13	Johnson	6-9	3-5	2-2	1-1-2	4	17	2	- 1	2	0	27
1	York	3-7	3-5	1-2	1-3-4	4	10	2	- 1	0	0	21
20	Mayes	0-2	0-0	0-0	0-0-0	2	0	- 1	0	0	0	4
23	Hollis-Jefferson	4-7	0-0	3-7	3-5-8	2	-11	2	2	-1	1	23
24	Pitts	0-0	0-0	2-4	0-0-0	0	2	- 1	0	0	0	3
31	Korcheck	1-1	0-0	0-0	1-0-1	0	2	0	0	0	1	3
33	Peters	0-0	0-0	0-0	0-0-0	0	0	0	0	0	0	- 1
44	Mason	0-0	0-0	0-0	0-0-0	0	0	0	0	0	0	2
50	Hazzard	0-0	0-0	0-0	0-1-1	0	0	0	- 1	0	0	2
52	Johnson	0-0	0-0	1-2	0-0-0	0	- 1	0	0	0	0	2
54	Conklin	0-0	0-0	0-0	0-0-0	- 1	0	0	0	0	0	- 1
_	Team				1-2-3							
Tot	als	34-61	8-15	15-28	10-29-39	22	91	21	П	6	5	200
		st 2	nd C	т	FG	1%	3FG	1%	FT9	6		
		28 4	ю .		34							

Officials: Mike Reed, Bob Staffen, Michael Greenstein

#### ECAP

**TUCSON, Ariz. (AP)** - Nick Johnson had 17 points, Aaron Gordon added 16 and top-ranked Arizona jumped on rival Arizona State early in a 91-68 rout Thursday night.

533

Arizona (18-0, 5-0 Pac-12) raced out to a 21-point lead in the first half and didn't let up, extending the best start in school history with a flurry of dunks and 3-pointers.

The Wildcats put seven players in double figures, shot 56 percent and had 21 assists on 34 field goals to beat the Sun Devils for the sixth time in seven games.

Kaleb Tarczewski had 12 points and eight rebounds, and T.J. McConnell added 10 points and six assists for Arizona.

Arizona State (13-5, 2-3) played without second-leading scorer Jermaine Marshall and had trouble with Arizona's size all night, shooting 34 percent.

Jahii Carson had 20 points and five assists, but struggled early and had at least four

Bo Barnes added 13 points for the Sun Devils, who had 18 turnovers and seven assists.

The Wildcats entered the game fourth nationally in scoring at 56 points per game, seventh in field goal percentage at 37 percent and 13th in 3-point shooting at 28 percent.

Arizona State was already going to have a tough time against the long, athletic Wildcats and it certainly didn't help that Marshall was out after injuring his groin in practice

Revved up by the boisterous crowd, Arizona was at its defensive best early, contesting every shot, pass and dribble.

Arizona State missed 15 of its first 17 shots and Carson had nowhere to go against Arizona's pressure - particularly McConnell - while missing his first five shots.

After a jittery offensive start, the Wildcats started hitting from everywhere, racing out to a 21-point lead while making 14 of 28 shots.

The Sun Devils started to shoot a little better late in the half, but had a hard time digging out of the hole, trailing 42-28 after shooting 6 of 26.

Arizona kept rolling to start the second half, hitting five of its first eight shots to stretch

Gordon then scored on an alley-oop, Tarczewski threw down a dunk on a no-look pass from Gabe York and McConnell dropped in a 3-pointer, flashing three fingers to the fans across from the bench after putting the Wildcats up 59-38.

19 Colorado #1/1 Arizona Attendance: 14,545

. 26, 2014 Attendance: 14,545

Utah

#1/1 Arizona

	McKale Center/Tucson, Ariz.													
Co	lorado	FG	3FG	FT	O-D-R	PF	ΤP	Α	то	В	s	MIN		
I	Gordon	0-6	0-0	0-0	3-3-6	- 1	0	0	2	2	0	24		
2	Johnson	7-12	4-5	3-3	1-1-2	3	21	0	3	0	0	34		
40	Scott	5-11	0-0	5-5	3-8-11	2	15	0	3	0	-1	35		
0	Booker	4-13	0-3	3-4	0-3-3	- 1	-11	4	2	0	-1	34		
23	Hopkins	1-5	0-2	0-0	1-1-2	- 1	2	-1	-1	0	0	22		
3	Talton	1-1	0-0	2-2	0-0-0	- 1	4	-1	5	0	0	16		
5	Stalzer	0-0	0-0	0-0	0-0-0	4	0	0	0	0	0	6		
13	Thomas	2-4	0-1	0-0	0-4-4	2	4	0	0	0	0	23		
24	King	0-0	0-0	0-0	0-1-1	0	0	0	0	0	0	6		
_	Team				2-1-3									
Tot	als	20-52	4-11	13-14	10-22-32	15	57	6	16	2	2	200		
	zona	FG	3FG	FT	O-D-R		TP		то			MIN		
П	Gordon	6-12	0-1	0-0	1-3-4	2	12	3	0	0	2	32		
21	Ashley	6-7	1-1	2-2	0-4-4	3	15	- 1	3	- 1	2	31		
35	Tarczewski	3-4	0-0	1-2	3-5-8	2	7	2	0	- 1	0	26		
4	McConnell	1-5	0-2	0-I	1-2-3	3	2	3	- 1	- 1	2	30		
13	Johnson	7-14	0-3	4-6	2-1-3	2	18	3	2	- 1	0	33		
1	York	3-9	2-7	1-2	0-2-2	- 1	9	3	0	0	0	21		
20	Mayes	1-2	0-0	0-I	0-0-0	0	2	0	0	0	0	2		
23	Hollis-Jeffersor	2-6	0-1	0-0	2-3-5	3	4	-1	- 1	- 1	2	25		
_	Team				2-1-3									
Tot	als	29-59	3-15	8-14	11-21-32	16	69	16	7	5	8	200		
		Ist 2	nd C	т	FG	1%	3FG	i%	FT?	6				
Col	lorado	24	33	-	38	.5	36.	4	92.9	9				
Ari	zona	39	30	-	49	.2	20.	0	57.	1				

Makala Canton/Tuesan Aria

Officials: Dick Cartmell, John Higgins, Larry Spaulding

#### RECAP

TUCSON, Ariz. (AP) - Nick Johnson scored 18 points, Brandon Ashley added 15 and top-ranked Arizona remained unbeaten with a 69-57 win over Colorado on Thursday night.

Arizona (19-0, 6-0 Pac-12) had a week off after blowing out rival Arizona State and raced out to an early 14-point lead.

Aaron Gordon added 12 points for Arizona, which overcame a 3-for-15 night from 3-point range and some missed free throws down the stretch to extend the best start is chool birthers.

A year after nearly pulling off an upset in the desert, Colorado (15-5, 4-3) had no chance for late-game heroics in its third game without leading scorer Spencer Dinwiddie.

The Buffaloes struggled to slow Arizona's bevy of scorers and couldn't overcome the big early hole, falling to 0-16 all-time against No. 1 teams.

Xavier Johnson led Colorado with 21 points and Josh Scott added 15.

The Buffaloes split their first two games without Dinwiddie, losing to UCLA and beating Southern California after the junior sustained a season-ending left knee injury against Washington on Jan. 12.

Arizona was a much stiffer challenge without Dinwiddie, Colorado's scoring and assists

The nation's top-ranked team for seven straight weeks, Arizona entered the game fifth in scoring defense (56.7 points) and shooting percentage against (37 percent) and was 22nd at defending 3-pointers (29 percent).

Colorado needed someone to step up and no one was able to do it early against Arizona's relentless pressure.

Barely able to get passes off much less good shots, the Buffaloes missed their first five shors and had four turnovers in the opening six minutes.

Arizona also missed its first five shots, but started dropping them in from all over,

building a quick 18-4 lead.

The Buffaloes settled down for a little bit, cutting the lead to six with a 10-2 run.

All that seemed to do was make the Wildcats play harder.

Ratcheting the defensive pressure back up, Arizona hounded the Buffaloes into more missed shots and turnovers, leading to breakouts and 3-pointers at the other end.

Starting with a 12-2 run, the Wildcats built the halftime lead to 39-24, holding Colorado to 8-of-27 shooting while forcing nine turnovers. Johnson had 12 at the half and Ashley

Colorado had a little more success shooting to start the second half, hitting three of its first four shots.

Problem was, the Buffaloes couldn't stop the Wildcats.

Arizona hit its first six shots, including one by Ashley that bounced off Scott and into the basket and a reverse dunk off a spin move by Gordon that put the Wildcats up 51-31.

The Wildcats made 12 of 22 shots in the second half to prevent Colorado from cutting the lead under double digits.

	ah	FG	3FG	FT	O-D-R	PF	ΤP	Α	то	В	s	MIN
21	Loveridge	4-14	1-4	4-4	1-4-5	0	13	-1	2	0	-1	38
31	Bachynski	2-5	0-0	0-0	3-7-10	4	4	1	-1	3	-1	29
П	Taylor	0-1	0-1	0-0	0-0-0	2	0	2	3	0	0	14
14	Tucker	4-8	1-3	1-2	0-1-1	3	10	0	-1	0	0	27
55	Wright	5-12	0-2	9-10	2-4-6	2	19	4	2	-1	3	40
3	Onwas	0-1	0-0	0-0	0-0-0	3	0	-1	2	0	0	10
5	Van Dyke	0-0	0-0	0-0	0-0-0	0	0	0	0	0	0	6
10	Lenz	0-0	0-0	0-0	0-0-0	0	0	0	0	0	0	2
25	Ogbe	2-4	2-3	0-0	0-2-2	2	6	0	- 1	0	0	23
41	Olsen	2-2	0-0	0-0	0-1-1	4	4	0	0	0	0	- 11
_	Team				3-1-4				2			
Tot	tals	19-47	4-13	14-16	9-20-29	20	56	9	14	4	5	200
Ari	izona	FG	3FG	FT	O-D-R	PF	TP	Α	то	В	s	MIN
П	Gordon	3-13	0-1	4-10	7-5-12	2	10	2	-1	2	-1	31
21	Ashley	4-9	1-1	2-2	4-3-7	3	11	0	0	-1	0	30
35	Tarczewski	1-1	0-0	2-2	1-2-3	- 1	4	0	-1	0	0	27
4	McConnell	2-9	1-5	0-0	1-3-4	3	5	4	4	0	-1	36
13	Johnson	9-18	1-4	3-5	0-4-4	2	22	2	3	0	-1	38
	York	1-4	0-3	1-1	0-1-1	0	3	- 1	0	0	0	14
I	Hollis-Jefferson	4-6	0-0	2-3	5-2-7	4	10	- 1	1	0	0	24
1 23					2-0-2				- 1			
23	Team rais	24-60			20-20-40	15	65	10	ii	3	3	200

Officials: David Hall, Deron White, Sir Allen Conner

#### RECAP

57

69

TUCSON, Ariz. (AP) - Nick Johnson scored 22 points and Aaron Gordon provided a huge boost despite a rough shooting night, helping top-ranked Arizona pull away from Utah 65-56 kunday night for its school-record 20th straight win.

40.0

Arizona (20-0, 7-0 Pac-12) struggled early in both halves before Gordon made key plays with his hustle during a deciding second-half run. He finished with 10 points on 3-of-13 shooting and grabbed 12 rebounds.

The Wildcats offset a 3-for-14 night from 3-point range with 20 offensive rebounds that led to 19 second-chance points.

Utah (14-6, 3-5) kept it close before wearing down in the closing minutes, unable to keep the athletic Wildcats off the glass or from scoring inside to remain winless on the road.

Delon Wright had 19 points and Jordan Loveridge added 13 for the Utes, who were outrebounded 40-29 and outscored 38-24 in the paint.

Utah has been good at home, earning all 14 of its wins in Salt Lake City, including a 74-69 victory over then-No. 25 UCLA on Jan. 18.

The road has been a different story for the Utes. They've yet to win away from the Huntsman Center, the previous loss 79-75 to Arizona State on Thursday after Utah allowed the Sun Devils to shoot 59 percent in the second half.

Utah clearly wasn't intimidated by Arizona or the atmosphere of playing the nation's top-ranked team in one of college basketball's most difficult road arenas.

The Utes opened with a 12-2 run, punctuated by Wright's steal and fast-break layup, and the Wildcats couldn't get anything to go in, missing shots at the rim and perimeter while starting I-for-12. Gordon also left a free throw about a foot short.

A hustle play by Rondae Hollis-Jefferson got Arizona rolling.

Scrambling after his own missed free throw, the freshman dived on the floor and hit the ball off Wright before falling out of bounds.

With the crowd cheering instead of groaning with every possession, the Wildcats found their rhythm, using a 12-0 run to take the lead.

Both teams settled down after that and traded baskets and physical play the rest of the half. Arizona went up 33-26 at halftime after Kaleb Tarczewski threw down a twohanded rebound slam at the buzzer.

The Utes didn't back down, scoring the first six points of the second half and hitting seven of their first I I shots while the Wildcats managed to it close despite continuing to struggle on offense.

Gordon helped turn the tide for the Wildcats.

The freshman missed 10 of his first 12 shots, many of them on wild drives to the basket, but kept playing hard.

Gordon broke Arizona out of its funk with a two-handed dunk over Dallin Bachynski followed with a blocked shot on a jumper by Loveridge, and then grabbed an offensive rebound to keep possession alive, leading to a runner by Johnson.

Johnson added two more baskets, one a dunk on a baseline drive, to cap a 12-2 run that put Arizona up 59-49.

**21**Jan. 29, 2014

56

65

#1/1 Arizona Stanford Attendance: 8,347 60 57

### Maples Pavilion/Palo Alto, Calif.

		-										
Ari	zona	FG	3FG	FT	O-D-R	PF	TP	Α	то	В	s	MIN
П	Gordon	2-10	0-2	1-3	2-7-9	3	5	0	- 1	-1	0	34
21	Ashley	3-9	1-3	3-3	0-3-3	3	10	0	2	-1	- 1	32
35	Tarczewski	1-4	0-0	3-3	1-3-4	4	5	- 1	- 1	0	- 1	26
4	McConnell	5-8	1-3	0-0	0-8-8	3	-11	4	0	0	- 1	35
13	Johnson	4-9	3-4	5-9	0-5-5	3	16	4	0	-1	- 1	33
1	York	1-2	1-2	2-2	0-1-1	- 1	5	2	0	0	0	16
20	Mayes	0-1	0-0	0-0	0-0-0	0	0	0	- 1	0	0	- 1
23	Hollis-Jefferson	2-7	0-0	4-9	2-1-3	- 1	8	1	3	1	0	23
_	Team				1-2-3							
Tot	als	18-50	6-14	19-29	6-30-36	18	60	12	8	4	4	200
Sta	nford	FG	3FG	FT	O-D-R	PF	TP	Α	то	В	s	MIN
24	Huestis	5-16	1-4	2-2	2-9-11	2	13	0	- 1	1	0	39
33	Powell	5-8	0-0	3-6	1-5-6	4	13	1	2	0	0	23
4	Nastic	4-7	0-0	2-2	2-3-5	2	10	1	2	1	0	30
5	Randle	3-15	1-5	5-8	1-4-5	3	12	3	2	0	0	40
21	Brown	3-9	1-3	0-0	0-4-4	3	7	0	0	0	0	39
10	Lemmons	0-0	0-0	0-0	0-1-1	2	0	0	0	0	0	12
15	Allen	1-1	0-0	0-0	0-0-0	2	2	0	0	0	1	7
30	Verhoeven	0-0	0-0	0-0	0-0-0	3	0	0	0	0	0	4
40	Gage	0-0	0-0	0-0	1-0-1	2	0	0	0	0	0	6
_	Team				1-4-5							
Tot	als	21-56	3-12	12-18	8-30-38	23	57	5	7	2	I	200
		lst 2	nd C	т	FC	3%	3FG	1%	FT?	6		
Ariz	ona		30	-	36		42.		62.			
	nford			-	37		25.0		66.7			

Officials: Verne Harris, Shawn Lehigh, Tony Padilla

#### RECAP

PALO ALTO, Calif. (AP) - Nick Johnson kept Arizona's perfect season going for another game, hitting a go-ahead 3-pointer with 51 seconds left and a pair of free throws with 58 seconds to go as the top-ranked Vildcats survived for a 60-57 victory over Stanford on Wednesday night for their school-record 21st straight win.

After Johnson hit a jumper in the middle of the key with 2:36 remaining to make it 55-53, Dwight Powell answered on a baseline drive with 1:21 to go before Johnson delivered once more.

Johnson finished with 16 points, five rebounds and four assists and T.J. McConnell added 11 points, eight rebounds and four assists for Arizona (21-0, 8-0 Pac-12), off to the program's best start in conference play in more than a decade.

Arizona is one of three unbeaten teams left in Division I basketball, joining No. 2 Syracuse, which also won Wednesday night. Fourth-ranked Wichita State hasn't lost either.

Powell and Josh Huestis each scored 13 points for Stanford (13-7, 4-4), which outshot Arizona 38 percent to 36 percent.

Johnson missed a free throw with 28 seconds left and Stanford called timeout. Huestis missed a 3 from the left wing and Aaron Gordon secured the rebound, but he also missed a free throw giving the Cardinal one final shot.

Chasson Randle missed a long 3 just before the final buzzer for Stanford, which went cold down the stretch and were held scoreless for nearly nine minutes.

After a 3-pointer by Huestis with 10:03 reamining, Stanford didn't score again until Powell's layin at 1:21 - and Powell missed a pair of free throws at 4:36 that would have put his team ahead.

Arizona, ranked No. I for a school-record eighth consecutive week, overcame a slow start on the way to an eighth straight win against Stanford.

The Cardinal beat two top-25 teams already with victories at then-No. 10 Connecticut and at then-No. 17 Oregon earlier this month.

But not this time given their struggles in the waning moments at Maples Pavilion, which hosted a No. I men's team for the first time since losing 72-69 to Arizona on March 1,2003.

Arizona missed two shots - both by Johnson - from close range in the opening minute and began the game I for 9 against a smothering Stanford man-to-man defense that made it tough for the Wildcats to get good looks. Stanford also took a quick 7-3 rebounding advantage.

In a sloppy start, Arizona was whistled for a pair of offensive fouls, Aaron Gordon airballed a 3-point try, while Rondae Hollis-Jefferson missed a pair of free throws at the 14:11 mark.

The Wildcats had a large contingent of fans in the crowd cheering "U of A! U of A!"

McConnell's jumper at 10:58 gave Arizona its first lead of the opening half. Gordon, from nearby San Jose, scored his first points midway through the half and Arizona missed four of its initial five 3-point attempts.

Brown beat the halftime buzzer with a basket to put Stanford ahead 31-30 at the break. Arizona had trailed at halftime several times already this season only to produce a big second half.

The Wildcats shot 8 for 22 and made only 12 of 21 free throws in a first half featuring eight lead changes.

Stanford's last home win against a No. I team came against Arizona, 82-74, on Feb.

#1/1 Arizona California Attendance: 13,283

Feb. 6, 2014

58

60

Oregon #2/3 Arizona Attendance: 14,545 65 67 **Oregon State** #2/3 Arizona

54 76

		FG	3FG	гт	0.0.0	DE	TP	_		_	_	MIN
Ari	zona Gordon	4-14	0-0	FT 0-0	O-D-R 6-7-13	<u>PF</u> 2	8	A 6	10	B	<u> </u>	MIN
							0	0				38
21	Ashley	0-2	0-1	0-0	1-0-1	0	-	-	1	0	0	2
35	Tarczewski	3-8	0-0	12-12	1-5-6	2	18	I	0	1	0	35
4	McConnell	6-12	1-3	0-0	0-1-1	2	13	0	1	0	2	35
13	Johnson	1-14	0-5	2-2	1-7-8	4	4	- 1	5	0	2	35
I	York	2-4	1-2	0-0	1-1-2	2	5	0	- 1	0	0	20
23	Hollis-Jefferson	4-8	0-0	2-2	3-4-7	- 1	10	ı	- 1	2	ı	31
24	Pitts	0-0	0-0	0-0	0-0-0	0	0	0	0	0	0	3
31	Korcheck	0-0	0-0	0-0	0-0-0	0	0	0	0	0	0	- 1
_	Team				1-2-3							
Tot	als	20-62	2-11	16-16	14-27-41	13	58	9	10	4	6	200
Cal	lifornia	FG	3FG	FT	O-D-R	PF	ТР	Α	то	В	s	MIN
35	Solomon	6-9	0-0	0-1	1-6-7	4	12	2	3	2	3	25
45	Kravish	7-16	0-0	0-1	2-9-11	2	14	4	2	4	1	37
I	Cobbs	6-13	1-2	6-6	0-2-2	2	19	7	3	0	1	39
3	Wallace	4-11	3-5	0-0	0-4-4	2	11	2	- 1	0	1	38
15	Mathews	1-4	0-0	0-0	0-0-0	- 1	2	0	0	0	0	18
2	Singer	0-0	0-0	0-0	0-0-0	- 1	0	0	0	0	0	6
	Behrens	0.0	0-0	0-0	0-2-2	- 1	0	0	0	0	0	10
14		0-0										
	Bird	1-3	0-0	0-0	0-0-0	0	2	1	- 1	0	0	19
23						-	2	0	I	0	0	19 8
23	Bird Rooks	1-3	0-1	0-0	0-0-0	0			-	-		
23	Bird Rooks Team	1-3	0-1 0-0	0-0	0-0-0 0-1-1	0			-	-		8
23 44	Bird Rooks Team rals	1-3 0-0 <b>25-56</b>	0-1 0-0 <b>4-8</b>	0-0 0-0 <b>6-8</b>	0-0-0 0-1-1 2-3-5 <b>5-27-32</b>	0 3	6 <b>0</b>	16	i II	7	0	
23 44 <b>Tot</b>	Bird Rooks Team	1-3 0-0 25-56	0-1 0-0	0-0 0-0 <b>6-8</b>	0-0-0 0-1-1 2-3-5	0 3 16	0	0 16 %	i	7	0	8

Officials: Mike Scyphers, Kevin Brill, Bill Vinovich

BERKELEY, Calif. (AP) - Justin Cobbs hit a step-back jumper with 0.9 seconds left, and California stunned No. I Arizona 60-58 on Saturday night to hand the Wildcats their first loss of the season.

Cobbs dribbled to his left and beat Nick Johnson, then pulled up in front of a defender to sink the winning shot that sent a raucous, gold-shirt wearing crowd at Haas Pavilion spilling onto the court. Cal coach Mike Montgomery and security had to usher fans away before the final play.

Gabe York's full-court pass was knocked down after the timeout to give the Golde Bears (15-7, 6-3 Pac-12) their first victory over a top-ranked opponent since Jan. 30, 1994, when they beat UCLA 85-70 at the Oakland Coliseum.

Arizona (21-1, 8-1), which had won a school-record 21 straight games, was one of just three unbeaten teams left in Division I. Now only second-ranked Syracuse (21-0), which outlasted No. 17 Duke 91-89 in overtime Saturday, and No. 4 Wichita State (23-0) remai

Cobbs finished with 19 points and seven assists, David Kravish had 14 points and 11 rebounds and Richard Solomon scored 12 points to propel Cal to one of the biggest wins in school history. The Bears improved to 3-24 against teams ranked No. I in The Associated Press poll, and they had never beaten a top-ranked team in Berkeley.

Kaleb Tarczewski scored a career-high 18 points and grabbed six rebounds, and T.J. McConnell scored 13 points for the Wildcats, who shot just 32.3 percent from the floor, Cal shot 44.6 percent.

There were 21 scouts from 14 different NBA teams in attendance. Former Wildcats coach Lute Olson sat in the stands behind Arizona's bench, and Oakland Athletics manager Bob Melvin - a Cal alum - also supported his Bears.

The Wildcats rallied from nine points down in the first half and eight in the second to

Arizona took the lead twice in the final minutes, and twice Cobbs came back with a tying score - first on a runner in the lane and then on a pair of free throws.

On the final sequence, Johnson missed a short jumper in the lane and Cal corralled the rebound. Cobbs let the clock tick down, then beat Johnson for a shot that will long be remembered in Berkeley.

Fans had to be pushed back off the court in a weird and wild scene, with the public address announcer screaming for them to get back. The Bears soon gave them reason to celebrate, keeping Arizona's big front line at bay - just at it had from the start.

Kravish found Solomon for an alley-oop on Cal's first possession. The pair took advantage even more on the inside after Arizona forward Brandon Ashley turned his right ankle going for a rebound and sat out on the bench the remainder of the game with a walking boot on his foot.

Solomon made his first six shots, including a short jumper that put the Bears ahead 28-19 late with 5:18 remaining in the first half. Arizona answered back by converting steals 19 late with 5:18 remaining in the first half. Arizona answered back by converting steals into easy baskets, closing the half on a 10-2 run to cut Cal's lead to 30-29.

It was the seventh time Arizona has trailed at the half this season

Both teams had to overcome adversity after the break, lohnson seemed to be bothered by an injury to his left hand - repeatedly shaking his wrist after shots and grimacing - and Solomon was stuck in foul trouble.

The Bears began to pull away taking a 50-42 lead on a pair of free throws by Cobbs with IT minutes to play. But Arizona, just like it did all game, came back and tied the game at 54 with 6 minutes left to set up a wild sequence down the stretch. McKale Center/Tucson, Ariz.

Ore	egon	FG	3FG	FT	O-D-R	PF	TP	Α	TO	В	S	MIN
0	Moser	2-9	0-I	0-0	3-6-9	3	4	3	2	0	0	30
32	Carter	1-2	0-0	0-0	2-1-3	3	2	-1	0	0	0	16
1	Artis	4-6	1-2	1-4	0-3-3	2	10	4	2	0	-1	26
3	Young	5-13	2-6	2-2	2-0-2	2	14	0	1	0	0	28
21	Dotson	4-9	1-3	3-4	3-0-3	2	12	2	1	0	0	20
10	Loyd	0-0	0-0	3-3	0-3-3	0	3	-1	2	0	0	14
12	Calliste	4-7	2-4	4-7	2-4-6	2	14	2	2	0	3	33
13	Amardi	3-6	0-0	0-0	0-7-7	4	6	0	0	0	0	16
15	Abdul-Bassit	0-2	0-I	0-0	0-0-0	0	0	0	0	0	0	4
20	Austin	0-0	0-0	0-0	0-0-0	2	0	0	0	0	0	7
23	Cook	0-0	0-0	0-0	0-1-1	2	0	-1	1	0	0	6
_	Team				1-2-3							
Tot	als	23-54	6-17	13-20	13-27-40	22	65	14	12	0	4	200
Ari	zona	FG	3FG	FT	O-D-R	PF	TP	Α	то	В	s	MIN
П	Gordon	2-5	0-0	2-11	3-5-8	4	6	0	2	0	0	27
23	Hollis-Jefferson	6-10	0-0	2-2	4-6-10	2	14	3	1	2	1	34
35	Tarczewski	4-9	0-0	4-5	5-2-7	2	12	- 1	2	1	0	36
	Tarczewski McConnell	4-9 2-9	0-0 2-6	4-5 0-0	5-2-7 2-1-3	2	6	3	2 1	0	0	36 28
35									_		-	
35 4	McConnell	2-9	2-6	0-0	2-1-3	3	6	3	Ī	0	0	28
35 4 13	McConnell Johnson	2-9 5-16	2-6 0-5	0-0 8-11	2-1-3 0-2-2	3	6	3	0	0	0	28 39
35 4 13 1	McConnell Johnson York	2-9 5-16 2-3	2-6 0-5 1-2	0-0 8-11 3-6	2-1-3 0-2-2 0-1-1	3 2 1	6 18 8	3 5 3	0	0	0 2 0	28 39 24 12
35 4 13 1	McConnell Johnson York Pitts Team	2-9 5-16 2-3	2-6 0-5 1-2 1-3	0-0 8-11 3-6 0-0	2-1-3 0-2-2 0-1-1 1-2-3	3 2 1 0	6 18 8	3 5 3	0 1 0	0	0 2 0	28 39 24
35 4 13 1 24	McConnell Johnson York Pitts Team	2-9 5-16 2-3 1-3	2-6 0-5 1-2 1-3	0-0 8-11 3-6 0-0	2-1-3 0-2-2 0-1-1 1-2-3 0-1-1	3 2 1 0	6 18 8 3	3 5 3 0	0 1 0	0 0 0 0	0 2 0 0	28 39 24 12
35 4 13 1 24 Tot	McConnell Johnson York Pitts Team	2-9 5-16 2-3 1-3 22-55	2-6 0-5 1-2 1-3	0-0 8-11 3-6 0-0	2-1-3 0-2-2 0-1-1 1-2-3 0-1-1 15-20-35	3 2 1 0	6 18 8 3	3 5 3 0 15	0 1 0 7	0 0 0 0	0 2 0 0	28 39 24 12

Officials: David Hall, Verne Harris, Randy McCall

### RECAP

TUCSON, Ariz, (AP) - Nick Johnson scored 18 points, Rondae Hollis-Jefferson had 14 points and 10 rebounds in place of injured starter Brandon Ashley and No. 2 Arizona grinded out a 67-65 victory over Oregon on Thursday night.

Coming off its first loss of the season Arizona (22-1, 9-1, Pac-12) labored offensively in

As they have so many times this season, the Wildcats pulled out a victory by turning defensive pressure late to overcome a 4-for-16 effort from 3-point range ar

T.I. McConnell hit a 3-pointer with 90 seconds left and Johnson went 5 of 6 from free throw line in the final minute to prevent the Wildcats' first losing streak of

Oregon (15-7, 3-7) kept up with Arizona and led late in the second half, but stumbled

Joseph Young and Jason Calliste had 14 points each and Damyean Dotson added 12 for the Ducks, who missed key free throws in the closing seconds and a desperation missed key free throws in the closing seconds and a despera 3-point attempt at the buzzer.

Forced to shuffle his lineup with Ashley out, Arizona coach Sean Miller moved Hollis Plefferson from his sixth-man spot into the starting lineup and long-range shooter Gabe York slid into his first-off-the-bench role.

The new-look rotation was solid early, dropping in 3-pointers and flying in for dunks while Kaleb Tarczewski had his way inside

The Ducks started double-teaming Tarczewski later in the half and McConnell picked up his third foul late, upsetting the Wildcats' offensive rhythm. It didn't help that Arizona struggled - again - from the free throw line, making 11 of 19 in the first half.

Arizona continued to labor offensively to open the second half, missing seven of its first eight shots as Oregon pushed the lead to 46-40.

The Wildcats pulled within 60-59 on a putback by Tarczewski, McConnell, who missed seven of his first eight shots, put Arizona ahead on 3-pointer with 1:30 left and Johnson made it 64-60 with two free throws.

Oregon, the defending Pac-12 tournament champion, has been in a downward spiral

Ranked as high as 10th, the Ducks will likely need to start stringing together wins to get back to the NCAA tournament.

Oregon opened the Pac-12 with an overtime win over Utah, but followed with five straight losses before winning two of its past three, the latest a 78-66 win over USC behind a Matthew Knight Arena-record 16 steals.

The nation's fourth-best scoring team, the Ducks had a hard time getting good looks against the long, athletic Wildcats, missing 11 of their first 15 shots

started to find the range late in the first half behind Calliste (11 points) and Dotson (10), taking a 38-37 lead

After some early struggles, the Ducks started dropping in shots midway through the second half, building a 50-43 lead.

Even when Arizona rallied by turning up the defensive pressure, Oregon had an answerkeeping just ahead of the Wildcats until the closing minutes.

But the Ducks couldn't hold the lead, falling behind by four after a shot-clock violation

Oregon pulled within 64-62 on Dominic Artis' shot in the lane, but had a string of ed free throws and turnovers before missing on a final 3-point attempt.

Attendance: 14,545 McKale Center/Tucson, Ariz.

Michaie Center/Tucson, Ariz.												
	egon State	FG	3FG	FT	O-D-R			Α	то		S	MIN
15	Moreland	2-5	0-0	0-0	1-7-8	2	4	-1	3	2	- 1	26
12	Brandt	5-7	2-2	2-3	0-4-4	3	14	0	2	0	0	17
3	Cooke	2-6	1-2	0-0	0-2-2	- 1	5	3	0	0	0	30
13	Morris-Walker	1-6	1-3	1-2	2-1-3	2	4	0	0	0	1	24
55	Nelson	3-12	0-3	4-4	0-2-2	0	10	4	1	0	1	30
1	Robbins	0-1	0-1	0-0	0-0-0	0	0	0	0	0	0	3
4	Barton	0-1	0-0	0-0	0-0-0	0	0	0	1	0	0	6
5	N'Diaye	0-0	0-0	0-0	0-1-1	2	0	0	0	0	0	6
11	Duvivier	1-2	0-1	2-2	0-0-0	3	4	0	1	0	0	14
14	Gomis	1-1	0-0	1-2	0-1-1	- 1	3	-1	2	-1	0	16
30	Schaftenaar	0-0	0-0	0-0	0-1-1	0	0	0	0	0	0	4
32	Reid	0-0	0-0	0-0	0-0-0	2	0	0	0	0	0	5
44	Collier	3-5	0-0	4-4	1-0-1	- 1	10	0	2	2	0	19
_	Team				0-1-1							
Tot	als	18-46	4-12	14-17	4-20-24	17	54	9	12	5	3	200
								_		_	_	
	zona Gordon	FG 8-12	3FG	FT	O-D-R	PF	TP 17	A	<b>TO</b> 2	<u>В</u>	<u>S</u>	MIN 31
11				0-1	2-3-5	1						
23	Hollis-Jefferson	6-13	0-0	4-5	3-2-5	3	16	3	Ī	0	2	29
23 35	Hollis-Jefferson Tarczewski	6-13 4-6	0-0 0-0	4-5 0-3	3-2-5 1-6-7	3	16	3	I	0	2	29 31
23 35 4	Hollis-Jefferson Tarczewski McConnell	6-13 4-6 5-8	0-0 0-0 0-2	4-5 0-3 1-2	3-2-5 1-6-7 3-3-6	3 2 1	16 8 11	3 0 6	I I I	0	0 2	29 31 30
23 35 4 13	Hollis-Jefferson Tarczewski McConnell Johnson	6-13 4-6 5-8 4-10	0-0 0-0 0-2 0-2	4-5 0-3 1-2 2-2	3-2-5 1-6-7 3-3-6 1-1-2	3 2 1 4	16 8 11 10	3 0 6 3	 	0 0 0	2 0 2 2	29 31 30 28
23 35 4 13 1	Hollis-Jefferson Tarczewski McConnell Johnson York	6-13 4-6 5-8 4-10 1-4	0-0 0-0 0-2 0-2 1-2	4-5 0-3 1-2 2-2 0-0	3-2-5 1-6-7 3-3-6 1-1-2 0-1-1	3 2 1 4 2	16 8 11 10 3	3 0 6 3 2	 	0 0 0 0	2 0 2 2 0	29 31 30 28 23
23 35 4 13 1 20	Hollis-Jefferson Tarczewski McConnell Johnson York Mayes	6-13 4-6 5-8 4-10 1-4 1-2	0-0 0-0 0-2 0-2 1-2 1-2	4-5 0-3 1-2 2-2 0-0 6-6	3-2-5 1-6-7 3-3-6 1-1-2 0-1-1 0-1-1	3 2 1 4 2 1	16 8 11 10 3 9	3 0 6 3 2 0	I I I I I	0 0 0 0 0	2 0 2 2 0 0	29 31 30 28 23 5
23 35 4 13 1 20 24	Hollis-Jefferson Tarczewski McConnell Johnson York Mayes Pitts	6-13 4-6 5-8 4-10 1-4 1-2 0-3	0-0 0-0 0-2 0-2 1-2 1-2 0-3	4-5 0-3 1-2 2-2 0-0 6-6 0-0	3-2-5 1-6-7 3-3-6 1-1-2 0-1-1 0-1-1 0-3-3	3 2 1 4 2 1 0	16 8 11 10 3 9	3 0 6 3 2 0	I I I I O O	0 0 0 0 0 0	2 0 2 2 0 0	29 31 30 28 23 5 14
23 35 4 13 1 20 24 31	Hollis-Jefferson Tarczewski McConnell Johnson York Mayes Pitts Korcheck	6-13 4-6 5-8 4-10 1-4 1-2 0-3 0-0	0-0 0-0 0-2 0-2 1-2 1-2 0-3 0-0	4-5 0-3 1-2 2-2 0-0 6-6 0-0 2-4	3-2-5 1-6-7 3-3-6 1-1-2 0-1-1 0-3-3 2-0-2	3 2 1 4 2 1 0	16 8 11 10 3 9 0 2	3 0 6 3 2 0 0	I I I I O O	0 0 0 0 0 0	2 0 2 2 0 0 0	29 31 30 28 23 5 14 5
23 35 4 13 1 20 24 31 33	Hollis-Jefferson Tarczewski McConnell Johnson York Mayes Pitts Korcheck Peters	6-13 4-6 5-8 4-10 1-4 1-2 0-3 0-0 0-0	0-0 0-0 0-2 0-2 1-2 1-2 0-3 0-0	4-5 0-3 1-2 2-2 0-0 6-6 0-0 2-4 0-0	3-2-5 1-6-7 3-3-6 1-1-2 0-1-1 0-1-1 0-3-3 2-0-2 0-0-0	3 2 1 4 2 1 0 0	16 8 11 10 3 9 0 2	3 0 6 3 2 0 0 0	I I I I O O I	0 0 0 0 0 0 0	2 0 2 2 0 0 0 0	29 31 30 28 23 5 14 5
23 35 4 13 1 20 24 31 33 44	Hollis-Jefferson Tarczewski McConnell Johnson York Mayes Pitts Korcheck Peters Mason	6-13 4-6 5-8 4-10 1-4 1-2 0-3 0-0 0-0	0-0 0-0 0-2 0-2 1-2 1-2 0-3 0-0 0-0	4-5 0-3 1-2 2-2 0-0 6-6 0-0 2-4 0-0 0-0	3-2-5 1-6-7 3-3-6 1-1-2 0-1-1 0-1-1 0-3-3 2-0-2 0-0-0	3 2 1 4 2 1 0 0	16 8 11 10 3 9 0 2 0	3 0 6 3 2 0 0 0 0	I I I I O O I O	0 0 0 0 0 0 0 0	2 0 2 2 0 0 0 0 0	29 31 30 28 23 5 14 5
23 35 4 13 1 20 24 31 33 44 50	Hollis-Jefferson Tarczewski McConnell Johnson York Mayes Pitts Korcheck Peters Mason Hazzard	6-13 4-6 5-8 4-10 1-4 1-2 0-3 0-0 0-0 0-0	0-0 0-0 0-2 0-2 1-2 1-2 0-3 0-0 0-0 0-0	4-5 0-3 1-2 2-2 0-0 6-6 0-0 2-4 0-0 0-0	3-2-5 1-6-7 3-3-6 1-1-2 0-1-1 0-3-3 2-0-2 0-0-0 0-0-0	3 2 1 4 2 1 0 0 0 1	16 8 11 10 3 9 0 2 0 0	3 0 6 3 2 0 0 0 0 0	I I I I I O O I O O	0 0 0 0 0 0 0 0	2 0 2 2 0 0 0 0 0 0	29 31 30 28 23 5 14 5 1
23 35 4 13 1 20 24 31 33 44	Hollis-Jefferson Tarczewski McConnell Johnson York Mayes Pitts Korcheck Peters Mason Hazzard Johnson	6-13 4-6 5-8 4-10 1-4 1-2 0-3 0-0 0-0	0-0 0-0 0-2 0-2 1-2 1-2 0-3 0-0 0-0	4-5 0-3 1-2 2-2 0-0 6-6 0-0 2-4 0-0 0-0	3-2-5 1-6-7 3-3-6 1-1-2 0-1-1 0-3-3 2-0-2 0-0-0 0-0-0 0-0-0	3 2 1 4 2 1 0 0	16 8 11 10 3 9 0 2 0	3 0 6 3 2 0 0 0 0	I I I I O O I O	0 0 0 0 0 0 0 0	2 0 2 2 0 0 0 0 0	29 31 30 28 23 5 14 5
23 35 4 13 1 20 24 31 33 44 50 52	Hollis-Jefferson Tarczewski McConnell Johnson York Mayes Pitts Korcheck Peters Mason Hazzard Johnson Team	6-13 4-6 5-8 4-10 1-4 1-2 0-3 0-0 0-0 0-0 0-0	0-0 0-0 0-2 0-2 1-2 1-2 0-3 0-0 0-0 0-0 0-0	4-5 0-3 1-2 2-2 0-0 6-6 0-0 2-4 0-0 0-0 0-0	3-2-5 1-6-7 3-3-6 1-1-2 0-1-1 0-1-1 0-3-3 2-0-2 0-0-0 0-0-0 0-0-0 3-4-7	3 2 1 4 2 1 0 0 0 1	16 8 11 10 3 9 0 2 0 0	3 0 6 3 2 0 0 0 0 0	I I I I O O I O O	0 0 0 0 0 0 0 0 0	2 0 2 2 0 0 0 0 0 0	29 31 30 28 23 5 14 5 1
23 35 4 13 1 20 24 31 33 44 50	Hollis-Jefferson Tarczewski McConnell Johnson York Mayes Pitts Korcheck Peters Mason Hazzard Johnson Team	6-13 4-6 5-8 4-10 1-4 1-2 0-3 0-0 0-0 0-0	0-0 0-0 0-2 0-2 1-2 1-2 0-3 0-0 0-0 0-0 0-0	4-5 0-3 1-2 2-2 0-0 6-6 0-0 2-4 0-0 0-0 0-0	3-2-5 1-6-7 3-3-6 1-1-2 0-1-1 0-3-3 2-0-2 0-0-0 0-0-0 0-0-0	3 2 1 4 2 1 0 0 0 1	16 8 11 10 3 9 0 2 0 0	3 0 6 3 2 0 0 0 0 0	I I I I I O O I O O	0 0 0 0 0 0 0 0	2 0 2 2 0 0 0 0 0 0	29 31 30 28 23 5 14 5 1
23 35 4 13 1 20 24 31 33 44 50 52	Hollis-Jefferson Tarczewski McConnell Johnson York Mayes Pitts Korcheck Peters Mason Hazzard Johnson Team	6-13 4-6 5-8 4-10 1-4 1-2 0-3 0-0 0-0 0-0 0-0 0-0	0-0 0-0 0-2 0-2 1-2 1-2 0-3 0-0 0-0 0-0 0-0	4-5 0-3 1-2 2-2 0-0 6-6 0-0 2-4 0-0 0-0 0-0	3-2-5 1-6-7 3-3-6 1-1-2 0-1-1 0-1-1 0-3-3 2-0-2 0-0-0 0-0-0 0-0-0 3-4-7	3 2 1 4 2 1 0 0 0 1 0 0	16 8 11 10 3 9 0 2 0 0 0	3 0 6 3 2 0 0 0 0 0 0	I I I I I I I O O O O O	0 0 0 0 0 0 0 0 0	2 0 2 2 0 0 0 0 0 0	29 31 30 28 23 5 14 5 1
23 35 4 13 1 20 24 31 33 44 50 52 <b>Tot</b>	Hollis-Jefferson Tarczewski McConnell Johnson York Mayes Pitts Korcheck Peters Mason Hazzard Johnson Team	6-13 4-6 5-8 4-10 1-4 1-2 0-3 0-0 0-0 0-0 0-0 0-0	0-0 0-0 0-2 0-2 1-2 1-2 0-3 0-0 0-0 0-0 0-0 0-0	4-5 0-3 1-2 2-2 0-0 6-6 0-0 2-4 0-0 0-0 0-0 0-0	3-2-5 1-6-7 3-3-6 1-1-2 0-1-1 0-1-1 0-3-3 2-0-2 0-0-0 0-0-0 0-0-0 15-24-39	3 2 1 4 2 1 0 0 0 0 1 0 0	16 8 11 10 3 9 0 0 0 0 0	3 0 6 3 2 0 0 0 0 0 0	       0   0   0   0   0   0   0   0 	0 0 0 0 0 0 0 0 0 0	2 0 2 2 0 0 0 0 0 0	29 31 30 28 23 5 14 5 1
23 35 4 13 1 20 24 31 33 44 50 52 <b>Tot</b>	Hollis-Jefferson Tarczewski McConnell Johnson York Mayes Pitts Korcheck Peters Mason Hazzard Johnson Team	6-13 4-6 5-8 4-10 1-4 1-2 0-3 0-0 0-0 0-0 0-0 0-0 1st 2 27	0-0 0-0 0-2 0-2 1-2 1-2 0-3 0-0 0-0 0-0 0-0	4-5 0-3 1-2 2-2 0-0 6-6 0-0 2-4 0-0 0-0 0-0 0-0	3-2-5 1-6-7 3-3-6 1-1-2 0-1-1 0-1-1 0-3-3 2-0-2 0-0-0 0-0-0 0-0-0 3-4-7	3 2 1 4 2 1 0 0 0 0 1 0 0	16 8 11 10 3 9 0 2 0 0 0	3 0 6 3 2 0 0 0 0 0 0 0	I I I I I I I O O O O O	0 0 0 0 0 0 0 0 0 0 0	2 0 2 2 0 0 0 0 0 0	29 31 30 28 23 5 14 5 1

Officials: Dick Cartmell Tommy Nunez, Keith Kimble

#### RECAP

TUCSON, Ariz. (AP) - Aaron Gordon had 17 points, Rondae Hollis-Jefferson added 16 and No. 2 Arizona found its shooting touch in a 76-54 win over Oregon State on Sunday night.

After two weeks of struggles on offense, Arizona (23-1, 10-1 Pac-12) finally found some answers in its second game without injured forward Brandon Ashley.

The Wildcats took control with a big run to end the first half and kept the Beavers from nounting a rally by shooting 50 percent.

T.I. McConnell had 11 points, six rebounds and six assists for Arizona, which has won 30 of its past 31 against Oregon State at McKale Center

After rallying against Arizona State in its previous game, Oregon State (13-10, 5-6) had ainst the athletic Wildcats, unable to spring Roberto Nelson or chip away at Arizona's 10-point halftime lead.

Nelson, the Pac-12's leading scorer, had 10 points on 3-of-12 shooting.

Angus Brandt led the Beavers with 14 points

Shooting has been Arizona's problem in recent weeks.

The Wildcats have shot 37 percent over the past four games and hit 18 of 70 (25 percent) from 3-point range

Arizona won four of those five games behind its defense, particularly with big stops late.

The Wildcats did it against Oregon in their last game as they struggled offensively without Ashley, shutting down the Ducks in the final 3 minutes to Thursday after trailing most of the second half. win 67-65 on

Arizona had some shooting woes early against Oregon State, but two freshmen helped the Wildcats break out of it

Hollis-Jefferson opened with a turnaround jumper out of the post, then hit a couple of baskets around the rim, scoring nine by halftime

Gordon scored on a tip-in, a coast-to-coast layup after a steal and dropped in his first 3-pointer since Dec. 19, a no-hesitation shot from the corner. He had 11 points at the half

McConnell took it from there, hitting a variety of jumpers in the lane, then setting Gabe York for a 3-pointer to cap a half-ending 12-3 run that put the Wildcats up 37-27. Arizona made 16 of 29 shots in the half.

Gordon opened the second half with an ill-advised toss that went off the top of the backboard in an attempt to dunk that sent Wildcats coach Sean Miller sprawling back

Gordon followed with the kind of move that has him projected as one of the top NBA draft picks when he leaves Tucson: a behind-the-back dribble through the lane that left his defender flatfooted and led to an easy layup.

Gordon added a layup on a nifty feed in transition from McConnell to put the Wildcats

Oregon State rallied behind Nelson against Arizona State on Thursday night before

The Beavers had no comeback in them this time, and Nelson struggled all night

Hounded by Johnson and McConnell, who got plenty of help on screen switches, Nelson had four points on 2-of-8 shooting in the first half.

He continued to labor against Arizona's pressure, going more than 10 minutes of the second half before getting off his first shot attempt. He missed all three of his 3-point tries in the game.

25

#2/3 Arizona Arizona State Attendance: 10,699 66 69

26

Feb. 19, 2014

#4/4 Arizona Utah Attendance: 14,266 67 63 #4/4 Arizona Colorado 88 61

### Wells Fargo Arena/Tempe Ariz

wells rargo Arena/Tempe, Ariz.													
Ari	izona	FC	_	3FG	FT	O-D-R	PF	TP	Α	то	В	s	MIN
П	Gordon	5-9	)	0-1	3-8	0-10-10	4	13	3	-1	0	0	46
23	Hollis-Jeffersor	n 3-4	ŀ	0-0	3-4	3-5-8	2	9	-1	2	-1	2	45
35	Tarczewski	3-8	3	0-0	7-10	6-7-13	4	13	0	2	0	0	45
4	McConnell	7-I	5	3-5	0-2	1-4-5	3	17	2	6	-1	-1	47
13	Johnson	5-2	0	1-6	3-6	0-9-9	3	14	3	3	0	2	45
I	York	0-6	5	0-4	0-0	2-1-3	2	0	0	-1	0	0	14
20	Mayes	0-0	)	0-0	0-0	0-0-0	0	0	0	0	0	0	2
24	Pitts	0-2	2	0-0	0-0	0-0-0	- 1	0	0	0	0	0	5
31	Korcheck	0-0	)	0-0	0-0	0-0-0	- 1	0	0	0	0	-1	- 1
_	Team					6-0-6							
Tot	als	23-6	64	4-16	16-30	18-36-54	20	66	9	15	2	6	200
	zona State	FC		3FG	FT	O-D-R	PF			то	В		MIN
21	Jacobsen	0-0		0-0	0-0	0-0-0	2	0	0	- 1	0	0	18
40	McKissic	2-5		1-2	0-0	3-5-8	5	5	2	- 1	- 1	1	34
13	Bachynski	3-8	3	0-0	7-11	0-7-7	4	13	0	0	8	2	47
I	Carson	7-I	7	0-2	3-6	0-4-4	- 1	17	6	6	0	- 1	48
34	Marshall	11-2		4-8	3-6	1-4-5	3	29	-1	2	0	- 1	45
4	Barnes	1-3	3	1-2	2-3	1-1-2	3	5	0	0	0	0	21
31	Gilling	0-4	ŀ	0-4	0-0	0-7-7	4	0	0	- 1	0	2	35
32	Kearney	0-0	)	0-0	0-0	0-0-0	0	0	0	0	0	0	2
_	Team					0-2-2							
Tot	als	24-6	0	6-18	15-26	5-30-35	22	69	9	П	9	7	200
		lst	2n	d C	т	FG	%	3FG	1%	FT?	6		
Ari	zona	26	25	5 I	5	35	.9	25.	0	53.3	3		
Ari	zona State	21	30	O I	8	40	.0	33.	0	57.7	7		

Officials: Randy McCall, David Hall, Mike Reed

#### RECAP

TEMPE, Ariz. (AP) - Jermaine Marshall scored eight of his 29 points in the second overtime and Jordan Bachynski blocked T.J. McConnell's layup attempt with 6 seconds left, sending Arizona State to a 69-66 victory over No. 2 Arizona on Friday night.

With both teams struggling offensively most of the night, Arizona State (19-6, 8-4 Pac-12) turned to Marshall when it counted. He went over 20 minutes without a field goal, but hit consecutive 3-pointers and scored on a drive with 14 seconds left to put the Sun Devils up 67-66.

McConnell then tried to drive the lane, but Bachynski swatted his shot away, leading to Jahii Carson's breakaway dunk.

Arizona State's fans rushed the court, had to be cleared because there was 0.8 seconds left, then poured out of the stands again after Nick Johnson missed a 3-pointer at the buzzer.

McConnell led Arizona (23-2, 10-2) with 17 points and five rebounds. Kaleb Tarczewski had 13 points and 13 rebounds, and Aaron Gordon had 13 points and 10 rebounds for the Wildcats, who shot 35 percent and went 4 of 14 from 3-point range.

Carson finished with 17 points and six assists. Bachynski had 13 points, seven rebounds and blocked eight shots.

Arizona turned the first desert rivalry game into a rout, racing away from the Sun Devils for a 91-68 win in Tucson on Jan. 16.

A lot has changed in a month.

Arizona lost one of its best players in its only loss of the season when forward Brandon Ashley injured his right foot against California two weeks ago.

The Wildcats managed to win their first two games without the versatile sophomore, against the two Oregon schools last week, but had to rejigger their lineup to compensate for his absence.

Arizona State has been on a roll since that loss, winning five of its past six games to get back into the NCAA tournament picture.

The Sun Devils also had Marshall, their second-leading scorer, back in the lineup after he missed the first game with a groin injury and Bachynski has been playing better after missing all three of his shots in Tucson.

Marshall made a huge difference in the rematch after an ugly start that featured more combined fouls (11) than points (nine) the opening eight minutes.

Marshall scored 12 of the Sun Devils' 19 points in the first half, hitting 5 of 10 shots

Arizona led 26-21 at halftime after dominating the glass, outrebounding Arizona State 26-15, including 9-3 on the offensive end.

Marshall continued to carry the Sun Devils early in the second half, scoring on a threepoint play on a turnaround shot in the lane and earning a chance at another on a hard drive before missing the free throw.

Then it was Carson's turn.

He had two points on 1-of-5 shooting in the first half, but started to assert himself more midway through the second half, scoring six straight points to put Arizona State up 47-41.

Arizona managed to keep the Sun Devils close despite struggling at the free-throw line but Carson added a step-back jumper and Bachynski hit a free throw to make it 51-46

The Wildcats fought back, though, with Aaron Gordon scoring on a three-point play and McConnell on a breakaway lead layup to tie it at 51-all with 49 seconds left.

Both teams had a chance to take the lead at the end of regulation, but got off poor shots

#### **Huntsman Center/Salt Lake City, Utah**

Ari	zona	FG	3FG	FT	O-D-R	PF	TP	Α	то	В	S	MIN
П	Gordon	1-3	0-0	1-3	0-3-3	5	3	2	5	- 1	2	20
35	Tarczewski	2-5	0-0	4-4	4-6-10	2	8	0	2	3	0	40
1	York	6-10	3-6	0-0	1-3-4	2	15	2	2	0	-1	36
4	McConnell	5-13	0-2	1-2	0-3-3	3	11	6	0	0	3	40-
13	Johnson	4-10	1-2	6-7	2-0-2	- 1	15	0	- 1	0	0	38
20	Mayes	0-1	0-0	0-0	0-0-0	0	0	-1	0	0	-1	5
23	Hollis-Jefferson	5-11	1-1	2-3	1-3-4	4	13	-1	3	- 1	0	31
24	Pitts	0-2	0-I	0-0	1-1-2	2	0	0	0	0	0	13
31	Korcheck	1-1	0-0	0-0	0-0-0	0	2	0	0	- 1	0	2
_	Team				2-1-3							
Tot	als	24-56	5-12	14-19	11-20-31	19	67	12	13	6	7	200
Uta	ah	FG	3FG	FT	O-D-R	PF	TP	А	то	R	s	MIN
14	Tucker	1-3	1-2	0-0	0-0-0	0	3	2	0	0	0	22
21	Loveridge	1-12	0-4	5-6	0-5-5	ī	7	ī	2	ī	0	40
41	Olsen	2-3	0-0	0-2	2-3-5	2	4	0	2	0	0	12
П	Taylor	5-10	2-4	1-5	1-0-1	3	13	5	3	0	2	39
55	Wright	4-9	1-2	3-4	1-4-5	0	12	2	6	i	1	41
3	Onwas	3-4	0-1	0-0	0-0-0	5	6	2	i	1	3	16
10	Lenz	0-1	0-0	0-0	0-0-0	- 1	0	0	0	0	0	2
13	Fields	2-3	0-0	0-1	0-3-3	0	4	-1	1	0	0	12
25	Ogbe	0-0	0-0	2-2	0-2-2	0	2	0	0	0	0	8
31	Bachynski	5-8	0-0	2-2	5-4-9	4	12	0	1	1	-1	33
_	Team				4-3-7							
Tot	als	23-53	4-13	13-22	13-24-37	16	63	13	16	4	7	200
		Ist 2	nd C	т	FG	%	3FG	%	FT?	6		
Ari	zona			i	42		41.		73.7			
Uta				7	43		30.		59.1			
Ota		20	,,,	,	73		30.0	,	57.1			

Officials: Tommy Nunez, Kipp Kissinger, Jon Stigliano

#### RECAP

SALT LAKE CITY (AP) - Gabe York and Nick Johnson each scored 15 points, Rondae Hollis-Jefferson added 13 and No. 4 Arizona escaped with a 67-63 overtime victory against Utah on Wednesday nieht.

The Wildcats (24-2, 11-2 Pac-12) beat Utah for the ninth straight time since a loss in the 1998 NCAA tournament. Arizona also held onto sole possession of first place in the Pac-12, one game ahead of UCLA.

Brandon Taylor had 13 points and Dallin Bachynski and Delon Wright each scored 12 for the Utes (17-9, 6-8), who lost at home for the second time this season.

The score was tied at 58 before Hollis-Jefferson made two baskets to give the Wildcats a four-point lead with 1:52 left in overtime. His second bucket came after Taylor, an 86 percent free throw shooter, missed three straight from the line to prevent Utah from taking the lead.

Wright made a pair of free throws to cut it to 62-60, but threw the ball away with 33.9 seconds left. Johnson and T.J. McConnell each made free throws to help secure the victory in the final seconds.

Utah lost despite outrebounding Arizona 37-31 and finishing with a 34-23 edge in points in the paint

Arizona started strong, making its first four field goal attempts and taking a 9-8 lead.

Utah kept pace by hitting seven of its first 10 shots from the field. Princeton Onwas stole the ball from Hollis-Jefferson and dunked it on the other end to cap a 6-0 spurt.

Arizona went on a 14-0 run later in the half. York capped the surge by hitting a 3-pointer and then taking his own steal from Taylor in for a layup, giving the Wildcats a 25-16 lead.

Utah briefly trimmed the deficit to five after baskets from Taylor and Bachynski.Arizona quickly answered, pushing the lead to double digits with 3s from York and Hollis-Jefferson that made it 35-24.

The Utes cut it to single digits again when Onwas took another steal in for a dunk to make it 35-26. Arizona had a chance to take a 12-point lead into the locker room when Jordin Mayes nailed a 3-pointer at the buzzer, but the officials waved it off during halfime.

Utah cut the lead to 40-33 when Taylor stole the ball from Johnson and took it in for a layup. The Wildcats thwarted the rally for a time, going back up by 12 on McConnell's immoer.

But the Utes ripped off a 10-2 run to get back into the game. A pair of big baskets from freshman Ahmad Fields cut the deficit to 48-44. Arizona endured a short cold spell after a layup from McConnell made it 52-44 with 6-41 left, going 3:13 without a field goal.

Utah took advantage with an 11-2 run and went ahead 55-54 on a runner from Jordan Loveridge with 3:09 remaining.

Arizona regained a one-point lead on Johnson's jumper with 2:21 left. Utah tied it when Loveridge made one of two free throws with 28 seconds to go. McConnell had a chance to win it for the Wildcats in regulation, but missed a runner in the lane as time expired.

# 22, 2014 Attendance: 11,025 Coors Events Center/Boulder, Colo.

			250			-		-		_	_	
	zona	FG	3FG	FT	O-D-R		TP					MIN
П	Gordon	10-13	2-2	1-3	3-5-8	3	23	0	0	1	0	27
35	Tarczewski	5-7	0-0	3-5	1-5-6	4	13	2	3	I	0	26
1	York	1-4	1-3	1-2	0-10-10	3	4	2	0	0	0	30
4	McConnell	3-7	1-3	2-2	0-1-1	- 1	9	10	0	0	4	31
13	Johnson	8-15	1-5	3-4	1-4-5	- 1	20	6	I	0	ı	34
20	Mayes	1-1	0-0	0-0	0-0-0	- 1	2	3	0	0	2	7
23	Hollis-Jefferson	2-5	0-0	0-3	0-2-2	5	4	0	- 1	1	0	15
24	Pitts	2-3	2-3	0-0	0-1-1	0	6	0	0	0	0	13
31	Korcheck	1-1	0-0	0-0	0-2-2	3	2	0	0	0	0	12
33	Peters	0-0	0-0	0-0	0-0-0	0	0	0	1	0	0	3
50	Hazzard	2-2	1-1	0-0	0-0-0	0	5	-	0	0	1	2
_	Team				2-1-3							
Tot	als	35-58	8-17	10-19	7-31-38	21	88	24	6	3	8	200
Col	lorado	FG	3FG	FT	O-D-R	PF	TP	Δ	то	R	s	MIN
2	Johnson	1-10	0-3	3-4	1-5-6	2	5	0	ī	0	0	29
13	Thomas	3-5	0-0	1-3	2-1-3	2	7	i	2	0	0	18
32	Mills	1-2	1-1	2-2	0-0-0	2	5	0	0	0	i	7
0	Booker	4-14	0-3	2-4	1-3-4	0	10	3	2	0	1	31
3	Talton	1-3	0-1	2-3	0-4-4	0	4	i	1	i	0	31
i .	Gordon	1-1	0-0	2-2	2-2-4	4	4	0	0	0	0	13
5	Stalzer	1-1	0-0	2-3	0-1-1	- 1	4	0	0	0	0	- 11
14	Gamble	0-0	0-0	0-0	0-0-0	0	0	ī	ī	0	0	3
23	Hopkins	1-5	1-2	1-2	0-0-0	ī	4	0	0	0	0	21
24	King	0-0	0-0	0-0	0-0-0	0	0	0	ī	0	0	3
40	Scott	4-11	0-0	10-10	4-4-8	ĭ	18	0	i	0	ĭ	33
	Team		- 0		0-0-0	•	. •	-	-		•	
Tot		17-52	2-10	25-33	10-20-30	13	61	6	9	Т	3	200
				T	FC		3FG		FT9			
			7	-	60		47.		52.6			
Col	orado	25 3	36		32	.7	20.	0	75.8	3		

Officials: Mike Scyphers, Kevin Brill, Randy Heimerman

#### RECAP

**BOULDER, Colo. (AP)** - Freshman Aaron Gordon scored 21 of his season-best 23 points in the second half and Nick Johnson added 20 points as fourth-ranked Arizona won at Colorado for the first time since 1973, routing the Buffaloes 88-61 Saturday night.

It was a rare breather for the Wildcats (25-2, 12-2 Pac-12), who scrapped their way through a series of close games since beating Colorado by 12 in Tempe, Ariz, on Jan. 23. They since had a two-point loss at Cal and a three-point loss in double-overtime at archrival Arizona State.

The Wildcats needed overtime to win at Utah in their previous game and they led this one by just four points early in the second half before running away with it.

Coming off an emotionally draining win over the Sun Devils on Wednesday night that burnished their NCAA tournament credentials, the Buffaloes (20-8, 9-6) came out ice cold, missing their first 14 shots.

After a horrendous start, the Buffaloes were in this one before Gordon sank three straight layups and Johnson's jumpers helped the Wildcats pull away. Kaleb Tarczewski added 13 points for Arizona.

The only field goal by a Buffaloes starter before halftime came on Askia Booker's jumper with 2 seconds left in the first half.

The Buffaloes didn't score a bucket for the first 10 minutes, 10 seconds. Colorado fell behind 22-5 before Jaron Hopkins sank a 3-pointer from the left side.

That sparked a 16-4 run by Colorado - with seven points coming from the free throw line - to make it 26-21 and force an Arizona timeout. The Wildicats settled down thanks to a baseline drive by Rondae Hollis-Jefferson and a pull-up jumper by TJ, McConnell.

In celebration of senior night, Colorado coach Tad Boyle gave 7-foot center Ben Mills his first start of his career. He took the place of Josh Scott, who had started every game since Feb. 27, 2013, when he was dealing with a concussion.

Scott's absence was quickly felt as Colorado was outrebounded 6-1 and fell behind 8-1 before Scott replaced Mills 2:49 into the game. But the Buffaloes didn't turn things around right away, as the Wildcats built those advantages to 10-3 on the boards and 14-3 on the scoreboard by the 14:39 timeout.

Thanks to a 12-3 advantage at the stripe, however, the Buffs trailed just 31-25 at the half after shooting 6-for-27 from the floor (22 percent) compared to Arizona's 41 percent clip.

Scott led the Buffs with 18 points. His jumper to open the second half made it a fourpoint game, but the Buffs couldn't get any closer and the Wildcats began to pull away when Tarczewski's 3-pointer made it 40-33.

Tarczewski's bucket capped a 13-2 run that made it 64-43 and turned this one into a laugher.

California #3/3 Arizona Attendance: 14,545

	McKale Center/Tucson, Ariz.  California FG 3FG FT O-D-R PF TP A TO B S MIN													
Cal	lifornia	FG	3FG	FT	O-D-R	PF	TP	Α	то	В	s	MIN		
35	Solomon	3-7	0-0	3-6	4-3-7	3	9	2	3	-1	0	27		
45	Kravish	3-8	0-2	1-2	1-6-7	3	7	1	3	4	0	27		
I	Cobbs	5-12	0-4	2-2	0-2-2	-1	12	2	4	0	0	31		
3	Wallace	4-6	1-2	0-2	0-2-2	3	9	1	1	0	0	25		
24	Kreklow	2-5	2-4	0-0	0-1-1	3	6	2	0	0	0	31		
2	Singer	1-2	0-1	0-1	0-1-1	2	2	2	2	0	2	12		
10	Galvin	0-0	0-0	0-0	0-0-0	0	0	0	0	0	0	- 1		
12	Moute a Bidias	0-0	0-0	0-0	0-0-0	0	0	0	0	0	0	3		
14	Behrens	0-2	0-0	0-0	0-1-1	-1	0	0	0	0	1	6		
15	Mathews	3-5	1-1	0-0	0-0-0	0	7	0	0	0	0	11		
23	Bird	3-7	0-2	1-2	0-1-1	0	7	0	0	0	0	18		
44	Rooks	0-1	0-0	0-0	0-0-0	0	0	0	0	0	0	8		
	Team				2-1-3									
Tot	als	24-55	4-16	7-15	7-18-25	17	59	10	14	5	3	200		
Δri	zona	FG	3FG	FT	O-D-R	PF	TP	^	то	В		MIN		
												LIMA		
H	Gordon	4-7	0-1	5-6	2-2-4	2	13	0	ı	0	1	24		
П	Gordon	4-7	0-1	5-6	2-2-4	2	13	0	1	0	-1	24		
11 35	Gordon Tarczewski	4-7 7-9	0-1 0-0	5-6 2-2	2-2-4 0-3-3	2	13 16	0 I	I	0 I	0	24 29		
11 35 1	Gordon Tarczewski York	4-7 7-9 1-7	0-1 0-0 1-3	5-6 2-2 0-0	2-2-4 0-3-3 4-1-5	2 2 2	13 16 3	0 I 5	I I 0	0 I 0	0 0	24 29 26		
11 35 1 4	Gordon Tarczewski York McConell	4-7 7-9 1-7 6-10	0-1 0-0 1-3 1-3	5-6 2-2 0-0 0-0	2-2-4 0-3-3 4-1-5 0-4-4	2 2 2 2	13 16 3 13	0 1 5 6	I I 0 I	0 1 0	0 0 3	24 29 26 33		
35 1 4 13	Gordon Tarczewski York McConell Johnson	4-7 7-9 1-7 6-10 7-14	0-1 0-0 1-3 1-3 2-4	5-6 2-2 0-0 0-0 6-8	2-2-4 0-3-3 4-1-5 0-4-4 2-5-7	2 2 2 2 2	13 16 3 13 22	0 1 5 6 5	I 0 I 0	0 1 0 0	0 0 3 1	24 29 26 33 31		
35 1 4 13 20	Gordon Tarczewski York McConell Johnson Mayes	4-7 7-9 1-7 6-10 7-14 0-0	0-1 0-0 1-3 1-3 2-4 0-0	5-6 2-2 0-0 0-0 6-8 0-2	2-2-4 0-3-3 4-1-5 0-4-4 2-5-7 0-2-2	2 2 2 2 2 1	13 16 3 13 22 0	0 1 5 6 5 0	I 0 1 0 0	0 1 0 0 1	0 0 3 1	24 29 26 33 31 5		
11 35 1 4 13 20 23	Gordon Tarczewski York McConell Johnson Mayes Hollis-Jefferson	4-7 7-9 1-7 6-10 7-14 0-0 4-10	0-1 0-0 1-3 1-3 2-4 0-0 0-1	5-6 2-2 0-0 0-0 6-8 0-2 4-4	2-2-4 0-3-3 4-1-5 0-4-4 2-5-7 0-2-2 2-8-10	2 2 2 2 2 1 1	13 16 3 13 22 0 12	0 1 5 6 5 0 1	I 0 1 0 0	0 0 0 1 0	0 0 3 1 0	24 29 26 33 31 5 25		
11 35 1 4 13 20 23 24	Gordon Tarczewski York McConell Johnson Mayes Hollis-Jefferson Pitts	4-7 7-9 1-7 6-10 7-14 0-0 4-10 1-2	0-I 0-0 I-3 I-3 2-4 0-0 0-I I-2	5-6 2-2 0-0 0-0 6-8 0-2 4-4 0-0	2-2-4 0-3-3 4-1-5 0-4-4 2-5-7 0-2-2 2-8-10 0-2-2	2 2 2 2 2 1 1	13 16 3 13 22 0 12 3	0 1 5 6 5 0 1	I 0 1 0 0	0 0 0 1 0 1	0 0 3 1 0 0	24 29 26 33 31 5 25 13		
11 35 1 4 13 20 23 24 31	Gordon Tarczewski York McConell Johnson Mayes Hollis-Jefferson Pitts Korcheck	4-7 7-9 1-7 6-10 7-14 0-0 4-10 1-2 1-1	0-1 0-0 1-3 1-3 2-4 0-0 0-1 1-2 0-0	5-6 2-2 0-0 0-0 6-8 0-2 4-4 0-0 0-0	2-2-4 0-3-3 4-1-5 0-4-4 2-5-7 0-2-2 2-8-10 0-2-2 1-0-1	2 2 2 2 2 1 1	13 16 3 13 22 0 12 3 2	0 1 5 6 5 0 1 0	1 0 1 0 0 1 1 1	0 0 0 1 0 1	0 0 3 1 0 0 0	24 29 26 33 31 5 25 13 5		
11 35 1 4 13 20 23 24 31 33	Gordon Tarczewski York McConell Johnson Mayes Hollis-Jefferson Pitts Korcheck Peters	4-7 7-9 1-7 6-10 7-14 0-0 4-10 1-2 1-1 0-0	0-1 0-0 1-3 1-3 2-4 0-0 0-1 1-2 0-0 0-0	5-6 2-2 0-0 0-0 6-8 0-2 4-4 0-0 0-0	2-2-4 0-3-3 4-1-5 0-4-4 2-5-7 0-2-2 2-8-10 0-2-2 1-0-1 0-0-0	2 2 2 2 2 1 1 0 2	13 16 3 13 22 0 12 3 2	0 1 5 6 5 0 1 0 0	I 0 1 0 0 1 1 1	0 0 0 1 0 1 0	0 0 3 1 0 0 0 0	24 29 26 33 31 5 25 13 5		
11 35 1 4 13 20 23 24 31 33 44	Gordon Tarczewski York McConell Johnson Mayes Hollis-Jefferson Pitts Korcheck Peters Mason	4-7 7-9 1-7 6-10 7-14 0-0 4-10 1-2 1-1 0-0 0-0	0-1 0-0 1-3 1-3 2-4 0-0 0-1 1-2 0-0 0-0	5-6 2-2 0-0 0-0 6-8 0-2 4-4 0-0 0-0 0-0	2-2-4 0-3-3 4-1-5 0-4-4 2-5-7 0-2-2 2-8-10 0-2-2 1-0-1 0-0-0 0-0-0	2 2 2 2 2 1 1 0 2	13 16 3 13 22 0 12 3 2 0 0	0 1 5 6 5 0 1 0 0	I 0 0 0 0 1 1 1 0	0 0 0 1 0 1 0 1	0 0 3 1 0 0 0 0	24 29 26 33 31 5 25 13 5		
35 1 4 13 20 23 24 31 33 44 50	Gordon Tarczewski York McConell Johnson Mayes Hollis-Jefferson Pitts Korcheck Peters Mason Hazzard	4-7 7-9 1-7 6-10 7-14 0-0 4-10 1-2 1-1 0-0 0-0 1-3	0-I 0-0 I-3 I-3 2-4 0-0 0-I I-2 0-0 0-0 0-0 I-2	5-6 2-2 0-0 0-0 6-8 0-2 4-4 0-0 0-0 0-0 0-0	2-2-4 0-3-3 4-1-5 0-4-4 2-5-7 0-2-2 2-8-10 0-2-2 1-0-1 0-0-0 0-0-0	2 2 2 2 2 1 1 0 2 0	13 16 3 13 22 0 12 3 2 0 0 3	0 1 5 6 5 0 1 0 0 0	I 0 0 0 0 1 1 0 0 0 2	0 0 0 1 0 1 0 1	0 0 3 1 0 0 0 0 0	24 29 26 33 31 5 25 13 5 3 1		
35 1 4 13 20 23 24 31 33 44 50 52	Gordon Tarczewski York McConell Johnson Mayes Hollis-Jefferson Pitts Korcheck Peters Mason Hazzard Johnson	4-7 7-9 1-7 6-10 7-14 0-0 4-10 1-2 1-1 0-0 0-0 1-3 0-0	0-I 0-0 I-3 I-3 2-4 0-0 0-I I-2 0-0 0-0 I-2 0-0	5-6 2-2 0-0 0-0 6-8 0-2 4-4 0-0 0-0 0-0 0-0 0-0	2-2-4 0-3-3 4-1-5 0-4-4 2-5-7 0-2-2 2-8-10 0-2-2 1-0-1 0-0-0 0-0-0 0-0-0	2 2 2 2 2 1 1 0 2 0 0	13 16 3 13 22 0 12 3 2 0 0 3 0	0 1 5 6 5 0 1 0 0 0	I 0 0 0 1 1 1 0 0 2	0 0 0 1 0 1 0 0 0	0 0 3 1 0 0 0 0 0 0	24 29 26 33 31 5 25 13 5 3 1		

30 43 Officials: Mike Reed, Michael Greenstein, Eric Curry

1st 2nd OT

#### RECAP

California

TUCSON, Ariz. (AP) - Nick Johnson scored 22 points, Kaleb Tarczewski added 16 and No. 3 Arizona quickly turned its rematch with California into an 87-59 rout Wednesday night.

FG% 3FG% FT%

25.0 46.7 37.5 77.3

Cal won the first meeting 60-58 on a last-second jumper by Justin Cobbs that sent the students pouring onto the court

Arizona (26-2, 13-2 Pac-12) ran away from the Bears early in the rematch, using a big first-half run and good shooting (50 percent) all game to prevent the season sweep.

T.I. McConnell had 13 points and six assists, and Rondae Hollis-lefferson provided a lift off the bench with 12 points and 10 rebounds. Johnson also had seven rebounds and five assists after struggling the first game against the Bears.

Cal (18-10, 9-6), struggled at times against Arizona's defensive pressure and had little chance of stopping the Wildcats at the other end to lose for the 17th time in 19 games at McKale Center.

Cobbs led the Bears with 12 points.

Arizona wanted a little revenge after what happened in the first meeting against Cal.

The Wildcats entered the Feb. I game with the No. I ranking and a school-record 2I-game winning streak. They left Berkeley with their first loss of the season - thanks to Cobbs' stepback jumper with 0.9 seconds left - and with forward Brandon Ashley in a walking boot after he injured his right foot going up for a rebound in the first half.

Ashley is done for the season, but Arizona has found ways to win without him, picking up three victories in four games, including Sunday's 88-61 blowout at Colorado

The Wildcats started slowly in the rematch against Cal, opening 1 for 6 to miss more shots in the first 3 1-2 minutes than they did the entire half against Colorado (22 for 26).

Once they got rolling, the Bears couldn't keep up

Triggered by its defense, Arizona went on a 12-2 run, building its lead to 39-23 on a es of steals and dunks

nson had one dunk in transition after a steal and Aaron Gordon had another, racing off for a head-above-the-rim reverse dunk that triggered a roar inside McKale Center

Hollis-Jefferson had a high-flying dunk on an alley-oop pass on an inbounds play, th threw down a tomahawk in transition after Johnson tracked down Cobbs to block his layup from behind at the other end.

ade 18 of 36 shots to lead 44-29 at halftime. Johnson had 12 points on 5-of-8 shooting, four rebounds and three assists after scoring four points on 1-of-14 shooting

The Wildcats quickly built the lead to 20 points in the second half, but Cal showed a little resiliency, going on an 11-0 run that cut Arizona's lead to 53-44.

the first game against Cal.

Arizona turned up the pressure again, McConnell hit a 3-pointer in transition and Gordon soared in for another dunk, putting the Wildcats back comfortably ahead, 70-52.

March 2, 2014

59

87

Stanford #3/3 Arizona Attendance: 14,545

66 79

#3/3 Arizona **Oregon State** Attendance: 11,025

74 69

McKale	Center/Tucson.	Ariz

Sta	nford	FG	3FG	FT	O-D-R	PF	TP	Δ	то	R	s	MIN
24	Huestis	8-13	1-2	5-6	0-12-12	3	22	0	0	ī	0	37
33	Powell	3-13	0-1	6-7	4-4-8	2	12	ī	3	0	ī	29
4	Nastic	1-7	0-0	0-0	0-0-0	5	2	0	0	0	0	13
5	Randle	4-8	1-2	3-3	0-2-2	4	12	2	4	0	i	35
21	Brown	5-7	2-3	2-3	0-6-6	2	14	4	1	0	0	31
0	Rimmer	0-0	0-0	0-0	0-1-1	1	0	0	0	0	0	9
3	Allen	0-0	0-0	0-0	0-0-0	0	0	0	1	0	0	2
10	Lemons	0-0	0-0	0-0	0-0-0	-1	0	0	1	0	0	11
15	Allen	1-4	0-I	0-0	0-0-0	3	2	-1	0	0	1	19
40	Gage	0-1	0-I	2-2	1-0-1	0	2	0	0	1	0	14
	Team				0-1-1							
Tot	als	22-53	4-10	18-21	5-26-3 I	21	66	8	10	2	3	200
Δri	zona	FG	3FG	FT	O-D-R	PF	TP	Δ	то	R	5	MIN
11	Gordon	8-13	0-0	3-6	4-11-15	2	19	2	0	ī	ī	32
35	Tarczewski	3-3	0-0	4-6	1-5-6	5	10	0	ĭ	i	0	16
4	McConnell	5-10	0-1	4-4	1-1-2	3	14	4	2	0	2	32
13	Johnson	3-13	2-4	3-4	1-2-3	0	П	4	2	i	0	33
20	Mayes	0-2	0-2	0-0	0-0-0	i	0	0	1	0	0	15
1	York	4-9	3-5	1-1	0-3-3	0	12	0	1	0	0	24
23	Hollis-Jefferson	2-7	0-0	4-6	0-3-3	4	8	4	0	3	0	27
24	Pitts	1-2	1-2	0-0	2-1-3	2	3	-1	1	0	0	15
31	Korcheck	0-0	0-0	2-2	1-1-2	0	2	0	0	0	0	5
50	Hazzard	0-0	0-0	0-0	0-0-0	0	0	0	0	0	-1	- 1
_	Team				3-0-3							
Tot	als	26-59	6-14	21-29	13-27-40	17	79	15	8	6	4	200
		Ist 2	nd C	т	FG	%	3FG	%	FT?	6		
Star	nford		38		41		40.0		85.7			
	rona		38		44		42.9		72.4			
, 11 12	-0114		,,				.2		, <u>L</u> .			

Officials: Verne Harris, John Higgins, Mick Scyphers

#### RECAP

TUCSON, Ariz. (AP) - Aaron Gordon scored 19 points and grabbed a career-high 15 rebounds to help No. 3 Arizona clinch the Pac-12 regular-season title with a 79-66 victory over Stanford on Sunday night.

The Wildcats (27-2, 14-2), who won by just three at Stanford a month ago, completed an unbeaten home season in what also could have been the final McKale Center game fo two other players: junior Nick Johnson and freshman Rondae Hollis-Jeffersor

T.J. McConnell scored 14 points, Gabe York 12, Johnson 11 and Kaleb Tarczewski 10 for Arizona.

Josh Huestis matched Stanford (18-10, 9-7). tched his career high with 22 points and grabbed 12 rebounds for

nthony Brown added 14 points and Chasson Randle and Dwight Powell had 12 apiece for the Cardinal, who trailed by as many as 18 points in the first half and 25 in the second.

The Wildcats scored the first four points of the game and never trailed

After consecutive dunks by Gordon, Hollis-lefferson made one of two free throws to make it 13-4. Powell's inside basket sliced the lead to 14-11, but Stanford never got that close again.

Elliott Pitts' 3-pointer started a 9-2 spurt that put Arizona ahead 23-13 when Johnson scored on a drive. Randle scored on a runner to cut it to 23-17, but Johnson sank a 3-pointer, then blocked Randle's shot at the other end. That led to Gordon's fast-break basket on a pass from Hollis-Jefferson, and it was 28-17.

McConnell's 14-footer in the lane followed by a pair of free throws from Matt Korcheck gave Arizona its biggest lead of the half, 41-23, with 1:27 to go.

Randle scored the final five points of the half on a 16-footer and a 3-pointer from the corner, cutting it to 41-28 at the break.

Brown's basket reduced the margin to 43-32 with 18:06 left but he missed the free what would have been a three-point play.

Tarczewski's three-point play, on Stefan Nastic's fourth foul, put Arizona up 48-32 with 17:14 left. Nastic fouled out with 8:47 to go.

York's three 3s in a 2-minute span helped Arizona take its biggest lead, 68-43, on Hollis lefferson's basket 10:08 from the finish.

Cardinal made it respectable with a 19-5 run that cut it to 73-62 on Huestis

stuff with 2:45 left.

Depth-shy Stanford sent Nastic to the bench with three fouls with 5:54 left in the half

Randle, Stanford's leading scorer, got his fourth foul with 13:29 left.

Gordon and Johnson got a standing ovation from the packed house when they were removed from the game with 1:02 left.

Jordin Mayes, Arizona's only senior, started in what was his 127th game with the Wildcats.

Gill Coliseum/Corvallis, Ore.													
Ari	zona	FG	3FG	FT	O-D-R	PF	ΤP	Α	то	В	s	MIN	
П	Gordon	3-9	0-0	2-4	0-2-2	5	8	- 1	- 1	0	2	34	
35	Tarczewski	3-4	0-0	6-9	1-8-9	4	12	0	2	0	0	31	
1	York	4-9	4-9	0-0	0-0-0	0	12	- 1	0	0	0	27	
4	McConnell	2-9	0-3	0-0	0-1-1	4	4	8	- 1	0	1	34	
13	Johnson	8-18	2-6	6-9	3-3-6	3	25	4	- 1	0	3	33	
20	Mayes	0-1	0-0	0-0	0-0-0	0	0	- 1	- 1	0	1	2	
23	Hollis-Jefferson	4-7	0-I	5-8	3-3-6	- 1	13	0	2	2	1	28	
24	Pitts	0-0	0-0	0-0	0-0-0	0	0	0	0	0	0	10	
31	Korcheck	0-0	0-0	0-0	0-0-0	- 1	0	0	0	0	0	- 1	
_	Team				5-5-10								
Tot	als	24-57	7-19	19-30	12-22-34	18	74	15	8	2	8	200	
Or	egon State	FG	3FG	FT	O-D-R	PF	ТР	Α	то	В	s	MIN	
15	Moreland	2-4	0-0	0-3	3-9-12	3	4	0	2	2	0	29	
12	Brandt	2-5	0-2	2-2	1-2-3	4	6	0	4	1	0	21	
3	Cooke	4-7	2-2	0-0	0-4-4	2	10	2	3	0	3	35	
13	Morris-Walker	0-2	0-I	0-0	0-3-3	2	0	0	0	0	1	22	
55	Nelson	7-22	2-7	9-13	4-1-5	2	25	3	6	0	2	37	
11	Duvivier	2-2	0-0	1-2	0-0-0	0	5	- 1	0	0	0	7	
14	Gomis	1-1	0-0	0-0	1-1-2	5	2	0	0	-1	0	8	
30	Schaftenaar	1-2	1-1	0-0	0-0-0	0	3	- 1	0	0	0	- 11	
44	Collier	5-9	0-0	4-9	6-5-11	3	14	- 1	- 1	-1	1	30	
_	Team				1-2-3								
Tot	als	24-54	5-13	16-29	16-27-43	21	69	8	17	5	7	200	
		Ist 2	nd C	т	FG	%	3FG	%	FT?	6			
Aria	zona	36 3	88		42	.1	36.	В	63.3	3			
Ore	egon State	33 3	36		44	.4	38.	5	55.2	2			

Officials: Bill Vinovich, Kevin Brill, Frank Harvey III

#### RECAP

CORVALLIS, Ore. (AP) - Nick Johnson scored 25 points and No. 3 Arizona beat Oregon State 74-69 on Wednesday night in a back-and-forth game that wasn't decided until the final minutes

Kaleb Tarczewski added 12 points and nine rebounds for the Wildcats (28-2, 15-2 Pac-12), who had already clinched the regular season conference title. The Wildcats have won five straight with their last loss on Feb. 14 at archrival Arizona State.

Roberto Nelson scored 25 points and Devon Collier had 14 points and 11 rebounds for the Beavers (15-14, 7-10)

Arizona built several leads during the game but couldn't pull far away from a feisty

Arizona opened the game on a 7-0 run before Oregon State responded and took a 10-9 lead on a steal and layup by Hallice Cooke at the  $14.13\ mark$ .

The Wildcats gradually crept away, and an alley-oop pass from T.J. McConnell to Johnson 

The Beavers went ahead 46-44 after consecutive 3-pointers by Cooke, the latter at the 15:15 mark

Arizona went on a 7-0 run that ended with a jumper by Johnson that made it 58-51 with about 10 minutes left, but Oregon State again responded, tying the game at 58 on a layup by Eric Moreland with 8:13 left.

The Wildcats forced turnovers on three straight possessions and took a 69-64 lead with 1:36 left. With 30 seconds left and the score the same. Rondae Hollis-lefferson blocked a shot by Cooke. Hollis-Jefferson finished with 13 points and six board

Oregon State outrebounded Arizona 43-34, only the sixth time Arizona has lost the rebounding battle this season. The Wildcats crushed the Beavers on the boards 39-24 in the teams' last meeting on Feb. 9, which host Arizona won 76-54.

The Wildcats forced 17 turnovers and only committed eight

Arizona won its 108th game in the last four years, the best four-year stretch in school

Oregon State hasn't beaten a top-5 team since it upset No. 3 Arizona 70-69 in Corvallis in 2000. It hasn't beat a top-25 team in more than three years.

#3/3 Arizona Oregon Attendance: 13,364

March 13, 2014

57

64

Utah 39 #4/4 Arizona 71 Attendance: -

#4/4 Arizona

43 63

### Matthew Knight Arena/Eugene, Ore.

Ari	zona	FG	3FG	FT	O-D-R	PF	TP	Α	то	В	S	MIN
П	Gordon	7-17	0-4	7-12	4-4-8	3	21	3	-1	0	-1	33
35	Tarczewski	5-8	0-0	2-4	3-2-5	3	12	0	4	0	0	31
I	York	0-3	0-2	0-0	0-4-4	0	0	3	-1	0	3	28
4	McConnell	4-7	1-2	0-1	0-3-3	3	9	4	2	1	0	37
13	Johnson	4-12	1-3	2-2	0-5-5	4	П	2	2	1	1	32
20	Mayes	0-1	0-0	0-0	0-0-0	-1	0	0	0	0	1	3
23	Hollis-Jefferson	1-3	0-0	0-0	0-5-5	- 1	2	0	3	1	0	23
24	Pitts	1-1	0-0	0-0	0-2-2	-1	2	0	-1	0	1	12
31	Korcheck	0-0	0-0	0-0	0-1-1	-1	0	0	0	0	0	- 1
	Team				2-0-2							
Tot	als	22-52	2-11	11-19	9-26-35	17	57	12	14	3	7	200
Ore	egon	FG	3FG	FT	O-D-R	PF	ТР	Α	то	В	s	MIN
0	Moser	4-11	2-4	0-1	2-8-10	3	10	- 1	3	0	4	35
20	Austin	1-3	0-0	0-0	2-2-4	4	2	-1	2	1	0	17
3	Young	3-12	2-5	0-0	1-1-2	-1	8	-1	2	0	0	36
10	Loyd	6-9	2-3	2-5	0-2-2	0	16	2	2	0	3	35
21	Dotson	0-5	0-2	2-2	0-4-4	2	2	0	2	0	0	17
I	Artis	0-1	0-0	0-0	0-0-0	- 1	0	0	0	0	0	4
12	Calliste	5-7	4-5	4-5	0-3-3	- 1	18	1	2	0	0	28
13	Amardi	0-0	0-0	0-0	0-0-0	- 1	0	0	0	0	0	4
23	Cook	1-2	0-0	1-2	1-2-3	- 1	3	0	- 1	2	0	- 11
32	Carter	1-1	0-0	3-4	2-2-4	2	5	2	- 1	-1	2	13
	Team				2-1-3							
Tot	als	21-51	10-19	12-19	10-25-35	16	64	8	15	4	9	200
		lst 2	nd C	т	FG	%	3FG	%	FT9	6		
Ariz	zona	31	26	-	42	.3	18.2	2	57.9	)		

Officials: Mike Reed, Bob Staffen, Brett Nansel

#### RECAP

EUGENE, Ore. (AP) - Jason Calliste made the go-ahead jumper and free throw with 4:22 left and finished with 18 points as Oregon defeated No. 3 Arizona 64-57 Saturday for its seventh straight victory.

Johnathan Loyd added 16 points for the Ducks (22-8, 10-8 Pac-12) who greatly improved their chances of a bid in the NCAA tournament.

Aaron Gordon had 21 points for the Wildcats (28-3, 15-3), who had already clinched the Pac-12 regular-season title heading into next week's conference tournament in Las Vegas.

The Ducks won 13 straight to start the season and got ranked as high as No. 10, but then they lost five straight to tumble out of the poll and fall in the Pac-12 standings.

But Oregon's six-game winning streak put them back in the conversation for a possible NCAA tournament bid and gave them their fourth straight season with at least 20  $\,$ victories.

### MGM Grand Garden Arena/Las Vegas, Nev.

Uta	ah	FG	3FG	FT	O-D-R	PF	TP	Α	то	В	s	MIN
3	Onwas	3-8	0-I	1-2	0-2-2	3	7	0	0	1	-1	23
21	Loveridge	0-6	0-I	2-2	1-2-3	- 1	2	-1	1	0	-1	27
31	Bachynski	3-7	0-0	3-3	2-2-4	3	9	-1	2	0	0	20
П	Taylor	0-2	0-I	0-0	0-0-0	2	0	-1	4	0	0	27
55	Wright	1-8	0-3	3-4	0-3-3	2	5	4	1	0	0	35
0	Van Brocklin	0-0	0-0	0-0	0-0-0	0	0	0	0	0	0	2
1	Kovacevic	1-1	0-0	0-0	0-0-0	0	2	0	0	0	0	8
5	Van Dyke	1-2	0-0	0-0	1-0-1	0	2	0	0	0	0	4
10	Lenz	0-2	0-0	0-0	0-0-0	0	0	0	0	0	1	4
13	Fields	1-2	1-1	2-3	0-2-2	0	5	0	1	0	0	6
14	Tucker	2-5	1-2	2-2	0-2-2	- 1	7	0	1	0	1	18
25	Ogbe	0-2	0-I	0-0	0-1-1	3	0	0	0	0	0	14
41	Olsen	0-2	0-0	0-0	0-2-2	0	0	0	1	1	1	12
	Team				3-1-4							
Tot	als	12-47	2-10	13-16	7-17-24	15	39	7	11	2	5	200
	zona	FG	3FG	FT	O-D-R		TP					MIN
П	Gordon	4-9	1-1	2-4	1-6-7	2	11	2	- 1	2	2	27
35	Tarczewski	3-5	0-0	3-4	1-4-5	- 1	9	0	- 1	0	0	23
1	York	2-8	2-6	0-0	0-1-1	3	6	2	0	0	2	30
4	McConnell	6-8	1-3	0-0	0-4-4	2	13	4	2	0	0	24
13	Johnson	4-6	2-3	4-4	0-3-3	2	14	3	2	- 1	0	26
20	Mayes	3-5	0-2	0-0	0-1-1	0	6	0	- 1	0	0	13
23	Hollis-Jefferson	3-6	0-0	1-2	3-5-8	4	7	0	0	0	- 1	22
24	Pitts	1-2	0-I	0-0	1-0-1	- 1	2	- 1	0	0	0	16
31	Korcheck	0-0	0-0	0-0	0-4-4	0	0	0	- 1	0	0	- 11
33	Peters	0-1	0-I	0-0	0-1-1	0	0	0	0	0	0	4
44	Mason	0-0	0-0	0-0	0-1-1	- 1	0	-1	0	0	0	2
52	Johnson	1-1	1-1	0-0	0-0-0	0	3	0	0	0	0	2
_	Team				3-0-3							
Tot	als	27-5 I	7-18	10-14	9-30-39	16	71	13	8	3	5	200
				_		•••				,		
				T		3%	3FG		FT?			
Uta	h		26	-	25		20.0		81.3	5		

Officials: Greg Nixon, Tony Padilla, Deron White

26 37

LASVEGAS (AP) - Nick Johnson scored 14 points, T.I. McConnell added 13 and No. 4 ned Utah defensively in a 71-39 rout on Thursday to match the mos lopsided game in Pac-12 tournament history.

After playing two close games against Utah during the regular season, top-seeded Arizona (29-3) opened the tournament with a spirit-crushing defensive performance.

Energized by a raucous crowd that made it feel like the McKale Center, the Wildcats provide rolling. ded a glimpse of what can happen when one of the nation's best defenses gets

Arizona ran through the record book against Utah (21-11), setting marks for fewest points allowed, fewest field goals (12) and lowest shooting percentage (25).

The Wildcats held the Utes to 13 points in the first half, another record, and matched UCLA's 32-point win over Oregon State in 2006 to move into Friday's semifinals against Colorado or California.

lordan Loveridge and Delon Wright, Utah's leading scorers, combined for seven points on I-of-4 shooting

Arizona had hoped to make a statement in the Pac-12 tournament to earn a No. I seed in the NCAA tournament.

The Pac-12's regular-season champion Wildcats certainly did in their tournar opener, playing with an intensity Utah had no chance of matching after playing a close game against Washington the night before.

The crowd at MGM Grand Garden Arena started chants of "U of A! U of A!" long before the opening tip and the Wildcats turned the game into a rout not long after the hall went up

Racing out for dunks and 3-pointers in transition set up by their climb-in-your-jersey defense, the Wildcats stormed past the Utes with an 18-2 run that put them up 22-6.

Arizona kept its foot on the Utes behind its defense, contesting every shot, pass and

The Wildcats held Utah to 5-of-19 shooting while forcing eight turnovers in the first half. Loveridge and Wright, who combine for over 31 points per game, took four shots and had no points between them.

McConnell typified Arizona's effort late in the half, diving for a steal, getting back after he missed it and racing off for a layup after Aaron Gordon picked the ball off

Second half, more of the same.

Utah missed its first 11 shots - its first field goal came 9:15 in - and at one point had five players on the court who had yet to score in the game.

RECAP LAS VEGAS (AP) - Nick Johnson scored 16 points, Rondae Hollis-Jefferson added

Buffaloes 63-43 in the Pac-12 tournament semifinals Friday night

Unlike its last win over Colorado, Arizona (30-3) started slow, allowing the Buffaloes

12 and Arizona ran away from tired Colorado in a dominating second half to rout the

Playing its third game in as many days, Colorado had no chance at stopping the Wildcats once they got rolling, succumbing to Arizona's defensive pressure and string of highlightreel plays.

shooting in the final 20 minutes to earn a spot Saturday's championship game against UCLA or Stanford.

T.J. McConnell added 12 points, five assists and four rebounds for the Wildcats in front of a pro-Arizona crowd at MGM Grand Garden Arena that made it feel like McKale

Askia Booker had 20 points to lead Colorado, which has a two-day wait to see if the

Arizona put on a show in its tournament opener, flexing its defensive muscles for everyone to see with an overwhelming quarterfinal victory over Utah.

The Wildcats held the Utes to 13 first-half points, 39 overall, 12 field goals and 25 percent shooting - all tournament records. The 32-point margin also matched the largest in tournament history.

After a 12-point loss in Tucson, Colorado's Xavier Johnson proclaimed Arizona wasn't that good and that the Buffaloes would beat the Wildcats by 20, even with leading scorer Spencer Dinwiddle out for the season.

The Wildcats turned the slight into a fury, holding Colorado without a field goal for the opening 10 minutes and shooting 84 percent in the second half an 88-61 win - their first in Boulder since 1973.

The Buffaloes got off to a better start this time, scoring 8 1/2 minutes sooner.

Colorado still had trouble with Arizona's amoebic defense, though, going 10 of 29 from the floor in the first half.

But the Buffaloes had something up their sleeve: A little defense of their ov

Contesting shots and digging down on the post for steals, Colorado made life much more difficult than it had back in Boulder, allowing them to stay in the game. The Buffaloes held Arizona to 11-of-29 shooting and forced eight turnovers - five by center Kaleb Tarczewski - that led to 11 points.

orado held Arizona scoreless for over 4 minutes during a 10-2 run that helped the Buffaloes trim Arizona's nine-point lead to 27-24 at halfting

The second half looked more like the game in Boulder.

Arizona picked up the defensive intensity even more and started pouring out the

Johnson had one, flying in for a reverse alley-oop dunk and Hollis-Jefferson matched him with a tomahawk dunk over josh Scott. Gordon provided one on the defensive end not long after that, soaring up for a clean swat on Johnson's one-handed dunk attempt that sent Arizona's fans bursting out of their seats.

In just a couple of minutes, the Wildcats were up 51-32 thanks to a 13-0 run, well on r way to the Pac-12 title game.

Colorado Attendance:

FG% 3FG% FT%

68.8

	MGM (	Grand	Gard	den /	Arena/	La	s Ve	eg	as,	N	ev	۲.
Co	lorado	FG	3FG	FT	O-D-R	PF	TP	Α	то	В	s	MIN
1	Gordon	0-1	0-0	2-2	0-2-2	3	2	0	- 1	0	0	14
2	Johnson	4-11	2-3	1-3	2-3-5	3	11	0	2	0	0	32
40	Scott	2-9	0-0	0-0	1-1-2	0	4	0	3	1	1	34
0	Booker	4-14	0-1	4-5	2-4-6	0	12	2	- 1	0	1	27
3	Talton	2-6	2-4	2-2	0-3-3	2	8	2	- 1	0	1	34
5	Stalzer	0-1	0-0	0-0	0-0-0	0	0	0	0	0	0	5
10	Fletcher	0-2	0-0	0-0	0-0-0	2	0	0	0	0	0	12
13	Thomas	2-5	0-0	0-0	0-1-1	3	4	0	- 1	0	0	21
23	Hopkins	1-2	0-0	0-2	2-1-3	2	2	- 1	0	0	0	19
32	Mills	0-0	0-0	0-0	0-0-0	0	0	0	0	0	0	2
	Team				3-0-3							
Tot	als	15-51	4-8	9-14	10-15-25	15	43	5	9	1	3	200

100	ais	13-31	4-0	7-14	10-13-23	.,	73	•	,	•	•	200
Ari	zona	FG	3FG	FT	O-D-R	PF	ΤP	Α	то	В	s	MIN
11	Gordon	4-8	0-0	1-4	5-4-9	2	9	3	2	3	3	33
35	Tarczewski	2-4	0-0	1-2	2-5-7	3	5	0	6	0	0	26
1	York	1-5	1-5	0-0	0-1-1	2	3	2	-1	1	0	27
4	McConnell	5-8	2-3	0-0	1-3-4	3	12	5	0	0	1	32
13	Johnson	5-12	2-5	4-4	0-4-4	- 1	16	4	-1	0	-1	34
20	Mayes	2-4	1-3	1-2	0-2-2	- 1	6	-1	0	0	0	10
23	Hollis-Jefferson	4-8	0-1	4-4	3-5-8	3	12	-1	-1	-1	-1	28
24	Pitts	0-0	0-0	0-0	0-0-0	- 1	0	0	-1	0	1	7
31	Korcheck	0-0	0-0	0-0	0-1-1	0	0	0	0	0	0	2
33	Peters	0-0	0-0	0-0	0-0-0	0	0	0	0	0	0	- 1
	Team				2-3-5							
Tot	als	23-49	6-17	11-16	13-28-41	16	63	16	12	5	7	200

Colorado	24	19	-	29.4	50.0
Arizona	27	36	-	46.9	35.3

1st 2nd OT

Officials: Mike Reed, Tony Padilla, Mike Scyphers

38.9

to keep it close at halftime

Arizona shot 60 percent in the second half and held Colorado (23-11) to 5-of-22

NCAA tournament selection committee deems them worthy of the bracket.

Arizona pulled a similar smothering act on Colorado in the team's last meeting.

UCL A Attendance: 12,916

UCLA 12 Wear

#4/4 Arizona

March 21 2014

75

71

(16) Weber State (1) Arizona Attendance: -

59 68 March 23, 2014 Attendance: 11,504

(8) Gonzaga (1) Arizona

61 84

#### MGM Grand Garden Arena/Las Vegas, Nev.

FG 3FG FT O-D-R PF TP A TO B S MIN 3-5 0-2 2-2 0-3-3 0 8 0 0 0 0 35

24	Wear	1-5	1-3	0-0	1-2-3	5	3	3	0	-1	1	27
3	Adams	8-16	1-2	2-2	2-2-4	- 1	19	4	-1	0	1	31
4	Powell	4-8	1-1	6-7	0-0-0	- 1	15	2	-1	2	-1	30
5	Anderson	5-12	1-1	10-13	0-15-15	2	21	5	-1	0	0	38
14	LaVine	1-3	0-I	1-1	0-3-3	- 1	3	1	4	0	0	13
20	Alford	1-3	0-2	0-0	0-0-0	- 1	2	-1	-1	0	0	13
23	Parker	2-6	0-0	0-0	2-5-7	2	4	0	0	0	-1	13
_	Team				3-0-3							
Tot	als	25-58	4-12	21-25	8-30-38	13	75	16	8	3	4	200
Ari	zona	FG	3FG	FT	O-D-R	PF	TP	Α	TO	В	S	MIN
- 11	Gordon	4-11	1-3	2-8	1-7-8	4	11	8	-1	0	2	37
23	Hollis-Jeffersor	2-6	0-0	2-3	1-7-8	2	6	0	3	0	- 1	28
35	Tarczewski	6-9	0-0	0-0	1-6-7	0	12	0	0	0	0	36
4	McConnell	2-5	1-2	1-2	0-3-3	3	6	6	2	0	2	32
13	Johnson	9-20	3-8	1-3	3-2-5	4	22	2	-1	3	-1	39
- 1	York	4-8	3-7	0-0	0-1-1	2	-11	0	0	0	-1	20
20	Mayes	0-0	0-0	0-0	0-0-0	0	0	0	0	0	0	3
24	Pitts	1-2	1-2	0-0	0-0-0	0	3	0	0	0	0	5
_	Team				2-3-5							
Tot	als	28-6 I	9-22	6-16	8-29-37	15	71	16	7	3	7	200
				T	FC		3FG		FT?			
UC	LA	43	32	-	43	.I	33.3	3	84.0	)		
Aria	zona	40 3	31	-	45	.9	40.9	9	37.	5		

Officials: Dick Cartmell, Randy McCall, Mike Reed

#### RECAP

LAS VEGAS (AP) - Kyle Anderson had 21 points and 15 points, Jordan Adams hit a huge 3-pointer in the final minute, and UCLA outlasted No. 4 Arizona 75-71 in a spirited Pac-12 championship game on Saturday.

The Pac-I2's two best teams during the regular season, UCLA (26-8) and Arizona (30-4) put on a show in the tournament final, trading big plays and floor burns

Offense ruled the first half and defense the second until Adams dropped in his contested 3-pointer to put the Bruins up 71-68 with 45 seconds left.

David Wear and Norman Powell combined to hit four free throws down the stretch, giving UCLA the Pac-12 title in its first year under coach Steve Alford.

Adams finished with 19 points and Powell had 15 for the surging Bruins.

Nick Johnson had 22 points and Kaleb Tarczewski added 12 for Arizona, which may have lost out on a No. I seed in the NCAA tournament with the loss.

After 10 games in three days, the Pac-12 tournament came down to UCLA and Arizona, the top two seeds, on a big roll since arriving in Sin City.

Arizona, the conference's regular-season champion, overwhelmed its first two opponents with its don't-let-them-breathe defense. The Wildcats raced into the tournament record books with their 32-point win over Utah in the quarterfinals and cranked up the highlight reel in the second half of its semifinal rout over Colorado, allowing 82 combined points in the two games.

UCLA swamped Oregon in its opener, turning what was supposed to be a track meet into a stomping. The Bruins did the same thing to Stanford in the semifinals, all but putting the game out of reach in the opening five minutes.

These teams met once during the regular season, Jan. 9 in Westwood. Arizona ended a three-game losing streak to the Bruins in that one, escaping with a 79-75 win despite 17 turnovers and blowing a 13-point lead in the final 6 1/2 minutes.

UCLA had the advantage early in the rematch by doing what two previous tournament opponents couldn't: Score on the Wildcats.

Getting shots seemingly wherever and whenever they wanted, the Bruins used a 12-0 run to go up 14-3 and kept pouring 'em in against one of the nation's best defense

UCLA hit 18 of 31 shots and scored 43 points in the first half - more than Utah did the entire game against Arizona and matching Colorado's total.

The Wildcats kicked their offense into gear to get back in it, shaking off a string of questionable shots in the opening minutes with a bunch of 3-pointers, including three by Gabe York. Arizona shot 16 of 30, including 5 of 8 from the arc, to close to 43-40  $\,$ 

The game turned from an offensive show to a defensive shutdown in the second, every sion a struggle to get off a pass, much less a good shot.

UCLA went nearly six minutes without a field goal until Adams' 3-pointer and Arizona went nearly five without one until Johnson hit a 3-pointer with 2 seconds left.

The Bruins got the victory despite shooting 7 of 27 in the second half

Viejas Arena/San Diego, Calif.

We	ber State	FG	3FG	FT	O-D-R	PF	TP	Α	то	В	s	MIN
15	Berry	5-20	4-8	10-10	1-1-2	3	24	2	2	ī	ī	39
21	Bolomboy	3-10	0-0	5-6	7-9-16	2	11	1	1	1	2	39
44	Tresnak	1-6	0-0	1-2	1-1-2	2	3	0	3	0	3	28
5	Richardson	2-7	1-5	1-1	0-1-1	2	6	4	0	0	0	32
30	Senglin	1-2	1-2	0-0	0-1-1	1	3	0	2	0	0	21
23	Gittens	4-6	1-1	3-4	0-2-2	4	12	0	2	0	2	27
25	Fulton	0-0	0-0	0-0	0-0-0	0	0	0	0	0	0	- 1
35	Hill	0-1	0-1	0-0	0-2-2	3	0	0	0	0	0	10
45	Hajek	0-1	0-0	0-0	0-0-0	0	0	0	0	1	0	3
_	Team				4-2-6							
Tot	als	16-53	7-17	20-23	13-19-32	17	59	7	10	3	8	200
Ari	zona	FG	3FG	FT	O-D-R	PF	ТР	Α	то	В	s	MIN
$\overline{\Pi}$	Gordon	7-11	1-1	1-4	3-5-8	4	16	3	3	5	0	34
35	Tarczewski	4-7	0-0	2-2	1-3-4	2	10	2	i	5	0	32
1	York	3-6	2-4	1-2	0-4-4	3	9	3	1	0	1	30
4	McConnell	0-4	0-2	0-1	0-4-4	2	0	4	2	0	0	33
13	Johnson	6-12	4-6	2-2	0-2-2	3	18	1	2	0	1	34
20	Mayes	0-0	0-0	0-0	0-0-0	1	0	1	-1	0	0	7
23	Hollis-Jefferson	5-5	0-0	3-5	0-4-4	3	13	-1	2	2	2	22
24	Pitts	1-2	0-1	0-0	1-0-1	- 1	2	0	0	0	0	7
31	Korcheck	0-0	0-0	0-0	0-1-1	- 1	0	0	0	0	0	- 1
_	Team				2-1-3							
Tot	als	26-47	7-14	9-16	7-24-31	20	68	15	12	12	4	200
		lst 2	nd C	т	FG	1%	3FG	%	FT?	6		
We			_		30		41.		87.0	-		

Officials: Mark Whitehead, Ron Groover, Anthony Jordan

32

SAN DIEGO (AP) - Arizona opened the NCAA tournament with a victory, exactly

Anxious early and a bit too comfortable late, top-seeded Arizona pulled out a 69-59 win over Weber State in the West Regional on Friday, a victory that's unlikely to change predictions that the Wildcats will lose in the next round.

bracket-busting trend continued early Friday, when Mercer, a No. 14 seed, knocket off mighty Duke. The first full day of the NCAA tournament was a wild one filled with upsets, and the

Arizona (31-4) appeared to be next in line, falling into an 8-point hole in the opening

Arizona closed in around Weber State (19-12), shutting down the Wildcats during two big first-half runs, seemingly putting the fairytale to bed

Instead of running away, the Wildcats backed off, allowing Weber State to trim a 21-point lead down to nine in the closing minutes.

Arizona pulled out the victory, but it was merely solid, not great, particularly since the next game - against Gonzaga or Oklahoma State on Sunday - is the spot the Wildcats have been picked to go down.

Nick Johnson had 18 points, Aaron Gordon added 16 and Arizona blocked 11 shots while holding Weber State to 30 percent from the floor.

The Wildcats jumped on Arizona early and clawed back when they could have folded, at least making the Wildcats uncomfortable before losing steam.

Davion Berry scored 24 points, Joel Bolomboy has 11 points and 16 rebounds, and Richaud Gittens added 12 points while triggering Weber State's second

"We came in expecting to win, trying to win," Weber State coach Randy Rahe said. "The guys did a tremendous job. I thought we could have pulled in the tents and our guys got a little more tough and showed resilience like they have all year."

Arizona had been in this spot before, facing a quick-trigger 3-point shooting team in

A year ago, Belmont was a popular bracket buster pick against the Wildcats because of its ability to shoot the 3, but Arizona turned the slight into motivation and rar over the Bruins.

Even after an opening day of upsets in the bracket, there were no calls for one against

But just as Mercer was busy taking down Duke. Weber State gave the 16-over-a-1-seed miracle a glimpse of life, holding Arizona without a field for nearly 5 minutes during game-opening 10-2 run.

The dream popped with a flurry of blocked shots, steals and runouts the other direction

After falling into the early hole, one of the nation's best defenses flexed its mu against the Big Sky-champion Wildcats, jumping into passing lanes, swatting shots, turning nearly every possession into a fight against the shot clock.

er State missed 12 of 13 shots as Arizona went on two big runs and shot 6 of 24 in the first half with nine turnovers that Arizona turned into 12 points

The desert Wildcats shook off their early offensive funk with an array of dunks and 3-pointers, racing past Weber State with runs of 14-2 and 13-3 to go up 32-20 at halftime.

Arizona looked as if it was going to run away with it early in the se watch Weber State scratch a huge lead to under double digits with 4 1-2 minutes left.

	nzaga	FG	3FG	FT	O-D-R	PF	TP	Α	то	В	s	MIN
35	Dower	3-12	0-0	1-1	4-4-8	- 1	7	2	4	-1	0	32
24	Karnowski	6-10	0-0	2-4	2-8-10	3	14	0	2	2	0	30
4	Pangos	4-9	4-9	0-0	0-3-3	- 1	12	0	4	0	0	31
5	Bell	0-5	0-3	0-0	1-2-3	- 1	0	- 1	3	0	0	31
П	Stockton	4-8	0-1	2-2	0-5-5	4	10	6	6	-1	1	28
0	Coleman	1-2	0-0	2-2	1-0-1	0	4	- 1	1	0	0	6
2	Nunez	0-2	0-0	2-2	0-1-1	0	2	0	0	0	0	6
3	Dranginis	1-2	0-0	0-0	0-0-0	2	2	3	1	1	1	13
25	Edwards	1-1	0-0	0-0	0-1-1	- 1	2	0	0	0	0	5
43	Barham	2-3	2-3	2-2	2-2-4	- 1	8	0	0	0	1	18
_	Team				1-2-3							
Tota	als	22-54	6-16	11-13	11-28-39	14	61	13	21	5	3	200
Ari	zona	FG	3FG	FT	O-D-R	PF	TP	Α	то	В	s	MIN
П	Gordon	8-10	1-2	1-3	2-4-6	4	18	6	3	0	4	23
35	Tarczewski	3-8	0-0	0-0	2-3-5	3	6	0	1	0	2	27
I	York	4-10	1-5	2-3	0-1-1	1	11	2	0	0	2	25
4	McConnell	4-8	3-4	1-2	0-0-0	1	12	6	0	0	3	34
13	Johnson	7-17	2-4	1-2	0-5-5	2	17	5	1	4	3	34
20	Mayes	0-1	0-0	0-0	0-0-0	2	0	0	0	0	0	9
23	Hollis-Jefferson	5-7	0-0	8-8	1-4-5	1	18	5	0	4	1	27
24	Pitts	0-1	0-1	0-0	0-2-2	0	0	0	0	0	0	7
	Korcheck	1-1	0-0	0-0	0-2-2	3	2	0	1	0	0	-11
31		0-2	0-2	0-0	0-0-0	1	0	0	0	0	0	2
	Peters	0-2				_	0	0	0	0	0	- 1
31 33 50	Peters Hazzard	0-2	0-0	0-0	0-0-0	0	U					
33			0-0	0-0	0-0-0 1-1-2	0		_		_		
33	Hazzard Team			0-0 13-18		18		24	6	8	15	200
33 50	Hazzard Team als	0-0 <b>32-65</b>	7-18	13-18	7-21-28	18	84	24	6	-	15	200
33 50 <b>Tot</b>	Hazzard Team als	0-0 <b>32-65</b> Ist 2		13-18 T	1-1-2	18		24		6	15	200

Officials: Mike Stephens, Terry Oglesby, Ted Valentine

#### RECAP

SAN DIEGO (AP) - Arms waving and legs churning Arizona is racing back into the

The rest of the bracket should take notice of this one. If they play like this, the Wildcats are going to be awfully tough to beat.

whelming Gonzaga with its contest-everything defense, Arizona looked very much like the top seed in the West, blowing out the Bulldogs 84-61 on Sunday to reach the Sweet 16 for the third time in four years.

Coming off a shaky NCAA tournament opener, Arizona (32-4) ended a wild first weekend of upsets and buzzer beaters with a display of domination

This was not the epic double-overtime game these teams played in the 2003 NCAA tournament. This was an eye-popping display of what one of the nation's best teams can do when it gets rolling.

The Wildcats overran Gonzaga (29-7) with their size, athleticism and quick hands to blow the eighth-seeded Bulldogs out of the bracket.

Turning one of college basketball's most efficient teams on its head, Arizona scored 31 points of Gonzaga's 21 turnovers - 15 on steals - and never gave the Zags a chance after racing out to a 21-point lead in the first half.

Aaron Gordon had 18 points, six rebounds and six assists for Arizona. Fellow Rondae Hollis-Jefferson also had 18 points and Nick Johnson finished with 17

Gonzaga has relied on its ability to control the game and take care of the ball during a 16 straight NCAA tournament appearances

Arizona's pressure ran the Zags ragged, leaving them trailing the Wildcats as they raced off to one layup after anothe

Przemek Karnowski scored 14 points and Kevin Pangos added 12 for Gonzaga, which hasn't reached the Sweet 16 since 2009.

Arizona was jittery in its opener against Weber State, starting slow and allowing the Wildcats from Utah to claw their way back from a 21-point deficit in the second half to make it close

The first-game anxiety out of their system, the Wildcats played with confidence and plenty of energy against Gonzaga, sprinting up the floor after steals and defensive rebounds to set up easy shots in transition.

Arizona made it look easy at times, dropping off passes for layups, flying in for alley-oops and spotting up for 3-pointers on the break

It was so good even Gordon, whose outside shot has been questioned, dropped in a 3-pointer. For good measure, he went in for what seems to become his signature move on the break, soaring up for a reverse dunk on an alley-oop from Johnson to put Arizona up 38-20

Gonzaga shot well against one of the nation's best defenses - when it could get shots off.

The Bulldogs struggled with Arizona's they're-everywhere defense, playing catch-up on the break as the Wildcats snared passes and stripped dribblers for eight steals in the first half. Gonzaga had II turnovers that Arizona turned into 19 points for a 47-34 halftime lead that would have been more if the Bulldogs didn't make a late run.

Arizona had one turnover and 13 assists on its 17 field goals - 34 attempts - with Gordon and Hollis-Jefferson combining to hit 8 of 9 shots while scoring 12 points each.

Johnson had the defensive highlight of the half, tracking down David Stockton to block what appeared to be a breakaway layup and the ball went off a Gonzaga player, to boot. The offensive reel was highlighted by Gordon, who soared in for a rebound slam over two Gonzaga players.

### (4) San Diego State (1) Arizona Attendance: 17,773

March 29, 2014 Attendance: 17,814

70

(2) Wisconsin (1) Arizona

64 63

#### Honda Center/Anaheim, Calif.

Sar	Diego State	FG	3FG	FT	O-D-R	PF	TP	Α	то	В	s	MIN
0	Spencer	0-0	0-0	3-4	3-4-7	4	3	0	-1	2	0	22
13	Shepard	4-9	0-I	3-5	1-2-3	3	-11	- 1	4	0	0	28
20	O'Brien	1-5	0-0	4-6	2-2-4	2	6	0	- 1	0	0	34
22	Davis	2-5	0-0	2-2	6-8-14	4	6	2	-1	0	0	39
2	Thames	9-22	1-6	6-6	0-1-1	3	25	- 1	-1	0	0	35
5	Polee II	5-9	3-5	0-0	2-1-3	2	13	0	0	0	2	27
10	Quinn	0-0	0-0	0-0	0-1-1	0	0	0	0	0	0	5
40	Shrigley	0-4	0-2	0-0	0-0-0	2	0	0	0	0	0	10
	Team				4-0-4				2			
Tot	als	21-54	4-14	18-23	18-19-37	20	64	4	10	2	2	200

Tot	als	21-54	4-14	18-23	18-19-37	20	64	4	10	2	2	200
Ari	zona	FG	3FG	FT	O-D-R	PF	TP	Α	то	В	s	MIN
П	Gordon	7-9	1-1	0-3	2-4-6	4	15	2	-1	2	0	39
35	Tarczewski	3-3	0-0	1-2	1-0-1	4	7	- 1	2	2	0	20
1	York	1-6	1-4	1-2	0-2-2	2	4	4	0	0	0	27
4	McConnell	5-9	1-1	0-0	1-3-4	0	Ш	3	2	0	1	35
13	Johnson	2-12	1-5	10-10	2-6-8	- 1	15	3	-1	0	1	39
20	Mayes	0-0	0-0	0-0	0-0-0	0	0	-1	0	0	0	7
23	Hollis-Jefferson	4-8	0-0	7-8	2-4-6	5	15	0	-1	0	0	29
24	Pitts	1-1	1-1	0-0	0-0-0	0	3	0	0	0	0	4
	Team				2-0-2							
Tot	als	23-48	5-12	19-25	10-19-29	16	70	14	7	4	2	200

	lst	2nd	ОТ	FG%	3FG%	FT%
San Diego State	32	32	-	38.9	28.6	78.3
Arizona	28	42	-	47.9	41.7	76.0

Officials: Jamie Luckie, Michael Stephens, DJ Carstensen

#### RECAP

ANAHEIM, Calif. (AP) - Nick Johnson scored all of his 15 points in the last 2:45, after missing his first 10 shots, and Arizona rallied to beat San Diego State 70-64 Thursday night and advance to the final eight of the NCAA tournament

Aaron Gordon and Rondae Hollis-Jefferson scored 15 points each for the top-seeded Wildcats (33-4). They next play Wisconsin in the West Regional final Saturday

Xavier Thames scored 25 points and Dwayne Polee added 13 points for the Aztecs (31-5). Those two tried to bail out SDSU in the final minute, each hitting 3-pointers before Thames' basket cut the deficit to 65-61 with 38 seconds left.

The drama wasn't over yet in a game featuring tenacious defense and rabid intensity

SDSU got called for a 10-second violation, and the Wildcats regained the ball. Johnson got fouled and made both for a 67-61 lead with 26 seconds to go.Thames got fouled on a 3-point attempt, and he sank all three shots to leave SDSU trailing 67-64

The Aztecs had Johnson trapped near their bench, but he passed out of the double team and Gabe York got fouled at the other end. He missed the first and made the second, keeping Arizona ahead 68-64. Thames missed, and Johnson went to the line again where he ended the scoring with two free throws

Hollis-Jefferson fouled out with 4:42 to play, but Johnson made his first basket a couple minutes later and carried the Wildcats across the finish line after they trailed much

Arizona coach Sean Miller joined his brother Archie in the final eight. The younger Miller coached Dayton to an 82-72 victory over Stanford of the Pac-12 in the South Regional semifinals.

The Aztecs controlled the boards 37-29, with three of them often battling at once on the defensive end. Josh Davis had 14 rebounds for SDSU.

Johnson, the Pac-12 player of the year, finished 2 of 12 from the field, but made all 10

T.J. McConnell's layup gave Arizona its first lead, 50-49, of the second half after the Wildcats got within one three times, SDSU answered with baskets the first two times. but couldn't stop McConnell, who finished with 11 points.

The Wildcats started getting some of the offensive rebounds that eluded them much of the game, and Kaleb Tarczewski scored after his teammates grabbed two on the same possession to keep Arizona ahead 54-51.

The Aztecs built their lead back to eight points early in the second half, with Thames scoring six of their first eight points. The Wildcats scored six in a row, capped by Gordon's one-handed dunk off York's alley-oop pass on a turnover by Davis, and Hollis-Jefferson added two free throws to leave them trailing 42-40.

Polee's defense helped keep Johnson scoreless in the first half, when he went 0 for 7 and missed all three of his 3-point attempts. He finally hit a jumper at the buzzer, but typical of Arizona's early luck, it was ruled no good. Tarczewski picked up his third foul with 5:13 to go, leaving the Wildcats without their 7-footer to protect the basket.

Neither team led by more than four points until the Aztecs closed the half on a 12-6 run to lead 32-28. Polee ignited the SDSU fans when he stepped in front of Johnson, swiped the ball and tore downcourt for a huge dunk. He and Skylar Shepard had four points each in the spurt.

Honda	Center	/Anaheim	, Calif
-------	--------	----------	---------

YYI	sconsin	FG	3FG	_FT_	O-D-R	PF	TP	Α	то	В	S	MIN
15	Dekker	2-5	1-2	2-2	1-7-8	0	7	2	1	0	0	35
44	Kaminsky	11-20	3-5	3-4	7-4-11	3	28	-1	1	0	0	37
1	Brust	2-7	1-3	0-0	0-2-2	2	5	-1	1	0	0	39
12	Jackson	4-14	0-3	2-2	0-3-3	1	10	5	2	0	0	40
21	Gasser	1-5	0-3	3-4	1-4-5	3	5	-1	2	0	1	38
10	Hayes	2-8	0-0	0-0	1-1-2	2	4	0	1	0	2	16
13	Dukan	0-0	0-0	0-0	1-0-1	2	0	0	0	0	0	3
24	Koenig	2-2	1-1	0-0	0-2-2	1	5	-1	0	0	0	17
	Team				2-2-4							
Tot		24-61	6-17	10-12	13-25-38	15	64	11	8	0	3	200
Ari	zona	FG	3FG	FT	O-D-R	PF	TP	Α	то	В	s	MIN
<b>A</b> ri	<b>zona</b> Gordon	<b>FG</b> 3-11	3FG 1-2	<b>FT</b>	O-D-R 6-12-18	PF I	<b>TP</b> 8	<b>A</b>	<b>TO</b>	<b>B</b>	<b>S</b>	<b>MIN</b> 39
											<b>S</b> 1 0	
П	Gordon	3-11	1-2	1-2	6-12-18	-1	8	2	- 1	2	1	39
35	Gordon Tarczewski	3-11 5-8	1-2 0-0	1-2 2-3	6-12-18 2-2-4	1 2	8 12	0	1 2	2 1	0	39 32
11 35 1	Gordon Tarczewski York	3-11 5-8 0-2	1-2 0-0 0-0	1-2 2-3 1-2	6-12-18 2-2-4 0-2-2	1 2 2	8 12 1	2 0 0	1 2 0	2 1 0	0 0	39 32 29
11 35 1 4	Gordon Tarczewski York McConnell	3-11 5-8 0-2 2-10	1-2 0-0 0-0 2-5	I-2 2-3 I-2 3-4	6-12-18 2-2-4 0-2-2 1-2-3	1 2 2 3	8 12 1 9	2 0 0 2	1 2 0 2	2 I 0 0	0 0 0	39 32 29 39
11 35 1 4 13	Gordon Tarczewski York McConnell Johnson	3-11 5-8 0-2 2-10 6-17	1-2 0-0 0-0 2-5 1-3	I-2 2-3 I-2 3-4 3-4	6-12-18 2-2-4 0-2-2 1-2-3 0-4-4	1 2 2 3 2	8 12 1 9	2 0 0 2 3	1 2 0 2	2 1 0 0	0 0 0 0	39 32 29 39 43
11 35 1 4 13 20	Gordon Tarczewski York McConnell Johnson Mayes	3-11 5-8 0-2 2-10 6-17 2-2	1-2 0-0 0-0 2-5 1-3 0-0	1-2 2-3 1-2 3-4 3-4 0-0	6-12-18 2-2-4 0-2-2 1-2-3 0-4-4 1-0-1	1 2 2 3 2 2	8 12 1 9 16 4	2 0 0 2 3	1 2 0 2 1	2 1 0 0 0	0 0 0 0	39 32 29 39 43 5
35 1 4 13 20 23	Gordon Tarczewski York McConnell Johnson Mayes Hollis-Jefferson	3-11 5-8 0-2 2-10 6-17 2-2 4-7	I-2 0-0 0-0 2-5 I-3 0-0 0-0	1-2 2-3 1-2 3-4 3-4 0-0 2-2	6-12-18 2-2-4 0-2-2 1-2-3 0-4-4 1-0-1 2-2-4	1 2 2 3 2 2 2 3	8 12 1 9 16 4 10	2 0 0 2 3 0 1	1 2 0 2 1 1	2 1 0 0 0 0 2	0 0 0 0 0	39 32 29 39 43 5

Officials: Bryan Kersey, Tony Greene, Mike Eades

25 29 10

ANAHEIM, Calif. (AP) - Frank Kaminsky carried Wisconsin to the Final Four with 28 points, including six in overtime, as the Badgers defeated Arizona 64-63 in a physical West Region final Saturday night.

39.3 35.3 41.7 83.3

39.0

Kaminsky had 11 rebounds and scored from all over, including three 3 pointers, for the No. 2 seed Badgers (30-7). It's Wisconsin's first Final Four appearance since 2000, and first for 69-year-old coach Bo Ryan, who earned his 704th career victory.

Nick Johnson had the ball with a chance to win, but he missed a shot that came just after the buzzer for Arizona (33-5), the top-seeded team that has yet to win a West Region final in Anaheim in four tries. Johnson led the Wildcats with 16 points, and Aaron Gordon had 18 rebounds in the relentlessly physical game.

Johnson stood with his hands on his hips, staring straight ahead, while Kaminsky and the rest of the Badgers rushed to celebrate

Traevon Jackson added 10 points for the Badgers, and Kaminsky was chosen as most outstanding player of the West Region

Kaleb Tarczewski scored 12 points and Rondae Hollis-Jefferson had 10 points for the Wildcats, who were trying to get coach Sean Miller to the Final Four for his first time. Instead, Miller was sent to the sidelines on the same day his younger brother Archie's Dayton Flyers lost to Florida in the South Region final.

The first 40 minutes were a back-and-forth struggle between the only 1-2 seeds remaining in the regionals, with neither team leading by more than three points over the final 12:09 of regulation.

Overtime was even more dramatic, with Arizona having an answer for just about everything Wisconsin did.

Ben Brust hit a 3-pointer to put the Badgers up at the start of the extra session; Gordon answered with a 3 to tie it up again at 57. Kaminsky scored inside and Gordon dunked at the other end for another tie.

Kaminsky's jumper and a free throw by Josh Gasser gave Wisconsin a 62-59 lead. Tarczewski's two free throws and Jordin Mayes' tip-in drew the Wildcats to 64-63 with 58 seconds left.

T. J. McConnell's jumper missed, but Arizona got the offensive rebound and found Johnson, who missed and got called for the push-off on Gasser with 3 seconds left.

Wisconsin inbounded on the baseline, but turned the ball over in a play reviewed by

That set up the final play, with Pac-I2 player of the year Johnson unable to bail out

Wisconsin

Arizona

# 2013-14 Arizona Basketball Arizona Combined Team Statistics (as of Mar 29, 2014) All games

Overall record: 33-5 Conf: 15-3 Home: 18-0 Away: 8-3 Neutral: 7-2

				0.0.		a. 00						,		oana	, _							
					Total	• • •	3-Poir		F-Thro			Rebou										
##_	Player	gp-gs	min	avg	fg-fga		3fg-fga	3fg%	ft-fta	ft%	off	def	tot	avg	pf 70		<u>a</u>		blk		pts	avg
13	Johnson, Nick	38-38	1255		205-474	.432				.781	31	123	154	4.1	76	1	107	64	25	43	618	16.3
11	Gordon, Aaron	38-38			189-382	.495	16-45		76-180	.422	102	201	303	8.0	90	2	75	55	39	34	470	12.4
21	Ashley, Brandon	22-22			93-178	.522	11-29	.379	56-74	.757	41	86	127	5.8	70	2	22	37	16		253	11.5
35	Tarczewski, Kaleb	36-35			128-219	.584	0-0		102-135	.756	75	151	226	6.3	92	2	19	63	36	5	358	9.9
23	Hollis-Jefferson, R.	38-6	960		121-247	.490	2-10			.682	83	132	215	5.7	92	3	55	44	40	28	347	9.1
04	McConnell, T.J.	38-38			127-280	-	36-100 57-148	.360	31-50	.620	19 15	117	136	3.6	83 56	0	202	67 21	8	64	321 256	8.4 6.7
01	York, Gabe	38-12			82-221			.385	35-52 3-8	.673 .375	7	70 17	85	2.2	20	0	6	6	4	18 4	44	1.8
24	Pitts, Elliott	24-0 13-0	201	8.4 2.2	15-35 8-17	.429	11-28 4-9	.393	3-6 0-0	.000	0	3	24	1.0		0	3		0	2	20	1.5
50	Hazzard, Jacob									.647					2	0		4		9	44	
20	Mayes, Jordin	34-1	195	5.7	15-45	.333	3-15	.200	11-17		5	12	17	0.5	23	0	18	13	0			1.3
31	Korcheck, Matt	22-0	102	4.6	8-12	.667	0-0	.000	8-12	.667	10	20	30	1.4	17	0	2	6	5	2	24	1.1
52	Johnson, Chris	4-0	6	1.5	1-1	1.000	1-1	1.000	1-2	.500	0	0	0	0.0	0	0	-	-	0	0	4	1.0
54	Conklin, Eric	7-0	17	2.4	2-2	1.000	0-0	.000	0-0	.000	0	1	1	0.1	1	0	0	0	0	0	4	0.6
44	Mason, Trey	10-0	22	2.2	2-3	.667	1-1	1.000	0-0	.000	0	3	3	0.3	3	0	3	2	0	0	5	0.5
55	Mellon, Drew	6-0	12	2.0	0-1	.000	0-0	.000	1-2	.500	1	0	1	0.2	0	0	1	0	0	0	1	0.2
33	Peters, Zach	11-0	31	2.8	0-6	.000	0-6	.000	0-0	.000	0	4	4	0.4	5	0	0	2	0	0	0	0.0
_	Team	38	7700		000 0400	460	204-561	264	573-870	.659	76 465	44	120 1449	38.1	630	10	574	387	170	202	2760	72.9
	Total	38	7700 7700		996-2123 776-2041		173-541		500-698	.716	369										2225	58.6
	Opponents	30	7700		776-2041	.300	173-341	.320	500-090	./ 10	309	012	1101	31.1	099	12	347	4/1	110	1/0	2223	0.00
TE	AM STATISTICS		Α	RIZ	OP	Р			Date	0	ppone	ent							Scor	·e		Att.
	ORING			769	222			_	11/8/13		AL PO						W		73-6			545
P	oints per game		7	2.9	58	.6			11/11/13				H STA	ΤE			W		91-5			087
	coring margin		+1	4.3		-			11-14-13				O STA				W		69-6	0		414
	ELD ĞOALŠ-ATT		996-2		776-204	11			11/18/13				DICKIN	ISON			W		100-5			529
Fi	ield goal pct			469	.38				11/19/13		HODE		.ND				W		87-5			354
	POINT FG-ATT		204-	561	173-54	11			11/27/13		DRE						W		66-6			742 266
	point FG pct			364	.32				11/29/13 12/3/13		DUKI Exas		1				W W		72-6 79-5			266 545
3-	pt FG made per game			5.4	4	.6			12/7/13		NLV	ILOI					W		63-5			545
	EE THROWS-ATT		573-	870	500-69	98			12/11/13			EXIC	ATS C	TE			W		74-4			545
Fı	ree throw pct			659	.71	6			12/14/13		Michi						W		72-7	0	12	707
F-	Throws made per game		1	5.1	13	.2			12/19/13		HTUC						W		69-4			149
RE	BOUNDS		14	449	118	31			12/23/13				ARIZO				W		77-4			545
R	ebounds per game		3	88.1	31	.1		*	1/2/14 1/4/14		'ASHII		N STA	416			W W		60-2 71-6			545 545
R	ebounding margin		+	7.1		-		*	01/09/14		UCLA		/IN				W		79-7			283
AS	SISTS		;	574	34	17		*	01/12/14		USC	•					W		73-5			347
A:	ssists per game		1	5.1	9	.1		*	1/16/14		RIZON		ATE				W		91-6			545
TU	RNOVERS			387	47	<b>′</b> 1		*	1/23/14		OLOR	ADO					W		69-5			545
Τι	urnovers per game			0.2	12	.4		*	1/26/14		TAH						W		65-5			545
Τι	urnover margin			2.2		-		*	1/29/14 2/1/14		Stanfo Califo						W L		60-5 58-6			233 877
	ssist/turnover ratio			1.5	0			*	2/6/14		REGO						W		67-6			545
	EALS			223	17			*	2/9/14		REGO		ATE				W		76-5			545
	teals per game			5.9		.7			02-14-14		Arizo						Lo		66-6			699
BL	OCKS			173	11				02/19/14		Utah						Wo		67-6		14	266
Bl	locks per game			4.6	3			*	02/22/14		Color						W		88-6		11	025
ΑT	TENDANCE		258		20188			*	2/26/14		ALIFO						W		87-5			545
	ome games-Avg/Game		18-14	375	11-1089			*	3/2/14 3/5/14		TANF( Orego		ato.				W W		79-6 74-6			545 651
N	eutral site-Avg/Game			-	9-911	3		*	03/08/14		Orego		ilo				L		57-6			364
									03-13-14		Utah						w		71-3			0
		st 2n							03-14-14	VS	Color	rado					W		63-4	3		0
		88 139			9 2769				03-15-14		UCL/						L		71-7		12	916
Opp	ponents 104	19 114	1 23	3 1	2 2225	)			3/21/14		Web		te				W		68-5		4.4	0
									3/23/14 3/27/14	VS	Gonz San I	aya Dipan	State				W W		84-6 70-6			504 773
									3/29/14		Wisc		JIAIE				VV Lo		63-6			814
									5/20/ IT	٧٥		J. 13111					LU		55 0	•	. ,	<b>0</b> 1 1

<sup>\* -</sup> Conference game

# 2013-14 Arizona Basketball Arizona Combined Team Statistics (as of Mar 08, 2014) Conference games

Overall record: 15-3 Conf: 15-3 Home: 9-0 Away: 6-3 Neutral: 0-0

					Total		3-Poi	nt	F-Thro	w	I	Rebou	ınds									
##	Player	gp-gs	min	avg	fg-fga	fg%	3fg-fga	3fg%	ft-fta	ft%	off	def	tot	avg	pf	dq	а	to	blk	stl	pts	avg
13	Johnson, Nick	18-18	609	33.8	100-247	.405	26-80	.325	66-92	.717	17	58	75	4.2	40	0	54	30	8	27	292	16.2
11	Gordon, Aaron	18-18	562	31.2	88-185	.476	3-17	.176	40-90	.444	48	94	142	7.9	46	2	31	21	10	15	219	12.2
35	Tarczewski, Kaleb	18-18	538	29.9	61-105	.581	0-0	.000	64-84	.762	39	80	119	6.6	49	1	9	28	14	2	186	10.3
21	Ashley, Brandon	9-9	243	27.0	31-64	.484	3-11	.273	25-32	.781	10	26	36	4.0	26	0	14	16	6	5	90	10.0
04	McConnell, T.J.	18-18	601	33.4	71-156	.455	18-56	.321	14-20	.700	10	55	65	3.6	47	0	88	32	5	35	174	9.7
23	Hollis-Jefferson, R.	18-3	469	26.1	55-123	.447	1-5	.200	39-63	.619	42	61	103	5.7	42	1	25	30	21	12	150	8.3
01	York, Gabe	18-5	392	21.8	36-99	.364	27-69	.391	16-24	.667	10	35	45	2.5	26	0	32	11	1	5	115	6.4
24	Pitts, Elliott	11-0	113	10.3	6-18	.333	5-14	.357	2-4	.500	4	12	16	1.5	7	0	2	3	0	1	19	1.7
50	Hazzard, Jacob	6-0	13	2.2	4-8	.500	2-4	.500	0-0	.000	0	1	1	0.2	0	0	1	3	0	2	10	1.7
20	Mayes, Jordin	14-1	65	4.6	4-16	.250	2-7	.286	7-11	.636	2	6	8	0.6	9	0	8	3	0	5	17	1.2
31	Korcheck, Matt	11-0	41	3.7	4-4	1.000	0-0	.000	4-6	.667	5	6	11	1.0	8	0	0	2	3	2	12	1.1
54	Conklin, Eric	2-0	5	2.5	1-1	1.000	0-0	.000	0-0	.000	0	0	0	0.0	1	0	0	0	0	0	2	1.0
52	Johnson, Chris	3-0	4	1.3	0-0	.000	0-0	.000	1-2	.500	0	0	0	0.0	0	0	0	0	0	0	1	0.3
55	Mellon, Drew	2-0	4	2.0	0-0	.000	0-0	.000	0-0	.000	0	0	0	0.0	0	0	1	0	0	0	0	0.0
44	Mason, Trey	4-0	8	2.0	0-0	.000	0-0	.000	0-0	.000	0	1	1	0.3	1	0	1	0	0	0	0	0.0
33	Peters, Zach	4-0	8	2.0	0-0	.000	0-0	.000	0-0	.000	0	0	0	0.0	2	0	0	1	0	0	0	0.0
_	Team										39	22	61					2				
	Total	18	3675		461-1026	.449	87-263	.331	278-428	.650	226	457	683	37.9	304	4	266	182	68	111	1287	71.5
	Opponents	18	3675		381-964	.395	77-233	.330	244-350	.697	174	415	589	32.7	336	7	176	238	61	92	1083	60.2

TEAM STATISTICS	ARIZ	OPP
SCORING	1287	1083
Points per game	71.5	60.2
Scoring margin	+11.3	-
FIELD ĞOALŠ-ATT	461-1026	381-964
Field goal pct	.449	.395
3 POINT FG-ATT	87-263	77-233
3-point FG pct	.331	.330
3-pt FG made per game	4.8	4.3
FREE THROWS-ATT	278-428	244-350
Free throw pct	.650	.697
F-Throws made per game	15.4	13.6
REBOUNDS	683	589
Rebounds per game	37.9	32.7
Rebounding margin	+5.2	-
ASSISTS	266	176
Assists per game	14.8	9.8
TURNOVERS	182	238
Turnovers per game	10.1	13.2
Turnover margin	+3.1	-
Assist/turnover ratio	1.5	0.7
STEALS	111	92
Steals per game	6.2	5.1
BLOCKS	68	61
Blocks per game	3.8	3.4
ATTENDANCE	130905	94745
Home games-Avg/Game	9-14545	9-10527
Neutral site-Avg/Game	-	0-0

Score by Periods	1st	2nd	OT	OT2	Totals
Arizona	626	635	17	9	1287
Opponents	506	552	13	12	1083

	Date	Opponent		Score	Att.
*	1/2/14	WASHINGTON STATE	W	60-25	14545
*	1/4/14	WASHINGTON	W	71-62	14545
*	01/09/14	at UCLA	W	79-75	13283
*	01/12/14	at USC	W	73-53	8347
*	1/16/14	ARIZONA STATE	W	91-68	14545
*	1/23/14	COLORADO	W	69-57	14545
*	1/26/14	UTAH	W	65-56	14545
*	1/29/14	at Stanford	W	60-57	7233
*	2/1/14	at California	L	58-60	11877
*	2/6/14	OREGON	W	67-65	14545
*	2/9/14	OREGON STATE	W	76-54	14545
*	02-14-14	at Arizona State	Lo2	66-69	10699
*	02/19/14	at Utah	Wot	67-63	14266
*	02/22/14	at Colorado	W	88-61	11025
*	2/26/14	CALIFORNIA	W	87-59	14545
*	3/2/14	STANFORD	W	79-66	14545
*	3/5/14	at Oregon State	W	74-69	5651
*	03/08/14	at Oregon	L	57-64	12364

<sup>\* -</sup> Conference game

# 2013-14 Arizona Basketball Arizona Team High/Low Analysis (as of Mar 29, 2014) All games

# **Arizona - TEAM GAME HIGHS**

POINTS	100		FAIRLEIGH DICKINSON (11/18/13)
	91		ARIZONA STATE (1/16/14)
	91		LONG BEACH STATE (11/11/13)
	88		at Colorado (02/22/14)
	87		CALIFORNIÀ (2/26/14)
	87		RHODE ISLAND (11/19/13)
FIELD GOALS MADE	37		FAIRLEIGH DICKINSON (11/18/13)
	35		at Colorado (02/22/14)
FIELD GOAL ATTEMPTS	68		FAIRLEIGH DICKINSON (11/18/13)
	67		UNLV (12/7/13)
FIELD GOAL PERCENTAGE	.603	(35-58)	at Colorado (02/22/14)
	.586	(34-58)	LONG BEACH STATE (11/11/13)
3 PT FIELD GOALS MADE	10	, ,	TEXAS TECH (12/3/13)
	10		FAIRLEIGH DICKINSON (11/18/13)
3 PT FG ATTEMPTS	22		vs UCLA (03-15-14)
	22		TEXAS TECH (12/3/13)
3 PT FG PERCENTAGE	.538	(7-13)	NORTHERN ARIZONA (12/23/13)
	.533	(8-15)	ARIZONA STATE (1/16/14)
FREE THROWS MADE	23		vs DREXEL (11/27/13)
	22		SOUTHERN (12/19/13)
FREE THROW ATTEMPTS	37		SOUTHERN (12/19/13)
	36		CAL POLY (11/8/13)
FREE THROW PERCENTAGE	1.000	(16-16)	at California (2/1/14)
	.933	(14-15)	at Michigan (12/14/13)
REBOUNDS	55		FAIRLEIGH DICKINSON (11/18/13)
	54		at Arizona State (02-14-14)
ASSISTS	24		vs Gonzaga (3/23/14)
	24		at Colorado (02/22/14)
STEALS	15		vs Gonzaga (3/23/14)
	10		at USC (01/12/14)
	10		WASHINGTON (1/4/14)
BLOCKED SHOTS	12		vs Weber State (3/21/14)
	8		vs Gonzaga (3/23/14)
	8		vs DUKE (11/29/13)
	8		RHODE ISLAND (11/19/13)
	8		FAIRLEIGH DICKINSON (11/18/13)
TURNOVERS	17		at UCLA (01/09/14)
	16		vs DUKE (11/29/13)
FOULS	24		at SAN DIEGO STATE (11-14-13)
	22		ARIZONA STATE (1/16/14)

# 2013-14 Arizona Basketball Arizona High/Low Analysis (as of Mar 29, 2014) All games

# **Opponent - GAME HIGHS**

75 at UCLA (01/09/14) 770 at Michigan (12/14/13) 69 at Oregon State (3/5/14) 69 at Arizona State (02-14-14) FIELD GOALS MADE 26 at UCLA (01/09/14) FIELD GOAL ATTEMPTS 71 vs DREXEL (11/27/13) FIELD GOAL PERCENTAGE 500 (24-48) at Michigan (12/14/13) 3 PT FIELD GOALS MADE 11 CALP (11/27/13) 3 PT FIELD GOALS MADE 11 AGO (23-50) UNLV (12/7/13) 3 PT FIELD GOALS MADE 11 CALP (11/27/13) 3 PT FG ATTEMPTS 26 CAL POLY (11/3/13) 3 PT FG ATTEMPTS 26 CAL POLY (11/3/13) 3 PT FG PERCENTAGE 5.56 (10-19) at Oregon (03/08/14) 5.500 (4-8) vs Colorado (03-14-14) 5.500 (4-8) vs Colorado (02/22/14) FREE THROW ATTEMPTS 33 AC Colorado (02/22/14) FREE THROW ATTEMPTS 33 AL COlorado (02/22/14) FREE THROW PERCENTAGE 9.29 (13-14) FREE THROW PERCENTAGE 9.29 (13-14) FREE THROW PERCENTAGE 9.29 (13-14) COLORADO (1/22/14) FREE THROW PERCENTAGE 9.29 (13-14) COLORADO (1/22/14) ASSISTS 16 vs UCLA (03-15-14) 16 at UCLA (01/09/14) STEALS 12 at UCLA (01/09/14) BLOCKED SHOTS 9 at Arizona State (02-14-14) BLOCKED SHOTS 9 AT ARIZONA STATE (1/16/14) BLOCKED SHOTS 9 AT	POINTS	75		vs UCLA (03-15-14)
To   at Michigan (12/14/13)   At Oregon State (3/5/14)   at Oregon State (3/5/14)   at Arizona State (02-14-14)   At Arizona State (02-14-14-14)   At Arizona State (02-14-14-14)   At Arizona State (02-14-14-14)   A				,
69				
FIELD GOALS MADE 26 at UCLA (01/09/14)  FIELD GOAL ATTEMPTS 71 vs DREXEL (11/27/13)  FIELD GOAL ATTEMPTS 71 vs DREXEL (11/27/13)  FIELD GOAL PERCENTAGE 500 (24-48) at UCLA (01/09/14)  FIELD GOAL PERCENTAGE .500 (24-48) at Michigan (12/14/13)  3 PT FIELD GOALS MADE 11 CAL POLY (11/8/13)  3 PT FIELD GOALS MADE 11 CAL POLY (11/8/13)  3 PT FG ATTEMPTS 26 CAL POLY (11/8/13)  3 PT FG PERCENTAGE .526 (10-19) at Oregon (03/08/14)  3 PT FG PERCENTAGE .526 (10-19) at Oregon (03/08/14)  5 PT FG PERCENTAGE .500 (4-8) vs Colorado (03-14-14)  5 PT FG PERCENTAGE .500 (4-8) vs Colorado (03-14-14)  5 PT FG PERCENTAGE .500 (4-8) vs Colorado (03-14-14)  5 PT FG PERCENTAGE .500 (4-8) vs Colorado (02/22/14)  FREE THROW ATTEMPTS .33 at Colorado (02/22/14)  FREE THROW PERCENTAGE .500 (7-14) COLORADO (1/23/14)  FREE THROW PERCENTAGE .500 (7-14) COLORADO (1/23/14)  FREE THROW PERCENTAGE .500 (7-18) at USC (01/12/14)  FREE THROW PERCENTAGE .500				J , ,
FIELD GOALS MADE 26 vs DREXEL (11/27/13) FIELD GOAL ATTEMPTS 71 vs DREXEL (11/27/13) FIELD GOAL PERCENTAGE 500 (24-48) at UCLA (01/09/14) FIELD GOAL PERCENTAGE 10 (23-50) UNLV (12/7/13) 3 PT FIELD GOALS MADE 11 CAL POLY (11/8/13) 3 PT FIELD GOALS MADE 10 at Oregon (03/08/14) 3 PT FG ATTEMPTS 26 CAL POLY (11/8/13) 3 PT FG ATTEMPTS 26 CAL POLY (11/8/13) 4 ORGEN (03/08/14) 5 OR (7-14) ARIZONA STATE (11/11/13) 3 PT FG PERCENTAGE 526 (10-19) at Oregon (03/08/14) 5 OR (4-8) vs Colorado (03-14-14) 5 OR (4-8) at California (21/14) FREE THROW SMADE 25 ARIZONA STATE (11/6/14) FREE THROW ATTEMPTS 33 at Colorado (02/22/14) FREE THROW PERCENTAGE 929 (13-14) COLORADO (1/23/14) FREE THROW PERCENTAGE 929 (13-14) COLORADO (1/23/14) FREE THROW PERCENTAGE 929 (13-14) COLORADO (1/23/14) FREBOUNDS 43 at Oregon State (3/5/14) ARIZONA STATE (11/16/14) ASSISTS 16 vs UCLA (03-15-14) ARIZONA STATE (1/16/14) ASSISTS 16 vs UCLA (03-15-14) AGSISTS 16 vs UCLA (03-15-14) BLOCKED SHOTS 9 at Oregon (03/08/14) BLOCKED SHOTS 9 at Arizona State (02-14-14) BLOCKED SHOTS 9 at Arizona State (02-14-14) BLOCKED SHOTS 9 at Arizona State (02-14-14) BLOCKED SHOTS 9 ARIZONA STATE (11/16/14) FREEN ON SHOTS 18 ARIZONA STATE (11/16/14) BLOCKED SHOTS 9 ARIZONA STATE (11/16/14) BLOCKED SHOTS 18 ARIZONA STATE (11/16/14) BLOCKED SHOTS 19 ARIZONA STATE (11/16/14) BLOCKED SHOTS 19 ARIZONA STATE (11/16/14) BLOCKED SHOTS 21 Vs Gonzaga (3/23/14) ARIZONA STATE (11/16/14) BLOCKED SHOTS 18 ARIZONA STATE (11/16/14) BLOCKED SHOTS 18 ARIZONA STATE (11/16/14) BLOCKED SHOTS 19 ARIZONA STATE (11/16/14) BLOCKED SHOTS 18 ARIZONA STATE (11/16/14) BLOCKED SHOTS 18 ARIZONA STATE (11/16/14) BLOCKED SHOTS 18 ARIZONA STATE (11/16/14) BLOCKED SHOTS 18 ARIZONA STATE (11/16/14) BLOCKED SHOTS 18 ARIZONA STATE (11/16/14) BLOCKED SHOTS 19 ARIZONA STATE (11/16/14) BLOCKED SHOTS 19 ARIZONA STATE (11/16/14) BLOCKED SHOTS 19 ARIZONA STATE (11/16/14) BLOCKED SHOTS 19 ARIZONA STATE (11/16/14) BLOCKED SHOTS 19 ARIZONA STATE (11/16/14) BLOCKED SHOTS 19 ARIZONA STATE (11/16/14) BLOCKED SHOTS 19 ARI				
FIELD GOAL ATTEMPTS 71 vs DREXEL (11/27/13) FIELD GOAL PERCENTAGE 550 (24-48) at UCLA (01/09/14) FIELD GOAL PERCENTAGE 500 (24-48) at Michigan (12/14/13)  3 PT FIELD GOALS MADE 11 CAL POLY (11/8/13) 3 PT FIELD GOALS MADE 11 CAL POLY (11/8/13) 3 PT FG ATTEMPTS 26 CAL POLY (11/8/13) 3 PT FG PERCENTAGE 526 (10-19) at Oregon (03/08/14) 3 PT FG PERCENTAGE 550 (10-19) at Oregon (03/08/14) 5 500 (7-14) ARIZONA STATE (11/11/11/3)  3 PT FG PERCENTAGE 550 (10-19) at Oregon (03/08/14) 5 500 (4-8) vs Colorado (02/22/14) 5 500 (4-8) at California (2/1/14) FREE THROWS MADE 25 ARIZONA STATE (11/6/14) FREE THROW ATTEMPTS 33 at Colorado (02/22/14) FREE THROW PERCENTAGE 929 (13-14) COLORADO (1/23/14) FREE THROW PERCENTAGE 929 (13-14) COLORADO (1/23/14) FREE THROW PERCENTAGE 929 (13-14) COLORADO (1/23/14) REBOUNDS 43 at Oregon State (3/5/14) ASSISTS 16 vs UCLA (03-15-14) 16 at California (2/1/14) STEALS 12 at UCLA (01/09/14) STEALS 12 at UCLA (01/09/14) STEALS 12 at UCLA (01/09/14) BLOCKED SHOTS 9 at Arizona State (02-14-14) 18 at USC (01/12/14) FRUIT TURNOVERS 21 vs Gonzaga (3/23/14) FOULS 26 CAL POLY (11/8/13)	FIELD GOALS MADE			,
FIELD GOAL ATTEMPTS 71 vs DREXEL (11/27/13) at UCLA (01/09/14) FIELD GOAL PERCENTAGE 500 (24-48) at Michigan (12/14/13) 3 PT FIELD GOALS MADE 11 CAL POLY (11/8/13) 3 PT FIELD GOALS MADE 11 CAL POLY (11/8/13) 3 PT FG ATTEMPTS 26 CAL POLY (11/8/13) 23 LONG BEACH STATE (11/11/13) 3 PT FG PERCENTAGE 526 (10-19) at Oregon (03/08/14) 500 (7-14) ARIZONA STATE (11/16/14) 500 (4-8) vs Colorado (03-14-14) 500 (4-8) at California (2/1/14) FREE THROW SMADE 25 ARIZONA STATE (11/16/14) FREE THROW ATTEMPTS 33 at Colorado (02/22/14) FREE THROW PERCENTAGE 929 (13-14) COLORADO (1/23/14) FREE THROW PERCENTAGE 929 (13-14) COLOR				,
FIELD GOAL PERCENTAGE 500 (24-48) at Michigan (12/14/13) 3 PT FIELD GOALS MADE 11 CAL POLY (11/8/13) 3 PT FIELD GOALS MADE 11 CAL POLY (11/8/13) 3 PT FG ATTEMPTS 26 CAL POLY (11/8/13) 3 PT FG ATTEMPTS 23 LONG BEACH STATE (11/11/13) 3 PT FG PERCENTAGE 526 (10-19) at Oregon (03/08/14) 500 (4-8) vs Colorado (03-14-14) 500 (4-8) vs Colorado (03-14-14) FREE THROWS MADE 25 ARIZONA STATE (1/16/14) FREE THROW ATTEMPTS 33 at Colorado (02/22/14) FREE THROW PERCENTAGE 929 (13-14) COLORADO (1/23/14) FREE THROW PERCENTAGE 929 (13-14) COLORADO (1/23/14) REBOUNDS 43 at Oregon State (3/5/14) ASSISTS 16 vs UCLA (03-15-14) 16 at California (2/11/14) STEALS 12 at UCLA (01/09/14) STEALS 14 at Oregon State (3/5/14) STEALS 15 at Oregon State (3/5/14) STEALS 16 at California (2/11/14) STEALS 17 at UCLA (01/09/14) STEALS 18 ARIZONA STATE (1/16/14) STEALS 19 at UCLA (01/09/14) STEALS 10 at UCLA (01/09/14) STEALS 11 at UCLA (01/09/14) STEALS 12 at UCLA (01/09/14) STEALS 13 ARIZONA STATE (1/16/14) STEALS 14 AT OREGON (2/6/14) STEALS 15 ATTEMPTS 16 ATTEMPTS 17 ATTEMPTS 18 ARIZONA STATE (1/16/14) STEALS 19 ATTEMPTS 10 ATTEMPTS 11 ATTEMPTS 11 ATTEMPTS 12 ATTEMPTS 13 ARIZONA STATE (1/16/14) 14 ATTEMPTS 15 ARIZONA STATE (1/16/14) 16 ATTEMPTS 17 ATTEMPTS 18 ARIZONA STATE (1/16/14) 18 ARIZONA STATE (1/16/14) 18 ARIZONA STATE (1/16/14) 18 ARIZONA STATE (1/16/14) 18 ARIZONA STATE (1/16/14)	FIELD GOAL ATTEMPTS			
FIELD GOAL PERCENTAGE	,			,
3 PT FIELD GOALS MADE 11 CAL POLY (11/8/13) 3 PT FG ATTEMPTS 26 CAL POLY (11/8/13) 3 PT FG ATTEMPTS 26 CAL POLY (11/8/13) 10 STATE (11/11/13) 3 PT FG PERCENTAGE 526 (10-19) STATE (11/11/13) 3 PT FG PERCENTAGE 500 (7-14) ARIZONA STATE (11/16/14) 500 (4-8) vs Colorado (03-14-14) 500 (4-8) at California (21/114) FREE THROWS MADE 25 ARIZONA STATE (11/6/14) FREE THROW ATTEMPTS 33 ARIZONA STATE (11/6/14) FREE THROW PERCENTAGE 929 (13-14) COLORADO (1/23/14) 875 (7-8) at USC (01/12/14) REBOUNDS 43 at Oregon State (3/5/14) ASSISTS 16 vs UCLA (03-15-14) 16 at California (21/114) STEALS 12 at UCLA (01/09/14) STEALS 12 at UCLA (01/09/14) STEALS 12 at UCLA (01/09/14) STEALS 13 ARIZONA STATE (1/16/14) STEALS 14 ATTEMPTS 15 ATTEMPTS 16 ATTEMPTS 16 ATTEMPTS 17 ANTEMPTS 18 ATTEMPTS 19 ATTEMPTS 19 ATTEMPTS 11 ATTEMPTS 11 ATTEMPTS 12 ATTEMPTS 13 ATTEMPTS 14 ATTEMPTS 15 ATTEMPTS 16 ATTEMPTS 17 ATTEMPTS 18 ATTEMPTS 19 ATTEMPTS 19 ATTEMPTS 10 ATTEMPTS 11 ATTEMPTS 12 ATTEMPTS 13 ATTEMPTS 14 ATTEMPTS 15 ATTEMPTS 16 ATTEMPTS 17 ATTEMPTS 18 ATTEMPTS 18 ARIZONA STATE (1/16/14) STEALS 19 ATTEMPTS 10 ATTEMPTS 11 ATTEMPTS 12 ATTEMPTS 13 ATTEMPTS 14 ATTEMPTS 15 ATTEMPTS 16 ATTEMPTS 17 ATTEMPTS 18 ARIZONA STATE (1/16/14) ARIZONA STATE (1/16/1	FIELD GOAL PERCENTAGE		(24-48)	,
3 PT FIELD GOALS MADE 11			,	
10 at Oregon (03/08/14) 3 PT FG ATTEMPTS 26 CAL POLY (11/8/13) 3 PT FG PERCENTAGE 526 (10-19) at Oregon (03/08/14) 500 (7-14) ARIZONA STATE (11/11/13) 500 (4-8) vs Colorado (03-14-14) 500 (4-8) at California (2/1/14) FREE THROWS MADE 25 at Colorado (02/22/14) FREE THROW ATTEMPTS 33 at Colorado (02/22/14) FREE THROW PERCENTAGE 929 (13-14) FREE THROW PERCENTAGE 929 (13-14) 875 (14-16) UTAH (1/26/14) 875 (7-8) at USC (01/12/14) REBOUNDS 43 at Oregon (28/24) ASSISTS 16 vs UCLA (03-15-14) 16 at California (2/1/14) STEALS 12 at UCLA (01/09/14) STEALS 12 at UCLA (01/09/14) BLOCKED SHOTS 9 at Arizona State (02-14-14) BLOCKED SHOTS 18 ARIZONA STATE (1/16/14) TURNOVERS 21 vs Gonzaga (3/23/14) TURNOVERS 21 vs Gonzaga (3/23/14) FOULS 6AL POLY (11/8/13)	3 PT FIELD GOALS MADE		( )	,
3 PT FG ATTEMPTS 26		10		
23 LONG BEACH STATE (11/11/13) 3 PT FG PERCENTAGE .526 (10-19) at Oregon (03/08/14) .500 (7-14) ARIZONA STATE (11/16/14) .500 (4-8) vs Colorado (03-14-14) .500 (4-8) at California (2/1/14) FREE THROWS MADE .25 at Colorado (02/22/14) .25 ARIZONA STATE (1/16/14) FREE THROW ATTEMPTS .33 at Colorado (02/22/14) .33 ARIZONA STATE (1/16/14) FREE THROW PERCENTAGE .929 (13-14) COLORADO (1/23/14) .875 (14-16) UTAH (1/26/14) .875 (7-8) at USC (01/12/14) REBOUNDS .43 at Oregon State (3/5/14) ASSISTS .16 vs UCLA (03-15-14) .16 at California (2/1/14) .16 at UCLA (01/09/14) STEALS .12 at UCLA (01/09/14) STEALS .12 at UCLA (01/09/14) BLOCKED SHOTS .9 at Arizona State (02-14-14) .8 vs DREXEL (11/27/13) TURNOVERS .21 vs Gonzaga (3/23/14) .18 ARIZONA STATE (1/16/14) .19 ARIZONA STATE (1/16/14) .10 ARIZONA STATE (1/16/14) .10 ARIZONA STATE (1/16/14) .11 ARIZONA STATE (1/16/14) .12 ARIZONA STATE (1/16/14) .13 ARIZONA STATE (1/16/14) .14 ARIZONA STATE (1/16/14) .15 ARIZONA STATE (1/16/14) .16 ARIZONA STATE (1/16/14) .17 ARIZONA STATE (1/16/14) .18 ARIZONA STATE (1/16/14) .19 ARIZONA STATE (1/16/14) .19 ARIZONA STATE (1/16/14) .19 ARIZONA STATE (1/16/14) .10 ARIZONA STATE (1/16/14) .10 ARIZONA STATE (1/16/14) .11 ARIZONA STATE (1/16/14) .12 ARIZONA STATE (1/16/14) .25 ARIZONA STATE (1/16/14) .25 ARIZONA STATE (1/16/14) .27 ARIZONA STATE (1/16/14) .27 ARIZONA STATE (1/16/14) .28 ARIZONA STATE (1/16/14) .29 ARIZONA STATE (1/16/14) .20 ARIZONA STATE (1/16/14) .20 ARIZONA STATE (1/16/14) .20 ARIZONA STATE (1/16/14) .20 ARIZONA STATE (1/16/14) .20 ARIZONA STATE (1/16/14) .20 ARIZONA STATE (1/16/14) .20 ARIZONA STATE (1/16/14) .20 ARIZONA STATE (1/16/14) .20 ARIZONA STATE (1/16/14) .20 ARIZONA STATE (1/16/14) .20 ARIZONA STATE (1/16/14) .20 ARIZONA STATE (1/16/14) .20 ARIZONA STATE (1/16/14) .20 ARIZONA STATE (1/16/14) .20 ARIZONA STATE (1/16/14) .20 ARIZONA STATE (1/16/14) .21 ARIZONA STATE (1/16/14) .21 ARIZONA STATE (1/16/14) .21 ARIZONA STATE (1/16/14) .22 ARIZONA STATE (1/16/14) .23 ARIZONA STATE (1/16/14) .24 ARIZONA STATE (1/16/14)	3 PT FG ATTEMPTS	26		
3 PT FG PERCENTAGE		23		
Solution   State   S	3 PT FG PERCENTAGE	.526	(10-19)	
Solution   Solution			, ,	
Solition   Solition		.500		
FREE THROWS MADE  25		.500	` '	,
FREE THROW ATTEMPTS 33	FREE THROWS MADE	25	` ,	at Colorado (02/22/14)
## STEALS  ## STEALS		25		ARIZONA STATE (1/16/14)
FREE THROW PERCENTAGE  .875 (14-16) UTAH (1/26/14)  .875 (7-8) at USC (01/12/14)  REBOUNDS  43 at Oregon State (3/5/14)  ASSISTS  16 vs UCLA (03-15-14)  16 at California (2/1/14)  STEALS  12 at UCLA (01/09/14)  STEALS  12 at UCLA (01/09/14)  BLOCKED SHOTS  9 at Arizona State (02-14-14)  8 vs DREXEL (11/27/13)  TURNOVERS  21 vs Gonzaga (3/23/14)  18 ARIZONA STATE (1/16/14)  18 at USC (01/12/14)  NORTHERN ARIZONA (12/23/13)  FOULS  FOULS  CAL POLY (11/8/13)	FREE THROW ATTEMPTS	33		at Colorado (02/22/14)
.875 (14-16) UTAH (1/26/14)  .875 (7-8) at USC (01/12/14)  REBOUNDS 43 at Oregon State (3/5/14)  OREGON (2/6/14)  ASSISTS 16 vs UCLA (03-15-14)  16 at California (2/1/14)  STEALS 12 at UCLA (01/09/14)  STEALS 12 at UCLA (01/09/14)  BLOCKED SHOTS 9 at Arizona State (02-14-14)  8 vs DREXEL (11/27/13)  TURNOVERS 21 vs Gonzaga (3/23/14)  18 ARIZONA STATE (1/16/14)  18 at USC (01/12/14)  NORTHERN ARIZONA (12/23/13)  FOULS 26 CAL POLY (11/8/13)		33		ARIZONA STATE (1/16/14)
S875   (7-8)   at USC (01/12/14)	FREE THROW PERCENTAGE	.929	(13-14)	COLORADO (1/23/14)
REBOUNDS       43       at Oregon State (3/5/14)         40       OREGON (2/6/14)         ASSISTS       16       vs UCLA (03-15-14)         16       at California (2/1/14)         16       at UCLA (01/09/14)         STEALS       12       at UCLA (01/09/14)         STEALS       9       at Oregon (03/08/14)         BLOCKED SHOTS       9       at Arizona State (02-14-14)         8       vs DREXEL (11/27/13)         TURNOVERS       21       vs Gonzaga (3/23/14)         18       ARIZONA STATE (1/16/14)         18       at USC (01/12/14)         18       NORTHERN ARIZONA (12/23/13)         FOULS       26       CAL POLY (11/8/13)		.875	(14-16)	UTAH (1/26/14)
ASSISTS  16  vs UCLA (03-15-14)  16  at California (2/1/14)  16  at UCLA (01/09/14)  STEALS  12  at UCLA (01/09/14)  9  at Oregon (03/08/14)  BLOCKED SHOTS  9  at Arizona State (02-14-14)  8  vs DREXEL (11/27/13)  TURNOVERS  21  vs Gonzaga (3/23/14)  18  ARIZONA STATE (1/16/14)  18  at USC (01/12/14)  NORTHERN ARIZONA (12/23/13)  FOULS  FOULS  CAL POLY (11/8/13)		.875	(7-8)	at USC (01/12/14)
ASSISTS  16  vs UCLA (03-15-14)  16  at California (2/1/14)  16  at UCLA (01/09/14)  STEALS  12  at UCLA (01/09/14)  9  at Oregon (03/08/14)  BLOCKED SHOTS  9  at Arizona State (02-14-14)  8  vs DREXEL (11/27/13)  TURNOVERS  21  vs Gonzaga (3/23/14)  18  ARIZONA STATE (1/16/14)  18  at USC (01/12/14)  NORTHERN ARIZONA (12/23/13)  FOULS  FOULS  CAL POLY (11/8/13)	REBOUNDS	43		at Oregon State (3/5/14)
16 at California (2/1/14) 16 at UCLA (01/09/14)  STEALS 12 at UCLA (01/09/14) 9 at Oregon (03/08/14)  BLOCKED SHOTS 9 at Arizona State (02-14-14) 8 vs DREXEL (11/27/13)  TURNOVERS 21 vs Gonzaga (3/23/14) 18 ARIZONA STATE (1/16/14) 18 at USC (01/12/14) 18 NORTHERN ARIZONA (12/23/13)  FOULS 16 CAL POLY (11/8/13)		40		OREGON (2/6/14)
16       at UCLA (01/09/14)         STEALS       12       at UCLA (01/09/14)         9       at Oregon (03/08/14)         BLOCKED SHOTS       9       at Arizona State (02-14-14)         8       vs DREXEL (11/27/13)         TURNOVERS       21       vs Gonzaga (3/23/14)         18       ARIZONA STATE (1/16/14)         18       at USC (01/12/14)         NORTHERN ARIZONA (12/23/13)         FOULS       26       CAL POLY (11/8/13)	ASSISTS	16		vs UCLA (03-15-14)
STEALS       12       at UCLA (01/09/14)         9       at Oregon (03/08/14)         BLOCKED SHOTS       9       at Arizona State (02-14-14)         8       vs DREXEL (11/27/13)         TURNOVERS       21       vs Gonzaga (3/23/14)         18       ARIZONA STATE (1/16/14)         18       at USC (01/12/14)         NORTHERN ARIZONA (12/23/13)         FOULS       26		16		at California (2/1/14)
9 at Oregon (03/08/14)  BLOCKED SHOTS 9 at Arizona State (02-14-14)  8 vs DREXEL (11/27/13)  TURNOVERS 21 vs Gonzaga (3/23/14)  18 ARIZONA STATE (1/16/14)  18 at USC (01/12/14)  18 NORTHERN ARIZONA (12/23/13)  FOULS 26 CAL POLY (11/8/13)		16		at UCLA (01/09/14)
BLOCKED SHOTS  9	STEALS	12		at UCLA (01/09/14)
8 vs DREXEL (11/27/13) TURNOVERS 21 vs Gonzaga (3/23/14) 18 ARIZONA STATE (1/16/14) 18 at USC (01/12/14) 18 NORTHERN ARIZONA (12/23/13) FOULS 26 CAL POLY (11/8/13)		9		at Oregon (03/08/14)
TURNOVERS  21 vs Gonzaga (3/23/14)  18 ARIZONA STATE (1/16/14)  18 at USC (01/12/14)  18 NORTHERN ARIZONA (12/23/13)  FOULS  26 CAL POLY (11/8/13)	BLOCKED SHOTS	9		at Arizona State (02-14-14)
18 ARIZONA STATE (1/16/14) 18 at USC (01/12/14) 18 NORTHERN ARIZONA (12/23/13) FOULS 26 CAL POLY (11/8/13)		_		vs DREXEL (11/27/13)
18 at USC (01/12/14) 18 NORTHERN ARIZONA (12/23/13) FOULS 26 CAL POLY (11/8/13)	TURNOVERS	21		vs Gonzaga (3/23/14)
18 NORTHERN ARIZONA (12/23/13) FOULS 26 CAL POLY (11/8/13)		18		ARIZONA STATE (1/16/14)
FOULS 26 CAL POLY (11/8/13)				
( )				
25 SOUTHERN (12/19/13)	FOULS			\
		25		SOUTHERN (12/19/13)

# 2013-14 Arizona Basketball Arizona High/Low Analysis (as of Mar 29, 2014) All games

# **Arizona - GAME LOWS**

POINTS	57		at Oregon (03/08/14)
	58		at California (2/1/14)
	60		WASHINGTON STATE (1/2/14)
	60		at Stanford (1/29/14)
	63		UNLV (12/7/13)
	63		vs Colorado (03-14-14)
	63		vs Wisconsin (3/29/14)
FIELD GOALS MADE	18		at Stanford (1/29/14)
	20		vs DREXEL (11/27/13)
	20		WASHINGTON STATE (1/2/14)
	20		at California (2/1/14)
FIELD GOAL ATTEMPTS	42		CAL POLY (11/8/13)
	45		WASHINGTON STATE (1/2/14)
FIELD GOAL PERCENTAGE	.323	(20-62)	at California (2/1/14)
	.359	(23-64)	at Arizona State (02-14-14)
3 PT FIELD GOALS MADE	2	` '	WASHINGTON (1/4/14)
	2		at California (2/1/14)
	2		at Oregon (03/08/14)
3 PT FG ATTEMPTS	9		WASHINGTON (1/4/14)
	10		NEW MEXICO STATE (12/11/13)
	10		at Michigan (12/14/13)
3 PT FG PERCENTAGE	.182	(2-11)	at California (2/1/14)
	.182	(2-11)	at Oregon (03/08/14)
FREE THROWS MADE	4		UNLV (12/7/13)
	6		vs UCLA (03-15-14)
FREE THROW ATTEMPTS	8		UNLV (12/7/13)
	14		COLORADO (1/23/14)
	14		vs Utah (03-13-14)
FREE THROW PERCENTAGE	.375	(6-16)	vs UCLA (03-15-14)
	.500	(4-8)	UNLV (12/7/13)
REBOUNDS	28		vs Gonzaga (3/23/14)
	29		vs San Diego State (3/27/14)
ASSISTS	8		vs DREXEL (11/27/13)
	8		vs Wisconsin (3/29/14)
STEALS	2		vs DREXEL (11/27/13)
	2		vs San Diego State (3/27/14)
	2		vs Wisconsin (3/29/14)
BLOCKED SHOTS	1		UNLV (12/7/13)
	1		OREGON STATE (2/9/14)
TURNOVERS	5		FAIRLEIGH DICKINSON (11/18/13)
	5		NORTHERN ARIZONA (12/23/13)
FOULS	10		NORTHERN ARIZONA (12/23/13)
	12		vs DREXEL (11/27/13)
	12		UNLV (12/7/13)

# 2013-14 Arizona Basketball Arizona High/Low Analysis (as of Mar 29, 2014) All games

# Opponent - GAME LOWS

DONITO			N/ACHINICTON CTATE (4/C/L4)
POINTS	25		WASHINGTON STATE (1/2/14)
	39		vs Utah (03-13-14)
	43		SOUTHERN (12/19/13)
	43		vs Colorado (03-14-14)
FIFI D COAL O MADE	44		NORTHERN ARIZONA (12/23/13)
FIELD GOALS MADE	9		WASHINGTON STATE (1/2/14)
FIELD COAL ATTEMPTO	12		vs Utah (03-13-14)
FIELD GOAL ATTEMPTS	44		NORTHERN ARIZONA (12/23/13)
FIELD COAL DEDOCAITAGE	45	(0.45)	WASHINGTON STATE (1/2/14)
FIELD GOAL PERCENTAGE	.200	(9-45)	WASHINGTON STATE (1/2/14)
2 DT FIELD COALC MADE	.255	(12-47)	vs Utah (03-13-14)
3 PT FIELD GOALS MADE	1		TEXAS TECH (12/3/13)
	2 2		RHODE ISLAND (11/19/13)
			NEW MEXICO STATE (12/11/13) WASHINGTON STATE (1/2/14)
	2 2		· · · ·
	2		WASHINGTON (1/4/14) at USC (01/12/14)
	2		at Colorado (02/22/14)
	2		vs Utah (03-13-14)
3 PT FG ATTEMPTS	8		at California (2/1/14)
3 FT FG ATTEMFTS	8		vs Colorado (03-14-14)
3 PT FG PERCENTAGE	.091	(1-11)	TEXAS TECH (12/3/13)
3 FT FG FENCENTAGE	.167	(2-12)	RHODE ISLAND (11/19/13)
	.167	(2-12)	WASHINGTON STATE (1/2/14)
	.167	(2-12)	WASHINGTON 31ATE (1/2/14) WASHINGTON (1/4/14)
FREE THROWS MADE	.107	(2-12)	SOUTHERN (12/19/13)
THEE THROWS WADE	5		vs DREXEL (11/27/13)
	5		WASHINGTON STATE (1/2/14)
FREE THROW ATTEMPTS	7		vs DREXEL (11/27/13)
THEE THROW ATTEMN 13	8		at USC (01/12/14)
	8		at California (2/1/14)
FREE THROW PERCENTAGE	.267	(4-15)	SOUTHERN (12/19/13)
THEE THROW I ENGLISTAGE	.385	(5-13)	WASHINGTON STATE (1/2/14)
REBOUNDS	22	(5-15)	NEW MEXICO STATE (12/11/13)
TIEDOGNOG	23		TEXAS TECH (12/3/13)
ASSISTS	4		NORTHERN ARIZONA (12/23/13)
7001010	4		vs San Diego State (3/27/14)
STEALS	1		at Stanford (1/29/14)
OTEALO	2		SOUTHERN (12/19/13)
	2		NORTHERN ARIZONA (12/23/13)
	2		COLORADO (1/23/14)
	2		vs San Diego State (3/27/14)
BLOCKED SHOTS	0		CAL POLY (11/8/13)
DECORED CITO 10	0		OREGON (2/6/14)
	0		vs Wisconsin (3/29/14)
TURNOVERS	5		vs DREXEL (11/27/13)
. 0 0 12110	7		at Stanford (1/29/14)
FOULS	13		UNLV (12/7/13)
. 5 5 5 5	13		at Colorado (02/22/14)
	13		vs UCLA (03-15-14)
	10		10 002/1 (00 10 11)