

GAME RELEASE

CLEVELAND BROWNS AT JACKSONVILLE JAGUARS

SEPTEMBER 15, 2024 • 1:00 PM

CLEVELAND BROWNS WEEKLY GAME RELEASE

SUNDAY, SEPTEMBER 15, 2024 | 1 PM ET | EVERBANK STADIUM | JACKSONVILLE, FL



2024 SCHEDULE

REGULAR SEASON (0-1)			
1	Sep. 8	DALLAS COWBOYS	L 17-33
2	Sep. 15	at Jacksonville Jaguars	1 PM/CBS
3	Sep. 22	NEW YORK GIANTS	1 PM/FOX
4	Sep. 29	at Las Vegas Raiders	4:25 PM/CBS
5	Oct. 6	at Washington Commande	rs 1 PM/FOX
6	Oct. 13	at Philadelphia Eagles	1 PM/FOX
7	Oct. 20	CINCINNATI BENGALS	1 PM/CBS
8	Oct. 27	BALTIMORE RAVENS	1 PM/CBS
9	Nov. 3	LOS ANGELES CHARGERS	1 PM/CBS
10		BYE WEEK	
11	Nov. 17	at New Orleans Saints	1 PM/FOX
12	Nov. 21	PITTSBURGH STEELERS	8:15 PM/Prime Video
13	Dec. 2	at Denver Broncos	8:15 PM/ESPN
14	Dec. 8	at Pittsburgh Steelers	1 PM/CBS
15	Dec. 15	KANSAS CITY CHIEFS	1 PM/CBS
16	Dec. 19	at Cincinnati Bengals	8:15 PM/Prime Video
17	Dec. 29	MIAMI DOLPHINS	8:20 PM/NBC
18	TBD	at Baltimore Ravens	TBD

BROWNS COMMUNICATIONS STAFF

PETER JOHN-BAPTISTE, CHIEF COMMUNICATIONS OFFICER pjohnbaptiste@haslamsports.com, (440) 891-5015

DAN MURPHY, DIRECTOR, FOOTBALL COMMUNICATIONS dmurphy@clevelandbrowns.com, (440) 824-3659

JORDYN WHITE, DIRECTOR, COMMUNITY & CORPORATE COMMUNICATIONS jwhite@clevelandbrowns.com, (440) 824-6175

> DOMINIQUE PAGE, MANAGER, COMMUNICATIONS dpage@clevelandbrowns.com, (440) 891-5025

VICTORIA GUERRA, COORDINATOR, COMMUNICATIONS vguerra@clevelandbrowns.com, (817) 905-7330

COLLIN THOMAS, INTERN, COMMUNICATIONS cthomas@clevelandbrowns.com, (772) 233-8510

LIANNE RODRIGUEZ, FELLOW, COMMUNICATIONS

Irodriguez@haslamsports.com, (817) 367-6826

WEEK 2 AT JACKSONVILLE

The Browns travel to Jacksonville to face the Jaguars at 1:00 p.m. on Sunday, Sept. 15. The teams met last season with the Browns claiming a 31-27 victory. The last time the clubs met in Jacksonville the Browns earned a 27-25 win.

BROADCAST INFORMATION

TELEVISION: CBS

Play-by-Play: Chris Lewis Analyst: Jason McCourty Sideline Reporters: Amanda Guerra

UNIVERSITY HOSPITALS CLEVELAND BROWNS RADIO NETWORK

92.3 The Fan (WKRK-FM), 850 ESPN Cleveland & WNCX (98.5 FM)

Play-by-Play: Andrew Siciliano Analyst: Nathan Zegura Sideline Reporter: Je'Rod Cherry

<u>SIRIUSXM</u>

103 or 385

UPCOMING MEDIA SCHEDULE

WEDNESDAY, SEPTEMBER 11

12 p.m. - Kevin Stefanski available 12:45 p.m. - Open locker room 2:05 p.m. - Practice*

THURSDAY, SEPTEMBER 12

10:45 a.m. - Bubba Ventrone available 11:00 a.m. - Ken Dorsey available 12:00 p.m. - Open locker room 1:10 p.m. - Jim Schwartz available 1:35 p.m. - Practice*

FRIDAY, SEPTEMBER 13

10:30 a.m. (approximately) - Cornerbacks coach Brandon Lynch and tight ends coach Tommy Rees and available 12:00 p.m. - Practice* After practice - Kevin Stefanski and open locker room

SATURDAY, SEPTEMBER 14

No scheduled availability

SUNDAY, SEPTEMBER 15

1:00 p.m. - Cleveland Browns at Jacksonville Jaguars

*Regular Season Practice Access

NOTABLE STORYLINES

• The Browns dropped their season opener, 33-17, to Dallas. DE Myles Garrett, DE Za'Darius Smith and DT Dalvin Tomlinson each recorded sacks, while CB Denzel Ward recorded three passes defensed. WR Jerry Jeudy recorded his first touchdown as a Brown after hauling in a 6-yard touchdown and RB Jerome Ford also reached the end zone.

• The Browns finished the 2023 season with an 11-6 record and a trip to the postseason. The 11 regular season wins tied for the second-most in team history, trailing only the 1986 team's 12. Head coach Kevin Stefanski (2020 and 2023) joined Pro Football Hall of Famer Paul Brown (1951 and 1953) as the only coaches in team history to record multiple seasons with at least 11 regular season wins.

• In 2023, the Browns claimed several on-field awards, including Kevin Stefanski winning NFL Coach of the Year, DE Myles Garrett was named the Defensive Player of the Year, QB Joe Flacco won NFL Comeback Player of the Year and Defensive Coordinator Jim Schwartz was named NFL Assistant Coach of the Year. The Browns also had seven players (G Joel Bitonio, WR Amari Cooper, Garrett, TE David Njoku, LB Jeremiah Owusu-Koramoah, G Wyatt Teller and CB Denzel Ward) selected to the Pro Bowl, the team's most since 1988.

• Last season, the Browns led the NFL in several categories including total defense (270.2 yards per game), passing defense (164.7 yards per game), third down percentage (67-of-230 for 29.1 percent) and first downs allowed (253). The team's 270.2 net yards allowed per game were the fewest allowed in the NFL since the 2014 Seahawks (267.1) and the fewest allowed by a Browns team since 1957. The Browns set a franchise record for sacks in a season with 48. Cleveland also led the league by forcing 112 punts, the third-most forced by an NFL team since 1970.

• DE Myles Garrett was named to the A.P. All-Pro Team for the fifth time in his career and third time as a first-team honoree. He led the Browns and finished tied for seventh in the NFL with 14 sacks. His 14 sacks tied for third-most by a Brown in a season. Garrett is the only NFL player to record at least 14 sacks in each of the past three seasons (2021-23) and the only player to record at least 10 sacks in each of the past six seasons (2018-23). Garrett is the Browns all-time sack leader with 88.5.

• TE David Njoku led the team with 81 receptions last season, the fifth-most by a Browns tight end in a season and tied for the eighth-most by any Browns player. He also led the team with a career-high six receiving touchdowns, the most by a Browns tight end since Gary Barnidge recorded nine in 2015. Among all NFL tight ends last season Njoku ranked tied for second with six receiving touchdowns, tied for fifth with 81 receptions and sixth with 882 receiving yards. • In 2023, WR Amari Cooper led the Browns with 1,250 receiving yards, the third-most by a Brown in a season. In addition to his 1,160 receiving yards in 2022 last season, Cooper became the first Browns player to record back-to-back 1,000-yard receiving seasons.

• K Dustin Hopkins converted 33 of 36 field goals last season, including four game-winners. His 33 made field goals were the most by a Brown in a season and his eight 50-plus yards field goals were also a team record. He finished second to Jim Brown (126 in 1965) for the most points scored by a Brown in a season with 123. Hopkins set an NFL record with at least one 50-plus yard field goal in five consecutive games. He inked a three-year contract extension in July.

• CB Martin Emerson Jr. led the team with four interceptions and tied for the team lead with 14 passes defensed. He ranks tied for fifth in the NFL with 29 passes defensed since 2022.

• LB Jeremiah Owusu-Koramoah led the Browns with 98 tackles, while adding 3.5 sacks, six passes defensed and one forced fumble. He finished fourth in the NFL with 20 tackles-for-a-loss during the regular season and added four more during the club's postseason game at Houston. Owusu-Koramoah inked a three-year extension with the club in August.

BROWNS ONLINE MEDIA CENTER

The Browns PR staff invites media members to utilize the Browns Media Center available at **browns.1rmg.com**.

The online media center is updated daily and includes information to better assist media cover the team. All information is available to view, download and print on the site and is available via desktop or mobile platform.

If you have any questions, please contact a member of the Browns PR staff.

BROWNS IN THE COMMUNITY

BROWNS GIVE BACK

The Browns have a unified and focused philanthropic mission with "Browns Give Back" that extends throughoout Northeast Ohio. Led by Dee and Jimmy Haslam, Whitney and JW Johnson, COO David Jenkins, EVP/GM Andrew Berry and Head Coach Kevin Stefanski, the entire Browns organization - coaches, players and front office members - are dedicated to creating meaningful impact in the communities in which we live and work by investing their time and resources under the Browns Give Back platform.

The target of these endeavors devotes to three focus areas: EDUCATION, YOUTH FOOTBALL and SOCIAL JUSTICE.

SANCTION GIRLS HS FLAG FOOTBALL IN OHIO

Since 2021, the Browns have worked with Northeast Ohio Flag Football to elevate girls flag football to promote equality in high school sports. Over the past four seasons, the number of Northeast Ohio high schools with teams has grown from two to 51. The Browns are focused on pushing girls high school flag football to become a sanctioned varsity sport under the Ohio High School Athletic Association.







The Stay in the Game! Attendance Network works to campaign, connect and convene with experts and supporters to dramatically improve attendance for Ohio students. The Network was launched in 2019 by the Cleveland Browns Foundation, Ohio Department of Education and Workforce and Harvard's Proving Ground, and is now managed by Battelle. For the 2024-25 school year, the Network will partner with **100+ school districts** to positively impact the lives of **400k+ students**.

BACK-TO-SCHOOL!

Browns G Joel Bitonio hosted his annual back-to-school bash at Brook Park Elementary School on September 3, providing an entire 3rd-grade class (160 students) with backpacks and school supplies to start the year. Students also participated in football games and activity stations during the event.





THE HEAD COACHES

BROWNS HEAD COACH KEVIN STEFANSKI



Head Coach Kevin Stefanski became the 18th full-time head coach in franchise history on January 13, 2020. In Stefanski's five years, the Browns are 37-31 (.544), the highest winning percentage for the club over a five-year stretch since 1986-89. The two-time Associated Press NFL Coach of the Year led the Browns to two postseason appearances and two 11-win

season becoming the second coach in club history to record multiple seasons with at least 11 regular season wins (Paul Brown, 1951 and 1953). In his first season, he led the club to their first playoff appearance since 2002 and first playoff victory in 26 years, earning him his first AP Coach of the Year. Prior to Cleveland, Stefanski spent 14 seasons with the Minnesota Vikings in various roles. Stefanski joined the Vikings in 2006 as an assistant to the head coach, assistant quarterbacks coach (2009-13), tight ends (2014-15) and lone season (2016) coaching running backs. From 2017-18, he coached the quarterbacks and added the role of interim offensive coordinator for the final three games in 2018 before being named the team's offensive coordinator in 2019. Stefanski played defensive back at University of Pennsylvania.

COACHES COMPARISON				
Kevin Stefans	ki	Doug Pederson		
37-31 (.544)	Record as Head Coach	60-54-1 (.526)		
37-31 (.544)	Record with Current Team	18-17 (.514)		
0-1 (.000)	2024 Overall Record	0-1 (.000)		
5th	Years as Head Coach with Tea	m 3rd		
5th	Years as Head Coach in NFL	8th		
19th	Years in NFL	15th		

JAGUARS HEAD COACH DOUG PEDERSON



Doug Pederson was appointed the ninth head coach of the Jaguars franchise on Feb. 4, 2022. He began his NFL coaching career with the Eagles serving as an Offensive Quality Control Assistant from 2009-10 before being promoted to QBs coach (2011-12). Pederson spent time as part of the Chiefs from 2013-15 (OC) before returning to the Eagles as their Head Coach

from 2016-20. During his tenure with Philadelphia, he led them to a 60-53-1 record in five years, winning Super Bowl LII in 2017. Pederson played football at the University of Louisiana-Monroe (1987-90). He signed as an undrafted free agent by the Miami Dolphins in 1991. He spent time as a Quarterback in Miami (1991, 1992-94, 1995), Carolina (1995), Green Bay (1995-98, 2001-04), Philadelphia (1999) and Cleveland (2000).

WEEK 2 AFC NORTH SCHEDULE

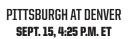












CINCINNATI AT KANSAS CITY SEPT. 15. 4:25 P.M. ET





A LOOK AT THE NEXT GAME

NEW YORK VS. CLEVELAND SEPT. 22. 1 P.M. ET



For the first time since 2020, the Browns and Giants are set to faceoff in Cleveland for Week 3 of the regular preseason. Four years ago, Cleveland came out on top with a 20-6 victory. The Browns hold a 27-21-2 all-time record in the regular season over the Giants.



LOS ANGELES CHARGERS **VS PITTSBURGH** SEPT. 22, 1 P.M. ET



BALTIMORE AT DALLAS SEPT. 22, 4:25 P.M. ET





WASHINGTON VS. CINCINNAT SEPT. 22, 4:25 P.M. ET



SERIES HISTORY

GAME RESULTS VS. JACKSONVILLE			
Team	Date	Result	Score
Jacksonville Jaguars	10/22/1995	L	15-23
at Jacksonville Jaguars	12/24/1995	L	21-24
at Jacksonville Jaguars	10/17/1999	L	7-24
Jacksonville Jaguars	12/19/1999	L	14-24
Jacksonville Jaguars	9/3/2000	L	7-27
at Jacksonville Jaguars	12/3/2000	L	0-48
at Jacksonville Jaguars	9/30/2001	W	23-14
Jacksonville Jaguars	12/16/2001	L	10-15
at Jacksonville Jaguars	12/8/2002	W	21-20
Jacksonville Jaguars	12/4/2005	L	14-20
at Jacksonville Jaguars	10/26/2008	W	23-17
Jacksonville Jaguars	1/3/2010	W	23-17
at Jacksonville Jaguars	11/21/2010	L	20-24
Jacksonville Jaguars	11/20/2011	W	14-10
Jacksonville Jaguars	12/1/2013	L	28-32
at Jacksonville Jaguars	10/19/2014	L	6-24
Jacksonville Jaguars	11/19/2017	L	7-19
at Jacksonville Jaguars	11/29/2020	W	27-25
Jacksonville Jaguars	12/10/2023	W	31-27
All-Time Regular Seaso	n Totals	7-12	.368
Home		3-7	.300
Away		4-5	.444



17.00 (T24)	Points PG	17.00 (T24)
230.0 (28)	Total YPG	267.0 (22)
93.0 (22)	Rushing YPG	128.0 (15)
137.0 (25)	Passing YPG	139.0 (25)
33.0 (28)	Points APG	20.0 (T12)
265.0 (9)	Total Defensive YPG	400.0 (27)
102.0 (13)	Rushing Defensive YPG	81.0(7)
163.0 (15)	Passing Defensive YPG	319.0 (32)
-2 (T22)	Turnover Ratio	-1 (T22)
- (,		- (,

THE LAST TIME VS. JACKSONVILLE

			Hunt	BROWNS JACKSONVIL Dec. 10, 20 ington Bank Field,	L E 27 23		
TEAM Clevela Jacksoi		le	1 7 0	2 7 7	3 7 7	4 10 13	F 31 27
SCORIN Team	SCORING SUMMAR Team o time f						
Browns	1	11:39	David Njo	ku 34 yd pass from Joe	e Flacco (Dustin Hoj	okins kick). (6-75;	3:21)
Browns	2	13:40	David Njo	ku 30 yd pass from Joe	e Flacco (Dustin Ho	pkins kick). (4-72;	1:25)
Jaguars	2	6:14	Evan Engram 10 yd pass from Trevor Lawrence (Brandon McManus kick). (2-12; 0:39)				
Browns	3	9:39	Kareem Hunt 4 yd run (Dustin Hopkins kick). (7-22; 4:25)				
Jaguars	3	4:59	Travis Etienne Jr. 1 yd run (Brandon McManus kick). (6-25; 2:27)				
Browns	4	12:34	David Bell 41 yd pass from Joe Flacco (Dustin Hopkins kick). (4-48; 1:36)				
Jaguars	4	8:52	Parker Washington 19 yd pass from Trevor Lawrence (Brandon McManus kick). (975; 3:42)				
Browne	Ц	3.10	Dustin Honkins 55 vd FG (4-0: 0:20)				


Browns 4 3:10 Dustin Hopkins 55 yd FG. (4-0; 0:20)

Jaguars 4 1:33 Evan Engram 2 yd pass from Trevor Lawrence (9-75; 1:37)

TEAM STATISTICS	CLE	JAX
FIRST DOWNS:	16	20
TIME OF POSSESSION:	31:49	28:11
TOTAL NET YARDS: (RU/PA):	389 (82/307)	293 (58/235)
SACKS/YARDS	1-4	4-22
PUNTS/AVERAGE:	8-412	7-321
PENALTIES/YARDS:	3-11	1-11
FUMBLES/LOST:	2-2	1-1

INDIVIDUAL STATISTICS

PASSING: CLE: J. Flacco 26-45-311 (3 TD, 1 INT); JAX: T. Lawrence 28-50-257 (3 TD, 3 INT)
 RUSHING: CLE: J. Ford 12-51, K. Hunt 10-27, D. Thompson-Robinson 1-5 (TD), P. Strong Jr. 1-0;
 JAX: T. Etienne Jr. 14-35 (TD), D. Johnson 3-12, T. Lawrence 3-11.
 RECEIVING: CLE: A. Cooper 7-77, D. Njoku 6-91 (2 TD), J. Ford 5-31, E. Moore 3-42, C. Tillman 2-23, D. Bell 1-41 (TD), K. Hunt 1-3, J. Akins 1-3; JAX: E. Engram 11-95 (2 TD), Z. Jones 5-29, C. Ridley 4-53, T. Etienne Jr. 4-37, P. Washington 2-27 (TD), D. Johnson (2-16).



A LOOK AT THIS WEEK'S GAME

STANDOUT PERFORMANCES VS. JACKSONVILLE

DAVID NJOKU Dec. 10, 2023 vs. Jax 6 receptions 91 yards 15.2 avg. 2 touchdowns






OGBO OKORONKWO Career vs. Jax (3-1) 8 tackles 2.0 sacks 8 sack yards

1 pass defensed

DESHAUN WATSON Career vs. Jax (6-1) 131-of-206 1,475 passing yards 9 touchdowns 93.4 passer rating





DUSTIN HOPKINS Career vs. Jax (2-1)

5/5 FG 6/6 XP 1 game winning FG Dec. 16., 2018 at Jax.

AMARI COOPER Career vs. Jax (2-0)

11 receptions 106 receiving yards 9.6 avg.





JORDAN HICKS Career vs. Jax (2-0) 16 tackles 9 assists 2.5 sacks 1 forced fumble

NOTABLE CONNECTIONS

COLLEGE CON	NNECTIONS	FORMER	R NFL TEAN	ЛМАТ
CLE WR Amari Cooper (2012-14) CLE RB Jerome Ford (2018-19) WR Jerry Jeudy (2017-19) DT Dalvin Tomlinson (2013-16) T Jedrick Wills Jr. (2017-19)	JAX OL Cam Robinson (2014-16) JAX QB Mac Jones (2017-20)	CLE G Wyatt Davis (2022) CLE LB Jordan Hicks (2020-21) CLE P Corey Bojorquez (2018-20) RB Nyheim Hines (2022-23) DE Quinton Jefferson (2020)		al Xal
CLE LB Mohamoud Diabate (2019-21)	JAX LB Ventrell Miller (2018-22)	CLE DT Shelby Harris (2017-21) CLE WR Jerry Jeudy (2020-23)		J
CLE G Michael Dunn (2013-16) CLE DT Quinton Jefferson (2012-15)	JAX S Darnell Savage (2015-18)	CLE P Corey Bojorquez (2021) DE Za'Darius Smith (2019-21)		JAX
	JAX CB De'Antre Prince (2019-23)	CLE LB Jordan Hicks (2022-23) CLE DE Za'Darius Smith (2022) CLE DT Dalvin Tomlinson (2021-22)		JAX
CLE DE Isaiah McGuire (2019-22)	JAX OL Javon Foster (2018-23) JAX DT DaVon Hamilton (2015-19)	CLE RB Pierre Strong (2022)		
CB Denzel Ward (2015-17)	JAX TE Luke Farrell (2016-20)	CLE DT Dalvin Tomlinson (2017-2020)	ny	
CLE RB D'Onta Foreman (2014-16)	JAX WR Devin Duvernay (2016-19)	CLE LB Jordan Hicks (2015-18) CLE S Rodney McLeod (2016-21)	and the	J
CLE DE Myles Garrett (2014-16)	JAX WR Christian Kirk (2015-17)	CLE DT Maurice Hurst (2021-22)	(JA
CLE TE Jordan Akins (2014-17)	JAX WR Gabe Davis (2017-19)	CLE QB Jameis Winston (2015-19)	No.	JAX DT
		CLE K Dustin Hopkins (2015-21)	W	JAX

FORMER BROWNS

 Jaquars Assistant Wide Receivers Coach/Pass Game Specialist Tyler Tettleton was an offensive quality control coach for the Browns during the 2019 season.

· Jaguars Defensive Line Coach Jeremy Garrett (2020-21) was an assistant defensive line coach for the Browns.

· Jaguars Head Coach Doug Pederson started eight games for the Browns at quarterback during the 2000 season.

· Jaguars RB D'Ernest Johnson spent four seasons with the Browns (2019-22).

NORTHEAST OHIO TIES

· Jaguars TE Luke Farrell is from Perry.

· Jaguars C Luke Fortner is from Cleveland.

PLAYER CONNECTIONS

· Jaguars Assistant Offensive Line Coach Greg Austin was the offensive line coach at UCF (2016-17) during Browns TE Jordan Akins (2014-17) time with the Knights.

· Jaguars Assistant Quarterbacks Coach Andew Breiner (2018-19) was the passing game coordinator and guarterbacks coach while Browns CB Martin Emerson Jr. (2019-21) and LB Nathaniel Watson (2018-23) were at Mississippi State.

· Jaguars Running Backs Coach Jerry Mack coached running backs (2021-23) at Tennessee in two of Browns WR Cedric Tillman's five seasons (2018-22) with the Volunteers.

· Browns Safeties Coach Ephraim Banda was a defensive assistant in 2015 at Mississippi State during Jaguars P Logan Cooke's sophomore year.

TES

LE G Wyatt Davis (2022) CLE LB Jordan Hicks (2020-21) CLE P Corey Bojorquez (2018-20) RB Nyheim Hines (2022-23) DE Quinton Jefferson (2020)		JAX WR Christian Kirk (2018-21) JAX DT Jermiah Ledbetter (2021) JAX OL Mitch Morse (2019-23) CLE WR Gabe Davis (2020-23)
CLE DT Shelby Harris (2017-21) CLE WR Jerry Jeudy (2020-23)		JAX CB Ronald Darby (2021-22)
'LE P Corey Bojorquez (2021) IE Za'Darius Smith (2019-21)		JAX WR Darnell Savage (2019-23) JAX OL Cole Van Lanen (2021)
LE LB Jordan Hicks (2022-23) LE DE Za'Darius Smith (2022) LE DT Dalvin Tomlinson (2021-22)		JAX OL Ezra Cleveland (2020-23) JAX DT Esezi Otomewo (2022)
LE RB Pierre Strong (2022)		JAX QB Mac Jones (2021-23)
LE DT Dalvin Tomlinson (2017-2020)	ny	JAX TE Evan Engram (2017-21)
LE LB Jordan Hicks (2015-18) LE S Rodney McLeod (2016-21)	and the	JAX CB Ronald Darby (2017-19)
CLE DT Maurice Hurst (2021-22)	F	JAX DE Arik Armstead (2015-23)
LE QB Jameis Winston (2015-19)	N	JAX DT Jeremiah Ledbetter (2018-19)
CLE K Dustin Hopkins (2015-21)	W	JAX OL Brandon Scherff (2015-21) JAX CB Ronald Darby (2020)

FORMER JAGUARS

· Browns Senior Offensive Assistant Bill Musgrave was the Jaguars' offensive coordinator and quarterbacks coach during the 2003 and 2004 seasons.

• Browns LS Charley Hughlett spent the 2014 training camp with the Jaguars.

• Browns **G Michael Dunn** spent time on the Jaguars' practice squad in 2018.

FLORIDA TIES

· Browns LB Devin Bush (Pembroke Pines), WR Amari Cooper (Miami), CB Martin Emerson Jr. (Pensacola), RB Jerome Ford (Tampa), CB Myles Harden (Miami Gardens), LS Charley Hughlett (Tampa), WR Jerry Jeudy (Deerfield Beach) and WR Elijah Moore (Fort Lauderdale) are from Florida.

COACHING CONNECTIONS

· Browns Running Backs Coach Duce Staley (2010-20), Assistant Offensive Line Coach Roy Istvan (2019-23) and Defensive Coordinator Jim Schwartz (2016-20) coached under current Jaguars Head Coach Doug Pederson (2016-20) while at the Philadelphia Eagles and won Super Bowl LII in 2018.

· Browns Offensive Coordinator Ken Dorsey (2019-23) and Defensive Line Coach Jacques Cesaire (2020-21) coached for the Buffalo Bills alongside Jaguars Special Teams Coordinator Heath Farwell (2019-21) and Wide Receivers Coach Chad Hall (2019-22).

· Browns Assistant Head Coach/Special Teams Coordinator Bubba Ventrone coached alongside Jaguars Offensive Coordinator Press Taylor for the Indianapolis Colts in 2021.

WEEK 2 AT JACKSONVILLE

PROBABLE STARTERS

OFFENSIVE STARTERS

WR AMARI COOPER

Selected to five Pro Bowls... Surpassed the 1,000-yard receiving benchmark seven times in career, including 2022-23 to become the first Browns player to record back-to-back 1,000-yard receiving seasons...First round pick by the Raiders in 2015 and acquired by the Browns via trade from the Cowboys in 2022.

LT JEDRICK WILLS JR.

Started all 17 games in 2022 and eight in 2023 before a knee injury ended his season... First round pick by the Browns in 2020.

LG JOEL BITONIO

Longest tenured Brown...Selected to six Pro Bowls, tied for the fourth-most in team history, trailing only Pro Football Hall of Famers Joe Thomas (10), Jim Brown (9) and Lou Groza (9)... Five-time All-Pro honoree... Second round pick in 2014.

C ETHAN POCIC

Signed with the Browns as an unrestricted free agent in 2022... Originally a second-round pick by Seattle in 2017.

RG WYATT TELLER

Three-time Pro Bowl selection and two-time All-Pro honoree... Selected by Buffalo in the fifth round in 2018 and traded to the Browns in 2019.

RT JACK CONKLIN

Two-time first team All-Pro selection... Originally selected by Tennessee in the first round of the 2016 draft and joined the Browns as an unrestricted free agent in 2020.

TE DAVID NJOKU

Earned first career Pro Bowl nod in 2023... Second in Browns history for touchdown catches and receptions by a tight end, trailing only Pro Football Hall of Famer Ozzie Newsome... First round pick by the Browns in 2017.

QB deshaun watson

Entered 2023 third all-time in NFL history with a 100.8 career QB rating... Three-time Pro Bowler... Eclipsed 4,000 yard passing in a season twice during career... First round selection by Houston in 2017 and traded to the Browns in 2022.

RB JEROME FORD

Led the Browns in rushing in 2023... Tied for team lead in 2023 with nine total touchdowns (five receiving and four rushing)... Fifth round pick by the Browns in 2022.

WR ELIJAH MOORE

Set career highs in receptions and receiving yards during first season with the Browns in 2023... Led the Jets in receiving yards as a rookie in 2021... Second round pick by the Jets in 2021 and acquired by the Browns via trade in 2023.

WR JERRY JEUDY

Joined the Browns via trade prior to the 2024 season and inked a three-year extension... Originally a first-round pick by Denver in 2020... Won the 2018 Biletnikoff Award for the most outstanding receiver in college football.

OFFENSIVE KEY RESERVES

TE JORDAN AKINS

Joined the Browns as a unrestricted free agent in 2023... Led all NFL tight ends with an average of 13.4 yards per reception in 2022... Originally a third round pick by the Texans in 2018... Also a third round selection in the 2010 Major League Baseball Draft by the Texas Rangers and played in 321 career minor league games.

RT DAWAND JONES

Fourth round pick in 2023... Started nine games as a rookie and named to the PFWA All-Rookie team.

RB PIERRE STRONG JR.

Appeared in all 17 games with the Browns as a reserve in 2023... Fourth round pick by New England in 2022 and acquired by Cleveland via traded prior to the 2023 season... Led the NCAA Division 1 FCS in rushing with 1,668 yards his senior season.

WR / CEDRIC TILLMAN

Third round pick by the Browns in 2023... Father, Cedric, played WR in the NFL for four seasons.

QB JAMEIS WINSTON

Selected to one Pro Bowl... Amassed more than 5,000 passing yards in 2019... First overall pick by Tampa Bay in 2025 and joined the Brons as an unrestricted free agent in 2024... 2013 Heisman Trophy Winner.

SPECIALISTS

DUSTIN HOPKINS

K

Browns single season record holder with 33 made field goals in 2023... Inked three-year extension in July 2024... Set NFL record with at least one 50-plus yard field goal in five consecutive games in 2023... Drafted by the Bills in the sixth round in 2013 and acquired by the Browns via trade prior to the start of the 2023 season.

COREY BOJORQUEZ

Set Browns single-season record with 49.4 average in 2023... Kicks with his left foot but is right-handed... Originally signed by the Patriots as an undrafted free agent in 2018 and joined the Browns as an unrestricted free agent in 2022.

LS CHARLEY HUGHLETT

Second longest tenured member of the team after signing in 2014... Has appeared in the third-most games of any Browns player since 1999.

PROBABLE STARTERS

DEFENSIVE STARTERS

DE MYLES GARRETT

2023 NFL Defensive Player of the Year... Five-time Pro Bowler and five-time All-Pro honoree... Only NFL player to record at least 14 sacks each season from 2021-23 and the only NFL player to record at least 10 sacks each season from 2018-23... Browns career sack leader... First overall pick in 2017.

DT DALVIN TOMLINSON

Joined the Browns as an unrestricted free agent in 2023... Logged more than 100 career regular season games... Second round pick by the Giants in 2017.

DT SHELBY HARRIS

Joined the Browns as a free agent in 2023... Logged more than 100 career regular season games... Seventh round pick by the Raiders in 2014.

DE / ZA'DARIUS SMITH

Three-time Pro Bowl selection... Three career double-digit sack seasons... Fourth round pick by the Ravens in 2015 and acquire by the Browns via trade in 2023.

LB / JEREMIAH OWUSU-KORAMOAH

Earned first career Pro Bowl nod in 2023... Inked three-year extension prior to the start of the 2024 season... Finished fourth in the NFL with 20 tackles-for-a-loss in 2023... Selected by the Browns in the second round in 2021.

LB JORDAN HICKS

Joined the Browns as an unrestricted free agent in 2024... Has recorded at least 100 tackles in each of the past five seasons (2019-23)... Drafted by Philadelphia in the third round in 2015.

LB DEVIN BUSH

Joined the Browns as an unrestricted free agent in 2024... First round draft pick by the Steelers in 2019.

CB DENZEL WARD

Three-time Pro Bowl honoree... First player since 1999 (when passes defensed became an official statistic) to have at least 10 passes defensed and two interceptions in each of his first six seasons... One of two NFL players to record at least two interceptions every season since 2018.

CB GREG NEWSOME II

First round pick by the Browns in 2021... Tied for team lead with a career-high 14 passes defensed in 2023.

CB MARTIN EMERSON JR.

One of three NFL players to record at least 14 passes defensed in 2022 and 2023, joining CB Darius Slay and CB Darius Williams... Led Browns with four interceptions and tied for team lead with 14 passes defended in 2023... Third round pick by the Browns in 2022.

S GRANT DELPIT

S

Inked three-year extension in December 2023...Was leading the Browns in several categories including tackles before suffering a season-ending injury in Week 14 of 2023... Second round pick by the Browns in 2020.

JUAN THORNHILL

Two-time Super Bowl champion... Joined the Browns as an unrestricted free agent in 2023... Second round pick by Kansas City in 2019.

DEFENSIVE KEY RESERVES

DE OGBO OKORONKWO

Joined the Browns as an unrestricted free agent in 2023... Helped the Rams win Super Bowl LVI... Fifth round pick by the Rams in 2018.

DT / MAURICE HURST II

Joined the Browns as a free agent in 2023... Second round pick by the Raiders in 2018.

DT / QUINTON JEFFERSON

Joined the Browns as an unrestricted free agent in 2014... Recorded career-high six sacks with the Jets in 2023... Logged more than 100 career games... Fifth round pick by Seattle in 2016.

DE / ALEX WRIGHT

CB

S

Third round pick by the Browns in 2022... Recorded career-high five sacks in 2023, including at least one in each of the final four games of the season.

CAMERON MITCHELL

Fifth round pick by the Browns in 2023.

RODNEY MCLEOD

Joined the Browns as a free agent in 2023... Logged more than 150 career games... Helped the Eagles win Super Bowl LII... Originally signed by the Rams as an undrafted free agent in 2012.

• The Browns roster has 10 players who have received Pro Bowl honors. G Joel Bitonio earned his sixth-straight Pro Bowl nod in 2023, the most by any current Brown.

BROWNS PRO BOWLERS

R. Construction of the second s	
G Joel Bitonio (6)	2018, 2019, 2020, 2021, 2022, 2023
DE Myles Garrett (5)	2018, 2020, 2021, 2022, 2023
WR Amari Cooper (5)	2015, 2016, 2018, 2019, 2023
CB Denzel Ward (3)	2018, 2021, 2023
QB Deshaun Watson (3)	2018, 2019, 2020
G Wyatt Teller (3)	2021, 2022, 2023
DE Za'Darius Smith (3)	2019, 2020, 2022
TE David Njoku (1)	2023
LB Jeremiah Owusu-Koramoah (1)	2023
QB Jameis Winson (1)	2015



• The current Browns roster has 12 former first round picks including seven top-10 picks.

FORMER FIRST ROUNDERS			
Round (Overall)	Player	Team	Year
1(1)	QB Jameis Winston	Buccaneers	2015
1 (4)	WR Amari Cooper	Raiders	2015
1 (8)	T Jack Conklin	Titans	2016
1 (31)	T Germain Ifedi*	Seahawks	2016
1(1)	DE Myles Garrett	Browns	2017
1 (12)	QB Deshaun Watson	Texans	2017
1 (29)	TE David Njoku	Browns	2017
1 (4)	CB Denzel Ward	Browns	2018
1 (10)	LB Devin Bush	Steelers	2019
1 (10)	T Jedrick Wills Jr.	Browns	2020
1 (15)	WR Jerry Jeudy	Broncos	2020
1 (26)	CB Greg Newsome II	Browns	2021
* on prostigo aquad	-		

* on practice squad

• In 2023, the Browns posted their highest winning percentage of all time at Huntington Bank Field with an 8-1 (.889) record.

Highest winning percentage at Huntington Bank Field

Year	Record	Percent
1. 2023	8-1	.889
2. 2007	7-1	.875
3. 2020	6-2	.750



• In 2023, the Browns tied their second-highest regular season win mark posting 11 wins, just second to 12 wins posted in 1986.

Most Regular Season Wins by a Browns Team

Year	Total
1 .1986	12
2t. 2023	11
2020	11
1994	11
1980	11
1965	11
1953	11
1951	11



TEAM NOTES

DEFENSIVE NOTES

• In 2023, the Browns allowed 4,593 total yards of offense, the lowest mark in the NFL.

2023 NFL Yards Allowed Per Game

Team	Total Yards	Yards Per Game
1. Cleveland Browns	4,593	270.2
2. Kansas City Chiefs	4,926	289.8
3. New York Jets	4,969	292.3

• The Browns allowed 270.2 yards per game in 2023, the single season fewest in the NFL since 2015.

Yards Allowed Per Game Since 2015

Team	Year	Yards Per Game
1. Cleveland Browns	2023	270.2
2. Buffalo Bills	2021	272.8
3. New England Patriots	2019	275.9



• The Browns allowed just 164.7 passing yards per game, the lowest mark in the NFL in 2023.

2023 NFL Passing Yards Allowed Per Game

Team	Total Passing Yards	Yards Per Game
1. Cleveland Browns	2,800	164.7
2. New York Jets	2,861	168.3
3. Carolina Panthers	2,916	171.5



• The Browns allowed a league-low 253 first downs in 2023.

2023 Fewest First Downs Allowed

Team	Total
1. Cleveland Browns	253
2. New York Jets	298
3t. New Orleans Saints	300
3t. Kansas City Chiefs	300

• The Browns defense allowed the lowest third down percentage in the NFL with 29.1 percent in 2023.

2023 Lowest Third Down Percentage

Team	Conversions	Attempts	Pct
1. Cleveland Browns	67	230	29.1
2. Denver Broncos	67	505	33.2
3. Atlanta Falcons	77	228	33.8

• The Browns 112 forced punts were the most allowed since 1967 (Raiders, 111) and the third most all time.

Most Punts Forced in a Season in NFL History

Team	Year	Punts
1. L.A. Raiders	1984	117
2. Baltimore Ravens	1999	115
3. Cleveland Browns	2023	112
4. Oakland Raiders	1967	111



DE MYLES GARRETT

• DE Myles Garrett's 14 sacks in 2023 tied for third behind his previous record of 16 sacks set in 2022 and 2021 for most sacks by a Brown in a season.

Most Sacks by a Brown in a Season

Player	Year	Total
1t. Myles Garrett	2022	16.0
1t. Myles Garrett	2021	16.0
3t. Myles Garrett	2023	14.0
3t. Reggie Camp	1984	14.0
5. Myles Garrett	2018	13.5

• The only NFL player to record at least 14 sacks in each of the past three seasons (2021-23) and the only player to record at least 10 sacks in each of the past six seasons (2018-23).



• DE Myles Garrett's 89.5 career sacks are the most by a Brown all time.

Most Career Sacks by a Brown

Player	Games	Sacks
1. Myles Garrett	101	89.5
2. Clay Matthews	232	62.0
3. Michael Dean Perry	109	51.5

- DE Myles Garrett 89.5 sacks are the second-most recorded in the NFL since 2017.

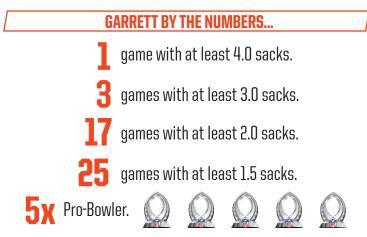
Most NFL Sacks Since 2017

<u>Player</u>	Team	Games	<u>Total</u>
1. T.J. Watt	Pittsburgh Steelers	105	97.5
2. Myles Garrett	Cleveland Browns	101	89.5
3. Aaron Donald	L.A. Rams	106	83.0

NFL Players with at least 10 Sacks for Six Consecutive Seasons

Player	Team	Years
Reggie White*	Philadelphia Eagles	1985-95
John Randle*	Minnesota Vikings	1992-99
DeMarcus Ware*	Dallas Cowboys	2006-12
Jared Allen	Minnesota Vikings	2007-13
Bruce Smith*	Buffalo Bills	1992-98
Lawrence Taylor*	N.Y. Giants	1984-90
Myles Garrett	Cleveland Browns	2018-23

*Member of Pro Football Hall of Fame





• With his 2023 Pro Bowl selection, DE Myles Garrett tied Bob Gain and Michael Dean Perry with the most Pro Bowl selections by a Browns defensive player with five.

Most Pro Bowl Selections by a Browns Defensive Player

_ Player	Years	Total
1t. Myles Garrett	2018, 2020-23	5
lt. Bob Gain	1957-59, 1961-62	5
1t. Michael Dean Perry	1989-91, 1993-94	5

WR AMARI COOPER



• The only player in Browns history to record back-to-back 1,000-yard receiving seasons (2022-23).



5x Pro-Bowler.

• WR Amari Cooper's 265 receiving yards at Houston on Dec. 24, 2023, are the most receiving yards recorded in a game by a Brown.

Most Receiving Yards in a Game by a Brown

Player	Date	Opponent	Total
1. Amari Cooper	12/24/23	at Houston	265
2. Josh Gordon	12/1/13	Jacksonville	261
3. Josh Gordon	11/24/13	Pittsburgh	237

• WR Amari Cooper's 1,250 receiving yards in 2023 are third most in a season by a Brown.

Most Receiving Yards by a Brown in a Season

Player	Year	Total
1. Josh Gordon	2013	1,646
2. Braylon Edwards	2007	1,289
3. Amari Cooper	2023	1,250
4. Webster Slaughter	1989	1,236
5. Jarvis Landry	2019	1,174

• WR Amari Cooper's four-career 200 yard receiving games are tied for second with Jerry Rice for most career games with 200 receiving yards since 1960.

Most career games with 200 receiving yards (since 1960)

Player	Team (s)	Total
1. Calvin Johnson	Detroit	5
2t. Amari Cooper	Oak., Dal., Cle.	4
2t. Jerry Rice	S.F., Oak., Sea.	4

• WR Amari Cooper is one of four NFL players in history with at least five receiving touchdowns in each of their first nine seasons.

NFL Player with at Least Five Receiving Touchdowns in each of their First Nine Seasons

<u>Player</u>	Team (s)	Years
Don Hutson*	Green Bay	1935-45
Marvin Harrison*	Indianapolis	1996-06
Marques Colston	New Orleans	2006-14
Amari Cooper	Oak., Dal., Cle.	2015-23
*Manahar of Dro Football	I all of Como	

*Member of Pro Football Hall of Fame



RB NICK CHUBB



- RB Nick Chubb's 6,511 rushing yards is the second most in the NFL since 2018.

Most NFL Rushing Yards since 2018

Player	Team	Games	Total
1. Derrick Henry	Tennessee	88	8,268
2. Nick Chubb	Cleveland	77	6,511
3. Ezekiel Elliott	Dal., N.E.	95	6,290

• Among all RBs, Nick Chubb holds the highest rushing average in the NFL since 2018 with 5.26 yards per carry.

Highest NFL RB Rushing Average since 2018

Player	Team	Total
1. Nick Chubb	Cleveland	5.26
2. Raheem Mostert	S.F., Mia.	5.21



4x Pro-Bowler.

• RB Nick Chubb has the highest amount of fourth quarter rushes of 10+ yards in the NFL since 2018 with 62.

Most 4th Quarter Rushes of 10+ Yards since 2018

_ Player	Team	Total
1. Nick Chubb	Cleveland	62
2. Derrick Henry	Tennessee	45



• RB Nick Chubb is second all-time in NFL career rushing average with 5.26 yards per carry.

Highest Career NFL RB Rushing Average

Player	Team	Total
1. Jamal Charles	K.C., Den., Jax.	5.38
2. Nick Chubb	Cleveland	5.26
3. Jim Brown	Cleveland	5.22

• RB Nick Chubb is fourth all-time in career rushing yards by a Brown with 6,511.

Most Career Rushing Yards by a Brown

Player	Years	Games	Total
1. Jim Brown	1957-65	118	12,312
2. Leroy Kelly	1964-73	136	7,274
3. Mike Pruitt	1976-84	124	6,540
4. Nick Chubb	2018-23	77	6,511
5. Greg Pruitt	1973-81	118	5,496

TE DAVID NJOKU

• TE David Njoku's 25 career receiving touchdowns are second all-time behind Ozzie Newsome for most career receiving touchdowns by a Browns TE.

Most Career Receiving TDs by a Brown TE

Player	Years	Total
1. Ozzie Newsome	1978-90	47
2. David Njoku	2017-24	25
3. Milt Morin	1966-75	16

• TE David Njoku's 291 career receptions are second all-time behind Ozzie Newsome for most career receptions by a Browns TE.

Most Career Receptions by a Brown TE

Player	Years	Total
1. Ozzie Newsome	1978-90	662
2. David Njoku	2017-24	291
3. Milt Morin	1966-75	271



• TE David Njoku is third all-time in career receiving yards by a Browns TE with 3,308.

Most Career Receiving Yards by a Brown TE

Player	Years	Total
1. Ozzie Newsome	1978-90	7,980
2. Milt Morin	1966-75	4,208
3. David Njoku	2017-24	3,308

• TE David Njoku 25 receiving touchdowns are the second most receiving touchdowns by a Brown since 1999.

Most Receiving TDs by a Brown since 1999

Player	Years	Total
1. Braylon Edwards	2005-09	28
2. David Njoku	2017-24	25
3. Kevin Johnson	1999-03	23



1 X Pro-Bowler.

• In 2023, TE David Njoku was selected to his first Pro Bowl after setting career highs for receptions (81), receiving yards (882) and receiving touchdowns (six).

• In the season opener against the Dallas Cowboys on Sept. 8, 2024, TE David Njoku recorded four receptions for 44 yards, moving into second place for the most receptions by a Brown since the team returned in 1999 with 291.

Most Receptions by a Brown since 1999

Player	Years	Total
1. Kevin Johnson	1999-03	315
2. David Njoku	2017-24	291
3. Jarvis Landry	2018-21	288

• TE David Njoku is fifth in receiving yards by a Brown since 1999.

Most Receiving Yards by a Brown since 1999

Player	Years	Total
1. Kevin Johnson	1999-03	3,836
2. Braylon Edwards	2005-09	3,697
3. Jarvis Landry	2018-21	3,560
4. Dennis Northcutt	2000-06	3,438
5. David Njoku	2017-24	3,308

CB DENZEL WARD



• The first NFL player since 1999 to have at least 10 passes defensed and two interceptions in each of his first six seasons.





• CB Denzel Ward is second in career passes defensed by a Brown with 79 behind Joe Haden (101).

Most Career Passed Defensed by a Brown

Player	Years	Games	Total
1. Joe Haden	2010-16	90	101
2. Denzel Ward	2018-24	80	79
3t. Daylon McCutcheon	1999-05	103	53
3t. Eric Turner	1991-95	63	53

*Passes defensed didn't become an official NFL statistic until 1994.

• CB Denzel Ward is tied for second in the NFL for most passes defensed since 2018.

Most Passes Defensed since 2018

Player	Team (s)	Total
1. James Bradberry	Car., NYG, Phi.	92
2. Denzel Ward	Cleveland	79
3. Xavien Howard	Miami	76
4. Darius Slay	Det., Phi.	74

• CB Denzel Ward is one of two players with at least two interceptions each season since 2018.

NFL Players with at least Two Interceptions each season since 2018

<u>Player</u>	Team (s)
Denzel Ward	Cleveland
Justin Simmons	Denver

• CB Denzel Ward is second behind Frank Minnifield (4) for most Pro Bowls by a Browns cornerback with three.

Most Pro Bowls by a Browns Cornerback

Player	Years	Total
1. Frank Minnifield	1986-89	4
2t. Denzel Ward	2018, 2021, 2023	3
2t. Hanford Dixon	1986-88	3



QB DESHAUN WATSON

RECORD AS A STARTER

8-5 (.615) with Cleveland Browns
36-30 (.545) in career.
4-2 (.666) at Huntington Bank Field as a Brown.
5-1 (.833) in 2023.





G JOEL BITONIO

• G Joel Bitonio's six Pro Bowl selections are tied for the fourth-most in team history, trailing only Pro Football Hall of Famers Joe Thomas (10), Jim Brown (9) and Lou Groza (9).

Most Pro Bowl Selections by a Brown

Player	Years	Total
1. Joe Thomas*	2008-17	10
2t. Jim Brown*	1958-66	9
2t. Lou Groza*	1951-56, 1958-60	9
4t. Joel Bitonio	2018-23	6
4t. Leroy Kelly*	1967-72	6
4t. Gene Hickerson*	1966-71	6
4t. Dick Schafrath 1964-6	9	6
*Member of Pro Football Hall	of Fame	

• G Joel Bitonio is 21st all-time in games played by a Brown.

Most Games Played by a Brown

Player	Years	Total
12. Joe Thomas	2007-17	167
13. Robert Jackson	1975-85	160
14. Tom DeLeone	1974-84	149
15. Eddie Johnson	1981-90	148
16t. Charley Hughlett	2014-23	147
16t. Jerry Sherk	1970-81	147
18t. Charlie Hall	1971-80	146
18t. Cody Risien	1979-89	146
18t. Paul Wiggin	1957-67	146
21. Joel Bitonio	2014-24	145





• G Joel Bitonio is second behind T Joe Thomas (167) in most starts by a Brown since 1999 with 145.

Most Starts by a Brown since 1999

Player	Years	Total
1. T Joe Thomas	2007-17	167
2. G Joel Bitonio	2014-24	145
3. DE Orpheus Roye	2000-07	102

LB JEREMIAH OWUSU-KORAMOAH

• LB Jeremiah Owusu-Koramoah finished fourth in the NFL in tackles for loss in 2023 with 20 and was named to his first Pro Bowl.

2023 NFL Tackles For Loss Leaders

Player	Team(s)	Pos.	Total
lt. Maxx Crosby	Las Vegas	DE	23
1t. Danielle Hunter	Minnesota	LB	23
3. Khalil Mack	LAC	LB	21
4. Jeremiah Owusu-Koramoah	Cleveland	LB	20
5. T.J. Watt	Pittsburgh	LB	19



IX Pro-Bowler.



CB MARTIN EMERSON JR.

• CB Martin Emerson Jr. is tied for fourth in the NFL for most passes defensed since 2022 with 30.

Most NFL Passes Defensed since 2022

<u>Player</u>	Years	Total
1. Darious Williams	Jacksonville	35
2. Charvarius Ward	San Francisco	34
3. Sauce Gardner	N.Y. Jets	32
4t. James Bradberry	Philadelphia	30
4t. Martin Emerson Jr.	Cleveland	30



NFL Players That Have Recorded at least 14 Passes Defensed in 2022 and 2023

<u>Player</u>	Team (s)
Martin Emerson Jr.	Cleveland
Darious Williams	Jacksonville
Darius Slay	Philadelphia

K DUSTIN HOPKINS

• In the season opener against the Dallas Cowboys on Sept. 8, 2024, K Dustin Hopkins connected on a 51-yard field goal. His nine field goals from 50-plus yards are the second-most all-time by a Brown.

Most Career 50-yard FGs by a Brown

Player	Years	Games	Total
1. Phil Dawson	1999-2012	215	24
2. Dustin Hopkins	2023-24	16	9

• In 2023, K Dustin Hopkins passed Phil Dawson (30) for most field goals made by a Brown in a season with 33.

Most FGs Made by a Brown In a Season

Player	Year	Total
1. Dustin Hopkins	2023	33
2. Phil Dawson	2008	30



• K Dustin Hopkins finished 2023 second all-time in points scored by a Brown with 123, three points shy of Jim Brown (126).

Most Points Scored by a Brown In a Season

Player	Year	Total
1. Jim Brown	1965	126
2. Dustin Hopkins	2023	123
3t. Phil Dawson	2007	120
3t. Leroy Kelly	1968	120

• K Dustin Hopkins' eight 50+ yard field goals in 2023 was the most by a Brown all-time in a season.

Most 50+ Yard FGs Made by a Brown In a Season

Player	Year	Total
1. Dustin Hopkins	2023	8
2t. Phil Dawson	2012	7
2t. Phil Dawson	2011	7

P COREY BOJORQUEZ

• For the second straight year, P Corey Bojorquez marked the highest single season punting average by a Brown with 49.4 yards.

Highest Single-Season Punting Avg. by a Brown

Player	Year	Total
1. Corey Bojorquez	2023	49.4
2. Corey Bojorquez	2025	48.5
3. Britton Colquitt	2017	47.6





HEAD COACH KEVIN STEFANSKI

CAREER HIGHLIGHTS

• In his four seasons as head coach the Browns are 37-31 (.544), the highestwinning percentage for the team over a four-year stretch since 1986-89. Stefanski has led the team to two postseason appearances and two 11-win seasons. He joined Pro Football Hall of Famer Paul Brown (1951 and 1953) as the only coaches in team history to record multiple seasons with at least 11 regular season wins.

• Stefanski became the 16th coach to win the Associated Press NFL Coach of the Year award multiple times since its inception in 1957. Stefanski won the honors in 2020 and 2023 and joined Forrest Gregg (1976) as the only Browns coaches to win the award.

• During the Browns 77-year history, the team has surpassed 6,000 scrimmage yards in a single season just seven times, but have reached the mark in all four seasons under Stefanski. Since 2020, the Browns are third in the NFL with an average of 139.6 rushing yards per game.

• Stefanski has recorded a 24-11 (.685) record at Huntington Bank Field, while not recording a losing record at home in any season. The Browns finished 8-1 at home in 2023, a team record for wins at home.

• In his first season with the Browns, Stefanski led the team to its first playoff appearance since 2002 and first playoff victory in 26 years. He notched the most wins (11) by a first-year Browns head coach since Paul Brown had 12 in the team's inaugural season in 1946. Stefanski's 11 regular season wins were the most by a first-year head coach in 2020 and marked just the 11th time since 1970 a first-year coach has won 11 or more games. Stefanski was named the NFL Coach of the Year.



SINCE KEVIN STEFANSKI TOOK OVER IN 2020 THE BROWNS ARE...

- 14-3 (,824) when scoring at least 30 points, including a 5-0 mark in 2023.
- **21-5 (.808)** when scoring at least 25 points.
- 14-2 (.875) when not committing a turnover in a game.
- 24-11 (.685) at home, including an 8-1 mark in 2023.
- 16-5 (.762) when attempting at least 35 rushes in a game.
- **12-1 (.923)** when recording at least four sacks in a game.
- 8-3 [.727] when rushing for at least 200 yards in a game.

COACHING CAREER

2005	University of Pennsylvania, football operations
2006-08	Minnesota Vikings, assistant to the head coach
2009-13	Minnesota Vikings, assistant quarterbacks
2014-15	Minnesota Vikings, tight ends coach
2016	Minnesota Vikings, running backs coach
2017-18	Minnesota Vikings, quarterbacks coach/
	interim offensive coordinator
2019	Minnesota Vikings, offensive coordinator
2020-	Cleveland Browns, head coach

CLEVELAND BROWNS COACHING STAFF



BUBBA VENTRONE | ASSISTANT HEAD COACH/SPECIAL TEAMS COORDINATOR

Ventrone brings 19 years of coaching and playing experience in the NFL with experience in two Super Bowls. The Pittsburgh, Pa. native joined the Browns ahead of the 2023 season and aided a special teams unit that set several franchise records including 33 made field goals and a 49.4-yard punt average and three blocked field goals. Ahead of his time in Cleveland, Ventrone spent five seasons with the Indianapolis Colts guiding the unit to a top-10 finish in his last three seasons. As an assistant special teams coach with the New England Patriots from 2015-17, he was a member of the Super Bowl LI winning team.



JIM SCHWARTZ | DEFENSIVE COORDINATOR

Schwartz is in his 16th season as an NFL defensive coordinator and his second with the Cleveland Browns. In his first season with the Browns, Schwartz won NFL Assistant Coach of the Year after coaching the defense to several NFL-leading categories including total defense (270.2 yards per game), passing defense (164.7 yards per game), third down percentage (67-of-230 for 29.1 percent) and first downs allowed (253). Ahead of his time in Cleveland, Schwartz was a defensive coordinator with the Philadelphia Eagles (2016-20), winning Super Bowl LII, Buffalo Bills (2014) and Tennessee Titans (2001-08). The Baltimore, Md. native served as the head coach of the Detroit Lions from 2009-13, coaching the team to a 10-6 season in 2011 and a playoff berth for the first time since 1999.



KEN DORSEY | OFFENSIVE COORDINATOR

After playing quarterback for the Browns from 2006-08, Dorsey rejoined the Browns with 17 years of NFL coaching and playing experience. Prior to joining the Browns, Dorsey spent five seasons with the Bills in several capacities on offense, coaching QB Josh Allen to several NFL records including becoming the first QB in NFL history with at least 4,000 passing yards, 30 passing touchdowns and eight rushing touchdowns. As the quarterbacks coach for the Carolina Panthers from 2013-17, Dorsey aided QB Cam Newton to be named 2015 NFL MVP. As a player, Dorsey was selected by the San Francisco 49ers in the seventh round of the 2003 NFL Draft after leading Miami (Fla.) to a 38-2 record and a national championship in 2001. He spent the 2003-05 seasons in San Francisco and 2006-08 with the Browns, where he started 13 games.



CHAD O'SHEA | PASS GAME COORDINATOR/WIDE RECEIVERS

O'Shea joined the Browns in 2020 and is in his 21st NFL season, winning 12 division titles, five conference championships and three Super Bowls (XLIX, LI and LIII). The Browns' offense saw Amari Cooper post back-to-back 1,000-yard seasons in 2022, the first Brown to do so. In his first season, O'Shea aided the offense to 408 points, the second most in franchise history. Previously, the Houston, Texas native spent the 2019 season as the offensive coordinator for the Miami Dolphins and 2019-18 as the New England Patriots wide receivers coach.

CLEVELAND BROWNS COACHING STAFF



Jeff Anderson Defensive Quality Control



Jacques Cesaire Defensive Line



Ashton Grant Offensive Assistant/Quarterbacks



Ephraim Banda Safeties



Nick Charlton Offensive Assistant/Run Game Specialist



Riley Hecklinski Coordinator, Coaching Logistics



Tommy Rees



Stephen Bravo-Brown Special Teams Assistant



Andy Dickerson Offensive Line



Callie Brownson Assistant Wide Receivers



Zach Dunn Defensive Assistant



Roy Istvan Assistant Offensive Line



Brandon Lynch Cornerbacks



Bill Musgrave Senior Offensive Assistant



Pass Game Specialist/Tight Ends



Kevin Rogers Senior Assistant/Special Projects



Duce Staley Running Backs



Jason Tarver Linebackers



Jordan Thomas Assistant Defensive Line



Nemo Washington Bill Willis Diversity Coaching Fellow

2024 BROWNS ALPHABETICAL ROSTER

NO	NAME	POS	HT	WT	DOB	AGE	EXP	COLLEGE	HOMETOWN	HOW ACQ	GP/GS/DNP/IA
88	Akins, Jordan	TE	6-4	245	4/19/92	32	7	Central Florida	Locust Grove, Ga.	UFA (Hou.) - '23	1/0/0/0
37	Bell, D'Anthony	s	6-1	211	10/17/96	27	3	West Florida	Covington, Ga.	FA - '22	1/0/0/0
75	Bitonio, Joel	G	6-4	320	10/11/91	32	11	Nevada	Long Beach, Calif.	D2 - '14	1/1/0/0
13	Bojorquez, Corey	Р	6-0	217	9/13/96	28	7	New Mexico	Bellflower, Calif.	UFA (G.B.) - '22	1/0/0/0
30	Bush, Devin	LB	5-11	235	7/18/98	26	6	Michigan	Pembroke Pines, Fla.	UFA (Sea.) - '24	1/0/0/0
67	Cohen, Javion	G	6-4	322	8/8/02	22	R	Miami (Fla.)	Phenix City, Ala.	FA - '24	0/0/0/1
78	Conklin, Jack	T	6-6	308	8/17/94	30	9	Michigan State	Plainwell, Mich.	UFA (Ten.) - '20	0/0/0/1
2	Cooper, Amari	WR	6-1	211	6/17/94	30	10	Alabama	Miami, Fla.	Tr. (Dal.) - '22	1/1/0/0
16	Darden, Jaelon	WR	5-8	175	1/14/99	25	3	North Texas	Houston, Texas	FA - '24	1/0/0/0
9	Delpit, Grant	S	6-3	208	9/20/98	25	5	Louisiana State	Houston, Texas	D2 - '20	1/1/0/0
43	Diabate, Mohamoud	LB	6-4	225	5/18/01	23	2	Utah	Auburn, Ala.	FA - '23	1/0/0/0
23	Emerson Jr., Martin	CB	6-2	201	9/27/00	23	3	Mississippi State	Pensacola, Fla.	D3a - '22	1/1/0/0
42 34	Fields II, Tony Ford, Jerome	LB RB	6-0 5-10	222 210	6/18/99 9/12/99	25 25	4 3	West Virginia Cincinnati	Las Vegas, Nev. Tampa, Fla.	D5a - '21 D5 - '22	1/0/0/0 1/1/0/0
27	Foreman, D'Onta	RB	6-0	235	9/12/99 4/24/96	25	8	Texas	Texas City, Texas	FA - '24	1/0/0/0
95	Garrett, Myles	DE	6-4	272	, ,	28	8	Texas A&M	Arlington, Texas	D1a - '17	1/1/0/0
25	Hailassie, Kahlef	СВ	6-1	195	11/9/00	28	2	Western Kentucky	Elk Grove, Calif.	W. (K.C.) - '23	0/0/0/1
26	Harden, Myles	СВ	5-11		12/13/01	22	R	South Dakota	Miami Gardens, Fla.	D7a - '24	0/0/0/1
53	Harris, Nick	c	6-1	293	11/13/98	25	5	Washington	Inglewood, Calif.	Tr. (Sea.) - '24	0/0/1/0
93	Harris, Shelby	DT	6-2	288	8/11/91	33	11	Illinois State	Milwaukee, Wis.	FA - '23	1/0/0/0
33	Hickman, Ronnie	s	6-1	209		22	2	Ohio State		FA - '23 FA - '23	1/0/0/0
58		LB	6-1	209 235	10/11/01	32	2 10	Texas	South Orange, N.J.		1/0/0/0
58 7	Hicks, Jordan Hopkins, Dustin	K	6-1	235 210	6/27/92 10/1/90	32 33	10	Florida State	Colorado Springs, Colo.	UFA (Min.) - '24	1/0/0/0
66	Hudson III, James	т	6-5	313	5/13/99	25	4	Cincinnati	Austin, Texas Toledo, Ohio	Tr. (LAC) - '23 D4a - '21	1/1/0/0
47		LS	6-4	248	5/13/99 5/16/90	25 34	4 10	Central Florida		FA - '14	1/0/0/0
90	Hughlett, Charley Hurst II, Maurice	DT	6-4	240	5/9/95	29	6	Michigan	Tampa, Fla. Canton, Mass.	FA - 14 FA - '23	1/0/0/0
50 72	Jefferson, Quinton	DT	6-4	290	3/31/93	31	9	Maryland	Pittsburgh, Pa.	UFA (NYJ) - '24	1/0/0/0
3	Jeudy, Jerry	WR	6-1	195	4/24/99	25	5	Alabama	Deerfield Beach, Fla.	Tr. (Den.) - '24	1/1/0/0
79	Jones, Dawand	т	6-8	374	8/6/01	23	2	Ohio State	Indianapolis, Ind.	D4a - '23	1/1/0/0
79 57	McGuire, Isaiah	DE	6-8 6-4	268	7/27/01	23 23	2	Missouri	Tulsa, Okla.	D4b - '23	0/0/0/1
12	McLeod, Rodney	S	5-10	185	6/23/90	34	13	Virginia	Hyattsville, Md.	FA - '23	1/0/0/0
29	Mitchell. Cameron	СВ	5-11	191	9/8/01	23	2	Northwestern	Bolingbrook, Ill.	D5b - '23	1/0/0/0
8	Moore, Elijah	WR	5-10	180	3/27/00	24	4	Mississippi	Fort Lauderdale, Fla.	Tr. (NYJ) - 23	1/1/0/0
0	Newsome II, Greg	СВ	6-0	192	5/18/00	24	4	Northwestern	Chicago, III.	D1-'21	1/1/0/0
85	Njoku, David	TE	6-4	246	7/10/96	28	8	Miami (Fla.)	Cedar Grove, N.J.	D1c - '17	1/1/0/0
54	Okoronkwo, Ogbo	DE	6-2	250	4/24/95	29	7	Oklahoma	Gainesville, Fla.	UFA (Hou.) - '23	1/0/0/0
6	Owusu-Koramoah, Jeremiah	LB	6-2	221	11/4/99	24	4	Notre Dame	Hampton, Va.	D2-'21	1/1/0/0
55	Pocic, Ethan	c	6-6	320	8/5/95	29	8	Louisiana State	Lemont, III.	UFA (Sea.) - '22	1/1/0/0
99	Smith, Za'Darius	DE	6-4	270	9/8/92	32	10	Kentucky	Montgomery, Ala.	Tr. (Min.) - '23	1/1/0/0
20	Strong Jr., Pierre	RB	5-11		12/10/98	25	3	South Dakota State	Little Rock, Ark.	Tr. (N.E.) - '23	1/0/0/0
77	Teller, Wyatt	G	6-4		11/21/94	29	7	Virginia Tech	Bealeton, Va.	Tr. (Buf.) - '19	1/1/0/0
17	Thompson-Robinson, Dorian	QB	6-2	203	11/14/99	24	2	UCLA	Las Vegas, Nev.	D5a - '23	0/0/0/1
1	Thornhill, Juan	s	6-0		10/19/95	28	6	Virginia	Altavista, Va.	UFA (K.C.) - '23	1/1/0/0
80	Thrash, Jamari	WR	6-0	190	12/19/00	23	R	Louisville	LaGrange, Ga.	D5-'24	0/0/1/0
19	Tillman, Cedric	WR	6-3	215	4/19/00	24	2	Tennessee	Las Vegas, Nev.	D3a - '23	1/0/0/0
94	Tomlinson, Dalvin	DT	6-3	325	2/18/94	30	8	Alabama	McDonough, Ga.	UFA (Min.) - '23	1/1/0/0
21	Ward, Denzel	СВ	5-11	190	4/28/97	27	7	Ohio State	Macedonia, Ohio	D1b - '18	1/1/0/0
4	Watson, Deshaun	QB	6-3	223	9/14/95	29	8	Clemson	Gainesville, Ga.	Tr. (Hou.) - '22	1/1/0/0
40	Watson, Nathaniel	LB	6-0	233	9/1/00	24	R	Mississippi State	Maplesville, Ala.	D6-'24	1/0/0/0
71	Wills Jr., Jedrick	т	6-4	307	5/17/99	25	5	Alabama	Lexington, Ky.	D1-'20	0/0/0/1
5	Winston, Jameis	QB	6-4	230	1/6/94	30	10	Florida State	Bessemer, Ala.	FA - '24	0/0/1/0
91	Wright, Alex	DE	6-5	267	9/5/00	24	3	UAB	Elba, Ala.	D3b - '22	1/0/0/0
70	Zinter, Zak	G	6-6	310	4/17/01	23	R	Michigan	North Andover, Mass.	D3 - '24	1/0/0/0
Res	erve/injured (4):										
74	Adeniji, Hakeem (knee, 8/19)	т	6-4	315	12/8/97	26	5	Kansas	Garland, Texas	UFA (Min.) - '24	0/0/0/0
36	Bouyer-Randle, Brandon (knee, 8/21)	LB	6-2	240	5/2/97	27	1	Connecticut	Battle Creek, Mich.	FA - '24	0/0/0/0
31	Williams, Chase (concussion, 8/26)	S	6-1	195	12/9/99	24	R	San Jose State	Eastvale, Calif.	FA - '24	0/0/0/0
56	Wypler, Luke (ankle, 8/27)	С	6-3	303	5/3/01	23	2	Ohio State	Montvale, N.J.	D6 - '23	0/0/0/0
	erve/NFI (2):										
68	Dunn, Michael [^] (illness, 8 / 27)	G	6-5	315	8/28/94	30	5	Maryland	Bethesda, Md.	FA - '23	0/0/0/0
22	Hines, Nyheim (knee, 8/27)	RB	5-9	196	11/12/96	27	6	North Carolina State	Garner, N.C.	FA - '24	0/0/0/0
Res	arve/PUP (1):										
24	Chubb, Nick (knee, 8/27)	RB	5-11	227	12/27/95	28	7	Georgia	Cedartown, Ga.	D2b - '18	0/0/0/0
	npt/Commissioner permission (1):										
51	Hall, Jr., Mike	DT	6-3	300	6/13/03	21	R	Ohio State	Streetsboro, Ohio	D2 - '24	0/0/0/0
	tice squad (17):										
18	Bell, David	WR	6-1		12/14/00	23	3	Purdue	Indianapolis, Ind.	D3c - '22	0/0/0/0
97	Briggs, Jowon	DT	6-1	313	9/1/01	23	R	Cincinnati	Cincinnati, Ohio	D7b - '24	0/0/0/0
35	Brightwell, Gary	RB	6-1	220	2/28/99	25	4	Arizona	Chester, Pa.	FA - '24	0/0/0/0
38	Brown II, Tony	СВ	6-0	200	7/13/95	29	7	Alabama	Beaumont, Texas	FA - '24	0/0/0/0
41	Edmonds, Christopher	S	6-2	210	7/16/01	23	R	Arizona State	Phenix City, Ala.	FA - '24	0/0/0/0
31	Ford Jr., Mike	CB	6-0	195	8/4/95	29	7	Southeast Missouri State	Alton, III.	FA - '24	1/0/0/0
83	Griffin, Tulu	WR	5-10	180	1/23/01	23	R	Mississippi State	Philadelphia, Miss.	FA - '24	0/0/0/0
28	Hardee Sr., Justin	СВ	6-1	200	2/7/94	30	8	Illinois Taxaa A 8 M	Cleveland, Ohio	FA - '24	0/0/0/0
65	Ifedi, Germain	T	6-5	325	6/2/94	30	9	Texas A&M	Houston, Texas	FA - '24	1/0/0/0
92	Kamara, Sam	DT	6-0		12/21/97	26	2	Stony Brook	Carteret, N.J.	FA - '24	0/0/0/0
82 61	Latu, Cameron	TE T	6-5	245	2/24/00	24	2	Alabama	Salt Lake City, Utah	FA - '24	0/0/0/0
61 11	Mbaeteka, Roy Proche II. James	T WR	6-8 5-11	330 193	2/13/00	24 27	1 5	No College SMU	Benin City, Nigeria	FA - '24 FA - '24	0/0/0/0
11	Proche II, James		5-11	193	9/20/96				Dallas, Texas	FA - '24	0/0/0/0
59 69	Reid, Winston Thompson, Lorenzo	LB T	6-0 6-6	225 305	8/3/99 6/21/00	25 24	R R	Weber State Rhode Island	St. George, Utah Syracuse, N.Y.	FA - '24 FA - '24	0/0/0/0 0/0/0/0
69 86	Whiteheart, Blake	TE	6-6 6-4	305 250		24 24	к 2	Wake Forest	Syracuse, N.Y. Winston-Salem, N.C.	FA - '24 FA - '24	
86 81	Wolteneart, Blake Woods II, Michael	WR	6-4 6-1	250 204	3/22/00 3/19/00	24 24	2	Oklahoma	Magnolia, Texas	FA - '24 D6 - '22	0/0/0/0 0/0/0/0
οT		AAL	0-1	204	3/ 19/ 00	24	3	onanoma	magnond, rexas	50-22	0/0/0/0

^ designated for return

2024 NUMERICAL ROSTER

NO	NAME	POS	нт	wт	DOB	AGE	EYP	COLLEGE	HOMETOWN	HOW ACQ	GP/GS/DNP/IA
0	Greg Newsome II	CB	6-0	192	5/18/00	24	4	Northwestern	Chicago, III.	D1 - '21	1/1/0/0
1	Juan Thornhill	s	6-0	205	10/19/95	28	6	Virginia	Altavista, Va.	UFA (K.C.) - '23	1/1/0/0
2	Amari Cooper	WR	6-1	211	6/17/94	30	10	Alabama	Miami, Fla.	Tr. (Dal.) - '22	1/1/0/0 1/1/0/0
3 4	Jerry Jeudy Deshaun Watson	WR QB	6-1 6-3	195 223	4/24/99 9/14/95	25 29	5 8	Alabama Clemson	Deerfield Beach, Fla. Gainesville, Ga.	Tr. (Den.) - '24 Tr. (Hou.) - '22	1/1/0/0
5	Jameis Winston	QB	6-4	230	1/6/94	30	10	Florida State	Bessemer, Ala.	FA - '24	0/0/1/0
6	Jeremiah Owusu-Koramoah	LB	6-2	221	11/4/99	24	4	Notre Dame	Hampton, Va.	D2-'21	1/1/0/0
7	Dustin Hopkins	к	6-2	210	10/1/90	33	11	Florida State	Austin, Texas	Tr. (LAC) - '23	1/0/0/0
8 9	Elijah Moore Grant Delpit	WR S	5-10 6-3	180 208	3/27/00 9/20/98	24 25	4 5	Mississippi Louisiana State	Fort Lauderdale, Fla. Houston, Texas	Tr. (NYJ) - 23 D2 - '20	1/1/0/0 1/1/0/0
12	Rodney McLeod	s	5-10	185	9/20/98 6/23/90	25 34	13	Virginia	Hyattsville, Md.	FA - '23	1/0/0/0
13	Corey Bojorquez	Р	6-0	217	9/13/96	28	7	New Mexico	Bellflower, Calif.	UFA (G.B.) - '22	1/0/0/0
16	Jaelon Darden	WR	5-8	175	1/14/99	25	3	North Texas	Houston, Texas	FA - '24	1/0/0/0
17	Dorian Thompson-Robinson	QB	6-2		11/14/99	24	2	UCLA	Las Vegas, Nev.	D5a - '23	0/0/0/1
19 20	Cedric Tillman Pierre Strong Jr.	WR RB	6-3 5-11	215 215	4/19/00 12/10/98	24 25	2 3	Tennessee South Dakota State	Las Vegas, Nev. Little Rock, Ark.	D3a - '23 Tr. (N.E.) - '23	1/0/0/0 1/0/0/0
21	Denzel Ward	СВ	5-11	190	4/28/97	27	7	Ohio State	Macedonia, Ohio	D1b - '18	1/1/0/0
23	Martin Emerson Jr.	СВ	6-2	201	9/27/00	23	3	Mississippi State	Pensacola, Fla.	D3a - '22	1/1/0/0
25	Kahlef Hailassie	CB	6-1	195	11/9/00	23	2	Western Kentucky	Elk Grove, Calif.	W. (K.C.) - '23	0/0/0/1
26 27	Myles Harden D'Onta Foreman	CB RB	5-11 6-0	195 235	12/13/01 4/24/96	22 28	R 8	South Dakota Texas	Miami Gardens, Fla. Texas City, Texas	D7a - '24 FA - '24	0/0/0/1 1/0/0/0
29	Cameron Mitchell	СВ	5-11	191	9/8/01	23	2	Northwestern	Bolingbrook, III.	D5b - '23	1/0/0/0
30	Devin Bush	LB	5-11	235	7/18/98	26	6	Michigan	Pembroke Pines, Fla.	UFA (Sea.) - '24	1/0/0/0
33	Ronnie Hickman	s	6-1	209	10/11/01	22	2	Ohio State	South Orange, N.J.	FA - '23	1/0/0/0
34 37	Jerome Ford	RB S	5-10 6-1	210	9/12/99 10/17/96	25 27	3 3	Cincinnati West Florida	Tampa, Fla.	D5 - '22 FA - '22	1/1/0/0
40	D'Anthony Bell Nathaniel Watson	LB	6-0	233	9/1/00	21	R	Mississippi State	Covington, Ga. Maplesville, Ala.	PA - 22 D6 - '24	1/0/0/0 1/0/0/0
42	Tony Fields II	LB	6-0	222	6/18/99	25	4	West Virginia	Las Vegas, Nev.	D5a - '21	1/0/0/0
43	Mohamoud Diabate	LB	6-4	225	5/18/01	23	2	Utah	Auburn, Ala.	FA - '23	1/0/0/0
47	Charley Hughlett	LS	6-4	248	5/16/90	34	10	Central Florida	Tampa, Fla.	FA - '14	1/0/0/0
53 54	Nick Harris Ogbo Okoronkwo	C DE	6-1 6-2	293 250	11/13/98 4/24/95	25 29	5 7	Washington Oklahoma	Inglewood, Calif. Gainesville, Fla.	Tr. (Sea.) - '24 UFA (Hou.) - '23	0/0/1/0 1/0/0/0
55	Ethan Pocic	C	6-6	320	8/5/95	29	8	Louisiana State	Lemont, III.	UFA (Sea.) - '22	1/1/0/0
57	Isaiah McGuire	DE	6-4	268	7/27/01	23	2	Missouri	Tulsa, Okla.	D4b - '23	0/0/0/1
58	Jordan Hicks	LB	6-1	235	6/27/92	32	10	Texas	Colorado Springs, Colo.	UFA (Min.) - '24	1/1/0/0
66 67	James Hudson III Javion Cohen	T G	6-5 6-4	313 322	5/13/99 8/8/02	25 22	4 R	Cincinnati Miami (Fla.)	Toledo, Ohio Phenix City, Ala.	D4a - '21 FA - '24	1/1/0/0 0/0/0/1
70	Zak Zinter	G	6-6	310	4/17/01	22	R	Michigan	North Andover, Mass.	D3 - '24	1/0/0/0
71	Jedrick Wills Jr.	т	6-4	307	5/17/99	25	5	Alabama	Lexington, Ky.	D1 - '20	0/0/0/1
72	Quinton Jefferson	DT	6-4	290	3/31/93	31	9	Maryland	Pittsburgh, Pa.	UFA (NYJ) - '24	1/0/0/0
75	Joel Bitonio	G	6-4		, ,	32	11	Nevada	Long Beach, Calif.	D2-'14	1/1/0/0
77 78	Wyatt Teller Jack Conklin	G T	6-4 6-6	315 308	11/21/94 8/17/94	29 30	7 9	Virginia Tech Michigan State	Bealeton, Va. Plainwell, Mich.	Tr. (Buf.) - '19 UFA (Ten.) - '20	1/1/0/0 0/0/0/1
79	Dawand Jones	т	6-8	374	8/6/01	23	2	Ohio State	Indianapolis, Ind.	D4a - '23	1/1/0/0
80	Jamari Thrash	WR	6-0	190	12/19/00	23	R	Louisville	LaGrange, Ga.	D5 - '24	0/0/1/0
85	David Njoku	TE	6-4	246	7/10/96	28	8	Miami (Fla.)	Cedar Grove, N.J.	D1c - '17	1/1/0/0
88 90	Jordan Akins Maurice Hurst II	TE DT	6-4 6-2	245 290	4/19/92 5/9/95	32 29	7 6	Central Florida Michigan	Locust Grove, Ga. Canton, Mass.	UFA (Hou.) - '23 FA - '23	1/0/0/0 1/1/0/0
91	Alex Wright	DE	6-5	267	9/5/00	23	3	UAB	Elba, Ala.	D3b - '22	1/0/0/0
93	Shelby Harris	DT	6-2	288	8/11/91	33	11	Illinois State	Milwaukee, Wis.	FA - '23	1/0/0/0
94	Dalvin Tomlinson	DT	6-3	325	2/18/94	30	8	Alabama	McDonough, Ga.	UFA (Min.) - '23	1/1/0/0
95 99	Myles Garrett	DE DE	6-4 6-4	272 270	12/29/95	28 32	8 10	Texas A&M	Arlington, Texas	D1a - '17	1/1/0/0
99	Za'Darius Smith	DE	0-4	270	9/8/92	32	10	Kentucky	Montgomery, Ala.	Tr. (Min.) - '23	1/1/0/0
Res	erve/injured (4):										
31	Chase Williams (concussion 8, 26)	S	6-1	195	12/9/99	24	R	San Jose State	Eastvale, Calif.	FA - '24	0/0/0/0
36 56	Brandon Bouyer-Randle (knee, 8/2) Luke Wypler (ankle, 8/27)	LB C	6-2 6-3	240 303	5/2/97 5/3/01	27 23	1 2	Connecticut Ohio State	Battle Creek, Mich. Montvale, N.J.	FA - '24 D6 - '23	0/0/0/0 0/0/0/0
74	Hakeem Adeniji (knee, 8/19)	т	6-4	303	12/8/97	23 26	2 5	Kansas	Garland, Texas	UFA (Min.) - '24	0/0/0/0
										. ,	
Res 22	erve/NFI (2): Nyheim Hines (knee, 8/27)	RB	5-9	100	11 /10 /00	27	6	North Carolina State	Garner. N.C.	FA - '24	0/0/0/2
22 68	Michael Dunn (illness, 8/27)	G	5-9 6-5	315	11/12/96 8/28/94	30	5	Maryland	Bethesda, Md.	FA - '24 FA - '23	0/0/0/0 0/0/0/0
Res 24	erve/PUP (1): Nick Chubb (knee, 8/27)	RB	5-11	227	12/27/95	20	7	Georgia	Cedartown, Ga.	D26 149	0/0/0/0
24	Nick Chubb (knee, 8/21)	NB	5-11	221	12/27/95	28	'	deorgia	Cedartown, da.	D2b - '18	0/0/0/0
Exe	mpt/Commissioner permission (1):										
51	Mike Hall Jr.	DT	6-3	300	6/13/03	21	R	Ohio State	Streetsboro, Ohio	D2 - '24	0/0/0/0
_											
Pra	ctice squad (17): James Proche II	WR	5-11	193	9/20/96	27	5	SMU	Dallas, Texas	FA - '24	0/0/0/0
18	David Bell	WR	6-1	212	, ,	23	3	Purdue	Indianapolis, Ind.	D3c - '22	0/0/0/0
28	Justin Hardee Sr.	СВ	6-1	200	2/7/94	30	8	Illinois	Cleveland, Ohio	FA - '24	0/0/0/0
31	Mike Ford Jr.	СВ	6-0	195	8/4/95	29	7	Southeast Missouri State	Alton, III.	FA - '24	1/0/0/0
35 38	Gary Brightwell	RB CB	6-1 6-0	220 200	2/28/99 7/13/95	25 29	4 7	Arizona Alabama	Chester, Pa. Beaumont, Texas	FA - '24 FA - '24	0/0/0/0
38 41	Tony Brown II Christopher Edmonds	CB S	6-0 6-2	200 210	7/13/95 7/16/01	29 23	7 R	Alabama Arizona State	Beaumont, Texas Phenix City, Ala.	FA - '24 FA - '24	0/0/0/0 0/0/0/0
59	Winston Reid	LB	6-0	225	8/3/99	25	R	Weber State	St. George, Utah	FA - '24	0/0/0/0
61	Roy Mbaeteka	т	6-8	330	2/13/00	24	1	No College	Benin City, Nigeria	FA - '24	0/0/0/0
65	Germain Ifedi	T T	6-5	325	6/2/94	30	9	Texas A&M	Houston, Texas	FA - '24	1/0/0/0
69 81	Lorenzo Thompson Michael Woods II	T WR	6-6 6-1	305 204	6/21/00 3/19/00	24 24	R 3	Rhode Island Oklahoma	Syracuse, N.Y. Magnolia, Texas	FA - '24 D6 - '22	0/0/0/0 0/0/0/0
82	Cameron Latu	TE	6-5	204 245	3/19/00 2/24/00	24 24	2	Alabama	Salt Lake City, Utah	FA - '24	0/0/0/0
83	Tulu Griffin	WR	5-10	180	1/23/01	23	R	Mississippi State	Philadelphia, Miss.	FA - '24	0/0/0/0
86	Blake Whiteheart	TE	6-4	250	3/22/00	24	2	Wake Forest	Winston-Salem, N.C.	FA - '24	0/0/0/0
92 97	Sam Kamara Jowon Briggs	DT DT	6-0 6-1	272 313	12/21/97 9/1/01	26 23	2 R	Stony Brook Cincinnati	Carteret, N.J. Cincinnati, Ohio	FA - '24 D7b - '24	0/0/0/0 0/0/0/0
51	2011011 DII663		0-1	212	3/ 1 / U1	23	rt	ononnau	Unionnali, Unio	010-24	5, 5, 5, 0

^ designated for return

2024 ROSTER BY POSITION

						DOG		75. 64		
014	ARTERBACKS (3)	POS	нт	wt	DOB	AGE	TER SI		HOMETOWN	HOW ACO
17	Thompson-Robinson, Dorian	<u>00</u>	6-2	203	<u>202</u> 11/14/99	24	2	UCLA	Las Vegas, Nev.	D5a - '23
4	Watson, Deshaun	QB	6-3	223	9/14/95	29	8	Clemson	Gainesville, Ga.	Tr. (Hou.) - '22
5	Winston, Jameis	QB	6-4	230	1/6/94	30	10	Florida State	Bessemer, Ala.	FA - '24
RU 24	NNING BACKS (5) Chubb, Nick	RB	5-11	227	10/07/05	20	7	Georgia	Cedartown, Ga.	D06 149
24 34	Ford, Jerome	RB	5-11	227	12/27/95 9/12/99	28 25	3	Cincinnati	Tampa, Fla.	D2b - '18 D5 - '22
27	Foreman, D'Onta	RB	6-0	235	9/12/99 4/24/96	25 28	8	Texas	Texas City, Texas	FA - '24
22	Hines, Nyheim	RB	5-9	196	11/12/96	27	6	North Carolina State	Garner, N.C.	FA - '24
20	Strong Jr., Pierre	RB	5-11	215	12/10/98	25	3	South Dakota State	Little Rock, Ark.	Tr. (N.E.) - '23
WIE	DE RECEIVERS (6)									
2	Cooper, Amari	WR	6-1	211	6/17/94	30	10	Alabama	Miami, Fla.	Tr. (Dal.) - '22
16	Darden, Jaelon	WR	5-8	175	1/14/99	25	3	North Texas	Houston, Texas	FA - '24
3	Jeudy, Jerry	WR	6-1	195	4/24/99	25	5	Alabama	Deerfield Beach, Fla.	Tr. (Den.) - '24
8	Moore, Elijah	WR	5-10	180	3/27/00	24	4	Mississippi	Fort Lauderdale, Fla.	Tr. (NYJ) - 23
80 19	Thrash, Jamari Tillman, Cedric	WR WR	6-0 6-3	190 215	12/19/00 4/19/00	23 24	R 2	Louisville Tennessee	LaGrange, Ga. Las Vegas, Nev.	D5 - '24 D3a - '23
19	minnan, ceunc	WR	0-3	215	4/19/00	24	2	Tennessee	Las vegas, Nev.	D3d - 23
TIG	HT ENDS (2)									
88	Akins, Jordan	TE	6-4	245	4/19/92	32	7	Central Florida	Locust Grove, Ga.	UFA (Hou.) - '23
85	Njoku, David	TE	6-4	246	7/10/96	28	8	Miami (Fla.)	Cedar Grove, N.J.	D1c - '17
	ENSIVE LINEMEN (13)									
74	Adeniji, Hakeem	Т	6-4	315	12/8/97	26	5	Kansas	Garland, Texas	UFA (Min.) - '24
75	Bitonio, Joel Conklin, Jack	G T	6-4 6-6	320 308	10/11/91	32	11 9	Nevada Mishigan State	Long Beach, Calif. Plainwell, Mich.	D2 - '14
78 67	Cohen, Javion	G	6-4	308	8/17/94 8/8/02	30 22	R	Michigan State Miami (Fla.)	Phenix City, Ala.	UFA (Ten.) - '20 FA - '24
68	Dunn, Michael	G	6-5	315	8/28/94	30	5	Maryland	Bethesda, Md.	FA - 24 FA - '23
53	Harris, Nick	с	6-1	293	11/13/98	25	5	Washington	Inglewood, Calif.	Tr. (Sea.) - '24
66	Hudson III, James	т	6-5	313	5/13/99	25	4	Cincinnati	Toledo, Ohio	D4a - '21
79	Jones, Dawand	т	6-8	374	8/6/01	23	2	Ohio State	Indianapolis, Ind.	D4a - '23
55	Pocic, Ethan	С	6-6	320	8/5/95	29	8	Louisiana State	Lemont, III.	UFA (Sea.) - '22
77	Teller, Wyatt	G	6-4	315	11/21/94	29	7	Virginia Tech	Bealeton, Va.	Tr. (Buf.) - '19
71	Wills Jr., Jedrick	т	6-4	307	5/17/99	25	5	Alabama	Lexington, Ky.	D1-'20
56	Wypler, Luke	С	6-3	303	5/3/01	23	2	Ohio State	Montvale, N.J.	D6 - '23
70	Zinter, Zak	G	6-6	310	4/17/01	23	R	Michigan	North Andover, Mass.	D3 - '24
DEF	ENSIVE LINEMEN (10)									
95	Garrett, Myles	DE	6-4	272	12/29/95	28	8	Texas A&M	Arlington, Texas	D1a - '17
51	Hall, Jr., Mike	DT	6-3	300	6/13/03	21	R	Ohio State	Streetsboro, Ohio	D2 - '24
93	Harris, Shelby	DT	6-2	288	8/11/91	33	11	Illinois State	Milwaukee, Wis.	FA - '23
90	Hurst II, Maurice	DT	6-2	290	5/9/95	29	6	Michigan	Canton, Mass.	FA - '23
72	Jefferson, Quinton	DT	6-4	290	3/31/93	31	9	Maryland	Pittsburgh, Pa.	UFA (NYJ) - '24
57	McGuire, Isaiah	DE	6-4	268	7/27/01	23	2	Missouri	Tulsa, Okla.	D4b - '23
54	Okoronkwo, Ogbo	DE	6-2	250	4/24/95	29	7	Oklahoma	Gainesville, Fla.	UFA (Hou.) - '23
99	Smith, Za'Darius	DE	6-4	270	9/8/92	32	10	Kentucky	Montgomery, Ala.	Tr. (Min.) - '23
94	Tomlinson, Dalvin	DT	6-3	325	2/18/94	30	8	Alabama	McDonough, Ga.	UFA (Min.) - '23
91	Wright, Alex	DE	6-5	267	9/5/00	24	3	UAB	Elba, Ala.	D3b - '22
LIN	EBACKERS (7)									
36	Bouyer-Randle, Brandon	LB	6-2	240	5/2/97	27	1	Connecticut	Battle Creek, Mich.	FA - '24
30	Bush, Devin	LB	5-11	235	7/18/98	26	6	Michigan	Pembroke Pines, Fla.	UFA (Sea.) - '24
43	Diabate, Mohamoud	LB	6-4	225	5/18/01	23	R	Utah	Auburn, Ala.	FA - '23
42	Fields II, Tony	LB	6-0	222	6/18/99	25	4	West Virginia	Las Vegas, Nev.	D5a - '21
58	Hicks, Jordan	LB	6-1	235	6/27/92	32	10	Texas	Colorado Springs, Colo.	UFA (Min.) - '24
6	Owusu-Koramoah, Jeremiah	LB	6-2	221	11/4/99	24	4	Notre Dame	Hampton, Va.	D2 - '21
40	Watson, Nathaniel	LB	6-0	233	9/1/00	24	R	Mississippi State	Maplesville, Ala.	D6 - '24
DF	ENSIVE BACKS (12)									
37	Bell, D'Anthony	s	6-1	211	10/17/96	27	3	West Florida	Covington, Ga.	FA - '22
9	Delpit, Grant	s	6-3	208	9/20/98	25	5	Louisiana State	Houston, Texas	D2 - '20
23	Emerson Jr., Martin	СВ	6-2	201	9/27/00	23	3	Mississippi State	Pensacola, Fla.	D3a - '22
25	Hailassie, Kahlef	СВ	6-1	195	11/9/00	23	2	Western Kentucky	Elk Grove, Calif.	W. (K.C.) - '23
26	Harden, Myles	СВ	5-11	195	12/13/01	22	R	South Dakota	Miami Gardens, Fla.	D7a - '24
33	Hickman, Ronnie	S	6-1	209	10/11/01	22	2	Ohio State	South Orange, N.J.	FA - '23
12	McLeod, Rodney	S	5-10	185	6/23/90	34	13	Virginia	Hyattsville, Md.	FA - '23
29	Mitchell, Cameron	СВ	5-11	191	9/8/01	23	2	Northwestern	Bolingbrook, III.	D5b - '23
0	Newsome II, Greg	СВ	6-0	192	5/18/00	24	4	Northwestern	Chicago, III.	D1-'21

2024 ROSTER BY EXPERIENCE

	NO	NAME	POS	HT	WT	DOB	AGE	<u>EXP</u>	COLLEGE	HOMETOWN	HOW ACO
13th Year (1)	12	McLeod, Rodney	S	5-10	185	6/23/90	34	13	Virginia	Hyattsville, Md.	FA - '23
11th Year (3)	75	Bitonio, Joel	G	6-4	320	10/11/91	32	11	Nevada	Long Beach, Calif.	D2 - '14
	93	Harris, Shelby	DT	6-2	288	8/11/91	33	11	Illinois State	Milwaukee, Wis.	FA - '23
	7	Hopkins, Dustin	к	6-2	210	10/1/90	33	11	Florida State	Austin, Texas	Tr. (LAC) - '23
10th Year (5)	2	Cooper, Amari	WR	6-1	211	6/17/94	30	10	Alabama	Miami, Fla.	Tr. (Dal.) - '22
	58 47	Hicks, Jordan Hughlett, Charley	LB LS	6-1 6-4	235 248	6/27/92 5/16/90	32 34	10 10	Texas Central Florida	Colorado Springs, Colo. Tampa, Fla.	UFA (Min.) - '24 FA - '14
	99	Smith, Za'Darius	DE	6-4	270	9/8/92	32	10	Kentucky	Montgomery, Ala.	Tr. (Min.) - '23
	5	Winston, Jameis	QB	6-4	230	1/6/94	30	10	Florida State	Bessemer, Ala.	FA - '24
9th Year (2)	78	Conklin, Jack	т	6-6	308	8/17/94	30	9	Michigan State	Plainwell, Mich.	UFA (Ten.) - '20
	72	Jefferson, Quinton	DT	6-4	290	3/31/93	31	9	Maryland	Pittsburgh, Pa.	UFA (NYJ) - '24
8th Year (6)	27	Foreman, D'Onta	RB	6-0	235	4/24/96	28	8	Texas	Texas City, Texas	FA - '24
	95	Garrett, Myles	DE	6-4	272	12/29/95	28	8	Texas A&M	Arlington, Texas	D1a - '17
	85	Njoku, David	TE	6-4	246	7/10/96	28	8	Miami (Fla.)	Cedar Grove, N.J.	D1c - '17
	55	Pocic, Ethan	С	6-6	320	8/5/95	29	8	Louisiana State	Lemont, III.	UFA (Sea.) - '22
	94	Tomlinson, Dalvin	DT	6-3	325	2/18/94	30	8	Alabama	McDonough, Ga.	UFA (Min.) - '23
	4	Watson, Deshaun	QB	6-3	223	9/14/95	29	8	Clemson	Gainesville, Ga.	Tr. (Hou.) - '22
7th Year (6)	88	Akins, Jordan	TE	6-4	245	4/19/92	32	7	Central Florida	Locust Grove, Ga.	UFA (Hou.) - '23
	13	Bojorquez, Corey	Р	6-0	217	9/13/96	28	7	New Mexico	Bellflower, Calif.	UFA (G.B.) - '22
	* 24	Chubb, Nick	RB	5-11	227	12/27/95	28	7	Georgia	Cedartown, Ga.	D2b - '18
	54	Okoronkwo, Ogbo	DE	6-2	250	4/24/95	29	7	Oklahoma	Gainesville, Fla.	UFA (Hou.) - '23
	77 21	Teller, Wyatt Ward, Denzel	G CB	6-4 5-11	315 190	11/21/94 4/28/97	29 27	7 7	Virginia Tech Ohio State	Bealeton, Va. Macedonia, Ohio	Tr. (Buf.) - '19 D1b - '18
	21	Ward, Denzer	CD	5-11	150	4/20/51	21	'	Onio State	Macedonia, Onio	D10-10
6th Year (4)	30	Bush, Devin	LB	5-11	235	7/18/98	26	6	Michigan	Pembroke Pines, Fla.	UFA (Sea.) - '24
	* 22	Hines, Nyheim	RB	5-9	196	11/12/96	27	6	North Carolina State	Garner, N.C.	FA - '24
	90	Hurst II, Maurice	DT	6-2	290	5/9/95	29	6	Michigan	Canton, Mass.	FA - '23
	1	Thornhill, Juan	s	6-0	205	10/19/95	28	6	Virginia	Altavista, Va.	UFA (K.C.) - '23
5th Year (6)	* 74	Adeniji, Hakeem	т	6-4	315	12/8/97	26	5	Kansas	Garland, Texas	UFA (Min.) - '24
· · · · · · · · · · · · · · · · · · ·	9	Delpit, Grant	s	6-3	208	9/20/98	25	5	Louisiana State	Houston, Texas	D2 - '20
	* 68	Dunn, Michael	G	6-5	315	8/28/94	30	5	Maryland	Bethesda, Md.	FA - '23
	53	Harris, Nick	С	6-1	293	11/13/98	25	5	Washington	Inglewood, Calif.	Tr. (Sea.) - '24
	3	Jeudy, Jerry	WR	6-1	195	4/24/99	25	5	Alabama	Deerfield Beach, Fla.	Tr. (Den.) - '24
	71	Wills Jr., Jedrick	т	6-4	307	5/17/99	25	5	Alabama	Lexington, Ky.	D1-'20
4th Year (5)	42	Fields II, Tony	LB	6-0	222	6/18/99	25	4	West Virginia	Las Vegas, Nev.	D5a - '21
	66	Hudson III, James	т	6-5	313	5/13/99	25	4	Cincinnati	Toledo, Ohio	D4a - '21
	8	Moore, Elijah	WR	5-10	180	3/27/00	24	4	Mississippi	Fort Lauderdale, Fla.	Tr. (NYJ) - 23
	0	Newsome II, Greg	СВ	6-0	192	5/18/00	24	4	Northwestern	Chicago, III.	D1-'21
	6	Owusu-Koramoah, Jeremiah	LB	6-2	221	11/4/99	24	4	Notre Dame	Hampton, Va.	D2-'21
3rd Year (6)	37	Bell, D'Anthony	s	6-1	211	10/17/96	27	3	West Florida	Covington, Ga.	FA - '22
	16	Darden, Jaelon	WR	5-8	175	1/14/99	25	3	North Texas	Houston, Texas	FA - '24
	23	Emerson Jr., Martin	СВ	6-2	201	9/27/00	23	3	Mississippi State	Pensacola, Fla.	D3a - '22
	34	Ford, Jerome	RB	5-10	210	9/12/99	25	3	Cincinnati	Tampa, Fla.	D5 - '22
	20 91	Strong Jr., Pierre Wright, Alex	RB DE	5-11 6-5	215 267	12/10/98 9/5/00	25 24	3 3	South Dakota State UAB	Little Rock, Ark. Elba. Ala.	Tr. (N.E.) - '23 D3b - '22
	91	Winght, Alex	DE	0-5	207	9/ 5/ 00	24	3	OAB	Elba, Ala.	D30- 22
2nd Year (9)	43	Diabate, Mohamoud	LB	6-4	225	5/18/01	23	2	Utah	Auburn, Ala.	FA - '23
	25	Hailassie, Kahlef	СВ	6-1	195	11/9/00	23	2	Western Kentucky	Elk Grove, Calif.	W. (K.C.) - '23
	33	Hickman, Ronnie	S	6-1	209	10/11/01	22	2	Ohio State	South Orange, N.J.	FA - '23
	79	Jones, Dawand	T	6-8	374	8/6/01	23	2	Ohio State	Indianapolis, Ind.	D4a - '23
	57 29	McGuire, Isaiah Mitchell, Cameron	DE CB	6-4 5-11	268 191	7/27/01 9/8/01	23 23	2 2	Missouri Northwestern	Tulsa, Okla. Bolingbrook, III.	D4b - '23 D5b - '23
	17	Thompson-Robinson, Dorian	QB	6-2	203	11/14/99	24	2	UCLA	Las Vegas, Nev.	D5a - '23
	19	Tillman, Cedric	WR	6-3	215	4/19/00	24	2	Tennessee	Las Vegas, Nev.	D3a - '23
	* 56	Wypler, Luke	С	6-3	303	5/3/01	23	2	Ohio State	Montvale, N.J.	D6 - '23
1st Year (1)	* 36	Bouyer-Randle, Brandon	LB	6-2	240	5/2/97	27	1	Connecticut	Battle Creek, Mich.	FA - '24
Rookie (7)	67	Cohen, Javion	G	6-4	322	8/8/02	22	R	Miami (Fla.)	Phenix City, Ala.	FA - '24
.,	* 51	Hall, Jr., Mike	DT	6-3	300	6/13/03	21	R	Ohio State	Streetsboro, Ohio	D2 - '24
	26	Harden, Myles	СВ	5-11	195	12/13/01	22	R	South Dakota	Miami Gardens, Fla.	D7a - '24
	80	Thrash, Jamari	WR	6-0	190	12/19/00	23	R	Louisville	LaGrange, Ga.	D5 - '24
	40 * 31	Watson, Nathaniel	LB	6-0	233	9/1/00 12/9/99	24 24	R	Mississippi State	Maplesville, Ala.	D6 - '24
	* 31 70	Williams, Chase Zinter, Zak	S G	6-1 6-6	195 310	12/9/99 4/17/01	24 23	R R	San Jose State Michigan	Eastvale, Calif. North Andover, Mass.	FA - '24 D3 - '24
	10	····,··	~	2.2		.,, 01			······		

* Denotes player on a reserve list

HOW THE BROWNS WERE BUILT ROOKINS XL22 641

YEAR	1st Round Plck	2nd Round Pick	3rd Round Plok	4th Round Pick	5th Round Pick	6th Round Pick	7th Round Plok	Unrestricted Free Agent	Undrafted Free Agent	Street Free Agent	Trade	Walver
2024		*Mike Hall Jr.	Zak Zinter		Jamari Thrash	Nathaniel Watson	Myles Harden	*Hakeem Adeniji (Min.)	Javion Cohen	*Brandon Bouyer-Randle Nick Harris (Sea.)	Nick Harris (Sea.)	
					_	_		Devin Bush (Sea.)		Jaelon Darden	Jerry Jeudy (Den.)	
					_	_		Jordan Hicks (Min.)		D'Onta Foreman		
						_		Quinton Jefferson (NYJ)		*Nyheim Hines		
					_	_				*Chase Williams		
					_	_				Jameis Winston		
2023			Cedric Tillman	Dawand Jones	Dorian Thompson-Robinson *Luke Wypler	*Luke Wypler		Jordan Akins (Hou.)	Mohamoud Diabate	*Michael Dunn	Dustin Hopkins (LAC)	Kahlef Hailassie (K.C.)
				Isaiah McGuire	Cameron Mitchell	_		Ogbo Okoronkwo (Hou.)	Ronnie Hickman	Shelby Harris	Elijah Moore (NYJ)	
					_	_		Juan Thornhill (K.C.)		Maurice Hurst	Za'Darius Smith (Min.)	
								Dalvin Tomlinson (Min.)		Rodney McLeod	Pierre Strong Jr. (N.E.)	
2022			Martin Emerson Jr.		Jerome Ford			Corey Bojorquez (G.B.)	D'Anthony Bell		Amari Cooper (Dal.)	
			Alex Wright					Ethan Pocic (Sea.)			Deshaun Watson (Hou.)	
2021	Greg Newsome II	Jeremiah Owusu-Koramoah		James Hudson III	Tony Fields II							
2020	Jedrick Wills Jr.	Grant Delpit						Jack Conklin (Ten.)				
2019											Wyatt Teller (Buf.)	
2018	Denzel Ward	*Nick Chubb										
2017	Myles Garrett											
	David Njoku											
2014		Joel Bitonio								Charley Hughlett		
* Denot	* Denotes plaver on a reserve list	e list										

Denotes player on a reserve list

Roster break down: 25 draft picks (5 first round picks. 5 2nd round picks. 4 3rd round picks, 3 4th round picks, 2 6th round picks, 1 7th round picks). 27 free agents (11 unrestricted free agents, 4 undrafted free agents, 12 street free agents). 9 we trade. 1 via waivers.

80 Jamari Thrash 66 James Hudson III 67 Javion Cohen 53 Nick Harris 70 Zak Zinter 79 Dawand Jones 88 Jordan Akins 5 Jameis Winston

20 Pierre Strong Jr.

16 Jaelon Darden 19 Cedric Tillman

34 Jerome Ford

OFFENSE

WR	2 Amari Cooper
LT	71 Jedrick Wills Jr.
LG	75 Joel Bitonio
С	55 Ethan Pocic
RG	77 Wyatt Teller
RT	78 Jack Conklin
TE	(85 David Njoku)
QB	4 Deshaun Watson
RB	34 Jerome Ford
WR	8 Elijah Moore
WR	3 Jerry Jeudy

DEFENSE DE

DE	95 Myles Garrett	54 Ogbo Okoronkwo
DT	94 Dalvin Tomlinson	(90 Maurice Hurst II)
DT	93 Shelby Harris	72 Quinton Jefferson
DE	99 Za'Darius Smith	91 Alex Wright
LB	6 Jeremiah Owusu-Koramoah	(42 Tony Fields II)
LB	58 Jordan Hicks	(43 Mohamoud Diabate)
LB	30 Devin Bush	40 Nathaniel Watson
СВ	21 Denzel Ward	29 Cameron Mitchell
СВ	0 Greg Newsome II	23 Martin Emerson Jr.
S	9 Grant Delpit	12 Rodney McLeod
S	1 Juan Thornhill	33 Ronnie Hickman

SPECIAL TEAMS

-	-
Р	13 Corey Bojorquez
к	7 Dustin Hopkins
н	13 Corey Bojorquez
KR	20 Pierre Strong Jr.
PR	8 Elijah Moore
LS	47 Charley Hughlett

Rookies are underlined Injured players are in [brackets] 17 Dorian Thompson-Robinson 27 D'Onta Foreman

57 Isaiah McGuire

26 Myles Harden 25 Kahlef Hailassie 37 D'Anthony Bell

PRONUNCIATION GUIDE

Jordan <u>Akins</u>	AIK-ins
Joel <u>Bitonio</u>	buh-TONE-ee-oh
Corey <u>Bojorquez</u>	boh-HORK-ezz
<u>Javion</u> Cohen	JAY-viy-ahn
<u>Mohamoud Diabate</u>	mah-MOOD dee-ah-BAH-tay
<u>D'onta</u> Foreman	dee-ON-tay
<u>Kahlef Hailassie</u>	kuh-LEEF huh-LAW-see
Charley <u>Hughlett</u>	HEW-lit

JUDY
muh-CLOUD
nuh-JOE-koo
OH-bow oh-kor-RON-kwoo
oh-WOO-sue CORE-ah-MOH-uh
POH-sick
zuh-DARE-ee-us
juh-MAR-ee

2024 PARTICIPATION CHART

	vs. DAL	at JAX	vs. NYG	at LV	at WAS	at PHI	vs. CIN	vs. BLT		ICIPATION F at NO	vs. PIT	at DEN	at PIT	vs. KC	at CIN	vs. MIA	at BLT				
Players	VS. UAL 9/8	at JAX 9/15	VS. NY6 9/22	at LV 9/29	at was 10/6	at PH1 10/13	VS. CIN 10/20	VS. BL1 10/27	VS. LAU 11/3	at NU 11/17	vs. P11 11/21	at DEN 12/2	at P11 12/8	VS. KU 12/15	at CIN 12/19	VS. MIA 12/29	TBA	GP	6S	DNP	IN
Adeniji, Hakeem	IR																	0	0	0	0
Akins, Jordan	X																	1	0	0	0
Bell, D'Anthony	X																	1	0	0	0
Bell, David Bitonio, Joel	PS																	0	0	0	0
Biconio, Joei Bojorquez, Corey	LG																	1	0	0	0
Boyer-Randle, Brandon	IR																	0	0	0	0
Briggs, Jowon	PS																	0	0	0	0
Brightwell, Gary	PS																	0	0	0	0
Brown II, Tony	PS																	0	0	0	0
Bush, Devin	X																	1	0	0	0
Chubb, Nick	PUP																	0	0	0	0
Cohen, Javion Conklin, Jack	IA IA																	0	0	0	1
Cooper, Amari	WR																	1	1	0	0
Darden, Jaelon	X																	1	0	0	0
Delpit, Grant	S																	1	1	0	0
Diabate, Mohamoud	X																	1	0	0	0
Dunn, Michael	NFI																	0	0	0	0
Edmonds, Christopher	PS																	0	0	0	0
Emerson Jr., Martin	CB																	1	1	0	0
Fields II, Tony Ford Ir, Miko	X																	1	0	0	0
Ford Jr., Mike Ford, Jerome	RB																	1	1	0	0
Foreman, D'Onta	X																	1	0	0	0
Garrett, Myles	DE																	1	1	0	0
Griffin, Tulu	PS																	0	0	0	0
Hailassie, Kahlef	IA																	0	0	0	1
Hall, Jr., Mike	CEL																	0	0	0	0
Hardee Sr., Justin	PS																	0	0	0	0
Harden, Myles	IA																	0	0	0	1
Harris, Nick Harris, Challey	DNP																	0	0	1	0
Harris, Shelby Hickman, Ronnie	X																	1	0	0	0
Hicks, Jordan	LB																	1	1	0	0
Hines, Nyheim	NFI																	0	0	0	0
Hopkins, Dustin	X																	1	0	0	0
Hudson III, James	เา																	1	1	0	0
Hughlett, Charley	X																	1	0	0	0
Hurst II, Maurice	DT																	1	1	0	0
Ifedi, Germain	X																	1	0	0	0
Jefferson, Quinton	X																	1	0	0	0
Jeudy, Jerry Jones, Dawand	RT																	1	1	0	0
Kamara, Sam	PS																	0	0	0	0
Latu, Cameron	PS																	0	0	0	0
Mbaeteka, Roy	PS																	0	0	0	0
McGuire, Isaiah	IA																	0	0	0	1
McLeod, Rodney	X																	1	0	0	0
Mitchell, Cameron	X																	1	0	0	0
Moore, Elijah	WR																	1	1	0	0
Newsome II, Greg Njoku, David	CB TE																	1	1	0	0
Okoronkwo, Ogbo	X																	1	0	0	0
Owusu-Koramoah, Jeremiah	LB																	î	1	0	0
Pocic, Ethan	C																	1	1	0	0
Proche II, James	PS																	0	0	0	0
Reid, Winston	PS																	0	0	0	0
Smith, Za'Darius	DE																	1	1	0	0
Strong Jr., Pierre	X																	1	0	0	0
Teller, Wyatt	RG																	1	1	0	0
Thompson, Lorenzo Thompson-Robinson, Dorian	PS IA																	0	0	0	1
Thompson Roomson, bonan Thornhill, Juan	S																	1	1	0	0
Thrash, Jamari	DNP																	0	0	1	0
Tillman, Cedric	X																	1	0	0	0
Tomlinson, Dalvin	DT																	1	1	0	0
Ward, Denzel	CB																	1	1	0	0
Watson, Deshaun	QB																	1	1	0	0
Watson, Nathaniel	X																	1	0	0	0
Whiteheart, Blake	PS																	0	0	0	0
Williams, Chase Wills Jr., Jedrick	IR IA																	0	0	0	0
Wills Jr., Jedrick Winston, Jameis	DNP																	0	0	1	0
Winston, Jameis Woods II, Michael	PS																	0	0	0	0
	x																	1	0	0	0
wright, Alex			-			-	-											-			
Wright, Alex Wypler, Luke	IR																	0	0	0	0

2024 TRANSACTIONS

JANUARY

15	Signed WR Jaelon Darden to the Reserve/Future list.								
	Signed CB Vincent Gray to the Reserve/Future list.								
	Signed RB John Kelly Jr. to the Reserve/Future list.								
	Signed TE Zaire Mitchell-Paden to the Reserve/Future list.								
	Signed T Justin Murray to the Reserve/Future list.								
	Signed DE Lonnie Phelps to the Reserve/Future list.								
	Signed LB Charlie Thomas III to the Reserve/Future list.								
	Signed DE Isaiah Thomas to the Reserve/Future list.								
	Signed DT Chris Williams to the Reserve/Future list.								

- 16 Signed DT Jayden Peevy to the Reserve/Future list.
- Signed LB Caleb Johnson to the Reserve/Future list.
 Signed K Lucas Havrisik to the Reserve/Future list.

FEBRUARY

5	Named Ken Dorsey offensive coordinator.
	Named Tommy Rees tight ends/pass game specialist.
	Named Jacques Cesaire defensive line coach.
	Named Duce Staley running backs coach.

Named Andy Dickerson offensive line coach.
 Named Roy Istvan assistant offensive line coach.

MARCH

WINITON	
13	Browns traded 2024 5th and 6th round picks to Denver for WR Jerry Jeudy.
	Re-signed DE Za'Darius Smith.
14	Signed LB Jordan Hick as unrestricted free agent.
14	с с
	Signed T Hakeem Adeniji as unrestricted free agent.
	Re-signed G Michael Dunn.
	Re-signed DT Shelby Harris.
15	Signed LB Devin Bush as unrestricted free agent.
	Signed FB Giovanni Ricci.
	Re-signed P Corey Bojorquez.
	Re-signed DT Maurice Hurst II.
18	Signed RB Nyheim Hines.
19	Signed WR Jerry Jeudy to three-year extension.
	Signed DT Quinton Jefferson as unrestricted free agent.
	Re-signed WR James Proche II.
	Signed CB Tony Brown II.
20	Signed QB Jameis Winston.
	Signed QB Tyler Huntley as unrestricted free agent.
22	Signed D'Onta Foreman.
25	Re-signed S Rodney McLeod.
	Signed K Cade York.
	•

APRIL

- 2 Signed CB Justin Hardee Sr. as unrestricted free agent.
- 12 Traded T Leroy Watson IV to Tennessee for 2024 7th round pick.
- 15 Signed exclusive rights free agent DE Sam Kamara. Waived G Drew Forbes.

- 17 Placed T Justin Murray on reserve/retired.
- 18 Signed T Germain Ifedi.
- 26 Drafted DT Mike Hall Jr. with the 54th overall pick. Drafted G Zak Zinter with the 85th overall pick.

27 Drafted WR Jamari Thrash with the 156th overall pick.
 Drafted LB Nathaniel Watson with the 206th overall pick.
 Drafted CB Myles Harden with the 227th overall pick.
 Drafted DT Jowon Briggs with the 243rd overall pick.

29 Signed T Roy Mbaeteka as international player.

MAY

- 6 Signed C Brian Allen.
- 9 Waived C Dawson Deaton with an injury designation.
- 10 Signed G Zak Zinter. Signed WR Jamari Thrash. Signed LB Nathaniel Watson. Signed CB Myles Harden. Signed DT Jowon Briggs. Signed Ahmarean Brown as an undrafted free agent. Signed Javion Cohen as an undrafted free agent. Signed Christopher Edmonds as an undrafted free agent. Signed Dyshawn Gales as an undrafted free agent. Signed Winston Reid as an undrafted free agent. Signed Aidan Robbins as an undrafted free agent. Signed Lorenzo Thompson as an undrafted free agent. Signed Treyton Welch as an undrafted free agent. Signed QB Jacob Sirmon. 12 Claimed T Kellen Diesch via waivers from Pittsburgh. 14 Signed WR Jalen Camp. Waived K Lucas Havrisik. 16 Waived T Kellen Diesch with a failed physical designation. 20 Signed K Lucas Havrisik. Waived QB Jacob Sirmon. 21 Signed WR Matt Landers.

JUNE

4	Waived K Lucas Havrisik.
5	Signed S Brady Breeze.
7	Signed DT Mike Hall Jr.
	Signed G Wyatt Davis.
	Waived DT Jayden Peevy.
20	Waived DE Lonnie Phelps.

JULY

17 Signed K Dustin Hopkins to three-year exten	sion.
--	-------

Placed S D'Anthony Bell on Active/Physically Unable to Perform.
 Placed RB Nick Chubb on Active/Physically Unable to Perform.
 Placed T Jack Conklin on Active/Physically Unable to Perform.
 Placed DT Dalvin Tomlinson on Active/Physically Unable to Perform.
 Placed T Jedrick Wills Jr. on Active/Physically Unable to Perform.

WEEK 2 AT JACKSONVILLE

2024 TRANSACTIONS

	Placed RB Nyheim Hines on Active/Non-Football Injury. Placed CB Greg Newsome II on Active/Non-Football Injury. Signed DE Jeremiah Martin. Signed T Chim Okorafor.
30	Waived LB Caleb Johnson. Placed C Brian Allen on Reserve/Injured. Signed G Zack Johnson.
AUGUST	
1	Placed LB Charlie Thomas III on Reserve/Injured.
	Signed LB Caleb Johnson.
3	Released C Brian Allen from injured reserve.
4	Signed CB Faion Hicks.
_	Waived CB Dyshawn Gales.
5	Released LB Charlie Thomas III from injured reserve.
6	Signed DE Marcus Haynes.
	Signed LB Landon Honeycutt.
	Waived WR Jalen Camp. Waived G Chim Okorafor.
8	Signed LS Rex Sunahara.
U	Waived CB Faion Hicks.
12	Traded 2026 6th round pick to Seattle for C Nick Harris and 2026
IL	7th round pick.
	Signed LB Brandon Bouyer-Randle.
	Signed CB Faion Hicks.
	Signed S Chase Williams.
	Waived CB Vincent Gray with an injury designation.
	Waived DE Marcus Haynes.
	Waived LS Rex Sunahara.
	Terminated contract of RB John Kelly Jr.
14	Signed LB Jeremiah Owusu-Koramoah to three-year extension.
16	Signed S Tyler Coyle.
	Signed LS Rex Sunahara.
	Waived S Brady Breeze with an injury designation.
10	Waived LB Brandon Bouyer-Randle.
18	Waived CB Vincent Gray from injured reserve.
19	Signed LB Brandon Bouyer-Randle.
	Signed T Chim Okorafor. Placed T Hakeem Adeniji on injured reserve.
	Waived WR Matt Landers.
21	Signed LB Marvin Moody.
LI	Waived LB Brandon Bouyer-Randle with an injury designation.
22	Signed RB Jacob Saylors.
	Terminated the contract of TE Giovanni Ricci with an injury
	designation.
	Traded K Cade York to Washington for 2025 conditional 7th round
	pick.
23	Signed K Lucas Harvisik.
24	Traded DT Chris Williams and 2025 7th round pick to Chicago for 2025 6th round pick.

S D'Anthony Bell passed physical. T Jack Conklin passed physical. CB Greg Newsome II passed physical. DT Dalvin Tomlinson passed physical. T Jedrick Wills Jr. passed physical. Waived S Tyler Coyle. Waived G Wyatt Davis. Waived K Lucas Havrisik. Waived CB Faion Hicks. Waived LB Landon Honeycutt. Waived LB Caleb Johnson. Waived G Zack Johnson. Waived DE Jeremiah Martin. Waived T Roy Mbaeteka. Waived LB Marvin Moody. Waived T Chim Okorafor. Waived RB Aidan Robbins. Waived RB Jacob Saylors. Waived LS Rex Sunahara. Waived DE Isaiah Thomas. Waived S Chase Williams with an injury designation. Waived DT Jowon Briggs. Waived WR Ahmarean Brown. Waived WR Jaelon Darden. Waived S Christopher Edmonds. Waived DT Siaki Ika. Waived DT Sam Kamara. Waived TE Zaire Mitchell-Paden. Waived LB Winston Reid. Waived T Lorenzo Thompson. Waived TE Treyon Welch. Waived WR Michael Woods II. Terminated the contract of CB Tony Brown II. Terminated the contract of RB D'Onta Foreman. Terminated the contract of CB Justin Hardee Sr. Terminated the contract of T German Ifedi. Terminated the contract of WR James Proche II. Placed G Michaell Dunn on reseve/NFI - designated for return. Placed RB Nyheim Hines on reseve/NFI. Placed RB Nick Chubb on reserve/PUP. Placed DT Michael Hall Jr. on exempt/Commissioner permission. Placed C Luke Wypler on injured reserve. Waived S Brady Breeze from injured reserve. Signed DT Jowon Briggs to practice squad. Signed CB Tony Brown II to practice squad. Signed WR Jaelon Darden to practice squad. Signed S Christopher Edmonds to practice squad. Signed CB Justin Hardee Jr. to practice squad. Signed T Germain Ifedi to practice squad.

Signed DT Sam Kamara to practice squad.

26

27

28

WEEK 2 AT JACKSONVILLE

2024 TRANSACTIONS

Signed T Roy Mbaeteka to practice squad. Signed WR James Proche II to practice squad. Signed LB Winston Reid to practice squad. Signed LS Rex Sunahara to practice squad. Signed T Lorenzo Thompson to practice squad. Signed WR Michael Woods II to practice squad. Signed RB D'Onta Foreman. Terminated the Contract of QB Tyler Huntley. Signed RB Gary Brightwell to practice squad. Signed CB Mike Ford Jr. to practice squad. Signed TE Blake Whiteheart to practice squad. Signed WR Tulu Griffin to practice squad. Signed TE Cameron Latu to practice squad. Released LS Rex Sunahara from practice squad.

SEPTEMBER

29

- 5 Waived WR David Bell.
- 8 Signed WR Jaelon Darden to active roster from practice squad. Elevated CB Mike Ford Jr. to active roster from practice squad. Elevated T Germain Ifedi to active roster from practice squad. Signed WR David Bell to practice squad.
- 9 CB Mike Ford Jr. reverted back to practice squad. T Germain Ifedi reverted back to practice squad.

THE LAST TIME IN THE REGULAR SEASON

PUNT RETURNED FOR A TD

By Browns Donovan Peoples-Jones, 76 yards (12/4/22 at HOU)

By Opponent **KaVontae Turpin, 60 yards (9/8/24 vs. DAL)**

KICKOFF RETURNED FOR A TD By Browns Joshua Cribbs, 100 yards & 103 yards (12/20/09 at KC)

By Opponent Dameon Pierce, 98 yards (12/24/23 at HOU)

INTERCEPTION RETURNED FOR A TD

By Browns Ronnie Hickman, 30 yards (12/28/23 vs NYJ)

By Opponent Kyle Hamilton, 18 yards (11/12/23 at BAL)

TWO INTERCEPTIONS IN SAME GAME

By Browns MJ Emerson (12/10/23 vs. JAX)

By Opponent Rasul Douglas (12/25/21 at GB)

THREE INTERCEPTIONS IN SAME GAME By Browns Anthony Henry (11/18/01 at BAL)

By Opponent Kevin Byard (10/22/17 vs. TEN)

FUMBLE RETURNED FOR A TD By Browns Tony Fields II (10/22/23 at IND)

By Opponent TJ Watt (9/18/23 at PIT)

PUNT BLOCK RETURNED FOR A TD By Browns Andre King, 28 yards (11/30/03 at SEA)

By Opponent Anthony Chickillo, 16 yards (9/10/17 vs. PIT)

PUNT BLOCKED By Browns Marlon Moore (11/5/15 at CIN)

By Opponent Davis Moore (10/13/19 vs. SEA)

SHUTOUT SCORED

By Browns at Cleveland 27, Arizona O (11/5/23)

By Opponent vs. Cincinnati 30, Cleveland O (12/14/14)

PAT BLOCKED

By Browns Sheldon Richardson (12/27/20 at NYJ)

By Opponent Levi Onwuzurike (11/21/21 vs. DET)

TWO-POINT CONVERSION

By Browns Deshaun Watson run (11/12/23 at BAL)

By Opponent Kenny Pickett-Diontae Johnson pass (1/8/22 at PIT)

FIELD GOAL BLOCKED

By Browns Shelby Harris (12/28/23 vs. NYJ)

By Opponent B.J. Hill (10/31/22 vs. CIN)

FIELD GOAL BLOCKED RETURNED FOR TD

By Browns Leigh Bodden, 59 yards (11/13/05 at PIT)

By Opponent Will Hill III, 62 yards (11/30/15 vs. BAL)

SAFETY SCORED

By Browns Carson Wentz sacked in the end zone by Olivier Vernon (11/22/20 vs. PHI)

By Opponent Joe Flacco sacked in the end zone by K. Turner and A. Donald (12/3/23 at LAR)

100 YARDS RUSHING

By Browns Jerome Ford, 107 yards (11/12/23 at BAL)

By Opponent Joe Mixon, 111 yards (1/7/24 at CIN)

100 YARDS RUSHING IN A HALF

By Browns Nick Chubb, 104 yards in second half (11/29/20 at JAX)

By Opponent Jaylen Warren, 110 yards (11/19/23 vs. PIT)

THE LAST TIME IN THE REGULAR SEASON

200 YARDS RUSHING

By Browns Jerome Harrison, 286 yards (12/20/09 at KC)

By Opponent Ahmad Bradshaw, 200 yards (10/7/12 at NYG)

BACK-TO-BACK 100-YARD RUSHING GAMES

By Browns Nick Chubb, 113 yards (9/22/22 vs. PIT), Nick Chubb, 118 yards (10/2/22 at ATL), Nick Chubb, 134 yards (10/9/22 vs. LAC)

By Opponent Rhamondre Stevenson, 100 (11/14/21 at NE), D'Andre Swift, 136 (11/21/21 vs. DET)

TWO 100-YARD RUSHERS IN SAME GAME

By Browns Nick Chubb (126) & Kareem Hunt (104) (11/15/20 vs. HOU)

By Opponent Arian Foster (124) & Ben Tate (115) (11/6/11 at HOU)

TWO RUSHING TOUCHDOWNS

By Browns Kareem Hunt (10/22/23 at IND)

By Opponent Gardner Minshew (10/22/23 at IND)

THREE RUSHING TOUCHDOWNS By Browns Nick Chubb (9/18/22 vs. NYJ)

By Opponent Kenyan Drake (4) (12/15/19 at ARI)

FOUR RUSHING TOUCHDOWNS

By Browns Jamal Lewis (11/4/07 vs. SEA)

By Opponent Kenyan Drake (12/15/19 at ARI)

SUCCESSFUL ONSIDE KICK By Browns October 16, 2016 (at TEN)

By Opponent September 18, 2022 (vs. NYJ)

OT GAME WON By Browns Cleveland 23 vs. Tampa Bay 17 (11/27/22 vs. TB)

By Opponent Tampa Bay 26 vs. Cleveland 23 (10/21/18)

300 YARDS PASSING

By Browns Joe Flacco, 309 yards (29-19, 3 TD, 1 INT)(12/28/23 vs. NYJ)

By Opponent Baily Zappe, 309 yards (24-34, 2 TD, 0 INT) (10/16/22 vs. NE)

BACK-TO-BACK 300-YARD PASSING GAMES

By Browns Joe Flacco, 311 yards (45-26, 3 TD, 1 INT) (12/10/23 vs. JAX), Joe Flacco, 374 yards (44-28, 2 TD, 3 INT) (12/17/23 vs. CHI) Joe Flacco, 368 yards (42-27, 3 TD, 2INTO(12/24/23 at HOU) Joe Flacco, 309 yards (29-19, 3 TD, 1 INT)(12/28/23 vs. NYJ).

By Opponent Matt Ryan, 330 yards (38-52, 2 TD) (11/11/18 vs. ATL), Patrick Mahomes, 375 yards (23-32, 3 TD, INT) (11/4/18 vs. KC)

400 YARDS PASSING

By Browns Josh McCown, 457 yards (36-51, 2 TD) (10/11/15 at BAL)

By Opponent Joe Burrow, 406 yards (35-47, 3 TD, 1 INT) (10/25/20 at CIN)

200 YARDS PASSING IN A HALF

By Browns Joe Flacco, 296 yards in first half (12/28/23 vs NYJ)

By Opponent Joe Flacco, 208 yards in second half (9/18/22 vs. NYJ)

THREE TOUCHDOWN PASSES

By Browns Joe Flacco (12/28/23 vs NYJ)

By Opponent J. Browning (1/8/24 at CIN)

FOUR TOUCHDOWN PASSES

By Browns Baker Mayfield (12/6/20 at TEN)

By Opponent Kyler Murray (10/17/21 vs. ARI)

FIVE TOUCHDOWN PASSES

By Browns Baker Mayfield (10/25/20 at CIN)

By Opponent Matthew Stafford (11/22/09 at DET)

SIX TOUCHDOWN PASSES

By Browns None

By Opponent Carson Palmer (9/16/07 vs. CIN)

THE LAST TIME IN THE REGULAR SEASON

100 YARDS RECEIVING

By Browns David Njoku, 134 yards (12/28/23 vs. NYJ)

By Opponent Josh Downs, 125 yards (10/22/23 at IND)

100 YARDS RECEIVING IN A HALF By Browns David Njoku, 128 yards in first half (12/28/23 vs. NYJ)

By Opponent Mark Andrews, 107 yards in second half (12/12/21 vs. BAL)

TWO 100-YARD RECEIVERS IN SAME GAME

By Browns Amari Cooper (109) & David Njoku (104) (12/17/23 vs. CHI)

By Opponent Mark Andrews (115) & Rashod Bateman (103) (12/12/21 vs. BAL)

BACK-TO-BACK 100-YARD RECEIVING GAMES

By Browns Amari Cooper, 101 yards (9/18/22 vs. NYJ), Amari Cooper, 101 yards (9/22/22 vs. PIT)

By Opponent Robbie Anderson, 102 yards (9/11/22 vs. Car), Garrett Wilson, 102 yards (9/18/22 vs. NYJ)

<mark>200 YARDS RECEIVING</mark> By Browns Amari Cooper, 265 yards (12/24/23 at HOU)

By Opponent Terrell Owens, 222 yards (10/3/10 vs. CIN)

TWO RECEIVING TOUCHDOWNS

By Browns David Bell (1/8/24 at CIN)

By Opponent Evan Engram (12/10/23 vs. JAX)

THREE RECEIVING TOUCHDOWNS By Browns Jordan Cameron (9/22/13 at MIN)

By Opponent Martellus Bennett (10/9/16 vs. NE)

500 YARDS TOTAL OFFENSE By Browns 531 yards (10/10/21 at LAC)

By Opponent 503 yards (10/25/20 at CIN)

TWO SACKS

By Browns Za'Darius Smith, 2.0 (12/24/23 at HOU)

By Opponent Eric Hendricks (2.0) and DeMarcus Lawrence (2.0) (9/8 vs. DAL)

THREE SACKS

By Browns Myles Garrett, 3.5 (9/24/23 vs. TEN)

By Opponent T.J. Watt, 4.0 (1/3/22 at PIT)

FOUR SACKS

By Browns Myles Garrett, 4.5 (9/26/21 vs. CHI)

By Opponent T.J. Watt, 4.0 (1/3/22 at PIT)

FOUR FIELD GOALS

By Browns Dustin Hopkins (11/12/23 at BAL)

By Opponent Tyler Bass (6) (11/20/22 at BUF)

FIVE FIELD GOALS

By Browns Phil Dawson (11/4/12 vs. BAL)

By Opponent Tyler Bass (6) (11/20/22 at BUF)

SIX FIELD GOALS

By Browns Phil Dawson (11/5/06 at SD)

By Opponent Tyler Bass (11/20/22 at BUF)

Cleveland Browns / Week 1 / Through Sunday, September 8, 2024 / Regular Season

Penalty 2 0 J.Ford 6 25 4.2 8 3rd Down: Made/Att 2/15 4/14 D.Njoku 4 44 11.0 29 3rd Down Pct. 13.3% 28.6% J.Akins 3 27 9.0 13 4th Down Made/Att 3/5 0/0 J.Jeudy 3 25 8.3 15 4th Down Pct. 60.0% 0.0 E.Moore 3 9 3.0 4 Possession Avg. 30:54 29:06 P.Strong 2 20 10.0 20 Total Net Yards 230 265 A.Cooper 2 16 8.0 10 Avg. Per Game 230.0 265.0 C.Tillman 1 3 3.0 3 Net Yards Rushing 93 102.0 Interceptions No. Yds Avg Long Avg. Per Game 137.0 163.0 C.Bojorquez 7 357 51.0 37.3 0 1 62 Avg. Per Game 137.0 163.0 C.Bojorquez 7 357 <th>Won 0, Lost 1</th> <th></th> <th></th> <th></th> <th></th> <th></th> <th></th> <th></th> <th></th> <th>Rushing</th> <th></th> <th></th> <th>No.</th> <th></th> <th>Yds</th> <th></th> <th>-</th> <th>Long</th> <th>Т</th>	Won 0, Lost 1									Rushing			No.		Yds		-	Long	Т
Basis Generation Participant Participant																			
Cleveland Opponents 19 93 4.9 16 Rushing 5 7 Opponents 25 102 4.1 12 Passing 8 8 Receiving No. Yds Avg Long Penalty Penalty 2 0 J.Ford 6 25 4.2 8 3rd Down: Made/Att 215 4/14 D.Njoku 4 44 11.0 29 3rd Down: Made/Att 3.3 27 9.0 13 25 8.3 15 4th Down: Made/Att 3.0% 3 25 8.3 15 4.0 0.0 2.0 10.0 20 10.0 20 10.0 20 10.0 20 10.0 20 10.0 20 10.0 20 10.0 20 10.0 20 10.0 20 10.0 20 10.0 20 10.0 20 10.0 20 10.0 20 20 10.0 20	9/8/2024 L		17 - 3	33	C)allas C	owboys	6											
No.harish Downs 113						Clev	eland	Oppo	onent	•								-	
Kushing 5 7 Function End Kushing Kushin	Total First Downs						15		15										
Prenalty 2 0 J.Ford 6 2.5 4.2 8 2.5 1.5 2.5 1.5 2.5 1.5 2.5 1.5 2.5 1.5 2.5 1.5 2.5 4.2 8 3.3 2.7 9.0 1.3 3.2 7 9.0 1.3 3.2 7 9.0 1.3 3.2 7 9.0 1.3 3.2 7 9.0 1.3 3.2 7 9.0 1.3 3.0 4 1.0 2.9 9.0 1.3 4.1 1.3 3.0 4 1.0 2.0 1.0 2.0 1.0 2.0 1.0 2.0 1.0 2.0 1.0 2.0 1.0 2.0 1.0 2.0 1.0 2.0 1.0 2.0 1.0 2.0 1.0 2.0 1.0 2.0 1.0 2.0 1.0 2.0 1.0 2.0 2.0 1.0 2.0 2.0 1.0 <th2.0< th=""> 1.0 <th2.0< th=""> <th2.0< <="" td=""><td>Rushing</td><td></td><td></td><td></td><td></td><td></td><td>5</td><td></td><td>7</td><td>Opponents</td><td></td><td></td><td>25</td><td></td><td>102</td><td></td><td>4.1</td><td>12</td><td></td></th2.0<></th2.0<></th2.0<>	Rushing						5		7	Opponents			25		102		4.1	12	
Penalty 2 0 J.Ford 6 25 4.2 8 Srd Down: Made/Att 2/15 4/14 D.Njoku 4 44 11.0 29 Srd Down: Made/Att 33,3 28,6% J.Kins 3 27 9.0 13 4th Down: Made/Att 30,5 000 J.Jeudy 3 25 8.3 15 4th Down: Made/Att 30,54 29:06 P.Strong 2 20 10.0 20 Total Net Yards 230,0 265 A.Cooper 2 16 8.0 10 Avg. Per Game 230,0 265,0 C.Tillman 1 3 3,0 3 Avg. Per Game 93,0 102,0 Interceptions No. Yds Avg Long 7 Total Rushes 19 25 Opponents 19 179 9.4 34 Avg. Per Game 93,0 102,0 Interceptions No. Yds Avg Long 7 Total Rushes 19 177 637 51.0 37.3 0 1<	Passing						8		8	Receiving			No.		Yds	1	Ava	Lona	т
3rd Down: Made/Att 2/15 4/14 D.Njoku 4 44 11.0 29 3rd Down Pct. 13.3% 28.6% J.Akins 3 27 9.0 13 4th Down: Made/Att 3/5 0/0 J.Jeudy 3 225 8.3 15 4th Down: Made/Att 30:54 29:06 P.Strong 2 20 10.0 20 Possession Avg. 230:0 265.0 C.Tillman 1 3 3.0 3 Avg. Per Game 230.0 265.0 C.Tillman 19 19 9.4 3.0 3 Total Net Yards 70 60 Team 24 169 7.0 29 Avg. Per Game 93.0 102.0 Interceptions No. Yds Avg Long 16 8.0 Total Rushes 19 17 163.0 Punting No Yds Avg Not 1 62 Sacked/Yards Lost 6/32 3/16 Team 7 357 51.0 37.3 0 1 62 Gross Yards <t< td=""><td>•</td><td></td><td></td><td></td><td></td><td></td><td>2</td><td></td><td>0</td><td>•</td><td></td><td></td><td></td><td></td><td></td><td></td><td></td><td></td><td>•</td></t<>	•						2		0	•									•
3rd Down Pct. 13.3% 28.6% J.Akins 3 27 9.0 13 4th Down: Made/Att 3/5 0/0 J.Jeudy 3 25 8.3 15 4th Down: Made/Att 3/5 0/0 J.Jeudy 3 25 8.3 15 4th Down: Made/Att 3/5 0/0 J.Jeudy 3 25 8.3 15 4th Down: Made/Att 3/0 60.0% 0.0 E.Moore 3 9 3.0 4 Possession Avg. 200 265 A.Cooper 2 16 8.0 10 Vag. Per Game 23.0 265 A.Cooper 2 16 8.0 3 3 3 4.4 Opponents 19 179 9.4 34 34 Opponents 19 179 9.4 34 34 Opponents 2 9 4.5 8 May: Per Game 137.0 163.0 C.Bojorquez 7 357 51.0 37.3 0 1 62 Sacked/Yards Lost 169 179 Opp	3rd Down: Made/At	t					2/15		4/14				-						
4th Down: Made/Att 3/5 0/0 j.jeudy 3 25 8.3 15 4th Down Pct. 60.0% 0.0 E.Moore 3 9 3.0 4 Possession Avg. 30.54 29:0 80.0% P.Strong 2 20 10.0 20 Total Net Yards 230.0 265.0 C.Tillman 1 3 3.0 3 Avg. Per Game 230.0 265.0 C.Tillman 19 19 3.0 3 Avg. Per Game 33.0 4.4 Opponents 19 179 9.4 34 Net Yards Rushing 93.0 102.0 Interceptions No. Yds. Avg. Long 7.0 29 4.5 8 Net Yards Passing 137.0 163.0 Punting No Yds. Avg. Net TB In Lg Sacked/Yards Lost 169 179 Opponents 6 294 49.0 3.0 1 62 Completion Pct. 53.3% 59.4% Punt Returns Ret FC Yds.	3rd Down Pct.					1	3.3%	2	8.6%										
4th Down Pct. 60.0% 0.0 E.Moore 3 9 3.0 4 Possession Avg. 30:54 29:06 P.Strong 2 20 10.0 20 Possession Avg. 230:54 29:06 P.Strong 2 20 10.0 20 Avg. Per Game 230.0 265.0 C.Tillman 1 3 3.0 3 Net Yards Rushing 3.3 4.4 Opponents 19 19 7.0 29 Avg. Per Game 93.0 102.0 Interceptions No. Yds Avg Long Not Yards Passing 137.0 163.0 C.Bojorquez 7 357 51.0 37.3 0 1 62 Avg. Per Game 137.0 163.0 C.Bojorquez 7 357 51.0 37.3 0 1 62 Sacked/Yards Lost 6/32 37/16 Team 7 357 51.0 37.3 0 1 62 Gross Yards 16/64 179 Opponents 6 29 1 1 20 <td>4th Down: Made/At</td> <td>t</td> <td></td> <td></td> <td></td> <td></td> <td>3/5</td> <td></td> <td>0/0</td> <td></td>	4th Down: Made/At	t					3/5		0/0										
Possession Avg. 30:54 29:06 P.Strong 2 20 10.0 20 Total Net Yards 230 265.0 C.Tillman 1 3 3.0 3 Avg. Per Game 230.0 265.0 C.Tillman 1 3 3.0 3 Avg. Per Play 3.3 4.4 Opponents 19 179 9.4 34 Net Yards Rushing 93.0 102.0 Interceptions No. Yds Avg Long Avg Long Total Rushes 137 163 Punting No Yds Avg No. Yds Avg Long	4th Down Pct.					6	0.0%		0.0	,									
Total Net Yards 230 265 A. Cooper 2 16 8.0 10 Avg. Per Game 230.0 265.0 C. Tillman 1 3 3.0 3 4 Opponents 19 179 9 4 3 3 4 Opponents 19 179 9 4 3 3 4 Opponents 19 179 9 4 5 3 16 2 9 4.5 8 8 8 162 3 163 163.0 163.0 37.3 163 10 37.3 161 162 37.3 1 162 37.3 1 1 162 37.3 1 1 1 1 1 1 1 1 1 1 1	Possession Avg.					:	30:54	2	29:06						-	1			
Avg. Per Game 230.0 265.0 C. Tillman 1 3 3.0 3 Total Plays 70 60 Team 24 169 7.0 29 Avg. Per Play 3.3 4.4 Opponents 19 17 9.4 34 Net Yards Rushing 93.0 102.0 Interceptions No. Yds Avg. Per Game 93.0 102.0 Interceptions No. Yds Avg. Per Game 137 163.0 C. Bojorquez 7 357 51.0 37.3 0 1 62 Avg. Per Game 137.0 163.0 C. Bojorquez 7 357 51.0 37.3 0 1 62 Sacked/Yards Lost 6/32 3/16 Team 7 357 51.0 37.3 0 1 62 Completion Pct. 53.3% 59.4% Punt Returns Ret FC Yds Avg Long 14.4 28 Net Punting Avg. 37.3 37.3 37 Opponents 5 0 72 14.4 28 <td< td=""><td>Total Net Yards</td><td></td><td></td><td></td><td></td><td></td><td>230</td><td></td><td>265</td><td></td><td></td><td></td><td></td><td></td><td></td><td>-</td><td></td><td></td><td></td></td<>	Total Net Yards						230		265							-			
Total Plays 70 60 Team 24 169 7.0 29 Avg. Per Play 3.3 4.4 Opponents 19 179 9.4 34 Net Yards Rushing 93.0 102.0 Interceptions No. Yds. Avg. Long Avg. Per Game 93.0 102.0 Interceptions No. Yds. Avg. Long Avg. Per Game 93.0 102.0 Opponents 2 9 4.5 8 Net Yards Passing 137.0 163.0 C.Bojorquez 7 357 51.0 37.3 0 1 62 Sacked/Yards Lost 6/32 3/16 Team 7 357 51.0 37.3 0 1 62 Gompletions 45/24 32/19 Opponents 6 294 49.0 37.0 0 0 59 Had Intercepted 2 0 J.Darden 5 0 72 14.4 28 Punting Avg. 37.3 37 37 Opponents 5 0 96 19.2 60t	Avg. Per Game					:	230.0	2	265.0										
Avg. Per Play 3.3 4.4 Opponents 10 <	•												-		-			-	
Net Yards Rushing Avg. Per Game 93 102 Interceptions No. Yds Avg Long Total Rushes 19 25 Opponents 2 9 4.5 8 Net Yards Passing 137 163 Punting No. Yds Avg Net TB In Lg Avg. Per Game 137.0 163.0 C.Bojorquez 7 357 51.0 37.3 0 1 62 Sacked/Yards Lost 6/32 3/16 Team 7 357 51.0 37.3 0 1 62 Gross Yards 169 179 Opponents 6 294 49.0 37.0 0 0 59 Attempts/Completion Pct. 53.3% 59.4% Punt Returns Ret FC Yds Avg Long 7 Had Intercepted 2 0 J.Darden 5 0 72 14.4 28 Punting Avg. 37.3 37 37.0 0 1 1 1 1 1 1 1 1 1 4.97	,						3.3		4.4										
Avg. Per Game 93.0 102.0 Interceptions No. Yds Avg. Long Total Rushes 19 25 Opponents 2 9 4.5 8 Net Yards Passing 137 163.0 C.Bojorquez 7 357 51.0 37.3 0 1 62 Sacked/Yards Lost 6/32 3/16 Team 7 357 51.0 37.3 0 1 62 Gross Yards 169 179 Opponents 6 294 49.0 37.0 0 0 59 Attempts/Completions 45/24 32/19 J.Darden 5 0 72 14.4 28 Punts/Average 7/51.0 6/49.0 Team 5 0 72 14.4 28 Not Punting Avg. 37.3 37 Opponents 5 0 96 19.2 60t Punts/Average 7/51.0 6/49.0 Team 4 97 24.3 28 Nout Puting Avg. 2 3 1 1 0 0/0		r					93		102	oppononio							0.4	••	
Total Rushes 19 25 Opponents 2 9 4.5 8 Net Yards Passing 137 163 Punting No Yds Avg. Net TB In Lg Avg. Per Game 137.0 163.0 C.Bojorquez 7 357 51.0 37.3 0 1 62 Sacked/Yards Lost 6/32 3/16 Team 7 357 51.0 37.3 0 1 62 Gross Yards 169 179 Opponents 6 294 49.0 37.0 0 0 59 Attempts/Completion Pct. 53.3% 59.4% Jenden 5 0 72 14.4 28 Punts/Average 7/51.0 6/49.0 Team 5 0 72 14.4 28 Net Punting Avg. 37.3 37 Opponents 5 0 96 19.2 60t Penalties/Yards 11/64 11/85 Kickoff Returns No. Yds Avg Long 28 Rushing 1 1		,					93.0		102.0	Interceptions							•	•	Т
Arg. Per Game 137.0 163.0 C.Bojorquez 7 357 51.0 37.3 0 1 62 Sacked/Yards Lost 6/32 3/16 Team 7 357 51.0 37.3 0 1 62 Gross Yards 169 179 Opponents 6 294 49.0 37.0 0 0 59 Attempts/Completions 45/24 32/19 Opponents 6 294 49.0 37.0 0 0 59 Attempts/Completion Pct. 53.3% 59.4% Punt Returns Ret FC Yds Avg Long Punts/Average 7/51.0 6/49.0 Team 5 0 72 14.4 28 Net Punting Avg. 37.3 37 Opponents 5 0 96 19.2 60t Penalties/Yards 11/64 11/85 Kickoff Returns No. Yds Avg Long 1 Rushing 1 1 0 1 1 0 0/0 0/0 0/0 0/0 0/0 0/0 </td <td>•</td> <td></td> <td></td> <td></td> <td></td> <td></td> <td>19</td> <td></td> <td>25</td> <td>Opponents</td> <td></td> <td></td> <td>2</td> <td></td> <td>9</td> <td></td> <td>4.5</td> <td>8</td> <td></td>	•						19		25	Opponents			2		9		4.5	8	
Avg. Per Game 137.0 163.0 C.Bojorquez 7 357 51.0 37.3 0 1 62 Sacked/Yards Lost 6/32 3/16 Team 7 357 51.0 37.3 0 1 62 Gross Yards 169 179 Opponents 6 294 49.0 37.0 0 0 59 Attempts/Completions 45/24 32/19 Opponents 6 294 49.0 37.0 0 0 59 Completion Pct. 53.3% 59.4% Punt Returns Ret FC Yds Avg Long 14.4 28 Punts/Average 7/51.0 6/49.0 Team 5 0 72 14.4 28 Net Punting Avg. 37.3 37 Opponents 5 0 96 19.2 60t Penalties/Yards 11/64 11/85 Kickoff Returns No. Yds Avg Long 1 Rushing 1 1 1 0 0ponents 1 34 34.0 34	Net Yards Passing						137		163	Punting	No	Vde	۸va		Not	тв	In	٦	
Sacked/Yards Lost 6/32 3/16 Team 7 357 51.0 37.3 0 1 62 Gross Yards 169 179 Team 7 357 51.0 37.3 0 1 62 Gross Yards 169 179 Opponents 6 294 49.0 37.0 0 0 59 Attempts/Completion Pct. 53.3% 59.4% J.Darden 5 0 72 14.4 28 Punts/Average 7/51.0 6/49.0 Team 5 0 72 14.4 28 Punts/Average 7/51.0 6/49.0 Team 5 0 72 14.4 28 Punts/Average 7/51.0 6/49.0 Team 5 0 72 14.4 28 Punts/Average 11/64 11/85 Kickoff Returns No. Yds Avg Long 7 Fumbles/Ball Lost 1/0 1/0 1 1 34 34.0 34 Returns 0 1 1 1 1 <							137.0		163.0	•			•						
Gross Yards 169 179 Opponents 6 294 49.0 37.0 0 0 59 Attempts/Completions 45/24 32/19 Punts/Accendence 5 0 72 14.4 28 Completion Pct. 2 0 J.Darden 5 0 72 14.4 28 Punts/Average 7/51.0 6/49.0 Team 5 0 72 14.4 28 Punts/Average 7/51.0 6/49.0 Team 5 0 96 19.2 60t Penalties/Yards 11/64 11/85 Kickoff Returns No. Yds Avg Long 7 Fumbles/Ball Lost 1/0 1/0 1/0 1/0 J.Darden 4 97 24.3 28 Rushing 1 1 0 0 1 1 34 34.0 34 Passing 1 1 1 0 0 0 0 0 0 0 0 0 0 0 0 0 0 0																-	•		
Attempts/Completions 45/24 32/19 Punt Returns Ret FC Yds Avg Long Completion Pct. 53.3% 59.4% J.Darden 5 0 72 14.4 28 Punts/Average 7/51.0 6/49.0 Team 5 0 72 14.4 28 Punts/Average 7/51.0 6/49.0 Team 5 0 72 14.4 28 Net Punting Avg. 37.3 37 Opponents 5 0 96 19.2 60t Penalties/Yards 11/64 11/85 Kickoff Returns No. Yds Avg Long Fumbles/Ball Lost 1/0 1/0 1/0 J.Darden 4 97 24.3 28 Rushing 1 1 0 1 1 Opponents 1 34 34.0 34 Passing 1 1 1 0 0 0 0 0 0 0 0 0 0 0 0 0 0 0 0 0 0 <td< td=""><td>Gross Yards</td><td></td><td></td><td></td><td></td><td></td><td>169</td><td></td><td>179</td><td></td><td>-</td><td></td><td></td><td></td><td></td><td>-</td><td></td><td></td><td></td></td<>	Gross Yards						169		179		-					-			
Completion Pct. 53.3% 59.4% Punt Returns Ret FC Yds Avg Long Had Intercepted 2 0 J.Darden 5 0 72 14.4 28 Punts/Average 7/51.0 6/49.0 Team 5 0 72 14.4 28 Net Punting Avg. 37.3 37 Opponents 5 0 96 19.2 60t Penalties/Yards 11/64 11/85 Kickoff Returns No. Yds Avg Long 7 Fumbles/Ball Lost 1/0 1/0 1/0 J.Darden 4 97 24.3 28 Rushing 1 1 Opponents 1 34 34.0 34 Passing 1 1 1 0 DHopkins 0/0 0/0 0/0 1 34.0 34 Rushing 1 1 1 0 DHopkins 0/0 0/0 0/0 0/0 0/0 1 <td>Attempts/Completic</td> <td>ons</td> <td></td> <td></td> <td></td> <td></td> <td>45/24</td> <td>3</td> <td>32/19</td> <td>Opponents</td> <td>0</td> <td>234</td> <td>45.0</td> <td></td> <td>0.10</td> <td>v</td> <td>U</td> <td>33</td> <td></td>	Attempts/Completic	ons					45/24	3	32/19	Opponents	0	234	45.0		0.10	v	U	33	
Had intercepted 2 0 J.Darden 5 0 72 14.4 28 Punts/Average 7/51.0 6/49.0 Team 5 0 72 14.4 28 Net Punting Avg. 37.3 37 Opponents 5 0 72 14.4 28 Penalties/Yards 11/64 11/85 Team 5 0 96 19.2 60t Penalties/Ball Lost 11/0 1/0 1/0 1/0 1/0 J.Darden 4 97 24.3 28 Rushing 1 1/0 1/0 1/0 1/0 J.Darden 4 97 24.3 28 Passing 1 1 1 34.0 34.0 34 Returns 0 1 34 34.0 34 Score By Periods Q1 Q2 Q3 Q4 OT Pts Team 0/0 0/0 0/0 0/0 0/0 1 34.0 34 Opponents 7 13 10 3 33 33<										Punt Returns		R	et F	С	Yds	ļ	4vg	Long	Т
Punts/Average 7/51.0 6/49.0 Team 5 0 72 14.4 28 Net Punting Avg. 37.3 37 Opponents 5 0 96 19.2 60t Penalties/Yards 11/64 11/85 Kickoff Returns No. Yds Avg Long 7 Fumbles/Ball Lost 11/0 1/0 1/0 J.Darden 4 97 24.3 28 Touchdowns 2 3 Team 4 97 24.3 28 Passing 1 1 Opponents 1 34 34.0 34 Passing 1 1 1 Opponents 1 34 34.0 34 Returns 0 1 1 1 34 34.0 34 Score By Periods Q1 Q2 Q3 Q4 OT Pts D.Hopkins 0/0 0/0 0/0 1 1 Opponents 7 13 10 3 0 33 0 0ponents 0/0 0/0 0/0							2		0	J.Darden			5	0	72	1	4.4	28	
Net Punting Avg. 37.3 37.3 37 Opponents 5 0 96 19.2 60t Penalties/Yards 11/64 11/85 Kickoff Returns No. Yds Avg Long 7 Fumbles/Ball Lost 1/0 1/0 1/0 1/0 1/0 J.Darden 4 97 24.3 28 Touchdowns 2 3 7 Team 4 97 24.3 28 Rushing 1 1 0 0pponents 1 34 34.0 34 Returns 0 1 1 0pponents 1 34 34.0 34 Score By Periods Q1 Q2 Q3 Q4 OT Pts D.Hopkins 0/0 0/0 0/0 0/0 0/0 1 Gopponents 7 13 10 3 0 33 0 7 7 0 17 Team 0/0 0/0 0/0 0/0 0/0 0/0 0/0 0/0 0/0 0/0 0/0 0/0 0/0	•					7	/51.0	6	/49.0	Team			5	0	72	1	4.4	28	
Penalties/Yards 11/64 11/85 Kickoff Returns No. Yds Avg Long Yds Fumbles/Ball Lost 1/0 1/0 1/0 1/0 J.Darden 4 97 24.3 28 Touchdowns 2 3 Team 4 97 24.3 28 Rushing 1 1 1 0 1 34 34.0 34 Passing 1 1 1 1 1 1 34 34.0 34 Returns 0 1 1 1 1 34 34.0 34 Score By Periods Q1 Q2 Q3 Q4 OT Pts D.Hopkins 0/0 0/0 0/0 0/0 1 Gopponents 7 13 10 3 0 33 Opponents 0/0 0/0 0/0 0/0 0/0 0/0 0/0 2/2 2 2 J.Ford 1 1 <td>-</td> <td></td> <td></td> <td></td> <td></td> <td></td> <td>37.3</td> <td></td> <td>37</td> <td>Opponents</td> <td></td> <td></td> <td>5</td> <td>0</td> <td>96</td> <td>1</td> <td>9.2</td> <td>60t</td> <td></td>	-						37.3		37	Opponents			5	0	96	1	9.2	60t	
Fumbles/Ball Lost 1/0 1/0 1/0 1/0 J.Darden 4 97 24.3 28 Touchdowns 2 3 Team 4 97 24.3 28 Rushing 1 1 1 1 1 1 20-29 30-39 40-49 55 Passing 1 1 1 1 1 34 34.0 34 Returns 0 1 1 1 1 34 34.0 34 Score By Periods Q1 Q2 Q3 Q4 OT Pts D.Hopkins 0/0 0/0 0/0 0 <td>•••</td> <td></td> <td></td> <td></td> <td></td> <td></td> <td>11/64</td> <td></td> <td>11/85</td> <td>Kickoff Poturne</td> <td></td> <td></td> <td>No</td> <td></td> <td>Vde</td> <td>1</td> <td>Ava</td> <td>long</td> <td>т</td>	•••						11/64		11/85	Kickoff Poturne			No		Vde	1	Ava	long	т
Touchdowns 2 3 Team 4 97 24.3 28 Rushing 1 1 1 1 1 34 34.0 34 Passing 1 1 1 1 1 34 34.0 34 Rushing 1 1 1 1 1 34 34.0 34 Passing 1 1 1 1 34 34.0 34 Returns 0 1 Field Goals 1-19 20-29 30-39 40-49 5 Score By Periods Q1 Q2 Q3 Q4 OT Pts D.Hopkins 0/0 0/0 0/0 0/0 0/0 0/0 1 1 1 0 0/0 0/0 1 1 1 1 1 3 3 3 3 0 7 2							1/0				•						-	-	
Rushing 1 1 1 1 1 1 1 1 1 1 1 1 1 1 3 1 3 1 3 3 3 1 1 1 1 1 1 1 3 1 3 3 3 1 1 1 1 1 1 3 1 3 1 3 1 3 1 3 1 3 1 3 1 3 1 3 1 3 1 </td <td></td>																			
Passing 1 </td <td></td> <td></td> <td></td> <td></td> <td></td> <td></td> <td>1</td> <td></td> <td></td> <td></td> <td></td> <td></td> <td>-</td> <td></td> <td></td> <td></td> <td></td> <td></td> <td></td>							1						-						
Returns 0 1 Field Goals 1-19 20-29 30-39 40-49 55 Score By Periods Q1 Q2 Q3 Q4 OT Pts D.Hopkins 0/0 0/0 0/0 0/0 0/0 1 1 Team 3 0 7 7 0 17 Team 0/0 0/0 0/0 0/0 0/0 0/0 0/0 0/0 0/0 0/0 1 Opponents 7 13 10 3 0 33 Opponents 0/0 0/0 0/0 0/0 2/2 2 Scoring TD Ru Pa Rt PAT FG 2Pt Pts Fumbles Lost: Total: 0 Opponent Fumble Recoveries: Total: 0 Use of table tab							1		1	Opponents					54	3	4.0	54	
Score By Periods Q1 Q2 Q3 Q4 OT Pts D.Hopkins 0/0 0/0 0/0 0/0 10 11 Team 3 0 7 7 0 17 Team 0/0 0/0 0/0 0/0 0/0 0/0 11 10 10 3 0 33 Opponents 0/0 0/0 0/0 0/0 0/0 0/0 0/0 0/0 0/0 2/2 2	5						0		1	Field Goals		1-19	20-2	29	30-3	39	40-4	19	50
Team 3 0 7 7 0 17 Team 0/0 0/0 0/0 0/0 1 Opponents 7 13 10 3 0 33 Opponents 0/0 0/0 0/0 0/0 0/0 2/2 2 Scoring TD Ru Pa Rt PAT FG 2Pt Pts Fumbles Lost: Total: 0 J.Ford 1 1 0 0/0 0/0 6 Opponent Fumble Recoveries: Total: 0 J.Jeudy 1 0 1 0 0/0 0 6 D.Hopkins 0 0 0 2/2 1/1 0 5 Team 2 1 0 2/2 1/1 0 17				01	02	03	04	от	Pts	D.Hopkins		0/0	0/	0	0/	0	0/	0	1/
Opponents 7 13 10 3 0 33 Opponents 0/0 0/0 0/0 2/2 2 Scoring TD Ru Pa Rt PAT FG 2Pt Pts Fumbles Lost: Total: 0 J.Ford 1 1 0 0 0/0 0/0 6 Opponent Fumble Recoveries: Total: 0 J.Jeudy 1 0 1 0 0/0 0/0 6 Opponent Fumble Recoveries: Total: 0 D.Hopkins 0 0 0 2/2 1/1 0 5 Team 2 1 0 2/2 1/1 0 17										Team		0/ 0	0/	0	0/	0	0/	0	1/
Scoring TD Ru Pa Rt PAT FG 2Pt Pts Fumbles Lost: Total: 0 J.Ford 1 1 0 0/0 0/0 6 Opponent Fumble Recoveries: Total: 0 J.Jeudy 1 0 1 0 0/0 0 6 D.Hopkins 0 0 0 2/2 1/1 0 5 Team 2 1 0 2/2 1/1 0 17					-	-		-		Opponents		0/ 0	0/	0	0/	0	2/	2	2/
J.Ford 1 1 0 0 0/0 0 6 Opponent Fumble Recoveries: Total: 0 J.Jeudy 1 0 1 0 0/0 0/0 6 D.Hopkins 0 0 0 2/2 1/1 0 5 Team 2 1 1 0 2/2 1/1 0 17	••	п	P.	-			-	-		Fumbles Lost [.] T	otal	0							
J.Jeudy 1 0 1 0 0/0 0 6 D.Hopkins 0 0 0 2/2 1/1 0 5 Team 2 1 1 0 2/2 1/1 0 17	J																		
D.Hopkins 0 0 0 0 2/2 1/1 0 5 Team 2 1 1 0 2/2 1/1 0 17					-					Opponent Fumb	ie Re	coveri	es. 101	.di: U					
Team 2 1 1 0 2/2 1/1 0 17			-		-														
		-	-	-	•			-											
		_		-	•			-											

Sacks: D.Tomlinson 1.0, M.Garrett 1.0, Z.Smith 1.0 Team: 3.0, Opponents: 6.0

Passing	Att	Cmp	Yds	Cmp%	Yds/Att	TD	TD%	Int	Int%	Long	Sack	Lost	Rating
D.Watson	45	24	169	53.3%	3.8	1	2.2%	2	4.4%	29	6/	32	51.1
Team	45	24	169	53.3%	3.8	1	2.2%	2	4.4%	29	6/	32	51.1
Opponents	32	19	179	59.4%	5.6	1	3.1%	0	0.0%	34	3/	16	85.3

DEFENSIVE STATISTICS

		TACKLES				IN	TERCEPTIO	NS			FUMBLES		
PLAYER	TOTAL	SOLO	ASST	SK	YDS	NO	YDS	LG	TD	PD	FF	FR	YDS
Juan Thornhill	9	8	1	0	0	0	0	0	0	0	0	0	0
Jeremiah Owusu-Koramoah	9	6	3	0	0	0	0	0	0	1	0	0	0
Martin Emerson	8	5	3	0	0	0	0	0	0	1	0	0	0
Jordan Hicks	7	3	4	0	0	0	0	0	0	0	0	0	0
Grant Delpit	3	3	0	0	0	0	0	0	0	0	0	0	0
Maurice Hurst	З	3	0	0	0	0	0	0	0	0	0	0	0
Za'Darius Smith	3	2	1	1	2	0	0	0	0	0	0	0	0
Dalvin Tomlinson	З	1	2	1	7	0	0	0	0	0	0	0	0
Quinton Jefferson	3	0	3	0	0	0	0	0	0	0	0	0	0
Myles Garrett	2	2	0	1	7	0	0	0	0	0	1	0	0
Shelby Harris	2	2	0	0	0	0	0	0	0	0	0	0	0
Alex Wright	2	2	0	0	0	0	0	0	0	0	0	0	0
Mohamoud Diabate	2	1	1	0	0	0	0	0	0	0	0	0	0
Tony Fields	2	1	1	0	0	0	0	0	0	0	0	0	0
Greg Newsome	1	1	0	0	0	0	0	0	0	1	0	0	0
Denzel Ward	0	0	0	0	0	0	D	0	0	З	0	0	0
Totals	59	40	19	3	16	0	0	0	0	6	1	0	0

SPECIAL TEAMS STATISTICS

PLAYER	TOTAL	SOLO	ASST	FF	FR	BLK
Grant Delpit	1	1	0	0	0	0
Pierre Strong	2	2	0	0	0	0
Devin Bush	2	1	1	0	0	0
Charley Hughlett	1	1	0	0	0	0
Totals	6	5	1	0	0	0

MISCELLANEOUS STATISTICS

PLAYER	TKL	FF	FR
David Njoku	1	0	1
Elijah Moore	1	0	1
Joel Bitonio	0	0	1
Totals	2	0	1

DEFENSIVE/SPECIAL TEAMS SCORING STATISTICS PLAYER INT FUM KOR PR Totals 0 0 0 0

2024 STATISTICS

		POSS.	30:54							Ľ					Ľ		ľ	l				30:54				POSS.	29:06									Ľ		l	l						29:06
			51.0 3	l						l	l				l	l		l				51.0 3					49.0 2										l		l						19.0 1
	-		7	l						l	l					l		l				2			PUNTS		9										l		l						9
			64	l						l	l					l		l				64			2		85										l		l						85
		- 1	п	l						l	l					l		l				11 6			×		Π										l		l						11
	PEN	No. Lost No.	0	l						l	l					l		l				0			PEN	No. Lost No.	0										l		l						0
	M	휜	-	l						l	l					I		l							ΒŪ	No.											l		1						г
		•	-	l						l	l					I		l								A	4										l		I						4
	FGs	Ret. M	1	l						L	l					l		l				0			FGs	Ret. M	1 4										l		1						1 4
		2 2	1	l						L	l					l		l				1				~	1										l		1						-
		~		ł						L	l					l						Ч			10s	~											l		1						Ч
			വ	ł						L	l					I						വ				11 11	0										l		I						0
				ł						L	l					l											-										l		I						
60		- 1	54	ł						L	l					l						54		'n			19										l		I						19
STIC			415	ł						L	l					l						412	01.20				35 35										l		I						сц СС
STAT		Gros	169	l						L	l					l		l				169		SIAI.		Gros	I79										l		1						179
NSIVE		Skd-Yds. Gross	6-32	l						l	l					I		l				6-32		NSIVE		Skd-Yds. Gross	3-16										l		I						3-16
: OFFE				l						l	l					l		l																			l		I						
-GAMI	PASS	Net	137	l						l	l					l		l				137		-GAM	PASS	Net	163										l		l						163
ME-BV		Avg.	4.9	l						l	l					l		l				4.9			-	Avg.	4.1										l		l						4.1
2024 BROWNS GAME-BY-GAME OFFENSIVE STATISTICS			19 /	l						l	l				l	l		l				19 /		Zuz4 Bkuwns Game-BY-Game Defensive Statistics			52 7										l		l						7 52
H BROV				l						l	l					l		l						+ BKUV	92 Ni												l		l						
202	2		83	l						l	l					l		l				88			RUSHING		102										l		l						102
		Plays	02	l						l	l				l	l		l				02				Plays	80										l		l						60
		Net Yds.	230	l						l	l					l		l				230				Net Yds.	265										l		l						265
		- 1		ł						L	l					l										_											l		I						
		퇕	2-15-13.3% 4-5-60.0%	l						l	l					l		l				4-5-60.0%				ŧ	%0.0-0-0										l		l						0-0-0-0%
	Ň.		3% 4	l						L	l					l		l							N.												l		1						
	DOWN CONV.	äd	-15-13.3	l						l	l					l		l				2-15-13.3%			DOWN CONV.	3rd	4-14-28.6%										l		l						4-14-28.6%
		- 1	പ	l						l	l					I		l				വ			8	Pen.	0										l		1						7 0
		Pass Pen.	ω	ł						L	l					l						ω				Pass P	ω										l		1						ω
		- 1		ł						L	l					l									SN		ω										l		1						
			ى م																			ы			1ST DOWNS	~	2																		ے ا
	15		15	l						L	l					l		l				15			IS.		15										l		1						15
		ddo	vs. DAL (9/8)	(ct/s) VV	vs. NYG (ש/בב)	at LV (9/29)	at WAS (10/6)	at PHI (10/13)	vs. CIN (10/20)			vs. LAC (11/3)	at ND (11/17)	vs. PIT (11/21)	at DFN (12/2)		מר רבו (ברט) מו	(CT / JT) ON .CV	at CIN (12/19)	vs. MIA (12/29)	at GB (TBD)	TOTAL				dд	vs. DAL (9/8)	at JAX (9/15)	vs. NYG (9/22)	at LV (9/29)	at WAS (10/6)	at PHI (10/13)	vs. CIN (10/20)	vs. BAL (10/27)	vs. LAC (11/3)	at ND [1]/17	VIE DTT (11/2)		ar DEN (JE/E)	at PIT (12/8)	vs. KC (12/15)	at CIN (12/19)	vs. MIA (12/29)	at GB (TBD)	TOTAL

2024 GAME SUMMARIES

			WEEK 1		
		Huntir	COWBOYS BROWNS Sept. 8, 20 ngton Bank Field	17 124	
TEAM Dallas Cleveland		1 7 3	2 13 0	3 10 7	4 F 3 33 7 17
Browns 1 Cowboys 2 Cowboys 2 Cowboys 2 Cowboys 3 Browns 3 Cowboys 3 Cowboys 4	TIME 9:23 6:55 5:15 2:06 0:51 12:59 8:42 1:27	PLAY D. Hopkin: B. Cooks & E. Elliott & B. Aubrey B. Aubrey K. Turpin & J. Jeudy & B. Aubrey B. Aubrey	s 51 yd. Field Goal (6 21 yd. pass from D. 1 3yd. run (B. Aubrey k 57yd. Field Goal (5-1 40yd. Field Goal (4- 60yd. punt return (f yd. pass from D. Wa 50yd. Field Goal (6- 46yd. Field Goal (6- d. run (D. Hopkins ki	Prescott (B. Aubrey ick) (11-78, 5:56) 7, 2:28) 1, 0:55) 3. Aubrey kick) 1tson (D. Hopkins k 14, 2:28) 10, 2:16)	
TEAM STA FIRST DOWN TIME OF POS TOTAL NET Y/ SACKS/VARD PUNTS/AVER/ PENALTIES/Y FUMBLES/LO	S: SESSION IRDS: (RU S AGE: ARDS:	:		DAL 15 29:06 265 (102/163) 6/32 6/49.0 11/85 1/0	CLE 15 30:54 230 (93/137) 3/16 7/51.0 11/64 1/0

INDIVIDUAL STATISTICS

PASSING: DAL: D. Prescott 32-19-179 (1 TD); CLE: D. Watson 45-24-169 (1 TD, 2 INT) RUSHING: DAL: E. Elliott 10-40 (TD), R. Dowdle 8-26, C. Lamb 3-25, B. Cooks 1-5, D. Vaughn 1-4, D. Prescott 1-3, C. Rush 1- -1; CLE: J. Ford 12-44 (TD), D. Watson 5-39, P. Strong 2-10 RECEIVING: DAL: C. Lamb 5-61, B. Cooks 4-40 (TD), J. Ferguson 3-15, H. Luepke 2-18, E. Elliott 2-9, J. Brooks 1-18, J. Tolbert 1-12, R. Dowdle 1-6; CLE: J. Ford 6-25, D. Njoku 4-44, J. Akins 3-27, J. Jeudy 3-27, E. Moore 3-9, P. Strong 2-20, A. Cooper 2-16, C. Tillman 1-3.



2024 BROWNS W-L RECORD BREAKDOWN

	2024 SEASON				2023 SEASON			
	OVERALL	VS. AFCN	HOME	ROAD	OVERALL	VS. AFCN	HOME	ROAD
<u>Overall</u>	0-1	0-0	0-1	0-0	11-6	3-3	8-1	3-5
On grass	0-1	0-0	0-1	0-0	9-3	3-2	8-1	1-2
On artificial surfaces	0-0	0-0	0-0	0-0	2-3	0-1	0-0	2-3
When scoring first	0-1	0-0	0-1	0-0	8-1	2-0	7-0	2-1
When opponent scores first	0-0	0-0	0-0	0-0	3-5	1-3	2-1	1-4
In overtime	0-0	0-0	0-0	0-0	0-0	0-0	0-0	0-0
When leading after first quarter	0-0	0-0	0-0	0-0	6-0	2-0	5-0	1-0
When leading at halftime	0-0	0-0	0-0	0-0	8-0	2-0	6-0	2-0
When leading after third quarter	0-0	0-0	0-0	0-0	7-2	2-1	7-0	1-2
When trailing after first quarter	0-1	0-0	0-1	0-0	3-6	1-3	1-1	2-5
When trailing at halftime	0-1	0-0	0-1	0-0	3-6	1-3	1-1	1-5
When trailing after third quarter	0-1	0-0	0-1	0-0	3-4	1-2	0-1	2-3
When tied at halftime	0-0	0-0	0-0	0-0	1-0	0-0	1-0	0-0
On Sunday	0-1	0-0	0-1	0-0	10-3	3-2	8-1	2-4
On Monday	0-0	0-0	0-0	0-0	0-1	0-1	0-0	0-1
On Thursday	0-0	0-0	0-0	0-0	1-0	0-0	1-0	0-0
<u>On Saturday</u>	0-0	0-0	0-0	0-0	0-0	0-0	0-0	0-0
Day games (before 5 p.m.)	0-1	0-0	0-1	0-0	10-5	2-2	8-1	1-4
Night games (after 5 p.m.)	0-0	0-0	0-0	0-0	1-1	0-1	1-0	0-1
When CLE had 100-yard rusher	0-0	0-0	0-0	0-0	2-1	2-1	1-0	1-1
When CLE had 100-yard receiver	0-0	0-0	0-0	0-0	6-0	0-0	5-0	1-0
When CLE had 300-yard passer	0-0	0-0	0-0	0-0	4-0	0-0	4-0	0-0
When OPP had 100-yard rusher	0-0	0-0	0-0	0-0	1-1	1-1	1-0	0-1
When OPP had 100-yard receiver	0-0	0-0	0-0	0-0	1-2	0-1	1-0	1-2
When OPP had 300-yard passer	0-0	0-0	0-0	0-0	1-0	0-0	0-0	0-0

2024 REPLAYS AND CHALLENGES

(2024 BROWNS CHALLENGES)

BROWNS CHALLENGES (0/0) DATE OPP. TIME

INITIAL CALL

DECISION

OPPONENT CHALLENGES (0/0) DATE OPP. TIME INITIAL CALL

DECISION

2024 STARTING LINEUPS AND INACTIVES

OFFENSIVE GAME-BY-GAME STARTERS

GAME 9/8	OPP. DAL	WR J. Jeudy	LT J. Hudson	LG J. Bitonio	C E. Pocic	RG W. Teller	RT D. Jones	TE D. Njoku	WR A. Cooper	WR E. Moore	QB D. Watson	RB J. Ford
9/15 9/22	at JAX NYG											
9/29	at LV											
10/6	at WAS											
10/13	at PHI											
10/20	CIN											
10/27	BAL											
11/3	LAC											
11/17	NO											
11/21	PIT											
12/2	at DEN											
12/8	at PIT											
12/15	KC											
12/19	at CIN											
12/29	MIA											
TBD	at BAL											

DEFENSIVE GAME-BY-GAME STARTERS

GAME 9/8 9/15	OPP. DAL at JAX	DE M. Garrett	DT D. Tomlinson	DT M. Hurst	DE Z. Smith	LB J. Hicks	LB J. Owusu-Koramoah	CB D. Ward	CB G. Newsome	CB M. Emerson	S G. Delpit	S J. Thornhill
9/22	NYG											
9/29 10/6	at LV at WAS											
10/13	at PHI											
10/20	CIN											
10/27	BAL											
11/3	LAC											
11/17	NO											
11/21	PIT											
12/2	at DEN											
12/8	at PIT											
12/15	KC											
12/19	at CIN											
12/29	MIA											
TBD	at BAL											

GAME-BY-GAME INACTIVES

GAME	OPP.							
9/8	DAL	QB D.Thompson-Robinson	CB K.Hailassie	CB M.Harden	DE I.McGuire	G J.Cohen	T J.Wills	T J.Conklin
9/15	at JAX							
9/22	NYG							
9/29	at LV							
10/6	at WAS							
10/13	at PHI							
10/20	CIN							
10/27	BAL							
11/3	LAC							
11/17	NO							
11/21	PIT							
12/2	at DEN							
12/8	at PIT							
12/15	KC							
12/19	at CIN							
12/29	MIA							

at BAL

TBD

2024 DEFENSIVE GAME-BY-GAME STATS

				INDIAE OMINI	C-DT-UAIVIE	JIAIJ		
				INTERCEPT	TONS			
GAME 9/8 9/15 9/22 9/29 10/6 10/13 10/20 10/27 11/3 11/17 11/21 12/2 12/8	OPP. DAL at JAX NYG at LV at WAS at PHI CIN BAL LAC NO PIT at DEN at PIT	NO. O	YARDS O	INTERCEP1 LG O	TDNS TD 0	players N/A		
12/15 12/19	KC at CIN							
12/29	MIA							
TBA Total	at BAL	0	0	0	0			
TUTAL		U	0					
		FUMBLES FORC	FN	FUMBLI	15		FIIMRI	es recovered
GAME	OPP.	NO.	PLAYERS				NO.	PLAYERS
9/8 9/15 9/29 10/6 10/13 10/20 10/27 11/3 11/17 11/21 12/2 12/8 12/15 12/19 12/29 TBA	DAL at JAX NYG at LV at WAS at PHI CIN BAL LAC NO PIT at DEN at PIT KC at CIN MIA at BAL	1	M. Garrett				0	N/A
TOTAL		1					0	
				QUARTERBAC	K SACKS			
GAME 9/8 9/15 9/22 9/29 10/6	OPP. DAL at JAX NYG at LV at WAS	NO. 3	YARDS 16	PLAYERS M. Garrett (1), D. Tomlinsc	ın (1), Z. Smith (1)		

10/13

10/20

10/27 11/3

11/17 11/21

12/2

12/8

12/15 12/19

12/29

TBA

TOTAL

at PHI

CIN

BAL LAC NO

PIT

at DEN

at PIT

KC at CIN

MIA

at BAL

3

16

2024 CLEVELAND BROWNS INDIVIDUAL BESTS

BROWNS

LONGEST RUN FROM SCRIMMAGE:	
LONGEST TOUCHDOWN RUN:	2, J. Ford, vs. DAL (9/8)
LONGEST PASS COMPLETION:	
LONGEST TOUCHDOWN PASS:	
LONGEST PUNT RETURN:	
LONGEST KICKOFF RETURN:	
MOST INTERCEPTIONS:	
LONGEST INTERCEPTION RETURN:	
LONGEST PUNT:	62, C. Bojorquez, vs. DAL (9/8)
LONGEST FIELD GOAL:	51, D. Hopkins, vs. DAL (9/8)
MOST RUSHING ATTEMPTS:	12, J. Ford, vs. DAL (9/8)
MOST RUSHING YARDS:	
MOST PASS ATTEMPTS:	45, D. Watson, vs. DAL (9/8)
MOST PASS COMPLETIONS:	24, D. Watson, vs. DAL (9/8)
MOST YARDS PASSING:	169, D. Watson, vs. DAL (9/8)
MOST RECEPTIONS:	6, J. Ford, vs. DAL (9/8)
MOST YARDS RECEIVING:	44, D. Njoku, vs. DAL (9/8)
MOST INTERCEPTIONS THROWN:	2, D. Watson, vs. DAL (9/8)
MOST RUSHING TOUCHDOWNS:	1, J. Ford, vs. DAL (9/8)
MOST TOUCHDOWN PASSES:	1, D. Watson, vs. DAL (9/8)
MOST TOUCHDOWN RECEPTIONS:	1, J. Jeudy, vs. DAL (9/8)
MOST QB SACKS:	1, M. Garrett, D. Tomlinson, Z. Smith, vs. DAL (9/8)

OPPONENTS

LONGEST RUN FROM SCRIMMAGE:	12, C. Lamb, vs. DAL (9/8)
LONGEST TOUCHDOWN RUN:	3, E. Elliot, vs. DAL (9/8)
LONGEST PASS COMPLETION:	34, C. Lamb, vs. DAL (9/8)
LONGEST TOUCHDOWN PASS:	
LONGEST PUNT RETURN:	
LONGEST KICKOFF RETURN:	
MOST INTERCEPTIONS:	
LONGEST INTERCEPTION RETURN:	
LONGEST PUNT:	
LONGEST FIELD GOAL:	
MOST RUSHING ATTEMPTS:	10, E. Elliot, vs. DAL, (9/8)
MOST RUSHING YARDS:	
MOST PASS ATTEMPTS:	
MOST PASS COMPLETIONS:	19, D. Prescott, vs. DAL, (9/8)
MOST YARDS PASSING:	
MOST RECEPTIONS:	5, C. Lamb, vs. DAL (9/8)
MOST YARDS RECEIVING:	61, C. Lamb, vs. DAL (9/8)
MOST INTERCEPTIONS THROWN:	
MOST RUSHING TOUCHDOWNS:	1, E. Elliot, vs. DAL (9/9)
MOST TOUCHDOWN PASSES:	2, D. Prescott, vs. DAL (9/8)
MOST TOUCHDOWN RECEPTIONS:	1, B. Cooks, vs. DAL (9/8)
MOST QB SACKS:	2, E. Kendricks, D. Lawrence vs. DAL (9/8)

2024 SUPPLEMENTAL STATISTICS

2024 BROWNS TEAM SCORING

				BROWNS				1			OPPONENTS		
GAME	OPP.	1ST	2ND	3RD	4TH	OT	TOTAL	1ST	2ND	3RD	4TH	OT	TOTAL
9/8	DAL	3	0	7	7	0	17	7	13	10	3	0	33
9/15	at JAX												
9/22	NYG												
9/29	at LV												
10/6	at WAS												
10/13	at PHI												
10/20	CIN												
10/27	BAL												
11/3	LAC												
11/17	at NO												
11/21	PIT												
12/2	at DEN												
12/8	at PIT												
12/15	KC												
12/19	at CIN												
12/29	MIA												
TBA	at BAL												
TOTALS		3	0	7	7	0	17	7	13	10	3	0	33

2024 TURNOVER TABLE

			TAKEAWAYS			1				GIVEAWAYS		
GAME	OPP.	FUMBLES	INTS	TOTAL	PTS OFF		FUMBLES	INT	TOTAL	PTS OFF	DIFFERENCE	RESULT
9/8	DAL	0	0	0	0		0	2	2	3	-2	L, 17-33
9/15	at JAX											
9/22	NYG											
9/29	at LV											
10/6	at WAS											
10/13	at PHI											
10/20	CIN											
10/27	BAL											
11/3	LAC											
11/17	at NO											
11/21	PIT											
12/2	at DEN											
12/8	at PIT											
12/15	KC											
12/19	at CIN											
12/29	MIA											
TBA	at BAL											
TOTAL		0	0	0	0		0	2	2	3	-2	

2024 BROWNS SCORING DRIVES

CLEVELAND BROWNS VS DALLAS COWBOYS (9.8.24)

TEAM	QTR.	TIME	SCORING PLAY	DAL	CLE
Browns	1	9:23	D. Hopkins 51 yd. Field Goal	0	3
Cowboys	1	6:55	B. Cooks 21 yd. pass from D. Prescott (B. Aubrey kick)	7	3
Cowboys	2	5:15	E. Elliott 3 yd. run (B. Aubrey kick)	14	3
Cowboys	2	2:06	B. Aubrey 57 yd. Field Goal	17	3
Cowboys	2	0:51	B. Aubrey 40 yd. Field Goal	20	3
Cowboys	3	12:59	K. Turpin 60 yd. punt return	27	3
Browns	3	8:42	J. Jeudy 6 yd. pass from D. Watson (D. Hopkins kick)	27	10
Cowboys	3	1:27	B. Aubrey 50 yd. Field Goal	30	10
Cowboys	4	11:51	B. Aubrey 46 yd. Field Goal	33	10
Browns	4	0:29	J. Ford 2 yd. run (D. Hopkins kick)	33	17

2024 BALL POSSESSION AND DRIVE CHART

CLEVELAND BROWNS VS DALLAS COWBOYS (9.8.24)

BROWNS (30:54) Average drive start CLE 29					COWBOYS (29:06) Average Drive Start Dal 36					
	PLAYS	YARDS	TIME	END		PLAYS	YARDS	TIME	END	
1.	6	13	3:16	Field Goal	1.	3	-1	2:21	Punt	
2.	3	7	2:10	Punt	2.	6	70	2:28	Touchdown	
3.	3	-5	1:10	Punt	3.	8	31	3:35	Punt	
4.	3	8	1:45	Punt	4.	3	2	2:04	Punt	
5.	3	3	0:41	Punt	5.	11	78	5:56	Touchdown	
6.	2	-4	0:20	Interception	6.	5	17	2:28	Field Goal	
7.	3	7	0:42	Punt	7.	4	1	0:55	Field Goal	
8.	3	-14	2:01	Punt	8.	2	7	0:09	End of Half	
9.	12	75	4:17	Touchdown	9.	3	3	0:55	Punt	
10.	3	1	1:12	Punt	10.	3	4	1:18	Punt	
11.	4	1	1:22	Downs	11.	6	14	2:28	Field Goal	
12.	4	6	2:20	Downs	12.	6	10	2:16	Field Goal	
13.	7	48	2:45	Interception	13.	3	4	1:44	Punt	
14.	15	64	6:53	Touchdown	14.	1	-1	0:29	End Game	

2024 RED ZONE EFFICIENCY

	BROWNS	OPPONENTS
NUMBER OF TRIPS INTO OPPONENT'S RED ZONE	3	
TOTAL SCORES	2	
Touchdowns	2	3
Field goals/attempts		
TOUCHDOWN PERCENTAGE		
SCORING PERCENTAGE		
Turnovers	0	0
Downs	15	15
Missed field goals	0	0
Time expired	0	2
Ended without trying to score	0	
SCORES FROM OUTSIDE THE RED ZONE	1	6
Touchdowns	0	1
Field goals	1	4
Safeties	0	0

LONGEST DRIVES

GAME-BY-GAME - LONGEST DRIVES - PLAYS

game 9/8 dal	#PLAYS 9	BROWNS NET YARDS/TIME 75/4:17	DRIVE RESULT Touchdown	#PLAYS 5	OPPONENTS NET YARDS/TIME 78/5:56	DRIVE RESULT Touchdown
9/15 at JAX						
9/22 NYG						
9/29 at LV						
10/6 at WAS						
10/13 at PHI						
10/20 CIN						
10/27 BAL						
11/3 LAC						
11/17 at NO						
11/21 PIT						
12/2 at DEN						
12/8 at PIT						
12/15 KC						
12/19 at CIN						
12/29 MIA						
TBA at BAL						

2024 SUPPLEMENTAL STATISTICS

		בטב4 ט	AIVIE-DT-GAIVIE - LUNG	COL DUTAEO - MEL J	GUANA	
game 9/8 dal	#PLAYS 9	BROWNS Net yards/time 75/4:17	DRIVE RESULT Touchdown	#PLAYS 5	OPPONENTS NET YARDS/TIME 78/5:56	DRIVE RESULT Touchdown
9/15 at JAX						
9/22 NYG						
9/29 at LV						
10/6 at WAS						
10/13 at PHI						
10/20 CIN						
10/27 BAL						
11/3 LAC						
11/17 at NO						
11/21 PIT						
12/2 at DEN						
12/8 at PIT						
12/15 KC						
12/19 at CIN						
12/29 MIA						
TBA at BAL						

2024 GAME-BY-GAME - LONGEST DRIVES - NET YARDS

2024 LONGEST PLAYS

LONGEST PLAYS FROM SCRIMMAGE

BROWNS

D. Njoku reception P. Strong reception

PLAY

YARDS **OPPONENT** 29 20 9/8 vs. DAL 9/8 vs. DAL

NO. OF 20-PLUS YARD PLAYS: 2 (O RUSH, 2 PASS) NO. OF 40-PLUS YARD PLAYS: O (O RUSH, O PASS)

YARDS **OPPONENT** 34 21 9/8 vs. DAL 9/8 vs. DAL PLAY C. Lamb reception B. Cooks reception

OPPONENTS

NO. OF 20-PLUS YARD PLAYS: 2 (O RUSH, 2 PASS) NO. OF 40-PLUS YARD PLAYS: O (O RUSH, O PASS)

2024 LONGEST PLAYS

LONGEST KICK/PUNT RETURNS

		BROWNS				OPPONENTS	
type	YARDS	OPPONENT	RETURNER	type	YARDS	OPPONENT	RETURNER
Pr	28	9/8 vs. DAL	J. Darden	Pr	60	9/8 vs. DAL	K. Turpin (TD)
Kr	28	9/8 vs. DAL	J. Darden	Kr	34	9/8 vs. DAL	K. Turpin

NO. OF 20-PLUS YARD RETURNS: 2 (1 KICKOFF, 1 PUNT) No. of 40-Plus yard returns: 0 (0 kickoff, 0 Punt)

NO. OF 20-PLUS YARD RETURNS: 2 (1 KICKOFF, 1 PUNT) No. of 40-Plus yard returns: 1 (0 Kickoff, 1 PUNT)