CLEVELAND BROWNS WEEKLY GAME RELEASE

BRINNES

er Br

REGULAR SEASON WEEK 1, GAME 1 SEPTEMBER 9, 2018 VS. PITTSBURGH STEELERS FIRSTENERGY STADIUM

2018 CLEVELAND BROWNS

OVERALL (O-O), AFC NORTH (O-O)

Preseason (3-1)

Date	<u>Opponent</u>	<u>Time/Result</u>	<u>Network</u>
Thurs., Aug. 9	at New York Giants	W, 20-10	WEWS
FRI., AUG. 17	BUFFALO BILLS	L, 19-17	WEWS
THURS., AUG. 23	PHILADELPHIA EAGLES	W, 5-0	FOX
Thurs., Aug. 30	at Detroit Lions	W, 35-17	WEWS

Regular Season (0-0)

<u>Date</u>	<u>Opponent</u>	<u>Time/Result</u>	<u>Network</u>
SUN., SEPT. 9	PITTSBURGH STEELERS	1 P.M.	CBS
Sun., Sept. 16	at New Orleans Saints	1 P.M.	FOX
THURS., SEPT. 20	NEW YORK JETS	8:20 P.M.	NFL
Sun., Sept. 30	at Oakland Raiders	4:05 P.M.	FOX
SUN., OCT. 7	BALTIMORE RAVENS	1 P.M.	CBS
SUN., OCT. 14	LOS ANGELES CHARGERS	1 P.M.	CBS
Sun., Oct. 21	at Tampa Bay Buccaneers	1 P.M.	FOX
Sun., Oct. 28	at Pittsburgh Steelers	1 P.M.	CBS
SUN., NOV. 4	KANSAS CITY CHIEFS	1 P.M.	CBS
SUN., NOV. 11	ATLANTA FALCONS	1 P.M.	FOX
Sun., Nov. 18	Bye Week		
Sun., Nov. 25	at Cincinnati Bengals	1 P.M.	CBS
Sun., Dec. 2	at Houston Texans	1 P.M.	CBS
SUN., DEC. 9	CAROLINA PANTHERS	1 P.M.	FOX
Sat., Dec. 15	at Denver Broncos	TBD	NFL
SUN., DEC. 23	CINCINNATI BENGALS	1 P.M.	CBS
Sun., Dec. 30	at Baltimore Ravens	1 P.M.	CBS

*All times Eastern

CLEVELAND BROWNS WEEKLY GAME RELEASE

REGULAR SEASON WEEK 1, GAME 1 1 P.M. | SEPTEMBER 9, 2018 VS. PITTSBURGH STEELERS FIRSTENERGY STADIUM

STEELERS (0-0) VS. BROWNS (0-0) CAPACITY 67,431 | SURFACE GRASS

NOTABLE STORYLINES

Steelers

• The Browns kick-start the 2018 regular season by hosting their neighbors to the east and AFC North foe, the Pittsburgh Steelers. The matchup marks the second consecutive year the Browns have hosted the Steelers in Week 1 and is the 131st installment between the two clubs. Pittsburgh won both games by a narrow margin last season, defeating the Browns by a combined seven points in two games.

• The Browns completed their 2018 preseason slate with a 35-17 win over the Detroit Lions and a 3-1 record. QB **Tyrod Taylor** completed exhibition play with a 101.2 rating, while the defense posted a league-low average of 11.5 points allowed per game.

• The Cleveland Browns will celebrate cherished alumni this weekend, including the induction of DB **Erich Barnes** (1965-71) and LB **Eddie Johnson** (1981-90) into the Cleveland Browns Legends program on Saturday, as well as a halftime ceremony honoring the two during this week's game.

• The Browns bolstered their roster in 2018 by adding 31 new players, including eight draft picks, eight unrestricted free agents, five waiver claims and four trades.

• In 2017, the Browns finished with the seventh-best run defense in the NFL, holding opponents to a 3.35 rushing average. The No. 7 rank was the club's best finish in the category since 1992.

• Offensively, the Browns have the second-best rushing average (4.67) in the NFL since 2016. Cleveland finished sixth in the league last season with a 4.46 rushing average.

• LB Joe Schobert finished second in the NFL in tackles (142) in 2017, earning a Pro Bowl selection. Schobert and LB Christian Kirksey were two of only three players in the NFL last year to play every defensive snap for their respective team. Kirksey finished the season tied for fourth in the NFL with 138 tackles.

• RB **Duke Johnson Jr.** led Cleveland on the receiving end in 2017. His 74 receptions for 693 yards were both team bests and were the most by a RB in club history. Johnson Jr. joined Herschel Walker as the only two NFL RBs to accrue at least 500 receiving yards in each of their first three seasons. Since coming into the league in 2015, Johnson Jr. leads all NFL RBs in scrimmage yards per touch (6.3), receiving yards (1,741) and receptions (188).

• Garrett, the No. 1 overall selection of the 2017 draft, led Cleveland with seven sacks last year. Despite missing the first five games, Garrett's seven sacks were second best among all NFL rookies and were the third most by a Browns rookie in club history.

GAME INFORMATION

• Browns Countdown Pregame Show | 11 a.m. | News 5 (WEWS)

TELEVISION CBS | Channel 19 | Cleveland PLAY-BY-PLAY Greg Gumbel ANALYST Trent Green ANALYST Bruce Arians SIDELINE REPORTER Melanie Collins



RADIO University Hospitals Cleveland Browns Radio Network

FLAGSHIP STATIONS 92.3 The Fan (WKRK-FM) ESPN 850 WKNR | WNCX (98.5 FM) PLAY-BY-PLAY Jim Donovan ANALYST Doug Dieken SIDELINE REPORTER Nathan Zegura



SPANISH RADIO La Mega 87.7 FM PLAY-BY-PLAY Rafael "Rafa" Hernandez-Brito ANALYST Octavio Sequera



INSIDE THIS WEEK'S RELEASE

How they compare	4
Series history	5
Connections	5 5
Last time they played	6
What to look for	7
Probable starters	8-9
Team notes	10-11
Player notes	12-25
Hue Jackson bio	26-27
Rosters	28-31
How the team was built	32
Depth chart	33
Pronunciation guide	33
Transactions	34-36
The last time	37-38
2018 preseason game summaries	39-40
2017 statistics	41-43
2018 preseason statistics	44-46

BROWNS COMMUNICATIONS STAFF

• Peter John-Baptiste, Senior Vice President, Communications pjohn-baptiste@clevelandbrowns.com, 440/891-5015

- Dan Murphy, Senior Manager, Communications
- dmurphy@clevelandbrowns.com, 440/824-3659
- Rob McBurnett, Senior Manager, Communications
- rmcburnett@clevelandbrowns.com, 440/824-6175
- Mike Annarella, Coordinator, Communications mannarella@clevelandbrowns.com, 440/891-5096

PITTSBURGH STEELERS (0-0)


HOW THEY COMPARE

CLEVELAND BROWNS (0-0)

<u>2017 Leaders</u>

- Rushing: Isaiah Crowell (206-853, 4.1, 2 TD)
- Passing: DeShone Kizer (255-476, 2,894, 11 TD)
- Receiving: Duke Johnson Jr. (74-693, 9.4, 3 TD)

Hue Jackson: 9-39, fourth season as a head coach, third with the Browns. Hue Jackson was named the 16th full-time head coach in Cleveland Browns history on Jan. 13, 2016. He's in the midst of his 32nd year as a coach, with the last 18 being in the NFL. He's spent 11 seasons coaching in the AFC North, helping his team advance to the postseason seven times in that span. Jackson was also head coach of the Oakland Raiders in 2011 and guided the team to an 8-8 record. He's also served as offensive coordinator with the Washington Redskins (2003), Atlanta Falcons (2007), Raiders (2010) and Cincinnati Bengals (2014-15). He spent 14 years coaching on the collegiate level and was a QB at Pacific from 1985-86.





Steelers.co

2017 NFL REGULAR SEASON RANKINGS

	<u>Browns</u>	<u>Steelers</u>
Points SPG	14.6 (32)	25.4 (8)
Total YPG	308.9 (24)	377.9 (3)
Rushing YPG	107.1 (18)	104.2 (20)
Passing YPG	201.8 (22)	273.8 (3)
Points APG	25.6 (31)	19.2 (7)
Total Defensive YPG	328.1 (14)	306.9 (5)
Rushing Defensive YPG	97.9 (7)	105.8 (10)
Passing Defensive YPG	230.3 (19)	201.1 (5)
Turnover Ratio	-28 (32)	2 (14)

THIS WEEK'S AFC NORTH SCHEDULE

PITTSBURGH (O-O) vs. CLEVELAND (O-O)	Sun., Sept. 9, 1 p.m.
Buffalo (O-O) at BALTIMORE (O-O)	Sun., Sept. 9, 1 p.m.
CINCINNATI (0-0) at Indianapolis (0-0)	Sun., Sept. 9, 1 p.m.

2017 Leaders

- Rushing: Le'Veon Bell (321-1,291, 4.0, 9 TD)
- Passing: Ben Roethlisberger (360-561, 4,251, 28 TD)
- Receiving: Antonio Brown (101-1,533, 15.2, 9 TD)

Mike Tomlin: 116-60, 12th season as a head coach, 12th with the Steelers. Mike Tomlin was named the 16th head coach in Steelers history on Jan. 22, 2007. Tomlin became the youngest coach (36 years, 323 days) in NFL history to win a Super Bowl when the Steelers defeated the Arizona Cardinals, 27-23, in Super Bowl XLIII on Feb. 1, 2009. He's the eighth head coach in NFL history to reach 100 wins in their first 10 seasons. Tomlin was also the defensive coordinator of the Minnesota Vikings in 2006 after five seasons (2001-05) as the DBs coach for the Tampa Bay Buccaneers.

UPCOMING MEDIA SCHEDULE

Tues., Sept. 4

• No scheduled availability

Wed., Sept. 5

- 11:30 a.m.-12:15 p.m. Open locker room
- 12:55 p.m. Steelers head coach Mike Tomlin conference call
- 1:15-3:10 p.m. Practice
- After practice Hue Jackson available in media center

Thurs., Sept. 6

- 10:50 a.m.-12:25 p.m. Practice
- After practice Hue Jackson available and open locker room

Fri., Sept. 7

- 10:45 a.m.-12:30 p.m. Practice
- After practice Hue Jackson available and open locker room
- TBD Coordinators available

<u>Sat., Sept. 8</u>

No scheduled availability

<u>Sun., Sept. 9</u>

1 p.m. - Pittsburgh Steelers vs. Cleveland Browns

* All times and availability are Eastern unless noted, approximate and subject to change.

** All credential requests need to be submitted via www. clevelandbrowns.com/mediacredentials by noon, six days before each home game and 10 days before each away game.

NEXT WEEK'S AFC NORTH SCHEDULE

BALTIMORE at CINCINNATI	Thurs., Sept. 13, 8:20 p.m.
CLEVELAND at New Orleans	Sun., Sept. 16, 1 p.m.
Kansas City at PITTSBURGH	Sun., Sept. 16, 1 p.m.

A LOOK AT THIS WEEK'S GAME

SERIES HISTORY

REGULAR SEASON RESULTS: VS. PITTSBURGH STEELERS (SINCE 1999)

	Date	<u>Result</u>	<u>Score</u>
Pittsburgh	9/12/1999	L	0-43
at Pittsburgh	11/14/1999	W	16-15
Pittsburgh	9/17/2000	W	23-20
at Pittsburgh	10/22/2000	L	0-22
Pittsburgh	11/11/2001	L (OT)	12-15
at Pittsburgh	1/6/2002	L	7-28
at Pittsburgh	9/29/2002	L (OT)	13-16
Pittsburgh	11/3/2002	L	50-53
at Pittsburgh	10/5/2003	W	33-13
Pittsburgh	11/23/2003	L	6-13
at Pittsburgh	10/10/2004	L	23-34
Pittsburgh	11/14/2004	L	10-24
at Pittsburgh	11/13/2005	L	21-34
Pittsburgh	12/24/2005	L	0-41
Pittsburgh	11/19/2006	L	20-24
at Pittsburgh	12/8/2006	L	7-27
Pittsburgh	9/9/2007	L	7-34
at Pittsburgh	11/11/2007	L	28-31
Pittsburgh	9/14/2008	L	6-10
at Pittsburgh	12/28/2008	L	0-31
at Pittsburgh	10/18/2009	L	14-27
Pittsburgh	12/10/2009	W	13-6
at Pittsburgh	10/17/2010	L	10-28
Pittsburgh	1/2/2011	L	9-41
at Pittsburgh	12/8/2011	L	3-14
Pittsburgh	1/1/2012	L	9-13
Pittsburgh	11/25/2012	W	20-14
at Pittsburgh	12/30/2012	L	10-24
Pittsburgh	11/24/2013	L	11-27
at Pittsburgh	12/29/2013	L	7-20
at Pittsburgh	9/7/2014	L	27-30
Pittsburgh	10/12/2014	W	31-10
at Pittsburgh	11/15/2015	L	9-30
Pittsburgh	1/3/2016	L	12-28
Pittsburgh	11/20/2016	L	9-24
at Pittsburgh	1/1/2017	L (OT)	24-27
Pittsburgh	9/10/2017	L	18-21
at Pittsburgh	12/31/2017	L	24-28
All-Time Regular Seas	son Totals	58-72	.446
Home		37-28	.569
Away		21-44	.328

UP NEXT



Up next, the Browns visit the New Orleans Saints, last year's NFC South champions. The appearance will be the Browns' first in the Mercedes-Benz Superdome since 2010 (W, 31-17). Kickoff is set for 1 p.m. EST on Sun., Sept. 16.

Pittsburgh Steelers vs. Cleveland Browns | Regular Season Week 1, Game 1

NOTABLE CONNECTIONS

• Browns offensive coordinator **Todd Haley** spent the previous six seasons in the same role with the Pittsburgh Steelers. Haley led the Steelers' offensive efforts to three divisional championships and four playoff berths. He also helped guide multiple offensive players to Pro Bowl selections. In 2017, six Steelers on the offensive side of the ball made the Pro Bowl, a league best.

• Browns special teams coordinator **Amos Jones** was a member of the Steelers' staff from 2007-12 and helped WR Antonio Brown earn a Pro Bowl selection as a returner in 2011. He also won a Super Bowl with the Steelers (XLIII).

• Jones served as kicking game coordinator at the University of Pittsburgh in 1992.

• Steelers DB **Joe Haden** was originally drafted by the Browns in the first round of the 2010 NFL Draft. Haden was selected to two Pro Bowls as a Brown.

• Browns OL **Chris Hubbard** was a Steeler from 2013-17. He played in 40 career games for Pittsburgh, including six playoff contests.

• **Dee** and **Jimmy Haslam** were part owners of the Steelers from 2008-12.

• Steelers defensive coordinator **Keith Butler** coached the Browns linebackers from 1999-02.

• Steelers offensive coordinator **Randy Fichtner** is a native of Cleveland and his father, Ross, played safety for the Browns from 1960-67.

• Steelers LB **L.J. Fort** was originally signed by the Browns as an undrafted free agent in 2012. He appeared in all 16 games with one start during his rookie season in Cleveland.

• Steelers assistant head coach/DL coach John Mitchell spent three seasons (1991-93) in Cleveland as an assistant coach.

• Steelers DL **Cameron Heyward** (Ohio State), FB **Roosevelt Nix** (Kent State) and QB **Ben Roethlisberger** (Miami) played collegiately in Ohio.

• Steelers RB **Le'Veon Bell** (Reynoldsburg), Nix (Reynoldsburg), Roethlisberger (Findlay) and Fichtner (Cleveland) are all Ohio natives.

• Browns OL **Earl Watford** (Philadelphia) is a Pennsylvania native.

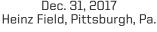
• Steelers OL **Zach Banner** played in eight games for the Browns last season.



THE LAST TIME IN THE REGULAR SEASON



BROWNS 24 STEELERS 28 Dec. 31, 2017





The Browns dropped their 2017 season finale to the Pittsburgh Steelers, 28-24. On the game's opening possession, Steelers QB Landry Jones led an eight-play, 72-yard drive that ended in a 29-yard touchdown run by WR Darrius Heyward-Bey for a Steelers' 7-0 advantage. In the second guarter, Jones connected with WR JuJu Smith-Schuster for a 20-yard touchdown strike to extend Pittsburgh's lead, 14-0. OB DeShone Kizer responded by orchestrating a five-play, 75-yard drive capped by a two-yard touchdown run from RB Duke Johnson Jr. to cut the lead, 14-7. Later in the first half, Steelers RB Stevan Ridley found the end zone from two yards out to put the Steelers up, 21-7. However, a 56-yard touchdown strike from Kizer to WR Rashard Higgins would shrink Pittsburgh's halftime lead to 21-14. On the first drive of the second half, Kizer once again connected with Higgins for a five-yard touchdown, evening the score at 21-21. On the ensuing kickoff, Smith-Schuster broke free for a 96-yard return for a touchdown, putting the Steelers back in front, 28-21. K Zane Gonzalez would later connect from 51 yards out to bring the Browns within four points, but a late stand by Pittsburgh's defense would seal the 28-24 victory.

TEAM	1	2	<u>3</u>	<u>4</u>	E
Cleveland	0	14	10	0	24
Pittsburgh	7	14	7	3	28

SCORING SUMMARY

Team Q Time Play

	_		
Steelers	1	10:43	D.Heyward-Bey 29 yd. run (C.Boswell kick) (8-72, 4:17)
Steelers	2	13:26	J.Smith-Schuster 20 yd. pass from L.Jones (C.Boswell kick)
			(3-28, 1:21)
Browns	2	11:46	D.Johnson Jr. 2 yd. run (Z.Gonzalez kick) (5-74, 1:40)
Steelers	2	7:59	S.Ridley 4 yd. run (C.Boswell kick) (8-75, 3:47)
Browns	2	7:13	R.Higgins 56 yd. pass from D.Kizer (Z.Gonzalez kick)
			(2-60, 0:46)
Browns	З	10:54	R.Higgins 5 yd. pass from D.Kizer (Z.Gonzalez kick)
			(7-68, 4:06)
Steelers	З	10:42	J.Smith-Schuster 96 yd. kickoff return (C.Boswell kick)
			(0-0, 0:12)
Browns	З	2:04	Z.Gonzalez 51 yd. Field Goal (16-55, 8:38)

TEAM STATISTICS	<u>CLE</u>	PIT
FIRST DOWNS:	17	20
TIME OF POSSESSION:	30:55	29:05
TOTAL NET YARDS: (RU/PA):	374 (102/272)	348 (124/224)
SACKS/YARDS:	3-15	6-42
PUNTS/AVERAGE:	5-41.0	4-36.0
PENALTIES/YARDS:	9-77	3-15
FUMBLES/LOST:	1/1	4/1

INDIVIDUAL STATISTICS

PASSING: CLE: D.Kizer 16-30-314 (2 Tds, 1 INT); PIT: L.Jones 23-27-239 (1 TD, 1 INT).

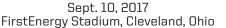
RUSHING: CLE: D.Kizer 6-61, I.Crowell 15-21, D.Johnson Jr. 6-20 (TD); **PIT**: S.Ridley 17-80 (TD), D.Heyward-Bey 1-29 (TD), F.Toussaint 5-22, R.Nix 2--1, L.Jones 3--6.

RECEIVING: CLE: D.Johnson Jr. 6-75, J.Gordon 4-115, R. Higgins 3-68 (2 TDs), D.Njoku 2-38, C.Coleman 1-18; PIT: J.Smith-Schuster 9-143 (TD), M.Bryant 6-65, F.Toussaint 2-9, J.James 2-9, V.McDonald 1-5, R.Nix 1-5, X.Grimble 1-2, E.Rogers 1-1.



STEELERS 21 BROWNS 18

THE LAST TIME AT HOME



The Cleveland Browns dropped the 2017 season opener to the Pittsburgh Steelers, 21-18. Despite limiting the Steelers to 290 yards, two touchdown receptions by Steelers TE Jesse James proved to be the difference in the contest. On the game's opening possession, Pittsburgh forced a three-and-out and on fourth down, deep in Browns' territory, its special teams unit opened the scoring. LB Tyler Matakevich blocked Britton Colquitt's punt and Steelers LB Anthony Chickillo recovered it in the end zone for a touchdown to give the Steelers an early 7-0 advantage. Later in the quarter, rookie QB DeShone Kizer led the team on a 12-play, 68-yard drive, which he capped off by sneaking into the end zone from a yard out to even the scoring. With 45 seconds left in the first half, Steelers QB Ben Roethlisberger found James in the back of the end zone for a 4-yard score to give Pittsburgh a 14-7 lead heading into the locker room. As Cleveland's defense forced a three-and-out on Pittsburgh's first possession of the second half, Kizer led the offense down the field and set up fellow rookie K Zane Gonzalez, who notched a 24-yard field goal to cut Pittsburgh's lead to 14-10. On the game's next possession, Roethlisberger marched the Steelers 75 yards down the field and connected with James again for his second touchdown reception on the afternoon to extend their lead to 21-10. Late in the fourth quarter, DB Derrick Kindred picked off Roethlisberger and returned it 30 yards to the Cleveland 31-yard line. Later in the quarter, on fourth-and-two from the 3-yard line, Kizer hit WR Corey Coleman at the goal line for a touchdown, the first touchdown pass of his career. RB Isaiah Crowell punched in a two-point conversion to cut the lead to 21-18, but Pittsburgh would not let Cleveland get the ball back as they sealed 21-18 victory.

TEAM	1	<u>2</u>	<u>3</u>	<u>4</u>	E
Pittsburgh	7	7	7	0	21
Cleveland	7	0	З	8	18

SCORING SUMMARY

Team	Q	<u>Time</u>	<u>Play</u>
Steelers	1	12:44	A.Chickillo blocked punt recovery in end zone
			(C.Boswell kick)
Browns	1	0:22	D.Kizer 1 yd. run (Z.Gonzalez kick) (12-68, 5:26)
Steelers	2	0:45	J.James 4 yd. pass from B.Roethlisberger (C.Boswell kick)
			(7-91, 3:08)
Browns	З	9:27	Z.Gonzalez 24 yd. Field Goal (7-53, 4:29)
Steelers	З	5:37	J.James 2 yd. pass from B.Roethlisberger (C.Boswell kick)
			(6-75, 3:50)
Browns	4	3:36	C.Coleman 3 yd. pass from D.Kizer (I.Crowell run) (8-73, 3:05)
TEAM ST	ATI	STICS	PIT CLE

TEAM STATISTICS	<u>PIT</u>	<u>CLE</u>
FIRST DOWNS:	16	20
TIME OF POSSESSION:	28:50	31:10
TOTAL NET YARDS: (RU/PA):	290 (35/255)	237 (57/180)
SACKS/YARDS	7/42	1/8
PUNTS/AVERAGE:	6-45.8	5-48.4
PENALTIES/YARDS:	13-144	4-61
FUMBLES/LOST:	1/0	1/0

INDIVIDUAL STATISTICS

PASSING: PIT: B.Roethlisberger 24-36-263 (2 TD, INT); **CLE**: D.Kizer 20-30-222 (TD, INT).

RUSHING: PIT: L.Bell 10-32, J.Conner 4-11, B.Roethlisberger 3--8; CLE: I.Crowell 17-33, D.Kizer 5-17 (TD), M.Dayes 3-7.

RECEIVING: PIT: A.Brown 11-182, J.James 6-41 (2 TD), L.Bell 3-15, M.Bryant 2-14, E.Rogers 2-11; CLE: C.Coleman 5-53 (TD), S.DeValve 4-42, I.Crowell 2-33, R.Louis 2-32, D.Johnson Jr. 2-20, D.Njoku 2-20, M.Dayes 2-9, K.Britt, 1-13.





WHAT TO LOOK FOR THIS WEEK

OFFENSE

QB Tyrod Taylor

• With a passing and a rushing score, will have done so in 11 contests since 2015 and will take sole possession of second place in the category (Cam Newton, 13).

 \cdot By completing the game without multiple interceptions, will continue his active streak of 42 games. The mark is an all-time NFL best.

• By throwing no interceptions in his start, will continue his trend of throwing the fewest amount of interceptions by a QB who's started 30-plus games since 2015.

RB Duke Johnson Jr.

• With at least two rushing attempts and two receptions, will continue his active streak of doing so in each of the last 15 games. Continuing the streak will be a new personal best (16 games).

• With 50-plus receiving yards, will mark the 14th times he's done so in a single game and tie him for fifth (Theo Riddick) among all active RBs.

• The contest will mark his 49th consecutive game played, the third most among active RBs.

• With 174 scrimmage yards, will have 3,000 for his career.

WR Jarvis Landry

• With at least five receptions, will mark the 18th consecutive game he's done so and will tie him for the third-longest streak all-time in the NFL.

• Five-plus receptions will also be the 50th occurrence of his career.

• With at least five receptions and 50 receiving yards, will be the 38th time he's done so in a single game.

• With at least 10 receptions, will have done so in eight games since 2015 and will pass Julio Jones to place third in the category.

• With at least 11 catches, will have done so in five games since 2015 and will tie Jones and Keenan Allen in the category.

• With at least a pair of catches, will have done so in 64 consecutive games, the longest streak in the league since 2014.

• A start will be the 35th consecutive time he's done so in the regular season, the fourth most among all active WRs.

RB Carlos Hyde

• With 15-plus rushes and 50-plus rushing yards, will have done so in 15 career games.

• A start will be the 17th consecutive time he's done so in the regular season, the fifth most among all active RBs.

Pittsburgh Steelers vs. Cleveland Browns | Regular Season Week 1, Game 1

TE David Njoku

• A receiving touchdown will be the fifth of his career and the third most by a Browns TE in his first two seasons.

DEFENSE

DB Damarious Randall

• With a start and an interception, will tie Duron Harmon for the most interceptions (11) by an active player who has started 31 games or fewer.

• An interception will be his 11th since 2015 and tie for the fourth most among active players in the category.

DB Terrance Mitchell

• With an interception, will tie for second among active DBs who have appeared in 31 games or less.

DL Emmanuel Ogbah

• With a pass defensed, will have batted down 10 passes for his career and will have sole possession of No. 6 on the Browns' alltime list of PDs among defensive linemen.

DB Derrick Kindred

• A TFL will be the 11th of his career and will give him sole passion of first place in the category among active DBs who have played in 31 or fewer games.

SPECIAL TEAMS

P Britton Colquitt

• With 101 punting yards, will reach 29,000 for his career.

IMPORTANT DATES

0.11	
Sept. 1	Roster cutdown to maximum of 53 players
Sept. 2	Practice squad of 10 players may be created
Sept. 6, 9-10	2018 regular season opens
Oct. 30	Trading deadline
Jan. 5-6	Wild Card Playoff Games
Jan. 12-13	Divisional Playoff Games
Jan. 20	AFC and NFC Championship Games
Jan. 26	Senior Bowl (Mobile, Ala.)
Jan. 27	Pro Bowl (Orlando, Fla.)
Feb. 3	Super Bowl LIII (Atlanta, Ga.)
Feb. 26-March 4	Combine (Indianapolis, Ind.)
March 13	2019 league year begins
April 25-27	NFL Draft

PROBABLE OFFENSIVE STARTERS

WR Jarvis Landry - Traded from the Miami Dolphins this past offseason..Led the NFL with 112 receptions in 2017...Became the first NFL receiver to accrue at least 400 receptions in a player's first four seasons...Three-time Pro Bowl selection from 2015-17...Has registered at least two receptions in 53 consecutive games...Finished 2017 with 112 receptions for 987 yards and a career-best nine touchdowns...Became just the fourth player in NFL history to record at least five or more receptions in all 16 games of a regular season...Was a second-round pick (63rd overall) in the 2014 NFL Draft by the Miami Dolphins.

LT Joel Bitonio - 2018 Pro Bowl alternate...Enters 2018 having started all 47 games he's appeared in since being drafted by the Browns in the second round (35th overall) of the 2014 NFL Draft...Would be first start at LT for the first time since 2013, which was in college at Nevada.

LG Austin Corbett - Second-round pick (33rd overall) of the 2018 NFL Draft... Started 49 out ot 50 career games played at Nevada...Was a first-team All-Mountain West selection by the conference's coaches in 2017.

C JC Tretter - Started all 16 games at C in 2017 for the Browns…Originally selected by the Green Bay Packers in the fourth round (122nd overall) of the 2013 NFL Draft… Signed by the Browns as an unrestricted free agent during the 2017 offseason… Enters his sixth NFL season with 47 career games played.

RG Kevin Zeitler – Started every game in 2017 and has started 87 of 88 career games...Originally drafted by the Cincinnati Bengals in the first round (27th overall) of the 2012 NFL Draft...Joined the Browns as an unrestricted free agent during the 2017 offseason.

RT Chris Hubbard - Signed by the Browns as an unrestricted free agent this past offseason...Played in all 16 games for the Steelers in 2017, starting 10, for the first time in his career...Enters fifth NFL season with 39 career games played, along with six playoff game appearances.

TE David Njoku - Played in all 16 games in 2017, leading the Browns with four receiving touchdowns...Set a Browns rookie TE record with four receiving touchdowns...Finished the year with 32 catches for 386 yards...A first-round draft pick in 2017 out of Miami (Fla.).

WR Antonio Callaway - Fourth-round pick (105th overall) of the 2018 NFL Draft... Recorded 89 receptions for 1,399 yards and seven touchdowns over a two-year span for Florida...Added a 29.3 kickoff return average from 2015-16, along with one kickoff return touchdown.

QB Tyrod Taylor - Acquired by trade in the offseason from the Buffalo Bills...Led the Bills to the 2017 Wild Card round, the franchise's first playoff appearance since 1999...Was selected to the Pro Bowl in both 2015-16...Started 14 of 15 games played in 2016, completing a career-best 263 passes for 2,933 yards and 14 touchdowns...Is one of only two QBs since 2015 to accrue at least 8,000 passing yards and 1,500 rushing yards...Was a member of the Baltimore Ravens' Super Bowl XLVII Championship team...Enters eighth NFL season with 9,190 passing yards, 1,738 rushing yards and 66 total touchdowns.

RB Carlos Hyde – Acquired in the offseason as an unrestricted free agent... Coming off of a 2017 season of career-high marks in rushing touchdowns (eight), rushing attempts (240), receiving yards (350), receiving average (5.9) and scrimmage yards (1,288) with SF...Native of Cincinnati, Ohio...Was a second round draft pick (57th overall) in 2014 by the 49ers...Goes into 2018 with 2,729 rushing yards on 655 attempts and 21 rushing touchdowns.

TE Darren Fells - Acquired in the offseason as an unrestricted free agent...Played in all 16 games in 2017 for the Lions, starting 13...Had a career-best 21 receptions for 311 yards in 2015 with the Arizona Cardinals...Enters fifth NFL season in 2018 with 57 career receptions for 713 yards and seven touchdowns.

OFFENSIVE RESERVES

TE Orson Charles - Saw action in five games last season with the Kansas City Chiefs...Logged a career-best 16 games played with eight receptions for 101 yards with the Cincinnati Bengals in 2012...Enters fifth NFL season, first with the Browns, with 36 career games played.

RB Nick Chubb - Second-round pick (35th overall) of the 2018 NFL Draft...Started all 15 games for Georgia in 2017, rushing for 1,345 yards on 223 attempts for a career-best 15 touchdowns...Ended career at Geogia with 4,769 career rushing yards and 44 career rushing touchdowns, along with a National Championship game appearance his senior season...His 4,769 career rushing yards rank second all-time in school history.

TE Seth DeValve - Set career-high marks of 395 receiving yards and 33 catches in 2017, playing in all 16 games...Enters third NFL season with 522 career receiving yards and three touchdowns...Selected by Cleveland in the fourth round (138th overall) of the 2016 NFL Draft out of Princeton.

WR Josh Gordon – Started the final five games of 2017, catching 18 passes for 335 yards and a touchdown...Was first-team All-Pro and a Pro Bowl selection in 2013 after leading the NFL in receiving yards (1,646) despite playing in only 14 games...Enters 2018 with 3,089 receiving yards and 15 touchdowns.

OL Desmond Harrison – Signed by the Cleveland Browns as an undrafted free agent...Started nine out of 10 games at West Georgia in 2017 after transferring from Texas.

WR Rashard Higgins - Played in 15 games with four starts in 2017...Logged career bests in receptions (27), receiving yards (312) and touchdowns (two) last season.

RB Duke Johnson Jr. – Led the Browns in receiving in 2017, securing 74 receptions for 693 yards and seven total touchdowns (four rushing, three receiving)...Became the only NFL RB with at least 50 catches in each of the last three seasons...Among all RBs since 2015, ranks first in scrimmage yards per touch (6.3), receiving yards (1,741) and receptions (188)...Was a third round pick (77th overall) by the Browns in 2015 out of the Miami (Fla.)...Finished career as Miami's all-time leader in total rushing yards, total all-purpose yards and total kickoff return yards.

QB Baker Mayfield - First overall selection of the 2018 NFL Draft...2017 Heisman Tropy Winner...2017 Unanimous first-team All-American...Led Oklahoma to its third-consecutive Big 12 Championship, being named Big 12 Player of the Year and AP Player of the Year following the 2017 season...Led the Sooners to the school's first College Football Playoff appearance in 2017, falling to Georgia in the Rose Bowl...Finished 2017 with 4,627 passing yards on 285 completions with 43 touchdowns...Began college career as a walk on at Texas Tech before walking on at Oklahoma University.

OL Aaron Neary - Joined the Browns via waivers on Sept. 2...Appeared in one game for the Los Angeles Rams in 2017...Spent the 2016 season on the Philadelphia Eagles' practice squad.

WR Damion Ratley - Sixth-round pick (175th overall) of the 2018 NFL Draft... Recorded 47 receptions for 920 yards and eight touchdowns over a three-year span at Texas A&M.

OL Greg Robinson – Joined the Browns prior to training camp...Started the first six games of the 2017 season for Detroit at LT before being placed on IR...Started 14 games at LT for the Los Angeles Rams in 2016...Played in and started all 16 games for the St. Louis Rams in 2015, as well as playing in all 16 games, starting 12, in 2014 for St. Louis...Was the No. 2-overall pick by the Rams in the 2014 NFL Draft out of Auburn University.

QB Drew Stanton - Signed as an unrestricted free agent this past offseason... Spent 2013-17 in Arizona, making an appearance in 26 games during that span... Started the final two games of 2017 for the Cardinals, contributing to five total games played in 2017...Prior to Arizona, spent one season in Indianapolis and five seasons with the Detroit Lions...Originally drafted by the Lions with a second-round pick (43rd overall) in the 2007 NFL Draft out of Michigan State.

OL Earl Watford - Signed as a free agent on Aug. 28 after spending time in training camp with the Chicago Bears...Prior to joining the Bears this past offseason, spent first four NFL seasons with the Arizona Cardinals...Started nine games for the Cardinals in 2017...Goes into fifth NFL season with 43 games played and 21 career starts.

WR Derrick Willies - Signed by the Cleveland Browns as an undrafted free agent on May 4...Finished career at Texas Tech with nine starts in 15 games played, along with 36 receptions for 592 yards and five touchdowns...Before transferring to Texas Tech, was an NJCAA first-team All-American for Trinity Valley Community College in 2015...Transferred to Trinity following a redshirt freshman season at the University of Iowa in 2014.

2018 DRAFT CLASS

<u>Player</u>	<u>Pos</u> .	<u>College</u>	<u>Round</u>	<u>Overall</u>
Baker Mayfield	QB	Oklahoma	1	1
Denzel Ward	DB	Ohio State	1	4
Austin Corbett	OL	Nevada	2	33
Nick Chubb	RB	Georgia	2	35
Chad Thomas	DL	Miami (Fla.)	З	67
Antonio Callaway	WR	Florida	4	105
Genard Avery	LB	Memphis	5	150
Damion Ratley	WR	Texas A&M	6	175
Simeon Thomas	DB	Louisiana	6	188



A LOOK AT THIS WEEK'S GAME

PROBABLE DEFENSIVE STARTERS

DE Myles Garrett - Played in 11 games, starting nine, in 2017...Led the Browns with seven sacks and tied for the third-most ever by a Browns rookie, despite only playing in 11 games...Named to the PFWA All-Rookie team...Was the first overall selection of the 2017 NFL Draft...Earned first-team All-American honors in 2015 and 2016, becoming Texas A&M's first ever No. 1 overall selection.

DT Larry Ogunjobi - Played in 14 games as a rookie in 2017...Finished season with 32 tackles and one sack...Drafted in the third round (65th overall) of the 2017 NFL Draft out of Charlotte...With the selection, became Charlotte's first ever NFL draft pick after setting the school records for tackles (217), tackles for loss (49.0) and sacks (13).

DT Trevon Coley - Started 15 games in 2017 registering 41 tackles, two sacks, two passes defensed and one fumble recovery...His 41 tackles in 2017 led the Browns' defensive line...Originally signed by the Baltimore Ravens as an undrafted free agent on May 6, 2016 out of Florida Atlantic University...Signed by the Browns on Jan. 2, 2017.

DE Emmanuel Ogbah- Started first 10 games of the 2017 season before being placed on IR (foot)...Prior to injury, his 4.0 sacks led the team through 10 games... Finished the 2017 season with 29 total tackles, a career-high six passes defensed, two forced fumbles and a fumble recovery...Led the Browns with 5.5 sacks as a rookie in 2016, starting all 16 games...Was a second-round draft choice (32nd overall) by the Browns in 2016.

WILL Christian Kirksey - Finished tied for fourth in the NFL with a career-high 138 tackles in 2017...Played every defensive snap for the Browns in 2017...Tied a career best with 3.5 sacks, along with career-best marks of passes defensed (five) and forced fumbles (two)...Has registered 281 tackles which is the second-most tackles in the NFL since 2016, per press box totals...Has played in all 16 games each of his four NFL seasons since entering the league in 2014...Enters fifth NFL season with 409 total tackles and 11.5 sacks...Was a third-round selection (71st overall) of the 2014 NFL Draft.

MIKE Joe Schobert - 2017 Pro Bowl selection...Second in the NFL with 142 total tackles...Played every defensive snap for the Browns in 2017...Has played in all 16 games in each of his two NFL seasons...Led the Browns with 14 special teams tackles his rookie season in 2016...Was a fourth-round selection (89th overall) of the 2016 NFL Draft.

SAM Jamie Collins Sr. - Started the first six games of 2017 before being placed on IR (knee)...In the first six games, collected 31 tackles, one sack, one INT, one forced fumble and three passes defensed...Joined the Browns via trade following Week 8 of the 2016 season...Was a Pro Bowl selection and second-team All-Pro in 2015, along with being a Super Bowl XLIX Champion with the New England Patriots.

CB Denzel Ward – First-round pick (4th overall) of the 2018 NFL Draft by the Browns...Amassed 67 tackles, 24 pass breakups and two interceptions at Ohio State...In 2017, earned consensus first team All-America honors as a junior and first team All-Big Ten accolades.

CB Terrance Mitchell - Started nine games in 2017 with the Chiefs while accruing 52 tackles, four interceptions and 18 passes defensed...Appeared in seven games, recording 19 tackles and six passes defensed during the 2016 season...Originally selected in the seventh round (254th overall) by the Dallas Cowboys in the 2014 NFL Draft...Signed by the Browns as an unrestricted free agent on March 15, 2018.

S Damarious Randall - Started 12 games in 2017, registering 47 tackles, nine pass defenses, and a career-high four interceptions...In 2016, started nine games while posting 37 tackles, nine pass breakups and three interceptions... In 2015, started nine games, accruing 56 tackles, 14 passes defensed and three interceptions....Selected in the first round by the Green Bay Packers (30th overall) of the 2015 NFL Draft...Acquired by the Browns via trade on Mar. 14, 2018... Converted from CB to S this season.

S Jabrill Peppers - Started in 13 games during the 2017 season, amassing 57 tackles, one interception, three passes defensed...Returned 30 punts for 180 yards and 14 kickoffs for 318 yards...Selected by, the Browns in the first round (25th overall) of the 2017 NFL Draft out of Michigan.

DEFENSIVE RESERVES

LB Genard Avery - Fifth-round pick (150th overall) of the 2018 NFL Draft by the Browns...Played in 50 career games with 34 starts at Memphis, registering 232 tackles, seven pass breakups, four forced fumbles and two interceptions returned for touchdowns...His 45.5 tackles for loss and 21.5 sack total ranked second and third in Memphis respectively.

DB Briean Boddy-Calhoun - Started a career-high seven games in 2017, registering 36 tackles, six passes defensed and four special teams tackles... Tied for the most interceptions among all NFL rookies in 2016...Originally signed by the Jaguars as an undrafted free agent out of Minnesota...Claimed off waivers by the Browns on Sept. 4, 2016.

LB James Burgess – Played in 14 games with nine starts in 2017, accruing 71 tackles, three passes defensed, one forced fumble and six special teams tackles... His four sacks were tied for second on the team and most by a Browns linebacker last season...Originally signed by the Miami Dolphins as an undrafted free agent out of...Signed by the Cleveland Browns on Jan. 2, 2016.

DB T.J. Carrie – Started all 16 games in 2017 for the Oakland Raiders, totaling a career-high 84 tackles while tying career highs of nine pass breakups and two fumble recoveries...Seventh-round pick (219th overall) by the Oakland Raiders out of Ohio...Acquired by the Cleveland Browns on Mar. 15, 2018 as an unrestricted free agent.

DL Carl Davis - Appeared in 15 games in 2017, starting nine, for the Ravens... Registered a career-best 19 tackles and one half-sack...Spent the entire 2016 season on injured reserve (ankle)...Appeared in 13 games during the 2015 season while starting three games...Selected in the third round (90th overall) of the 2015 NFL Draft out of Iowa...Claimed off of waivers the Browns on Sept. 2, 2018.

DB E.J. Gaines - Started 11 games in 2017 for the Bills amassing 59 tackles, one interception, nine pass breakups and a career-high three forced fumbles...Started his postseason debut in the AFC Wild Card Game...Selected by the St. Louis Rams in the sixth-round [188th overall out of Missouri. Signed by the Browns as an unrestricted free agent on Mar. 23, 2018.

DB Derrick Kindred – Started 10 games in 2017, finishing with 55 tackles, one interception and six passes defensed...His 10 tackles for lost tied for first among all NFL DBs...Started five games in 2016 while amassing 44 tackles and give passes defensed before being placed on reserve/non-football injury (ankle) prior to Week 14...Selected by the Browns in the fourth round (129th overall) out of Texas Christian University.

DL Devaroe Lawrence - Originally signed by the Saints as an undrafted free agent on May 1, 2017 out of Auburn...Acquired by the Browns via trade on Sept. 1, 2018.

DL Ifeadi Odenigbo – Spent the 2017 season on the Vikings' practice squad... Selected in the seventh round (220th overall) by the Vikings out of Northwestern... Claimed off of waivers by the Browns on Sept. 2, 2018.

DB Denzel Rice – Spent final eight weeks of the 2017 season on the Colts' practice squad...Was the only undrafted free agent to make the Philadelphia Eagles' 53-man roster in 2015...Originally signed by the Eagles as an undrafted free agent on May 2, 2015 out of Coastal Carolina...Signed by the Browns on Jan. 31, 2018.

DL Chris Smith - Played in a career high 16 regular season games for the Bengals in 2017 while registering 26 tackles, three pass breakups, three sacks, and one forced fumbles...Played in six games in 2016 totaling four tackles...Played in six games in 2015 amassing 10 tackles, half a sack, and a pass breakup...Selected in the fifth round (159th overall) by the Jacksonville Jaguars out of Arkansas...Signed by the Browns as an unrestricted free agent on Mar. 15, 2018.

DL Chad Thomas - Third-round pick (67th overall) of the 2018 NFL Draft by the Browns...Started 33 of 49 games at Miami (Fla.) amassing 103 tackles, 11 sacks, eight passes defensed, two forced fumbles and two fumble recoveries.

DB Tavierre Thomas - Signed by the Arizona Cardinals as an undrafted free agent on Apr. 30, 2018 out of Ferris State University...Totaled 175 tackles, 14 interceptions, 35 passes defensed...Was named first-team Division II All-America in both 2016-2017...Claimed off of waivers by the Browns on Sept. 2, 2018.

LB Tanner Vallejo - Appeared in 15 games for the Bills during the 2017 season... Debuted in first playoff appearance in the AFC Wild Card Game...Selected in the sixth round (195th overall) by the Bills out of Boise State...Claimed off of waivers by the Browns on Sept. 2, 2018.

SPECIALISTS

P Britton Colquitt - Set Browns record for 40.6 net average in 2017, while also ranking fifth in the NFL setting a career-best gross average (47.6) for the season... Tied career-best notch of only having two touchbacks the enitre season...Signed by the Browns as a free agent on Aug. 4, 2016.

K Zane Gonzalez - Connected on 15 of 20 field goals and 25 of 26 PAT attempts in rookie season last year...Made three field goals at Cincinnati, tying a career best...Assumed punting duties for one attempt in Week 12...Drafted by the Browns in the seventh round (224th overall) of the 2017 NFL Draft.

LS Charlie Hughlett - Has appeared in 48 career games, handling all of the Browns' long-snapping duties in that span...Added four special teams tackles in 2017, taking his career total to 13 total tackles...Signed to the Browns' active roster from the Chiefs' practice squad on Dec. 24, 2014.



TEAM NOTES

HALEY'S COMET

Todd Haley was named offensive coordinator on Jan. 24, 2018. Haley spent the past 21 years coaching in the NFL, including the past six as the offensive coordinator of the Pittsburgh Steelers. Haley oversaw one of the top offensive units in the league during his time in Pittsburgh, which led the NFL with six offensive players being selected to the Pro Bowl in 2017.

Last year, Pittsburgh posted a 31:56 average time of possession for the league's fourth-best average and a 377.9 yards-per-game average, the NFL's third-best output.

Prior to leading one of the NFL's best offenses over the past six years, Haley had three seasons as the head coach of the Kansas City Chiefs. There, he helped the Chiefs win the AFC West Division title in 2010, when Kansas City led the NFL in rushing yards per game (164.3).

EXPERIENCE IS THE BEST TEACHER

Along with Haley, the Browns offense has added assistant coaches with decades of NFL experience. Quarterbacks coach **Ken Zampese** has joined Cleveland's staff for his 20th NFL season and like Haley, Zampese is familiar with the AFC North. Zampese has been either offensive coordinator or quarterbacks coach of the Cincinnati Bengals since 2003 and helped shape QBs Carson Palmer and Andy Dalton into two of the highest-rated statistical passers in Bengals history.

Moreover, running backs/associate head coach **Freddie Kitchens** spent the last 11 seasons with the Arizona Cardinals, having held coaching roles with the RBs, QBs and TEs.

SPECIAL FORCES UNIT

The Browns have also added experience to the special teams coaching staff, welcoming special teams coordinator Amos Jones. Jones, who most recently was special teams coordinator for the Arizona Cardinals for the past five seasons, is no stranger to the AFC North, having been on the Pittsburgh Steelers' staff from 2007-12. Under Jones' tutelage, two Cardinals special teamers were selected to Pro Bowls and K Chandler Catanzaro tied the NFL record for most consecutive made field goals to begin a career (17) in 2014. In his first season in the desert in 2013, Jones guided P Dave Zastudil to tie the NFL lead with 35 punts inside the 20-yard line. With the Steelers, Jones was a member of a staff that won Super Bowl XLIII, developed WR Antonio Brown into a Pro Bowl kick returner in 2011 and helped Pittsburgh lead the NFL with a franchise record of 1,581 return yards in 2009. Jones has a total of 37 years of coaching experience at the high school, college and professional levels.

DEFENDING THE LAND

In 2016, the Browns finished 31st in the NFL in both total defense and rushing defense. Last year, the Browns ranked 14th in total defense and seventh in rushing defense. The rushing defense mark that finished seventh best in the NFL was the highest mark by a Browns defense since 1992. Prior to the 2017 season, the highest the Browns finished in run defense since 1999 was in 2013 when the team finished 18th.

DEFENSIVE IMPROVEMENTS FROM 2016

<u>Category</u>	<u>2016 Rank</u>	<u>2017 Rank</u>	<u>Difference</u>
Total defense	31	14	+17
Rush defense	31	7	+24
Pass defense	21	19	+2

The Browns held opponents to a 3.35 rushing average in 2017. That figure is the second-best by a Browns team in a season, second in the NFL in 2017 and fifth in the NFL since 2009.

ALL-TIME BROWNS LEADERS: SINGLE-SEASON OPP. RUSHING AVG.

	<u>Year</u>	<u>Games</u>	Avg
1.	1954	12	2.82
2.	2017	16	3.35

2017 NFL LEADERS: OPP. RUSHING AVG.

	<u>Team</u>	<u>Avg.</u>
1.	Denver	3.34
2.	Cleveland	3.35
З.	Arizona	3.53

2009-17 NFL LEADERS: OPP. RUSHING AVG.

	<u>Team</u>	Year	Avg
1.	Pittsburgh	2010	3.02
2.	Detroit	2014	3.17
З.	Denver	2015	3.28
4.	Denver	2017	3.34
5.	Cleveland	2017	3.35
6.	N.Y. Jets	2013	3.35
4. 5.	Denver Cleveland	2017 2017	3.34 3.35

A FORCE UP FRONT

Browns defensive linemen collected 259 total stops last season, the fourth most in the NFL and the most by a Browns unit since 2012.

WILLIAMS REIGNS SUPREME

Defensive coordinator **Gregg Williams** spearheaded the turnaround of the Cleveland Browns defensive unit last year, aiding the development of 2017 first-round picks DL **Myles Garrett** and DB **Jabrill Peppers**. Garrett finished the year tied for second among rookie sack leaders (seven).

Second-year LB **Joe Schobert** finished second in the NFL with 144 tackles and earned his first career Pro Bowl selection in 2017. He and fellow LB **Christian Kirksey** were two of only three NFL players to play all defensive snaps for their respective teams.

The Browns' defense also finished second in the NFL in rushing yards per attempt, holding opponents to an average of 3.4 yards per touch. Cleveland's defense also finished top-10 in the league in opposing team's average yards per drive (27.8).

RUNNING THE FIELD

Since 2016, the Browns are second in the NFL with a 4.67 rushing average and finished 2017 sixth in the league with a 4.46 average.

2016-17 NFL LEADERS: TEAM RUSHING AVG.

	<u>Team</u>	<u>Att</u>	<u>Yards</u>	Avg
1.	Buffalo	979	4,647	4.75
2.	Cleveland	734	3,426	4.67
З.	Dallas	979	4,566	4.66

2017 NFL LEADERS: TEAM RUSHING AVG.

5. 6 .	Green Bay Cleveland	386 384	1,724 1,714	4.47 4.46
4.	Philadelphia	473	2,115	4.47
З.	Dallas	480	2,170	4.52
2.	New Orleans	444	2,070	4.66
1.	Kansas City	405	1,903	4.70
	<u>Team</u>	<u>Att</u>	<u>Yards</u>	Avg

HARD KNOCK LIFE

The Browns were selected to be featured on HBO's Hard Knocks documentary series in 2018. "Hard Knocks: Training Camp with the Cleveland Browns" is produced by HBO Sports and NFL Films and is a five-episode reality series that provides an all-access look as the Browns went through training camp and the preseason. The Browns were the feature of the 13th edition of the award-winning series, which debuted in 2001 and has won 16 Sports Emmys. The series ran from Tuesday, Aug. 7 (10-11 p.m. EST/PT) through its Sept. 4 season finale.

BIG-TIME SECURITY

The Browns return with the a group of three players that each started all 16 games last season. OL **Joel Bitonio**, **JC Tretter** and **Kevin Zeitler** headline a front that helped the Browns offense rank sixth in rushing average (4.46). Since 2016, the Browns are second in the entire league in rushing average in such span (4.67). **Bitonio** enters his fifth NFL season, having spent his entire tenure in Cleveland.

AWAKENING THE SLEEPING GIANT

General Manager **John Dorsey** was named to his current position on Dec. 7, 2017, following Week 13 of the 2017 NFL season. Since then, Dorsey has enhanced the roster through free agency and trades, as well as taking advantage of the Browns' draft selections.

Dorsey also bolstered the roster off the field, headlined by the additions of Assistant General Manager **Eliot Wolf** and vice president of player personnel **Alonzo Highsmith**. Both Wolf and Highsmith's connection to Dorsey spans from the trio's time and experience with the Green Bay Packers. Dorsey was first hired by the Packers as a college scout, joining Hall of Famer Ron Wolf's staff, who is also the father of Eliot.

Dorsey served as general manager of the Kansas City Chiefs from 2013-16. During that time, Dorsey's teams earned three postseason berths and a 2016 AFC West title. The Chiefs also won at least nine games a year in that span and registered a 43-21 (.672) overall record, the NFL's fourth-highest winning percentage.

As the Chiefs' GM, Dorsey selected three players who went on to earn first team All-Pro honors and were also selected to multiple Pro Bowls, including TE Travis Kelce (third round, 2013), CB Marcus Peters (first round, 2015) and WR Tyreek Hill (fifth round, 2016). In 2017, he drafted RB Kareem Hunt (third round), who led the NFL in rushing during his rookie season and was selected to the Pro Bowl. The year prior in 2016, LB D.J. Alexander (sixth round, 2015) was also selected to the Pro Bowl.

APRIL SHOWERS BRING PRO BOWL FLOWERS

Dorsey's career success in the spring has been evident in the winter, as he's selected a rookie Pro Bowler in each NFL Draft since 2015.

DORSEY'S DRAFT SELECTIONS TO MAKE THE PRO BOWL AS ROOKIES SINCE 2015

<u>Year</u>	<u>Rnd</u>	<u>Pick</u>	<u>Overall</u>	<u>Player</u>	<u>Pos</u>	<u>College</u>
2017	З	22	86	Kareem Hunt	RB	Toledo
2016	5	28	165	Tyreek Hill	WR	West Alabama
2015	1	18	18	Marcus Peters	СВ	Washington



T-MOBILE

QB **Tyrod Taylor** comes to Cleveland with two Pro Bowl appearances (2015-16) and 1,575 rushing yards since 2015, which is second best among all NFL QBs during that span and is the most in the AFC. For his career, Taylor has carried the ball for 1,711 yards and ranks 10th among AFC QBs on the NFL's all-time rushing yards list.

NFL QB RUSHING LEADERS SINCE 2015

	<u>Player</u>	<u>Pres. Team</u>	<u>Total</u>
1.	Cam Newton	Carolina	1,749
2.	Tyrod Taylor	Cleveland	1,575
З.	Russell Wilson	Seattle	1,398

AFC QB ALL-TIME RUSHING LEADERS

	<u>Player</u>	<u>Years</u>	<u>Total</u>
1.	Steve McNair	1995-2007 (13)	3,590
2.	John Elway	1983-98 (16)	3,407
З.	Kordell Stewart	1995-2005 (10)	2,584
4.	Terry Bradshaw	1970-83 (14)	2,257
5.	Ken Anderson	1971-86 (16)	2,220
6.	Mark Brunell	1995-2011 (11)	2,219
7.	Steve Grogan	1975-90 (16)	2,176
8.	Ryan Fitzpatrick	2007-16 (10)	1,935
9.	David Garrard	2002-10 (9)	1,746
10.	Tyrod Taylor	2011-18 (8)	1,711

ONE IF BY LAND, TWO IF BY AIR

Taylor also threw for a 92.5 passer rating from 2015-17, the best in Buffalo's franchise history. Since entering the league in 2011, he's one of only four NFL QBs who have played five seasons or more and have reached a 90.0 passer rating or better (91.2), along with a rushing average of 5.0 or more (5.5). Only Aaron Rodgers, Russell Wilson and Alex Smith accompany Taylor.

TOUCHDOWN TYROD

Taylor is also one of only three active quarterbacks with 50 passing touchdowns and 10 rushing touchdowns since 2015, along with Cam Newton and Kirk Cousins. He and Newton are also the only two players in the NFL to register a minimum of 8,000 passing yards and 1,500 rushing yards in that span.

ON THE RUN

With a 62.4 completion percentage and a 5.6 rushing average since 2015, Taylor and just two other QBs (min. of 1,200 pass att.) have established a rushing average greater than 5.0 to go along with a 60.0-plus completion percentage.

<u>Player</u>	<u>Pass Att</u>	<u>Pass Cmp %</u>	<u>Rush Avg</u>
Aaron Rodgers	1,420	63.5	5.63
Marcus Mariota	1,274	61.8	5.93
Tyrod Taylor	1,217	62.4	5.6



PUNCHING IT IN

Since 2015, Taylor has scored a passing and rushing touchdown in 10 contests, tied for the second most among all QBs in that span.

NFL QB SINGLE-GAME LEADERS SINCE 2015: RUSHING TD & PASSING TD

	<u>Player</u>	<u>Team</u>	<u>No.</u>
1.	Cam Newton	Carolina	13
2t.	Tyrod Taylor	Cleveland	10
2t	Kirk Cousins	Minnesota	10
4.	Dak Prescott	Dallas	8
5.	Alex Smith	Washington	7

TOUGH TO TAKE FROM TY

Taylor's career interception percentage of 1.4 (min. of 1,000 attempts) is an all-time low in NFL history.

NFL QB CAREER INT% LEADERS: MIN. OF 1,000 ATT.

<u>Player</u>	<u>Team</u>	<u>Att</u>	<u>Int</u>	<u>Int%</u>
Tyrod Taylor	Cleveland	1,271	18	1.4
Aaron Rodgers	Green Bay	4,895	78	1.6
Colin Kaepernick	San Francisco	1,692	30	1.8
Tom Brady	New England	8,805	160	1.8
Derek Carr	Oakland	2,247	44	2.0
	Tyrod Taylor Aaron Rodgers Colin Kaepernick Tom Brady	Tyrod TaylorClevelandAaron RodgersGreen BayColin KaepernickSan FranciscoTom BradyNew England	Tyrod TaylorCleveland1,271Aaron RodgersGreen Bay4,895Colin KaepernickSan Francisco1,692Tom BradyNew England8,805	Tyrod TaylorCleveland1,27118Aaron RodgersGreen Bay4,89578Colin KaepernickSan Francisco1,69230Tom BradyNew England8,805160

T-NOT-SO-SQUARED

Taylor's active streak of 42 consecutive games played without throwing multiple interceptions is an all-time NFL best by a QB.



PLAYER NOTES

TAYLOR-MADE

Taylor has notched a top-five league ranking for interceptions thrown among NFL QBs (min. of 300 att.) for three consecutive years, two of which he led with league lows.

NFL QB SEASON-BY-SEASON INT LEADERS: MIN. OF 300 ATT.

		<u>Player</u>	<u>Att</u>	Int
	1.	Tyrod Taylor	420	4
	2.	Alex Smith	505	5
	Зt.	Jacoby Brissett	469	7 7
2017	Зt.	Jared Goff	477	7
EUTI	Зt.	Case Keenum	481	7
	Зt.	Mitchell Trubisky	330	7
	Зt.	Carson Wentz	440	7
		<u>Player</u>	<u>Att</u>	<u>Int</u>
	1.	Tom Brady	432	2
	2t.	Colin Kaepernick	331	4
2010	2t.		459	4
2016	4.	Sam Bradford	552	5
	5t.	Tyrod Taylor	436	6
	5t.	Derek Carr	560	6
		5	• • •	
	_	Player	Att	Int
	1.	Tyrod Taylor	380	6
	2t.	Tom Brady	624	7
2015	2t.	Andy Dalton	386	7
	2t.	Brian Hoyer	369	7
	2t.	Alex Smith	470	7

SETTING A STANDARD

Taylor is the first QB in NFL history to attempt 300 passes or more and still only throw six interceptions or less in three consecutive seasons (2015-17). It's also the league's only active streak in the category.



Pittsburgh Steelers vs. Cleveland Browns | Regular Season Week 1, Game 1

TYROD TEARING IT UP

With three consecutive seasons of throwing for at least 2,500 yards and rushing for at least 400 yards, Taylor is one of just seven QBs in NFL history to accomplish the feat. He's also the only play-caller in the NFL with that active streak.

NFL QB CONSECUTIVE SEASON STREAKS: 2,500+ PASSING, 400+ RUSHING

	<u>Player</u>	<u>Team</u>	<u>No.</u>	<u>Years</u>
lt.	Daunte Culpepper	Minnesota	5	2000-04
lt.	Cam Newton	Carolina	5	2011-15
Зt.	Randall Cunningham	Philadelphia	4	1987-90
Зt.	Russell Wilson	Seattle	4	2012-15
5t.	Tyrod Taylor	Cleveland	3	2015-17
5t.	Steve McNair	Tennessee	З	2000-02
5t.	Steve Young	San Francisco	З	1991-93

ELITE COMPANY

Along with Steve Young and Steve McNair, Taylor is just the NFL's third quarterback to record three consecutive seasons (2015-17) of 60-plus completion percentages (min. 200 attempts) and 400-plus scrimmage yards. It's currently the NFL's only active streak.

FOLLOW THE LEADER

Since 2015, Taylor has thrown the fewest interceptions (16) by a QB who's started 30-plus games.

NFL QB INT LEADERS SINCE 2015: MIN. OF 30 GAMES STARTED

	<u>Player</u>	<u>Pres. Team</u>	<u>Games</u>	<u>Starts</u>	<u>INTs</u>
1.	Tyrod Taylor	Cleveland	44	43	16
2t.	Dak Prescott	Dallas	32	32	17
2t.	Tom Brady	New England	44	44	17
4.	Sam Bradford	Arizona	31	31	19
5.	Alex Smith	Washington	46	46	20
6.	Aaron Rodgers	Green Bay	39	39	21

3RD-AND-TAYLOR

Last year, Taylor ranked among the NFL's top-10 QBs in third down passing (min. of 130 attempts) with a 92.0 rating, fourth best in the league and second best in the AFC.

2017 NFL QB 3RD DOWN PASSING: MIN. OF 130 ATT.

5.	Tyrod Taylor	131	92.0
4.	Drew Brees	146	94.2
З.	Alex Smith	130	94.5
2.	Jared Goff	142	106.9
1.	Matthew Stafford	153	110.7
	<u>Player</u>	<u>Att</u>	<u>Rating</u>



PLAYER NOTES

RIGHT ON THE T-MONEY

Additionally, Taylor's completion percentage of 66.4 ranked No. 2 among QBs (min. of 130 attempts) and was tops in the AFC.

2017 NFL QB 3RD DOWN COMP.%: MIN. OF 130 ATT.

	<u>Player</u>	<u>Att</u>	<u>Comp</u>	<u>Comp%</u>
1.	Drew Brees	146	99	67.8
2.	Tyrod Taylor	131	87	66.4
З.	Jared Goff	142	92	64.8
4.	Case Keenum	149	95	63.8
5.	Dak Prescott	149	94	63.1

COOL UNDER PRESSURE

When being blitzed last season, Taylor's 103.4 passer rating was the fifth best by a QB who attempted 90 or more passes. It was also an AFC best.

2017 NFL QB BLITZ SITUATION PASSING: MIN. OF 90 ATT.

	<u>Player</u>	<u>Att</u>	<u>Comp</u>	<u>Pct</u>	<u>Yards</u>	<u>TDs</u>	<u>Int</u>	<u>Sk</u>	<u>Rate</u>
1.	Jared Goff	124	75	60.5	1,109	11	2	4	112.6
2.	Dak Prescott	113	71	62.8	793	10	2	9	105.8
З.	Kirk Cousins	123	73	59.3	1,054	9	2	10	104.9
4.	Case Keenum	156	99	63.5	1,174	12	З	4	104.0
5.	Tyrod Taylor	92	56	60.9	716	5	0	16	103.4

In one of the most expansive radio rights deals in the NFL, the Browns in 2013 entered a long-term partnership with two local allsports stations, CBS Radio's 92.3 The Fan (WKRK-FM) and ESPN 850 WKNR, to broadcast all Browns games. CBS Radio's WNCX (98.5 FM) will also carry live game action, as the team will have a triplecast of games in the local market. The stations will serve as the flagship stations on the University Hospitals Cleveland Browns Radio Network. In addition to game broadcasts, more than 1,000 hours of Browns-related shows will air on the University Hospitals Cleveland Browns Radio Network on an annual basis.

UNIVERSITY HOSPITALS CLEVELAND BROWNS RADIO NETWORK

Akron Akron Canton Celina Cleveland Cleveland Cleveland Columbus Dover Erie (Pa.)	WAKR WONE WHBC WHBC-FM WKKI WKNR* WKRK* WNCX* WNCX* WTOH WJER WRIE	1590 AM 97.5 FM 1480 AM 94.1 FM 94.3 FM 850 AM 92.3 FM 98.5 FM 98.9 FM 1450 AM 1260 AM	Geneva Kenton Lima Mansfield Marietta Uhrichsville Uhrichsville Wheeling (W.Va.) Wooster Warren	WBTC WBTC-FM WKKX	100.9 FM 1540 AM
Erie (Pa.) Fostoria	WRIE WEOB	1260 AM 1430 AM	Warren Youngstown		1440 AM 1440 AM
10000110	WI CD	100/101	loangotown	V V I II \Z	110/101

Pittsburgh Steelers vs. Cleveland Browns | Regular Season Week 1, Game 1

DUKE'S RIGHTFUL THRONE

RB **Duke Johnson Jr.** finished 2017 as the Browns' overall receiving leader, hauling in 74 receptions for 693 yards and three touchdowns. His 74 receptions and 693 receiving yards are the most by a Browns RB in a single season in club history.

BROWNS' ALL-TIME SINGLE-SEASON RECEIVING LEADERS: RBs

	<u>Player</u>	<u>Season</u>	<u>G</u>	<u>Rec</u>	<u>Yards</u>
1.	Duke Johnson Jr.	2017	16	74	693
2.	Dub Jones	1952	12	43	651
З.	Greg Pruitt	1981	15	65	636
4.	Earnest Byner	1988	16	59	576
5.	Dub Jones	1951	12	30	570

CATCHING HISTORY

Last year, Johnson Jr. joined Herschel Walker as the only two NFL RBs ever to record 500 receiving yards in each of their first three seasons.

FIRST-TIMER

Johnson Jr.'s 2017 season ended with him making history by becoming the first NFL RB to collect at least 50 receptions in each of his first three seasons.

NOT YOUR AVERAGE RUNNING BACK

With 1,741 receiving yards through his first three NFL seasons (2015-17), Johnson Jr. has hauled in the fifth-most receiving yards by an NFL RB in the category since 1970.

MOST RECEIVING YARDS BY AN NFL RB IN FIRST THREE SEASONS SINCE 1970

	<u>Player</u>	<u>Team</u>	<u>Rec Yds</u>
1.	Roger Craig	San Francisco	2,118
2.	Herschel Walker	Dallas	2,057
З.	Gary Anderson	San Diego	1,796
4.	Marcus Allen	L.A. Raiders	1,749
5.	Duke Johnson Jr.	Cleveland	1,741

CAN'T TOUCH THIS

Johnson Jr. finished third among NFL RBs last season in scrimmage yards per touch with a 6.7 average. It marked the second consecutive season he's finished top-three in the league after putting up the best average (6.9) in 2016.

2017 NFL RB SCRIMMAGE YARDS-PER-TOUCH LEADERS

	<u>Player</u>	<u>Touch</u>	Scrim	ScrimYds
			<u>Yards</u>	<u>/Touch</u>
1.	Chris Thompson	103	804	7.8
2.	Alvin Kamara	201	1,554	7.7
З.	Duke Johnson Jr.	156	1,041	6.7



DUUUUKKKKKEEEE

With a career average of 6.3 scrimmage yards per touch, Johnson Jr. paces all NFL RBs since he entered the league in 2015 and is fifth among all players in that span, behind teammate **WR Jarvis** Landry.

2015-17 NFL RB SCRIMMAGE YARDS-PER-TOUCH LEADERS

	<u>Player</u>	<u>Team</u>	<u>Touch</u>	Scrim	ScrimYds
				<u>Yards</u>	<u>/Touch</u>
1.	Duke Johnson Jr.	Cleveland	447	2,826	6.3
2.	David Johnson	Arizona	551	3,246	5.9
З.	Giovani Bernard	Cincinnati	481	2,722	5.7

2015-17 NFL SCRIMMAGE YARDS-PER-TOUCH LEADERS

	<u>Player</u>	<u>Touch</u>	Scrim Yards	ScrimYds /Touch
1.	Julio Jones	308	4,739	15.4
2.	Antonio Brown	349	4,688	13.4
З.	Larry Fitzgerald	327	3,399	10.4
4.	Jarvis Landry	340	3,403	10.0
5.	Duke Johnson Jr.	447	2,826	6.3



THE DUKE OF 3RD DOWNS

In third-down receiving, Johnson Jr. has been ranked as one of the league's top two RBs since his rookie debut. Johnson Jr. was No. 2 in 2015-16 (23 rec., 22 rec.) and was tops in 2017 (27 rec.). He has an NFL-best 72 third-down catches by an RB since 2015.

TOP OF THE CLASS

Dating back to his rookie season in 2015, Johnson Jr. has held the top spot in receptions (188) and receiving yards (1,741) among the league's RBs.

2015-17 NFL RECEIVING LEADERS: RBs

	<u>Player</u>	<u>Team</u>	<u>Rec Yds</u>
1.	Duke Johnson Jr.	Cleveland	1,741
2.	Theo Riddick	Detroit	1,524
З.	Le'Veon Bell	Pittsburgh	1,407

2015-17 NFL RECEPTIONS LEADERS: RBs

	<u>Player</u>	<u>Team</u>	<u>Rec Yds</u>
1.	Duke Johnson Jr.	Cleveland	188
2.	Theo Riddick	Detroit	186
З.	Le'Veon Bell	Pittsburgh	184

BANNER YEAR

Johnson Jr. entered the Browns' record books last year by compiling numerous accomplishments.

1. First Brown to record at least 50 receptions in three consecutive seasons since WR Braylon Edwards (2006-08).

2. First Browns player with at least three rushing and three receiving touchdowns in the same year since RB Terry Kirby (1999).

3. First Brown to rush for at least 300 yards and record at least 500 yards in a single season three times.

DUKE X2

Johnson has an active streak of at least two rushes and two receptions in each of his last 15 games, dating back to Sept. 17, 2017. The streak not only ties his personal best (Dec. 20, 2015-Nov. 27, 2016), but it's also the second-longest in Browns history (Earnest Byner, 23).

Currently, it's the fourth-longest active streak in the NFL.

NFL ACTIVE STREAKS OF 2+ RUSHES AND 2+ RECEPTIONS IN A SINGLE GAME

	<u>Player</u>	<u>Team</u>	<u>No.</u>
1.	Le'Veon Bell	Pittsburgh	29
2.	David Johnson	Arizona	24
З.	Christian McCaffrey	Carolina	16
4.	Duke Johnson Jr.	Cleveland	15
5.	Todd Gurley	L.A. Rams	9

CATCH AND RUN

Johnson Jr. averaged 8.54 yards after catch among players who caught 70-plus passes, the second best in the league.



BREAKING IT DOWN

Johnson's four receiving broken tackles tied for the second most in the NFL last season and tied for first among all RBs.

CATCHING 50s

Since 1999, Johnson Jr.'s total of 13 games with at least 50 receiving yards is the most by a Browns RB and is the sixth best among all active RBs, despite only playing 48 career games.

ACTIVE NFL RBs: SINGLE GAMES WITH 50+ RECEIVING YARDS

	<u>Player</u>	<u>Pres. Team</u>	<u>Games</u>	<u>No.</u>
1.	Darren Sproles	Philadelphia	171	25
2.	Le'Veon Bell	Pittsburgh	62	24
З.	Frank Gore	Miami	196	17
4.	LeSean McCoy	Buffalo	133	16
5.	Theo Riddick	Detroit	70	14
6.	Duke Johnson Jr.	Cleveland	48	13

SOFT HANDS

Johnson Jr.'s 127 receptions are the second-most by an RB over the last two seasons (2016-17), trailing only Pittsburgh's Le'Veon Bell with 160. However, Johnson Jr. has posted a 9.5 receiving average, compared to Bell's 7.9, and he's only 64 yards short (1,207) of Bell's 1,271 mark.

MOVING CHAINS

Johnson Jr. notched 31 receiving first downs last season, tied for No. 4 among all NFL RBs. Since 2016, He trails only Pittsburgh's Le'Veon Bell in the same category (55), while he tops the league since entering the league in 2015 (78).

2015-17 NFL RECEIVING LEADERS: 1ST-DOWN REC. BY RBs

	<u>Player</u>	<u>Pres. Team</u>	<u>Rec</u>	<u>lst</u>
1.	Duke Johnson Jr.	Cleveland	188	78
2.	Theo Riddick	Detroit	186	72
З.	James White	New England	156	70
4t.	Le'Veon Bell	Pittsburgh	184	66
4t.	David Johnson	Arizona	122	66
6.	Devonta Freeman	Atlanta	163	61
7.	Mark Ingram	New Orleans	154	59
8.	Todd Gurley II	L.A. Rams	128	55
9.	Chris Thompson	Washington	123	54
10.	LeSean McCoy	Buffalo	141	53

LEADING LANDRY

WR **Jarvis Landry** finished 2017 with a league-best 112 receptions for 987 yards and a career-best nine touchdowns. Not only did his number of receptions pace the NFL, but it was the best in the league since 2015 and marked a new career high.

2017 NFL RECEPTIONS LEADERS

	<u>Player</u>	<u>Rec</u>	<u>Yards</u>	TD
1.	Jarvis Landry	112	987	9
2.	Larry Fitzgerald	109	1,156	6
З.	Michael Thomas	104	1,245	5
4.	Keenan Allen	102	1,393	6
5.	Antonio Brown	101	1,533	9

HIGH-FIVE

The only player in the NFL to have at least five receptions in all 16 games last year, Landry became just the fourth player (fifth time overall) to accomplish the feat. He joined Jimmy Smith (2001), Pierre Garcon (2013) and Antonio Brown (2013-14).

With an active streak of 17 games (min. five receptions) that dates back to the 2016 season, Landry's total ties for the fifth longest in league history.

NFL ALL-TIME RECEIVING STREAKS: CONSECUTIVE GAMES WITH 5+ RECEPTIONS

	<u>Player</u>	<u>No.</u>	<u>Streak</u>
1.	Antonio Brown	36	Sept. 8, 2013-Oct. 1, 2015
2.	Laveranues Coles	19	Sept. 29, 2002-Oct. 12, 2003
Зt.	Jimmy Smith	18	Spet. 9, 2001-Sept. 15, 2003
Зt.	Sterling Sharpe	18	Oct. 10, 1993-Oct. 9, 1994
5t.	Jarvis Landry	17	Jan. 1, 2017-Pres.
5t.	Pierre Garcon	17	Sept. 9, 2013-Sept. 7, 2014
5t.	Herman Moore	17	Nov. 17, 1996-Nov. 16, 1997
5t.	Jerry Rice	17	Oct. 29, 1995-Oct. 27, 1996

Landry's streak of 17 games with five-plus catches is the longest active streak in the NFL, 10 games ahead of the next-best mark.

A HANDFUL OF CATCHES

Landry has registered at least five catches in 49 career games, giving him the best mark all-time among players in their first four seasons. His total is 10 ahead of the next-best total of 39 belonging to Cincinnati's A.J. Green (2011-14) and Houston's DeAndre Hopkins (2013-16). Additionally, he ranks third in the NFL since 2014, behind Pittsburgh's Antonio Brown (51) and Denver's Demaryius Thomas (52).

PLAYER NOTES

5 AND 50

In his first four seasons, Landry has recorded at least five receptions and 50 receiving yards in 37 games. The tally is a league best since 2014 and tied with Cincinnati's A.J. Green (2011-14) for the most by any NFL player in the first four years of a career.

ALL-TIME NFL RECEIVING LEADERS: GAMES WITH 5+ REC. AND 50+ REC. YDS. IN FIRST FOUR YEARS

	<u>Player</u>	<u>Pres. Team</u>	<u>Years</u>	<u>No.</u>
lt.	Jarvis Landry	Cleveland	2014-17	37
lt.	A.J. Green	Cincinnati	2011-14	37
З.	DeAndre Hopkins	Houston	2013-16	34
4.	Torry Holt	St. Louis	1999-2002	33
5.	Odell Beckham Jr.	N.Y. Giants	2014-17	32

3RD DOWN'S A CHARM

Landry proved to be a go-to target on third downs last season, tying for the fourth-best receptions total (28) in the NFL, a new career high.

2017 NFL RECEPTIONS LEADERS: 3RD DOWNS

	<u>Player</u>	<u>Target</u>	<u>Rec</u>	<u>Yards</u>	<u>Avg</u>	TD
1.	Keenan Allen	59	36	552	15.3	2
2.	Adam Thielen	55	33	428	13	0
З.	Larry Fitzgerald	48	30	345	11.5	1
4t.	Jarvis Landry	38	28	272	9.7	2
4t.	Michael Thomas	44	28	318	11.4	2

DOUBLE TROUBLE

Since his sophomore season in 2015, Landry has reeled in doubledigit receptions in seven games, the league's third-best total in that span. He's also caught 11 passes or more in four games, which is also ranked No. 4 in the NFL in that span.

2015-17 NFL RECEIVING LEADERS: GAMES WITH 10+ RECEPTIONS

	<u>Player</u>	<u>Pres. Team</u>	<u>No.</u>
1.	Antonio Brown	Pittsburgh	14
2.	Larry Fitzgerald	Arizona	9
3.t	Julio Jones	Atlanta	7
3t.	Jarvis Landry	Cleveland	7

2015-17 NFL RECEIVING LEADERS: GAMES WITH 11+ RECEPTIONS

	<u>Player</u>	<u>Pres. Team</u>	<u>No.</u>
1.	Antonio Brown	Pittsburgh	8
2t.	Keenan Allan	L.A. Chargers	5
2t.	Julio Jones	Atlanta	5
4.	Jarvis Landry	Cleveland	4





MADE WITH 69.6% REAL JUICE

Landry's overall reception percentage of 69.6 was the fourth best among receivers who were targeted 100-plus times last season. It marked the second consecutive year Landry finished among the league's leaders, as he was also fourth in 2016 (71.8). It was also the third time in four years he received such ranking, after pacing the NFL as a rookie in 2014 (75.0).

2017 NFL RECEPTION% LEADERS: RECEIVERS TARGETED 100+ TIMES

	<u>Player</u>	<u>Target</u>	Rec	<u>Rec%</u>
1.	Golden Tate	120	92	76.7
2.	Tyreek Hill	105	75	71.4
З.	Michael Thomas	149	104	69.8
4.	Jarvis Landry	161	112	69.6
5.	Larry Fitzgerald	161	109	67.7

TURNPIKE COMPANY

Landry and Pittsburgh's Antonio Brown are the only players to record the following receiving milestones over the past four seasons:

- 1.100 receptions in 2017 (Landry 112, Brown 101).
- 2. 200 total receptions from 2016-17 (Brown 207, Landry 206).
- 3. 300 total receptions from 2015-17 (Brown 343, Landry 316).
- 4. 400 total receptions from 2014-17 (Brown 472, Landry 400).



TWO AT A TIME

Since Week 2 of his rookie season in 2014, Landry has caught at least two passes in 63 consecutive games. His streak is the best in the NFL since 2014 and is the second longest that's active, behind only Pittsburgh's Antonio Brown (100).

2014-17 NFL RECEIVING LEADERS: CONSECUTIVE GAMES WITH 2+ REC.

	<u>Player</u>	<u>Pres. Team</u>	<u>No.</u>	<u>Streak</u>
1.	Jarvis Landry	Cleveland	63	Since Sept. 14, 2014
2t.	Larry Fitzgerald	Arizona	61	Since Sept. 14, 2014*
2t.	Antonio Brown	Pittsburgh	61	Since Sept. 7, 2014*

*Missed two games due to injury

KEEPIN' IT 100

Since 2015, Landry's tally of two seasons (2015, 2017) with 100 receptions or more is the league's third-best mark.

2015-17 NFL RECEIVING LEADERS: SEASONS WITH 100+ RECEPTIONS

	<u>Player</u>	<u>Pres. Team</u>	<u>No.</u>
lt.	Antonio Brown	Pittsburgh	3
lt.	Larry Fitzgerald	Arizona	3
З.	Jarvis Landry	Cleveland	2

WHEN IT RAINS, IT SCORES

For the first time in his career, Landry recorded three consecutive games with receiving touchdowns in a season last year. Doing so twice, Landry was one of three receivers in the league to score in three consecutive games or more on two separate occasions.

<u>Player</u>	<u>Streaks</u>	<u>TDs</u>
Jarvis Landry	Weeks 5-7, Weeks 9-11	6
Jimmy Graham	Weeks 5-8, Weeks 10-13	9
DeAndre Hopkins	Weeks 4-9, Weeks 14-16	11

FAST TO 400

Landry capped the 2017 season with 400 receptions, making him the NFL's all-time leader in receptions during the first four years of a career. He passed WR Anguan Boldin's previous record (342) by 58.

NFL ALL-TIME RECEIVING: REC. IN FIRST FOUR YEARS

	<u>Player</u>	<u>Years</u>	<u>G</u>	<u>Rec</u>
1.	Jarvis Landry	2014-17	64	400
2.	Anquan Boldin	2003-06	56	342
З.	Larry Fitzgerald	2004-07	60	330
4.	A.J. Green	2011-14	60	329
5.	Brandon Marshall	2006-09	61	327

TOP TIER

Since entering the league in 2014, Landry ranks among the NFL's best in the following categories:

2014-17 NFL LEADERS: RECEPTIONS

	<u>Player</u>	<u>Pres. Team</u>	<u>G</u>	<u>Rec</u>
1.	Antonio Brown	Pittsburgh	61	472
2.	Julio Jones	Atlanta	61	411
З.	Jarvis Landry	Cleveland	64	400

2014-17 NFL LEADERS: TARGETS

	<u>Player</u>	<u>Pres. Team</u>	<u>G</u>	<u>Tgt</u>
1.	Antonio Brown	Pittsburgh	61	691
2.	Demaryius Thomas	Denver	64	645
З.	DeAndre Hopkins	Houston	63	644
4.	Julio Jones	Atlanta	61	643
5.	Mike Evans	Tampa Bay	61	580
6.	Jarvis Landry	Cleveland	64	570

2014-17 NFL LEADERS: REC./G AVG.

	<u>Player</u>	<u>Pres. Team</u>	<u>G</u>	<u>Rec</u>	<u>Rec/G</u>
1.	Antonio Brown	Pittsburgh	61	472	7.7
2t.	Julio Jones	Atlanta	61	411	6.7
2t.	Odell Beckham Jr.	N.Y. Giants	47	313	6.7
4t.	Larry Fitzgerald	Arizona	62	388	6.3
4t.	Jarvis Landry	Cleveland	64	400	6.3

2014-17 NFL LEADERS: REC. 1ST DOWNS

	<u>Player</u>	<u>Pres. Team</u>	<u>G</u>	<u>Rec</u>	<u>lst</u>
1.	Antonio Brown	Pittsburgh	61	472	304
2.	Julio Jones	Atlanta	61	411	300
З.	DeAndre Hopkins	Houston	63	361	265
4.	Mike Evans	Tampa Bay	61	309	245
5.	Demaryius Thomas	Denver	64	389	235
6.	Larry Fitzgerald	Arizona	62	388	229
7.	Jarvis Landry	Cleveland	64	400	220

2014-17 NFL LEADERS: SCRIM. YDS./TOUCH

	<u>Player</u>	<u>Pres. Team</u>	<u>Touch</u>	Scrim	Scrim
				<u>Yds</u>	<u>Yds/Touch</u>
1.	Julio Jones	Atlanta	413	6,333	15.3
2.	Antonio Brown	Pittsburgh	482	6,399	13.3
З.	Jarvis Landry	Cleveland	426	4,157	9.8

JarVIs Landry

Landry collected six points on nine receiving touchdowns last year. The total not only beat his previous career high by four, but also tied for the fourth-best total in the league.



ALL-PURPOSE PLAYER

Landry's 6,231 all-purpose yards rank fifth compared to the rest of active players in each of their first four seasons.

NFL ALL-PURPOSE YDS LEADERS: ACTIVE PLAYERS THROUGH FIRST FOUR YEARS

	<u>Player</u>	Years	<u>A-P Yds</u>
1.	Darren Sproles	2005-09	7,746
2.	Adrian Peterson	2007-10	7,368
З.	Chris Johnson	2008-11	7,088
4.	Ted Ginn	2007-10	6,971
5.	Jarvis Landry	2014-17	6,231

CONFERENCE CONFIDENCE

Since 2014, Landry has accumulated the NFL's second-most receptions versus AFC teams (300), the second-best receptions-per-game average (6.3) and the third-most first-down catches (170).

2014-17 NFL RECEIVING LEADERS: REC. AND REC./G VS. AFC TEAMS

2.	Jarvis Landry	Cleveland	300	6.3
1.	Antonio Brown	Pittsburgh	338	7.5
	<u>Player</u>	<u>Pres. Team</u>	<u>Rec</u>	<u>Rec/G</u>

2014-17 NFL RECEIVING LEADERS: 1ST-DOWN REC. VS. AFC TEAMS

	<u>Player</u>	<u>Pres. Team</u>	<u>Rec</u>
1.	Antonio Brown	Pittsburgh	218
2.	DeAndre Hopkins	Houston	190
З.	Jarvis Landry	Cleveland	170

SEEING RED

Landry posted career highs in red-zone receiving and red-zone touchdowns last year with 17 receptions and all nine of his 2017 scores coming inside the 20. His 17 receptions paced all NFL players on the year, while his touchdowns were second to only Seattle's Jimmy Graham (10).

CATCHING ON QUICKLY

With 400 career receptions in his fifth year, Landry is just 26 receptions shy of the NFL record for most catches in the first five years of a career. In addition to shattering the record for most receptions through the first four years of a career last season, Landry ranks second for most receptions during the first two years of a career (194) and is tied for most in the first three years of a career (288).

LUCKY 13

In Week 2 at the Los Angeles Chargers last season, Landry hauled in 13 receptions, tying him for the league's highest mark on the year (Larry Fitzgerald). It also matched his single-game career high set in Week 12 of 2015 at the New York Jets.

With two 13-plus reception games in away stadiums for his career, Landry ties for No. 2 all time in the category.

ALL-TIME NFL RECEIVING LEADERS: 13+ REC. IN AWAY STADIUMS

	<u>Player</u>	<u>No.</u>
1	Marvin Harrison	З
2t.	Jarvis Landry	2
2t.	Anquan Boldin	2
2t.	Dwayne Bowe	2
2t.	Bobby Engram	2
2t.	Larry Fitzgerald	2
2t.	Tony Gonzalez	2
2t.	Kellen Winslow	2
2t.	Jason Witten	2



1ST-AND-JUICE

Landry was seventh in the league for receptions caught for first downs (60) last season. Since 2014, he's also seventh in the NFL in the same category (220).

PLAYER NOTES

3RD-DOWN DOMINANCE

Ending the 2017 season with 28 third-down grabs, Landry tied for the league's fourth-best mark, one ahead of teammate Duke Johnson Jr. (27).

2017 NFL RECEIVING LEADERS: 3RD-DOWN REC.

	<u>Player</u>	<u>Tgt</u>	<u>Rec</u>
1.	Keenan Allen	59	36
2.	Adam Thielen	55	33
З.	Larry Fitzgerald	48	30
4t.	Jarvis Landry	38	28
4t.	Michael Thomas	44	28
6t.	Duke Johnson Jr.	34	27
6t.	Trent Taylor	38	27

Since 2015, Landry and Johnson Jr. have each caught 75 and 72 third-down passes, respectively. Both are also top-six marks among all NFL players in that span.

2015-17 NFL RECEIVING LEADERS: 3RD-DOWN REC.

	<u>Player</u>	<u>Tgt</u>	<u>Rec</u>
1.	Antonio Brown	139	85
2.	DeAndre Hopkins	151	82
З.	Demaryius Thomas	141	77
4t.	Jarvis Landry	116	75
4t.	Golden Tate	124	75
6t.	Duke Johnson Jr.	91	72
6t.	Delanie Walker	113	72

GOAL-TO-JARVIS

Landry scored on goal-to-go plays seven times last year, tying him for the league's best total.

2017 NFL RECEIVING LEADERS: GOAL-TO-GO RECEIVING

	<u>Player</u>	<u>Target</u>	<u>Rec</u>	<u>Rec%</u>	<u>Yds</u>	<u>Avg</u>	<u>TDs</u>
lt .	Jarvis Landry	10	9	90.0	27	3.0	7
lt.	DeAndre Hopkins	10	7	70.0	32	4.6	7
Зt.	Jimmy Graham	15	6	40.0	12	2.0	6
Зt.	Tyler Kroft	8	6	75.0	12	2.0	6
5t.	Antonio Brown	9	6	66.7	34	5.7	5
5t.	Michael Crabtree	8	5	62.5	9	1.8	5
5t.	Zach Ertz	8	6	75.0	26	4.3	5
5t.	Sammy Watkins	5	5	100.0	21	4.2	5

CAREER-HIGH HYDE

RB **Carlos Hyde** posted multiple career bests in 2017, including: games played (16), rushing attempts (240), rushing touchdowns (eight), receptions (59), receiving yards (350), receiving average (5.9), scrimmage yards (1,288) and ran for a career-long rush (61).

RUNNING FOR SIX

Hyde's career-high eight rushing scores in 2017 tied for sixth in the NFL and the fourth in the NFC. It marked the first season in which Hyde finished among league leaders (top 10) in rushing touchdowns.

2017 NFL RUSHING LEADERS: RUSHING TDs

	<u>Player</u>	<u>G</u>	<u>Att</u>	TD
1.	Todd Gurley II	15	279	13
2.	Mark Ingram	16	230	12
Зt.	Le'Veon Bell	15	321	9
Зt.	Leonard Fournette	13	268	9
Зt.	Jordan Howard	16	276	9
6t.	Carlos Hyde	16	240	8
6t.	Melvin Gordon	16	284	8
6t.	Kareem Hunt	16	272	8
6t.	Alvin Kamara	16	120	8
6t.	Latavius Murray	16	216	8

BIG-PLAY BACK

With 27 rushes for 10-plus yards, Hyde finished tied for eighth among the league's leaders in the category. His total was a career best and marked the second consecutive season his big-play tally was top 10 (26 in 2016).

2017 NFL RUSHING LEADERS: RUSHES FOR 10+ YARDS

	<u>Player</u>	<u>G</u>	<u>Att</u>	<u>10+</u>
1.	Todd Gurley II	15	279	39
2.	Kareem Hunt	16	272	35
З.	Melvin Gordon	16	284	34
4t.	Le'Veon Bell	15	321	33
4t.	LeSean McCoy	16	287	33
6.	Jordan Howard	16	276	32
7.	Russell Wilson	16	95	30
8t.	Carlos Hyde	16	240	27
8t.	Alex Collins	15	212	27
8t.	Alvin Kamara	16	120	27

TRUCK STICK

Hyde registered 472 yards after contact last season for a ranking of ninth among all players. It was the second year in a row he finished as one of the league's top-10 players in the category, finishing eighth in 2016 with 468.

PLAYER NOTES

HYDE-AND-SHORT

Hyde capped 2017 by finishing tied for fifth in the league in third/ fourth-and-one conversions by RBs with nine. It marked a new career high.

2017 NFL RUSHING LEADERS: 3RD/4TH-AND-1 RUSHING

	<u>Player</u>	<u>Carries</u>	<u>Yards</u>	<u>lst</u>
1.	Ezekiel Elliott	15	74	13
2.	Devonta Freeman	14	65	12
3t.	Melvin Gordon	21	39	11
Зt.	Marshawn Lynch	15	108	11
5t.	Carlos Hyde	15	54	9
5t.	Derrick Henry	14	27	9
5t.	Jordan Howard	12	32	9
5t.	Jamaal Williams	12	25	9

RED-ZONE RUSH

In the red zone last year, Hyde's 37 rushes ranked No. 5 across the league, while his red-zone rushing touchdowns (8) tied for fourth.

2017 NFL RUSHING LEADERS: RED-ZONE RUSHING TDs

	<u>Player</u>	<u>G</u>	<u>Att</u>	Lg	<u>TD</u>
1.	Todd Gurley II	15	58	18t	12
2t.	Le'Veon Bell	15	60	17	9
2t.	Mark Ingram	16	33	12t	9
4t.	Carlos Hyde	16	37	8t	8
4t.	Jordan Howard	16	31	19t	8



15 FOR 50

Among all active RBs since 2016, Hyde ranks ninth in the NFL in number of games (14) with at least 15 rushes and 50 rushing yards.

2016-17 NFL RUSHING LEADERS: GAMES WITH 5+ RUSHES AND 50+ RUSHING YARDS

	<u>Player</u>	<u>Pres. Team</u>	<u>No.</u>
1.	Ezekiel Elliott	Dallas	23
2t.	Le'Veon Bell	Pittsburgh	20
2t.	Melvin Gordon	L.A. Chargers	20
2t.	LeSean McCoy	Buffalo	20
2t.	Lamar Miller	Houston	20
6.	Jordan Howard	Chicago	19
7.	Todd Gurley	L.A. Rams	18
8.	Frank Gore	Miami	17
9.	Carlos Hyde	Cleveland	14
10.	Jay Ajayi	Philadelphia	13

CHIEF SLAM

TE **David Njoku** led the Browns with four receiving touchdowns in 2017, the most ever by a Browns rookie TE. He also finished third among all rookie TEs in receiving scores.

2017 NFL RECEIVING LEADERS: REC. TDs BY ROOKIE TEs

	<u>Player</u>	<u>Team</u>	<u>No.</u>
lt.	Evan Engram	Giants	6
lt.	O.J. Howard	Buccaneers	6
З.	David Njoku	Browns	4

PUTTING THE "TE" IN TEAMWORK

TEs **Seth DeValve** and Njoku combined for two of the top-10 spots among the league's TEs in receiving average last season with 12.0 and 12.1, respectively.

2017 NFL RECEIVING LEADERS: TE REC. AVG.

	<u>Player</u>	<u>Team</u>	<u>Tgt</u>	<u>Rec</u>	<u>Yds</u>	<u>Avg</u>
1.	Rob Gronkowski	New England	105	69	1,084	15.7
2.	Vernon Davis	Washington	69	43	648	15.1
З.	Hunter Henry	L.A. Chargers	62	45	579	12.9
4.	Jared Cook	Oakland	86	54	688	12.7
5.	Travis Kelce	Kansas City	122	83	1,038	12.5
6.	Cameron Brate	Tampa Bay	77	48	591	12.3
7.	David Njoku	Cleveland	60	32	386	12.1
8t.	Seth DeValve	Cleveland	58	33	395	12.0
8t.	George Kittle	San Francisco	63	43	515	12.0
10.	Charles Clay	Buffalo	74	49	558	11.4

Additionally, Njoku and DeValve cracked the top five in the same category by a Browns TE since 1999. DeValve is now ranked No. 4, while Njoku is No. 3. Kellen Winslow in 2007 (13.5) and Gary Barnidge in 2015 (13.2) are the only two players who lead them.



GO LONG

Njoku caught six passes in 2017 for 25-plus yards. The total ranked tied for fifth among all TEs. He's also fourth on the Browns all-time list in the same category.

2017 NFL RECEIVING LEADERS: BIG PLAYS RECEIVING BY TES

	<u>Player</u>	<u>Team</u>	<u>Tgt</u>	<u>Rec</u>	<u>25+</u>
1.	Rob Gronkowski	New England	105	69	11
2.	Travis Kelce	Kansas City	122	83	9
З.	Vernon Davis	Washington	69	43	8
4.	Evan Engram	N.Y. Giants	115	64	7
5t.	David Njoku	Cleveland	60	32	6
5t.	Jared Cook	Oakland	86	54	6

KICKING THE RECORD BOOK

K Zane Gonzalez made his way into the Browns rookie record books in 2017 with 15 field goals made, the most by a Browns rookie in history, and with 70 points for the No. 2 spot on the points list. Moreover, Gonzalez converted the longest field goal ever made by a Browns rookie (54 yards). It was also the longest made by a Browns K since Phil Dawson in 2011.

Gonzalez also made three field goals in Week 12 at Cincinnati, joining Jeff Jaeger (Nov. 8, 1987) as the only Browns rookie kickers to make three field goals in a game.



A BRIT-TON OF PUNTING YARDS

P **Britton Colquitt** posted the best yards per punt mark (47.6) of his career in 2017. Colquitt was fifth in the NFL last season with 47.6 yards per punt on 80 boots and posted a Browns single-season record 40.6 net average.

BROWNS ALL-TIME PUNTING LEADERS: NET AVG.

	<u>Player</u>	<u>Year</u>	<u>Net Avg</u>
1.	Britton Colquitt	2017	40.6
2.	Britton Colquitt	2016	40.3
З.	Andy Lee	2015	40.1

2017 NFL PUNTING LEADERS: AVG.

	<u>Player</u>	<u>Team</u>	<u>Punt</u>	<u>Yds</u>	Avg
1.	Brett Kern	Tennessee	75	3728	49.7
2.	Shane Lechler	Houston	92	4507	49
З.	Drew Kaser	L.A. Chargers	74	3558	48.1
4.	Johnny Hekker	L.A. Rams	65	3113	47.9
5.	Britton Colquitt	Cleveland	80	3811	47.6

DYNAMIC DUO

LBs **Joe Schobert** and **Christian Kirksey** finished tied for second and fourth, respectively, in tackles among NFL defenders last season. Schobert tallied a career-best 142 tackles, while Kirksey followed with 138 tackles.

2017 NFL DEFENSIVE LEADERS: TOTAL TACKLES

	<u>Player</u>	<u>Team</u>	<u>G</u>	<u>Tack</u>	<u>Asst</u>	<u>Tot</u>
1.	Preston Brown	Buffalo	16	84	60	144
2t.	Joe Schobert	Cleveland	16	85	57	142
2t.	Blake Martinez	Green Bay	16	94	48	142
4t.	Christian Kirksey	Cleveland	16	86	52	138
4t.	Deion Jones	Atlanta	16	91	47	138

NO PTO

Schobert and Kirksey were two of only three defensive players in the NFL to play every snap with their respective teams. Jets LB Demario Davis was the only other player to accomplish the feat in 2017.



TAG TEAM

Schobert and Kirksey also became the first Browns teammates to each record 135-plus total tackles in the same season since Mike Johnson, Eric Turner and Stevon Moore did it in 1993.

<u>Player</u>	<u>Season</u>	<u>G</u>	<u>Tack</u>	<u>Asst</u>	<u>Tot</u>
Joe Schobert	2017	16	85	57	142
Christian Kirksey	2017	16	86	52	138
Mike Johnson	1993	16	81	100	181
Eric Turner	1993	16	80	79	159
Stevon Moore	1993	16	96	59	155

KIRKOLAND

Kirksey finished 2016 with 143 tackles and has accumulated 281 total takedowns since that time. He's second in the NFL in total tackles over the past two seasons, behind Seattle LB Bobby Wagner (300).

2016-17 NFL DEFENSIVE LEADERS: TOTAL TACKLES

	<u>Player</u>	<u>Team</u>	<u>G</u>	<u>Tack</u>	<u>Asst</u>	<u>Tot</u>
1.	Bobby Wagner	Seattle	32	182	118	300
2.	Christian Kirksey	Cleveland	32	179	102	281
З.	Preston Brown	Buffalo	32	160	119	279

Additionally, Kirksey's 179 solo tackles and 102 assisted tackles rank third in the NFL since 2016.

PLAYER NOTES

SCHO OFF

In Week 8 against the Minnesota Vikings last season, Schobert became just the eighth NFL player and the first since 2011 to record at least 11 solo tackles, one interception and one forced fumble in a single game.

<u>Player</u>	<u>Date</u>	<u>Team</u>
Joe Schobert	10/29/17	Cleveland
Jordan Senn	12/18/11	Carolina
Derrick Johnson	11/11/07	Kansas City
DeMeco Ryans	12/03/06	Houston
Brian Dawkins	12/17/06	Philadelphia
Dre' Bly	12/18/05	Detroit
Greg Wesley	12/20/03	Kansas City
Ray Lewis	11/02/03	Baltimore

CARRIE-ING THE LOAD

DB **T.J. Carrie** recorded the second-most total tackles among CBs last season with 84, while his 70 solo tackles were tops in the NFL in the same category.

2017 NFL DEFENSIVE LEADERS: TOTAL TACKLES BY A CB

	<u>Player</u>	<u>G</u>	<u>Tack</u>	<u>Asst</u>	<u>Tot</u>
1.	James Bradberry	16	66	19	85
2.	T.J. Carrie	16	70	14	84
3	Darqueze Dennard	16	59	24	83

2017 AWARDS/HONORS

<u>OL Joel Bitonio</u> Local PFWA 'Dino Lucarelli' Good Guy Award

DL Myles Garrett

Maurice Bassett Award (most outstanding rookie in training camp as voted by local media)

<u>RB Duke Johnson Jr.</u> Local PFWA 'Joe Thomas' Player of the Year Award

<u>TE Randall Telfer</u> Browns Walter Payton Man of the Year

<u>OL Joe Thomas</u> Browns Salute to Service Award Browns Art Rooney Sportsmanship Award Finalist NFL Art Rooney Sportsmanship Award

<u>OL Kevin Zeitler</u> Browns Ed Block Courage Award

PLAYER NOTES

3 IN 3

DB **Damarious Randall** has recorded at least three interceptions in each of his first three NFL seasons, making him just one of seven active players to have done so.

NFL SINGLE-SEASON DEFENSIVE LEADERS: ACTIVE PLAYERS WITH 3+ INTs IN FIRST 3 SEASONS

	<u>Player</u>	Years
1.	Damarious Randall	2015-17
2.	Leon Hall	2007-09
З.	Terence Newman	2003-05
4.	Marcus Peters	2015-17
5.	Dominique Rodgers-Cromartie	2008-10
6.	Richard Sherman	2011-13
7.	Aqib Talib	2008-10

Additionally, Randall one of just five current players to have three or more interceptions a season since 2015.

2015-17 NFL SINGLE-SEASON DEFENSIVE LEADERS: 3+ INTs

<u>Player</u>	<u>Pres. Team</u>
Damarious Randall	Cleveland
Brent Grimes	Buffalo
Micah Hyde	Buffalo
Janoris Jenkins	N.Y. Giants
Marcus Peters	L.A. Rams



Pittsburgh Steelers vs. Cleveland Browns | Regular Season Week 1, Game 1

QUICK TO PICK

With 10 career interceptions in 30 career starts, Randall ties for No. 2 in picks among active players who have started 30 or fewer career contests.

NFL DEFENSIVE LEADERS: ACTIVE PLAYERS WITH 10+ INTs IN 30 OR LESS STARTS

	<u>Player</u>	<u>Pres. Team</u>	<u>GS</u>	<u>Int</u>
1.	Duron Harmon	New England	15	11
2.	Damarious Randall	Cleveland	30	10
З.	Marcus Williams	Free Agent	15	10

Randall's 10 picks rank tied for eighth among active players since 2015, despite playing fewer games than the rest of the defenders.

2015-17 NFL DEFENSIVE LEADERS: INTs BY ACTIVE PLAYERS

	<u>Player</u>	<u>G</u>	Int
1.	Marcus Peters	45	19
2.	Reggie Nelson	48	14
З.	Darius Slay	45	12
4t.	Kurt Coleman	42	11
4t.	Brent Grimes	44	11
4t.	Casey Hayward	48	11
4t.	Micah Hyde	47	11
8t.	Damarious Randall	39	10
8t.	Ha Ha Clinton-Dix	48	10
8t.	Stephon Gilmore	40	10
8t.	Trumaine Johnson	44	10
8t.	Eric Weddle	45	10

GAINES-ING GROUND

Last year, DB **E.J. Gaines** forced three fumbles, a career high and tied for the third most among all NFL DBs. His mark also tied for the second most among the league's CBs.

2017 NFL DEFENSIVE LEADERS: FUMBLES FORCED

	<u>Player</u>	<u>G</u>	<u>FF</u>
1.	Marcus Peters	14	4
2t.	E.J. Gaines	11	3
2t.	Malcolm Butler	16	3
2t.	Adoree' Jackson	16	З

WINNING EDGE

Gaines' team went 6-1 (.857) last season when he posted five-plus tackles in a contest and was 8-3 (.727) in games he appeared.

TERRIN' IT UP

Among active DBs who have appeared in 30 career games or less, DB **Terrance Mitchell** ties for the most interceptions (5) and leads the group with 27 pass breakups.



PLAYER NOTES

MONEY MITCH

Mitchell's team has gone 9-2 (.818) in games he's started and is 7-3 (.700) when he breaks up at least one pass and registers at least four tackles.



EARLY SUCCESS

In 11 games last year, DL **Myles Garrett** recorded 31 tackles, seven sacks, one forced fumble and one fumble recovery. Despite missing five games, he tied for second among all NFL rookies in sacks and ranked third for the most sacks by a Browns rookie. Garrett joined DT Tommy Kelly (2004) and LB Barkevious Mingo (2013) as the only NFL players since 2004 to record at least one sack in each of their first three NFL games. In his first game against the Jets (10/8), Garrett recorded a sack on his first NFL play and became the only No. 1 overall pick to record multiple sacks in his NFL debut.

2017 NFL DEFENSIVE LEADERS: SACKS BY ROOKIES

	<u>Player</u>	<u>Team</u>	<u>Pos</u> .	<u>G</u>	<u>Total</u>
1.	Carl Lawson	Cincinnati	DL	16	8.5
2t.	Myles Garrett	Cleveland	DL	11	7.0
2t.	T.J. Watt	Pittsburgh	LB	15	7.0

ALL-TIME BROWNS DEFENSIVE LEADERS: SACKS BY ROOKIES

	<u>Player</u>	<u>Year</u>	<u>Pos</u>	<u>G</u>	<u>Total</u>
1.	Kamerion Wimbley	2006	LB	16	11.0
2.	Jabaal Sheard	2011	DE	16	8.5
З.	Myles Garrett	2017	DL	11	7.0
4.	Michael Dean Perry	1988	DT	16	6.0

Pittsburgh Steelers vs. Cleveland Browns | Regular Season Week 1, Game 1

BATTING AWAY

Despite only appearing in 10 games last year, DL **Emmanuel Ogbah's** six passes batted down finished 2017 tied for sixth among all NFL DL.

2017 NFL DEFENSIVE LEADERS: DL PASSES DEFENSED

	<u>Player</u>	<u>Team</u>	<u>G</u>	PD
1.	Cameron Jordan	New Orleans	16	11
2.	Kony Ealy	N.Y. Jets	15	9
Зt.	Denico Autry	Oakland	16	7
Зt.	Carlos Dunlap	Cincinnati	16	7
Зt.	Chris Jones	Kansas City	16	7
6t.	Emmanuel Ogbah	Cleveland	10	6
6t.	David Irving	Dallas	8	6
6t.	Abry Jones	Jacksonville	15	6
6t.	Anthony Lanier	Washington	11	6
6t.	A'Shawn Robinson	Detroit	16	6

Since 1999, Ogbah ranks tied for No. 6 on the list of Browns DL who have registered the most passes defensed, despite playing in one of the fewest amount of games.

1999-2017 BROWNS DEFENSIVE LEADERS: DL PASSES DEFENSED

	<u>Player</u>	Years	<u>G</u>	<u>PD</u>
1.	Orpheus Roye	2000-07	113	32
2.	Courtney Brown	2000-04	47	22
Зt.	Kenard Lang	2002-05	62	12
Зt.	Jabaal Sheard	2011-14	61	12
5.	David Bowens	2009-10	31	11
6t.	Emmanuel Ogbah	2016-17	26	9
6t.	Carl Nassib	2016-17	30	9
6t.	Paul Kruger	2013-15	48	9
6t.	Gerard Warren	2001-04	60	9

2-2-2

Following Week 4 last year, Ogbah became the first Brown in franchise history to record at least two sacks, two pass breakups and two forced fumbles through the first four weeks of a single season. He also became the first NFL DL to do so since Osi Umenyiora in 2013 and just the 15th all time.

D.K. ALL DAY

DB **Derrick Kindred** has collected 99 total tackles and 10 tackles for loss in 26 career games. The marks rank him fifth and tied for first, respectively, among active DBs who have appeared 30 games or less.

HEAD COACH HUE JACKSON

HEAD COACH HUE JACKSON

Hue Jackson was named the 16th full-time head coach in Cleveland Browns history by Dee and Jimmy Haslam on January 13, 2016. He has 31 years of coaching experience, including the last 17 in the NFL. He has spent 11 seasons coaching in the AFC North, during which time he helped his team advance to the postseason seven times. Jackson was head coach of the Oakland Raiders in 2011 and guided the team to an 8-8 record. He has also served as offensive coordinator in Washington (2003), Atlanta (2007), Oakland (2010) and Cincinnati (2014-15).

In 2017, the Browns defense made significant improvements in many categories. The Browns, who finished 31st in the NFL in both total defense and rushing defense in 2016, ranked 14th in total defense and seventh in rushing defense in 2017. Cleveland recorded its best finish in rush defense since 1992 and held opponents to a 3.35 rushing average. Joe Schobert become the first Browns linebacker named to the Pro Bowl in 16 years, as he was second in the NFL with 142 tackles. Defensive lineman Myles Garrett, the first overall pick of the 2017 NFL Draft, led the Browns with seven sacks, tied for second among all NFL rookies.

Offensively, running back Duke Johnson Jr. led the team in receptions (74) and receiving yards (693), while totaling seven touchdowns. He averaged 6.7 scrimmage yards per touch, third most in the NFL among running backs in 2017. Rookie tight end David Njoku led the Browns with four receiving touchdowns, the most ever by a Browns rookie tight end. Rookie quarterback DeShone Kizer recorded the second-most passing yards by a Browns rookie and third-most touchdown passes.

In his first year with Cleveland, Jackson helped the Browns finish second in the NFL with a 4.89 rushing average, the team's best mark since 1966. Linebacker Christian Kirksey finished third in the NFL with 148 tackles, while left tackle Joe Thomas was selected to his 10th career Pro Bowl.

Jackson helped develop one of the youngest teams in NFL history. The Browns opened the 2016 season with 17 rookies on their 53-man roster, the most by an NFL team in a season opener since 2002. First-round pick wide receiver Corey Coleman was named NFL Rookie of the Week after a 104-yard, two touchdown performance in Week 2. Second-round pick defensive lineman Emmanuel Ogbah recorded a team-best 5.5 sacks, tied for the fourth-most by a Browns rookie.

Prior to joining the Browns, Jackson spent the previous four seasons (2012-15) with the Cincinnati Bengals. During that time, he helped the Bengals to two division titles and a trip to the postseason all four years. In 2012, he served as secondary/ assistant special teams coach before coaching the running backs in 2013. Jackson spent 2014-15 as offensive coordinator.

With Jackson as coordinator in 2015, the Bengals offense finished third in the AFC in yards per play (5.7) and points per game (26.2). He was voted by the Professional Football Writers of America (PFWA) as the Co-Assistant Coach of the Year as quarterback Andy Dalton set a career high and franchise record with a 106.3 rating, which led the AFC and was second in the NFL. After losing Dalton to injury in Week 14, Jackson guided quarterback A.J. McCarron to a 2-1 record in the final three games of the season as the Bengals clinched the AFC North title. The Cincinnati running game produced two 700yard rushers in Jeremy Hill (794) and Giovani Bernard (730) for the first time since 1988. Tight end Tyler Eifert experienced a breakout season after hauling in 13 touchdown receptions, the most by a Bengals tight end in franchise history and the most by a Cincinnati player since 2001. Wide receiver A.J. Green added 10 receiving touchdowns on 86 receptions for 1,297 yards. Eifert, Green and left tackle Andrew Whitworth were selected to the Pro Bowl.

In Jackson's first year as offensive coordinator for Cincinnati in 2014, the run game posted its highest yards per game average (134.1) since 2000. Dalton passed for 3,398 yards and Green totaled 1,041 receiving yards. Hill led all NFL rookies with 1,124 rushing yards, the second-most by a Bengals rookie in team history.

After spending the 2010 season as the Raiders offensive coordinator, Jackson was promoted to head coach in 2011.



HEAD COACH HUE JACKSON CONTINUED

Oakland finished the year 8-8 and tied for first in the AFC West but missed the postseason via tiebreaker. The 8-8 mark was the best record by any Raiders team since 2002. The Raiders finished ninth in the NFL in total offense (379.5 yards per game) and seventh in rushing offense (131.9).

Before joining the Raiders, Jackson spent two seasons (2008-09) as quarterbacks coach for Baltimore, helping the Ravens advance to the playoffs both years. He was vital in the development of Joe Flacco, who was named NFL Rookie of the Year in 2008 and became the first rookie quarterback to win two playoff games as the Ravens advanced to the AFC Championship game.

From 2004-06, Jackson served as the Bengals wide receivers coach, helping develop one of the best wide receiver tandems in NFL history with Chad Johnson and T.J. Houshmandzadeh. During that span, the two combined to average 173.3 catches, 2,363.3 receiving yards and 15 touchdowns per season. In 2005, Johnson led the AFC with 1,432 receiving yards. In 2006, Johnson and Houshmandzadeh became the first Bengals duo to each top 1,000 receiving yards in the same season.

Jackson gained his first fulltime NFL experience with Washington, where he served as the running backs coach from 2001-02, before being promoted to offensive coordinator in 2003. Under Jackson's tutelage, running back Stephen Davis led the NFC with 1,432 rushing yards in 2001.

Jackson spent 14 years coaching on the college level, going from a graduate assistant at Pacific all the way to offensive coordinator at Southern California. He spent four seasons (1997-2000) as USC's offensive coordinator, where he also helped to recruit and develop players, including quarterback Carson Palmer, who went on to win the Heisman Trophy and be selected No. 1 overall in the NFL draft.

He was a minority coaching fellowship intern with the Los Angeles Rams in 1990, Arizona Cardinals in 1992 and Washington Redskins in 1995. He also served as the running backs/wide receivers/special teams coach for the London Monarchs of the World League in 1991.

Born Oct. 22, 1965, Jackson was a quarterback at Pacific from 1985-86 and threw for 2,544 yards and 19 touchdowns. The Los Angeles native also lettered in basketball and earned his degree in physical education.

Jackson and his wife, Michelle, have three daughters, Jordyn, Baylee and Haydyn.



THE HUE JACKSON FOUNDTION

Hue Jackson and his wife, Michelle, launched the Hue Jackson Foundation on July 20, 2017. The foundation is committed to empowering children, teen and adult survivors of human trafficking through the funding of organizations that champion for and serve as a voice for those who are exploited. The foundation also focuses its efforts to further awareness, prevention and healing for victims of human trafficking.

On July 17, 2018, the Hue Jackson Foundation opened the Hue Jackson Foundation Survivors of Human Trafficking Residence. This residence is approximately 4,500 sq. ft. and provides a safe environment for up to 12 recovered adult survivors of human trafficking. It offers collaborative and holistic services, and provides shared office space for law enforcement, healthcare, and social services providers, to help assist these survivors on their road to recovery.

The foundation's website is www.huejackson.org.

COACHING BACKGROUND

1987	University of Pacific, graduate assistant
1988	University of Pacific, wide receivers/special teams coach
1989	University of Pacific, running backs/special teams coach
1990-91	Cal State-Fullerton, running backs/special teams coach
1992-94	Arizona State, running backs coach
1995	Arizona State, quarterbacks coach
1996	University of California-Berkeley, offensive coordinator
1997-00	University of Southern California, offensive coordinator
2001-02	Washington Redskins, running backs coach
2003	Washington Redskins, offensive coordinator
2004-06	Cincinnati Bengals, wide receivers coach
2007	Atlanta Falcons, offensive coordinator
2008-09	Baltimore Ravens, quarterbacks coach
2010	Oakland Raiders, offensive coordinator
2011	Oakland Raiders, head coach
2012	Cincinnati Bengals, secondary/assistant special teams coach
2013	Cincinnati Bengals, running backs coach
2014-15	Cincinnati Bengals, offensive coordinator
2016-	Cleveland Browns, head coach

ALPHABETICAL ROSTER AS OF 9/4

					505	105	EVE	0011505		11011/ 400	
NO	NAME Avanue Connect	POS	HT	<u>WT</u>	DOB			COLLEGE	HOMETOWN	HOW ACQ	GP/GS/DNP/IA
55 75	Avery, Genard Bitonio, Joel	LB OL	6-0 6-4	250 305	4/26/95 10/11/91	23 26	R 5	Memphis Nevada	Grenada, Miss. Long Beach, Calif.	D5 - '18 D2 - '14	0/0/0/0 0/0/0/0
20	Boddy-Calhoun, Briean	DB	5-9	193	1/21/93	25	3	Minnesota	Wilmington, Del.	W. (Jac.) - '16	0/0/0/0
52	Burgess Jr., James	LB	6-0	230	3/9/94	24	2	Louisville	Homestead, Fla.	FA - '17	0/0/0/0
11	Callaway, Antonio	WR	5-11	200	1/9/97	21	R	Florida	Miami, Fla.	D4 - '18	0/0/0/0
38	Carrie, T.J.	DB	6-0	204	7/28/90	28	5	Ohio	Antioch, Calif.	UFA (Oak.) - '18	0/0/0/0
82	Charles, Orson	TE	6-3	257	1/27/91	27	3	Georgia	Tampa, Fla.	FA - '18	0/0/0/0
24	Chubb, Nick	RB	5-11		12/27/95	22	R	Georgia	Cedartown, Ga.	D2b - '18	0/0/0/0
93	Coley, Trevon	DL	6-1	310	7/13/94	24	2	Florida Atlantic	Miami, Fla.	FA - '17	0/0/0/0
51	Collins Sr., Jamie	LB P	6-3	250 210	10/20/89	28 33	6 9	Southern Mississippi Tennessee	McCall Creek, Miss.	Tr. (N.E.) - '16	0/0/0/0
4 63	Colquitt, Britton Corbett, Austin	P OL	6-3 6-4	306	3/20/85 9/5/95	33 23	9 R	Nevada	Knoxville, Tenn. Sparks, Nev.	FA - '16 D2a - '18	0/0/0/0 0/0/0/0
94	Davis, Carl	DL	6-5	320	3/2/92	25	4	lowa	Sterling Heights, Mich.	W. (Balt.) - '18	0/0/0/0
87	DeValve, Seth	TE	6-3	245	1/29/93	25	3	Princeton	Manchester, Conn.	D4d - '16	0/0/0/0
88	Fells, Darren	TE	6-7	270	4/22/86	32	5	California-Irvine	Fullerton, Calif.	UFA (Det.) - '18	0/0/0/0
28	Gaines, E.J.	DB	5-10	191	2/23/92	26	5	Missouri	Independence, Mo.	UFA (Buf.) - '18	0/0/0/0
95	Garrett, Myles	DL	6-4	272	12/29/95	22	2	Texas A&M	Arlington, Texas	D1a - '17	0/0/0/0
12	Gordon, Josh	WR	6-3	225	4/13/91	27	3	Baylor	Houston, Texas	D2 (Sup.) - '12	0/0/0/0
2	Gonzalez, Zane	к	6-0	202	5/7/95	23	2	Arizona State	Deer Park, Texas	D7a - '17	0/0/0/0
69	Harrison, Desmond	OL	6-6	295	10/8/93	24	R	West Georgia	Houston, Texas	FA - '18	0/0/0/0
81	Higgins, Rashard	WR	6-1	198	10/7/94	23	3	Colorado State	Dallas, Texas	D5c - '16	0/0/0/0
74	Hubbard, Chris	OL	6-4	295	4/23/91	27	5	UAB	Columbus, Ga.	UFA (Pit.) - '18	0/0/0/0
47	Hughlett, Charley	LS	6-4	248	5/16/90	28	4	Central Florida	Tampa, Fla.	FA - '14	0/0/0/0
34	Hyde, Carlos	RB	6-0	229	9/20/90	27	5	Ohio State	Cincinnati, Ohio	UFA (S.F.) - '18	0/0/0/0
29	Johnson Jr., Duke	RB	5-9	210	9/23/93	24	4	Miami (Fla.)	Miami, Fla.	D3a - '15	0/0/0/0
26 58	Kindred, Derrick	DB LB	5-10 6-2	210 235	12/15/93	24 26	3 5	Texas Christian Iowa	San Antonio, Texas	D4c - '16 D3a - '14	0/0/0/0
80	Kirksey, Christian Landry, Jarvis	WR	5-11		8/31/92 11/28/92	26 25	5	Louisiana State	St. Louis, Mo. Metairie, La.	Tr. (Mia.) - '18	0/0/0/0 0/0/0/0
99	Lawrence, Devaroe	DL	6-2	295	10/13/92	25	1	Auburn	Greenville, S.C.	Tr. (N.O.) - '18	0/0/0/0
6	Mayfield, Baker	QB	6-1	215	4/14/95	23	R	Oklahoma	Austin, Texas	D1a - '18	0/0/0/0
39	Mitchell, Terrance	DB	5-11	191	5/17/92	26	5	Oregon	Sacramento, Calif.	UFA (K.C.) - '18	0/0/0/0
72	Neary, Aaron	OL	6-3	201	11/15/92	25	1	Eastern Washington	Richland, Wash.	W. (LAR) - '18	0/0/0/0
85	Njoku, David	TE	6-4	246	7/10/96	22	2	Miami (Fla.)	Cedar Grove, N.J.	D1c - '17	0/0/0/0
91	Odenigbo, Ifeadi	DL	6-3	275	4/8/94	24	1	Northwestern	Centerville, Ohio	W. (Min.) - 18	0/0/0/0
90	Ogbah, Emmanuel	DL	6-4	275	11/6/93	24	3	Oklahoma State	Lagos, Nigeria	D2 - '16	0/0/0/0
65	Ogunjobi, Larry	DL	6-3	305	6/3/94	24	2	Charlotte	Greensboro, N.C.	D3 - '17	0/0/0/0
22	Peppers, Jabrill	DB	5-11		10/4/95	22	2	Michigan	East Orange, N.J.	D1b - '17	0/0/0/0
23	Randall, Damarious	DB	5-11		8/29/92	26	4	Arizona State	Pensacola, Fla.	Tr. (G.B.) - '18	0/0/0/0
18	Ratley, Damion	WR	6-2	200	4/16/95	23	R	Texas A&M	Yoakum, Texas	D6a - '18	0/0/0/0
37	Rice, Denzel	DB	6-0	185	3/31/93	25	2	Coastal Carolina	Winston-Salem, N.C.	FA - '18	0/0/0/0
78 53	Robinson, Greg	OL LB	6-5 6-1	330 245	10/21/92	25 24	5 3	Auburn Wisconsin	Thibodaux, La.	FA - '18 D4a - '16	0/0/0/0
53 50	Schobert, Joe Smith, Chris	DL	6-1	245 266	11/6/93 2/11/92	24 26	5	Arkansas	Waukesha, Wis. Mount Ulla, N.C.	UFA (Cin.) - '18	0/0/0/0 0/0/0/0
9	Stanton, Drew	QB	6-3	200	5/7/84	34	12	Michigan State	Farmington Hills, Mich.	UFA (Ciri.) - 18 UFA (Arz.) - '18	0/0/0/0
5	Taylor, Tyrod	QB	6-1	217	8/3/89	29	8	Virginia Tech	Hampton, Va.	Tr. (Buf.) - '18	0/0/0/0
92	Thomas, Chad	DL	6-5	278	10/12/95	22	R	Miami (Fla.)	Miami, Fla.	D3 - '18	0/0/0/0
27	Thomas, Tavierre	DB	5-10		3/11/96	22	R	Ferris State	Detroit, Mich.	W. (Arz.) - '18	0/0/0/0
64	Tretter, JC	OL	6-4	307	2/12/91	27	6	Cornell	Akron, N.Y.	UFA (G.B.) - '17	0/0/0/0
54	Vallejo, Tanner	LB	6-1	230	12/16/94	23	2	Boise State	Penn Valley, Calif.	W. (Buf.) - '18	0/0/0/0
21	Ward, Denzel	DB	5-11	190	4/28/97	21	R	Ohio State	Macedonia, Ohio	D1b - '18	0/0/0/0
71	Watford, Earl	OL	6-3	300	6/24/90	28	5	James Madison	Philadelphia, Pa.	FA - '18	0/0/0/0
84	Willies, Derrick	WR	6-4	207	10/17/94	23	R	Texas Tech	San Bernadino, Calif.	FA - '18	0/0/0/0
70	Zeitler, Kevin	OL	6-4	315	3/8/90	28	7	Wisconsin	Waukesha, Wis.	UFA (Cin.) - '17	0/0/0/0
_											
	erve/Injured (6): Board, C.J. (shoulder, 8/31)	WD	6.4	104	40.40.00	~ ·	4	Tennessee-Chattanooga		50.140	- /- /- ·-
16		WR	6-1	181	12/12/93	24	1	•	Clarksville, Tenn.	FA - '18	0/0/0/0
42	Currie, Justin (knee, 8/31)	LB	6-2	230	9/19/93	24	2	Western Michigan	Royal Oak, Mich.	FA - '17	0/0/0/0
91	Jones, Lenny (concussion, 8/31)	DL	6-2	256	8/8/91	27	1	Nevada	Oakland, Calif.	FA - '18	0/0/0/0
15	Louis, Ricardo (neck, 7/26)	WR	6-2	215	3/23/94	24	3	Auburn	Miami, Fla.	D4b - '16	0/0/0/0
40	Vitale, Danny (calf, 9/1) Wilson, Howard (knee, 6/13)	FB DB	6-1	245	10/26/93	24 22	3 1	Northwestern	Wheaton, III.	FA - '16 D4 - '17	0/0/0/0
24	Wilson, Howard (knee, 6/13)	DB	6-1	184	10/30/95	22	т	Houston	DeSoto, Texas	D4 - 17	0/0/0/0
Prac	tice Squad (11):										
61	DiLauro, Christian	OL	6-6	300	11/11/94	23	R	Illinois	Uniontown, Ohio	FA - '18	0/0/0/0
96	Ekuale, Daniel	DL	6-3	300	1/13/94	24	R	Washington State	Pago Pago, American Samoa		0/0/0/0
98	Henderson, Zaycoven	DL	6-1	305	12/6/94	23	R	Texas A&M	Longview, Texas	FA - '18	0/0/0/0
25	Hilliard, Dontrell	RB	5-11		2/26/95	23	R	Tulane	Baton Rouge, La.	FA - '18	0/0/0/0
68	Kalis, Kyle	OL	6-4	306	12/21/93	24	1	Michigan	Lakewood, Ohio	FA - '18	0/0/0/0
89	McKever, Pharoah	TE	6-6	250	2/4/94	24	R	Florida International	Tabor City, N.C.	FA - '18	0/0/0/0
47	McKinnon, Jeremiah	DB	5-11		6/29/93	25	1	Florida International	Miami, Fla.	FA - '18	0/0/0/0
30	Meander, Montrel	DB	6-2	215	9/20/94	23	R	Grambling State	Amarillo, Texas	FA - '18	0/0/0/0
35	Sankoh, Tigie#	DB	5-11	214	11/4/97	20	R	Greenwich	London, England	FA - '18	0/0/0/0
10	Scott, Da'Mari	WR	6-0	205	8/8/95	23	R	Fresno State	Muskegon Heights, Mich.	FA - '18	0/0/0/0
49	Sheldon, Brady	LB	6-5	220	2/23/93	25	2	Ferris State	Novi, Mich.	FA - '18	0/0/0/0
# M.	mbor of NEL's International Player D										

Member of NFL's International Player Development program and does not count against roster limit

Head Coach:

Hue Jackson

Assistants:

Gregg Williams (defensive coordinator), Todd Haley (offensive coordinator), Amos Jones (special teams coordinator), Freddie Kitchens (running backs/associate ead coach); Brian Braswell (offensive quality control), Josh Christovich (strength and conditioning assistant), Ken Delgado (assistant defensive line); Dale Gibson (strength and conditioning assistant), Adam Henry (wide receivers); Mark Hutson (assistant offensive line); Larry Jackson (head of strength and conditioning); Dale Jones (strength and conditioning assistant), Scott Kaniecki (defensive quality control); Jerod Kruse (assistant defensive backs); Evan Marcus (strength & conditioning coordinator); Eric Sanders (defensive quality control); Jarod Kruse (assistant defensive backs); Evan Marcus (strength & conditioning coordinator); Eric Sanders (defensive quality control); Al Saunders (senior assistant/special projects); Bob Saunders (offensive quality control/assistant wide receivers); Greg Seamon (tight ends); Sam Shade (assistant special teams); Clyde Simmons (defensive line); DeWayne Walker (defensive backs); Blake Williams (linebackers); Bob Wylie (offensive line); Ken Zampese (quarterbacks).

NUMERICAL ROSTER AS OF 9/4

NO	NAME	DOC			DOD	405	EVD	0011505	HOMETOWN	11011/ 400	
<u>NO</u> 2	NAME Zane Gonzalez	<u>РОЅ</u> к	<u>HT</u> 6-0	<u>WT</u> 202	<u>DOB</u> 5/7/95	23	2	COLLEGE Arizona State	HOMETOWN Deer Park, Texas	<u>HOW ACO</u> D7a - '17	GP/GS/DNP/IA 0/0/0/0
4	Britton Colquitt	Р	6-3	210	3/20/85	33	9	Tennessee	Knoxville, Tenn.	FA - '16	0/0/0/0
5	Tyrod Taylor	QB	6-1	217	8/3/89	29	8	Virginia Tech	Hampton, Va.	Tr. (Buf.) - '18	0/0/0/0
6	Baker Mayfield	QB	6-1	215	4/14/95	23	R	Oklahoma	Austin, Texas	D1a - '18	0/0/0/0
9 11	Drew Stanton Antonio Callaway	QB WR	6-3 5-11	226 200	5/7/84	34 21	12 R	Michigan State Florida	Farmington Hills, Mich. Miami, Fla.	UFA (Arz.) - '18	0/0/0/0
12	Josh Gordon	WR	6-3	200	1/9/97 4/13/91	21	3	Baylor	Houston, Texas	D4 - '18 D2 (Sup.) - '12	0/0/0/0 0/0/0/0
18	Damion Ratley	WR	6-2	200	4/16/95	23	R	Texas A&M	Yoakum, Texas	D6a - '18	0/0/0/0
20	Briean Boddy-Calhoun	DB	5-9	193	1/21/93	25	3	Minnesota	Wilmington, Del.	W. (Jac.) - '16	0/0/0/0
21	Denzel Ward	DB	5-11	190	4/28/97	21	R	Ohio State	Macedonia, Ohio	D1b - '18	0/0/0/0
22	Jabrill Peppers	DB	5-11		10/4/95	22	2	Michigan	East Orange, N.J.	D1b - '17	0/0/0/0
23 24	Damarious Randall Nick Chubb	DB RB	5-11 5-11	196 227	8/29/92	26	4 R	Arizona State Georgia	Pensacola, Fla.	Tr. (G.B.) - '18	0/0/0/0
24 26	Derrick Kindred	DB	5-11	227	12/27/95 12/15/93	22 24	к 3	Texas Christian	Cedartown, Ga. San Antonio, Texas	D2b - '18 D4c - '16	0/0/0/0 0/0/0/0
27	Tavierre Thomas	DB	5-10	205	3/11/96	22	R	Ferris State	Detroit, Mich.	W. (Arz.) - '18	0/0/0/0
28	E.J. Gaines	DB	5-10	191	2/23/92	26	5	Missouri	Independence, Mo.	UFA (Buf.) - '18	0/0/0/0
29	Duke Johnson Jr.	RB	5-9	210	9/23/93	24	4	Miami (Fla.)	Miami, Fla.	D3a - '15	0/0/0/0
34	Carlos Hyde	RB	6-0	229	9/20/90	27	5	Ohio State	Cincinnati, Ohio	UFA (S.F.) - '18	0/0/0/0
37	Denzel Rice	DB	6-0	185	3/31/93	25	2	Coastal Carolina	Winston-Salem, N.C.	FA - '18	0/0/0/0
38	T.J. Carrie	DB	6-0	204	7/28/90	28	5	Ohio	Antioch, Calif.	UFA (Oak.) - '18	0/0/0/0
39	Terrance Mitchell	DB LS	5-11	191 248	5/17/92 5/16/90	26	5 4	Oregon	Sacramento, Calif.	UFA (K.C.) - '18	0/0/0/0
47 50	Charley Hughlett Chris Smith	DL	6-4 6-1	248 266	5/16/90 2/11/92	28 26	4 5	Central Florida Arkansas	Tampa, Fla. Mount Ulla, N.C.	FA - '14 UFA (Cin.) - '18	0/0/0/0 0/0/0/0
51	Jamie Collins Sr.	LB	6-3	250	10/20/89	28	6	Southern Mississippi	McCall Creek, Miss.	Tr. (N.E.) - '16	0/0/0/0
52	James Burgess Jr.	LB	6-0	230	3/9/94	24	2	Louisville	Homestead, Fla.	FA - '17	0/0/0/0
53	Joe Schobert	LB	6-1	245	11/6/93	24	3	Wisconsin	Waukesha, Wis.	D4a - '16	0/0/0/0
54	Tanner Vallejo	LB	6-1	230	12/16/94	23	2	Boise State	Penn Valley, Calif.	W. (Buf.) - '18	0/0/0/0
55	Genard Avery	LB	6-0	250	4/26/95	23	R	Memphis	Grenada, Miss.	D5 - '18	0/0/0/0
58	Christian Kirksey	LB	6-2	235	8/31/92	26	5	Iowa	St. Louis, Mo.	D3a - '14	0/0/0/0
63	Austin Corbett	OL	6-4	306	9/5/95	23	R	Nevada	Sparks, Nev.	D2a - '18	0/0/0/0
64	JC Tretter	OL	6-4	307	2/12/91	27	6	Cornell	Akron, N.Y.	UFA (G.B.) - '17	0/0/0/0
65 69	Larry Ogunjobi Desmond Harrison	DL OL	6-3 6-6	305 295	6/3/94 10/8/93	24 24	2 R	Charlotte West Georgia	Greensboro, N.C. Houston, Texas	D3 - '17 FA - '18	0/0/0/0 0/0/0/0
70	Kevin Zeitler	OL	6-4	315	3/8/90	24 28	7	Wisconsin	Waukesha, Wis.	UFA (Cin.) - '17	0/0/0/0
71	Earl Watford	OL	6-3	300	6/24/90	28	5	James Madison	Philadelphia, Pa.	FA - '18	0/0/0/0
72	Aaron Neary	OL	6-3	201	11/15/92	25	1	Eastern Washington	Richland, Wash.	W. (LAR) - '18	0/0/0/0
74	Chris Hubbard	OL	6-4	295	4/23/91	27	5	UAB	Columbus, Ga.	UFA (Pit.) - '18	0/0/0/0
75	Joel Bitonio	OL	6-4	305	10/11/91	26	5	Nevada	Long Beach, Calif.	D2 - '14	0/0/0/0
78	Greg Robinson	OL	6-5	330	10/21/92	25	5	Auburn	Thibodaux, La.	FA - '18	0/0/0/0
80	Jarvis Landry	WR	5-11	196	11/28/92	25	5	Louisiana State	Metairie, La.	Tr. (Mia.) - '18	0/0/0/0
81	Rashard Higgins	WR	6-1	198	10/7/94	23	3	Colorado State	Dallas, Texas	D5c - '16	0/0/0/0
82	Orson Charles	TE WR	6-3 6-4	257 207	1/27/91	27	3 R	Georgia	Tampa, Fla.	FA - '18	0/0/0/0
84 85	Derrick Willies David Njoku	TE	6-4 6-4	207	10/17/94 7/10/96	23 22	к 2	Texas Tech Miami (Fla.)	San Bernadino, Calif. Cedar Grove, N.J.	FA - '18 D1c - '17	0/0/0/0 0/0/0/0
87	Seth DeValve	TE	6-3	245	1/29/93	25	3	Princeton	Manchester, Conn.	D4d - '16	0/0/0/0
88	Darren Fells	TE	6-7	270	4/22/86	32	5	California-Irvine	Fullerton, Calif.	UFA (Det.) - '18	0/0/0/0
90	Emmanuel Ogbah	DL	6-4	275	11/6/93	24	3	Oklahoma State	Lagos, Nigeria	D2 - '16	0/0/0/0
91	lfeadi Odenigbo	DL	6-3	275	4/8/94	24	1	Northwestern	Centerville, Ohio	W. (Min.) - 18	0/0/0/0
92	Chad Thomas	DL	6-5	278	10/12/95	22	R	Miami (Fla.)	Miami, Fla.	D3 - '18	0/0/0/0
93	Trevon Coley	DL	6-1	310	7/13/94	24	2	Florida Atlantic	Miami, Fla.	FA - '17	0/0/0/0
94	Carl Davis	DL	6-5	320	3/2/92	26	4	lowa	Sterling Heights, Mich.	W. (Balt.) - '18	0/0/0/0
95	Myles Garrett	DL	6-4	272	12/29/95	22	2	Texas A&M	Arlington, Texas	D1a - '17	0/0/0/0
99	Devaroe Laerence	DL	6-2	295	10/13/92	25	1	Auburn	Greenville, S.C.	Tr. (N.O.) - '18	0/0/0/0
Res	erve/injured (6):										
15	Ricardo Louis (neck, 7/26)	WR	6-2	215	3/23/94	24	3	Auburn	Miami, Fla.	D4b - '16	0/0/0/0
16	C.J. Board (shoulder, 8/31)	WR	6-1	181	12/12/93	24	1	Tennessee-Chattanooga	Clarksville, Tenn.	FA - '18	0/0/0/0
24	Howard Wilson (knee, 6/13)	DB	6-1	184	10/30/95	22	1	Houston	DeSoto, Texas	D4 - '17	0/0/0/0
40	Danny Vitale (calf, 9/1)	FB	6-1	245	10/26/93	24	3	Northwestern	Wheaton, III.	FA - '16	0/0/0/0
42	Justin Currie (knee, 8/31)	LB	6-2	230	9/19/93	24	2	Western Michigan	Royal Oak, Mich.	FA - '17	0/0/0/0
91	Lenny Jones (concussion, 8/31)	DL	6-2	256	8/8/91	27	1	Nevada	Oakland, Calif.	FA - '18	0/0/0/0
Dro	the Saued (11):										
10	ctice Squad (11): Da'Mari Scott	WR	6-0	205	8/8/95	23	R	Fresno State	Muskegon Heights, Mich.	FA - '18	0/0/0/0
25	Dontrell Hilliard	RB	5-11		2/26/95	23	R	Tulane	Baton Rouge, La.	FA - 18	0/0/0/0
30	Montrel Meander	DB	6-2	202	2/20/93 9/20/94	23	R	Grambling State	Amarillo, Texas	FA - '18	0/0/0/0
35	Tigie Sankoh#	DB	5-11		11/4/97	20	R	Greenwich	London, England	FA - '18	0/0/0/0
47	Jeremiah McKinnon	DB	5-11		6/29/93	25	1	Florida International	Miami, Fla.	FA - '18	0/0/0/0
49	Brady Sheldon	LB	6-5	220	2/23/93	25	2	Ferris State	Novi, Mich.	FA - '18	0/0/0/0
61	Christian DiLauro	OL	6-6	300	11/11/94	23	R	Illinois	Uniontown, Ohio	FA - '18	0/0/0/0
68	Kyle Kalis	OL	6-4	306	12/21/93	24	1	Michigan	Lakewood, Ohio	FA - '18	0/0/0/0
89	Pharoah McKever	TE	6-6	250	2/4/94	24	R	Florida International	Tabor City, N.C.	FA - '18	0/0/0/0
96	Daniel Ekuale	DL DL	6-3	300 305	1/13/94	24	R	Washington State	Pago Pago, American Samoa	FA - '18	0/0/0/0
98	Zaycoven Henderson	DL	6-1	305	12/6/94	23	R	Texas A&M	Longview, Texas	FA - '18	0/0/0/0
	anther of NEU a International Discov	. .									

Member of NFL's International Player Development program and does not count against roster limit

Head Coach: Assistants:

Hue Jackson

Gregg Williams (defensive coordinator), Todd Haley (offensive coordinator), Amos Jones (special teams coordinator), Freddie Kitchens (running backs/associate ead coach); Brian Braswell (offensive quality control), Josh Christovich (strength and conditioning assistant), Ken Delgado (assistant defensive line); Dale Gibson (strength and conditioning assistant), Adam Henry (wide receivers); Mark Hutson (assistant offensive line); Larry Jackson (head of strength and conditioning); Dale Jones (strength and conditioning assistant), Scott Kaniecki (defensive quality control); Jerod Kruse (assistant defensive backs); Evan Marcus (strength & conditioning coordinator); Eric Sanders (defensive quality control); Al Saunders (senior assistant/special projects); Bob Saunders (offensive quality control/assistant wide receivers); Greg Seamon (tight ends); Sam Shade (assistant special teams); Clyde Simmons (defensive line); DeWayne Walker (defensive backs); Blake Williams (linebackers); Bob Wylie (offensive line); Ken Zampese (quarterbacks).

ROSTER BY POSITION AS OF 9/4

	QUA	RTERBACKS (3)	POS	<u>HT</u>	<u>wt</u>	DOB	<u>AGE</u>	EXP	COLLEGE	HOMETOWN	HOW ACQ
	6	Mayfield, Baker	QB	6-1	215	4/14/95	23	R	Oklahoma	Austin, Texas	D1a - '18
	9	Stanton, Drew	QB	6-3	226	5/7/84	34	12	Michigan State	Farmington Hills, Mich.	UFA (Arz.) - '18
	5	Taylor, Tyrod	QB	6-1	217	8/3/89	29	8	Virginia Tech	Hampton, Va.	Tr. (Buf.) - '18
	RUN	NING BACKS (4)									
	24	Chubb, Nick	RB	5-11	227	12/27/95	22	R	Georgia	Cedartown, Ga.	D2b - '18
	34	Hyde, Carlos	RB	6-0	229	9/20/90	27	5	Ohio State	Cincinnati, Ohio	UFA (S.F.) - '18
	29	Johnson Jr., Duke	RB	5-9	210	9/23/93	24	4	Miami (Fla.)	Miami, Fla.	D3a - '15
*	40	Vitale, Danny	FB	6-1	245	10/26/93	24	3	Northwestern	Wheaton, III.	FA - '16
	WID	E RECEIVERS (8)									
*	16	Board, C.J.	WR	6-1	181	12/12/93	24	1	Tennessee-Chattanooga	Clarksville, Tenn.	FA - '18
	11	Callaway, Antonio	WR	5-11	200	1/9/97	21	R	Florida	Miami, Fla.	D4 - '18
	12	Gordon, Josh	WR	6-3	225	4/13/91	27	3	Baylor Calavada Stata	Houston, Texas	D2 (Sup.) - '12
	81 80	Higgins, Rashard Landry, Jarvis	WR WR	6-1 5-11	198 196	10/7/94 11/28/92	23 25	3 5	Colorado State Louisiana State	Dallas, Texas Metairie, La.	D5c - '16 Tr. (Mia.) - '18
*	15	Louis, Ricardo	WR	6-2	215	3/23/94	23	3	Auburn	Miami, Fla.	D4b - '16
	18	Ratley, Damion	WR	6-2	200	4/16/95	23	R	Texas A&M	Yoakum, Texas	D6a - '18
	84	Willies, Derrick	WR	6-4	207	10/17/94	23	R	Texas Tech	San Bernadino, Calif.	FA - '18
	TIGH	IT ENDS (4)									
	82	Charles, Orson	TE	6-3	257	1/27/91	27	3	Georgia	Tampa, Fla.	FA - '18
	87	DeValve, Seth	TE	6-3	245	1/29/93	25	3	Princeton	Manchester, Conn.	D4d - '16
	88	Fells, Darren	TE	6-7	270	4/22/86	32	5	California-Irvine	Fullerton, Calif.	UFA (Det.) - '18
	85	Njoku, David	TE	6-4	246	7/10/96	22	2	Miami (Fla.)	Cedar Grove, N.J.	D1c - '17
	OFF	ENSIVE LINEMEN (9)									
	75	Bitonio, Joel	OL	6-4	305	10/11/91	26	5	Nevada	Long Beach, Calif.	D2 - '14
	63	Corbett, Austin	OL	6-4	306	9/5/95	23	R	Nevada	Sparks, Nev.	D2a - '18
	69	Harrison, Desmond	OL	6-6	295	10/8/93	24	R	West Georgia	Houston, Texas	FA - '18
	74 72	Hubbard, Chris Neary, Aaron	OL OL	6-4 6-3	295 201	4/23/91 11/15/92	27 25	5 1	UAB Eastern Washington	Columbus, Ga. Richland, Wash.	UFA (Pit.) - '18 W. (LAR) - '18
	78	Robinson, Greg	OL	6-5	330	10/21/92	25	5	Auburn	Thibodaux, La.	FA - '18
	64	Tretter, JC	OL	6-4	307	2/12/91	27	6	Cornell	Akron, N.Y.	UFA (G.B.) - '17
	71	Watford, Earl	OL	6-3	300	6/24/90	28	5	James Madison	Philadelphia, Pa.	FA - '18
	70	Zeitler, Kevin	OL	6-4	315	3/8/90	28	7	Wisconsin	Waukesha, Wis.	UFA (Cin.) - '17
	DEE										
	94	ENSIVE LINEMEN (10) Davis, Carl	DL	6-5	320	3/2/92	26	4	lowa	Sterling Heights, Mich.	W. (Balt.) - '18
	94 93	Coley, Trevon	DL	6-5 6-1	310	3/2/92 7/13/94	20	2	Florida Atlantic	Miami, Fla.	FA - '17
	95	Garrett, Myles	DL	6-4	272	12/29/95	22	2	Texas A&M	Arlington, Texas	D1a - '17
*	91	Jones, Lenny	DL	6-2	256	8/8/91	27	1	Nevada	Oakland, Calif.	FA - '18
	99	Lawrence, Devaroe	DL	6-2	295	10/13/92	25	1	Auburn	Greenville, S.C.	Tr. (N.O.) - '18
	91	Odenigbo, Ifeadi	DL	6-3	275	4/8/94	24	1	Northwestern	Centerville, Ohio	W. (Min.) - 18
	90	Ogbah, Emmanuel	DL	6-4	275	11/6/93	24	3	Oklahoma State	Lagos, Nigeria	D2 - '16
	65	Ogunjobi, Larry	DL	6-3	305	6/3/94	24	2	Charlotte	Greensboro, N.C.	D3 - '17
	50	Smith, Chris Thomas, Chad	DL	6-1	266	2/11/92	26	5	Arkansas Miami (Fla.)	Mount Ulla, N.C.	UFA (Cin.) - '18
	92	momas, chau	DL	6-5	278	10/12/95	22	R	Miami (Fla.)	Miami, Fla.	D3 - '18
	LINE	BACKERS (7)									
	55	Avery, Genard	LB	6-0	250	4/26/95	23	R	Memphis	Grenada, Miss.	D5 - '18
	52	Burgess Jr., James	LB	6-0	230	3/9/94	24	2	Louisville	Homestead, Fla.	FA - '17
	51	Collins Sr., Jamie	LB	6-3	250	10/20/89	28	6	Southern Mississippi	McCall Creek, Miss.	Tr. (N.E.) - '16
*	42	Currie, Justin	LB	6-2	230	9/19/93	24	2	Western Michigan	Royal Oak, Mich.	FA - '17
	58	Kirksey, Christian	LB	6-2	235	8/31/92	26	5	lowa	St. Louis, Mo.	D3a - '14
	53 54	Schobert, Joe Vallejo, Tanner	LB LB	6-1 6-1	245 230	11/6/93 12/16/94	24 23	3 2	Wisconsin Boise State	Waukesha, Wis. Penn Valley, Calif.	D4a - '16 W. (Buf.) - '18
										•	. ,
		ENSIVE BACKS (11)	PB	5-9	100	1/01/00	05	3	Minnocoto	Wilmington, Del.	W. (Jac.) - '16
	20 38	Boddy-Calhoun, Briean Carrie, T.J.	DB DB	5-9 6-0	193 204	1/21/93 7/28/90	25 28	3 5	Minnesota Ohio	Antioch, Calif.	W. (Jac.) - '16 UFA (Oak.) - '18
	28	Gaines, E.J.	DB	5-10	191	2/23/92	26	5	Missouri	Independence, Mo.	UFA (Buf.) - '18
	26	Kindred, Derrick	DB	5-10	210	12/15/93	24	3	Texas Christian	San Antonio, Texas	D4c - '16
	39	Mitchell, Terrance	DB	5-11	191	5/17/92	26	5	Oregon	Sacramento, Calif.	UFA (K.C.) - '18
	22	Peppers, Jabrill	DB	5-11	213	10/4/95	22	2	Michigan	East Orange, N.J.	D1b - '17
	27	Thomas, Tavierre	DB	5-10	205	3/11/96	22	R	Ferris State	Detroit, Mich.	W. (Arz.) - '18
	23	Randall, Damarious	DB	5-11	196	8/29/92	26	4	Arizona State	Pensacola, Fla.	Tr. (G.B.) - '18
	37	Rice, Denzel	DB	6-0	185	3/31/93	25	2	Coastal Carolina	Winston-Salem, N.C.	FA - '18
*	21 24	Ward, Denzel Wilson, Howard	DB DB	5-11 6-1	190 184	4/28/97 10/30/95	21 22	R 1	Ohio State Houston	Macedonia, Ohio DeSoto, Texas	D1b - '18 D4 - '17
	SPE	CIALISTS (3) Colquitt, Britton	Р	6-3	210	3/20/85	33	9	Tennessee	Knoxville, Tenn.	FA - '16
	2	Gonzalez, Zane	к	6-0	202	5/7/95	23	2	Arizona State	Deer Park, Texas	D7a - '17
	47	Hughlett, Charley	LS	6-4	248	5/16/90	28	4	Central Florida	Tampa, Fla.	FA - '14

* Denotes player on a reserve list



ROSTER BY EXPERIENCE AS OF 9/4

12th Year (1)	<u>NО</u> 9	<u>NAME</u> Stanton, Drew	<u>РОЅ</u> QВ	НТ 6-3	WT 226	DOB 5/7/84	AGE 34	EXP 12	<u>COLLEGE</u> Michigan State	HOMETOWN Farmington Hills, Mich.	HOW ACQ UFA (Arz.) - '18
9th Year (1)	4	Colquitt, Britton	Ρ	6-3	210	3/20/85	33	9	Tennessee	Knoxville, Tenn.	FA - '16
8th Year (1)	5	Taylor, Tyrod	QB	6-1	217	8/3/89	29	8	Virginia Tech	Hampton, Va.	Tr. (Buf.) - '18
7th Year (1)	70	Zeitler, Kevin	OL	6-4	315	3/8/90	28	7	Wisconsin	Waukesha, Wis.	UFA (Cin.) - '17
6th Year (2)	51 64	Collins Sr., Jamie Tretter, JC	LB OL	6-3 6-4	250 307	10/20/89 2/12/91	28 27	6 6	Southern Mississippi Cornell	McCall Creek, Miss. Akron, N.Y.	Tr. (N.E.) - '16 UFA (G.B.) - '17
5th Year (12)	75 38	Bitonio, Joel Carrie, T.J.	OL DB	6-4 6-0	305 204	10/11/91 7/28/90	26 28	5 5	Nevada Ohio	Long Beach, Calif. Antioch, Calif.	D2 - '14 UFA (Oak.) - '18
	88	Fells, Darren	TE	6-7	270	4/22/86	32	5	California-Irvine	Fullerton, Calif.	UFA (Det.) - '18
	28	Gaines, E.J.	DB	5-10	191	2/23/92	26	5	Missouri	Independence, Mo.	UFA (Buf.) - '18
	74	Hubbard, Chris	OL	6-4	295	4/23/91	27 27	5 5	UAB Ohio Stata	Columbus, Ga.	UFA (Pit.) - '18
	34 58	Hyde, Carlos Kirksey, Christian	RB LB	6-0 6-2	229 235	9/20/90 8/31/92	27 26	5 5	Ohio State Iowa	Cincinnati, Ohio St. Louis, Mo.	UFA (S.F.) - '18 D3a - '14
	80	Landry, Jarvis	WR	5-11	196	11/28/92	25	5	Louisiana State	Metairie, La.	Tr. (Mia.) - '18
	39	Mitchell, Terrance	DB	5-11	191	5/17/92	26	5	Oregon	Sacramento, Calif.	UFA (K.C.) - '18
	78	Robinson, Greg	OL	6-5	330	10/21/92	25	5	Auburn	Thibodaux, La.	FA - '18
	50	Smith, Chris	DL	6-1	266	2/11/92	26	5	Arkansas	Mount Ulla, N.C.	UFA (Cin.) - '18
	71	Watford, Earl	OL	6-3	300	6/24/90	28	5	James Madison	Philadelphia, Pa.	FA - '18
4th Year (4)	94	Davis, Carl	DL	6-5	320	3/2/92	26	4	lowa	Sterling Heights, Mich.	W. (Balt.) - '18
	47	Hughlett, Charley	LS	6-4	248	5/16/90	28	4	Central Florida	Tampa, Fla.	FA - '14
	29 23	Johnson Jr., Duke Randall, Damarious	RB DB	5-9 5-11	210 196	9/23/93	24 26	4 4	Miami (Fla.) Arizona State	Miami, Fla. Pensacola, Fla.	D3a - '15
	23	Ranuali, Damanous	DB	5-11	190	8/29/92	20	4	Anzona State	relisacola, ria.	Tr. (G.B.) - '18
3rd Year (10)	20	Boddy-Calhoun, Briean	DB	5-9	193	1/21/93	25	3	Minnesota	Wilmington, Del.	W. (Jac.) - '16
	82	Charles, Orson	TE	6-3	257	1/27/91	27	3	Georgia	Tampa, Fla.	FA - '18
	87 12	DeValve, Seth Gordon, Josh	TE WR	6-3 6-3	245 225	1/29/93 4/13/91	25 27	3 3	Princeton Baylor	Manchester, Conn. Houston, Texas	D4d - '16 D2 (Sup.) - '12
	81	Higgins, Rashard	WR	6-1	198	10/7/94	23	3	Colorado State	Dallas, Texas	D5c - '16
	26	Kindred, Derrick	DB	5-10	210	12/15/93	24	3	Texas Christian	San Antonio, Texas	D4c - '16
	* 15	Louis, Ricardo	WR	6-2	215	3/23/94	24	3	Auburn	Miami, Fla.	D4b - '16
	90	Ogbah, Emmanuel	DL	6-4	275	11/6/93	24	3	Oklahoma State	Lagos, Nigeria	D2 - '16
	53	Schobert, Joe	LB	6-1	245	11/6/93	24	3	Wisconsin	Waukesha, Wis.	D4a - '16
	* 40	Vitale, Danny	FB	6-1	245	10/26/93	24	3	Northwestern	Wheaton, III.	FA - '16
2nd Year (10)	52	Burgess Jr., James	LB	6-0	230	3/9/94	24	2	Louisville	Homestead, Fla.	FA - '17
	93 * 42	Coley, Trevon	DL	6-1	310	7/13/94	24	2	Florida Atlantic	Miami, Fla.	FA - '17
	* 42 95	Currie, Justin	LB DL	6-2 6-4	230 272	9/19/93	24	2 2	Western Michigan Texas A&M	Royal Oak, Mich.	FA - '17
	95 2	Garrett, Myles Gonzalez, Zane	K	6-0	202	12/29/95 5/7/95	22 23	2	Arizona State	Arlington, Texas Deer Park, Texas	D1a - '17 D7a - '17
	85	Njoku, David	TE	6-4	246	7/10/96	23	2	Miami (Fla.)	Cedar Grove, N.J.	D1c - '17
	65	Ogunjobi, Larry	DL	6-3	305	6/3/94	24	2	Charlotte	Greensboro, N.C.	D3 - '17
	22	Peppers, Jabrill	DB	5-11	213	10/4/95	22	2	Michigan	East Orange, N.J.	D1b - '17
	37	Rice, Denzel	DB	6-0	185	3/31/93	25	2	Coastal Carolina	Winston-Salem, N.C.	FA - '18
	54	Vallejo, Tanner	LB	6-1	230	12/16/94	23	2	Boise State	Penn Valley, Calif.	W. (Buf.) - '18
1st Year (6)	* 16	Board, C.J.	WR	6-1	181	12/12/93	24	1	Tennessee-Chattanooga	Clarksville, Tenn.	FA - '18
	* 91	Jones, Lenny	DL	6-2	256	8/8/91	27	1	Nevada	Oakland, Calif.	FA - '18
	99 70	Lawrence, Devaroe	DL	6-2	295	10/13/92	25	1	Auburn	Greenville, S.C.	Tr. (N.O.) - '18
	72 91	Neary, Aaron Odenigbo, Ifeadi	OL DL	6-3 6-3	201 275	11/15/92 4/8/94	25 24	1 1	Eastern Washington Northwestern	Richland, Wash. Centerville, Ohio	W. (LAR) - '18 W. (Min.) - 18
	* 24	Wilson, Howard	DB	6-1	184	10/30/95	22	1	Houston	DeSoto, Texas	D4 - '17
Rookie (11)	55	Avery, Genard	LB	6-0	250	4/26/95	23	R	Memphis	Grenada, Miss.	D5 - '18
	11	Callaway, Antonio	WR	5-11	200	1/9/97	21	R	Florida	Miami, Fla.	D4 - '18
	24	Chubb, Nick	RB	5-11	227	12/27/95	22	R	Georgia	Cedartown, Ga.	D2b - '18
	63 69	Corbett, Austin	OL	6-4	306	9/5/95	23	R	Nevada West Georgia	Sparks, Nev.	D2a - '18
	69 6	Harrison, Desmond Mayfield, Baker	OL QB	6-6 6-1	295 215	10/8/93 4/14/95	24 23	R R	West Georgia Oklahoma	Houston, Texas Austin, Texas	FA - '18 D1a - '18
	0 18	Ratley, Damion	VB WR	6-2	215	4/14/95 4/16/95	23 23	R	Texas A&M	Yoakum, Texas	Dfa - 18 D6a - '18
	92	Thomas, Chad	DL	6-5	278	10/12/95	22	R	Miami (Fla.)	Miami, Fla.	D3 - '18
	27	Thomas, Tavierre	DB	5-10	205	3/11/96	22	R	Ferris State	Detroit, Mich.	W. (Arz.) - '18
	21	Ward, Denzel	DB	5-11	190	4/28/97	21	R	Ohio State	Macedonia, Ohio	D1b - '18
	84	Willies, Derrick	WR	6-4	207	10/17/94	23	R	Texas Tech	San Bernadino, Calif.	FA - '18

* Denotes player on a reserve list

HOW THE BROWNS WERE BUILT

YER 34t Round Flek, and Round Flek Sert Round Flek, benrei Ward (12) And Round Flek, and Round Flek Behrei Round Flek, and Round Flek Desmond Harrison (Rut) Euter Flee Agent, and Round Plek <													
Baker Mayrifed (1a) Anstin Context (2a) Chad Thomas (3) Antonic Callaway (4) Genard Average (6a) Demone (1a) Cust (ac) Demone (ac) Cust (ac) Demone (ac) <thdemone (ac)<="" th=""></thdemone>		st Round Pick	2nd Round Pick					7th Round Pick	Unrestricted Free Agent	Undrafted Free Agent	Street Free Agent	Trade	Walver
Denzel Ward (Lb) Nick Chub (2b) Osen Charles Daren Felis (Det) Derren Felis (Det) Osen Charles Janvis Landy (Miles) Res end Res (De) Periodic (DE)		aker Mayfield (1a)	Austin Corbett (2a)	Chad Thomas (3)	Antonio Callaway (4)	Genard Avery (5)	Damion Ratley (6a)		T.J. Carrie (Oak.)	Desmond Harrison	*C.J. Board	Devaroe Lawrence (N.O.)	Carl Davis (Balt.)
Meteo and in the interval interval in the interval int		enzel Ward (1b)							Darren Fells (Det.)	Derrick Willies	Orson Charles	Jarvis Landry (Mia.)	Aaron Neary (LAR)
Myles Garrett (La) Inter Hubbard (PL, inter									E.J. Gaines (Buf.)		*Lenny Jones	Damarious Randall (G.B.)	Ifeadi Odenigbo (Min.)
Myles Garret (1a) Larry Ogunjobi (3) *Howard Wison (4) Terrance Mitchell (KC.) Denzel Rice Denzel Rice Myles Garret (1a) Larry Ogunjobi (3) *Howard Wison (4) Zane Gonzalez (7a) Lor terret (G.B.) Denzel Rice Myles Garret (1a) Larry Ogunjobi (3) *Howard Wison (4) Zane Gonzalez (7a) Lor terret (G.B.) Terron coley David Myck (1a) Emmanuel Ogbah (2) *Howard Wison (4) Revin Zeitler (Cin.) Larry Ogunjobi (3) David Myck (1a) Emmanuel Ogbah (2) Larry Ogunjobi (3) *Howard Wison (4) Revin Zeitler (Cin.) David Myck (1a) Emmanuel Ogbah (2) Larry Ogunjobi (3) *Howard Wison (4) Revin Zeitler (Cin.) Larret (G.B.) David Myck (1a) Emmanuel Ogbah (2) Larry Ogunjobi (3) Yer (1a) Revin Zeitler (Cin.) Larret (G.B.) David Myck (1a) Emmanuel Ogbah (2) Larret (1a) Loret (1a) Leven Coley Leven Coley David Myck (1a) Emmanuel Ogbah (2) Leven Coley Leven Coley <td< th=""><th></th><th></th><th></th><th></th><th></th><th></th><th></th><th></th><th>Chris Hubbard (Pit.)</th><th></th><th>Denzel Rice</th><th>Tyrod Taylor (Buf.)</th><th>Tavierre Thomas (Arz.)</th></td<>									Chris Hubbard (Pit.)		Denzel Rice	Tyrod Taylor (Buf.)	Tavierre Thomas (Arz.)
Amount Terrance Mitchell (K.C.) Terrance Mitchell (K.C.) Denzel Rice Myles Garrett (Ja) Larry Ogunjobi (3) *Howard Wilson (4) Chris Smith (Cin.) Denzel Rice Myles Garrett (Ja) Larry Ogunjobi (3) *Howard Wilson (4) Zane Gonzalez (7a) J. Freter (1ca.) J. James Burgess Jr. Jabril Peppes (Ja) Larry Ogunjobi (3) *Howard Wilson (4) Zane Gonzalez (7a) J. Freter (1ca.) J. James Burgess Jr. David Njoku (Jac) Denzel Rice J. Schobert (4a) Reshard Higgirs (5c) J. Freter (1ca.) J. James Burgess Jr. David Njoku (Jac) Denzel Rice J. Schobert (4a) Reshard Higgirs (5c) J. Freter (1ca.) J. James Burgess Jr. David Njoku (Jac) Denzel Rice (A) P. Sethobert (4a) Reshard Higgirs (5c) J. Freter (1ca.) J. Trevon Coley Denzel Rice (Jac) Denzel Rice (Jac) Denzel Rice (Jac) J. Trevon Coley J. Trevon Coley Denzel Rice (Jac) Denzel Rice (Jac) Denzel Rice (Jac) J. Trevon Coley J. Trevon Coley Denzel Rice (Jac) Denzel Rice (Jac) Denzel Rice (Jac) Denzel Rice (Jac) J. Trevon Coley Denzel Rice (Jac) Denzel Rice (Jac) </th <th></th> <th></th> <th></th> <th></th> <th></th> <th></th> <th></th> <th></th> <th>Carlos Hyde (S.F.)</th> <th></th> <th>Greg Robinson</th> <th></th> <th>Tanner Vallejo (Buf.)</th>									Carlos Hyde (S.F.)		Greg Robinson		Tanner Vallejo (Buf.)
Myee Garertt (Ja) Larry Ogunjobi (3) *Howard Wilson (4) Dew Stanton (Arz) Dew Stanton (Arz) Myee Garertt (Ja) Larry Ogunjobi (3) *Howard Wilson (4) Dew Stanton (Arz) Dew Stanton (Arz) Jahnil Peppes (Ja) Larry Ogunjobi (3) *Howard Wilson (4) Zane Gonzalez (7a) IC Tetter (G.B.) James Burgess Jr. David Njoku (La) Emmanuel Ogbah (2) *Howard Wilson (4) Zane Gonzalez (7a) IC Tetter (G.B.) Tretor (G.B.) Name Nameul Ogbah (2) Emmanuel Ogbah (2) *Horato Louis (4b) Emmanuel Ogbah (2) *Institu Currie Invoice (4) Nameul Ogbah (2) Emmanuel Ogbah (2) Emmanuel Ogbah (2) *Institu Currie Invoice (4) Partec (G.B.) Tretor (G.B.) Tretor (G.B.) Invoice (4) Nameul Ogbah (2) Emmanuel Ogbah (2) Emmanuel Ogbah (2) Partec (4) Reshort (4) Partec (G.B.) Tretor (G.B.) Invoice (4) Nameul Ogbah (2) Emmanuel Ogbah (2) Emmanuel Ogbah (2) Partec (G.B.) Invoice (G.B.) </th <th></th> <th></th> <th></th> <th></th> <th></th> <th></th> <th></th> <th></th> <th>Terrance Mitchell (K.C.)</th> <th></th> <th>Denzel Rice</th> <th></th> <th></th>									Terrance Mitchell (K.C.)		Denzel Rice		
Molec Garrett (Ja)Lenv Ogunjobi (3)*Howard Wison (4)Dew Stanton (Arz)Dew Stanton (Arz)Dew Stanton (Arz)Dem Stanton (Arz)									Chris Smith (Cin.)				
Myles Garrett (Ja) Larry Ogunjobi (3) *Howard Wilson (4) Ame Burgess Jr. James Burgess Jr. Jabril Pappers (Lb) Larry Ogunjobi (3) *Howard Wilson (4) Eare Gonzalez (7a) Der reter (G.B.) Tevon Coley Tevon Coley Tervon Coley Pares Listin Currie David Njoku (1c) Emmanuel Ogbah (2) Joe Schobert (4a) Rashard Higgirs (5c) Pares (1c) Pares (1c) Tervon Coley Pares (1c)									Drew Stanton (Arz.)				
Jabrill Pepers (1a) Tevon Coley David Njoku (1a) David Njoku (1a) David Njoku (1a) Leustin Currie David Njoku (1a) Jee Schobert (4a) Revination (1a) Neutrin Currie David Njoku (1a) Leustin Currie David Njoku (1a) Jee Schobert (4a) Revination (1a) Periodici (1a) Periodici (1a) Periodici (1a) David Njoku (1a) Periodici (1a) Derrick Kindred (4c) Periodici (1a) Seth Devlave (4d) Periodici (1a) Derrick Kindred (4c) Periodici (1a) Date Johnson Jr. (3a) Leust Johnson Jr. (3a) Diel Blionio (2) Christin Mirkey (3b) Jean Gordon (2-5bp) Leust Johnson Jr. (3a)		lyles Garrett (1a)		Larry Ogunjobi (3)	*Howard Wilson (4)			Zane Gonzalez (7a)	JC Tretter (G.B.)		James Burgess Jr.		
Devict Moleculation Emmanuel Ogbah (2) Describent (4a) Reshand Higgins (5c) * unstin currie * unstin currie Period Emmanuel Ogbah (2) Deschobert (4a) Rashard Higgins (5c) * and in the intervent of the i	ŝĹ	abrill Peppers (1b)							Kevin Zeitler (Cin.)		Trevon Coley		
Emmanuel Ogbah (2) Joe Schobert (4a) Reshard Higgins (5c) Birtton Colquitt Jamie Collins Sr. (N.E.) *Reardo Louis (4b) *Reardo Louis (4b) *Reardo Louis (4b) *Damy Vitale *Damy Vitale *Reardo Louis (4b) *Reardo Louis (4b) *Damy Vitale *Damy Vitale *Damy Vitale Point I. (3b) Exthe Pevlake (4d) Exthe Pevlake (4	٥	avid Njoku (1c)									*Justin Currie		
*Ricardo Louis (4b) *Ricardo Louis (4b) Derrick Kindred (4c) Derrick Kindred (4c) Derrick Kindred (4c) Seth DeValve (4d) Image: Seth DeValve (4d) Seth DeValve (4d) Joel Bitonio (2) Christian Kirksey (3a) Josh Gordon (2-Sup) Devalue (4c)	2016		Emmanuel Ogbah (2)			Rashard Higgins (5c)					Britton Colquitt	Jamie Collins Sr. (N.E.)	Briean Boddy-Calhoun (Jac.)
Derrick Kindred (4c) Derrick Kindred (4c) Seth DeValve (4d) Seth DeValve (4d) Joel Bitonio (2) Duke Johnson Jr. (3a) Josh Gordon (2-Sup) Duke Johnson Jr. (3b)					*Ricardo Louis (4b)						*Danny Vitale		
Image: Set DeValve (4d) Set DeValv					Derrick Kindred (4c)								
Duke Johnson Jr. (3a) Duke Johnson Jr. (3a) Joel Bitionio (2) Christian Kirksey (3a) Josh Gordon (2.5 up.) Josh Gordon (2.5 up.)					Seth DeValve (4d)								
Joel Bitonio (2) Christian Kirksey (3a) Early and a contract of the c	2015			Duke Johnson Jr. (3a)									
	2014		Joel Bitonio (2)	Christian Kirksey (3a)							Charley Hughlett		
	2012		Josh Gordon (2-Sup.)										

* Denotes player on a reserve list

Roster breakdown: 24 draft picks (5 first round picks. 5 2nd round picks, 4 3rd round picks, 6 4th round picks, 2 5th round picks, 1 6th round picks, 1 7th round picks). 24 free agents (10 unrestricted free agents, 2 undrafted free agents, 12 street free agents). 5 via trade. 6 via waivers.

Pittsburgh Steelers vs. Cleveland Browns | Regular Season Week 1, Game 1



OFFENSE

WR	80 Jarvis Landry	81 Rashard Higgins	84 Derek Willies
LT	75 Joel Bitonio	69 Desmond Harrison	
LG	63 Austin Corbett		
С	64 JC Tretter	72 Aaron Neary	
RG	70 Kevin Zeitler	71 Earl Watford	
RT	74 Chris Hubbard	78 Greg Robinson	
TE	85 David Njoku	87 Seth DeValve	
WR	<u>11</u> Antonio Callaway	12 Josh Gordon	18 Damion Ratley
QB	5 Tyrod Taylor	6 Baker Mayfield	9 Drew Stanton
RB	34 Carlos Hyde	29 Duke Johnson Jr.	24 Nick Chubb
TE	88 Darren Fells	82 Orson Charles	
DEFE	NSE		
DE	95 Myles Garrett	50 Chris Smith	91 Ifeadi Odenigbo
DT	65 Larry Ogunjobi	94 Carl Davis	
DT	93 Trevon Coley	99 Devaroe Lawrence	
DE	90 Emmanuel Ogbah	92 Chad Thomas	
WILL	58 Christian Kirksey	54 Tanner Vallejo	
MIKE	53 Joe Schobert	[52 James Burgess Jr.]	
SAM	51 Jamie Collins Sr.	55 Genard Avery	
СВ	21 Denzel Ward	37 Denzel Rice	[28 E.J. Gaines]

DE	95 Myles Garrett	50 Chris Smith	91 Ifeadi Odenigbo
DT	65 Larry Ogunjobi	94 Carl Davis	
DT	93 Trevon Coley	99 Devaroe Lawrence	
DE	90 Emmanuel Ogbah	92 Chad Thomas	
WILL	58 Christian Kirksey	54 Tanner Vallejo	
MIKE	53 Joe Schobert	[52 James Burgess Jr.]	
SAM	51 Jamie Collins Sr.	55 Genard Avery	
СВ	21 Denzel Ward	37 Denzel Rice	[28 E.J. Gaines]
СВ	39 Terrance Mitchell	38 T.J. Carrie	27 Tavierre Thomas
S	23 Damarious Randall	20 Briean Boddy-Calhoun	
S	22 Jabrill Peppers	26 Derrick Kindred	

SPECIAL TEAMS

Р	4 Britton Colquitt	
Κ	5 Zane Gonzalez	
Н	4 Britton Colquitt	
KR	22 Jabrill Peppers	<u>11</u> <u>Antonio Callaway</u>
PR	22 Jabrill Peppers	<u>11</u> <u>Antonio Callaway</u>
LS	47 Charley Hughlett	

Rookies are underlined Injured players are in [brackets] at the end

PRONUNCIATION GUIDE

GENARD Avery	juh-NARD	DAMARIOUS Randall	duh-MAIR-ee-us
Joel BITONIO	buh-TONE-ee-oh	Joe SCHOBERT	SHOW-bert
BRIEAN BODDY-Calhoun	BREE-in BOD-ee	TAVIERRE Thomas	TAV-ee-air
TREVON Coley	truh-VON	Tanner VALLEJO	vuh-LAY-ho
Seth DeVALVE	duh-VALVE	Kevin ZEITLER	ZITE-ler
Charley HUGHLETT	HEW-lit	AMOS Jones (coach)	AY-mus
DEVAROE Lawrence	DEV-ah-row	Jerod KRUSE (coach)	CREW-see
David NJOKU	nuh-JOE-koo	Ken ZAMPESE (coach)	zam-PEE-see
IFEADI ODENIGBO	if-ah-dee o-DEN-uh-bo		
Emmanuel OGBAH	AWG-buh		
Larry OGUNJOBI	OH-gun-JOE-bee		
JABRILL Peppers	juh-BRILL		

Jan. 1

Jan. 9

Jan. 11

Jan. 15

Jan. 31

Feb. 26

March 14

March 15

Taylor.

Signed WR C.J. Board to the reserve/futures list.

Signed LB Austin Calitro to the reserve/futures list.

Signed RB Josh Rounds to the reserve/futures list. Signed OL Victor Salako to the reserve/futures list. Signed DB B.W. Webb to the reserve/futures list.

Signed WR Kasen Williams to the reserve/futures list.

Signed DL Collin Bevins to the reserve/futures list.

Signed DL Ricky Ali'ifua to the reserve/futures list.

Signed LB Max Bullough to the reserve/futures list.

Signed OL Joseph Cheek to the reserve/futures list.

Signed DL Jeremy Faulk to the reserve/futures list.

Signed RB Kelvin Taylor to the reserve/futures list.

Signed DB Corey White to the reserve/futures list.

Signed TE Gavin Escobar to the reserve/futures list.

Claimed WR Larry Pinkard via waivers from Jacksonville.

Traded 2018 fourth-round pick and 2019 seventh-round pick to

Traded 2018 third-round pick to Buffalo in exchange for QB Tyrod

Traded QB DeShone Kizer, 2018 fourth-round pick and 2018 fifth-

Traded DB Jason McCourty and 2018 seventh-round pick to New

round pick to Green Bay in exchange for DB Damarious

Traded DL Danny Shelton and 2018 fifth-round pick to

New England in exchange for 2019 third-round pick.

England in exchange for 2018 sixth-round pick.

Signed unrestricted free agent TE Darren Fells.

Signed unrestricted free agent RB Carlos Hyde.

Signed unrestricted free agent DL Chris Smith. Signed unrestricted free agent OL Donald Stephenson.

Signed unrestricted free agent OL Chris Hubbard.

Signed unrestricted free agent DB Terrance Mitchell.

Signed unrestricted free agent DB T.J. Carrie.

Randall, 2018 fourth-round pick and 2018 fifth-round pick.

Signed TE Devon Cajuste. Signed DB Denzel Rice.

Signed OL Christian Schneider.

Placed OL Joe Thomas on reserve/retired.

Miami in exchange for WR Jarvis Landry.

Signed DB Trevon Hartfield to the reserve/futures list. Signed WR Bug Howard to the reserve/futures list.

- March 28 Traded QB Cody Kessler to Jacksonville in exchange for 2019 conditional seventh-round pick.
 - March 30 Signed unrestricted free agent WR Jeff Janis. Signed unrestricted free agent QB Drew Stanton.
- April 6 Traded QB Kevin Hogan and a 2018 sixth-round draft pick to Washington in exchange for 2018 sixth-round pick.
- April 12 Terminated the contract of TE Gavin Escobar. Waived LB Max Bullough. Waived WR Bug Howard. Waived TE Matt Lengel. Waived WR Larry Pinkard. Waived DB C.J. Smith. Waived RB Kelvin Taylor.
- April 13 Signed WR Jarvis Landry to five-year contract extension.
- April 16 Signed WR Josh Gordon as exclusive rights free agent. Signed WR Matt Hazel as exclusive rights free agent. Signed OL Austin Reiter as exclusive rights free agent. Signed FB Danny Vitale as exclusive rights free agent.
- April 19 Signed DL Jamie Meder as restricted free agent.
- April 20 Terminated the contract of DB Corey White. Waived DB Reggie Porter.
- April 26 Drafted QB Baker Mayfield 1st overall. Drafted DB Denzel Ward 4th overall.

April 27 Drafted OL Austin Corbett 33rd overall. Drafted RB Nick Chubb 35th overall. Traded second round (64th) pick to Indianapolis for Colts' third (67th overall) and sixth (178th) round picks. Drafted DL Chad Thomas 67th overall.

- April 28Traded fourth (114th) and sixth (178th) round picks to New
England for Patriots' fourth round (105th) pick.
Drafted WR Antonio Callaway 105th overall.
Drafted LB Genard Avery 150th overall.
Drafted WR Damion Ratley 175th overall.
Drafted DB Simeon Thomas 188th overall.
- April 30 Signed QB Joel Stave. Waived WR Matt Hazel. Waived DB Kai Nacua. Waived WR Kasen Williams.
- May 2 Claimed DL Jermaine Grace via waivers from Indianapolis.
- May 3 Waived LB Dominique Alexander. Waived RB Darius Jackson.

March 23 Signed unrestricted free agent DB E.J. Gaines.

Terminated the contract of DB B.W. Webb.

Waived DL Ricky Ali'ifua.

Waived OL Zach Banner.

Waived DL Collin Bevins. Waived LB Jeremy Cash. Waived OL Joseph Cheek.

Waived WR Sammie Coates. Waived DB Trevon Hartfield.

Waived RB Josh Rounds.

March 25 Re-signed LB Tank Carder.

May 4	Signed WR Evan Berry as undrafted free agent. Signed DB Elijah Campbell as undrafted free agent.	July 6	Placed OL Donald Stephenson on reserve/retired.
	Signed DD Linan Campben as undrafted free agent. Signed P Michael Carrizosa as undrafted free agent. Signed OL Christian Dilauro as undrafted free agent.	July 24	Signed QB Baker Mayfield.
	Signed DL Daniel Ekuale as undrafted free agent. Signed DL Daniel Ekuale as undrafted free agent. Signed DB Micah Hannemann as undrafted free agent.	July 25	Signed DB Denzel Ward.
	Signed OL Desmond Harrison as undrafted free agent. Signed RB Dontrell Hilliard as undrafted free agent.	July 26 form.	Placed OL Desmond Harrison on active/physically unable to per-
	Signed OL Fred Lauina as undrafted free agent. Signed DB Montrel Meander as undrafted free agent. Signed WR Da'Mari Scott as undrafted free agent. Signed DL Trenton Thompson as undrafted free agent. Signed WR Derrick Willies as undrafted free agent. Waived TE Randall Telfer.		Placed DL Chad Thomas on active/physically unable to perform. Placed DB Jabrill Peppers on active/non-football injury/illness. Placed DL Trenton Thompson on active/non-football injury/illness. Placed WR Josh Gordon on reserve/did not report. Placed FB Marquez Williams on reserve/did not report. Placed WR Ricardo Louis on reserve/injured.
May 6	Signed OL Austin Corbett. Signed WR Damion Ratley.	July 27	Signed DL Zaycoven Henderson. Signed WR Blake Jackson.
	Signed DB Simeon Thomas. Signed TE Julian Allen. Signed DB Lenny Jones.	July 30	Signed DB Christian Boutte. Signed OL Kevin Bowen. Signed TE Orson Charles.
May 7	Claimed P Justin Vogel via waivers from Green Bay. Waived QB Joel Stave.		Signed DB Jeremiah McKinnon. Waived OL Victor Salako. Waived DL Trenton Thompson.
May 14	Signed QB Brogan Roback. Signed DB Tigie Sankoh. Signed LB Genard Avery.	Aug. 6	Traded WR Corey Coleman to Buffalo for an undisclosed future draft pick.
May 16	Claimed OL Anthony Fabiano via waivers from Indianapolis. Claimed OL Avery Gennesy via waivers from Jacksonville.	Aug. 15	Signed DL Blaine Woodson.
	Waived P Michael Carrizosa. Waived OL Christian Schneider.	Aug. 17	Waived FB Marquez Williams on reserve/did not report.
May 18	Claimed DL Marcell Frazier via waivers from Seattle. Waived LB Austin Calitro.	Aug. 18	Placed WR Josh Gordon on active/non-football injury. Signed TE Stephen Baggett. Waived/injured TE Julian Allen. Waived DB Michah Hannemann.
May 19	Traded DB Jamar Taylor to Arizona for the Cardinals' 2020 sixth round pick.	Aug. 25	Moved WR Josh Gordon to the active list.
May 22	Signed LB DeMarquis Gates. Signed DL Chad Thomas. Signed WR Antonio Callaway.	Aug. 28	Signed OL Earl Watford. Waived WR Evan Berry. Waived OL Kevin Bowen. Waived DL Marcell Frazier.
June 4	Signed RB Nick Chubb.		Waived OL Geoff Gray. Waived K Ross Martin.
June 5	Signed LB Mychal Kendricks. Terminated the contract of LB Tank Carder.		Released TE Julian Allen from injured reserve.
June 8	Signed RB Duke Johnson Jr. to three-year contract extension.		
June 13	Claimed LB Brady Sheldon via waivers from Oakland. Placed DB Howard Wilson on injured reserve.		
June 14	Signed K Ross Martin. Waived LB DeMarquis Gates.		
June 19	Signed OL Greg Robinson. Waived OL Rod Johnson.		

2018 TRANSACTIONS



Terminated the contract of WR Jeff Janis. Aug. 31 Waived TE Stephen Baggett. Waived DB Christian Boutte. Waived DB Elijah Campbell. Waived OL Anthony Fabiano. Waived DL Jeremy Faulk. Waived OL Avery Gennesy. Waived OL Fred Lauina. Waived QB Brogan Roback. Waived DB Derron Smith. Waived DL Blaine Woodson. Waived/injured WR C.J. Board. Waived/injured LB Justin Currie. Waived/injured DL Lenny Jones. Traded OL Shon Coleman to San Francisco for 49ers 2019 seventh round pick.

Sept. 1 Waived LB B.J. Bello. Waived DL Caleb Brantley. Waived TE Devon Cajuste. Waived RB Matthew Dayes. Waived OL Christian DiLauro. Waived OL Spencer Drango. Waived DL Daniel Ekuale. Waived RB Dontrell Hilliard. Waived DL Zaycoven Henderson. Waived WR Blake Jackson. Waived DB Mike Jordan. Waived DB Montrel Meander. Waived DL Nate Orchard. Waived DB Tigie Sankoh. Waived WR Da'Mari Scott. Waived LB Brady Sheldon. Waived DB Simeon Thomas. Waived P Justin Vogel. Waived/injured FB Danny Vitale. Traded 2019 seventh round pick to New Orleans for DL Devaroe Lawrence. Sept. 2 Waived LB Jermaine Grace. Waived DB Jeremiah McKinnon. Waived DL Jamie Meder. Waived DL Carl Nassib.

Waived DL Jamie Meder. Waived DL Carl Nassib. Waived OL Austin Reiter. Claimed DL Carl Davis via waivers from Baltimore. Claimed OL Aaron Neary via waivers from the Rams. Claimed DL Ifeadi Odenigbo via waivers from Minnesota. Claimed DB Tavierre Thomas via waivers from Arizona. Claimed LB Tanner Vallejo via waivers from Buffalo. Signed OL Christian DiLauro to practice squad. Signed DL Daniel Ekuale to practice squad. Signed DL Zaycoven Henderson to practice squad. Signed RB Dontrell Hilliard to practice squad. Signed DB Montrel Meander to practice squad. Signed DB Tigie Sankoh to practice squad. Signed WR Da'Mari Scott to practice squad. Sept. 3 Signed OL Kyle Kalis to practice squad. Signed TE Pharoah McKever to practice squad. Signed DB Jeremiah McKinnon to practice squad. Signed LB Brady Sheldon to practice squad.



Punt Returned For a TD

By Browns: Travis Benjamin, 78 yards (9/20/15 vs. TEN) **By Opponent:** Kaelin Clay, 82 yards (11/30/15 vs. BAL)

Kickoff Returned For a TD

By Browns: Joshua Cribbs, 100 yards & 103 yards (12/20/09 at KC) **By Opponent:** JuJu Smith-Schuster, 96 yards (12/31/17 at PIT)

Interception Returned For a TD

By Browns: Jason McCourty, 56 yards (10/15/17 at HOU) **By Opponent:** Jonathan Joseph, 82 yards (10/15/17 at HOU)

Two Interceptions in Same Game By Browns: Joe Haden (9/18/16 vs. BAL) By Opponent: Kevin Byard (3) (10/22/17 vs. TEN)

Three Interceptions in Same Game By Browns: Anthony Henry (11/18/01 at BAL) By Opponent: Kevin Byard (10/22/17 vs. TEN)

Fumble Returned For a TD

By Browns: Craig Robertson, recovered in end zone (12/7/14 vs. IND) By Opponent: Brandon Williams, recovered in end zone (12/17/17 vs. BAL)

Punt Block Returned For a TD

By Browns: Andre King, 28 yards (11/30/03 at SEA) **By Opponent:** Anthony Chickillo 16 yards (9/10/17 vs. PIT)

<u>Punt Blocked</u> By Browns: Marlon Moore (11/5/15 at CIN) By Opponent: Tyler Matakevich (9/10/17 vs. PIT)

Shutout Scored

By Browns: at Cleveland 8, Buffalo 0 (12/16/07) By Opponent: vs. Cincinnati 30, Cleveland 0 (12/14/14)

PAT Unsuccessful

By Browns: Zane Gonzalez (hit right upright) (10/29/17 vs. MIN) **By Opponent:** Mike Nugent (kick blocked) (12/24/17 at CHI)

Two-Point Conversion

By Browns: Isaiah Crowell run (9/10/17 vs. PIT) **By Opponent:** Jerick McKinnon run (10/29/17 vs. MIN)

<u>Field Goal Blocked</u> By Browns: Joe Haden (11/30/14 at BUF) By Opponent: Daniel Sorensen (12/27/15 at KC)

Field Goal Blocked Returned for TD

By Browns: Leigh Bodden, 59 yards (11/13/05 at PIT) By Opponent: Will Hill III, 62 yards (11/30/15 vs. BAL)

Safety Scored

By Browns: Tank Carder blocked punt out of bounds in end zone (10/5/14 at TEN)

By Opponent: Intenional Grounding enforced in the end zone (10/15/17 at HOU)

100 Yards Rushing

By Browns: Isaiah Crowell, 121 yards (12/10/17 vs. GB) **By Opponent:** Joe Mixon, 114 yards (11/26/17 at CIN)

100 Yards Rushing in a Half

By Browns: Isaiah Crowell, 115 yards in first half (9/18/16 vs. BAL) **By Opponent:** Jeremy Hill, 111 yards in second half (10/23/16 at CIN)

200 Yards Rushing

By Browns: Jerome Harrison, 286 yards (12/20/09 at KC) **By Opponent:** Ahmad Bradshaw, 200 yards (10/7/12 at NYG)

Back-to-Back 100-Yard Rushing Games

By Browns: Trent Richardson, 122 yards (10/28/12 vs. SD), Trent Richardson, 105 yards (11/4/12 vs. BAL) **By Opponent:** Jeremy Hill, 111 yards (12/11/16 vs. CIN), LeSean McCoy, 153 yards (12/18/16 vs. BUF)

Two 100-yard Rushers in Same Game

By Browns: Leroy Kelly (113) & Ernie Green (103) (10/8/66 vs. PIT) By Opponent: Arian Foster (124) & Ben Tate (115) (11/6/11 at HOU)

Two Rushing Touchdowns

By Browns: Isaiah Crowell (12/13/15 vs. SF) By Opponent: Jordan Howard (12/24/17 at CHI)

Three Rushing Touchdowns

By Browns: Peyton Hillis (11/28/10 vs. CAR) By Opponent: Adrian Peterson (9/13/09 vs. MIN)

Four Rushing Touchdowns

By Browns: Jamal Lewis (11/4/07 vs. SEA) By Opponent: None

Successful Onside Kick

By Browns: October 16, 2016 (at TEN) By Opponent: December 8, 2013 (at NE)

OT Game Won

By Browns: Cleveland 33 at Baltimore 30 (10/11/15) **By Opponent:** Green Bay 27 vs. Cleveland 21 (12/10/17)

300 Yards Passing

By Browns: DeShone Kizer, 314 yards (16-30, 2 TD, INT) (12/31/17 at PIT) **By Opponent:** Philip Rivers, 344 yards (31-43, 1 TD) (12/3/17 at LAC)

Back-to-Back 300-Yard Passing Games

By Browns: Josh McCown, 457 yards (36-51, 2 TD) (10/11/15 at BAL), Josh McCown, 356 yards (32-41, 2 TD) (10/4/15 at SD) **By Opponent:** Ryan Tannehill, 319 yards (25-39, 3 TD, 2 INT (9/25/16 at MIA), Joe Flacco, 302 yards (25-45, 2 TD, 2 INT) (9/18/16 vs. BAL)

400 Yards Passing

By Browns: Josh McCown, 457 yards (36-51, 2 TD) (10/11/15 at BAL) **By Opponent:** Tom Brady, 406 yards (28-40, 3 TD) (10/9/16 vs. NE)

Three Touchdown Passes

By Browns: DeShone Kizer (12/10/17 vs. GB) **By Opponent:** Brett Hundley (12/10/17 vs. GB)



Four Touchdown Passes By Browns: Brady Quinn (11/22/09 at DET) By Opponent: Andy Dalton (10/1/17 vs. CIN)

Five Touchdown Passes

By Browns: Derek Anderson (9/16/07 vs. CIN) By Opponent: Matthew Stafford (11/22/09 at DET)

<u>Six Touchdown Passes</u> By Browns: None By Opponent: Carson Palmer (9/16/07 vs. CIN)

<u>100 Yards Receiving</u>

By Browns: Josh Gordon, 115 yards (12/31/17 at PIT) **By Opponent:** JuJu Smith-Schuster, 143 yards (12/31/17 at PIT)

100 Yards Receiving in a Half

By Browns: Terrelle Pryor Sr., 101 yards in first half (10/30/16 vs. NYJ) **By Opponent:** JuJu Smith-Schuster, 127 yards in first half (12/31/17 at PIT)

Two 100-Yard Receivers in Same Game

By Browns: Josh Gordon (151) & Jordan Cameron (121) (12/8/13 at NE) By Opponent: Rob Gronkowski (109) & Chris Hogan (114 (10/9/16 vs. NE)

Back-to-Back 100-Yard Receiving Games

By Browns: Terrelle Pryor Sr., 144 yards (9/25/16 at MIA), Corey Coleman, 104 yards (9/18/16 vs. BAL) **By Opponent:** A.J. Green, 169 yards (10/23/16 at CIN), Kendall Wright, 133 yards (10/16/16 at TEN)

200 Yards Receiving

By Browns: Josh Gordon, 261 yards (12/1/13 vs. JAX) **By Opponent:** Terrell Owens, 222 yards (10/3/10 vs. CIN)

Two Receiving Touchdowns

By Browns: Rashard Higgins (12/31/17 at PIT) **By Opponent:** Tyler Kroft (10/1/17 vs. CIN)

Three Receiving Touchdowns

By Browns: Jordan Cameron (9/22/13 at MIN) **By Opponent:** Martellus Bennett (10/9/16 vs. NE)

500 Yards Total Offense

By Browns: 505 yards (10/11/15 at BAL) **By Opponent:** 559 yards (10/23/16 at CIN)

<u>Two Sacks</u>

By Browns: Emmanuel Ogbah (11/12/17 at DET) By Opponent: Tyson Alualu (12/31/17 at PIT)

<u>Three Sacks</u>

By Browns: Paul Kruger (10/26/14 vs. OAK) **By Opponent:** Jason Pierre-Paul (11/27/16 vs. NYG)

Four Sacks

By Browns: Andra Davis (11/9/03 at KC) **By Opponent:** Elvis Dumervil (9/20/09 at DEN) Four Field Goals By Browns: Travis Coons (1/3/16 vs. PIT) By Opponent: Travis Coons (12/3/17 at LAC)

<u>Five Field Goals</u> By Browns: Phil Dawson (11/4/12 vs. BAL) By Opponent: Kris Brown (11/11/01 vs. PIT)

<u>Six Field Goals</u> By Browns: Phil Dawson (11/5/06 at SD) By Opponent: None



PRESEASON GAME 1



BROWNS 20 GIANTS 10



Aug. 9, 2018 Metlife Stadium, East Rutherford, N.J.

The Cleveland Browns defeated the New York Giants, 20-10, in their first preseason game of 2018. New York struck first in the game's opening possession with a 42-yard field goal by K Aldrick Rosas. The Browns answered as QB Tyrod Taylor led the Browns on a four-play, 66-yard drive, capped by a 46-yard touchdown pass to TE David Njoku. Later in the contest, Browns QB Baker Mayfield orchestrated a 14-play, 72-yard touchdown drive that ended with Njoku's second receiving score of the day. Down 13-3 to open the second half, the Giants converted a forced fumble on Browns punt return in the third quarter into a five-yard rushing touchdown from RB Jalen Simmons. Mayfield answered in the fourth quarter, connecting with WR Antonio Callaway on a 54-yard touchdown to extend Cleveland's lead by 10 points and solidify the victory.

TEAM	1	<u>2</u>	<u>3</u>	<u>4</u>	E
Cleveland	7	6	0	7	20
New York	3	0	7	0	10

SCORING SUMMARY

Team	Q	Time	<u>Play</u>
Giants	1	11:23	A.Rosas 42 yd. Field Goal (8-64, 3:37)
Browns	1	2:55	D.Njoku 36 yd. pass from T.Taylor (Z.Gonzalez kick) (4:66, 1:06)
Browns	2	6:43	D.Njoku 36 yd. pass from B.Mayfield (pass failed) (14-72, 7:26)
Giants	З	10:25	J.Simmons 5 yd. run (M.Koehn kick) (3-14, 1:05)
Browns	4	13:37	A.Callaway 54 yd. pass from B.Mayfield (R.Martin kick) (4-78, 2:07)

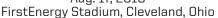
TEAM STATISTICS	<u>CLE</u>	<u>NYG</u>
FIRST DOWNS:	15	19
TIME OF POSSESSION:	31:45	28:15
TOTAL NET YARDS: (RU/PA):	372 (50/322)	310 (134/176)
SACKS/YARDS:	2-17	1-11
PUNTS/AVERAGE:	10-42.4	10-44.2
PENALTIES/YARDS:	13-141	4-33
PENALTIES/YARDS:	13-141	4-33
FUMBLES/LOST:	1/1	0/0

INDIVIDUAL STATISTICS

PASSING: CLE: B.Mayfield 11-20-212 (2 TD), T.Taylor 5-5-99 (TD), B.Roback 2-4-22;
NYG: D.Webb 9-20-70, A.Tanney 3-7-49, K.Lauletta 6-9-48, E.Manning 4-7-26.
RUSHING: CLE: B.Mayfield 3-13, M.Dayes 3-13, N.Chubb 15-11, D.Hilliard 8-9,
D.Johnson 1-3, T.Taylor 1-2, B.Roback 1-0, C.Hyde 1-(-1); NYG: S.Barkley 5-43,
R.Martin 5-39, J.Simmons 7-38 (TD), D.Webb 1-6, W.Gallman 3-5, J.Stewart 2-3.
RECEIVING: CLE: A.Callaway 3-87 (TD), R.Higgins 4-66, D.Njoku 2-46 (2 TD),
J.Landry 2-36, D.Cajuste 2-27, D.Scott 2-24, C.Board 1-21, D.Ratley 1-14, N.Chubb
1-12; NYG: M.Bundy 2-46, W.Gallman 4-33, R.Lewis 2-25, R.Shepard 2-24, H.Sharp
2-16, R.Martin 2-11, S.Shepard 2-9, J.Stewart 1-8, J.Simmons 1-6, J.Adams 2-6,
S.Simonson 1-5, S.Smith, 1-4.

BILLS 19 BROWNS 17 Aug. 17, 2018

PRESEASON GAME 2





The Cleveland Browns fell to the Buffalo Bills, 19-17, in their first home preseason game of 2018. The Browns opened the scoring by executing a nine-play, 70-yard touchdown drive, capped by a four-yard rushing score from RB Carlos Hyde. After the Browns defense held Buffalo to four consecutive three-and-outs to start the game, Bills QB Josh Allen started the second quarter with a 15-play, 80-yard touchdown drive that ended with a two-yard touchdown throw to WR Rod Streator. Buffalo regained possession and K Steven Hauschka connected on a 33-yard field goal before the halftime whistle, giving the Bills a 10-7 lead at intermission. Buffalo produced another scoring drive in the third quarter, as Hauschka put a 53-yard boot through the uprights. Browns QB Baker Mayfield led Cleveland on an 11-play, 51-yard drive later in the game within three points, 13-10. In the fourth quarter, RB Nick Chubb punched the ball in the end zone from one yard out to cap a 65-yard Cleveland scoring drive, as Cleveland regained the lead. However, Buffalo answered as QB Nathan Peterman found TE Nick O'Leary

<u>TEAM</u> Buffalo Cleveland		<u>1</u> 0 7	2 10 0	<u>3</u> 3	<u>4</u> 6 7	<u>F</u> 19 17
SCORING	SUN	MARY				
Team	Q	Time	<u>Play</u>			
Browns	1	9:10	C.Hyde 3 yd. run (Z.Go	onzalez kick) (9	-70, 4:26)	
Bills	2	3:55	R.Streator 2 yd. pass (15-80, 7:52)	from J.Allen (S	.Hauschka kick)	
Bills	2	0:03	S.Hauschka 33 yd. Fi	eld Goal (8-26, 1	1:37)	
Bills	З	10:51	S.Hauschka 53 vd. Fi	eld Goal (6-21, 3	3:00)	
Browns	З	2:16	R.Martin 31 vd. Field	Goal (11-51, 5:4)	0)	
Browns	4	12:33	N.Chubb 1 vd. run (Z.C	Gonzalez kick (S	-65. 2:59)	
Bills	4	9:02	N.O'Leary 35 yd pass (7-75, 3:31)		, .	L)

for a 35-yard touchdown for a 19-17 final score.

TEAM STATISTICS	BUF	<u>CLE</u>
FIRST DOWNS:	16	17
TIME OF POSSESSION:	32:51	27:09
TOTAL NET YARDS: (RU/PA):	285 (113/172)	247 (164/83)
SACKS/YARDS:	2-14	3-13
PUNTS/AVERAGE:	6-46.8	8-42.6
PENALTIES/YARDS:	9-63	7-70
PENALTIES/YARDS:	9-63	7-70
FUMBLES/LOST:	1/0	0/0

INDIVIDUAL STATISTICS

PASSING: CLE: B.Mayfield 7-13-75, T.Taylor 4-7-22, D.Stanton 0-4-0; BUF: J.Allen 9-13-60 (TD), N.Peterman 8-10-113 (TD), A.McCarron 4-6-12.

RUSHING: CLE: C.Hyde 9-64 (TD), N.Chubb 11-53 (TD), D.Johnson 4-27, B.Mayfield 4-9, T.Taylor 1-5, M.Dayes 2-3, A.Callaway 1-3; **BUF**: M.Murphy 4-39, K.Ford 9-23, J.Allen 3-18, L.McCoy 4-11, T.Cadet 5-8, C.Ivory 2-6, A.McCarron 1-6, N.Peterman 5-2.

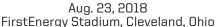
RECEIVING: CLE: D.Scott 2-31, R.Higgins 2-20, D.Ratley 2-18, N.Chubb 2-0, D.Cajuste 1-26, D.Fells 1-7, C.Hyde 1-(-5); BUF: N.O'Leary 4-70 (TD), K.Lee 3-24, A.Proehl 2-26, R.Streater 2-10 (TD), R.McCloud 1-12, L.Thomas 1-9, K.Benjamin 1-8, A.Holmes 1-7, C.Coleman 1-7, Z.Jones 1-5, C.Philips 1-5, T.Cadet 1-3, L.McCoy 1-(-1).



PRESEASON GAME 3



EAGLES O **BROWNS 5**





The reigning Super Bowl champion Philadelphia Eagles weren't able to score on the Cleveland Browns' starting defense, as the Browns won a 5-0 shutout. Cleveland forced two fumbles and intercepted QB Nick Foles twice in the first half. The unit also posted seven sacks on the night. On the Eagles' second possession of the game, backed up in their own territory, DL Myles Garrett capitalized on Foles losing his footing and secured a sack in the end zone for a safety, giving the Browns a 2-0 lead. Later in the first quarter, rookie LB Genard Avery forced a fumble, recovered by DL Emmanuel Ogbah. The Browns offense set up a 54-yard field goal for K Zane Gonzalez on the ensuing drive, resulting in three more points and the eventual final score, 5-0.

TEAM	1	<u>2</u>	<u>3</u>	<u>4</u>	E
Philadelphia	0	0	0	0	0
Cleveland	2	3	0	0	5

SCORING SUMMARY

Team	Q	Time	<u>Play</u>
Browns	1	5:19	N.Foles sacked in end zone by M.Garrett for a safety
Browns	2	14:52	Z.Gonzalez 54 yd. Field Goal (4-[-1], 1:16)

TEAM STATISTICS	<u>PHI</u>	<u>CLE</u>
FIRST DOWNS:	18	17
TIME OF POSSESSION:	29:01	30:59
TOTAL NET YARDS: (RU/PA):	263 (101/162)	258 (138/120)
SACKS/YARDS:	4-28	7-37
PUNTS/AVERAGE:	4-48.3	7-43.1
PENALTIES/YARDS:	9-63	7-70
ELIMPL ES/LOST.	2/2	20
FUMBLES/LOST:	2/2	2/0

INDIVIDUAL STATISTICS

PASSING: CLE: T.Taylor 11-16-65, B.Mayfield 8-12-76, D.Stanton 1-3-7; PHI: N.Sudfeld 11-21-72, N.Foles 13-17-127.

RUSHING: CLE: N.Chubb 12-48, C.Hyde 7-45, D.Hilliard 4-19, D.Johnson 3-13, B.Mayfield 3-10, T.Taylor 2-5, M.Dayes 1-0; PHI: W.Smallwood 12-53, J.Adams 4-33, M.Jones 3-12, N.Sudfeld,

RECEIVING: CLE: C.Board 4-33, D.Njoku 4-25, J.Landry 3-23, R.Higgins 2-27, D.Willies 2-26, D.Ratley 2-15, J.Janis 1-5, D.Fells 1-(-1), C.Hvde 1-(-5); PHI: M.Jones 6-30, D.Carter 4-73, Z.Ertz 4-26, S.Gibson 2-28, D.Goedert 2-26, W.Smallwood 2-14, J.Adams 2-(-1), M.Wallace 1-3, G.Ward 1-0.

BROWNS 35 LIONS 17 Aug. 30, 2018 Ford Field, Detroit, Mich.

PRESEASON GAME 4



The Cleveland Browns defeated the Detroit Lions, 35-17, to finish their preseason slate 3-1. On the game's opening drive, OB Baker Mayfield led the Browns on a nine-play, 80-yard drive, capped by a three-yard rushing touchdown from RB Nick Chubb. After forcing a Detroit three-and-out, K Zane Gonzalez followed with a 39vard field goal. In the second guarter, RB Matthew Dayes broke a 42-yard run up the middle for a touchdown, while DL Nate Orchard returned an interception 36 vards for six more points. RB Dontrell Hilliard punched the ball into the end zone on the Browns' two-point conversion attempt or 25-0 lead at the half. The Lions got on the board for the first time with a field goal on their first possession of the second half, but Gonzalez answered with a 45-yard field goal of his own. In the fourth quarter, Browns QB Brogan Roback found WR Blake Jackson for a 22vard touchdown. Cleveland's offense collected 424 total vards on the evening, while the Browns defense's first-half shutout marked six consecutive quarters

TEAM	1	2	<u>3</u>	<u>4</u>	<u>F</u>
Cleveland	10	15	3	7	35
Detroit	0	0	3	14	17

CORING	SU	MMARY	
Team	0	Time	Plav

of the unit not allowing a point.

<u>u</u>	TIME	<u>Flay</u>
1	10:09	N.Chubb 3 yd. run (Z.Gonzalez kick) (9-80, 4:51)
1	5:42	Z.Gonzalez 39 yd. Field Goal (7-59, 2:45)
2	12:50	M.Dayes 42 yd. run (Z.Gonzalez kick) (8-69, 4:18)
2	0:28	N.Orchard 64 yd. interception return (D.Hilliard run)
З	13:06	R.Santoso 46 yd. Field Goal (4-[-4], 0:55)
З	3:30	Z.Gonzalez 45 yd. Field Goal (4-28, 2:28)
4	12:14	D.Washington 1 yd. run (R.Santoso kick) (7-73, 3:05)
4	6:55	B.Jackson 22 yd pass from B.Roback (Z.Gonzalez kick) (9-90, 5:19)
4	3:08	C.Lacy 4 yd. pass from J.Rudock (R.Santoso kick) (8-75, 3:47)
	1 1 2 2 3 4 4	1 5:42 2 12:50 2 0:28 3 13:06 3 3:30 4 12:14 4 6:55

TEAM STATISTICS	CLE	DET
FIRST DOWNS:	22	15
TIME OF POSSESSION:	33:29	26:31
TOTAL NET YARDS: (RU/PA):	424 (163/261)	253 (83/170)
SACKS/YARDS:	1-6	1-7
PUNTS/AVERAGE:	6-39.5	8-45.6
PENALTIES/YARDS:	14-134	7-53
FUMBLES/LOST:	2/1	0/0

INDIVIDUAL STATISTICS

PASSING: CLE: B.Mayfield 9-16-138, B.Roback 7-14-130 (TD); DET: J.Rudock 14-24-112 (TD), M.Cassel 4-11-64.

RUSHING: CLE: M.Dayes 8-77 (TD), D.Hilliard 18-54, N.Chubb 5-30 (TD), B.Mayfield 1-2; DET: D.Washington 20-67 (TD), J.Rudock 2-17, Z.Zenner 1-(-1).

RECEIVING: CLE: D.Cajuste 2-48, J.Janis 2-42, M.Dayes 2-34, D.Scott 2-31, D.Hilliard 2-28, D.Willies 2-16, B.Jackson 1-22 (TD), D.Ratley 1-21, S.Baggett 1-19, O.Charles 1-7; DET: D.Washington 6-43, D.Ford 3-49, J.Billingsley 3-21, M.Lucas 2-12, T.Redding 1-38, H.Valles 1-5, C.Lacy 1-4 (TD), B.Powell 1-4.

2017 STATISTICS

TD

TD

TD

в

TD

50+ 2/3 2/ 3 2/4

TD

	6								Rushing I.Crowell		No 20		Yds 853	Ανς 4.1
9/10/2017	L	18-2	21		Pittehu	rgh Stee	lore		D.Kizer			77	419	4. 5.4
9/10/2017 9/17/2017	L	10-2				more Ra			D.Johnson			32	348	4.2
												0		4.4 7.1
9/24/2017	L	28-3				napolis			K.Hogan				71	
10/1/2017	L	7-3				ati Beng	yais		M.Dayes			5	13	2.6
10/8/2017	L	14-			New Yo				B.Treggs			1	6	6.0
10/15/2017	L	17- 3				ston Tex			R.Higgins			1	4	4.0
10/22/2017	L	9- 12	2		Tennes	see Tita	ins		D.Njoku			1	1	1.0
10/29/2017	L	16- 3	33		Minnes	ota Vikii	ngs		C.Kessler			1	-1	-1.0
11/12/2017	L	24-3	38		at Detro	oit Lions	;		Team		38	84	1714	4.5
11/19/2017	L	7- 19				nville Ja			Opponents		46	67	1566	3.4
11/26/2017	L	16-3				innati Be	•							
12/3/2017	L	10-				Angeles	0		Receiving		N		Yds	Avg
12/10/2017	L	21-2				Bay Pac		5.0	D.Johnson			'4	693	9.4
									S.DeValve		3	33	395	12.0
12/17/2017	L	10-2				ore Rave			D.Njoku		3	32	386	12.1
12/24/2017	L	3-20				ago Bea			I.Crowell		2	28	182	6.5
12/31/2017	L	24-2	28		at Pitts	burgh S	teelers	3	R.Louis			27	357	13.2
					Clev	eland	Oppo	onent	R.Higgins			27	312	11.6
Total First Dov	wns					290		315	C.Coleman			23	305	13.3
Rushing						97		95	J.Gordon			8	335	18.6
Passing						157		189	J.Gordon K.Britt					
Penalty						36		31				8	233	12.9
3rd Down: Mad	10/Δtt				7	3/216	0.	1/224	K.Williams			9	84	9.3
3rd Down: Mad 3rd Down Pct.	10/ A ll					3/216 33.8%		0.6%	S.Coates			6	70	11.7
	10/14						4		B.Treggs			5	79	15.8
4th Down: Mad	ie/Att					12/23	_	5/10	M.Dayes			4	29	7.3
4th Down Pct.						52.2%		0.0%	R.Telfer			3	36	12.0
Possession A	-				:	27:49		32:11	D.Vitale			3	19	6.3
Total Net Yard	ls					4942		5250	J.Leslie			1	26	26.0
Avg. Per Game	Э					308.9	3	328.1	K.Zeitler			1	-4	-4.0
Total Plays						1008		1026	M.Williams			0	0	
Avg. Per Play						4.9		5.1	Team		31		3537	11.3
Net Yards Rus	shina					1714		1566						
Avg. Per Game	-					107.1		97.9	Opponents		36	0	3881	10.8
Total Rushes	-					384		467	Interceptions		N	o.	Yds	Avg
	eine								J.McCourty			3	59	19.7
Net Yards Pas	-					3228		3684	D.Kindred			1	30	30.0
Avg. Per Game						201.8		230.3				1		
Sacked/Yards I	Lost				5	0/309		4/197	J.Schobert				8	8.0
Gross Yards						3537		3881	J.Peppers			1	0	0.0
Attempts/Comp	pletions	;			57	4/312	525	5/360	J.Collins			1	0	0.0
Completion Pc	t.				5	54.4%	6	8.6%	Team			7	97	13.9
Had Intercepte						28		7	Opponents		2	28	354	12.6
Punts/Average					82	2/46.7	83	/44.5	Dunting	No Yd	la 4		Not	тв
Net Punting A					5	40.3		39.9	Punting B Colquitt			vg	Net	
Penalties/Yard	-				11	0/924	10-	1/905	B.Colquitt	80 381		7.6	40.6	2 2
Fumbles/Ball						0/924 25/13	10	21/6	Z.Gonzalez			6.0	16.0	0
	LOSI								Team	82 382		6.7	40.3	2 2
Touchdowns						27		48	Opponents	83 369	5 4	4.5	39.9	8 2
Rushing						11		14	Bunt Boturn-		De4	FC	Vda	A
Passing						15		28	Punt Returns		Ret	FC	Yds	Ανο
Returns						1		6	J.Peppers		30	15		6.0
Score By Peri	ods		Q1	Q2	Q3	Q4	от	Pts	B.Treggs		5	3	24	4.8
Team			36	82		63	0	234	D.Johnson		3	1	17	5.7
Opponents			77	155		70	9	410	Team		38	19	221	5.8
	-	-							Opponents		45	13	482	10.
Scoring	TD	Ru	Pa	Rt	PAT	FG	2Pt	Pts						
Z.Gonzalez	0	0	0	0	25/26	15/20	0	70	Kickoff Returns	6	N		Yds	Avg
D.Johnson	7	4	3	0	0/0	0/0	0	42	M.Dayes			8	437	24.3
D.Kizer	5	5	0	0	0/0	0/0	0	30	J.Peppers		1	4	318	22.
D.Njoku	4	0	4	0	0/0	0/0	0	24	N.Orchard			2	17	8.9
I.Crowell	2	2	0	0	0/0	0/0	1	14	D.Vitale			1	18	18.0
	2	0	2	0	0/0	0/0	0	12	Team			5	790	22.0
	2	0	2	0		0/0	0	12	Opponents			20	471	23.6
K.Britt					0/0				opponents		4	.0	4/1	23.0
K.Britt C.Coleman	2	0	2	0	0/0	0/0	0	12	Field Goals	1-1	9 2	20-29	30-	39 4
K.Britt C.Coleman R.Higgins		0	1	0	0/0	0/0	0	6	Z.Gonzalez	0/		5/5		/ 6
K.Britt C.Coleman R.Higgins S.DeValve	1		0	1	0/0	0/0	0	6	Team	0/		5/ 5		/6
K.Britt C.Coleman R.Higgins S.DeValve	1 1	0	0	•										
K.Britt C.Coleman R.Higgins S.DeValve J.McCourty		0 0	1	0	0/0	0/0	0	6						10 44
K.Britt C.Coleman R.Higgins S.DeValve J.McCourty J.Gordon	1					0/0 15/20	0 1	6 234	Opponents	0/		6/6		/8 10
K.Britt C.Coleman R.Higgins S.DeValve J.McCourty J.Gordon Team Opponents	1 1	0	1	0	0/0					0/	0	6/ 6	7	

C.Brantley 2.0, L.Ogunjobi 1.0, J.Currie 1.0, J.Collins 1.0, J.Taylor

0.5 Team: 34.0, Opponents: 50.0

T.Coley 1, E.Ogbah 1, M.Garrett 1, C.Brantley 1 Total: 6

Passing	Att	Cmp	Yds	Cmp%	Yds/Att	TD	TD%	Int	Int%	Long	Sack	Lost	Rating
D.Kizer	476	255	2894	53.6%	6.1	11	2.3%	22	4.6%	56t	38/	226	60.5
K.Hogan	75	46	517	61.3%	6.9	4	5.3%	5	6.7%	49	6/	35	71.9
C.Kessler	23	11	126	47.8%	5.5	0	0.0%	1	4.3%	31	6/	48	46.7
Team	574	312	3537	54.4%	6.2	15	2.6%	28	4.9%	56t	50/	309	61.5
Opponents	525	360	3881	68.6%	7.4	28	5.3%	7	1.3%	61t	34/	197	102.3

2017 DEFENSIVE STATISTICS

	TACK	LES				INTE	RCEPTI	ONS			FUM	BLES	
Player	Total	Solo	Asst	Sk	Yds	No	Yds	Lg	TD	PD	FF	FR	Yds
Joe Schobert	142	86	56	З	18	1	8	8	0	З	З	0	0
Christian Kirksey	138	85	53	3.5	13.5	0	0	0	0	5	2	1	0
James Burgess Jr.	71	44	27	4	23	0	0	0	0	З	1	0	0
Jason McCourty	65	54	11	0	0	З	59	56	1	14	2	Ο	0
Jamar Taylor	62	48	14	0.5	3.5	0	0	0	0	10	1	0	0
Jabrill Peppers	57	44	13	0	0	1	0	0	0	З	0	0	0
Derrick Kindred	55	42	13	0	0	1	30	30	0	6	0	Ο	0
Trevon Coley	41	24	17	2	13	0	0	0	0	2	0	1	7
Briean Boddy-Calhou	ın 36	27	9	0	0	0	0	0	0	6	0	0	0
Danny Shelton	34	20	14	0	0	0	0	0	0	1	0	0	0
Larry Ogunjobi	32	17	15	1	7	0	0	0	0	0	0	0	0
Jamie Collins Sr.	31	21	10	1	7	1	0	0	0	З	1	0	0
Carl Nassib	31	19	12	З	14	0	0	0	0	5	0	0	0
Myles Garrett	31	19	12	7	44	0	0	0	0	1	1	1	0
Emmanuel Ogbah	29	18	11	4	18	0	0	0	0	6	2	1	0
Nate Orchard	25	14	11	2	16	0	0	0	0	0	1	1	0
Caleb Brantley	18	12	6	2	13	0	0	0	0	0	0	1	0
Mike Jordan	17	13	4	0	0	0	0	0	0	З	0	0	0
Ibraheim Campbell	15	12	З	0	0	0	0	0	Ο	1	0	1	0
Jamie Meder	13	8	5	0	0	0	0	0	Ο	0	0	Ο	0
Kai Nacua	13	11	2	0	0	0	0	0	Ο	0	0	Ο	0
Justin Currie	6	5	1	1	7	0	0	0	0	0	0	Ο	0
Tyrone Holmes	2	0	2	0	0	0	0	0	0	0	0	Ο	0
Lavar Edwards	2	0	2	0	0	0	0	0	0	0	0	Ο	0
T.Y. McGill	1	1	0	0	0	0	0	0	0	0	0	Ο	0
<u>C.J. Smith</u>	1	1	0	0	0	0	0	0	0	0	0	0	0
Totals	968	645	323	34	197	7	97	30	1	72	14	7	7

2017 SPECIAL TEAMS STATISTICS*

	TACKLES										
Player	Total	Solo	Asst	FF	FR	Blk					
Dan Vitale	9	8	1	0	0	0					
Matthew Dayes	8	7	1	0	0	0					
B.J. Bello	7	5	2	0	0	0					
Mike Jordan	6	4	2	0	0	0					
James Burgess Jr.	6	З	З	0	0	0					
Josh Keyes	6	З	З	0	0	0					
Derron Smith	5	5	0	0	0	0					
Ricardo Louis	5	4	1	0	0	0					
Briean Boddy-Calhour	า 4	З	1	0	0	0					
Charley Hughlett	4	З	1	0	0	0					
Seth DeValve	4	З	1	0	0	0					
Sammie Coates	4	4	0	0	0	0					
Deon King	З	2	1	0	0	0					
Ibraheim Campbell	2	1	1	0	0	0					
Joe Schobert	2	2	0	0	0	0					
Derrick Kindred	2	1	1	0	0	0					
Kai Nacua	2	1	1	0	0	0					
Dominique Alexander	1	0	1	0	0	0					
Justin Currie	1	1	0	0	0	0					
<u>Tyrone Holmes</u>	1	1	0	0	0	0					
Totals	82	61	21	0	0	0					
*Based on review of c	oache	s' film									

2017 MISCELLANEOUS STATISTICS

Player	Tkl	FF	FR
Rashard Higgins	6	0	0
Joel Bitonio	5	0	0
Isaiah Crowell	4	0	1
Shone Coleman	2	0	0
Duke Johnson Jr.	2	0	2
JC Tretter	2	0	1
Kasen Williams	1	0	0
Sammie Coates	1	0	0
Kenny Britt	1	0	0
Kevin Zeitler	1	0	0
Corey Coleman	1	0	0
David Njoku	1	0	0
<u>DeShone Kizer</u>	0	0	2
Totals	27	0	6

2017 DEFENSIVE SCORING

		Int	Fum	
<u>Player</u>	TD	Ret	Ret	Saf
Jason McCourty	1	1	0	0
Totals	1	1	0	0
<u>Defensive scores (1):</u>				

J. McCourty 56-yd. interception return, 10/15 at Hou.

DOWNS NON CON. RUBHING RUBHING <th< th=""><th></th><th></th><th></th><th></th><th></th><th></th><th></th><th>2017</th><th>2017 BROWN</th><th>NNS (</th><th>BAM</th><th>Е-ВҮ.</th><th>-GAM</th><th>S GAME-BY-GAME OFFENSIVE STATISTICS</th><th>ENSI</th><th>ΥE ΥΕ</th><th>STA</th><th>TIST</th><th>ICS</th><th></th><th></th><th></th><th></th><th></th><th></th><th></th><th></th><th></th></th<>								2017	2017 BROWN	NNS (BAM	Е-В Ү.	-GAM	S GAME-BY-GAME OFFENSIVE STATISTICS	ENSI	ΥE ΥΕ	STA	TIST	ICS									
I Res Fer. 3rd 4th Net Yete. Pare Net Are Net Net Net N		1ST	DOW	NS		DOWN CC	NV.		RI	DNIHSU		-	PASS						TDs		FGs		۳U	₽	EN	PUNTS	ΠS	
20 3 12 5 3-12 22 237 62 57 26 23 180 7-42 22 30 20 1 1 1 1 1 1 1 1 1 1 1 1 1 1 1 1 1 1 1 1 1 1 1 1 1 1 1 1 1 1 1 1 1 1 1 1 1 1 1 1 1 1 1 1 1 1 1 1 1 1 1 1 1 1 1 1 1 1 1 1 1 1 1 1 1 1 1 1 1 1 1 1 1 1 1 1 1 1 1 1 1 1 1 1 1 1 1 1 1 1		ы	2	Pass		<u>3rd</u>	<u>4th</u>	-	Plays	Net	Att.	Avg.						-	2	P Re	-		-			<u>ls. No.</u>	. <u>Avg</u> .	. POSS.
20 6 12 2 2-12 1-2 386 66 93 21 4.4 293 3.7 300 42 2 1 1 2 1 1 2 1 1 2 1 1 2 1 1 2 1 1 2 1 1 2 1 1 2 1 1 1 2 1 1 1 2 1 1 2 1 1 1 1 1 1 2 2 1 1 1 2 2 1 1 2 2 1 1 1 1 1 1 1 1 1 1 1 1 1 1 1 1 1 1 1 1 1 1 1 1 1 1 1 1 1 1 1 1 1 1 1 1 1 1	10)	20	ი	12	5	3-12	2-2	237	62	57	25	2.3	180				1	-	-	1 0	-	-	-			1 6	40.3	3 31:10
25 7 13 5 5-13 0-0 346 69 111 21 5.3 3.7 1.7 242 47 22 2 0 0 1 0 1 0 1 0 1 1 0 0 1 1 0 1 1 0 1 1 0 1 1 0 1 1 0 1 1 0 1 1 0 1 1 1 1 1 1 1 1 1 1 1 1 1 1 1 1 1 1 1 1 1 1 1 1 1 1 1 1 1 1 1 1 1 1 1 1 1 1 1 1 1 1 1 1 1 1 1 1 1 1 1 1 1 1 1 1 <th>17)</th> <td>20</td> <td>9</td> <td>12</td> <td>2</td> <td>2-12</td> <td>1-2</td> <td>386</td> <td>66</td> <td>93</td> <td>21</td> <td>4.4</td> <td>293</td> <td></td> <td></td> <td></td> <td>0</td> <td>4</td> <td>0</td> <td>1</td> <td>-</td> <td>-</td> <td>7</td> <td>-</td> <td></td> <td>65 4</td> <td>52.3</td> <td>3 26:36</td>	17)	20	9	12	2	2-12	1-2	386	66	93	21	4.4	293				0	4	0	1	-	-	7	-		65 4	52.3	3 26:36
	24)	25	7	13	5	5-13	0-0	346	69	111	21	5.3	235						2		0	0	-			13 7	49.6	3 26:33
22 9 4 6-14 1-2 419 70 140 33 4.2 279 1-2 281 36 24 2 2 0 2 0 2 2 1 1 1 1 1 1 1 1 1 1 1 1 1 1 1 1 1 1 1 1 1 1 1 1 1 1 1 1 1 1 1 1 1 1 1 1 1 1 1 1 1 1 1 1 1 1 1 1 1 1 1 1 1 1 1 1 1 1 1 1 1 1 1 1 1 1 1 1 1 1 1 1 1 1 1 1 1 1 1 1 1 1 1 1	0/1)	16	ი	6	4	5-16	1-2	215	61	45	17	2.6	170	2-13				-	-		0	-	-			28 6	49.2	24:58
	(8/0	22	6	6	4	6-14	1-2	419	70	140	33	4.2	279						0		0	2	2	-		0 2	26.5	34:26
2) 19 2 15 2 3-13 1-2 284 67 66 26 2.17 235 39 22 0 0 0 3 0 0 12 2 5 1 16 5 9 2 4-13 0-1 276 59 115 22 5.2 161 3-18 179 34 18 0 0 1 2 2 5 5 1 11 2 9 0 3-13 0-1 184 55 50 18 2.45 179 34 5 1 1 2 1 1 1 1 1 2 1 1 1 1 1 1 1 1 1 1 1 1 1 2 2 2 2 2 2 2 2 1 1 1 1 1 1 1 1 1 <th>0/15)</th> <td>16</td> <td>7</td> <td>7</td> <td>2</td> <td>3-14</td> <td>0-0</td> <td>247</td> <td>63</td> <td>134</td> <td>22</td> <td>6.1</td> <td>113</td> <td>4-27</td> <td></td> <td></td> <td>1</td> <td>ę</td> <td>0</td> <td>1</td> <td>-</td> <td>-</td> <td>-</td> <td></td> <td></td> <td>72 7</td> <td>51.1</td> <td>30:56</td>	0/15)	16	7	7	2	3-14	0-0	247	63	134	22	6.1	113	4-27			1	ę	0	1	-	-	-			72 7	51.1	30:56
	10/22)	19	2	15	2	3-13	1-2	284	67	66	26	2.5	218						0		З	ю	0			1 4	44.5	32:42
$ \begin{array}{cccccccccccccccccccccccccccccccccccc$	0/29)	16	5	6	2	4-13	0-1	276	59	115	22	5.2	161	3-18					2		-	2	2			74 6	46.5	5 22:08
$ \begin{array}{c ccccccccccccccccccccccccccccccccccc$	1/12)	26		6	ო	5-15	4-4	413	77	201	33	6.1	212				1	-	2	1 0	-	-	-	.		0 5	48.2	2 34:34
21 12 8 1 6-15 2-3 405 67 169 31 5.5 236 4-32 268 32 18 0 0 1 0 3 4 1 1 7 17 7 3 5-11 0-1 291 57 89 22 4.0 202 3-13 215 32 15 1 1 0 1 1 1 1 4 1 1 4 1 4 1 1 4 1 1 1 1 1 1 1 1 1 1 1 1 1 1 1 1 1 1 1 1 1 1 1 1 1 1 1 1 1 1 1 1 1 1 1 1 1 1 1 1 1 1 1 1 1 1 1 1	1/19)	1	7	6	0	3-13	0-1	184	55	50	18	2.8	134				6 1	2	0			0	5			0	47.0	23:05
$ \begin{array}{cccccccccccccccccccccccccccccccccccc$	/26)	21	12	œ	-	6-15	2-3	405	67	169	31	5.5	236						0	1 0	с	4	-	.		9 3	36.0	29:28
1 5 12 0 7-13 0-0 345 57 136 27 5.0 209 2-5 214 28 20 3 0 0 1 0 6 7) 15 5 8 2 5-14 0-1 266 58 130 19 6.8 136 2-10 146 37 20 0 1 1 2 2 6 6 12 4 8 0 4-13 0-1 253 57 75 20 3.8 178 1-4 182 36 18 0 7 1 2 2 6 6 6 6 6 8 178 1-4 182 36 18 0 7 1 2 1 1 2 1 1 2 1 1 2 1 1 2 1 1 2 1 1 2 1	2/3)	17	7	7	с	5-11	0-1	291	57	89	52	4.0	202				5 1	-	0	1	-	-	-	- -		4 3	39.0	25:03
7) 15 5 8 2 5-14 0-1 266 58 130 19 6.8 136 2-10 146 37 20 0 1 1 2 2 6 12 4 8 0 4-13 0-1 253 57 75 20 3.8 178 1-4 182 36 18 0 1 1 2 1 8 17 6 10 1 7-15 0-1 374 63 102 27 3.8 272 6-42 314 30 16 2 1 1 1 1 2 1 8 1 3 1 2 1 1 1 1 1 9 1 1 1 1 1 1 1 1 3 3 3 3 2 2 1 1 1 1 1 1 3 1 <	2/10)	17	5	12	0	7-13	0-0	345	57	136	27	5.0	209						0		0	0	-			45 4	52.3	3 28:38
12 4 8 0 4-13 0-1 253 57 75 20 3.8 178 1-4 182 36 18 0 2 0 0 1 1 2 1 8 17 6 10 1 7-15 0-1 374 63 102 27 3.8 272 6-42 314 30 16 2 1 1 2 1 1 1 1 9 290 97 157 36 73-2016 12-23 4.941 1,008 1,713 384 4.5 3.228 50-309 3.537 574 312 15 28 10 16 1 15 20 24 14 110	12/17)	15	5	8	2	5-14	0-1	266	58	130	19	6.8	136	2-10					-		-	-	2			35 5	43.2	23:12
17 6 10 1 7-15 0-1 374 63 102 27 3.8 272 6-42 314 30 16 2 1 1 2 0 1 1 1 1 9 20 97 157 36 73-2016 12-23 4.941 1.008 1.713 384 4.5 3.228 50-309 3.537 574 312 15 28 10 16 1 15 20 24 14 110	24)	12	4	œ	0	4-13	0-1	253	57	75	20	3.8	178	1-4					0		~	-	2	~		0 7	47.7	7 26:46
97 157 36 73-2016 12-23 4.941 1.008 1.713 384 4.5 3.228 50-309 3.537 574 312 15 28 10 16 1 15 20 24 14 110	(31)	17	9	10	-	7-15	0-1	374	63	102	27	3.8	272						-		-	-	-	~		7 5	41.0	30:55
		290		157	36	73-2016	12-23	4,941	1,008	1,713	384								10		15	20				24 82	2 46.7	7 27:49

Pittsburgh Steelers vs. Cleveland Browns | Regular Season Week 1, Game 1

2017 STATISTICS

	1ST	1ST DOWNS	NS		DOWN CONV.	.VNC		R	RUSHING			PASS						TDs		FGs	-	FUM	₫	PEN	PUN	STNU		
<u>OPP</u>	Η	۳I	Pass	Pen.	<u>3rd</u>	4th	Net Yds.	Plays	Net	<u>Att.</u>	Avg.	Net S	Skd-Yds.	Gross	v V	£	<u>I</u>	<u>د</u> ا	P Ret.	ا⊇ انډ	٩	No. L	Lost N	<u>No. Yo</u>	Yds. No.	<u>o. Avg.</u>	1. POSS.	SS.
vs. PIT (9/10)	16	-	13	2	5-13	0-0	290	54	35	17	2.1	255	1-8	263	36 24	t 3	-	0	2	0	0	-	0	13 14	144 6	45.8	8 28:50	50
at BAL (9/17)	24	7	16	-	4-11	0-0	337	68	136	32	4.3	201	2-16	217	34 25	3	-	~	2 0	-	2	-	-	7 4	45 5	47	33:24	24
at IND (9/24)	16	9	7	с	8-17	0-0	335	63	92	36	2.6	243	3-16	259	24 17	-	0	4	3 0	-	-	-	-	11 9	99 7	45.7	7 33:27	27
vs. CIN (10/1)	25	8	15	2	6-11	0-0	350	63	86	30	2.9	264	3-22	286	30 25	4	0	0	4	-	-	3	-	8	66 4	47.8	8 35:02	02
vs. NYJ (10/8)	14	-	12	-	4-12	0-0	212	51	34	18	1.9	178	3-16	194	30 23	3 2	-	0	2 0	-	~	-	0	9 8	80 6	51.3	3 25:34	34
at HOU (10/15)	18	4	12	2	5-13	0-0	340	63	123	33	3.7	217	1-8	225	29 17	7 3	-	0	3 1	-	-	0	0	4	44 7	50	29:04	04
vs. TEN (10/22)	16	5	∞	с	5-17	0-1	269	68	80	32	2.5	189	2-14	203	34 21	0	0	0	0 0	4	5	-	-	5 3	35 4	52.0	0 35:23	23
vs. MIN (10/29)	26	5	16	5	6-16	0-0	375	78	88	34	2.6	287	1-1	288	43 27	7 2	-	-	2 0	4	4	-	0	5 5	58 6	36.8	8 37:52	52
at DET (11/12)	16	7	6	0	5-11	0-0	345	49	104	19	5.5	241	4-8	249	26 17	7 3	~	~	3 1	-	~	0	0	7 8	81 4	44.0	0 25:26	26
vs. JAX (11/19)	15	7	8	0	6-20	1-1	284	76	139	4	3.2	145	2-9	154	30 17	-	0	0	1	2	ю	5	-	6 4	40 9	39.3	3 36:55	55
at CIN (11/26)	23	6	12	2	4-10	0-0	361	59	152	30	5.1	209	1-5	214	28 18	33	0	-	2 0	e	ю	0	0	4 3	35 2	35.5	5 30:32	32
at LAC (12/3)	23	4	19	0	8-15	1-1	429	69	94	25	3.8	335	1-9	344	43 31	-	0	0	1	4	5	7	0	5 6	62 2	36.5	5 34:57	57
vs. GB (12/10)	24	2	14	з	8-16	2-3	341	74	85	27	3.1	256	1-9	265	46 35	3	0	-	3 0	0	0	0	0	3 2	20 4	47.8	8 36:17	17
vs. BAL (12/17)	23	10	12	-	7-16	0-1	376	74	97	31	3.1	279	1-9	288	42 26	5	0	-	1	2	2	0	0	7 5	57 5	43.0		36:48
at CHI (12/24)	16	2	7	2	7-16	1-1	258	59	97	31	3.1	161	5-32	193	23 14	1 5.8	0	e	00	0	0	-	0	4 2	25 8	45.1	1 33:14	14
at PIT (12/31)	20	2	6	4	3-10	0-2	348	58	124	28	4.4	224	3-15	239	27 23	~	-	7	-	0	0	4	-	3	15 4	36.0	0 29:05	05
TOTAL	315	95	189	31	91-224	5-10	5,250	1,026	1,566	467	3.4	3,684	34-197	3,881 5	525 360	0 37	7	15 3	30 6	25	29	21	6	101 9(906 83	3 44.5	5 32:11	11

2017 BROWNS GAME-BY-GAME DEFENSIVE STATISTICS



2018 PRESEASON STATISTICS

TD

TD

TD

в

TD

50+

1/ 1

0/0

1/ 1

1/ 1

TD

20.1

40-49

1/ 1

0/0

1/ 1

2/ 3

Won 3, Lost 1	I								Rushing			No.	Yds	-	J Lon
a la la a i -									N.Chubb			45	140	3.1	
8/9/2018	W	20- 1				York Gi	ants		C.Hyde			17	108	6.4	
8/17/2018	L	17- 1	19		Buffalo				M.Dayes			14	93	6.6	
8/23/2018	W	5-0				lphia Ea	0		D.Hilliard			30	82	2.7	
8/30/2018	W	35- 1	17	á		it Lions			D.Johnson			8	43	5.4	
					Cleve	eland	Oppo	onent	B.Mayfield			11 4	34	3.	
Total First Do	owns					71		68	T.Taylor			4 1	12 3	3.0	
Rushing						28		27	A.Callaway B.Roback			1	0	3.0	
Passing						36		29						0.0	
Penalty						7		12	Team			131	515	3.9 4.4	
3rd Down: Ma						16/58		12/54	Opponents			99	431	4.4	+ 3
3rd Down Pct.					2	7.6%	2	2.2%	Receiving			No.	Yds	Avg	g Lon
4th Down: Ma						3/5		1/4	R.Higgins			8	113	14.1	1 2
4th Down Pct.						0.0%		5.0%	D.Scott			6	86	14.3	3 2
Possession A	-					30:51	2	29:10	D.Njoku			6	71	11.8	3 3
Total Net Yar						1301		1111	D.Ratley			6	68	11.3	3 2
Avg. Per Gam	e				3	325.3	2	277.8	D.Cajuste			5	101	20.2	2 4
Total Plays						253		259	J.Landry			5	59	11.8	3 3
Avg. Per Play						5.1		4.3	C.Board			5	54	10.8	3 2
Net Yards Ru	•					515		431	D.Willies			4	42	10.5	5 '
Avg. Per Gam	e				-	128.8		107.8	A.Callaway			3	87	29.0) 5
Total Rushes						131		99	J.Janis			3	47	15.7	7 3
Net Yards Pa	ssing					786		680	N.Chubb			3	12	4.0	
Avg. Per Gam	e				-	196.5		170.0	M.Dayes			2	34	17.0	
Sacked/Yards	Lost					8/60		13/73	D.Hilliard			2	28	14.0	
Gross Yards						846		753	D.Fells			2	6	3.0	
Attempts/Com	pletions	3			11	14/65	14	47/84	C.Hyde			2	-10	-5.0	
Completion Po	ct.				5	7.0%	5	7.1%	B.Jackson			1	22	22.0	
Had Intercepte	ed					1		3	S.Baggett			1	19	19.0	
Punts/Averag	je				31	/42.1	28	/45.8	O.Charles			1	7	7.0	
Net Punting	Avg.					36.5		40.8	Team			65	846	13.0	
Penalties/Yar	ds				35	5/350	24	4/193	Opponents			84	753	9.0	
Fumbles/Ball	Lost					5/2		3/2	••					0.0	
Touchdowns						9		5	Interceptions			No.	Yds	-	g Lor
Rushing						4		2	N.Orchard			1	64	64.0	
Passing						4		3	J.Collins			1	8	8.0	
Returns						1		0	B.Boddy-Calhou	IN		1	0	0.0)
Score By Per	riods		Q1	Q2	Q3	Q4	от	Pts	Team			3	72	24.0) 6
Team			26	24	6	21	0	77	Opponents			1	36	36.0) 3
Opponents			3	10	13	20	0	46	Punting	No	Yds	Avg	Net	тв	In
Scorina	TD	Ru	Ра	Rt	PAT	FG	2Pt	Pts	J.Vogel	16		42.9	36.4	1	8
Z.Gonzalez	0	0	0	0	6/6	3/3	0	15	B.Colquitt	15		41.2	36.5	2	5
D.Njoku	2	0	2	0	0/0	0/0	0	12	Team		1304	42.1	36.5	_	13
N.Chubb	2	2	0	0	0/0	0/0	0	12	Opponents		1281	45.8	40.8	1	5
B.Jackson	1	0	1	0	0/0	0/0	0	6	Opponenta	20	1201		40.0	•	5
	1	1	0	-			-	-	Punt Returns		Re	t FC	Yds	Avg	g Lor
M.Dayes A.Callaway	1	0	1	0	0/0 0/0	0/0 0/0	0 0	6 6	C.Board			91	62	6.9	9 1
C.Hyde	1	1	0	0	0/0	0/0	0	6	D.Scott		3	51	31	6.2	2 1
N.Orchard	1	0	0	1	0/0	0/0	0	6	A.Callaway			31	14	4.	7
R.Martin	0	0	0	0	1/1	1/1	0	4	J.Peppers			2 0	13	6.5	5
M.Garrett	0	0	0	0	0/0	0/0	0	4	J.McKinnon			1 0	0	0.0)
0.Garrett D.Hilliard									Team		2	03	120	6.0) ·
	0	0	0	0	0/0	0/0	1	2	Opponents		1	2 10	113	9.4	1 :
Team Opponente	9 5	4	4	1 0	7/7	4/4	1	77 46	Kiekoff Determine			No	V-I-	A	
Opponents		2	3		4/5	4/6	0	46	Kickoff Returns	>		No.	Yds	-	Lor
2-Pt. Convers									E.Berry			4	101	25.3	
Sacks: C.Smit	,				,			1.0,	J.Peppers			3	71	23.7	
B.Bello 1.0, D					,		· ·		D.Hilliard			3	69	23.0	
D.Kindred 1.0		ry 1.0,	J.Burg	gess 0.	5 lean	1: 13.0,			Team			10	241	24.1	
									Onnonante						

Opponents: 8.0

Fumbles Lost: J.McKinnon 1, C.Board 1 Total: 2

1-19

0/0

0/0

0/ 0

0/ 0

Opponent Fumble Recoveries: E.Ogbah 1, L.Ogunjobi 1 Total: 2

20-29

0/0

0/0

0/ 0

0/ 0

30-39

1/ 1

1/ 1

2/ 2

1/ 2

Passing	Att	Cmp	Yds	Cmp%	Yds/Att	TD	TD%	Int	Int%	Long	Sack	Lost	Rating
B.Mayfield	61	35	501	57.4%	8.2	2	3.3%	1	1.6%	54t	4/	29	88.2
T.Taylor	28	20	186	71.4%	6.6	1	3.6%	0	0.0%	36t	2/	18	101.2
B.Roback	18	9	152	50.0%	8.4	1	5.6%	0	0.0%	32	1/	7	97.4
D.Stanton	7	1	7	14.3%	1.0	0	0.0%	0	0.0%	7	1/	6	39.6
Team	114	65	846	57.0%	7.4	4	3.5%	1	0.9%	54t	8/	60	88.6
Opponents	147	84	753	57.1%	5.1	3	2.0%	3	2.0%	39	13/	73	69.3

Opponents

Field Goals

Z.Gonzalez

Opponents

R.Martin

Team

Pittsburgh Steelers vs. Cleveland Browns | Regular Season Week 1, Game 1

			2010					00					
	TACK					INTE	RCEPTI	ONS				BLES	
Player	Total	Solo	Asst	Sk	Yds	No	Yds	Lg	TD	PD	FF	FR	Yds
B.J. Bello	13	9	4	1	9	0	0	0	0	0	0	0	0
James Burgess Jr.	12	9	3	0.5	0	0	0	0	0	1	0	0	0
Simeon Thomas	10	8	2	0	0	0	0	0	0	0	0	0	0
Jermaine Grace	9	6	3	0	0	0	0	0	0	0	0	0	0
Mike Jordan	9	7	2	0	0	0	0	0	0	1	0	0	0
Jeremiah McKinnon	9	8	1	0	0	0	0	0	Ο	1	0	0	0
Justin Currie	9	5	4	1.5	6	0	0	0	0	0	1	0	0
Denzel Rice	9	8	1	0	0	0	0	0	0	З	0	0	0
Brady Sheldon	8	5	З	0	0	0	0	Ο	0	0	0	0	0
Derron Smith	8	7	1	0	0	0	0	0	0	0	0	0	0
Jamie Collins Sr.	7	2	5	0	0	1	8	0	0	1	0	0	0
T.J. Carrie	7	5	2	0	0	0	0	0	0	0	0	0	0
Carl Nassib	7	5	2	0	0	0	0	0	0	0	0	0	0
Denzel Ward	6	6	0	0	0	0	0	Ο	Ο	0	0	0	Ο
Jeremy Faulk	6	5	1	0	0	0	0	0	0	1	0	0	0
Elijah Čampbell	6	4	2	0	0	0	0	0	0	1	0	Ο	0
Mychal Kendricks	5	З	2	1	10	0	0	0	0	0	0	Ο	0
Zaycoven Henderson	5	5	0	0	0	0	0	0	0	0	0	0	0
Briean Boddy-Calhou		3	2	Ō	Ō	1	Ō	Ō	Ō	2	Ō	Ō	Ō
Christian Kirksey	5	2	3	Ō	Ō	Ō	Ō	Ō	Ō	Ō	Ō	Ō	Ō
Micah Hannemann	4	3	1	Ō	Ō	Ō	Ō	Ō	Ō	Ō	Ō	Ō	Ō
Derrick Kindred	4	3	ī	1	6	Ō	Ō	Ō	Ō	Ō	Ō	Ō	Ō
Terrance Mitchell	4	3	ī	Ō	Ō	Ō	Ō	Ō	Ō	1	1	Ō	Ō
Nate Orchard	4	2	ź	Õ	Õ	1	64	Õ	Ō	4	Ō	Ō	Õ
Chris Smith	4	4	Ō	2	9	Ō	0	Õ	Õ	Ō	Õ	Ō	Õ
Joe Schobert	4	4	Ō	Ō	Ö	Ō	Õ	Ō	Ō	Ō	Ō	Ō	Ō
Genard Avery	4	2	2	1	4	Ö	Ö	Ő	Ö	0	1	Ő	0
Jabrill Peppers	4	4	Ō	Ō	Ö	Ö	Ö	Ö	0 0	0	Ō	Ö	0
Myles Garrett	4	3	1	2	8	Ö	0	0	0	0	0	0	0
Christian Boutte	3	2	1	Ō	0	Ö	0	0	0	0	0	0	0
Larry Ogunjobi	3	2	1	1	7	0	0	0	0	0	0	1	0
Daniel Ekuale	3	3	Ŭ	1	8	0	0	0	0	1	0	Ď	0
Jamie Meder	3	2	1	Ď	0	0	0	0	0	Ō	0	0	0
Montrel Meander	3	1	2	0	0	0	0	0	0	1	0	0	0
Damarious Randall	2	2		0	0	0	0	Ω	Ω	Ū I	Ω	0	0
E.J. Gaines	2	1	1	0	0	0	0	0	0	1	0	0	0
Chad Thomas	2	2	1 O	0	U O	0	U O	0	U O	1 O	0	U O	0
	2	2	U O	1	0 6	0 0	U O	0	U O	1	0	U O	U O
Caleb Brantley		2	-	-	-	_	-			-	-		-
Tigie Sankoh	2		0	0	0	0	0	0	0	0	0	0	0
Emmanuel Ogbah	1	1	0	0	0	0	0	0	0	D	0	1	0
Lenny Jones	1	0	1	0	0	0	0	0	0	1	0	0	0
Marcell Frazier	0	0	0	0	0	0	0	0	0	1	0	0	0
Totals	218	160	58	13	73	3	72	0	0	22	3	2	0

2018 DEFENSIVE STATISTICS

2018 SPECIAL TEAMS STATISTICS

	TACKL	ES				
Player	Total	Solo	Asst	FF	FR	Blk
Denzel Rice	4	4	0	0	0	0
Simeon Thomas	2	2	0	0	0	0
Jeremiah McKinnon	2	2	0	0	0	0
Elijah Campbell	2	2	0	0	0	0
Charley Hughlett	2	2	0	0	0	0
Dontrell Hilliard	2	2	0	0	0	0
T.J. Carrie	1	1	0	0	0	0
Derrick Kindred	1	1	0	0	0	0
Rashard Higgins	1	1	0	0	0	0
Justin Vogel	1	1	0	0	0	0
Jermaine Grace	1	1	0	0	0	0
Jeff Janis	1	1	0	0	0	0
Matthew Dayes	1	1	0	0	0	0
David Njoku	1	1	0	0	0	0
Da'Mari Scott	0	0	0	0	2	0
Totals	22	22	0	0	2	0

Pittsburgh Steelers vs. Cleveland Browns | Regular Season Week 1, Game 1

2018 MISCELLANEOUS STATISTICS

<u>Player</u>	Tkl	FF	FR
Derrick Willies	1	0	0
<u>Christopher Hubbard</u>	0	0	1
Totals	1	0	1

2018 DEFENSIVE SCORING

		Int	Fum	
Player	TD	Ret	Ret	Saf
Nate Orchard	1	1	0	0
<u>Myles Garrett</u>	0	0	0	1
Totals	1	1	0	1

Defensive scores (1):

N. Orchard, interception return, 8/30 at Det. M. Garrett, safety, 8/23 vs. Phi.

		POSS.	31:45	27:09	30:59	33:29	30:51			POSS.	28:15	32:51	29:01	26:31	29:10
	<u></u>	Avg.	42.4	42.6	43.1	39.5	42.1		ខ	Avg.	44.2	46.8	48.3	45.6	45.8
	PUNTS	No.	10	œ	7	9	31		PUNTS	No.	10	9	4	8	28
		Yds.	141	20	5	134	350			Yds.	33	63	4	53	193
	PEN	t No.	13	7	-	14	35		PEN	t No.	4	6	4	7	24
	5	. Lost	-	0	0	-	7		5	. Lost	0	0	2	0	7
	FUM	No.	-	0	2	7	5		FUM	No.	0	-	2	0	3
	s	<u>ا</u>	0	-	-	5	4		s	۲ ∣	-	3	-	-	9
လ	FGs	Ret. M	0	-	0) 2	0 4	S	FGs	Ret. M	0	0 2	0 0	0	4
й Ц		Ч Т	с С	0	0	1	4	ŝTIC		а М	0	5	0	-	33
LIS	TDs	2	0	2	0	2	4	TIS	TDs	2	-	0	0	-	7
ST⊿	-	INT	0	0	-	0	-	ST⊿	-	INT	0	0	2	0	7
ΝE		₽	с	2	0	4	6	I< I		₽	-	2	0	2	5
ENS		ပ	18	1	20	16	65	ENS		0	22	20	24	18	84
OFFI		∢	29	24	31	30	114	DEFI		∢	45	29	38	35	147
ME		Gross	333	97	148	268	846	MEI		Gross	193	185	199	176	753
ESEASON GAME-BY-GAME OFFENSIVE STATISTICS		Skd-Yds.	1-11	2-14	4-28	1-7	8-60	SEASON GAME-BY-GAME DEFENSIVE STATISTICS		Skd-Yds.	2-17	3-13	7-37	1-6	13-73
ME-E	PASS	Net S	322	83	120	261	786	ME-E	PASS	Net S	176	172	162	170	680
N GA		Avg.	1.5	5.1	4.1	5.1	4	N GA		Avg.	5.8	3.4	5.1	3.6	4
ASOI		Att. A	33	32	34	32	131	ASOI		Att. A	23	33	20	23	66
ESE/	UNG							ESE/	UNG						
S PRI	RUSHI	's Net	50	164	138	163	515	S PRI	RUSHI	's Net	134	113	101	83	9 431
NMC		. Plays	63	58	69	63	253	NWC		. Plays	70	65	65	59	259
2018 BROWNS PRI		Net Yds.	372	247	258	424	1,301	2018 BROWNS PRE		Net Yds.	310	285	263	253	1,111
20	ONV.	4th	2-2	0-0	0-2	1-1	3-5	20	ONV.	4th	0-1	0-0	1-3	0-0	14
	DOWN CONV.	3rd	5-17	3-12	5-16	3-13	16-58		DOWN CONV.	3rd	4-17	4-14	3-12	1-11	12-54
		Pen.	0	7	2	с	7			Pen.	4	2	-	5	12
	ş	<u>R</u> Pass	12	5	œ	11	36		S	<u>R Pass Pen.</u>	∞	9	6	9	29
	MO	Ш	ო	10	7	ω	28		MO	R	7	ω	∞	4	27
	1ST DOWNS	μ	15	17	17	22	71		1ST DOWNS	ы	19	16	18	15	68
		<u>OPP</u>	at NYG (8/9)	vs. BUF (8/17)	vs. PHI (8/23)	at DET (8/30)	TOTAL			<u>OPP</u>	at NYG (8/9)	vs. BUF (8/17)	vs. PHI (8/23)	at DET (8/30)	TOTAL