

2018 CLEVELAND BROWNS

OVERALL (2-4-1), AFC NORTH (1-0-1)				
Preseason (3-1)				
<u>Date</u>	Opponent	Time/Result	<u>Network</u>	
Thurs., Aug. 9	at New York Giants	W, 20-10	WEWS	
FRI., AUG. 17	BUFFALO BILLS	L, 19-17	WEWS	
THURS., AUG. 23	PHILADELPHIA EAGLES	W, 5-0	FOX	
Thurs., Aug. 30	at Detroit Lions	W, 35-17	WEWS	
Regular Season (2-4-1)				
<u>Date</u>	Opponent	Time/Result	<u>Network</u>	
SUN., SEPT. 9	PITTSBURGH STEELERS	T (OT), 21-21	CBS	
Sun., Sept. 16	at New Orleans Saints	L, 21-18	FOX	
THURS., SEPT. 20	NEW YORK JETS	W, 21-17	NFL	
Sun., Sept. 30	at Oakland Raiders	L (OT), 45-42	FOX	
SUN., OCT. 7	SUN., OCT. 7 BALTIMORE RAVENS		CBS	
SUN., OCT. 14	LOS ANGELES CHARGERS	L, 38-14	CBS	
Sun., Oct. 21 at Tampa Bay Buccaneers		L (OT), 26-23	FOX	
Sun., Oct. 28 at Pittsburgh Steelers		1 P.M.	CBS	
SUN., NOV. 4	KANSAS CITY CHIEFS	1 P.M.	CBS	
SUN., NOV. 11	ATLANTA FALCONS	1 P.M.	FOX	
Sun., Nov. 18	Bye Week			
Sun., Nov. 25	at Cincinnati Bengals	1 P.M.	CBS	
Sun., Dec. 2	at Houston Texans	1 P.M.	CBS	
SUN., DEC. 9	CAROLINA PANTHERS	1 P.M.	FOX	
Sat., Dec. 15	at Denver Broncos	TBD	NFL	
SUN., DEC. 23	CINCINNATI BENGALS	1 P.M.	CBS	
Sun., Dec. 30	at Baltimore Ravens	1 P.M.	CBS	
*All times Eastern				

AFC North Standings						
<u>Team</u>	W	L	T	<u>Pct</u>		
Pittsburgh Steelers	3	2	1	.583		
Cincinnati Bengals	4	3	0	.571		
Baltimore Ravens	4	3	0	.571		
Cleveland Browns	5	4	1	.357		



CLEVELAND BROWNS WEEKLY GAME RELEASE

REGULAR SEASON WEEK 8, GAME 8 1 P.M. ET | OCTOBER 28, 2018 AT PITTSBURGH STEELERS HEINZ FIELD

BROWNS (2-4-1) AT STEELERS (3-2-1) CAPACITY 68,400 | SURFACE GRASS

NOTABLE STORYLINES

- The Browns hit the turnpike this week, visiting their neighbors to the east and division rival, the Pittsburgh Steelers. The two teams opened the 2018 regular season against each other in Cleveland with 21-21 overtime tie. The game marked the first Kickoff Weekend game to end in a tie since Sept. 19, 1971, when the Miami Dolphins and Denver Broncos played to a 10-10 draw. It was also the Browns' second tie in the overtime era (since 1974), with the team's only other overtime tie occurring on Nov. 19, 1989 against the Kansas City Chiefs, 10-10. The AFC North matchup kicks off at 1 p.m. ET on CBS.
- Last week, the Browns fell to the Tampa Bay Buccaneers in a back-and-forth overtime loss, 26-23. The Buccaneers sealed the victory when K Chandler Catanzaro put a 59-yard field goal through the uprights with 1:50 to play in the extra period. The loss to the Buccaneers was the Browns' fourth overtime game of the season, tying a franchise record set in 1989. The Browns are the first team since the 2011 Arizona Cardinals to play in four overtime games in a season.
- •The Browns defense continued its trend of changing possession, posting four takeaways (two interceptions and two fumble recoveries) to increase its total to 20 on the year. The total is its most through seven weeks since 1989 (20). The unit also has 11 interceptions, four more than it had in all of last season, and has improved its -28 2017 turnover ratio to +10.
- DL Myles Garrett recorded two sacks and one forced fumble against the Buccaneers and leads the team with seven sacks this season. Garrett's seven sacks are the most by a Brown through the first seven weeks of a season and his 14 career sacks are the fourth-most sacks by a Brown in their first two seasons.
- •WR Jarvis Landry posted a season-and game-high 10 receptions for 97 yards and a touchdown. With at least a pair of catches in each of his past 70 games, Landry has the second-longest active streak in the NFL. His 441 career receptions are the most all-time by an NFL player through their first five seasons. He leads the team in receptions (41) and receiving yards (489) this year, with his receptions total being the fourth most by a Brown through the first seven weeks of a season.
- Rookie QB **Baker Mayfield** passed for 215 yards, two scores and no interceptions for a career-high 104.4 rating. His 1,090 passing yards are the most by a Brown in their first four career starts.

GAME INFORMATION

TELEVISION CBS | Channel 19 (Cleveland)
PLAY-BY-PLAY Ian Eagle
ANALYST Dan Fouts
SIDELINE REPORTER Evan Washburn

RADIO University Hospitals Cleveland Browns Radio Network FLAGSHIP STATIONS 92.3 The Fan (WKRK-FM) ESPN 850 WKNR | WNCX (98.5 FM) PLAY-BY-PLAY Jim Donovan ANALYST Doug Dieken SIDELINE REPORTER Dustin Fox

SPANISH RADIO La Mega 87.7 FM **PLAY-BY-PLAY** Rafael "Rafa" Hernandez-Brito **ANALYST** Octavio Sequera

INSIDE THIS WEEK'S RELEASE

How they compare	4
Series history	5
Connections	5 5
Last time they played	6 7
What to look for	7
Probable starters	8-9
Team notes	10-15
Player notes	16-34
Hue Jackson bio	35-36
Rosters	37-40
How the team was built	41
Depth chart	42
Pronunciation guide	42
Transactions	43-45
The last time	46-47
Participation	48
2018 game summaries	49-52
2018 statistics	53-55

BROWNS COMMUNICATIONS STAFF

Peter John-Baptiste, Senior Vice President, Communications pjohn-baptiste@clevelandbrowns.com, 440/891-5015

Dan Murphy, Senior Manager, Communications dmurphy@clevelandbrowns.com, 440/824-3659

Rob McBurnett, Senior Manager, Communications rmcburnett@clevelandbrowns.com, 440/824-6175

Mike Annarella, Coordinator, Communications mannarella@clevelandbrowns.com, 440/891-5096

HOW THEY COMPARE





HC | HUE JACKSON

HC | MIKE TOMLIN SI

CLEVELAND BROWNS (2-4-1)

2018 Leaders

- Rushing: Nick Chubb (34-253, 7.44, 3 TD)
- Passing: Baker Mayfield (108-187, 1,291, 6 TD, 5 INT)
- Receiving: Jarvis Landry (41, 489, 2 TD)

Hue Jackson: 11-43-1, fourth season as a head coach, third with the Browns. Hue Jackson was named the 16th full-time head coach in Cleveland Browns history on Jan. 13, 2016. He's in the midst of his 32nd year as a coach, with the last 18 being in the NFL. He's spent 11 seasons coaching in the AFC North, helping his team advance to the postseason seven times in that span. Jackson was also head coach of the Oakland Raiders in 2011 and guided the team to an 8-8 record. He's also served as offensive coordinator with the Washington Redskins (2003), Atlanta Falcons (2007), Raiders (2010) and Cincinnati Bengals (2014-15).

PITTSBURGH STEELERS (3-2-1)

2018 Leaders

- Rushing: James Conner (103-453, 4.4, 7 TD)
- Passing: Ben Roethlisberger (170-261, 2,033, 12 TD)
- Receiving: JuJu Smith-Schuster (42-561, 13.4, 2 TD)

Mike Tomlin: 119-62-1, 12th season as a head coach, 12th with the Steelers. Mike Tomlin was named the 16th head coach in Steelers history on Jan. 22, 2007. Tomlin became the youngest coach (36 years, 323 days) in NFL history to win a Super Bowl when the Steelers defeated the Arizona Cardinals, 27-23, in Super Bowl XLIII. He's the eighth head coach in NFL history to reach 100 wins in their first 10 seasons. Tomlin was defensive coordinator of the Minnesota Vikings in 2006 after five seasons (2001-05) as the DBs coach for the Tampa Bay Buccaneers.

2018 NFL REGULAR SEASON RANKINGS

	Browns	<u>Steelers</u>
Points PG	21.6 (23t)	28.5 (5)
Total YPG	357.4 (22)	417.7 (5)
Rushing YPG	135.0 (5)	88.7 (26)
Passing YPG	222.4 (23t)	329.0 (2)
Points APG	25.3 (18t)	25.7 (21)
Total Defensive YPG	413.6 (28)	380.2 (23)
Rushing Defensive YPG	134.7 (28)	98.7 (11)
Passing Defensive YPG	278.9 (26)	282.3 (27)
Turnover Ratio	+10 (1)	-2 (23t)

UPCOMING MEDIA SCHEDULE

Wed., Oct. 24

- •11:30 a.m.-12:15 p.m.-Open locker room (QB Baker Mayfield available)
- 12:55 p.m. Steelers head coach Mike Tomlin conference call
- 1:15-3:10 p.m. Practice
- After practice Hue Jackson available in media center

Thurs., Oct. 25

- •10:45 a.m.-12:30 p.m. Practice
- After practice Hue Jackson available and open locker room
- · 2 p.m. Todd Haley available in media center

Fri., Oct. 26

- 10:15 a.m. Amos Jones available in media center
- •10:45 a.m.-12:30 p.m. Practice
- After practice Hue Jackson and Gregg Williams available in media center
- 12:45 p.m. Open locker room

Sat., Oct. 27

· No scheduled availability

Sun., Oct. 28

- •1 p.m. ET Cleveland Browns at Pittsburgh Steelers
- * All times and availability are Eastern unless noted, approximate and subject to change.
- ** All credential requests need to be submitted via www. clevelandbrowns.com/mediacredentials by noon, six days before each home game and 10 days before each away game.

LAST WEEK'S AFC NORTH SCHEDULE

CLEVELAND (2-4-1) at Tampa Bay (3-3)	TB, 26-23 (OT)
New Orleans (5-1) vs. BALTIMORE (4-3)	NO, 24-23
CINCINNATI (4-3) at Kansas City (6-1)	KC, 45-10
PITTSBURGH (3-2-1)	Bye

THIS WEEK'S AFC NORTH SCHEDULE

CLEVELAND (2-4-1) at PITTSBURGH (3-2-1)	Sun., Oct. 28, 1 p.m.
Tampa Bay (3-3) vs. CINCINNATI (4-3)	Sun., Oct. 28, 1 p.m.
BALTIMORE (4-3) at Carolina (4-2)	Sun., Oct. 28, 1 p.m.

NEXT WEEK'S AFC NORTH SCHEDULE

Kansas City (6-1) vs. CLEVELAND (2-4-1)	Sun., Nov. 4, 1 p.m.
PITTSBURGH (3-2-1) vs. BALTIMORE (4-3)	Sun., Nov. 4, 1 p.m.
CINCINNATI (4-3)	Bye

UP NEXT



Next week, the Browns return home to FirstEnergy Stadium to begin a two-game home stand, starting with the Kansas City Chiefs. Kickoff is set for 1 p.m. ET, as the Chiefs visit Cleveland for the first time since 2012.





REGULAR SEASON RESULTS: VS. PITTSBURGH STEELERS (SINCE 1999)

	Date	Result	Score
Pittsburgh Steelers	9/12/1999	L	0-43
at Pittsburgh Steelers	11/14/1999	W	16-15
Pittsburgh Steelers	9/17/2000	W	23-20
at Pittsburgh Steelers	10/22/2000	L	0-55
Pittsburgh Steelers	11/11/2001	L (OT)	12-15
at Pittsburgh Steelers	1/6/2002	L	7-28
at Pittsburgh Steelers	9/29/2002	L (OT)	13-16
Pittsburgh Steelers	11/3/2002	L	20-23
at Pittsburgh Steelers	10/5/2003	W	33-13
Pittsburgh Steelers	11/23/2003	L	6-13
at Pittsburgh Steelers	10/10/2004	L	23-34
Pittsburgh Steelers	11/14/2004	L	10-24
at Pittsburgh Steelers	11/13/2005	L	21-34
Pittsburgh Steelers	12/24/2005	L	0-41
Pittsburgh Steelers	11/19/2006	L	20-24
at Pittsburgh Steelers	12/8/2006	L	7-27
Pittsburgh Steelers	9/9/2007	L	7-34
at Pittsburgh Steelers	11/11/2007	L	28-31
Pittsburgh Steelers	9/14/2008	L	6-10
at Pittsburgh Steelers	12/28/2008	L	0-31
at Pittsburgh Steelers	10/18/2009	L	14-27
Pittsburgh Steelers	12/10/2009	W	13-6
at Pittsburgh Steelers	10/17/2010	L	10-28
Pittsburgh Steelers	1/2/2011	L	9-41
at Pittsburgh Steelers	12/8/2011	L	3-14
Pittsburgh Steelers	1/1/2012	L	9-13
Pittsburgh Steelers	11/25/2012	W	20-14
at Pittsburgh Steelers	12/30/2012	L	10-24
Pittsburgh Steelers	11/24/2013	L	11-27
at Pittsburgh Steelers	12/29/2013	L	7-20
at Pittsburgh Steelers	9/7/2014	L	27-30
Pittsburgh Steelers	10/12/2014	W	31-10
at Pittsburgh Steelers	11/15/2015	L	9-30
Pittsburgh Steelers	1/3/2016	L	12-28
Pittsburgh Steelers	11/20/2016	L	9-24
at Pittsburgh Steelers	1/1/2017	L (OT)	24-27
Pittsburgh Steelers	9/10/2017	L	18-21
at Pittsburgh Steelers	12/31/2017	L	24-28
Pittsburgh Steelers	9/9/2018	T	21-21
All-Time Regular Seas	on Totals	58-72-1	.447
Home		37-28-1	.568
Away		21-44	.328

NOTABLE CONNECTIONS

- Browns offensive coordinator **Todd Haley** spent the previous six seasons in the same role with the Pittsburgh Steelers. Haley led the Steelers' offensive efforts to three divisional championships and four playoff berths. He also helped guide multiple offensive players to Pro Bowl selections. In 2017, six Steelers on the offensive side of the ball made the Pro Bowl, a league best.
- Browns special teams coordinator **Amos Jones** was a member of the Steelers' staff from 2007-12 and helped WR Antonio Brown earn a Pro Bowl selection as a returner in 2011. He also won a Super Bowl with the Steelers (XLIII). Jones also served as kicking game coordinator at the University of Pittsburgh in 1992.
- Dee and Jimmy Haslam were part owners of the Steelers from 2008-12.
- Browns OL **Chris Hubbard** was a Steeler from 2013-17. He played in 40 career games for Pittsburgh, including six playoff contests.
- Steelers DB **Joe Haden** was originally drafted by the Browns in the first round of the 2010 NFL Draft. Haden was selected to two Pro Bowls as a Brown.
- Steelers defensive coordinator **Keith Butler** coached the Browns linebackers from 1999-02.
- Steelers offensive coordinator **Randy Fichtner** is a native of Cleveland and his father, Ross, played safety for the Browns from 1960-67.
- Steelers LB **L.J. Fort** was originally signed by the Browns as an undrafted free agent in 2012. He appeared in all 16 games with one start during his rookie season in Cleveland.
- Steelers assistant head coach/DL coach **John Mitchell** spent three seasons (1991-93) in Cleveland as an assistant coach.
- Steelers DL Cameron Heyward (Ohio State), FB Roosevelt Nix (Kent State) and QB Ben Roethlisberger (Miami) played collegiately in Ohio.
- Steelers ILB coach **Jerry Olsavsky** (Youngstown), Fichtner (Cleveland), Nix (Reynoldsburg) and Roethlisberger (Findlay) are all Ohio natives.
- Browns OL Earl Watford (Philadelphia) is a Pennsylvania native.
- Steelers OL **Zach Banner** played in eight games for the Browns last season.
- Browns OL **JC Tretter** and DB **Damarious Randall** were teammates with Steelers S **Morgan Burnett** in Green Bay from 2015-17.

THE LAST TIME IN THE REGULAR SEASON



STEELERS 21 BROWNS 21

Sept. 9, 2018 (OT)
FirstEnergy Stadium, Cleveland, Ohio



The Cleveland Browns kicked off the 2018 season with a tie against the Pittsburgh Steelers, 21-21. In the first tie for the Browns since 1989, the team's defense forced six turnovers for the first time since 2010. Rookie DB Denzel Ward became the first Browns DB to secure two interceptions in his NFL debut since 1971 (Clarence Scott). Browns DL Myles Garrett forced a career-best two fumbles, while matching career-best marks in tackles (six) and sacks (two). Following a scoreless first quarter, Steelers RB James Conner culminated a 10-play, 88-yard scoring drive ending in a four-yard touchdown run. After the 7-0 halftime break, Browns QB Tyrod Taylor led Cleveland on an opening-half possession that he ended with a 20-yard touchdown run by him, tying the game at 7-7. Pittsburgh answered as QB Ben Roethlisberger found WR Antonio Brown for a 22-yard touchdown pass on the ensuing possession. After forcing the Browns to punt, Conner found the end zone again for his second score of the game, giving the Steelers their largest lead of the game, 21-7. After recovering the team's second fumble of the game, Browns RB Carlos Hyde punched in a one-yard score. Before the final whistle of regulation, Taylor found WR Josh Gordon for a 17-yard strike with 1:58 remaining in regulation to tie the game, 21-21. In the OT period, each team exchanged possessions with punts, before the Steelers put together an eight-play, 31-yard drive to set up a K Chris Boswell game-winning field goal attempt, but Boswell's try missed to the left. Following a Cleveland punt, Roethlisberger was strip-sacked by LB Genard Avery on the following possession. The ensuing Browns K Zane Gonzalez game-winning field goal attempt was blocked by Steelers LB TJ Watt, forcing the teams to tie, 21-21.

TEAM	1	2	3	4	OT	F
Pittsburgh	0	7	14	0	0	21
Cleveland	0	0	7	14	0	21

SCORING SUMMARY

Team	Q	Time	Play
Steelers	2	11:16	J.Conner 4 yd. run (C.Boswell kick) (10-88, 5:39)
Browns	3	10:05	T.Taylor 20 yd. run (Z.Gonzalez kick) (10-86, 4:55)
Steelers	3	8:24	A.Brown 22 yd. pass from B.Roethlisberger (C.Boswell kick)
			(3-74, 1:41)
Steelers	3	5:23	J.Conner 22 yd. run (C.Boswell kick) (2-39, 0:45)
Browns	4	7:32	C.Hyde 1 yd. run (Z.Gonzalez kick) (1-1, 0:04)
Browns	4	1:58	J.Gordon 17 yd. pass from T.Taylor (Z.Gonzalez kick)
			(2-55, 0:12)

PIT	CLE
25	22
35:12	34:48
(159/313)	327 (177/150)
7/47	4/22
7-39.3	12-43.5
12-166	11-87
3/3	1/0
	25 35:12 (159/313) 7/47 7-39.3 12-166

INDIVIDUAL STATISTICS

PASSING: PIT: B.Roethlisberger 23-41-335 (TD, 3 INT); CLE: T.Taylor 15-40-197 (TD, INT)

RUSHING: PIT: J.Conner 31-135 (2 TD), B.Roethlisberger 3-16, R.Switzer 1-6; **CLE**: T.Taylor 8-77 (TD), C.Hyde 22-62 (TD), N.Chubb 3-21, D.Johnson Jr. 5-17.

RECEIVING: PIT: A.Brown 9-93 (TD), J.Smith-Schuster 5-119, J.Conner 5-57, J.James 3-60, J.Hunter 1-6; **CLE**: J.Landry 7-106, D.Njoku 3-13, R.Higgins 1-38, J.Gordon 1-17 (TD), D.Fells 1-12, D.Johnson Jr. 1-8, Carlos Hyde 1-3.

THE LAST TIME AT PITTSBURGH



BROWNS 24 STEELERS 28

Dec. 31, 2017 Heinz Field, Pittsburgh, Pa.



The Browns dropped their 2017 season finale to the Pittsburgh Steelers, 28-24. On the game's opening possession, Steelers QB Landry Jones led an eight-play, 72-yard drive that ended in a 29-yard touchdown run by WR Darrius Heyward-Bey for a Steelers' 7-0 advantage. In the second quarter, Jones connected with WR JuJu Smith-Schuster for a 20-yard touchdown strike to extend Pittsburgh's lead, 14-0. QB DeShone Kizer responded by orchestrating a five-play, 75-yard drive capped by a two-yard touchdown run from RB Duke Johnson Jr. to cut the lead, 14-7. Later in the first half, Steelers RB Stevan Ridley found the end zone from two yards out to put the Steelers up, 21-7. However, a 56-yard touchdown strike from Kizer to WR Rashard Higgins would shrink Pittsburgh's halftime lead to 21-14. On the first drive of the second half, Kizer once again connected with Higgins for a five-yard touchdown, evening the score at 21-21. On the ensuing kickoff, Smith-Schuster broke free for a 96-yard return for a touchdown, putting the Steelers back in front, 28-21. K Zane Gonzalez would later connect from 51 vards out to bring the Browns within four points, but a late stand by Pittsburgh's defense would seal the 28-24 victory.

TEAM	1	2	3	4	F
Cleveland	0	14	10	0	24
Pittsburgh	7	14	7	3	28

SCORING SUMMARY

Team	Q	Time	Play
Steelers	1	10:43	D.Heyward-Bey 29 yd. run (C.Boswell kick) (8-72, 4:17)
Steelers	2	13:26	J.Smith-Schuster 20 yd. pass from L.Jones (C.Boswell kick) (3-28, 1:21)
Browns	2	11:46	D.Johnson Jr. 2 yd. run (Z.Gonzalez kick) (5-74, 1:40)
Steelers	2	7:59	S.Ridley 4 yd. run (C.Boswell kick) (8-75, 3:47)
Browns	2	7:13	R.Higgins 56 yd. pass from D.Kizer (Z.Gonzalez kick) (2-60, 0:46)
Browns	3	10:54	R.Higgins 5 yd. pass from D.Kizer (Z.Gonzalez kick) (7-68, 4:06)
Steelers	3	10:42	J.Smith-Schuster 96 yd. kickoff return (C.Boswell kick) (0-0, 0:12)
Browns	3	2:04	Z.Gonzalez 51 yd. Field Goal (16-55, 8:38)

TEAM STATISTICS	CLE	PIT
FIRST DOWNS:	17	20
TIME OF POSSESSION:	30:55	29:05
TOTAL NET YARDS: (RU/PA):	374 (102/272)	348 (124/224)
SACKS/YARDS:	3-15	6-42
PUNTS/AVERAGE:	5-41.0	4-36.0
PENALTIES/YARDS:	9-77	3-15
FUMBLES/LOST:	1/1	4/1

INDIVIDUAL STATISTICS

PASSING: CLE: D.Kizer 16-30-314 (2 Tds, 1 INT); PIT: L.Jones 23-27-239 (1 TD 1 INT)

RUSHING: CLE: D.Kizer 6-61, I.Crowell 15-21, D.Johnson Jr. 6-20 (TD); PIT: S.Ridley 17-80 (TD), D.Heyward-Bey 1-29 (TD), F.Toussaint 5-22, R.Nix 2-(-1), L.Jones 3-(-6). RECEIVING: CLE: D.Johnson Jr. 6-75, J.Gordon 4-115, R. Higgins 3-68 (2 TDs), D.Njoku 2-38, C.Coleman 1-18; PIT: J.Smith-Schuster 9-143 (TD), M.Bryant 6-65, F.Toussaint 2-9, J.James 2-9, V.McDonald 1-5, R.Nix 1-5, X.Grimble 1-2, E.Rogers 1-1.



WHAT TO LOOK FOR THIS WEEK

TEAM

• A win would improve the Browns to 3-4-1 (.438) on the year and would be the team's best start to a season since 2014, when they started the year 5-3 (.625).

OFFENSE

- A rushing score by any Brown will give the team 10 on the year and will be the most by a Browns team through the first eight games of a season since 1974 (10).
- With another successful two-point conversion, the 2018 Browns would set the franchise record for most in a single season (five).

RB Nick Chubb

- With another multi-touchdown performance, would become the first Browns rookie since Isaiah Crowell in 2014 to do so twice in a season. The total would tie for the second-most multi-touchdown games by a Browns rookie in the category.
- With another 100-yard performance, would become the first Browns rookie to do so multiple times in a season since Trent Richardson (three) in 2012. The two games would also tie for the second most in the category.
- A rushing touchdown would be his fourth of the season and would tie Crowell (2014) and Travis Prentice (2000) for the second-best total by a Browns rookie RB in the first eight games of a season since 1999.
- Is three yards short of Crowell (256) for the fourth-most rushing yards by a Browns rookie RB through the first half of a season since 1999. He's also 49 yards shy of Terrance West's third-best total (302).
- With at least 50 rushing yards and a touchdown, would be the first Browns rookie to reach the marks in back-to-back games since Richardson in 2012.

RB Duke Johnson Jr.

- With 50-plus receiving yards, will mark the 15th times he's done so in a single game and place him fifth among all active RBs in the category.
- With 72 receiving yards, will have 2,000 for his career.
- With 72 receiving yards, will have at least 1,200 rushing yards and 2,000 receiving yards, becoming the first player since Le'Veon Bell (2013-16) to have done so in the first four years of his career. Additionally, he will be just the 15th player ever and first Brown to accomplish the feat. He'll also join Bell as the only two active players to reach the milestone.

WR Jarvis Landry

- With at least 10 receptions, will have done so in nine games since 2015 and will tie him with Larry Fitzgerald and Julio Jones for second in the category since 2015.
- With at least 11 catches, will have done so in five games since 2015 and can tie Jones and Keenan Allen for second in the category.
- With at least a pair of catches, will have done so in 71 consecutive games, the longest streak in the league since 2014 and the second-longest active mark.
- With 100 receiving yards, will have done so in three of the first eight games of the season and will make him the first Brown to accomplish the feat since Gary Barnidge in 2015. The three game swill also tie for the second-best total by a Brown in the category.
- With 10 catches, will tie Kellen Winslow (51) 2006 for the most receptions by a Brown in the first half of a season.

QB Baker Mayfield

• With at least 20 completions for 200-plus yards, will mark the fifth game he's done so and will be the second-highest total by a Browns rookie QB in a season. The five games will also tie Andrew Luck (2012) and Marc Bulger (2002) for the most by a rookie QB in his first six games.

- By throwing for a touchdown, 20 completions and 200 yards, he will join Bulger as the second rookie ever to have done so in five of his first six career games.
- Mayfield's five games with a passing touchdown, 20 completions and 200 passing yards will also be consecutive and will tie for the third most by a Brown. It will also be the longest streak by a Brown since Tim Couch [5] from Dec. 8, 2002-0ct. 5, 2003.
- By throwing multiple touchdowns, will have done so in three games this season, tying DeShone Kizer (2017) for the third most by a Browns rookie in a season.

TE David Njoku

- A receiving touchdown will be the seventh of his career and will tie Oscar Roan (1975-76) for the second most by a Browns TE in his first two career seasons.
- Could be the first Browns TE since 2015 (Gary Barnidge) to have at least four receptions in four consecutive games.
- With a receiving touchdown, would be the first Brown to register at least one receiving score in three consecutive games since Travis Benjamin in 2015.
- With 50 receiving yards and four catches, will have done so in five consecutive games and will be the first Brown to accomplish the feat since Winslow (five) from Dec. 31, 2006-Sept. 30, 2007.

DEFENSE

DL Myles Garrett

- With at least a half-sack, will have the most sacks of any Browns defender through the first half of a single season.
- $\, {}^{\textstyle \bullet}\!$ A half-sack will also give him 7.5 on the year, marking a new career high.
- With at least one sack, will have 15 in his first 19 career games, tying Terrell Suggs (2003-04) for third in the category.
- One and a half sacks will tie him with Jabaal Sheard (15.5, 2011-12) for third most by a Brown in his first two seasons.
- With multiple sacks, will have notched at least two in four games in the first half of the season, tying him for the best total in league history. It will also be the first instance since Justin Houston in 2014. His total of three is already the most ever in franchise history.
- Four games with multiple sacks will also tie him with Jamir Miller (2001) for the most by a Brown in a single season.
- With at least two sacks, will have done so in five career games to tie for the ninth-best mark by a player in his first two seasons and will be the most since Joey Bosa (five) in 2016-17.
- Could become the first Brown to have multiple sacks in consecutive games since Miller (two) 2001.

LB Christian Kirksey

• Could become the first Brown since Tashaun Gipson (2014) to record an interception in three consecutive games. He would also be the first Browns LB to accomplish the feat since John Garlington (three) in 1969.

DB Damarious Randall

• Another interception can tie him with Ha Ha Clinton-Dix and Darius Slay for the third-most interceptions by a single player since 2015 with 13.

DB Denzel Ward

•Another interception will be his fourth of the season and will be the first time a Brown has recorded that many through the first half of a season since Tashaun Gipson in 2014 (six). It will also be the first time a Browns rookie has done so since Anthony Henry in 2001. Ward will become the first Browns rookie to have at least four total interceptions in a season since Joe Haden in 2010 (six).



PROBABLE OFFENSIVE STARTERS

WR Jarvis Landry - Caught a season-best 10 receptions in Week 7 at TB, accounting for 97 receiving yards and a TD...Leads the team with 41 receptions for 489 yards and two TDs through the first seven weeks...Extended streak of at least two receptions to 70 games Week 7 at TB...Has 441 career receptions, the most all-time by an NFL player through their first five seasons...Completed first career NFL pass on a successful two-point conversion attempt to Baker Mayfield in Week 3...Traded from the Miami Dolphins this past offseason...Led the NFL with 112 receptions in 2017...Became the first NFL receiver to accrue at least 400 receptions in a player's first four seasons...Three-time Pro Bowl selection from 2015-17.

LT Desmond Harrison - Started seventh career game in Week 7 at TB...First undrafted rookie to ever start at LT for the Browns...Joined the Browns as an undrafted free agent out of West Georgia...Transferred from Texas following the 2016 season.

LG Joel Bitonio - Started all 54 games he's appeared in since being drafted by the Browns in the second round (35th overall) of the 2014 NFL Draft...2018 Pro Bowl alternate...Signed five-year extension this past offseason with the Browns.

C JC Tretter – Started 23rd consecutive game at C as a Cleveland Brown at TB in Week 7, his 54th career game....Originally selected by the Green Bay Packers in the fourth round (122nd overall) of the 2013 NFL Draft...Signed by the Browns as an unrestricted free agent during the 2017 offseason.

RG Kevin Zeitler – Started at RG at TB in Week 7, his 94th start out of 95 career games...Started every game from 2017-18 for the Browns...Originally drafted by the Cincinnati Bengals in the first round (27th overall) of the 2012 NFL Draft...Joined the Browns as an unrestricted free agent during the 2017 offseason.

RT Chris Hubbard – Started seventh career game as a Cleveland Brown at TB in Week 7, his 46th career game...Signed by the Browns as an unrestricted free agent this past offseason...Played in all 16 games for the Steelers in 2017, starting 10. for the first time in his career.

TE David Njoku – Caught second TD of the season at TB in Week 7, finishing with four catches for 52 yards on the day...Caught a career-best seven receptions for 55 yards and a TD one week prior vs. LAC...Has 31 receptions for 297 yards and two TDs through the first seven weeks...Played in all 16 games in 2017, leading the Browns with four receiving TDs...Set a Browns rookie TE record with four receiving TDs...Finished last year with 32 catches for 386 yards...A first-round draft pick in 2017 out of Miami (Fla.).

WR Antonio Callaway – Had a career-long 59-yard reception at 0ak in Week 4... Has 16 receptions for 200 yards on the season...Caught three passes for 22 yards in Week 5 vs. Bal...Had a career-best four catches in Week 3 vs. NYJ...Caught first career TD in Week 2 at NO, a 47-yard reception...Fourth-round pick (105th overall) of the 2018 NFL Draft out of Florida.

QB Baker Mayfield - Threw for two TDs in Week 7 at TB, the second two-TD performance of his rookie campaign in four starts...Finished the day with 23 completions for 215 yards along with the two TDs...Currently sitting at 1,291 yards and six TDs through five games played...Threw for 238 yards and one TD on 22 completions, along with an INT, Week 6 vs. LAC...Became just the second rookie in franchise history to throw for over 340 yards in a game, amassing 342 passing yards and a TD on 25 passes in Week 5's overtime win vs. Bal...Started first career game Week 4 at Oak, throwing for 295 yards and two TDs...Saw first career game action in Week 3 vs. NYJ, throwing for 201 yards in a comeback victory...Came into the Week 3 game on the final possession of the first half, leading the Browns to a win after falling to a 14-point deficit...First NFL score came by receiving a twopoint conversion pass attempt from Jarvis Landry...Active, did not play in first two weeks...First overall selection of the 2018 NFL Draft...2017 Heisman Trophy Winner... Led Oklahoma to its third-consecutive Big 12 Championship, being named Big 12 Player of the Year and AP Player of the Year following the 2017 season...Began college career as a walk on at Texas Tech before walking on at Oklahoma University.

RB Nick Chubb – Started first career game at TB in Week 7, rushing for 80 yards on 18 carries with a TD...Rushed for 105 yards and two TDs on just three carries, logging the longest TD run by a Browns rookie since 2003 on a 63-yard score, Week 4 at Oak...Became first Browns rookie RB since 2014 to have 100 yards rushing in a game in the Week 4 matchup at Oak...Has 253 yards on 34 carries with three TDs this season...Second-round pick (35th overall) of the 2018 NFL Draft out of Georgia...Rushed for 1,345 yards on 223 attempts for a career-best 15 TDs and leading the Bulldogs to a National Championship game appearance in 2017... Finished collegiate career ranked second in school history in career rushing yards.

TE Darren Fells - Caught Cleveland's longest TD pass of the season, a career-long 49-yard score, Week 4 at Oak...Had season-best two catches at NO in Week 2... Has five receptions for 84 yards on the season...Acquired in the offseason as an unrestricted free agent...Played in all 16 games in 2017 for the Lions, starting 13... Had a career-best 21 receptions for 311 yards in 2015 with the Arizona Cardinals.

OFFENSIVE RESERVES

TE Orson Charles – Has played in all seven games in 2018, starting first game as a Cleveland Brown in Week 6 vs. LAC...Caught one pass for eight yards in Week 6...Saw action in five games last season with the Kansas City Chiefs...Logged a career-best 16 games played with eight catches for 101 yards with the Cincinnati Bengals in 2012.

OL Austin Corbett – Has five games played this season... Started first career NFL game Week 5 vs. Bal...Saw first NFL game action in Week 2 at NO...Second-round draft choice (33rd overall) out of Nevada.

TE Seth DeValve - Caught one pass for 26 yards vs. Bal in Week 5, his first game back since the season opener...Inactive from Weeks 2-4...Started first game of 2018 vs. Pit...Set marks of 395 receiving yards and 33 catches in 2017, playing in all 16 games...Has a career total of 548 receiving yards, along with three TDs... Fourth-round pick (138th overall) in 2016 out of Princeton.

WR Rashard Higgins – Inactive Weeks 6-7 (knee)...Caught three passes for a season-best 66 yards, along with his first TD of the season, in Week 5 vs. Bal... Started his first game of the season in Week 4 at Oak, leading the Browns with 61 receiving yards on four catches...Has 16 receptions for 244 yards on the season... Played in 15 games with four starts in 2017.

RB Dontrell Hilliard - Elevated to the active roster from the Browns' practice squad prior to Week 6...Returned two kickoffs for 61 yards...Spent the first five weeks of the season on the club's practice squad...Recorded 32 rushes for 82 yards and two receptions for 28 yards during the preseason...Attended Tulane.

RB Duke Johnson Jr. - Matched a season best with four receptions for 23 yards in Week 7 at TB...Caught four receptions for 73 yards vs. LAC in Week 6...Has 294 scrimmage yards on the season, along with 18 receptions...Led the Browns in receiving in 2017...Became the only NFL RB with at least 50 catches in each of the last three seasons...Was a third-round pick (77th overall) by the Browns in 2015 out of Miami (Fla.)...Finished career as Miami's all-time leader in total rushing yards, total all-purpose yards and total kickoff return yards.

WR Breshad Perriman – Caught one pass for six yards in Week 7 at TB, his first reception as a member of the Browns...Inactive vs. LAC in Week 6...Signed by the Browns on Oct. 15, 2018 after spending time on the Washington Redskins' roster...Has 43 career receptions for 576 yards and three TDs, all coming with the Baltimore Ravens from 2016-17...First-round draft pick by Baltimore in 2015 out of Central Florida.

WR Damion Ratley – Had three receptions for 23 yards at TB in Week 7...Posted a career-best six receptions for 82 yards vs. LAC one week prior...Inactive Week 5 at 0ak...Has four games played this season...Saw first NFL action at NO in Week 2...Sixth-round pick (175th overall) of the 2018 NFL Draft...Recorded 47 receptions for 920 yards and eight TDs over a three-year span at Texas A6M.

OL Greg Robinson – Played in seventh game as a Brown in Week 7 at TB...Joined the Browns prior to training camp...Started the first six games of the 2017 season for Detroit at LT before being placed on IR...Was the No. 2-overall pick by the Rams in the 2014 NFL Draft out of Auburn University.

WR Da'Mari Scott – Inactive Week 7 at TB...Elevated to the Browns' active roster off of the practice squad prior to Week 7...Spent training camp with the team before being waived during final roster cuts...Signed to the Browns' practice squad on Sept. 2, 2018...Signed with the Browns as an undrafted free agent out of Fresno State following the 2018 NFL Draft...Played in 41 games at Fresno State, catching 60 passes for 832 yards and five TDs over his career.

QB Drew Stanton – Inactive Weeks 1-3 and Weeks 5-7 (coach's decision)...Active, but did not play in Week 4 at Oak...Signed as an unrestricted free agent this past offseason...Spent 2013-17 in Arizona, making an appearance in 26 games during that span...Started the final two games of 2017 for the Cardinals, contributing to five total games played in 2017...Prior to ARI, spent one season in IND and five seasons with the Detroit Lions...Originally drafted by the Lions with a second-round pick (43rd overall) in the 2007 NFL Draft out of Michigan State.

QB Tyrod Taylor – Active, did not play for third consecutive game of the season in Week 7 at TB...Inactive Week 4 at Oak...Left the Week 3 matchup vs. NYJ in the first half due to injury...Has completed 41 of 84 passes for 462 yards and two TDs on the season...Notched season-best's by completing 22 passes for 246 yards and a TD at NO in Week 2...Acquired by trade from the Buffalo Bills...Led the Bills to the 2017 Wild Card round...Was selected to the Pro Bowl in 2015-16...Was a member of the Ravens' Super Bowl XLVII Championship team.

OL Earl Watford – Has four games played with two inactive games and one active, did not play game this season...Signed as a free agent on Aug. 28 after spending time in training camp with the Chicago Bears...Prior to joining the Bears this past offseason, spent first four NFL seasons with the Arizona Cardinals...Started nine games for the Cardinals in 2017...Has 43 career games played with 21 starts.



PROBABLE DEFENSIVE STARTERS

DE Myles Garrett - Has compiled seven sacks, three forced fumbles, 24 tackles and three passes defensed on the season...Three multi-sack games in 2018...Tied for fourth in NFL with seven sacks on the season...Led the Browns with seven sacks and tied for the third-most ever by a Browns rookie, despite only playing in 11 games...Named to the PFWA All-Rookie team...Was the first overall selection of the 2017 NFL Draft...Earned first-team All-America honors in 2015 and 2016, becoming Texas A&M's first ever No. 1 overall selection.

DT Larry Ogunjobi – Recorded a career-best two sacks at NO...Compiled 27 tackles and four sacks on the season while starting every game...Played in 14 games as a rookie in 2017...Finished last season with 32 tackles and one sack... Drafted in the third round (65th overall) of the 2017 NFL Draft out of Charlotte... With the selection, became Charlotte's first ever NFL draft pick after setting the school records for tackles (217), tackles for loss (49.0) and sacks (13).

DT Trevon Coley – Compiled 19 tackles, half of a sack and one fumble recovery on the season while starting every game...Notched a safety at TB...Started 15 games in 2017, registering 41 tackles, two sacks, two passes defensed and one fumble recovery...His 41 tackles in 2017 led the Browns' defensive line...Originally signed by the Baltimore Ravens as an undrafted free agent on May 6, 2016 out of Florida Atlantic University...Signed by the Browns on Jan. 2, 2017.

DE Emmanuel Ogbah – Recorded 1.5 sacks, 16 tackles and six passes defensed on the season...Inactive for Week 2 and 3 due to injury...Started first 10 games of the 2017 season before being placed on IR (foot)...Finished the 2017 season with 29 total tackles, a career-high six passes defensed, two forced fumbles and a fumble recovery...Led the Browns with 5.5 sacks as a rookie in 2016, starting all 16 games...Was a second-round draft choice (32nd overall) by the Browns in 2016.

WILL Genard Avery – Started first game of career at TB...Amassed 12 tackles, 1.5 sacks, two passes defensed, one forced fumble and one fumble recovery on the season...Fifth-round pick (150th overall) of the 2018 NFL Draft by the Browns... Registered 232 tackles at Memphis.

MIKE Christian Kirksey – Started at MIKE for first time this season at TB while amassing 10 tackles, one interception, one fumble recovery and one pass defensed...Recorded second interception of career at TB...Compiled 33 tackles, two interceptions, one fumble recovery and four passes defensed on the season... Inactive for Weeks 2 and 3, his first missed games since he was drafted in 2014...Finished tied for fourth in the NFL with a career-high 138 tackles in 2017... Played every defensive snap for the Browns in 2017...Has registered 314 tackles which is the third-most tackles in the NFL since 2016, per press box totals...Tied a career best with 3.5 sacks, along with career-best marks of passes defensed (five) and forced fumbles (two)...Was a third-round selection (71st overall) of the 2014 NFL Draft.

SAM Jamie Collins Sr. – Recorded first interception of the season at TB... Compiled 45 tackles, two sacks, one interception and three passes defensed... Recorded first sack of the season at Oak...Started the first six games of 2017 before being placed on IR (knee)...Joined the Browns via trade following Week 8 of the 2016 season...Was a Pro Bowl selection and second-team All-Pro in 2015, along with being a Super Bowl XLIX Champion with the New England Patriots.

CB Denzel Ward - Tied for first in NFL with three interceptions...Tied for fifth in NFL with eight passes defensed...Compiled three interceptions, 32 tackles, eight passes defensed one forced fumble and one fumble recovery on the season... Became the first Browns player to record two interceptions in his rookie debut since Clarence Scott in 1971...First-round pick (fourth overall) of the 2018 NFL Draft by the Browns.

CB T.J. Carrie - Recorded first fumble recovery of the season at TB...Recorded a career-high 12 tackles at Oak...Amassed 30 tackles, one fumble recovery and one pass defensed on the season...Also recorded his first career sack at NO... Seventh-round pick (219th overall) by the Oakland Raiders out of Ohio...Acquired by the Cleveland Browns on March 15, 2018 as an unrestricted free agent.

S Damarious Randall - Recorded career-long 50-yard interception return at Oak...Amassed 45 tackles, two interceptions, six passes defensed and one fumble recovery...Started the 37th game of his career at TB...Converted from CB to S this season...Started 12 games in 2017, registering 47 tackles, nine passes defenses, and a career-high four interceptions...In 2016, started nine games while posting 37 tackles, nine pass breakups and three interceptions...Selected in the first round by the Green Bay Packers (30th overall) of the 2015 NFL Draft...Acquired by the Browns via trade on March 14, 2018.

S Jabrill Peppers – Recorded eight tackles and one pass defensed at TB... Compiled 31 tackles, three passes defensed and two fumble recoveries on the season...Is the Browns' primary returner...Returned 15 punts for 146 yards and 12 kickoffs for 253 yards on the season...Started in 13 games during the 2017 season, amassing 57 tackles, one interception, three passes defensed...Returned 30 punts for 180 yards and 14 kickoffs for 318 yards...Selected by, the Browns in the first round (25th overall) of the 2017 NFL Draft out of Michigan.

DEFENSIVE RESERVES

DB Briean Boddy-Calhoun – Started first game of the season at TB while recording 10 tackles and one pass defensed...Recorded 18 tackles and one pass defensed on the season...Originally signed by the Jaguars as an undrafted free agent out of Minnesota...Claimed off waivers by the Browns on Sept. 4, 2016.

DL Carl Davis - Inactive at TB...Recorded one tackle at NO...Registered a careerbest 19 tackles and one half-sack in 2017 for the Ravens...Selected in the third round (90th overall) of the 2015 NFL Draft out of Iowa...Claimed off of waivers the Browns on Sept. 2, 2018.

DB E.J. Gaines - Inactive at TB due to injury...Recorded first interception on the season at Oak...Compiled 11 tackles, one interception and three passes defensed on the season...Selected by the St. Louis Rams in the sixth-round (188th overall) out of Missouri...Signed by the Browns as an unrestricted free agent on March 23, 2018.

LB D'Juan Hines – Recorded three special teams tackles on the season...Originally signed by the Los Angeles Chargers as an undrafted free agent out of Houston... Signed by the Browns on Sept. 22, 2018.

DB Derrick Kindred – Started first game of the season at TB...Compiled 12 tackles on the season...Started 10 games in 2017, finishing with 55 tackle before being placed on reserve/non-football injury (ankle) prior to Week 14.

DL Brian Price - Contributed on defense and special teams at TB...Recorded three tackles on the season...Originally signed by the Green Bay Packers as an undrafted free agent on May 6, 2016 out of Texas-San Antonio...Added to the Browns' practice squad on Sept. 21, 2018.

DB Denzel Rice – Contributed on special teams at TB...Originally signed by the Eagles as an undrafted free agent on May 2, 2015 out of Coastal Carolina...Signed by the Browns on Jan. 31, 2018.

LB Joe Schobert - Inactive at TB due to injury...Leads the Browns with 49 tackles... Recorded first sack of the season at Oak...Compiled one interception, six passes defensed, two fumble recoveries, one forced fumble and 1.5 sacks...2018 Pro Bowl selection...Second in the NFL with 142 total tackles last year...Played every defensive snap for the Browns since 2017 up until getting injured in the third quarter vs. LAC...Has played in all 16 games in each of his two NFL seasons...Was a fourth-round selection (89th overall) of the 2016 NFL Draft.

DL Chris Smith - Compiled 12 tackles on the season...Selected in the fifth round (159th overall) by the Jacksonville Jaguars out of Arkansas...Signed by the Browns as an unrestricted free agent on March 15, 2018.

DL Chad Thomas - Did not play at TB...Third-round pick (67th overall) of the 2018 NFL Draft by the Browns...Started 33 of 49 games at Miami (Fla.), amassing 103 tackles, 11 sacks, eight passes defensed and two forced fumbles.

DB Tavierre Thomas - Contributed on special teams at TB...Signed by the Arizona Cardinals as an undrafted free agent on Apr. 30, 2018 out of Ferris State University...Claimed off of waivers by the Browns on Sept. 2, 2018.

LB Tanner Vallejo - Recorded two special teams tackles at TB...Appeared in 15 games for the Bills during the 2017 season...Selected in the sixth round (195th overall) by the Bills out of Boise State...Claimed off of waivers by the Browns on Sept. 2, 2018.

DL Anthony Zettel - Contributed on defense at TB...Drafted by the Detroit Lions in the sixth round (202nd overall) of the 2016 NFL draft...Signed by the Cleveland Browns on Sept. 6, 2018.

SPECIALISTS

P Britton Colquitt – Averaging 44.9 yards on 54 punts this season...Kicked career-long 79-yard punt at TB...Set Browns record for 40.6 net average in 2017, while also ranking fifth in the NFL setting a career-best gross average (47.6) for the season...Signed by the Browns as a free agent on Aug. 4, 2016.

LS Charley Hughlett – Recorded one forced fumble and three special teams tackles on the season...Has appeared in 55 career games, handling all of the Browns' long-snapping duties in that span...Added four special teams tackles in 2017, taking his career total to 13...Signed to the Browns' active roster from the Chiefs' practice squad on Dec. 24, 2014.

K Greg Joseph- Recorded the game-winning field goal vs. Bal...Connected on eight of nine field goals and six of seven PAT attempts this season...Rookie out of Florida Atlantic, spent training camp with the Miami Dolphins...Converted 57 of 82 field goals over a four-year career at FAU...Finished career as FAU's all-time leader in scoring (336).

HALEY'S COMET

Todd Haley was named offensive coordinator on Jan. 24, 2018. Haley spent the past 21 years coaching in the NFL, including the past six as the offensive coordinator of the Pittsburgh Steelers. Haley oversaw one of the top offensive units in the league during his time in Pittsburgh, which led the NFL with six offensive players being selected to the Pro Bowl in 2017.

Last year, Pittsburgh posted a 31:56 average time of possession for the league's fourth-best average and a 377.9 yards-per-game average, the NFL's third-best output.

Prior to leading one of the NFL's best offenses over the past six years, Haley had three seasons as the head coach of the Kansas City Chiefs. There, he helped the Chiefs win the AFC West Division title in 2010, when Kansas City led the NFL in rushing yards per game (164.3).

EXPERIENCE IS THE BEST TEACHER

Along with Haley, the Browns offense has added assistant coaches with decades of NFL experience. Quarterbacks coach **Ken Zampese** has joined Cleveland's staff for his 20th NFL season and like Haley, Zampese is familiar with the AFC North. Zampese has been either offensive coordinator or quarterbacks coach of the Cincinnati Bengals since 2003 and helped shape QBs Carson Palmer and Andy Dalton into two of the highest-rated statistical passers in Bengals history.

Moreover, running backs/associate head coach **Freddie Kitchens** spent the last 11 seasons with the Arizona Cardinals, having held coaching roles with the RBs, QBs and TEs.

GET REDY

The Browns offense has posted 109 red-zone points through the first seven games of 2018, the franchise's second-best total since 1991.

1991-18 BROWNS TEAM LEADERS: RED ZONE POINTS (GAMES 1-7)

	Year	TD	XPM	FGM	2pt	<u>Pts</u>
1.	2014	14	15	4	Ö	111
2.	2018	12	8	7	4	109
3.	2004	10	15	8	0	99
4.	2007	11	20	4	0	98
5.	2002	9	13	7	1	90
6t.	2003	10	10	6	0	88
6t.	2016	11	11	3	1	88
8.	2000	10	11	5	0	86
9t.	2013	10	14	3	0	83
9t.	2015	7	10	9	2	83

RUNNING THE FIELD

The Browns offense posted 945 rushing yards on 201 attempts for nine touchdowns through the first seven weeks of the 2018 NFL season. The Browns' 945 total rushing yards and 201 attempts are both the league's fourth-best numbers, while the unit's nine rushing scores are tied for third. Moreover, the Browns have the second-best rushing average (4.67) in the NFL since 2016 and finished sixth in the league last season with a 4.46 rushing average.

2016-18 NFL TEAM LEADERS: RUSH AVG

	Team	Att	Yards	Avg
1.	Dallas	1,173	5,524	4.71
2.	Cleveland	935	4,371	4.67
3.	Buffalo	1,169	5,379	4.60

2018 NFL TEAM LEADERS: RUSH YDS

	Team	Att	Yds
1.	L.A. Rams	218	1,072
2.	San Francisco	191	962
3.	Dallas	194	958
4.	Cleveland	201	945

2018 NFL TEAM LEADERS: RUSH TD

	Team	Att	<u>TD</u>
lt.	L.A. Rams	218	11
lt.	New Orleans	166	11
3t.	Cleveland	201	9
Зt.	Baltimore	197	9

2018 NFL TEAM LEADERS: RUSH ATT

4.	Cleveland	201
3.	New England	202
2.	Houston	206
1.	L.A. Rams	218
	Team	Att

2018 NFL TEAM LEADERS: RUSH ATT/G

	Team	G	Att	Att/G
1.	L.A. Rams	7	218	31.1
2.	Seattle	6	180	30.0
3.	Washington	6	177	29.5
4.	Houston	7	206	29.4
5.	New England	7	202	28.9
6.	Cleveland	7	201	28.7

2018 NFL TEAM LEADERS: RUSH AVG

	Team	Att	Yards	Avg
1.	Carolina	157	818	5.21
2.	Denver	171	876	5.12
3.	San Francisco	191	962	5.04
4.	Dallas	194	958	4.94
5.	Detroit	149	734	4.93
6.	L.A. Rams	218	1,072	4.92
7.	L.A. Chargers	178	871	4.89
8.	Kansas City	182	870	4.78
9.	Green Bay	132	622	4.71
10.	Cleveland	201	945	4.70

2018 NFL TEAM LEADERS: RUSH YDS/G

	Team	G	Yds	Yds/G
1.	L.A. Rams	7	1,072	153.1
2.	San Francisco	7	962	137.4
3.	Dallas	7	958	136.9
4.	Carolina	6	818	136.3
5.	Cleveland	7	945	135.0

2018 NFL TEAM LEADERS: RUSH 1ST DOWN

	Team	lst
1.	L.A. Rams	64
2t.	New England	54
2t.	San Francisco	54
4.	Dallas	53
5.	Baltimore	52
6t.	Denver	50
6t.	Kansas City	50
6t.	New Orleans	50
9t.	Cleveland	46
9t.	Philadelphia	46
9t.	L.A. Chargers	46
9t.	Chicago	46

2018 NFL TEAM LEADERS: RUSH (10+ YDS)

	Team	10+
1.	L.A. Chargers	35
2.	L.A. Rams	32
3.	San Francisco	31
4t.	Cleveland	30
4t.	Carolina	30
4t.	Dallas	30

2018 NFL TEAM LEADERS: RUSH (20+ YDS)

	Team	20+
1.	Kansas City	10
2.	Cleveland	9
Зt.	Minnesota	9
Зt.	L.A. Chargers	9

2018 NFL LEADERS: RUSH TD (20+ YDS)

	Team	20+ TD
1.	Cleveland	3
2t.	Five Teams	2

2018 NFL TEAM LEADERS: RUSH (50+ YDS)

Team	50+
N.Y. Jets	3
N.Y. Giants	2
Cleveland	1
Six Other Teams	1
	N.Y. Jets N.Y. Giants Cleveland

2018 NFL LEADERS: RUSH TD (50+ YDS)

	Team	50+ TD
lt.	N.Y. Giants	5
lt.	N.Y. Jets	2
3t.	Cleveland	1
	Olevelana	-
	Miami	1

ORANGE RUSH

In franchise history, the Browns have already rushed for some of the club's best numbers to date in the first half of a season, despite only playing seven games so far. The team's nine rushing scores have already tied for the franchise standard in the category, while its 945 rushing yards are fourth and its 4.70 rushing average is second. Additionally, the unit is tied for the fourth-most rushing first downs (46) and has the second-best total (30) of rushing plays for 10-plus yards.

ALL-TIME BROWNS TEAM LEADERS: RUSH AVG (FIRST HALF OF SEASON)

	Year	Att	Yards	Avg
1.	2016	185	912	4.93
2	2018	201	945	470

ALL-TIME BROWNS TEAM LEADERS: RUSH YDS (FIRST HALF OF SEASON)

	Year	Att	Yds
1.	1985	289	1,228
2.	1978	281	1089
3.	1979	255	993
4.	1981	250	984
5.	2018	201	945

ALL-TIME BROWNS TEAM LEADERS: RUSH 10+ YDS (FIRST HALF OF SEASON)

2.	2018	30
1.	2016	33
	Year	10+

ALL-TIME BROWNS TEAM LEADERS: RUSH TD (FIRST HALF OF SEASON)

	Year	TD
1t.	2018	9
lt.	2010	9
lt.	1987	9
lt.	1985	9
lt.	2014	9
lt.	2007	9

ALL-TIME BROWNS TEAM LEADERS: RUSH 1ST DOWN (FIRST HALF OF SEASON)

	Year	<u>lst</u>
1.	2004	54
2.	2007	50
3.	2014	48
4t.	2018	46
4t.	1993	46

A WELL-RECEIVED AVERAGE

Through the first seven games, Browns WRs have combined for a receiving average of 11.8, the AFC's seventh-best average and the team's highest average in a season since 2014 (13.4).

2018 AFC TEAM LEADERS: REC AVG

	Team	Avg
1.	Kansas City	13.6
2.	L.A. Chargers	13.2
3.	Houston	12.7
4.	N.Y. Jets	12.5
5t.	Miami	12
5t.	Pittsburgh	12
7.	Cleveland	11.8

TAKING OFFENSE

The Browns offensive unit has accrued the league's eighth-most touches with 350. Additionally, the Browns have a league-high four successful two-point conversions, tied for the best total by a Browns team.

2018 NFL TEAM LEADERS: 2PT CONVERSIONS

	Team	2pt
1.	Cleveland	4
2t.	L.A. Chargers	3
2t.	L.A. Rams	3
2t.	New Orleans	3
2t.	Pittsburgh	3
2t.	N.Y. Giants	3

ALL-TIME BROWNS TEAM LEADERS: 2PT CONVERSIONS

	Year	<u>2p</u>	t
1t.	2018	4	4
lt.	1994		4
Зt.	2007	· · · · · · · · · · · · · · · · · · ·	2
Зt.	2015	í	2
3t	2008	· · · · · · · · · · · · · · · · · · ·	2
Зt.	2002		2
Зt.	2016	i	2

2018 NFL TEAM LEADERS: OFF. TOUCHES

	Team	<u>Touch</u>
1.	Baltimore	386
2.	Philadelphia	373
3.	New England	372
4.	L.A. Rams	370
5.	Indianapolis	364
6.	Minnesota	362
7.	Houston	358
8.	Cleveland	350

THE HARD YARDS

With an average of 385.4 scrimmage yards per game and 357.4 total net yards per game, the current Browns team is averaging some of its best numbers in franchise history.

ALL-TIME BROWNS TEAM LEADERS: TOT NET YDS/G

	Year	Tot Yds/G
1.	1981	369.7
2.	1953	365.9
3.	1952	362.7
4.	1966	362.2
5.	1979	360.8
6.	2018	357.4

ALL-TIME BROWNS TEAM LEADERS: SCRIM YDS/G

	Year	Scrim Yds/G
1.	1981	391.8
2.	1953	386.3
3.	2018	385.4
4.	1952	385.4
5.	1979	382.4

SETTLING THE SCORE

The Browns' 21.6 points-per-game average and 2.43 touchdowns-per-game average are both the highest marks by a Browns team since 2007, when the team had a 25.1 points-per-game average and was averaging 2.88 touchdowns per game.

BIG-TIME SECURITY

The 2018 Browns have a group of three players that each started all 16 games last season. OL **Joel Bitonio**, **JC Tretter** and **Kevin Zeitler** headline a front that helped the Browns offense rank sixth in rushing average (4.46). Since 2016, the Browns are second in the entire league in rushing average in such span (4.67). **Bitonio** is in his fifth NFL season, having spent his entire tenure in Cleveland.

GIVE AND TAKE

After only forcing 13 turnovers in 2017, the Browns defense has already surpassed last season with a league-leading 20 takeaways this year (11 interceptions, nine fumble recoveries), four of which came in last week's game at Tampa Bay. It's the unit's most takeaways through the first seven weeks of a season since 1989 (20). The unit currently ties for the most interceptions and has the most fumble recoveries in the NFL.

With the offense giving away seven interceptions and three fumbles this season, the Browns' turnover differential (+10) is the NFL's top tally. Last season, the Browns ranked last in the league with a -28 turnover differential.

2018 NFL TEAM LEADERS: TAKEAWAYS

	Team	<u>Tot</u>
1.	Cleveland	20
2.	Chicago	17
Зt.	Indianapolis	15
Зt.	N.Y. Jets	15
5t.	Miami	14
5t.	New England	14

2018 NFL TEAM LEADERS: INT

	Team	Int
1t.	Cleveland	11
lt.	Chicago	11
lt.	Miami	11
4t.	New Engalnd	10
4t.	N.Y. Jets	10

2018 NFL TEAM LEADERS: OPP. FR

	Team	<u>FR</u>
1.	Cleveland	9
2t.	Buffalo	7
2t.	Houston	7
2t.	Washington	7

2018 TEAM NFL LEADERS: TURNOVER DIFF.

	Team	Takeaways	Giveaway	Diff
1.	Cleveland	20	10	+10
2t.	Chicago	17	10	+7
2t.	Seattle	13	6	+7
4t.	L.A. Rams	12	6	+6
4t.	Washington	11	5	+6

Cleveland Browns at Pittsburgh Steelers | Regular Season Week 8, Game 8

TURNING A NEGATIVE INTO A POSITIVE

In addition to its takeaway ability, the Browns defense has forced 54 plays for negative yards by its opponents, tied for second in the NFL. Additionally, The unit's 34 negative rushing plays by their opponents are league leading.

2018 NFL TEAM LEADERS: OPP. NEG. PLAYS

Team	Tot
Arizona	55
Cleveland	54
Buffalo	54
	Arizona Cleveland

PASS ATTACK

The Browns defense is among the league's best in defending the pass on the ground and in the air, tying for the NFL's eighth-best sacks total (19) and leading in passes defensed (49).

2018 NFL TEAM LEADERS: SACK

	leam	<u>Sacks</u>
1.	Baltimore	27
2t.	Denver	22
2t.	Pittsburgh	22
4t.	Detroit	21
4t.	Indianapolis	21
4t.	Minnesota	21
7.	Arizona	20
8t.	Cleveland	19
8t.	Six Other Teams	19

2018 NFL TEAM LEADERS: PD

Team		PD
1.	Cleveland	49
2.	N.Y. Jets	47
3.	Philadelphia	42

Additionally, the defense's 49 pass breakups are tied for the second most in franchise history through the first half of a season, while its nine forced fumbles are tied for fourth and its 11 interceptions are eighth. The unit's nine opponent fumble recoveries are the most in club annals in the category.

SAFETY PIN

In Week 7, DL **Trevon Coley** stopped Buccaneers RB Peyton Barber in their own end zone for a safety and the unit's first defensive scoring play of the season. The safety marked the 22nd in franchise history and is was the first one since 2014.

The Browns, along the Buffalo Bills, Jacksonville Jaguars and Los Angeles Rams, are the only teams in the NFL to have a safety this season.

DB DOMINANCE

As a DB unit, the Browns rank top 10 in the NFL in forced fumbles (four), passes defensed (25), interceptions (seven) and opponent fumble recoveries (four).

2018 NFL DB UNIT LEADERS: FF

	Team	FF
1.	Washington	6
2.	N.Y. Jets	5
3t.	Cleveland	4
Зt.	Buffalo	4
Зt.	Indianapolis	4
Зt.	Cincinnati	4

2018 NFL DB UNIT LEADERS: FR

	Team	<u>FR</u>
1t.	Cleveland	4
lt.	Tampa Bay	4
Зt.	Arizona	3
Зt.	Houston	3

2018 NFL DB UNIT LEADERS: PD

	Team	PD
1.	Philadelphia	33
2.	N.Y. Jets	31
3.	Minnesota	27
4t.	New England	26
4t.	Kansas City	26
4t.	Houston	26
4t.	Atlanta	26
8t.	Cleveland	25
8t.	Baltimore	25
10t.	Oakland	24
10t.	L.A. Chargers	24
10t.	Miami	24

2018 NFL DB UNIT LEADERS: INT

	Team	Int
1.	Miami	9
2t.	Seattle	8
2t.	Chicago	8
4t.	Cleveland	7
4t.	Indianapolis	7
4t.	New England	7
4t.	Minnesota	7

A FORCE UP FRONT

With 13 sacks this season, the Browns DL ranks tied for ninth in the NFL. Additionally, they're tied for sixth in the league with three forced fumbles and are tied for first with nine passes batted down.

2018 NFL DL UNIT LEADERS: SACKS

Team	Sacks
Indianapolis	16
Minnesota	15
Houston	14.5
Philadelphia	14.5
Arizona	14
L.A. Rams	14
Cincinnati	14
Dallas	13.5
Cleveland	13
Kansas City	13
	Indianapolis Minnesota Houston Philadelphia Arizona L.A. Rams Cincinnati Dallas Cleveland

2018 NFL DL UNIT LEADERS: FF

	Team	<u>FF</u>
1.	Buffalo	7
2t.	Arizona	5
2t.	Carolina	5
4t.	Houston	4
4t.	Chicago	4
6t.	Cleveland	3
6t.	Kansas City	3
6t.	Detroit	3
6t.	Seattle	3

2018 NFL DL UNIT LEADERS: PD

	Team	PD
1t.	Cleveland	9
lt.	Denver	9
3.	Cincinnati	8
4t.	Arizona	7
4t.	L.A. Chargers	7
6t.	Indianapolis	6
6t.	N.Y. Jets	6
6t.	Baltimore	6
9t.	New Orleans	5
9t.	Oakland	5



The Browns have also added experience to the special teams coaching staff, welcoming special teams coordinator Amos Jones. Jones, who most recently was special teams coordinator for the Arizona Cardinals for the past five seasons, is no stranger to the AFC North, having been on the Pittsburgh Steelers' staff from 2007-12. Under Jones' tutelage, two Cardinals special teamers were selected to Pro Bowls and K Chandler Catanzaro tied the NFL record for most consecutive made field goals to begin a career (17) in 2014. In his first season in the desert in 2013, Jones guided P Dave Zastudil to tie the NFL lead with 35 punts inside the 20-yard line. With the Steelers, Jones was a member of a staff that won Super Bowl XLIII, developed WR Antonio Brown into a Pro Bowl kick returner in 2011 and helped Pittsburgh lead the NFL with a franchise record of 1,581 return yards in 2009. Jones has a total of 37 years of coaching experience at the high school, college and professional levels.

RETURN POLICY

The Browns returners have combined for the league's seventh-most punt return yards (165), seventh-most kickoff return yards (397) and fourth-most total kick return yards (652) through the first seven games of 2018. On the opposite end, the Browns are ranked 10th in the league with 185 kickoff return yards against.

BONUS BALL

The Browns tied a franchise record by playing in their fourth overtime game in Week 7 this year. The team also played in four in 1989. The Browns are the first NFL team since Arizona in 2011 to play four overtime games in a season.

IMPORTANT DATES

Oct. 30	Trading deadline
Jan. 5-6	Wild Card Playoff Games
Jan. 12-13	Divisional Playoff Games
Jan. 20	AFC and NFC Championship Games
Jan. 26	Senior Bowl (Mobile, Ala.)
Jan. 27	Pro Bowl (Orlando, Fla.)
Feb. 3	Super Bowl LIII (Atlanta, Ga.)
Feb. 26-March 4	Combine (Indianapolis, Ind.)
March 13	2019 league year begins
April 25-27	NFL Draft

AWAKEN THE SLEEPING GIANT

General Manager **John Dorsey** was named to his current position on Dec. 7, 2017, following Week 13 of the 2017 NFL season. Since then, Dorsey has enhanced the roster through free agency and trades, as well as taking advantage of the Browns' draft selections.

Dorsey also bolstered the roster off the field, headlined by the additions of Assistant General Manager Eliot Wolf and vice president of player personnel Alonzo Highsmith. Both Wolf and Highsmith's connection to Dorsey spans from the trio's time and experience with the Green Bay Packers. Dorsey was first hired by the Packers as a college scout, joining Hall of Famer Ron Wolf's staff, who is also the father of Eliot.

Dorsey served as general manager of the Kansas City Chiefs from 2013-16. During that time, Dorsey's teams earned three postseason berths and a 2016 AFC West title. The Chiefs also won at least nine games a year in that span and registered a 43-21 (.672) overall record, the NFL's fourth-highest winning percentage.

As the Chiefs' GM, Dorsey selected three players who went on to earn first team All-Pro honors and were also selected to multiple Pro Bowls, including TE Travis Kelce (third round, 2013), CB Marcus Peters (first round, 2015) and WR Tyreek Hill (fifth round, 2016). In 2017, he drafted RB Kareem Hunt (third round), who led the NFL in rushing during his rookie season and was selected to the Pro Bowl. The year prior in 2016, LB D.J. Alexander (sixth round, 2015) was also selected to the Pro Bowl.

APRIL SHOWERS BRING PRO BOWL FLOWERS

Dorsey's career success in the spring has been evident in the winter, as he's selected a rookie Pro Bowler in each NFL Draft since 2015.

DORSEY'S DRAFT SELECTIONS TO MAKE THE PRO BOWL AS ROOKIES SINCE 2015

<u>Year</u>	Rnd	Pick	Overall	Player	Pos	<u>College</u>
2017	3	22	86	Kareem Hunt	RB	Toledo
2016	5	28	165	Tyreek Hill	WR	West Alabama
2015	1	18	18	Marcus Peters	CB	Washington

2018 DRAFT CLASS

Player	Pos.	College	Round	Overall
Baker Mayfield	QB	Oklahoma	1	1
Denzel Ward	DB	Ohio State	1	4
Austin Corbett	OL	Nevada	2	33
Nick Chubb	RB	Georgia	2	35
Chad Thomas	DL	Miami (Fla.)	3	67
Antonio Callaway	WR	Florida	4	105
Genard Avery	LB	Memphis	5	150
Damion Ratley	WR	Texas A&M	6	175
Simeon Thomas	DB	Louisiana	6	188



WR | **80 JARVIS LANDRY**

LEADING LANDRY

WR **Jarvis Landry** finished 2017 with a league-best 112 receptions for 987 yards and a career-best nine touchdowns. Not only did his number of receptions pace the NFL, but it was the best in the league since 2015 and marked a new career high. Since last year, Landry is third among all NFL receivers in receptions (153).

2017-18 NFL RECEIVING LEADERS: REC

	Player	G	Tgt	Rec
1.	Adam Thielen	23	231	158
2.	Michael Thomas	22	207	157
3.	Jarvis Landry	23	243	153
3. 4t.	Jarvis Landry Keenan Allen	23 23	243 215	153 143

1ST-AND-JUICE

Landry was seventh in the league for receptions caught for first downs (60) last season. Since 2014, he's also seventh in the NFL in the same category (240).

2014-18 NFL RECEIVING LEADERS: 1ST-DOWN REC

	Player	G	Tgt	Rec	lst
1.	Julio Jones	68	724	464	338
2.	Antonio Brown	67	763	512	327
3.	DeAndre Hopkins	70	715	408	299
4.	Mike Evans	67	635	349	275
5.	Demaryius Thomas	71	694	422	255
6.	Larry Fitzgerald	69	603	414	241
7.	Jarvis Landry	71	652	441	240

SEEING RED

Landry posted career highs in red-zone receiving and red-zone touchdowns last year with 17 receptions and all nine of his 2017 scores coming inside the 20. His 17 receptions paced all NFL players on the year, while his touchdowns were second to only Seattle's Jimmy Graham (10). Landry continues to impress in the red zone in 2018.

2017-18 NFL RECEIVING LEADERS: RED-ZONE REC

	Player	G	Tgt	Rec
1.	Alvin Kamara	22	29	23
2t.	Jarvis Landry	23	34	22
2t.	Davante Adams	20	36	22
4.	Michael Thomas	22	28	20
5.	Cooper Kupp	21	29	19

2017-18 NFL RECEIVING LEADERS: RED-ZONE TD

	Player	G	Rec	TD
1.	Davante Adams	20	22	13
2t.	Jarvis Landry	23	22	11
2t.	Jimmy Graham	22	17	11
2t.	Alshon Jeffery	20	13	11
5t.	Zach Ertz	21	17	10
5t.	DeAndre Hopkins	22	15	10

5 AND 50

In his first five seasons, Landry has recorded at least five receptions and 50 receiving yards in 42 games. The tally is fifth best in the league since 2014. His total of 37 games through last season tied with Cincinnati's A.J. Green (2011-14) for the most by any NFL player in the first four years of a career (2014-17).

2014-18 NFL RECEIVING LEADERS: GAMES WITH 5+ REC AND 50+ REC YDS.

	Player	Tot
1.	Antonio Brown	55
2.	Julio Jones	53
3.	Demaryius Thomas	50
4.	DeAndre Hopkins	46
5.	Jarvis Landry	42
6t.	Larry Fitzgerald	40
6t.	A.J. Green	40
6t.	Golden Tate	40
9t.	Mike Evans	37
9t.	Odell Beckham Jr.	37

Now in his fifth NFL season, Landry's 42 games rank tied for eighth all time among players in their first five years, along with Chad Johnson (2001-05) and Jimmy Graham (2010-14). With nine games left in 2018, Landry is only five games shy of Antonio Brown's (2011-14) record mark of 47 games.

HIGH-FIVE

The only player in the NFL to have at least five receptions in all 16 games last year, Landry became just the fourth player (fifth time overall) to accomplish the feat. He joined Jimmy Smith (2001), Pierre Garcon (2013) and Antonio Brown (2013-14).

His streak of 20 games (min. five receptions) that dated back to the 2016 season was the longest active and was the second longest in league history.

NFL ALL-TIME RECEIVING STREAKS: CONSECUTIVE GAMES WITH 5+ RECEPTIONS

	Player	Tot	Streak
1.	Antonio Brown	36	Sept. 8, 2013-0ct. 1, 2015
2.	Jarvis Landry	20	Jan. 1, 2017-Sept. 30, 2018
3.	Laveranues Coles	19	Sept. 29, 2002-Oct. 12, 2003

AN UNSTOPPABLE FOURCE

With a streak that dated back to the 2016 season, Landry posted 22 consecutive games with at least four receptions. The total tied with Cris Carter and Herman Moore for the 10th-longest streak in NFL history and was the longest active streak in the league when it ended in Week 6.

NFL ALL-TIME NFL RECEIVING LEADERS: CONSECUTIVE GAMES WITH 4+ REC

	Player	Tot	Streak
1.	Julio Jones	38	Sept. 8, 2013-Sept. 18, 2016
2.	Antonio Brown	36	Sept. 8, 2013-0ct. 1, 2015
3.	Sterling Sharpe	34	Oct. 4, 1992-Oct. 9, 1994
4.	Marvin Harrison	30	Oct. 14, 2001-Sept. 7, 2003
5.	Odell Beckham Jr.	28	Oct. 19, 2014-Sept. 25, 2016
6t.	Brandon Marshall	24	Nov. 25, 2012-Sept. 14, 2014
6t.	Lionel Taylor	24	Nov. 6, 1960-Sept. 21, 1962
8t.	Antonio Brown	23	Oct. 25, 2015-Dec. 11, 2016
8t.	Haywood Jeffires	23	Sept. 8, 1991-Nov. 1, 1992
8t.	Odell Beckham Jr.	23*	Oct. 9, 2016-Pres.
10t.	Jarvis Landry	22	Jan. 1, 2017-Oct. 7, 2018
10t.	Cris Carter	22	Sept. 3, 1995-Oct. 6, 1996
10t.	Herman Moore	22	Dec. 25, 1994-Sept. 29, 1996

*Active

400 Club

With 441 career receptions, Landry is just one of seven players to have 400-plus catches since 2014, including Antonio Brown (512), Julio Jones (464), Demaryius Thomas (422), Larry Fitzgerald (414), Golden Tate (409) and DeAndre Hopkins (408).

ROAD WARRIOR

In away stadiums since 2014, Landry had posted the league's second-most receptions (240), third-best receptions-per-game average (6.9), sixth-most receiving first downs (123) and 10th-most receiving yards (2,283).

Cleveland Browns at Pittsburgh Steelers | Regular Season Week 8, Game 8

TWO AT A TIME

Since Week 2 of his rookie season in 2014, Landry has caught at least two passes in 70 consecutive games. His streak is the best in the NFL since 2014 and is the second longest that's active, behind only Pittsburgh's Antonio Brown (103).

2014-18 ACTIVE NFL RECEIVING LEADERS: CONSECUTIVE GAMES WITH 2+ REC

	Player	Tot	<u>Streak</u>
1.	Jarvis Landry	70	Since Sept. 14, 2014
2.	Larry Fitzgerald	68	Since Sept. 14, 2014*
3.	Antonio Brown	67	Since Sept. 7, 2014*

^{*}Missed two games due to injury

ACTIVE NFL RECEIVING LEADERS: CONSECUTIVE GAMES WITH 2+ REC

	Player	Tot	Streak
1.	Antonio Brown	106	Since Oct. 23, 2011
2.	Jarvis Landry	70	Since Sept. 14, 2014
3.	Larry Fitzgerald	68	Since Sept. 14, 2014

NFL ALL-TIME NFL RECEIVING LEADERS: CONSECUTIVE GAMES WITH 2+ REC

	Player	Tot	<u>Streak</u>
1.	Tim Brown	147	Oct. 10, 1993-Oct. 27, 2002
2.	Jerry Rice	146	Sept. 8, 1991-Sept. 9, 2001
3.	Marvin Harrison	110	Oct. 20, 1996-Nov. 2, 2003
4.	Antonio Brown	106*	Oct. 23, 2011-Pres.
5.	Larry Fitzgerald	97	Nov. 21, 2004-Dec. 19, 2010
6.	Cris Carter	91	Dec. 21, 1991-Dec. 7, 1997
7.	Reggie Wayne	82	Sept. 13, 2009-Nov. 30, 2014
8.	Marshall Faulk	81	Nov. 23, 1997-Sept. 14, 2003
9.	Roddy White	77	Dec. 23, 2007-Nov. 25, 2012
10.	Brandon Marshall	73	Dec. 10, 2006-Nov. 13, 2011
11t.	Jarvis Landry	70*	Sept. 14, 2014-Pres.
11t.	Terrell Owens	70	Sept. 12, 2004-Sept. 20, 2009

^{*}Active

TURNPIKE COMPANY

Landry and Pittsburgh's Antonio Brown are the only players to record the following receiving milestones since 2014:

- 1.100 receptions in 2017 (Landry 112, Brown 101).
- 2. 200 total receptions from 2016-17 (Brown 207, Landry 206).
- 3. 300 total receptions from 2015-17 (Brown 343, Landry 316).
- 4. 400 total receptions from 2014-17 (Brown 472, Landry 400).

DOUBLE TROUBLE

Since his sophomore season in 2015, Landry has reeled in double-digit receptions in eight games, the league's fourth-best total in that span. He's also caught 11 passes or more in four games, which is also ranked No. 4 in the NFL in that span.

2015-18 NFL RECEIVING LEADERS: GAMES WITH 10+ REC

	Player	Tot
1.	Antonio Brown	14
2t.	Larry Fitzgerald	9
2t.	Julio Jones	9
4.	Jarvis Landry	8
5.	Zach Ertz	7

2015-18 NFL RECEIVING LEADERS: GAMES WITH 11+ REC

	Player	Tot
1.	Antonio Brown	8
2t.	Keenan Allan	5
2t.	Julio Jones	5
4t.	Jarvis Landry	4
4t.	Adam Thielen	4

A HANDFUL OF CATCHES

Landry has registered at least five catches in 54 career games, giving him the best mark all time among players in their first five seasons. His total is three ahead of the next-best total of 49 belonging to Cincinnati's A.J. Green (2011-15) and four ahead of Houston's DeAndre Hopkins (2013-17). Additionally, he ranks third in the NFL since 2014, behind Pittsburgh's Antonio Brown (57) and Denver's Demaryius Thomas (57).

2014-18 NFL RECEIVING LEADERS: GAMES WITH 5+ REC

	Player	Tot
lt.	Antonio Brown	57
lt.	Demaryius Thomas	57
3.	Jarvis Landry	54
4.	Julio Jones	53
4. 5.	DeAndre Hopkins	51
6.	Golden Tate	48
7.	Larry Fitzgerald	46
8.	Odell Beckham Jr.	43
9.	A.J. Green	41
10.	Brandin Cooks	40

FAMILIAR FACES

Landry's 171 career receptions (third), 6.6 receptions-per-game average (tied for third), 104 receiving first downs (fourth), 1,881 receiving yards (sixth) and 72.3 yards-per-game average (seventh) all rank in the NFL's top 10 among receivers facing divisional opponents since 2014.

ALL-PURPOSE PLAYER

Landry's 6,231 all-purpose yards rank fifth compared to the rest of active players in each of their first four seasons (2014-17). Currently in his fifth season, Landry's 6,730 all-purpose yards are 10th among active players in their first five years.

NFL ALL-PURPOSE YDS LEADERS: ACTIVE PLAYERS THROUGH FIRST FIVE YEARS

	Player	Years	A-P Yds
1.	Darren Sproles	2005-10	9,956
2.	Ted Ginn	2007-11	8,525
3.	Adrian Peterson	2007-11	8,477
4.	Le'Veon Bell	2013-17	8,000
5.	Antonio Brown	2010-14	7,837
6.	LeSean McCoy	2009-13	7,600
7.	Frank Gore	2005-09	7,392
8.	Jamaal Charles	2008-12	7,064
9.	Randall Cobb	2011-15	6,827
10.	Jarvis Landry	2014-18	6,730

MADE WITH 67.6% REAL JUICE

Landry's overall reception percentage of 69.6 was the fourth best among receivers who were targeted 100-plus times last season. It marked the second consecutive year Landry finished among the league's leaders, as he was also fourth in 2016 (71.8). It was also the third time in four years he received such ranking, after pacing the NFL as a rookie in 2014 (75.0).

His career reception percentage (67.6) is 10th among the league's receivers since 2014 who have been targeted over 300 times.

2014-18 NFL RECEIVING LEADERS: REC PCT BY WR TARGETED 300+ TIMES

	Player	Tgt	Rec	Rec Pct
1.	Michael Thomas	328	249	75.9
2.	Cole Beasley	322	228	70.8
3.	Doug Baldwin	451	319	70.7
4.	Golden Tate	584	409	70.0
5.	Adam Thielen	354	247	69.8
6.	Larry Fitzgerald	600	414	69.0
7.	Randall Cobb	459	313	68.2
8.	Stefon Diggs	364	248	68.1
9.	Keenan Allen	432	293	67.8
10.	Jarvis Landry	652	441	67.6

KEEPIN' IT 100

Landry is one of just 20 Browns in history to record multiple 100yard receiving games through the first seven games of a season and is the first to do so since Gary Barnidge (three) in 2015.

3RD DOWN'S A CHARM

Landry proved to be a go-to target on third downs last season, tying for the fourth-best receptions total (28) in the NFL, a new career high. Since then, Landry's 41 receptions are still one of the best numbers in the league.

2017-18 NFL RECEIVING LEADERS: 3RD-DOWN REC

	Player	G	Tgt	Rec
1.	Adam Thielen	23	82	53
2.	Keenan Allen	23	75	47
3.	Jarvis Landry	23	63	41
4t.	Julio Jones	23	61	39
4t.	Golden Tate	22	61	39
4t.	Michael Thomas	22	57	39
7.	DeAndre Hopkins	22	69	38
8t.	Antonio Brown	20	63	37
8t.	Larry Fitzgerald	23	60	37
10.	Duke Johnson Jr.	23	47	36

Dating back to when he entered the league in 2014, Landry has consistently reeled in the ball on third down.

2016-18 NFL RECEIVING LEADERS: 3RD-DOWN REC

	Player	G	Tgt	Rec
1.	Adam Thielen	39	111	73
2.	Jarvis Landry	39	98	67
3.	DeAndre Hopkins	38	118	66
4.	Golden Tate	38	101	62
5.	Larry Fitzgerald	39	99	61
6t.	Duke Johnson Jr.	39	78	58
6t.	Demaryius Thomas	39	102	58

2015-18 NFL RECEIVING LEADERS: 3RD-DOWN REC

	Player	G	Tgt	Rec
1.	Antonio Brown	51	161	97
2.	DeAndre Hopkins	54	170	96
3t.	Jarvis Landry	55	141	88
Зt.	Golden Tate	54	143	88
5.	Demaryius Thomas	55	153	86
6.	Duke Johnson Jr.	55	104	81

2014-18 NFL RECEIVING LEADERS: 3RD-DOWN REC

	Player	G	Tgt	Rec
1.	Antonio Brown	67	215	133
2.	Golden Tate	70	192	122
3.	DeAndre Hopkins	70	209	119
4.	Demaryius Thomas	71	205	117
5.	Jarvis Landry	71	170	110

TOP TIER

Since entering the league in 2014, Landry ranks among the NFL's best in the following categories:

2014-18 NFL LEADERS: REC

	Player	G	Rec
1.	Antonio Brown	67	512
2.	Julio Jones	68	464
3.	Jarvis Landry	71	441

2014-18 NFL LEADERS: TGT

	Player	G	Tgt
1.	Antonio Brown	67	763
2.	Julio Jones	68	724
3.	DeAndre Hopkins	70	715
4.	Demaryius Thomas	71	694
5.	Jarvis Landry	71	652

2014-18 NFL LEADERS: REC/G

	Player	G	Rec	Rec/G
1.	Antonio Brown	67	512	7.6
2t.	Julio Jones	68	464	6.8
2t.	Odell Beckham Jr.	54	366	6.8
4t.	Keenan Allen	46	293	6.4
4t.	Julian Edelman	42	267	6.4
6	Jarvis Landry	71	441	6.2

2014-18 NFL LEADERS: SCRIM YDS/TOUCH

	Player	Touches	Scrim	Scrim
			<u>Yds</u>	Yds/Touch
1.	Julio Jones	467	7,156	15.3
2.	DeAndre Hopkins	409	5,763	14.1
3.	Antonio Brown	522	6,877	13.2
4.	Demaryius Thomas	422	5,327	12.6
5.	Golden Tate	437	4,827	11.0
6.	Larry Fitzgerald	416	4,438	10.7
7.	Jarvis Landry	467	4,646	9.9
8.	Duke Johnson Jr.	485	3,120	6.4

2014-18 NFL LEADERS: YDS AFTER CATCH

	Player	Rec	Yds	YAC
1.	Golden Tate	409	4,691	2,802
2.	Travis Kelce	345	4,463	2,407
3.	Julio Jones	464	7,129	2,373
4.	Jarvis Landry	441	4,527	2,372
5.	Le'Veon Bell	267	2,261	2,357
6.	Antonio Brown	512	6,827	2,333
7.	Randall Cobb	313	3,573	1,969
8.	Theo Riddick	243	1,966	1,924
9.	Demaryius Thomas	422	5,327	1,921
10.	Odell Beckham Jr.	366	5,073	1,851



In Week 2 at the Los Angeles Chargers last season, Landry hauled in 13 receptions, tying him for the league's highest mark on the year (Larry Fitzgerald). It also matched his single-game career high set in Week 12 of 2015 at the New York Jets.

With two 13-plus reception games in away stadiums for his career, Landry ties for No. 2 all time in the category.

ALL-TIME NFL RECEIVING LEADERS: 13+ REC IN AWAY STADIUMS

	Player	No.
1	Marvin Harrison	3
2t.	Jarvis Landry	2
2t.	Anquan Boldin	2
2t.	Dwayne Bowe	2
2t.	Bobby Engram	2
2t.	Larry Fitzgerald	2
2t.	Tony Gonzalez	2
2t.	Kellen Winslow	2
2t.	Jason Witten	2

Landry's overall total number of games with double-digit receptions in the same category (seven) is tied for the 11th-best tally in history.

CONFERENCE CONFIDENCE

Since 2014, Landry has accumulated the NFL's second-most receptions versus AFC teams (326), the second-best receptions-per-game average (6.2) and the third-most first-down catches (183).

2014-18 NFL RECEIVING LEADERS: REC AND REC/G VS. AFC TEAMS

2.	Jarvis Landry	324	6.2
1.	Antonio Brown	361	7.5
	Player	Rec	Rec/G

2014-18 NFL RECEIVING LEADERS: 1ST-DOWN REC VS. AFC TEAMS

	Player	lst
1.	Antonio Brown	231
2.	DeAndre Hopkins	208
3.	Jarvis Landry	183

ABOVE-AVERAGE START

With one game left to play in the first half of the 2018 season, Landry's receptions-per-game average (5.9) and receptions (41) rank fourth and tied for ninth, respectively, by a Brown in the first half of a season.

FAST START

Landry's 41 receptions on the year is a top-five number produced by a Brown through the first seven games of a season.

ALL-TIME BROWNS RECEIVING LEADERS: REC THROUGH FIRST SEVEN GAMES

	Player	Year	Rec
lt.	Jordan Cameron	2013	45
lt.	Ozzie Newsome	1984	45
3.	Mac Speedie	1952	42
4.	Jarvis Landry	2018	41

JarVIs Landry

Landry collected six points on nine receiving touchdowns last year. The total not only beat his previous career high by four, but also tied for the fourth-best total in the league. Since 2017, Landry's receiving touchdowns mark ties for eighth in the league among WRs.

2017-18 NFL RECEIVING LEADERS: TD (WR)

		Player	<u> </u>	<u>lgt</u>	IЦ
	1.	DeAndre Hopkins	22	245	17
	2.	Davante Adams	20	188	16
	3.	Antonio Brown	20	235	15
	4.	Tyreek Hill	22	166	14
	5t.	A.J. Green	23	211	13
	5t.	Alshon Jeffery	20	159	13
	7.	Marvin Jones Jr.	22	144	12
	8t.	Jarvis Landry	23	243	11
	8t.	Stefon Diggs	21	168	11
	8t.	Devin Funchess	22	158	11

CATCHING ON QUICKLY

With 441 career receptions in his fifth year, Landry broke the NFL record for most catches in the first five years of a career against the Ravens in Week 5. In addition to shattering the record for most receptions through the first four years of a career last season, Landry ranks second for most receptions during the first two years of a career (194) and is tied for most in the first three years of a career (288).

NFL ALL-TIME RECEIVING LEADERS: MOST REC IN FIRST FIVE YEARS

	Player	Years	G	Rec
1.	Jarvis Landry	2014-18	71	441
2.	Larry Fitzgerald	2004-08	76	426
3.	Torry Holt	1999-2003	80	423
4.	A.J. Green	2011-15	76	415
5t.	Julio Jones	2011-15	65	414
5t.	Randy Moss	1998-02	80	414
7t.	Anquan Boldin	2003-07	68	413
7t.	Marvin Harrison	1996-2000	76	413
7t.	DeAndre Hopkins	2013-17	79	413
7t.	Brandon Marshall	2006-10	75	413



DL | **95 MYLES GARRETT**

TROUBLE MAKER

DL Myles Garrett has been a problem for opposing QBs since last year, registering 14 sacks in just 18 career games. The total is tied for the fourth-best mark by an active player in his first 18 career games. Additionally, it's the most ever by a Brown in the category and is already the fourth most in franchise history by a player in his first two years, just 5.5 short of Reggie Camp's record in 1983-84 (18.5).

ALL-TIME NFL DEFENSIVE LEADERS: SACKS IN FIRST 18 CAREER GAMES AMONG ACTIVE PLAYERS

	Player	Year(s)	Sacks
lt.	Joey Bosa	2016-17	16
lt.	Clay Matthews	2009-10	16
3.	Von Miller	2011-12	14.5
4t.	Myles Garrett	2017-18	14
4t.	Julius Peppers	2002-03	14
6.	Terrell Suggs	2003-04	13
7.	Brian Orakpo	2009-10	12
8.	Aaron Donald	2014-15	11.5
9.	Ndamukong Suh	2010-11	11
10.	Jacquies Smith	2014-15	10.5

ALL-TIME BROWNS DEFENSIVE LEADERS: SACKS IN FIRST 18 CAREER GAMES

	Player	Year(s)	Sacks
1.	Myles Garrett	2017-18	14
2t.	Marcus Benard	2009-10	11
2t.	Kamerion Wimbley	2006-07	11

ALL-TIME BROWNS DEFENSIVE LEADERS: SACKS IN FIRST TWO CAREER SEASONS

	Player	Year(s)	<u>Sacks</u>
1.	Reggie Camp	1983-84	18.5
2.	Kamerion Wimbley	2006-07	16
3.	Jabaal Sheard	2011-12	15.5
4.	Myles Garrett	2017-18	14
5.	Michael Dean Perry	1988-89	13

MYLES THE MAGNIFICENT

Through seven games this year, Garrett is tied for the fourthmost sacks in the NFL with seven.

2018 NFL DEFENSIVE LEADERS: SACKS

	Player	G	<u>Sacks</u>
1.	Aaron Donald	7	8
2t.	Danielle Hunter	7	7.5
2t.	Von Miller	7	7.5
4t.	Myles Garrett	7	7
4t.	J.J. Watt	7	7
6t.	Bradley Chubb	7	6.5
6t.	Chandler Jones	7	6.5
8t.	Geno Atkins	7	6
8t.	Jason Pierre-Paul	6	6
8t.	T.J. Watt	6	6

EARLY SUCCESS

Garrett's seven sacks in 2018 are the most by a Brown through the first seven games of a season.

ALL-TIME BROWNS DEFENSIVE LEADERS: SACKS THROUGH FIRST SEVEN GAMES

	Player	Year	Sacks
1.	Myles Garrett	2018	7
2.	Anthony Pleasant	1995	6.5
3.	Courtney Brown	2003	6
4.	Jamir Miller	2001	6
5.	Reggie Camp	1985	5.5

A FORCE TO BE RECKONED WITH

Garrett has forced three fumbles this season, tying him for the fourth-highest total in the league and the second highest among DEs.

2018 NFL DEFENSIVE LEADERS: FF (DE)

	Player	G	FF
1.	J.J. Watt	7	4
2t.	Myles Garrett	7	3
2t.	Frank Clark	6	3
2t.	Jerry Hughes	7	3
2t.	Chandler Jones	7	3

Among all NFL defenders, only Garrett, Houston's J.J. Watt and Denver's Von Miller have registered at least seven sacks and forced at least three fumbles this season. In Browns history, he's the first player to do so in the first seven weeks of a season.

In league history, Garrett is just the fourth No. 1 overall pick to accomplish the feat.

<u>Player</u>	Year	Sacks	<u>FF</u>
Bruce Smith	1994	7	3
Myles Garrett	2018	7	3

A FORCEFUL PRESENCE

With four career forced fumbles, Garret ranks tied for third in Browns history by a player in his first two seasons and tied for second by a player in his first 18 games.

ALL-TIME BROWNS DEFENSIVE LEADERS: FF (FIRST TWO YEARS)

	Player	Years	Tot
1.	Jabaal Sheard	2011-12	6
2.	Kamerion Wimbley	2006-07	5
3t.	Myles Garrett	2017-18	4
Зt.	Mark Word	2002	4
5t.	Daylon McCutcheon	1999-2000	3
5t.	Wali Rainer	1999-2000	3
5t.	Joe Schobert	2016-17	3
5t.	K'Waun Williams	2014-15	3

ALL-TIME BROWNS DEFENSIVE LEADERS: FF (FIRST 18 GAMES)

	Player	Year(s)	<u>FF</u>
1.	Jabaal Sheard	2011-12	5
2.	Myles Garrett	2017-18	4
3.	Mark Word	2002	4
4.	Wali Rainer	1999-2000	2
5.	Marcus Spriggs	1999-2000	2

OVER ACHIEVER

Garrett has posted multiple sacks in three games this year, the league's best mark and already tied for the second by a Brown in a single season.

2018 NFL DEFENSIVE LEADERS: GAMES (2+ SACKS)

	Player	Tot
1.	Myles Garrett	3
2t.	Geno Atkins	2
2t.	Bradley Chubb	2
2t.	Jadeveon Clowney	2
2t.	Aaron Donald	2
2t.	Cameron Jordan	2
2t.	Von Miller	2
2t.	J.J. Watt	2
2t.	T.J. Watt	2

ALL-TIME BROWNS DEFENSIVE LEADERS: SINGLE-SEASON GAMES (2+ SACKS)

	Player	Year	Tot
1.	Jamir Miller	2001	4
2t.	Myles Garrett	2018	3
2t.	Reggie Camp	1984	3
2t.	Michael Dean Perry	1990	3
2t.	Michael Dean Perry	1991	3
2t.	Anthony Pleasant	1993	3

His three games are already the most in the first half of a season in Browns history and are tied for 10th in the league in the same category since 2000.

ALL-TIME BROWNS DEFENSIVE LEADERS: GAMES WITH 2+ SACKS IN FIRST HALF OF A SEASON

	Player	Year	Tot
1.	Myles Garrett	2018	3
2t.	Charles Buchanan	1988	2
2t.	Jamir Miller	2001	2
2t.	Michael Dean Perry	1990	2
2t.	Michael Dean Perry	1991	2
2t.	Mark Word	2002	2

ALL-TIME BROWNS DEFENSIVE LEADERS: SINGLE-SEASON GAMES (2+ SACKS)


	Player	Year	Tot
1.	Jamir Miller	2001	4
2t.	Reggie Camp	1984	3
2t.	Myles Garrett	2018	3
2t.	Michael Dean Perry	1990	3
2t.	Michael Dean Perry	1991	3
2t.	Anthony Pleasant	1993	3

Among active players, Garrett has posted multiple sacks on four occasions to tie for the NFL's eighth-best total in a player's first two career seasons.

ALL-TIME NFL DEFENSIVE LEADERS: GAMES 2+ SACKS IN FIRST TWO YEARS (ACTIVE)

	Player	Years	Tot
lt.	Jason Pierre-Paul	2010-11	7
lt.	J.J. Watt	2011-12	7
3.	Terrell Suggs	2003-04	6
4t.	Joey Bosa	2016-17	5
4t.	Khalil Mack	2014-15	5
4t.	Clay Matthews	2009-10	5
4t.	Von Miller	2011-12	5
8t.	Myles Garrett	2017-18	4
8t.	Ezekiel Ansah	2013-14	4
8t.	Vic Beasley	2016-16	4
8t.	Justin Houston	2011-12	4
8t.	Chandler Jones	2012-13	4
8t.	Yannick Ngakoue	2017-17	4
8t.	Brian Orakpo	2009-10	4
8t.	Cameron Wake	2009-10	4

His four games are already the most by a Brown in his first two NFL seasons.



QB | **6 BAKER MAYFIELD**

ROOKIE MOVE

Among the NFL's rookie QBs this year, QB **Baker Mayfield** leads the pack in several categories, including passing yards per game (258.2), completions per game (21.6), attempts per game (37.4), completion percentage (57.8) and rating (78.5).

2018 NFL ROOKIE PASSING LEADERS: YDS/G

	Player	Yds/G
1.	Baker Mayfield	258.2
2.	Sam Darnold	221.7
3.	Josh Rosen	164.0

2018 NFL ROOKIE PASSING LEADERS: CMP/G

	Player	Cmp/G
1.	Baker Mayfield	21.6
2.	Sam Darnold	17.7
3.	Josh Rosen	14.2

2018 NFL ROOKIE PASSING LEADERS: ATT/G

	Player	Att/G
1.	Baker Mayfield	37.4
2.	Sam Darnold	31.6
3.	Josh Rosen	25.8

2018 NFL ROOKIE PASSING LEADERS: CMP PCT

	Player	Cmp Pct
1.	Baker Mayfield	57.8
2.	Sam Darnold	56.1
3.	Josh Rosen	55.0

2018 NFL ROOKIE PASSING LEADERS: RATE

	Player	Rat <u>e</u>
1.	Baker Mayfield	78.5
2.	Sam Darnold	74.3
3.	Josh Rosen	66.0

SHAKE'N BAKE

In his first NFL start (Week 4), Mayfield completed 21 of 41 passes for 295 yards and two touchdowns. His 295 passing yards were the fifth most by a QB selected No. 1 overall in the Super Bowl era in their first career start.

MOST PASS YDS IN DEBUT START BY QB TAKEN NO. 1 OVERALL SINCE 1970

	<u> Player </u>	<u>Year</u>	<u>Yds</u>
1.	Cam Newton	2011	422
2.	Vinny Testaverde	1987	369
3.	Andrew Luck	2012	309
4.	Peyton Manning	1998	302
5.	Baker Mayfield	2018	295
6.	Sam Bradford	2010	253

STELLAR DEBUT

Mayfield's 100.1 passer rating and 73.9 completion percentage were the highest totals ever by a Browns rookie in their NFL debut (minimum 15 attempts) in Week 3 of this season.

ALL-TIME BROWNS ROOKIE PASSING LEADERS: PASSER RATING (MIN. 15 ATT.) IN NFL DEBUT

	Player	Date	Rate
1.	Baker Mayfield	9/20/2018	100.1
2.	Colt McCoy	10/17/2010	80.5
3.	Thaddeus Lewis	12/30/2012	83.3

ALL-TIME BROWNS ROOKIE PASSING LEADERS: CMP PCT (MIN. 15 ATT.) IN NFL DEBUT

	Player	Date	Att	Cmp	<u>Pct</u>
1.	Baker Mayfield	9/20/2018	23	17	73.91
2.	Cody Kessler	9/25/2016	33	21	63.64
3.	DeShone Kizer	9/10/2017	30	20	66.67

THE COMPLETION PACKAGE

Mayfield's 73.9 completion percentage in his NFL debut also tied with Hall of Famer Fran Tarkenton for seventh all time by any QB in his NFL debut (minimum of 15 attempts).

ALL-TIME NFL PASSING LEADERS: CMP PCT (MIN. 15 ATT.) IN NFL DEBUT

	Player	Date	Att	Cmp	<u>Pct</u>
1.	Marcus Mariota	9/13/2015	15	13	86.67
2.	Nate Sudfeld	12/31/2017	23	19	82.61
3.	Sam Wyche	11/3/1968	25	20	80.0
4t.	John Fourcade	10/4/1987	21	16	76.19
4t.	Sam Darnold	9/10/2018	21	16	76.19
6.	Rick Mirer	9/5/1993	27	20	74.07
7t.	Baker Mayfield	9/20/2018	23	17	73.91
7t.	Fran Tarkenton	9/17/1961	23	17	73.91

Mayfield and Tarkenton have another connection, as Mayfield is the first player to come off the bench in his debut, throw for 200+plus yards and lead his team to its first win of the season since Tarkenton for the 1961 Vikings.

START YOUR ENGINES

Mayfield passed for 342 yards with one touchdown and one interception in his first win as a starter (Week 5). He became the sixth QB selected with the first overall pick to win his first career home start in the common draft era. The other five to accomplish the feat are New England's Jim Plunkett (Sept. 19, 1971), Atlanta's Michael Vick (Nov. 11, 2001), Houston's David Carr (Sept. 8, 2002), Cincinnati's Carson Palmer (Sept. 19, 2004) and Indianapolis' Andrew Luck (Sept. 16, 2012).

His 342 passing yards in the start rank as the second most by a Browns rookie.

ALL-TIME BROWNS ROOKIE PASSING LEADERS: YDS IN A GAME

	Player	Date	Yds Yds
1.	Brandon Weeden	Dec. 2, 2012	364
-			
2.	Baker Mayfield	Oct. 7, 2018	342

With 1,090 passing yards in Weeks 4-7, Mayfield's total is the most by a Brown in their first four career starts.

ALL-TIME BROWNS ROOKIE PASSING LEADERS: YDS IN FIRST FOUR STARTS

	Player	Year	Yds
1.	Baker Mayfield	2018	1,090
2.	Brandon Weeden	2012	997



TE | **85 DAVID NJOKU**

GO LONG

Since last year, TE **David Njoku** has caught six passes for 25-plus yards. The total ranks tied for 11th among all TEs. He's also fourth on the Browns all-time list (since 1999) in the same category.

2017-18 NFL RECEIVING LEADERS: 25+ YDS REC (TE)

	Player	G	Tgt	Rec	25+
lt.	Rob Gronkowski	20	140	95	16
lt.	Travis Kelce	22	182	121	16
3.	Jared Cook	22	129	86	10
4.	Vernon Davis	22	79	52	9
5.	George Kittle	22	112	75	8
6t.	Eric Ebron	23	145	86	7
6t.	Evan Engram	19	132	76	7
6t.	Zach Ertz	21	188	131	7
6t.	Jimmy Graham	22	140	84	7
6t.	Ricky Seals-Jones	17	62	29	7
11t.	David Njoku	23	111	63	6
11t.	O.J. Howard	20	69	46	6

1999-2018 BROWNS RECEIVING LEADERS: 25+ YDS REC (TE)

	Player	Years	G	Tgt	Rec	25+
1.	Gary Barnidge	2013-16	61	250	160	16
2.	Kellen Winslow	2004-08	44	361	219	13
3.	Jordan Cameron	2011-14	47	219	130	11
4.	David Njoku	2017-18	20	94	52	6

CHIEF SLAM

Njoku caught two touchdown passes this season, tied for the team lead. His six career receiving touchdowns are the third most by a Browns TE in his first two seasons.

ALL-TIME BROWNS RECEIVING LEADERS: TD IN FIRST TWO YEARS (TE)

	Player	Years	TD
1.	Ozzie Newsome	1978-79	11
2.	Oscar Roan	1975-76	7
3.	David Njoku	2017-18	6

A STREAK OF GENIUS

Njoku has caught at least four receptions for 50 yards in each of his last four games, tied for the fifth-longest streak in Browns annals. The streak is also tied for the 10th longest that's active.

ALL-TIME BROWNS RECEIVING LEADERS: CONSECUTIVE GAMES WITH 4+ REC AND 50+ REC YDS

	Player	Tot	<u>Streak</u>
1.	Webster Slaughter	9	Nov. 15, 1987-Sept. 19, 1988
2t.	Kevin Johnson	6	Dec. 23, 2001-Sept. 22, 2002
2t.	Ozzie Newsome	6	Sept. 15, 1983-Oct. 23, 1983
4.	Kellen Winslow	5	Dec. 31, 2006-Sept. 30, 2007
5.	David Njoku	4	Sept. 30, 2018-Pres.

ALL-TIME NFL RECEIVING LEADERS: CONSECUTIVE GAMES WITH 4+ REC AND 50+ REC YDS (ACTIVE)

	Player	Tot	Since
1.	Mike Evans	9	Dec 18, 2017
2t.	Adam Thielen	8	Dec 31, 2017
2t.	Davante Adams	8	Dec 10, 2017
2t.	Julio Jones	8	Dec 24, 2017
5.	A.J. Green	7	Sep 9, 2018
6t.	Travis Kelce	6	Sep 16, 2018
6t.	Robert Woods	6	Sep 16, 2018
6t.	Antonio Brown	6	Sep 9, 2018
9.	Devin Funchess	5	Sep 16, 2018
10t.	David Njoku	4	Sep 30, 2018
10t.	Keenan Allen	4	Sep 30, 2018
10t.	Tyreek Hill	4	Oct 1, 2018
10t.	James White	4	Sept. 30, 2018



RB | **29 DUKE JOHNSON JR.**

CAN'T TOUCH THIS

RB **Duke Johnson Jr.** finished third among NFL RBs last season in scrimmage yards per touch with a 6.7 average. It marked the second consecutive season he's finished top-three in the league after putting up the best average (6.9) in 2016. Since entering the league in 2015, Johnson Jr.'s 6.4 scrimmage yards per touch average is the league's fourth-best mark among all RBs.

2015-18 NFL RB SCRIM. YPT LEADERS

	Player	Touches	Scrim	<u>ScrimYds</u>
			<u>Yards</u>	/Touch
1.	Alvin Kamara	320	2,279	7.1
2.	James White	345	2,352	6.8
3.	Chris Thompson	339	2,265	6.7
4.	Duke Johnson Jr.	485	3120	6.4

Additionally, Johnson Jr. is 11th among all players in that span, four spots behind Landry and one ahead of QB **Tyrod Taylor**.

2015-18 NFL SCRIM. YPT LEADERS

	Player	Touches	Scrim	ScrimYds
	-		<u>Yards</u>	/Touch
1.	Julio Jones	362	5,562	15.4
2.	DeAndre Hopkins	333	4,553	13.7
3.	Antonio Brown	389	5,166	13.3
4.	Demaryius Thomas	311	3,708	11.9
5t.	Golden Tate	333	3,466	10.4
5t.	Larry Fitzgerald	353	3,654	10.4
7.	Jarvis Landry	381	3,892	10.2
8.	Alvin Kamara	320	2,279	7.1
9.	James White	345	2,352	6.8
10.	Chris Thompson	339	2,265	6.7
11.	Duke Johnson Jr.	485	3,120	6.4
12.	Tyrod Taylor	300	1,704	5.7

TOP OF THE CLASS

Dating back to his rookie season in 2015, Johnson Jr. has held a top-two spot in receptions (206) and receiving yards (1,928) among the league's RBs.

2015-18 NFL RECEIVING LEADERS: YDS (RB)

	Player	G	Yds
1.	Duke Johnson Jr.	55	1,928
2.	James White	51	1,770
3.	Theo Riddick	47	1,650

2015-18 NFL RECEIVING LEADERS: REC (RB)

	Player	G	Rec
1.	Theo Riddick	47	209
2.	Duke Johnson Jr.	55	206
3.	James White	51	201

THE DUKE OF 3RD DOWNS

In third-down receiving, Johnson Jr. has been ranked as one of the league's top two RBs since his rookie debut. Johnson Jr. was No. 2 in 2015-16 (23 rec., 22 rec.) and was tops in 2017 (27 rec.). He has an NFL-best 81 third-down catches by an RB since 2015.

2015-18 NFL RECEIVING LEADERS: 3RD-DOWN REC (RB)

	Player	G	Tgt	<u>Rec</u>
1.	Duke Johnson Jr.	55	104	81
2.	James White	51	86	61
3.	Bilal Powell	49	79	52
4.	Chris Thompson	43	71	50
5.	T.J. Yeldon	44	64	49
6.	David Johnson	40	63	43
7.	Darren Sproles	35	52	41
8.	Theo Riddick	47	56	40
9.	LeSean McCoy	49	53	39
10t.	Giovani Bernard	46	61	38
10t.	Danny Woodhead	26	53	38

BANNER YEAR

Johnson Jr. entered the Browns' record books last year by compiling numerous accomplishments.

- **1.** First Brown to record at least 50 receptions in three consecutive seasons since WR Braylon Edwards (2006-08).
- **2.** First Browns player with at least three rushing and three receiving touchdowns in the same year since RB Terry Kirby (1999).
- **3.** First Brown to rush for at least 300 yards and record at least 500 yards in a single season three times.

CATCHING HISTORY

Last year, Johnson Jr. joined Herschel Walker as the only two NFL RBs ever to record 500 receiving yards in each of their first three seasons.

FIRST-TIMER

Johnson Jr.'s 2017 season ended with him making history by becoming the first NFL RB to collect at least 50 receptions in each of his first three seasons.

SOFT HANDS

Johnson Jr.'s 145 receptions are the third-most by an RB over the last three seasons (2016-18), trailing only Pittsburgh's Le'Veon Bell (160) and New England's James White (161). However, Johnson Jr. has posted a 9.6 receiving average, compared to Bell's 7.9 and White's 8.4.

NOT YOUR AVERAGE RUNNING BACK

With 1,741 receiving yards through his first three NFL seasons (2015-17), Johnson Jr. hauled in the most receiving yards by an NFL RB in the category since 1999.

MOST REC YDS BY AN NFL RB IN FIRST THREE SEASONS (SINCE 1999)

	Player	Years	Rec Yds
1.	Duke Johnson Jr.	2015-17	1,741
2.	LaDainian Tomlinson	2001-03	1,581
3.	Reggie Bush	2006-08	1,537
4.	Ray Rice	2008-10	1,531
5.	Matt Forte	2008-10	1,495

Currently, Johnson Jr. ranks fifth among all RBs in their first four seasons (2014-18) in receiving yards since 1999.

MOST REC YDS BY AN NFL RB IN FIRST FOUR SEASONS (SINCE 1999)

	Player	Years	Rec Yds
1.	Ray Rice	2008-11	2,235
2.	LaDainian Tomlinson	2001-04	2,022
3.	Le'Veon Bell	2013-16	2,005
4.	Matt Forte	2008-11	1,985
5.	Duke Johnson Jr.	2015-18	1,928

CATCHING 50s

Since 1999, Johnson Jr.'s total of 14 games with at least 50 receiving yards is the most by a Browns RB and is tied for sixth best among all active RBs, despite only playing 53 career games.

GAMES WITH 50+ REC YDS (ACTIVE RB)

	Player	G	No.
1.	Darren Sproles	172	25
2.	Le'Veon Bell	62	24
3.	Frank Gore	203	17
4.	LeSean McCoy	139	16
5.	James White	54	15
6t.	Duke Johnson Jr.	55	14
6t.	Theo Riddick	75	14

CATCH AND RUN

Johnson Jr. registered 632 yards after catch among players who caught 70-plus passes, second best in the league last year. Since then, he's continued to place among the NFL's top players on the list.

2017-18 RECEIVING LEADERS: YDS AFTER CATCH

	Player	Rec	<u>Yds</u>	<u>YAC</u>
1.	Todd Gurley II	89	1,058	1,127
2.	Alvin Kamara	121	1,188	1,021
3.	Christian McCaffrey	120	940	921
4.	Golden Tate	129	1,470	900
5.	Duke Johnson Jr.	92	880	786
6.	Melvin Gordon III	88	755	780
7.	Antonio Brown	141	2,011	727
8t.	Tyreek Hill	116	1,818	706
8t.	Julio Jones	141	2,256	706
8t.	Travis Kelce	121	1,601	706

MOVING CHAINS

Johnson Jr. notched 31 receiving first downs last season, tied for No. 4 among all NFL RBs. Since 2016, He trails only New England's James White (67) in the same category with 65, as well as since 2015.

2015-18 NFL RECEIVING LEADERS: 1ST-DOWN REC (RB)

	Player	Rec	lst
1.	James White	201	92
2.	Duke Johnson Jr.	206	89
3.	Theo Riddick	209	77
4.	David Johnson	142	74
5t.	Le'Veon Bell	184	66
5t.	Melvin Gordon III	162	66
5t.	Todd Gurley II	153	66

A BRIT-TON OF PUNTING YARDS

P **Britton Colquitt** has posted 2,422 punting yards in 2018, the league's best total.

2018 NFL PUNTING LEADERS: YDS

	Player	Punts	Yds
1.	Britton Colquitt	54	2,422
2.	Andy Lee	42	2,031
3.	Corey Bojorquez	40	1,830
4.	Matt Haack	36	1,638
5.	Lachlan Edwards	34	1,618
6.	Cameron Johnston	32	1,591
7.	Brett Kern	33	1,558
8.	Matt Wile	34	1,537
9.	Sam Koch	31	1,476
10.	Logan Cooke	35	1,458

BRITTON BOOTING IT

Colquitt's 1,656 net punting yards this season are also ranked first.

2018 NFL PUNTING LEADERS: NET YDS


	Player	Punts	Net Yds
1.	Britton Colquitt	54	2,061
2.	Andy Lee	42	1,731
3.	Corey Bojorquez	40	1,653
4t.	Lachlan Edwards	34	1,441
4t.	Matt Wile	34	1,441
6.	Matt Haack	36	1,415
7.	Cameron Johnston	32	1,407
8.	Brett Kern	33	1,367
9.	Logan Cooke	35	1,330
10.	Sam Koch	31	1,304

BRIT-IN 20

Additionally, Colquitt posses a league-best 28 punts inside the 20-yard line.

2018 NFL PUNTING LEADERS: IN 20

	Player	Punts	In 20
1.	Britton Colquitt	54	25
2.	Corey Bojorquez	40	20
Зt.	Logan Cooke	35	17
Зt.	Trevor Daniel	32	17
Зt.	Sam Koch	31	17
6.	Matt Haack	36	16
7t.	Kevin Huber	27	14
7t.	Brett Kern	33	14
7t.	Tress Way	27	14
7t.	Matt Wile	34	14



LB | **53 JOE SCHOBERT**

SCHO OFF

With an interception and two fumble recoveries, LB Joe Schobert has already established a new career high with three total takeaways. His three takeaways, along with teammates DB Denzel Ward (three interceptions, one fumble recovery), DB Damarious Randall (two interceptions, one fumble recovery) and fellow LB Christian Kirksey (three interceptions, one fumble recovery) rank as some of the best takeaway totals in the NFL. Schobert's three takeaways are also tied for second best among all LBs, along with Kirksey.

2018 NFL DEFENSIVE LEADERS: TAKEAWAYS (LB)

	Player	Int	FR	Tot
1.	Matt Milano	1	3	4
2t.	Joe Schobert	1	2	3
2t.	Christian Kirksey	2	1	3
2t.	Kiko Alonso	2	1	3
2t.	Darron Lee	3	0	3

In all, the Browns have three players tied for either the most or fifth-most takeaways total in the NFL.

2018 NFL DEFENSIVE LEADERS: TAKEAWAYS

	Player	Int	FR	Tot
1t.	Denzel Ward	3	1	4
lt.	Tre Boston	3	1	4
lt.	Xavien Howard	3	1	4
lt.	Matt Milano	1	3	4
5t.	Joe Schobert	1	2	3
5t.	Damarious Randall	2	1	3
5t.	Christian Kirksey	2	1	3
5t.	16 Others			3

DEFENDING LAND AND AIR

Since the start of this season, Schobert is one of only four NFL LBs who have collected five-plus pass breakups and at least one interception (Cory Littleton, Lorenzo Alexander and Darron Lee). He's also tied for the second-most pass breakups among all LBs this season.

2018 DEFENSIVE LEADERS: PD (LB)

	Player	G	PD
1.	Cory Littleton	7	8
2.	Joe Schobert	6	6
2t.	Tremaine Edmunds	7	6
Зt.	Lorenzo Alexander	7	5
Зt.	Bobby Wagner	5	5
Зt.	Darron Lee	7	5

DYNAMIC DUO

Schobert and Kirksey finished tied for second and fourth, respectively, in tackles among NFL defenders last season. Schobert tallied a career-best 142 tackles, while Kirksey followed with 138 tackles. Since then, the two continue to be among the NFL's best.

2017-18 NFL DEFENSIVE LEADERS: TOT TACKLES

	Player	G	Tack	Asst	Tot
1.	Blake Martinez	22	128	65	193
2.	Joe Schobert	22	108	83	191
3.	Demario Davis	22	130	54	184
4.	Kiko Alonso	23	125	56	181
5.	Luke Kuechly	21	118	60	178
6.	C.J. Mosley	22	126	48	174
7.	Christian Kirksey	21	107	64	171
8.	Preston Brown	21	101	69	170
9.	Zach Brown	19	112	56	168
10.	Bobby Wagner	21	115	49	164

2018 AWARDS/HONORS

RB Nick Chubb

• Pepsi NFL Rookie of the Week (Week 4)

QB Baker Mayfield

- Maurice Bassett Award (most outstanding rookie in training camp as voted by local media)
- Pepsi NFL Rookie of the Week (Week 3)

DB Denzel Ward

- · Pepsi NFL Rookie of the Week (Week 1)
- Pepsi NFL Rookie of the Week (Week 5)
- AFC Special Teams Player of the Week (Week 5)

KIRKOLAND

Kirksey finished 2016 with 143 tackles and has accumulated 314 total takedowns since that time. He's third in the NFL in total tackles over that span, behind Seattle LB Bobby Wagner (331) and Washington LB Zach Brown (317).

2016-18 NFL DEFENSIVE LEADERS: TOT TACKLES

	Player	G	Tack	Asst	Tot
1.	Bobby Wagner	37	200	131	331
2.	Zach Brown	35	209	108	317
3.	Christian Kirksey	37	200	114	314
4.	Preston Brown	37	177	128	305
5.	Kiko Alonso	38	194	102	296
6.	Kwon Alexander	34	212	75	287
7.	Tahir Whitehead	37	207	78	285
8.	Demario Davis	38	189	94	283
9.	Landon Collins	38	214	67	281
10	. Luke Kuechly	31	189	91	280

Additionally, Kirksey's 200 solo tackles and 114 assisted tackles rank tied for sixth and third, respectively, in the NFL since 2016.

2016-18 NFL DEFENSIVE LEADERS: SOLO TACKLES

	Player	<u> </u>	<u>Tack</u>
1.	Telvin Smith Sr.	37	217
2.	Landon Collins	38	214
3.	Kwon Alexander	34	212
4.	Zach Brown	35	209
5.	Tahir Whitehead	37	207
6t.	Christian Kirksey	37	200
6t.	Bobby Wagner	37	200
8.	Kiko Alonso	38	194
9t.	Antoine Bethea	38	192
9t.	Alec Ogletree	38	192

2016-18 NFL DEFENSIVE LEADERS: ASST TACKLES

	Player	G	Asst
1.	Bobby Wagner	37	131
2.	Preston Brown	37	128
3.	Christian Kirksey	37	114
4.	Zach Brown	35	108
5.	Kiko Alonso	38	102
6t.	Eric Kendricks	38	101
6t.	Benardrick McKinney	39	101
8.	Sean Lee	30	95
9t.	Demario Davis	38	94
9t.	Anthony Hitchens	35	94



DB | **23 DAMARIOUS RANDALL**

3 IN 3

DB Damarious Randall has recorded at least three interceptions in each of his first three NFL seasons, making him just one of seven active players to have done so. Currently, Randall is just one pick shy of reaching the mark for 2018.

ALL-TIME NFL DEFENSIVE LEADERS: 3+ INT IN FIRST 3 SEASONS (ACTIVE)

Years
2015-17
2007-09
2003-05
2015-17
2008-10
2011-13
2008-10

Additionally, Randall is one of just two current players to have three or more interceptions a season from 2015-17.

2015-17 DEFENSIVE LEADERS: 3+ INT A SEASON

Player	<u>Team</u>
Damarious Randall	Cleveland
Marcus Peters	L.A. Rams

QUICK TO PICK

With 12 career interceptions in 37 career starts, Randall is tied for No. 1 in picks among active players who have started 36 or fewer career contests.

NFL DEFENSIVE LEADERS: INT IN 37 OR FEWER STARTS (ACTIVE)

	Player	GS	<u>Int</u>
1t.	Damarious Randall	37	12
lt.	Duron Harmon	16	12
3.	Tre Boston	37	10

Randall's 12 picks rank tied for fifth since 2015, despite playing fewer games than the rest of the defenders.

2015-18 NFL DEFENSIVE LEADERS: INT (ACTIVE)

	Player	G	Int
1.	Marcus Peters	52	20
2.	Reggie Nelson	54	15
Зt.	Ha Ha Clinton-Dix	54	13
Зt.	Darius Slay	51	13
5t.	Damarious Randall	46	12
5t.	Earl Thomas	45	12

PASS BREAKERS

Along with Arizona's Tre Boston, the N.Y. Jets' Morris Claiborne, Houston's Kareem Jackson, L.A. Rams' John Johnson III, N.Y. Giants' Janoris Jenkins and New England's Jonathan Jones, Randall and teammate DB **Denzel Ward** are currently the only NFL players who have accrued at least six pass breakups and a pair of picks. Additionally,

Randall and Ward are just the 13th and 14th Browns to have done so through the first seven weeks of a season and are the first pair to do so in the same season.

PICK OF THE LITTER

Along with Ward and Kirksey, the Browns have the second-most AFC players with multiple interceptions in 2018, behind the Miami Dolphins (4). Additionally, The Browns have a combination of seven defenders (Randall, Ward, Kirksey, Schobert, LB Jamie Collins Sr., DB E.J. Gaines and DB Terrance Mitchell) who have picked off at least one pass this season, tied for the fifth-best total in the NFL.

2018 NFL TEAM LEADERS: PLAYERS WITH AN INT

	Player	Tot
lt.	New England	8
lt.	L.A. Chargers	8
lt.	Indianapolis	8
lt.	Chicago	8
5t.	Cleveland	7
5t.	Denver	7
5t.	N.Y. Jets	7



DB | **21 DENZEL WARD**

THE WARDEN

Making his NFL debut in Week 1 of 2018, rookie DB **Denzel Ward** recorded two interceptions. Ward is the fourth-youngest player (21 years, 134 days) in NFL history with a pair of interceptions in a game. He joined Clarence Scott (Sept. 19, 1971) as the only Browns rookies to record two interceptions in their NFL debut. He's the first Browns rookie to record two interceptions in a game since T.J. Ward on Nov. 21, 2010 and the first Brown to record two interceptions in a game since Joe Haden on Sept. 18, 2016. Additionally, he became the first rookie to record multiple interceptions in a season-opening game since Indianapolis' Eugene Daniel on Sept. 2, 1984 against the Jets.

Ward's three interceptions on the year tie him for the most picks in the league, while his eight pass breakups rank tied for fifth.

2018 NFL DEFENSIVE LEADERS: INT

	Player	G	<u> Int</u>
1t.	Denzel Ward	7	3
lt.	Nine Others		3

2018 NFL DEFENSIVE LEADERS: PD

	Player	G	PD
1.	Ronald Darby	7	12
2t.	Morris Claiborne	7	9
2t.	Stephon Gilmore	7	9
2t.	Jalen Mills	7	9
5t.	Denzel Ward	7	8
5t.	Brandon Carr	7	8
5t.	Kareem Jackson	7	8
5t.	Johnathan Joseph	7	8
5t.	Dre Kirkpatrick	7	8
5t.	Cory Littleton	7	8
5t.	Orlando Scandrick	7	8

SUCCESS THROUGH SEVEN

Ward is just the sixth player all time and first since 2015 to record multiple interceptions (three) and pass breakups (eight), along with at least one forced fumble and fumble recovery through his first seven career games.

Ward is also just the 39th player since forced fumbles became an official statistic in 1994 to record such stats in his first NFL season and is only the third to do so in eight games or less.

Player	Year	G	Int	PD	FF	FR
Denzel Ward	2018	7	3	8	1	1
Jordan Hicks	2015	8	2	3	1	3
Pierre Warren	2014	6	2	4	1	1

QUICK LEARNER

Among the NFL's rookie and first-year defenders, Ward has posted some of the group's best numbers, inlcuding interceptions (three), pass defenses (eight), forced fumbles (one) and opponent fumble recoveries (one).

2018 NFL FIRST-YEAR LEADERS: INT

	Player	G	Int
1t.	Denzel Ward	7	3
lt.	Donte Jackson	6	3

2018 NFL FIRST-YEAR LEADERS: PD

	Player	G	PD
1.	Denzel Ward	7	8
2t.	Derwin James	7	6
2t.	Tremaine Edmunds	7	6
4.	Donte Jackson	6	5
5.	Minkah Fitzpatrick	7	4

2018 NFL FIRST-YEAR LEADERS: FF

	Player	G	<u>FF</u>
lt.	Tremaine Edmunds	7	2
lt.	Da'Shawn Hand	6	2
lt.	Darius Leonard	6	2
4t.	Denzel Ward	6	1
4t.	Genard Avery	6	1
4+	18 Others		1

2018 NFL FIRST-YEAR LEADERS: OPP FR

	Player	G	FR
1.	Darius Leonard	6	2
2t.	Denzel Ward	7	1
2t.	13 Others		1



RB | 24 NICK CHUBB

IN THE NICK OF TIME

Rookie RB **Nick Chubb** ran with purpose in Week 4, rushing for 105 yards on three carries, including a 63-yard touchdown. The score was the longest run by a Browns rookie since Lee Suggs (78t) in Week 17 of 2003 and is the third-longest run in the NFL this season. Chubb is the first Browns rookie RB to eclipse the 100-yard rushing mark since Terrence West in Week 1 of 2014.

2018 NFL RUSHING LEADERS: LONG ATT

	Player	Lng
1.	Isaiah Crowell	77
2.	Kerryon Johnson	71
3.	Saquon Barkley	68
4.	Matt Breida	66
5.	Nick Chubb	63

2018 NFL RUSHING LEADERS: LONG TD

	Player	Lng
1.	Isaiah Crowell	77
2.	Saquon Barkley	68
3.	Matt Breida	66
4.	Nick Chubb	63
5.	Isaiah Crowell	62
6.	Kenyan Drake	54
7.	Saquon Barkley	50
8.	Alvin Kamara	49
9.	Nick Chubb	41

BREAKING THE PLANE

In franchise history, Chubb's three rushing scores are tied for the ninth most by a Brown through his first seven career games.

HISTORY MAKER

According to Elias Sports, out of the 1,200-plus times an NFL player has rushed for 100 yards and two touchdowns in a game, Chubb's Week 4 performance made him the only one to do it in three carries or less.

TURNING AN INCH INTO A MILE

Needing just three carries to rush for over 100 yards, Chubb is the first player to do so since 2007 (Cordarrelle Patterson) and is just the fourth to ever accomplish the feat.

ALL-TIME NFL RUSHING LEADERS: 100-YRD GAMES (3 OR LESS ATT)

<u>Player</u>	Date	Att	<u>Yds</u>
Nick Chubb	Sept. 30, 2018	3	105
Cordarrelle Patterson	Sept. 7, 2007	3	102
Brian Mitchell	Oct. 1, 2000	2	105
Ken Carpenter	Sept. 24, 1950	3	100

AGE IS JUST A NUMBER

At 22 years and 277 days old in Week 4, Chubb became the youngest Brown since Jim Brown in 1958 (22 years, 272 days) to rush for over a 100 yards and score multiple touchdowns in a single game. He's also the youngest NFL player since Dallas' Ezekiel Elliott (22 years, 99 days) in 2017 to accomplish the feat and is the youngest rookie since Jacksonville's Leonard Fournette (22 years, 263 days) did so last year.

ABOVE-AVERAGE BACK

Chubb's 7.44 rushing average is not only an NFL best among all RBs (minimum of 15 attempts), but his three rushing touchdowns are tied for fourth among all rookie backs this season.

2018 NFL RUSHING LEADERS: RUSH AVG (MIN. 15 ATT)

	Player	G	Att	<u>Yds</u>	Avg
1.	Nick Chubb	7	34	253	7.44
2.	Matt Breida	7	68	445	6.54
3.	Kerryon Johnson	6	69	444	6.43

2018 NFL ROOKIE RUSHING LEADERS: TD

	Player	<u>TD</u>
1.	Saquon Barkley	5
2t.	Royce Freeman	4
2t.	Sony Michel	4
4t.	Nick Chubb	3
4t.	Ito Smith	3

ANYTHING BUT AVERAGE

Chubb's 7.4 rushing average (minimum of 15 attempts) is the highest by a Browns RB in that same span and is the fifth highest in league history.



DL | **90 EMMANUEL OGBAH**

BATTING AWAY

Despite only appearing in 15 games since last year, DL **Emmanuel Ogbah's** 12 passes defensed are tied for second during that time and his five on the year are a league standard.

2017-18 NFL DEFENSIVE LEADERS: PD (DL)

	Player	G	PD
1.	Cameron Jordan	22	13
2t.	Emmanuel Ogbah	15	12

2018 NFL DEFENSIVE LEADERS: PD (DL)

	Player	G	PD
1.	Emmanuel Ogbah	5	6
2t.	Carlos Dunlap	7	5
2t.	Derek Wolfe	7	5
4.	Chandler Jones	7	4
5t.	Henry Anderson	7	3
5t.	Myles Garrett	7	3
5t.	Adam Gotsis	7	3
5t.	Maurice Hurst	6	3
5t.	Melvin Ingram III	7	3
5t.	Jabaal Sheard	7	3
5t.	Chris Wormley	7	3

Since 1994, Ogbah ranks third on the list of Browns DL who have registered the most passes defensed, despite playing in one of the fewest amount of games.

1994-2018 BROWNS DEFENSIVE LEADERS: PD (DL)

Player	Years	G	PD
Orpheus Roye	2000-07	113	32
Courtney Brown	2000-04	47	22
Emmanuel Ogbah	2016-18	31	15
Kenard Lang	2002-05	62	12
Jabaal Sheard	2011-14	61	12
	Orpheus Roye Courtney Brown Emmanuel Ogbah Kenard Lang	Orpheus Roye 2000-07 Courtney Brown 2000-04 Emmanuel Ogbah 2016-18 Kenard Lang 2002-05	Orpheus Roye 2000-07 113 Courtney Brown 2000-04 47 Emmanuel Ogbah 2016-18 31 Kenard Lang 2002-05 62

D.K. ALL DAY

DB **Derrick Kindred** has collected 10 tackles for loss in just 33 career games. The mark ranks third among active DBs who have appeared 35 games or less.

GAINES-ING GROUND

Last year, DB **E.J. Gaines** forced three fumbles, a career high and tied for the third most among all NFL DBs. His mark also tied for the second most among the league's CBs and is currently tied for fifth among all DBs since then.

2017-18 NFL DEFENSIVE LEADERS: FUMBLES FORCED BY DBs

	Player	G	F <u>F</u>
lt.	Malcolm Butler	23	4
lt.	Josh Norman	20	4
lt.	Marcus Peters	21	4
lt.	Glover Quin	22	4
5t.	E.J. Gaines	16	3
5t.	Jamal Adams	23	3
5t.	Chris Conte	19	3
5t.	Adoree' Jackson	23	3
5t.	Kareem Jackson	23	3
5t.	Keanu Neal	17	3
5t.	Buster Skrine	20	3
5t.	D.J. Swearinger Sr.	55	3



QB | 5 TYROD TAYLOR

T-MOBILE

Two-time Pro Bowl QB **Tyrod Taylor** has 1,700 rushing yards since 2015, which is second best among all NFL QBs during that span and is the most in the AFC. For his career, Taylor has carried the ball for 1,788 yards and ranks ninth among AFC QBs on the NFL's all-time rushing yards list.

2015-18 NFL RUSHING LEADERS: QB

	Player	Team	<u>Total</u>
1.	Cam Newton	Carolina	2,006
2.	Tyrod Taylor	Cleveland	1,700

TOUCHDOWN TYROD

Taylor is also one of only five active QBs with 50 passing touchdowns and 10 rushing touchdowns since 2015, along with Cam Newton, Kirk Cousins, Marcus Mariota and Dak Prescott. He and Newton are also the only two players in the NFL to register a minimum of 8,000 passing yards and 1,500 rushing yards in that span.

TOUGH TO TAKE FROM TY

Taylor's career interception percentage of 1.5 (min. of 1,200 attempts) is tied for an all-time low in NFL history.

ALL-TIME NFL PASSING LEADERS: INT PCT

	Player	Att	Int	Int Pct
1t.	Tyrod Taylor	1,355	20	1.5
lt.	Aaron Rodgers	5,149	79	1.5
Зt.	Colin Kaepernick	1,692	30	1.8
Зt.	Carson Wentz	1,242	22	1.8
Зt.	Tom Brady	9,055	167	1.8

RUNAWAY

Since 2015, Taylor ranks second in the league in rushing touchdowns by a QB.

2015-18 NFL RUSHING LEADERS: TD (QB)

	Player	G	Att	TD
1.	Cam Newton	53	413	24
2.	Tyrod Taylor	47	299	15
Зt.	Kirk Cousins	55	132	14
Зt.	Dak Prescott	39	154	14
5.	Marcus Mariota	48	185	10

RUNNING RAMPANT

Taylor's 125 rushing yards in 2018 are currently tied for the eighth most in the NFL among all QBs.

T-NOT-SO-SQUARED

Taylor's active streak of 45 consecutive games played without throwing multiple interceptions is an all-time NFL best by a QB.

ELITE COMPANY

Along with Steve Young and Steve McNair, Taylor is just the NFL's third quarterback to record three consecutive seasons (2015-17) of 60-plus completion percentages (min. 200 attempts) and 400-plus scrimmage yards. It's currently the NFL's only active streak.

RIGHT ON THE T-MONEY

Since 2015, Taylor has the fewest interceptions (18) by a QB who's started 30-plus games.

2015-18 NFL PASSING LEADERS: INT (30+ STARTS)

	Player	G	GS	Int
1.	Tyrod Taylor	47	46	18
2.	Dak Prescott	39	39	21
Зt.	Carson Wentz	34	34	22
Зt.	Alex Smith	52	52	22
Зt.	Aaron Rodgers	45	45	22
6.	Sam Bradford	34	34	23
7.	Tom Brady	51	51	24
8.	Case Keenum	38	35	28
9.	Ryan Tannehill	34	34	29
10.	Jay Cutler	34	34	30

HEAD COACH HUE JACKSON

Hue Jackson was named the 16th full-time head coach in Cleveland Browns history by Dee and Jimmy Haslam on January 13, 2016. He has 31 years of coaching experience, including the last 17 in the NFL. He has spent 11 seasons coaching in the AFC North, during which time he helped his team advance to the postseason seven times. Jackson was head coach of the Oakland Raiders in 2011 and guided the team to an 8-8 record. He has also served as offensive coordinator in Washington (2003), Atlanta (2007), Oakland (2010) and Cincinnati (2014-15).

In 2017, the Browns defense made significant improvements in many categories. The Browns, who finished 31st in the NFL in both total defense and rushing defense in 2016, ranked 14th in total defense and seventh in rushing defense in 2017. Cleveland recorded its best finish in rush defense since 1992 and held opponents to a 3.35 rushing average. Joe Schobert become the first Browns linebacker named to the Pro Bowl in 16 years, as he was second in the NFL with 142 tackles. Defensive lineman Myles Garrett, the first overall pick of the 2017 NFL Draft, led the Browns with seven sacks, tied for second among all NFL rookies.

Offensively, running back Duke Johnson Jr. led the team in receptions (74) and receiving yards (693), while totaling seven touchdowns. He averaged 6.7 scrimmage yards per touch, third most in the NFL among running backs in 2017. Rookie tight end David Njoku led the Browns with four receiving touchdowns, the most ever by a Browns rookie tight end. Rookie quarterback DeShone Kizer recorded the second-most passing yards by a Browns rookie and third-most touchdown passes.

In his first year with Cleveland, Jackson helped the Browns finish second in the NFL with a 4.89 rushing average, the team's best mark since 1966. Linebacker Christian Kirksey finished third in the NFL with 148 tackles, while left tackle Joe Thomas was selected to his 10th career Pro Bowl.

Jackson helped develop one of the youngest teams in NFL history. The Browns opened the 2016 season with 17 rookies on their 53-man roster, the most by an NFL team in a season opener since 2002. Second-round pick defensive lineman Emmanuel Ogbah recorded a team-best 5.5 sacks, tied for the fourth-most by a Browns rookie.

Prior to joining the Browns, Jackson spent the previous four

seasons (2012-15) with the Cincinnati Bengals. During that time, he helped the Bengals to two division titles and a trip to the postseason all four years. In 2012, he served as secondary/assistant special teams coach before coaching the running backs in 2013. Jackson spent 2014-15 as offensive coordinator.

With Jackson as coordinator in 2015, the Bengals offense finished third in the AFC in yards per play (5.7) and points per game (26.2). He was voted by the Professional Football Writers of America (PFWA) as the Co-Assistant Coach of the Year as quarterback Andy Dalton set a career high and franchise record with a 106.3 rating, which led the AFC and was second in the NFL. After losing Dalton to injury in Week 14, Jackson guided quarterback A.J. McCarron to a 2-1 record in the final three games of the season as the Bengals clinched the AFC North title. The Cincinnati running game produced two 700yard rushers in Jeremy Hill (794) and Giovani Bernard (730) for the first time since 1988. Tight end Tyler Eifert experienced a breakout season after hauling in 13 touchdown receptions, the most by a Bengals tight end in franchise history and the most by a Cincinnati player since 2001. Wide receiver A.J. Green added 10 receiving touchdowns on 86 receptions for 1,297 yards. Eifert, Green and left tackle Andrew Whitworth were selected to the Pro Bowl.

In Jackson's first year as offensive coordinator for Cincinnati in 2014, the run game posted its highest yards per game average (134.1) since 2000. Dalton passed for 3,398 yards and Green totaled 1,041 receiving yards. Hill led all NFL rookies with 1,124 rushing yards, the second-most by a Bengals rookie in team history.

After spending the 2010 season as the Raiders offensive coordinator, Jackson was promoted to head coach in 2011. Oakland finished the year 8-8 and tied for first in the AFC West



HC | HUE JACKSON

HEAD COACH HUE JACKSON CONTINUED

but missed the postseason via tiebreaker. The 8-8 mark was the best record by any Raiders team since 2002. The Raiders finished ninth in the NFL in total offense (379.5 yards per game) and seventh in rushing offense (131.9).

Before joining the Raiders, Jackson spent two seasons (2008-09) as quarterbacks coach for Baltimore, helping the Ravens advance to the playoffs both years. He was vital in the development of Joe Flacco, who was named NFL Rookie of the Year in 2008 and became the first rookie quarterback to win two playoff games as the Ravens advanced to the AFC Championship game.

From 2004-06, Jackson served as the Bengals wide receivers coach, helping develop one of the best wide receiver tandems in NFL history with Chad Johnson and T.J. Houshmandzadeh. During that span, the two combined to average 173.3 catches, 2,363.3 receiving yards and 15 touchdowns per season. In 2005, Johnson led the AFC with 1,432 receiving yards. In 2006, Johnson and Houshmandzadeh became the first Bengals duo to each top 1,000 receiving yards in the same season.

Jackson gained his first fulltime NFL experience with Washington, where he served as the running backs coach from 2001-02, before being promoted to offensive coordinator in 2003. Under Jackson's tutelage, running back Stephen Davis led the NFC with 1,432 rushing yards in 2001.

Jackson spent 14 years coaching on the college level, going from a graduate assistant at Pacific all the way to offensive coordinator at Southern California. He spent four seasons (1997-2000) as USC's offensive coordinator, where he also helped to recruit and develop players, including quarterback Carson Palmer, who went on to win the Heisman Trophy and be selected No. 1 overall in the NFL draft.

He was a minority coaching fellowship intern with the Los Angeles Rams in 1990, Arizona Cardinals in 1992 and Washington Redskins in 1995. He also served as the running backs/wide receivers/special teams coach for the London Monarchs of the World League in 1991.

Born Oct. 22, 1965, Jackson was a quarterback at Pacific from 1985-86 and threw for 2,544 yards and 19 touchdowns. The Los Angeles native also lettered in basketball and earned his degree in physical education.

Jackson and his wife, Michelle, have three daughters, Jordyn, Baylee and Haydyn.



THE HUE JACKSON FOUNDTION

Hue Jackson and his wife, Michelle, launched the Hue Jackson Foundation on July 20, 2017. The foundation is committed to empowering children, teen and adult survivors of human trafficking through the funding of organizations that champion for and serve as a voice for those who are exploited. The foundation also focuses its efforts to further awareness, prevention and healing for victims of human trafficking.

On July 17, 2018, the Hue Jackson Foundation opened the Hue Jackson Foundation Survivors of Human Trafficking Residence. This residence is approximately 4,500 sq. ft. and provides a safe environment for up to 12 recovered adult survivors of human trafficking. It offers collaborative and holistic services, and provides shared office space for law enforcement, healthcare, and social services providers, to help assist these survivors on their road to recovery.

The foundation's website is www.huejackson.org.

COACHING BACKGROUND

1987	University of Pacific, graduate assistant
1988	University of Pacific, wide receivers/special teams coach
1989	University of Pacific, running backs/special teams coach
1990-91	Cal State-Fullerton, running backs/special teams coach
1992-94	Arizona State, running backs coach
1995	Arizona State, quarterbacks coach
1996	University of California-Berkeley, offensive coordinator
1997-00	University of Southern California, offensive coordinator
2001-02	Washington Redskins, running backs coach
2003	Washington Redskins, offensive coordinator
2004-06	Cincinnati Bengals, wide receivers coach
2007	Atlanta Falcons, offensive coordinator
2008-09	Baltimore Ravens, quarterbacks coach
2010	Oakland Raiders, offensive coordinator
2011	Oakland Raiders, head coach
2012	Cincinnati Bengals, secondary/assistant special teams coach
2013	Cincinnati Bengals, running backs coach
2014-15	Cincinnati Bengals, offensive coordinator
2016-	Cleveland Browns, head coach



NO	NABAT	DOS	ur	147	DOD	405	EVD	0011505	HOMETOWN	HOW AGO	OD /OS /DND /IA
<u>NO</u> 55	NAME Avery, Genard	POS LB	<u>HT</u> 6-0	<u>WT</u> 250	<u>DOB</u> 4/26/95	23	R	COLLEGE Memphis	HOMETOWN Grenada, Miss.	HOW ACQ D5 - '18	GP/GS/DNP/IA 7/1/0/0
75	Bitonio, Joel	OL	6-4	305	10/11/91	27	5	Nevada	Long Beach, Calif.	D2 - '14	7/7/0/0
20	Boddy-Calhoun, Briean	DB	5-9	193	1/21/93	25	3	Minnesota	Wilmington, Del.	W. (Jac.) - '16	7/1/0/0
11	Callaway, Antonio	WR	5-11	200	1/9/97	21	R	Florida	Miami, Fla.	D4 - '18	7/5/0/0
38	Carrie, T.J.	DB	6-0	204	7/28/90	28	5	Ohio	Antioch, Calif.	UFA (Oak.) - '18	7/0/0/0
82	Charles, Orson	TE	6-3	257	1/27/91	27	3	Georgia	Tampa, Fla.	FA - '18	7/1/0/0
24	Chubb, Nick	RB	5-11		12/27/95	22	R	Georgia	Cedartown, Ga.	D2b - '18	7/1/0/0
93	Coley, Trevon	DL	6-1	310	7/13/94	24	2	Florida Atlantic	Miami, Fla.	FA - '17	7/7/0/0
51	Collins Sr., Jamie	LB	6-3	250	10/20/89	29	6	Southern Mississippi	McCall Creek, Miss.	Tr. (N.E.) - '16	7/7/0/0
4	Colquitt, Britton	Р	6-3	210	3/20/85	33	9	Tennessee	Knoxville, Tenn.	FA - '16	7/0/0/0
63	Corbett, Austin	OL	6-4	306	9/5/95	23	R	Nevada	Sparks, Nev.	D2a - '18	5/1/0/2
94	Davis, Carl	DL	6-5	320	3/2/92	26	4	Iowa	Sterling Heights, Mich.	W. (Balt.) - '18	4/0/1/2
87	DeValve, Seth	TE	6-3	245	1/29/93	25	3	Princeton	Manchester, Conn.	D4d - '16	4/1/0/3
88	Fells, Darren	TE	6-7	270	4/22/86	32	5	California-Irvine	Fullerton, Calif.	UFA (Det.) - '18	7/4/0/0
28	Gaines, E.J.	DB	5-10	191	2/23/92	26	5	Missouri	Independence, Mo.	UFA (Buf.) - '18	5/2/0/2
95	Garrett, Myles	DL	6-4	272	12/29/95	22	2	Texas A&M	Arlington, Texas	D1a - '17	7/7/0/0
69	Harrison, Desmond	0L	6-6	295	10/8/93	25	R	West Georgia	Houston, Texas	FA - '18	7/7/0/0
81	Higgins, Rashard	WR	6-1	198	10/7/94	24	3	Colorado State	Dallas, Texas	D5c - '16	5/2/0/2
25	Hilliard, Dontrell	RB	5-11		2/26/95	23	R	Tulane	Baton Rouge, La.	FA - '18	2/0/0/0
59	Hines, D'Juan	LB	6-1	235	9/13/93	25	R	Houston	Houston, Texas	FA - '18	4/0/0/0
74	Hubbard, Chris	0L	6-4	295	4/23/91	27	5	UAB	Columbus, Ga.	UFA (Pit.) - '18	7/7/0/0
47	Hughlett, Charley	LS	6-4	248	5/16/90	28	4	Central Florida	Tampa, Fla.	FA - '14	7/0/0/0
29	Johnson Jr., Duke	RB	5-9	210	9/23/93	25	4	Miami (Fla.)	Miami, Fla.	D3a - '15	7/1/0/0
17	Joseph, Greg	K	6-0	208	8/4/94	24	R	Florida Atlantic	Johannesburg South Africa	FA - '18	5/0/0/0
26	Kindred, Derrick	DB	5-10	210	12/15/93	24	3	Texas Christian	San Antonio, Texas	D4c - '16	7/1/0/0
58	Kirksey, Christian	LB	6-2	235	8/31/92	26	5	lowa	St. Louis, Mo.	D3a - '14	5/5/0/2
80	Landry, Jarvis	WR	5-11		11/28/92	25	5	Louisiana State	Metairie, La.	Tr. (Mia.) - '18	7/6/0/0
6	Mayfield, Baker	QB	6-1		4/14/95	23	R	Oklahoma	Austin, Texas	D1a - '18	5/4/2/0
85	Njoku, David	TE	6-4	246	7/10/96	22	2	Miami (Fla.)	Cedar Grove, N.J.	D1c - '17	7/6/0/0
90	Ogbah, Emmanuel	DL	6-4	275	11/6/93	24	3	Oklahoma State	Lagos, Nigeria	D2 - '16	5/5/0/2
65	Ogunjobi, Larry	DL	6-3	305	6/3/94	24	2	Charlotte	Greensboro, N.C.	D3 - '17	7/7/0/0
22	Peppers, Jabrill	DB		213	10/4/95	23	2	Michigan	East Orange, N.J.	D1b - '17	7/7/0/0
19	Perriman, Breshad	WR	6-2	211	9/10/93	25	4	UCF	Lithonia, Ga.	FA - '18	1/0/0/1
91	Price, Brian	DL	6-3	322	6/24/94	24	2	Texas-San Antonio	Lafayette, Ind.	FA - '18	4/1/0/1*
23	Randall, Damarious	DB	5-11		8/29/92	26	4	Arizona State	Pensacola, Fla.	Tr. (G.B.) - '18	7/7/0/0
18	Ratley, Damion	WR	6-2	200	4/16/95	23	R	Texas A&M	Yoakum, Texas	D6a - '18	4/2/0/3
37	Rice, Denzel	DB	6-0	185	3/31/93	25	2	Coastal Carolina	Winston-Salem, N.C.	FA - '18	6/0/0/1
78	Robinson, Greg	OL.	6-5	330	10/21/92	26	5	Auburn	Thibodaux, La.	FA - '18	7/0/0/0
53	Schobert, Joe	LB	6-1	245	11/6/93	24	3	Wisconsin	Waukesha, Wis.	D4a - '16	6/6/0/1
10	Scott, Da'Mari	WR	6-0	205	8/8/95	23	R	Fresno State	Muskegon Heights, Mich.	FA - '18	0/0/0/1
50	Smith, Chris	DL	6-1	266	2/11/92	26	5	Arkansas	Mount Ulla, N.C.	UFA (Cin.) - '18	7/2/0/0
9	Stanton, Drew	QB	6-3	226	5/7/84	34	12	Michigan State	Farmington Hills, Mich.	UFA (Arz.) - '18	0/0/1/6
5	Taylor, Tyrod	QB	6-1	217	8/3/89	29	8	Virginia Tech	Hampton, Va.	Tr. (Buf.) - '18	3/3/3/1
92 27	Thomas, Chad	DL DB	6-5	278 205	10/12/95	23	R	Miami (Fla.)	Miami, Fla.	D3 - '18	3/0/3/1
64	Thomas, Tavierre		5-10 6-4	307	3/11/96	22 27	R 6	Ferris State	Detroit, Mich.	W. (Arz.) - '18	4/0/0/3
54	Tretter, JC	OL LB	6-4	230	2/12/91	23	2	Cornell Boise State	Akron, N.Y.	UFA (G.B.) - '17	7/7/0/0
21	Vallejo, Tanner	DB	5-11		12/16/94	23 21	R	Ohio State	Penn Valley, Calif.	W. (Buf.) - '18	6/0/0/1
71	Ward, Denzel Watford, Earl	OL OB	6-3	300	4/28/97	28	к 5	James Madison	Macedonia, Ohio	D1b - '18 FA - '18	7/6/0/0
56	Woodson-Luster, Xavier	LB	6-3 6-1	220	6/24/90 8/6/95	23	2	Arkansas State	Philadelphia, Pa. Eufaula, Ala.	FA - '18	4/0/1/2 1/0/0/0
70	Zeitler, Kevin	OL	6-4	315	3/8/90	28	7	Wisconsin	Waukesha, Wis.	UFA (Cin.) - '17	7/7/0/0
97	Zettel, Anthony	DL	6-4	275	3/8/90 8/9/92	26 26	3	Penn State	Tawas City, Mich.	W. (Det.) - '18	6/0/0/1
91	Zettei, Antilony	DL	0-4	215	6/ 9/ 92	20	3	reilii State	rawas city, Mich.	W. (Det.) - 18	0/0/0/1
Rese	rve/injured (6):										
91	Jones, Lenny (concussion, 8/31)	DL	6-2	256	8/8/91	27	1	Nevada	Oakland, Calif.	FA - '18	0/0/0/0
15	Louis, Ricardo (neck, 7/26)	WR	6-2	215	3/23/94	24	3	Auburn	Miami, Fla.	D4b - '16	0/0/0/0
39	Mitchell, Terrance (wrist, 10/2)	DB	5-11		5/17/92	26	5	Oregon	Sacramento, Calif.	UFA (K.C.) - '18	4/4/0/0
13	Streater, Rod (neck, 10/16)	WR	6-2	195	2/9/88	30	6	Temple	Burlington, N.J.	FA - '18	3/0/0/1
84			6-4		10/17/94				• ,		
24	Willies, Derrick (collarbone 10/13) Wilson, Howard (knee, 6/13)	WR DB	6-1	207 184	10/11/94	24 22	R 1	Texas Tech Houston	San Bernadino, Calif. DeSoto, Texas	FA - '18 D4 - '17	5/0/0/0 0/0/0/0
24	Wilson, Howard (Kilee, 0/ 13)	ъ	0-1	104	10/30/93	22	_	Houston	De30to, Texas	D4- 11	0/0/0/0
Prac	tice Squad (11):										
86	Brown, Pharaoh	TE	6-6	258	5/4/1994	24	1	Oregon	Lyndhurst, Ohio	FA - '18	0/0/0/0
96	Ekuale, Daniel	DL	6-3	300	1/13/94	24	R	Washington State	Pago Pago, American Samoa		0/0/0/0
96 62	Eldrenkamp, Jake	OL OL	6-5	305	3/4/94	24 24	1	Washington State	Medina, Wash.	FA - '18	0/0/0/0
16	Jackson, Blake	WR	5-10	200	3/4/94	24	1	Mary Hardin-Baylor	Houston, Texas	FA - '18	0/0/0/0
68	Kalis, Kyle	OL	6-4	306	12/21/93	24	1	Michigan	Lakewood, Ohio	FA - '18	0/0/0/0
99	Lawrence, Devaroe	DL	6-2	295	10/13/92	26	1	Auburn	Greenville, S.C.	FA - '18	1/0/0/3
30	Meander, Montrel	DB	6-2	295 215	9/20/94	26 24	R	Grambling State	Amarillo, Texas	FA - '18	0/0/0/0
35	Sankoh, Tigie#	DB	5-11		9/20/94 11/4/97	20	R	Greenwich	London, England	FA - '18	0/0/0/0
60	Seaton, Brad	OL.	6-9	330	11/4/97	24	1	Villanova	Bronx, N.Y.	FA - '18	0/0/0/0
49	Sheldon, Brady	LB	6-5	220	2/23/93	25	2	Ferris State	Novi, Mich.	FA - '18	0/0/0/0
49 31	Springe Arrion	DB	ნ-ე 5-11	200	2/23/93 9/19/95	25	2 D	Oregon	NOVI, MICH.	FA - 18 FA - 18	0/0/0/0

^{*}Price appeared in 1 game and was inactive for 1 game with the Raiders.

DB 5-11 208

9/19/95

23 R Oregon

Head Coach: Hue Jackson

Assistants:

31 Springs, Arrion

Gregg Williams (defensive coordinator), Todd Haley (offensive coordinator), Amos Jones (special teams coordinator), Freddie Kitchens (running backs/associate ead coach); Brian Braswell (offensive quality control), Josh Christovich (strength and conditioning assistant), Ken Delgado (assistant defensive line); Monty Gibson (strength and conditioning assistant), Adam Henry (wide receivers); Mark Hutson (assistant offensive line); Larry Jackson (head of strength and conditioning); Dale Jones (strength and conditioning assistant); Scott Kaniecki (defensive quality control); Jerod Kruse (assistant defensive backs); Evan Marcus (strength & conditioning coordinator); Eric Sanders (defensive quality control); Al Saunders (senior assistant/special projects); Bob Saunders (offensive quality control/assistant wide receivers); Greg Seamon (tight ends); Sam Shade (assistant special teams); Clyde Simmons (defensive line); DeWayne Walker (defensive backs); Blake Williams (linebackers); Bob Wylie (offensive line); Ken Zampese (quarterbacks).

San Antonio, Texas

FA - '18

0/0/0/0

[#] Member of NFL's International Player Development program and does not count against roster limit



NO	NAME	POS	нт	WI	DOB	AGE	EXP	COLLEGE	HOMETOWN	HOW ACO	GP/GS/DNP/IA
4	Britton Colquitt	P	6-3	210	3/20/85	33	9	Tennessee	Knoxville, Tenn.	FA - '16	7/0/0/0
5	Tyrod Taylor	QB	6-1	217	8/3/89	29	8	Virginia Tech	Hampton, Va.	Tr. (Buf.) - '18	3/3/3/1
6	Baker Mayfield	QB	6-1	215	4/14/95	23	R	Oklahoma	Austin, Texas	D1a - '18	5/4/2/0
9	Drew Stanton	QB	6-3	226	5/7/84	34	12	Michigan State	Farmington Hills, Mich.	UFA (Arz.) - '18	0/0/1/6
10 11	Da'Mari Scott Antonio Callaway	WR WR	6-0 5-11	205 200	8/8/95	23	R R	Fresno State Florida	Muskegon Heights, Mich. Miami, Fla.	FA - '18	0/0/0/1
17	•	K	6-0	208	1/9/97 8/4/94	21 24	R	Florida Atlantic	,	D4 - '18 FA - '18	7/5/0/0 5/0/0/0
18	Greg Joseph Damion Ratley	WR	6-2	200	4/16/95	23	R	Texas A&M	Johannesburg South Africa Yoakum, Texas	D6a - '18	4/2/0/3
19	Breshad Perriman	WR	6-2	211	9/10/93	25	4	UCF	Lithonia, Ga.	FA - '18	1/0/0/1
20	Briean Boddy-Calhoun	DB	5-9	193	1/21/93	25	3	Minnesota	Wilmington, Del.	W. (Jac.) - '16	7/1/0/0
21	Denzel Ward	DB	5-11	190	4/28/97	21	R	Ohio State	Macedonia, Ohio	D1b - '18	7/6/0/0
22	Jabrill Peppers	DB	5-11	213	10/4/95	23	2	Michigan	East Orange, N.J.	D1b - '17	7/7/0/0
23	Damarious Randall	DB	5-11	196	8/29/92	26	4	Arizona State	Pensacola, Fla.	Tr. (G.B.) - '18	7/7/0/0
24	Nick Chubb	RB	5-11	227	12/27/95	22	R	Georgia	Cedartown, Ga.	D2b - '18	7/1/0/0
25 26	Dontrell Hilliard Derrick Kindred	RB DB	5-11 5-10	202 210	2/26/95	23 24	R 3	Tulane Texas Christian	Baton Rouge, La.	FA - '18 D4c - '16	2/0/0/0
27	Tavierre Thomas	DB	5-10	205	12/15/93 3/11/96	22	R	Ferris State	San Antonio, Texas Detroit, Mich.	W. (Arz.) - '18	7/1/0/0 4/0/0/3
28	E.J. Gaines	DB	5-10	191	2/23/92	26	5	Missouri	Independence, Mo.	UFA (Buf.) - '18	5/2/0/2
29	Duke Johnson Jr.	RB	5-9	210	9/23/93	25	4	Miami (Fla.)	Miami, Fla.	D3a - '15	7/1/0/0
37	Denzel Rice	DB	6-0	185	3/31/93	25	2	Coastal Carolina	Winston-Salem, N.C.	FA - '18	6/0/0/1
38	T.J. Carrie	DB	6-0	204	7/28/90	28	5	Ohio	Antioch, Calif.	UFA (Oak.) - '18	7/0/0/0
47	Charley Hughlett	LS	6-4	248	5/16/90	28	4	Central Florida	Tampa, Fla.	FA - '14	7/0/0/0
50	Chris Smith	DL	6-1	266	2/11/92	26	5	Arkansas	Mount Ulla, N.C.	UFA (Cin.) - '18	7/2/0/0
51	Jamie Collins Sr.	LB	6-3	250	10/20/89	29	6	Southern Mississippi	McCall Creek, Miss.	Tr. (N.E.) - '16	7/7/0/0
53 54	Joe Schobert	LB LB	6-1 6-1	245 230	11/6/93	24 23	3 2	Wisconsin Boise State	Waukesha, Wis.	D4a - '16	6/6/0/1
54 55	Tanner Vallejo Genard Avery	LB	6-0	250	12/16/94 4/26/95	23	R	Memphis	Penn Valley, Calif. Grenada, Miss.	W. (Buf.) - '18 D5 - '18	6/0/0/1 7/1/0/0
56	Xavier Woodson-Luster	LB	6-1	220	8/6/95	23	2	Arkansas State	Eufaula, Ala.	FA - '18	1/0/0/0
58	Christian Kirksey	LB	6-2	235	8/31/92	26	5	lowa	St. Louis, Mo.	D3a - '14	5/5/0/2
59	D'Juan Hines	LB	6-1	235	9/13/93	25	R	Houston	Houston, Texas	FA - '18	4/0/0/0
63	Austin Corbett	OL	6-4	306	9/5/95	23	R	Nevada	Sparks, Nev.	D2a - '18	5/1/0/2
64	JC Tretter	OL	6-4	307	2/12/91	27	6	Cornell	Akron, N.Y.	UFA (G.B.) - '17	7/7/0/0
65	Larry Ogunjobi	DL	6-3	305	6/3/94	24	2	Charlotte	Greensboro, N.C.	D3 - '17	7/7/0/0
69	Desmond Harrison	OL	6-6	295	10/8/93	25	R	West Georgia	Houston, Texas	FA - '18	7/7/0/0
70	Kevin Zeitler	OL	6-4	315	3/8/90	28	7	Wisconsin	Waukesha, Wis.	UFA (Cin.) - '17	7/7/0/0
71	Earl Watford	OL	6-3	300	6/24/90	28	5	James Madison	Philadelphia, Pa.	FA - '18	4/0/1/2
74 75	Chris Hubbard Joel Bitonio	OL OL	6-4 6-4	295 305	4/23/91	27 27	5 5	UAB Nevada	Columbus, Ga.	UFA (Pit.) - '18 D2 - '14	7/7/0/0
78	Greg Robinson	OL	6-5	330	10/11/91 10/21/92	26	5	Auburn	Long Beach, Calif. Thibodaux, La.	FA - '18	7/7/0/0 7/0/0/0
80	Jarvis Landry	WR	5-11	196	11/28/92	25	5	Louisiana State	Metairie, La.	Tr. (Mia.) - '18	7/6/0/0
81	Rashard Higgins	WR	6-1	198	10/7/94	24	3	Colorado State	Dallas, Texas	D5c - '16	5/2/0/2
82	Orson Charles	TE	6-3	257	1/27/91	27	3	Georgia	Tampa, Fla.	FA - '18	7/1/0/0
85	David Njoku	TE	6-4	246	7/10/96	22	2	Miami (Fla.)	Cedar Grove, N.J.	D1c - '17	7/6/0/0
87	Seth DeValve	TE	6-3	245	1/29/93	25	3	Princeton	Manchester, Conn.	D4d - '16	4/1/0/3
88	Darren Fells	TE	6-7	270	4/22/86	32	5	California-Irvine	Fullerton, Calif.	UFA (Det.) - '18	7/4/0/0
90	Emmanuel Ogbah	DL	6-4	275	11/6/93	24	3	Oklahoma State	Lagos, Nigeria	D2 - '16	5/5/0/2
91	Brian Price	DL	6-3	322	6/24/94	24	2	Texas-San Antonio	Lafayette, Ind.	FA - '18	4/1/0/1*
92	Chad Thomas	DL	6-5	278	10/12/95	23	R	Miami (Fla.)	Miami, Fla.	D3 - '18	3/0/3/1
93 94	Trevon Coley Carl Davis	DL DL	6-1 6-5	310 320	7/13/94 3/2/92	24 26	2 4	Florida Atlantic Iowa	Miami, Fla. Sterling Heights, Mich.	FA - '17 W. (Balt.) - '18	7/7/0/0 4/0/1/2
95	Myles Garrett	DL	6-4	272	12/29/95	22	2	Texas A&M	Arlington, Texas	D1a - '17	7/7/0/0
97	Anthony Zettel	DL	6-4	275	8/9/92	26	3	Penn State	Tawas City, Mich.	W. (Det.) - '18	6/0/0/1
					-, -,		-		,,	() =-	-, -, -, -
Res	erve/Injured (6):										
13	Rod Streater (neck, 10/16)	WR	6-2	195	2/9/88	30	6	Temple	Burlington, N.J.	FA - '18	3/0/0/1
15	Ricardo Louis (neck, 7/26)	WR	6-2	215	3/23/94	24	3	Auburn	Miami, Fla.	D4b - '16	0/0/0/0
24	Howard Wilson (knee, 6/13)	DB	6-1	184	10/30/95	22	1	Houston	DeSoto, Texas	D4 - '17	0/0/0/0
39	Terrance Mitchell (wrist, 10/2)	DB		191	5/17/92	26	5	Oregon	Sacramento, Calif.	UFA (K.C.) - '18	4/4/0/0
84	Derrick Willies (collarbone 10/13) Lenny Jones (concussion, 8/31)	WR DL	6-4	207	10/17/94	24	R 1	Texas Tech Nevada	San Bernadino, Calif.	FA - '18	5/0/0/0
91	Lettiny Jones (concussion, 6/ 31)	DL	6-2	256	8/8/91	27	-	Nevada	Oakland, Calif.	FA - '18	0/0/0/0
Prac	ctice Squad (11):										
16	Blake Jackson	WR	5-10	200	3/7/94	24	1	Mary Hardin-Baylor	Houston, Texas	FA - '18	0/0/0/0
30	Montrel Meander	DB	6-2	215	9/20/94	24	R	Grambling State	Amarillo, Texas	FA - '18	0/0/0/0
31	Arrion Springs	DB	5-11	208	9/19/95	23	R	Oregon	San Antonio, Texas	FA - '18	0/0/0/0
35	Tigie Sankoh#	DB	5-11	214	11/4/97	20	R	Greenwich	London, England	FA - '18	0/0/0/0
49	Brady Sheldon	LB	6-5	220	2/23/93	25	2	Ferris State	Novi, Mich.	FA - '18	0/0/0/0
60	Brad Seaton	OL	6-9	330	11/23/93	24	1	Villanova	Bronx, N.Y.	FA - '18	0/0/0/0
62	Jake Eldrenkamp	OL	6-5	305	3/4/94	24	1	Washington	Medina, Wash.	FA - '18	0/0/0/0
68 86	Kyle Kalis Pharaoh Brown	OL TE	6-4 6-6	306 258	12/21/93 5/4/1994	24	1 1	Michigan Oregon	Lakewood, Ohio Lyndhurst, Ohio	FA - '18	0/0/0/0
96	Daniel Ekuale	DL	6-3	300	1/13/94	24 24	R	Washington State	Pago Pago, American Samoa	FA - '18 FA - '18	0/0/0/0 0/0/0/0
99	Devaroe Lawrence	DL	6-2	295	10/13/94	26	1	Auburn	Greenville, S.C.	FA - '18	1/0/0/3
		_			-,,		_		-,	-	٦, -, -, ٥

^{*}Price appeared in ${f 1}$ game and was inactive for ${f 1}$ game with the Raiders.

Head Coach: Assistants: Hue Jackson

Gregg Williams (defensive coordinator), Todd Haley (offensive coordinator), Amos Jones (special teams coordinator), Freddie Kitchens (running backs/associate ead coach); Brian Braswell (offensive quality control), Josh Christovich (strength and conditioning assistant), Ken Delgado (assistant defensive line); Monty Gibson (strength and conditioning assistant), Adam Henry (wide receivers); Mark Hutson (assistant offensive line); Larry Jackson (head of strength and conditioning); Dale Jones (strength and conditioning assistant); Scott Kaniecki (defensive quality control); Jerod Kruse (assistant defensive backs); Evan Marcus (strength & conditioning coordinator); Eric Sanders (defensive quality control); Al Saunders (senior assistant/special projects); Bob Saunders (offensive quality control/assistant wide receivers); Greg Seamon (tight ends); Sam Shade (assistant special teams); Clyde Simmons (defensive line); DeWayne Walker (defensive backs); Blake Williams (linebackers); Bob Wylie (offensive line); Ken Zampese (quarterbacks).

[#] Member of NFL's International Player Development program and does not count against roster limit

			DO0			DOD		EVD	0011505	HOMETOWN	
		RTERBACKS (3)	POS	<u>HT</u>	<u>WT</u>	DOB 4 (4.4 (0.5	AGE	EXP		<u>HOMETOWN</u>	HOW ACQ
	6	Mayfield, Baker	QB	6-1 6-3	215 226	4/14/95 5/7/84	23 34	R 12	Oklahoma	Austin, Texas	D1a - '18
	9 5	Stanton, Drew Taylor, Tyrod	QB QB	6-1	217	8/3/89	29	8	Michigan State Virginia Tech	Farmington Hills, Mich. Hampton, Va.	UFA (Arz.) - '18 Tr. (Buf.) - '18
	•	14,101, 1,104	\-	~ _		0, 0, 00		Ū		p.co, ra.	(24) _2
	RUN	NING BACKS (3)									
	24	Chubb, Nick	RB	5-11	227	12/27/95	22	R	Georgia	Cedartown, Ga.	D2b - '18
	25	Hilliard, Dontrell	RB	5-11	202	2/26/95	23	R	Tulane	Baton Rouge, La.	FA - '18
	29	Johnson Jr., Duke	RB	5-9	210	9/23/93	25	4	Miami (Fla.)	Miami, Fla.	D3a - '15
		E RECEIVERS (9)	WD	E 44	200	4 /0 /0=		_	Florida	Miami Fla	54.40
	11 81	Callaway, Antonio Higgins, Rashard	WR WR	5-11 6-1	200 198	1/9/97 10/7/94	21 24	R 3	Florida Colorado State	Miami, Fla. Dallas, Texas	D4 - '18 D5c - '16
	80	Landry, Jarvis	WR	5-11	196	11/28/92	25	5 5	Louisiana State	Metairie, La.	Tr. (Mia.) - '18
*		Louis, Ricardo	WR	6-2	215	3/23/94	24	3	Auburn	Miami, Fla.	D4b - '16
	19	Perriman, Breshad	WR	6-2	211	9/10/93	25	4	UCF	Lithonia, Ga.	FA - '18
	18	Ratley, Damion	WR	6-2	200	4/16/95	23	R	Texas A&M	Yoakum, Texas	D6a - '18
	10	Scott, Da'Mari	WR	6-0	205	8/8/95	23	R	Fresno State	Muskegon Heights, Mich.	FA - '18
*		Streater, Rod	WR	6-2	195	2/9/88	30	6	Temple	Burlington, N.J.	FA - '18
*	84	Willies, Derrick	WR	6-4	207	10/17/94	24	R	Texas Tech	San Bernadino, Calif.	FA - '18
	TIGH	IT ENDS (4)									
	82	Charles, Orson	TE	6-3	257	1/27/91	27	3	Georgia	Tampa, Fla.	FA - '18
	87	DeValve, Seth	TE	6-3	245	1/29/93	25	3	Princeton	Manchester, Conn.	D4d - '16
	88	Fells, Darren	TE	6-7	270	4/22/86	32	5	California-Irvine	Fullerton, Calif.	UFA (Det.) - '18
	85	Njoku, David	TE	6-4	246	7/10/96	22	2	Miami (Fla.)	Cedar Grove, N.J.	D1c - '17
	0 EE	ENGRIE I INFRAENTION									
	75	ENSIVE LINEMEN (8) Bitonio, Joel	OL	6-4	305	10/11/91	27	5	Nevada	Long Beach, Calif.	D2 - '14
	63	Corbett, Austin	OL OL	6-4	306	9/5/95	23	R	Nevada	Sparks, Nev.	D2 - 14 D2a - '18
	69	Harrison, Desmond	OL	6-6	295	10/8/93	25	R	West Georgia	Houston, Texas	FA - '18
	74	Hubbard, Chris	OL	6-4	295	4/23/91	27	5	UAB	Columbus, Ga.	UFA (Pit.) - '18
	78	Robinson, Greg	OL	6-5	330	10/21/92	26	5	Auburn	Thibodaux, La.	FA - '18
	64	Tretter, JC	OL	6-4	307	2/12/91	27	6	Cornell	Akron, N.Y.	UFA (G.B.) - '17
	71	Watford, Earl	OL	6-3	300	6/24/90	28	5	James Madison	Philadelphia, Pa.	FA - '18
	70	Zeitler, Kevin	OL	6-4	315	3/8/90	28	7	Wisconsin	Waukesha, Wis.	UFA (Cin.) - '17
		ENSIVE LINEMEN (10)	DL	6-5	320	2 /2 /02	26	4	lowa	Starling Haighta Mich	W (Dalt) Ido
	94 93	Davis, Carl Coley, Trevon	DL	6-5 6-1	310	3/2/92 7/13/94	24	2	Florida Atlantic	Sterling Heights, Mich. Miami, Fla.	W. (Balt.) - '18 FA - '17
	95	Garrett, Myles	DL	6-4	272	12/29/95	22	2	Texas A&M	Arlington, Texas	D1a - '17
*	91	Jones, Lenny	DL	6-2	256	8/8/91	27	1	Nevada	Oakland, Calif.	FA - '18
	90	Ogbah, Emmanuel	DL	6-4	275	11/6/93	24	3	Oklahoma State	Lagos, Nigeria	D2 - '16
	65	Ogunjobi, Larry	DL	6-3	305	6/3/94	24	2	Charlotte	Greensboro, N.C.	D3 - '17
	91	Price, Brian	DL	6-3	322	6/24/94	24	2	Texas-San Antonio	Lafayette, Ind.	FA - '18
	50	Smith, Chris	DL DL	6-1	266	2/11/92 10/12/95	26	5	Arkansas	Mount Ulla, N.C.	UFA (Cin.) - '18 D3 - '18
	92 97	Thomas, Chad Zettel, Anthony	DL	6-5 6-4	278 275	8/9/92	23 26	R 3	Miami (Fla.) Penn State	Miami, Fla. Tawas City, Mich.	W. (Det.) - '18
	51	Zettel, Anthony	DL	0.4	210	0/ 3/ 32	20	3	i ciiii State	rawas orty, mion.	W. (DCt.) - 10
	LINE	BACKERS (7)									
	55	Avery, Genard	LB	6-0	250	4/26/95	23	R	Memphis	Grenada, Miss.	D5 - '18
	51	Collins Sr., Jamie	LB	6-3	250	10/20/89	29	6	Southern Mississippi	McCall Creek, Miss.	Tr. (N.E.) - '16
	59	Hines, D'Juan	LB	6-1	235	9/13/93	25	R	Houston	Houston, Texas	FA - '18
	58	Kirksey, Christian	LB	6-2	235	8/31/92	26	5	Iowa	St. Louis, Mo.	D3a - '14
	53	Schobert, Joe	LB	6-1	245	11/6/93	24	3	Wisconsin	Waukesha, Wis.	D4a - '16
	54	Vallejo, Tanner	LB	6-1	230	12/16/94	23	2	Boise State	Penn Valley, Calif.	W. (Buf.) - '18
	56	Woodson-Luster, Xavier	LB	6-1	220	8/6/95	23	2	Arkansas State	Eufaula, Ala.	FA - '18
	DEF	ENSIVE BACKS (11)									
	20	Boddy-Calhoun, Briean	DB	5-9	193	1/21/93	25	3	Minnesota	Wilmington, Del.	W. (Jac.) - '16
	38	Carrie, T.J.	DB	6-0	204	7/28/90	28	5	Ohio	Antioch, Calif.	UFA (Oak.) - '18
	28	Gaines, E.J.	DB	5-10	191	2/23/92	26	5	Missouri	Independence, Mo.	UFA (Buf.) - '18
*	26	Kindred, Derrick	DB	5-10 5-11	210	12/15/93	24	3	Texas Christian	San Antonio, Texas	D4c - '16
	39 22	Mitchell, Terrance Peppers, Jabrill	DB DB	5-11 5-11	191 213	5/17/92 10/4/95	26 23	5 2	Oregon Michigan	Sacramento, Calif. East Orange, N.J.	UFA (K.C.) - '18 D1b - '17
	27	Thomas, Tavierre	DB	5-11	205	3/11/96	22	R	Ferris State	Detroit, Mich.	W. (Arz.) - '18
	23	Randall, Damarious	DB	5-11	196	8/29/92	26	4	Arizona State	Pensacola, Fla.	Tr. (G.B.) - '18
	37	Rice, Denzel	DB	6-0	185	3/31/93	25	2	Coastal Carolina	Winston-Salem, N.C.	FA - '18
	21	Ward, Denzel	DB	5-11	190	4/28/97	21	R	Ohio State	Macedonia, Ohio	D1b - '18
*	24	Wilson, Howard	DB	6-1	184	10/30/95	22	1	Houston	DeSoto, Texas	D4 - '17
	CDF	CIALIETS (2)									
	4	CIALISTS (3) Colquitt, Britton	Р	6-3	210	3/20/85	33	9	Tennessee	Knoxville, Tenn.	FA - '16
	17	Joseph, Greg	К	6-0	208	8/4/94	24	R	Florida Atlantic	Johannesburg South Africa	FA - '18
	47	Hughlett, Charley	LS	6-4	248	5/16/90	28	4	Central Florida	Tampa, Fla.	FA - '14

^{*} Denotes player on a reserve list





^{*} Denotes player on a reserve list

HOW THE BROWNS WERE BUILT

	1		
ř	í		
L			
L			
Ľ	•		
	ī		
L	4		
þ	۰		
3	۰		
_			9
r	1		•
i	ŕ		
-			•
ì	۰		١
ì	۰		
٠			•
•	,		ı
۲	•		١
ž	5		
L	1		
	_		
L	ı		
r	•		
	L		
١			
•			
	1		

* Denotes player on a reserve list

Roster braakdown:
22 draft picks (5 first round picks. 4 2nd round picks, 4 3rd round picks, 6 4th round picks, 2 5th round picks, 1 6th round picks, 0 7th round picks).
27 free agents (9 unrestricted free agents, 4 undrafted free agents, 14 street free agents).
5 via waivers.



OFFENSE

WR	80 Jarvis Landry	<u>18</u> Damion Ratley	[81 Rashard Higgins]
LT	69 Desmond Harrison		
LG	75 Joel Bitonio	63 Austin Corbett	
С	64 JC Tretter		
RG	70 Kevin Zeitler	71 Earl Watford	
RT	74 Chris Hubbard	78 Greg Robinson	
TE	85 David Njoku	87 Seth DeValve	
WR	11 Antonio Callaway	19 Breshad Perriman	10 Da'Mari Scott
QB	6 Baker Mayfield	5 Tyrod Taylor	9 Drew Stanton
RB	24 Nick Chubb	29 Duke Johnson Jr.	25 Dontrell Hilliard
TE	88 Darren Fells	82 Orson Charles	

DEFENSE

DE	95 Myles Garrett	50 Chris Smith	
DT	65 Larry Ogunjobi	94 Carl Davis	
DT	93 Trevon Coley	91 Brian Price	
DE	90 Emmanuel Ogbah	97 Anthony Zettel	92 Chad Thomas
WILL	55 Genard Avery	54 Tanner Vallejo	
MIKE	58 Christian Kirksey	56 Xavier Woodson-Luster	[53 Joe Schobert]
SAM	51 Jamie Collins Sr.	59 D'Juan Hines	
СВ	21 Denzel Ward	37 Denzel Rice	
СВ	38 T.J. Carrie	27 Tavierre Thomas	[28 E.J. Gaines]
S	23 Damarious Randall	20 Briean Boddy-Calhoun	
S	22 Jabrill Peppers	26 Derrick Kindred	

SPECIAL TEAMS

Р	4 Britton Colquitt	
K	17 Greg Joseph	
Н	4 Britton Colquitt	
KR	22 Jabrill Peppers	11 Antonio Callaway
PR	22 Jabrill Peppers	11 Antonio Callaway
LS	47 Charley Hughlett	

PRONUNCIATION GUIDE

GENARD Avery	juh-NARD	DAMARIOUS Randall	duh-MAIR-ee-us
Joel BITONIO	buh-TONE-ee-oh	Joe SCHOBERT	SHOW-bert
BRIEAN BODDY-Calhoun	BREE-in BOD-ee	TAVIERRE Thomas	TAV-ee-air
TREVON Coley	truh-VON	Tanner VALLEJO	vuh-LAY-ho
Seth DeVALVE	duh-VALVE	Kevin ZEITLER	ZITE-ler
D'JUAN Hines	duh-wan	AMOS Jones (coach)	AY-mus
Charley HUGHLETT	HEW-lit	Jerod KRUSE (coach)	CREW-see
David NJOKU	nuh-JOE-koo	Ken ZAMPESE (coach)	zam-PEE-see
Emmanuel OGBAH	AWG-buh		
Larry OGUNJOBI	OH-gun-JOE-bee		
JABRILL Peppers	juh-BRILL		
BRESHAD Perriman	brah-SHOD		

2018 TRANSACTIONS

	<u> </u>			
Jan. 1	Signed WR C.J. Board to the Signed LB Austin Calitro to	the reserve/futures list.	March 28	Traded QB Cody Kessler t conditional seventh-roun
	Signed DB Trevon Hartfield Signed WR Bug Howard to t	he reserve/futures list.	March 30	•
	Signed RB Josh Rounds to t Signed OL Victor Salako to t	he reserve/futures list.		Signed unrestricted free
	Signed DB B.W. Webb to the Signed WR Kasen Williams t		April 6	Traded QB Kevin Hogan a Washington in exchange
Jan. 9	Signed DL Collin Bevins to t	he reserve/futures list.	April 12	Terminated the contract Waived LB Max Bullough.
Jan. 11	Signed DL Ricky Ali'ifua to t Signed LB Max Bullough to			Waived WR Bug Howard. Waived TE Matt Lengel.
	Signed OL Joseph Cheek to			Waived WR Larry Pinkard.
	Signed DL Jeremy Faulk to t			Waived DB C.J. Smith.
	Signed RB Kelvin Taylor to t			Waived RB Kelvin Taylor.
	Signed DB Corey White to the			
	o ,		April 13	Signed WR Jarvis Landry
Jan. 15	Signed TE Gavin Escobar to	the reserve/futures list.		-
			April 16	Signed WR Josh Gordon a
Jan. 31	Signed TE Devon Cajuste.			Signed WR Matt Hazel as
	Signed DB Denzel Rice.			Signed OL Austin Reiter a
	Signed OL Christian Schneid	der.		Signed FB Danny Vitale as
Feb. 26	Claimed WR Larry Pinkard v	ia waivers from Jacksonville.	April 19	Signed DL Jamie Meder a
March 14	Placed OL Joe Thomas on re		April 20	Terminated the contract
		ick and 2019 seventh-round pick to		Waived DB Reggie Porter.
	Miami in exchange for WR J	-		
	Traded 2018 third-round pic Taylor.	ck to Buffalo in exchange for QB Tyrod	April 26	Drafted QB Baker Mayfiel Drafted DB Denzel Ward 4
	15	018 fourth-round pick and 2018 fifth-		
	round pick to Green Bay in a		April 27	Drafted OL Austin Corbet
		pick and 2018 fifth-round pick.		Drafted RB Nick Chubb 35
	Traded DL Danny Shelton ar	·		Traded second round (64
	New England in exchange for	or 2019 thira-round pick.		(67th overall) and sixth (1 Drafted DL Chad Thomas
March 15	Traded DB Jason McCourty	and 2018 seventh-round pick to New		Diarted DE Gliad Hibilias
	England in exchange for 203		April 28	Traded fourth (114th) and
	Signed unrestricted free ag	ent DB T.J. Carrie.		England for Patriots' four
	Signed unrestricted free ag			Drafted WR Antonio Calla
	Signed unrestricted free ag			Drafted LB Genard Avery
	Signed unrestricted free ag	-		Drafted WR Damion Ratle
	Signed unrestricted free ag			Drafted DB Simeon Thom
	Signed unrestricted free ag		ارو المحال	Cianad OR Iaal Chava
	Signed unrestricted free ag Waived DL Ricky Ali'ifua.	ent of bonaid Stephenson.	April 30	Signed QB Joel Stave. Waived WR Matt Hazel.
	Waived DL Nicky Airlida. Waived OL Zach Banner.			Waived DB Kai Nacua.
	Waived DL Collin Bevins.			Waived WR Kasen William
	Waived LB Jeremy Cash.			Traired Tri Rabbii Triiidii
	Waived OL Joseph Cheek.		May 2	Claimed DL Jermaine Grad
	Waived WR Sammie Coates.		•	
	Waived DB Trevon Hartfield.		Мау З	Waived LB Dominique Ale
	Waived RB Josh Rounds.			Waived RB Darius Jackson
	Terminated the contract of	DB B.W. Webb.		
March 23	Signed unrestricted free ag	ent DB E.J. Gaines.		
March 25	Re-signed LB Tank Carder.			

to Jacksonville in exchange for 2019 nd pick.

e agent WR Jeff Janis. e agent QB Drew Stanton.

and a 2018 sixth-round draft pick to e for 2018 sixth-round pick.

t of TE Gavin Escobar.

to five-year contract extension.

as exclusive rights free agent. s exclusive rights free agent. as exclusive rights free agent. as exclusive rights free agent.

as restricted free agent.

t of DB Corey White.

eld 1st overall. 4th overall.

ett 33rd overall. 35th overall.

4th) pick to Indianapolis for Colts' third

(178th) round picks. s 67th overall.

nd sixth (178th) round picks to New

urth round (105th) pick. laway 105th overall. y 150th overall. ley 175th overall. mas 188th overall.

ms.

ace via waivers from Indianapolis.

lexander. on.

2018 TRANSACTIONS

May 4	Signed WR Evan Berry as undrafted free agent. Signed DB Elijah Campbell as undrafted free agent.	July 6	Placed OL Donald Stephenson on reserve/retired.
	Signed P Michael Carrizosa as undrafted free agent.	July 24	Signed QB Baker Mayfield.
	Signed OL Christian Dilauro as undrafted free agent. Signed DL Daniel Ekuale as undrafted free agent.	July 25	Signed DB Denzel Ward.
	Signed DB Micah Hannemann as undrafted free agent. Signed OL Desmond Harrison as undrafted free agent.	July 26	Placed OL Desmond Harrison on active/physically unable to
	Signed RB Dontrell Hilliard as undrafted free agent. Signed OL Fred Lauina as undrafted free agent. Signed DB Montrel Meander as undrafted free agent. Signed WR Da'Mari Scott as undrafted free agent.		perform. Placed DL Chad Thomas on active/physically unable to perform. Placed DB Jabrill Peppers on active/non-football injury/illness. Placed DL Trento Thompson on active/non-football injury/illness.
	Signed DL Trenton Thompson as undrafted free agent. Signed WR Derrick Willies as undrafted free agent. Waived TE Randall Telfer.		Placed WR Josh Gordon on reserve/did not report. Placed FB Marquez Williams on reserve/did not report. Placed WR Ricardo Louis on reserve/injured.
May 6	Signed OL Austin Corbett. Signed WR Damion Ratley. Signed DB Simeon Thomas.	July 27	Signed DL Zaycoven Henderson. Signed WR Blake Jackson.
	Signed DB James Thomas. Signed DB Lenny Jones.	July 30	Signed DB Christian Boutte. Signed OL Kevin Bowen.
May 7	Claimed P Justin Vogel via waivers from Green Bay. Waived QB Joel Stave.		Signed TE Orson Charles. Signed DB Jeremiah McKinnon. Waived OL Victor Salako. Waived DL Trenton Thompson.
May 14	Signed QB Brogan Roback.		·
	Signed DB Tigie Sankoh. Signed LB Genard Avery.	Aug. 6	Traded WR Corey Coleman to Buffalo for an undisclosed future draft pick.
May 16	Claimed OL Anthony Fabiano via waivers from Indianapolis. Claimed OL Avery Gennesy via waivers from Jacksonville.	Aug. 15	Signed DL Blaine Woodson.
	Waived P Michael Carrizosa. Waived OL Christian Schneider.	Aug. 17	Waived FB Marquez Williams on reserve/did not report.
May 18	Claimed DL Marcell Frazier via waivers from Seattle. Waived LB Austin Calitro.	Aug. 18	Placed WR Josh Gordon on active/non-football injury. Signed TE Stephen Baggett. Waived/injured TE Julian Allen.
			Waived DB Michah Hannemann.
May 19	Traded DB Jamar Taylor to Arizona for the Cardinals' 2020 sixth round pick.	Aug. 25	Moved WR Josh Gordon to the active list.
May 22	Signed LB DeMarquis Gates. Signed DL Chad Thomas. Signed WR Antonio Callaway.	Aug. 28	Signed OL Earl Watford. Waived WR Evan Berry. Waived OL Kevin Bowen. Waived DL Marcell Frazier.
June 4	Signed RB Nick Chubb.		Waived OL Geoff Gray. Waived K Ross Martin.
June 5	Signed LB Mychal Kendricks. Terminated the contract of LB Tank Carder.		Released TE Julian Allen from injured reserve.
June 8	Signed RB Duke Johnson Jr. to three-year contract extension.		
June 13	Claimed LB Brady Sheldon via waivers from Oakland. Placed DB Howard Wilson on injured reserve.		
June 14	Signed K Ross Martin. Waived LB DeMarquis Gates.		
June 19	Signed OL Greg Robinson.		

Waived OL Rod Johnson.

2018 TRANSACTIONS

Steel	EIS		EUIO IRANSACIIUNS
Aug. 31	Terminated the contract of WR Jeff Janis. Waived TE Stephen Baggett. Waived DB Christian Boutte. Waived DB Elijah Campbell. Waived OL Anthony Fabiano.	Sept. 3	Signed OL Kyle Kalis to practice squad. Signed TE Pharoah McKever to practice squad. Signed DB Jeremiah McKinnon to practice squad. Signed LB Brady Sheldon to practice squad.
	Waived DL Jeremy Faulk. Waived OL Avery Gennesy. Waived OL Fred Lauina.	Sept. 4	Signed OL Brad Seaton to practice squad. Released OL Christian DiLauro from practice squad.
	Waived QB Brogan Roback. Waived DB Derron Smith. Waived DL Blaine Woodson.	Sept. 6	Claimed DL Anthony Zettel via wiavers from Detroit. Waived OL Aaron Neary.
	Waived/injured WR C.J. Board. Waived/injured LB Justin Currie. Waived/injured DL Lenny Jones.	Sept. 11	Waived WR C.J. Board from injured reserve. Waived LB Justin Currie from injured reserve.
	Traded OL Shon Coleman to San Francisco for 49ers 2019 seventh round pick.	Sept. 17	Signed K Greg Joseph. Signed WR Rod Streater. Waived K Zane Gonzalez.
Sept. 1	Waived LB B.J. Bello. Waived DL Caleb Brantley. Waived TE Devon Cajuste.		Traded WR Josh Gordon and a conditional 2019 7th-round pick to New England for Patriots' 2019 5th-round pick.
	Waived RB Matthew Dayes. Waived OL Christian DiLauro. Waived OL Spencer Drango.	Sept. 21	Signed DL Brian Price to practice squad. Released DL Zaycoven Henderson from practice squad.
	Waived DL Daniel Ekuale. Waived RB Dontrell Hilliard. Waived DL Zaycoven Henderson.	Sept. 22	Signed LB D'Juan Hines off Chargers' practice squad. Waived DL Ifeadi Odenigbo.
	Waived WR Blake Jackson. Waived DB Mike Jordan. Waived DB Montrel Meander.	Sept. 24	Signed TE Pharaoh Brown to practice squad. Released TE Pharoah McKever from practice squad.
	Waived DL Nate Orchard. Waived DB Tigie Sankoh. Waived WR Da'Mari Scott.	Oct. 2	Signed DB Jeremiah McKinnon from practice squad. Placed DB Terrance Mitchell on injured reserve.
	Waived LB Brady Sheldon. Waived DB Simeon Thomas. Waived P Justin Vogel.	Oct. 3 Oct. 4	Signed DB Arrion Springs to practice squad. Signed DL Brian Price from practice squad.
	Waived/injured FB Danny Vitale. Traded 2019 seventh round pick to New Orleans for DL Devaroe Lawrence.	Oct. 6	Waived DL Devaroe Lawrence. Signed DL Devaroe Larence to practice squad.
Sept. 2	Waived LB Jermaine Grace. Waived DB Jeremiah McKinnon. Waived DL Jamie Meder.	Oct. 9	Signed RB Dontrell Hilliard from practice squad. Waived DB Jeremiah McKinnon.
	Waived DL Carl Nassib. Waived OL Austin Reiter.	Oct. 10	Signed DB Jeremiah McKinnon to practice squad.
	Claimed DL Carl Davis via waivers from Baltimore. Claimed OL Aaron Neary via waivers from the Rams. Claimed DL Ifeadi Odenigbo via waivers from Minnesota. Claimed DB Tavierre Thomas via waivers from Arizona. Claimed LB Tanner Vallejo via waivers from Buffalo. Signed OL Christian DiLauro to practice squad.	Oct 13	Signed WR Breshad Perriman. Placed WR Derrick Willies on injured reserve. Signed LB Xavier Woodson-Luster to practice squad. Released DB Jeremiah McKinnon from the practice squad. Waived FB Danny Vitale from injured reserve.
	Signed DL Daniel Ekuale to practice squad. Signed DL Zaycoven Henderson to practice squad. Signed RB Dontrell Hilliard to practice squad. Signed DB Montrel Meander to practice squad. Signed DB Tigie Sankoh to practice squad. Signed WR Da'Mari Scott to practice squad.	Oct. 16	Signed WR Da'Mari Scott from practice squad. Signed LB Xavier Woodson-Luster from practice squad. Placed WR Rod Streater on injured reserve. Waived/injured LB James Burgess Jr. Signed OL Jake Eldrenkamp to practice squad. Signed WR Blake Jackson to practice squad.
		Oct. 19	Traded RB Carlos Hyde to Jacksonville for 2019 5th-round pick.

THE LAST TIME IN THE REGULAR SEASON

Punt Returned For a TD

By Browns: Travis Benjamin, 78 yards (9/20/15 vs. TEN) **By Opponent:** Kaelin Clay, 82 yards (11/30/15 vs. BAL)

Kickoff Returned For a TD

By Browns: Joshua Cribbs, 100 yards & 103 yards

(12/20/09 at KC)

By Opponent: JuJu Smith-Schuster, 96 yards (12/31/17 at PIT)

Interception Returned For a TD

By Browns: Jason McCourty, 56 yards (10/15/17 at HOU) By Opponent: Gareon Conley, 36 yards (9/30/18 at OAK)

Two Interceptions in Same Game

By Browns: Denzel Ward (9/9/18 vs. PIT)

By Opponent: Desmond King II (10/14/18 vs. LAC)

Three Interceptions in Same Game

By Browns: Anthony Henry (11/18/01 at BAL) **By Opponent:** Kevin Byard (10/22/17 vs. TEN)

Fumble Returned For a TD

By Browns: Craig Robertson, recovered in end zone

(12/7/14 vs. IND)

By Opponent: Brandon Williams, recovered in end zone

(12/17/17 vs. BAL)

Punt Block Returned For a TD

By Browns: Andre King, 28 yards (11/30/03 at SEA) **By Opponent:** Anthony Chickillo 16 yards (9/10/17 vs. PIT)

Punt Blocked

By Browns: Marlon Moore (11/5/15 at CIN) **By Opponent:** Tyler Matakevich (9/10/17 vs. PIT)

Shutout Scored

By Browns: at Cleveland 8, Buffalo 0 (12/16/07)

By Opponent: vs. Cincinnati 30, Cleveland 0 (12/14/14)

PAT Unsuccessful

By Browns: Greg Joseph (hit right upright) (10/7/18 vs. BAL)

By Opponent: Chandler Catanzaro (hit right upright)

(10/21/18 at TB)

Two-Point Conversion

By Browns: Antonio Callaway reception (10/14/18 vs. LAC)
By Opponent: Jordy Nelson pass from Derek Carr (9/30/18 at OAK)

Field Goal Blocked

By Browns: Denzel Ward (10/7/18 vs. BAL) By Opponent: T.J. Watt (9/9/18 vs. PIT)

Field Goal Blocked Returned for TD

By Browns: Leigh Bodden, 59 yards (11/13/05 at PIT) By Opponent: Will Hill III, 62 yards (11/30/15 vs. BAL)

Safety Scored

By Browns: Trevon Coley tackled Peyton Barber in the end zone (10/21/18 at TB)

By Opponent: Intenional Grounding enforced in the end zone (10/15/17 at HOU)

100 Yards Rushing

By Browns: Nick Chubb, 105 yards (9/30/18 at OAK)

By Opponent: Melvin Gordon III, 132 yards (10/14/18 vs. LAC)

100 Yards Rushing in a Half

By Browns: Isaiah Crowell, 115 yards in first half

(9/18/16 vs. BAL)

By Opponent: Marshawn Lynch, 104 yards in second half

(9/30/18 at OAK)

200 Yards Rushing

By Browns: Jerome Harrison, 286 yards (12/20/09 at KC) **By Opponent:** Ahmad Bradshaw, 200 yards (10/7/12 at NYG)

Back-to-Back 100-Yard Rushing Games

By Browns: Trent Richardson, 122 yards (10/28/12 vs. SD), Trent

Richardson, 105 yards (11/4/12 vs. BAL)

By Opponent: Jeremy Hill, 111 yards (12/11/16 vs. CIN), LeSean

McCoy, 153 yards (12/18/16 vs. BUF)

Two 100-yard Rushers in Same Game

By Browns: Leroy Kelly (113) & Ernie Green (103) (10/8/66 vs. PIT) By Opponent: Arian Foster (124) & Ben Tate (115) (11/6/11 at HOU)

Two Rushing Touchdowns

By Browns: Nick Chubb (9/30/18 at OAK)

By Opponent: Melvin Gordon III (3) (10/14/18 vs. LAC)

Three Rushing Touchdowns

By Browns: Peyton Hillis (11/28/10 vs. CAR)

By Opponent: Melvin Gordon III (10/14/18 vs. LAC)

Four Rushing Touchdowns

By Browns: Jamal Lewis (11/4/07 vs. SEA)

By Opponent: None

Successful Onside Kick

By Browns: October 16, 2016 (at TEN) By Opponent: December 8, 2013 (at NE)

OT Game Won

By Browns: Cleveland 12 vs. Baltimore 9 (10/7/18) By Opponent: Tampa Bay 26 vs. Cleveland 23 (10/21/18)

300 Yards Passing

By Browns: Baker Mayfield, 342 yards (25-43, TD, INT)

(10/7/18 vs. BAL)

By Opponent: Jameis Winston, 365 yards (32-52, 2 INT)

(10/21/18 at TB)



Back-to-Back 300-Yard Passing Games

By Browns: Josh McCown, 457 yards (36-51, 2 TD) (10/11/15 at BAL), Josh McCown, 356 yards (32-41, 2 TD) (10/4/15 at SD) **By Opponent:** Ryan Tannehill, 319 yards (25-39, 3 TD, 2 INT) (9/25/16 at MIA), Joe Flacco, 302 yards (25-45, 2 TD, 2 INT) (9/18/16 vs. BAL)

400 Yards Passing

By Browns: Josh McCown, 457 yards (36-51, 2 TD) (10/11/15 at

BAL)

By Opponent: Derek Carr, 437 yards (35-58, 4 TD, 2 INT)

(9/30/18 at OAK)

Three Touchdown Passes

By Browns: DeShone Kizer (12/10/17 vs. GB)
By Opponent: Derek Carr (4 TD) (9/30/18 at OAK)

Four Touchdown Passes

By Browns: Brady Quinn (11/22/09 at DET)
By Opponent: Derek Carr (9/30/18 at OAK)

Five Touchdown Passes

By Browns: Derek Anderson (9/16/07 vs. CIN)
By Opponent: Matthew Stafford (11/22/09 at DET)

Six Touchdown Passes

By Browns: None

By Opponent: Carson Palmer (9/16/07 vs. CIN)

100 Yards Receiving

By Browns: Jarvis Landry, 103 yards (9/20/18 vs. NYJ) By Opponent: Mike Evans, 107 yards (10/21/18 at TB)

100 Yards Receiving in a Half

By Browns: Terrelle Pryor Sr., 101 yards in first half

(10/30/16 vs. NYJ)

By Opponent: JuJu Smith-Schuster, 127 yards in first half

(12/31/17 at PIT)

Two 100-Yard Receivers in Same Game

By Browns: Josh Gordon (151) & Jordan Cameron (121)

(12/8/13 at NE)

By Opponent: Amari Cooper (128) & Jared Cook (110)

(9/30/18 at OAK)

Back-to-Back 100-Yard Receiving Games

By Browns: Terrelle Pryor Sr., 144 yards (9/25/16 at MIA), Corey

Coleman, 104 yards (9/18/16 vs. BAL)

By Opponent: Tyrell Williams, 118 yards (10/14/18 vs. LAC), Mike

Evans, 107 yards (10/21/18 at TB)

200 Yards Receiving

By Browns: Josh Gordon, 261 yards (12/1/13 vs. JAX) By Opponent: Terrell Owens, 222 yards (10/3/10 vs. CIN)

Two Receiving Touchdowns

By Browns: Rashard Higgins (12/31/17 at PIT)
By Opponent: Tyrell Williams (10/14/18 vs. LAC)

Three Receiving Touchdowns

By Browns: Jordan Cameron (9/22/13 at MIN) **By Opponent:** Martellus Bennett (10/9/16 vs. NE)

500 Yards Total Offense

By Browns: 505 yards (10/11/15 at BAL) **By Opponent:** 565 yards (9/30/18 at OAK)

Two Sacks

By Browns: Myles Garrett (10/21/18 at TB) By Opponent: Carl Nassib (10/21/18 at TB)

Three Sacks

By Browns: Paul Kruger (10/26/14 vs. OAK) By Opponent: T.J. Watt (9/9/18 vs. PIT)

Three Field Goals

By Browns: Zane Gonzalez (11/26/17 at CIN)
By Opponent: Justin Tucker (10/7/18 vs. BAL)

Four Sacks

By Browns: Andra Davis (11/9/03 at KC)
By Opponent: Elivs Dumervil (9/20/09 at DEN)

Four Field Goals

By Browns: Travis Coons (1/3/16 vs. PIT)
By Opponent: Travis Coons (12/3/17 at LAC)

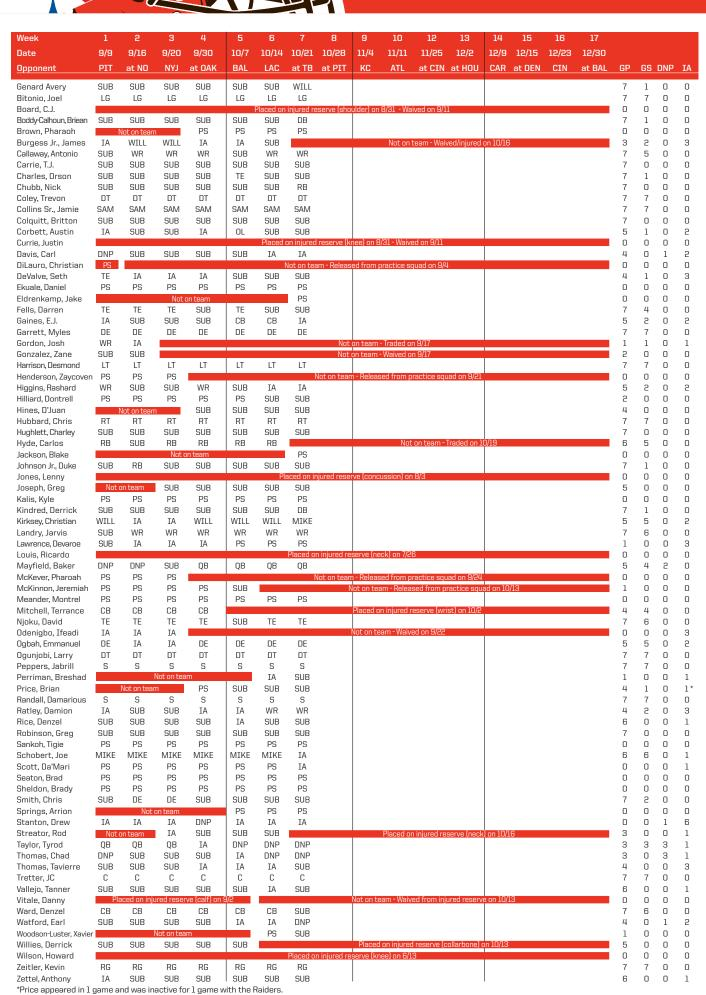
Five Field Goals

By Browns: Phil Dawson (11/4/12 vs. BAL)
By Opponent: Kris Brown (11/11/01 vs. PIT)

Six Field Goals

By Browns: Phil Dawson (11/5/06 at SD)

By Opponent: None



WEEK 1, GAME 1



STEELERS 21 BROWNS 21



Sept. 9, 2018 (OT) FirstEnergy Stadium, Cleveland, Ohio

The Cleveland Browns kicked off the 2018 season with a tie against the Pittsburgh Steelers, 21-21. In the first tie for the Browns since 1989, the team's defense forced six turnovers for the first time since 2010. Rookie DB Denzel Ward became the first Browns DB to secure two interceptions in his NFL debut since 1971 (Clarence Scott). Browns DL Myles Garrett forced a career-best two fumbles, while matching career-best marks in tackles (six) and sacks (two). Following a scoreless first quarter, Steelers RB James Conner culminated a 10-play, 88-yard scoring drive ending in a four-yard touchdown run. After the 7-O halftime break, Browns QB Tyrod Taylor led Cleveland on an opening-half possession that he ended with a 20-yard touchdown run by him, tying the game at 7-7. Pittsburgh answered as QB Ben Roethlisberger found WR Antonio Brown for a 22-yard touchdown pass on the ensuing possession. After forcing the Browns to punt, Conner found the end zone again for his second score of the game, giving the Steelers their largest lead of the game, 21-7. After recovering the team's second fumble of the game, Browns RB Carlos Hyde punched in a one-yard score. Before the final whistle of regulation, Taylor found WR Josh Gordon for a 17-yard strike with 1:58 remaining in regulation to tie the game, 21-21. In the OT period, each team exchanged possessions with punts, before the Steelers put together an eight-play, 31-yard drive to set up a K Chris Boswell game-winning field goal attempt, but Boswell's try missed to the left. Following a Cleveland punt, Roethlisberger was strip-sacked by LB Genard Avery on the following possession. The ensuing Browns K Zane Gonzalez game-winning field goal attempt was blocked by Steelers LB TJ Watt, forcing the teams to tie, 21-21.

TEAM	1	2	3	4	OT	F
Pittsburgh	0	7	14	0	0	21
Cleveland	0	0	7	14	0	21

SCORING SUMMARY

COLITIVE	, .,		VI .
Team	Q	Time	Play
Steelers	2	11:16	J.Conner 4 yd. run (C.Boswell kick) (10-88, 5:39)
Browns	3	10:05	T.Taylor 20 yd. run (Z.Gonzalez kick) (10-86, 4:55)
Steelers	3	8:24	A.Brown 22 yd. pass from B.Roethlisberger (C.Boswell kick) (3-74, 1:41)
Steelers	3	5:23	J.Conner 22 yd. run (C.Boswell kick) (2-39, 0:45)
Browns	4	7:32	C.Hyde 1 yd. run (Z.Gonzalez kick) (1-1, 0:04)
Browns	4	1:58	J.Gordon 17 yd. pass from T.Taylor (Z.Gonzalez kick)
			(2-55, 0:12)

TEAM STATISTICS	PIT	CLE
FIRST DOWNS:	25	22
TIME OF POSSESSION:	35:12	34:48
TOTAL NET YARDS: (RU/PA):	472 (159/313)	327 (177/150)
SACKS/YARDS	7/47	4/22
PUNTS/AVERAGE:	7-39.3	12-43.5
PENALTIES/YARDS:	12-166	11-87
FUMBLES/LOST:	3/3	1/0

INDIVIDUAL STATISTICS

PASSING: PIT: B.Roethlisberger 23-41-335 (TD, 3 INT); CLE: T.Taylor 15-40-197 (TD, INT)

RUSHING: PIT: J.Conner 31-135 (2 TD), B.Roethlisberger 3-16, R.Switzer 1-6; CLE: T.Taylor 8-77 (TD), C.Hyde 22-62 (TD), N.Chubb 3-21, D.Johnson Jr. 5-17.

RECEIVING: PIT: A.Brown 9-93 (TD), J.Smith-Schuster 5-119, J.Conner 5-57, J.James 3-60, J.Hunter 1-6; CLE: J.Landry 7-106, D.Njoku 3-13, R.Higgins 1-38, J.Gordon 1-17 (TD), D.Fells 1-12, D.Johnson Jr. 1-8, Carlos Hyde 1-3.

WEEK 2, GAME 2



BROWNS 18 SAINTS 21



Sept. 16, 2018 Mercedes-Benz Superdome, New Orleans, La.

In the first road game of 2018, the Cleveland Browns fell to the New Orleans Saints, 21-18. Despite leading 12-3 going into the final quarter, the Saints rallied to score 18 points in the final 8:41 of the contest, securing the victory. K Zane Gonzalez opened the scoring for the Browns with his first of two 39-yard, firsthalf field goals. However, Saints K Wil Lutz provided an equalizing field goal on the ensuing possession. At the half, the Browns went into the locker room with a 6-3 lead. New Orleans punted on the opening possession of the second half, as RB Carlos Hyde capped a 12-play, 79-yard drive with a one-yard rushing touchdown. On the Saints' first drive of the fourth quarter, WR Michael Thomas caught his first of two fourth quarter touchdowns from QB Drew Brees. Following a Browns QB Tyrod Taylor interception, New Orleans took their first lead of the game after another with Thomas' second score. Saints RB Alvin Kamara ran in the ensuing two-point conversion attempt. Following the two-minute warning, Taylor found WR Antonio Callaway for a 47-yard touchdown reception to tie the game at 18, as Gonzalez missed the extra point attempt. With 1:16 remaining, Brees orchestrated a six-play, 49-yard drive to set up th go-ahead field goal, which Lutz made from 44 yards out with 0:21 remaining. Taylor found Browns WR Jarvis Landry for a 25-yard reception, followed by a 16-yard catch from Callaway to set-up the game-tying field goal for Cleveland, but Gonzalez missed the attempt wide right.

TEAM	1	2	3	4	F
Cleveland	3	3	6	6	18
New Orleans	3	Π	Π	18	21

SCORING SUMMARY

Team	Q Time	Play
Browns	1 8:29	Z.Gonzalez 39 yd. Field Goal (6-25, 3:02)
Saints	1 2:47	W.Lutz 31 yd. Field Goal (11-63, 5:42)
Browns	2 1:55	Z.Gonzalez 39 yd. Field Goal (7-45, 2:21)
Browns	3 6:43	C.Hyde 1 yd. run (kick failed) (12-79, 6:27)
Saints	4 8:41	M.Thomas 2 yd. pass from D.Brees (W.Lutz kick) (9-66, 5:35)
Saints	4 2:40	M.Thomas 5 yd. pass from D.Brees (A.Kamara run) (4-18, 2:17)
Browns	4 1:16	A.Callaway 47 yd. pass from T.Taylor (kick failed) (6-75, 1:24)
Saints	4 0:21	W.Lutz 44 yd. Field Goal (6-49, 0:55)

TEAM STATISTICS	CLE	NO
FIRST DOWNS:	16	18
TIME OF POSSESSION:	27:19	32:41
TOTAL NET YARDS: (RU/PA):	327 (93/234)	275 (62/213)
SACKS/YARDS	3/30	3/12
PUNTS/AVERAGE:	3-39.3	4-44.8
PENALTIES/YARDS:	4-43	4-53
FUMBLES/LOST:	3/0	2/2

INDIVIDUAL STATISTICS

PASSING: CLE: T.Taylor 22-30-246 (TD, INT); NO: D.Brees 28-45-243 (2 TD). RUSHING: CLE: C.Hyde 16-43 (TD), T.Taylor 4-26, N.Chubb 2-14, A.Callaway 2-7, D.Johnson Jr. 3-3; NO: A.Kamara 13-46, M.Gillislee 8-18, J.Williams 1-(-1), D.Brees 1-(-1).

RECEIVING: CLE: A.Callaway 3-81 (TD), J.Landry 5-69, R.Higgins 5-47, D.Njoku 4-20, D.Fells 2-15, C.Hyde 1-7, D.Johnson Jr. 2-7; **NO**: M.Thomas 12-89 (2 TD), T.Ginn 4-55, A.Kamara 6-53, B.Watson 3-19, T.Smith 1-18, J.Hill 1-1, Z.Line 1-1.

WEEK 3. GAME 3



JETS 18 BROWNS 21

Sept. 20, 2018 FirstEnergy Stadium, Cleveland, Ohio



The Cleveland Browns defeated the New York Jets on Thursday Night Football, 21-17, securing the team's first win since Week 16 of the 2016 season. Browns rookie QB Baker Mayfield entered the game prior to the end of the first half due to an injury suffered by QB Tyrod Taylor, propelling Cleveland to 14 unanswered points and a fourth-quarter touchdown en route to a victory. Mayfield finished the game with 17 completions on 23 attempts for 201 yards, scoring on the receiving end of a two-point conversion attempt thrown by WR Jarvis Landry. Landry added eight receptions for 103 yards, his best single-game showing as a Brown. Following a scoreless first quarter, Jets RB Isaiah Crowell opened the scoring for New York, rushing in from seven yards out four seconds into the second quarter. After a Cleveland punt on the ensuing possession, Crowell scored for the second time of the evening from two yards out, capping a 10-play, 63-yard touchdown drive. Down 14-0, and following the Taylor injury, Mayfield entered the game and led the Browns on a six-play, 39-yard drive for a 45-yard field goal from newly-acquired K Greg Joseph. The Jets took their 14-3 lead into the intermission. Following a strip forced fumble by Browns DB Denzel Ward of Jets WR Robby Anderson, Joseph connected on his second field goal, this time from 27 yards out to draw the Browns within one score. Before the final whistle of the third quarter, Browns RB Carlos Hyde capped a 69-yard scoring drive with a goal-line plunge from one yard out. The ensuing two-point conversion attempt was successful, as Landry's end around pass found Mayfield in the corner of the end zone. Jets K Jason Myers ended Cleveland's 14-point burst with a field goal from 28 yards out, giving Cleveland the ball back with 8:55 remaining in regulation. On the next drive, Hyde scored his second one-yard touchdown rush of the game to end a 15-play drive, giving the Browns their first lead of the contest. On a third-down attempt, LB Joe Schobert intercepted Jets QB Sam Darnold's pass. Following a Browns punt, Darnold threw his second pick of the game, as DB Terrance Mitchell picked off his sixth career interception to secure the win for Cleveland.

TEAM	1	2	3	4	F
New York	0	14	0	3	17
Cleveland	0	3	11	7	21

SCORING SUMMARY

Team	Q	Time	Play
Jets	2	14:56	I.Crowell 7 yd. run (J.Myers kick) (5-28, 2:17)
Jets	2	7:54	I.Crowell 2 yd. run (J.Myers kick) (10-63, 5:37)
Browns	2	0:23	G.Joseph 45 yd. Field Goal (6-39, 1:19)
Browns	3	5:21	G.Joseph 27 yd. Field Goal (4-0, 0:58)
Browns	3	0:42	C.Hyde 1 yard run (J.Landry-B.Mayfield pass)
			(7-69, 2:49)
Jets	4	8:56	J.Myers 28 yd. Field Goal (12-65, 6:46)
Browns	4	2:04	C.Hyde 1 yd. run (G.Joseph kick) (15-75, 6:52)

TEAM STATISTICS	NYJ	CLE
FIRST DOWNS:	14	20
TIME OF POSSESSION:	29:08	30:52
TOTAL NET YARDS: (RU/PA):	268 (107/161)	323 (133/190)
SACKS/YARDS	4/30	2/8
PUNTS/AVERAGE:	7-49.1	8-34.1
PENALTIES/YARDS:	6-55	5-41
FUMBLES/LOST:	2/1	2/0

INDIVIDUAL STATISTICS

PASSING: NYJ: S.Darnold 15-31-169 (2 INT); CLE: B.Mayfield 17-23-291, T.Taylor 4-14-19.

RUSHING: **NYJ**: B.Powell 14-73, I.Crowell 16-34 (2 TD); **CLE**: C.Hyde 23-98 (2 TD), T.Taylor 4-22, D.Johnson Jr. 2-9, N.Chubb 2-6, B.Mayfield 2-(-2).

RECEIVING: NYJ: Q.Enunwa 4-57, J.Kearse 3-35, R.Anderson 2-22, I.Crowell 2-17, C.Herndon 2-(-1), T.Pryor 1-25, E.Tomlinson 1-14; CLE: J.Landry 8-103, A.Callaway 4-20, R.Higgins 3-32, D.Njoku 2-36, D.Johnson Jr. 2-24, C.Hyde 2-5.

WEEK 4. GAME 4



BROWNS 42RAIDERS 45

Sept. 30, 2018 (OT) Oakland-Alameda County Coliseum Oakland, Calif.



The Cleveland Browns fell to the Oakland Raiders, 45-42, in the team's second overtime game of the season. Though leading by 14 points midway through the fourth quarter, the Browns allowed the Raiders to score 21 fourth-quarter points and the eventual game-winning field goal in the overtime period. Rookie QB Baker Mayfield, in his first career NFL start, threw for 295 yards and two touchdowns on 21 completions. Fellow rookie, RB Nick Chubb, rushed for 105 yards and a pair of scores on just three carries, a franchise rookie record. DBs E.J. Gaines and Damarious Randall each had an interception, giving the Browns 13 takeaways through the first four games of the season for the first time since 1989. RB Carlos Hyde also scored on the ground for a league-best fifth time this season. Following an exchange of punts to begin the game, Mayfield's second drive ended in an interception returned for a touchdown by Oakland DB Gareon Conley. Down, 7-0, the Browns rallied by scoring 17 unanswered points before the end of the first half. A field goal from K Greg Joseph with two minutes remaining in the first quarter got Cleveland on the board, along with a 63-yard score by Chubb. Following an Oakland missed field goal, Mayfield found TE Darren Fells for a 49-yard passing score, capping a four-play, 70-yard drive. Mayfield's connection with Fells was his first career touchdown pass. The Browns' ensuing two-point conversion attempt was successful, as RB Duke Johnson Jr. ran around the left end to put the Browns ahead by 10 points. However, the Raiders answered with a receiving score from WR Amari Cooper, leading to the halftime score of 17-14 in favor of Cleveland. The Browns scored on each of their first two drives in the second half, with a Joseph field goal and a WR Jarvis Landry touchdown reception, the first in his Browns career. After two fumbles and three punts on five possessions, the Raiders scored 13 unanswered points to take a 34-28 lead with less than 11 minutes remaining in regulation. Returning the favor, Hyde capped a seven-play, 77-yard drive with a one-yard rushing score after WR Antonio Callaway's 59-yard reception to set it up. Later, Chubb scored again with a 41-yard touchdown before Oakland put together a six-play, 53-yard scoring drive with a touchdown pass to TE Jared Cook from QB Derek Carr. The Raiders converted the two-point conversion attempt with a WR Jordy Nelson catch, taking the game into overtime, 42-42. Raiders K Matt McCrane missed his first field goal attempt on the team's first possession, but after forcing a Browns punt on the following drive, he redeemed himself and connected on a 29-yard attempt to secure Oakland's first win of the season.

TEAM	1	2	3	4	OT	F
Cleveland	3	14	11	14	0	42
Oakland	7	7	7	21	3	45

SCORING SUMMARY

Team	Q	Time	Play
Raiders	1	10:01	G.Conley 36 yd. Interception Return (M.McCrane kick)
Browns	1	2:00	G.Joseph 25 yd. Field Goal (15-68, 8:01)
Browns	2	12:35	N.Chubb 63 yd. run (pass failed) (1-63, 0:11)
Browns	2	9:00	D.Fells 49 yd. pass from B.Mayfield (D.Johnson Jr. run) (4-70, 1:58)
Raiders	2	4:30	A.Cooper 8 yd. pass from D.Carr (M.McCrane kick) (8-75, 4:30)
Browns	3	9:22	G.Joseph 28 yd. Field Goal (11-65, 5:38)
Browns	3	7:26	J.Landry 2 yd. pass from B.Mayfield (D.Johnson run) (2-31, 0:51)
Raiders	3	5:34	J.Cook 7 yd. pass from D.Carr (M.McCrane kick) (3-7, 0:11)
Raiders	4	14:14	M.McCrane 29 yd. Field Goal (6-58, 2:07)
Raiders	4	12:46	J.Nelson 19 yd. pass from D.Carr (McCrane kick) (2-20, 0:40)
Raiders	4	10:46	M.McCrane 44 yd. Field Goal (4-3, 1:26)
Browns	4	8:07	C.Hyde 1 yd. run (G.Joseph kick) (7-77, 2:39)
Browns	4	4:20	N.Chubb 41 yd. run (G.Joseph kick) (3-63, 1:26)
Raiders	4	0:30	J.Cook 7 yd. pass from D.Carr (D.Carr-J.Nelson) (6-53, 0:58)
Raiders	01	1:46	M.McCrane 29 yd. Field Goal (11-70, 3:41)

TEAM STATISTICS	CLE	OAK
FIRST DOWNS:	21	27
TIME OF POSSESSION:	31:23	36:51
TOTAL NET YARDS: (RU/PA):	487 (208/279)	565 (139/426)
SACKS/YARDS	3/11	2/16
PUNTS/AVERAGE:	7-50.0	6-44.5
PENALTIES/YARDS:	8-55	6-65
FUMBLES/LOST:	3/2	0/0

INDIVIDUAL STATISTICS

PASSING: CLE: B.Mayfield 21-41-295 (2 TD, 2 INT); OAK: D.Carr 35-58-437 (4 TD 2 INT). RUSHING: CLE: N.Chubb 3-105 (2 TD), C.Hyde 22-82, D.Johnson Jr. 2-11, B.Mayfield 4-10; OAK: M.Lynch 20-130, D.Martin 5-11, D.Carr 2-1, D.Harris 1-(-1), J.Richard 1-(-2). RECEIVING: CLE: R.Higgins 4-61, A.Callaway 3-54, D.Njoku 5-52, D.Fells 1-49 (TD), D.Johnson Jr. 4-45, J.Landry 4-34 (TD); OAK: A.Cooper 8-128 (TD), J.Cook 8-110 (2 TD), M.Bryant 3-51, J.Nelson 5-48 (TD), J.Richard 3-38, M.Lynch 3-27, L.Smith 3-23, S.Roberts 2-12.

WEEK 5. GAME 5



RAVENS 18 BROWNS 21

Oct. 7, 2018 (OT)

FirstEnergy Stadium, Cleveland, Ohio

The Cleveland Browns defeated the Baltimore Ravens in overtime, 12-9, the franchise's first win on a Sunday since 2015. With the win, Cleveland advanced to 2-2-1 on the season, the team's best start to a season since 2014 (3-2). Browns rookie QB Baker Mayfield threw for 342 yards on 25 completions and a touchdown. The 342 yards in a single game are the second most by a Browns rookie in franchise history. After a Mayfield pick on Cleveland's first offensive drive, Baltimore capped a four-play drive with a 44-yard field goal by K Justin Tucker to give the Ravens the early 3-0 lead. The three-point lead was Baltimore's only lead of the contest. With 40 seconds before the halftime whistle, Mayfield found WR Rashard Higgins for Higgins' first score of the 2018 season. Each team notched on a field goal in the third guarter, with Browns K Greg Joseph and Tucker connecting from 35 yards and 25 yards out, respectively. Later, Tucker would register his third field goal of the contest, this time from 32-yarder, to draw the score at 9-9. In the Browns' third overtime game of the year, each team exchanged punts after the Browns took the ball to start the overtime period. Getting the ball at the Cleveland 16 yard line, Mayfield orchestrated a sevenplay, 65-yard drive to set up Joseph for a 37-yard game winner.

TEAM	1	2	3	4	OT	F
Baltimore	3	0	3	3	0	9
Cleveland	0	6	3	0	3	12

SCORING SUMMARY

Team	Q Time	Play
Ravens	1 8:37	J.Tucker 44 yd. Field Goal (4-7, 0:56)
Browns	2 0:40	R.Higgins 19 yd. pass from B.Mayfield (kick failed)
		(6-78, 1:19)
Browns	3 7:29	G.Joseph 35 yd. Field Goal (8-25, 2:59)
Ravens	3 0:53	J.Tucker 25 yd. Field Goal (13-68, 6:36)
Ravens	4 0:52	J.Tucker 32 yd. Field Goal (11-52, 3:37)
Browns	OT 0:02	G.Joseph 37 yd. Field Goal (7-65, 2:55)

TEAM STATISTICS	BAL	CLE
FIRST DOWNS:	25	20
TIME OF POSSESSION:	33:42	36:16
TOTAL NET YARDS: (RU/PA):	410 (116/294)	416 (112/304)
SACKS/YARDS	5/38	2/4
PUNTS/AVERAGE:	8-45.8	9-50.2
PENALTIES/YARDS:	4-5415	10-66
FUMBLES/LOST:	2/1	1/0

INDIVIDUAL STATISTICS

PASSING: BAL: J.Flacco 29-56-298 (INT), L.Jackson 0-1; CLE: B.Mayfield 25-43-342 (TD. TNT)

RUSHING: BAL: A.Collins 12-59, J.Allen 8-34, J.Flacco 2-13, L.Jackson 3-10; CLE: C.Hyde 17-63, D.Johnson Jr. 5-35, B.Mayfield 2-23, N.Chubb 3-2, R.Streater 1-(-11).

RECEIVING: BAL: M.Crabtree 6-66, J.Allen 6-44, W.Snead IV 5-55, J.Brown 4-58, M.Williams 2-8, C.Moore 1-20, M.Andrews 1-16, N.Boyle 1-10, A.Collins 1-7, H.Hurst 1-7, D.Turner 1-7; CLE: D.Njoku 6-69, J.Landry 5-69, R.Higgins 3-66, D.Willies 3-61, A.Callaway 3-22, C.Hyde 2-14, S.DeValve 1-26, D.Fells 1-8, D.Johnson Jr. 1-7.

WEEK 6. GAME 6



CHARGERS 38 **BROWNS 14**

Oct. 14, 2018 FirstEnergy Stadium, Cleveland, Ohio



The Cleveland Browns fell to the Los Angeles Chargers, 38-14, for the second time in as many seasons, at FirstEnergy Stadium. Led by RB Melvin Gordon III's three rushing touchdowns and WR Tyrell Williams' two receiving touchdowns, the Chargers scored five total times and collected 449 yards of total offense. Browns QB Baker Mayfield accounted for 238 yards on 22 completions, adding a fourth-quarter touchdown to TE David Njoku. K Greg Joseph connected on two second-quarter field goals and Mayfield found WR Antonio Callaway on a successful two-point conversion attempt to account for Cleveland's 14 points. The Browns have now successfully converted four two-point conversion attempts on the season, the first time that a Browns team has had four in a single season since 1994. After Gordon III's first rushing touchdown in the first quarter, Joseph connected on a 33-yard field goal less than three minutes into the second frame to give the Browns their first points. Los Angeles tallied on Williams' two receiving touchdowns, before Joseph hit his second field goal of the game, this time from 28 yards out. At the half, the score was 21-6, in favor of the Chargers. Out of the intermission, Gordon III had his final two out of three total rushing touchdowns, giving the Bolts their largest lead of the game (29 points) through three quarters of play. In the fourth quarter, Mayfield orchestrated a seven-play, 42-yard drive that was capped by Njoku's touchdown. K Michael Badgley made a 44-yard field goal with four minutes remaining to finalize the score, 38-14.

TEAM	1	2	3	4	F
Los Angeles	7	14	14	3	38
Cleveland	0	6	0	8	14

SCORING SUMMARY

ream	Ų	rime	Play
Chargers	1	10:14	M.Gordon 4 yd. run (M.Badgley kick) (5-57, 2:32)
Browns	2	12:47	G.Joseph 33 yd. Field Goal (7-18, 2:13)
Chargers	2	6:34	Ty.Williams 45 yd. pass from P.Rivers (M.Badgley kick) (2-89, 1:12)
Chargers	2	0:51	Ty.Williams 29 yd. pass from P.Rivers (M.Badgley kick) (6-77, 1:22)
Browns	2	0:00	G.Joseph 28 yd. Field Goal (8-59, 0:51)
Chargers	3	11:49	M.Gordon 10 yd. run (M.Badgley kick) (1-10, 0:05)
Chargers	3	3:12	M.Gordon 11 yd. run (M.Badgley kick) (11-81, 7:10)
Browns	4	12:26	D.Njoku 1 yd. pass from B.Mayfield (B.Mayfield-A.Callaway pass)
			(7-42, 1:50)
Chargers	4	4:15	M.Badgley 44 yd. Field Goal (5-[-1], 2:37)

TEAM STATISTICS	LAC	CLE
FIRST DOWNS:	24	18
TIME OF POSSESSION:	33:42	36:16
TOTAL NET YARDS: (RU/PA):	449 (246/203)	317 (103/214)
SACKS/YARDS	5/24	1/12
PUNTS/AVERAGE:	5-41.6	6-40.3
PENALTIES/YARDS:	10-72	6-53
FUMBLES/LOST:	2/0	1/0

INDIVIDUAL STATISTICS

PASSING: LAC: P.Rivers 11-20-207 (2 TD, INT), G.Smith 1-1-8; CLE: B.Mayfield 22-46-238

RUSHING: LAC: M.Gordon III 18-132 (3 TD), A.Ekeler 7-60, K.Allen 4-41, M.Williams 1-10, J.Jackson 3-4, Ty.Williams 1-1, G.Smith 2-(-2); CLE: D.Johnson 2-36, C.Hyde 14-34, N. Chubb 3-25. B.Mavfield 2-8.

RECEIVING: LAC: Ty.Williams 3-118 (2 TD), K.Allen 4-62, M.Gordon 2-18, J.Jackson 1-8, A.Gates 1-5, M.Williams 1-4; CLE: D.Ratley 6-82, D.Johnson 4-73, D.Njoku 7-55, J.Landry 2-11, A.Callaway 2-9, O.Charles 1-8.

WEEK 7, GAME 7



BROWNS 23 BUCCANEERS 26

Oct. 21, 2018 (OT) Raymond James Stadium, Tampa, Fla.

In Cleveland's fourth overtime game of the season, the Browns fell on the road to the Tampa Bay Buccaneers, 26-23. The overtime matchup tied a franchise record for overtime games in a season. Despite scoring two touchdowns in the fourth quarter and overcoming a 14-point halftime deficit, the Browns fell to 2-4-1 on the season when Buccaneers K Chandler Catanzaro made a 59-yard field goal in extra time. Browns QB Baker Mayfield completed 23 of 34 passes for 215 yards and two touchdowns. WR Jarvis Landry paced Cleveland's offense by setting a season-high mark of 10 receptions and accounted for 97 yards. Landry also caught his second touchdown of the season. The Browns forced four turnovers against the Buccaneers, advancing their season mark to 20 takeaways. Browns P Britton Colquitt averaged a season-best 51.7 yards per punt, notching a career-long 79 yard punt before the end of the first half to pin the Buccaneers at their own one-yard line. On Tampa Bay's opening drive, Browns DL Trevon Coley stopped Bucs RB Peyton Barber in the end zone for a safety, opening the afternoon's scoring. However, Cleveland would punt on each of their first six possessions, while Tampa Bay took a 16-2 lead after the first half. After the half and down by two touchdowns, Mayfield threw his first touchdown pass of the afternoon to TE David Njoku to bring the Browns within one score. Tampa Bay answered with RB Ronald Jones' rushing score from two yards out, capping a 13-play, 73-yard series. Cleveland answered by orchestrating their longest drive of the game, as rookie RB Nick Chubb rushed for a one-yard score less than three minutes into the fourth quarter. After a DB Jabrill Peppers 32yard punt return to put the Browns inside of Tampa Bay's 20-yard line, Mayfield found Landry for the game-tying score with less than three minutes remaining in regulation. Set up for a game-winning field goal, Catanzaro missed wide right as time expired to force overtime. Browns LB Jamie Collins Sr. intercepted Bucs QB Jameis Winston on the first drive, but after an exchange of punts, Catanzaro redeemed himself by connecting on a 59-yard boot to down the Browns.

TEAM	1	2	3	4	OT	F
Cleveland	2	0	7	14	0	23
Tampa Bay	3	13	7	0	3	26

SCORING SUMMARY

COUNTING COMMINANT							
Team	Q	Time	Play				
Browns	1	9:18	P.Barber tackled in end zone by T.Coley for a Safety				
Bucs	1	3:02	C.Catanzaro 38 yd. Field Goal (11-52, 4:26)				
Bucs	2	14:54	D.Jackson 14 yd. run (kick failed, hru) (6-55, 1:44)				
Bucs	2	7:58	J.Winston 14 yd. run (C.Catanzaro kick) (10-75, 5:22)				
Browns	3	13:01	D.Njoku 15 yd. pass from B.Mayfield (G.Joseph kick)				
			(3-26, 1:22)				
Bucs	3	0:28	R.Jones 2 yd. run (C.Catanzaro kick) (13-73, 6:30)				
Browns	4	12:17	N.Chubb 1 yd. run (G.Joseph kick) (7-75, 3:11)				
Browns	4	2:28	J.Landry 16 yd. pass from B.Mayfield (G.Joseph kick)				
			(1-16, 0:08)				
Bucs	0	Г1:50	C.Catanzaro 59 yd. Field Goal (6-7, 1:22)				

TEAM STATISTICS	CLE	TB
FIRST DOWNS:	17	34
TIME OF POSSESSION:	30:27	37:43
TOTAL NET YARDS: (RU/PA):	305 (119/186)	456 (114/342)
SACKS/YARDS	4/23	5/29
PUNTS/AVERAGE:	9-51.7	4-46.8
PENALTIES/YARDS:	14-114	8-65
FUMBLES/LOST:	2/1	3/2

INDIVIDUAL STATISTICS

PASSING: CLE: B.Mayfield 23-34-215 (2 TD); TB: J.Winston 32-52-365 (2 INT). RUSHING: CLE: N.Chubb 18-80 (TD), B.Mayfield 4-43, D.Johnson Jr. 1-(-4); TB: J.Winston 10-55 (TD), P.Barber 11-30, R.Jones 6-13 (TD), D.Jackson 2-8 (TD), J.Rodgers 3-8.

RECETVING: CLE: J.Landry 10-97 (TD), D.Njoku 4-52 (TD), D.Johnson Jr. 4-23, D.Ratley 3-23, A.Callaway 1-14, B.Perriman 1-6; **TB**: M.Evans 7-107, O.Howard 5-67, C.Godwin 5-59, A.Humphries 4-37, D.Jackson 2-25, C.Brate 3-23, A.Auclair 3-15, R.Jones 1-15, J.Rodgers 1-11, A.Cross 1-6.



Won 2, Lost 4,	Tied 1									
9/9/2018 9/16/2018 9/20/2018 9/30/2018 10/7/2018 10/14/2018 10/21/2018	T L W L W L	21- 18- 21- 42- 12- 14- 23-	21 17 45 9 38	Pittsburgh Steelers at New Orleans Saints New York Jets at Oakland Raiders Baltimore Ravens Los Angeles Chargers at Tampa Bay						
					Buccan		Onne	nant		
Total First Dow Rushing Passing Penalty 3rd Down: Made						eland 134 46 73 15 6/112		55 98 14 32/96		
3rd Down Pct.	<i>>//</i> (((2.1%		3.3%		
4th Down: Made	e/Att					3/10		3/4		
4th Down Pct.					3	0.0%	7	5.0%		
Possession Av	_				2	28:51		31:09		
Total Net Yards	•					2502		2895		
Avg. Per Game Total Plays					,	357.4 503	2	113.6 524		
Avg. Per Play						5.0		5.5		
Net Yards Rusi	ning					945		943		
Avg. Per Game						135.0	1	134.7		
Total Rushes	_		201							
Net Yards Pass	sing		1557							
Avg. Per Game Sacked/Yards L	oct					222.4 1/196		278.9 9/110		
Gross Yards	USI				3	1753 19/110 1753 2062				
Attempts/Compl	etions	3			27	1/149		295/174		
Completion Pct.					5	5.0%	5	9.0%		
Had Intercepted						7		11		
Punts/Average					54	/44.9	41	41/44.5		
Net Punting Av Penalties/Yards					-	38.2 8/459	E (39.0 7467		
Fumbles/Ball L					50	13/3	50	14/9		
Touchdowns						17		20		
Rushing						9		10		
Passing						8		9		
Returns						0		1		
Score By Perio	ds		Q1	Q2		Q4	ОТ	Pts		
Team			8 23	32 55		63 48	3 6	151 177		
Opponents Scoring	TD	Ru	Pa	Rt	PAT	FG	2Pt	Pts		
C.Hyde	5	5	0	0	0/0	0/0	0	30		
G.Joseph	0	0	0	0	6/7	8/9	0	30		
N.Chubb	3	3	0	0	0/0	0/0	0	18		
D.Njoku	2	0	2	0	0/0	0/0	0	12		
J.Landry	2	0	2	0	0/0	0/0	0	12		
Z.Gonzalez	0	0	0	0	3/5	2/5	0	9		
A.Callaway R.Higgins	1 1	0	1 1	0	0/0 0/0	0/0 0/0	1 0	8 6		
T.Taylor	1	1	0	0	0/0	0/0	0	6		
J.Gordon	1	Ö	1	0	0/0	0/0	0	6		
D.Fells	1	0	1	0	0/0	0/0	0	6		
D.Johnson	0	0	0	0	0/0	0/0	2	4		
T Coley	Λ	Λ	Λ	Λ	0/0	0/0	Λ	2		

 Opponents
 20
 10
 9
 1
 17/18

 2-Pt. Conversions: Team 4/ 5, Opponents: 2/ 2

9

0 0

0 0

17

T.Coley

Team

B.Mayfield

Sacks: M.Garrett 7.0, L.Ogunjobi 4.0, J.Collins 2.0, J.Schobert 1.5, E.Ogbah 1.5, G.Avery 1.5, T.Carrie 1.0, T.Coley 0.5 **Team: 19.0, Opponents: 31.0**

0

0 0

8 0

0

0/0

0/0

9/12 10/14

0/0

0/0

12/18

0 2

4 151

2 177

2

Opponents

Rushing C.Hyde N.Chubb T.Taylor D.Johnson B.Mayfield A.Callaway R.Streater Team Opponents		No. 114 34 16 20 14 2 1 201 210	Yds 382 253 125 107 82 7 -11 945 943	Avg Long 3.4 22 7.4 63t 7.8 24 5.4 23 5.9 35 3.5 15 -11.0 -11 4.7 63t 4.5 52	TD 5 3 1 0 0 0 9 10
Receiving J.Landry D.Njoku D.Johnson R.Higgins A.Callaway D.Ratley C.Hyde D.Fells D.Willies S.DeValve J.Gordon O.Charles B.Perriman N.Chubb B.Mayfield Team Opponents		No. 41 31 18 16 16 9 6 5 3 1 1 1 1 0 0 149 174	Yds 489 297 187 244 200 105 29 84 61 26 17 8 6 0 0 1753 2062	Avg Long 11.9 39 9.6 24 10.4 32 15.3 38 12.5 39 11.7 27 4.8 9 16.8 49t 20.3 39 26.0 26 17.0 17t 8.0 8 6.0 6 0 0 0 11.8 59 11.9 67	TD 2 2 0 1 1 1 0 0 0 1 0 0 0 0 8 9
Interceptions D.Ward D.Randall C.Kirksey E.Gaines J.Collins T.Mitchell J.Schobert Team Opponents		No. 3 2 2 1 1 1 7	Yds 26 50 17 0 0 93 91	Avg Long 8.7 26 25.0 50 8.5 13 0.0 0 0.0 0 0.0 0 0.0 0 8.5 50 13.0 36t	TD 0 0 0 0 0 0 0 0
Punting B.Colquitt Team Opponents	No Yds 54 2422 54 2422 41 1826	Avg 44.9 44.9 44.5	Net 38.2 38.2 39.0	TB In Lg 4 25 79 4 25 79 3 16 62	0 0
Punt Returns J.Peppers J.Landry A.Callaway Team Opponents	1 1	et FC 15 13 2 1 1 0 18 14 25 10	Yds 146 10 9 165 281	Avg Long 9.7 33 5.0 8 9.0 9 9.2 33 11.2 49	TD 0 0 0 0 0
Kickoff Returns J.Peppers A.Callaway D.Hilliard T.Carrie Team Opponents	5	No. 12 3 2 2 19 7	Yds 253 50 61 33 397 185	Avg Long 21.1 28 16.7 24 30.5 31 16.5 19 20.9 31 26.4 47	TD 0 0 0 0 0
Field Goals G.Joseph Z.Gonzalez Team	1-19 0/ 0 0/ 0 0/ 0	20-29 4/ 4 0/ 0 4/ 4	30-3 3/ 2/ 5/	3 1/ 1 2 0/ 2 5 1/ 3	50+ 0/ 1 0/ 1 0/ 2

Fumbles Lost: B.Mayfield 2, J.Peppers 1 **Total: 3**Opponent Fumble Recoveries: J.Schobert 2, J.Peppers 1, G.Avery 1, D.Ward 1, T.Mitchell 1, C.Kirksey 1, D.Randall 1, T.Coley 1 **Total: 9**

4/4

3/3

4/9

1/2

0/0

Passing	Att	Cmp	Yds	Cmp%	Yds/Att	TD	TD%	Int	Int%	Long	Sack	Lost	Rating
B.Mayfield	187	108	1291	57.8%	6.9	6	3.2%	5	2.7%	59	18/	115	78.5
T.Taylor	84	41	462	48.8%	5.5	2	2.4%	2	2.4%	47t	13/	81	63.7
J.Landry	0	0	0	0.0%	0.0%	0	0.0%	0	0.0%	0	0/	0	0.0
Team	271	149	1753	55.0%	6.5	8	3.0%	7	2.6%	59	31/	196	73.9
Opponents	295	174	2062	59.0%	7.0	9	3.1%	11	3.7%	67	19/	110	75.0



2018 DEFENSIVE STATISTICS

	TACKI	LES				INTE	RCEPTIO	ONS			FUM	BLES	
<u>Player</u>	Total	Solo	Asst	Sk	Yds	No	Yds	Lg	TD	PD	FF	FR	Yds
Joe Schobert	49	23	26	1.5	10	1	0	0	0	6	1	2	28
Jamie Collins Sr.	45	30	15	2	4	1	0	0	0	3	0	0	0
Damarious Randall	45	40	5	0	0	2	50	50	0	6	0	1	0
Christian Kirksey	33	21	12	0	0	2	17	0	0	4	0	1	8
Jabrill Peppers	31	22	9	0	0	0	0	0	0	3	0	1	16
T.J. Carrie	30	22	8	1	9	0	0	0	0	1	1	0	0
Denzel Ward	32	23	9	0	0	3	26	26	0	8	1	1	20
Larry Ogunjobi	27	17	10	4	40.5	0	0	0	0	0	0	0	0
Myles Garrett	24	19	5	7	35.5	0	0	0	0	3	3	0	0
Terrance Mitchell	19	18	1	0	0	1	0	0	0	3	2	1	0
Trevon Coley	19	8	11	0.5	2	0	0	0	0	0	0	1	0
Briean Boddy-Calhour	18	15	3	0	0	0	0	0	0	1	0	0	0
Emmanuel Ogbah	16	10	6	1.5	7.5	0	0	0	0	6	0	0	0
Chris Smith	12	8	4	0	0	0	0	0	0	0	0	0	0
Derrick Kindred	12	8	4	0	0	0	0	0	0	0	0	0	0
Genard Avery	12	10	2	1.5	1.5	0	0	0	0	2	1	1	5
E.J. Gaines	11	9	2	0	0	1	0	0	0	3	0	0	0
James Burgess Jr.	7	5	2	0	0	0	0	0	0	0	0	0	0
Brian Price	2	1	1	0	0	0	0	0	0	0	0	0	0
Carl Davis	1	0	1	0	0	0	0	0	0	0	0	0	0
Totals	445	309	136	19	110	11	93	76	0	49	9	9	77

2018 SPECIAL TEAMS STATISTICS

	TACKL	ES				
Player	Total	Solo	Asst	FF	FR	<u>Blk</u>
Nick Chubb	5	2	3	0	0	0
Derrick Kindred	5	4	1	0	0	0
Briean Boddy-Calhoun	4	4	0	0	0	0
Orson Charles	3	2	1	0	0	0
Denzel Rice	3	2	1	0	0	0
Charley Hughlett	3	3	0	1	0	0
D'Juan Hines	3	2	1	0	0	0
Tanner Vallejo	2	2	0	0	0	0
Damarious Randall	1	1	0	0	0	0
E.J. Gaines	1	1	0	0	0	0
Duke Johnson Jr.	1	1	0	0	0	0
Darren Fells	1	0	1	0	0	0
Genard Avery	1	1	0	0	0	0
James Burgess Jr.	1	1	0	0	0	0
Seth DeValve	1	1	0	0	0	0
Rod Streater	1	0	1	0	0	0
Jeremiah McKinnon	1	1	0	0	0	0
Dontrell Hilliard	1	0	1	0	0	0
Denzel Ward	0	0	0	0	0	1
Jabrill Peppers	0	0	0	0	1	0
Totals	38	28	10	1	1	1

2018 MISCELLANEOUS STATISTICS

Player	Tkl	FF	<u>FR</u>
JC Tretter	2	0	0
Josh Gordon	1	0	0
Duke Johnson Jr.	1	0	0
Jarvis Landry	1	0	0
Desmond Harrison	1	0	0
David Njoku	1	0	0
Tyrod Taylor	1	0	1
Rashard Higgins	0	0	1
Carlos Hyde	0	0	1
Joel Bitonio	0	0	2
Totals	8	Π	5

2018 DEFENSIVE SCORING

	INT		FUMBLE	S
<u>Player</u>	TD	Ret	Ret	Saf
Trevon Coley	0	0	0	1
Totals	0	0	0	1

							201	8 BRC	SNM	GAN	(E-B)	Y-GA	2018 BROWNS GAME-BY-GAME OFFENSIVE STATISTICS	FEN	SIVI	E ST	AT	STI	႘									
	1ST I	1ST DOWNS	NS		DOWN CONV.	CONV.		-	RUSHING			PASS						•-	TDs		FGs		FUM	PEN	Z.	PUNTS	STI	
OPP	H	~	Pass	Pass Pen.	3rd	4th	Net Yds. Plays	Plays	Net	Att.	Avg.	Net	Net Skd-Yds. Gross A	Gross	∢ I	ပ	₽	Z	&	P Ret. M		۷ ا	No. Lost	ost No.	o. Yds.		No. Avg.	g. POSS.
vs. PIT (9/9)	22	10	9	9	5-18	0-1	327	85	177	38	4.7	150	7-47	197	40	15	က	-	2 1	0	0	_	_	0 11	1 87	17 12	2 43.5	.5 34:48
at NO (9/16)	16	4	10	7	4-12	1-2	327	09	93	27	3.4	234	3-12	246	30	22	7	_	_	0	7	4	က	0 4		43 3	39.3	.3 27:19
vs. NYJ (9/20)	20	6	10	_	7-18	0-0	323	74	133	33	4.0	190	4-30	220	37	21	7	0	2 0	0	7	2	2	0 5	5 41	.1 8	34.1	.1 30:52
at OAK (9/30)	21	9	13	2	5-15	- -	487	74	208	31	6.7	279	2-16	295	4	21	2	7	3 2	0	7	7	က	2 8		55 7	. 50.0	.0 31:23
vs. BAL (10/7)	20	9	13	_	6-19	0-1	416	9/	112	28	4.0	304	5-38	342	43	25	_	_	0	0	7	က	_	0 10		6 99	50.2	.2 36:16
vs. LAC (10/14)	18	4	13	_	91-9	1-3	317	72	103	21	4.9	214	5-24	238	46	22	_	7	0	0	7	7	_	9 0		53 6	40.3	.3 28:23
at TB (10/21)	17	7	∞	2	3-14	0-5	305	62	119	23	5.2	186	5-29	215	34	23	က	0	1 2	0	0	0	2	1 14	4 114	14 9	51.7	.7 30:27
at PIT (10/28)																												
vs. KC (11/4)																												
vs. ATL (11/11)																												
at CIN (11/25)																												
at HOU (12/2)																												
vs. CAR (12/9)																												
at DEN (12/15)																												
vs. CIN (12/23)																												
at BAL (12/30)																												
TOTAL	134 46	46	73	15	36-112	3-10	2502	503	945	201	4.7	1557	31-196	1753		271 149 17	17	7	8	•	9	4	13	3 58	8 459	59 54	4 44.9	9 28:51
										(((į	į	(
							201	2018 BROW	SZZ	GAP	/E-B	₹-G -G	NS GAME-BY-GAME DEFENSIVE STATISTICS	ŹЩ	<u> </u>	S	٦٩	S	C.									

							201	8 BRO	WNS	GAN	1E-B)	K-GA	2018 BROWNS GAME-BY-GAME DEFENSIVE STATISTICS	ENS	Z	ST/) C	(C)									
	1ST	1ST DOWNS	NNS		DOWN CONV.	ONV.		<u></u>	RUSHING	<u>,,</u>		PASS						TDs	Ø	Ä	FGs	FUM		PEN	_	PUNTS		
OPP	ы		R Pass	s Pen.	3rd	4th	Net Yds.	Plays	Net	Att.	Avg.	Net	Skd-Yds.	Gross	۷	ပ <u>ျ</u>		N R	۵	Ret.	∀	ŏ.	Lost	Š.	Yds.	Š.	Avg.	POSS.
vs. PIT (9/9)	25	7	17	_	7-15	0-0	472	80	159	35	4.5	313	4-22	335	4	23	ი	3 2	-	0	0 1	က	က	12	116	7	39.3	35:12
at NO (9/16)	18	4	7	3	3-12	0-0	275	61	62	23	2.7	213	3-30	243	35	28	5	0 0	2	0	2 3	7	7	4	23	4	44.3	32:41
vs. NYJ (9/20)	14	2	6	0	6-15	1-1	268	63	107	30	3.6	161	2-8	169	31	15	2	2 2	0	0	_	2	_	9	22	7	49.1	29:08
at OAK (9/30)	27	9	20	_	5-16	0-1	292	06	139	53	4.8	426	3-11	437	28	35	2	2 0	4	0	3 5	0	0	9	92	9	44.5	36:51
vs. BAL (10/7)	25	9	4	_	4-16	-	410	84	116	22	4.6	294	2-4	298	22	53	0	1 0	0	0	3 4	7	_	4	41	∞	45.8	33:42
vs. LAC (10/14)	24	15	7	7	1-9	0-0	449	28	246	36	8.9	203	1-12	215	21	12	2	1	7	0	_	7	0	10	72	2	41.6	31:37
at TB (10/21)	8	∞	20	9	6-13	1-1	456	88	114	32	3.6	342	4-23	365	25	32	3	2 3	0	0	3 3	က	7	8	92	4	46.8	37:43
at PIT (10/28)																												
vs. KC (11/4)																												
vs. ATL (11/11)																												
at CIN (11/25)																												
at HOU (12/2)																												
vs. CAR (12/9)																												
at DEN (12/15)																												
vs. CIN (12/23)																												
at BAL (12/30)																												
TOTAL	167	22 /	98	14	32-96	3-4	2895	524	943	210	4.3	1952	19-110	2062	295 174	174	20 1	11 10	6	0	13 18	41	6	20	467	41	44.5	31:09

CLEVELAND BROWNS ENTERTAINMENT

RADIO | ESPN 850 WKNR AND THE UNIVERSITY HOSPITALS CLEVELAND BROWNS RADIO NETWORK

GAME DAY PROGRAMMING

- Cleveland Browns Game Day (begins four hours before kickoff)
- · Cleveland Browns Kickoff Show (begins two hours before kickoff)
- · Cleveland Browns football (game broadcast) | LA MEGA 87.7 FM (Spanish radio broadcast)
- The Official Postgame Show, presented by Value City Furniture (following the game's conclusion)

WEEKLY PROGRAMMING

- The Cleveland Browns Preview Show (Weds. throughout the season, 7-8 p.m.)
- The Hue Jackson Show (Thurs. throughout the season, 7-8 p.m.)
- · Cleveland Browns Daily, presented by JACK (Mon.-Fri., 1-3 p.m.) ESPN 850 WKNR
- The High School Football Show (Sat., 8-9 a.m.) ESPN 850 WKNR

UNIVERSITY HOSPITALS CLEVELAND BROWNS RADIO NETWORK

Akron	WAKR	1590 AM	Kenton	WKTN	95.3 FM
Akron	WONE	97.5 FM	Lima	WWSR	93.1 FM
Canton	WHBC	1480 AM	Mansfield	WRGM	1440 AM
Canton	WHBC-FM	94.1 FM	Mansfield	WVNO-FM	97.3 FM
Celina	WKKI	94.3 FM	Marietta	WJAW	100.9 FM
Cleveland	WKNR*	850 AM	Uhrichsville	WBTC	1540 AM
Cleveland	WKRK*	92.3 FM	Uhrichsville	WBTC-FM	101.9 FM
Cleveland	WNCX*	98.5 FM	Wheeling (W.Va.)	WKKX	1600 AM
Columbus	WTOH	98.9 FM	Wheeling (W.Va.)	WKKX-FM	98.1 FM
Dover	WJER	1450 AM	Wooster	WQKT	104.5 FM
Erie (Pa.)	WRIE	1260 AM	Youngstown	WHKZ	1440 AM
Fostoria	WFOB	1430 AM			
Geneva	WKKY	1047 FM	*Denotes gameday	flagshin stations	

TELEVISION | NEWS 5 (WEWS)

GAME DAY PROGRAMMING

- Browns All Access with Hue Jackson (Sunday, 10:30-11 a.m.) News 5 (WEWS)
- Browns Countdown, presented by Elk & Elk (Sundays from 11 a.m.-noon) News 5 (WEWS)

WEEKLY PROGRAMMING

• Red Zone (Mondays & Thursdays at 8 p.m.) SportsTime Ohio (STO)

CLEVELAND BROWNS TV NETWORK AFFILIATES

Columbus WBNS
Dayton WHIO
Toledo WTOL
Youngstown WYTV