#### **CLEVELAND BROWNS WEEKLY GAME RELEASE**

CLEVELAN

REGULAR SEASON WEEK 14, GAME 13 1 P.M. ET | DECEMBER 9, 2018 VS. CAROLINA PANTHERS FIRSTENERGY STADIUM

LB | 55 GENARD AVERY

# 2018 CLEVELAND BROWNS



OVERALL (4-7-1), AFC NORTH (2-1-1)					
Preseason (3-1)					
Date	Opponent	Time/Result	Network		
Thurs., Aug. 9	at New York Giants	W, 20-10	WEWS		
FRI., AUG. 17	BUFFALO BILLS	L, 19-17	WEWS		
THURS., AUG. 23	PHILADELPHIA EAGLES	W, 5-0	FOX		
Thurs., Aug. 30	at Detroit Lions	W, 35-17	WEWS		
Regular Season (4-7-)	.)				
Date	Opponent	Time/Result	Network		
SUN., SEPT. 9	PITTSBURGH STEELERS	T (OT), 21-21	CBS		
Sun., Sept. 16	at New Orleans Saints	L, 21-18	۶O		
THURS., SEPT. 20	NEW YORK JETS	W, 21-17	NFI		
Sun., Sept. 30	at Oakland Raiders	L (OT), 45-42	۶O		
SUN., OCT. 7	BALTIMORE RAVENS	W (OT), 12-9	CBS		
SUN., OCT. 14	LOS ANGELES CHARGERS	L, 38-14	CBS		
Sun., Oct. 21	at Tampa Bay Buccaneers	L (OT), 26-23	FO>		
Sun., Oct. 28	at Pittsburgh Steelers	L, 33-18	CBS		
SUN., NOV. 4	KANSAS CITY CHIEFS	L, 37-21	CBS		
SUN., NOV. 11	ATLANTA FALCONS	W, 28-16	FO>		
Sun., Nov. 18	Bye Week				
Sun., Nov. 25	at Cincinnati Bengals	W, 35-20	CBS		
Sun., Dec. 2	at Houston Texans	L, 29-13	CBS		
SUN., DEC. 9	CAROLINA PANTHERS	1 P.M.	FO>		
Sat., Dec. 15	at Denver Broncos	8:20 P.M.	NFI		
SUN., DEC. 23	CINCINNATI BENGALS	1 P.M.	CBS		
Sun., Dec. 30	at Baltimore Ravens	1 P.M.	CBS		
*All times Factorn					

*Al	tir	nes	Eas	sterr

		AFC North Standings		
<u>Team</u>	W	<u> </u>	<u> </u>	Pct
Pittsburgh Steelers	7	4	1	.625
Baltimore Ravens	7	5	0	.583
Cincinnati Bengals	5	7	0	.417
Cleveland Browns	4	7	1	.375



### CLEVELAND BROWNS WEEKLY GAME RELEASE

REGULAR SEASON WEEK 14, GAME 13 1 P.M. ET | DECEMBER 9, 2018 VS. CAROLINA PANTHERS FIRSTENERGY STADIUM

PANTHERS (6-6) VS. BROWNS (4-7-1) CAPACITY 67,431 | SURFACE GRASS

#### NOTABLE STORYLINES

• This week, the Browns return home to Cleveland for a 1 p.m. contest against the Carolina Panthers on Sun., Dec. 9. The game marks the teams' first meeting since 2014 and Carolina holds a 4-1 advantage over the Browns in head-to-head matchups.

• Although a stronger second-half showing helped the Browns narrow the Houston Texans' lead, the Texans took full advantage of the visiting Browns' first-half mishaps en route to their ninth straight win. The Browns were outscored 23-0 in the first half and ultimately fell, 29-13, at NRG Stadium. Rookie QB **Baker Mayfield** completed just five passes for 46 yards and three interceptions in the game's first 30 minutes, but ended the contest 29-of-43 for 397 yards and a touchdown, a Browns single-game rookie passing yards record.

• In addition to breaking the team's rookie record with 397 passing yards, Mayfield also became the first Browns QB since Bernie Kosar (1987) to throw for at least one touchdown in nine consecutive starts. In the second half alone, Mayfield completed 24 of 30 passes for 351 yards and became the first NFL QB to total 350 second-half passing yards since the New England Patriots' Tom Brady (367) in 2012. Moreover, Mayfield's 18 passing touchdowns in just nine starts are the most by a Browns rookie, while his 2,639 passing yards are third.

• DL Myles Garrett recorded 1.5 sacks to increase his 2018 team-leading total to 11.5, tied for fourth all time by a Brown in a season. With 18.5 sacks in just 23 career games, Garrett is tied for the most sacks by a Brown in their first two seasons, which are also tied for ninth most by any NFL player in their first 23 career games.

• Rookie RB **Nick Chubb** posted 72 scrimmage yards with one rushing touchdown. He has six total touchdowns over the past four games, including a rushing touchdown in four straight contests. On the season, Chubb's seven rushing scores are tied for fourth most by a Browns rookie, while his 694 rushing yards rank fifth all time among Browns rookies.

• WR Jarvis Landry recorded six receptions for 103 yards. He now has 10 career 100-yard receiving games, three of which happened this season. Landry is the first Brown to do so since 2016 and the three games also tie for the fourth-best total in a single season in team history. Landry has also recorded at least a pair of catches in each of his past 75 games, the second-longest active streak in the NFL, with his 466 receptions being the most all time by an NFL player through their first five seasons. Landry is leading the team in receptions (66) and receiving yards (733) this season. His 66 receptions are the fourth most by a Brown through the first 13 weeks of a season.

Carolina Panthers vs. Cleveland Browns | Regular Season Week 14, Game 13

#### GAME INFORMATION

TELEVISION FOX | WJW (Cleveland) PLAY-BY-PLAY Dick Stockton ANALYST Mark Schlereth SIDELINE REPORTER Jennifer Hale

RADIO University Hospitals Cleveland Browns Radio Network FLAGSHIP STATIONS 92.3 The Fan (WKRK-FM) ESPN 850 WKNR | WNCX (98.5 FM) PLAY-BY-PLAY Jim Donovan ANALYST Doug Dieken SIDELINE REPORTER Nathan Zegura

SPANISH RADIO La Mega 87.7 FM PLAY-BY-PLAY Rafael "Rafa" Hernandez-Brito ANALYST Octavio Sequera

#### **INSIDE THIS WEEK'S RELEASE**

How they compare	4
Series history	5
Connections	5 5 5
Last time they played	5
What to look for	6
Probable starters	7-8
Team notes	9-14
Player notes	15-38
Gregg Williams bio	39-40
Rosters	41-44
How the team was built	45
Depth chart	46
Pronunciation guide	46
Transactions	47-50
The last time	51-52
Participation	53
2018 game summaries	54-59
2018 statistics	60-62

#### **BROWNS COMMUNICATIONS STAFF**

**Peter John-Baptiste, Senior Vice President, Communications** pjohn-baptiste@clevelandbrowns.com, 440/891-5015

Dan Murphy, Senior Manager, Communications dmurphy@clevelandbrowns.com, 440/824-3659

Rob McBurnett, Senior Manager, Communications rmcburnett@clevelandbrowns.com, 440/824-6175

Mike Annarella, Coordinator, Communications mannarella@clevelandbrowns.com, 440/891-5096



#### HOW THEY COMPARE



HC | **GREGG WILLIAMS** 



HC | RON RIVERA

**CLEVELAND BROWNS (4-7-1)** 

#### 2018 Leaders

• Rushing: Nick Chubb (131-694, 5.30, 7 TD)

• Passing: Baker Mayfield (224-354, 2,639, 18 TD, 10 INT)

• Receiving: Jarvis Landry (66-733, 11.1, 2 TD)

**Gregg Williams: 19-33, fourth season as a head coach, first with the Browns.** Gregg Williams was named Browns interim head coach on Oct. 29, 2018. He has served as the team's defensive coordinator since Jan. 7, 2017. Williams also served as the head coach of the Buffalo Bills from 2001-03 and has 17 seasons of experience as an NFL defensive coordinator. His defenses have finished in the top five in total defense five times, including the top defense in the NFL in 2000. Williams also oversaw a Saints defensive unit that won Super Bowl XLIV and a Titans defense that advanced to Super Bowl XXXIV.

### **CAROLINA PANTHERS (6-6)**

2018 Leaders

- Rushing: Christian McCaffrey (163-863, 5.29, 5 TD)
- Passing: Cam Newton (278-400, 2,999, 24 TD, 11 INT)
- Receiving: Christian McCaffrey (80-663, 8.3, 6 TD)

Ron Rivera: 70-53-1, eighth season as a head coach, eighth with the Panthers. Ron Rivera was named head coach of the Carolina Panthers on Jan. 11, 2011. Rivera has led the Panthers to seven playoff appearances and three NCF South Division titles in the past seven seasons, along with an NFC Championship and Super Bowl 50 appearance. Prior to Carolina, Rivera served as defensive coordinator of the San Diego Chargers (2007-10) and the Chicago Bears (2004-06). As a player, Rivera played LB for the Bears for nine seasons, contributing on the Super Bowl XX Championship team.

### **2018 NFL REGULAR SEASON RANKINGS**

	Panthers	Browns
Points PG	25.3 (11)	22.2 (20)
Total YPG	376.8 (11)	360.3 (18)
Rushing YPG	140.8 (2)	120.6 (14)
Passing YPG	236.0 (20)	239.8 (16)
Points APG	25.5 (21)	26.0 (24)
Total Defensive YPG	353.0 (14)	412.8 (30)
Rushing Defensive YPG	96.3 (6)	136.4 (28)
Passing Defensive YPG	256.8 (22)	276.3 (29)
Turnover Ratio	+l (16t)	+10 (4)

Carolina Panthers vs. Cleveland Browns | Regular Season Week 14, Game 13

#### A LOOK AT THIS WEEK'S GAME

#### UPCOMING MEDIA SCHEDULE

Wed., Dec. 5

- 11:25 a.m.-1:05 p.m. Practice
- After practice Gregg Williams available and open locker room (QB Baker Mayfield available)

• 1:40 p.m. - Panthers Head Coach Ron Rivera conference call

#### <u>Thurs., Dec. 6</u>

- 11:20 a.m.-1:15 p.m. Practice
- After practice Gregg Williams available and open locker room
- 2:15 p.m. Freddie Kitchens available in media center

#### <u>Fri., Dec. 7</u>

- 10:15 a.m. Amos Jones available in media center
- 11:25 a.m.-12:50 p.m. Practice
- After practice Gregg Williams available and open locker room

<u>Sat., Dec. 8</u>

• No scheduled availability

<u>Sun., Dec. 9</u>

• 1 p.m. ET - Carolina Panthers vs. Cleveland Browns

\* All times and availability are Eastern unless noted, approximate and subject to change.

\*\* All credential requests need to be submitted via www. clevelandbrowns.com/mediacredentials by noon, six days before each home game and 10 days before each away game.

#### LAST WEEK'S AFC NORTH SCHEDULE

CLEVELAND (4-7-1) at Houston (9-3)	HOU, 29-13
BALTIMORE (7-5) at Atlanta (4-8)	BAL, 26-16
Denver (6-6) vs. CINCINNATI (5-7)	DEN, 24-10
L.A. Chargers (9-3) vs. PITTSBURGH (7-4-1)	LAC, 33-30

#### THIS WEEK'S AFC NORTH SCHEDULE

 Carolina (6-6) vs. CLEVELAND (4-7-1)
 Sun., Dec. 9, 1 p.m.

 BALTIMORE (7-5) at Kansas City (10-2)
 Sun., Dec. 9, 1 p.m.

 CINCINNATI (5-7) at L.A. Chargers (9-3)
 Sun., Dec. 9, 4:05 p.m.

 PITTSBURGH (7-4-1) at Oakland (2-10)
 Sun., Dec. 9, 4:25 p.m.

#### NEXT WEEK'S AFC NORTH SCHEDULE

 CLEVELAND (4-7-1) at Denver (6-6)
 Sa

 Tampa Bay (5-7) vs. BALTIMORE (7-5)
 Sa

 Oakland (2-10) vs. CINCINNATI (5-7)
 New England (9-3) vs. PITTSBURGH (7-4-1)

Sat., Dec. 15, 8:20 p.m. Sun., Dec. 16, 1 p.m. Sun., Dec. 16, 1 p.m. Sun., Dec. 16, 4:25

### UP NEXT



The Browns will travel to Denver, Colo. for the team's second primetime game of the season on Sat., Dec. 15 at 8:20 p.m. ET against the Denver Broncos. The Browns look to take down the Broncos for the first time since 1990 and last saw them in 2015.



#### SERIES HISTORY

### REGULAR SEASON RESULTS: VS. CAROLINA PANTHERS

	Date	Result	Score
Carolina Panthers	11/21/1999	L	17-31
Carolina Panthers	12/1/2002	L	6-13
at Carolina Panthers	10/8/2006	L	12-20
Carolina Panthers	11/28/2010	W	24-23
at Carolina Panthers	12/21/2014	L	13-17
<b>Regular Season Totals</b>	6	1-4-0	.200
Home		1-2-0	.333
Away		0-2-0	.000

#### NOTABLE CONNECTIONS

• Carolina offensive coordinator **Norv Turner** held the same role with Cleveland in 2013. While with the Browns, Turner was able to coach alongside his son, **Scott Turner**, who was the WR coach. Scott is currently Carolina's QB coach.

• Browns owners **Dee** and **Jimmy Haslam** and Panthers owner **Dave Tepper** both claimed minority ownership shares of the Pittsburgh Steelers from 2009-12.

• Browns DL Larry Ogunjobi played on the inaugural football team at UNC-Charlotte. Ogunjobi became the first Charlotte player to be selected in the NFL Draft and left as the school's all-time leader in tackles, tackles for loss and sacks. He was also the first player in school history invited to the NFL Combine and Reese's Senior Bowl. Ogunjobi is a native of Greensboro, N.C.

• Browns DB Jabrill Peppers and Panthers WR Devin Funchess both played at Michigan in 2014.

• Panthers run game coordinator **John Matsko** is familiar with the Buckeye state, holding degrees from Kent State, where he played FB, and Miami (Ohio). Matsko began his coaching tenure at Danbury High School in Marblehead, Ohio.

• Carolina special teams coordinator **Chase Blackburn** played collegiately at the University of Akron and is a Marysville, Ohio native. Blackburn earned second-team All-Mid-American Conference notoriety while playing for the Zips.

• Carolina LB Luke Kuechly is a Cincinnati, Ohio native and WR Curtis Samuel played collegiately at Ohio State.

 Carolina S Mike Adams and P Michael Palardy are former Browns.

#### THE LAST TIME VS. THE PANTHERS



BROWNS 13 PANTHERS 17 Dec. 21, 2014 Bank of America Stadium, Charlotte, N.C



The Browns fell to the Panthers, 17-13, at Bank of America Stadium after the Carolina offense totaled more than 200 yards on the ground in the contest. The Panthers took the lead, 3-0, after K Graham Gano split the uprights from 23 yards away with 2:47 to play in the first quarter. The Browns responded with a 10-play, 55-yard drive which resulted in a 43-yard K Garrett Hartley field goal to tie the game. Carolina took back the lead after QB Cam Newton found the end zone on a 2-yard run with 1:55 remaining in the first half. QB Brian Hoyer went under center with under two minutes to play after QB Johnny Manziel was injured on a run before halftime. DL Billy Winn picked off a Newton pass and Hartley brought the Browns to within four points with 3:14 to play in the third quarter after converting on a 31-yard field goal attempt. Cleveland took the lead, 13-10, at the 9:59 mark in the fourth quarter after Hoyer and TE Jordan Cameron connected for an 81-yard touchdown pass, marking the team's longest completion of the season. The Panthers responded on the ensuing drive after Newton found RB Jonathan Stewart for a 9-yard touchdown pass with 7:07 left in regulation. On the first play of the next drive, Panthers DB Josh Norman picked off a Hoyer pass intended for WR Travis Benjamin, returning it 33 yards before Benjamin caught him from behind and stripped the ball loose. Benjamin also recovered the fumble on the play, giving the ball back to the Browns' offense. Cleveland was forced to punt on the drive and Carolina was able to run out the clock.

TEAM	1	2	3	4	F
Cleveland	0	3	3	7	13
Carolina	З	7	Π	7	17

#### SCORING SUMMARY

Team	Q	Time	Play
Panthers	1	2:47	G.Gano 23 yd. Field Goal (14-77, 6:25)
Browns	2	13:25	G.Hartley 43 yd. Field Goal (10-55, 4:22)
Panthers	2	1:55	C.Newton 2 yd. run (G.Gano kick) (12-57, 6:26)
Browns	З	3:14	G.Hartley 31 yd. Field Goal (9-43, 5:06)
Browns	4	9:59	J.Cameron 81 yd. pass from B.Hoyer (G.Hartley kick) (3-85, 1:23)
Panthers	4	7:07	J.Stewart 9 yd. pass from C.Newton (G.Gano kick) (7-66, 2:52)

TEAM STATISTICS	CLE	CAR
FIRST DOWNS:	8	27
TIME OF POSSESSION:	21:57	38:03
TOTAL NET YARDS: (RU/PA):	228 (84/144)	404 (209/195)
SACKS/YARDS	1-6	3-22
PUNTS/AVERAGE:	6-46.5	4-49.8
PENALTIES/YARDS:	6-49	5-49
FUMBLES/LOST:	0/0	2/1

#### **INDIVIDUAL STATISTICS**

PASSING: CLE: B. Hoyer 7-13-134 (TD, INT), J. Manziel 3-8-32; CAR: C. Newton 18-31-201 (TD, INT).

**RUSHING: CLE:** I.Crowell 16-55, B. Hoyer 2-19, A. Hawkins 2-7, J. Manziel 2-3; **CAR:** J. Stewart 24-122, C. Newton 12-63 (TD), M. Tolbert 7-19, F. Whittaker 1-5, C. Brown 1-0.

**RECEIVING: CLE:** J. Gordon 4-45, J. Cameron 3-88 (TD), A. Hawkins 1-28, J. Dray 1-4, T. Gabriel 1-1; **CAR:** K. Benjamin 5-47, J. Cotchery 5-46, E. Dickson 2-44, C. Brown 2-22, J. Stewart 2-7, G. Olsen 1-21, B. Bersin 1-14.



#### WHAT TO LOOK FOR THIS WEEK

#### Team

• By not allowing a sack, it will be the first time the Browns haven't let defenders drop the QB in four consecutive games since 1988.

• A rushing score by any Brown will give the team 14 on the year and will be the most by a Browns team through the first 13 games of a season since 2014 (16).

• With another successful two-point conversion, the 2018 Browns would set the franchise record for most in a single season (five).

• With a takeaway, will become the first Browns team since 2001 (36) to have at least 28 takeaways through the first 13 games of a season.

• With a win, would mark the first pair of consecutive home wins since Weeks 8-9 in 2014.

• A win would also mark the team's fourth victory at FirstEnergy Stadium this season, the first time the team has recorded that many wins at home since 2014. It would be the fifth time a Browns team won four times through the first 13 games since the team returned in 1999 (2014, 2012, 2007 and 2001).

#### **RB Nick Chubb**

• With another multi-rushing touchdown performance, would become the first Browns rookie since Isaiah Crowell in 2014 to do so twice in a season. The total would tie for the second-most multi-touchdown games by a Browns rookie in the category.

• With another 100-yard performance, would become the first Browns rookie to do so three times in a season since Trent Richardson in 2012 (three), tying a franchise record.

• With another 40-plus-yard rushing touchdown, would become the first NFL player since Doug Martin and Adrian Peterson in 2012 to do so four times in a season.

• Is 39 scrimmage yards away from tying Derrick Alexander in 1994 for the 10th most by a Browns rookie in history (866).

• A rushing and receiving score will mark the first time since Gale Sayers in 1965 a rookie has done so in three games.

• With at least 50 scrimmage yards and a score of any kind, will be the first Brown to have done so in five straight games since Josh Gordon in 2013.

• With at least 50 scrimmage yards and a touchdown, will be the first Browns rookie to have done so in six games since Eric Metcalf in 1989.

• With 174 yards from scrimmage, would become just the second Browns rookie since 2012 to eclipse 1,000 scrimmage yards in a season.

• By accumulating 1,000 scrimmage yards, would become just the fifth Browns rookie in franchise history to reach 1,000 scrimmage yards in a season.

• Could become the first Brown to rush for a touchdown in five straight games since Greg Pruitt in 1975.

#### RB Duke Johnson Jr.

• With 50-plus receiving yards, will mark the 16th times he's done so in a single game and will tie him fifth among all active RBs in the category (LeSean McCoy).

• With a receiving touchdown, will have nine for his career and will have the second most by a Browns RB since 1999, behind Steve Heiden (12).

#### WR Jarvis Landry

• With at least 10 receptions, will have done so in nine games since 2015 and will tie him with Larry Fitzgerald for third in the category since that time. With at least 11 catches, will have done so in five games since 2015 and can place fourth in the category.

• With at least a pair of catches, will have done so in 76 consecutive

Carolina Panthers vs. Cleveland Browns | Regular Season Week 14, Game 13

games, the longest streak in the league since 2014 and the second-longest active mark.

• With 100 receiving yards, will have done so in four of 13 games this season and will make him the first Brown to accomplish the feat since Josh Gordon in 2013. The four games will also tie for the second-best total by a Brown in a season.

• With eight catches, will pass Kellen Winslow (67) in 2006 for the most receptions by a Brown through the first 12 games of a season.

#### QB Baker Mayfield

• With at least 20 completions for 200-plus yards, will mark the seventh game he's done so and will be the second-highest total by a Browns rookie QB in a season. It will also tie Marcus Mariota (2015), Sam Bradford (2010) and Brandon Weeden (2012) for the fourth most by a rookie QB in the first 13 games of a season and will tie Mariota and Dak Prescott (2016) for the seventh most in a season.

• By throwing for a touchdown, 20 completions and 200 yards, will have done so in seven games this season. He will be in second place on the list of rookies who have accomplished the feat in their first 11 career games.

• By throwing multiple touchdowns, will have done so in seven games this season, already the most by a Browns rookie in a year. The seven games will also be the most by Browns QB since Derek Anderson (10) in 2007. He will also tie for the fourth most by an NFL rookie in a season, along with Prescott (2016), Dan Marino (1983) and Peyton Manning (1998).

• A passing score will mark the first time a Brown has done so in 10 straight starts in a season since Bernie Kosar (10) in 1987.

• By throwing for at least 350 yards, would become the first Browns QB since Josh McCown (2015) to throw for at least 350 yards in consecutive games.

• By throwing for at least 375 yards in Week 13, would become the first rookie QB since Carolina QB Cam Newton (2011) to hit such a mark in consecutive games.

#### DL Myles Garrett

• With at least one sack, will have 19.5 in his first 24 career games, tying Terrell Suggs (2003-04) for fourth in the category.

 $\cdot$  With a half-sack, will break Reggie Camp's record (1983-84) for the most by a Brown in his first two seasons with 19.

• With multiple sacks, will have notched at least two in four of the first 13 games of the season, a new team record. It will also tie Jamir Miller in 2001 for the most by a Brown in a year.

• With at least two sacks, will have done so in five career games to tie for the fourth-best mark by a player in his first two seasons and will tie for the most since Joey Bosa (five) in 2016-17.

#### DB Damarious Randall

• Another interception can tie him with Darius Slay for the third-most interceptions by a single player since 2015 with 14.

• Another interception will be his fourth of the season and will be the first time a Brown has recorded that many through the first 12 games of a season since Tashaun Gipson in 2014 (six).

#### DB Denzel Ward

• Another interception will be his fourth of the season and will be the first time a Brown has recorded that many through the first 13 games of a season since Tashaun Gipson in 2014 (six). It will also be the first time a Browns rookie has done so since Anthony Henry in 2001. Ward will become the first Browns rookie to have at least four total interceptions in a season since Joe Haden in 2010 (six).

#### P Britton Colquitt

• With three punts inside the 20, will mark a new team record for a single season (33).



#### A LOOK AT THIS WEEK'S GAME

#### **PROBABLE OFFENSIVE STARTERS**

WR Jarvis Landry – Lead the team with six receptions for 103 yards at Hou. in Week 13, recording third 100-plus receiving yard game of the season...Has 66 receptions for 733 yards and two TDs through 12 games...Extended active streak of at least two receptions per game to 75 games in Week 13...Caught a season-best 10 receptions in the Week 7 contest at TB, accounting for 97 receiving yards and a TD...Traded from the Miami Dolphins this past offseason, having led the NFL with 112 receptions in 2017...His 466 career receptions are the most all-time by an NFL player through their first five seasons...Three-time Pro Bowl selection from 2015-17.

**LT Greg Robinson** – Started fourth consecutive game at LT in Week 13 at Hou... Has played in all 12 games this season...Joined the Browns prior to training camp... Started the first six games of the 2017 season for Detroit at LT before being placed on IR...Was the No. 2 overall pick by the Rams in the 2014 NFL Draft.

**LG Joel Bitonio** – Started all 59 games he's appeared in since being drafted by the Browns in the second round (35th overall) of the 2014 NFL Draft...2018 Pro Bowl alternate...Signed five-year extension this past offseason with the Browns.

**C JC Tretter** - Started 28th consecutive game at C as a Cleveland Brown at Hou. in Week 13, his 59th career game....Originally selected by the Green Bay Packers in the fourth round (122nd overall) of the 2013 NFL Draft...Signed by the Browns as an unrestricted free agent during the 2017 offseason.

**RG Kevin Zeitler** - Started at RG Week 13 at Hou., his 99th start out of 100 career games...Started every game from 2017-18 for the Browns...Originally drafted by the Cincinnati Bengals in the first round (27th overall) of the 2012 NFL Draft...Joined the Browns as an unrestricted free agent during the 2017 offseason.

**RT Chris Hubbard** - Started 12th career game as a Cleveland Brown in Week 13 at Hou., his 51st career game played...Signed by the Browns as an unrestricted free agent this past offseason...Played in all 16 games for the Steelers in 2017.

**TE David Njoku** – Recorded three receptions vs. Hou in Week 13, advancing his season marks to 44 receptions for 439 yards and three TDs...Led the team with five receptions for 63 yards and a TD at Cin. in Week 12, his fourth five-catch, 50-plus receiving yard game of the season...Strung together five games of at least four catches and at least 50 receiving yards from Weeks 4-9...Played in all 16 games in 2017, leading the Browns with four receiving TDs...After being one of the team's first-round draft picks in 2017, set a club rookie TE record with four receiving TDs.

WR Antonio Callaway - Recorded a career-high 84 receiving yards on three receptions, along with a career-long 71-yard catch, at Hou. in Week 13...Recorded fifth consecutive and 10th multi-catch game of the season in Week 13...Caught third TD of the season one week prior in Week 12, finishing the game with four receptions for 62 yards...Has 33 receptions for 472 yards and three TDs through 12 games...Caught first career TD in Week 2 at NO, a 47-yard reception...Fourthround pick (105th overall) of the 2018 NFL Draft out of Florida.

QB Baker Mayfield - Threw for a Browns rookie single-game record of 397 yards and a TD at Hou. in Week 13, accounting 351 passing yards in the second half alone and becoming the first NFL QB to do so since 2016...Has thrown for at least one TD in nine consecutive starts, matching a club record that was set in 1987... Threw for a Browns rookie record four TDs at Cin. in Week 12, producing 258 yards on 19 completions and throwing TDs to four different receivers...Currently sitting at 18 passing TDs through eight starts, a franchise rookie record...Started Week 10 vs. Atl. with 13 straight completions, finishing the contest with a 151.2 passer rating, the highest mark by a Browns rookie in franchise history...Saw first career game action in Week 3 vs. NYJ, throwing for 201 yards in a comeback victory...Came into the Week 3 game on the final possession of the first half, leading the Browns to a win after falling to a 14-point deficit...First NFL score came by receiving a two-point conversion pass attempt from Jarvis Landry...Active, did not play in first two weeks...First overall selection of the 2018 NFL Draft...2017 Heisman Trophy Winner...Led Oklahoma to its third-consecutive Big 12 Championship, being named Big 12 Player of the Year and AP Player of the Year following the 2017 season.

**RB Nick Chubb** - Recorded 72 scrimmage yards and a rushing TD at Hou. in Week 13...Currently sitting at 827 scrimmage yards and nine total TDs on the season... His seven rushing TDs this season are the most by a Browns rookie RB since 2014 ...Became the first player in franchise history to record a rushing TD and a receiving TD in consecutive games Week 12 at Cin...Set the franchise record for longest rushing score in team history on a 92-yard rushing TD vs. Atl. in Week 10, finishing the game with a career-best 176 rushing yards...Rushed for the longest TD run by a Browns rookie since 2003 on a 63-yard score in Week 4 at 0ak...Second-round pick (35th overall) of the 2018 NFL Draft out of Georgia...Rushed for 1,345 yards and 15 TDs in 2017, leading the Bulldogs to the College Football Playoff...Finished collegiate career ranked second in program history for career rushing yards.

**TE Darren Fells** - Started eighth game of the season in Week 13 at Hou...Caught second TD pass of the season one week prior...Has played in all 12 games this season...Caught Cleveland's longest TD pass of the season, a career-long 49-yard score, Week 4 at Dak...Acquired in the offseason as an unrestricted free agent... Played in all 16 games in 2017 for the Lions, starting 13...Had a career-best 21 receptions for 311 yards in 2015 with the Arizona Cardinals.

### **OFFENSIVE RESERVES**

**TE Pharaoh Brown** – Inactive Weeks 8-13...Elevated from the team's practice squad prior to Week 8...Played in two games, starting one, last season with the Oakland Raiders...Signed with Oakland as an undrafted free agent last season out of the University of Oregon.

**TE Orson Charles** - Played in 12th game of the season at Cin. in Week 12...Has two starts in 12 games played...Caught one pass for eight yards in Week 6...Saw action in five games last season with the Kansas City Chiefs...Logged a career-best 16 games played with eight catches for 101 yards with the Cincinnati Bengals in 2012.

**OL Austin Corbett** - Has nine games played this season...Started first career NFL game Week 5 vs. Bal...Saw first NFL game action in Week 2 at NO...Second-round draft choice (33rd overall) out of Nevada.

TE Seth DeValve - Caught one pass for 19 yards at Hou. in Week 13, starting his second game of the season...Caught first TD of the season at Pit. in Week 8, a 24-yard score...Has four receptions for 73 yards and a TD on the season...Inactive from Weeks 2-4...Set career marks of 395 receiving yards and 33 catches in 2017, playing in all 16 games...Fourth-round pick (138th overall) in 2016 out of Princeton.

**OL Desmond Harrison** – Inactive Weeks 9-13...Started Weeks 1-8 at LT...Became the first undrafted rookie to ever start at LT for the Browns...Joined the Browns as an undrafted free agent out of West Georgia...Transferred from Texas following the 2016 season.

WR Rashard Higgins - Recorded four receptions for 62 yards and a TD, marking a career-high with three TDs this season...Has 25 receptions for 377 yards and three TDs on the season...Inactive Weeks 6-8 (knee)...Caught three passes for a season-best 66 yards and a TD in Week 5 vs. Bal...Started his first game of the season in Week 4 at Oak, leading the Browns with 61 receiving yards on four catches...Played in 15 games with four starts in 2017.

**RB Dontrell Hilliard** - Caught a season-best four receptions for 40 yards Week 13 at Hou., adding three kick returns for a career-best 68 yards...Has seven games played this season, recording 10 kick returns for 233 yards...Elevated to the active roster from the Browns' practice squad prior to Week 6...Spent Weeks 1-6 on the club's practice squad...Recorded 32 rushes for 82 yards and two receptions for 28 yards during the preseason...Attended Tulane.

**RB Duke Johnson Jr.** – Caught third TD in two games vs. Atl. in Week 10, leading the team with four receptions...Has 493 scrimmage yards on the season...Matched a career-best with a season-high nine receptions for 78 yards and two TDs vs. KC in Week 9, his first career multi-TD game...Has a season total of 36 receptions for 347 yards and three receiving TDs...Became the only NFL RB with at least 50 catches in each of the last three seasons...Was a third-round pick (77th overall) by the Browns in 2015 out of Miami (Fla.)...Finished career as Miami's all-time leader in total rushing yards, total all-purpose yards and total kickoff return yards.

**OL Kyle Kalis** - Played in first game as a Brown in Week 13 at Hou...Elevated to the Browns' active roster off of the team's practice squad prior to Week 13...Spent the first 12 weeks of the season on the Browns' practice squad...Spent training camp with the Redskins before being waived during final roster cuts...Played in four games, starting two, for the Indianapolis Colts in 2017...Signed with Washington as an undrafted free agent last season out of the University of Michigan.

WR Breshad Perriman - Notched two catches for 26 yards in Week 13 at Hou., his third multi-catch game in six games played this season...Currently sitting at eight receptions for 107 yards on the year...Recorded two receptions for 33 yards vs. Atl. in Week 10...Signed with the Browns prior to Week 6 after spending time on the Washington Redskins' roster...First-round draft pick by Baltimore in 2015 out of UCF.

WR Damion Ratley - Has 13 receptions for 144 yards in nine games played this season...Had three receptions for 23 yards at TB in Week 7...Posted a career-best six receptions for 82 yards vs. LAC in first career start...Sixth-round pick (175th overall) of the 2018 NFL Draft...Recorded 47 receptions for 920 yards and eight TDs over a three-year span at Texas A6M.

**QB Drew Stanton** – Inactive Weeks 1-3 and Weeks 5-13 (coach's decision)...Active, but did not play in Week 4 at Oak...Signed as an unrestricted free agent this past offseason...Spent 2013-17 in Arizona, making an appearance in 26 games during that span and starting the final two games of 2017...Prior to Ari., spent one season in Ind. and five seasons with the Detroit Lions...Originally drafted by the Lions with a second-round pick (43rd overall) in the 2007 NFL Draft out of Michigan State.

**QB Tyrod Taylor** – Saw game action in Week 9, attempting and completing one pass for 11 yards...Active, did not play Weeks 5-8 and in Weeks 10-13...Inactive Week 4 at Oak. (concussion)...Left the Week 3 matchup vs. NVJ in the first half due to injury...Notched season-best's by completing 22 passes for 246 yards and a TD at NO in Week 2...Acquired by trade from the Buffalo Bills...Led the Bills to the 2017 Wild Card round...Was selected to the Pro Bowl in 2015-16.

**OL Earl Watford** - Has nine games played with two inactive games and one active, did not play game this season...Signed as a free agent on Aug. 28 after spending time in training camp with the Bears...Prior to joining the Bears this past offseason, spent first four NFL seasons with the Arizona Cardinals...Started nine games for the Cardinals in 2017...Has 51 career games played with 21 starts.



#### A LOOK AT THIS WEEK'S GAME

#### **PROBABLE DEFENSIVE STARTERS**

**DE Myles Garrett** - Recorded 1.5 sacks and three tackles at Hou...Has compiled 11.5 sacks, three forced fumbles, 32 tackles and three passes defensed on the season...Three multi-sack games in 2018...Tied for fourth in NFL with 11.5 sacks... Led the Browns with seven sacks and tied for the third-most ever by a Browns rookie, despite only playing in 11 games...Named to the PFWA All-Rookie team... Was the first overall selection of the 2017 NFL Draft...Earned first-team All-America honors in 2015, becoming Texas A&M's first ever No. 1 overall selection.

**DT Larry Ogunjobi** - Compiled 38 tackles and 4.5 sacks on the season while starting every game...Recorded a career-best two sacks at NO...Played in 14 games as a rookie in 2017...Finished last season with 32 tackles and one sack...Drafted in the third round (65th overall) of the 2017 NFL Draft out of Charlotte...With the selection, became Charlotte's first ever NFL draft pick after setting the school records for tackles (217), tackles for loss (49.0) and sacks (13).

**DT Trevon Coley** – Recorded a career-best seven tackles at Hou...Compiled 33 tackles, one half-sack, one fumble recovery and one safety on the season while starting every game...Started 15 games in 2017, registering 41 tackles, two sacks, two passes defensed and one fumble recovery...His 41 tackles in 2017 led the Browns' defensive line...Originally signed by the Baltimore Ravens as an undrafted free agent on May 6, 2016 out of Florida Atlantic University...Signed by the Browns on Jan. 2, 2017.

**DE Emmanuel Ogbah** - Compiled one sack and six tackles at Hou...Recorded first fumble recovery of the season at Cin...Compiled three sacks, 30 tackles and seven passes defensed on the season...Inactive for Weeks 2 and 3 due to injury...Started first 10 games of the 2017 season before being placed on IR (foot)...Finished the 2017 season with 29 total tackles, a career-high six passes defensed, two forced fumbles and a fumble recovery...Led the Browns with 5.5 sacks as a rookie in 2016, starting all 16 games...Was a second-round draft choice (32nd overall) by the Browns in 2016.

WILL Genard Avery - Compiled one sack and three tackles at Hou...Amassed 26 tackles, 3.5 sacks, two passes defensed, one forced fumble and one fumble recovery on the season...Fifth-round pick (150th overall) of the 2018 NFL Draft by the Browns...Registered 232 tackles at Memphis.

**MIKE Joe Schobert** - Amassed 11 tackles and one-half sack at Hou...Compiled 75 tackles, one interception, six passes defensed, two fumble recoveries, one forced fumble and two sacks...2018 Pro Bowl selection...Second in the NFL with 142 total tackles last year...Played every defensive snap for the Browns since 2017 prior to getting injured in the third quarter vs. LAC...Played in all 16 games in each of his first two NFL seasons...Was a fourth-round selection (89th overall) of the 2016 NFL Draft.

**SAM Jamie Collins Sr.** – Leads the Browns with 79 tackles while recording two sacks, one interception, four passes defensed and one fumble recovery...Recorded first interception of the season at TB...Recorded first forced fumble of the season at Pit...Recorded first sack of the season at Oak...Started the first six games of 2017 before being placed on IR (knee)...Joined the Browns via trade following Week 8 of the 2016 season...Was a Pro Bowl selection and second-team All-Pro in 2015, along with being a Super Bowl XLIX Champion with the New England Patriots.

**CB Denzel Ward** - Tied for ninth in NFL with three interceptions...Tied for 10th in NFL with 11 passes defensed...Compiled 48 tackles, one forced fumble and two fumble recoveries on the season...Became the first Browns player to record two interceptions in his rookie debut since Clarence Scott in 1971...First-round pick (fourth overall) of the 2018 NFL Draft by the Browns.

**CB T.J. Carrie** - Recorded eight tackles and one pass defensed at Hou...Amassed 59 tackles, two forced fumbles, one fumble recovery and five passes defensed on the season...Recorded first fumble recovery of the season at TB...Recorded a career-high 12 tackles at Oak...Also recorded his first career sack at NO...Seventhround pick (219th overall) by the Oakland Raiders out of Ohio...Acquired by the Cleveland Browns on March 15, 2018 as an unrestricted free agent.

**S Damarious Randall** – Tied for ninth in NFL with three interceptions...Amassed 64 tackles, eight passes defensed and one fumble recovery...Recorded careerlong 50-yard interception return at Oak...Converted from CB to S this season... Started 12 games in 2017, registering 47 tackles, nine passes defenses, and a career-high four interceptions...In 2016, started nine games while posting 37 tackles, nine pass breakups and three interceptions...Selected in the first round by the Green Bay Packers (30th overall) of the 2015 NFL Draft...Acquired by the Browns via trade on March 14, 2018.

**S Jabrill Peppers** - Compiled 58 tackles, four passes defensed and two fumble recoveries on the season...Is the Browns' primary returner...Returned 20 punts for 179 yards and 16 kickoffs for 340 yards on the season...Started in 13 games during the 2017 season, amassing 57 tackles, one interception, three passes defensed... Returned 30 punts for 180 yards and 14 kickoffs for 318 yards...Selected by, the Browns in the first round (25th overall) of the 2017 NFL Draft out of Michigan.

### **DEFENSIVE RESERVES**

**LB Ray-Ray Armstrong** - Contributed on special teams at Hou...Originally signed by the St. Louis Rams as an undrafted free agent out of Miami (FL)...Signed by the Browns on Oct. 25, 2018.

**DB Briean Boddy-Calhoun** - Recorded first forced fumble of the season while starting at Hou...Recorded 35 tackles and two passes defensed on the season... Originally signed by the Jaguars as an undrafted free agent out of Minnesota... Claimed off waivers by the Browns on Sept. 4, 2016.

**DB Juston Burris** - Selected in the fourth round (118th overall) by the New York Jets out of North Carolina St...Signed by the Browns on Nov. 7, 2018.

**DL Carl Davis** - Recorded one tackle at NO...Registered a career-best 19 tackles and one half-sack in 2017 for the Ravens...Selected in the third round (90th overall) of the 2015 NFL Draft out of Iowa...Claimed off of waivers the Browns on Sept. 2, 2018.

**DB Phillip Gaines** - Recorded six tackles at Hou...Selected in the third round (87th overall) by the Kansas City Chiefs out of Rice...Claimed off of waivers by the Browns on Nov. 7, 2018.

**LB D'Juan Hines** - Recorded three special teams tackles on the season...Originally signed by the Los Angeles Chargers as an undrafted free agent out of Houston... Signed by the Browns on Sept. 22, 2018.

**DB Derrick Kindred** - Compiled 31 tackles and one pass defensed on the season... Recorded first interception and first forced fumble on the season at Pit...Started 10 games in 2017, finishing with 55 tackle before being placed on reserve/nonfootball injury (ankle) prior to Week 14.

**DL Brian Price** – Recorded four tackles at Hou...Compiled nine tackles on the season...Originally signed by the Green Bay Packers as an undrafted free agent on May 6, 2016 out of Texas-San Antonio...Added to the Browns' practice squad on Sept. 21, 2018.

**DL Chris Smith** - Recorded two tackles and one pass defensed at Hou...Compiled 17 tackles, one sack and one forced fumble on the season...Selected in the fifth round (159th overall) by the Jacksonville Jaguars out of Arkansas...Signed by the Browns as an unrestricted free agent on March 15, 2018.

**DL Chad Thomas** - Third-round pick (67th overall) of the 2018 NFL Draft by the Browns...Started 33 of 49 games at Miami (Fla.), amassing 103 tackles, 11 sacks, eight passes defensed and two forced fumbles.

**DB Tavierre Thomas** - Recorded one tackle and three special teams tackles on the season...Signed by the Arizona Cardinals as an undrafted free agent on Apr. 30, 2018 out of Ferris State University...Claimed off of waivers by the Browns on Sept. 2, 2018.

**LB Tanner Vallejo** - Recorded four tackles at Hou...Compiled 17 tackles and six special teams tackles on the season...Appeared in 15 games for the Bills during the 2017 season...Selected in the sixth round (195th overall) by the Bills out of Boise State...Claimed off of waivers by the Browns on Sept. 2, 2018.

**DB Jermaine Whitehead** - Contributed on special teams at Hou...Originally signed by the San Francisco 49ers as an undrafted free agent on May. 5, 2015... Claimed off of waivers by the Browns on Nov. 7, 2018.

**DL Anthony Zettel** - Recorded two tackles while contributing on defense and special teams at Hou...Compiled 12 tackles on the season...Drafted by the Detroit Lions in the sixth round (202nd overall) of the 2016 NFL draft...Signed by the Cleveland Browns on Sept. 6, 2018.

#### SPECIALISTS

**P Britton Colquitt** - Averaging 45.2 yards on 70 punts this season...Set Browns record for 40.6 net average in 2017, while also ranking fifth in the NFL setting a career-best gross average (47.6) for the season...Signed by the Browns as a free agent on Aug. 4, 2016.

**LS Charley Hughlett** - Recorded one forced fumble and four special teams tackles on the season...Has appeared in 60 career games, handling all of the Browns' long-snapping duties in that span...Added four special teams tackles in 2017, taking his career total to 13...Signed to the Browns' active roster from the Chiefs' practice squad on Dec. 24, 2014.

**K Greg Joseph** – Connected on 11 of 13 field goals and 16 of 18 PAT attempts this season...Recorded the game-winning field goal vs. Bal...Rookie out of Florida Atlantic, spent training camp with the Miami Dolphins...Converted 57 of 82 field goals over a four-year career at FAU...Finished career as FAU's all-time leader in scoring (336).



#### **GIVE AND TAKE**

After only forcing 13 turnovers in 2017, the Browns defense has already surpassed last season with a second-ranked 27 takeaways this year (14 interceptions, 13 fumble recoveries). It's the unit's most takeaways through the first 12 games of a season since 2001 (33). The unit currently is tied for the third-most interceptions and has the most fumble recoveries in the NFL.

With the offense giving away 13 interceptions and four fumbles this season, the Browns' turnover differential (+10) is the NFL's fourth-best tally. Last season, the Browns ranked last in the league with a -28 turnover differential.

### **2018 NFL TEAM LEADERS: TAKEAWAYS**

	Team	Tot
1.	Chicago	30
2.	Cleveland	27
З.	Miami	25
4t.	Houston	22
4t.	L.A. Rams	22
4t.	Washington	22

### 2018 NFL TEAM LEADERS: INT

	Team	Int
1.	Chicago	21
2.	Miami	19
3t.	Cleveland	14
Зt.	New England	14
5.	Denver	13

### 2018 NFL TEAM LEADERS: OPP. FR

	Team	FR
1.	Cleveland	13
2.	L.A. Rams	11
Зt.	Houston	10
Зt.	Indianapolis	10
Зt.	Washington	10

### 2018 TEAM NFL LEADERS: TURNOVER DIFF.

	Team	Takeaways	Giveaway	Diff
1.	Chicago	30	18	+12
2t.	L.A. Rams	22	11	+11
2t.	Seattle	20	9	+11
4.	Cleveland	27	17	+10
5t.	New Orleans	19	10	+9
5t.	Washington	22	13	+9

With a combination of 14 players having at least one takeaway this season, the Browns are tied with the Indianapolis Colts for the most number of defenders contributing to takeaways.

#### TURNING A NEGATIVE INTO A POSITIVE

In addition to its takeaway ability, the Browns defense has forced 81 plays for negative yards by its opponents, eighth in the NFL. Additionally, The unit's 49 forced negative rushing plays by their opponents are tied for fourth in the league.

### 2018 NFL TEAM LEADERS: OPP. NEG. PLAYS

	Team	Tot
1.	Arizona	97
2.	Buffalo	95
З.	Carolina	92
4t.	Pittsburgh	87
4t.	Tampa Bay	87
6.	Indianapolis	83
7.	New Orleans	82
8.	Cleveland	81
9.	San Francisco	80
10.	Baltimore	78

#### PASS ATTACK

The Browns defense is among the league's best in defending the pass, tied for the NFL lead in passes defensed (66).

### 2018 NFL TEAM LEADERS: PD

	Team	PD
lt.	Cleveland	66
lt.	Baltimore	66
lt.	Chicago	66
4t.	Houston	64
4t.	N.Y. Jets	64

Additionally, the defense's 66 pass breakups and 13 forced fumbles are tied for ninth and rank first, respectively, in franchise history through the first 13 weeks of a season. Its 14 interceptions are the most since 2014 (15).

# ALL-TIME BROWNS TEAM LEADERS: PD (WEEKS 1-12)

	Year	PD
1.	2001	111
2. 3.	1991	83
З.	1994	76
4. 5t.	2014	74
5t.	2010	70
5t.	2007	70
7.	2012	69
8.	2006	68
9t.	2018	66
9t.	2000	66



# ALL-TIME BROWNS TEAM LEADERS: FR (WEEKS 1-12)

	Year	FR
1.	2018	13
2.	2012	12
З.	2000	10

### SAFETY PIN

In Week 7, DL **Trevon Coley** stopped Tampa Bay Buccaneers RB Peyton Barber in his own end zone for a safety and the unit's first defensive scoring play of the season. The safety marked the 22nd in franchise history and was the first one since 2014.

The Browns, along with the Buffalo Bills, Jacksonville Jaguars, San Francisco 49ers, Los Angeles Rams and Pittsburgh Steelers, are the only teams in the NFL to have at least one safety this season.

#### DB DOMINANCE

As a DB unit, the Browns are among the top-ranked teams in the NFL in forced fumbles (seven), interceptions (10) and opponent fumble recoveries (six).

### 2018 NFL DB UNIT LEADERS: FF

	Team	FF
1.	Washington	11
2.	Cleveland	7
Зt.	Seattle	6
Зt.	Indianapolis	6
Зt.	New Orleans	6
Зt.	N.Y. Jets	6

#### 2018 NFL DB UNIT LEADERS: FR

	Team	FR
1t.	Cleveland	6
lt.	New Orleans	6
lt.	Houston	6
4t.	Tampa Bay	4
4t.	New England	4

### 2018 NFL DB UNIT LEADERS: INT

	Team	Int
1.	Chicago	17
2.	Miami	15
З.	New England	11
4t.	Cleveland	10
4t.	Seattle	10
4t.	Minnesota	10
4t.	Houston	10
4t.	Washington	10

#### TEAM NOTES

#### A FORCE UP FRONT

With 20.5 sacks this season, the Browns DL unit ranks 15th in the NFL and sixth in the AFC. Additionally, it's tied for ninth in the league with four forced fumbles and tied for first with 11 passes batted down.

### 2018 AFC DL UNIT LEADERS: SACK

	Team	Sacks
1.	Kansas City	27.5
2.	Houston	24
З.	Cincinnati	23.5
4.	Indianapolis	22.5
5.	L.A. Chargers	21.5
6.	Cleveland	20.5

### 2018 NFL DL UNIT LEADERS: PD

	Team	PD
1t.	Cleveland	11
lt.	Denver	11
Зt.	Cincinnati	10
Зt.	Arizona	10
5t.	Indianapolis	9
5t.	Baltimore	9

### 2018 NFL DL UNIT LEADERS: FF

	Team	FE
1.	Kansas City	8
2t.	Buffalo	7
2t.	Carolina	7
4t.	Houston	6
4t.	Arizona	6
6t.	Chicago	5
6t.	Atlanta	5
6t.	L.A. Rams	5
9t.	Cleveland	4
9t.	Five Other Teams	4

As a defense, the Browns' 14 forced fumbles are tied for sixth among all NFL teams.

#### 2018 NFL TEAM LEADERS: FF

	Team	FF
1.	Washington	17
2.	Kansas City	16
Зt.	Buffalo	15
Зt.	Chicago	15
Зt.	New Orleans	15
6t.	Cleveland	14
6t.	Houston	14
6t.	Indianapolis	14



#### TEAM NOTES

#### **GET REDY**

The Browns offense is eighth in the NFL in the red zone with a 91.7 scoring efficiency, 3.2 percent ahead of the league average. Last year, the Browns finished last in the NFL in red zone scoring efficiency with 69.2, 17.3 percent below the league average.

# 2018 NFL TEAM LEADERS: RED ZONE SCORING EFFICIENCY

	Team	RZ Scores	RZ Pts	Pct
1.	Kansas City	53	314	96.4
2.	Buffalo	24	131	96.0
З.	New England	39	220	95.1
4.	New Orleans	50	303	92.6
5.	Seattle	37	218	92.5
6.	N.Y. Giants	35	177	92.1
7.	Green Bay	34	192	91.9
8.	Cleveland	33	195	91.7
9t.	Cincinnati	30	187	90.9
9t.	Washington	30	160	90.9

The Browns offense has posted 195 red-zone points through the first 13 weeks of 2018, also the AFC's eighth-best total.

# 2018 AFC TEAM LEADERS: RED ZONE POINTS

	Year	TD	FGM	Scores	Pts
1.	Kansas City	40	13	53	314
2.	Indianapolis	31	11	42	250
З.	Baltimore	27	12	39	223
4.	New England	26	13	39	220
5.	L.A. Chargers	25	12	37	207
6.	Houston	22	18	40	206
7.	Pittsburgh	28	4	32	205
8.	Cleveland	25	8	33	195
9.	Cincinnati	25	5	30	187
10.	Denver	20	10	30	168

#### **RUNNING THE FIELD**

The Browns offense posted 1,447 rushing yards on 320 attempts for 13 touchdowns through the first 13 weeks of the 2018 NFL season. The Browns' 1,447 total rushing yards and 4.52 rushing average are ranked eighth and fifth, respectively, in the AFC, while the unit's 13 rushing scores are tied for seventh in the NFI. Moreover, the Browns tie for the second-best rushing average (4.62) in the NFL since 2016 and finished sixth in the league last season with a 4.46 rushing average.

### 2016-18 NFL TEAM LEADERS: RUSH AVG

	Team	Att	Yds	Avg
1.	Dallas	1,314	6,145	4.68
2t.	Cleveland	1,054	4,873	4.62
2t.	Green Bay	1,016	4,693	4.62

Carolina Panthers vs. Cleveland Browns | Regular Season Week 14, Game 13

# 2018 NFL TEAM LEADERS: RUSH TD

	Team	Att	TD
1.	New Orleans	363	19
2.	L.A. Rams	345	17
З.	Denver	297	16
4t.	Baltimore	376	15
4t.	New England	352	15
4t.	Pittsburgh	263	15
7t.	Cleveland	320	13
7t.	Carolina	306	13

# 2018 NFL TEAM LEADERS: RUSH (10+ YDS)

Team	10+
Carolina	59
Seattle	56
L.A. Chargers	56 54
San Francisco	53
Denver	49
Dallas	48
L.A. Rams	47
Cleveland	44
Kansas City	44
	Carolina Seattle L.A. Chargers San Francisco Denver Dallas L.A. Rams <b>Cleveland</b>

### 2018 NFL TEAM LEADERS: RUSH (20+ YDS)

	Team	20+
lt.	Kansas City	15
lt.	L.A. Chargers	15
3t.	Cleveland	13
Зt.	Carolina	13
Зt.	N.Y. Giants	13
Зt.	San Francisco	13

### 2018 NFL LEADERS: RUSH TD (20+ YDS)

	Team	<u>20+ TD</u>
lt.	Cleveland	4
lt.	Denver	4
Зt.	L.A. Chargers	3
Зt.	N.Y. Giants	3

### 2018 NFL TEAM LEADERS: RUSH (50+ YDS)

	Team	50+
lt.	N.Y. Giants	З
lt.	N.Y. Jets	3
3t.	Cleveland	2
Зt.	San Francisco	2
Зt.	Houston	2
Зt.	Carolina	2
3t.	Washington	2



### 2018 NFL LEADERS: RUSH TD (50+ YDS)

	Team	<u> </u>
1.	N.Y. Giants	3
2t.	Cleveland	2
2t.	N.Y. Jets	2
2t.	San Francisco	2
2t.	Washington	2

# 2018 AFC TEAM LEADERS: RUSH YDS

	Team	Att	Yds
1.	Houston	378	1,689
2.	Denver	297	1,590
З.	Baltimore	376	1,550
4.	L.A. Chargers	304	1,502
5.	New England	352	1,460
6.	Buffalo	349	1,453
7.	Kansas City	297	1,448
8.	Cleveland	320	1,447

# 2018 AFC TEAM LEADERS: RUSH AVG

	Team	Att	Yds	Avg
1.	Denver	297	1,590	5.35
2.	L.A. Chargers	304	1,502	4.94
З.	Kansas City	297	1,448	4.88
4.	Cincinnati	244	1,140	4.67
5.	Cleveland	320	1,447	4.52

# 2018 AFC TEAM LEADERS: RUSH ATT

	Team	Att
1.	Houston	378
2.	Baltimore	376
З.	New England	352
4.	Buffalo	349
5.	Tennessee	334
6.	Jacksonville	322
7.	Cleveland	320

# 2018 AFC TEAM LEADERS: RUSH YDS/G

	Team	G	Yds	Yds/G
1.	Houston	12	1,689	140.8
2.	Denver	12	1,590	132.5
З.	Baltimore	12	1,550	129.2
4.	L.A. Chargers	12	1,502	125.2
5.	New England	12	1,460	121.7
6.	Buffalo Bills	12	1,453	121.1
7.	Kansas City	12	1,448	120.7
8.	Cleveland	12	1,447	120.6

### ORANGE RUSH

In franchise history, the Browns rushed for some of the club's best numbers to date in the first 13 weeks of a season. The team's 13 rushing scores are its most since 2014 (15), while its 1,447 rushing yards are its most since 1985 (1,897) and its 4.52 rushing average is ranked 13th all time and is the highest mark since 1968 (4.53). Additionally, the unit is fourth in rushing first downs (73) and has the most total rushing plays for 10-plus yards since 1994 (44). Since the franchise came back to Cleveland in 1999, the 2018 team has posted rushing totals that are tops in nearly every category.

# 1999-2018 BROWNS TEAM LEADERS: RUSH AVG (WEEKS 1-13)

	Year	Att	Yds	Avg
1.	2018	320	1447	4.52
2.	2016	245	1081	4.41
З.	2017	291	1270	4.36

# 1999-2018 BROWNS TEAM LEADERS: RUSH YDS (WEEKS 1-13)

	Year	Att	Yds
1.	2018	320	1,447
2.	2014	377	1,367
З.	2010	331	1,337

# 1999-2018 BROWNS TEAM LEADERS: RUSH 10+ YDS (WEEKS 1-13)

	Year	10+
1.	2018	44
2.	2017	43
З.	2007	37

# 1999-2018 BROWNS TEAM LEADERS: RUSH TD (WEEKS 1-13)

	Year	TD
1.	2014	15
2t.	2018	13
2t.	2010	13
4.	2007	12

# 1999-2018 BROWNS TEAM LEADERS: RUSH 1ST DOWN (WEEKS 1-13)

	Year	lst
lt.	2017	77
lt.	2007	77
З.	2014	75
4.	2018	73



TEAM NOTES

#### SETTLING THE SCORE

The Browns' 22.2 points-per-game average and 2.75 touchdownsper-game average are both the highest marks by a Browns team since 2007, when the team had a 25.1 points-per-game average and was averaging 2.88 touchdowns per game.

#### A WELL-RECEIVED AVERAGE

Through the first 12 games, Browns WRs have combined for a yards-per-game average of 259.3, the club's fourth-highest mark in history. Their 21.5 receptions-per-game average are ranked third in Browns annals.

# ALL-TIME BROWNS TEAM LEADERS: YDS/G

	Year	Yds/G
1.	2013	273.3
2.	1981	271.2
З.	2015	259.8
4.	2018	259.3
5.	1980	258.3

### ALL-TIME BROWNS TEAM LEADERS: REC/G

	Year	Rec/G
1.	2013	23.7
2.	2015	23.2
З.	2018	22.2
4.	1981	21.8
5t.	2016	21.1
5t.	2002	21.1
5t.	1980	21.1

HALF AT IT

The offense's 28 first-half points in the Week 12 victory at Cincinnati were their most since Dec. 1, 1991 at Indianapolis (31).

#### TAKING OFFENSE

The Browns offensive unit has accrued the AFC's sixth-most touches (586) and ninth-most scrimmage yards (4,559). Additionally, the Browns are tied for third in the NFL with four successful two-point conversions, also tied for the best total by a Browns team.

### 2018 NFL TEAM LEADERS: 2PT

	Team	<u>2pt</u>
lt.	L.A. Rams	5
lt.	L.A. Chargers	5
3t.	Cleveland	4
Зt.	Philadelphia	4
Зt.	Indianapolis	4

# ALL-TIME BROWNS TEAM LEADERS: 2PT

	Year	2pt
1t.	2018	4
lt.	1994	4

Carolina Panthers vs. Cleveland Browns | Regular Season Week 14, Game 13

### 2018 AFC TEAM LEADERS: OFF. TOUCHES

	Team	Touch
1.	Baltimore	657
2.	New England	641
З.	Indianapolis	628
4.	Houston	620
5.	Pittsburgh	607
6.	Cleveland	586

### 2018 AFC TEAM LEADERS: SCRIM YDS

Tear	m	Scrim Yds
1	Kansas City	5,371
2	Pittsburgh	5,083
3	L.A. Chargers	4,928
4	New England	4,852
5	Houston	4,720
6	Indianapolis	4,645
7	Baltimore	4,597
8	Denver	4,583
9	Cleveland	4,559

#### THE HARD YARDS

With an average of 379.9 scrimmage yards per game and 360.3 total net yards per game, the current Browns team is averaging some of its best numbers in franchise history.

# ALL-TIME BROWNS TEAM LEADERS: TOT NET YDS/G

	Year	Tot Yds/G
1.	1981	369.7
2.	1953	365.9
З.	1952	362.7
4.	1966	362.2
5.	1979	360.8
6.	2018	360.3

# ALL-TIME BROWNS TEAM LEADERS: SCRIM YDS/G

5.	2018	379.9
4.	1979	382.4
З.	1952	385.4
2.	1953	386.3
1.	1981	391.8
	Year	Scrim Yds/G

#### **MAKING STRIDES**

The Browns' Week 12 35-20 win over Cincinnati Bengals, marked their first on the road since October 2015 and gave the club its first back-to-back victories since November 2014. Additionally, they won back-to-back games by double digits for the first time since 2013 and moved to 4-6-1 on the season, their most wins since 2014. The Browns are 2-1-1 in division play, their best start since the formation of the AFC North in 2002.



#### **BIG-TIME SECURITY**

The 2018 Browns have a group of three players that each started all 16 games last season. OL **Joel Bitonio**, **JC Tretter** and **Kevin Zeitler** headline a front that helped the Browns offense rank sixth in rushing average (4.46). Since 2016, the Browns are second in the entire league in rushing average in such span (4.65). Bitonio is in his fifth NFL season, having spent his entire tenure in Cleveland.

The team's Week 10 starting OL of LT **Greg Robinson**, LG Bitonio, C Tretter, RG Zeitler and RT **Chris Hubbard** didn't allow a sack for the first time since Dec. 27, 2015. The group also aided the Browns' on the ground with 211 rushing yards, their most since Week 17 last year.

Following a Week 11 bye, the group again kept defenders from the QB in Weeks 12 and 13, marking the first time the Browns haven't allowed a sack in three straight games since 1988.

#### **SPECIAL FORCES UNIT**

The Browns added experience to the special teams coaching staff, welcoming special teams coordinator Amos Jones. Jones, who most recently was special teams coordinator for the Arizona Cardinals for the past five seasons, is no stranger to the AFC North, having been on the Pittsburgh Steelers' staff from 2007-12. Under Jones' tutelage, two Cardinals special teamers were selected to Pro Bowls and K Chandler Catanzaro tied the NFL record for most consecutive made field goals to begin a career (17) in 2014. In his first season in the desert in 2013, Jones guided P Dave Zastudil to tie the NFL lead with 35 punts inside the 20-yard line. With the Steelers, Jones was a member of a staff that won Super Bowl XLIII, developed WR Antonio Brown into a Pro Bowl kick returner in 2011 and helped Pittsburgh lead the NFL with a franchise record of 1,581 return yards in 2009. Jones has a total of 37 years of coaching experience at the high school, college and professional levels.

#### **RETURN POLICY**

The Browns returners have combined for the league's 10th-most punt return yards (204), sixth-most kickoff return yards (684) and sixth-most total kick return yards (888) through the first 13 weeks of 2018.

# 2018 NFL TEAM LEADERS: TOTAL KICK RETURN YDS

	Team	PR Yds	KR Yds	<u>Tot Yds</u>
1.	L.A. Rams	272	744	1,016
2.	N.Y. Giants	159	848	1,007
З.	Kansas City	245	731	976
4.	N.Y. Jets	290	675	965
5.	Miami	248	681	929
6.	Cleveland	204	684	888
7.	San Francisco	124	713	837
8.	Baltimore	332	493	825
9.	Cincinnati	206	618	824
10.	L.A. Chargers	325	478	803

Carolina Panthers vs. Cleveland Browns | Regular Season Week 14, Game 13

#### BUILDING BLOCKS

With their opponents successfully converting 20 of 27 field goals, two of which were blocked by Browns, the team's field goal block unit is ranked fourth in the NFL in opponent field goal percentage (74.1).

#### **BONUS BALL**

The Browns tied a franchise record by playing in their fourth overtime game in Week 7 this year. The team also played in four in 1989. The Browns are the first NFL team since Arizona in 2011 to play four overtime games in a season.

#### AWAKEN THE SLEEPING GIANT

General Manager **John Dorsey** was named to his current position on Dec. 7, 2017, following Week 13 of the 2017 NFL season. Since then, Dorsey has enhanced the roster through free agency and trades, as well as taking advantage of the Browns' draft selections.

Dorsey also bolstered the roster off the field, headlined by the additions of Assistant General Manager **Eliot Wolf** and vice president of player personnel **Alonzo Highsmith**. Both Wolf and Highsmith's connection to Dorsey spans from the trio's time and experience with the Green Bay Packers. Dorsey was first hired by the Packers as a college scout, joining Hall of Famer Ron Wolf's staff, who is also the father of Eliot.

Dorsey served as general manager of the Kansas City Chiefs from 2013-16. During that time, Dorsey's teams earned three postseason berths and a 2016 AFC West title. The Chiefs also won at least nine games a year in that span and registered a 43-21 (.672) overall record, the NFL's fourth-highest winning percentage.

As the Chiefs' GM, Dorsey selected three players who went on to earn first team All-Pro honors and were also selected to multiple Pro Bowls, including TE Travis Kelce (third round, 2013), CB Marcus Peters (first round, 2015) and WR Tyreek Hill (fifth round, 2016). In 2017, he drafted RB Kareem Hunt (third round), who led the NFL in rushing during his rookie season and was selected to the Pro Bowl. The year prior in 2016, LB D.J. Alexander (sixth round, 2015) was also selected to the Pro Bowl.

#### **APRIL SHOWERS BRING PRO BOWL FLOWERS**

Dorsey's career success in the spring has been evident in the winter, as he's selected a rookie Pro Bowler in each NFL Draft since 2015.

### DORSEY'S DRAFT SELECTIONS TO MAKE THE PRO BOWL AS ROOKIES SINCE 2015

Year	Rnd	Pick	Overall	Player	Pos	College
2017	З	22	86	Kareem Hunt	RB	Toledo
2016	5	28	165	Tyreek Hill	WR	West Alabama
2015	1	18	18	Marcus Peters	СВ	Washington





WR | 80 JARVIS LANDRY

#### LEADING LANDRY

WR **Jarvis Landry** finished 2017 with a league-best 112 receptions for 987 yards and a career-best nine touchdowns. Not only did his number of receptions pace the NFL, but it was the best in the league since 2015 and marked a new career high. Since last year, Landry is fifth among all NFL receivers in receptions (178).

### 2017-18 NFL RECEIVING LEADERS: REC

	Player	G	Tgt	Rec
1.	Michael Thomas	28	254	195
2.	Adam Thielen	28	276	189
З.	Keenan Allen	28	272	185
4.	Antonio Brown	26	298	182
5.	Jarvis Landry	28	281	178

#### **1ST-AND-JUICE**

Landry was seventh in the league for receptions caught for first downs (60) last season. Since 2014, he's ninth in the NFL in the same category (253).

# 2014-18 NFL RECEIVING LEADERS: 1ST-DOWN REC

	Player	G	Tgt	Rec	lst
1.	Julio Jones	73	776	497	362
2.	Antonio Brown	73	826	553	351
З.	DeAndre Hopkins	75	758	441	320
4.	Mike Evans	73	685	375	297
5.	Demaryius Thomas	76	715	435	265
6t.	Odell Beckham Jr.	59	622	390	255
6t.	Larry Fitzgerald	74	637	435	255
6t.	T.Y. Hilton	73	615	352	255
9.	Jarvis Landry	76	690	466	253

Carolina Panthers vs. Cleveland Browns | Regular Season Week 14, Game 13

#### **PLAYER NOTES**

#### SEEING RED

Landry posted career highs in red-zone receiving and red-zone touchdowns last year with 17 receptions and all nine of his 2017 scores coming inside the 20. His 17 receptions paced all NFL players on the year, while his touchdowns were second to only Seattle's Jimmy Graham (10). Landry continues to impress in the red zone in 2018.

### 2017-18 NFL RECEIVING LEADERS: RED-ZONE REC

	Player	G	Tgt	Rec
1.	Alvin Kamara	28	35	29
2.	Davante Adams	26	42	27
З.	Michael Thomas	28	33	24
4t.	Jarvis Landry	28	36	23
4t.	Zach Ertz	26	36	23

### 2017-18 NFL RECEIVING LEADERS: RED-ZONE TD

	Player	G	Rec	TD
1.	Davante Adams	26	27	17
2.	Zach Ertz	26	23	14
Зt.	DeAndre Hopkins	27	19	13
Зt.	Travis Kelce	27	20	13
5.	Jimmy Graham	28	18	12
6t.	Jarvis Landry	28	23	11
6t.	Alshon Jeffery	25	13	11
6t.	Michael Thomas	28	24	11

#### 5 AND 50

In his first five seasons, Landry has recorded at least five receptions and 50 receiving yards in 44 games. The tally is fifth best in the league since 2014. His total of 37 games through last season tied with Cincinnati's A.J. Green (2011-14) for the most by any NFL player in the first four years of a career (2014-17).

# 2014-18 NFL RECEIVING LEADERS: GAMES WITH 5+ REC AND 50+ REC YDS.

	Player	Tot
1.	Antonio Brown	60
2.	Julio Jones	57
З.	DeAndre Hopkins	51
4.	Demaryius Thomas	50
5.	Jarvis Landry	44
6t.	Larry Fitzgerald	42
6t.	Golden Tate	42
8.	A.J. Green	41
9.	Mike Evans	40
10.	Odell Beckham Jr.	39

Now in his fifth NFL season, Landry's 44 games rank seventh all time among players in their first five years, along with Chad Johnson (2001-05) and Jimmy Graham (2010-14). With five games left in 2018, Landry is only three games shy of Antonio Brown's (2011-14) record mark of 47 games.



#### **HIGH-FIVE**

The only player in the NFL to have at least five receptions in all 16 games last year, Landry became just the fourth player (fifth time overall) to accomplish the feat. He joined Jimmy Smith (2001), Pierre Garcon (2013) and Brown (2013-14).

His streak of 20 games (min. five receptions) that dated back to the 2016 season was the longest active and was the second longest in league history.

# NFL ALL-TIME RECEIVING STREAKS: CONSECUTIVE GAMES WITH 5+ RECEPTIONS

	Player	Tot	<u>Streak</u>
1.	Antonio Brown	36	Sept. 8, 2013-Oct. 1, 2015
2.	Jarvis Landry	20	Jan. 1, 2017-Sept. 30, 2018
З.	Laveranues Coles	19	Sept. 29, 2002-Oct. 12, 2003

#### AN UNSTOPPABLE FOURCE

With a streak that dated back to the 2016 season, Landry posted 22 consecutive games with at least four receptions. The total tied with Cris Carter and Herman Moore for the 12th-longest streak in NFL history and was the longest active streak in the league when it ended in Week 6.

### NFL ALL-TIME NFL RECEIVING LEADERS: CONSECUTIVE GAMES WITH 4+ REC

	Player	Tot	<u>Streak</u>
1.	Julio Jones	38	Sept. 8, 2013-Sept. 18, 2016
2.	Antonio Brown	36	Sept. 8, 2013-Oct. 1, 2015
З.	Sterling Sharpe	34	Oct. 4, 1992-Oct. 9, 1994
4.	Marvin Harrison	30	Oct. 14, 2001-Sept. 7, 2003
5.	Odell Beckham Jr.	28	Oct. 19, 2014-Sept. 25, 2016
6t.	Odell Beckham Jr.	27	Oct. 9, 2016-Nov. 25, 2018
6t.	Brandon Marshall	24	Nov. 25, 2012-Sept. 14, 2014
6t.	Lionel Taylor	24	Nov. 6, 1960-Sept. 21, 1962
9t.	Antonio Brown	23	Oct. 25, 2015-Dec. 11, 2016
9t.	Haywood Jeffires	23	Sept. 8, 1991-Nov. 1, 1992
9t.	Michael Thomas	23*	Oct. 22, 2017-Pres.
12t.	Jarvis Landry	22	Jan. 1, 2017-Oct. 7, 2018
12t.	Cris Carter	22	Sept. 3, 1995-Oct. 6, 1996
12t.	Herman Moore	22	Dec. 25, 1994-Sept. 29, 1996

\*Active

#### 400 Club

With 466 career receptions, Landry is just one of seven players to have 400-plus catches since 2014, including Brown (553), Jones (497), Demaryius Thomas (435), Larry Fitzgerald (435), Golden Tate (427) and DeAndre Hopkins (441).

#### TWO AT A TIME

Since Week 2 of his rookie season in 2014, Landry has caught at least two passes in 75 consecutive games. His streak is the best in the NFL since 2014 and is the second longest that's active, behind only Pittsburgh's Antonio Brown (112).

# 2014-18 NFL RECEIVING LEADERS: CONSECUTIVE GAMES WITH 2+ REC (ACTIVE STREAK)

	Player	Tot	Streak
1.	Jarvis Landry	75	Since Sept. 14, 2014
2t.	Larry Fitzgerald	73	Since Sept. 14, 2014*
2t.	Antonio Brown	73	Since Sept. 7, 2014*

\*Missed two games due to injury

### ALL-TIME NFL RECEIVING LEADERS: CONSECUTIVE GAMES WITH 2+ REC (ACTIVE STREAK)

	Player	Tot	Streak
1.	Antonio Brown	112	Since Oct. 23, 2011
2.	Jarvis Landry	75	Since Sept. 14, 2014
З.	Larry Fitzgerald	73	Since Sept. 14, 2014

### ALL-TIME NFL RECEIVING LEADERS: CONSECUTIVE GAMES WITH 2+ REC

	Player	Tot	Streak
1.	Tim Brown	147	Oct. 10, 1993-Oct. 27, 2002
2.	Jerry Rice	146	Sept. 8, 1991-Sept. 9, 2001
З.	Antonio Brown	112*	Oct. 23, 2011-Pres.
4.	Marvin Harrison	110	Oct. 20, 1996-Nov. 2, 2003
5.	Larry Fitzgerald	97	Nov. 21, 2004-Dec. 19, 2010
6.	Cris Carter	91	Dec. 21, 1991-Dec. 7, 1997
7.	Reggie Wayne	82	Sept. 13, 2009-Nov. 30, 2014
8.	Marshall Faulk	81	Nov. 23, 1997-Sept. 14, 2003
9.	Roddy White	77	Dec. 23, 2007-Nov. 25, 2012
<b>10</b> .	Jarvis Landry	75*	Sept. 14, 2014-Pres.

\*Active

#### ROAD DAWG

In away stadiums since 2014, Landry is ranked second in the league for most receptions (257), third in receptions-per-game average (6.8), tied for the fifth-most receiving first downs (132) and 10th-most receiving yards (2,455).

#### NOT HALF BAD

Through the first half of the 2018 season, Landry's receptionsper-game average (6.1) and receptions (49) both rank tied for second by a Brown in the first half of a season.



#### DOUBLE TROUBLE

Since his sophomore season in 2015, Landry has reeled in doubledigit receptions in eight games, tied for the league's fourth-best total in that span. He's also caught 11 passes or more in four games, also tied for fourth in the NFL.

# 2015-18 NFL RECEIVING LEADERS: GAMES WITH 10+ REC

	Player	Tot
1.	Antonio Brown	15
2.	Julio Jones	10
З.	Larry Fitzgerald	9
4t.	Jarvis Landry	8
/11		
4t.	Zach Ertz	8
	Zach Ertz Michael Thomas	8 7

### 2015-18 NFL RECEIVING LEADERS: GAMES WITH 11+ REC

	Player	Tot
1.	Antonio Brown	8
2t.	Julio Jones	6
2t.	Keenan Allan	6
4t.	Jarvis Landry	4
4t.	Adam Thielen	4
4t.	Zach Ertz	4
4t.	Stefon Diggs	4

#### <u>A HANDFUL OF CATCHES</u>

Landry has registered at least five catches in 57 career games, giving him the best mark all time among players in their first five seasons. His total is seven ahead of the next-best total of 49 belonging to Green (2011-15) and Hopkins (2013-17). Additionally, he tied for second in the NFL since 2014, behind Brown (62), and along with Jones and Thomas.

# 2014-18 NFL RECEIVING LEADERS: GAMES WITH 5+ REC

	Player	Tot
1.	Antonio Brown	62
2t.	Jarvis Landry	57
2t.	Julio Jones	57
2t.	Demaryius Thomas	57

# ALL-TIME NFL RECEIVING LEADERS: GAMES WITH 5+ REC THROUGH FIRST FIVE YEARS

	Player	Years	Tot
1.	Jarvis Landry	2014-18	57
2t.	A.J. Green	2011-15	49
2t.	DeAndre Hopkins	2013-17	49
4.	Larry Fitzgerald	2004-08	48
5.	Antonio Brown	2011-14	47

Carolina Panthers vs. Cleveland Browns | Regular Season Week 14, Game 13

#### ALL-PURPOSE PLAYER

Landry's 6,231 all-purpose yards (2014-17) rank fifth compared to the rest of active players in each of their first four seasons. Currently in his fifth season, Landry's 6,982 all-purpose yards are ninth among active players in their first five years.

# NFL ALL-PURPOSE YDS LEADERS: ACTIVE PLAYERS THROUGH FIRST FIVE YEARS

	Player	Years	A-P Yds
1.	Darren Sproles	2005-10	9,956
2.	Ted Ginn Jr.	2007-11	8,525
З.	Adrian Peterson	2007-11	8,477
4.	Le'Veon Bell	2013-17	8,000
5.	Antonio Brown	2010-14	7,837
6.	LeSean McCoy	2009-13	7,600
7.	Frank Gore	2005-09	7,392
8.	Jamaal Charles	2008-12	7,064
9.	Jarvis Landry	2014-18	6,982
10.	Randall Cobb	2011-15	6,827

#### KEEPIN' IT 100

Landry is the first Brown to record at least 100 yards in multiple games through the first 12 contests in a season (three) since Gary Barnidge and Travis Benjamin in 2015.

#### **FAMILIAR FACES**

Landry's 182 career receptions (third), 6.5 receptions-per-game average (tied for third), 109 receiving first downs (fourth), 1,950 receiving yards (fifth) and 69.6 yards-per-game average (ninth) all rank in the NFL's top 10 among receivers facing divisional opponents since 2014.

#### **TURNPIKE COMPANY**

Landry and Brown are the only players to record the following receiving milestones since 2014:

- 1.100 receptions in 2017 (Landry 112, Brown 101).
- 2. 200 total receptions from 2016-17 (Brown 207, Landry 206).
- **3.** 300 total receptions from 2015-17 (Brown 343, Landry 316).
- **4.** 400 total receptions from 2014-17 (Brown 472, Landry 400).

#### JarVIs Landry

Landry collected six points on nine receiving touchdowns last year. The total not only beat his previous career high by four, but also tied for the fourth-best total in the league. Since 2017, Landry's receiving touchdowns mark (11) ties for 12th in the league among WRs.



#### 3RD DOWN'S A CHARM

Landry proved to be a go-to target on third downs last season, tying for the fourth-best receptions total (28) in the NFL, a new career high. Since then, Landry's 47 receptions are one of the best numbers in the league, no different than when he entered the league in 2014.

# 2017-18 NFL RECEIVING LEADERS: 3RD-DOWN REC

	Player	G	Tgt	Rec
1.	Adam Thielen	28	94	59
2.	Keenan Allen	28	91	55
3t.	Jarvis Landry	28	73	47
Зt.	Julio Jones	28	72	47
3t.	Michael Thomas	28	67	47
6t.	DeAndre Hopkins	27	81	46
6t.	Golden Tate	27	72	46
8.	Antonio Brown	26	78	45
9.	Larry Fitzgerald	28	71	43
10.	Duke Johnson Jr.	28	54	41

### 2016-18 NFL RECEIVING LEADERS: 3RD-DOWN REC

	Player	G	Tgt	Rec
1.	Adam Thielen	44	123	79
2.	DeAndre Hopkins	43	130	74
З.	Jarvis Landry	44	108	73
4.	Golden Tate	43	112	69
5.	Larry Fitzgerald	44	110	67
6t.	T.Y. Hilton	42	118	64
6t.	Michael Thomas	43	94	64
8t.	Duke Johnson Jr.	44	85	63
8t.	Antonio Brown	41	117	63

# 2015-18 NFL RECEIVING LEADERS: 3RD-DOWN REC

	Player	G	Tgt	Rec
1.	Antonio Brown	57	176	105
2.	DeAndre Hopkins	59	182	104
З.	Golden Tate	59	154	95
4.	Jarvis Landry	60	151	94
5.	Demaryius Thomas	60	155	88
6.	Julio Jones	58	137	87
7.	Duke Johnson Jr.	60	111	86

### 2014-18 NFL RECEIVING LEADERS: 3RD-DOWN REC

	Player	G	Tgt	Rec
1.	Antonio Brown	73	230	141
2.	Golden Tate	75	203	129
З.	DeAndre Hopkins	75	221	127
4.	Demaryius Thomas	76	207	119
5.	Jarvis Landry	76	180	116

Carolina Panthers vs. Cleveland Browns | Regular Season Week 14, Game 13

#### TOP TIER

Since entering the league in 2014, Landry ranks among the NFL's best in the following categories:

### 2014-18 RECEIVING LEADERS: REC

	Player	G	Rec
1.	Antonio Brown	73	553
2.	Julio Jones	73	497
З.	Jarvis Landry	76	466

### 2014-18 RECEIVING LEADERS: TGT

	Player	G	Tgt
1.	Antonio Brown	73	826
2.	Julio Jones	73	776
З.	DeAndre Hopkins	75	758
4.	Demaryius Thomas	76	715
5.	Jarvis Landry	76	690

### 2014-18 RECEIVING LEADERS: REC/G

	Player	G	Rec	Rec/G
1.	Antonio Brown	73	553	7.6
2.	Julio Jones	73	497	6.8
З.	Michael Thomas	43	287	6.7
4t	Odell Beckham Jr.	59	390	6.6
4t.	Keenan Allen	51	335	6.6
6.	Julian Edelman	47	298	6.3
7.	Jarvis Landry	76	466	6.1

### 2014-18 NFL LEADERS: SCRIM YDS/TOUCH

	Player	Touches	Scrim	Scrim
	-		<u>Yds</u>	<u>Yds/Touch</u>
1.	Julio Jones	501	7,668	15.3
2.	DeAndre Hopkins	442	6,171	14.0
З.	Odell Beckham Jr.	405	5,550	13.7
4.	Antonio Brown	563	7,427	13.2
5.	Demaryius Thomas	435	5,488	12.6
6.	Golden Tate	464	5,054	10.9
7.	Larry Fitzgerald	437	4,691	10.7
8.	Jarvis Landry	492	4,890	9.9
9t.	James White	424	2,832	6.7
9t.	Alvin Kamara	427	2,851	6.7
11.	Duke Johnson Jr.	511	3,319	6.5

### 2014-18 RECEIVING LEADERS: YDS AFTER CATCH

	Player	Rec	Yds	YAC
1.	Golden Tate	434	4,923	2,874
2.	Travis Kelce	386	4,982	2,632
З.	Julio Jones	497	7,640	2,546
4.	Antonio Brown	553	7,377	2,498
5.	Jarvis Landry	466	4,771	2,423
6.	Le'Veon Bell	267	2,261	2,357
7.	Theo Riddick	271	2,166	2,128



#### LUCKY 13

In Week 2 at the Los Angeles Chargers last season, Landry hauled in 13 receptions, tying him for the league's highest mark on the year (Larry Fitzgerald). It also matched his single-game career high set in Week 12 of 2015 at the New York Jets. With two 13-plus reception games in away stadiums for his career, Landry ties for No. 2 all time in the category.

# ALL-TIME NFL RECEIVING LEADERS: 13+ REC IN AWAY STADIUMS

	Player	No.
1	Marvin Harrison	З
2t.	Jarvis Landry	2
2t.	Anquan Boldin	2
2t.	Dwayne Bowe	2
2t.	Bobby Engram	2
2t.	Larry Fitzgerald	2
2t.	Tony Gonzalez	2
2t.	Kellen Winslow	2
2t.	Jason Witten	2
2t.	Stefon Diggs	2
2t.	Keenan Allen	2

Landry's overall total number of games with double-digit receptions in the same category (seven) is tied for the 10th-best tally in NFL history.

#### CONFERENCE CONFIDENCE

Since 2014, Landry has the NFL's second-most receptions versus AFC teams (349), the fourth-best receptions-per-game average (6.1) and the fourth-most first-down catches (194).

#### 2014-18 NFL RECEIVING LEADERS: REC VS. AFC

2.	Jarvis Landry	349
1.	Antonio Brown	401
	Player	Rec

### 2014-18 NFL RECEIVING LEADERS: REC/G VS. AFC

	Player	Rec/G
1.	Antonio Brown	7.4
2.	Julian Edelman	6.5
2.	Keenan Allen	6.2
З.	Jarvis Landry	6.1

### 2014-18 NFL RECEIVING LEADERS: 1ST-DOWN REC VS. AFC

	Player	lst
1.	Antonio Brown	256
2.	DeAndre Hopkins	231
З.	T.Y. Hilton	198
4.	Jarvis Landry	194

Carolina Panthers vs. Cleveland Browns | Regular Season Week 14, Game 13

#### CATCH UP

Landry's 66 receptions on the year are the second-best number produced by a Brown through the first 12 games of a season.

# ALL-TIME BROWNS RECEIVING LEADERS: REC THROUGH FIRST 12 GAMES OF A SEASON

	Player	Year	Rec
1.	Kellen Winslow	2006	67
2.	Jarvis Landry	2018	66
З.	Kellen Winslow	2007	65

#### MADE WITH 67.5% REAL JUICE

Landry's overall reception percentage of 69.6 was the fourth best among receivers who were targeted 100-plus times last season. It marked the second consecutive year Landry finished among the league's leaders, as he was also fourth in 2016 (71.8). It was also the third time in four years he received such ranking, after pacing the NFL as a rookie in 2014 (75.0). His career reception percentage (67.5) is seventh among the league's receivers since 2014 who have been targeted over 400 times.

### 2014-18 NFL RECEIVING LEADERS: REC PCT BY WR TARGETED 400+ TIMES

	Player	Tgt	Rec	Rec Pct
1.	Doug Baldwin	484	344	71.1
2.	Golden Tate	623	434	69.6
З.	Stefon Diggs	410	284	69.3
4.	Larry Fitzgerald	634	435	68.6
5.	Keenan Allen	489	335	68.5
6.	Randall Cobb	475	325	68.4
7.	Jarvis Landry	690	466	67.5

#### CATCHING ON QUICKLY

With 466 career receptions in his fifth year, Landry broke the NFL record for most catches in the first five years of a career against the Ravens in Week 5. In addition to shattering the record for most receptions through the first four years of a career last season (400), Landry ranks second for most receptions during the first two years of a career (194) and tied for most in the first three years of a career (288).

### NFL ALL-TIME RECEIVING LEADERS: MOST REC IN FIRST FIVE YEARS

	Player	Years	G	Rec
1.	Jarvis Landry	2014-18	76	466
2.	Larry Fitzgerald	2004-08	76	426
З.	Torry Holt	1999-2003	80	423
4.	A.J. Green	2011-15	76	415
5t.	Julio Jones	2011-15	65	414
5t.	Randy Moss	1998-02	80	414





DL | 95 MYLES GARRETT

### TROUBLE MAKER

DL **Myles Garrett** has been a problem for opposing QBs since last year, registering 18.5 sacks in just 23 career games. The total is the fifth-best mark by an active player in his first 23 career games. Additionally, it's the most ever by a Brown in the category and is already tied with Reggie Camp's record in 1983-84 for the most in franchise history by a player in his first two years.

# ALL-TIME NFL DEFENSIVE LEADERS: SACKS IN FIRST 23 CAREER GAMES (ACTIVE)

	Player	Years	Sacks
1.	Joey Bosa	2016-17	21
2.	Von Miller	2011-12	20.5
З.	Clay Matthews	2009-10	19.5
4.	Terrell Suggs	2003-04	19
5.	<b>Myles Garrett</b>	2017-18	18.5

# ALL-TIME NFL DEFENSIVE LEADERS: SACKS IN FIRST 23 CAREER GAMES

	Player	Years	Sacks
1.	Joey Bosa	2016-17	21
2t.	Shawne Merriman	2005-06	20.5
2t.	Von Miller	2011-12	20.5
4t.	Dwight Freeney	2002-03	20
4t.	Reggie White	1985-86	20
6t.	Clay Matthews	2009-10	19.5
6t.	Aldon Smith	2011-12	19.5
8.	Terrell Suggs	2003-04	19
9t.	Myles Garrett	2017-18	18.5
9t.	John Abraham	2000-02	18.5
9t.	Anthony Smith	1991-92	18.5

PLAYER NOTES

# ALL-TIME BROWNS DEFENSIVE LEADERS: SACKS IN FIRST 23 CAREER GAMES

	Player	Years	Sacks
1.	Myles Garrett	2017-18	18.5
2.	Kamerion Wimbley	2006-07	14
З.	Marcus Benard	2009-10	11.5

# ALL-TIME BROWNS DEFENSIVE LEADERS: SACKS IN FIRST TWO CAREER SEASONS

	Player	Year	Sacks
1t.	Myles Garrett	2017-18	18.5
lt.	Reggie Camp	1983-84	18.5
З.	Kamerion Wimbley	2006-07	16
4.	Jabaal Sheard	2011-12	15.5
5.	Michael Dean Perry	1988-89	13

#### **MYLES THE MAGNIFICENT**

Through Week 13, Garrett is tied for the fourth-most sacks in the NFL with 11.5.

# 2018 NFL DEFENSIVE LEADERS: SACKS

	Player	G	Sacks
1.	Aaron Donald	12	16.5
2.	Von Miller	12	12.5
З.	Chandler Jones	12	12
4t.	<b>Myles Garrett</b>	12	11.5
4t.	Danielle Hunter	12	11.5
4t.	Jason Pierre-Paul	12	11.5
4t.	J.J. Watt	12	11.5

#### **EARLY SUCCESS**

Garrett's 11.5 sacks in 2018 are the most by a Brown through the first 12 games of a season.

# ALL-TIME BROWNS DEFENSIVE LEADERS: SACKS THROUGH FIRST 12 GAMES OF A SEASON

	Player	Year	Sacks
1.	Myles Garrett	2018	11.5
2t.	Clay Matthews	1984	10
2t.	Jamir Miller	2001	10
4t.	Chip Banks	1985	9
4t.	Reggie Camp	1984	9
6t.	Rob Burnett	1992	8
6t.	Rob Burnett	1994	8
6t.	Paul Kruger	2014	8
6t.	Michael Dean Perry	1990	8
6t.	Anthony Pleasant	1995	8



#### A FORCE TO BE RECKONED WITH

Garrett has forced three fumbles this season, tying him for the eighth-highest total in the league and the second highest among DEs.

### 2018 NFL DEFENSIVE LEADERS: FF (DE)

	Player	G	FF
1.	J.J. Watt	12	5
2t.	Myles Garrett	12	3
2t.	Frank Clark	12	3
2t.	Jerry Hughes	12	3
2t.	Chandler Jones	12	3

### 2018 NFL DEFENSIVE LEADERS: FF

	Player	G	FF
1.	Dee Ford	12	6
2t.	Khalil Mack	10	5
2t.	J.J. Watt	12	5
4t.	Aaron Donald	12	4
4t.	Darius Leonard	11	4
4t.	Von Miller	12	4
4t.	T.J. Watt	12	4
8t.	Myles Garrett	11	3
8t.	14 Others		3

Among all NFL defenders, only Garrett, Houston's J.J. Watt, Denver's Von Miller, Arizona's Chandler Jones and the Los Angeles Rams' Aaron Donald have registered at least 11 sacks and forced at least three fumbles this season. He's the first Brown to do so in the first 13 weeks of a season and is just the third No. 1 overall pick to accomplish the feat in NFL history.

### 2018 NFL DEFENSIVE LEADERS: 11+ SACKS AND 3+ FF

Player	Sacks	FF
Myles Garrett	11.5	3
Chandler Jones	12	3
Von Miller	12.5	4
J.J. Watt	11.5	5
Aaron Donald	16.5	4

# ALL-TIME NFL DEFENSIVE LEADERS: NO. 1 OVERALL PICKS WITH 11+ SACKS AND 3+ FF IN A SEASON

Player	Year	Sacks	FF
Myles Garrett	2018	11.5	3
Mario Williams	2008	11	4
Bruce Smith	1996	11.5	4

#### A FORCEFUL PRESENCE

With four career forced fumbles, Garrett ranks tied for third in Browns history by a player in his first two seasons and third by a Brown in his first 23 games.

# ALL-TIME BROWNS DEFENSIVE LEADERS: FF (FIRST TWO YEARS)

	Player	Years	Tot
1.	Jabaal Sheard	2011-12	6
2.	Kamerion Wimbley	2006-07	5
3t.	Myles Garrett	2017-18	4
Зt.	Mark Word	2002-03	4
5t.	Joe Schobert	2016-17	3
5t.	Daylon McCutcheon	1999-2000	З
5t.	Wali Rainer	1999-2000	З
5t.	K'Waun Williams	2014-15	З

# ALL-TIME BROWNS DEFENSIVE LEADERS: FF (FIRST 23 GAMES)

	Player	Years	FF
lt.	Jabaal Sheard	2011-12	5
lt.	Mark Word	2002-03	5
З.	Myles Garrett	2017-18	4
4.	K'Waun Williams	2014-15	3

#### **OVER ACHIEVER**

Garrett has posted multiple sacks in three games this year, tied for the league's third-best mark and already tied for second by a Brown in a single season.

### 2018 NFL DEFENSIVE LEADERS: GAMES (2+ SACKS)

	Player	Tot
1.	Aaron Donald	6
2.	Cameron Jordan	4
3t.	Myles Garrett	3
Зt.	T.J. Watt	3

# ALL-TIME BROWNS DEFENSIVE LEADERS: SINGLE-SEASON GAMES (2+ SACKS)

	Player	Year	Tot
1.	Jamir Miller	2001	4
2t.	Myles Garrett	2018	3
2t.	Reggie Camp	1984	3
2t.	Michael Dean Perry	1990	3
2t.	Michael Dean Perry	1991	3
2t.	Anthony Pleasant	1993	3

His three games are tied for the most in the first 12 games of a season in Browns history with Michael Dean Perry (1991) and Jamir Miller (2001).



# ALL-TIME BROWNS DEFENSIVE LEADERS: GAMES WITH 2+ SACKS IN FIRST 12 GAMES OF A SEASON

	Player	Year	Tot
1t.	Myles Garrett	2018	3
lt.	Jamir Miller	2001	З
lt.	Michael Dean Perry	1991	3

# ALL-TIME BROWNS DEFENSIVE LEADERS: SINGLE-SEASON GAMES (2+ SACKS)

	Player	Year	Tot
1.	Jamir Miller	2001	4
2t.	Myles Garrett	2018	3
2t.	Reggie Camp	1984	3
2t.	Michael Dean Perry	1990	3
2t.	Michael Dean Perry	1991	3
2t.	Anthony Pleasant	1993	3

Among active players, Garrett has posted multiple sacks on four occasions to tie for the NFL's eighth-best total in a player's first two career seasons.

# ALL-TIME NFL DEFENSIVE LEADERS: GAMES 2+ SACKS IN FIRST TWO YEARS (ACTIVE)

	Player	Year(s)	Tot
lt.	Jason Pierre-Paul	2010-11	7
lt.	J.J. Watt	2011-12	7
З.	Terrell Suggs	2003-04	6
4t.	Joey Bosa	2016-17	
4t.	Khalil Mack	2014-15	5
4t.	Clay Matthews	2009-10	5
4t.	Von Miller	2011-12	5 5 5 5
8t.	Myles Garrett	2017-18	4
8t.	Ezekiel Ansah	2013-14	4
8t.	Vic Beasley	2016	4
8t.	Justin Houston	2011-12	4
8t.	Chandler Jones	2012-13	4
8t.	Yannick Ngakoue	2017	4
8t.	Brian Orakpo	2009-10	4
8t.	Cameron Wake	2009-10	4
8t.	T.J. Watt	2017-18	4

His four games are already the most by a Brown in his first two NFL seasons.



#### **ROOKIE MOVE**

Among the NFL's rookie starting QBs this year, QB **Baker Mayfield** leads the pack in several categories, despite appearing in only 10 games.

### 2018 NFL ROOKIE PASSING LEADERS: YDS/G

	Player	Yds/G
1.	Baker Mayfield	263.9
2.	Sam Darnold	214.9
З.	Josh Rosen	167.0

### 2018 NFL ROOKIE PASSING LEADERS: CMP/G

	Player	Cmp/G
1.	Baker Mayfield	22.4
2.	Sam Darnold	17.7
З.	Josh Rosen	14.8

### 2018 NFL ROOKIE PASSING LEADERS: ATT/G

	Player	Att/G
1.	Baker Mayfield	35.4
2.	Sam Darnold	32.1
З.	Josh Rosen	27.3



# 2018 NFL ROOKIE PASSING LEADERS: CMP PCT (MIN. 50 ATT)

	Player	<u> </u>
1.	Baker Mayfield	63.3
2.	Lamar Jackson	59.7
З.	Sam Darnold	55.0

### **2018 NFL ROOKIE PASSING LEADERS: RATE**

	Player	Rate
1.	Baker Mayfield	91.1
2.	Lamar Jackson	73.5
З.	Sam Darnold	68.3

### 2018 NFL ROOKIE PASSING LEADERS: CMP

	Player	Cmp
1.	Baker Mayfield	224
2.	Sam Darnold	159
З.	Josh Rosen	148

### 2018 NFL ROOKIE PASSING LEADERS: TD

	Player	<u> </u>
1.	Baker Mayfield	18
2.	Sam Darnold	11
З.	Josh Rosen	10

### 2018 NFL ROOKIE PASSING LEADERS: YDS

	Player	Yds
1.	Baker Mayfield	2,639
2.	Sam Darnold	1,934
З.	Josh Rosen	1,670

#### SHAKE'N BAKE

In his first NFL start (Week 4), Mayfield completed 21 of 41 passes for 295 yards and two touchdowns. His 295 passing yards were the fifth most by a QB selected No. 1 overall in the Super Bowl era in their first career start.

# MOST PASS YDS IN DEBUT START BY QB TAKEN NO. 1 OVERALL SINCE 1970

	Player	Year	Yds
1.	Cam Newton	2011	422
2.	Vinny Testaverde	1987	369
З.	Andrew Luck	2012	309
4.	Peyton Manning	1998	302
5.	Baker Mayfield	2018	295
6.	Sam Bradford	2010	253

**PLAYER NOTES** 

#### **STELLAR DEBUT**

Mayfield's 100.1 passer rating and 73.9 completion percentage were the highest totals ever by a Browns rookie in their NFL debut (minimum 15 attempts) in Week 3 of this season.

# ALL-TIME BROWNS ROOKIE PASSING LEADERS: RATE (MIN. 15 ATT.) IN NFL DEBUT

	Player	Date	Rate
1.	Baker Mayfield	Sept. 20, 2018	100.1
2.	Colt McCoy	Oct. 17, 2010	80.5
З.	Thaddeus Lewis	Dec. 30, 2012	83.3

# ALL-TIME BROWNS ROOKIE PASSING LEADERS: CMP PCT (MIN. 15 ATT.) IN NFL DEBUT

	Player	Date	Att	Cmp	Pct
1.	<b>Baker Mayfield</b>	Sept. 20, 2018	23	17	73.91
2.	DeShone Kizer	Sept. 10, 2017	30	20	66.67
З.	Cody Kessler	Sept. 25, 2016	33	21	63.64

#### THE COMPLETION PACKAGE

Mayfield's 73.9 completion percentage in his NFL debut also tied with Hall of Famer Fran Tarkenton for seventh all time by any QB in his NFL debut (minimum of 15 attempts).

### ALL-TIME NFL PASSING LEADERS: CMP PCT (MIN. 15 ATT.) IN NFL DEBUT

	Player	Date	Att	Cmp	Pct
1.	Marcus Mariota	Sept. 13, 2015	15	13	86.67
2.	Nate Sudfeld	Dec. 31, 2017	23	19	82.61
З.	Sam Wyche	Nov. 3, 1968	25	20	80.0
4t.	John Fourcade	Oct. 4, 1987	21	16	76.19
4t.	Sam Darnold	Sept. 10, 2018	21	16	76.19
6.	Rick Mirer	Sept. 51993	27	20	74.07
7t.	Baker Mayfield	Sept. 20, 2018	23	17	73.91
7t.	Fran Tarkenton	Sept. 17, 1961	23	17	73.91

Mayfield and Tarkenton have another connection, as Mayfield is the first player to come off the bench in his debut, throw for 200+-plus yards and lead his team to its first win of the season since Tarkenton for the 1961 Vikings.

#### START YOUR ENGINES

Mayfield passed for 342 yards with one touchdown and one interception in his first win as a starter (Week 5). He became the sixth QB selected with the first overall pick to win his first career home start in the common draft era. The other five to accomplish the feat are New England's Jim Plunkett (Sept. 19, 1971), Atlanta's Michael Vick (Nov. 11, 2001), Houston's David Carr (Sept. 8, 2002), Cincinnati's Carson Palmer (Sept. 19, 2004) and Indianapolis' Andrew Luck (Sept. 16, 2012).



His 342 passing yards in the start rank as the third most by a Browns rookie, with his 397 in Week 13 being the most.

# ALL-TIME BROWNS ROOKIE PASSING LEADERS: YDS IN A SINGLE GAME

	Player	Date	Yds
1.	Baker Mayfield	Dec. 2, 2018	397
2.	Brandon Weeden	Dec. 2, 2012	364
З.	Baker Mayfield	Oct. 7, 2018	342
4.	Cody Kessler	Oct. 16, 2016	336

With 2,438 passing yards in Weeks 4-13, Mayfield's total is the most by a Brown in their first nine career starts.

#### DANGEROUS DAYS

In Week 10, Mayfield tossed a career-high three touchdowns, tying him for Browns rookie record, which he broke following the team's Week 11 bye at Cincinnati in Week 12 with four. He also threw for multiple touchdowns in each of his five starts from Weeks 7-12, the first Brown to do so since Vinny Testaverde in 1994-95 and the first Browns rookie to accomplish the feat.

### ALL-TIME BROWNS ROOKIE PASSING LEADERS: TD IN A GAME

	Player	Date	TD
1.	Baker Mayfield	Nov. 25, 2018	4
2t.	Baker Mayfield	Nov. 11, 2018	3
2t.	DeShone Kizer	Dec. 10, 2017	З
2t.	Tim Couch	Oct. 31, 1999	З
2t.	Bernie Kosar	Dec. 15, 1985	З

### ALL-TIME BROWNS PASSING LEADERS: TD IN A GAME

	Player	Date	TD
lt.	Derek Anderson	Sept. 16, 2017	5
lt.	Kelly Holcomb	Nov. 28, 2004	5
lt.	Bill Nelsen	Nov. 2, 1969	5
lt.	Frank Ryan	Dec. 12, 1964	5
lt.	Brian Sipe	Oct. 7, 1979	5
6t.	Baker Mayfield	Nov. 25, 2018	4
6t.	15 Others		4

Mayfield is the first Browns QB since Derek Anderson (2007) to throw for at least three touchdowns in consecutive games (Weeks 10-12) and became the first Brown to pass for four touchdowns in a game (Week 12) since Brady Quinn on Nov. 22, 2009 at Detroit. The rookie out of Oklahoma became the first Browns player to throw for at least seven touchdown passes and zero interceptions in consecutive NFL games (Weeks 10-12).

#### 6 FROM 6

Mayfield has thrown for multiple touchdowns in six games this season, the most by a Browns rookie in a year. The six games are also the most by Browns QB since Anderson (10) in 2007. He's also tied for seventh most by an NFL rookie in a season and is the first rookie QB to throw for at least a pair of scores in six games since Dak Prescott in 2016 (seven).

# ALL-TIME NFL ROOKIE PASSING LEADERS: GAMES (2+ TD)

	Player	Year	Tot
lt.	Mike Glennon	2013	8
lt.	Andrew Luck	2012	8
lt.	Russell Wilson	2012	8
4t.	Peyton Manning	1998	7
4t.	Dan Marino	1983	7
4t.	Dak Prescott	2016	7
7t.	Baker Mayfield	2018	6
7t.	Sam Bradford	2010	6
7t.	Derek Carr	2014	6
7t.	Andy Dalton	2011	6
7t.	Sam Etcheverry	1961	6
7t.	Jim Kelly	1986	6
7t.	Marcus Mariota	2015	6
7t.	Cam Newton	2011	6
7t.	Jim Plunkett	1971	6
7t.	Ben Roethlisberger	2004	6
7t.	Butch Songin	1960	6
7t.	Jameis Winston	2015	6

#### **BAKING HISTORY**

In just 10 games, Mayfield's 18 passing touchdowns are the most by a Browns rookie in a season, while his 2,639 passing yards are third.

### ALL-TIME BROWNS ROOKIE PASSING LEADERS: TD

	Player	Year	TD
1.	Baker Mayfield	2018	18
2.	Tim Couch	1999	15
З.	Brandon Weeden	2012	14
4.	DeShone Kizer	2017	11

### ALL-TIME BROWNS ROOKIE PASSING LEADERS: YDS

	Player	Year	Yds
1.	Brandon Weeden	2012	3,385
2.	DeShone Kizer	2017	2,894
З.	Baker Mayfield	2018	2,639
4.	Tim Couch	1999	2,447



#### A GREAT RATE

In addition to his three passing touchdowns in Week 10, Mayfield completed 17 of 20 passes (85.0) for 216 yards and zero interceptions for a 151.2 passer rating on the day. Mayfield is the first rookie QB in NFL history to record a passer rating of at least 150.0 on 20 or more pass attempts in a single game.

By completing 19 of 26 passes (73.1) for 258 yards with four touchdowns and zero interceptions for a 143.9 passer rating in Week 12, he's also the first rookie QB in NFL history to record a 140+ passer rating in consecutive games (minimum 20 attempts).

### ALL-TIME NFL ROOKIE PASSING LEADERS: RATE IN A GAME (MIN. 20 ATT)

	Player	Date	Rate
1.	Baker Mayfield	Nov. 11, 2018	151.2
2.	Fran Tarkenton	Sept. 17, 1961	148.6
З.	Dak Prescott	Dec. 26, 2016	148.3

Week 10 was also the highest mark by a Browns rookie and the fifth-highest rating in team history (minimum of 15 attempts).

### ALL-TIME BROWNS PASSING LEADERS: RATE IN A GAME (MIN. 15 ATT)

	Player	Date	Rate
lt.	Otto Graham	Oct. 10, 1954	158.3
lt.	Brian Sipe	Oct. 29, 1978	158.3
З.	Milt Plum	Nov. 13, 1960	154.8
4.	Milt Plum	Oct. 25, 1959	153.9
5.	Baker Mayfield	Nov. 11, 2018	151.2

He also joned Aaron Rodgers (Weeks 7, 9-10 in 2011) and Pro Football Hall of Famer Kurt Warner (Weeks 3-5 in 1999) as the only QBs in NFL history to record a passer rating of 140 or higher in consecutive games (minimum 20 attempts). Both Rodgers and Warner did so in three contests and were named Associated Press MVP in those seasons.

#### HITTING THE MARK

Mayfield opened the team's Week 10 game with 13 consecutive completions. In addition to ending Week 9 with a completion, his stretch of 14 consecutive completions tied for the fourthmost in team history.

#### A NOVEMBER TO REMEMBER

For the month of November, Mayfield Completed 65 of 88 passes for 771 yards with nine touchdowns, one interception and a 129.5 passer rating. His 129.5 passer rating led the AFC and all NFL rookies for the month, while his 73.9 completion percentage ranked third in the conference and also led all NFL rookies. Mayfield joined OL Joe Thomas (November 2007) and QB Tim Couch (October 1999) as the only Browns to win the NFL Offensive Rookie of the Month award.

#### REDY TO GO

Mayfield's 115.1 passer rating in the red zone this season is second to only Drew Brees (116.9) and is the second highest by a rookie since 2000, behind Marcus Mariota (116.1) in 2015. His total is also the highest by any Browns QB since 1991.

### 2018 NFL PASSING LEADERS: RED ZONE RATE

	Player	Rate
1.	Drew Brees	116.9
2.	Baker Mayfield	115.1
Зt.	Cam Newton	114.5
Зt.	Patrick Mahomes	114.5
5.	Kirk Cousins	110.4
6.	Russell Wilson	107.6
7.	Andrew Luck	107.1
8.	Philip Rivers	106.2
9.	Andy Dalton	105.6
10.	Matt Ryan	105.3

### 2000-18 NFL ROOKIE PASSING LEADERS: RED ZONE RATE (SINGLE SEASON)

	Player	Year	Rate
1.	Marcus Mariota	2015	116.1
2.	Baker Mayfield	2018	115.1
З.	Christian Ponder	2011	114.3
4.	Teddy Bridgewater	2014	108.7
5.	Russell Wilson	2012	107.5
6	Robert Griffin III	2012	105.4
7.	Charlie Frye	2005	103.5
8.	Andy Dalton	2011	101.5
9.	Derek Carr	2014	100.8
10.	Colt McCoy	2010	100.4

# 1991-2018 BROWNS PASSING LEADERS: RED ZONE RATE (SINGLE SEASON)

	Player	Year	Rate
1.	Baker Mayfield	2018	115.1
2.	Charlie Frye	2005	103.5
З.	Colt McCoy	2010	100.4
4.	Tim Couch	1999	98.1
5.	Josh McCown	2015	97.9
6.	Bernie Kosar	1991	96.5
7.	Tim Couch	2000	96.2
8.	Brandon Weeden	2013	92.9
9.	Tim Couch	2002	92.4
10.	Derek Anderson	2008	88.2



#### **TOSSING A STREAK**

Mayfield is the first Browns QB since Bernie Kosar (1987) to throw for at least one touchdown in nine consecutive starts in a season and in nine games overall. Mayfield's active streak ranks tied for 10th all time by a Brown.

# ALL-TIME BROWNS PASSING LEADERS: CONSECUTIVE GAMES WITH A TD

	Player	Tot	<u>Streak</u>
1.	Frank Ryan	24	Dec. 5, 1965-Nov. 5, 1967
2.	Milt Plum	18	Dec. 13, 1959-Oct. 15, 1961
З.	Bernie Kosar	17	Nov. 23, 1986-Dec. 26, 1987
4.	Bill Nelsen	14	Nov. 16, 1969-Nov. 22, 1970
5t.	Brian Sipe	13	Dec. 16, 1979-Nov. 23, 1980
5t.	Frank Ryan	13	Oct. 25, 1964-Oct. 24, 1965
7.	Frank Ryan	11	Nov. 3, 1963-Oct. 10, 1964
8t.	Bill Nelsen	10	Oct. 5, 1968-Dec. 8, 1968
8t.	Otto Graham	10	Oct. 28, 1951-Oct. 4, 1952
10t.	Baker Mayfield	9*	Sept. 30, 2018-Pres.
10t.	Frank Ryan	9	Nov. 26, 1967-Dec. 1, 1968
10t.	Otto Graham	9	Dec. 6, 1953-Nov. 14, 1954

\*Active

#### A NOT-SO-HALF EFFORT

In the second half against the Houston Texans in Week 13, Mayfield completed 24 of 30 passes for 351 yards. His 351 passing yards in second half were the most in a half by a QB since Patriots QB Tom Brady had 367 passing yards in the second half on Dec. 16, 2012.



GO LONG

Since last year, TE **David Njoku** has caught six passes for 25-plus yards. The total ranks tied for 12th among all TEs. He's also fourth on the Browns all-time list (since 1999) in the same category.

# 1999-2018 BROWNS RECEIVING LEADERS: 25+ YDS REC (TE)

	Player	Years	G	Tgt	Rec	25+
1.	Gary Barnidge	2013-16	61	250	160	16
2.	Kellen Winslow	2004-08	44	361	219	13
З.	Jordan Cameron	2011-14	47	219	130	11
4.	David Njoku	2017-18	28	128	76	6

#### **CHIEF SLAM**

Njoku caught three touchdown passes this season, tied for the team lead. His seven career receiving touchdowns are tied for the second most by a Browns TE in his first two seasons.

# ALL-TIME BROWNS RECEIVING LEADERS: TD IN FIRST TWO YEARS (TE)

	Player	Years	TD
1.	Ozzie Newsome	1978-79	11
2t.	David Njoku	2017-18	7
2t.	Oscar Roan	1975-76	7



#### A STREAK OF GENIUS

Njoku caught at least four receptions for 50 yards in Weeks 4-7, tied for the fifth-longest streak in Browns annals. The streak was also tied for the 10th longest that was active when it ended.

# ALL-TIME BROWNS RECEIVING LEADERS: CONSECUTIVE GAMES WITH 4+ REC AND 50+ REC YDS

	Player	Tot	Streak
1.	Webster Slaughter	9	Nov. 15, 1987-Sept. 19, 1988
2t.	Kevin Johnson	6	Dec. 23, 2001-Sept. 22, 2002
2t.	Ozzie Newsome	6	Sept. 15, 1983-Oct. 23, 1983
4.	Kellen Winslow	5	Dec. 31, 2006-Sept. 30, 2007
5t.	David Njoku	4	Sept. 30, 2018-Oct. 21, 2018
5t.	13 Others	4	

#### FIGHTING FOR 50

Njoku has registered at least 50 receiving yards in seven career contests for the second-highest total by a Browns TE in his first two seasons (Kellen Winslow, nine). His six games this season with 50 receiving yards are ranked No. 6 for the most by a Browns TE since 1999. The six games are also fifth among all NFL TEs in 2018.

### 1999-2018 BROWNS SINGLE-SEASON RECEIVING LEADERS: GAMES WITH 50+ REC YDS (TE)

	Player	Year	Tot
lt.	Gary Barnidge	2015	10
lt.	Kellen Winslow	2007	10
Зt.	Jordan Cameron	2013	9
Зt.	Kellen Winslow	2006	9
5.	Ben Watson	2010	7
6.	David Njoku	2018	6
7.	Gary Barnidge	2016	5

### 2018 NFL RECEIVING LEADERS: GAMES WITH 50+ REC YDS (TE)

	Player	Tot
1.	Travis Kelce	10
2.	George Kittle	9
Зt.	O.J. Howard	8
Зt.	Zach Ertz	8
5.	David Njoku	6
6t.	Jared Cook	5
6t.	Eric Ebron	5
6t.	Jimmy Graham	5
6t.	Rob Gronkowski	5
6t.	Jordan Reed	5



RB | 29 DUKE JOHNSON JR.

**CAN'T TOUCH THIS** 

RB **Duke Johnson Jr.** finished third among NFL RBs last season in scrimmage yards per touch with a 6.7 average. It marked the second consecutive season he's finished top-three in the league after putting up the best average (6.9) in 2016. Since entering the league in 2015, Johnson Jr.'s 6.5 scrimmage yards per touch average is the league's fourth-best mark among all RBs.

### 2015-18 NFL RB SCRIM. YPT LEADERS

	Player	Touches	Scrim	<u>ScrimYds</u>
			Yards	/Touch
1.	James White	410	2,771	6.8
2.	Alvin Kamara	427	2,851	6.7
З.	Chris Thompson	344	2,287	6.6
4.	Duke Johnson Jr.	511	3,319	6.5
5.	Christian McCaffrey	440	2,612	5.9

#### **TOP OF THE CLASS**

Dating back to his rookie season in 2015, Johnson Jr. has held a top-three spot in receptions (224) and receiving yards (2,088) among the league's RBs. He's one of only two RBs in the NFL with 2,000-plus receiving yards since that time and his 224 career receptions are the most by a Brown through their first four years.

### 2015-18 NFL RECEIVING LEADERS: YDS (RB)

	Player	G	Yds
1.	Duke Johnson Jr.	60	2,088
2.	James White	56	2,049
З.	Theo Riddick	52	1,850



# 2015-18 NFL RECEIVING LEADERS: REC (RB)

	Player	G	Rec
1.	Theo Riddick	52	237
2.	James White	56	230
З.	Duke Johnson Jr.	60	224

#### THE DUKE OF 3RD DOWNS

In third-down receiving, Johnson Jr. has been ranked as one of the league's top two RBs since his rookie debut. Johnson Jr. was No. 2 in 2015-16 (23 rec., 22 rec.) and was tops in 2017 (27 rec.). He has an NFL-best 86 third-down catches by an RB since 2015.

### 2015-18 NFL RECEIVING LEADERS: 3RD-DOWN REC (RB)

	Player	G	Tgt	Rec
1.	Duke Johnson Jr.	60	111	86
2.	James White	56	94	65
З.	T.J. Yeldon	49	73	56
4t.	Bilal Powell	49	79	52
4t.	Chris Thompson	45	73	52

#### NOT YOUR AVERAGE RUNNING BACK

With 1,741 receiving yards through his first three NFL seasons (2015-17), Johnson Jr. hauled in the most receiving yards by an NFL RB in the category since 1999, ahead of LaDainian Tomlinson with 1,581 (2001-03) and Reggie Bush with 1,537 (2006-08). Currently, Johnson Jr. ranks second among all RBs in their first four seasons (2014-18) in receiving yards since 1999.

### MOST REC YDS BY AN NFL RB IN FIRST FOUR SEASONS (SINCE 1999)

	Player	Years	<u>Rec Yds</u>
1.	Ray Rice	2008-11	2,235
2.	Duke Johnson Jr.	2015-18	2,088
З.	LaDainian Tomlinson	2001-04	2,022

#### CATCHING HISTORY

Last year, Johnson Jr. joined Herschel Walker as the only two NFL RBs ever to record 500 receiving yards in each of their first three seasons.

#### FIRST-TIMER

Johnson Jr.'s 2017 season ended with him making history by becoming the first NFL RB to collect at least 50 receptions in each of his first three seasons.

#### SOFT HANDS

Johnson Jr.'s 163 receptions are the second most by an RB over the last three seasons (2016-18), trailing only New England's James White (190). However, Johnson Jr. has posted a 9.5 receiving average, compared to White's 8.6.

#### CATCHING 50s

Since 1999, Johnson Jr.'s total of 15 games with at least 50 receiving yards is the most by a Browns RB and are sixth among all active RBs, despite only playing 59 career games.

#### GAMES WITH 50+ REC YDS (ACTIVE RB)

	Player	G	No.
1.	Darren Sproles	172	25
2.	Le'Veon Bell	62	24
З.	James White	59	18
4.	Frank Gore	208	17
5.	LeSean McCoy	144	16
6.	Duke Johnson Jr.	59	15

#### CATCH AND RUN

Johnson Jr. registered 632 yards after catch among players who caught 70-plus passes, second best in the league last year. Since then, he's continued to place among the NFL's top players on the list.

### 2017-18 RECEIVING LEADERS: YDS AFTER CATCH (MIN. 70 REC)

	Player	Rec	Yds	YAC
1.	Todd Gurley II	110	1,262	1,307
2.	Christian McCaffrey	160	1,314	1,282
З.	Alvin Kamara	146	1,381	1,213
4.	Melvin Gordon III	102	929	995
5.	James White	130	1,088	989
6.	Golden Tate	154	1,702	972
7.	Duke Johnson Jr.	110	1,040	957

#### **MOVING CHAINS**

Johnson Jr. notched 31 receiving first downs last season, tied for No. 4 among all NFL RBs. Since being drafted in 2015, He trails only New England's James White (106) in the same category with 99.

# 2015-18 NFL RECEIVING LEADERS: 1ST-DOWN REC (RB)

	Player	Rec	lst
1.	James White	230	106
2.	Duke Johnson Jr.	224	99
З.	Theo Riddick	237	85

#### **BANNER YEAR**

Johnson Jr. entered the Browns' record books last year by compiling numerous accomplishments, including **1**. First Brown to record at least 50 receptions in three consecutive seasons since WR Braylon Edwards from 2006-08. **2**. First Browns player with at least three rushing and three receiving touchdowns in the same year since RB Terry Kirby (1999). **3**. First Brown to rush for at least 300 yards and record at least 500 yards in a single season three times.



#### A BRIT-TON OF PUNTING YARDS

P Britton Colquitt has posted 3,162 punting yards in 2018, the league's second-best total.

### 2018 NFL PUNTING LEADERS: YDS

	Player	Punts	Yds
1.	Andy Lee	71	3,440
2.	Britton Colquitt	70	3,162
З.	Lachlan Edwards	66	3,033
4.	Matt Haack	64	2,910
5.	Logan Cooke	62	2,723
6.	Brett Kern	57	2,704
7.	Michael Dickson	55	2,679
8.	Tress Way	58	2,562
9.	Riley Dixon	54	2,491
10.	Matt Wile	53	2,370

#### **BRITTON BOOTING IT**

Colquitt's 2,673 net punting yards this season are also ranked second.

### 2018 NFL PUNTING LEADERS: NET YDS

	Player	Punts	Net Yds
1.	Andy Lee	71	2,964
2.	Britton Colquitt	70	2,673
З.	Lachlan Edwards	66	2,664
4.	Matt Haack	64	2,604
5.	Logan Cooke	62	2,490
6.	Michael Dickson	55	2,431
7.	Tress Way	58	2,412
8.	Brett Kern	57	2,350
9.	Riley Dixon	54	2,244
10.	Matt Wile	53	2,183

#### BRIT-IN 20

Additionally, Colquitt possesses a league's third-best number of punts inside the 20-yard line (30).

#### 2018 NFL PUNTING LEADERS: IN 20

	Player	Punts	In 20
1.	Tress Way	58	33
2.	Matt Haack	64	31
З.	Britton Colquitt	70	30
4.	Trevor Daniel	52	27
5.	Logan Cooke	62	26
6t.	Brett Kern	57	23
6t.	Sam Koch	47	23
6t.	Matt Wile	53	23
9t.	Corey Bojorquez	45	22 22
9t.	Kevin Huber	52	22

Colquitt's 30 punts inside the 20-yard line are third most in a season by a Brown and are just three shy of a new club record.

Carolina Panthers vs. Cleveland Browns | Regular Season Week 14, Game 13



#### SCHO OFF

With an interception and two fumble recoveries, LB **Joe Schobert** has already established a new career high with three total takeaways. His three takeaways, along with teammates DB **Denzel Ward** (three interceptions, two fumble recovery), DB **Damarious Randall** (three interceptions, one fumble recovery) and injured LB **Christian Kirksey** (three interceptions, one fumble recovery) rank as some of the best takeaway totals in the NFL. Schobert's three takeaways are also tied for third best among all LBs, along with Kirksey.

### 2018 NFL DEFENSIVE LEADERS: TAKEAWAYS (LB)

	Player	Int	FR	Tot
1.	Matt Milano	3	3	6
2t.	Kiko Alonso	3	1	4
2t.	Alec Ogletree	4	0	4
4t.	Joe Schobert	1	2	3
4t.	Christian Kirksey	2	1	3
4t.	Samson Ebukam	1	2	3
4t.	Mason Foster	1	2	3
4t.	Darron Lee	3	0	3
4t.	Darius Leonard	1	2	З
4t.	Khalil Mack	1	2	З
4t.	Von Miller	1	2	З

In all, the four Browns with three or more takeaways are tied for the most by any team (Chicago Bears).

### 2018 NFL DEFENSIVE LEADERS: PLAYERS WITH 3+ TAKEAWAYS

	Team	Tot
1t.	Cleveland	4
lt.	Chicago	4
	-	29



#### DEFENDING LAND AND AIR

Since the start of this season, Schobert is one of only nine NFL LBs who have collected six-plus pass breakups and at least one interception (Cory Littleton, Matt Milano, Todd Davis, Kiko Alonso, Lorenzo Alexander, Leighton Vander Esch, Alec Ogletree and Bobby Wagner). He's also tied for eighth-most pass breakups among all LBs this season, despite missing three games.

### 2018 DEFENSIVE LEADERS: PD (LB)

	Player	G	PD
1.	Bobby Wagner	11	11
2.	Cory Littleton	12	10
З.	Tremaine Edmunds	11	9
4t.	Lorenzo Alexander	12	7
4t.	Todd Davis	12	7
4t.	Matt Milano	12	7
4t.	Leighton Vander Esch	12	7
8t.	Kiko Alonso	12	6
8t.	Alec Ogletree	11	6
8t.	Joe Schobert	9	6
8t.	Fred Warner	12	6

#### JUMPING ON THE BALL

Along with Ward, Schobert has recovered the fourth-most opponent fumbles on the year (two). The two are one of just four pairs of teammates in the league to have each recovered multiple opponent fumbles this season.

### 2018 DEFENSIVE LEADERS: FR

	Player	G	FR
lt.	Allen Bailey	12	3
lt.	Marshon Lattimore	12	3
lt.	Matt Milano	12	3
4t.	Joe Schobert	9	2
4t.	Denzel Ward	12	2
4t.	19 Others		2

#### SCHO STOPPER

Schobert finished tied for second in tackles among NFL defenders last season. He's continued to build on his careerbest 142 tackles from last season.

### 2017-18 NFL DEFENSIVE LEADERS: TOT TACKLES

	Player	G	Tack	Asst	Tot
1.	Blake Martinez	28	159	89	248
2.	Bobby Wagner	27	156	76	232
З.	Luke Kuechly	27	145	80	225
4.	Demario Davis	28	156	66	222
5.	Kiko Alonso	28	147	74	221
6.	Joe Schobert	25	120	97	217



#### **TRIPLE THREAT**

DB **Damarious Randall** has recorded at least three interceptions in each of his first four NFL seasons, making him just one of three active players to have done so.

# ALL-TIME NFL DEFENSIVE LEADERS: 3+ INT IN FIRST 4 SEASONS (ACTIVE)

<u>Player</u>	Years
Damarious Randall	2015-18
Leon Hall	2007-10
Richard Sherman	2011-14

Additionally, Randall is the only current player to have three or more interceptions a season from 2015-18.

#### QUICK TO PICK

With 13 career interceptions in 41 career starts, Randall ranks tied for No. 1 in picks among active players who have started 41 or fewer career contests.

# NFL DEFENSIVE LEADERS: INT IN 40 OR FEWER STARTS (ACTIVE)

	Player	GS	Int
lt.	Damarious Randall	41	13
lt.	Duron Harmon	18	13
Зt.	Tre Boston	41	11
Зt.	Xavien Howard	34	11

Randall's 13 picks rank tied for fourth since 2015, despite playing fewer games than most of the defenders.

### 2015-18 NFL DEFENSIVE LEADERS: INT (ACTIVE)

	Player	G	Int
1.	Marcus Peters	57	21
2. 3.	Reggie Nelson	59	16
З.	Darius Slay	56	14
4t.	Damarious Randall	50	13
4t.	Ha Ha Clinton-Dix	59	13
4t.	Micah Hyde	58	13
7t.	Mike Adams	56	12
7t.	Stephon Gilmore	52	12
7t.	Trumaine Johnson	51	12
7t.	Earl Thomas	45	12

#### PASS BREAKERS

Along with 12 others, Randall and teammate Ward are currently the only NFL players who have accrued at least eight pass breakups and three picks. Additionally, Randall and Ward are just the 23rd and 24th Browns to have done so through the first 13 weeks of a season.

#### PICK OF THE LITTER

Along with Ward and Kirksey, Randall and the Browns are tied with the Cincinnati Bengals, Houston Texans, New England Patriots and Oakland Raiders for the second-most AFC players with multiple interceptions in 2018 (three), behind the Miami Dolphins (four). Additionally, The Browns have a combination of nine defenders (Randall, Ward, Kirksey, Schobert, LB Jamie Collins Sr., DB E.J. Gaines, DB Terrance Mitchell, DB Derrick Kindred and former DB Denzel Rice) who have picked off at least one pass this season, tied for the third-best total in the NFL.

### 2018 NFL TEAM LEADERS: PLAYERS WITH AN INT

	Player	Tot
lt.	Chicago	10
lt.	Indianapolis	10
3t.	Cleveland	9
Зt.	New England	9
Зt.	Denver	9
6t.	Miami	8
6t.	L.A. Chargers	8
6t.	Kansas City	8
6t.	New Orleans	8



#### THE WARDEN

Making his NFL debut in Week 1 of 2018, rookie DB **Denzel Ward** recorded two interceptions. Ward is the fourth-youngest player (21 years, 134 days) in NFL history with a pair of interceptions in a game. He joined Clarence Scott (Sept. 19, 1971) as the only Browns rookies to record two interceptions in their NFL debut. He's the first Browns rookie to record two interceptions in a game since T.J. Ward on Nov. 21, 2010 and the first Brown to record two interceptions in a game since Joe Haden on Sept. 18, 2016. Additionally, he became the first rookie to record multiple interceptions in a season-opening game since Indianapolis' Eugene Daniel on Sept. 2, 1984 against the Jets.

Ward's three interceptions on the year tie him for the ninth-most picks in the league, along with Randall, and are tied for the third most in the AFC. His 11 pass breakups also rank tied for 10th in the NFL and tied for seventh in the conference.

# 2018 NFL DEFENSIVE LEADERS: INT

	Player	Int
1.	Xavien Howard	7
2t.	Kyle Fuller	6
2t.	Damontae Kazee	6
4t.	Donte Jackson	4
4t.	Eddie Jackson	4
4t.	Alec Ogletree	4
4t.	D.J. Swearinger Sr.	4
4t.	Shawn Williams	4
9t.	Denzel Ward	3
9t.	Damarious Randall	3
9t.	24 Others	3



### 2018 NFL DEFENSIVE LEADERS: PD

	Player	PD
1.	Kyle Fuller	18
2. 3.	Stephon Gilmore	15
З.	Morris Claiborne	13
4t.	Jamal Adams	12
4t.	Ronald Darby	12
4t.	Xavien Howard	12
4t.	Derwin James	12
4t.	Byron Jones	12
4t.	Orlando Scandrick	12
10t.	Denzel Ward	11
10t.	Five Others	11

#### **OUICK LEARNER**

Among the NFL's rookie and first-year defenders, Ward has posted some of the group's best numbers.

### 2018 NFL FIRST-YEAR LEADERS: INT

	Player	G	Int
1.	Donte Jackson	12	4
2t.	Denzel Ward	12	3
2t.	Three Others		З

### 2018 NFL FIRST-YEAR LEADERS: PD

	Player	G	PD
1.	Derwin James	12	12
2.	Denzel Ward	12	11

#### 2018 NFL FIRST-YEAR LEADERS: FF

	Player	G	FF
1.	Darius Leonard	11	4
2.	Tre Flowers	11	3
Зt.	Bilal Nichols	10	2
Зt.	Bradley Chubb	12	2
Зt.	Da'Shawn Hand	12	2
Зt.	Tremaine Edmunds	11	2
7t.	Denzel Ward	11	1
7t.	Genard Avery	11	1
7t.	21 Others		1

### 2018 NFL FIRST-YEAR LEADERS: OPP FR

	Player	G	FR
1t.	Denzel Ward	12	2
lt.	Darius Leonard	11	2
lt.	Breeland Speaks	12	2
4t.	Genard Avery	12	1



#### IN THE NICK OF TIME

Player of the Week

Rookie RB Nick Chubb has been running with purpose since entering the league this season. Chubb rushed for 105 yards on three carries, including a 63-yard touchdown, at Oakland in Week 4. The score was the longest run by a Browns rookie since Lee Suggs (78t) in Week 17 of 2003 and was the third-longest run in the NFL this season. Chubb also became the first Browns rookie RB to eclipse the 100-yard rushing mark since Terrence West in Week 1 of 2014.

That was until Week 10 against Atlanta, when Chubb registered a career-high 176 rushing yards, including a 92-yard touchdown. The score became the longest in Browns history and the secondlongest by a rookie in NFL history, behind Pittsburgh's Bobby Gage in 1949 (97). He now has eight (six rushing, two receiving) touchdowns on the season, with three of the runs coming from 40-plus yards (92, 63 and 41). Chubb is the first player since Doug Martin in 2012 with at least three rushing touchdowns of 40-plus yards in his first 10 career games.

### 2018 NFL RUSHING LEADERS: LONG ATT

	Player	Lng
1.	Lamar Miller	97
2.	Nick Chubb	92
З.	Adrian Peterson	90
4.	Isaiah Crowell	77
5.	Kerryon Johnson	71
6.	Dalvin Cook	70
7.	Saquon Barkley	68
8.	Aaron Jones	67
9.	Matt Breida	66
10.	Phillip Lindsay	65
11.	Adrian Peterson	64
12.	Nick Chubb	63



### 2018 NFL RUSHING LEADERS: LONG TD

	Player	Lng
1.	Lamar Miller	97
2.	Nick Chubb	92
З.	Adrian Peterson	90
4.	Isaiah Crowell	77
5.	Saquon Barkley	68
6.	Matt Breida	66
7.	Phillip Lindsay	65
8.	Adrian Peterson	64
9.	Nick Chubb	63
10.	Isaiah Crowell	62
11.	Kenyan Drake	54
12.	Raheem Mostert	52
13.	Saquon Barkley	51
14.	Saquon Barkley	50
15.	Alvin Kamara	49
16t.	Nick Chubb	41
16t.	Phillip Lindsay	41

# ALL-TIME BROWNS RUSHING LEADERS: LONG ATT

	Player	Date	Lng
1.	Nick Chubb	Nov. 11, 2018	92
2.	Bobby Mitchell	Nov. 15, 1959	90

#### CHUBBA WUBBA HUBB

Chubb's career-high 176 rushing yards in Week 10 were also the fifth most by a Browns rookie in a single game.

### ALL-TIME BROWNS RUSHING LEADERS: YDS IN A GAME (ROOKIE)

	Player	Date	Yds
1.	Jim Brown	Nov. 24, 1957	237
2.	Earnest Byner	Dec. 16, 1984	188
З.	Lee Suggs	Dec. 28, 2003	186
4.	William Green	Dec. 29, 2002	178
5.	Nick Chubb	Nov. 11, 2018	176

Adding three receptions for 33 yards and a touchdown on the day, Chubb's 209 scrimmage yards also became the third-most yards accrued by a Browns rookie in a single game.

### ALL-TIME BROWNS LEADERS: SCRIM YDS IN A GAME (ROOKIE)

	Player	Date	<u>Scrim Yds</u>
1.	Jim Brown	Nov. 24, 1957	258
2.	Earnest Byner	Dec. 16, 1984	219
З.	Nick Chubb	Nov. 11, 2018	209
4.	Kevin Mack	Oct. 6, 1985	200
5.	William Green	Dec. 29, 2002	187

Carolina Panthers vs. Cleveland Browns | Regular Season Week 14, Game 13

#### THE LONG HAUL

With three rushing touchdowns coming from at least 40 yards out (92, 63 and 41), Chubb became the first player to do so in a season since Adrian Peterson in 2015, first rookie since Doug Martin in 2012, first Brown since Leroy Kelly in 1966 and is the first Browns rookie to reach the mark.

New York Giants' rookie RB Saquon Barkley joined Chubb (68, 51 and 50) in the category following Week 12.

#### HISTORY MAKER

According to Elias Sports, out of the 1,200-plus times an NFL player has rushed for 100 yards and two touchdowns in a game, Chubb's Week 4 performance made him the only one to do it in three carries or less.

#### TURNING AN INCH INTO A MILE

Needing just three carries to rush for over 100 yards, Chubb is the first player to do so since 2007 (Cordarrelle Patterson) and is just the fourth to ever accomplish the feat.

### ALL-TIME NFL RUSHING LEADERS: 100-YRD GAMES (3 OR LESS ATT)

Player	Date	Att	Yds
Nick Chubb	Sept. 30, 2018	3	105
Cordarrelle Patterson	Sept. 7, 2007	З	102
Brian Mitchell	Oct. 1, 2000	2	105
Ken Carpenter	Sept. 24, 1950	З	100

#### AGE IS JUST A NUMBER

At 22 years and 277 days old in Week 4, Chubb became the youngest Brown since Jim Brown in 1958 (22 years, 272 days) to rush for over a 100 yards and score multiple touchdowns in a single game. He's also the youngest NFL player since Dallas' Ezekiel Elliott (22 years, 99 days) in 2017 to accomplish the feat and is the youngest rookie since Jacksonville's Leonard Fournette (22 years, 263 days) did so last year.

#### ABOVE-AVERAGE BACK

Chubb's 5.30 rushing average is not only fifth best in the NFL, but his seven rushing touchdowns are third among all rookie backs this season and tied for seventh in the league.

### 2018 NFL RUSHING LEADERS: RUSH AVG (RB)

	Player	G	Att	Yds	Avg
1.	Phillip Lindsay	12	154	937	6.08
2.	Aaron Jones	10	112	642	5.73
З.	Matt Breida	12	132	744	5.64
4.	Kerryon Johnson	10	118	641	5.43
5.	Nick Chubb	12	131	694	5.30
6.	Christian McCaffrey	12	163	863	5.29
7.	Melvin Gordon III	10	153	802	5.24
8.	Austin Ekeler	12	83	430	5.18
9.	Todd Gurley II	12	233	1175	5.04
10.	Gus Edwards	7	76	379	4.99



### 2018 NFL RUSHING LEADERS: TD (RB)

	Player	TD
1.	Todd Gurley II	15
2.	James Conner	12
З.	Alvin Kamara	11
4. 5t.	Melvin Gordon III	9
5t.	Saquon Barkley	8
5t.	Phillip Lindsay	8
7t.	Nick Chubb	7
7t.	Alex Collins	7
7t.	Kareem Hunt	7
7t.	Aaron Jones	7
7t.	Adrian Peterson	7

### 2018 NFL ROOKIE RUSHING LEADERS: TD

	Player	TD
lt.	Saquon Barkley	8
lt.	Phillip Lindsay	8
З.	Nick Chubb	7

#### ANYTHING BUT AVERAGE

Chubb's 5.30 rushing average is the highest by a Browns RB in his first 12 career games (minimum of 130 attempts) since 1999 and is the sixth highest in league history in the same span.

# 1999-2018 NFL RUSHING LEADERS: AVG THROUGH FIRST 12 CAREER GAMES (MIN. 130 ATT)

	Player	Year	G	Att	Avg
1.	Phillip Lindsay	2018	12	154	6.08
2.	Adrian Peterson	2007	12	218	5.86
З.	Ben Tate	2011	12	146	5.62
4.	Thomas Rawls	2015	12	141	5.57
5.	DeMarco Murray	2011	12	159	5.48
6.	Nick Chubb	2018	12	131	5.30
7.	Chris Ivory	2010	12	137	5.23
8.	Clinton Portis	2002	12	192	5.18
9.	LeGarrette Blount	2010	12	182	5.17
10.	Mike Anderson	2000	12	193	5.03

# 1999-2018 BROWNS RUSHING LEADERS: AVG THROUGH FIRST 12 CAREER GAMES (MIN. 130 ATT)

	Player	Year	G	Att	Avg
1.	Nick Chubb	2018	12	131	5.30
2.	Terrance West	2014	12	148	3.76
З.	Trent Richardson	2012	12	229	3.61
4.	William Green	2002	12	148	3.14
5.	James Jackson	2001	11	195	2.84

#### **BIG-PLAY BACK**

On 131 rushing attempts, Chubb has the fourth-best mark in the league with 19 rushes for 10-plus yards in under 135 attempts.

# 2018 NFL RUSHING LEADERS: RUSH 10+ YDS (135 OR LESS ATT)

	Player	Att	10+
1.	Matt Breida	132	26
2t.	Aaron Jones	112	20
2t.	Cam Newton	91	20
4.	Nick Chubb	131	19
5t.	Tevin Coleman	128	17
5t.	Kerryon Johnson	118	17

#### **GOING THE EXTRA MILE**

Chubb has established himself as one of the league's top bigplay backs, tying for fourth in rushing touchdowns for 10-plus yards (three), while his average distance per 10-plus carry (23.1) is third best in the NFL (minimum of five carries for 10-plus yards). Chubb's seven carries for 20-plus yards are tied for eighth in the NFL, while his three rushing scores of more than 20 yards are tied for a league best.

### 2018 NFL RUSHING LEADERS: TD (10+ YDS)

	Player	<u> 10+ TD</u>
1.	Melvin Gordon III	6
2t.	Saquon Barkley	4
2t.	Todd Gurley II	4
4t.	Nick Chubb	3
4t.	Six Others	З

### 2018 NFL RUSHING LEADERS: RUSH (20+ YDS)

	Player	20+
1.	Saquon Barkley	12
2t.	Matt Breida	10
2t.	Todd Gurley II	10
4t.	James Conner	9
4t.	Ezekiel Elliott	9
4t.	Melvin Gordon III	9
7.	Phillip Lindsay	8
8t.	Nick Chubb	7
8t.	Kareem Hunt	7
8t.	Joe Mixon	7

#### 2018 NFL RUSHING LEADERS: TD (20+ YDS)

	Player	20+ TD
1t.	Nick Chubb	3
lt.	Saquon Barkley	3
lt.	Melvin Gordon III	3
lt.	Phillip Lindsay	3



#### **BREAKING ANKLES**

With seven broken tackles on the year, Chubb is tied for the NFL's No. 3 mark and has posted the highest number by a Brown since Peyton Hillis broke 14 tackles in 2010.

### **2018 NFL RUSHING LEADERS: BROKEN TACKLES**

	Player	Tot
lt.	Peyton Barber	8
lt.	Carlos Hyde	8
3t.	Nick Chubb	7
Зt.	Chris Carson	7
Зt.	Melvin Gordon III	7
Зt.	Kareem Hunt	7
Зt.	Dion Lewis	7
8t.	Royce Freeman	6
8t.	David Johnson	6
10t.	Ezekiel Elliott	5
10t.	Derrick Henry	5

#### **BREAKING THE PLANE**

Chubb's seven rushing scores are tied for second most by a Brown through his first 12 career games and tie for fourth overall by a rookie.

### ALL-TIME BROWNS RUSHING LEADERS: TD THROUGH FIRST 12 CAREER GAMES

	Player	Year	TD
1.	Jim Brown	1957	9
2t.	Nick Chubb	2018	7
2t.	Isaiah Crowell	2014	7
2t.	Ron Johnson	1969	7
2t.	Trent Richardson	2012	7

# ALL-TIME BROWNS ROOKIE RUSHING LEADERS: TD

	Player	Year	TD
1.	Trent Richardson	2012	11
2.	Jim Brown	1957	9
З.	Isaiah Crowell	2014	8
4t.	Nick Chubb	2018	7
4t.	Ron Johnson	1969	7
4t.	Kevin Mack	1985	7
4t.	Travis Prentice	2000	7
8t.	Maurice Bassett	1954	6
8t.	William Green	2002	6
8t.	Eric Metcalf	1989	6

#### RUSHING ROOKIE

Chubb's 694 rushing yards ranks fifth among Browns rookies in history.

# ALL-TIME BROWNS ROOKIE RUSHING LEADERS: YDS

	Player	Year	Yds
1.	Trent Richardson	2012	950
2.	Jim Brown	1957	942
З.	William Green	2002	887
4.	Preston Carpenter	1956	756
5.	Nick Chubb	2018	694
6.	Terrance West	2014	673

#### HANDS AND FEET

Chubb rushed for 84 yards with a touchdown and had three catches for 44 yards and a score in the Browns' Week 12 victory.

After rushing for 176 yards with a touchdown and a touchdown catch in Week 10, Chubb is one of four rookies in NFL history with both a rushing and receiving touchdown in consecutive games, joining Kink Richards of the 1933 New York Giants, Rodney Culver of the 1992 Indianapolis Colts and Saquon Barkley of the 2018 New York Giants.

#### NICK IN NOVEMBER

Chubb finished the month of November with 345 rushing yards, three rushing touchdowns, 82 receiving yards and a pair of touchdown catches. His rushing total led the AFC and placed second in the NFL. Chubb also led all rookies in th category, despite the team only playing three games. His five total touchdowns also tied for the AFC standard and third in the league.

### 2018 NFL RUSHING LEADERS: YDS (NOVEMBER)

	Player	Yds
1.	Ezekiel Elliott	455
2.	Nick Chubb	345
З.	Melvin Gordon III	336
4.	Christian McCaffrey	334
5.	Aaron Jones	332

### 2018 NFL SCORING LEADERS: OVERALL TD (NOVEMBER)

	Player	TD
1.	Christian McCaffrey	7
2.	Alvin Kamara	6
3t.	Saquon Barkley	5
3t.	Nick Chubb	5
Зt.	Eric Ebron	5
Зt.	Leonard Fournette	5
3t.	Aaron Jones	5



#### DL | 90 EMMANUEL OGBAH

#### **BATTING AWAY**

Despite only appearing in 20 games since last year, DL **Emmanuel Ogbah's** 13 passes defensed are ranked second during that time among DL and his seven on the year are a league standard.

### 2017-18 NFL DEFENSIVE LEADERS: PD (DL)

	Player	G	PD
1.	Cameron Jordan	28	15
2.	Emmanuel Ogbah	19	13
З.	Carlos Dunlap	28	12
4.	Chris Jones	28	11
5.	Kony Ealy	15	9

### 2018 NFL DEFENSIVE LEADERS: PD (DL)

	Player	G	PD
1.	Emmanuel Ogbah	10	7
2t.	Carlos Dunlap	12	5
2t.	Derek Wolfe	12	5
2t.	Chris Wormley	12	5 5 4
5t.	Adam Gotsis	12	4
5t.	Chandler Jones	12	
5t.	Chris Jones	12	4
5t.	Cameron Jordan	12	
5t.	Julius Peppers	12	4
5t.	Jordan Phillips	12	
5t.	Jabaal Sheard	12	4
12t.	Myles Garrett	12	
12t.	Henry Anderson	12	З
12t.	Angelo Blackson	12	З
12t.	Kenny Clark	12	З
12t.	Maurice Hurst	12	З
12t.	Melvin Ingram III	12	<b>3</b> 3 3 3 3 3 3 3
12t.	J.J. Watt	12	3

Carolina Panthers vs. Cleveland Browns | Regular Season Week 14, Game 13

Since 1994, Ogbah ranks third on the list of Browns DL who have registered the most passes defensed, despite playing in one of the fewest amount of games.

### 1994-2018 BROWNS DEFENSIVE LEADERS: PD (DL)

	Player	Years	G	PD
1.	Orpheus Roye	2000-07	113	32
2.	Courtney Brown	2000-04	47	22
З.	Emmanuel Ogbah	2016-18	36	16
4t.	Kenard Lang	2002-05	62	12
4t.	Jabaal Sheard	2011-14	61	12

#### D.K. ALL DAY

DB **Derrick Kindred** has collected 10 tackles for loss in just 37 career games. The mark ranks fourth among active DBs who have appeared 40 games or less.

#### A SAFE BET

At Pittsburgh in Week 8, Kindred recorded his second career interception and forced a Steelers fumble. The marks made him just one of six S in the NFL this season to register a pick and force a fumble in the same contest.

Player	Week	Int	FF
Derrick Kindred	Week 8	1	1
Marcus Maye	Week 5	1	1
Shawn Williams	Week 2	1	1
Mike Mitchell	Week 7	1	1
Damontae Kazee	Week 6	1	1
Malcolm Jenkins	Week 12	1	1

Moreover, Kindred is one of just 14 overall players to accomplish the feat this season.

#### NO PTO

The Browns currently have three active players in Johnson Jr., Landry and Colquitt, who have all played some of most consecutive regular season games at their respective positions across the NFL. Johnson Jr. ranks fourth among all active RBs with 60 games, Landry places tied for third at the WR spot with 7 and Colquitt's 140 games are fourth most by a specialist.





#### QB | 5 TYROD TAYLOR

#### T-MOBILE

Two-time Pro Bowl QB **Tyrod Taylor** has 1,700 rushing yards since 2015, which is second best among all NFL QBs during that span and is the most in the AFC. For his career, Taylor has carried the ball for 1,788 yards and ranks ninth among AFC QBs on the NFL's all-time rushing yards list.

## 2015-18 NFL RUSHING LEADERS: QB

	Player	Team	Total
1.	Cam Newton	Carolina	2,199
2.	Tyrod Taylor	Cleveland	1,700

## AFC QB ALL-TIME RUSHING LEADERS

	Player	Years	<u>Total</u>
1.	Steve McNair	1995-2007(13)	3,590
2.	John Elway	1983-1998(16)	3,407
З.	Kordell Stewart	1995-2005(10)	2,584
4.	Terry Bradshaw	1970-1983(14)	2,257
5.	Ken Anderson	1971-1986(16)	2,220
6.	Mark Brunell	1995-2011(11)	2,219
7.	Steve Grogan	1975-1990(16)	2,176
8.	Ryan Fitzpatrick	2007-2016(10)	1,935
9.	Tyrod Taylor	2011-2018(8)	1,836
10.	David Garrard	2002-2010(9)	1,746

#### **TOUCHDOWN TYROD**

Taylor is also one of only five active QBs with 50 passing touchdowns and 10 rushing touchdowns since 2015, along with Cam Newton, Kirk Cousins, Marcus Mariota and Dak Prescott. He and Newton are also the only two players in the NFL to register a minimum of 8,000 passing yards and 1,500 rushing yards in that span.

## TOUGH TO TAKE FROM TY

Taylor's career interception percentage of 1.5 (min. of 1,200 attempts) is tied for an all-time low in NFL history.

## ALL-TIME NFL PASSING LEADERS: INT PCT

	Player	Att	Int	Int Pct
1t.	Tyrod Taylor	1,356	20	1.5
lt.	Aaron Rodgers	5,358	79	1.5
З.	Dak Prescott	1,313	22	1.7
4t.	Colin Kaepernick	1,692	30	1.8
4t.	Tom Brady	9,239	168	1.8

#### RUNAWAY

Since 2015, Taylor ranks third in the league in rushing touchdowns by a QB.

## 2015-18 NFL RUSHING LEADERS: TD (QB)

	Player	G	Att	TD
1.	Cam Newton	59	452	25
2.	Dak Prescott	44	177	17
З.	Tyrod Taylor	48	299	15
4.	Kirk Cousins	60	143	14
5.	Marcus Mariota	53	211	11

## RUNNING RAMPANT

Taylor's 125 rushing yards in his three 2018 starts (Weeks 1-3) were the second most during that span by a QB.

#### T-NOT-SO-SQUARED

Taylor's active streak of 45 consecutive games played without throwing multiple interceptions is an all-time NFL best by a QB.

#### **ELITE COMPANY**

Along with Steve Young and Steve McNair, Taylor is just the NFL's third quarterback to record three consecutive seasons (2015-17) of 60-plus completion percentages (min. 200 attempts) and 400-plus scrimmage yards. It's currently the NFL's only active streak.

#### **RIGHT ON THE T-MONEY**

Since 2015, Taylor has the fewest interceptions (18) by a QB who's started 30-plus games.

## 2015-18 NFL PASSING LEADERS: INT (30+ STARTS)

	Player	G	GS	Int
1.	Tyrod Taylor	48	46	18
2.	Jared Goff	34	34	21
Зt.	Dak Prescott	44	44	22
Зt.	Aaron Rodgers	51	51	22



## 2018 AWARDS/HONORS

#### <u>OL Joel Bitonio</u>

• 2018 Art Rooney Sportsmanship Award Team Nominee

#### RB Nick Chubb

- Pepsi NFL Rookie of the Week (Week 4)
- Pepsi NFL Rookie of the Week (Week 10)
- FedEx Ground NFL Player of the Week (Week 10)

#### QB Baker Mayfield

• Maurice Bassett Award (most outstanding rookie in training camp as voted by local media)

- Pepsi NFL Rookie of the Week (Week 3)
- Pepsi NFL Rookie of the Week (Week 7)
- Pepsi NFL Rookie of the Week (Week 9)
- Pepsi NFL Rookie of the Week (Week 12)
- NFL Rookie of the Month (November)

Former OL Joe Thomas

• 2018 Salute to Service Team Nominee

DB Denzel Ward

- Pepsi NFL Rookie of the Week (Week 1)
- Pepsi NFL Rookie of the Week (Week 5)
- AFC Special Teams Player of the Week (Week 5)

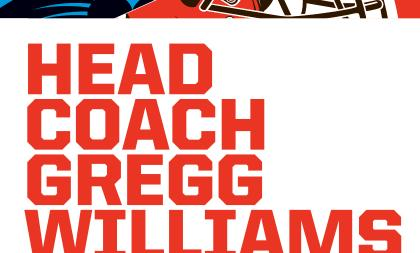
## **PLAYER NOTES**

## <u>IMPORTANT DATES</u>

Jan. 5-6	Wild Card Playoff Games
Jan. 12-13	Divisional Playoff Games
Jan. 20	AFC and NFC Championship Games
Jan. 26	Senior Bowl (Mobile, Ala.)
Jan. 27	Pro Bowl (Orlando, Fla.)
Feb. 3	Super Bowl LIII (Atlanta, Ga.)
Feb. 26-March 4	Combine (Indianapolis, Ind.)
March 13	2019 league year begins
April 25-27	NFL Draft

## 2018 DRAFT CLASS

Player	Pos.	College	Round	Overall
Baker Mayfield	QB	Oklahoma	1	1
Denzel Ward	DB	Ohio State	1	4
Austin Corbett	OL	Nevada	2	33
Nick Chubb	RB	Georgia	2	35
Chad Thomas	DL	Miami (Fla.)	З	67
Antonio Callaway	WR	Florida	4	105
Genard Avery	LB	Memphis	5	150
Damion Ratley	WR	Texas A&M	6	175
Simeon Thomas	DB	Louisiana	6	188



Gregg Williams was named Browns interim head coach on Oct. 29, 2018. He has served as the team's defensive coordinator since Jan. 7, 2017. Williams also served as the head coach of the Buffalo Bills from 2001-03 and has 17 seasons of experience as an NFL defensive coordinator. His defenses have finished in the top five in total defense five times, including the top defense in the NFL in 2000. Williams also oversaw a Saints defensive unit that won Super Bowl XLIV and a Titans defense that advanced to Super Bowl XXXIV.

In his first season, the Browns defense made significant improvements in many categories. The Browns, who finished 31st in the NFL in both total defense and rushing defense in 2016, ranked 14th in total defense and seventh in rushing defense in 2017. Cleveland recorded its best finish in rush defense since 1992 and held opponents to a 3.35 rushing average. That figure was the second-best by a Browns team in a season, second in the NFL in 2017 and fifth in the NFL since 2009.

Williams helped Joe Schobert become the first Browns linebacker named to the Pro Bowl in 16 years. Schobert tied for first in the NFL with 144 tackles. Williams also helped develop defensive lineman Myles Garrett, the first overall pick of the 2017 NFL Draft. Garrett led the Browns with seven sacks, tied for second among all NFL rookies and third-most by a Browns rookie. Garrett joined Oakland defensive tackle Tommy Kelly (2004) and Cleveland linebacker Barkevious Mingo (2013) as the only NFL players since 2004 to record at least one sack in each of their first three NFL games. In his first game, Garrett recorded a sack on his first NFL play and became the only No. 1 overall pick to record multiple sacks in his NFL debut.

Williams spent the previous three seasons (2014-16) as the defensive coordinator for the St. Louis/Los Angeles Rams. In 2016, the Rams defense finished in the top 10 in the NFL in total defense and passing defense. During his three seasons with the Rams, the team recorded 281 tackles for a loss, the second-most in the NFL during that span.

Williams also helped oversee the development of 2014 firstround pick Aaron Donald. Donald was voted the NFL Defensive Rookie of the Year and was selected to the Pro Bowl all three seasons under Williams.

Prior to his time with the Rams, Williams served as senior assistant defensive coach in Tennessee in 2013 and helped the team make significant improvements in nearly every defensive category. The Titans improved in points per game (16th from 32nd), total defense (14th from 27th), pass defense (11th from 26th) and third down defense (7th from 21st).

Williams served as defensive coordinator in New Orleans from 2009-11. He helped the Saints advance to the postseason all three years, capture division titles (2009 and 2011) and win Super Bowl XLIV. During his three seasons in New Orleans, the Saints posted a 37-11 regular season record, tied for the best in the NFL during that span. In 2010, the Saints allowed the fewest touchdown passes (13) in the league. In his first season with the Saints, he was in charge of a unit that recorded 35 defensive takeaways and returned seven for touchdowns.

He spent one season (2008) with Jacksonville as defensive coordinator/assistant head coach following four seasons (2004-07) as assistant head coach/defense with Washington. The Redskins had one of the NFL's top defenses over that span, allowing just 19.4 points per game and ranking sixth overall in defense during the four-season stretch. In 2005, the Redskins' defense was a key factor in the club making its first postseason appearance since 1999.



HC | GREGG WILLIAMS



Prior to joining the Redskins, Williams spent three seasons (2001-03) as head coach of the Buffalo Bills, where the defense improved each season. The defense improved from 21st in the NFL in 2001 to 15th in 2002 to second in 2003.

Williams joined the NFL ranks in 1990 and spent 11 seasons with the Houston Oilers/Tennessee Titans working his way up from defensive quality control coach (1990-92) to defensive coordinator (1997-00). He also served as special teams coach (1993) and linebackers coach (1994-96). In 1999, he helped the Titans advance to Super Bowl XXXIV. In 2000, Tennessee led the NFL in total defense for the first time in franchise history and allowed 191 points, the third-fewest in league history since the adoption of a 16-game schedule in 1978. The Titans also set club records for sacks (55), fewest passing yards allowed (2,424) and fewest touchdowns allowed (17).

Prior to arriving in the NFL, Williams was a graduate assistant at the University of Houston from 1988-89. From 1984-87, Williams was the head coach at Belton (Mo.) High School after opening his coaching career at his alma mater Excelsior Springs (Mo.) High School.

Williams graduated from Truman State University, where he played quarterback and also played baseball. He later earned a master's degree from Central Missouri.

Williams is passionate about giving back to the youth. Since 2004, Williams has helped raise more than \$2 million for Excelsior Springs young people through the Gregg Williams Foundation. The money raised annually provides two scholarships for Excelsior Springs High School graduates and funds both school and local youth athletics. For more information, visit www. greggwilliamsfoundation.org.

In January of 2016, Williams was inducted into the Missouri Sports Hall of Fame. The induction celebrated his decorated NFL coaching career, as well his unwavering commitment to his home state of Missouri and the mentorship of young men.

## COACHING BACKGROUND

1980-83	Excelsior Springs High School (Mo.), assistant coach
1984-87	Belton High School (Mo.), head coach
1988-89	University of Houston, graduate assistant coach
1990-92	Houston Oilers, defensive quality control coach
1993	Houston Oilers, special teams coach
1994-96	Houston Oilers, linebackers coach
1997-00	Houston Oilers/Tennessee Titans, defensive coordinator
2001-03	Buffalo Bills, head coach
2004-07	Washington Redskins, assistant head coach/defense
2008	Jacksonville Jaguars, defensive coordinator
2009-11	New Orleans Saints, defensive coordinator
2013	Tennessee Titans, senior assistant/defense
2014-16	St. Louis/Los Angeles Rams, defensive coordinator
2017-	Cleveland Browns, defensive coordinator
2018-	Cleveland Browns, head coach



## THE GREGG WILLIAMS FOUNDATION

The Gregg Williams Foundation, Inc. was founded in December 2004 as a 501(c)(3) non-profit organization to fund programs for kids in the Excelsior Springs, Mo. area. The Foundation also donates funds to various community organizations to help improve the community as a whole.

The Foundation hosts several fund-raising events throughout the Excelsior Springs area and beyond, but the primary source of income for the Foundation is derived from the various fund-raising activities around the annual Gregg Williams Tiger Classic Golf Tournament. This is a 3-day event which includes the Hall of Fame Induction Ceremony and Dinner, a Tiger Classic Reception & Dinner for all golfers, the Tiger Golf Classic Golf Tournament with various auctions, raffles, donations and sponsorships. The Tiger Classic is a large community event and sells out quickly each year with over 80 golf teams.

The Foundation has given back nearly \$750,000 to the schools and our community with a total community impact of over \$1 million since 2005.

## ALPHABETICAL ROSTER AS OF 12/4

NO	NAME	POS	ΗТ	WT	DOB	AGE	EXP	COLLEGE	HOMETOWN	HOW ACQ	GP/GS/DNP/IA
52	Armstrong, Ray-Ray	LB	6-3	220	3/5/91	27	6	Miami (Fla.)	Sanford, Fla.	FA - '18	11/1/0/0*
55	Avery, Genard	LB	6-0	250	4/26/95	23	R	Memphis	Grenada, Miss.	D5 - '18	12/4/0/0
75	Bitonio, Joel	OL	6-4	305	10/11/91	27	5	Nevada	Long Beach, Calif.	D2 - '14	12/12/0/0
20 86	Boddy-Calhoun, Briean Brown, Pharaoh	DB TE	5-9 6-6	193 258	1/21/93	25 24	3 1	Minnesota Oregon	Wilmington, Del. Lyndhurst, Ohio	W. (Jac.) - '16 FA - '18	12/5/0/0
31	Burris, Juston	DB	6-0	212	5/4/94 8/4/93	24 25	3	North Carolina State	Raleigh, N.C.	FA - 18 FA - '18	0/0/0/5 4/0/0/6*
11	Callaway, Antonio	WR	5-11		1/9/97	21	R	Florida	Miami, Fla.	D4 - '18	12/9/0/0
38	Carrie, T.J.	DB	6-0	204	7/28/90	28	5	Ohio	Antioch, Calif.	UFA (Oak.) - '18	12/4/0/0
82	Charles, Orson	TE	6-3	257	1/27/91	27	3	Georgia	Tampa, Fla.	FA - '18	12/2/0/0
24	Chubb, Nick	RB	5-11		12/27/95	22	R	Georgia	Cedartown, Ga.	D2b - '18	12/5/0/0
93	Coley, Trevon	DL	6-1	310	7/13/94	24	2	Florida Atlantic	Miami, Fla.	FA - '17	12/11/0/0
51	Collins Sr., Jamie	LB	6-3	250	10/20/89	29	6	Southern Mississippi	McCall Creek, Miss.	Tr. (N.E.) - '16	12/12/0/0
4	Colquitt, Britton	P OL	6-3 6-4	210 306	3/20/85	33 23	9 R	Tennessee	Knoxville, Tenn.	FA - '16	12/0/0/0
63 94	Corbett, Austin Davis, Carl	DL	6-5	320	9/5/95 3/2/92	23 26	к 4	Nevada Iowa	Sparks, Nev. Sterling Heights, Mich.	D2a - '18 W. (Balt.) - '18	9/1/0/3 5/0/1/6
87	DeValve. Seth	TE	6-3	245	1/29/93	25	3	Princeton	Manchester, Conn.	D4d - '16	9/2/0/3
88	Fells, Darren	TE	6-7	270	4/22/86	32	5	California-Irvine	Fullerton, Calif.	UFA (Det.) - '18	12/8/0/0
33	Gaines, Phillip	DB	6-0	193	4/4/91	27	5	Rice	Concord, Mass.	W. (Buf.) - '18	10/6/0/2*
95	Garrett, Myles	DL	6-4	272	12/29/95	22	2	Texas A&M	Arlington, Texas	D1a - '17	12/12/0/0
69	Harrison, Desmond	OL	6-6	295	10/8/93	25	R	West Georgia	Houston, Texas	FA - '18	8/8/0/4
81	Higgins, Rashard	WR	6-1	198	10/7/94	24	3	Colorado State	Dallas, Texas	D5c - '16	9/2/0/3
25	Hilliard, Dontrell	RB	5-11		2/26/95	23	R	Tulane	Baton Rouge, La.	FA - '18	7/0/0/0
59	Hines, D'Juan	LB	6-1	235	9/13/93	25	R	Houston	Houston, Texas	FA - '18	9/0/0/0
74 47	Hubbard, Chris Hughlett, Charley	OL LS	6-4 6-4	295 248	4/23/91 5/16/90	27 28	5 4	UAB Central Florida	Columbus, Ga. Tampa, Fla.	UFA (Pit.) - '18 FA - '14	12/12/0/0 12/0/0/0
29	Johnson Jr., Duke	RB	5-9	248	9/23/93	20 25	4	Miami (Fla.)	Miami, Fla.	D3a - '15	12/0/0/0
17	Joseph, Greg	ĸ	6-0	208	8/4/94	24	R	Florida Atlantic	Johannesburg South Africa	FA - '18	10/0/0/0
68	Kalis, Kyle	OL	6-4	306	12/21/93	24	1	Michigan	Lakewood, Ohio	FA - '18	1/0/0/0
26	Kindred, Derrick	DB	5-10	210	12/15/93	24	3	Texas Christian	San Antonio, Texas	D4c - '16	12/2/0/0
80	Landry, Jarvis	WR	5-11	196	11/28/92	26	5	Louisiana State	Metairie, La.	Tr. (Mia.) - '18	12/11/0/0
6	Mayfield, Baker	QB	6-1	215	4/14/95	23	R	Oklahoma	Austin, Texas	D1a - '18	10/9/2/0
85	Njoku, David	TE	6-4	246	7/10/96	22	2	Miami (Fla.)	Cedar Grove, N.J.	D1c - '17	12/10/0/0
90	Ogbah, Emmanuel	DL	6-4	275	11/6/93	25	3	Oklahoma State	Lagos, Nigeria	D2 - '16	10/10/0/2
65	Ogunjobi, Larry	DL	6-3	305	6/3/94	24	2	Charlotte	Greensboro, N.C.	D3 - '17	12/12/0/0
22 19	Peppers, Jabrill Perriman, Breshad	DB WR	5-11 6-2	213 211	10/4/95	23 25	2 4	Michigan UCF	East Orange, N.J.	D1b - '17 FA - '18	12/12/0/0
19 91	Price, Brian	DL	6-2 6-3	322	9/10/93 6/24/94	25 24	4	Texas-San Antonio	Lithonia, Ga. Lafayette, Ind.	FA - 18 FA - '18	6/0/0/1 9/1/0/1*
23	Randall, Damarious	DB	5-11		8/29/92	26	4	Arizona State	Pensacola, Fla.	Tr. (G.B.) - '18	11/11/0/1
18	Ratley, Damion	WR	6-2	200	4/16/95	23	R	Texas A&M	Yoakum, Texas	D6a - '18	9/3/0/3
78	Robinson, Greg	OL	6-5	330	10/21/92	26	5	Auburn	Thibodaux, La.	FA - '18	12/4/0/0
53	Schobert, Joe	LB	6-1	245	11/6/93	25	3	Wisconsin	Waukesha, Wis.	D4a - '16	9/9/0/3
50	Smith, Chris	DL	6-1	266	2/11/92	26	5	Arkansas	Mount Ulla, N.C.	UFA (Cin.) - '18	12/2/0/0
9	Stanton, Drew	QB	6-3	226	5/7/84	34	12	Michigan State	Farmington Hills, Mich.	UFA (Arz.) - '18	0/0/1/11
5	Taylor, Tyrod	QB	6-1	217	8/3/89	29	8	Virginia Tech	Hampton, Va.	Tr. (Buf.) - '18	4/3/7/1
92 27	Thomas, Chad	DL	6-5 5-10	278 205	10/12/95	23	R R	Miami (Fla.)	Miami, Fla.	D3 - '18	4/0/3/5
27 64	Thomas, Tavierre Tretter, JC	DB OL	5-10 6-4	205 307	3/11/96 2/12/91	22 27	к 6	Ferris State Cornell	Detroit, Mich. Akron, N.Y.	W. (Arz.) - '18 UFA (G.B.) - '17	9/0/0/3 12/12/0/0
54	Vallejo, Tanner	LB	6-1	230	12/16/94	23	2	Boise State	Penn Valley, Calif.	W. (Buf.) - '18	11/0/0/1
21	Ward, Denzel	DB	5-11		4/28/97	21	R	Ohio State	Macedonia, Ohio	D1b - '18	12/11/0/0
71	Watford, Earl	OL	6-3	300	6/24/90	28	5	James Madison	Philadelphia, Pa.	FA - '18	9/0/1/2
35	Whitehead, Jermaine	DB	5-11	195	3/12/93	25	3	Auburn	Greenwood, Miss.	W. (G.B.) - '18	10/2/0/1*
70	Zeitler, Kevin	OL	6-4	315	3/8/90	28	7	Wisconsin	Waukesha, Wis.	UFA (Cin.) - '17	12/12/0/0
97	Zettel, Anthony	DL	6-4	275	8/9/92	26	3	Penn State	Tawas City, Mich.	W. (Det.) - '18	11/0/0/1
Deer	rve/injured (8):										
		DB	E 10	191	2/23/92	26	5	Missouri	Independence, Mo.		6/2/0/2
28 91	Gaines, E.J. (concussion, 11/7) Jones, Lenny (concussion, 8/31)	DL	6-2	256	2/23/92 8/8/91	20	5	Nevada	Oakland, Calif.	UFA (Buf.) - '18 FA - '18	6/2/0/3 0/0/0/0
58	Kirksey, Christian (hamstring, 11/7)	LB	6-2	235	8/31/92	26	5	lowa	St. Louis, Mo.	D3a - '14	7/7/0/2
15	Louis, Ricardo (neck, 7/26)	WR	6-2	215	3/23/94	24	3	Auburn	Miami, Fla.	D4b - '16	0/0/0/0
39	^Mitchell, Terrance (wrist, 10/2)	DB	5-11	191	5/17/92	26	5	Oregon	Sacramento, Calif.	UFA (K.C.) - '18	4/4/0/0
13	Streater, Rod (neck, 10/16)	WR	6-2	195	2/9/88	30	6	Temple	Burlington, N.J.	FA - '18	3/0/0/1
84	Willies, Derrick (collarbone, 10/13)	WR	6-4	207	10/17/94	24	R	Texas Tech	San Bernadino, Calif.	FA - '18	5/0/0/0
24	Wilson, Howard (knee, 6/13)	DB	6-1	184	10/30/95	23	1	Houston	DeSoto, Texas	D4 - '17	0/0/0/0
Prac	tice Squad (10):										
62	Eldrenkamp, Jason	OL	6-5	305	3/4/94	24	1	Washington	Medina, Wash.	FA - '18	0/0/0/0
96	Ekuale, Daniel	DL	6-3	300	1/13/94	24	R	Washington State	Pago Pago, American Samoa		0/0/0/0
16	Jackson, Blake	WR	5-10		3/7/94	24	1	Mary Hardin-Baylor	Houston, Texas	FA - '18	0/0/0/0
34	Jackson, Robert	DB	6-2	207	12/8/93	25	R	UNLV	Fort Myers, Fla.	FA - '18	0/0/0/0
99	Lawrence, Devaroe	DL	6-2	295	10/13/92	26	1	Auburn	Greenville, S.C.	FA - '18	1/0/0/3
42	Mays, Devante	RB		237	5/26/94	24	2	Utah State	Livingston, Texas	FA - '18	0/0/0/0
41	Pipkins, Lenzy	DB	6-0	196	11/7/93	25	2	Oklahoma State	Arlington, Texas	FA - '18	3/1/0/3*
40	Sankoh, Tigie#	DB		214	11/4/97	21	R ₁	Greenwich	London, England	FA - '18	0/0/0/0
60 56	Seaton, Brad Woodson-Luster, Xavier	OL LB	6-9 6-1	330 220	11/23/93 8/6/95	25 23	1 2	Villanova Arkansas State	Bronx, N.Y. Eufaula, Ala.	FA - '18 FA - '18	0/0/0/0 1/0/0/0
					0, 0, 00	10	-				1,0,0,0

\*Armstrong appeared in 6 games with 1 start with the Giants, Burris appeared in 4 games and was inactive for 3 games with the Jets, P. Gaines appeared in seven games and was inactive for two games with Buffalo, Pipkins appeared in two games and was inactive for two games with Detroit and played one game and was inactive one game with Indianapolis, Price appeared in 1 game and was inactive for 1 game with the Raiders, Whitehead appeared in seven games and was inactive for one game with the Packers.

^Designated to return from injured reserve

# Member of NFL's International Player Development program and does not count against roster limit.

#### Head Coach:

Gregg Williams

Assistants:

Freddie Kitchens (offensive coordinator); Amos Jones (special teams coordinator); Brian Braswell (offensive quality control); Josh Christovich (strength and conditioning assistant); Ken Delgado (assistant defensive line); Monty Gibson (strength and conditioning assistant); Adam Henry (wide receivers); Mark Hutson (assistant offensive line); Larry Jackson (head of strength and conditioning); Dale Jones (strength and conditioning assistant); Scott Kaniecki (defensive quality control); Jerod Kruse (assistant defensive backs); Ryan Lindley (running backs); Evan Marcus (strength & conditioning cordinator); Eric Sanders (defensive quality control); Al Saunders (senior assistant/special projects); Bob Saunders (offensive quality control/assistant wide receivers); Greg Seamon (tight ends); Sam Shade (assistant special teams); Clyde Simmons (defensive line); DeWayne Walker (defensive backs); Blake Williams (linebackers); Bob Wylie (offensive line); Ken Zampese (quarterbacks).

## NUMERICAL ROSTER AS OF 12/4

	NAME	DOC	UT	14/7	DOB	A.0E	EVD	0011505	UOMETOWN	HOM 400	
<u>NU</u> 4	NAME Britton Colquitt	POS P	<u>HT</u> 6-3	<u>WT</u> 210	<u>DOB</u> 3/20/85	33	<b>EXP</b> 9	COLLEGE Tennessee	HOMETOWN Knoxville, Tenn.	HOW ACQ FA - '16	GP/GS/DNP/IA 12/0/0/0
5	Tyrod Taylor	QB	6-1	217	8/3/89	29	8	Virginia Tech	Hampton, Va.	Tr. (Buf.) - '18	4/3/7/1
6	Baker Mayfield	QB	6-1	215	4/14/95	23	R	Oklahoma	Austin, Texas	D1a - '18	10/9/2/0
9 11	Drew Stanton Antonio Callaway	QB WR	6-3 5-11	226 200	5/7/84	34	12 R	Michigan State Florida	Farmington Hills, Mich. Miami. Fla.	UFA (Arz.) - '18	0/0/1/11
17	Greg Joseph	ĸ	6-0	200	1/9/97 8/4/94	21 24	R	Florida Atlantic	Johannesburg South Africa	D4 - '18 FA - '18	12/9/0/0 10/0/0/0
18	Damion Ratley	WR	6-2	200	4/16/95	23	R	Texas A&M	Yoakum, Texas	D6a - '18	9/3/1/3
19	Breshad Perriman	WR	6-2	211	9/10/93	25	4	UCF	Lithonia, Ga.	FA - '18	6/0/0/1
20	Briean Boddy-Calhoun	DB	5-9	193	1/21/93	25	3	Minnesota	Wilmington, Del.	W. (Jac.) - '16	12/5/0/0
21	Denzel Ward	DB	5-11	190	4/28/97	21	R	Ohio State	Macedonia, Ohio	D1b - '18	12/11/0/0
22	Jabrill Peppers	DB DB	5-11 5-11		10/4/95	23	2	Michigan	East Orange, N.J.	D1b - '17	12/12/0/0
23 24	Damarious Randall Nick Chubb	RB	5-11	196 227	8/29/92 12/27/95	26 22	4 R	Arizona State Georgia	Pensacola, Fla. Cedartown, Ga.	Tr. (G.B.) - '18 D2b - '18	11/11/0/1 12/5/0/0
25	Dontrell Hilliard	RB	5-11		2/26/95	23	R	Tulane	Baton Rouge, La.	FA - '18	7/0/0/0
26	Derrick Kindred	DB	5-10	210	12/15/93	24	3	Texas Christian	San Antonio, Texas	D4c - '16	12/2/0/0
27	Tavierre Thomas	DB	5-10	205	3/11/96	22	R	Ferris State	Detroit, Mich.	W. (Arz.) - '18	9/0/0/3
29	Duke Johnson Jr.	RB	5-9	210	9/23/93	25	4	Miami (Fla.)	Miami, Fla.	D3a - '15	12/2/0/0
31	Juston Burris	DB DB	6-0 6-0	212	8/4/93	25	3 5	North Carolina State Rice	Raleigh, N.C.	FA - '18	4/0/0/6*
33 35	Phillip Gaines Jermaine Whitehead	DB	6-0 5-11	193 195	4/4/91 3/12/93	27 25	3	Auburn	Concord, Mass. Greenwood, Miss.	W. (Buf.) - '18 W. (G.B.) - '18	10/6/0/2* 10/2/0/1*
38	T.J. Carrie	DB	6-0	204	7/28/90	28	5	Ohio	Antioch, Calif.	UFA (Oak.) - '18	12/4/0/0
47	Charley Hughlett	LS	6-4	248	5/16/90	28	4	Central Florida	Tampa, Fla.	FA - '14	12/0/0/0
50	Chris Smith	DL	6-1	266	2/11/92	26	5	Arkansas	Mount Ulla, N.C.	UFA (Cin.) - '18	12/2/0/0
51	Jamie Collins Sr.	LB	6-3	250	10/20/89	29	6	Southern Mississippi	McCall Creek, Miss.	Tr. (N.E.) - '16	12/12/0/0
52 53	Ray-Ray Armstrong Joe Schobert	LB LB	6-3 6-1	220 245	3/5/91	27 25	6 3	Miami (Fla.) Wisconsin	Sanford, Fla.	FA - '18 D4a - '16	11/1/0/0*
53 54	Tanner Vallejo	LB	6-1	245 230	11/6/93 12/16/94	25 23	2	Boise State	Waukesha, Wis. Penn Valley, Calif.	W. (Buf.) - '18	9/9/0/3 11/0/0/1
55	Genard Avery	LB	6-0	250	4/26/95	23	R	Memphis	Grenada, Miss.	D5 - '18	12/4/0/0
59	D'Juan Hines	LB	6-1	235	9/13/93	25	R	Houston	Houston, Texas	FA - '18	9/0/0/0
63	Austin Corbett	OL	6-4	306	9/5/95	23	R	Nevada	Sparks, Nev.	D2a - '18	9/1/0/3
64	JC Tretter	OL	6-4	307	2/12/91	27	6	Cornell	Akron, N.Y.	UFA (G.B.) - '17	12/12/0/0
65	Larry Ogunjobi	DL	6-3	305	6/3/94	24	2	Charlotte	Greensboro, N.C.	D3-'17	12/12/0/0
68 69	Kyle Kalis Desmond Harrison	OL OL	6-4 6-6	306 295	12/21/93 10/8/93	24 25	1 R	Michigan West Georgia	Lakewood, Ohio Houston, Texas	FA - '18 FA - '18	1/0/0/0 8/8/0/4
70	Kevin Zeitler	OL	6-4	315	3/8/90	28	7	Wisconsin	Waukesha, Wis.	UFA (Cin.) - '17	12/12/0/0
71	Earl Watford	OL	6-3	300	6/24/90	28	5	James Madison	Philadelphia, Pa.	FA - '18	9/0/1/2
74	Chris Hubbard	OL	6-4	295	4/23/91	27	5	UAB	Columbus, Ga.	UFA (Pit.) - '18	12/12/0/0
75	Joel Bitonio	OL	6-4	305	10/11/91	27	5	Nevada	Long Beach, Calif.	D2 - '14	12/12/0/0
78	Greg Robinson	OL	6-5	330	10/21/92	26	5	Auburn	Thibodaux, La.	FA - '18	12/4/0/0
80 81	Jarvis Landry Rashard Higgins	WR WR	5-11 6-1	196 198	11/28/92 10/7/94	26 24	5 3	Louisiana State Colorado State	Metairie, La. Dallas, Texas	Tr. (Mia.) - '18 D5c - '16	12/11/0/0 9/2/0/3
82	Orson Charles	TE	6-3	257	1/27/91	24	3	Georgia	Tampa, Fla.	FA - '18	12/2/0/0
85	David Njoku	TE	6-4	246	7/10/96	22	2	Miami (Fla.)	Cedar Grove, N.J.	D1c - '17	12/10/0/0
86	Pharaoh Brown	TE	6-6	258	5/4/94	24	1	Oregon	Lyndhurst, Ohio	FA - '18	0/0/0/5
87	Seth DeValve	TE	6-3	245	1/29/93	25	3	Princeton	Manchester, Conn.	D4d - '16	9/2/0/3
88	Darren Fells	TE	6-7	270	4/22/86	32	5	California-Irvine	Fullerton, Calif.	UFA (Det.) - '18	12/8/0/0
90 91	Emmanuel Ogbah Brian Price	DL DL	6-4 6-3	275 322	11/6/93 6/24/94	25 24	3 2	Oklahoma State Texas-San Antonio	Lagos, Nigeria Lafayette, Ind.	D2 - '16 FA - '18	10/10/0/2 9/1/0/1*
92	Chad Thomas	DL	6-5	278	10/12/95	23	R	Miami (Fla.)	Miami, Fla.	D3 - '18	4/0/3/5
93	Trevon Coley	DL	6-1	310	7/13/94	24	2	Florida Atlantic	Miami, Fla.	FA-'17	12/11/0/0
94	Carl Davis	DL	6-5	320	3/2/92	26	4	Iowa	Sterling Heights, Mich.	W. (Balt.) - '18	5/0/1/6
95	Myles Garrett	DL	6-4	272	12/29/95	22	2	Texas A&M	Arlington, Texas	D1a - '17	12/12/0/0
97	Anthony Zettel	DL	6-4	275	8/9/92	26	3	Penn State	Tawas City, Mich.	W. (Det.) - '18	11/0/0/1
Res	erve/Injured (8):										
	Rod Streater (neck, 10/16)	WR	6-2	195	2/9/88	30	6	Temple	Burlington, N.J.	FA - '18	3/0/0/1
15	Ricardo Louis (neck, 7/26)	WR	6-2	215	3/23/94	24	3	Auburn	Miami, Fla.	D4b - '16	0/0/0/0
24	Howard Wilson (knee, 6/13)	DB	6-1	184	10/30/95	23	1	Houston	DeSoto, Texas	D4 - '17	0/0/0/0
28	E.J. Gaines (concussion, 11/7)	DB	5-10	191	2/23/92	26	5	Missouri	Independence, Mo.	UFA (Buf.) - '18	6/2/0/3
39	^Terrance Mitchell (wrist, 10/2)	DB	5-11	191	5/17/92	26	5	Oregon	Sacramento, Calif.	UFA (K.C.) - '18	4/4/0/0
58	Christian Kirksey (hamstring, 11/7)	LB	6-2	235	8/31/92	26	5	lowa Texas Tech	St. Louis, Mo.	D3a - '14	7/7/0/2
84 91	Derrick Willies (collarbone, 10/13) Lenny Jones (concussion, 8/31)	WR DL	6-4 6-2	207 256	10/17/94 8/8/91	24 27	R 1	Nevada	San Bernadino, Calif. Oakland, Calif.	FA - '18 FA - '18	5/0/0/0 0/0/0/0
				200	0/0/01						0, 0, 0, 0
Prac	ctice Squad (10):										
16	Blake Jackson	WR	5-10		3/7/94	24	1	Mary Hardin-Baylor	Houston, Texas	FA - '18	0/0/0/0
34	Robert Jackson	DB	6-2	207	12/8/93	25	R	UNLV	Fort Myers, Fla.	FA - '18	0/0/0/0
40 41	Tigie Sankoh#	DB	5-11 6-0	214 196	11/4/97 11/7/93	21 25	R 2	Greenwich Oklahoma State	London, England	FA - '18 FA - '18	0/0/0/0 3/1/0/3*
41 42	Lenzy Pipkins Devante Mays	DB RB	6-0 5-11		11/7/93 5/26/94	25 24	2	Utah State	Arlington, Texas Livingston, Texas	FA - '18 FA - '18	3/1/0/3* 0/0/0/0
42 56	Xavier Woodson-Luster	LB	6-1	220	3/20/94 8/6/95	24	2	Arkansas State	Eufaula, Ala.	FA - 18	1/0/0/0
60	Brad Seaton	OL	6-9	330	11/23/93	25	1	Villanova	Bronx, N.Y.	FA - '18	0/0/0/0
62	Jason Eldrenkamp	OL	6-5	305	3/4/94	24	1	Washington	Medina, Wash.	FA - '18	0/0/0/0
96	Daniel Ekuale	DL	6-3	300	1/13/94	24	R	Washington State	Pago Pago, American Samoa	FA - '18	0/0/0/0
99	Devaroe Lawrence	DL	6-2	295	10/13/92	26	1	Auburn	Greenville, S.C.	FA - '18	1/0/0/3

\*Armstrong appeared in 6 games with 1 start with the Giants, Burris appeared in 4 games and was inactive for 3 games with the Jets, P. Gaines appeared in seven games and was inactive for two games with Buffalo, Pipkins appeared in two games and was inactive for two games with Detroit and played one game and was inactive one game with Indianapolis, Price appeared in 1 game and was inactive for 1 game with the Raiders, Whitehead appeared in seven games and was inactive for one game with the Packers.

^Designated to return from injured reserve

# Member of NFL's International Player Development program and does not count against roster limit.

Head Coach: Assistants: Gregg Williams Freddie Kitchens (offensive coordinator); Amos Jones (special teams coordinator); Brian Braswell (offensive quality control); Josh Christovich (strength and conditioning assistant); Ken Delgado (assistant defensive line); Monty Gibson (strength and conditioning assistant); Adam Henry (wide receivers); Mark Hutson (assistant offensive line); Larry Jackson (head of strength and conditioning); Dale Jones (strength and conditioning assistant); Scott Kaniecki (defensive quality control); Jerod Kruse (assistant defensive backs); Ryan Lindley (running backs); Evan Marcus (strength & control/assistant wide receivers); Greg Seamon (tight ends); Sam Shade (assistant special teams); Ciyde Simmons (defensive line); DeWayne Walker (defensive backs); Blake Williams (linebackers); Bob Wylie (offensive line); Ken Zampese (quarterbacks).



## **ROSTER BY POSITION AS OF 12/4**

	QUA	RTERBACKS (3)	POS	HT	WT	DOB	AGE	EXP	COLLEGE	HOMETOWN	HOW ACQ
	6	Mayfield, Baker	QB	6-1	215	4/14/95	23	R	Oklahoma	Austin, Texas	D1a - '18
	9	Stanton, Drew	QB	6-3	226	5/7/84	34	12	Michigan State	Farmington Hills, Mich.	UFA (Arz.) - '18
	5	Taylor, Tyrod	QB	6-1	217	8/3/89	29	8	Virginia Tech	Hampton, Va.	Tr. (Buf.) - '18
			•			-, -,			0		
	DUN	INING BACKS (3)									
	24	Chubb, Nick	RB	5-11	227	12/27/95	22	R	Georgia	Cedartown, Ga.	D2b - '18
		,	RB	5-11	202		22	R	-		FA - '18
	25 29	Hilliard, Dontrell Johnson Jr., Duke	RB	5-11	202	2/26/95 9/23/93	23 25	к 4	Tulane Miami (Fla.)	Baton Rouge, La. Miami, Fla.	D3a - '15
	29	Johnson Jr., Duke	RD	0-9	210	9/23/93	20	4	Wildilli (Fid.)	Wildfill, Fla.	D3d- 15
		E RECEIVERS (8)									
	11	Callaway, Antonio	WR	5-11	200	1/9/97	21	R	Florida	Miami, Fla.	D4 - '18
	81	Higgins, Rashard	WR	6-1	198	10/7/94	24	3	Colorado State	Dallas, Texas	D5c - '16
	80	Landry, Jarvis	WR	5-11	196	11/28/92	26	5	Louisiana State	Metairie, La.	Tr. (Mia.) - '18
*	15	Louis, Ricardo	WR	6-2	215	3/23/94	24	3	Auburn	Miami, Fla.	D4b - '16
	19	Perriman, Breshad	WR	6-2	211	9/10/93	25	4	UCF	Lithonia, Ga.	FA - '18
	18	Ratley, Damion	WR	6-2	200	4/16/95	23	R	Texas A&M	Yoakum, Texas	D6a - '18
*	13	Streater, Rod	WR	6-2	195	2/9/88	30	6	Temple	Burlington, N.J.	FA - '18
*	84	Willies, Derrick	WR	6-4	207	10/17/94	24	R	Texas Tech	San Bernadino, Calif.	FA - '18
		IT ENDS (5)									
	86	Brown, Pharaoh	TE	6-6	258	5/4/94	24	1	Oregon	Lyndhurst, Ohio	FA - '18
	82	Charles, Orson	TE	6-3	257	1/27/91	27	3	Georgia	Tampa, Fla.	FA - '18
	87	DeValve, Seth	TE	6-3	245	1/29/93	25	3	Princeton	Manchester, Conn.	D4d - '16
	88	Fells, Darren	TE	6-7	270	4/22/86	32	5	California-Irvine	Fullerton, Calif.	UFA (Det.) - '18
	85	Njoku, David	TE	6-4	246	7/10/96	22	2	Miami (Fla.)	Cedar Grove, N.J.	D1c - '17
	OFF	ENSIVE LINEMEN (9)									
	75	Bitonio, Joel	OL	6-4	305	10/11/91	27	5	Nevada	Long Beach, Calif.	D2 - '14
	63	Corbett, Austin	OL	6-4	306	9/5/95	23	R	Nevada	Sparks, Nev.	D2a - '18
	69	Harrison, Desmond	OL	6-6	295	10/8/93	25	R	West Georgia	Houston, Texas	FA - '18
	74	Hubbard, Chris	OL	6-4	295	4/23/91	27	5	UAB	Columbus, Ga.	UFA (Pit.) - '18
	68	Kalis, Kyle	OL	6-4	306	12/21/93	24	1	Michigan	Lakewood, Ohio	FA - '18
	78	Robinson, Greg	OL	6-5	330	10/21/92	26	5	Auburn	Thibodaux, La.	FA - '18
	64	Tretter, JC	OL	6-4	307	2/12/91	27	6	Cornell	Akron, N.Y.	UFA (G.B.) - '17
	71	Watford, Earl	OL	6-3	300	6/24/90	28	5	James Madison	Philadelphia, Pa.	FA - '18
	70	Zeitler, Kevin	OL	6-4	315	3/8/90	28	7	Wisconsin	Waukesha, Wis.	UFA (Cin.) - '17
			01	04	010	0/0/00	20	•	Wisconsin	marcona, mo.	
	DEE	ENSIVE LINEMEN (10)									
	94	Davis, Carl	DL	6-5	320	3/2/92	26	4	lowa	Sterling Heights, Mich.	W. (Balt.) - '18
	93	Coley, Trevon	DL	6-1	310	7/13/94	20	2	Florida Atlantic	Miami, Fla.	FA - '17
	93 95	Garrett, Myles	DL	6-4	272		24	2	Texas A&M	Arlington, Texas	D1a - '17
*	91	Jones, Lenny	DL	6-2	256	12/29/95 8/8/91	22	1	Nevada	Oakland, Calif.	FA - '18
		· ·	DL	6-4	250		25	3	Oklahoma State	Lagos, Nigeria	D2 - '16
	90 65	Ogbah, Emmanuel Ogunjobi, Larry	DL	6-3	305	11/6/93 6/3/94	25 24	2	Charlotte	Greensboro, N.C.	D2 - 10 D3 - '17
	65 91	Price, Brian	DL	6-3	305	6/24/94	24 24	2	Texas-San Antonio	Lafayette, Ind.	FA - '18
	50		DL	6-1	266		24	5	Arkansas	•	
	92	Smith, Chris Thomas, Chad	DL	6-5	200	2/11/92 10/12/95	20	R	Miami (Fla.)	Mount Ulla, N.C. Miami, Fla.	UFA (Cin.) - '18 D3 - '18
	92 97		DL	6-4	278	8/9/92	23 26	л 3	Penn State		W. (Det.) - '18
	91	Zettel, Anthony	DL	0-4	215	6/9/92	20	3	Felli State	Tawas City, Mich.	W. (Det.) - 10
		EBACKERS (7)									
	52	Armstrong, Ray-Ray	LB	6-3	220	3/5/91	27	6	Miami (Fla.)	Sanford, Fla.	FA - '18
	55	Avery, Genard	LB	6-0	250	4/26/95	23	R	Memphis	Grenada, Miss.	D5 - '18
	51	Collins Sr., Jamie	LB	6-3	250	10/20/89	29	6	Southern Mississippi	McCall Creek, Miss.	Tr. (N.E.) - '16
	59	Hines, D'Juan	LB	6-1	235	9/13/93	25	R	Houston	Houston, Texas	FA - '18
,	58	Kirksey, Christian	LB	6-2	235	8/31/92	26	5	lowa	St. Louis, Mo.	D3a - '14
	53	Schobert, Joe	LB	6-1	245	11/6/93	25	3	Wisconsin	Waukesha, Wis.	D4a - '16
	54	Vallejo, Tanner	LB	6-1	230	12/16/94	23	2	Boise State	Penn Valley, Calif.	W. (Buf.) - '18
	DEF	ENSIVE BACKS (13)									
	20	Boddy-Calhoun, Briean	DB	5-9	193	1/21/93	25	3	Minnesota	Wilmington, Del.	W. (Jac.) - '16
	31	Burris, Juston	DB	6-0	212	8/4/93	25	3	North Carolina State	Raleigh, N.C.	FA - '18
	38	Carrie, T.J.	DB	6-0	204	7/28/90	28	5	Ohio	Antioch, Calif.	UFA (Oak.) - '18
,	28	Gaines, E.J.	DB	5-10	191	2/23/92	26	5	Missouri	Independence, Mo.	UFA (Buf.) - '18
	33	Gaines, Phillip	DB	6-0	193	4/4/91	27	5	Rice	Concord, Mass.	W. (Buf.) - '18
	26	Kindred, Derrick	DB	5-10	210	12/15/93	24	3	Texas Christian	San Antonio, Texas	D4c - '16
,	00	Mitchell, Terrance	DB	5-11	191	5/17/92	26	5	Oregon	Sacramento, Calif.	UFA (K.C.) - '18
	22	Peppers, Jabrill	DB	5-11	213	10/4/95	23	2	Michigan	East Orange, N.J.	D1b - '17
	27	Thomas, Tavierre	DB	5-10	205	3/11/96	22	R	Ferris State	Detroit, Mich.	W. (Arz.) - '18
	23	Randall, Damarious	DB	5-11	196	8/29/92	26	4	Arizona State	Pensacola, Fla.	Tr. (G.B.) - '18
	21	Ward, Denzel	DB	5-11	190	4/28/97	21	R	Ohio State	Macedonia, Ohio	D1b - '18
	35	Whitehead, Jermaine	DB	5-11	195	3/12/93	25	3	Auburn	Greenwood, Miss.	W. (G.B.) - '18
4	24	Wilson, Howard	DB	6-1	184	10/30/95	23	1	Houston	DeSoto, Texas	D4 - '17
	SPE	CIALISTS (3)									
	4	Colquitt, Britton	Р	6-3	210	3/20/85	33	9	Tennessee	Knoxville, Tenn.	FA - '16
	17	Joseph, Greg	к	6-0	208	8/4/94	24	R	Florida Atlantic	Johannesburg South Africa	FA - '18
	47	Hughlett, Charley	LS	6-4	248	5/16/90	28	4	Central Florida	Tampa, Fla.	FA - '14

\* Denotes player on a reserve list

Carolina Panthers vs. Cleveland Browns | Regular Season Week 14, Game 13



## ROSTER BY EXPERIENCE AS OF 12/4

12th Year (1)	<u>NO</u> 9	<u>NAME</u> Stanton, Drew	POS QB	<u>НТ</u> 6-3	<u>WT</u> 226	<u>DOB</u> 5/7/84	<u>АGE</u> 34	<u>ЕХР</u> 12	COLLEGE Michigan State	HOMETOWN Farmington Hills, Mich.	<u>HOW ACQ</u> UFA (Arz.) - '18
9th Year (1)	4	Colquitt, Britton	Ρ	6-3	210	3/20/85	33	9	Tennessee	Knoxville, Tenn.	FA - '16
8th Year (1)	5	Taylor, Tyrod	QB	6-1	217	8/3/89	29	8	Virginia Tech	Hampton, Va.	Tr. (Buf.) - '18
7th Year (1)	70	Zeitler, Kevin	OL	6-4	315	3/8/90	28	7	Wisconsin	Waukesha, Wis.	UFA (Cin.) - '17
6th Year (4)	52	Armstrong, Ray-Ray	LB	6-3	220	3/5/91	27	6	Miami (Fla.)	Sanford, Fla.	FA - '18
	51	Collins Sr., Jamie	LB	6-3	250	10/20/89	29	6	Southern Mississippi	McCall Creek, Miss.	Tr. (N.E.) - '16
	* 13	Streater, Rod	WR	6-2	195	2/9/88	30	6	Temple	Burlington, N.J.	FA - '18
	64	Tretter, JC	OL	6-4	307	2/12/91	27	6	Cornell	Akron, N.Y.	UFA (G.B.) - '17
5th Year (12)	75 38	Bitonio, Joel Carrie, T.J.	OL DB	6-4 6-0	305 204	10/11/91	27	5 5	Nevada Ohio	Long Beach, Calif. Antioch, Calif.	D2 - '14
		Fells, Darren	TE	6-7	204	7/28/90 4/22/86	28 32	5	California-Irvine	Fullerton, Calif.	UFA (Oak.) - '18 UFA (Det.) - '18
	* 28	Gaines, E.J.	DB	5-10	191	2/23/92	26	5	Missouri	Independence, Mo.	UFA (Buf.) - '18
	33	Gaines, Phillip	DB	6-0	193	4/4/91	27	5	Rice	Concord, Mass.	W. (Buf.) - '18
	74	Hubbard, Chris	OL	6-4	295	4/23/91	27	5	UAB	Columbus, Ga.	UFA (Pit.) - '18
	* 58	Kirksey, Christian	LB	6-2	235	8/31/92	26	5	Iowa	St. Louis, Mo.	D3a - '14
	80	Landry, Jarvis	WR	5-11	196	11/28/92	26	5	Louisiana State	Metairie, La.	Tr. (Mia.) - '18
	* 39	Mitchell, Terrance	DB	5-11	191	5/17/92	26	5	Oregon	Sacramento, Calif.	UFA (K.C.) - '18
	78	Robinson, Greg	OL	6-5	330	10/21/92	26	5	Auburn	Thibodaux, La.	FA - '18
	50	Smith, Chris	DL	6-1	266	2/11/92	26	5	Arkansas	Mount Ulla, N.C.	UFA (Cin.) - '18
	71	Watford, Earl	OL	6-3	300	6/24/90	28	5	James Madison	Philadelphia, Pa.	FA - '18
4th Year (5)	94	Davis, Carl	DL	6-5	320	3/2/92	26	4	lowa	Sterling Heights, Mich.	W. (Balt.) - '18
	47	Hughlett, Charley	LS	6-4	248	5/16/90	28	4	Central Florida	Tampa, Fla.	FA - '14
	29	Johnson Jr., Duke	RB	5-9	210	9/23/93	25	4	Miami (Fla.)	Miami, Fla.	D3a - '15
	19	Perriman, Breshad	WR	6-2	211	9/10/93	25	4	UCF	Lithonia, Ga.	FA - '18
	23	Randall, Damarious	DB	5-11	196	8/29/92	26	4	Arizona State	Pensacola, Fla.	Tr. (G.B.) - '18
3rd Year (11)	20	Boddy-Calhoun, Briean	DB DB	5-9	193 212	1/21/93	25	3	Minnesota	Wilmington, Del.	W. (Jac.) - '16
	31 82	Burris, Juston Charles, Orson	TE	6-0 6-3	212 257	8/4/93	25 27	3 3	North Carolina State Georgia	Raleigh, N.C. Tampa, Fla.	FA - '18 FA - '18
	87	DeValve, Seth	TE	6-3	245	1/27/91 1/29/93	25	3	Princeton	Manchester, Conn.	D4d - '16
	81	Higgins, Rashard	WR	6-1	198	10/7/94	24	3	Colorado State	Dallas, Texas	D5c - '16
	26	Kindred, Derrick	DB	5-10	210	12/15/93	24	3	Texas Christian	San Antonio, Texas	D4c - '16
	* 15	Louis, Ricardo	WR	6-2	215	3/23/94	24	3	Auburn	Miami, Fla.	D4b - '16
	90	Ogbah, Emmanuel	DL	6-4	275	11/6/93	25	3	Oklahoma State	Lagos, Nigeria	D2 - '16
	53	Schobert, Joe	LB	6-1	245	11/6/93	25	3	Wisconsin	Waukesha, Wis.	D4a - '16
	35	Whitehead, Jermaine	DB	5-11	195	3/12/93	25	3	Auburn	Greenwood, Miss.	W. (G.B.) - '18
	97	Zettel, Anthony	DL	6-4	275	8/9/92	26	3	Penn State	Tawas City, Mich.	W. (Det.) - '18
2nd Year (7)	93	Coley, Trevon	DL	6-1	310	7/13/94	24	2	Florida Atlantic	Miami, Fla.	FA - '17
	95	Garrett, Myles	DL	6-4	272	12/29/95	22	2	Texas A&M	Arlington, Texas	D1a - '17
	85	Njoku, David	TE	6-4	246	7/10/96	22	2	Miami (Fla.)	Cedar Grove, N.J.	D1c - '17
	65 22	Ogunjobi, Larry	DL DB	6-3 5-11	305 213	6/3/94	24 23	2 2	Charlotte	Greensboro, N.C.	D3 - '17 D1b - '17
	22 91	Peppers, Jabrill Price, Brian	DL	6-3	322	10/4/95 6/24/94	23 24	2	Michigan Texas-San Antonio	East Orange, N.J. Lafayette, Ind.	FA - '18
	54	Vallejo, Tanner	LB	6-1	230	12/16/94	23	2	Boise State	Penn Valley, Calif.	W. (Buf.) - '18
1st Year (4)	86	Brown, Pharaoh	TE	6-6	258	5/4/94	24	1	Oregon	Lyndhurst, Ohio	FA - '18
	* 91	Jones, Lenny	DL	6-2	256	8/8/91	27	1	Nevada	Oakland, Calif.	FA - '18
	68	Kalis, Kyle	OL	6-4	306	12/21/93	24	1	Michigan	Lakewood, Ohio	FA - '18
	* 24	Wilson, Howard	DB	6-1	184	10/30/95	23	1	Houston	DeSoto, Texas	D4 - '17
Rookie (14)	55	Avery, Genard	LB	6-0	250	4/26/95	23	R	Memphis	Grenada, Miss.	D5 - '18
	11	Callaway, Antonio	WR	5-11	200	1/9/97	21	R	Florida	Miami, Fla.	D4 - '18
	24	Chubb, Nick	RB	5-11	227	12/27/95	22	R	Georgia	Cedartown, Ga.	D2b - '18
	63	Corbett, Austin	OL	6-4	306	9/5/95	23	R	Nevada	Sparks, Nev.	D2a - '18
	69 05	Harrison, Desmond	OL DD	6-6	295	10/8/93	25	R	West Georgia	Houston, Texas	FA - '18
	25	Hilliard, Dontrell	RB	5-11		2/26/95	23	R	Tulane	Baton Rouge, La.	FA - '18
	59 17	Hines, D'Juan Joseph, Greg	LB K	6-1 6-0	235 208	9/13/93 8/4/94	25 24	R R	Houston Florida Atlantic	Houston, Texas Johannesburg South Africa	FA - '18 FA - '18
	6	Mayfield, Baker	n QB	6-0 6-1	208 215	8/4/94 4/14/95	24 23	R	Oklahoma	Austin, Texas	D1a - '18
	18	Ratley, Damion	WR	6-2	200	4/16/95	23	R	Texas A&M	Yoakum, Texas	D6a - '18
	92	Thomas, Chad	DL	6-5	278	10/12/95	23	R	Miami (Fla.)	Miami, Fla.	D3 - '18
	27	Thomas, Tavierre	DB	5-10	205	3/11/96	22	R	Ferris State	Detroit, Mich.	W. (Arz.) - '18
	21	Ward, Denzel	DB	5-11	190	4/28/97	21	R	Ohio State	Macedonia, Ohio	D1b - '18
	* 84	Wald, Delizer				/ -/ -					

Carolina Panthers vs.	Cleveland Browns	I Regular Seasor	1 Week 14 Game 13

	Hunseleded Pre-
Roster Size: 61	Tab David Mel.
	Oth Decad Diels
	Roster Size: 61

Ð

Roster Size: 61	Agent	Chad Thomas (3) Antonio Callaway (4) Genard Avery (5) Damion Ratley (6a) [T.1. Carrie (0ak) [Dontrell Hilliard [Ray-Ray-Armstrong] Jarvis Landry (Mia.)	Desmond Harrison Pharoah Brown	Kyles Kalis Juston Burris Tyrod Taylor (Buf.)	Chris Hubbard (Pit.) *Derrick Willies Orson Charles Tanner Vallejo (Buf.)	(.C.) D'Juan Hines	Chris Smith Cin.) Greg Joseph Anthony Zettel (Det.)	Drew Stanton (Arz.) *Lenny Jones	Breshad Perriman	Brian Price	Greg Robinson	Denzel Rice	*Rod Streater	Larry Ogunjobi (3) #Howard Wilson (4) JC Tretter (G.B.) Trevon Coley Trevon Coley	Kevin Zeitler (Cir.)		Emmanuel Ogbah (2)   Joe Schobert (4a) Rashard Higgins (5c)   Briean Boddy-Calhoun (Jac.)   Briean (Jac.	*Ricardo Louis (4b)	Derrick Mindred (4c)	Seth DeVale (4d)	Duke Johnson Jr. (3a)	Joel Bitonio (2) *Christian Kirksey (3a)
-			ubb (2b)											Larry Ogunjobi			uel Ogbah (2)				Duke Johnson	
-	YEAR 1st Round Pick 2nd R	2018 Baker Mayfield (1a) Austin Corbett (2a)	Denzel Ward (1b) Nick Chu											2017 Myles Garrett (1a)	Jabrill Peppers (1b)	David Njoku (1c)	2016 Emmanu				2015	2014 Joel Bito

\* Denotes player on a reserve list

Roster breakdown: 22 draft picks (5 first round picks. 4 2nd round picks, 4 3nd round picks, 6 4th round picks, 2 5th round picks, 1 6th round picks, 0 7th round picks). 28 free agents (9 unrestricted free agents, 4 undrafted free agents, 15 street free agents). 4 via trade. 7 via waivers.



## OFFENSE

- WR80 Jarvis Landry81LT78 Greg Robinson69LG75 Joel Bitonio63
- C 64 JC Tretter RG 70 Kevin Zeitler
- RT 74 Chris Hubbard
- TE 85 David Njoku
- WR <u>11</u> Antonio Callaway
- QB <u>6</u> Baker Mayfield
- RB <u>24</u> Nick Chubb
- TE 88 Darren Fells

- 81 Rashard Higgins 69 Desmond Harrison
- 63 Austin Corbett
- 68 Kyle Kalis
- 71 Earl Watford
- 87 Seth DeValve
- 19 Breshad Perriman
- 5 Tyrod Taylor
- 29 Duke Johnson Jr.
- 82 Orson Charles
- 86 Pharaoh Brown 18 Damion Ratley
- 9 Drew Stanton
- 25 Dontrell Hilliard

## DEFENSE

DE	95 Myles Garrett	50 Chris Smith	
DT	65 Larry Ogunjobi	94 Carl Davis	
DT	93 Trevon Coley	91 Brian Price	
DE	90 Emmanuel Ogbah	97 Anthony Zettel	92 Chad Thomas
WILL	55 Genard Avery	54 Tanner Vallejo	
MIKE	53 Joe Schobert	52 Ray-Ray Armstrong	
SAM	51 Jamie Collins Sr.	59 D'Juan Hines	
СВ	33 Phillip Gaines	[21 Denzel Ward]	
СВ	38 T.J. Carrie	27 Tavierre Thomas	31 Juston Burris
S	23 Damarious Randall	20 Briean Boddy-Calhoun	35 Jermaine Whitehead
S	22 Jabrill Peppers	26 Derrick Kindred	

# SPECIAL TEAMS

- P 4 Britton Colquitt
- K <u>17 Greg Joseph</u>
- H 4 Britton Colquitt

PR

LS

KR 22 Jabrill Peppers

22 Jabrill Peppers

47 Charley Hughlett

- 25 Dontrell Hilliard
- 11 Antonio Callaway

# Rookies are underlined

Injured players are in [brackets] at the end

## PRONUNCIATION GUIDE

GENARD Avery	juh-NARD
Joel BITONIO	buh-TONE-ee-oh
BRIEAN BODDY-Calhoun	BREE-in BOD-ee
TREVON Coley	truh-VON
Seth DeVALVE	duh-VALVE
D'JUAN Hines	duh-wan
Charley HUGHLETT	HEW-lit
Kyle KALIS	KAY-lis
David NJOKU	nuh-JOE-koo
Emmanuel OGBAH	AWG-buh
Larry OGUNJOBI	OH-gun-JOE-bee
JABRILL Peppers	juh-BRILL

BRESHAD Perriman	brah-SHOD
DAMARIOUS Randall	duh-MAIR-ee-us
Joe SCHOBERT	SHOW-bert
TAVIERRE Thomas	TAV-ee-air
Tanner VALLEJO	vuh-LAY-ho
Kevin ZEITLER	ZITE-ler
AMOS Jones (coach)	AY-mus
Jerod KRUSE (coach)	CREW-see
Ken ZAMPESE (coach)	zam-PEE-see



Jan. 1	Signed WR C.J. Board to the reserve/futures list. Signed LB Austin Calitro to the reserve/futures list. Signed DB Trevon Hartfield to the reserve/futures list.	Ma
	Signed WR Bug Howard to the reserve/futures list. Signed RB Josh Rounds to the reserve/futures list. Signed OL Victor Salako to the reserve/futures list.	Ma
	Signed DB B.W. Webb to the reserve/futures list. Signed WR Kasen Williams to the reserve/futures list.	Арі
Jan. 9	Signed DL Collin Bevins to the reserve/futures list.	Арі
Jan. 11	Signed DL Ricky Ali'ifua to the reserve/futures list. Signed LB Max Bullough to the reserve/futures list. Signed OL Joseph Cheek to the reserve/futures list. Signed DL Jeremy Faulk to the reserve/futures list. Signed RB Kelvin Taylor to the reserve/futures list. Signed DB Corey White to the reserve/futures list.	
Jan. 15	Signed TE Gavin Escobar to the reserve/futures list.	Арі
Jan. 31	Signed TE Devon Cajuste. Signed DB Denzel Rice. Signed OL Christian Schneider.	Арі
Feb. 26	Claimed WR Larry Pinkard via waivers from Jacksonville.	Арі
March 14	Placed OL Joe Thomas on reserve/retired. Traded 2018 fourth-round pick and 2019 seventh-round pick to Miami in exchange for WR Jarvis Landry. Traded 2018 third-round pick to Buffalo in exchange for QB Tyrod	Арі Арі
	Taylor. Traded QB DeShone Kizer, 2018 fourth-round pick and 2018 fifth- round pick to Green Bay in exchange for DB Damarious Randall, 2018 fourth-round pick and 2018 fifth-round pick. Traded DL Danny Shelton and 2018 fifth-round pick to New England in exchange for 2019 third-round pick.	Арі
March 15	Traded DB Jason McCourty and 2018 seventh-round pick to New England in exchange for 2018 sixth-round pick. Signed unrestricted free agent DB T.J. Carrie. Signed unrestricted free agent TE Darren Fells. Signed unrestricted free agent OL Chris Hubbard. Signed unrestricted free agent RB Carlos Hyde. Signed unrestricted free agent DB Terrance Mitchell. Signed unrestricted free agent DL Chris Smith.	Арі
	Signed unrestricted free agent OL Donald Stephenson. Waived DL Ricky Ali'ifua. Waived OL Zach Banner. Waived DL Collin Bevins.	Арі
	Waived LB Jeremy Cash. Waived OL Joseph Cheek. Waived WR Sammie Coates.	Ма
	Waived WR Sammle Coates. Waived DB Trevon Hartfield. Waived RB Josh Rounds. Terminated the contract of DB B.W. Webb.	Ma

- March 28 Traded QB Cody Kessler to Jacksonville in exchange for 2019 conditional seventh-round pick.
- March 30 Signed unrestricted free agent WR Jeff Janis. Signed unrestricted free agent QB Drew Stanton.
- April 6 Traded QB Kevin Hogan and a 2018 sixth-round draft pick to Washington in exchange for 2018 sixth-round pick.
- April 12 Terminated the contract of TE Gavin Escobar. Waived LB Max Bullough. Waived WR Bug Howard. Waived TE Matt Lengel. Waived WR Larry Pinkard. Waived DB C.J. Smith. Waived RB Kelvin Taylor.
- April 13 Signed WR Jarvis Landry to five-year contract extension.
- April 16 Signed WR Josh Gordon as exclusive rights free agent. Signed WR Matt Hazel as exclusive rights free agent. Signed OL Austin Reiter as exclusive rights free agent. Signed FB Danny Vitale as exclusive rights free agent.
- April 19 Signed DL Jamie Meder as restricted free agent.
- April 20 Terminated the contract of DB Corey White. Waived DB Reggie Porter.
- April 26 Drafted QB Baker Mayfield 1st overall. Drafted DB Denzel Ward 4th overall.
- April 27 Drafted OL Austin Corbett 33rd overall. Drafted RB Nick Chubb 35th overall. Traded second round (64th) pick to Indianapolis for Colts' third (67th overall) and sixth (178th) round picks. Drafted DL Chad Thomas 67th overall.
- April 28Traded fourth (114th) and sixth (178th) round picks to New<br/>England for Patriots' fourth round (105th) pick.<br/>Drafted WR Antonio Callaway 105th overall.<br/>Drafted LB Genard Avery 150th overall.<br/>Drafted WR Damion Ratley 175th overall.<br/>Drafted DB Simeon Thomas 188th overall.
- April 30 Signed QB Joel Stave. Waived WR Matt Hazel. Waived DB Kai Nacua. Waived WR Kasen Williams.
- May 2 Claimed DL Jermaine Grace via waivers from Indianapolis.
- May 3 Waived LB Dominique Alexander. Waived RB Darius Jackson.

- March 23 Signed unrestricted free agent DB E.J. Gaines.
- March 25 Re-signed LB Tank Carder.



9	П	7	R	T	R	Δ	NC	A	CI	ΤT	П	NS	
	_	- 1	-						<u> </u>		-		

May 4	Signed WR Evan Berry as undrafted free agent. Signed DB Elijah Campbell as undrafted free agent.	July 6	Placed OL Donald Stephenson on reserve/retired.
	Signed P Michael Carrizosa as undrafted free agent. Signed OL Christian Dilauro as undrafted free agent.	July 24	Signed QB Baker Mayfield.
	Signed DL Daniel Ekuale as undrafted free agent. Signed DB Micah Hannemann as undrafted free agent.	July 25	Signed DB Denzel Ward.
	Signed OL Desmond Harrison as undrafted free agent. Signed RB Dontrell Hilliard as undrafted free agent.	July 26	Placed OL Desmond Harrison on active/physically unable to perform.
	Signed OL Fred Lauina as undrafted free agent. Signed DB Montrel Meander as undrafted free agent.		Placed DL Chad Thomas on active/physically unable to perform. Placed DB Jabrill Peppers on active/non-football injury/illness.
	Signed WR Da'Mari Scott as undrafted free agent.		Placed DL Trenton Thompson on active/non-football injury/illness.
	Signed DL Trenton Thompson as undrafted free agent. Signed WR Derrick Willies as undrafted free agent.		Placed WR Josh Gordon on reserve/did not report. Placed FB Marquez Williams on reserve/did not report.
	Waived TE Randall Telfer.		Placed WR Ricardo Louis on reserve/injured.
May 6	Signed OL Austin Corbett. Signed WR Damion Ratley.	July 27	Signed DL Zaycoven Henderson. Signed WR Blake Jackson.
	Signed DB Simeon Thomas.		
	Signed TE Julian Allen.	July 30	Signed DB Christian Boutte.
	Signed DB Lenny Jones.		Signed OL Kevin Bowen.
May 7	Claimed P Justin Vogel via waivers from Green Bay.		Signed TE Orson Charles.
May 7	Waived QB Joel Stave.		Signed DB Jeremiah McKinnon. Waived OL Victor Salako.
			Waived DL Trenton Thompson.
May 14	Signed QB Brogan Roback.		·
	Signed DB Tigie Sankoh.	Aug. 6	Traded WR Corey Coleman to Buffalo for an undisclosed future
	Signed LB Genard Avery.		draft pick.
May 16	Claimed OL Anthony Fabiano via waivers from Indianapolis. Claimed OL Avery Gennesy via waivers from Jacksonville.	Aug. 15	Signed DL Blaine Woodson.
	Waived P Michael Carrizosa.	Aug. 17	Waived FB Marquez Williams on reserve/did not report.
	Waived OL Christian Schneider.		
M 10		Aug. 18	Placed WR Josh Gordon on active/non-football injury.
May 18	Claimed DL Marcell Frazier via waivers from Seattle. Waived LB Austin Calitro.		Signed TE Stephen Baggett.
			Waived/injured TE Julian Allen. Waived DB Michah Hannemann.
May 19	Traded DB Jamar Taylor to Arizona for the Cardinals' 2020 sixth		
5	round pick.	Aug. 25	Moved WR Josh Gordon to the active list.
May 22	Signed LB DeMarquis Gates.	Aug. 28	Signed OL Earl Watford.
	Signed DL Chad Thomas.		Waived WR Evan Berry.
	Signed WR Antonio Callaway.		Waived OL Kevin Bowen.
June 4	Signed RB Nick Chubb.		Waived DL Marcell Frazier. Waived OL Geoff Gray. Waived K Ross Martin.
June 5	Signed LB Mychal Kendricks.		Released TE Julian Allen from injured reserve.
	Terminated the contract of LB Tank Carder.		·····
June 8	Signed RB Duke Johnson Jr. to three-year contract extension.		
June 13	Claimed LB Brady Sheldon via waivers from Oakland. Placed DB Howard Wilson on injured reserve.		
June 14	Signed K Ross Martin. Waived LB DeMarquis Gates.		
June 19	Signed OL Greg Robinson. Waived OL Rod Johnson.		



Aug. 31	Terminated the contract of WR Jeff Janis. Waived TE Stephen Baggett. Waived DB Christian Boutte. Waived DB Elijah Campbell. Waived OL Anthony Fabiano. Waived OL Jeremy Faulk. Waived OL Avery Gennesy. Waived OL Fred Lauina. Waived QB Brogan Roback. Waived DB Derron Smith. Waived DL Blaine Woodson. Waived DL Blaine Woodson. Waived/injured WR C.J. Board. Waived/injured LB Justin Currie. Waived/injured DL Lenny Jones. Traded OL Shon Coleman to San Francisco for 49ers 2019 seventh round pick.
Sept. 1	Waived LB B.J. Bello. Waived DL Caleb Brantley.

Waived TE Devon Cajuste. Waived RB Matthew Dayes. Waived OL Christian DiLauro. Waived OL Spencer Drango. Waived DL Daniel Ekuale. Waived RB Dontrell Hilliard. Waived DL Zaycoven Henderson. Waived WR Blake Jackson. Waived DB Mike Jordan. Waived DB Montrel Meander. Waived DL Nate Orchard. Waived DB Tigie Sankoh. Waived WR Da'Mari Scott. Waived LB Brady Sheldon. Waived DB Simeon Thomas. Waived P Justin Vogel. Waived/injured FB Danny Vitale. Traded 2019 seventh round pick to New Orleans for DL Devaroe Lawrence. Sept. 2 Waived LB Jermaine Grace. Waived DB Jeremiah McKinnon. Waived DL Jamie Meder. Waived DL Carl Nassib. Waived OL Austin Reiter. Claimed DL Carl Davis via waivers from Baltimore. Claimed OL Aaron Neary via waivers from the Rams. Claimed DL Ifeadi Odenigbo via waivers from Minnesota. Claimed DB Tavierre Thomas via waivers from Arizona. Claimed LB Tanner Vallejo via waivers from Buffalo. Signed OL Christian DiLauro to practice squad. Signed DL Daniel Ekuale to practice squad. Signed DL Zaycoven Henderson to practice squad. Signed RB Dontrell Hilliard to practice squad. Signed DB Montrel Meander to practice squad.

## 2018 TRANSACTIONS

Sept. 3	Signed OL Kyle Kalis to practice squad. Signed TE Pharoah McKever to practice squad. Signed DB Jeremiah McKinnon to practice squad. Signed LB Brady Sheldon to practice squad.
Sept. 4	Signed OL Brad Seaton to practice squad. Released OL Christian DiLauro from practice squad.
Sept. 6	Claimed DL Anthony Zettel via wiavers from Detroit. Waived OL Aaron Neary.
Sept. 11	Waived WR C.J. Board from injured reserve. Waived LB Justin Currie from injured reserve.
Sept. 17	Signed K Greg Joseph. Signed WR Rod Streater. Waived K Zane Gonzalez. Traded WR Josh Gordon and a conditional 2019 7th-round pick to New England for Patriots' 2019 5th-round pick.
Sept. 21	Signed DL Brian Price to practice squad. Released DL Zaycoven Henderson from practice squad.
Sept. 22	Signed LB D'Juan Hines off Chargers' practice squad. Waived DL Ifeadi Odenigbo.
Sept. 24	Signed TE Pharaoh Brown to practice squad. Released TE Pharoah McKever from practice squad.
Oct. 2	Signed DB Jeremiah McKinnon from practice squad. Placed DB Terrance Mitchell on injured reserve.
Oct. 3	Signed DB Arrion Springs to practice squad.
Oct. 4	Signed DL Brian Price from practice squad. Waived DL Devaroe Lawrence.
Oct. 6	Signed DL Devaroe Larence to practice squad.
Oct. 9	Signed RB Dontrell Hilliard from practice squad. Waived DB Jeremiah McKinnon.
Oct. 10	Signed DB Jeremiah McKinnon to practice squad.
Oct 13	Signed WR Breshad Perriman. Placed WR Derrick Willies on injured reserve. Signed LB Xavier Woodson-Luster to practice squad. Released DB Jeremiah McKinnon from the practice squad. Waived FB Danny Vitale from injured reserve.
Oct. 16	Signed WR Da'Mari Scott from practice squad. Signed LB Xavier Woodson-Luster from practice squad. Placed WR Rod Streater on injured reserve. Waived/injured LB James Burgess Jr. Signed OL Jake Eldrenkamp to practice squad. Signed WR Blake Jackson to practice squad.

Oct. 19 Traded RB Carlos Hyde to Jacksonville for 2019 5th-round pick.

Signed DB Tigie Sankoh to practice squad. Signed WR Da'Mari Scott to practice squad.



- Oct. 20 Waived LB James Burgess Jr. from injured reserve,
- Oct. 23 Signed TE Pharaoh Brown from practice squad. Signed RB Devante Mays to practice squad.
- Oct. 25 Signed LB Ray-Ray Armstrong. Waived LB Xavier Woodson-Luster.
- Oct. 29 Hue Jackson relieved of his duties as head coach. Todd Haley relieved of his duties as offensive coordinator. Gregg Williams named interim head coach. Freddie Kitchens named offensive coordinator.
- Oct. 30 Signed LB Xavier Woodson-Luster to practice squad. Released LB Brady Sheldon from the practice squad.
- Oct. 31 Ryan Lindley named running backs coach. Signed DB Robert Jackson to practice squad. Released DB Aarrion Springs from practice squad.
- Nov. 7 Signed DB Juston Burris off Jets' practice squad.
  Claimed DB Phillip Gaines via waivers from Buffalo.
  Claimed DB Jermaine Whitehead via waivers from Green Bay.
  Placed LB Christian Kirksey on injured reserve.
  Placed DB E.J. Gaines on injured reserve.
  Waived DB Denzel Rice.
  Signed DB Arrion Springs to practice squad.
  Released OL Jake Eldrenkamp from practice squad.
- Nov. 13 Released DB Arrion Springs from practice squad.
- Nov. 19 Signed DB Lenzy Pipkins to practice squad.
- Nov. 21 Designated DB Terrance Mitchell to return from injured reserve.
- Nov. 30 Signed OL Jake Eldrenkamp to practice squad. DB Montrel Meander signed off practice squad to Oakland's active roster.
- Dec. 1 Signed OL Kyle Kalis from practice squad. Waived WR Da'Mari Scott.



Punt Returned For a TD By Browns: Travis Benjamin, 78 yards (9/20/15 vs. TEN) By Opponent: Kaelin Clay, 82 yards (11/30/15 vs. BAL)

<u>Kickoff Returned For a TD</u> By Browns: Joshua Cribbs, 100 yards & 103 yards (12/20/09 at KC) By Opponent: JuJu Smith-Schuster, 96 yards (12/31/17 at PIT)

Interception Returned For a TD By Browns: Jason McCourty, 56 yards (10/15/17 at HOU) By Opponent: Zach Cunningham, 38 yards (12/2/18 at HOU)

## Two Interceptions in Same Game

By Browns: Denzel Ward (9/9/18 vs. PIT) By Opponent: Desmond King II (10/14/18 vs. LAC)

Three Interceptions in Same Game By Browns: Anthony Henry (11/18/01 at BAL) By Opponent: Kevin Byard (10/22/17 vs. TEN)

**Fumble Returned For a TD By Browns:** Craig Robertson, recovered in end zone (12/7/14 vs. IND) **By Opponent:** Brandon Williams, recovered in end zone (12/17/17 vs. BAL)

Punt Block Returned For a TD By Browns: Andre King, 28 yards (11/30/03 at SEA) By Opponent: Anthony Chickillo 16 yards (9/10/17 vs. PIT)

Punt Blocked By Browns: Marlon Moore (11/5/15 at CIN) By Opponent: Damian Williams (11/4/18 vs. KC)

#### Shutout Scored

By Browns: at Cleveland 8, Buffalo 0 (12/16/07) By Opponent: vs. Cincinnati 30, Cleveland 0 (12/14/14)

PAT Unsuccessful

By Browns: Greg Joseph (wide left) (10/28/18 at PIT) By Opponent: Randy Bullock (hit left upright) (11/25/18 at CIN)

Two-Point Conversion

**By Browns:** Antonio Callaway reception (10/14/18 vs. LAC) **By Opponent:** Jordy Nelson pass from Derek Carr (9/30/18 at OAK)

<u>Field Goal Blocked</u> By Browns: Myles Garrett (11/25/18 at CIN) By Opponent: T.J. Watt (9/9/18 vs. PIT)

<u>Field Goal Blocked Returned for TD</u> By Browns: Leigh Bodden, 59 yards (11/13/05 at PIT) By Opponent: Will Hill III, 62 yards (11/30/15 vs. BAL)

#### Safety Scored

By Browns: Trevon Coley tackled Peyton Barber in the end zone (10/21/18 at TB) By Opponent: Holding penalty enforced in the end zone (10/28/18 at PIT)

100 Yards Rushing By Browns: Nick Chubb, 176 yards (11/11/18 vs. ATL) By Opponent: Lamar Miller, 103 yards (12/2/18 at HOU)

#### 100 Yards Rushing in a Half

By Browns: Nick Chubb, 120 yards in second half (11/11/18 vs. ATL) By Opponent: James Conner, 113 yards in second half (10/28/18 at PIT)

200 Yards Rushing By Browns: Jerome Harrison, 286 yards (12/20/09 at KC) By Opponent: Ahmad Bradshaw, 200 yards (10/7/12 at NYG)

#### Back-to-Back 100-Yard Rushing Games

**By Browns:** Trent Richardson, 122 yards (10/28/12 vs. SD), Trent Richardson, 105 yards (11/4/12 vs. BAL) **By Opponent:** Jeremy Hill, 111 yards (12/11/16 vs. CIN), LeSean McCoy, 153 yards (12/18/16 vs. BUF)

#### Two 100-yard Rushers in Same Game

**By Browns:** Leroy Kelly (113) & Ernie Green (103) (10/8/66 vs. PIT) **By Opponent:** Arian Foster (124) & Ben Tate (115) (11/6/11 at HOU)

#### Two Rushing Touchdowns

By Browns: Nick Chubb (9/30/18 at OAK) By Opponent: Kareem Hunt (11/4/18 vs. KC)

Three Rushing Touchdowns

By Browns: Peyton Hillis (11/28/10 vs. CAR) By Opponent: Melvin Gordon III (10/14/18 vs. LAC)

#### Four Rushing Touchdowns

By Browns: Jamal Lewis (11/4/07 vs. SEA) By Opponent: None

#### Successful Onside Kick

By Browns: October 16, 2016 (at TEN) By Opponent: December 8, 2013 (at NE)

OT Game Won By Browns: Cleveland 12 vs. Baltimore 9 (10/7/18) By Opponent: Tampa Bay 26 vs. Cleveland 23 (10/21/18)

#### 300 Yards Passing

**By Browns:** Baker Mayfield, 397 yards (29-43, TD, 3 INT) (12/2/18 at HOU) **By Opponent:** Matt Ryan, 330 yards (38-52, 2 TD) (11/11/18 vs. ATL)



## Back-to-Back 300-Yard Passing Games

**By Browns:** Josh McCown, 457 yards (36-51, 2 TD) (10/11/15 at BAL), Josh McCown, 356 yards (32-41, 2 TD) (10/4/15 at SD) **By Opponent:** Matt Ryan, 330 yards (38-52, 2 TD) (11/11/18 vs. ATL), Patrick Mahomes, 375 yards (23-32, 3 TD, INT) (11/4/18 vs. KC)

#### 400 Yards Passing

**By Browns:** Josh McCown, 457 yards (36-51, 2 TD) (10/11/15 at BAL) **By Opponent:** Derek Carr, 437 yards (35-58, 4 TD, 2 INT)

(9/30/18 at OAK)

#### 200 Yards Passing in a Half

**By Browns:** Baker Mayfield, 351 yards in second half (12/2/18 at HOU) **By Opponent:** Matt Ryan, 213 yards in second half (11/11/18 vs. ATL)

Three Touchdown Passes By Browns: Baker Mayfield (4) (11/25/18 at CIN) By Opponent: Patrick Mahomes (11/4/18 vs. KC)

Four Touchdown Passes By Browns: Baker Mayfield (11/25/18 at CIN) By Opponent: Derek Carr (9/30/18 at OAK)

<u>Five Touchdown Passes</u> By Browns: Derek Anderson (9/16/07 vs. CIN) By Opponent: Matthew Stafford (11/22/09 at DET)

<u>Six Touchdown Passes</u> By Browns: None By Opponent: Carson Palmer (9/16/07 vs. CIN)

100 Yards Receiving By Browns: Jarvis Landry, 103 yards (12/2/18 at HOU) By Opponent: Julio Jones, 107 yards (11/11/18 vs. ATL)

#### 100 Yards Receiving in a Half

**By Browns:** Terrelle Pryor Sr., 101 yards in first half (10/30/16 vs. NYJ) **By Opponent:** JuJu Smith-Schuster, 127 yards in first half (12/31/17 at PIT)

## Two 100-Yard Receivers in Same Game By Browns: Josh Gordon (151) & Jordan Cameron (121) (12/8/13 at NE)

By Opponent: Amari Cooper (128) & Jared Cook (110) (9/30/18 at OAK)

## Back-to-Back 100-Yard Receiving Games

**By Browns:** Terrelle Pryor Sr., 144 yards (9/25/16 at MIA), Corey Coleman, 104 yards (9/18/16 vs. BAL) **By Opponent:** Tyrell Williams, 118 yards (10/14/18 vs. LAC), Mike Evans, 107 yards (10/21/18 at TB)

#### 200 Yards Receiving

**By Browns:** Josh Gordon, 261 yards (12/1/13 vs. JAX) **By Opponent:** Terrell Owens, 222 yards (10/3/10 vs. CIN)

## THE LAST TIME IN THE REGULAR SEASON

#### Two Receiving Touchdowns

By Browns: Duke Johnson Jr. (11/4/18 vs. KC) By Opponent: Travis Kelce (11/4/18 vs. KC)

Three Receiving Touchdowns By Browns: Jordan Cameron (9/22/13 at MIN) By Opponent: Martellus Bennett (10/9/16 vs. NE)

#### 500 Yards Total Offense

By Browns: 505 yards (10/11/15 at BAL) By Opponent: 565 yards (9/30/18 at OAK)

Two Sacks By Browns: Myles Garrett (10/21/18 at TB) By Opponent: Carl Nassib (10/21/18 at TB)

Three Sacks By Browns: Paul Kruger (10/26/14 vs. OAK) By Opponent: T.J. Watt (9/9/18 vs. PIT)

<u>Four Sacks</u> By Browns: Andra Davis (11/9/03 at KC) By Opponent: Elivs Dumervil (9/20/09 at DEN)

Three Field Goals By Browns: Zane Gonzalez (11/26/17 at CIN) By Opponent: Ka'imi Fairbairn (5) (12/2/18 at HOU)

Four Field Goals By Browns: Travis Coons (1/3/16 vs. PIT) By Opponent: Ka'imi Fairbairn (5) (12/2/18 at Hou)

Five Field Goals By Browns: Phil Dawson (11/4/12 vs. BAL) By Opponent: Ka'imi Fairbairn (12/2/18 at Hou)

<u>Six Field Goals</u> By Browns: Phil Dawson (11/5/06 at SD) By Opponent: None



## 2018 PARTICIPATION

Week Date	1 9/9	2 9/16	3 9/20	4 9/30	5 10/7	6 10/14	7 10/21	8 10/28	9 11/4	10 11/11	12 11/25	13 12/2	14 12/9	15 12/15	16 12/23	17 12/30				
<u>Opponent</u>	PIT	at NO	ΙΥИ	at OAK	BAL	LAC	at TB	at PIT	KC	ATL	at CIN	at HOU	CAR	at DEN	CIN	at BAL	GP	GS	DNP	IA
Armstrong, Ray-Ray			Ν	lot on team				SUB	SUB	SUB	SUB	SUB					11	1	0	0 *
Avery, Genard Bitonio, Joel	SUB LG	SUB LG	SUB LG	SUB LG	SUB	SUB LG	WILL LG	WILL LG	WILL LG	SUB LG	WILL LG	SUB LG					12 12	4 12	0 0	0 0
Board, C.J.						Placed on	injured re	serve (sho	ulder) on	8/31 - Wai	ved on 9/11						0	0	0	0
Boddy-Calhoun, Briean Brown, Pharaoh	SUB	SUB Int on team	SUB	SUB PS	SUB PS	SUB PS	DB PS	SUB IA	S IA	DB IA	DB IA	DB IA					12 0	5 0	0 0	0 5
Burgess Jr., James	IA	WILL	WILL	IA	IA	SUB		111	Not		Naived from		eserve on	10/20			З	2	0	З
Burris, Juston	SUB	WR	WR	No WR	t on team SUB	WR	WR	WR	WR	IA WR	IA WR	IA WR					4 12	0 9	0	3,
Callaway, Antonio Carrie, T.J.	SUB	SUB	SUB	SUB	SUB	SUB	SUB	SUB	CB	CB	CB	CB					12	4	0	0
Charles, Orson	SUB	SUB	SUB	SUB	TE	SUB	SUB	SUB	SUB	TE	SUB	SUB					12	2	0	0
Chubb, Nick Coley, Trevon	SUB DT	SUB DT	SUB DT	SUB DT	SUB DT	SUB DT	RB DT	SUB DT	RB DT	RB DT	RB DT	RB DT					12 12	5 12	0 0	0 0
Collins Sr., Jamie	SAM	SAM	SAM	SAM	SAM	SAM	SAM	SAM	SAM	SAM	SAM	SAM					12	12	0	0
Colquitt, Britton Corbett, Austin	SUB IA	SUB SUB	SUB SUB	SUB IA	SUB	SUB SUB	SUB SUB	SUB SUB	SUB SUB	SUB SUB	SUB SUB	SUB IA					12 8	0 1	0	0 3
Currie, Justin	17	000	300	14		Placed o	n injured	reserve (ki	nee) on 8,	/31 - Waive		IA					0	Ō	0	0
Davis, Carl	DNP	SUB	SUB	SUB	SUB	IA	IA	IA	SUB	IA	IA	IA					5	0	1	7
DiLauro, Christian DeValve, Seth	PS TE	IA	IA	IA	SUB	SUB	lot on tea SUB	am - Releas SUB	ed from p	practice so SUB	uad on 9/4 SUB	TE					0 8	0 2	0 0	0 3
Ekuale, Daniel	PS	PS	PS	PS	PS	PS	PS	PS	PS	PS	PS	PS					0	0	0	0
Eldrenkamp, Jake Fells, Darren	TE	TE	Not a TE	n team SUB	TE	SUB	PS SUB	PS TE	PS SUB	Not or TE	n team TE	PS TE					0 12	0 8	0	0
Gaines, E.J.	IA	SUB	SUB	SUB	CB	CB	IA	IA	SUB	IL.	Placed o		eserve (co	ncussion)	on 11/7		6	2	0	3
Gaines, Phillip		25		No	t on team			85		SUB	SUB	SUB					10	6	0	2 *
Garrett, Myles Gordon, Josh	DE WR	DE IA	DE	DE	DE	DE	DE	DE Not	DE on team -	DE Traded or	DE 19/17	DE					12 1	12 1	0 0	0 1
Gonzalez, Zane	SUB	SUB						Not	on team -	-Waived or	n 9/17						5	0	0	0
Harrison, Desmond Henderson, Zaycoven	LT PS	LT PS	LT PS	LT	LT	LT	LT	LT Not on tear	IA n - Releas	IA ed from pi	IA ractice squ	IA ad on 9/21					8 0	8 0	0	4 0
Higgins, Rashard	WR	SUB	SUB	WR	SUB	IA	IA	IA	SUB	SUB	SUB	SUB					9	2	0	3
Hilliard, Dontrell	PS	PS	PS	PS	PS	SUB	SUB	SUB	SUB	SUB	SUB	SUB					7	0	0	0
Hines, D'Juan Hubbard, Chris	RT	Not on team RT	RT	SUB RT	SUB RT	SUB RT	SUB RT	SUB RT	SUB RT	SUB RT	SUB RT	SUB RT					9 12	0 12	0 0	0 0
Hughlett, Charley	SUB	SUB	SUB	SUB	SUB	SUB	SUB	SUB	SUB	SUB	SUB	SUB					12	0	0	0
Hyde, Carlos Jackson, Blake	RB	SUB	RB Not o	RB n team	RB	RB	PS	PS	PS	Not PS	on team - 1 PS	Fraded on 1 PS	0/19				6 0	5 0	0 0	0
Jackson, Robert			NUCU	Not on	team		15	10	PS	PS	PS	PS					0	0	0	0
Johnson Jr., Duke	SUB	RB	SUB	SUB	SUB	SUB	SUB	RB	SUB	SUB	SUB	SUB					11	2	0	0
Jones, Lenny Joseph, Greg	Not c	on team	SUB	SUB	SUB	SUB	iced on ir SUB	ijured resei SUB	rve (conci SUB	ussion) on SUB	8/3 SUB	SUB					0 10	0	0	0
Kalis, Kyle	PS	PS	PS	PS	PS	PS	PS	PS	PS	PS	PS	SUB					1	0	0	0
Kindred, Derrick Kirksey, Christian	SUB WILL	SUB IA	SUB IA	SUB WILL	SUB WILL	SUB WILL	DB MIKE	CB MIKE	SUB MIKE	SUB	SUB Placed o	SUB In iniured re	eserve (ha	mstring) (	n 11/7		12 7	2 7	0 0	0 2
Landry, Jarvis	SUB	WR	WR	WR	WR	WR	WR	WR	WR	WR	WR	WR					12	11	0	0
Lawrence, Devaroe Louis, Ricardo	SUB	IA	IA	IA	PS	PS	PS Placed or	PS n injured re	PS serve (ne	PS ck) on 7/26	PS	PS					1 0	0	0 0	3 0
Mayfield, Baker	DNP	DNP	SUB	QB	QB	QB	QB	QB	QB	QB	QB	QB					10	9	2	0
McKever, Pharoah	PS	PS	PS				1	lot on tean		ed from pr	actice squ			_			0	0	0	0
McKinnon, Jeremiah Meander, Montrel	PS PS	PS PS	PS PS	PS PS	SUB PS	PS	PS	PS	lot on tea PS	im - Releas PS	ed from pr PS		ad on 10/1 eam - Sigr		land Raid	ers 11/30	1	0	0	0
Mitchell, Terrance	СВ	CB	CB	CB					Placed o	n injured ri	eserve (wri	st) on 10/2		, í			4	4	0	0
Njoku, David Odenigbo, Ifeadi	TE IA	TE IA	TE IA	TE	SUB	TE	TE	TE	TE Not on te	SUB am - Waive	TE d on 9/22	TE					12 0	10 0	0 0	0 3
Ogbah, Emmanuel	DE	IA	IA	DE	DE	DE	DE	DE	DE	DE	DE	DE					10	10	0	2
Ogunjobi, Larry	DT S	DT S	DT S	DT S	DT S	DT S	DT S	DT S	DT S	DT S	DT S	DT S					12	12	0	0
Peppers, Jabrill Perriman, Breshad	5		o Not on tear		5	IA	SUB	SUB	SUB	SUB	SUB	SUB					12 6	12 0	0 0	0 1
Pipkins, Lenzy					Not on	team					PS	PS					0	0	0	0
Price, Brian Randall, Damarious	S	Not on team S	n S	PS S	SUB S	SUB S	SUB S	SUB S	SUB IA	SUB S	SUB S	SUB S					8 11	1 11	0 0	1'
Ratley, Damion	IA	SUB	SUB	IA	IA	WR	WR	SUB	WR	SUB	SUB	SUB					9	4	0	З
Rice, Denzel Robinson, Greg	SUB SUB	SUB SUB	SUB SUB	SUB SUB	IA SUB	SUB SUB	SUB SUB	SUB SUB	SUB LT	LT	LT	Not on tear LT	m - Waived	d on 11/7			8 12	0 4	0 0	1 0
Sankoh, Tigie	PS	PS	PS	PS	PS	PS	PS	PS	PS	PS	PS	PS					0	0	0	0
Schobert, Joe	MIKE	MIKE	MIKE	MIKE	MIKE	MIKE	IA	IA	IA	MIKE	MIKE	MIKE	Net	ana Misim	d on 104		9	9	0	3
Scott, Da'Mari Seaton, Brad	PS PS	PS PS	PS PS	PS PS	PS PS	PS PS	IA PS	IA PS	IA PS	IA PS	IA PS	PS	Not on te	am - Waive	a on 12/1		0	0	0	5 0
Sheldon, Brady	PS	PS	PS	PS	PS	PS	PS	PS		Not or	n team - Re	leased fror	n practice	e squad on	10/30		0	0	0	0
Smith, Chris Springs, Arrion	SUB	DE Not c	DE on team	SUB	SUB PS	SUB PS	SUB PS	SUB PS	SUB Not on tear	SUB PS	SUB Not o	SUB n team - Re	leased fr	om practic	ce squad o	on 11/13	12 0	3 0	0 0	0
Springs, Arrion Stanton, Drew	IA	IA	IA	DNP	PS IA	PS IA	PS IA	IA	IA	IA	IA	IA		pracell			O	U	1	U 11
Streator, Rod	Not o		IA	SUB	SUB	SUB		0.10	0.12	Placed on	injured res		) on 10/16	6			3	0	0	1
Taylor, Tyrod Thomas, Chad	QB DNP	QB SUB	QB SUB	IA SUB	DNP IA	DNP DNP	DNP DNP	DNP SUB	SUB IA	DNP IA	DNP IA	DNP IA					4 4	3 0	7 3	1 5
Thomas, Tavierre	SUB	SUB	SUB	IA	IA	IA	SUB	SUB	SUB	SUB	SUB	SUB					9	0	0	З
Tretter, JC Valleio, Tapper	C SUB	C SUB	C SUB	C SUB	C SUB	C IA	C SUB	C SUB	C SUB	C SUB	C SUB	C SUB					12 11	12 0	0 0	0 1
Vallejo, Tanner Vitale, Danny	SUB Pla	SUB ced on inju	red reserv	SUB /e (calf) on §	3/2	IA	JUB	308	Not on te	SUB am - Waive	SUB ed from inju		e on 10/13	}			0	U	U O	1
Ward, Denzel	CB	CB	CB	CB	CB	CB	SUB	CB	CB	CB	CB	CB					12	11	0	0
Watford, Earl Whitehead, Jermaine	SUB	SUB	SUB	SUB No	IA t on team	IA	DNP	SUB	SUB	SUB SUB	SUB SUB	SUB SUB					9 11	2 2	1 0	2
Woodson-Luster, Xavier			lot on tear	n		PS	SUB	Not on team	PS	PS	PS	PS					1	0	0	0
Willies, Derrick	SUB	SUB	SUB	SUB	SUB		DI			on injured	reserve (ci	ollarbone) (	on 10/13				5	0	0	0
Wilson, Howard Zeitler, Kevin	RG	RG	RG	RG	RG	RG	Placed or RG	<u>n injured re</u> RG	serve (kn RG	<u>ee) on 6/13</u> RG	RG	RG					0 12	0 12	0 0	0 0
Zettel, Anthony	IA	SUB	SUB	SUB	SUB	SUB	SUB	SUB	SUB	SUB	SUB	SUB					11	0	0	1
*Armstrong appeared in E	anmon	with 1 atorts	with the Ci	ante Dunde a	nnoorod i	n /l anmon	and woo i	postivo for (	Jaamaau	with the let	- Coince on	poored in 7	annon wit	h C atarta	and was in	postivo for 3		ور والله المالية ال	0:11- 0	rice

\*Armstrong appeared in 6 games with 1 start with the Giants, Burris appeared in 4 games and was inactive for 3 games with the Jets, Gaines appeared in 7 games with 6 starts and was inactive for 2 games with the Bills, Price appeared in 1 game and was inactive for 1 game with the Raiders, Whitehead appeared in 8 games with 2 starts with the Packers.

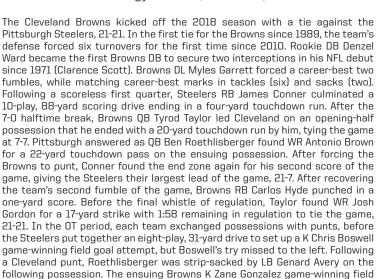


#### WEEK 1, GAME 1



#### STEELERS 21 BROWNS 21 Sept. 9, 2018 (OT)

FirstEnergy Stadium, Cleveland, Ohio



TEAM	1	2	3	4	ОТ	F
Pittsburgh	0	7	14	0	0	21
Cleveland	0	0	7	14	0	21

goal attempt was blocked by Steelers LB TJ Watt, forcing the teams to tie, 21-21.

#### SCORING SUMMARY

Team	Q	Time	Play
Steelers	2	11:16	J.Conner 4 yd. run (C.Boswell kick) (10-88, 5:39)
Browns	З	10:05	T.Taylor 20 yd. run (Z.Gonzalez kick) (10-86, 4:55)
Steelers	З	8:24	A.Brown 22 yd. pass from B.Roethlisberger (C.Boswell kick)
			(3-74, 1:41)
Steelers	З	5:23	J.Conner 22 yd. run (C.Boswell kick) (2-39, 0:45)
Browns	4	7:32	C.Hyde 1 yd. run (Z.Gonzalez kick) (1-1, 0:04)
Browns	4	1:58	J.Gordon 17 yd. pass from T.Taylor (Z.Gonzalez kick)
			(2-55, 0:12)

TEAM STATISTICS	PIT	CLE
FIRST DOWNS:	25	22
TIME OF POSSESSION:	35:12	34:48
TOTAL NET YARDS: (RU/PA):	472 (159/313)	327 (177/150)
SACKS/YARDS	7/47	4/22
PUNTS/AVERAGE:	7-39.3	12-43.5
PENALTIES/YARDS:	12-166	11-87
FUMBLES/LOST:	3/3	1/0

#### INDIVIDUAL STATISTICS

PASSING: PIT: B.Roethlisberger 23-41-335 (TD, 3 INT); CLE: T.Taylor 15-40-197 (TD, INT)

RUSHING: PIT: J.Conner 31-135 (2 TD), B.Roethlisberger 3-16, R.Switzer 1-6; CLE: T.Taylor 8-77 (TD), C.Hyde 22-62 (TD), N.Chubb 3-21, D.Johnson Jr. 5-17.

RECEIVING: PIT: A.Brown 9-93 (TD), J.Smith-Schuster 5-119, J.Conner 5-57, J.James 3-60, J.Hunter 1-6; CLE: J.Landry 7-106, D.Njoku 3-13, R.Higgins 1-38, J.Gordon 1-17 (TD), D.Fells 1-12, D.Johnson Jr. 1-8, Carlos Hyde 1-3.

## WEEK 2, GAME 2



#### BROWNS 18 SAINTS 21 Sept. 16, 2018



Mercedes-Benz Superdome, New Orleans, La.

In the first road game of 2018, the Cleveland Browns fell to the New Orleans Saints, 21-18. Despite leading 12-3 going into the final quarter, the Saints rallied to score 18 points in the final 8:41 of the contest, securing the victory. K Zane Gonzalez opened the scoring for the Browns with his first of two 39-yard, firsthalf field goals. However, Saints K Wil Lutz provided an equalizing field goal on the ensuing possession. At the half, the Browns went into the locker room with a 6-3 lead. New Orleans punted on the opening possession of the second half, as RB Carlos Hyde capped a 12-play, 79-yard drive with a one-yard rushing touchdown. On the Saints' first drive of the fourth quarter, WR Michael Thomas caught his first of two fourth guarter touchdowns from OB Drew Brees. Following a Browns QB Tyrod Taylor interception, New Orleans took their first lead of the game after another with Thomas' second score. Saints RB Alvin Kamara ran in the ensuing two-point conversion attempt. Following the two-minute warning, Taylor found WR Antonio Callaway for a 47-yard touchdown reception to tie the game at 18, as Gonzalez missed the extra point attempt. With 1:16 remaining, Brees orchestrated a six-play, 49-yard drive to set up th go-ahead field goal, which Lutz made from 44 yards out with 0:21 remaining. Taylor found Browns WR Jarvis Landry for a 25-yard reception, followed by a 16-yard catch from Callaway to set-up the game-tying field goal for Cleveland, but Gonzalez missed the attempt wide right.

TEAM	1	2	3	4	F
Cleveland	3	3	6	6	18
New Orleans	3	Ο	0	18	21

#### SCORING SUMMARY

Team	Q Time	Play
Browns	1 8:29	Z.Gonzalez 39 yd. Field Goal (6-25, 3:02)
Saints	1 2:47	W.Lutz 31 yd. Field Goal (11-63, 5:42)
Browns	2 1:55	Z.Gonzalez 39 yd. Field Goal (7-45, 2:21)
Browns	3 6:43	C.Hyde 1 yd. run (kick failed) (12-79, 6:27)
Saints	4 8:41	M.Thomas 2 yd. pass from D.Brees (W.Lutz kick)
		(9-66, 5:35)
Saints	4 2:40	M.Thomas 5 yd. pass from D.Brees (A.Kamara run)
		(4-18, 2:17)
Browns	4 1:16	A.Callaway 47 yd. pass from T.Taylor (kick failed)
		(6-75, 1:24)
Saints	4 0:21	W.Lutz 44 yd. Field Goal (6-49, 0:55)

TEAM STATISTICS	CLE	NO
FIRST DOWNS:	16	18
TIME OF POSSESSION:	27:19	32:41
TOTAL NET YARDS: (RU/PA):	327 (93/234)	275 (62/213)
SACKS/YARDS	3/30	3/12
PUNTS/AVERAGE:	3-39.3	4-44.8
PENALTIES/YARDS:	4-43	4-53
FUMBLES/LOST:	3/0	5/5

#### **INDIVIDUAL STATISTICS**

PASSING: CLE: T.Taylor 22-30-246 (TD, INT); NO: D.Brees 28-45-243 (2 TD). RUSHING: CLE: C.Hyde 16-43 (TD), T.Taylor 4-26, N.Chubb 2-14, A.Callaway 2-7, D.Johnson Jr. 3-3; NO: A.Kamara 13-46, M.Gillislee 8-18, J.Williams 1-(-1), D.Brees 1- (-1).

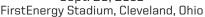
**RECEIVING: CLE:** A.Callaway 3-81 (TD), J.Landry 5-69, R.Higgins 5-47, D.Njoku 4-20, D.Fells 2-15, C.Hyde 1-7, D.Johnson Jr. 2-7; **NO**: M.Thomas 12-89 (2 TD), T.Ginn 4-55, A.Kamara 6-53, B.Watson 3-19, T.Smith 1-18, J.Hill 1-1, Z.Line 1-1.



#### WEEK 3, GAME 3



### **JETS 18 BROWNS 21** Sept. 20, 2018





The Cleveland Browns defeated the New York Jets on Thursday Night Football, 21-17, securing the team's first win since Week 16 of the 2016 season. Browns rookie QB Baker Mayfield entered the game prior to the end of the first half due to an injury suffered by QB Tyrod Taylor, propelling Cleveland to 14 unanswered points and a fourth-quarter touchdown en route to a victory. Mayfield finished the game with 17 completions on 23 attempts for 201 yards, scoring on the receiving end of a two-point conversion attempt thrown by WR Jarvis Landry. Landry added eight receptions for 103 yards, his best single-game showing as a Brown. Following a scoreless first quarter, Jets RB Isaiah Crowell opened the scoring for New York, rushing in from seven yards out four seconds into the second quarter. After a Cleveland punt on the ensuing possession, Crowell scored for the second time of the evening from two yards out, capping a 10-play, 63-yard touchdown drive. Down 14-0, and following the Taylor injury, Mayfield entered the game and led the Browns on a six-play, 39-yard drive for a 45-yard field goal from newly-acquired K Greg Joseph. The Jets took their 14-3 lead into the intermission. Following a strip forced fumble by Browns DB Denzel Ward of Jets WR Robby Anderson, Joseph connected on his second field goal, this time from 27 yards out to draw the Browns within one score. Before the final whistle of the third quarter, Browns RB Carlos Hyde capped a 69-yard scoring drive with a goal-line plunge from one yard out. The ensuing two-point conversion attempt was successful, as Landry's end around pass found Mayfield in the corner of the end zone. Jets K Jason Myers ended Cleveland's 14-point burst with a field goal from 28 yards out, giving Cleveland the ball back with 8:55 remaining in regulation. On the next drive, Hyde scored his second one-yard touchdown rush of the game to end a 15-play drive, giving the Browns their first lead of the contest. On a third-down attempt, LB Joe Schobert intercepted Jets QB Sam Darnold's pass. Following a Browns punt, Darnold threw his second pick of the game, as DB Terrance Mitchell picked off his sixth career interception to secure the win for Cleveland.

TEAM	1	2	З	4	F
New York	0	14	0	3	17
Cleveland	Π	3	11	7	21

#### SCORING SUMMARY

Team	Q	Time	Play
Jets	2	14:56	I.Crowell 7 yd. run (J.Myers kick) (5-28, 2:17)
Jets	2	7:54	I.Crowell 2 yd. run (J.Myers kick) (10-63, 5:37)
Browns	2	0:23	G.Joseph 45 yd. Field Goal (6-39, 1:19)
Browns	З	5:21	G.Joseph 27 yd. Field Goal (4-0, 0:58)
Browns	З	0:42	C.Hyde 1 yard run (J.Landry-B.Mayfield pass)
			(7-69, 2:49)
Jets	4	8:56	J.Myers 28 yd. Field Goal (12-65, 6:46)
Browns	4	2:04	C.Hyde 1 yd. run (G.Joseph kick) (15-75, 6:52)

TEAM STATISTICS	NYJ	CLE
FIRST DOWNS:	14	20
TIME OF POSSESSION:	29:08	30:52
TOTAL NET YARDS: (RU/PA):	268 (107/161)	323 (133/190)
SACKS/YARDS	4/30	2/8
PUNTS/AVERAGE:	7-49.1	8-34.1
PENALTIES/YARDS:	6-55	5-41
FUMBLES/LOST:	2/1	2/0

#### INDIVIDUAL STATISTICS

PASSING: NYJ: S.Darnold 15-31-169 (2 INT); CLE: B.Mayfield 17-23-291, T.Taylor 4-14-19.

RUSHING: NYJ: B.Powell 14-73, I.Crowell 16-34 (2 TD); CLE: C.Hyde 23-98 (2 TD), T.Taylor 4-22, D.Johnson Jr. 2-9, N.Chubb 2-6, B.Mayfield 2-(-2).

RECEIVING: NYJ: Q.Enunwa 4-57, J.Kearse 3-35, R.Anderson 2-22, I.Crowell 2-17, C.Herndon 2-(-1), T.Pryor 1-25, E.Tomlinson 1-14; CLE: J.Landry 8-103, A.Callaway 4-20, R.Higgins 3-32, D.Njoku 2-36, D.Johnson Jr. 2-24, C.Hyde 2-5.

#### WEEK 4, GAME 4







Sept. 30, 2018 (OT) Oakland-Alameda County Coliseum Oakland, Calif.

The Cleveland Browns fell to the Oakland Raiders, 45-42, in the team's second overtime game of the season. Though leading by 14 points midway through the fourth quarter, the Browns allowed the Raiders to score 21 fourth-quarter points and the eventual game-winning field goal in the overtime period. Rookie QB Baker Mayfield, in his first career NFL start, threw for 295 yards and two touchdowns on 21 completions. Fellow rookie, RB Nick Chubb, rushed for 105 yards and a pair of scores on just three carries, a franchise rookie record. DBs E.J. Gaines and Damarious Randall each had an interception, giving the Browns 13 takeaways through the first four games of the season for the first time since 1989. RB Carlos Hyde also scored on the ground for a league-best fifth time this season. Following an exchange of punts to begin the game, Mayfield's second drive ended in an interception returned for a touchdown by Oakland DB Gareon Conley. Down, 7-O, the Browns rallied by scoring 17 unanswered points before the end of the first half. A field goal from K Greg Joseph with two minutes remaining in the first quarter got Cleveland on the board, along with a 63-yard score by Chubb. Following an Oakland missed field goal, Mayfield found TÉ Darren Fells for a 49-yard passing score, capping a four-play, 70-yard drive. Mayfield's connection with Fells was his first career touchdown pass. The Browns' ensuing two-point conversion attempt was successful, as RB Duke Johnson Jr. ran around the left end to put the Browns ahead by 10 points. However, the Raiders answered with a receiving score from WR Amari Cooper, leading to the halftime score of 17-14 in favor of Cleveland. The Browns scored on each of their first two drives in the second half, with a Joseph field goal and a WR Jarvis Landry touchdown reception, the first in his Browns career. After two fumbles and three punts on five possessions, the Raiders scored 13 unanswered points to take a 34-28 lead with less than 11 minutes remaining in regulation. Returning the favor, Hyde capped a seven-play, 77-yard drive with a one-yard rushing score after WR Antonio Callaway's 59-yard reception to set it up. Later, Chubb scored again with a 41-yard touchdown before Oakland put together a six-play, 53-yard scoring drive with a touchdown pass to TE Jared Cook from QB Derek Carr. The Raiders converted the two-point conversion attempt with a WR Jordy Nelson catch, taking the game into overtime, 42-42. Raiders K Matt McCrane missed his first field goal attempt on the team's first possession, but after forcing a Browns punt on the following drive, he redeemed himself and connected on a 29-yard attempt to secure Oakland's first win of the season.

TEAM	1	2	3	4	OT	F
Cleveland	3	14	11	14	0	42
Oakland	7	7	7	21	3	45

SCORING SUMMARY

Team	Q	Time	Play		
Raiders	1	10:01	G.Conley 36 yd. Interce	otion Return (M.McCr	ane kick)
Browns	1	2:00	G.Joseph 25 yd. Field Go	al (15-68, 8:01)	
Browns	2	12:35	N.Chubb 63 yd. run (pas	s failed) (1-63, 0:11)	
Browns	2	9:00	D.Fells 49 yd. pass from B		
Raiders	2	4:30	A.Cooper 8 yd. pass from		ick) (8-75, 4:30)
Browns	_	9:22	G.Joseph 28 yd. Field Go		
Browns	_	7:26	J.Landry 2 yd. pass from		
Raiders		5:34	J.Cook 7 yd. pass from D		k) (3-7, 0:11)
Raiders		14:14	M.McCrane 29 yd. Field		
Raiders		12:46	J.Nelson 19 yd. pass fro		ck) (2-20, 0:40)
Raiders		10:46	M.McCrane 44 yd. Field		
Browns		8:07	C.Hyde 1 yd. run (G.Jose)		
Browns		4:20	N.Chubb 41 yd. run (G.Jo		
Raiders		0:30	J.Cook 7 yd. pass from D		J (6-53, 0:58J
Raiders	OT	1:46	M.McCrane 29 yd. Field	Goal (11-70, 3:41)	
TEANAOT				015	0.41/
TEAM STA				CLE	DAK
FIRST DO				21	_ 27
TIME OF F				31:23	36:51
TOTAL NE	I Y	ARDS: (	KU/PAJ: 48	7 (208/279)	565 (139/426)

TIME OF POSSESSION:	31:23	36:51
TOTAL NET YARDS: (RU/PA):	487 (208/279)	565 (139/426)
SACKS/YARDS	3/11	2/16
PUNTS/AVERAGE:	7-50.0	6-44.5
PENALTIES/YARDS:	8-55	6-65
FUMBLES/LOST:	3/2	0/0

#### **INDIVIDUAL STATISTICS**

PASSING: CLE: B.Mayfield 21:41-295 (2 TD, 2 INT); OAK: D.Carr 35-58-437 (4 TD 2 INT). RUSHING: CLE: N.Chubb 3-105 (2 TD), C.Hyde 22-82, D.Johnson Jr. 2-11, B.Mayfield 4-10; OAK: M.Lynch 20-130, D.Martin 5-11, D.Carr 2-1, D.Harris 1-(-1), J.Richard 1-(-2). RECEIVING: CLE: R.Higgins 4-61, A.Callaway 3-54, D.Njoku 5-52, D.Fells 1-49 (TD), D.Johnson Jr. 4-45, J.Landry 4-34 (TD); OAK: A.Cooper 8-128 (TD), J.Cook 8-110 (2 TD), M.Bryant 3-51, J.Nelson 5-48 (TD), J.Richard 3-38, M.Lynch 3-27, L.Smith 3-23, S.Roberts 2-12.



#### WEEK 5, GAME 5



## RAVENS 18 BROWNS 21



Oct. 7, 2018 (OT) FirstEnergy Stadium, Cleveland, Ohio

The Cleveland Browns defeated the Baltimore Ravens in overtime, 12-9, the franchise's first win on a Sunday since 2015. With the win, Cleveland advanced to 2-2-1 on the season, the team's best start to a season since 2014 (3-2). Browns rookie QB Baker Mayfield threw for 342 yards on 25 completions and a touchdown. The 342 yards in a single game are the second most by a Browns rookie in franchise history. After a Mayfield pick on Cleveland's first offensive drive, Baltimore capped a four-play drive with a 44-yard field goal by K Justin Tucker to give the Ravens the early 3-0 lead. The three-point lead was Baltimore's only lead of the contest. With 40 seconds before the halftime whistle, Mayfield found WR Rashard Higgins for Higgins' first score of the 2018 season. Each team notched on a field goal in the third guarter, with Browns K Greg Joseph and Tucker connecting from 35 yards and 25 yards out, respectively. Later, Tucker would register his third field goal of the contest, this time from 32-yarder, to draw the score at 9-9. In the Browns' third overtime game of the year, each team exchanged punts after the Browns took the ball to start the overtime period. Getting the ball at the Cleveland 16 yard line, Mayfield orchestrated a sevenplay, 65-yard drive to set up Joseph for a 37-yard game winner.

TEAM	1	2	3	4	OT	F
Baltimore	3	0	3	3	0	9
Cleveland	0	6	3	0	3	12

#### SCORING SUMMARY

Team	Q Time	Play	
Ravens	1 8:37	J.Tucker 44 yd. Field Goal (4-7, 0:56)	
Browns	2 0:40	R.Higgins 19 yd. pass from B.Mayfield (kick failed) (6-78, 1:19)	
Browns	3 7:29	G.Joseph 35 yd. Field Goal (8-25, 2:59)	
Ravens	3 0:53	J.Tucker 25 yd. Field Goal (13-68, 6:36)	
Ravens	4 0:52	J.Tucker 32 yd. Field Goal (11-52, 3:37)	
Browns	OT 0:02	G.Joseph 37 yd. Field Goal (7-65, 2:55)	
TEAM ST	ATISTICS	BAL	CLE
FIRST DO	IWNS:	25	20

FIRST DOWNS:	25	20
TIME OF POSSESSION:	33:42	36:16
TOTAL NET YARDS: (RU/PA):	410 (116/294)	416 (112/304)
SACKS/YARDS	5/38	2/4
PUNTS/AVERAGE:	8-45.8	9-50.2
PENALTIES/YARDS:	4-5415	10-66
FUMBLES/LOST:	2/1	1/0

#### INDIVIDUAL STATISTICS

PASSING: BAL: J.Flacco 29-56-298 (INT), L.Jackson 0-1; CLE: B.Mayfield 25-43-342 (TD, INT)

RUSHING: BAL: A.Collins 12-59, J.Allen 8-34, J.Flacco 2-13, L.Jackson 3-10; CLE: C.Hyde 17-63, D.Johnson Jr. 5-35, B.Mayfield 2-23, N.Chubb 3-2, R.Streater 1-(-11).

RECEIVING: BAL: M.Crabtree 6-66, J.Allen 6-44, W.Snead IV 5-55, J.Brown 4-58, M.Williams 2-8, C.Moore 1-20, M.Andrews 1-16, N.Boyle 1-10, A.Collins 1-7, H.Hurst 1-7, D.Turner 1-7; CLE: D.Njoku 6-69, J.Landry 5-69, R.Higgins 3-66, D.Willies 3-61, A.Callaway 3-22, C.Hyde 2-14, S.DeValve 1-26, D.Fells 1-8, D.Johnson Jr. 1-7.

#### WEEK 6, GAME 6



CHARGERS 38 BROWNS 14 Oct. 14, 2018



FirstEnergy Stadium, Cleveland, Ohio

The Cleveland Browns fell to the Los Angeles Chargers, 38-14, for the second time in as many seasons, at FirstEnergy Stadium. Led by RB Melvin Gordon III's three rushing touchdowns and WR Tyrell Williams' two receiving touchdowns, the Chargers scored five total times and collected 449 yards of total offense. Browns QB Baker Mayfield accounted for 238 yards on 22 completions, adding a fourth-quarter touchdown to TE David Njoku. K Greg Joseph connected on two second-quarter field goals and Mayfield found WR Antonio Callaway on a successful two-point conversion attempt to account for Cleveland's 14 points. The Browns have now successfully converted four two-point conversion attempts on the season, the first time that a Browns team has had four in a single season since 1994. After Gordon III's first rushing touchdown in the first quarter, Joseph connected on a 33-yard field goal less than three minutes into the second frame to give the Browns their first points. Los Angeles tallied on Williams' two receiving touchdowns, before Joseph hit his second field goal of the game, this time from 28 yards out. At the half, the score was 21-6, in favor of the Chargers. Out of the intermission, Gordon III had his final two out of three total rushing touchdowns, giving the Bolts their largest lead of the game (29 points) through three quarters of play. In the fourth quarter, Mayfield orchestrated a seven-play, 42-yard drive that was capped by Njoku's touchdown. K Michael Badgley made a 44-yard field goal with four minutes remaining to finalize the score, 38-14.

TEAM	1	2	3	4	F
Los Angeles	7	14	14	З	38
Cleveland	0	6	0	8	14

#### SCORING SUMMARY

Team	Q	Time	Play	
Chargers	1	10:14	M.Gordon 4 yd. run (M.Badgley kick) (5-57, 2:32)	
Browns	2	12:47	G.Joseph 33 yd. Field Goal (7-18, 2:13)	
Chargers	2	6:34	Ty.Williams 45 yd. pass from P.Rivers (M.Badgley kick) (2-89, 1:12)	
Chargers	2	0:51	Ty.Williams 29 yd. pass from P.Rivers (M.Badgley kick) (6-77, 1:22)	
Browns	2	0:00	G.Joseph 28 yd. Field Goal (8-59, 0:51)	
Chargers	З	11:49	M.Gordon 10 yd. run (M.Badgley kick) (1-10, 0:05)	
Chargers	З	3:12	M.Gordon 11 yd. run (M.Badgley kick) (11-81, 7:10)	
Browns	4	12:26	D.Njoku 1 yd. pass from B.Mayfield (B.Mayfield-A.Callaway pass (7-42, 1:50)	;]
Chargers	4	4:15	M.Badgley 44 yd. Field Goal (5-[-1], 2:37)	
TEAMOTA	тт	ettee		E

TEAM STATISTICS	LAC	CLE
FIRST DOWNS:	24	18
TIME OF POSSESSION:	33:42	36:16
TOTAL NET YARDS: (RU/PA):	449 (246/203)	317 (103/214)
SACKS/YARDS	5/24	1/12
PUNTS/AVERAGE:	5-41.6	6-40.3
PENALTIES/YARDS:	10-72	6-53
FUMBLES/LOST:	2/0	1/0

#### INDIVIDUAL STATISTICS

PASSING: LAC: P.Rivers 11-20-207 (2 TD, INT), G.Smith 1-1-8; CLE: B.Mayfield 22-46-238 (TD, 2 INT).

RUSHING: LAC: M.Gordon III 18-132 (3 TD), A.Ekeler 7-60, K.Allen 4-41, M.Williams 1-10, J.Jackson 3-4, Ty.Williams 1-1, G.Smith 2-(-2); CLE: D.Johnson 2-36, C.Hyde 14-34, N. Chubb 3-25, B.Mayfield 2-8.

RECEIVING: LAC: Ty.Williams 3-118 (2 TD), K.Allen 4-62, M.Gordon 2-18, J.Jackson 1-8, A.Gates 1-5, M.Williams 1-4; CLE: D.Ratley 6-82, D.Johnson 4-73, D.Njoku 7-55, J.Landry 2-11, A.Callaway 2-9, O.Charles 1-8.



#### WEEK 7, GAME 7



#### **BROWNS 23 BUCCANEERS 26** Oct. 21, 2018 (OT)

Raymond James Stadium, Tampa, Fla.



In Cleveland's fourth overtime game of the season, the Browns fell on the road to the Tampa Bay Buccaneers, 26-23. The overtime matchup tied a franchise record for overtime games in a season. Despite scoring two touchdowns in the fourth guarter and overcoming a 14-point halftime deficit, the Browns fell to 2-4-1 on the season when Buccaneers K Chandler Catanzaro made a 59-yard field goal in extra time. Browns QB Baker Mayfield completed 23 of 34 passes for 215 yards and two touchdowns. WR Jarvis Landry paced Cleveland's offense by setting a season-high mark of 10 receptions and accounted for 97 yards. Landry also caught his second touchdown of the season. The Browns forced four turnovers against the Buccaneers, advancing their season mark to 20 takeaways. Browns P Britton Colquitt averaged a season-best 51.7 yards per punt, notching a career-long 79 yard punt before the end of the first half to pin the Buccaneers at their own one-yard line. On Tampa Bay's opening drive, Browns DL Trevon Coley stopped Bucs RB Peyton Barber in the end zone for a safety, opening the afternoon's scoring. However, Cleveland would punt on each of their first six possessions, while Tampa Bay took a 16-2 lead after the first half. After the half and down by two touchdowns, Mayfield threw his first touchdown pass of the afternoon to TE David Njoku to bring the Browns within one score. . Tampa Bay answered with RB Ronald Jones' rushing score from two yards out, capping a 13-play, 73-yard series. Cleveland answered by orchestrating their longest drive of the game, as rookie RB Nick Chubb rushed for a one-yard score less than three minutes into the fourth quarter. After a DB Jabrill Peppers 32yard punt return to put the Browns inside of Tampa Bay's 20-yard line, Mayfield found Landry for the game-tying score with less than three minutes remaining in regulation. Set up for a game-winning field goal, Catanzaro missed wide right as time expired to force overtime. Browns LB Jamie Collins Sr. intercepted Bucs QB Jameis Winston on the first drive, but after an exchange of punts, Catanzaro redeemed himself by connecting on a 59-yard boot to down the Browns.

TEAM	1	2	З	4	ОТ	F
Cleveland	2	0	7	14	0	23
Tampa Bay	З	13	7	0	З	26

#### SCORING SUMMARY

Team	Q Time	Play	
Browns	1 9:18	P.Barber tackled in end zone by T.Coley for a Safety	
Bucs	1 3:02	C.Catanzaro 38 yd. Field Goal (11-52, 4:26)	
Bucs	2 14:54	D.Jackson 14 yd. run (kick failed, hru) (6-55, 1:44)	
Bucs	2 7:58	J.Winston 14 yd. run (C.Catanzaro kick) (10-75, 5:22)	
Browns	3 13:01	D.Njoku 15 yd. pass from B.Mayfield (G.Joseph kick) (3-26, 1:22)	
Bucs	3 0:28	R.Jones 2 yd. run (C.Catanzaro kick) (13-73, 6:30)	
Browns	4 12:17	N.Chubb 1 yd. run (G.Joseph kick) (7-75, 3:11)	
Browns	4 2:28	J.Landry 16 yd. pass from B.Mayfield (G.Joseph kick) (1-16, 0:08)	
Bucs	OT 1:50	C.Catanzaro 59 yd. Field Goal (6-7, 1:22)	
TEAM ST	ATISTICS	CLE	TB

TEANI JIAI JIICJ	ULE	10
FIRST DOWNS:	17	34
TIME OF POSSESSION:	30:27	37:43
TOTAL NET YARDS: (RU/PA):	305 (119/186)	456 (114/342)
SACKS/YARDS	4/23	5/29
PUNTS/AVERAGE:	9-51.7	4-46.8
PENALTIES/YARDS:	14-114	8-65
FUMBLES/LOST:	2/1	3/2

#### INDIVIDUAL STATISTICS

PASSING: CLE: B.Mayfield 23-34-215 (2 TD); TB: J.Winston 32-52-365 (2 INT). RUSHING: CLE: N.Chubb 18-80 (TD), B.Mayfield 4-43, D.Johnson Jr. 1-(-4); TB: J.Winston 10-55 (TD), P.Barber 11-30, R.Jones 6-13 (TD), D.Jackson 2-8 (TD), J.Rodaers 3-8.

RECEIVING: CLE: J.Landry 10-97 (TD), D.Njoku 4-52 (TD), D.Johnson Jr. 4-23, D.Ratley 3-23, A.Callaway 1-14, B.Perriman 1-6; TB: M.Evans 7-107, O.Howard 5-67, C.Godwin 5-59, A.Humphries 4-37, D.Jackson 2-25, C.Brate 3-23, A.Auclair 3-15, R.Jones 1-15, J.Rodgers 1-11, A.Cross 1-6.



# WEEK 8, GAME 8





Heinz Field, Pittsburgh, Pa.

The Cleveland Browns fell to the Pittsburgh Steelers, 33-18, at Heinz Field in Pittsburgh, Pa. The loss was Cleveland's first in 2018 division play. The 1-1-1 start against division opponents is the club's best mark through the first three divisional games since 2013 (2-1). The Browns opened the game with an 11play, 66-yard scoring drive that was capped by K Greg Joseph's 34-yard field goal, which was Cleveland's first score on an opening possession this season. Following Browns DB Derrick Kindred's interception, Joseph connected on his second attempt of the day from 45 yards out to give the Browns a 6-0 lead at the end of the first quarter. Pittsburgh answered early in the second quarter with a 43-yard touchdown pass from QB Ben Roethlisberger to WR Antonio Brown. Steelers DB Joe Haden intercepted Mayfield, as Pittsburgh orchestrated a 16-play, 87-yard drive, capped by a Brown receiving touchdown to lead 14-6 at the half. In the second half, Pittsburgh gained two points off a safety, as Browns OL Desmond Harrison was called for a holding penalty in the Browns' end zone. A free kick ensued, which the Browns recovered, setting up a WR Antonio Callaway one-yard receiving touchdown from Mayfield. After the missed extra point, Pittsburgh put together a five-play, 75-yard scoring drive, capped by a Conner 12-yard touchdown run. After regaining possession off of an exchange of punts, Steelers K Chris Boswell connected from 49 yards out, his longest kick of the season, to give Pittsburgh a 26-12 lead through three and a half quarters. Conner added an exclamation point to Pittsburgh's day, scoring a 22yard rushing touchdown just before the two-minute warning. Browns TE Seth DeValve caught his first touchdown of the season with six seconds remaining in regulation to give Mayfield his second passing score of the game. A failed twopoint conversion attempt drew the final tally to 33-18.

TEAM	1	2	3	4	F
Cleveland	6	0	6	6	18
Pittsburah	0	14	9	10	33

#### SCORING SUMMARY

Team	Q	Time	Play
Browns	1	9:10	G.Joseph 34 yd. Field Goal (11-66, 5:50)
Browns	1	2:34	G.Joseph 45 yd. Field Goal (6-29, 2:20)
Steelers	2	11:26	A.Brown 43 yd. pass from B.Roethlisberger (C.Boswell kick) (6-69, 2:03)
Steelers	2	0:08	A.Brown 1 yd. pass from B.Roethlisberger (C.Boswell kick) (16-87, 7:12)
Steelers	З	8:07	Penalty on D.Harrison enforced in end zone for a Safety
Browns	3	5:24	A.Callaway 1 yd. pass from B.Mayfield (kick failed, wl) (4-24, 2:43)
Steelers	З	2:42	J.Conner 12 yd. run (C.Boswell kick) (5-75, 2:42)
Steelers	4	13:29	C.Boswell 42 yd. Field Goal (7-31, 2:46)
Steelers	4	2:04	J.Conner 22 yd. run (C.Boswell kick) (10-65, 5:37)
Browns	4	0:06	S.DeValve 24 yd. pass from B.Mayfield (pass failed) (9-75, 1:58)

TEAM STATISTICS	CLE	PIT
FIRST DOWNS:	17	25
TIME OF POSSESSION:	27:48	32:12
TOTAL NET YARDS: (RU/PA):	237 (74/163)	421 (168/253)
SACKS/YARDS	1/4	2/17
PUNTS/AVERAGE:	5-47.0	4-44.0
PENALTIES/YARDS:	7-52	8-60
FUMBLES/LOST:	0/0	3/1

#### INDIVIDUAL STATISTICS

PASSING: CLE: B.Mayfield 22-36-180 (2 TD, INT); PIT: B.Roethlisberger 24-36-257 (2 TD. INT).

RUSHING: CLE: N.Chubb 18-65, B.Mayfield 1-9, D.Johnson 2-0; PIT: J.Conner 24-146 (2 TD), J.Samuels 4-17, B.Roethlisberger 2-6, J.Dobbs 1-(-1).

RECEIVING: CLE: J.Landry 8-39, A.Callaway 5-36 (TD), S.DeValve 2-28 (TD), D.Hilliard 1-24, D.Ratley 1-21, D.Johnson 2-16, N.Chubb 2-10, D.Fells 1-6; PIT: A.Brown 6-74 (2 TD), J.Conner 5-66, V.McDonald 3-47, J.Smith-Schuster 4-33, J.Hunter 2-15, S.Ridley 2-13, J.James 2-9.



#### WEEK 9, GAME 9



#### CHIEFS 37 BROWNS 21 Nov. 4, 2018



FirstEnergy Stadium, Cleveland, Ohio

The Cleveland Browns fell to the Kansas City Chiefs, 37-21, in interim head coach Gregg Williams' first game at the helm. Kansas City scored five touchdowns in their first six possessions, with Cleveland natives RB Kareem Hunt and TE Travis Kelce each accounting for multiple scores. Browns rookie QB Baker Mayfield threw for 297 yards on 29 completions and two touchdowns for his third consecutive game with multiple passing scores. RB Duke Johnson Jr., who led the Browns in receiving in 2017, tied a career high with nine receptions and accounted for 78 receiving yards and two touchdowns. After a Chiefs' opening-possession touchdown, the Browns scored on consecutive drives, both of which were at least 11 plays, to notch a 14-9 game midway through the second quarter. K Greg Joseph also made a career-long 51-yard field goal in the first quarter, followed by a RB Nick Chubb touchdown on the ensuing drive. Hunt then punched in his second score of the afternoon to give the Chiefs an edge with two minutes left in the half. Johnson Jr. caught his first receiving touchdown of the game with 26 seconds remaining in the first half. Following halftime, Kelce and Hunt each scored on Kansas City's two possessions in the third quarter, giving Kelce his second and Hunt his third total touchdown of the contest. Three seconds into the final quarter, Johnson Jr. scored his second touchdown of the game, bringing Cleveland within 13 points, 34-21. Chiefs K Harrison Butker made a 39-yard field goal later in the final quarter, drawing the final score to 37-21 in favor of Kansas City.

TEAM	1	2	3	4	F
Kansas City	7	14	13	3	37
Cleveland	З	12	0	6	21

#### SCORING SUMMARY

Team	Q	Time	Play
Chiefs	1	8:14	K.Hunt 50 yd. pass from P.Mahomes (H.Butker kick)
			(7-95, 2:43)
Browns	1	2:45	G.Joseph 51 yd. Field Goal (11-42, 5:29)
Chiefs	2	13:30	T.Kelce 11 yd. pass from P.Mahomes (H.Butker kick) (7-75, 4:15)
D	~	0.00	
Browns	_	6:29	N.Chubb 3 yd. run (pass failed) (12-75, 7:01)
Chiefs	2	2:24	K.Hunt 1 yd. run (H.Butker kick) (6-75, 4:05)
Browns	2	0:26	D.Johnson 19 yd. pass from B.Mayfield (pass failed)
			(9-79, 1:58)
Chiefs	З	10:03	T.Kelce 13 vd. pass from P.Mahomes (H.Butker kick)
			(10-75, 4:57)
Chiefs	З	7:28	K.Hunt 10 yd. run (kick failed, hru) (2-21, 0:35)
Browns	4	14:57	D.Johnson 5 yd. pass from B.Mayfield (pass failed)
			(15-75, 7:31)
Chiefs	4	9:27	H.Butker 39 yd. Field Goal (11-54, 5:30)

TEAM STATISTICS	KC	CLE
FIRST DOWNS:	27	26
TIME OF POSSESSION:	29:09	30:51
TOTAL NET YARDS: (RU/PA):	499 (139/360)	388 (102/286)
SACKS/YARDS	2/22	2/15
PUNTS/AVERAGE:	2-31.5	2-19.5
PENALTIES/YARDS:	11-86	4-20
FUMBLES/LOST:	0/0	3/1

#### INDIVIDUAL STATISTICS

PASSING: KC: P.Mahomes 23-32-375 (3 TD, INT); CLE: B.Mayfield 29-42-297 (2 TD, INT).

RUSHING: KC: K.Hunt 17-91 (2 TD), P.Mahomes 2-18, T.Hill 2-16, S.Ware 2-12, S.Watkins 1-2; CLE: N.Chubb 22-85 (TD), B.Perriman 2-9, D.Johnson Jr. 1-8.

RECEIVING: KC: T.Kelce 7-99 (2 TD), S.Watkins 5-62, T.Hill 4-69, S.Ware 4-69, K.Hunt 1-50 (TD), C.Conley 1-23, D.Robinson 1-3; CLE: D.Johnson Jr. 9-78 (2 TD), J.Landry 6-50, D.Njoku 4-53, A.Callaway 3-51, R.Higgins 3-19, B.Perriman 2-36, D.Ratley 2-16, N.Chubb 1-5.

#### **WEEK 10, GAME 10**



FALCONS 16 BROWNS 28 Nov. 11, 2018



FirstEnergy Stadium, Cleveland, Ohio

The Cleveland Browns defeated the Atlanta Falcons, 28-16, for the team's third home win of the season. Browns QB Baker Mayfield completed each of his first 13 attempts to begin the game, carrying a perfect passer rating (158.3) into the third quarter. Mayfield finished the game with 17 completions for 216 yards and a career-best three passing touchdowns, recording his fourth consecutive multi-touchdown game. Mayfield finished the contest with a 151.2 rating, the best ever by a Browns rookie QB in a single contest. Browns RB Nick Chubb rushed for a career-best 176 yards, recording the franchise's longest run in history on a 92-yard score in the third quarter. For the second consecutive week, RB Duke Johnson Jr. led the team in receptions, recording four for 31 yards and a touchdown. Following an exchange of punts, Mayfield found WR Rashard Higgins for a 28-yard score, his second of the season, to give Cleveland an early 7-0 lead following a K Greg Joseph PAT. The Falcons answered on the ensuing possession, then again one possession later following a Browns interception. With a subsequent WR Julio Jones one-yard touchdown reception, Atlanta had their largest lead of the game, 10-7, with a little over five minutes remaining in the half. Chubb then put an exclamation point on an eight-play, 8D-yard scoring drive with a 13-yard receiving touchdown, giving the Browns the lead, 14-10, heading into the intermission. Out of the break and after an Atlanta fumble, Johnson Jr. caught an 11-yard passing touchdown, Mayfield's third passing score of the game, with 10:27 remaining in the third quarter. After forcing Atlanta to punt, Chubb broke free on the second play of the drive for his 92-yard rushing score to grant Cleveland their third-straight scoring possession. Following Chubb's third quarter score, the Browns had their largest lead of the game, 28-10. Atlanta TE Austin Hooper scored with 4:24 remaining in regulation to draw the final score to 28-16.

TEAM	1	2	3	4	F
Atlanta	0	10	0	6	16
Cleveland	7	7	14	0	28

#### SCORING SUMMARY

Team	Q Time	Play
Browns	1 4:36	R.H <sup>i</sup> ggins 28 yd. pass from B.Mayfield (G.Joseph kick) (8-88, 4:55)
Falcons	2 12:18	G.Tavecchio 40 yd. Field Goal (14-53, 7:18)
Falcons	2 5:04	J.Jones 1 yd. pass from M.Ryan (G.Tavecchio kick) (6-45, 3:26)
Browns	2 0:55	N.Chubb 13 yd. pass from B.Mayfield (G.Joseph kick) (8-80, 4:09)
Browns	3 10:27	D.Johnson 11 yd. pass from B.Mayfield (G.Joseph kick) (6-41, 3:00)
Browns	3 8:45	N.Chubb 92 yd. run (G.Joseph kick) (2-92, 0:16)
Falcons	4 4:24	A.Hooper 3 yd. pass from M.Ryan (pass failed) (13-69, 4:03)

TEAM STATISTICS	ATL	CLE
FIRST DOWNS:	25	19
TIME OF POSSESSION:	31:23	28:37
TOTAL NET YARDS: (RU/PA):	382 (71/311)	427 (211/216)
SACKS/YARDS	0/0	2/19
PUNTS/AVERAGE:	3-39.3	4-46.8
PENALTIES/YARDS:	1-5	7-38
FUMBLES/LOST:	4/2	1/0

#### INDIVIDUAL STATISTICS

PASSING: ATL: M.Ryan 38-51-330 (2 TD); CLE: B.Mayfield 17-20-216 (3 TD), D.Hilliard 0-1-0 (INT).

RUSHING: ATL: T.Coleman 11-44, M.Ryan 3-13, I.Smith 4-11, C.Ridley 1-3; CLE: N.Chubb 20-176 (TD), B.Mayfield 6-20, D.Johnson Jr. 3-15.

**RECEIVING:** ATL: A.Hooper 1-56 (TD), J.Jones 7-107 (TD), M.Sanu 6-47, I.Smith 4-15, C.Ridley 3-37, T.Coleman 3-19, L.Paulsen 2-13, E.Saubert 1-17, M.Hall 1-12, J.Hardy 1-7; **CLE:** D.Johnson Jr. 4-31 (TD), N.Chubb 3-33 (TD), A.Callaway 2-39, B.Perriman 2-33, J.Landry 2-22, R.Higgins 1-28 (TD), D.Njoku 1-16, D.Hilliard 1-6, O.Charles 1-6.



### WEEK 12, GAME 11



#### **BROWNS 35 BENGALS 20** Nov. 25, 2018



Paul Brown Stadium, Cincinnati, Ohio

The Cleveland Browns defeated the Cincinnati Bengals, 35-20, to secure the team's first road win since Week 5 of 2015. The Browns scored touchdowns on all four of their first-half possessions and continued the trend into the second half with a touchdown on the opening drive of the third quarter. QB Baker Mayfield threw for a career-best four touchdowns on 19 completions, along with 258 yards and no interceptions. Mayfield's four touchdown passes broke the franchise's rookie record for most passing touchdowns in a season (17), doing so in just his eighth NFL start. The Browns opened the game with Mayfield completing all six of his opening-drive pass attempts for 71 yards, which was capped by a rushing touchdown from RB Nick Chubb. Following a blocked field goal by DL Myles Garrett, Cleveland capped a four-play, 56-yard series with a 13-yard passing touchdown from Mayfield to WR Antonio Callaway. On the Browns' third possession of the game, they amassed a 12-play, 96-yard touchdown drive, ending with a TE David Njoku six-yard receiving score. After DB Damarious Randall recorded his third interception of the season, Mayfield found Chubb for the rookie RB's second score of the half, connecting from 14 yards out to give the Browns the team's largest lead over an opponent this season, 28-0. Bengals WR John Ross caught a two-yard touchdown pass before the half to cut into Cleveland's lead. Following the intermission, the Browns capitalized on a DL Emmanuel Ogbah fumble recovery, as TE Darren Fells caught Mayfield's fourth scoring pass of the game. Cincinnati rallied for touchdowns on back-to-back possessions later in the game, narrowing Cleveland's lead to two scores. Cleveland's defense ended the game by converting Cincinnati's final two possessions to consecutive turnovers on downs, cementing the final score, 35-20.

TEAM	1	2	3	4	F
Cleveland	14	14	7	0	35
Cincinnati	0	7	7	6	20

#### SCORING SUMMARY O Time Dlav

ream	Ų	Time	Play
Browns	1	9:11	N.Chubb 1 yd. run (G.Joseph kick) (10-78, 5:49)
Browns	1	1:37	A.Callaway 13 yd. pass from B.Mayfield (G.Joseph kick)
			(4-56, 1:24)
Browns	2	9:18	D.Njoku 6 yd. pass from B.Mayfield (G.Joseph kick)
			(12-96, 5:47)
Browns	2	2:25	N.Chubb 14 yd. pass from B.Mayfield (G.Joseph kick)
			(11-59, 6:44)
Bengals	2	0:32	J.Ross 2 yd. pass from A.Dalton (R.Bullock kick)
			(8-75, 1:53)
Browns	З	12:56	D.Fells 6 yd. pass from B.Mayfield (G.Joseph kick)
			(2-7, 0:45)
Bengals	З	4:56	T.Boyd 28 yd. pass from J.Driskel (R.Bullock kick)
			9-75, 5:39)
Bengals	4	7:57	J.Driskel 2 yd. run (kick failed, hlu) (14-94, 6:54)

TEAM STATISTICS	CLE	CIN
FIRST DOWNS:	24	25
TIME OF POSSESSION:	32:04	27:56
TOTAL NET YARDS: (RU/PA):	342 (84/258)	372 (129/243)
SACKS/YARDS	1/12	0/0
PUNTS/AVERAGE:	4-47.0	2-49.5
PENALTIES/YARDS:	7-61	13-96
FUMBLES/LOST:	0/0	1/1

#### INDIVIDUAL STATISTICS

PASSING: CLE: B.Mayfield 19-26-258 (4 TD); CIN: A.Dalton 10-17-100 (TD, INT), J.Driskel 17-29-155 (TD).

RUSHING: CLE: N.Chubb 18-28-84 (TD), D.Johnson Jr. 2-16, B.Mayfield 4-(-4), B.Perriman 1-(-12); CIN: J.Mixon 14-89, A.Dalton 2-21, G.Bernard 1-10, J.Driskel 3-9 (TD)

RECEIVING: CLE: D.Njoku 5-63 (TD), A.Callaway 4-62 (TD), N.Chubb 3-44 (TD), J.Landry 3-30, R.Higgins 1-24, D.Johnson Jr. 1-23, B.Perriman 1-6, D.Fells 1-6 (TD); CIN: T.Boyd 7-85 (TD), J.Mixon 7-66, C.Uzomah 6-39, J.Ross 3-31 (TD), A.Tate 2-15, G.Bernard 1-12, C.Core 1-7.



## WEEK 13, GAME 12







NRG Stadium, Houston, Texas

Despite two second-half red zone touchdowns, the Cleveland Browns fell to the Houston Texans, 29-13, on the road in Week 13. Browns QB Baker Mayfield finished the game with 397 passing yards and a touchdown, doing most of his work in the second half. Mayfield completed 24 of 30 attempts for 351 yards and a touchdown in the second half alone. His 351 second-half passing yards were the most by any NFL QB since 2016. Houston K Ka'imi Fairbairn converted a Texans field goal on the team's opening possession of the game. Following a Browns punt, Houston scored on an 11-yard touchdown reception to TE Jordan Thomas. Midway through the second quarter, Texans ILB Zach Cunningham returned a Mayfield interception 38 yards for a touchdown. After two more Fairbairn field goals, Houston took a 23-0 lead into the halftime period. Out of the break, Mayfield orchestrated a nine-play, 75-yard scoring drive, which was capped by a Nick Chubb two-yard touchdown rush to put the Browns on the scoreboard. On the scoring drive, Mayfield completed all five of his pass attempts for 73 yards to set up Chubb's club-record seventh rushing score of his rookie campaign. Fairbairn added a 53-yard field goal in the third quarter and a 38-yard field goal in the fourth quarter to extend Houston's lead. Toward the end of the fourth quarter, Mayfield again put together a nine-play, 75-yard scoring drive, ending with a WR Rashard Higgins 17-yard touchdown reception. Following an opening drive incompletion, Mayfield connected on eight consecutive passes for all 75 of the possession's accrued yards. The two second-half touchdowns helped Cleveland close the scoring differential gap, leading to the final score of 29-13.

TEAM	1	2	3	4	F
Cleveland	0	0	7	6	13
Houston	10	13	3	3	29

#### SCORING SUMMARY

Team	Q	Time	Play
Texans	1	8:12	K.Fairbairn 35 yd. Field Goal (13-63, 6:48)
Texans	1	0:38	J.Thomas 11 yd. pass from D.Watson (K.Fairbairn kick)
			(10-82, 5:38)
Texans	2	7:26	Z.Cunningham 38 yd. interception return (K.Fairbairn kick)
Texans	2	3:19	K.Fairbairn 42 yd. Field Goal (7-27, 3:18)
Texans	2	0:01	K.Fairbairn 48 yd. Field Goal (10-50, 1:43)
Browns	З	9:39	N.Chubb 2 yd. run (G.Joseph kick) (9-75, 5:21)
Texans	З	5:26	K.Fairbairn 53 yd. Field Goal (9-40, 4:13)
Texans	4	5:46	K.Fairbairn 38 yd. Field Goal (8-44, 3:59)
Browns	4	2:58	R.Higgins 17 yd. pass from B.Mayfield (pass failed)
			(9-75, 2:48)

TEAM STATISTICS	CLE	HOU
FIRST DOWNS:	20	25
TIME OF POSSESSION:	22:25	37:35
TOTAL NET YARDS: (RU/PA):	428 (31/397)	384 (187/197)
SACKS/YARDS	4/27	0/0
PUNTS/AVERAGE:	2-45.5	3-38.0
PENALTIES/YARDS:	6-45	5-77
FUMBLES/LOST:	1/1	2/0

#### INDIVIDUAL STATISTICS

PASSING: CLE: B.Mayfield 29-43-397 (TD, 3 INT); HOU: D.Watson 22-31-224 (TD). RUSHING: CLE: N.Chubb 9-31 (TD); HOU: L.Miller 19-103, A.Blue 13-52, D.Watson 7-30

RECEIVING: CLE: J.Landry 6-103, A.Callaway 3-84, R.Higgins 4-62 (TD), N.Chubb 3-41, D.Hilliard 4-40, B.Perriman 2-26, S.DeValve 1-19, D.Johnson Jr. 2-12, D.Njoku 3-8, D.Ratley 1-2; HOU: D.Hopkins 7-91, De.Thomas 3-32, J.Thomas 3-32, D.Carter 6-32, J.Atkins 1-13, L.Miller 1-12, R.Griffin 1-12.



## 2018 STATISTICS

<b>Opponents</b> 2-Pt. Conversio	36	15	19	2			-	512	Opponents	· · · ·	)/ 0	4/4	6/		/ 13
	20	45	40	~	20/22	20/27	2	312	Team	(	)/0	4/ 4	6/	0	2/5
Team	33	13	20	0	19/23	13/18	4	266	Z.Gonzalez		)/0	0/0	2/		0/2
B.Mayfield	Ő	0	Ő	Ő	0/0	0/0	1	2	G Joseph		0/0	4/4	4/		2/3
T.Coley	0	0	0	0	0/0	0/0	0	2	Field Goals		-19	20-29	30-3		-49
J.Gordon S.DeValve	1	0	1	0	0/0 0/0	0/0	0	6 6	Opponents			16	375	23.4	
T Taylor J Gordon	1 1	1 0	0 1	0 0	0/0	0/0 0/0	0 0	6	Team			34	684	20.1	
Z.Gonzalez	0	0	0	0	3/5	2/5	0	9	J.Landry			1	8	8.0	
D Fells	2	0	2	0	0/0	0/0	0	12	O Charles			1	12	12.0	
J.Landry	2	0	2	0	0/0	0/0	0	12	T.Carrie			2	33	16.5	
R.Higgins	3	0	3	0	0/0	0/0	0	18	A.Callaway			4	58	14.5	
D.Njoku	3	Ő	3	0	0/0	0/0	0	18	D.Hilliard			10	233	21.3	
A.Callaway	3	0	3 3	0	0/0	0/0	2	22 20	Kickoff Returns J.Peppers			<b>No.</b> 16	<b>Yds</b> 340	Avg 21.3	Loi
C.Hyde D.Johnson	5 3	5 0	0 3	0 0	0/0 0/0	0/0 0/0	0 2	30 22							
G.Joseph	0	0	0	0	16/18	11/13	0	49	Opponents		33		204 389	8.0 11.8	
N.Chubb	9	7	2	0	0/0	0/0	0	54	J.Landry <b>Team</b>		2 24		10 <b>204</b>	5.0 <b>8.5</b>	
Scoring	TD	Ru	Ра	Rt	PAT	FG	2Pt	Pts	A.Callaway			2 0	15	7.5	
Opponents			40	113	77	76	6	312	J Peppers		20		179	9.0	
Team			38	65	79	81	3	266	Punt Returns		Re		Yds		Loi
Score By Peri	ods		Q1	Q2	Q3	Q4	от	Pts	Opponents	55 Z	990	43.0	30.0	3 Z	0
Returns						0		2	Team Opponents	71 3 <sup>-</sup> 55 2		44.5 43.6	37.6 38.8		0 26
Passing						20		19	B.Colquitt	70 3		45.2	37.6		0
Fouchdowns Rushing						<b>33</b> 13		<b>36</b> 15	Punting	No		Avg	Net		n
Fumbles/Ball	Lost					15/4	2	24/13	Opponents			13	198	15.2	: 3
Penalties/Yarc					8	9/675		3/791	Team			14	93	6.6	
Net Punting A	vg.					37.6		38.8	D.Kindred			1	-2	-2.0	
Punts/Average					71	/44.5	55	/43.6	J.Schobert			1	0	0.0	
Had Intercepte					Ŭ	13	5	14	T.Mitchell			1	0	0.0	)
Completion Pc						0.5%		2.6%	J.Collins			1	Ő	0.0	
Sross Yards Attempts/Comp	letione				44	3112 D/266		3503 2/308	D.Rice			1	0	0.0	
Sacked/Yards I Gross Yards	Lost				3	5/235 3112		9/187 3503	C.Kirksey E.Gaines			2	0	8.0 0.0	
Avg. Per Game						239.8		276.3	D.Ward			3 2	26 17	8.7 8.5	
Net Yards Pas	•					2877		3316	D.Randall D.Ward			3	52 26	17.3	
Total Rushes						320		343	Interceptions			No.	Yds		Loi
Avg. Per Game	•					120.6		136.4	••						
Net Yards Rus	shing					1447		1637	Opponents			308	3503	11.4	
Avg. Per Play						5.4		5.7	Team			266	3112	11.7	
Total Plays	•					795		864	J.Gordon B.Mayfield			1 0	17 0	17.C C	
Avg. Per Game						360.3		412.8	O.Charles			2	14 17	7.0	
Total Net Yard	•					4324		4953	D.Willies			3	61	20.3	
4th Down Pct. <b>Possession A</b> r	va					1.2% 28:39		1.5% <b>31:21</b>	S.DeValve			4	73	18.3	
4th Down: Mad 1th Down Pct	ie/Att				А	7/17	e	8/13 1.5%	C Hyde			6	29	4.8	
Brd Down Pct.	0/4+				3	3.5%	3	7.9%	D.Hilliard			6	70	11.7	
3rd Down: Mad	le/Att					5/164		1/161	D.Fells			7	96	13.7	
Penalty						26	-	24	B.Perriman			8	107	13.4	
Passing						141		172	N.Chubb			12	133	11.1	
Rushing	-					73		98	R.Higgins D.Ratley			25 13	377 144	15.1 11.1	
Total First Dov	wns				CIEV	240	Shhr	294	A.Callaway			33 25	472 377	14.3	
	-	10-2				eland		onent	D.Johnson			36	347	9.6	
11/25/2018 12/2/2018	L	35-2 13-2				nnati Be ton Texa	•		D.Njoku			44	439	10.0	
11/11/2018	W	28-1				Falcons			J.Landry			66	733	11.1	
11/4/2018	L	21-3				City Ch			Receiving			No.	Yds	Avg	Loi
10/28/2018	L	18- 3				ourgh St		6	Opponents			343	1637	4.8	<b>;</b> ;
10/21/2018	L	23-2	:6		Buccan				Team			320	1447	4.5	; 9
					at Tamp	-	arger	3	R.Streater			1	-11	-11.0	
10/14/2018	L	12-9				geles Ch		s	B.Perriman			3	-3	-1.0	
9/30/2018 10/7/2018	L W	42-4 12-9				and Raio re Rave			A.Callaway			25	7	4.3	
9/20/2018	W	21-1			New Yo		1040		T.Taylor B.Mayfield			16 25	125 107	7.8 4.3	
						Orleans	Saint	IS	D.Johnson			28			
	L	18-2	1		-+	<b>O I I I I I I</b>							1/6	- E 2	
9/9/2018 9/16/2018	Т	21-2				gh Stee			C.Hyde			114	382 146	3.4 5.2	

opers J. G.Avery 1, J.Collins 1, T.Mitchell 1, T.Carrie 1, C.Kirksey 1, D.Randall 1, T.Coley 1, E.Ogbah 1 **Total: 13** 

Passing	Att	Cmp	Yds	Cmp%	Yds/Att	TD	TD%	Int	Int%	Long	Sack	Lost	Rating
B.Mayfield	354	224	2639	63.3%	7.5	18	5.1%	10	2.8%	71	22/	154	91.1
T.Taylor	85	42	473	49.4%	5.6	2	2.4%	2	2.4%	47t	13/	81	64.5
D.Hilliard	1	0	0	0.0%	0.0	0	0.0%	1	100.0%	0	0/	0	0.0
J.Landry	0	0	0	0.0%	0.0%	0	0.0%	0	0.0%	0	0/	0	0.0
Team	440	266	3112	60.5%	7.1	20	4.5%	13	3.0%	71	35/	235	84.8
Opponents	492	308	3503	62.6%	7.1	19	3.9%	14	2.8%	67	29/	187	84.9

Carolina Panthers vs. Cleveland Browns | Regular Season Week 14, Game 13



	TACKL	ES				INTE	RCEPTIC	INS			FUMI	BLES	
Player	Total	Solo	Asst	Sk	Yds	No	Yds	Lg	TD	PD	FF	FR	Yds
Jamie Collins Sr.	79	51	28	2	4	1	0	0	0	4	1	1	0
Joe Schobert	75	35	40	2	12	1	0	0	0	6	1	2	28
Damarious Randall	64	58	6	0	0	З	52	50	0	8	0	1	0
T.J. Carrie	59	44	15	1	9	0	0	0	0	5	2	1	0
Jabrill Peppers	58	38	20	0	0	0	0	0	0	4	0	1	16
Denzel Ward	48	36	12	0	0	З	26	26	0	11	1	2	29
Christian Kirksey	43	29	14	0	0	2	17	0	0	5	0	1	8
Larry Ogunjobi	38	25	13	4.5	43.5	0	0	0	0	0	0	0	0
Briean Boddy-Calhour	n 35	28	7	0	0	0	0	0	0	2	1	0	0
Trevon Coley	33	14	19	0.5	2	0	0	0	0	0	0	1	0
Myles Garrett	32	26	6	11.5	73.5	0	0	0	0	З	З	0	0
Derrick Kindred	31	22	9	0	0	1	-2	0	0	1	1	0	0
Emmanuel Ogbah	30	19	11	З	13.5	0	0	0	0	7	0	1	0
Genard Avery	26	19	7	3.5	16.5	0	0	0	0	2	1	1	5
Terrance Mitchell	19	18	1	0	0	1	0	0	0	З	2	1	0
Chris Smith	17	12	5	1	13	0	0	0	0	1	1	0	0
Tanner Vallejo	17	12	5	0	0	0	0	0	0	0	0	0	0
E.J. Gaines	12	10	2	0	0	1	0	0	0	З	0	0	0
Anthony Zettel	12	6	6	0	0	0	0	0	0	0	0	0	0
Brian Price	9	4	5	0	0	0	0	0	0	0	0	0	0
James Burgess Jr.	7	5	2	0	0	0	0	0	0	0	0	0	0
Phillip Gaines	6	4	2	0	0	0	0	0	0	0	0	0	0
Carl Davis	1	0	1	0	0	0	0	0	0	0	0	0	0
Tavierre Thomas	1	1	0	0	0	0	0	0	0	0	0	0	0
Denzel Rice	0	0	0	0	0	1	0	0	0	1	0	Ο	0
Totals	752	516	236	29	187	14	93	76	0	66	14	13	86

## 2018 DEFENSIVE STATISTICS

## 2018 SPECIAL TEAMS STATISTICS

	TACKL	ES				
Player	Total	Solo	Asst	FF	FR	Blk
Derrick Kindred	6	4	2	0	0	0
Tanner Vallejo	6	5	1	1	0	0
Nick Chubb	5	2	З	0	0	0
Orson Charles	5	З	2	0	0	0
Briean Boddy-Calhoun	4	4	0	0	0	0
Charley Hughlett	4	З	1	1	0	0
Denzel Rice	3	2	1	0	0	0
Seth DeValve	3	2	1	0	0	0
D'Juan Hines	3	2	1	0	0	0
Tavierre Thomas	3	З	0	0	0	0
Dontrell Hilliard	2	1	1	0	0	0
Jabrill Peppers	2	0	2	0	1	0
Phillip Gaines	2	2	0	0	0	0
Damarious Randall	1	1	0	0	0	0
E.J. Gaines	1	1	0	0	0	0
Duke Johnson Jr.	1	1	0	0	0	0
Darren Fells	1	0	1	0	0	0
Genard Avery	1	1	0	0	0	0
James Burgess Jr.	1	1	0	0	0	0
Jeremiah McKinnon	1	1	0	0	0	0
Rod Streater	1	0	1	0	0	0
T.J. Carrie	1	1	0	0	0	0
Jermaine Whitehead	1	1	0	0	0	0
Denzel Ward	0	O	0	0	0	1
Myles Garrett	0	0	0	0	0	1
Totals	58	41	17	2	1	2

Carolina Panthers vs. Cleveland Browns | Regular Season Week 14, Game 13

#### 2018 MISCELLANEOUS STATISTICS

Player	Tkl	FF	FR
JC Tretter	2	0	0
Duke Johnson Jr.	2	0	0
Josh Gordon	1	0	0
Jarvis Landry	1	0	0
Nick Chubb	1	0	0
Desmond Harrison	1	0	0
David Njoku	1	0	0
Tyrod Taylor	1	0	1
Joel Bitonio	1	0	2
Breshad Perriman	1	0	0
Rashard Higgins	0	0	1
Baker Mayfield	0	0	1
Carlos Hyde	0	0	1
Totals	12	0	6

### 2018 DEFENSIVE SCORING

	INT		FUMBLE	S
Player	TD	Ret	Ret	Saf
Trevon Coley	0	0	0	1
Totals	0	0	0	1

ers vs. (	1ST D	IST DOWNS	(n	Od	DOWN CONV.	2	201	8 BRC		GAN	1E-B)	Y-GAI	2018 BROWNS GAME-BY-GAME OFFENSIVE STATISTICS RUSHING PASS TDS	EN	<u>SIVE</u>	ST	ATIS		S	ш	FGs	FUM	Σ	PEN		PUNTS	Ś	
	н	с Ц	SS	Pen.	3rd	اع.	Net Yds.	Plays	Net	Att.	Avg.	Net	Skd-Yds.	. Gross	۷	ပ	= 2	INT F	۵	Ret.		A No.	. Lost		Yds.	No.	Avg.	POSS.
			9	6 5		0-1	327	85	177	38	4.7	150	7-47	197	40	15	е	1 2	-	0		-	0	-	87	12	43.5	34:48
at NO (9/16)	16	4	10	2 4	4-12	1-2	327	60	93	27	3.4	234	3-12	246	30	22	2	1	-	0		4 3	0	4	43	з	39.3	27:19
vs. NYJ (9/20)	20	6	10	1 7	7-18	0-0	323	74	133	33	4.0	190	4-30	220	37	21	2	0 2	0	0	2	2 2	0	5	41	8	34.1	30:52
at OAK (9/30)	21	9	13	2	5-15	 	487	74	208	31	6.7	279	2-16	295	41	21				0		2 3		ω	55	7	50.0	31:23
<u></u> vs. BAL (10/7)	20	9	13	1 6	6-19	0-1	416	76	112	28	4.0	304	5-38	342	43	25	-	1 0	-	0	2	3		10	99	6	50.2	36:16
60 vs. LAC (10/14)	18	4	13	1 6	6-16	1-3	317	72	103	21	4.9	214	5-24	238	46	22	-	2 0	-	0		2	0	9	53	9	40.3	28:23
er at TB (10/21)	17	7	80	2 3	3-14	0-2	305	62	119	23	5.2	186	5-29	215	34	23	e	0	2	0	0	0 2	-	14	114	6	51.7	30:27
at PIT (10/28)	17	5	6	с С	3-13	<u>+</u>	237	59	74	21	3.5	163	2-17	180	36	22	2	1 0	0	0		3 0	0	7	52	2	47.0	27:48
cs. KC (11/4)	26	9	17	3 5	5-13	2-3	388	70	102	25	4.1	286	2-22	308	43	30	e	-	- 2	0	-	1 0	0	4	20	0	19.5	30:51
u vs. ATL (11/11)	19	9	13	0	4-8	0-0	427	50	211	29	7.3	216	0-0	216	21	17	4	-	3	0	0	0		7	38	4	46.8	28:37
at CIN (11/25)	24	7	14	3 5	5-10	<u>+</u>	342	61	84	35	2.4	258	0-0	258	26	19	5	0	4	0	0	0 0	0	7	61	4	47.0	32:04
at HOU (12/2)	20	e	15	2	2-8	0-2	428	52	31	6	3.4	397	0-0	397	43	29	2	с Г	-	0		0		9	45	2	45.5	22:25
E vs. CAR (12/9)																												
ue at DEN (12/15)																												
au vs. CIN (12/23)																												
at BAL (12/30)																												
TOTAL	240	73	141	26 55	55-164	7-17	4324	795	1447	320	4.46	2877	35-235	3112	440	266	33	13 13	3 20	0	13 1	15 15	4	89	675	71	44.5	28:39
							201	2018 BROWN	SNWC	GAN	1E-B)	\-GA	<b>VS GAME-BY-GAME DEFENSIVE</b>	N N H H:	3IVE		STATISTICS	STIC.	ý.									
	1ST D	IST DOWNS	ŝ	g	DOWN CONV.	, Ž			RUSHING	(T)		PASS						F	ģ	LL.	FGs	FUM	Σ	PEN	_	PUNTS	S	
OPP	н	2	Pass P	Pen.	3rd	4th	Net Yds.	Plays	Net	Att.	Avg.	Net	Skd-Yds.	Gross	۷		= ₽	TN	٩	Ret.	Σ	A No.	<u>. Lost</u>		Yds.	No.	Avg.	POSS.
vs. PIT (9/9)							472	80	159	35	4.5	313	4-22			23		3 2	-							7	39.3	35:12
at NO (9/16)	18	4	1	с С	3-12	0-0	275	61	62	23	2.7	213	3-30	243	35	28			2	0		3 2		4	53	4	44.3	32:41
vs. NYJ (9/20)	14	5	6	0 6	6-15	<u>-</u>	268	63	107	30	3.6	161	2-8	169	31	15				0	` ~	1 2	-	9	55	7	49.1	29:08
at OAK (9/30)	27	9	20	1 5	5-16	0-1	565	06	139	29	4.8	426	3-11	437	58	35	5	2 0	4	-	3	5 0		9	65	9	44.5	36:51
vs. BAL (10/7)	25	10	14	1	4-16	<u> </u>  -	410	84	116	25	4.6	294	2-4	298	57	29		1 0		0	33	4 2	-	4	41	œ	45.8	33:42
vs. LAC (10/14)	24	15	7	2	1-9	0-0	449	58	246	36	6.8	203	1-12	215	21	12	5	-	3 2	0	, -	1 2	0	10	72	5	41.6	31:37
at TB (10/21)	34	8	20	6 6	6-13	1-1	456	88	114	32	3.6	342	4-23	365	52	32	e	2 3	0	0	2	3 3	2	∞	65	4	46.8	37:43
at PIT (10/28)	25	10	14	1 6	6-13	<u>+</u>	421	68	168	31	5.4	253	1-4	257	36	24	4	-		0	÷	1 3		8	60	4	44.0	32:12
vs. KC (11/4)	27	10	15	2 6	6-10	0-0	499	58	139	24	5.8	360	2-15	375	32	23	5	1 2		0	` ~	1 0		1	86	0	31.5	29:09
vs. ATL (11/11)	25	5	19	1	5-14	2-4	382	73	71	19	3.7	311	2-19	330	52	38	2	0	0	0	÷	1	2	-	5	с	39.3	31:23
at CIN (11/25)	25	7	14	4	4-12	2-4	372	67	129	20	6.5	243	1-12	255	46	27	e		7	0	` O	-	-	13	96	2	49.5	27:56
at HOU (12/2)		11	12	2 8	8-16	0-0	384	74	187	39	4.8	197	4-27	224	31	22	2	0 0		-		5 2	0	5	77	з	38.0	37:35
vs. CAR (12/9)																												
at DEN (12/15)																												
vs. CIN (12/23)																												
at BAL (12/30)																												
TOTAL	294	86	172	24 61	61-161	8-13	4953	864	1637	343	4.73	3316	29-187	3503	492 308		36	14	5 19	7	20 2	27 24	1 13	88	791	55	43.6	31:21

Ð

## 2018 STATISTICS

# CLEVELAND BROWNS ENTERTAINMENT

#### RADIO | ESPN 850 WKNR AND THE UNIVERSITY HOSPITALS CLEVELAND BROWNS RADIO NETWORK

#### GAME DAY PROGRAMMING

- Cleveland Browns Game Day (begins four hours before kickoff)
- · Cleveland Browns Kickoff Show (begins two hours before kickoff)
- Cleveland Browns football (game broadcast) | LA MEGA 87.7 FM (Spanish radio broadcast)
- The Official Postgame Show, presented by Value City Furniture (following the game's conclusion)

#### WEEKLY PROGRAMMING

- The Cleveland Browns Preview Show (Weds. throughout the season, 7-8 p.m.)
- Browns Huddle (Thurs. throughout the season, 7-8 p.m.)
- Cleveland Browns Daily, presented by JACK (Mon.-Fri., 1-3 p.m.) ESPN 850 WKNR
- The High School Football Show (Sat., 8-9 a.m.) ESPN 850 WKNR

#### UNIVERSITY HOSPITALS CLEVELAND BROWNS RADIO NETWORK

Akron	WAKR	1590 AM	Kenton	WKTN	95.3 FM
Akron	WONE	97.5 FM	Lima	WWSR	93.1 FM
Canton	WHBC	1480 AM	Mansfield	WRGM	1440 AM
Canton	WHBC-FM	94.1 FM	Mansfield	WVNO-FM	97.3 FM
Celina	WKKI	94.3 FM	Marietta	WJAW	100.9 FM
Cleveland	WKNR*	850 AM	Uhrichsville	WBTC	1540 AM
Cleveland	WKRK*	92.3 FM	Uhrichsville	WBTC-FM	101.9 FM
Cleveland	WNCX*	98.5 FM	Wheeling (W.Va.)	WKKX	1600 AM
Columbus	WTOH	98.9 FM	Wheeling (W.Va.)	WKKX-FM	98.1 FM
Dover	WJER	1450 AM	Wooster	WQKT	104.5 FM
Erie (Pa.)	WRIE	1260 AM	Youngstown	WHKZ	1440 AM
Fostoria	WFOB	1430 AM			
Geneva	WKKY	104.7 FM	*Denotes gameday	flagship stations	

#### TELEVISION | NEWS 5 (WEWS)

#### GAME DAY PROGRAMMING

- Browns All Access (Sunday, 10:30-11 a.m.) News 5 (WEWS)
- Browns Countdown, presented by Elk & Elk (Sundays from 11 a.m.-noon) News 5 (WEWS)

#### WEEKLY PROGRAMMING

• Red Zone (Mondays & Thursdays at 8 p.m.) SportsTime Ohio (STO)

#### **CLEVELAND BROWNS TV NETWORK AFFILIATES**

Columbus Dayton	WBNS WHIO
Toledo	WTOL
Youngstown	WYTV