CLEVELAND BROWNS WEEKLY GAME RELEASE

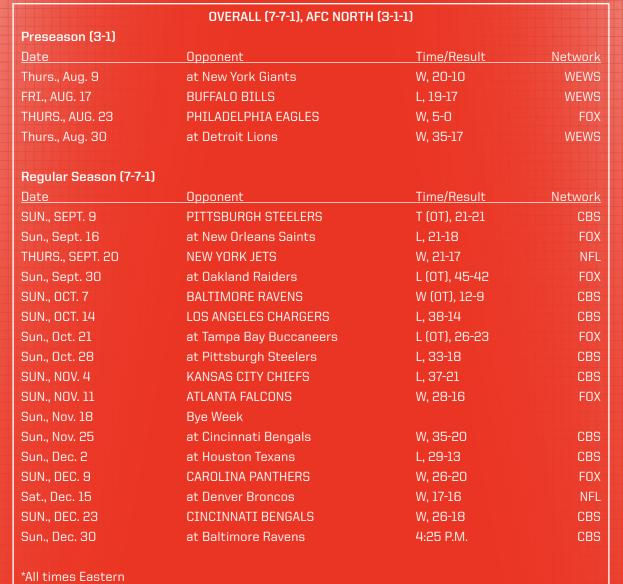
REGULAR SEASON WEEK 17, GAME 16 4:25 P.M. ET | DECEMBER 30, 2018 AT BALTIMORE RAVENS M&T BANK STADIUM





CLE

2018 CLEVELAND BROWNS



AFC North StandingsTeamWLTPctBaltimore Ravens9600.600Pittsburgh Steelers8610.567Cleveland Browns7710.500Cincinnati Bengals6900.400



CLEVELAND BROWNS WEEKLY GAME RELEASE

REGULAR SEASON WEEK 17, GAME 16 4:25 P.M. ET | DECEMBER 30, 2018 AT BALTIMORE RAVENS M&T BANK STADIUM

BROWNS (7-7-1) AT RAVENS (9-6) CAPACITY 71,008 | SURFACE GRASS

NOTABLE STORYLINES

• This week, the Browns look to close out the 2018 regular season with a season sweep of the Baltimore Ravens for the first time since 2007 and just the second time since the AFC North formed in 2002. The season finale kicks off Sun, Dec. 30 at 4:25 p.m. ET from M&T Bank Stadium (Baltimore, Md.).

• DE **Myles Garrett** and CB **Denzel Ward** were voted to the 2019 Pro Bowl, their first career nods.

• As they closed out their 2018 home slate in front of a sellout crowd at FirstEnergy Stadium, the surging Browns rewarded fans with a convincing 26-18 victory over the Cincinnati Bengals. Now 7-7-1 on the year, the win marked th e Browns' third straight victory and fifth in their last six. The team also clinched a winning record in the AFC North for the first time since its creation in 2002 and swept the Bengals for the first time since 2002. The Browns finished 2018 5-2-1 at home, marking their best record in Cleveland since 2007. The Browns' seven-game win improvement from last year is the team's biggest turnaround in history. Prior to 2018, the club's best turnarounds were sixgame improvements from 1975-76 and 2006-07.

• Rookie QB **Baker Mayfield** completed 27 of 37 passes for 284 yards with three touchdowns and zero interceptions for a 121.9 rating last week. Mayfield's thrown at least one touchdown pass in each of his first 12 career starts, trailing only Kurt Warner's 23 from 1999-2000 and Brad Johnson's 15 from 1996-97 for the most consecutive starts with a touchdown pass to begin an NFL career. Mayfield is also the first Browns QB since Bernie Kosar in 1987 to throw for at least one touchdown in 12 consecutive starts. With 24 touchdown passes this season, he now ranks third all time among rookie passers in the category.

• Rookie RB **Nick Chubb** set the Browns rookie record for rushing yards in a season with 972. With 112 yards on 19 carries in Week 16, Chubb also hit the 100-yard rushing mark for the fourth time this season and became the first Brown to rush for 100 yards in consecutive games since Trent Richardson in 2012.

• WR Jarvis Landry recorded four receptions for 47 yards and completed a 63-yard pass to WR Breshad Perriman, the longest completion by a Brown who isn't a QB in history. He's recorded at least two receptions in each of his past 78 games, the second-longest active streak in the NFL and his 476 receptions are the most all time by an NFL player through their first five seasons. Landry leads the team in receptions (76) and receiving yards (874) this season. His 76 receptions are tied for the 11th most by a Brown in a season and the fifth most by Browns WR.

Cleveland Browns at Baltimore Ravens | Regular Season Week 17, Game 16

GAME INFORMATION

TELEVISION CBS | Channel 19 | Cleveland PLAY-BY-PLAY Jim Nantz ANALYST Tony Romo SIDELINE REPORTER Tracy Wolfson

RADIO University Hospitals Cleveland Browns Radio Network FLAGSHIP STATIONS 92.3 The Fan (WKRK-FM) ESPN 850 WKNR | WNCX (98.5 FM) PLAY-BY-PLAY Jim Donovan ANALYST Doug Dieken SIDELINE REPORTER Nathan Zegura

SPANISH RADIO La Mega 87.7 FM PLAY-BY-PLAY Rafael "Rafa" Hernandez-Brito ANALYST Octavio Sequera

INSIDE THIS WEEK'S RELEASE

How they compare	4
Series history	5
Connections	5
Last time they played	6
What to look for	7
Probable starters	8-9
Team notes	10-16
Player notes	17-41
Gregg Williams bio	42-43
Rosters	44-47
How the team was built	48
Depth chart	49
Pronunciation guide	49
Transactions	50-53
The last time	54-55
Participation	56
2018 game summaries	57-64
2018 statistics	65-67

BROWNS COMMUNICATIONS STAFF

Peter John-Baptiste, Senior Vice President, Communications pjohn-baptiste@clevelandbrowns.com, 440/891-5015

Dan Murphy, Senior Manager, Communications dmurphy@clevelandbrowns.com, 440/824-3659

Rob McBurnett, Senior Manager, Communications rmcburnett@clevelandbrowns.com, 440/824-6175

Mike Annarella, Coordinator, Communications mannarella@clevelandbrowns.com, 440/891-5096



HOW THEY COMPARE



HC | **GREGG WILLIAMS**



HC I JOHN HARBAUGH

CLEVELAND BROWNS (7-7-1)

2018 Leaders

• Rushing: Nick Chubb (183-972, 5.31, 8 TD)

- Passing: Baker Mayfield (287-444, 3,349, 24 TD, 11 INT)
- Receiving: Jarvis Landry (76-874, 11.5, 3 TD)

Gregg Williams: 22-33, fourth season as a head coach, first with the Browns. Gregg Williams was named Browns interim head coach on Oct. 29, 2018. He has served as the team's defensive coordinator since Jan. 7, 2017. Williams also served as the head coach of the Buffalo Bills from 2001-03 and has 17 seasons of experience as an NFL defensive coordinator. His defenses have finished in the top five in total defense five times, including the top defense in the NFL in 2000. Williams also oversaw a Saints defensive unit that won Super Bowl XLIV and a Titans defense that advanced to Super Bowl XXXIV.

BALTIMORE RAVENS (9-6)

2018 Leaders

- Rushing: Gus Edwards (125-642, 5.14, 2 TD)
- Passing: Joe Flacco (232-379, 2,465, 12 TD, 6 INT)
- Receiving: John Brown (41-708, 17.3, 5 TD)

John Harbaugh: 103-72, 11th season as a head coach of the **Ravens.** John Harbaugh was named just the third-ever head coach of the Baltimore Ravens on Jan. 19, 2008. Since 2008, Harbaugh has led the Ravens to six playoff berths, two AFC North Division crown and a World Championship following Super Bowl XLVII. Of Baltimore's 10 playoff wins since 2008, the second most playoff wins by a coach in such span, an NFL-best seven have been on the road. Harbaugh is an Ohio native (Toledo) and attended Miami (OH) University. In April 2014, he was inducted into the illustrious "Cradle of Coaches Association" at the institution.

2018 NFL REGULAR SEASON RANKINGS

	Browns	Ravens
Points PG	22.3 (19)	24.2 (13)
Total YPG	364.9 (14)	369.1 (12)
Rushing YPG	122.9 (10)	143.0 (2)
Passing YPG	242.1 (15)	226.1 (21)
Points APG	24.4 (20)	17.5 (1)
Total Defensive YPG	388.3 (29)	284.1 (1)
Rushing Defensive YPG	124.5 (24)	85.1 (3)
Passing Defensive YPG	263.9 (27)	198.9 (4)
Turnover Ratio	+9 (4t)	-5 (22)

Cleveland Browns at Baltimore Ravens | Regular Season Week 17, Game 16

A LOOK AT THIS WEEK'S GAME

UPCOMING MEDIA SCHEDULE

Wed., Dec. 26

- 11:25 a.m.-1:05 p.m. Practice
- 11:30 a.m. Ravens Head Coach John Harbaugh conference call
- · After practice Gregg Williams available and open locker
- room (QB Baker Mayfield available)

Thurs., Dec. 27

- 11:20 a.m.-1:15 p.m. Practice
- After practice Gregg Williams available and open locker room
- 2:15 p.m. Freddie Kitchens available in media center

Fri., Dec. 28

- 10:15 a.m. Amos Jones available in media center
- 11:25 a.m.-12:50 p.m. Practice
- After practice Gregg Williams available and open locker room

Sat., Dec. 29

No scheduled availability

<u>Sun., Dec. 30</u>

• 4:25 p.m. ET - Cleveland Browns at Baltimore Ravens

* All times and availability are Eastern unless noted, approximate and subject to change.

** All credential requests need to be submitted via www. clevelandbrowns.com/mediacredentials by noon, six days before each home game and 10 days before each away game.

LAST WEEK'S AFC NORTH SCHEDULE

BALTIMORE (9-6) at L.A. Chargers (11-4)	BAL, 22-10
CINCINNATI (6-9) vs. CLEVELAND (7-7-1)	CLE, 26-18
PITTSBURGH (8-6-1) at New Orleans (13-2)	NO, 31-28

THIS WEEK'S AFC NORTH SCHEDULE

CLEVELAND (6-7-1) at BALTIMORE (8-6) Sun., Dec. 30, 4:25 p.m. CINCINNATI (6-8) at PITTSBURGH (8-5-1) Sun., Dec. 30, 4:25 p.m.



SERIES HISTORY

REGULAR SEASON RESULTS: VS. BALTIMORE RAVENS (SINCE 1999)

	Date	Result	Score
at Baltimore Ravens	9/26/1999	L	10-17
Baltimore Ravens	11/7/1999	L	9-41
Baltimore Ravens	10/1/2000	L	0-12
at Baltimore Ravens	11/26/2000	L	7-44
Baltimore Ravens	10/21/2001	W	24-14
at Baltimore Ravens	11/18/2001	W	27-17
Baltimore Ravens	10/6/2002	L	21-26
at Baltimore Ravens	12/22/2002	W	14-13
at Baltimore Ravens	9/14/2003	L	13-33
Baltimore Ravens	12/21/2003	L	0-35
Baltimore Ravens	9/12/2004	W	20-3
at Baltimore Ravens	11/7/2004	L	13-27
at Baltimore Ravens	10/16/2005	L	3-16
Baltimore Ravens	1/1/2006	W	20-16
Baltimore Ravens	9/24/2006	L	14-15
at Baltimore Ravens	12/17/2006	L	17-27
Baltimore Ravens	9/30/2007	W	27-13
at Baltimore Ravens	11/18/2007	W (OT)	33-30
at Baltimore Ravens	9/21/2008	L	10-28
Baltimore Ravens	11/2/2008	L	27-37
at Baltimore Ravens	9/27/2009	L	3-34
Baltimore Ravens	11/16/2009	L	0-16
at Baltimore Ravens	9/26/2010	L	17-24
Baltimore Ravens	12/26/2010	L	10-20
Baltimore Ravens	12/4/2011	L	10-24
at Baltimore Ravens	12/24/2011	L	14-20
at Baltimore Ravens	9/27/2012	L	16-23
Baltimore Ravens	11/4/2012	L	15-25
at Baltimore Ravens	9/15/2013	L	6-14
Baltimore Ravens	11/3/2013	W	24-18
Baltimore Ravens	9/21/2014	L	21-23
at Baltimore Ravens	12/28/2014	L	10-20
at Baltimore Ravens	10/11/2015	W (OT)	33-30
Baltimore Ravens	11/30/2015	L	27-33
Baltimore Ravens	9/18/2016	L	20-25
at Baltimore Ravens	11/10/2016	L	7-28
at Baltimore Ravens	9/17/2017	L	10-24
Baltimore Ravens	12/17/2017	L	10-17
Baltimore Ravens	10/7/2018	W (OT)	12-9
Regular Season Total	S	10-29-0	.256
Home		6-14-0	.300
Away		4-15-0	.211

NOTABLE CONNECTIONS

• Ravens general manager **Ozzie Newsome** is the Browns all-time leader in receiving yards (7,980), playing in 198 consecutive games over 13 seasons. Newsome was a first-round pick in 1978, who was later inducted into the Browns' Ring of Honor and the Pro Football Hall of Fame. Newsome's first front office job was in the Browns' personnel department in 1991.

• Browns QB **Tyrod Taylor** was a member of the Baltimore Ravens from 2011-14 and was a member of the Super Bowl XLVII championship team.

• Browns DL **Carl Davis** was a member of the Ravens from 2015-17 and fellow DL **Trevon Coley** originally signed with the Ravens as an undrafted free agent in 2016.

 $\boldsymbol{\cdot}$ Ravens QB Robert Griffin III spent the 2016 season with the Browns.

• Browns senior offensive assistant **AI Saunders** spent two seasons (2009-10) on the Ravens' coaching staff.

• Browns QB **Baker Mayfield**, along with Ravens TE **Mark Andrews** and T **Orlando Brown Jr.**, were all named unanimous first-team All-Americans following the 2017 season for the Oklahoma Sooners. The rookie trio helped guide Oklahoma to the school's third consecutive Big 12 champsionship and the program's first College Football Playoff appearance.

• Brown Jr.'s father, **Orlando "Zeus" Brown Sr.**, was an OT for the Browns from 1993-95 and again when the team returned in 1999.

• Ravens special teams coordinator/associate head coach Jerry Rosberg was the special teams coordinator for the Browns from 2001-06 and Ravens DL coach Joe Cullen held the same role with the Browns in 2013.

• Ravens senior personnel assistant **George Kokinis** began his NFL career working in the Browns' scouting department (1991-95) after serving an internship with the team's operations department. He also served as general manager of the Browns for part of the 2009 season.

• Ravens head coach **John Harbaugh** attended Miami (Ohio) University and is from Toledo, Ohio.

• Ravens scout **Bobby Vega** was a member of the Browns' scouting department from 2005-18. Vega attended the College of Wooster in Wooster, Ohio.

• Ravens ILB **Bam Bradley** (Trotwood), DT **Willie Henry** (Cleveland), G/C **Matt Skura** (Columbus) and DE **Chris Wormley** (Toledo) are all Ohio natives.

• Ravens assistant head coach/TE coach **Greg Roman** played collegiately at John Carroll University on the east side of Cleveland, garnering All-Ohio Athletic Conference honors in 1993.

• Ravens WR **Willie Snead IV** was originally signed by the Browns as an undrafted free agent in 2014.



THE LAST TIME VS. THE RAVENS



RAVENS 18 BROWNS 21 Oct. 7, 2018 (OT)



FirstEnergy Stadium, Cleveland, Ohio

The Cleveland Browns defeated the Baltimore Ravens in overtime, 12-9, the franchise's first win on a Sunday since 2015. With the win, Cleveland advanced to 2-2-1 on the season, the team's best start to a season since 2014 (3-2). Browns rookie QB Baker Mayfield threw for 342 yards on 25 completions and a touchdown. The 342 yards in a single game are the second most by a Browns rookie in franchise history. After a Mayfield pick on Cleveland's first offensive drive, Baltimore capped a four-play drive with a 44-yard field goal by K Justin Tucker to give the Ravens the early 3-0 lead. The three-point lead was Baltimore's only lead of the contest. With 40 seconds before the halftime whistle, Mayfield found WR Rashard Higgins for Higgins' first score of the 2018 season. Each team notched on a field goal in the third guarter, with Browns K Greg Joseph and Tucker connecting from 35 yards and 25 yards out, respectively. Later, Tucker would register his third field goal of the contest, this time from 32-yarder, to draw the score at 9-9. In the Browns' third overtime game of the year, each team exchanged punts after the Browns took the ball to start the overtime period. Getting the ball at the Cleveland 16 yard line, Mayfield orchestrated a sevenplay, 65-yard drive to set up Joseph for a 37-yard game winner.

TEAM	1	2	3	4	ОТ	F
Baltimore	3	0	З	З	0	9
Cloveland	Π	6	3	Π	2	10

SCORING SUMMARY

Q Time	Play
1 8:37	J.Tucker 44 yd. Field Goal (4-7, 0:56)
2 0:40	R.Higgins 19 yd. pass from B.Mayfield (kick failed)
	(6-78, 1:19)
3 7:29	G.Joseph 35 yd. Field Goal (8-25, 2:59)
3 0:53	J.Tucker 25 yd. Field Goal (13-68, 6:36)
4 0:52	J.Tucker 32 yd. Field Goal (11-52, 3:37)
OT 0:02	G.Joseph 37 yd. Field Goal (7-65, 2:55)
	1 8:37 2 0:40 3 7:29 3 0:53 4 0:52

TEAM STATISTICS	BAL	CLE
FIRST DOWNS:	25	20
TIME OF POSSESSION:	33:42	36:16
TOTAL NET YARDS: (RU/PA):	410 (116/294)	416 (112/304)
SACKS/YARDS:	5/38	2/4
PUNTS/AVERAGE:	8-45.8	9-50.2
PENALTIES/YARDS:	4-5415	10-66
FUMBLES/LOST:	2/1	1/0

INDIVIDUAL STATISTICS

PASSING: BAL: J.Flacco 29-56-298 (INT), L.Jackson 0-1; CLE: B.Mayfield 25-43-342 (TD, INT)

RUSHING: BAL: A.Collins 12-59, J.Allen 8-34, J.Flacco 2-13, L.Jackson 3-10; CLE: C.Hyde 17-63, D.Johnson Jr. 5-35, B.Mayfield 2-23, N.Chubb 3-2, R.Streater 1-(-11).

RECEIVING: BAL: M.Crabtree 6-66, J.Allen 6-44, W.Snead IV 5-55, J.Brown 4-58, M.Williams 2-8, C.Moore 1-20, M.Andrews 1-16, N.Boyle 1-10, A.Collins 1-7, H.Hurst 1-7, D.Turner 1-7; CLE: D.Njoku 6-69, J.Landry 5-69, R.Higgins 3-66, D.Willies 3-61, A.Callaway 3-22, C.Hyde 2-14, S.DeValve 1-26, D.Fells 1-8, D.Johnson Jr. 1-7.

THE LAST TIME IN BALTIMORE







M&T Bank Stadium, Baltimore, Md.

The Cleveland Browns dropped their second straight game as Baltimore's defense forced five turnovers in a 24-10 Ravens victory. Early in the first quarter, a strip-sack by Ravens LB Terrell Suggs gave Baltimore's offense a short field and a four-yard touchdown run by RB Terrence West for a 7-0 lead. Midway through the second quarter, Ravens QB Joe Flacco led Baltimore on a six-play, 64-yard drive capped by a four-yard touchdown strike to RB Javorious Allen, extending the lead to 14-0. Replacing injured QB DeShone Kizer, QB Kevin Hogan responded with a five-play, 83-yard drive of his own. Hogan connected with rookie TE David Njoku for a 23-yard touchdown, the first touchdown pass of Hogan's career and the first touchdown reception of Njoku's, to cut the deficit, 14-7. Later in the second quarter, Ravens rookie LB Tyus Bowser intercepted a Hogan pass, resulting in a 27-yard return and a two-yard touchdown pass from Flacco to WR Jeremy Maclin for a 21-7 Ravens lead at halftime. Midway through the third guarter, rookie K Zane Gonzalez connected on a 38-yard field goal to shrink Baltimore's lead, but Ravens K Justin Tucker nailed a 28-yard field goal in the fourth quarter to make the score 24-10. On the game's next possession, Kizer marched the Browns 70 yards down the field before Ravens DB Lardarius Webb intercepted a Kizer pass in the end zone. Cleveland's offense wasn't able to muster any more points as Baltimore's defense sealed the 24-10 victory with a late fourth quarter stand. Early in the first quarter, OL Joe Thomas exceeded 10,000 straight snaps for his career, the longest-known streak in NFL history. WR Rishard Higgins also set career-highs for receptions (seven) and yards (95).

TEAM	1	2	3	4	F
Cleveland	0	7	3	0	10
Baltimore	7	14	Π	3	24

SCORING SUMMARY

Team	Q	Time	Play
Ravens	1	3:56	T.West 4 yd. run (J.Tucker kick) (7-33, 3:34)
Ravens	2	7:17	J.Allen 9 yd. pass from J.Flacco (J.Tucker kick) (6-64, 3:26)
Browns	2	4:56	D.Njoku 23 yd. pass from K.Hogan (Z.Gonzalez kick) (5-83, 2:21)
Ravens	2	0:01	J.Maclin 2 yd. pass from J.Flacco (J.Tucker kick) (3-40, 0:18)
			Z.Gonzalez 38 yd. Field Goal (8-62, 2:48) J.Tucker 28 yd. Field Goal (11-53, 6:19)

TEAM STATISTICS	CLE	BAL
FIRST DOWNS:	20	24
TIME OF POSSESSION:	26:36	33:24
TOTAL NET YARDS: (RU/PA):	386 (93/293)	337 (136/217)
SACKS/YARDS	2/16	3/7
PUNTS/AVERAGE:	4-52.3	5-47.0
PENALTIES/YARDS:	11-65	7-45
FUMBLES/LOST:	2/1	1/1

INDIVIDUAL STATISTICS

PASSING: CLE: D.Kizer 15-31-182 (3 INT), K.Hogan 5-11-118 (TD, INT); BAL: J.Flacco 25-34-217 (2 TD, INT).

RUSHING: CLE: I.Crowell 10-37, D.Kizer 5-26, D.Johnson Jr. 4--21, K.Hogan 1-5, R.Higgins 1-4; **BAL:** J.Allen 14-66, A.Collins 7-42, T.West 8-22 (TD), M.Campanaro 1-5, M.Williams 1-2, J.Flacco 1-1.

RECEIVING: CLE: R.Higgins 7-95, D.Johnson Jr. 3-59, D.Njoku 3-27 (TD), S.DeValve 2-61, R.Louis 2-27, R.Telfer 1-20, C.Coleman 1-9, K.Britt 1-2; BAL: B.Watson 8-91, J.Allen 5-35 (TD), J.Maclin 4-31 (TD), M.Williams 4-21, T.West 2-23, N.Boyle 1-9, M.Wallace 1-7.



WHAT TO LOOK FOR THIS WEEK

Team

• A rushing score by any Brown will give the team 16 on the year and will be the most by a Browns team in a season since 2014 (17).

• With another successful two-point conversion, the 2018 Browns would set the franchise record for most in a single season (five).

• With a takeaway, will become the first Browns team since 2008 (31) to have at least 31 takeaways in a season.

• A win would mark the team's fourth victory this season versus an AFC North opponent, the team's best win total since the division formed.

• The Browns will improve to 8-0 on the year when holding opponents to fewer than 21 points, if the Ravens score 20 points or less and the Browns win.

• A win will mark the team's first season sweep of the Ravens since 2007 and second time in the history of the division.

• A victory over the Ravens will also be the team's fourth consecutive win, the first time a Browns team has done so since the 2009 season and will tie for the second-longest streak since 1994 (five). It will also mark the first time the Browns have won consecutive road games since 2014 (two).

RB Nick Chubb

• With another multi-rushing touchdown performance, would become the first Browns rookie since Isaiah Crowell in 2014 to do so twice in a season. The total would tie for the second-most multi-touchdown games by a Browns rookie in the category.

• With another 100-yard performance, would become the first Brown to do so five times in a season since Peyton Hillis in 2010 and will tie for the 10th-most games in team history.

• With another 40-plus-yard rushing touchdown, would join rookie RB Saquon Barkley in becoming the first NFL players since Doug Martin and Adrian Peterson in 2012 to do so four times in a season.

• Is 192 scrimmage yards away from 1,317 and tying Trent Richardson in 2012 for the second most by a Browns rookie in history.

• A rushing and receiving score will mark the first time since Gale Sayers in 1965 a rookie has done so in three games.

• With at least 50 scrimmage yards and a score of any kind, will be the first Browns rookie to have done so in seven games since Trent Richardson in 2012 and will tie Paul Warfield in 1964 for third in the category.

• With four rushes for 10-plus yards, will tie Reuben Droughns in 2005 for second in the category (30).

• With a rushing first down will pass Kevin Mack in 1991 for fourth most by a Brown in a season (47).

• Is 28 rushing yards from 1,000.

RB Duke Johnson Jr.

• With 50-plus receiving yards, will mark the 17th times he's done so in a single game and will tie him fourth among all active RBs in the category (Frank Gore).

• With a receiving touchdown, will have nine for his career and will have the second most by a Browns RB since 1999, behind Steve Heiden (12).

WR Jarvis Landry

• With at least 10 receptions, will have done so in nine games since 2015 and will tie him with Larry Fitzgerald and Zach Ertz for third in the category since that time. With at least 11 catches, will have done so in five games since 2015 and can tie Ertz for fourth in the category.

• With at least a pair of catches, will have done so in 79 consecutive games, the longest streak in the league since 2014 and the second-longest active mark.

• With 100 receiving yards, will have done so in four games this season and will make him the first Brown to accomplish the feat since Josh Gordon in 2013 (seven). The four games will also tie for the second-best total by allevelowed ibrowseaso claimore Ravens | Regular Season Week 17, Game 16 • Is four catches from tying for the seventh-highest total by a Brown in a season (80). By reaching 80 receptions, will become the first player in history to catch at least 80 passes in each of his first five seasons.

• Is 126 receiving yards from 1,000 and will be the first Brown to reach the mark since Gary Barnidge in 2015. It will be the third tiem he's reached the mark in his career, tying him for the six-best total among active players in their first five years.

• With a rushing and receiving touchdown will mark the ninth time in Browns history a player has done so twice in a season.

QB Baker Mayfield

• With at least 20 completions for 200-plus yards, will mark the eighth game he's done so and will tie Brandon Weeden (2012) for the highest total by a Browns rookie QB in a season. It will also tie Sam Bradford (2010), Jim Kelly (1986) and Cam Newton (2011) for third in the category.

• By throwing for a touchdown, 20 completions and 200 yards, will have done so in eight games this season. He'll tie Carson Wentz (2016) and Kelly for second place on the list of rookies who have accomplished the feat.

• By throwing multiple touchdowns, will have done so in nine games this season, the most by Browns QB since Derek Anderson (10) in 2007 and will tie Frank Ryan (1966) and Brian Sipe (1980) for second in the category. His nine game will also break the NFL rookie record.

• Looks to pass for multiple touchdowns in eight of his past 10 games.

• A passing score will mark the first time a Brown has done so in 13 straight starts in a season since Ryan (14) in 1966.

• By throwing two touchdowns, will have done so 26 times this season and will tie Peyton Manning (1998) and Russell Wilson for the most touchdowns thrown by a rookie in a season.

• Is 37 passing yards away from passing Brandon Weeden (3,385) in 2012 for the most passing yards by a Browns rookie. He would also rank 10th overall by a Browns QB in a season.

• Is 50 passing yards away from passing Andy Dalton (2011) for the 10th-most passing yards by a rookie in a season. Mayfield is also 13 completions from 300 on the year and 14 completions shy of passing Dalton for ninth most by a rookie in a season. He's 10 completions short of Weeden's Browns rookie record, which would also tie him for seventh all time by a Brown.

• Is two passing touchdowns from tying Daunte Culpepper (26) in 2006 for third-most scores in a player's first 14 career games. He's also 36 passing yards from tying Wentz (3,385) for the seventh-most passing yards in the same category. He's five completions short of tying Dak Prescott (292) in 2016 for the sixth-most completions in a player's first 14 career games, as well.

DL Myles Garrett

• With at least one sack, will have 20.5 in his first 27 career games, tying Terrell Suggs (2003-04) for fourth by an active player in his first 27 career games. Will also tie Suggs and Leslie O'Neal (1986-89) for 11th overall in league history in the same category.

• With multiple sacks, will have notched at least two in four games this season, tying Jamir Miller in 2001 for the team record.

• With at least two sacks, will have done so in five career games to tie for the fourth-best mark by a player in his first two seasons and will tie for the most since Joey Bosa (five) in 2016-17.

DB Damarious Randall

• Another interception can tie him with Darius Slay for the third-most interceptions by a single player since 2015 with 15.

• Another interception will be his fifth of the season and will be the first time a Brown has recorded that many since Tashaun Gipson in 2014 (six).

P Britton Colquitt

• With one punt inside the 20, will mark a new team record in a single season (33).



PROBABLE OFFENSIVE STARTERS

WR Jarvis Landry - Recorded four receptions for 47 yards, adding a 63-yard pass completion, vs. Cin. in Week 16...Paces the unit with 76 catches for 874 yards and three TDs this season...Became the first Browns player since 1991 to record a 50-yard rush and a 50-yard catch in the same game (Week 14 vs. Car)...Extended active streak of at least two catches per game to 78 games in Week 16...Caught a season-best 10 receptions in the Week 7 contest at TB, accounting for 97 receiving yards and a TD...Traded from the Dolphins this past offseason, having led the NFL with 112 receptions in 2017...His 476 career receptions are the most all-time by an NFL player through their first five seasons...Three-time Pro Bowl selection from 2015-17.

LT Greg Robinson - Started seventh consecutive game at LT vs. Cin. in Week 16... Has played in all 14 games this season...Joined the Browns prior to training camp... Started the first six games of the 2017 season for Detroit at LT before being placed on IR...Was the No. 2 overall pick by the Rams in the 2014 NFL Draft.

LG Joel Bitonio - Started all 62 games he's appeared in since being drafted by the Browns in the second round (35th overall) of the 2014 NFL Draft...2018 Pro Bowl alternate...Signed five-year extension this past offseason with the Browns.

C JC Tretter - Started 31st consecutive game at C as a Cleveland Brown in Week 16 vs. Cin., his 62nd career game....Originally selected by the Green Bay Packers in the fourth round of the 2013 NFL Draft...Signed by the Browns in the 2017 offseason.

RG Kevin Zeitler – Started at RG vs. Cin in Week 16, his 102nd start out of 103 career games...Started every game from 2017-18 for the Browns...Originally drafted by the Cincinnati Bengals in the first round (27th overall) of the 2012 NFL Draft... Joined the Browns as an unrestricted free agent during the 2017 offseason.

RT Chris Hubbard - Started 15th career game as a Cleveland Brown in Week 16 vs. Cin., his 54th career game played...Signed by the Browns as an unrestricted free agent this past offseason...Played in all 16 games for the Steelers in 2017.

TE David Njoku - Caught three passes for 60 yards and a TD in Week 16 vs. Cin., recording a career-long 66-yard reception...Ranks second on the team with 53 receptions and 577 receiving yards, sharing the unit-lead with four receiving TDs.. Has eight career TDs, the second most by a Browns TE in their first two seasons in club history...Has six games this season of at least four catches and 50 yards receiving yards vs. Bal. in Week 5, followed by a season-best seven catches vs. LAC one week later...Played in all 16 games in 2017, leading the Browns with a club rookie record of four receiving TDs... First-round pick out of Miami (Fla.) in 2017.

WR Antonio Callaway - Heads into Week 17 with 39 catches for 507 yards, and is tied for a team best with four receiving TDs...Led the team with five receptions for 35 yards and a TD in Week 15 at Den...Recorded a career-high 84 receiving yards on three receptions, along with a career-long and team-best 71-yard catch, at Hou. in Week 13...Caught first career TD in Week 2 at NO, a 47-yard reception... Fourth-round pick (105th overall) of the 2018 NFL Draft out of Florida.

QB Baker Mayfield – Threw for 284 yards with three TDs in Week 16 vs. Cin., logging his eighth multi-passing TD performance and 12th consecutive game with a passing TD...Currently sitting at 24 passing TDs on the season, two shy of the NFL rookie record...Having thrown a TD in 12 consecutive starts, is the first Browns QB to do so since 1987...Threw for a Browns rookie single-game record of 397 yards and a TD at Hou. in Week 13, accounting 351 passing yards in the second half alone and becoming the first NFL QB since 2012 to accomplish such a feat...Threw for a Browns rookie record four TDs at Cin. in Week 12, completing a TD to four different receivers...Started Week 10 vs. Atl. with 13 straight completions, finishing the contest with a 151.2 passer rating, a franchise rookie record first NFL win...First career Same action in Week 3 vs. NYJ, throwing for 201 yards in a comeback victory... Rallied the unit from a 14-point deficit in Week 3 to record first NFL win...First career NFL score came by receiving a two-point conversion pass from WR Jarvis Landry...Active, did not play in first two weeks...First overall selection of the 2018 NFL Draft...2017 Heisman Trophy Winner...Led Oklahoma to its third-consecutive Big 12 Championship and first College Football Playoff appearance in 2017.

RB Nick Chubb – Became the club's rookie rushing leader vs. Cin. in Week 16, posting 112 yards on 19 carries...Recorded fourth career 100-yard rushing performance in Week 16, the most in a single season by a rookie in franchise history...Currently sitting at 972 yards and eight TDs on the season, the most rushing TDs by a Browns rookie RB since 2014...Became the first player in franchise history to record a rushing TD and a receiving TD in consecutive games Week 12 at Cin...Set the franchise record for longest rushing score in team history on a 92-yard rushing TD in Week 10, finishing the game with a career-best 176 rushing yards...Rushed for the then longest TD run by a Browns rookie since 2003 on a 63-yard score in Week 4 at Oak, before breaking his own record in Week 10... 1,345 yards and 15 TDs in 2017, leading the Bulldogs to the College Football Playoff...Finished collegiate career ranked second in career rushing yards.

TE Darren Fells - Caught third TD of the season in Week 16 vs. Cin., logging a season-best three catches...Has played in all 15 games, starting 10, this season... Caught a career-long 49-yard score in Week 4 at Oak...Acquired in the offseason as an unrestricted free agent...Played in all 16 games in 2017 for the Lions, starting 13...Had a career-best 21 receptions for 311 yards in 2015 with the Cardinals.

Cleveland Browns at Baltimore Ravens | Regular Season Week 17, Game 16

OFFENSIVE RESERVES

OL Austin Corbett - Saw action in Week 16 vs. Cin...Inactive Weeks 13-15 (foot)... Has 10 games played this season...Started first career NFL game Week 5 vs. Bal... Saw first NFL game action in Week 2 at NO...Second-round pick (33rd overall) out of Nevada.

TE Seth DeValve - Logged one catch for one yard vs. Cin. in Week 16, starting fourth game of the season...Has five catches for 74 yards and a TD on the year... Recorded a 24-yard TD reception at Pit. in Week 8...Inactive from Weeks 2-4... Set career marks of 395 receiving yards and 33 catches in 2017, playing in all 16 games...Fourth-round pick in 2016 out of Princeton.

OL Desmond Harrison – Inactive Weeks 9-10, 12-16...Started Weeks 1-8 at LT... Became the first undrafted rookie to ever start at LT for the Browns...Joined the Browns as an undrafted free agent out of West Georgia...Transferred from Texas following the 2016 season.

WR Rashard Higgins - Shared the team lead with a season-best six catches for 60 yards and a TD vs. Cin. in Week 16...Has collected a reception in seven consecutive games...Caught four passes for 62 yards and a TD at Hou. in Week 13, with all four catches accounting for first downs...Currently sitting at 29 receptions for 426 yards and a career-best three TDs in 11 games played...Inactive Weeks 6-8 [knee]....Caught three passes for a season-best 66 yards and a TD in Week 5 vs. Bal...Started his first game of the season in Week 4 at Dak, leading the unit with 61 receiving yards on four catches...Played in 15 games with four starts in 2017.

RB Dontrell Hilliard – Recorded one catch for 15 yards vs. Cin. in Week 16...Caught a season-best four receptions for 40 yards Week 13 at Hou., adding three kick returns for a career-best 68 yards...Has 10 games played this season, recording 11 kick returns for 264 yards...Elevated to the active roster from the Browns' practice squad prior to Week 6...Spent Weeks 1-6 on the club's practice squad...Recorded 32 rushes for 82 yards and two receptions for 28 yards during the preseason... Signed as an undrafted free agent in 2018 out of Tulane.

RB Duke Johnson Jr. – Logged six receptions for 54 yards vs. Cin. in Week 16, adding 12 rushing yards to eclipse 600 scrimmage yards on the season...Has games this season of at least four receptions for the second consecutive season... Caught third TD in two games vs. Atl. in Week 10, leading the team with four catches...Matched a career-best with a season-high nine receptions for 78 yards and two TDs vs. KC in Week 9, his first career multi-TD game...Has a season total of 46 receptions for 426 yards and three TDs...Became the only NFL RB with at least 50 catches in each of the last three seasons...Was a third-round pick (77th overall) by the Browns in 2015 out of Miami (Fla.)...Finished career as Miami's all-time leader in rushing yards, all-purpose yards and kickoff return yards.

OL Kyle Kalis - Inactive Week 16 vs. Cin...Saw action in Week 15 at Den., his third consecutive game played...Elevated to the Browns' active roster off of the team's practice squad prior to Week 13...Spent the first 12 weeks of the season on the Browns' practice squad...Spent training camp with the Redskins before being waived during final roster cuts...Played in four games, starting two, for the Colts in 2017...Signed with Washington as an undrafted free agent in 2017 out of Michigan.

WR Breshad Perriman - Recorded two receptions for 76 yards vs. Cin. in Week 16...Has figures of five catches for 188 yards an a TD over the past three games, accounting for a 37.6 average...Caught a 31-yard TD reception on the unit's opening drive, his first TD as a member of the Browns, in Week 15 at Den...Opened the Browns' first offensive series with a career-long 66-yard reception on the unit's first play from scrimmage in Week 14 vs. Car... Finished Week 14 with two catches for 81 yards, his largest single-game receiving output as a member of the Browns... Currently sitting at 13 receptions for 295 yards through nine games played... Signed with the Browns prior to Week 6 after spending time on the Washington Redskins' roster...First-round draft pick by Baltimore in 2015 out of Central Florida.

WR Damion Ratley – Has 13 receptions for 144 yards in 12 games played this season...Had three receptions for 23 yards at TB in Week 7...Posted a career-best six receptions for 82 yards vs. LAC in first career start...Sixth-round pick (175th overall) of the 2018 NFL Draft...Recorded 47 receptions for 920 yards and eight TDs over a three-year span at Texas A6M.

QB Drew Stanton – Inactive Weeks 1-3 and Weeks 5-10, 12-16 (coach's decision)... Active, but did not play in Week 4 at Oak...Signed as an unrestricted free agent this past offseason...Spent 2013-17 in Arizona, making an appearance in 26 games during that span and starting the final two games of 2017...Prior to Ari., spent one season in Ind. and five seasons with the Detroit Lions...Originally drafted by the Lions with a second-round pick in the 2007 NFL Draft out of Michigan State.

QB Tyrod Taylor – Saw game action in Week 9, attempting and completing one pass for 11 yards...Active, did not play Weeks 5-8 and in Weeks 10, 12-16...Inactive Week 4 at Oak. (concussion)...Left the Week 3 matchup vs. NVJ in the first half due to injury...Notched season-best's by completing 22 passes for 246 yards and a TD at NO in Week 2...Acquired by trade from the Buffalo Bills...Led the Bills to the 2017 Wild Card round...Was selected to the Pro Bowl in 2015-16.

OL Earl Watford - Has 12 games played with two inactive games and one active, did not play game this season...Signed as a free agent on Aug. 28 after spending time in training camp with the Bears...Prior to joining Chicago this past offseason, spent first four NFL seasons with the Arizona Cardinals...Started nine games for the Cardinals in 2017...Has 55 career games played with 21 starts.



A LOOK AT THIS WEEK'S GAME

PROBABLE DEFENSIVE STARTERS

DE Myles Garrett - Has compiled 12.5 sacks, three forced fumbles, 43 tackles and three passes defensed on the season...Four multi-sack games in 2018...Tied for sixth in NFL with 12.5 sacks...Tied for 10th in NFL with three forced fumbles...Posted 19.5 sacks in just 24 career games, most by any Brown in their first two seasons...Named to the PFWA All-Rookie team...Was the first overall selection of the 2017 NFL Draft... Earned first-team All-America honors in 2015 and 2016, becoming Texas A&M's first ever No. 1 overall selection.

DT Larry Ogunjobi - Amassed one sack and four tackles vs Cin...Compiled 49 tackles and 5.5 sacks on the season while starting every game...Recorded a career-best two sacks at NO...Played in 14 games as a rookie in 2017...Finished last season with 32 tackles and one sack...Drafted in the third round (65th overall) of the 2017 NFL Draft out of Charlotte...With the selection, became Charlotte's first ever NFL draft pick after setting the school records for tackles (217), tackles for loss (49.0) and sacks (13).

DT Trevon Coley – Compiled 39 tackles, one half-sack, one fumble recovery and one safety on the season...Recorded a career-best seven tackles at Hou...Started 15 games in 2017, registering 41 tackles, two sacks, two passes defensed and one fumble recovery...His 41 tackles in 2017 led the Browns' defensive line...Originally signed by the Baltimore Ravens as an undrafted free agent on May 6, 2016 out of Florida Atlantic University...Signed by the Browns on Jan. 2, 2017.

DE Emmanuel Ogbah - Compiled three sacks, 37 tackles and seven passes defensed on the season...Recorded first fumble recovery of the season at Cin...Inactive for Weeks 2 and 3 due to injury...Started first 10 games of the 2017 season before being placed on IR (foot)...Finished the 2017 season with 29 total tackles, a career-high six passes defensed, two forced fumbles and a fumble recovery...Led the Browns with 5.5 sacks as a rookie in 2016, starting all 16 games...Was a second-round draft choice (32nd overall) by the Browns in 2016.

WILL Genard Avery - Compiled one sack, four tackles and one pass defensed vs Cin...Amassed 38 tackles, 4.5 sacks, four passes defensed, one forced fumble and one fumble recovery on the season...Seventh in NFL among rookies with 4.5 sacks... Fifth-round pick (150th overall) of the 2018 NFL Draft by the Browns...Registered 232 tackles at Memphis.

MIKE Joe Schobert - Compiled one sack, one forced fumble and two tackles vs Cin... Compiled 89 tackles, one interception, six passes defensed, two fumble recoveries, two forced fumbles and three sacks...2018 Pro Bowl selection...Second in the NFL with 142 total tackles last year...Played every defensive snap for the Browns since 2017 prior to getting injured in the third quarter vs. LAC...Played in all 16 games in each of his first two NFL seasons...Was a fourth-round selection (89th overall) of the 2016 NFL Draft.

SAM Jamie Collins Sr. - Leads the Browns with 95 tackles while recording three sacks, four passes defensed and one fumble recovery...Recorded first interception of the season at TB...Recorded first forced fumble of the season at Pit...Recorded first sack of the season at 0 ak...Started the first six games of 2017 before being placed on IR (knee)...Joined the Browns via trade following Week 8 of the 2016 season...Was a Pro Bowl selection and second-team All-Pro in 2015, along with being a Super Bowl XLIX Champion with the New England Patriots.

CB Terrance Mitchell - Compiled two forced fumbles, one interception, one fumble recovery, five passes defensed and 31 tackles on the season...Started nine games in 2017 with the Chiefs last year while accruing 52 tackles, four interceptions and 18 passes defensed...Appeared in seven games, recording 19 tackles and six passes defensed during the 2016 season...Originally selected in the seventh round (254th overall) by the Dallas Cowboys in the 2014 NFL Draft...Signed by the Browns as an unrestricted free agent on March 15, 2018.

CB T.J. Carrie - Compiled two interceptions, 68 tackles, two forced fumbles, one fumble recovery and eight passes defensed on the season...Recorded first fumble recovery of the season at TB...Recorded a career-high 12 tackles at Oak...Also recorded his first career sack at NO...Seventh-round pick (219th overall) by the Oakland Raiders out of Ohio...Acquired by the Cleveland Browns on March 15, 2018 as an unrestricted free agent.

S Damarious Randall – Tied for sixth in NFL with four interceptions...Amassed 78 tackles, nine passes defensed and one fumble recovery...Tied a career-high with his fourth interception of the season...His four interceptions are the most by a Brown since Tashaun Gipson recorded six in 2014...Recorded career-long 50-yard interception return at 0ak...Converted from CB to S this season...Started 12 games in 2017, registering 47 tackles, nine passes defenses, and a career-high four interceptions...In 2016, started nine games while posting 37 tackles, nine pass breakups and three interceptions... Selected in the first round by the Green Bay Packers (30th overall) of the 2015 NFL Draft...Acquired by the Browns via trade on March 14, 2018.

S Jabrill Peppers - Compiled 70 tackles, five passes defensed and two fumble recoveries on the season...Is the Browns' primary returner...Returned 25 punts for 219 yards and 18 kickoffs for 379 yards on the season...Started in 13 games during the 2017 season, amassing 57 tackles, one interception, three passes defensed...Returned 30 punts for 180 yards and 14 kickoffs for 318 yards...Selected by, the Browns in the first round (25th overall) of the 2017 NFL Draft out of Michigan.

DEFENSIVE RESERVES

LB Ray-Ray Armstrong - Originally signed by the St. Louis Rams as an undrafted free agent out of Miami (FL)...Signed by the Browns on Oct. 25, 2018.

DB Briean Boddy-Calhoun - Recorded 46 tackles, two passes defensed and one forced fumble on the season...Originally signed by the Jaguars as an undrafted free agent out of Minnesota...Claimed off waivers by the Browns on Sept. 4, 2016.

DB Juston Burris - Recorded one special teams tackle vs Cin...Selected in the fourth round (118th overall) by the New York Jets out of North Carolina St...Signed by the Browns on Nov. 7, 2018.

DL Carl Davis - Registered a career-best 19 tackles and one half-sack in 2017 for the Ravens...Selected in the third round (90th overall) of the 2015 NFL Draft out of Iowa... Claimed off of waivers the Browns on Sept. 2, 2018.

DB Phillip Gaines - Recorded six tackles on the season...Selected in the third round (87th overall) by the Kansas City Chiefs out of Rice...Claimed off of waivers by the Browns on Nov. 7, 2018.

LB D'Juan Hines - Recorded four special teams tackles on the season...Originally signed by the Los Angeles Chargers as an undrafted free agent out of Houston...Signed by the Browns on Sept. 22, 2018.

DB Derrick Kindred - Compiled 36 tackles and one pass defensed on the season... Tied for team-high seven special teams tackles...Recorded first interception and first forced fumble on the season at Pit...Started 10 games in 2017, finishing with 55 tackles before being placed on reserve/non-football injury (ankle) prior to Week 14.

DL Brian Price - Compiled 11 tackles on the season...Originally signed by the Green Bay Packers as an undrafted free agent on May 6, 2016 out of Texas-San Antonio... Added to the Browns' practice squad on Sept. 21, 2018.

DL Chris Smith - Compiled 21 tackles, one sack, one forced fumble and two passes defensed on the season...Selected in the fifth round (159th overall) by the Jacksonville Jaguars out of Arkansas...Signed by the Browns as an unrestricted free agent on March 15, 2018.

DL Chad Thomas - Third-round pick (67th overall) of the 2018 NFL Draft by the Browns... Started 33 of 49 games at Miami (Fla.), amassing 103 tackles, 11 sacks, eight passes defensed and two forced fumbles.

DB Tavierre Thomas - Tied for team-high seven special teams tackles on the season... Recorded first career tackle vs KC...Signed by the Arizona Cardinals as an undrafted free agent on Apr. 30, 2018 out of Ferris State University...Claimed off of waivers by the Browns on Sept. 2, 2018.

LB Tanner Vallejo - Compiled 20 tackles and seven special teams tackles on the season...Appeared in 15 games for the Bills during the 2017 season...Selected in the sixth round (195th overall) by the Bills out of Boise State...Claimed off of waivers by the Browns on Sept. 2, 2018.

DB Denzel Ward – Returned from injury to record a team-high five tackles before leaving the game due to injury vs Cin...Tied for second in NFL among rookies with three interceptions...Compiled 53 tackles, one forced fumble and two fumble recoveries on the season...Became the first Browns player to record two interceptions in his rookie debut since Clarence Scott in 1971...First-round pick (fourth overall) of the 2018 NFL Draft by the Browns.

DB Jermaine Whitehead - Originally signed by the San Francisco 49ers as an undrafted free agent on May 5, 2015...Claimed off of waivers by the Browns on Nov. 7, 2018.

LB Xavier Woodson-Luster - Recorded one special teams tackle vs Cin...Originally signed by the Oakland Raiders as an undrafted free agent on May 5, 2017...Signed by the Browns on Oct. 30, 2018.

DL Anthony Zettel - Compiled 14 tackles on the season...Drafted by the Detroit Lions in the sixth round (202nd overall) of the 2016 NFL draft...Signed by the Cleveland Browns on Sept. 6, 2018.

SPECIALISTS

P Britton Colquitt - Averaging 45.4 yards on 79 punts this season...Set Browns record for 40.6 net average in 2017, while also ranking fifth in the NFL setting a career-best gross average (47.6) for the season...Signed by the Browns as a free agent on Aug. 4, 2016.

LS Charley Hughlett - Recorded one forced fumble and four special teams tackles on the season...Has appeared in 63 career games, handling all of the Browns' long-snapping duties in that span...Added four special teams tackles in 2017, taking his career total to 13...Signed to the Browns' active roster from the Chiefs' practice squad on Dec. 24, 2014.

K Greg Joseph - Connected on 16 of 18 field goals and 22 of 26 PAT attempts this season...Recorded the game-winning field goal vs. Bal...Rookie out of Florida Atlantic, spent training camp with the Miami Dolphins...Converted 57 of 82 field goals over a four-year career at FAU...Finished career as FAU's all-time leader in scoring (336).



GIVE AND TAKE

After only forcing 13 turnovers in 2017, the Browns defense has already surpassed last season with a second-ranked 30 takeaways this year (17 interceptions, 13 fumble recoveries). It's the unit's most takeaways through the first 15 games of a season since 2001 (36). The unit currently has the fourth-most interceptions and ties for the most fumble recoveries in the NFL.

With the offense giving away 14 interceptions and seven fumbles this season, the Browns' turnover differential (+9) ties for the NFL's fourth-best tally. Last season, the Browns ranked last in the league with a -28 turnover differential.

2018 NFL TEAM LEADERS: TAKEAWAYS

	Team	Tot
1.	Chicago	36
2.	Cleveland	30
Зt.	Houston	27
Зt.	Miami	27
5.	L.A. Rams	26

2018 NFL TEAM LEADERS: INT

	Team	Int
1.	Chicago	27
2.	Miami	20
З.	New England	18
4.	Cleveland	17
5.	N.Y. Giants	16

2018 NFL TEAM LEADERS: OPP. FR

	Team	FR
lt.	Cleveland	13
lt.	Houston	13
Зt.	New Orleans	12
Зt.	Seattle	12
5t.	L.A. Rams	11
5t.	Washington	11

2018 TEAM NFL LEADERS: TURNOVER DIFF.

	Team	Takeaways	Giveaway	Diff
1.	Seattle	24	10	14
2t.	Chicago	36	24	12
2t.	Houston	27	15	12
4t.	Cleveland	30	21	9
4t.	Denver	24	15	9
4t.	New Orleans	24	15	9

With a combination of 14 players having at least one takeaway this season, the Browns tie with the Los Angeles Rams and Chicago Bears for the second-most number of defenders contributing to takeaways. The Indianapolis Colts are first with 16.

TURNING A NEGATIVE INTO A POSITIVE

In addition to its takeaway ability, the Browns defense has forced 103 plays for negative yards by its opponents, seventh in the NFL. Additionally, the unit's 60 forced negative rushing plays by their opponents are sixth in the league.

2018 NFL TEAM LEADERS: OPP. NEG. PLAYS

	Team	Tot
1.	Arizona	115
2.	Buffalo	112
З.	Carolina	111
4.	Tampa Bay	110
5.	Minnesota	106
6.	Indianapolis	105
7.	Cleveland	103
8t.	New Orleans	100
8t.	Pittsburgh	100
10.	San Francisco	99

ON THE ATTACK

The Browns defense is among the league's best in defending the pass, placing fourth in passes defensed (76).

2018 NFL TEAM LEADERS: PD

	Team	PD
1.	Chicago	95
2.	Houston	83
З.	Baltimore	80
4.	Cleveland	76
5.	Denver	75

Additionally, the defense's 76 pass breakups and 15 forced fumbles are tied for 12th and are fourth, respectively, in franchise history through the first 16 weeks of a season. Its 17 interceptions are the most since 2014 (19).

ALL-TIME BROWNS TEAM LEADERS: PD (WEEKS 1-16)

	Year	PD
1.	2001	124
2.	1991	103
2. 3.	1994	93
4. 5.	2014	91
5.	2007	84
6.	2013	80
7t.	2010	79
7t.	1992	79
7t.	1993	79
10t.	2006	77
10t.	2012	77
12t.	2018	76
12t.	2000	76



ALL-TIME BROWNS TEAM LEADERS: FF (WEEKS 1-16)

	Year	FF
1.	1992	20
2.	2001	19
З.	2012	16
4.	2018	15
5.	2002	14

SAFETY PIN

In Week 7, DL **Trevon Coley** stopped Tampa Bay Buccaneers RB Peyton Barber in his own end zone for a safety and the unit's first defensive scoring play of the season. The safety marked the 22nd in franchise history and was the first one since 2014.

The Browns, along with the Buffalo Bills, Jacksonville Jaguars, San Francisco 49ers, Los Angeles Rams, Pittsburgh Steelers and Chicago Bears are the only teams in the NFL to have at least one safety this season.

DB DOMINANCE

As a DB unit, the Browns are among the top-ranked teams in the NFL in forced fumbles (seven), interceptions (13) and opponent fumble recoveries (six).

2018 NFL DB UNIT LEADERS: FF

	Team	FF
1.	Washington	11
2.	New Orleans	9
З.	Seattle	8
4t.	Cleveland	7
4t.	Indianapolis	7

2018 NFL DB UNIT LEADERS: FR

	Team	FR
1.	Houston	7
2t.	Cleveland	6
2t.	New Orleans	6
2t.	Seattle	6
5.	Tampa Bay	5

2018 NFL DB UNIT LEADERS: INT

	Team	Int
1.	Chicago	21
2.	Miami	16
З.	New England	15
4t.	Cleveland	13
4t.	L.A. Rams	13

TEAM NOTES

A FORCE UP FRONT

With 22.5 sacks this season, the Browns DL unit ranks eighth in the AFC. Additionally, it's tied for fourth in the conference with four forced fumbles and third in the NFL with 12 passes batted down.

2018 AFC DL UNIT LEADERS: SACK

	Team	Sacks
1.	Kansas City	32.5
2.	Cincinnati	30.5
З.	Houston	29
4.	Indianapolis	28.5
5.	L.A. Chargers	26.5
6t.	Miami	24
6t.	Jacksonville	24
8.	Cleveland	22.5
9.	Pittsburgh	18.5
10.	Buffalo	17

2018 AFC DL UNIT LEADERS: FF

	Team	FF
lt.	Houston	8
lt.	Kansas City	8
З.	Buffalo	7
4t.	Cleveland	4
4t.	Indianapolis	4
4t.	Miami	4
4t.	New England	4

2018 NFL DL UNIT LEADERS: PD

	Team	PD
1.	Denver	16
2.	Cincinnati	13
З.	Cleveland	12
4.	Buffalo	11
5t.	Indianapolis	9
5t.	Baltimore	9

As a defense, the Browns' 15 forced fumbles tie for seventh among all NFL teams.

2018 NFL TEAM LEADERS: FF

	Team	FF
1.	New Orleans	19
2t.	Houston	18
2t.	Kansas City	18
2t.	Washington	18
5t.	Buffalo	16
5t.	Chicago	16
7t.	Cleveland	15
7t.	Indianapolis	15
7t.	Seattle	15



TEAM NOTES

GET REDY

The Browns offense is sixth in the NFL in the red zone with a 67.4 touchdown efficiency, 8.6 percent ahead of the league average. Last year, the Browns finished tied for 25th in the NFL in red-zone touchdown efficiency with a 48.7 average, 4.7 percent below the league average.

2018 NFL TEAM LEADERS: RED-ZONE TOUCHDOWN EFFICIENCY

	Team	RZ Drives	RZ TDs	Eff.
1.	Pittsburgh	46	35	76.1
2.	Cincinnati	44	32	72.7
З.	Kansas City	68	49	72.1
4.	Indianapolis	57	40	70.2
5.	New Orleans	66	46	69.7
6.	Cleveland	46	31	67.4
7t.	Arizona	26	17	65.4
7t.	Seattle	52	34	65.4
9.	Chicago	51	33	64.7
10.	Atlanta	46	29	63.0

The Browns offense has posted an average of 5.24 red-zone points this season, the ninth most in the NFL.

2018 NFL TEAM LEADERS: RED ZONE POINTS AVG

	Team	Drives	Scores	Pts	Avg
1.	Kansas City	68	66	390	5.74
2t.	Cincinnati	44	41	247	5.61
2t	Pittsburgh	46	40	258	5.61
4.	New Orleans	66	61	368	5.58
5.	Indianapolis	57	52	316	5.54
6.	Seattle	52	47	276	5.31
7t.	Chicago	51	46	269	5.27
7t.	Arizona	26	23	137	5.27
9.	Cleveland	46	41	241	5.24
10.	Green Bay	47	43	244	5.19

RUNNING THE FIELD

The Browns offense posted 1,843 rushing yards on 397 attempts for 15 touchdowns through the first 16 weeks of the 2018 NFL season. The Browns' 1,843 total rushing yards and 4.64 rushing average each rank ninth in the NFL, while the unit's 15 rushing scores are tied for seventh. Moreover, the Browns have the second-best rushing average (4.66) in the NFL since 2016 and finished sixth in the league last season with a 4.46 rushing average.

2016-18 NFL TEAM LEADERS: RUSH AVG

	Team	Att	Yds	Avg
1.	Green Bay	1,080	5,046	4.67
2.	Cleveland	1,131	5,269	4.66
З.	Dallas	1,396	6,478	4.64

2018 NFL TEAM LEADERS: RUSH TD

	Team	Att	TD
1.	New Orleans	444	25
2.	L.A. Rams	417	22
Зt.	Denver	344	18
Зt.	New England	448	18
5.	Baltimore	500	17
6.	Pittsburgh	325	16
7t.	Cleveland	397	15
7t.	Carolina	379	15
7t.	L.A. Chargers	369	15
7t.	Tennessee	438	15

2018 NFL TEAM LEADERS: RUSH (10+ YDS)

	Team	10+
1.	Seattle	73
2.	Carolina	66
Зt.	Dallas	60
Зt.	L.A. Chargers	60
5t.	L.A. Rams	58
5t.	New England	58
5t.	Tennessee	58
8.	San Francisco	57
9t.	Cleveland	54
9t.	Baltimore	54

2018 NFL TEAM LEADERS: RUSH (20+ YDS)

	Team	20+
1.	Kansas City	19
2.	Cleveland	18
3t.	Chicago	16
Зt.	Seattle	16
5t.	Carolina	15
5t.	L.A. Chargers	15
5t.	N.Y. Giants	15

2018 NFL LEADERS: RUSH TD (20+ YDS)

	Team	20+ TD
1t.	Cleveland	4
lt.	Denver	4
lt.	N.Y. Giants	4

2018 NFL TEAM LEADERS: RUSH (50+ YDS)

	Team	50+
1.	N.Y. Giants	5
2t.	Cleveland	3
2t.	Miami	З
2t.	N.Y. Jets	3



TEAM NOTES

2018 NFL LEADERS: RUSH TD (50+ YDS)

	Team	50+ TD
1.	N.Y. Giants	4
2.	Miami	3
3t.	Cleveland	2
Зt.	N.Y. Jets	2
Зt.	San Francisco	2
Зt.	Tennessee	2
Зt.	Washington	2

2018 NFL TEAM LEADERS: RUSH YDS

	Team	Att	Yds
1.	Seattle	500	2,378
2.	Baltimore	500	2,145
З.	L.A. Rams	417	2,076
4.	Carolina	379	2,025
5.	Tennessee	438	1,930
6.	Dallas	417	1,912
7.	New England	448	1,906
8.	Houston	439	1,887
9.	Cleveland	397	1,843
10.	New Orleans	444	1,841

2018 NFL TEAM LEADERS: RUSH AVG

	Team	Att	Yds	Avg
1.	Carolina	379	2,025	5.34
2.	Green Bay	320	1,621	5.07
З.	Denver	344	1,725	5.01
4.	L.A. Rams	417	2,076	4.98
5.	Kansas City	360	1,756	4.88
6t.	L.A. Chargers	369	1,757	4.76
6t.	Seattle	500	2,378	4.76
8.	Miami	346	1,639	4.74
9.	Cleveland	397	1,843	4.64
10.	Dallas	417	1,912	4.59

2018 NFL TEAM LEADERS: RUSH YDS/G

	Team	G	Yds	Yds/G
1.	Seattle	15	2,378	158.5
2.	Baltimore	15	2,145	143.0
З.	L.A. Rams	15	2,076	138.4
4.	Carolina	15	2,025	135.0
5.	Tennessee	15	1,930	128.7
6.	Dallas	15	1,912	127.5
7.	New England	15	1,906	127.1
8.	Houston	15	1,887	125.8
9.	Denver	14	1,725	123.2
10.	Cleveland	15	1,843	122.9

In franchise history, the Browns rushed for some of the club's best numbers to date. The team's 15 rushing scores are its most since 2014, while its 1,843 rushing yards are its most since 1999 and its 4.64 rushing average is ranked 10th all time. Additionally, the unit is fifth in rushing first downs (92) and ties for the thirdmost total rushing plays for 10-plus yards since 1994 (54). Since the franchise came back to Cleveland in 1999, the 2018 team has posted rushing totals that are top three in nearly every category.

ORANGE RUSH

1999-2018 BROWNS TEAM LEADERS: RUSH AVG

	Year	Att	Yds	Avg
1.	2016	288	1,357	4.71
2.	2018	397	1,843	4.64
З.	2017	337	1,536	4.56

1999-2018 BROWNS TEAM LEADERS: RUSH YDS

	Year	Att	Yds
1.	2018	397	1,843
2.	2009	403	1,709
З.	2007	378	1,596

1999-2018 BROWNS TEAM LEADERS: RUSH 10+ YDS

	Year	10+
1.	2009	57
2.	2007	55
3t.	2018	54
Зt.	2016	54

1999-2018 BROWNS TEAM LEADERS: RUSH TD

	Year	<u></u>
1.	2014	17
2.	2018	15
Зt.	2007	13
Зt.	2016	13
Зt.	2010	13

1999-2018 BROWNS TEAM LEADERS: RUSH 1ST DOWN

	Year	lst
1.	2007	110
2.	2009	102
З.	2017	97
4.	2004	94
5.	2018	92



A WELL-RECEIVED AVERAGE

The Browns WRs have combined for a yards-per-game average of 259.0, the club's fourth-highest mark in history. Their 22.0 receptions-per-game average rank third in Browns annals and their 11.8 receiving average ranks tied for ninth in the league this season.

ALL-TIME BROWNS TEAM LEADERS: YDS/G

	Year	Yds/ <u>G</u>
1.	2013	273.3
2.	1981	271.2
З.	2015	259.8
4.	2018	259.0

ALL-TIME BROWNS TEAM LEADERS: REC/G

	Year	Rec/G
1.	2013	23.7
2.	2015	23.2
З.	2018	22.0

2018 NFL TEAM LEADERS: REC AVG

	Team	Avg
1.	Kansas City	13.1
2.	Tampa Bay	13.0
З.	San Francisco	12.9
4.	L.A. Rams	12.8
5.	L.A. Chargers	12.4
6t.	Seattle	12.3
6t.	Houston	12.3
8.	Green Bay	12.0
9.	Cleveland	11.8
10.	New England	11.7

TAKING OFFENSE

The Browns offensive unit has accrued the AFC's seventh-most touches (727) and scrimmage yards (5,728). Additionally, the Browns are tied for fourth in the NFL with four successful two-point conversions, also tied for the best total by a Browns team (1994).

2018 NFL TEAM LEADERS: 2PT

	Team	<u>2pt</u>
1.	L.A. Chargers	6
2t.	L.A. Rams	5
2t.	Philadelphia	5
4t.	Cleveland	4
4t.	Indianapolis	4
4t.	New Orleans	4
4t.	Pittsburgh	4

2018 AFC TEAM LEADERS: SCRIM YDS

	Team	Scrim Yds
1.	Kansas City	6572
2.	Pittsburgh	6267
З.	New England	6061
4.	L.A. Chargers	5897
5.	Indianapolis	5870
6.	Houston	5818
7.	Cleveland	5728

2018 AFC TEAM LEADERS: OFFENSIVE TOUCHES

	Team	Tot
1.	Baltimore	820
2.	New England	802
З.	Indianapolis	780
4.	Houston	759
5.	Pittsburgh	753
6.	Kansas City	729
7.	Cleveland	727

MAKING STRIDES

The Browns' Week 12 35-20 win over Cincinnati Bengals, marked their first on the road since October 2015 and gave the club its first back-to-back victories since November 2014. Additionally, they won back-to-back games by double digits for the first time since 2013 and moved to 4-6-1 on the season, their most wins since 2014.

Following Week 16, the Browns are currently 3-1-1 in division play, their best start since the formation of the AFC North in 2002. The team also swept the Bengals for the first time in a season since 2002 and put together three straight wins (Weeks 14-16) for the first time in 2018 and for the first time since 2014.

Following an 0-16 2017 season, The Browns' seven-game win improvement from last year is the team's biggest turnaround in history. Prior to 2018, the club's best turnarounds were six-game improvements from 1975-76 and 2006-07.



TEAM NOTES

THE HARD YARDS

The current Browns team is posting some of its best yardage numbers in franchise history.

ALL-TIME BROWNS TEAM LEADERS: TOT NET YDS/G

	Year	Tot Yds/G
1.	1981	369.7
2.	1953	365.9
З.	2018	364.9

ALL-TIME BROWNS TEAM LEADERS: SCRIM YDS/G

	Year	Scrim Yds/G
1.	1981	391.8
2.	1953	386.3
З.	1952	385.4
4.	1979	382.4
5.	2018	381.9

ALL-TIME BROWNS TEAM LEADERS: TOT NET YDS

	Year	Tot Yds/G
1.	1981	5,915
2.	1979	5,772
З.	2007	5,621
4.	1980	5,588
5.	1983	5,583
6.	2018	5,474

ALL-TIME BROWNS TEAM LEADERS: SCRIM YDS

	Year	Scrim Yds/G
1.	1981	6,268
2.	1979	6,119
З.	1983	5,854
4.	1980	5,805
5.	2007	5,761
6.	2013	5,755
7.	2018	5,728

HALF AT IT

The offense's 28 first-half points in the Week 12 victory at Cincinnati were their most since Dec. 1, 1991 at Indianapolis (31).

SETTLING THE SCORE

The Browns' 22.3 points-per-game average and 2.73 touchdownsper-game average are both the highest marks by a Browns team since 2007, when the team averaged 25.1 points per game and 2.88 touchdowns per game.

Cleveland Browns at Baltimore Ravens | Regular Season Week 17, Game 16

BIG-TIME SECURITY

The team's Week 10 starting OL of LT **Greg Robinson**, LG **Joel Bitonio**, C **JC Tretter**, RG **Kevin Zeitler** and RT **Chris Hubbard** didn't allow a sack for the first time since Dec. 27, 2015. The group also aided the Browns' on the ground with 211 rushing yards, their most since Week 17 last year. Following a Week 11 bye, the group again kept defenders from the QB in Weeks 12 and 13, marking the first time the Browns haven't allowed a sack in three straight games since 1988. The unit did so again in Week 16.

2018 NFL TEAM LEADERS: SACKS ALLOWED (SINCE WEEK 9)

	Team	G	Att	Sacked
1.	Cleveland	7	225	5
2.	Indianapolis	7	266	7
Зt.	New England	7	246	9
Зt.	New Orleans	8	251	9

SPECIAL FORCES UNIT

The Browns added experience to the special teams coaching staff, welcoming special teams coordinator Amos Jones. Jones, who most recently was special teams coordinator for the Arizona Cardinals for the past five seasons, is no stranger to the AFC North, having been on the Pittsburgh Steelers' staff from 2007-12. Under Jones' tutelage, two Cardinals special teamers were selected to Pro Bowls and K Chandler Catanzaro tied the NFL record for most consecutive made field goals to begin a career (17) in 2014. In his first season in the desert in 2013, Jones guided P Dave Zastudil to tie the NFL lead with 35 punts inside the 20-yard line. With the Steelers, Jones was a member of a staff that won Super Bowl XLIII, developed WR Antonio Brown into a Pro Bowl kick returner in 2011 and helped Pittsburgh lead the NFL with a franchise record of 1,581 return yards in 2009. Jones has a total of 37 years of coaching experience at the high school, college and professional levels.

HOME SWEET HOME

The Browns finished their 2018 home slate 5-2-1 (.688), their second-best winning percentage in Cleveland since 1999, behind the 7-1 Browns team in 2007 (.875). The club also finished the season with three consecutive wins at home, its longest stretch since 2014. Additionally, the Browns went 2-0-1 (.833) at home against the AFC North, their best division record all time at home. It also leads all AFC North teams in home division play this season.

Offensively at home, the Browns posted the league's third-best rushing average (4.93), fourth-most scrimmage yards (3,206), fourth-most rushing yards (1,100), sixth-most rushing yards per game (137.5), sixth-most total net yards (3,034), seventh-most rushing first downs (55) and ninth-most receiving yards and gross passing yards (2,106).

Defensively in Cleveland, the Browns tallied the NFL's fifth-most passes defensed (43), tie for the fifth-most forced fumbles (eight) and tie for the sixth-most interceptions (nine).



RETURN POLICY

Browns returners have combined for the league's llth-most punt return yards (244), eighth-most kickoff return yards (776) and ninth-most total kick return yards (1,020) in 2018.

2018 NFL TEAM LEADERS: TOTAL KICK RETURN YDS

	Team	PR Yds	KR Yds	Tot Yds
1.	N.Y. Jets	324	1,168	1,492
2.	Cincinnati	235	984	1,219
З.	Kansas City	258	949	1,207
4.	N.Y. Giants	212	955	1,167
5.	L.A. Rams	296	834	1,130
6.	Miami	284	820	1,104
7.	San Francisco	180	919	1,099
8.	Baltimore	404	670	1,074
9.	Cleveland	244	776	1,020
10.	L.A. Chargers	358	653	1,011

BUILDING BLOCKS

With their opponents successfully converting 26 of 33 field goals, two of which were blocked by Browns, the team's field goal block unit is ranked seventh in the NFL in opponent field goal percentage (78.8).

2018 NFL TEAM LEADERS: OPPONENT FG PCT

	Team	FGM	FGA	Pct
1.	Detroit	19	28	67.9
2.	New Orleans	15	21	71.4
З.	Green Bay	22	30	73.3
4.	L.A. Chargers	22	29	75.9
5.	Seattle	23	30	76.7
6.	Miami	24	31	77.4
7.	Cleveland	26	33	78.8
8.	Baltimore	19	24	79.2
9.	Arizona	23	29	79.3
10.	Washington	20	25	80.0

BONUS BALL

The Browns tied a franchise record by playing in their fourth overtime game in Week 7 this year. The team also played in four in 1989. The Browns are the first NFL team since Arizona in 2011 to play four overtime games in a season.

UNDEFEATED UNDER 21

In 2018, the Browns have held their opponent to 20 or fewer points on seven occasions and hold a perfect 7-0 record in those instances.

PERFECT IN PRIMETIME

The Browns are 2-0 in primetime games this season and are 24-32 (.429) all time, including a 2-0 mark on Saturday nights.

STREAK STOPPER

Against the Broncos at Denver in Week 15, the 2018 Browns snapped an 11-game losing streak against Denver. It was the longest active losing streak by one franchise against another, per Elias Sports, and it was the Browns' first win in Denver since October 8, 1990.

AWAKEN THE SLEEPING GIANT

General Manager **John Dorsey** was named to his current position on Dec. 7, 2017, following Week 13 of the 2017 NFL season. Since then, Dorsey has enhanced the roster through free agency and trades, as well as taking advantage of the Browns' draft selections.

Dorsey also bolstered the roster off the field, headlined by the additions of Assistant General Manager **Eliot Wolf** and vice president of player personnel **Alonzo Highsmith**. Both Wolf and Highsmith's connection to Dorsey spans from the trio's time and experience with the Green Bay Packers. Dorsey was first hired by the Packers as a college scout, joining Hall of Famer Ron Wolf's staff, who is also the father of Eliot.

Dorsey served as general manager of the Kansas City Chiefs from 2013-16. During that time, Dorsey's teams earned three postseason berths and a 2016 AFC West title. The Chiefs also won at least nine games a year in that span and registered a 43-21 (.672) overall record, the NFL's fourth-highest winning percentage.

As the Chiefs' GM, Dorsey selected three players who went on to earn first team All-Pro honors and were also selected to multiple Pro Bowls, including TE Travis Kelce (third round, 2013), CB Marcus Peters (first round, 2015) and WR Tyreek Hill (fifth round, 2016). In 2017, he drafted RB Kareem Hunt (third round), who led the NFL in rushing during his rookie season and was selected to the Pro Bowl. The year prior in 2016, LB D.J. Alexander (sixth round, 2015) was also selected to the Pro Bowl.

APRIL SHOWERS BRING PRO BOWL FLOWERS

Dorsey's career success in the spring has been evident in the winter, as he's selected a rookie Pro Bowler in each NFL Draft since 2015.

DORSEY'S DRAFT SELECTIONS TO MAKE THE PRO BOWL AS ROOKIES SINCE 2015

Year	Rnd	Pick	Overall	Player	Pos	College
2018	1	4	4	Denzel Ward	CB	Ohio State
2017	З	22	86	Kareem Hunt	RB	Toledo
2016	5	28	165	Tyreek Hill	WR	West Alabama
2015	1	18	18	Marcus Peters	СВ	Washington





WR | **80 JARVIS LANDRY**

LEADING LANDRY

WR **Jarvis Landry** finished 2017 with a league-best 112 receptions for 987 yards and a career-best nine touchdowns. Not only did his number of receptions pace the NFL, but it was the best in the league since 2015 and marked a new career high. Since last year, Landry is seventh among all NFL receivers in receptions (188).

2017-18 NFL RECEIVING LEADERS: REC

	Player	G	Tgt	Rec
1.	Michael Thomas	31	289	224
2.	Antonio Brown	29	331	205
З.	Adam Thielen	31	291	201
4.	DeAndre Hopkins	30	321	199
5.	Keenan Allen	31	288	195
6.	Julio Jones	31	305	192
7.	Jarvis Landry	31	301	188

1ST-AND-JUICE

Since 2014, Landry is ninth in the NFL in receptions caught for first downs (259).

2014-18 NFL RECEIVING LEADERS: 1ST-DOWN

	Player	G	Tgt	Rec	lst
1.	Julio Jones	76	800	515	373
2.	Antonio Brown	76	859	576	367
З.	DeAndre Hopkins	78	791	464	339
4.	Mike Evans	76	710	389	309
5.	Demaryius Thomas	79	734	448	272
6.	T.Y. Hilton	76	643	373	269
7.	Larry Fitzgerald	77	663	453	265
8.	Travis Kelce	78	570	405	260
9.	Jarvis Landry	79	710	476	259

Cleveland Browns at Baltimore Ravens | Regular Season Week 17, Game 16

PLAYER NOTES

SEEING RED

Landry posted career highs in red-zone receiving and red-zone touchdowns last year with 17 receptions and all nine of his 2017 scores coming inside the 20. His 17 receptions paced all NFL players on the year, while his touchdowns were second to only Seattle's Jimmy Graham (10). Landry continues to impress in the red zone in 2018.

2017-18 NFL RECEIVING LEADERS: RED-ZONE REC

	Player	G	Tgt	Rec
1.	Alvin Kamara	31	38	32
2.	Michael Thomas	31	40	30
З.	Davante Adams	29	45	29
4.	Zach Ertz	29	43	26
5.	Jarvis Landry	31	38	25

2017-18 NFL RECEIVING LEADERS: RED-ZONE TD

	Player	G	Rec	TD
1.	Davante Adams	29	29	19
2t.	Zach Ertz	29	26	15
2t.	DeAndre Hopkins	30	23	15
4.	Travis Kelce	30	24	14
5t.	Jimmy Graham	31	18	12
5t.	Alshon Jeffery	28	14	12
5t.	Michael Thomas	31	30	12
8t.	Jarvis Landry	31	25	11
8t.	Four Others			11

5 AND 50

In his first five seasons, Landry has recorded at least five receptions and 50 receiving yards in 44 games. The tally is sixth best in the league since 2014. His total of 37 games through last season tied with Cincinnati's A.J. Green (2011-14) for the most by any NFL player in the first four years of a career (2014-17).

2014-18 NFL RECEIVING LEADERS: GAMES WITH 5+ REC AND 50+ REC YDS.

	Player	Tot
1.	Antonio Brown	61
2.	Julio Jones	59
З.	DeAndre Hopkins	53
4.	Demaryius Thomas	51
5.	Larry Fitzgerald	45
6.	Jarvis Landry	44

Now in his fifth NFL season, Landry's 44 games rank seventh all time among players in their first five years, along with Chad Johnson (2001-05) and Jimmy Graham (2010-14). With five games left in 2018, Landry is only three games shy of Antonio Brown's (2011-14) record mark of 47 games.



HIGH-FIVE

The only player in the NFL to have at least five receptions in all 16 games last year, Landry became just the fourth player (fifth time overall) to accomplish the feat. He joined Jimmy Smith (2001), Pierre Garcon (2013) and Brown (2013-14).

His streak of 20 games (min. five receptions) that dated back to the 2016 season was the longest active and was the second longest in league history.

NFL ALL-TIME RECEIVING STREAKS: CONSECUTIVE GAMES WITH 5+ RECEPTIONS

	Player	Tot	<u>Streak</u>
1.	Antonio Brown	36	Sept. 8, 2013-Oct. 1, 2015
2.	Jarvis Landry	20	Jan. 1, 2017-Sept. 30, 2018
З.	Laveranues Coles	19	Sept. 29, 2002-Oct. 12, 2003

AN UNSTOPPABLE FOURCE

With a streak that dated back to the 2016 season, Landry posted 22 consecutive games with at least four receptions. The total ties with Hall of Famer Cris Carter, Herman Moore and Davante Adams for the 12th-longest streak in NFL history and was the longest active streak in the league when it ended in Week 6.

NFL ALL-TIME NFL RECEIVING LEADERS: CONSECUTIVE GAMES WITH 4+ REC

	Player	Tot	<u>Streak</u>
1.	Julio Jones	38	Sept. 8, 2013-Sept. 18, 2016
2.	Antonio Brown	36	Sept. 8, 2013-Oct. 1, 2015
З.	Sterling Sharpe	34	Oct. 4, 1992-Oct. 9, 1994
4.	Marvin Harrison	30	Oct. 14, 2001-Sept. 7, 2003
5.	Odell Beckham Jr.	28	Oct. 19, 2014-Sept. 25, 2016
6.	Odell Beckham Jr.	27	Oct. 9, 2016-Nov. 25, 2018
7.	Michael Thomas	26*	Oct. 22, 2017-Pres.
8t.	Brandon Marshall	24	Nov. 25, 2012-Sept. 14, 2014
8t.	Lionel Taylor	24	Nov. 6, 1960-Sept. 21, 1962
10t.	Antonio Brown	23	Oct. 25, 2015-Dec. 11, 2016
10t.	Haywood Jeffires	23	Sept. 8, 1991-Nov. 1, 1992
12t.	Jarvis Landry	22	Jan. 1, 2017-Oct. 7, 2018
12t.	Cris Carter	22	Sept. 3, 1995-Oct. 6, 1996
12t.	Herman Moore	22	Dec. 25, 1994-Sept. 29, 1996
12t.	Davante Adams	22	Nov. 6, 2017-Pres.

*Active

400 Club

With 476 career receptions, Landry is just one of eight players to have 400-plus catches since 2014, including Brown (576), Jones (515), Demaryius Thomas (448), Larry Fitzgerald (453), Golden Tate (442), DeAndre Hopkins (464) and Travis Kelce (405).

TWO AT A TIME

Since Week 2 of his rookie season in 2014, Landry has caught at least two passes in 78 consecutive games. His streak is the best in the NFL since 2014 and is the second longest that's active, behind only Pittsburgh's Antonio Brown (114).

2014-18 NFL RECEIVING LEADERS: CONSECUTIVE GAMES WITH 2+ REC (ACTIVE STREAK)

	Player	Tot	Streak
1.	Jarvis Landry	78	Sept. 14, 2014-Pres.
2t.	Larry Fitzgerald	76	Sept. 14, 2014-Pres.*
2t.	Antonio Brown	76	Sept. 7, 2014-Pres.*

*Missed two games due to injury

ALL-TIME NFL RECEIVING LEADERS: CONSECUTIVE GAMES WITH 2+ REC (ACTIVE STREAK)

	Player	Tot	Streak
1.	Antonio Brown	115	Oct. 23, 2011-Pres.
2.	Jarvis Landry	78	Sept. 14, 2014-Pres.
З.	Larry Fitzgerald	76	Sept. 14, 2014-Pres.

ALL-TIME NFL RECEIVING LEADERS: CONSECUTIVE GAMES WITH 2+ REC

	Player	Tot	Streak
1.	Tim Brown	147	Oct. 10, 1993-Oct. 27, 2002
2.	Jerry Rice	146	Sept. 8, 1991-Sept. 9, 2001
З.	Antonio Brown	115*	Oct. 23, 2011-Pres.
4.	Marvin Harrison	110	Oct. 20, 1996-Nov. 2, 2003
5.	Larry Fitzgerald	97	Nov. 21, 2004-Dec. 19, 2010
6.	Cris Carter	91	Dec. 21, 1991-Dec. 7, 1997
7.	Reggie Wayne	82	Sept. 13, 2009-Nov. 30, 2014
8.	Marshall Faulk	81	Nov. 23, 1997-Sept. 14, 2003
9.	Jarvis Landry	78*	Sept. 14, 2014-Pres.
10.	Roddy White	77	Dec. 23, 2007-Nov. 25, 2012

*Active

ROAD DAWG

In away stadiums since 2014, Landry is ranked third in the league for most receptions (260), tied for fourth in receptionsper-game average (6.7), sixth in receiving first downs (135) and 10th-most receiving yards (2,492).

NOT HALF BAD

Through the first half of the 2018 season, Landry's receptionsper-game average (6.1) and receptions (49) both rank tied for second by a Brown in the first half of a season.



DOUBLE TROUBLE

Since his sophomore season in 2015, Landry has reeled in doubledigit receptions in eight games, tied for the league's fourth-best total in that span. He's also caught 11 passes or more in four games, also tied for fourth in the NFL.

2015-18 NFL RECEIVING LEADERS: GAMES WITH 10+ REC

	Player	<u> </u>
1.	Antonio Brown	16
2.	Julio Jones	10
Зt.	Zach Ertz	9
Зt.	Larry Fitzgerald	9
Зt.	Michael Thomas	9
6.	Jarvis Landry	8

2015-18 NFL RECEIVING LEADERS: GAMES WITH 11+ REC

	Player	Tot
1.	Antonio Brown	9
2t.	Keenan Allen	6
2t.	Julio Jones	6
4t.	Zach Ertz	5
4t.	Michael Thomas	5
6t.	Jarvis Landry	4
6t.	Stefon Diggs	4
6t.	Adam Thielen	4

A HANDFUL OF CATCHES

Landry has registered at least five catches in 57 career games, giving him the best mark all time among players in their first five seasons. His total is seven ahead of the next-best total of 49 belonging to Green (2011-15) and Hopkins (2013-17). Additionally, he's tied for fourth in the NFL since 2014, behind Brown (65), Jones (59), D. Thomas (58) and Hopkins (58).

2014-18 NFL RECEIVING LEADERS: GAMES WITH 5+ REC

	Player	Tot
1.	Antonio Brown	65
2.	Julio Jones	59
Зt.	Demaryius Thomas	58
Зt.	DeAndre Hopkins	58
5.	Jarvis Landry	57

ALL-TIME NFL RECEIVING LEADERS: GAMES WITH 5+ REC THROUGH FIRST FIVE YEARS

	Player	Years	Tot
1.	Jarvis Landry	2014-18	57
2t.	A.J. Green	2011-15	49
2t.	DeAndre Hopkins	2013-17	49

ALL-PURPOSE PLAYER

Landry's 6,231 all-purpose yards (2014-17) rank fifth compared to the rest of active players in each of their first four seasons. Currently in his fifth season, Landry's 7,197 all-purpose yards are eighth among active players in their first five years.

NFL ALL-PURPOSE YDS LEADERS: ACTIVE PLAYERS THROUGH FIRST FIVE YEARS

	Player	Years	A-P Yds
1.	Darren Sproles	2005-10	9,956
2.	Ted Ginn Jr.	2007-11	8,525
З.	Adrian Peterson	2007-11	8,477
4.	Le'Veon Bell	2013-17	8,000
5.	Antonio Brown	2010-14	7,837
6.	LeSean McCoy	2009-13	7,600
7.	Frank Gore	2005-09	7,392
8.	Jarvis Landry	2014-18	7,197

KEEPIN' IT 100

Landry is the first Brown to record at least 100 yards in three contests in a season since Terrelle Pryor in 2016.

FAMILIAR FACES

Landry's 186 career receptions (third), 6.4 receptions-per-game average (tied for fifth), 111 receiving first downs (fourth) and 1,997 receiving yards (fifth) all rank in the NFL's top 10 among receivers facing division opponents since 2014.

TURNPIKE COMPANY

Landry and Brown are the only players to record the following receiving milestones since 2014:

1.100 receptions in 2017 (Landry 112, Brown 101).

2. 200 total receptions from 2016-17 (Brown 207, Landry 206).

- **3.** 300 total receptions from 2015-17 (Brown 343, Landry 316).
- 4. 400 total receptions from 2014-17 (Brown 472, Landry 400).

JarVIs Landry

Landry collected six points on nine receiving touchdowns last year. The total not only beat his previous career high by four, but also tied for the fourth-best total in the league. Since 2017, Landry's receiving touchdowns mark (12) ties for 15th in the league among WRs, While his 13 overall scores are tied for 12th among the same group.

THE MORE YOU CAN DO

in Week 16, Landry recorded four receptions for 47 yards and completed a 63-yard pass to WR Breshad Perriman, the longest completion by a Brown who isn't a QB in history.



3RD DOWN'S A CHARM

Landry proved to be a go-to target on third downs last season, tying for the fourth-best receptions total (28) in the NFL, a new career high. Since then, Landry's 50 receptions are one of the best numbers in the league, no different than when he entered the league in 2014.

2017-18 NFL RECEIVING LEADERS: 3RD-DOWN REC

	Player	G	Tgt	Rec
1.	Adam Thielen	31	98	62
2t.	Keenan Allen	31	95	56
2t.	Michael Thomas	31	78	56
4.	Antonio Brown	29	86	51
5t.	Jarvis Landry	31	79	50
5t.	Julio Jones	31	77	50
7t.	DeAndre Hopkins	30	86	49
7t.	Golden Tate	30	78	49
9.	Duke Johnson Jr.	31	59	46

2016-18 NFL RECEIVING LEADERS: 3RD-DOWN REC

	Player	G	Tgt	Rec
1.	Adam Thielen	47	127	82
2.	DeAndre Hopkins	46	135	77
З.	Jarvis Landry	47	114	76
4.	Michael Thomas	46	105	73
5.	Golden Tate	46	118	72
6t.	Antonio Brown	44	125	69
6t.	Larry Fitzgerald	47	116	69
8.	Duke Johnson Jr.	47	90	68

2015-18 NFL RECEIVING LEADERS: 3RD-DOWN REC

	Player	G	Tgt	Rec
1.	Antonio Brown	60	184	111
2.	DeAndre Hopkins	62	187	107
З.	Golden Tate	62	160	98
4.	Jarvis Landry	63	157	97
5.	Duke Johnson Jr.	63	116	91

2014-18 NFL RECEIVING LEADERS: 3RD-DOWN REC

	Player	G	Tgt	Rec
1.	Antonio Brown	76	238	147
2.	Golden Tate	78	209	132
З.	DeAndre Hopkins	78	226	130
4.	Demaryius Thomas	79	210	121
5.	Jarvis Landry	79	186	119

TOP TIER

Since entering the league in 2014, Landry ranks among the NFL's best in the following categories:

2014-18 RECEIVING LEADERS: REC

	Player	G	Rec
1.	Antonio Brown	76	576
2.	Julio Jones	76	515
З.	Jarvis Landry	79	476

2014-18 RECEIVING LEADERS: TGT

	Player	G	Tgt
1.	Antonio Brown	76	859
2.	Julio Jones	76	800
З.	DeAndre Hopkins	78	791
4.	Demaryius Thomas	79	734
5t.	Jarvis Landry	79	710
5t.	Mike Evans	76	710

2014-18 RECEIVING LEADERS: REC/G

	Player	G	Rec	<u>Rec/G</u>
1.	Antonio Brown	76	576	7.6
2.	Michael Thomas	46	316	6.9
З.	Julio Jones	76	515	6.8
4.	Odell Beckham Jr.	59	390	6.6
5t.	Julian Edelman	50	320	6.4
5t.	Keenan Allen	54	345	6.4
7.	Jarvis Landry	79	476	6.0

2014-18 NFL LEADERS: SCRIM YDS/TOUCH

	Player	Touches	Scrim	Scrim
	-		<u>Yds</u>	Yds/Touch
1.	Julio Jones	519	7,884	15.2
2.	DeAndre Hopkins	465	6,481	13.9
З.	Odell Beckham Jr.	405	5,550	13.7
4.	Antonio Brown	586	7,696	13.1
5.	Travis Kelce	408	5,176	12.7
6.	Demaryius Thomas	448	5,632	12.6
7.	Golden Tate	472	5,117	10.8
8.	Larry Fitzgerald	455	4,881	10.7
9.	Jarvis Landry	505	5,091	10.1
10t.	Alvin Kamara	476	3,146	6.6
10t.	James White	447	2,951	6.6
12.	Duke Johnson Jr.	529	3,432	6.5

2014-18 RECEIVING LEADERS: YDS AFTER CATCH

	Player	Rec	Yds	YAC
1.	Golden Tate	442	4,986	2,954
2.	Travis Kelce	405	5,174	2,663
З.	Julio Jones	515	7,856	2,603
4.	Antonio Brown	576	7,646	2,526
5.	Jarvis Landry	476	4,912	2,433



LUCKY 13

In Week 2 at the Los Angeles Chargers last season, Landry hauled in 13 receptions, tying him for the league's highest mark on the year (Larry Fitzgerald). It also matched his single-game career high set in Week 12 of 2015 at the New York Jets. With two 13-plus reception games in away stadiums for his career, Landry ties for No. 2 all time in the category.

ALL-TIME NFL RECEIVING LEADERS: 13+ REC IN AWAY STADIUMS

	Player	No.
1.	Marvin Harrison	З
2t.	Jarvis Landry	2
2t.	Anquan Boldin	2
2t.	Dwayne Bowe	2
2t.	Bobby Engram	2
2t.	Larry Fitzgerald	2
2t.	Tony Gonzalez	2 2
2t.	Kellen Winslow	2
2t.	Jason Witten	2 2
2t.	Stefon Diggs	2
2t.	Keenan Allen	2

Landry's overall total number of games with double-digit receptions in the same category (seven) is tied for the 10th-best tally in NFL history.

CONFERENCE CONFIDENCE

Since 2014, Landry has the NFL's second-most receptions versus AFC teams (356), ties for the third-best receptions-per-game average (6.0) and the fourth-most first-down catches (199).

2014-18 NFL RECEIVING LEADERS: REC VS. AFC

2.	Jarvis Landry	356
1.	Antonio Brown	410
	Player	Rec

2014-18 NFL RECEIVING LEADERS: REC/G VS. AFC

	Player	Rec/G
1.	Antonio Brown	7.3
2.	Julian Edelman	6.6
3t.	Jarvis Landry	6.0
Зt.	Keenan Allen	6.0

2014-18 NFL RECEIVING LEADERS: 1ST-DOWN REC VS. AFC

	Player	lst
1.	Antonio Brown	261
2.	DeAndre Hopkins	243
З.	T.Y. Hilton	203
4.	Jarvis Landry	199

Cleveland Browns at Baltimore Ravens | Regular Season Week 17, Game 16

PLAYER NOTES

CATCH UP

Landry's 76 receptions on the year are the 11th-best number produced by a Brown in a season.

MADE WITH 67.0% REAL JUICE

Landry's overall reception percentage of 69.6 was the fourth best among receivers who were targeted 100-plus times last season. It marked the second consecutive year Landry finished among the league's leaders, as he was also fourth in 2016 (71.8). It was also the third time in four years he received such ranking, after pacing the NFL as a rookie in 2014 (75.0). His career reception percentage (67.0) is 11th among the league's receivers since 2014 who have been targeted over 400 times.

2014-18 NFL RECEIVING LEADERS: REC PCT BY WR TARGETED 400+ TIMES

	Player	Tgt	Rec	Rec Pct
1.	Michael Thomas	410	316	77.1%
2.	Doug Baldwin	502	355	70.7%
З.	Adam Thielen	414	290	70.0%
4.	Golden Tate	634	442	69.7%
5.	Larry Fitzgerald	660	453	68.6%
6.	Stefon Diggs	430	294	68.4%
7.	Keenan Allen	505	345	68.3%
8.	Randall Cobb	488	333	68.2%
9.	Mohamed Sanu	408	274	67.2%
10.	Antonio Brown	859	576	67.1%
11.	Jarvis Landry	710	476	67.0 %

CATCHING ON QUICKLY

With 476 career receptions in his fifth year, Landry broke the NFL record for most catches in the first five years of a career against the Ravens in Week 5. In addition to shattering the record for most receptions through the first four years of a career last season (400), Landry ranks second for most receptions during the first two years of a career (194) and tied for most in the first three years of a career (288).

NFL ALL-TIME RECEIVING LEADERS: MOST REC IN FIRST FIVE YEARS

	Player	Years	G	Rec
1.	Jarvis Landry	2014-18	79	476
2.	Larry Fitzgerald	2004-08	76	426
З.	Torry Holt	1999-2003	80	423
4.	A.J. Green	2011-15	76	415
5t.	Julio Jones	2011-15	65	414
5t.	Randy Moss	1998-02	80	414

50/50

Landry caught three passes for 57 yards and a score, while also rushing for 54 yards on two carries and his second-career touchdown against the Panthers in Week 14. He became the first Brown since Leroy Hoard (Nov. 24, 1991) with a 50-yard rush and a 50-yard catch in the same game.





DL | 95 MYLES GARRETT



TROUBLE MAKER

DL **Myles Garrett** has been a problem for opposing QBs since last year, registering 19.5 sacks in just 26 career games. The total is the fifth-best mark by an active player in his first 26 career games. Additionally, it's the most ever by a Brown in the category and already broke Reggie Camp's record in 1983-84 for the most in franchise history by a player in his first two years.

ALL-TIME NFL DEFENSIVE LEADERS: SACKS IN FIRST 26 CAREER GAMES (ACTIVE)

	Player	Years	Sacks
1.	Von Miller	2011-12	25.5
2.	Joey Bosa	2016-17	22
З.	Clay Matthews	2009-10	21.5
4.	Terrell Suggs	2003-04	20.5
5.	Myles Garrett	2017-18	19.5
6.	Brian Orakpo	2009-10	18.5
7.	Cameron Wake	2009-10	17.5
8t.	Yannick Ngakoue	2016-17	17
8t.	Julius Peppers	2002-03	17
8t.	J.J. Watt	2011-12	17
8t.	T.J. Watt	2017-18	17

ALL-TIME BROWNS DEFENSIVE LEADERS: SACKS IN FIRST 26 CAREER GAMES

	Player	Years	Sacks
1.	Myles Garrett	2017-18	19.5
2.	Kamerion Wimbley	2006-07	15
З.	Marcus Benard	2009-10	11.5

ALL-TIME BROWNS DEFENSIVE LEADERS: SACKS IN FIRST TWO CAREER SEASONS

	Player	Year	Sacks
1.	Myles Garrett	2017-18	19.5
2.	Reggie Camp	1983-84	18.5
З.	Kamerion Wimbley	2006-07	16
4.	Jabaal Sheard	2011-12	15.5
5.	Michael Dean Perry	1988-89	13

MYLES THE MAGNIFICENT

Through Week 16, Garrett is tied for the sixth-most sacks in the NFL with 12.5.

2018 NFL DEFENSIVE LEADERS: SACKS

	Player	G	Sacks
1.	Aaron Donald	15	19.5
2.	Chris Jones	15	15.5
Зt.	Danielle Hunter	15	14.5
Зt.	Von Miller	14	14.5
Зt.	J.J. Watt	15	14.5
6t.	Myles Garrett	15	12.5
6t.	Khalil Mack	13	12.5

SEASON SUCCESS

Garrett's 12.5 sacks in 2018 are the third most by a Brown in a single season.

ALL-TIME BROWNS DEFENSIVE LEADERS: SACKS IN A SEASON

	Player	Year	Sacks
1.	Reggie Camp	1984	14
2.	Jamir Miller	2001	13
З.	Myles Garrett	2018	12.5
4.	Clay Matthews	1984	12
5.	Michael Dean Perry	1990	11.5
6t.	Chip Banks	1985	11
6t.	Paul Kruger	2014	11
6t.	Anthony Pleasant	1993	11
6t.	Kamerion Wimbley	2006	11
10.	Rob Burnett	1994	10



A FORCE TO BE RECKONED WITH

Garrett has forced three fumbles this season, tying him for the 10th-highest total in the league and the second highest among DEs.

2018 NFL DEFENSIVE LEADERS: FF (DE)

	Player	G	FF
1.	J.J. Watt	15	6
2t.	Myles Garrett	15	3
2t.	Frank Clark	15	З
2t.	Jerry Hughes	15	3
2t.	Chandler Jones	15	3

2018 NFL DEFENSIVE LEADERS: FF

	Player	G	FF
lt.	Dee Ford	15	6
lt.	Khalil Mack	13	6
lt.	J.J. Watt	15	6
4t.	Aaron Donald	15	4
4t.	Justin Houston	11	4
4t.	Marshon Lattimore	15	4
4t.	Darius Leonard	15	4
4t.	Von Miller	14	4
4t.	T.J. Watt	15	4
10t.	Myles Garrett	15	3
10t.	16 Others		З

Among all NFL defenders, only Garrett and nine others have registered at least 12 sacks and forced at least three fumbles this season. He's the second Brown to do so in the first 16 weeks of a season and is just the third No. 1 overall pick to accomplish the feat in a season in NFL history.

2018 NFL DEFENSIVE LEADERS: 12+ SACKS AND 3+ FF

Player	Sacks	FF
Myles Garrett	12.5	3
Frank Clark	12	3
Aaron Donald	19.5	4
Dee Ford	12	6
Chandler Jones	12	3
Ryan Kerrigan	12	3
J.J. Watt	14.5	6
T.J. Watt	12	4
Von Miller	14.5	4
Khalil Mack	12.5	6

ALL-TIME NFL DEFENSIVE LEADERS: NO. 1 OVERALL PICKS WITH 12+ SACKS AND 3+ FF IN A SEASON

Player	Year(s)
Myles Garrett	2018
Mario Williams	2008
Bruce Smith	1986-87, 1990, 1992-93, 1996
Cleveland Browns at Baltimore Bayens I	Regular Season Week 17 Game 16

A FORCEFUL PRESENCE

With four career forced fumbles, Garrett ranks tied for third in Browns history by a player in his first two seasons and third by a Brown in his first 26 games.

ALL-TIME BROWNS DEFENSIVE LEADERS: FF (FIRST TWO YEARS)

	Player	Years	Tot
1.	Jabaal Sheard	2011-12	6
2.	Kamerion Wimbley	2006-07	5
3t.	Myles Garrett	2017-18	4
Зt.	Mark Word	2002-03	4
5t.	Joe Schobert	2016-17	3
5t.	Daylon McCutcheon	1999-2000	З
5t.	Wali Rainer	1999-2000	З
5t.	K'Waun Williams	2014-15	З

ALL-TIME BROWNS DEFENSIVE LEADERS: FF (FIRST 26 GAMES)

	Player	Years	FF
lt.	Jabaal Sheard	2011-12	5
lt.	Mark Word	2002-03	5
З.	Myles Garrett	2017-18	4

OVER ACHIEVER

Garrett has posted multiple sacks in three games this year, tied for the league's third-best mark and already tied for second by a Brown in a single season.

2018 NFL DEFENSIVE LEADERS: GAMES (2+ SACKS)

	Player	Tot
1.	Aaron Donald	6
2.	Cameron Jordan	5
3t.	Myles Garrett	3
Зt.	10 Others	3

ALL-TIME BROWNS DEFENSIVE LEADERS: SINGLE-SEASON GAMES (2+ SACKS)

	Player	Year	Tot
1.	Jamir Miller	2001	4
2t.	Myles Garrett	2018	3
2t.	Reggie Camp	1984	З
2t.	Michael Dean Perry	1990	З
2t.	Michael Dean Perry	1991	З
2t.	Anthony Pleasant	1993	3



Among active players, Garrett has posted multiple sacks on four occasions to tie for the NFL's eighth-best total in a player's first two career seasons.


ALL-TIME NFL DEFENSIVE LEADERS: GAMES 2+ SACKS IN FIRST TWO YEARS (ACTIVE)

	Player	Year(s)	Tot
lt.	Jason Pierre-Paul	2010-11	7
lt.	J.J. Watt	2011-12	7
З.	Terrell Suggs	2003-04	6
4t.	Joey Bosa	2016-17	6 5 5 5
4t.	Khalil Mack	2014-15	5
4t.	Clay Matthews	2009-10	5
4t.	Von Miller	2011-12	5
8t.	Myles Garrett	2017-18	4
8t.	Ezekiel Ansah	2013-14	4
8t.	Vic Beasley	2016	4
8t.	Justin Houston	2011-12	4
8t.	Chandler Jones	2012-13	4
8t.	Yannick Ngakoue	2017	4
8t.	Brian Orakpo	2009-10	4
8t.	Cameron Wake	2009-10	4
8t.	T.J. Watt	2017-18	4

His four games are already the most by a Brown in his first two NFL seasons.

ALL-TIME BROWNS DEFENSIVE LEADERS: GAMES 2+ SACKS IN FIRST TWO YEARS

	Player	Year(s)	Tot
1.	Myles Garrett	2017-18	4
2t.	Reggie Camp	1984	З
2t.	Kamerion Wimbley	2006-07	З
4t.	Chip Banks	1982-83	2 2
4t.	Courtney Brown	2000-01	2
4t.	Charles Buchanan	1988	2
4t.	Emmanuel Ogbah	2016-17	2
4t.	Michael Dean Perry	1988-89	2
4t.	Jabaal Sheard	2011-12	2
4t.	Mark Word	2005	2



ROOKIE MOVE

Among the NFL's rookie starting QBs this year, QB **Baker Mayfield** leads the pack in several categories, despite appearing in only 13 games.

2018 NFL ROOKIE PASSING LEADERS: YDS/G

	Player	Yds/G
1.	Baker Mayfield	257.6
2.	Sam Darnold	224.8
З.	Josh Allen	168.2

2018 NFL ROOKIE PASSING LEADERS: CMP/G

	Player	Cmp/G
1.	Baker Mayfield	22.1
2.	Sam Darnold	18.6
З.	Josh Rosen	15.3

2018 NFL ROOKIE PASSING LEADERS: ATT/G

	Player	Att/G
1.	Baker Mayfield	34.2
2.	Sam Darnold	32.2
З.	Josh Rosen	27.6



2018 NFL ROOKIE PASSING LEADERS: CMP PCT (MIN. 50 ATT)

	Player	<u> </u>
1.	Baker Mayfield	64.6
2.	Lamar Jackson	58.2
З.	Sam Darnold	57.8

2018 NFL ROOKIE PASSING LEADERS: RATE

	Player	Rate
1.	Baker Mayfield	95.1
2.	Lamar Jackson	84.9
З.	Sam Darnold	77.8

2018 NFL ROOKIE PASSING LEADERS: CMP

	Player	Cmp
1.	Baker Mayfield	287
2.	Sam Darnold	223
З.	Josh Rosen	199

2018 NFL ROOKIE PASSING LEADERS: TD

	Player	TD
1.	Baker Mayfield	24
2.	Sam Darnold	17
З.	Josh Rosen	10

2018 NFL ROOKIE PASSING LEADERS: YDS

	Player	Yds
1.	Baker Mayfield	3,349
2.	Sam Darnold	2,698
З.	Josh Rosen	2,129

SHAKE 'N BAKE

In his first NFL start (Week 4), Mayfield completed 21 of 41 passes for 295 yards and two touchdowns. His 295 passing yards were the fifth most by a QB selected No. 1 overall in the Super Bowl era in their first career start.

MOST PASS YDS IN DEBUT START BY QB TAKEN NO. 1 OVERALL SINCE 1970

	Player	Year	Yds
1.	Cam Newton	2011	422
2.	Vinny Testaverde	1987	369
З.	Andrew Luck	2012	309
4.	Peyton Manning	1998	302
5.	Baker Mayfield	2018	295
6.	Sam Bradford	2010	253

PLAYER NOTES

STELLAR DEBUT

Mayfield's 100.1 passer rating and 73.9 completion percentage were the highest totals ever by a Browns rookie in their NFL debut (minimum 15 attempts) in Week 3 of this season.

ALL-TIME BROWNS ROOKIE PASSING LEADERS: RATE (MIN. 15 ATT.) IN NFL DEBUT

	Player	Date	Rate
1.	Baker Mayfield	Sept. 20, 2018	100.1
2.	Colt McCoy	Oct. 17, 2010	80.5
З.	Thaddeus Lewis	Dec. 30, 2012	83.3

ALL-TIME BROWNS ROOKIE PASSING LEADERS: CMP PCT (MIN. 15 ATT.) IN NFL DEBUT

	Player	Date	Att	Cmp	Pct
1.	Baker Mayfield	Sept. 20, 2018	23	17	73.91
2.	DeShone Kizer	Sept. 10, 2017	30	20	66.67
З.	Cody Kessler	Sept. 25, 2016	33	21	63.64

THE COMPLETION PACKAGE

Mayfield's 73.9 completion percentage in his NFL debut also tied with Hall of Famer Fran Tarkenton for seventh all time by any QB in his NFL debut (minimum of 15 attempts).

ALL-TIME NFL PASSING LEADERS: CMP PCT (MIN. 15 ATT.) IN NFL DEBUT

	Player	Date	Att	Cmp	Pct
1.	Marcus Mariota	Sept. 13, 2015	15	13	86.67
2.	Nate Sudfeld	Dec. 31, 2017	23	19	82.61
З.	Sam Wyche	Nov. 3, 1968	25	20	80.0
4t.	John Fourcade	Oct. 4, 1987	21	16	76.19
4t.	Sam Darnold	Sept. 10, 2018	21	16	76.19
6.	Rick Mirer	Sept. 51993	27	20	74.07
7t.	Baker Mayfield	Sept. 20, 2018	23	17	73.91
7t.	Fran Tarkenton	Sept. 17, 1961	23	17	73.91

Mayfield and Tarkenton have another connection, as Mayfield is the first player to come off the bench in his debut, throw for 200+-plus yards and lead his team to its first win of the season since Tarkenton for the 1961 Vikings.

START YOUR ENGINES

Mayfield passed for 342 yards with one touchdown and one interception in his first win as a starter (Week 5). He became the sixth QB selected with the first overall pick to win his first career home start in the common draft era. The other five to accomplish the feat are New England's Jim Plunkett (Sept. 19, 1971), Atlanta's Michael Vick (Nov. 11, 2001), Houston's David Carr (Sept. 8, 2002), Cincinnati's Carson Palmer (Sept. 19, 2004) and Indianapolis' Andrew Luck (Sept. 16, 2012).



His 342 passing yards in the start rank as the third most by a Browns rookie, with his 397 in Week 13 being the most.

ALL-TIME BROWNS ROOKIE PASSING LEADERS: YDS IN A SINGLE GAME

	Player	Date	Yds
1.	Baker Mayfield	Dec. 2, 2018	397
2.	Brandon Weeden	Dec. 2, 2012	364
З.	Baker Mayfield	Oct. 7, 2018	342
4.	Cody Kessler	Oct. 16, 2016	336

With 2,864 passing yards in Weeks 4-15, Mayfield's total is the most by a Brown in their first 11 career starts.

DANGEROUS DAYS

In Week 10, Mayfield tossed a career-high three touchdowns, tying him for Browns rookie record, which he broke following the team's Week 11 bye at Cincinnati in Week 12 with four. He repeated success against the Bengals in Week 16 with three passing scores. Mayfield also threw for multiple touchdowns in each of his five starts from Weeks 7-12, the first Brown to do so since Vinny Testaverde in 1994-95 and the first Browns rookie to accomplish the feat.

ALL-TIME BROWNS ROOKIE PASSING LEADERS: TD IN A GAME

	Player	Date	TD
1.	Baker Mayfield	Nov. 25, 2018	4
2t.	Baker Mayfield	Nov. 11, 2018	3
2t.	Baker Mayfield	Dec. 23, 2018	3
2t.	DeShone Kizer	Dec. 10, 2017	З
2t.	Tim Couch	Oct. 31, 1999	З
2t.	Bernie Kosar	Dec. 15, 1985	З

ALL-TIME BROWNS PASSING LEADERS: TD IN A GAME

	Player	Date	TD
lt.	Derek Anderson	Sept. 16, 2017	5
lt.	Kelly Holcomb	Nov. 28, 2004	5
lt.	Bill Nelsen	Nov. 2, 1969	5
lt.	Frank Ryan	Dec. 12, 1964	5
lt.	Brian Sipe	Oct. 7, 1979	5
6t.	Baker Mayfield	Nov. 25, 2018	4
6t.	15 Others		4

Mayfield is the first Browns QB since Derek Anderson (2007) to throw for at least three touchdowns in consecutive games (Weeks 10-12) and became the first Brown to pass for four touchdowns in a game (Week 12) since Brady Quinn on Nov. 22, 2009 at Detroit. The rookie out of Oklahoma became the first Browns player to throw for at least seven touchdown passes and zero interceptions in consecutive NFL games (Weeks 10-12).

6 FROM 6

Mayfield has thrown for multiple touchdowns in eight games this season, the most by a Browns rookie in a year. The eight games are also the most by Browns QB since Anderson (10) in 2007. He's also tied for the most by an NFL rookie in a season and is the first rookie QB to throw for at least a pair of scores in eight games since 2012.

ALL-TIME NFL ROOKIE PASSING LEADERS: GAMES (2+ TD)

	Player	Year	Tot
1t.	Baker Mayfield	2018	8
lt.	Mike Glennon	2013	8
lt.	Andrew Luck	2012	8
lt.	Russell Wilson	2012	8
5t.	Peyton Manning	1998	7
5t.	Dan Marino	1983	7
5t.	Dak Prescott	2016	7

Furthermore, Mayfield's 24 passing touchdowns on the year are the third most by a rookie in NFL history.

ALL-TIME NFL ROOKIE PASSING LEADERS: TD

	Player	Year	Tot
lt.	Peyton Manning	1998	26
lt.	Russell Wilson	2012	26
З.	Baker Mayfield	2018	24
4t.	Andrew Luck	2012	23
4t.	Dak Prescott	2016	23
6t.	Jim Kelly	1986	22
6t.	Jameis Winston	2015	22
8t.	Derek Carr	2014	21
8t.	Cam Newton	2011	21

BAKING HISTORY

In just 13 games, Mayfield's 24 passing touchdowns are the most by a Browns rookie in a season, while his 3,349 passing yards are second.

ALL-TIME BROWNS ROOKIE PASSING LEADERS: TD

	Player	Year	TD
1.	Baker Mayfield	2018	24
2.	Tim Couch	1999	15
З.	Brandon Weeden	2012	14

ALL-TIME BROWNS ROOKIE PASSING LEADERS: YDS

	Player	Year	Yds
1.	Brandon Weeden	2012	3,385
2.	Baker Mayfield	2018	3,349
З.	DeShone Kizer	2017	2,894



A GREAT RATE

In addition to his three passing touchdowns in Week 10, Mayfield completed 17 of 20 passes (85.0) for 216 yards and zero interceptions for a 151.2 passer rating on the day. Mayfield is the first rookie QB in NFL history to record a passer rating of at least 150.0 on 20 or more pass attempts in a single game.

By completing 19 of 26 passes (73.1) for 258 yards with four touchdowns and zero interceptions for a 143.9 passer rating in Week 12, he's also the first rookie QB in NFL history to record a 140+ passer rating in consecutive games (minimum 20 attempts).

ALL-TIME NFL ROOKIE PASSING LEADERS: RATE IN A GAME (MIN. 20 ATT)

	Player	Date	Rate
1.	Baker Mayfield	Nov. 11, 2018	151.2
2.	Fran Tarkenton	Sept. 17, 1961	148.6
З.	Dak Prescott	Dec. 26, 2016	148.3

Week 10 was also the highest mark by a Browns rookie and the fifth-highest rating in team history (minimum of 15 attempts).

ALL-TIME BROWNS PASSING LEADERS: RATE IN A GAME (MIN. 15 ATT)

	Player	Date	Rate
lt.	Otto Graham	Oct. 10, 1954	158.3
lt.	Brian Sipe	Oct. 29, 1978	158.3
З.	Milt Plum	Nov. 13, 1960	154.8
4.	Milt Plum	Oct. 25, 1959	153.9
5.	Baker Mayfield	Nov. 11, 2018	151.2

He also joined Aaron Rodgers (Weeks 7, 9-10 in 2011) and Pro Football Hall of Famer Kurt Warner (Weeks 3-5 in 1999) as the only QBs in NFL history to record a passer rating of 140 or higher in consecutive games (minimum 20 attempts). Both Rodgers and Warner did so in three contests and were named Associated Press MVP in those seasons.

HITTING THE MARK

Mayfield opened the team's Week 10 game with 13 consecutive completions. In addition to ending Week 9 with a completion, his stretch of 14 consecutive completions tied for the fourthmost in team history.

A NOVEMBER TO REMEMBER

For the month of November, Mayfield Completed 65 of 88 passes for 771 yards with nine touchdowns, one interception and a 129.5 passer rating. His 129.5 passer rating led the AFC and all NFL rookies for the month, while his 73.9 completion percentage ranked third in the conference and also led all NFL rookies. Mayfield joined OL Joe Thomas (November 2007) and QB Tim Couch (October 1999) as the only Browns to win the NFL Offensive Rookie of the Month award.

REDY TO GO

Mayfield's 119.0 passer rating in the red zone this season is a league standard and is the highest by a rookie since 2000. His total is also the highest by any Browns QB since 1991.

2018 NFL PASSING LEADERS: RED ZONE RATE

	Player	Rate
1.	Baker Mayfield	119.0
2.	Drew Brees	118.5
З.	Kirk Cousins	112.6
4t.	Andrew Luck	112.1
4t.	Patrick Mahomes	112.1
6.	Matt Ryan	107.1
7.	Andy Dalton	105.6
8.	Deshaun Watson	102.3
9.	Carson Wentz	101.7
10.	Cam Newton	100.1

2000-18 NFL ROOKIE PASSING LEADERS: RED ZONE RATE (SINGLE SEASON)

	Player	Year	Rate
1.	Baker Mayfield	2018	119.0
2.	Marcus Mariota	2015	116.1
З.	Christian Ponder	2011	114.3
4.	Teddy Bridgewater	2014	108.7
5.	Russell Wilson	2012	107.5
6	Robert Griffin III	2012	105.4
7.	Charlie Frye	2005	103.5
8.	Andy Dalton	2011	101.5
9.	Derek Carr	2014	100.8
10.	Colt McCoy	2010	100.4

1991-2018 BROWNS PASSING LEADERS: RED ZONE RATE (SINGLE SEASON)

	Player	Year	Rate
1.	Baker Mayfield	2018	119.0
2.	Charlie Frye	2005	103.5
З.	Colt McCoy	2010	100.4
4.	Tim Couch	1999	98.1
5.	Josh McCown	2015	97.9
6.	Bernie Kosar	1991	96.5
7.	Tim Couch	2000	96.2
8.	Brandon Weeden	2013	92.9
9.	Tim Couch	2002	92.4
10.	Derek Anderson	2008	88.2



TOSSING A STREAK

Mayfield is the first Browns QB since Bernie Kosar (1987) to throw for at least one touchdown in 12 consecutive starts in a season and in 12 games overall. Mayfield's active streak ranks seventh all time by a Brown.

ALL-TIME BROWNS PASSING LEADERS: CONSECUTIVE GAMES WITH A TD

	Player	Tot	<u>Streak</u>
1.	Frank Ryan	24	Dec. 5, 1965-Nov. 5, 1967
2.	Milt Plum	18	Dec. 13, 1959-Oct. 15, 1961
З.	Bernie Kosar	17	Nov. 23, 1986-Dec. 26, 1987
4.	Bill Nelsen	14	Nov. 16, 1969-Nov. 22, 1970
5t.	Brian Sipe	13	Dec. 16, 1979-Nov. 23, 1980
5t.	Frank Ryan	13	Oct. 25, 1964-Oct. 24, 1965
7.	Baker Mayfield	12*	Sept. 30, 2018-Pres.
8.	Frank Ryan	11	Nov. 3, 1963-Oct. 10, 1964
9t.	Bill Nelsen	10	Oct. 5, 1968-Dec. 8, 1968
9t.	Otto Graham	10	Oct. 28, 1951-Oct. 4, 1952
11t.	Frank Ryan	9	Nov. 26, 1967-Dec. 1, 1968
11t.	Otto Graham	9	Dec. 6, 1953-Nov. 14, 1954

*Active

Now, Mayfield has thrown at least one touchdown pass in each of his first 12 career starts and joined Pro Football Hall of Famer Kurt Warner (1999) and Brad Johnson (1996-97) as the only QBs in the Super Bowl era with a touchdown pass in each of his first 12 career starts.

A NOT-SO-HALF EFFORT

In the second half against the Houston Texans in Week 13, Mayfield completed 24 of 30 passes for 351 yards. His 351 passing yards in second half were the most in a half by a QB since Patriots QB Tom Brady had 367 passing yards in the second half on Dec. 16, 2012.

ABOVE-AVERAGE START

Mayfield's 257.6 yards-per-game average is the second-highest mark by a rookie (minimum of 200 attempts) since the 1970 merger, behind only Luck in 2012 (273.4).

AHEAD OF THE CLASS

Mayfield has posted multiple passing touchdowns in eight games this season, while all other 2018 first-round QBs have combined for a total of nine games.

BAKE OFF

Down the final stretch of the season, Mayfield has proven to be one the league's top signal callers. Since the start of the second half of 2016 in Week 9, Mayfield has posted top-10 marks in several categories.

2018 NFL PASSING LEADERS: CMP PCT SINCE WEEK 9

	Player	Pct
1.	Dak Prescott	72.8
2.	Deshaun Watson	72.7
З.	Drew Brees	71.5
4.	Marcus Mariota	71.3
5.	Baker Mayfield	71.0

2018 NFL PASSING LEADERS: YDS/ATT SINCE WEEK 9

	Player	Y/A
1.	Baker Mayfield	8.5
2.	Patrick Mahomes	8.45

2018 NFL PASSING LEADERS: TD SINCE WEEK 9

	Player	TD
1.	Patrick Mahomes	22
2.	Ben Roethlisberger	19
Зt.	Drew Brees	18
Зt.	Matt Ryan	18
Зt.	Russell Wilson	18
6.	Baker Mayfield	16

2018 NFL PASSING LEADERS: TD PCT SINCE WEEK 9

	Player	Pct
1.	Patrick Mahomes	8.1
2.	Russell Wilson	8.0
З.	Drew Brees	7.3
4.	Baker Mayfield	7.2


2018 NFL PASSING LEADERS: RATE SINCE WEEK 9

	Player	Pct
1.	Drew Brees	113.2
2t.	Patrick Mahomes	112.6
2t.	Russell Wilson	112.6
4.	Baker Mayfield	111.4

2018 NFL PASSING LEADERS: 1ST DOWN PCT SINCE WEEK 9

	Player	Pct
1.	Drew Brees	42.3
2.	Philip Rivers	41.3
3t.	Baker Mayfield	40.7
Зt.	Deshaun Watson	40.7





IN THE NICK OF TIME

Rookie RB **Nick Chubb** has been running with purpose since entering the league this season. Chubb rushed for 105 yards on three carries, including a 63-yard touchdown, at Oakland in Week 4. The score was the longest run by a Browns rookie since Lee Suggs (78t) in Week 17 of 2003 and was the third-longest run in the NFL this season. Chubb also became the first Browns rookie RB to eclipse the 100-yard rushing mark since Terrence West in Week 1 of 2014.

That was until Week 10 against Atlanta, when Chubb registered a career-high 176 rushing yards, including a 92-yard touchdown. The score became the longest in Browns history and the second-longest by a rookie in NFL history, behind Pittsburgh's Bobby Gage in 1949 (97). He now has nine (seven rushing, two receiving) touchdowns on the season, with three of the scores coming from 40-plus yards (92, 63 and 41). Chubb is the first player since Doug Martin in 2012 with at least three rushing touchdowns of 40-plus yards in his first 10 career games.

2018 NFL RUSHING LEADERS: LONG ATT

	Player	Lng
1.	Derrick Henry	99
2.	Lamar Miller	97
З.	Nick Chubb	92
4.	Adrian Peterson	90
5.	Saquon Barkley	78
6.	Isaiah Crowell	77
7.	Kalen Ballage	75
8.	Kerryon Johnson	71
9.	Dalvin Cook	70
10.	Saquon Barkley	68

2018 NFL RUSHING LEADERS: LONG TD

	Player	Lng
1.	Derrick Henry	99
2.	Lamar Miller	97
З.	Nick Chubb	92
4.	Adrian Peterson	90
5.	Saquon Barkley	78
6.	Isaiah Crowell	77
7.	Kalen Ballage	75
8.	Saquon Barkley	68
9.	Matt Breida	66
10.	Phillip Lindsay	65
11.	Adrian Peterson	64
12.	Nick Chubb	63

ALL-TIME BROWNS RUSHING LEADERS: LONG ATT

	Player	Date	Lng
1.	Nick Chubb	Nov. 11, 2018	92
2.	Bobby Mitchell	Nov. 15, 1959	90

CHUBBA WUBBA HUBB

Chubb's career-high 176 rushing yards in Week 10 were also the fifth most by a Browns rookie in a single game.

ALL-TIME BROWNS RUSHING LEADERS: YDS IN A GAME (ROOKIE)

	Player	Date	Yds
1.	Jim Brown	Nov. 24, 1957	237
2.	Earnest Byner	Dec. 16, 1984	188
З.	Lee Suggs	Dec. 28, 2003	186
4.	William Green	Dec. 29, 2002	178
5.	Nick Chubb	Nov. 11, 2018	176

Adding three receptions for 33 yards and a touchdown on the day, Chubb's 209 scrimmage yards also became the third-most yards accrued by a Browns rookie in a single game.

ALL-TIME BROWNS LEADERS: SCRIM YDS IN A GAME (ROOKIE)

	Player	Date	<u>Scrim Yds</u>
1.	Jim Brown	Nov. 24, 1957	258
2.	Earnest Byner	Dec. 16, 1984	219
З.	Nick Chubb	Nov. 11, 2018	209
4.	Kevin Mack	Oct. 6, 1985	200
5.	William Green	Dec. 29, 2002	187



THE LONG HAUL

With three rushing touchdowns coming from at least 40 yards out (92, 63 and 41), Chubb became the first player to do so in a season since Adrian Peterson in 2015, first rookie since Doug Martin in 2012, first Brown since Leroy Kelly in 1966 and is the first Browns rookie to reach the mark.

New York Giants' rookie RB Saquon Barkley joined Chubb (78, 68, 51 and 50) in the category following Week 12.

HISTORY MAKER

According to Elias Sports, out of the 1,200-plus times an NFL player has rushed for 100 yards and two touchdowns in a game, Chubb's Week 4 performance made him the only one to do it in three carries or less.

TURNING AN INCH INTO A MILE

Needing just three carries to rush for over 100 yards, Chubb is the first player to do so since 2007 (Cordarrelle Patterson) and is just the fourth to ever accomplish the feat.

ALL-TIME NFL RUSHING LEADERS: 100-YRD GAMES (3 OR LESS ATT)

Player	Date	Att	Yds
Nick Chubb	Sept. 30, 2018	3	105
Cordarrelle Patterson	Sept. 7, 2007	З	102
Brian Mitchell	Oct. 1, 2000	2	105
Ken Carpenter	Sept. 24, 1950	З	100

AGE IS JUST A NUMBER

At 22 years and 277 days old in Week 4, Chubb became the youngest Brown since Jim Brown in 1958 (22 years, 272 days) to rush for over a 100 yards and score multiple touchdowns in a single game. He's also the youngest NFL player since Dallas' Ezekiel Elliott (22 years, 99 days) in 2017 to accomplish the feat and is the youngest rookie since Jacksonville's Leonard Fournette (22 years, 263 days) did so last year.

ABOVE-AVERAGE BACK

Chubb's 5.31 rushing average is not only fifth in the NFL, but his eight rushing touchdowns are tied for third among all rookie backs this season and tied for eighth in the league.

2018 NFL RUSHING LEADERS: RUSH AVG (RB)

	Player	G	Att	Yds	Avg
1.	Aaron Jones	12	133	728	5.47
2.	Phillip Lindsay	14	182	991	5.45
З.	Kerryon Johnson	10	118	641	5.43
4.	Matt Breida	14	153	814	5.32
5.	Nick Chubb	15	183	972	5.31
6.	Gus Edwards	10	125	642	5.14
7.	Melvin Gordon III	11	165	843	5.11
8.	Austin Ekeler	13	98	496	5.06
9.	Christian McCaffrey	15	215	1080	5.02
10.	Saquon Barkley	15	244	1198	4.91

Cleveland Browns at Baltimore Ravens | Regular Season Week 17, Game 16

2018 NFL RUSHING LEADERS: TD (RB)

	Player	TD
1.	Todd Gurley II	17
2.	Alvin Kamara	14
Зt.	James Conner	12
Зt.	Derrick Henry	12
5t.	Saquon Barkley	10
5t.	Melvin Gordon III	10
7.	Phillip Lindsay	9
8t.	Nick Chubb	8
8t.	Aaron Jones	8
8t.	Chris Carson	8
8t.	Marlon Mack	8
8t.	Joe Mixon	8

2018 NFL ROOKIE RUSHING LEADERS: TD (RB)

	Player	TD
lt.	Saquon Barkley	10
lt.	Phillip Lindsay	9
З.	Nick Chubb	8

ANYTHING BUT AVERAGE

Chubb's 5.31 rushing average is the highest by a Browns RB in his first 15 career games (minimum of 150 attempts) since 1999 and is the sixth highest in league history in the same span.

1999-2018 NFL RUSHING LEADERS: AVG THROUGH FIRST 15 CAREER GAMES (MIN. 150 ATT)

	Player	Year	G	Att	Avg
1.	Adrian Peterson	2007	14	238	5.63
2.	DeMarco Murray	2011	13	164	5.47
З.	Phillip Lindsay	2018	14	182	5.45
4.	Ben Tate	2011	15	175	5.38
5.	Arian Foster	2010	9	172	5.35
6.	Nick Chubb	2018	15	183	5.31
7.	Jordan Howard	2016	15	252	5.21
8.	Mike Anderson	2000	15	271	5.17
9.	Jeremy Hill	2014	15	199	5.15
10.	Clinton Portis	5005	15	249	5.14

1999-2018 BROWNS RUSHING LEADERS: AVG THROUGH FIRST 15 CAREER GAMES (MIN. 150 ATT)

	Player	Year	G	Att	Avg
1.	Nick Chubb	2018	15	183	5.31
2.	Terrance West	2014	14	171	3.94
З.	Trent Richardson	2012	15	267	3.56
4.	William Green	2002	15	216	3.28
5.	Travis Prentice	2000	15	161	2.98
6.	James Jackson	2001	11	195	2.84



BIG-PLAY BACK

On 183 rushing attempts, Chubb has the fourth-best mark in the league with 26 rushes for 10-plus yards in under 185 attempts.

2018 NFL RUSHING LEADERS: RUSH 10+ YDS (185 OR LESS ATT)

Player	Att	10+
Phillip Lindsay	182	29
Matt Breida	153	27
Melvin Gordon III	165	27
Nick Chubb	183	26
Tevin Coleman	159	23
Kareem Hunt	181	23
	Phillip Lindsay Matt Breida Melvin Gordon III Nick Chubb	Phillip Lindsay182Matt Breida153Melvin Gordon III165Nick Chubb183Tevin Coleman159

GOING THE EXTRA MILE

Chubb has established himself as one of the league's top bigplay backs, tying for sixth in rushing touchdowns for 10-plus yards (three), while his average distance per 10-plus carry (22.7) is fourth best in the NFL (minimum of five carries for 10-plus yards). Chubb's 11 carries for 20-plus yards are tied for second in the NFL, while his three rushing scores of more than 20 yards are also tied for second.

2018 NFL RUSHING LEADERS: TD (10+ YDS)

	Player	<u> 10+ TD</u>
1.	Melvin Gordon III	6
2.	Saquon Barkley	5
Зt.	Todd Gurley II	4
Зt.	Derrick Henry	4
Зt.	Latavius Murray	4
6t.	Nick Chubb	3
6t.	Seven Others	3

2018 NFL RUSHING LEADERS: RUSH (20+ YDS)

	Player	20+
1.	Saquon Barkley	14
2t.	Nick Chubb	11
2t.	Ezekiel Elliott	11
2t.	Todd Gurley II	11
5.	Matt Breida	10

2018 NFL RUSHING LEADERS: TD (20+ YDS)

	Player	<u> 20+ TD</u>
1.	Saquon Barkley	4
2t.	Nick Chubb	3
2t.	Melvin Gordon III	3
2t.	Phillip Lindsay	3

BREAKING ANKLES

With seven broken tackles on the year, Chubb is tied for the NFL's No. 5 mark and has posted the highest number by a Brown since Peyton Hillis broke 14 tackles in 2010.

2018 NFL RUSHING LEADERS: BROKEN TACKLES

	Player	Tot
1.	Ezekiel Elliott	10
2t.	Peyton Barber	8
2t.	Carlos Hyde	8
2t.	Dion Lewis	8
5t.	Nick Chubb	7
5t.	Chris Carson	7
5t.	Melvin Gordon III	7
5t.	Kareem Hunt	7
9t.	Royce Freeman	6
9t.	Derrick Henry	6
9t.	David Johnson	6
9t.	Mark Ingram	6

BREAKING THE PLANE

Chubb's eight rushing scores are tied for third most by a Brown through his first 15 career games and also tie for third overall by a rookie in a season.

ALL-TIME BROWNS RUSHING LEADERS: TD THROUGH FIRST 15 CAREER GAMES

	Player	Year(s)	TD
lt.	Jim Brown	1957-58	9
lt.	Trent Richardson	2012	9
3t.	Nick Chubb	2018	8
Зt.	Isaiah Crowell	2014	8

ALL-TIME BROWNS ROOKIE RUSHING LEADERS: TD

	Player	Year	TD
1.	Trent Richardson	2012	11
2.	Jim Brown	1957	9
3t.	Nick Chubb	2018	8
Зt.	Isaiah Crowell	2014	8
5t.	Ron Johnson	1969	7
5t.	Kevin Mack	1985	7
5t.	Travis Prentice	2000	7
8t.	Maurice Bassett	1954	6
8t.	William Green	2002	6
8t.	Eric Metcalf	1989	6

NICKING AWAY

Chubb's go-ahead rushing touchdown in the fourth quarter of Week 14 marked his fifth-straight game with at least one rushing score, the first Brown to accomplish the feat since Greg Pruitt in 1975. On the season, Chubb's 10 total scores are tied for the second most by a Browns rookie.



RUSHING ROOKIE

Chubb's 972 rushing yards ranks first among Browns rookies in history.

ALL-TIME BROWNS ROOKIE RUSHING LEADERS: YDS

	Player	Year	Yds
1.	Nick Chubb	2018	972
2.	Trent Richardson	2012	950
З.	Jim Brown	1957	942
4.	William Green	2002	887
6.	Preston Carpenter	1956	756
7.	Terrance West	2014	673

HANDS AND FEET

Chubb rushed for 84 yards with a touchdown and had three catches for 44 yards and a score in the Browns' Week 12 victory.

After rushing for 176 yards with a touchdown and a touchdown catch in Week 10, Chubb is one of four rookies in NFL history with both a rushing and receiving touchdown in consecutive games, joining Kink Richards of the 1933 New York Giants, Rodney Culver of the 1992 Indianapolis Colts and Saquon Barkley of the 2018 New York Giants.

NICK IN NOVEMBER

Chubb finished the month of November with 345 rushing yards, three rushing touchdowns, 82 receiving yards and a pair of touchdown catches. His rushing total led the AFC and placed second in the NFL. Chubb also led all rookies in th category, despite the team only playing three games. His five total touchdowns also tied for the AFC standard and third in the league.

2018 NFL RUSHING LEADERS: YDS (NOVEMBER)

	Player	Yds
1.	Ezekiel Elliott	455
2.	Nick Chubb	345
З.	Melvin Gordon III	336
4.	Christian McCaffrey	334
5.	Aaron Jones	332

2018 NFL SCORING LEADERS: OVERALL TD (NOVEMBER)

	Player	TD
1.	Christian McCaffrey	7
2.	Alvin Kamara	6
Зt.	Saquon Barkley	5
3t.	Nick Chubb	5
Зt.	Eric Ebron	5
Зt.	Leonard Fournette	5
Зt.	Aaron Jones	5

Cleveland Browns at Baltimore Ravens | Regular Season Week 17, Game 16

TWO'S A CROWD

Since Week 7, Chubb is one of two players in the league with 750plus rushing yards and six-plus rushing touchdowns.

2018 NFL RUSHING LEADERS: 650+ YDS AND 5+ TD (SINCE WEEK 7)

Player	Yds	TD
Nick Chubb	799	6
Saquon Barkley	760	6

Chubb has also been one of the NFL's top rushers in that span in several other fields.

2018 NFL RUSHING LEADERS: YDS (SINCE WEEK 7)

2.	Nick Chubb	799
1.	Ezekiel Elliott	848
	Player	Yds

2018 NFL RUSHING LEADERS: YDS/G (SINCE WEEK 7)

	Player	Yds/G
1.	Ezekiel Elliott	94.2
2.	Nick Chubb	88.4

2018 NFL RUSHING LEADERS: 1ST DOWNS (SINCE WEEK 7)

	Player	lst
1.	Ezekiel Elliott	44
2.	Chris Carson	43
З.	Nick Chubb	41

2018 NFL LEADERS: SCRIM YDS (SINCE WEEK 7)

	Player	Yds
1.	Christian McCaffrey	1,338
2.	Ezekiel Elliott	1,249
З.	Saquon Barkley	1,075
4.	Todd Gurley II	961
5.	Nick Chubb	952

Chubb's 1,125 total scrimmage yards on the year rank third by a Browns rookie in club history.



A BRIT-TON OF PUNTING YARDS

P **Britton Colquitt** has posted 3,587 punting yards in 2018, the league's third-best total.

2018 NFL PUNTING LEADERS: YDS

	Player	Punts	Yds
1.	Andy Lee	89	4,321
2.	Matt Haack	82	3,709
З.	Britton Colquitt	79	3,587

BRIT-IN 20

Additionally, Colquitt is tied for the league's fifth-best number of punts inside the 20-yard line (32).

2018 NFL PUNTING LEADERS: IN 20

	Player	Punts	In 20
1.	Tress Way	74	39
2.	Logan Cooke	77	36
З.	Matt Haack	82	34
4.	Brett Kern	68	33
5t.	Britton Colquitt	79	32
5t.	Trevor Daniel	67	32

Colquitt's 32 punts inside the 20-yard line are tied for most in a season by a Brown.

ALL-TIME BROWNS SINGLE-SEASON PUNTING LEADERS: IN 20

	Player	Year	In 20
1t.	Britton Colquitt	2018	32
lt.	Brad Maynard	2011	32
lt.	Bryan Wagner	1989	32

THROUGH THE UPRIGHTS

Rookie K **Greg Joseph** is 16 of 18 on field goal attempts this season, with his 16 field goals made placing first by a Browns rookie in a season.

ALL-TIME BROWNS ROOKIE KICKING LEADERS: FGM

	Player	Year	FGM
1.	Greg Joseph	2018	16
2.	Zane Gonzalez	2017	15
З.	Jerry Kauric	1990	14



SCHO OFF

With an interception and two fumble recoveries, LB **Joe Schobert** has already established a new career high with three total takeaways. His three takeaways, along with teammates DB **Denzel Ward** (three interceptions, two fumble recovery), DB **Damarious Randall** (four interceptions, one fumble recovery) and injured LB **Christian Kirksey** (three interceptions, one fumble recovery) rank as some of the best takeaway totals in the NFL. Schobert's three takeaways are also tied for fifth among all LBs, along with Kirksey.

2018 NFL DEFENSIVE LEADERS: TAKEAWAYS (LB)

	Player	Int	FR	Tot
1.	Matt Milano	3	З	6
2.	Alec Ogletree	5	0	5
Зt.	Kiko Alonso	3	1	4
Зt.	Mason Foster	2	2	4
5t.	Joe Schobert	1	2	3
5t.	Christian Kirksey	2	1	3
5t.	Lorenzo Alexander	2	1	З
5t.	Samson Ebukam	1	2	3
5t.	Justin Houston	1	2	3
5t.	Eric Kendricks	2	1	3
5t.	A.J. Klein	1	2	3
5t.	Darron Lee	3	0	3
5t.	Darius Leonard	1	2	З
5t.	Khalil Mack	1	2	3
5t.	Von Miller	1	2	3
5t.	Telvin Smith Sr.	2	1	3
5t.	Danny Trevathan	2	1	З

In all, the four Browns with three or more takeaways are tied for the second-most players by any team. The Chicago Bears posses six players with three or more takeaways.



AIR RAID

Since the start of this season, Schobert is one of 17 NFL LBs who have collected six-plus pass breakups and at least one interception. He also ties for the 10th-most pass breakups among all LBs this season, despite missing three games.

2018 DEFENSIVE LEADERS: PD (LB)

	Player	G	PD
lt.	Tremaine Edmunds	14	11
lt.	Cory Littleton	15	11
lt.	Bobby Wagner	14	11
4.	Lorenzo Alexander	15	9
5.	Alec Ogletree	13	8
6t.	Todd Davis	14	7
6t.	Eric Kendricks	14	7
6t.	Matt Milano	13	7
6t.	Leighton Vander Esch	15	7
10t.	Joe Schobert	12	6
10t.	11 Others		6

JUMPING ON THE BALL

Along with Ward, Schobert has recovered the fifth-most opponent fumbles on the year (two). The two are one of just five pairs of teammates in the league to have each recovered multiple opponent fumbles this season.

2018 DEFENSIVE LEADERS: FR

	Player	G	FR
lt.	Allen Bailey	14	3
lt.	Marshon Lattimore	13	3
lt.	Matt Milano	13	3
lt.	Jadeveon Clowner	14	3
5t.	Joe Schobert	11	2
5t.	Denzel Ward	12	2
5t.	34 Others		2

SCHO STOPPER

Schobert finished tied for second in tackles among NFL defenders last season. He's continued to build on his careerbest 142 tackles from last season.

2017-18 NFL DEFENSIVE LEADERS: TOT TACKLES

	Player	G	Tack	Asst	Tot
1.	Blake Martinez	31	180	94	274
2.	Bobby Wagner	30	172	87	259
З.	Luke Kuechly	30	166	89	255
4.	Demario Davis	31	170	71	241
5.	Kiko Alonso	30	157	78	235
6t.	Joe Schobert	28	131	100	231
6t.	C.J. Mosley	30	163	68	231
8.	Telvin Smith Sr.	29	168	58	226
9.	Eric Kendricks	30	130	91	221
10.	Wesley Woodyard	29	140	80	220

Cleveland Browns at Baltimore Ravens | Regular Season Week 17, Game 16



TRIPLE THREAT

DB **Damarious Randall** has recorded at least three interceptions in each of his first four NFL seasons, making him just one of four active players to have done so.

ALL-TIME NFL DEFENSIVE LEADERS: 3+ INT IN FIRST 4 SEASONS (ACTIVE)

Player	Years
Damarious Randall	2015-18
Leon Hall	2007-10
Richard Sherman	2011-14
Marcus Peters	2015-18

Additionally, Randall and Peters are the only current players to have three or more interceptions a season from 2015-18. He also ties for the second-most seasons since 2015 (two) with four-plus interceptions.

QUICK TO PICK

With 14 career interceptions in 44 career starts, Randall ranks No. 2 in picks among active players who have started 44 or fewer career contests.

NFL DEFENSIVE LEADERS: INT IN 43 OR FEWER STARTS (ACTIVE)

	Player	GS	Int
1.	Duron Harmon	20	15
2.	Damarious Randall	43	14
З.	Kevin Byard	38	12



Randall's 14 picks rank tied for fourth since 2015, despite playing fewer games than most of the defenders.

2015-18 NFL DEFENSIVE LEADERS: INT (ACTIVE)

	Player	G	Int
1.	Marcus Peters	60	22
2. 3.	Reggie Nelson	59	16
З.	Darius Slay	59	15
4t.	Damarious Randall	54	14
4t.	Trumaine Johnson	54	14
6t.	Ha Ha Clinton-Dix	63	13
6t.	Micah Hyde	61	13
8t.	Mike Adams	59	12
8t.	Stephon Gilmore	55	12
8t.	Duron Harmon	63	12
8t.	Earl Thomas	45	12

PASS BREAKERS

Along with 21 others, Randall and teammate Ward are currently the only NFL players who have accrued at least nine pass breakups and three picks. Additionally, Randall and Ward are just the 33rd and 34th Browns to have done so in a season and are just the 10th pair of teammates to accomplish the feat in the same season.

PICK OF THE LITTER

The Browns have a combination of 11 defenders (Randall, Ward, Kirksey, Schobert, LB Jamie Collins Sr., DB E.J. Gaines, DB Terrance Mitchell, DB Derrick Kindred, DB Jabrill Peppers, DB T.J. Carrie and former DB Denzel Rice) who have picked off at least one pass this season, tied for the best total in the NFL.

2018 NFL TEAM LEADERS: PLAYERS WITH AN INT

Player	Tot
Cleveland	11
Chicago	11
Indianapolis	10
Denver	10
New England	10
L.A. Rams	9
Miami	8
L.A. Chargers	8
Kansas City	8
New Orleans	8
Jacksonville	8 8
Oakland	8
Houston	8
	Cleveland Chicago Indianapolis Denver New England L.A. Rams Miami L.A. Chargers Kansas City New Orleans Jacksonville Oakland

RANDALL TIME

In the AFC, Randall's four interceptions this season currently tie for second, while they rank tied for sixth in the NFL. Randall is the first Brown to pick off a QB at least four times in a season since 2014.



THE WARDEN

Making his NFL debut in Week 1 of 2018, rookie DB **Denzel Ward** recorded two interceptions. Ward is the fourth-youngest player (21 years, 134 days) in NFL history with a pair of interceptions in a game. He joined Clarence Scott (Sept. 19, 1971) as the only Browns rookies to record two interceptions in their NFL debut. He's the first Browns rookie to record two interceptions in a game since T.J. Ward on Nov. 21, 2010 and the first Brown to record two interceptions in a game since Joe Haden on Sept. 18, 2016. Additionally, he became the first rookie to record multiple interceptions in a season-opening game since Indianapolis' Eugene Daniel on Sept. 2, 1984 against the Jets.

Ward's three interceptions on the year tie him for the 17th-most picks in the league, behind Randall, and are tied for the ninth most in the AFC.

2018 AFC DEFENSIVE LEADERS: INT

	Player	Int
1.	Xavien Howard	7
2t.	Damarious Randall	4
2t.	Kevin Byard	4
2t.	Duron Harmon	4
2t.	Trumaine Johnson	4
2t.	Steven Nelson	4
2t.	Jordan Poyer	4
2t.	Shawn Williams	4
9t.	Denzel Ward	3
9t.	14 Others	3



QUICK LEARNER

Among the NFL's rookie and first-year defenders, Ward has posted some of the group's best numbers.

2018 NFL FIRST-YEAR LEADERS: INT

	Player	G	Int
1.	Donte Jackson	15	4
2t.	Denzel Ward	13	3
2t.	Derwin James	15	3
2t.	Jessie Bates	15	3
2t.	Justin Reid	15	3
2t.	J.C. Jackson	12	3

2018 NFL FIRST-YEAR LEADERS: PD

	Player	G	PD
1.	Derwin James	15	13
2t.	Jaire Alexander	13	11
2t.	Denzel Ward	13	11
2t.	Tremaine Edmunds	14	11
5t.	Josh Jackson	15	9
5t.	Minkah Fitzpatrick	15	9
5t.	Donte Jackson	15	9
5t.	Justin Reid	15	9

2018 NFL FIRST-YEAR LEADERS: FF

	Player	G	FF
1.	Darius Leonard	14	4
2.	Tre Flowers	14	З
Зt.	Bilal Nichols	13	2
Зt.	Tony Brown	10	3 2 2 2 2 2 2
Зt.	Tremaine Edmunds	13	2
Зt.	Sharif Finch	14	2
Зt.	Da'Shawn Hand	13	2
Зt.	Bradley Chubb	14	2
9t.	Denzel Ward	13	1
9t.	Genard Avery	15	1
9t.	31 Others		1

2018 NFL FIRST-YEAR LEADERS: OPP FR

	Player	G	FR
1t.	Denzel Ward	13	2
lt.	Darius Leonard	14	2
lt.	Breeland Speaks	15	2
lt.	Justin Reid	15	2
5t.	Genard Avery	14	1
5t.	21 Others		1



CAN'T TOUCH THIS

RB **Duke Johnson Jr.** finished third among NFL RBs last season in scrimmage yards per touch with a 6.7 average. It marked the second consecutive season he's finished top-three in the league after putting up the best average (6.9) in 2016. Since entering the league in 2015, Johnson Jr.'s 6.5 scrimmage yards per touch average ties for the league's fourth-best mark among all RBs.

2015-18 NFL RB SCRIM. YPT LEADERS

	Player	Touches	Scrim	<u>ScrimYds</u>
			Yards	/Touch
1.	James White	433	2,890	6.7
2t.	Alvin Kamara	476	3,146	6.6
2t.	Jalen Richard	305	2,013	6.6
4t.	Duke Johnson Jr.	529	3,432	6.5
4t.	Chris Thompson	367	2,387	6.5

TOP OF THE CLASS

Dating back to his rookie season in 2015, Johnson Jr. has held a top-three spot in receptions (234) and receiving yards (2,167) among the league's RBs. He's one of only two RBs in the NFL with 2,000-plus receiving yards since that time and his 234 career receptions are the most by a Brown through their first four years.

2015-18 NFL RECEIVING LEADERS: YDS (RB)

	Player	G	Yds
1.	Duke Johnson Jr.	63	2,167
2.	James White	59	2,102
З.	Theo Riddick	55	1,896



2015-18 NFL RECEIVING LEADERS: REC (RB)

	Player	G	Rec
1.	Theo Riddick	55	247
2.	James White	59	239
З.	Duke Johnson Jr.	63	234

THE DUKE OF 3RD DOWNS

In third-down receiving, Johnson Jr. has been ranked as one of the league's top two RBs since his rookie debut. Johnson Jr. was No. 2 in 2015-16 (23 rec., 22 rec.) and was tops in 2017 (27 rec.). He has an NFL-best 91 third-down catches by an RB since 2015.

2015-18 NFL RECEIVING LEADERS: 3RD-DOWN REC (RB)

	Player	G	Tgt	Rec
1.	Duke Johnson Jr.	63	116	91
2.	James White	59	99	68
З.	T.J. Yeldon	51	74	57
4.	Chris Thompson	48	76	55
5.	Bilal Powell	49	79	52

NOT YOUR AVERAGE RUNNING BACK

With 1,741 receiving yards through his first three NFL seasons (2015-17), Johnson Jr. hauled in the most receiving yards by an NFL RB in the category since 1999, ahead of LaDainian Tomlinson with 1,581 (2001-03) and Reggie Bush with 1,537 (2006-08). Currently, Johnson Jr. ranks second among all RBs in their first four seasons (2014-18) in receiving yards since 1999.

MOST REC YDS BY AN NFL RB IN FIRST FOUR SEASONS (SINCE 1999)

	Player	Years	<u>Rec Yds</u>
1.	Ray Rice	2008-11	2,235
2.	Duke Johnson Jr.	2015-18	2,167
З.	LaDainian Tomlinson	2001-04	2,022

CATCHING HISTORY

Last year, Johnson Jr. joined Herschel Walker as the only two NFL RBs ever to record 500 receiving yards in each of their first three seasons.

FIRST-TIMER

Johnson Jr.'s 2017 season ended with him making history by becoming the first NFL RB to collect at least 50 receptions in each of his first three seasons.

SOFT HANDS

Johnson Jr.'s 173 receptions are the third most by an RB over the last three seasons (2016-18), trailing only New England's James White (199) and Carolina's Christian McCaffrey (186). However, Johnson Jr. has posted a 9.4 receiving average, compared to White's 8.5 and McCaffrey's 8.0.

Cleveland Browns at Baltimore Ravens | Regular Season Week 17, Game 16

PLAYER NOTES

CATCHING 50s

Since 1999, Johnson Jr.'s total of 16 games with at least 50 receiving yards are the most by a Browns RB and are tied for fifth among all active RBs, despite only playing 63 career games.

GAMES WITH 50+ REC YDS (ACTIVE RB)

	Player	G	No.
1.	Darren Sproles	176	26
2.	Le'Veon Bell	62	24
З.	James White	62	18
4.	Frank Gore	210	17
5t.	Duke Johnson Jr.	63	16
5t.	LeSean McCoy	146	16

CATCH AND RUN

Johnson Jr. registered 632 yards after catch among players who caught 70-plus passes, second best in the league last year. Since then, he's continued to place among the NFL's top players on the list.

2017-18 RECEIVING LEADERS: YDS AFTER CATCH (MIN. 70 REC)

	Player	Rec	Yds	YAC
1.	Todd Gurley II	123	1368	1400
2.	Christian McCaffrey	186	1496	1378
З.	Alvin Kamara	162	1535	1286
4.	Golden Tate	162	1765	1052
5.	George Kittle	122	1743	1028
6.	James White	139	1141	1015
7.	Melvin Gordon III	105	942	1011
8.	Duke Johnson Jr.	120	1119	974

MOVING CHAINS

Johnson Jr. notched 31 receiving first downs last season, tied for No. 4 among all NFL RBs. Since being drafted in 2015, He trails only New England's James White (107) in the same category with 103.

2015-18 NFL RECEIVING LEADERS: 1ST-DOWN REC (RB)

	Player	Rec	lst
1.	James White	239	107
2.	Duke Johnson Jr.	234	103

BANNER YEAR

Johnson Jr. entered the Browns' record books last year by compiling numerous accomplishments, including **1**. First Brown to record at least 50 receptions in three consecutive seasons since WR Braylon Edwards from 2006-08. **2**. First Browns player with at least three rushing and three receiving touchdowns in the same year since RB Terry Kirby (1999). **3**. First Brown to rush for at least 300 yards and record at least 500 yards in a single season three times.



PLAYER NOTES



TE | 85 DAVID NJOKU

GO LONG

Since last year, TE **David Njoku** has caught eight passes for 25plus yards. The total ranks tied for seventh among all TEs during that span. He's also fourth on the Browns all-time list (since 1999) in the same category.

1999-2018 BROWNS RECEIVING LEADERS: 25+ YDS REC (TE)

	Player	Years	G	Tgt	Rec	25+
1.	Gary Barnidge	2013-16	61	250	160	16
2.	Kellen Winslow	2004-08	44	361	219	13
З.	Jordan Cameron	2011-14	47	219	130	11
4.	David Njoku	2017-18	31	141	85	8

2017-18 NFL RECEIVING LEADERS: 25+ YDS REC (TE)

	Player	G	Tgt	Rec	25+
1.	Travis Kelce	30	263	181	21
2.	Rob Gronkowski	26	175	114	17
З.	Jared Cook	30	179	117	15
4.	George Kittle	30	185	122	14
5.	Evan Engram	25	171	104	13
6.	Vernon Davis	30	105	68	10
7t.	David Njoku	31	141	85	8
7t.	Eric Ebron	31	190	115	8
7t.	Jimmy Graham	31	180	109	8
10t.	Zach Ertz	29	262	187	7
10t.	O.J. Howard	24	87	60	7
10t.	Ricky Seals-Jones	25	97	46	7

CHIEF SLAM

Njoku has caught four touchdown passes this season, tied for first on the team. His eight career receiving touchdowns are the second most by a Browns TE in his first two seasons.

ALL-TIME BROWNS RECEIVING LEADERS: TD IN FIRST TWO YEARS (TE)

	Player	Years	TD
1.	Ozzie Newsome	1978-79	11
2.	David Njoku	2017-18	8
З.	Oscar Roan	1975-76	7

A STREAK OF GENIUS

Njoku caught at least four receptions for 50 yards in Weeks 4-7, tied for the fifth-longest streak in Browns annals. The streak was also tied for the 10th longest that was active when it ended.

FIGHTING FOR 50

Njoku has registered at least 50 receiving yards in nine career contests to tie for the highest total by a Browns TE in his first two seasons (Kellen Winslow, 2006). His seven games this season with 50 receiving yards are tied for No. 5 for the most by a Browns TE since 1999. The seven games are also tied for fifth among all NFL TEs in 2018.

1999-2018 BROWNS SINGLE-SEASON RECEIVING LEADERS: GAMES WITH 50+ REC YDS (TE)

	Player	Year	Tot
lt.	Gary Barnidge	2015	10
lt.	Kellen Winslow	2007	10
Зt.	Jordan Cameron	2013	9
Зt.	Kellen Winslow	2006	9
5t.	David Njoku	2018	7
5t.	Ben Watson	2010	7
7.	Gary Barnidge	2016	5

2018 NFL RECEIVING LEADERS: GAMES WITH 50+ REC YDS (TE)

	Player	Tot
1.	Travis Kelce	13
2.	George Kittle	12
З.	Zach Ertz	9
4.	O.J. Howard	8
5.	David Njoku	7
6t.	Jared Cook	6
6t.	Rob Gronkowski	6





DL | 90 EMMANUEL OGBAH

BATTING AWAY

Despite only appearing in 23 games since last year, DL **Emmanuel Ogbah's** 13 passes defensed are ranked third during that time among DL and his seven on the year rank second in the NFL.

2017-18 NFL DEFENSIVE LEADERS: PD (DL)

	Player	G	PD
1.	Cameron Jordan	31	17
2.	Carlos Dunlap	31	15
З.	Emmanuel Ogbah	23	13
4.	Chris Jones	31	12
5t.	Kony Ealy	16	9
5t.	Adam Gotsis	30	9

2018 NFL DEFENSIVE LEADERS: PD (DL)

	Player	G	PD
1.	Carlos Dunlap	15	8
2.	Emmanuel Ogbah	13	7
З.	Cameron Jordan	15	6
4t.	Adam Gotsis	14	5
4t.	Akiem Hicks	15	5
4t.	Chris Jones	15	5
4t.	Shaq Lawson	13	5
4t.	Julius Peppers	15	5
4t.	Derek Wolfe	14	5
4t.	Chris Wormley	15	5

Since 1994, Ogbah ranks third on the list of Browns DL who have registered the most passes defensed, despite playing in one of the fewest amount of games.

1994-2018 BROWNS DEFENSIVE LEADERS: PD (DL)

	Player	Years	G	PD
1.	Orpheus Roye	2000-07	113	32
2.	Courtney Brown	2000-04	47	22
З.	Emmanuel Ogbah	2016-18	39	16
4t.	Kenard Lang	2002-05	62	12
4t.	Jabaal Sheard	2011-14	61	12

D.K. ALL DAY

DB **Derrick Kindred** has collected 10 tackles for loss in just 41 career games. The mark ranks fifth among active DBs who have appeared 45 games or less.

A SAFE BET

At Pittsburgh in Week 8, Kindred recorded his second career interception and forced a Steelers fumble. The marks made him just one of six safeties in the NFL this season to register a pick and force a fumble in the same contest.

Player	Week	Int	FF
Derrick Kindred	Week 8	1	1
Marcus Maye	Week 5	1	1
Shawn Williams	Week 2	1	1
Mike Mitchell	Week 7	1	1
Damontae Kazee	Week 6	1	1
Malcolm Jenkins	Week 12	1	1

Moreover, Kindred is one of just 17 overall players to accomplish the feat this season.

NO PTO

The Browns currently have three active players in Johnson Jr., Landry and Colquitt, who have all played some of the most consecutive regular season games at their respective positions across the NFL. Johnson Jr. ranks second among all active RBs with 63 games, Landry places third at the WR spot with 79 and Colquitt's 143 games are fourth most by a specialist.

MONEY MITCH

Among active DBs who have appeared in 45 career games or less, DB **Terrance Mitchell** ties for the fifth-most interceptions (six) and is third with 32 pass breakups.

PEP IT UP

In Week 15, DB Jabrill Peppers recorded his first interception of the season and first sack of his career to help the seal the Browns' triumph over the Broncos. Peppers is the first Brown since 2016 to drop a QB and intercept a pass in the same contest.



I CLEVELAND

QB | 5 TYROD TAYLOR

T-MOBILE

Two-time Pro Bowl QB **Tyrod Taylor** has 1,700 rushing yards since 2015, which is third best among all NFL QBs during that span and is the most in the AFC. For his career, Taylor has carried the ball for 1,788 yards and ranks ninth among AFC QBs on the NFL's all-time rushing yards list.

2015-18 NFL RUSHING LEADERS: QB

	Player	Team	Total
1.	Cam Newton	Carolina	2,237
2.	Russell Wilson	Seattle	1,776
З.	Tyrod Taylor	Cleveland	1,700

AFC QB ALL-TIME RUSHING LEADERS

	Player	Years	Total
1.	Steve McNair	1995-2007(13)	3,590
2.	John Elway	1983-1998(16)	3,407
З.	Kordell Stewart	1995-2005(10)	2,584
4.	Terry Bradshaw	1970-1983(14)	2,257
5.	Ken Anderson	1971-1986(16)	2,220
6.	Mark Brunell	1995-2011(11)	2,219
7.	Steve Grogan	1975-1990(16)	2,176
8.	Ryan Fitzpatrick	2007-2016(10)	1,935
9.	Tyrod Taylor	2011-2018(8)	1,836

TOUCHDOWN TYROD

Taylor is also one of only five active QBs with 50 passing touchdowns and 10 rushing touchdowns since 2015, along with Cam Newton, Kirk Cousins, Marcus Mariota and Dak Prescott. He and Newton are also the only two players in the NFL to register a minimum of 8,000 passing yards and 1,500 rushing yards in that span.

PLAYER NOTES

TOUGH TO TAKE FROM TY

Taylor's career interception percentage of 1.5 (min. of 1,200 attempts) is tied for an all-time low in NFL history.

ALL-TIME NFL PASSING LEADERS: INT PCT

	Player	Att	Int	Int Pct
1t.	Tyrod Taylor	1,356	20	1.5
lt.	Aaron Rodgers	5,487	80	1.5
З.	Dak Prescott	1,431	25	1.7
4t.	Colin Kaepernick	1,692	30	1.8
4t.	Tom Brady	9,342	171	1.8

RUNAWAY

Since 2015, Taylor ranks third in the league in rushing touchdowns by a QB.

2015-18 NFL RUSHING LEADERS: TD (QB)

	Player	G	Att	TD
1.	Cam Newton	61	462	25
2.	Dak Prescott	47	185	18
З.	Tyrod Taylor	48	299	15
4.	Kirk Cousins	63	152	14
5.	Marcus Mariota	56	218	11

RUNNING RAMPANT

Taylor's 125 rushing yards in his three 2018 starts (Weeks 1-3) were the second most during that span by a QB.

T-NOT-SO-SQUARED

Taylor's active streak of 45 consecutive games played without throwing multiple interceptions is an all-time NFL best by a QB.

ELITE COMPANY

Along with Steve Young and Steve McNair, Taylor is just the NFL's third quarterback to record three consecutive seasons (2015-17) of 60-plus completion percentages (min. 200 attempts) and 400-plus scrimmage yards. It's currently the NFL's only active streak.

RIGHT ON THE T-MONEY

Since 2015, Taylor has the fewest interceptions (18) by a QB who's started 30-plus games.

2015-18 NFL PASSING LEADERS: INT (30+ STARTS)

	Player	G	GS	Int
1.	Tyrod Taylor	48	46	18
2t.	Aaron Rodgers	54	54	23
2t.	Sam Bradford	34	34	23



2018 AWARDS/HONORS

<u>OL Joel Bitonio</u>

• 2018 Art Rooney Sportsmanship Award Team Nominee

RB Nick Chubb

- Pepsi NFL Rookie of the Week (Week 4)
- Pepsi NFL Rookie of the Week (Week 10)
- FedEx Ground NFL Player of the Week (Week 10)

DL Myles Garrett

• 2018 Pro Bowl Selection

LB Christian Kirksey

• 2018 Walter Payton NFL Man of the Year Team Nominee

QB Baker Mayfield

• Maurice Bassett Award (most outstanding rookie in training camp as voted by local media)

- Pepsi NFL Rookie of the Week (Week 3)
- Pepsi NFL Rookie of the Week (Week 7)
- Pepsi NFL Rookie of the Week (Week 9)
- Pepsi NFL Rookie of the Week (Week 12)
- NFL Rookie of the Month (November)
- Pepsi NFL Rookie of the Week (Week 14)

DB Terrance Mitchell

• 2018 Ed Block Courage Award Recipient

Former OL Joe Thomas

• 2018 Salute to Service Team Nominee

DB Denzel Ward

- Pepsi NFL Rookie of the Week (Week 1)
- Pepsi NFL Rookie of the Week (Week 5)
- AFC Special Teams Player of the Week (Week 5)
- 2018 Pro Bowl Selection

PLAYER NOTES

<u>IMPORTANT DATES</u>

Jan. 5-6	Wild Card Playoff Games
Jan. 12-13	Divisional Playoff Games
Jan. 20	AFC and NFC Championship Games
Jan. 26	Senior Bowl (Mobile, Ala.)
Jan. 27	Pro Bowl (Orlando, Fla.)
Feb. 3	Super Bowl LIII (Atlanta, Ga.)
Feb. 26-March 4	Combine (Indianapolis, Ind.)
March 13	2019 league year begins
April 25-27	NFL Draft

2018 DRAFT CLASS

Player	Pos.	College	Round	Overall
Baker Mayfield	QB	Oklahoma	1	1
Denzel Ward	DB	Ohio State	1	4
Austin Corbett	OL	Nevada	2	33
Nick Chubb	RB	Georgia	2	35
Chad Thomas	DL	Miami (Fla.)	З	67
Antonio Callaway	WR	Florida	4	105
Genard Avery	LB	Memphis	5	150
Damion Ratley	WR	Texas A&M	6	175
Simeon Thomas	DB	Louisiana	6	188



HEAD COACH GREGG WILLIAMS

Gregg Williams was named Browns interim head coach on Oct. 29, 2018. He has served as the team's defensive coordinator since Jan. 7, 2017. Williams also served as the head coach of the Buffalo Bills from 2001-03 and has 17 seasons of experience as an NFL defensive coordinator. His defenses have finished in the top five in total defense five times, including the top defense in the NFL in 2000. Williams also oversaw a Saints defensive unit that won Super Bowl XLIV and a Titans defense that advanced to Super Bowl XXXIV.

In his first season, the Browns defense made significant improvements in many categories. The Browns, who finished 31st in the NFL in both total defense and rushing defense in 2016, ranked 14th in total defense and seventh in rushing defense in 2017. Cleveland recorded its best finish in rush defense since 1992 and held opponents to a 3.35 rushing average. That figure was the second-best by a Browns team in a season, second in the NFL in 2017 and fifth in the NFL since 2009.

Williams helped Joe Schobert become the first Browns linebacker named to the Pro Bowl in 16 years. Schobert tied for first in the NFL with 144 tackles. Williams also helped develop defensive lineman Myles Garrett, the first overall pick of the 2017 NFL Draft. Garrett led the Browns with seven sacks, tied for second among all NFL rookies and third-most by a Browns rookie. Garrett joined Oakland defensive tackle Tommy Kelly (2004) and Cleveland linebacker Barkevious Mingo (2013) as the only NFL players since 2004 to record at least one sack in each of their first three NFL games. In his first game, Garrett recorded a sack on his first NFL play and became the only No. 1 overall pick to record multiple sacks in his NFL debut.

Williams spent the previous three seasons (2014-16) as the defensive coordinator for the St. Louis/Los Angeles Rams. In 2016, the Rams defense finished in the top 10 in the NFL in total defense and passing defense. During his three seasons with the Rams, the team recorded 281 tackles for a loss, the second-most in the NFL during that span.

Williams also helped oversee the development of 2014 firstround pick Aaron Donald. Donald was voted the NFL Defensive Rookie of the Year and was selected to the Pro Bowl all three seasons under Williams.

Prior to his time with the Rams, Williams served as senior assistant defensive coach in Tennessee in 2013 and helped the team make significant improvements in nearly every defensive category. The Titans improved in points per game (16th from 32nd), total defense (14th from 27th), pass defense (11th from 26th) and third down defense (7th from 21st).

Williams served as defensive coordinator in New Orleans from 2009-11. He helped the Saints advance to the postseason all three years, capture division titles (2009 and 2011) and win Super Bowl XLIV. During his three seasons in New Orleans, the Saints posted a 37-11 regular season record, tied for the best in the NFL during that span. In 2010, the Saints allowed the fewest touchdown passes (13) in the league. In his first season with the Saints, he was in charge of a unit that recorded 35 defensive takeaways and returned seven for touchdowns.

He spent one season (2008) with Jacksonville as defensive coordinator/assistant head coach following four seasons (2004-07) as assistant head coach/defense with Washington. The Redskins had one of the NFL's top defenses over that span, allowing just 19.4 points per game and ranking sixth overall in defense during the four-season stretch. In 2005, the Redskins' defense was a key factor in the club making its first postseason appearance since 1999.



HC | GREGG WILLIAMS



Prior to joining the Redskins, Williams spent three seasons (2001-03) as head coach of the Buffalo Bills, where the defense improved each season. The defense improved from 21st in the NFL in 2001 to 15th in 2002 to second in 2003.

Williams joined the NFL ranks in 1990 and spent 11 seasons with the Houston Oilers/Tennessee Titans working his way up from defensive quality control coach (1990-92) to defensive coordinator (1997-00). He also served as special teams coach (1993) and linebackers coach (1994-96). In 1999, he helped the Titans advance to Super Bowl XXXIV. In 2000, Tennessee led the NFL in total defense for the first time in franchise history and allowed 191 points, the third-fewest in league history since the adoption of a 16-game schedule in 1978. The Titans also set club records for sacks (55), fewest passing yards allowed (2,424) and fewest touchdowns allowed (17).

Prior to arriving in the NFL, Williams was a graduate assistant at the University of Houston from 1988-89. From 1984-87, Williams was the head coach at Belton (Mo.) High School after opening his coaching career at his alma mater Excelsior Springs (Mo.) High School.

Williams graduated from Truman State University, where he played quarterback and also played baseball. He later earned a master's degree from Central Missouri.

Williams is passionate about giving back to the youth. Since 2004, Williams has helped raise more than \$2 million for Excelsior Springs young people through the Gregg Williams Foundation. The money raised annually provides two scholarships for Excelsior Springs High School graduates and funds both school and local youth athletics. For more information, visit www. greggwilliamsfoundation.org.

In January of 2016, Williams was inducted into the Missouri Sports Hall of Fame. The induction celebrated his decorated NFL coaching career, as well his unwavering commitment to his home state of Missouri and the mentorship of young men.

COACHING BACKGROUND

1980-83	Excelsior Springs High School (Mo.), assistant coach
1984-87	Belton High School (Mo.), head coach
1988-89	University of Houston, graduate assistant coach
1990-92	Houston Oilers, defensive quality control coach
1993	Houston Oilers, special teams coach
1994-96	Houston Oilers, linebackers coach
1997-00	Houston Oilers/Tennessee Titans, defensive coordinator
2001-03	Buffalo Bills, head coach
2004-07	Washington Redskins, assistant head coach/defense
2008	Jacksonville Jaguars, defensive coordinator
2009-11	New Orleans Saints, defensive coordinator
2013	Tennessee Titans, senior assistant/defense
2014-16	St. Louis/Los Angeles Rams, defensive coordinator
2017-	Cleveland Browns, defensive coordinator
2018-	Cleveland Browns, head coach



THE GREGG WILLIAMS FOUNDATION

The Gregg Williams Foundation, Inc. was founded in December 2004 as a 501(c)(3) non-profit organization to fund programs for kids in the Excelsior Springs, Mo. area. The Foundation also donates funds to various community organizations to help improve the community as a whole.

The Foundation hosts several fund-raising events throughout the Excelsior Springs area and beyond, but the primary source of income for the Foundation is derived from the various fund-raising activities around the annual Gregg Williams Tiger Classic Golf Tournament. This is a 3-day event which includes the Hall of Fame Induction Ceremony and Dinner, a Tiger Classic Reception & Dinner for all golfers, the Tiger Golf Classic Golf Tournament with various auctions, raffles, donations and sponsorships. The Tiger Classic is a large community event and sells out quickly each year with over 80 golf teams.

The Foundation has given back nearly \$750,000 to the schools and our community with a total community impact of over \$1 million since 2005.

ALPHABETICAL ROSTER AS OF 12/24

NO	NAME	POS	HT	WT	DOB			COLLEGE	HOMETOWN	HOW ACQ	<u>GP/GS/DNP/IA</u>
52	Armstrong, Ray-Ray	LB	6-3	220	3/5/91	27	6	Miami (Fla.)	Sanford, Fla.	FA - '18	14/1/0/0*
55	Avery, Genard	LB	6-0	250	4/26/95	23	R	Memphis	Grenada, Miss.	D5 - '18	15/5/0/0
75 20	Bitonio, Joel Boddy-Calhoun, Briean	OL DB	6-4 5-9	305 193	10/11/91 1/21/93	27 25	5 3	Nevada Minnesota	Long Beach, Calif. Wilmington, Del.	D2 - '14 W. (Jac.) - '16	15/15/0/0
20 31	Burris, Juston	DB	6-0	212	8/4/93	25	3	North Carolina State	Raleigh, N.C.	FA - '18	15/7/0/0 7/0/0/6*
11	Callaway, Antonio	WR	5-11	200	1/9/97	21	R	Florida	Miami, Fla.	D4 - '18	15/10/0/0
38	Carrie, T.J.	DB	6-0	204	7/28/90	28	5	Ohio	Antioch, Calif.	UFA (Oak.) - '18	15/7/0/0
24	Chubb, Nick	RB	5-11	227	12/27/95	23	R	Georgia	Cedartown, Ga.	D2b - '18	15/8/0/0
93	Coley, Trevon	DL	6-1	310	7/13/94	24	2	Florida Atlantic	Miami, Fla.	FA - '17	15/13/0/0
51	Collins Sr., Jamie	LB	6-3	250	10/20/89	29	6	Southern Mississippi	McCall Creek, Miss.	Tr. (N.E.) - '16	15/15/0/0
4	Colquitt, Britton	Р	6-3	210	3/20/85	33	9	Tennessee	Knoxville, Tenn.	FA - '16	15/0/0/0
63	Corbett, Austin	OL	6-4	306	9/5/95	23	R	Nevada	Sparks, Nev.	D2a - '18	10/1/0/5
94	Davis, Carl	DL	6-5	320	3/2/92	26	4	lowa	Sterling Heights, Mich.	W. (Balt.) - '18	5/0/1/9
87	DeValve, Seth	TE	6-3	245	1/29/93	25	3	Princeton	Manchester, Conn.	D4d - '16	12/4/0/3
88	Fells, Darren	TE	6-7	270	4/22/86	32	5	California-Irvine	Fullerton, Calif.	UFA (Det.) - '18	15/10/0/0
33	Gaines, Phillip	DB	6-0	193	4/4/91	27	5	Rice	Concord, Mass.	W. (Buf.) - '18	10/6/0/5*
95	Garrett, Myles	DL	6-4	272	12/29/95	23	2	Texas A&M	Arlington, Texas	D1a - '17	15/15/0/0
69	Harrison, Desmond	OL	6-6	295	10/8/93	25	R	West Georgia	Houston, Texas	FA - '18	8/8/0/7
81	Higgins, Rashard	WR	6-1	198	10/7/94	24	3	Colorado State	Dallas, Texas	D5c - '16	12/2/0/3
25	Hilliard, Dontrell	RB	5-11	202	2/26/95	23	R	Tulane	Baton Rouge, La.	FA - '18	10/0/0/0
59	Hines, D'Juan	LB	6-1	235	9/13/93	25	R	Houston	Houston, Texas	FA - '18	12/0/0/0
74	Hubbard, Chris	OL	6-4	295	4/23/91	27	5	UAB	Columbus, Ga.	UFA (Pit.) - '18	15/15/0/0
47	Hughlett, Charley	LS	6-4	248	5/16/90	28	4	Central Florida	Tampa, Fla.	FA - '14	15/0/0/0
29	Johnson Jr., Duke	RB	5-9	210	9/23/93	25	4	Miami (Fla.)	Miami, Fla.	D3a - '15	15/2/0/0
17	Joseph, Greg	к	6-0	208	8/4/94	24	R	Florida Atlantic	Johannesburg South Africa	FA - '18	13/0/0/0
68	Kalis, Kyle	OL	6-4	306	12/21/93	25	1	Michigan	Lakewood, Ohio	FA - '18	3/0/0/1
26	Kindred, Derrick	DB	5-10	210	12/15/93	25	3	Texas Christian	San Antonio, Texas	D4c - '16	15/2/0/0
80	Landry, Jarvis	WR	5-11	196	11/28/92	26	5	Louisiana State	Metairie, La.	Tr. (Mia.) - '18	15/13/0/0
39	Mitchell, Terrance	DB	5-11		5/17/92	26	5	Oregon	Sacramento, Calif.	UFA (K.C.) - '18	7/6/0/0
6	Mayfield, Baker	QB	6-1	215	4/14/95	23	R	Oklahoma	Austin, Texas	D1a - '18	13/12/2/0
85	Njoku, David	TE	6-4	246	7/10/96	22	2	Miami (Fla.)	Cedar Grove, N.J.	D1c - '17	15/13/0/0
90	Ogbah, Emmanuel	DL	6-4	275	11/6/93	25	3	Oklahoma State	Lagos, Nigeria	D2 - '16	13/13/0/2
65	Ogunjobi, Larry	DL	6-3	305	6/3/94	24	2	Charlotte	Greensboro, N.C.	D3 - '17	15/15/0/0
22	Peppers, Jabrill	DB	5-11	213	10/4/95	23	2	Michigan	East Orange, N.J.	D1b - '17	15/15/0/0
19	Perriman, Breshad	WR	6-2	211	9/10/93	25	4	UCF	Lithonia, Ga.	FA - '18	9/2/0/1
91	Price, Brian	DL	6-3	322	6/24/94	24	2	Texas-San Antonio	Lafayette, Ind.	FA - '18	12/1/0/1*
23	Randall, Damarious	DB	5-11	196	8/29/92	26	4	Arizona State	Pensacola, Fla.	Tr. (G.B.) - '18	14/14/0/1
18	Ratley, Damion	WR	6-2	200	4/16/95	23	R	Texas A&M	Yoakum, Texas	D6a - '18	12/3/0/3
78	Robinson, Greg	OL	6-5	330	10/21/92	26	5	Auburn	Thibodaux, La.	FA - '18	15/7/0/0
53	Schobert, Joe	LB	6-1	245	11/6/93	25	3	Wisconsin	Waukesha, Wis.	D4a - '16	12/12/0/3
50	Smith, Chris	DL	6-1	266	2/11/92	26	5	Arkansas	Mount Ulla, N.C.	UFA (Cin.) - '18	15/2/0/0
9	Stanton, Drew	QB	6-3	226	5/7/84	34	12	Michigan State	Farmington Hills, Mich.	UFA (Arz.) - '18	0/0/1/14
5	Taylor, Tyrod	QB	6-1	217	8/3/89	29	8	Virginia Tech	Hampton, Va.	Tr. (Buf.) - '18	4/3/10/1
92	Thomas, Chad	DL	6-5	278	10/12/95	23	R	Miami (Fla.)	Miami, Fla.	D3 - '18	4/0/3/8
27	Thomas, Tavierre	DB	5-10	205	3/11/96	22	R	Ferris State	Detroit, Mich.	W. (Arz.) - '18	12/0/0/3
64	Tretter, JC	OL	6-4	307	2/12/91	27	6	Cornell	Akron, N.Y.	UFA (G.B.) - '17	15/15/0/0
54 21	Vallejo, Tanner	LB DB	6-1 5-11	230 190	12/16/94	24 21	2 R	Boise State	Penn Valley, Calif.	W. (Buf.) - '18	13/1/0/2
71	Ward, Denzel Watford, Earl	OL	6-3	300	4/28/97	21	к 5	Ohio State James Madison	Macedonia, Ohio Bhiladalahia, Ba	D1b - '18 FA - '18	13/12/0/2
35		DB	5-11	300 195	6/24/90	20 25	3	Auburn	Philadelphia, Pa.		12/0/1/2 12/2/0/1*
55 56	Whitehead, Jermaine Woodson-Luster, Xavier	LB	6-1	220	3/12/93 8/6/95	23	2	Arkansas State	Greenwood, Miss. Eufaula, Ala.	W. (G.B.) - '18 FA - '18	3/0/0/0
50 70	Zeitler, Kevin	OL	6-4	315	3/8/90	23	7	Wisconsin	Waukesha, Wis.	UFA (Cin.) - '17	15/15/0/0
97	Zettel, Anthony	DL	6-4	275	8/9/92	28 26	3	Penn State	Tawas City, Mich.	W. (Det.) - '18	14/0/0/1
91	Zettel, Anthony	DL	0-4	215	6/9/92	20	3	Feilin State	Tawas City, Mich.	W. (Del.) - 10	14/0/0/1
Deee	rve/Injured (9):										
86	Brown, Pharaoh (shoulder, 12/8)	TE	6-6	258	5/4/94	24	1	Oregon	Lyndhurst, Ohio	FA - '18	0/0/0/5
82	Charles, Orson (ankle, 12/13)	TE	6-3	257	1/27/91	27	3	Georgia	Tampa, Fla.	FA - '18	13/2/0/0
28	Gaines, E.J. (concussion, 11/7)	DB	5-10	191	2/23/92	26	5	Missouri	Independence, Mo.	UFA (Buf.) - '18	6/2/0/3
91	Jones, Lenny (concussion, 8/31)	DL	6-2	256	8/8/91	27	1	Nevada	Oakland, Calif.	FA - '18	0/0/0/0
58	Kirksey, Christian (hamstring, 11/7)	LB	6-2	235	8/31/92	26	5	lowa	St. Louis, Mo.	D3a - '14	7/7/0/2
15	Louis, Ricardo (neck, 7/26)	WR	6-2	215	3/23/94	24	3	Auburn	Miami, Fla.	D4b - '16	0/0/0/0
13	Streater, Rod (neck, 10/16)	WR	6-2	195	2/9/88	30	6	Temple	Burlington, N.J.	FA - '18	3/0/0/1
84	Willies, Derrick (collarbone, 10/13)	WR	6-4	207	10/17/94	24	R	Texas Tech	San Bernadino, Calif.	FA - '18	5/0/0/0
24	Wilson, Howard (knee, 6/13)	DB		184	10/30/95	23	1	Houston	DeSoto, Texas	D4 - '17	0/0/0/0
Pract	tice Squad (11):										
62	Eldrenkamp, Jason	OL	6-5	305	3/4/94	24	1	Washington	Medina, Wash.	FA - '18	0/0/0/0
79	Friend, Kyle	OL	6-2	305	4/3/94	24	1	Temple	Harrisburg, Pa.	FA - '18	0/0/0/0
61	Gentry, Mason	OL	6-6	300	2/24/94	24	R	Southern Methodist	Plano, Texas	FA - '18	0/0/0/0
12	Jackson, Blake	WR	5-10	200	3/7/94	24	1	Mary Hardin-Baylor	Houston, Texas	FA - '18	0/0/0/0
99	Lawrence, Devaroe	DL	6-2	295	10/13/92	26	1	Auburn	Greenville, S.C.	FA - '18	1/0/0/3
42	Mays, Devante	RB	5-11	237	5/26/94	24	2	Utah State	Livingston, Texas	FA - '18	0/0/0/0
41	Pipkins, Lenzy	DB	6-0	196	11/7/93	25	2	Oklahoma State	Arlington, Texas	FA - '18	3/1/0/3*
40	Sankoh, Tigie#	DB	5-11	214	11/4/97	21	R	Greenwich	London, England	FA - '18	0/0/0/0
60	Seaton, Brad	OL	6-9	330	11/23/93	25	1	Villanova	Bronx, N.Y.	FA - '18	0/0/0/0
36	Lampkin, Ashton	DB	6-0	189	10/1/91	27	2	Oklahoma State	Oklahoma City, Okla.	FA - '18	0/0/0/0
10	Williams, Daniel	WR	6-3	200	8/6/95	23	1	Jackson State	East St. Louis, III.	FA - '18	0/0/0/0
	tice Squad/Injured (1):										
34	Jackson, Robert (hamstring, 12/13)	DB	6-2	207	12/8/93	25	R	UNLV	Fort Myers, Fla.	FA - '18	0/0/0/0
_											
	rve/Suspended by Commissioner (1):										
96	Ekuale, Daniel	DL	6-3	300	1/13/94	24	R	Washington State	Pago Pago, American Samoa	FA - '18	0/0/0/0
				_							
*Arm	nstrong appeared in 6 games with 1 star	rt with the	e Giants	, Burris	appeared in 4 gam	nes and	was ir	active for 3 games with the	e Jets, P. Gaines appeared in sever	n games and was ina	ctive for two games

*Armstrong appeared in 6 games with 1 start with the Giants, Burris appeared in 4 games and was inactive for 3 games with the Jets, P. Gaines appeared in seven games and was inactive for two games with Buffalo, Pipkins appeared in two games and was inactive for two games with Detroit and played one game and was inactive one game with Indianapolis, Price appeared in 1 game and was inactive for 1 game with the Raiders, Whitehead appeared in seven games and was inactive for one game with the Packers.

Member of NFL's International Player Development program and does not count against roster limit.

Gregg Williams

Assistants:

Head Coach:

Freddie Kitchens (offensive coordinator); Amos Jones (special teams coordinator); Brian Braswell (offensive quality control); Josh Christovich (strength and conditioning assistant); Ken Delgado (assistant defensive line); Monty Gibson (strength and conditioning assistant); Adam Henry (wide receivers); Mark Hutson (assistant offensive line); Larry Jackson (head of strength and conditioning); Dale Jones (strength and conditioning assistant); Scott Kaniecki (defensive quality control); Jerod Kruse (assistant defensive backs); Ryan Lindley (running backs); Evan Marcus (strength & conditioning coordinator); Eric Sanders (defensive quality control); Al Saunders (senior assistant/special projects); Bob Saunders (offensive quality control/assistant special teams); Clyde Simmons (defensive line); DeWayne Walker (defensive backs); Blake Williams (linebackers); Bob Wylie (offensive line); Ken Zampese (quarterbacks).

NUMERICAL ROSTER AS OF 12/24

NO	NAME	POS	HT	<u>wt</u>	DOB	AGE	FYP	COLLEGE	HOMETOWN	HOW ACQ	GP/GS/DNP/IA
4	Britton Colquitt	P	6-3	210	3/20/85	33	9	Tennessee	Knoxville, Tenn.	FA - '16	15/0/0/0
5	Tyrod Taylor	QB	6-1	217	8/3/89	29	8	Virginia Tech	Hampton, Va.	Tr. (Buf.) - '18	4/3/10/1
6	Baker Mayfield	QB	6-1	215	4/14/95	23	R	Oklahoma	Austin, Texas	D1a - '18	13/12/2/0
9	Drew Stanton	QB	6-3	226	5/7/84	34	12	Michigan State	Farmington Hills, Mich.	UFA (Arz.) - '18	0/0/1/14
11	Antonio Callaway	ŴR	5-11	200	1/9/97	21	R	Florida	Miami, Fla.	D4 - '18	15/10/0/0
17	Greg Joseph	к	6-0	208	8/4/94	24	R	Florida Atlantic	Johannesburg South Africa	FA - '18	13/0/0/0
18	Damion Ratley	WR	6-2	200	4/16/95	23	R	Texas A&M	Yoakum, Texas	D6a - '18	12/3/1/3
19	Breshad Perriman	WR	6-2	211	9/10/93	25	4	UCF	Lithonia, Ga.	FA - '18	9/2/0/1
20	Briean Boddy-Calhoun	DB	5-9	193	1/21/93	25	3	Minnesota	Wilmington, Del.	W. (Jac.) - '16	15/7/0/0
21	Denzel Ward	DB	5-11	190	4/28/97	21	R	Ohio State	Macedonia, Ohio	D1b - '18	13/12/0/2
22	Jabrill Peppers	DB	5-11	213	10/4/95	23	2	Michigan	East Orange, N.J.	D1b - '17	15/15/0/0
23	Damarious Randall	DB	5-11	196	8/29/92	26	4	Arizona State	Pensacola, Fla.	Tr. (G.B.) - '18	14/14/0/1
24	Nick Chubb	RB	5-11	227	12/27/95	23	R	Georgia	Cedartown, Ga.	D2b - '18	15/8/0/0
25	Dontrell Hilliard	RB	5-11		2/26/95	23	R	Tulane	Baton Rouge, La.	FA - '18	10/0/0/0
26	Derrick Kindred	DB	5-10	210	12/15/93	25	3	Texas Christian	San Antonio, Texas	D4c - '16	15/2/0/0
27	Tavierre Thomas	DB	5-10	205	3/11/96	22	R	Ferris State	Detroit, Mich.	W. (Arz.) - '18	12/0/0/3
29 31	Duke Johnson Jr. Juston Burris	RB DB	5-9 6-0	210 212	9/23/93	25	4 3	Miami (Fla.) North Carolina State	Miami, Fla.	D3a - '15	15/2/0/0
					8/4/93	25			Raleigh, N.C.	FA - '18	7/0/0/6*
33 35	Phillip Gaines Jermaine Whitehead	DB DB	6-0 5-11	193 195	4/4/91 3/12/93	27 25	5 3	Rice Auburn	Concord, Mass.	W. (Buf.) - '18	10/6/0/5* 13/2/0/1*
35 38	T.J. Carrie	DB	6-0	204	3/12/93 7/28/90	25 28	5	Ohio	Greenwood, Miss. Antioch, Calif.	W. (G.B.) - '18 UFA (Oak.) - '18	15/7/0/0
39	Terrance Mitchell	DB	5-11	191	5/17/92	26	5	Oregon	Sacramento, Calif.	UFA (K.C.) - '18	7/6/0/0
47	Charley Hughlett	LS	6-4	248	5/16/90	28	4	Central Florida	Tampa, Fla.	FA - '14	15/0/0/0
50	Chris Smith	DL	6-1	266	2/11/92	26	5	Arkansas	Mount Ulla, N.C.	UFA (Cin.) - '18	15/2/0/0
51	Jamie Collins Sr.	LB	6-3	250	10/20/89	29	6	Southern Mississippi	McCall Creek, Miss.	Tr. (N.E.) - '16	15/15/0/0
52	Ray-Ray Armstrong	LB	6-3	220	3/5/91	27	6	Miami (Fla.)	Sanford, Fla.	FA - '18	14/1/0/0*
53	Joe Schobert	LB	6-1	245	11/6/93	25	3	Wisconsin	Waukesha, Wis.	D4a - '16	12/12/0/3
54	Tanner Vallejo	LB	6-1	230	12/16/94	24	2	Boise State	Penn Valley, Calif.	W. (Buf.) - '18	13/1/0/2
55	Genard Avery	LB	6-0	250	4/26/95	23	R	Memphis	Grenada, Miss.	D5 - '18	15/5/0/0
56	Xavier Woodson-Luster	LB	6-1	220	8/6/95	23	2	Arkansas State	Eufaula, Ala.	FA - '18	3/0/0/0
59	D'Juan Hines	LB	6-1	235	9/13/93	25	R	Houston	Houston, Texas	FA - '18	12/0/0/0
63	Austin Corbett	OL	6-4	306	9/5/95	23	R	Nevada	Sparks, Nev.	D2a - '18	10/1/0/5
64	JC Tretter	OL	6-4	307	2/12/91	27	6	Cornell	Akron, N.Y.	UFA (G.B.) - '17	15/15/0/0
65	Larry Ogunjobi	DL	6-3	305	6/3/94	24	2	Charlotte	Greensboro, N.C.	D3 - '17	15/15/0/0
68	Kyle Kalis	OL	6-4	306	12/21/93	25	1	Michigan	Lakewood, Ohio	FA - '18	3/0/0/1
69	Desmond Harrison	OL	6-6	295	10/8/93	25	R	West Georgia	Houston, Texas	FA - '18	8/8/0/7
70	Kevin Zeitler	OL	6-4	315	3/8/90	28	7	Wisconsin	Waukesha, Wis.	UFA (Cin.) - '17	15/15/0/0
71	Earl Watford	OL	6-3	300	6/24/90	28	5	James Madison	Philadelphia, Pa.	FA - '18	12/0/1/2
74	Chris Hubbard	OL	6-4	295	4/23/91	27	5	UAB	Columbus, Ga.	UFA (Pit.) - '18	15/15/0/0
75	Joel Bitonio	OL	6-4	305	10/11/91	27	5	Nevada	Long Beach, Calif.	D2 - '14	15/15/0/0
78	Greg Robinson	OL	6-5	330	10/21/92	26	5	Auburn	Thibodaux, La.	FA - '18	15/7/0/0
80 81	Jarvis Landry Rashard Higgins	WR WR	5-11 6-1	196 198	11/28/92	26 24	5 3	Louisiana State	Metairie, La. Dallas, Texas	Tr. (Mia.) - '18 D5c - '16	15/13/0/0
85	David Njoku	TE	6-4	246	10/7/94 7/10/96	24	2	Colorado State Miami (Fla.)		D1c - '17	12/2/0/3
85 87	Seth DeValve	TE	6-4 6-3	246 245	1/29/93	22 25	2	Princeton	Cedar Grove, N.J. Manchester, Conn.	D10 - '17 D4d - '16	15/13/0/0 12/4/0/3
88	Darren Fells	TE	6-7	270	4/22/86	32	5	California-Irvine	Fullerton, Calif.	UFA (Det.) - '18	15/10/0/0
90	Emmanuel Ogbah	DL	6-4	275	11/6/93	25	3	Oklahoma State	Lagos, Nigeria	D2 - '16	13/13/0/2
91	Brian Price	DL	6-3	322	6/24/94	24	2	Texas-San Antonio	Lafayette, Ind.	FA - '18	12/1/0/1*
92	Chad Thomas	DL	6-5	278	10/12/95	23	R	Miami (Fla.)	Miami, Fla.	D3 - '18	4/0/3/8
93	Trevon Coley	DL	6-1	310	7/13/94	24	2	Florida Atlantic	Miami, Fla.	FA - '17	15/13/0/0
94	Carl Davis	DL	6-5	320	3/2/92	26	4	Iowa	Sterling Heights, Mich.	W. (Balt.) - '18	5/0/1/9
95	Myles Garrett	DL	6-4	272	12/29/95	23	2	Texas A&M	Arlington, Texas	D1a - '17	15/15/0/0
97	Anthony Zettel	DL	6-4	275	8/9/92	26	3	Penn State	Tawas City, Mich.	W. (Det.) - '18	14/0/0/1
Res	arve/Injured (9):										
13	Rod Streater (neck, 10/16)	WR	6-2	195	2/9/88	30	6	Temple	Burlington, N.J.	FA - '18	3/0/0/1
15	Ricardo Louis (neck, 7/26)	WR	6-2	215	3/23/94	24	3	Auburn	Miami, Fla.	D4b - '16	0/0/0/0
24	Howard Wilson (knee, 6/13)	DB	6-1	184	10/30/95	23	1	Houston	DeSoto, Texas	D4 - '17	0/0/0/0
28	E.J. Gaines (concussion, 11/7)	DB	5-10	191	2/23/92	26	5	Missouri	Independence, Mo.	UFA (Buf.) - '18	6/2/0/3
58	Christian Kirksey (hamstring, 11/7)	LB	6-2	235	8/31/92	26	5	lowa	St. Louis, Mo.	D3a - '14	7/7/0/2
82	Orson Charles (ankle, 12/13)	TE	6-3	257	1/27/91	27	3	Georgia	Tampa, Fla.	FA - '18	13/2/0/0
84 86	Derrick Willies (collarbone, 10/13) Pharaoh Brown (shoulder, 12/8)	WR TE	6-4 6-6	207	10/17/94	24	R 1	Texas Tech	San Bernadino, Calif.	FA - '18	5/0/0/0
91	Lenny Jones (concussion, 8/31)	DL			5/4/94	24	1	Oregon Nevada	Lyndhurst, Ohio	FA - '18	0/0/0/5
91	Lenny Jones (concussion, 8/31)	DL	6-2	256	8/8/91	27	-	Nevaua	Oakland, Calif.	FA - '18	0/0/0/0
Prac	tice Squad (11):										
10	Daniel Williams	WR	6-3	200	8/6/95	23	1	Jackson State	East St. Louis, III.	FA - '18	0/0/0/0
12	Blake Jackson	WR	5-10	200	3/7/94	23	1	Mary Hardin-Baylor	Houston, Texas	FA - '18	0/0/0/0
36	Ashton Lampkin	DB	6-0	189	10/1/91	27	2	Oklahoma State	Oklahoma City, Okla.	FA - '18	0/0/0/0
40	Tigie Sankoh#	DB	5-11		11/4/97	21	R	Greenwich	London, England	FA - '18	0/0/0/0
41	Lenzy Pipkins	DB	6-0	196	11/7/93	25	2	Oklahoma State	Arlington, Texas	FA - '18	3/1/0/3*
42	Devante Mays	RB	5-11	237	5/26/94	24	2	Utah State	Livingston, Texas	FA - '18	0/0/0/0
60	Brad Seaton	OL	6-9	330	11/23/93	25	1	Villanova	Bronx, N.Y.	FA - '18	0/0/0/0
61	Mason Gentry	OL	6-6	300	2/24/94	24	R	Southern Methodist	Plano, Texas	FA - '18	0/0/0/0
62	Jason Eldrenkamp	OL	6-5	305	3/4/94	24	1	Washington	Medina, Wash.	FA - '18	0/0/0/0
79	Kyle Friend	OL	6-2	305	4/3/94	24	1	Temple	Harrisburg, Pa.	FA - '18	0/0/0/0
99	Devaroe Lawrence	DL	6-2	295	10/13/92	26	1	Auburn	Greenville, S.C.	FA - '18	1/0/0/3
					,						
Prac	tice Squad/Injured (1):										
34	Robert Jackson (hamstring, 12/13)	DB	6-2	207	12/8/93	25	R	UNLV	Fort Myers, Fla.	FA - '18	0/0/0/0
Res	erve/Suspended by Commissioner (1):										
96	Daniel Ekuale	DL	6-3	300	1/13/94	24	R	Washington State	Pago Pago, American Samoa	FA - '18	0/0/0/0

*Armstrong appeared in 6 games with 1 start with the Giants, Burris appeared in 4 games and was inactive for 3 games with the Jets, P. Gaines appeared in seven games and was inactive for two games with Buffalo, Pipkins appeared in two games and was inactive for two games with Detroit and played one game and was inactive one game with Indianapolis, Price appeared in 1 game and was inactive for 1 game with the Raiders, Whitehead appeared in seven games and was inactive for one game with the Packers.

Member of NFL's International Player Development program and does not count against roster limit.

Gregg Williams Freddie Kitchens (offensive coordinator); Amos Jones (special teams coordinator); Brian Braswell (offensive quality control); Josh Christovich (strength and conditioning assistant); Ken Delgado (assistant defensive line); Monty Gibson (strength and conditioning assistant); Adam Henry (wide receivers); Mark Hutson (assistant offensive line); Larry Jackson (head of strength and conditioning); Dale Jones (strength and conditioning assistant); Sotu Kaniecki (defensive quality control); Jerod Kruse (assistant defensive backs); Ryan Lindley (running backs); Evan Marcus (strength & conditioning coordinator); Eric Sanders (defensive quality control); Al Saunders (senior assistant/special projects); Bob Saunders (offensive quality control/assistant wide receivers); Greg Seamon (tight ends); Sam Shade (assistant special teams); Clyde Simmons (defensive line); DeWayne Walker (defensive backs); Blake Williams (linebackers); Bob Wylie (offensive line); Ken Zampese (quarterbacks).

Head Coach:

Assistants:



ROSTER BY POSITION AS OF 12/24

	QUA	RTERBACKS (3)	POS	HT	<u>WT</u>	DOB	<u>AGE</u>	EXP	COLLEGE	HOMETOWN	HOW ACQ
	6	Mayfield, Baker	QB	6-1	215	4/14/95	23	R	Oklahoma	Austin, Texas	D1a - '18
	9	Stanton, Drew	QB	6-3	226	5/7/84	34	12	Michigan State	Farmington Hills, Mich.	UFA (Arz.) - '18
	5	Taylor, Tyrod	QB	6-1	217	8/3/89	29	8	Virginia Tech	Hampton, Va.	Tr. (Buf.) - '18
	RUN	INING BACKS (3)									
	24	Chubb, Nick	RB	5-11	227	12/27/95	23	R	Georgia	Cedartown, Ga.	D2b - '18
			RB	5-11	202				-	,	FA - '18
	25 29	Hilliard, Dontrell Johnson Jr., Duke	RB	5-11	202	2/26/95	23 25	R 4	Tulane Miami (Fla.)	Baton Rouge, La. Miami, Fla.	D3a - '15
	25	Johnson Jr., Duke	ΝD	5-5	210	9/23/93	25	-	wiami (ria.)	mann, na.	D34- 13
		E RECEIVERS (8)									
	11	Callaway, Antonio	WR	5-11	200	1/9/97	21	R	Florida	Miami, Fla.	D4 - '18
	81	Higgins, Rashard	WR	6-1	198	10/7/94	24	3	Colorado State	Dallas, Texas	D5c - '16
	80	Landry, Jarvis	WR	5-11	196	11/28/92	26	5	Louisiana State	Metairie, La.	Tr. (Mia.) - '18
*	15	Louis, Ricardo	WR	6-2	215	3/23/94	24	3	Auburn	Miami, Fla.	D4b - '16
	19	Perriman, Breshad	WR	6-2	211	9/10/93	25	4	UCF	Lithonia, Ga.	FA - '18
	18	Ratley, Damion	WR	6-2	200	4/16/95	23	R	Texas A&M	Yoakum, Texas	D6a - '18
*	13	Streater, Rod	WR	6-2	195	2/9/88	30	6	Temple	Burlington, N.J.	FA - '18
*		Willies, Derrick	WR	6-4	207	10/17/94	24	R	Texas Tech	San Bernadino, Calif.	FA - '18
						,,					
	TIG	IT ENDS (5)									
*		Brown, Pharaoh	TE	6-6	258	5/4/94	24	1	Oregon	Lyndhurst, Ohio	FA - '18
*	82	Charles, Orson	TE	6-3	257	1/27/91	27	3	Georgia	Tampa, Fla.	FA - '18
	87	DeValve, Seth	TE	6-3	245	1/29/93	25	3	Princeton	Manchester, Conn.	D4d - '16
	88	Fells. Darren	TE	6-7	270	4/22/86	32	5	California-Irvine	Fullerton, Calif.	UFA (Det.) - '18
	85	Njoku, David	TE	6-4	246	7/10/96	22	2	Miami (Fla.)	Cedar Grove, N.J.	D1c - '17
	00	Njoku, David		0-4	240	1/ 10/ 50	~~	-	marm (ria.)		
	OFF	ENSIVE LINEMEN (9)									
	75	Bitonio, Joel	OL	6-4	305	10/11/91	27	5	Nevada	Long Beach, Calif.	D2 - '14
			0L OL		305 306		27			Sparks, Nev.	D2 - 14 D2a - '18
	63 60	Corbett, Austin		6-4		9/5/95		R	Nevada Weat Coordia	• •	
	69	Harrison, Desmond	OL	6-6	295	10/8/93	25	R	West Georgia	Houston, Texas	FA - '18
	74	Hubbard, Chris	OL	6-4	295	4/23/91	27	5	UAB	Columbus, Ga.	UFA (Pit.) - '18
	68	Kalis, Kyle	OL	6-4	306	12/21/93	25	1	Michigan	Lakewood, Ohio	FA - '18
	78	Robinson, Greg	OL	6-5	330	10/21/92	26	5	Auburn	Thibodaux, La.	FA - '18
	64	Tretter, JC	OL	6-4	307	2/12/91	27	6	Cornell	Akron, N.Y.	UFA (G.B.) - '17
	71	Watford, Earl	OL	6-3	300	6/24/90	28	5	James Madison	Philadelphia, Pa.	FA - '18
	70	Zeitler, Kevin	OL	6-4	315	3/8/90	28	7	Wisconsin	Waukesha, Wis.	UFA (Cin.) - '17
	DEF	ENSIVE LINEMEN (10)									
	94	Davis, Carl	DL	6-5	320	3/2/92	26	4	lowa	Sterling Heights, Mich.	W. (Balt.) - '18
	93	Coley, Trevon	DL	6-1	310	7/13/94	24	2	Florida Atlantic	Miami, Fla.	FA - '17
	95	Garrett, Myles	DL	6-4	272	12/29/95	23	2	Texas A&M	Arlington, Texas	D1a - '17
*	91	Jones, Lenny	DL	6-2	256	8/8/91	27	1	Nevada	Oakland, Calif.	FA - '18
	90	Ogbah, Emmanuel	DL	6-4	275	11/6/93	25	3	Oklahoma State	Lagos, Nigeria	D2 - '16
	65	Ogunjobi, Larry	DL	6-3	305	6/3/94	24	2	Charlotte	Greensboro, N.C.	D3 - '17
	91	Price, Brian	DL	6-3	322	6/24/94	24	2	Texas-San Antonio	Lafayette, Ind.	FA - '18
	50	Smith, Chris	DL	6-1	266	2/11/92	26	5	Arkansas	Mount Ulla, N.C.	UFA (Cin.) - '18
	92	Thomas, Chad	DL	6-5	278	10/12/95	23	R	Miami (Fla.)	Miami, Fla.	D3 - '18
	97	Zettel, Anthony	DL	6-4	275	8/9/92	26	3	Penn State	Tawas City, Mich.	W. (Det.) - '18
	•••	,		• •		-, -,		-			
	1.161										
		EBACKERS (8)									
	52	Armstrong, Ray-Ray	LB	6-3	220	3/5/91	27	6	Miami (Fla.)	Sanford, Fla.	FA - '18
	55	Avery, Genard	LB	6-0	250	4/26/95	23	R	Memphis	Grenada, Miss.	D5 - '18
	51	Collins Sr., Jamie	LB	6-3	250	10/20/89	29	6	Southern Mississippi	McCall Creek, Miss.	Tr. (N.E.) - '16
	59	Hines, D'Juan	LB	6-1	235	9/13/93	25	R	Houston	Houston, Texas	FA - '18
*	58	Kirksey, Christian	LB	6-2	235	8/31/92	26	5	Iowa	St. Louis, Mo.	D3a - '14
	53	Schobert, Joe	LB	6-1	245	11/6/93	25	3	Wisconsin	Waukesha, Wis.	D4a - '16
	54	Vallejo, Tanner	LB	6-1	230	12/16/94	24	2	Boise State	Penn Valley, Calif.	W. (Buf.) - '18
	56	Woodson-Luster, Xavier	LB	6-1	220	8/6/95	23	2	Arkansas State	Eufaula, Ala.	FA - '18
	DEF	ENSIVE BACKS (13)									
	20	Boddy-Calhoun, Briean	DB	5-9	193	1/21/93	25	3	Minnesota	Wilmington, Del.	W. (Jac.) - '16
	31	Burris, Juston	DB	6-0	212	8/4/93	25	3	North Carolina State	Raleigh, N.C.	FA - '18
	38	Carrie, T.J.	DB	6-0	204	7/28/90	28	5	Ohio	Antioch, Calif.	UFA (Oak.) - '18
*	28	Gaines, E.J.	DB	5-10	191	2/23/92	26	5	Missouri	Independence, Mo.	UFA (Buf.) - '18
	33	Gaines, Phillip	DB	6-0	193	4/4/91	27	5	Rice	Concord, Mass.	W. (Buf.) - '18
	26	Kindred, Derrick	DB	5-10	210	12/15/93	25	3	Texas Christian	San Antonio, Texas	D4c - '16
	39	Mitchell, Terrance	DB	5-11	191	5/17/92	26	5	Oregon	Sacramento, Calif.	UFA (K.C.) - '18
	22	Peppers, Jabrill	DB	5-11	213	10/4/95	23	2	Michigan	East Orange, N.J.	D1b - '17
	27	Thomas, Tavierre	DB	5-10	205	3/11/96	22	R	Ferris State	Detroit, Mich.	W. (Arz.) - '18
	23	Randall, Damarious	DB	5-11	196	8/29/92	26	4	Arizona State	Pensacola, Fla.	Tr. (G.B.) - '18
	21	Ward, Denzel	DB	5-11	190	4/28/97	21	R	Ohio State	Macedonia, Ohio	D1b - '18
	35	Whitehead, Jermaine	DB	5-11	195	3/12/93	25	3	Auburn	Greenwood, Miss.	W. (G.B.) - '18
*		Wilson, Howard	DB	6-1	184	10/30/95	23	1	Houston	DeSoto, Texas	D4 - '17
	-4		55	0.1	104	±0/ 00/ 90	20	-		20000, 10,03	07 II
	SPF	CIALISTS (3)									
	4	Colquitt, Britton	Р	6-3	210	3/20/85	33	9	Tennessee	Knoxville, Tenn.	FA - '16
	4 17	Joseph, Greg	ĸ	6-0	208	3/20/85 8/4/94	24	R	Florida Atlantic	Johannesburg South Africa	FA - 18
	17 47	Hughlett, Charley	LS	6-4	208 248		24 28	к 4	Central Florida	Tampa, Fla.	FA - 18 FA - '14
		magniett, ondriey	13	0-4	240	5/16/90	20	4		rampa, ria.	14-14

* Denotes player on a reserve list



ROSTER BY EXPERIENCE AS OF 12/24

12th Year (1)	<u>NO</u> 9	<u>NAME</u> Stanton, Drew	POS QB	<u>НТ</u> 6-3	WT 226	<u>DOB</u> 5/7/84	AGE 34	<u>EXP</u> 12	COLLEGE Michigan State	HOMETOWN Farmington Hills, Mich.	HOW ACO UFA (Arz.) - '18
9th Year (1)	4	Colquitt, Britton	Р	6-3	210	3/20/85	33	9	Tennessee	Knoxville, Tenn.	FA - '16
8th Year (1)	5	Taylor, Tyrod	QB	6-1	217	8/3/89	29	8	Virginia Tech	Hampton, Va.	Tr. (Buf.) - '18
7th Year (1)	70	Zeitler, Kevin	OL	6-4	315	3/8/90	28	7	Wisconsin	Waukesha, Wis.	UFA (Cin.) - '17
6th Year (4)	52	Armstrong, Ray-Ray	LB	6-3	220	3/5/91	27	6	Miami (Fla.)	Sanford, Fla.	FA - '18
	51	Collins Sr., Jamie	LB	6-3	250	10/20/89	29	6	Southern Mississippi	McCall Creek, Miss.	Tr. (N.E.) - '16
	* 13	Streater, Rod	WR	6-2	195	2/9/88	30	6	Temple	Burlington, N.J.	FA - '18
	64	Tretter, JC	OL	6-4	307	2/12/91	27	6	Cornell	Akron, N.Y.	UFA (G.B.) - '17
5th Year (12)	75	Bitonio. Joel	OL	6-4	305	10/11/91	27	5	Nevada	Long Beach, Calif.	D2 - '14
	38	Carrie, T.J.	DB	6-0	204	7/28/90	28	5	Ohio	Antioch, Calif.	UFA (Oak.) - '18
	88	Fells, Darren	TE	6-7	270	4/22/86	32	5	California-Irvine	Fullerton, Calif.	UFA (Det.) - '18
	* 28	Gaines, E.J.	DB	5-10	191	2/23/92	26	5	Missouri	Independence, Mo.	UFA (Buf.) - '18
	33	Gaines, Phillip	DB	6-0	193	4/4/91	27	5	Rice	Concord, Mass.	W. (Buf.) - '18
	74	Hubbard, Chris	OL	6-4	295	4/23/91	27	5	UAB	Columbus, Ga.	UFA (Pit.) - '18
	* 58	Kirksey, Christian	LB	6-2	235	8/31/92	26	5	lowa	St. Louis, Mo.	D3a - '14
	80	Landry, Jarvis	WR	5-11	196	11/28/92	26	5	Louisiana State	Metairie, La.	Tr. (Mia.) - '18
	39	Mitchell, Terrance	DB	5-11	191	5/17/92	26	5	Oregon	Sacramento, Calif.	UFA (K.C.) - '18
	78	Robinson, Greg	OL	6-5	330	10/21/92	26	5	Auburn	Thibodaux, La.	FA - '18
	50	Smith, Chris	DL	6-1	266	2/11/92	26	5	Arkansas	Mount Ulla, N.C.	UFA (Cin.) - '18
	71	Watford, Earl	OL	6-3	300	6/24/90	28	5	James Madison	Philadelphia, Pa.	FA - '18
4th Year (5)	94	Davis, Carl	DL	6-5	320	3/2/92	26	4	lowa	Sterling Heights, Mich.	W. (Balt.) - '18
	47	Hughlett, Charley	LS	6-4	248	5/16/90	28	4	Central Florida	Tampa, Fla.	FA - '14
	29	Johnson Jr., Duke	RB	5-9	210	9/23/93	25	4	Miami (Fla.)	Miami, Fla.	D3a - '15
	19	Perriman, Breshad	WR	6-2	211	9/10/93	25	4	UCF	Lithonia, Ga.	FA - '18
	23	Randall, Damarious	DB	5-11	196	8/29/92	26	4	Arizona State	Pensacola, Fla.	Tr. (G.B.) - '18
3rd Year (11)	20	Boddy-Calhoun, Briean	DB	5-9	193	1/21/93	25	3	Minnesota	Wilmington, Del.	W. (Jac.) - '16
	31	Burris, Juston	DB	6-0	212	8/4/93	25	3	North Carolina State	Raleigh, N.C.	FA - '18
	* 82	Charles, Orson	TE	6-3	257	1/27/91	27	3	Georgia	Tampa, Fla.	FA - '18
	87	DeValve, Seth	TE	6-3	245	1/29/93	25	3	Princeton	Manchester, Conn.	D4d - '16
	81	Higgins, Rashard	WR	6-1	198	10/7/94	24	3	Colorado State	Dallas, Texas	D5c - '16
	26 * 15	Kindred, Derrick	DB	5-10	210	12/15/93	25	3	Texas Christian	San Antonio, Texas	D4c - '16
	15	Louis, Ricardo	WR	6-2	215	3/23/94	24	3	Auburn	Miami, Fla.	D4b - '16
	90 53	Ogbah, Emmanuel	DL LB	6-4 6-1	275 245	11/6/93 11/6/93	25 25	3 3	Oklahoma State Wisconsin	Lagos, Nigeria Waukesha, Wis.	D2 - '16 D4a - '16
	35	Schobert, Joe Whitehead, Jermaine	DB	5-11	245 195	3/12/93	25	3	Auburn	Greenwood, Miss.	W. (G.B.) - '18
	97	Zettel, Anthony	DL	6-4	275	8/9/92	26	3	Penn State	Tawas City, Mich.	W. (Det.) - '18
2nd Year (8)	93	Coley, Trevon	DL	6-1	310	7/13/94	24	2	Florida Atlantic	Miami, Fla.	FA - '17
2110 1 601 (0)	95 95	Garrett, Myles	DL	6-4	272	12/29/95	23	2	Texas A&M	Arlington, Texas	D1a - '17
	85	Njoku, David	TE	6-4	246	7/10/96	22	2	Miami (Fla.)	Cedar Grove, N.J.	D1c - '17
	65	Ogunjobi, Larry	DL	6-3	305	6/3/94	24	2	Charlotte	Greensboro, N.C.	D3 - '17
	22	Peppers, Jabrill	DB	5-11	213	10/4/95	23	2	Michigan	East Orange, N.J.	D1b - '17
	91	Price, Brian	DL	6-3	322	6/24/94	24	2	Texas-San Antonio	Lafayette, Ind.	FA - '18
	54	Vallejo, Tanner	LB	6-1	230	12/16/94	24	2	Boise State	Penn Valley, Calif.	W. (Buf.) - '18
	56	Woodson-Luster, Xavier	LB	6-1	220	8/6/95	23	2	Arkansas State	Eufaula, Ala.	FA - '18
1st Year (4)	* 86	Brown, Pharaoh	TE	6-6	258	5/4/94	24	1	Oregon	Lyndhurst, Ohio	FA - '18
	* 91	Jones, Lenny	DL	6-2	256	8/8/91	27	1	Nevada	Oakland, Calif.	FA - '18
	68	Kalis, Kyle	OL	6-4	306	12/21/93	25	1	Michigan	Lakewood, Ohio	FA - '18
	* 24	Wilson, Howard	DB	6-1	184	10/30/95	23	1	Houston	DeSoto, Texas	D4 - '17
Rookie (14)	55	Avery, Genard	LB	6-0	250	4/26/95	23	R	Memphis	Grenada, Miss.	D5 - '18
	11	Callaway, Antonio	WR	5-11	200	1/9/97	21	R	Florida	Miami, Fla.	D4 - '18
	24	Chubb, Nick	RB	5-11	227	12/27/95	23	R	Georgia	Cedartown, Ga.	D2b - '18
	63	Corbett, Austin	OL	6-4	306	9/5/95	23	R	Nevada	Sparks, Nev.	D2a - '18
	69	Harrison, Desmond	OL	6-6	295	10/8/93	25	R	West Georgia	Houston, Texas	FA - '18
	25	Hilliard, Dontrell	RB	5-11	202	2/26/95	23	R	Tulane	Baton Rouge, La.	FA - '18
	59	Hines, D'Juan	LB	6-1	235	9/13/93	25	R	Houston	Houston, Texas	FA - '18
	17	Joseph, Greg	K	6-0	208	8/4/94	24	R	Florida Atlantic	Johannesburg South Africa	FA - '18
	6 19	Mayfield, Baker	QB WB	6-1 6-2	215	4/14/95	23	R	Oklahoma	Austin, Texas	D1a - '18
	18 92	Ratley, Damion Thomas, Chad	WR	6-2 6-5	200 278	4/16/95 10/12/95	23 23	R R	Texas A&M Miami (Fla.)	Yoakum, Texas Miami, Fla.	D6a - '18 D3 - '18
	92 27	Thomas, Chad Thomas, Tavierre	DL DB	6-5 5-10	278 205	3/11/96	23 22	R	Ferris State	Detroit, Mich.	U3 - 18 W. (Arz.) - '18
	21	Ward, Denzel	DB	5-10	205 190	3/11/90 4/28/97	22	R	Ohio State	Macedonia, Ohio	D1b - '18
	* 84	Willies, Derrick	WR	6-4	207	10/17/94	24	R	Texas Tech	San Bernadino, Calif.	FA - '18

DW THE BROWNS WERE BUILT	Roster Size: 62
МОН	-

XTAD	And Decod Dist.	and Development	and Desired Diels	Att Dermed Diete	Cat Derind Diels	Oth Denied Diele	744 Damed Piels	International Providence I	Industry Party Advect	Charle Part Advert	j,	Michael Control of Con
		ZINU KOUNU FICK	STU ROUTU FICK	AUI NOUNU FICK	DUI KUUIN FICK	OUI KOUIN LICK	/ UI KOUIN FICK	UILESTICION LIGE VERILI		Suger Free Agell.	IIAUG	
2018	Baker Mayfield (1a)	Austin Corbett (2a)	Chad Thomas (3)	Antonio Callaway (4) Genard Avery (5)		Damion Ratley (6a)		T.J. Carrie (Oak.)	Dontrell Hilliard	Ray-Ray-Armstrong	Jarvis Landry (Mia.)	Carl Davis (Balt.)
	Denzel Ward (1b)	Nick Chubb (2b)						Darren Fells (Det.)	Desmond Harrison	* Pharoah Brown	Damarious Randall (G.B.)	Phillip Gaines (Buf.)
								*E.J. Gaines (Buf.)	Kyles Kalis	Juston Burris	Tyrod Taylor (Buf.)	Tavierre Thomas (Arz.)
								Chris Hubbard (Pit.)	*Derrick Willies	* Orson Charles		Tanner Vallejo (Buf.)
								Terrance Mitchell (K.C.)		D'Juan Hines		Jermaine Whitehead (G.B.)
								Chris Smith (Cin.)		Greg Joseph		Anthony Zettel (Det.)
								Drew Stanton (Arz.)		* Lenny Jones		
										Breshad Perriman		
										Brian Price		
										Greg Robinson		
										Denzel Rice		
										* Rod Streater		
										Xavier Woodson-Luster		
2017	Myles Garrett (1a)		Larry Ogunjobi (3)	*Howard Wilson (4)				JC Tretter (G.B.)		Trevon Coley		
	Jabrill Peppers (1b)	_						Kevin Zeitler (Cin.)				
	David Njoku (1c)											
2016		Emmanuel Ogbah (2)		Joe Schobert (4a)	Rashard Higgins (5c)					Britton Colquitt	Jamie Collins Sr. (N.E.)	Briean Boddy-Calhoun (Jac.)
				*Ricardo Louis (4b)								
				Derrick Kindred (4c)								
				Seth DeValve (4d)								
2015			Duke Johnson Jr. (3a)									
2014		Joel Bitonio (2)	*Christian Kirksey (3a)							Charley Hughlett		

* Denotes player on a reserve list

Roster breakdown: 22 draft picks (5 first round picks. 4 2nd round picks, 4 3rd round picks, 6 4th round picks, 2 5th round picks, 1 6th round picks, 0 7th round picks). 29 free agents (9 unrestricted free agents, 4 undrafted free agents, 16 street free agents). 7 via waivers.



UNOFFICIAL DEPTH CHART AND PRONUNCIATION AS OF 12/24

OFFENSE

- WR 80 Jarvis Landry
- LT 78 Greg Robinson
- LG 75 Joel Bitonio
- C 64 JC Tretter
- **RG** 70 Kevin Zeitler
- RT 74 Chris Hubbard
- TE 85 David Njoku
- WR <u>11 Antonio Callaway</u>
- QB <u>6</u> Baker Mayfield
- RB <u>24</u> Nick Chubb
- TE 88 Darren Fells

- 81 Rashard Higgins
- 69 Desmond Harrison
- 63 Austin Corbett
- 68 Kyle Kalis
- 71 Earl Watford
- 87 Seth DeValve
- 19 Breshad Perriman
- 5 Tyrod Taylor

50 Chris Smith

94 Carl Davis

91 Brian Price

97 Anthony Zettel

54 Tanner Vallejo

59 D'Juan Hines

33 Phillip Gaines

27 Tavierre Thomas

26 Derrick Kindred

20 Briean Boddy-Calhoun

52 Ray-Ray Armstrong

- 29 Duke Johnson Jr.
- 18 Damion Ratley 9 Drew Stanton
- 25 Dontrell Hilliard

DEFENSE

- DE95 Myles GarrettDT65 Larry OgunjobiDT93 Trevon ColeyDE90 Emmanuel OgbahWILL55 Genard Avery
- MIKE 53 Joe Schobert
- SAM 51 Jamie Collins Sr.
- CB 39 Terrance Mitchell
- CB 38 T.J. Carrie
- S 23 Damarious Randall
- S 22 Jabrill Peppers

- 92 Chad Thomas
- 56 Xavier Woodson-Luster
- [21 Denzel Ward]
- 31 Juston Burris
- 35 Jermaine Whitehead

SPECIAL TEAMS

- P 4 Britton Colquitt
- K <u>17</u> Greg Joseph
- H 4 Britton Colquitt
- KR 22 Jabrill Peppers
- PR 22 Jabrill Peppers
- LS 47 Charley Hughlett
- 25 Dontrell Hilliard
- 11 Antonio Callaway

Rookies are underlined

Injured players are in [brackets] at the end

PRONUNCIATION GUIDE

juh-NARD
buh-TONE-ee-oh
BREE-in BOD-ee
truh-VON
duh-VALVE
duh-wan
HEW-lit
KAY-lis
nuh-JOE-koo
AWG-buh
OH-gun-JOE-bee
juh-BRILL

BRESHAD Perriman	brah-SHOD
DAMARIOUS Randall	duh-MAIR-ee-us
Joe SCHOBERT	SHOW-bert
TAVIERRE Thomas	TAV-ee-air
Tanner VALLEJO	vuh-LAY-ho
Kevin ZEITLER	ZITE-ler
AMOS Jones (coach)	AY-mus
Jerod KRUSE (coach)	CREW-see
Ken ZAMPESE (coach)	zam-PEE-see



2018 TRANSACTIONS

Jan. 1	Signed WR C.J. Board to the reserve/futures list. Signed LB Austin Calitro to the reserve/futures list. Signed DB Trevon Hartfield to the reserve/futures list. Signed WR Bug Howard to the reserve/futures list. Signed RB Josh Rounds to the reserve/futures list. Signed OL Victor Salako to the reserve/futures list. Signed DB B.W. Webb to the reserve/futures list. Signed WR Kasen Williams to the reserve/futures list.
Jan. 9	Signed DL Collin Bevins to the reserve/futures list.
Jan. 11	Signed DL Ricky Ali'ifua to the reserve/futures list. Signed LB Max Bullough to the reserve/futures list. Signed OL Joseph Cheek to the reserve/futures list. Signed DL Jeremy Faulk to the reserve/futures list. Signed RB Kelvin Taylor to the reserve/futures list. Signed DB Corey White to the reserve/futures list.
Jan. 15	Signed TE Gavin Escobar to the reserve/futures list.
Jan. 31	Signed TE Devon Cajuste. Signed DB Denzel Rice. Signed OL Christian Schneider.
Feb. 26	Claimed WR Larry Pinkard via waivers from Jacksonville.
March 14	Placed OL Joe Thomas on reserve/retired. Traded 2018 fourth-round pick and 2019 seventh-round pick to Miami in exchange for WR Jarvis Landry. Traded 2018 third-round pick to Buffalo in exchange for QB Tyrod Taylor. Traded QB DeShone Kizer, 2018 fourth-round pick and 2018 fifth- round pick to Green Bay in exchange for DB Damarious Randall, 2018 fourth-round pick and 2018 fifth-round pick. Traded DL Danny Shelton and 2018 fifth-round pick to New England in exchange for 2019 third-round pick.
March 15	Traded DB Jason McCourty and 2018 seventh-round pick to New England in exchange for 2018 sixth-round pick. Signed unrestricted free agent DB T.J. Carrie. Signed unrestricted free agent TE Darren Fells. Signed unrestricted free agent OL Chris Hubbard. Signed unrestricted free agent DB Terrance Mitchell. Signed unrestricted free agent DL Chris Smith. Signed unrestricted free agent DL Chris Smith. Signed unrestricted free agent DL Chris Smith. Signed unrestricted free agent DL Donald Stephenson. Waived DL Ricky Ali'ifua. Waived OL Zach Banner. Waived DL Collin Bevins. Waived LB Jeremy Cash. Waived OL Joseph Cheek. Waived DL Joseph Cheek. Waived DB Trevon Hartfield. Waived RB Josh Rounds. Terminated the contract of DB B.W. Webb.

- March 28 Traded QB Cody Kessler to Jacksonville in exchange for 2019 conditional seventh-round pick.
- March 30 Signed unrestricted free agent WR Jeff Janis. Signed unrestricted free agent QB Drew Stanton.
- April 6 Traded QB Kevin Hogan and a 2018 sixth-round draft pick to Washington in exchange for 2018 sixth-round pick.
- April 12 Terminated the contract of TE Gavin Escobar. Waived LB Max Bullough. Waived WR Bug Howard. Waived TE Matt Lengel. Waived WR Larry Pinkard. Waived DB C.J. Smith. Waived RB Kelvin Taylor.
- April 13 Signed WR Jarvis Landry to five-year contract extension.
- April 16 Signed WR Josh Gordon as exclusive rights free agent. Signed WR Matt Hazel as exclusive rights free agent. Signed OL Austin Reiter as exclusive rights free agent. Signed FB Danny Vitale as exclusive rights free agent.
- April 19 Signed DL Jamie Meder as restricted free agent.
- April 20 Terminated the contract of DB Corey White. Waived DB Reggie Porter.
- April 26 Drafted QB Baker Mayfield 1st overall. Drafted DB Denzel Ward 4th overall.
- April 27 Drafted OL Austin Corbett 33rd overall. Drafted RB Nick Chubb 35th overall. Traded second round (64th) pick to Indianapolis for Colts' third (67th overall) and sixth (178th) round picks. Drafted DL Chad Thomas 67th overall.
- April 28Traded fourth (114th) and sixth (178th) round picks to New
England for Patriots' fourth round (105th) pick.
Drafted WR Antonio Callaway 105th overall.
Drafted LB Genard Avery 150th overall.
Drafted WR Damion Ratley 175th overall.
Drafted DB Simeon Thomas 188th overall.
- April 30 Signed QB Joel Stave. Waived WR Matt Hazel. Waived DB Kai Nacua. Waived WR Kasen Williams.
- May 2 Claimed DL Jermaine Grace via waivers from Indianapolis.
- May 3 Waived LB Dominique Alexander. Waived RB Darius Jackson.

- March 23 Signed unrestricted free agent DB E.J. Gaines.
- March 25 Re-signed LB Tank Carder.



Signed WR Evan Berry as undrafted free agent.

May 4

May 6

May 7

May 14

May 16

May 18

May 19

May 22

June 4

June 5

June 8

Signed DB Elijah Campbell as undrafted free agent.		
Signed P Michael Carrizosa as undrafted free agent.	July 24	Signed QB Baker Mayfield.
Signed OL Christian Dilauro as undrafted free agent.		
Signed DL Daniel Ekuale as undrafted free agent.	July 25	Signed DB Denzel Ward.
Signed DB Micah Hannemann as undrafted free agent.	-	
Signed OL Desmond Harrison as undrafted free agent.	July 26	Placed OL Desmond Harrison on active/physically unable to
Signed RB Dontrell Hilliard as undrafted free agent.	5	perform.
Signed OL Fred Lauina as undrafted free agent.		Placed DL Chad Thomas on active/physically unable to perform.
Signed DB Montrel Meander as undrafted free agent.		Placed DB Jabrill Peppers on active/non-football injury/illness.
Signed WR Da'Mari Scott as undrafted free agent.		Placed DL Trenton Thompson on active/non-football injury/illness
Signed DL Trenton Thompson as undrafted free agent.		Placed WR Josh Gordon on reserve/did not report.
Signed WR Derrick Willies as undrafted free agent.		Placed FB Marquez Williams on reserve/did not report.
Waived TE Randall Telfer.		Placed WR Ricardo Louis on reserve/injured.
Signed OL Austin Corbett.	July 27	Signed DL Zaycoven Henderson.
Signed WR Damion Ratley.		Signed WR Blake Jackson.
Signed DB Simeon Thomas.		
Signed TE Julian Allen.	July 30	Signed DB Christian Boutte.
Signed DB Lenny Jones.		Signed OL Kevin Bowen.
		Signed TE Orson Charles.
Claimed P Justin Vogel via waivers from Green Bay.		Signed DB Jeremiah McKinnon.
Waived QB Joel Stave.		Waived OL Victor Salako.
		Waived DL Trenton Thompson.
Signed QB Brogan Roback.		
Signed DB Tigie Sankoh.	Aug. 6	Traded WR Corey Coleman to Buffalo for an undisclosed future
Signed LB Genard Avery.		draft pick.
Claimed OL Anthony Fabiano via waivers from Indianapolis.	Aug. 15	Signed DL Blaine Woodson.
Claimed OL Avery Gennesy via waivers from Jacksonville.		
Waived P Michael Carrizosa.	Aug. 17	Waived FB Marquez Williams on reserve/did not report.
Waived OL Christian Schneider.		
	Aug. 18	Placed WR Josh Gordon on active/non-football injury.
Claimed DL Marcell Frazier via waivers from Seattle.		Signed TE Stephen Baggett.
Waived LB Austin Calitro.		Waived/injured TE Julian Allen.
		Waived DB Michah Hannemann.
Traded DB Jamar Taylor to Arizona for the Cardinals' 2020 sixth		
round pick.	Aug. 25	Moved WR Josh Gordon to the active list.
Signed LB DeMarquis Gates.	Aug. 28	Signed OL Earl Watford.
Signed DL Chad Thomas.		Waived WR Evan Berry.
Signed WR Antonio Callaway.		Waived OL Kevin Bowen.
		Waived DL Marcell Frazier.
Signed RB Nick Chubb.		Waived OL Geoff Gray.
		Waived K Ross Martin.
Signed LB Mychal Kendricks.		Released TE Julian Allen from injured reserve.
Terminated the contract of LB Tank Carder.		
Signed RB Duke Johnson Jr. to three-year contract extension.		
Claimed I B Brady Sheldon via waivers from Nakland		

June 13 Claimed LB Brady Sheldon via waivers from Oakland. Placed DB Howard Wilson on injured reserve.

- June 14 Signed K Ross Martin. Waived LB DeMarquis Gates.
- June 19 Signed OL Greg Robinson. Waived OL Rod Johnson.

2018 TRANSACTIONS

July 6 Placed OL Donald Stephenson on reserve/retired.



Aug. 31	Terminated the contract of WR Jeff Janis. Waived TE Stephen Baggett. Waived DB Christian Boutte. Waived DB Elijah Campbell. Waived OL Anthony Fabiano. Waived OL Anthony Fabiano. Waived OL Jeremy Faulk. Waived OL Avery Gennesy. Waived OL Fred Lauina. Waived QB Brogan Roback. Waived QB Brogan Roback. Waived DB Derron Smith. Waived DL Blaine Woodson. Waived DL Blaine Woodson. Waived/injured WR C.J. Board. Waived/injured UL Lenny Jones. Traded OL Shon Coleman to San Francisco for 49ers 2019 seventh round pick.
Sept. 1	 Waived LB B.J. Bello. Waived DL Caleb Brantley. Waived TE Devon Cajuste. Waived RB Matthew Dayes. Waived OL Christian DiLauro. Waived OL Spencer Drango. Waived DL Daniel Ekuale. Waived RB Dontrell Hilliard. Waived DL Zaycoven Henderson. Waived DB Mike Jordan. Waived DB Montrel Meander. Waived DL Nate Orchard. Waived DB Tigie Sankoh. Waived LB Brady Sheldon. Waived LB Brady Sheldon. Waived P Justin Vogel. Waived P Justin Vogel. Waived 2019 seventh round pick to New Orleans for DL Devaroe Lawrence.
Sept. 2	Waived LB Jermaine Grace. Waived DB Jeremiah McKinnon. Waived DL Jamie Meder. Waived DL Carl Nassib. Waived OL Austin Reiter. Claimed DL Carl Davis via waivers from Baltimore. Claimed OL Aaron Neary via waivers from the Rams. Claimed DL Ifeadi Odenigbo via waivers from Minnesota. Claimed DB Tavierre Thomas via waivers from Arizona.

2018 TRANSACTIONS

Sept. 3	Signed OL Kyle Kalis to practice squad. Signed TE Pharoah McKever to practice squad. Signed DB Jeremiah McKinnon to practice squad. Signed LB Brady Sheldon to practice squad.
Sept. 4	Signed OL Brad Seaton to practice squad. Released OL Christian DiLauro from practice squad.
Sept. 6	Claimed DL Anthony Zettel via wiavers from Detroit. Waived OL Aaron Neary.
Sept. 11	Waived WR C.J. Board from injured reserve. Waived LB Justin Currie from injured reserve.
Sept. 17	Signed K Greg Joseph. Signed WR Rod Streater. Waived K Zane Gonzalez. Traded WR Josh Gordon and a conditional 2019 7th-round pick to New England for Patriots' 2019 5th-round pick.
Sept. 21	Signed DL Brian Price to practice squad. Released DL Zaycoven Henderson from practice squad.
Sept. 22	Signed LB D'Juan Hines off Chargers' practice squad. Waived DL Ifeadi Odenigbo.
Sept. 24	Signed TE Pharaoh Brown to practice squad. Released TE Pharoah McKever from practice squad.
Oct. 2	Signed DB Jeremiah McKinnon from practice squad. Placed DB Terrance Mitchell on injured reserve.
Oct. 3	Signed DB Arrion Springs to practice squad.
Oct. 4	Signed DL Brian Price from practice squad. Waived DL Devaroe Lawrence.
Oct. 6	Signed DL Devaroe Larence to practice squad.
Oct. 9	Signed RB Dontrell Hilliard from practice squad. Waived DB Jeremiah McKinnon.
Oct. 10	Signed DB Jeremiah McKinnon to practice squad.
Oct 13	Signed WR Breshad Perriman. Placed WR Derrick Willies on injured reserve. Signed LB Xavier Woodson-Luster to practice squad. Released DB Jeremiah McKinnon from the practice squad. Waived FB Danny Vitale from injured reserve.
Oct. 16	Signed WR Da'Mari Scott from practice squad. Signed LB Xavier Woodson-Luster from practice squad. Placed WR Rod Streater on injured reserve. Waived/injured LB James Burgess Jr. Signed OL Jake Eldrenkamp to practice squad. Signed WR Blake Jackson to practice squad.

Oct. 19 Traded RB Carlos Hyde to Jacksonville for 2019 5th-round pick.

Claimed LB Tanner Vallejo via waivers from Buffalo. Signed OL Christian DiLauro to practice squad. Signed DL Daniel Ekuale to practice squad. Signed DL Zaycoven Henderson to practice squad. Signed RB Dontrell Hilliard to practice squad. Signed DB Montrel Meander to practice squad. Signed DB Tigie Sankoh to practice squad. Signed WR Da'Mari Scott to practice squad.



- Oct. 20 Waived LB James Burgess Jr. from injured reserve,
- Oct. 23 Signed TE Pharaoh Brown from practice squad. Signed RB Devante Mays to practice squad.
- Oct. 25 Signed LB Ray-Ray Armstrong. Waived LB Xavier Woodson-Luster.
- Oct. 29 Hue Jackson relieved of his duties as head coach. Todd Haley relieved of his duties as offensive coordinator. Gregg Williams named interim head coach. Freddie Kitchens named offensive coordinator.
- Oct. 30 Signed LB Xavier Woodson-Luster to practice squad. Released LB Brady Sheldon from the practice squad.
- Oct. 31 Ryan Lindley named running backs coach. Signed DB Robert Jackson to practice squad. Released DB Aarrion Springs from practice squad.
- Nov. 7 Signed DB Juston Burris off Jets' practice squad.
 Claimed DB Phillip Gaines via waivers from Buffalo.
 Claimed DB Jermaine Whitehead via waivers from Green Bay.
 Placed LB Christian Kirksey on injured reserve.
 Placed DB E.J. Gaines on injured reserve.
 Waived DB Denzel Rice.
 Signed DB Arrion Springs to practice squad.
 Released OL Jake Eldrenkamp from practice squad.
- Nov. 13 Released DB Arrion Springs from practice squad.
- Nov. 19 Signed DB Lenzy Pipkins to practice squad.
- Nov. 21 Designated DB Terrance Mitchell to return from injured reserve.
- Nov. 30 Signed OL Jake Eldrenkamp to practice squad. DB Montrel Meander signed off practice squad to Oakland's active roster.
- Dec. 1 Signed OL Kyle Kalis from practice squad. Waived WR Da'Mari Scott.
- Dec. 6 Signed OL Mason Gentry to practice squad. Signed WR Daniel Williams to practice squad. DL Daniel Ekuale placed on reserve/suspended by commissioner list.
- Dec. 8 Activated DB Terrance Mitchell from injured reserve. Placed TE Pharaoh Brown on injured reserve.
- Dec. 13 Signed LB Xavier Woodson-Luster from practice squad. Placed TE Orson Charles on injured reserve. Signed DB Ashton Lampkin to practice squad. Placed DB Robert Jackson on preactice squad/injured.
- Dec. 18 Signed OL Kyle Friend to practice squad.



Punt Returned For a TD By Browns: Travis Benjamin, 78 yards (9/20/15 vs. TEN) By Opponent: Kaelin Clay, 82 yards (11/30/15 vs. BAL)

<u>Kickoff Returned For a TD</u> By Browns: Joshua Cribbs, 100 yards & 103 yards (12/20/09 at KC) By Opponent: JuJu Smith-Schuster, 96 yards (12/31/17 at PIT)

Interception Returned For a TD By Browns: Jason McCourty, 56 yards (10/15/17 at HOU) By Opponent: Zach Cunningham, 38 yards (12/2/18 at HOU)

Two Interceptions in Same Game

By Browns: Denzel Ward (9/9/18 vs. PIT) By Opponent: Desmond King II (10/14/18 vs. LAC)

Three Interceptions in Same Game By Browns: Anthony Henry (11/18/01 at BAL) By Opponent: Kevin Byard (10/22/17 vs. TEN)

Fumble Returned For a TD By Browns: Craig Robertson, recovered in end zone (12/7/14 vs. IND) **By Opponent:** Brandon Williams, recovered in end zone (12/17/17 vs. BAL)

Punt Block Returned For a TD By Browns: Andre King, 28 yards (11/30/03 at SEA) By Opponent: Anthony Chickillo 16 yards (9/10/17 vs. PIT)

Punt Blocked By Browns: Marlon Moore (11/5/15 at CIN) By Opponent: Clayton Fejedelem (12/23/18 vs. CIN)

Shutout Scored

By Browns: at Cleveland 8, Buffalo 0 (12/16/07) By Opponent: vs. Cincinnati 30, Cleveland 0 (12/14/14)

PAT Unsuccessful

By Browns: Greg Joseph (hit right upright) (12/23/18 vs. CIN) By Opponent: Randy Bullock (hit left upright) (11/25/18 at CIN)

Two-Point Conversion

By Browns: Antonio Callaway reception (10/14/18 vs. LAC) **By Opponent:** Cody Core pass from Jeff Driskel (12/23/18 vs. CIN)

<u>Field Goal Blocked</u> By Browns: Myles Garrett (11/25/18 at CIN) By Opponent: T.J. Watt (9/9/18 vs. PIT)

Field Goal Blocked Returned for TD

By Browns: Leigh Bodden, 59 yards (11/13/05 at PIT) By Opponent: Will Hill III, 62 yards (11/30/15 vs. BAL)

Safety Scored

By Browns: Trevon Coley tackled Peyton Barber in the end zone (10/21/18 at TB) **By Opponent:** Holding penalty enforced in the end zone (10/28/18 at PIT)

100 Yards Rushing

By Browns: Nick Chubb, 112 yards (12/23/18 vs. CIN) **By Opponent:** Lamar Miller, 103 yards (12/2/18 at HOU)

100 Yards Rushing in a Half

By Browns: Nick Chubb, 120 yards in second half (11/11/18 vs. ATL) By Opponent: James Conner, 113 yards in second half (10/28/18 at PIT)

200 Yards Rushing

By Browns: Jerome Harrison, 286 yards (12/20/09 at KC) **By Opponent:** Ahmad Bradshaw, 200 yards (10/7/12 at NYG)

Back-to-Back 100-Yard Rushing Games

By Browns: Nick Chubb, 100 yards (12/15/18 at DEN), Nick Chubb, 112 yards (12/23/18 vs. CIN)

By Opponent: Jeremy Hill, 111 yards (12/11/16 vs. CIN), LeSean McCoy, 153 yards (12/18/16 vs. BUF)

Two 100-yard Rushers in Same Game

By Browns: Leroy Kelly (113) & Ernie Green (103) (10/8/66 vs. PIT) **By Opponent:** Arian Foster (124) & Ben Tate (115) (11/6/11 at HOU)

Two Rushing Touchdowns

By Browns: Nick Chubb (9/30/18 at OAK) By Opponent: Christian McCaffrey (12/9/18 vs. CAR)

Three Rushing Touchdowns

By Browns: Peyton Hillis (11/28/10 vs. CAR) By Opponent: Melvin Gordon III (10/14/18 vs. LAC)

Four Rushing Touchdowns

By Browns: Jamal Lewis (11/4/07 vs. SEA) By Opponent: None

Successful Onside Kick

By Browns: October 16, 2016 (at TEN) By Opponent: December 8, 2013 (at NE)

OT Game Won By Browns: Cleveland 12 vs. Baltimore 9 (10/7/18) By Opponent: Tampa Bay 26 vs. Cleveland 23 (10/21/18)

300 Yards Passing

By Browns: Baker Mayfield, 397 yards (29-43, TD, 3 INT) (12/2/18 at HOU) **By Opponent:** Matt Ryan, 330 yards (38-52, 2 TD) (11/11/18 vs. ATL)



Back-to-Back 300-Yard Passing Games

By Browns: Josh McCown, 457 yards (36-51, 2 TD) (10/11/15 at BAL), Josh McCown, 356 yards (32-41, 2 TD) (10/4/15 at SD) **By Opponent:** Matt Ryan, 330 yards (38-52, 2 TD) (11/11/18 vs. ATL), Patrick Mahomes, 375 yards (23-32, 3 TD, INT) (11/4/18 vs. KC)

400 Yards Passing

By Browns: Josh McCown, 457 yards (36-51, 2 TD) (10/11/15 at BAL) **By Opponent:** Derek Carr, 437 yards (35-58, 4 TD, 2 INT)

(9/30/18 at OAK)

200 Yards Passing in a Half

By Browns: Baker Mayfield, 351 yards in second half (12/2/18 at HOU) **By Opponent:** Matt Ryan, 213 yards in second half (11/11/18 vs. ATL)

Three Touchdown Passes By Browns: Baker Mayfield (12/23/18 vs. CIN) By Opponent: Patrick Mahomes (11/4/18 vs. KC)

Four Touchdown Passes By Browns: Baker Mayfield (11/25/18 at CIN) By Opponent: Derek Carr (9/30/18 at OAK)

<u>Five Touchdown Passes</u> By Browns: Derek Anderson (9/16/07 vs. CIN) By Opponent: Matthew Stafford (11/22/09 at DET)

<u>Six Touchdown Passes</u> By Browns: None By Opponent: Carson Palmer (9/16/07 vs. CIN)

100 Yards Receiving By Browns: Jarvis Landry, 103 yards (12/2/18 at HOU) By Opponent: Julio Jones, 107 yards (11/11/18 vs. ATL)

100 Yards Receiving in a Half

By Browns: Terrelle Pryor Sr., 101 yards in first half (10/30/16 vs. NYJ) **By Opponent:** JuJu Smith-Schuster, 127 yards in first half (12/31/17 at PIT)

Two 100-Yard Receivers in Same Game By Browns: Josh Gordon (151) & Jordan Cameron (121) (12/8/13 at NE) By Oppopert: Ameri Conner (1992) & Landon Landon (1992)

By Opponent: Amari Cooper (128) & Jared Cook (110) (9/30/18 at OAK)

Back-to-Back 100-Yard Receiving Games

By Browns: Terrelle Pryor Sr., 144 yards (9/25/16 at MIA), Corey Coleman, 104 yards (9/18/16 vs. BAL) **By Opponent:** Tyrell Williams, 118 yards (10/14/18 vs. LAC), Mike Evans, 107 yards (10/21/18 at TB)

200 Yards Receiving

By Browns: Josh Gordon, 261 yards (12/1/13 vs. JAX) **By Opponent:** Terrell Owens, 222 yards (10/3/10 vs. CIN)

THE LAST TIME IN THE REGULAR SEASON

Two Receiving Touchdowns

By Browns: Duke Johnson Jr. (11/4/18 vs. KC) **By Opponent:** Travis Kelce (11/4/18 vs. KC)

Three Receiving Touchdowns By Browns: Jordan Cameron (9/22/13 at MIN) By Opponent: Martellus Bennett (10/9/16 vs. NE)

500 Yards Total Offense

By Browns: 505 yards (10/11/15 at BAL) By Opponent: 565 yards (9/30/18 at OAK)

Two Sacks By Browns: Myles Garrett (10/21/18 at TB) By Opponent: Carl Nassib (10/21/18 at TB)

<u>Three Sacks</u> By Browns: Paul Kruger (10/26/14 vs. OAK) By Opponent: T.J. Watt (9/9/18 vs. PIT)

<u>Four Sacks</u> By Browns: Andra Davis (11/9/03 at KC) By Opponent: Elivs Dumervil (9/20/09 at DEN)

<u>Three Field Goals</u> By Browns: Zane Gonzalez (11/26/17 at CIN) By Opponent: Brandon McManus (12/15/18 at DEN)

<u>Four Field Goals</u> By Browns: Travis Coons (1/3/16 vs. PIT) By Opponent: Ka'imi Fairbairn (5) (12/2/18 at Hou)

Five Field Goals By Browns: Phil Dawson (11/4/12 vs. BAL) By Opponent: Ka'imi Fairbairn (12/2/18 at Hou)

<u>Six Field Goals</u> By Browns: Phil Dawson (11/5/06 at SD) By Opponent: None

2018 PARTICIPATION

'eek ate pponent	1 9/9 PIT	2 9/16 at NO	3 9/20 NYJ	4 9/30 at OAK	5 10/7 BAL	6 10/14 LAC	7 10/21 at TB	8 10/28 at PIT	9 11/4 KC	10 11/11 ATL	12 11/25 at CIN	13 12/2 at HOU	14 12/9 CAR	15 12/15 at DEN	16 12/23 CIN	17 12/30 at BAL	GP	GS (ONP
mstrong, Ray-Ray	·		١	Not on team				SUB	SUB	SUB	SUB	SUB	SUB	SUB	SUB		14	1	0
ery, Genard	SUB	SUB	SUB	SUB	SUB	SUB	WILL	WILL	WILL	SUB	WILL	SUB	WILL	SUB	SUB		15	5	0
onio, Joel ard, C.J.	LG	LG	LG	LG	LG	LG Placed on i	LG iniured re	LG serve (sho	LG ulder) on	LG 8/31 - Waiv	LG red on 9/11	LG	LG	LG	LG		15 0	15 0	0 0
ddy-Calhoun, Briean	SUB	SUB	SUB	SUB	SUB	SUB	DB	SUB	S	DB	DB	DB	DB	SUB	DB		15	7	0
own, Pharaoh		Not on team	n	PS	PS	PS	PS	IA	IA	IA	IA	IA	Placed	on injured res	erve (shoulder	r) on 12/8	0	0	0
rgess Jr., James	IA	WILL	WILL	IA	IA	SUB			Not		Vaived fror	n injured re	serve on	10/20	0110		3	2	0
rris, Juston Ilaway, Antonio	SUB	WR	WR	WR	ot on team SUB	WR	WR	WR	WR	IA WR	IA WR	IA SUB	SUB SUB	SUB WR	SUB SUB		7 15	0 10	0 0
rrie, T.J.	SUB	SUB	SUB	SUB	SUB	SUB	SUB	SUB	CB	CB	CB	CB	CB	CB	CB		15	7	0
arles, Orson	SUB	SUB	SUB	SUB	TE	SUB	SUB	SUB	SUB	TE	SUB	SUB	SUB	Placed on injur	red reserve (anl	ikle) on 12/13	13	2	0
ubb, Nick	SUB	SUB	SUB	SUB	SUB	SUB	RB	SUB	RB	RB	RB	RB	RB	RB	RB		15	8	0
ley, Trevon Ilins Sr., Jamie	DT SAM	DT SAM	DT SAM	DT SAM	DT SAM	DT SAM	DT SAM	DT SAM	DT SAM	DT SAM	SUB SAM	DT SAM	SUB SAM	DT SAM	DT SAM		15 15	13 15	0 0
Iquitt, Britton	SUB	SUB	SUB	SUB	SUB	SUB	SUB	SUB	SUB	SUB	SUB	SUB	SUB	SUB	SUB		15	0	0
rbett, Austin	IA	SUB	SUB	IA	OL	SUB	SUB	SUB	SUB	SUB	SUB	IA	IA	IA	SUB		9	1	0
rie, Justin	DND	CUD	CLID	CUP	CUD	Placed o	in injured	reserve (ki	nee) on 8	/31 - Waived	l on 9/11	ТА	ТА	ТА	ТА		0	0	0
⁄is, Carl auro, Christian	DNP PS	SUB	SUB	SUB	SUB	IA	IA lot on tea	IA ım - Releas	SUB ed from p	IA ractice sou	IA Jad on 9/4	IA	IA	IA	IA		5 0	0 0	1 0
Valve, Seth	TE	IA	IA	IA	SUB	SUB	SUB	SUB	SUB	SUB	SUB	TE	TE	SUB	TE		11	4	0
uale, Daniel	PS	PS	PS	PS	PS	PS	PS	PS	PS	PS	PS	PS	Placed on re	serve/suspende	d by commission	ner list on 12/5	0	0	0
Irenkamp, Jake	TE	TE	Not c	on team	TC	OUD	PS	PS	PS	Not on		PS	PS	PS	PS		0	0	0
ls, Darren end, Kyle	TE	TE	TE	SUB	TE	SUB	SUB Not or	TE n team	SUB	TE	TE	TE	TE	SUB	TE PS		15 0	10 0	0 0
ines, E.J.	IA	SUB	SUB	SUB	CB	CB	IA	IA	SUB		Placed o	n injured re	serve (co	ncussion)	on 11/7		6	2	0
ines, Phillip				Nc	t on team					SUB	SUB	SUB	IA	IA	IA		10	6	0
rrett, Myles	DE	DE	DE	DE	DE	DE	DE	DE	DE	DE	DE	DE	DE PS	DE PS	DE PS		15	15 0	0
ntry, Mason rdon, Josh	WR	IA				NOT O	n team	Not	on team ·	· Traded on	9/17		P3	70	۳ð		0 1	1	0 0
nzalez, Zane	SUB	SUB						Not	on team ·	Waived on	9/17						2	0	0
rrison, Desmond	LT	LT	LT	LT	LT	LT	LT	LT	IA	IA	IA	IA	IA	IA	IA		8	8	0
nderson, Zaycover Igins, Rashard	n PS WR	PS SUB	PS SUB	WR	SUB	IA	IA	Not on tear IA	n - Releas SUB	ed from pr SUB	actice squ SUB	ad on 9/21 SUB	SUB	SUB	SUB		0 12	0 3	0 0
jgins, Rasnaro liard, Dontrell	PS	PS	PS	PS	PS	SUB	SUB	SUB	SUB	SUB	SUB	SUB	SUB	SUB	SUB		12	3 0	U
nes, D'Juan		Not on team	n	SUB	SUB	SUB	SUB	SUB	SUB	SUB	SUB	SUB	SUB	SUB	SUB		12	0	0
Ibbard, Chris	RT	RT	RT	RT	RT	RT	RT	RT	RT	RT	RT	RT	RT	RT	RT		15	15	0
ghlett, Charley	SUB RB	SUB SUB	SUB RB	SUB RB	SUB RB	SUB RB	SUB	SUB	SUB	SUB	SUB	SUB	SUB	SUB	SUB		15 6	0 5	0 0
de, Carlos okson, Blake	КD	JUB		n team	RD	КD	PS	PS	PS	Not (PS	on team - 1 PS	Fraded on 1 PS	PS	PS	PS		0	0	0
kson, Robert				Not or	team				PS	PS	PS	PS	PS	Practice squ		st on 12/13	0	0	0
inson Jr., Duke	SUB	RB	SUB	SUB	SUB	SUB	SUB	RB	SUB	SUB	SUB	SUB	SUB	SUB	SUB		15	2	0
nes, Lenny seph, Greg	Not	on team	SUB	SUB	SUB	Pla SUB	iced on in SUB	jured reser SUB	ve (conci SUB	ussion) on 8 SUB	3/3 SUB	SUB	SUB	SUB	SUB		0 13	0	0 0
lis, Kyle	PS	PS	PS	PS	PS	PS	PS	PS	PS	PS	PS	SUB	SUB	SUB	IA		3	0	0
ndred, Derrick	SUB	SUB	SUB	SUB	SUB	SUB	DB	CB	SUB	SUB	SUB	SUB	SUB	SUB	SUB		15	2	0
ksey, Christian	WILL	IA	IA	WILL	WILL	WILL	MIKE	MIKE	MIKE		Placed o	in injured re	serve (ha	amstring)	on 11/7		7	7	0
mpkin, Ashton 1dry, Jarvis	SUB	WR	WR	WR	WR	WR	ot on tear WR	n WR	WR	WR	WR	WR	SUB	PS WR	PS WR		0 15	0 13	0 0
vrence, Devaroe	SUB	IA	IA	IA	PS	PS	PS	PS	PS	PS	PS	PS	PS	PS	PS		10	0	0
uis, Ricardo							Placed or	n injured re	serve (ne	ck) on 7/26							0	0	0
yfield, Baker	DNP	DNP	SUB	QB	QB	QB	QB	QB lot on tear	QB n - Releas	QB	QB	QB ad on 9/24	QB	QB	QB		13	12	2
Kever, Pharoah Kinnon, Jeremiah	PS PS	PS PS	PS PS	PS	SUB		P	ioconcean N	lot on tea	am - Releas	ed from pr		ad on 10/	13			0 1	0	0
ander, Montrel	PS	PS	PS	PS	PS	PS	PS	PS	PS	PS	PS	Not on te	am - Sigr	ned by Oak	land Raide	ers 11/30	0	0	0
tchell, Terrance	CB	CB	CB	CB				on injured r		/rist) on 10/	2		СВ	CB	SUB		7	6	0
ıku, David enigbo, Ifeadi	TE IA	TE IA	TE IA	TE	SUB	TE	TE	TE	TE Not on te	SUB am - Waive	TE d on 9/22	TE	TE	TE	TE		15 0	13 0	0 0
bah, Emmanuel	DE	IA	IA	DE	DE	DE	DE	DE	DE	DE	DE	DE	DE	DE	DE		13	13	0
unjobi, Larry	DT	DT	DT	DT	DT	DT	DT	DT	DT	DT	DT	DT	DT	DT	DT		15	15	0
ppers, Jabrill	S	S	S	S	S	S	S	S	S	S	S	S	S	S	S		15	15	0
rriman, Breshad kins, Lenzy			Not on tea	m	Not on	IA	SUB	SUB	SUB	SUB	SUB PS	SUB PS	WR PS	WR PS	SUB PS		9 0	2 0	0 0
ce, Brian		Not on tean	n	PS	SUB	sub SUB	SUB	SUB	SUB	SUB	SUB	SUB	SUB	SUB	SUB		11	1	U
ndall, Damarious	S	S	S	S	S	S	S	S	IA	S	S	S	S	S	S		14	14	0
tley, Damion		SUB	SUB	IA	IA	WR	WR	SUB	WR	SUB	SUB	SUB	SUB	SUB	SUB		12	3	0
D .	IA	e	SUB	SUB SUB	IA SUB	SUB SUB	SUB SUB	SUB SUB	SUB LT	LT	LT	Not on tear LT	n - Waive LT	d on 11/7 LT	LT		8 15	0 7	0 0
	SUB	SUB	CI ID	200		PS	PS	PS	PS	PS	PS	PS	PS	PS	PS		15	0	U
binson, Greg		SUB SUB PS	SUB PS	PS	PS			IA	IA	MIKE	MIKE	MIKE	MIKE	MIKE	MIKE		12	12	0
binson, Greg hkoh, Tigie hobert, Joe	SUB SUB PS MIKE	SUB PS MIKE	PS MIKE	MIKE	MIKE	MIKE	IA	100									0	0	0
binson, Greg hkoh, Tigie hobert, Joe htt, Da'Mari	SUB SUB PS MIKE PS	SUB PS MIKE PS	PS MIKE PS	MIKE PS	MIKE PS	PS	IA	IA	IA	IA	IA		Not on te	am - Waiv	ed on 12/1		0	-	
binson, Greg hkoh, Tigie hobert, Joe btt, Da'Mari aton, Brad	SUB SUB PS MIKE PS PS	SUB PS MIKE PS PS	PS MIKE PS PS	MIKE PS PS	MIKE PS PS	PS PS	IA PS	IA PS			IA PS team - Re	PS leased fror	Not on te PS n practice	am - Waiv PS e squad or	ed on 12/1 PS 1 10/30			0 N	0 N
ninson, Greg nkoh, Tigie nobert, Joe ott, Da'Mari nton, Brad eldon, Brady	SUB SUB PS MIKE PS	SUB PS MIKE PS	PS MIKE PS	MIKE PS	MIKE PS	PS PS PS	IA PS PS	IA PS PS	IA PS	IA PS Not on	PS team - Re		PS	PS	PS		0	0	0 0 0
oinson, Greg akoh, Tigie nobert, Joe ott, Da'Mari aton, Brad eldon, Brady ith, Chris ings, Arrion	SUB SUB PS MIKE PS PS SUB	SUB PS MIKE PS PS DE Not o	PS MIKE PS PS PS DE DE	MIKE PS PS PS SUB	MIKE PS PS SUB PS	PS PS SUB PS	IA PS PS SUB PS	IA PS PS SUB PS	IA PS SUB Not on team	IA PS Not on SUB n PS	PS team - Re SUB Not o	leased fror SUB n team - Re	PS practice SUB leased fr	PS squad or SUB om practi	PS 10/30 SUB ce squad o	on 11/13	0 15 0	0 3 0	0 0 0
oinson, Greg nobert, Joe nobert, Joe ntt, Da'Mari nton, Brad aldon, Brady ith, Chris ings, Arrion nton, Drew	SUB SUB PS MIKE PS PS SUB	SUB PS MIKE PS PS DE DE Not o	PS MIKE PS PS DE DE IA	MIKE PS PS SUB DNP	MIKE PS PS SUB PS IA	PS PS SUB PS IA	IA PS PS SUB	IA PS PS SUB	IA PS SUB	IA PS Not on SUB PS IA	PS team - Re SUB Not o IA	leased fror SUB n team - Re IA	PS practice SUB leased fr IA	PS squad or SUB	PS 10/30 SUB	on 11/13	0 15 0 0	0 3 0	0 0 0 1
olinson, Greg lakoh, Tigie labert, Joe latt, Da'Mari laton, Brady ladon, Brady lith, Chris lings, Arrion Ings, Arrion nton, Drew eator, Rod	SUB SUB PS MIKE PS PS SUB IA	SUB PS MIKE PS PS DE DE IA	PS MIKE PS PS DE DE IA IA	MIKE PS PS SUB DNP SUB	MIKE PS PS SUB PS IA SUB	PS PS SUB PS IA SUB	IA PS PS SUB PS IA	IA PS PS SUB PS IA	IA PS SUB Not on teau IA	IA PS Not on SUB PS IA Placed on	PS team - Re SUB Not o IA injured res	leased fror SUB n team - Re IA serve (neck	PS practice SUB leased fr IA on 10/18	PS squad or SUB om practio IA	PS 10/30 SUB ce squad o IA	on 11/13	0 15 0 3	0 3 0 0	0 0 1 0
inson, Greg ikoh, Tigie iobert, Joe itt, Da'Mari iton, Brad ildon, Brady ith, Chris ings, Arrion nton, Drew aator, Rod lor, Tyrod	SUB SUB PS MIKE PS PS SUB IA Not QB	SUB PS MIKE PS PS DE DE IA IA QB	PS MIKE PS PS DE DE IA IA QB	MIKE PS PS SUB DNP SUB IA	MIKE PS PS SUB PS IA SUB DNP	PS PS SUB PS IA SUB DNP	IA PS SUB PS IA	IA PS SUB PS IA	IA PS SUB Not on team IA	IA PS Not on SUB PS IA Placed on DNP	PS team - Re SUB Not o IA injured res DNP	leased fron SUB n team - Re IA serve (neck DNP	PS n practice SUB leased fr IA on 10/16 DNP	PS squad or SUB om practio IA DNP	PS 10/30 SUB ce squad o IA DNP	on 11/13	0 15 0 3 4	0 3 0 0 3	0 0 1 0
binson, Greg hkoh, Tigie hobert, Joe ttt, Da'Mari hton, Brad Jeldon, Brady ith, Chris ings, Arrion nton, Drew eator, Rod lor, Tyrod Imas, Chad	SUB SUB PS MIKE PS PS SUB IA	SUB PS MIKE PS PS DE DE IA	PS MIKE PS PS DE DE IA IA	MIKE PS PS SUB DNP SUB	MIKE PS PS SUB PS IA SUB	PS PS SUB PS IA SUB	IA PS PS SUB PS IA	IA PS PS SUB PS IA	IA PS SUB Not on teau IA	IA PS Not on SUB PS IA Placed on	PS team - Re SUB Not o IA injured res	leased fror SUB n team - Re IA serve (neck	PS practice SUB leased fr IA on 10/18	PS squad or SUB om practio IA	PS 10/30 SUB ce squad o IA	on 11/13	0 15 0 3	0 3 0 0	0 0 1 0
pinson, Greg hkoh, Tigie nobert, Joe ytt, Da'Mari ton, Brad yldon, Brady ldon, Brady ldon, Brady ldon, Brady hth, Chris ings, Arrion inton, Drew eator, Rod lor, Tyrod Jomas, Tavierre tter, JC	SUB SUB PS MIKE PS SUB IA Not QB DNP SUB C	SUB PS MIKE PS PS DE Not of IA On team QB SUB SUB C	PS MIKE PS PS DE DE IA IA IA QB SUB SUB C	MIKE PS PS SUB DNP SUB IA SUB IA C	MIKE PS PS SUB PS IA SUB DNP IA IA C	PS PS SUB PS IA SUB DNP DNP IA C	IA PS SUB PS IA DNP SUB C	IA PS SUB PS IA DNP SUB SUB C	IA PS SUB Not on teat IA SUB IA SUB C	IA PS Not on SUB PS IA Placed on DNP IA SUB C	PS team - Re SUB Not o IA injured res DNP IA SUB C	leased fron SUB n team - Re IA serve (neck DNP IA SUB C	PS practice SUB leased fr IA On 10/16 DNP IA SUB C	PS squad or SUB om practil IA DNP IA SUB C	PS 10/30 SUB ce squad o IA DNP IA SUB C	on 11/13	0 15 0 3 4 4 12 15	0 3 0 3 0 0 15	0 0 1 0 10 3 0 0
binson, Greg hkoh, Tigie nobert, Joe tt, Da'Mari aton, Brad eldon, Brady ith, Chris rings, Arrion nnton, Drew eator, Rod dor, Tyrod omas, Chad omas, Tavierre tter, JC lejo, Tanner	SUB SUB PS MIKE PS SUB IA IA Not QB DNP SUB	SUB PS MIKE PS PS DE IA IA On team QB SUB SUB SUB SUB	PS MIKE PS PS DE IA IA IA QB SUB SUB C SUB	MIKE PS PS SUB DNP SUB IA SUB IA C SUB	MIKE PS PS SUB PS IA SUB DNP IA IA C SUB	PS PS SUB PS IA SUB DNP DNP IA	IA PS SUB PS IA DNP DNP SUB	IA PS SUB PS IA DNP SUB SUB	IA PS SUB Not on teat IA SUB C SUB	IA PS Not on SUB PS IA Placed on DNP IA SUB C SUB	PS team - Re SUB Not o IA injured res DNP IA SUB C SUB	leased fror SUB n team - Re IA serve (neck DNP IA SUB C SUB	PS sub sub eased fr IA on 10/18 DNP IA SUB C SUB	PS squad or SUB om practil IA DNP IA SUB	PS SUB ce squad o IA DNP IA SUB	on 11/13	0 15 0 3 4 4 12 15 13	0 0 0 3 0 15 1	0 0 1 0 10 3 0 0
ee, Denzel binson, Greg nkoh, Tigie nobert, Joe ott, Da'Mari aton, Brad eldon, Brady aith, Chris rings, Arrion anton, Drew reeator, Rod vlor, Tyrod ormas, Chad ormas, Tavierre ttter, JC lejo, Tanner ale, Danny rd. Denzel	SUB SUB PS MIKE PS SUB IA Not QB DNP SUB C SUB	SUB PS MIKE PS PS DE IA On team QB SUB SUB C SUB SUB	PS MIKE PS PS DE On team IA QB SUB SUB C SUB SUB	MIKE PS PS SUB DNP SUB IA SUB IA C SUB IA C SUB	MIKE PS PS SUB PS IA SUB DNP IA IA C SUB	PS PS SUB PS IA SUB DNP DNP IA C IA	IA PS SUB PS IA DNP DNP SUB C SUB	IA PS SUB PS IA DNP SUB SUB C SUB	IA PS SUB Not on teat IA SUB C SUB Not on te	IA PS Not on SUB PS IA Placed on DNP IA SUB C SUB am - Waive	PS team - Re SUB Not o IA DNP IA SUB C SUB d from inju	leased fror SUB n team - Re IA serve (neck DNP IA SUB C SUB ured reserv	PS sub sub leased fr IA on 10/18 DNP IA SUB C SUB con 10/18	PS souad or SUB om practi IA DNP IA SUB C WILL	PS 110/30 SUB Ce squad o IA DNP IA SUB C IA	on 11/13	0 15 0 3 4 4 12 15 13 0	0 0 0 3 0 15 1 0	0 0 1 0 10 3 0 0 0
binson, Greg hkoh, Tigie nobert, Joe att, Da'Mari aton, Brad eldon, Brady iith, Chris ings, Arrion anton, Drew eator, Rod dror, Tyrod omas, Chad omas, Chad omas, Tavierre tter, JC lejo, Tanner ale, Danny rd, Denzel	SUB SUB PS MIKE PS SUB IA Not QB DNP SUB C	SUB PS MIKE PS PS DE IA IA On team QB SUB SUB SUB SUB	PS MIKE PS PS DE IA IA IA QB SUB SUB C SUB	MIKE PS PS SUB DNP SUB IA SUB IA C SUB	MIKE PS PS SUB PS IA SUB DNP IA IA C SUB	PS PS SUB PS IA SUB DNP DNP IA C	IA PS SUB PS IA DNP SUB C	IA PS SUB PS IA DNP SUB SUB C	IA PS SUB Not on teat IA SUB C SUB	IA PS Not on SUB PS IA Placed on DNP IA SUB C SUB	PS team - Re SUB Not o IA injured res DNP IA SUB C SUB	leased fror SUB n team - Re IA serve (neck DNP IA SUB C SUB	PS sub sub eased fr IA on 10/18 DNP IA SUB C SUB	PS squad or SUB om practil IA DNP IA SUB C	PS 10/30 SUB ce squad o IA DNP IA SUB C	on 11/13	0 15 0 3 4 4 12 15 13	0 0 0 3 0 15 1	0 0 1 0 10 3 0 0
pinson, Greg pinson, Greg habert, Joe htt, Ja'Mari htton, Brad Jadon, Brady Jadon, Brady Jadon, Brady Jadon, Brady Janes, Chad Jamas, Chad	SUB SUB PS PS SUB IA Not QB DNP SUB C SUB C SUB SUB	SUB PS MIKE PS PS DE Not of IA On team QB SUB SUB SUB SUB SUB C SUB C SUB SUB SUB SUB SUB	PS MIKE PS PS DE DE On team IA QB SUB SUB SUB C SUB SUB C SUB SUB SUB SUB SUB	MIKE PS PS SUB DNP SUB IA SUB IA C SUB Ve (calf) on S CB SUB	MIKE PS PS SUB PS IA SUB DNP IA IA IA C SUB 3/2 CB	PS PS SUB PS IA SUB DNP IA C IA CB IA	IA PS SUB PS IA DNP SUB C SUB SUB DNP	IA PS SUB PS IA DNP SUB SUB C SUB CB SUB	IA PS SUB Not on tear IA SUB C SUB Not on tear C SUB SUB	IA PS Not on SUB IA IA Placed on DNP IA SUB C SUB SUB SUB SUB SUB	PS team - Re SUB Not of IA IA SUB C SUB d from inju CB SUB SUB	leased from SUB n team - Ra IA DNP IA SUB C SUB red reserv CB SUB SUB	PS practic SUB cased fr IA DNP IA SUB C SUB c SUB c SUB sUB SUB	PS e squad or SUB om practil IA DNP IA SUB C WILL IA SUB SUB	PS 10/30 SUB ce squad c IA DNP IA SUB C IA C SUB SUB SUB	on 11/13	0 15 0 3 4 12 13 13 13 12 13	0 3 0 3 0 15 12 0 2	0 0 1 0 10 3 0 0 0 0 0 0 0 1 0
binson, Greg hkoh, Tigie nobert, Joe btt, Da'Mari aton, Brad eldon, Brady lith, Chris ings, Arrion anton, Drew eator, Rod Alor, Tyrod omas, Chad omas, Tavierre tter, JC lejo, Tanner ale, Danny rd, Denzel tford, Earl tischead, Jermaine odson-Luster, Xavier	SUB SUB PS PS SUB IA Not QB DNP SUB C SUB C SUB SUB	SUB PS MIKE PS PS DE Not of IA On team QB SUB SUB SUB SUB SUB C SUB C SUB SUB SUB SUB SUB	PS MIKE PS PS DE IA IA QB SUB SUB C SUB red reserv CB	MIKE PS PS SUB DNP SUB IA SUB IA C SUB Ve (calf) on S CB SUB	MIKE PS PS SUB PS IA SUB DNP IA IA IA C SUB 32 CB IA	PS PS SUB PS IA SUB DNP IA C IA C IA PS	IA PS SUB PS IA DNP SUB C SUB SUB SUB	IA PS SUB PS IA DNP SUB SUB C SUB	IA PS SUB Not on teat IA SUB C SUB Not on teat C SUB	IA PS Not on SUB PS IA Placed on DNP IA SUB C SUB am - Waive CB SUB	PS team - Re SUB Not o IA injured res DNP IA SUB C SUB d from inju CB SUB	leased fror SUB I team - Re IA SUP IA SUB C SUB Ired reserv CB SUB	PS practic SUB cased fr IA DNP IA SUB C SUB c SUB c SUB sUB SUB SUB SUB	PS e squad or SUB om practil IA DNP IA SUB C WILL SUB SUB SUB	PS 10/30 SUB ce squad o IA DNP IA SUB C IA C B SUB SUB SUB	on 11/13	0 15 0 3 4 12 13 13 12 13 3 3	0 3 0 3 0 15 12 0 2 0	0 0 1 0 10 3 0 0 0 0 0 1 0 0
binson, Greg hkoh, Tigie hobert, Joe ott, Da'Mari aton, Brad eldon, Brady uith, Chris rings, Arrion anton, Drew reator, Rod /lor, Tyrod ormas, Chad ormas, Chad ormas, Tavierre ttter, JC lejo, Tanner ale, Danny rd, Denzel tford, Earl itehead, Jermaine odson-Luster, Xavier liams, Daniel	SUB SUB PS PS PS SUB IA Not QB DNP SUB C SUB C B SUB	SUB PS MIKE PS PS DE Not of IA on team QB SUB SUB C SUB C SUB SUB	PS MIKE PS PS DE On team IA QB SUB SUB SUB SUB Ired reserv CB SUB	MIKE PS PS SUB DNP SUB IA SUB IA SUB CB SUB VE (calf) on C CB SUB NE	MIKE PS PS SUB PS IA SUB DNP IA C SUB C B C B C B C B C B C B C B C C C SUB	PS PS SUB PS IA SUB DNP IA C IA C IA PS	IA PS SUB PS IA DNP SUB C SUB SUB DNP	IA PS SUB PS IA DNP SUB SUB C SUB CB SUB	IA PS SUB Not on tear IA SUB C SUB Not on tear C SUB SUB	IA PS Not on SUB IA IA Placed on DNP IA SUB C SUB SUB SUB SUB SUB	PS team - Re SUB Not of IA IA SUB C SUB d from inju CB SUB SUB	leased from SUB n team - Ra IA DNP IA SUB C SUB red reserv CB SUB SUB	PS Dractic SUB Leased ff IA ON 10/16 DNP IA SUB C SUB SUB SUB SUB SUB SUB SUB SUB	PS e squad or SUB om practil IA DNP IA SUB C WILL IA SUB SUB	PS 10/30 SUB ce squad c IA DNP IA SUB C IA C SUB SUB SUB	on 11/13	0 15 0 3 4 12 15 13 12 13 12 13 3 0	0 3 0 3 0 15 1 2 0 2 0	0 0 1 0 0 0 0 0 0 0 0 0 0 0 0 0 0 0 0 0
binson, Greg hkoh, Tigie nobert, Joe htt, Da'Mari aton, Brad eldon, Brady ith, Chris rings, Arrion nnton, Drew eator, Rod dor, Tyrod omas, Chad omas, Chad omas, Tavierre tter, JC lejo, Tanner ale, Danny rd, Denzel tford, Earl itehead, Jermaine odson-Luster, Xavier liams, Daniel lies, Derrick	SUB SUB PS PS SUB IA Not QB DNP SUB C SUB C SUB SUB	SUB PS MIKE PS PS DE Not of IA On team QB SUB SUB SUB SUB SUB C SUB C SUB SUB SUB SUB SUB	PS MIKE PS PS DE DE On team IA QB SUB SUB SUB C SUB SUB C SUB SUB SUB SUB SUB	MIKE PS PS SUB DNP SUB IA SUB IA C SUB Ve (calf) on S CB SUB	MIKE PS PS SUB PS IA SUB DNP IA IA IA C SUB 32 CB IA	PS PS SUB PS IA SUB DNP DNP IA C IA CB IA PS Not o	IA PS SUB PS IA DNP SUB C SUB SUB SUB	IA PS SUB PS IA DNP SUB C SUB C SUB CB SUB	IA PS SUB Not on tear IA SUB C SUB Not on tear C SUB SUB	IA PS Not on SUB IA IA Placed on DNP IA SUB C SUB SUB SUB SUB SUB	PS team - Re SUB Not of IA IA SUB C SUB d from inju CB SUB SUB	leased from SUB n team - Ra IA Serve (neck DNP IA SUB C SUB C SUB C SUB SUB SUB SUB SUB SUB	PS Dractic SUB Leased ff IA ON 10/16 DNP IA SUB C SUB SUB SUB SUB SUB SUB SUB SUB	PS e squad or SUB om practil IA DNP IA SUB C WILL SUB SUB SUB	PS 10/30 SUB ce squad o IA DNP IA SUB C IA CB SUB SUB SUB	on 11/13	0 15 0 3 4 12 13 13 12 13 3 3	0 3 0 3 0 15 12 0 2 0	0 0 1 0 0 0 0 0 0 0 0 0 0
binson, Greg hkoh, Tigie hoobert, Joe bott, Da'Mari aton, Brad eldon, Brady lith, Chris rings, Arrion anton, Drew reator, Rod Jor, Tyrod omas, Chad omas, Tavierre itter, JC lejo, Tanner	SUB SUB PS PS PS SUB IA Not QB DNP SUB C SUB C B SUB	SUB PS MIKE PS PS DE Not of IA on team QB SUB SUB C SUB C SUB SUB	PS MIKE PS PS DE On team IA QB SUB SUB SUB SUB Ired reserv CB SUB	MIKE PS PS SUB DNP SUB IA SUB IA SUB CB SUB VE (calf) on C CB SUB NE	MIKE PS PS SUB PS IA SUB DNP IA C SUB C B C B C B C B C B C B C B C C C SUB	PS PS SUB PS IA SUB DNP DNP IA C IA CB IA PS Not o	IA PS SUB PS IA DNP DNP SUB C SUB SUB DNP	IA PS SUB PS IA DNP SUB C SUB C SUB CB SUB	IA PS SUB Not on tear IA SUB C SUB Not on tear C SUB SUB	IA PS Not on SUB PS IA Placedo DNP IA SUB C SUB SUB SUB SUB SUB SUB SUB SUB SUB SUB	PS team - Re SUB Not of IA IA SUB C SUB d from inju CB SUB SUB	leased from SUB n team - Ra IA Serve (neck DNP IA SUB C SUB C SUB C SUB SUB SUB SUB SUB SUB	PS Dractic: SUB Leased ff IA ON 10/16 DNP IA SUB C SUB SUB SUB SUB SUB SUB SUB SUB	PS e squad or SUB om practil IA DNP IA SUB C WILL SUB SUB SUB	PS 10/30 SUB ce squad o IA DNP IA SUB C IA CB SUB SUB SUB	on 11/13	0 15 0 3 4 12 15 13 12 13 12 13 3 0 5	0 3 0 3 0 15 1 2 0 2 0 0	0 0 1 0 3 0 0 0 0 0 0 0 0 0 0 0 0 0 0 0



WEEK 1, GAME 1



STEELERS 21 BROWNS 21 Sept. 9, 2018 (OT)

FirstEnergy Stadium, Cleveland, Ohio



The Cleveland Browns kicked off the 2018 season with a tie against the Pittsburgh Steelers, 21-21. In the first tie for the Browns since 1989, the team's defense forced six turnovers for the first time since 2010. Rookie DB Denzel Ward became the first Browns DB to secure two interceptions in his NFL debut since 1971 (Clarence Scott). Browns DL Myles Garrett forced a career-best two fumbles, while matching career-best marks in tackles (six) and sacks (two). Following a scoreless first quarter, Steelers RB James Conner culminated a 10-play, 88-yard scoring drive ending in a four-yard touchdown run. After the 7-0 halftime break, Browns QB Tyrod Taylor led Cleveland on an opening-half possession that he ended with a 20-yard touchdown run by him, tying the game at 7-7. Pittsburgh answered as QB Ben Roethlisberger found WR Antonio Brown for a 22-yard touchdown pass on the ensuing possession. After forcing the Browns to punt, Conner found the end zone again for his second score of the game, giving the Steelers their largest lead of the game, 21-7. After recovering the team's second fumble of the game, Browns RB Carlos Hyde punched in a one-yard score. Before the final whistle of regulation, Taylor found WR Josh Gordon for a 17-yard strike with 1:58 remaining in regulation to tie the game, 21-21. In the OT period, each team exchanged possessions with punts, before the Steelers put together an eight-play, 31-yard drive to set up a K Chris Boswell game-winning field goal attempt, but Boswell's try missed to the left. Following a Cleveland punt, Roethlisberger was strip-sacked by LB Genard Avery on the following possession. The ensuing Browns K Zane Gonzalez game-winning field goal attempt was blocked by Steelers LB TJ Watt, forcing the teams to tie, 21-21.

TEAM	1	2	3	4	OT	F
Pittsburgh	0	7	14	0	0	21
Cleveland	0	0	7	14	0	21

SCORING SUMMARY

Team	Q	Time	Play
Steelers	2	11:16	J.Conner 4 yd. run (C.Boswell kick) (10-88, 5:39)
Browns	З	10:05	T.Taylor 20 yd. run (Z.Gonzalez kick) (10-86, 4:55)
Steelers	З	8:24	A.Brown 22 yd. pass from B.Roethlisberger (C.Boswell kick)
			(3-74, 1:41)
Steelers	З	5:23	J.Conner 22 yd. run (C.Boswell kick) (2-39, 0:45)
Browns	4	7:32	C.Hyde 1 yd. run (Z.Gonzalez kick) (1-1, 0:04)
Browns	4	1:58	J.Gordon 17 yd. pass from T.Taylor (Z.Gonzalez kick)
			(2-55, 0:12)

TEAM STATISTICS	PIT	CLE
FIRST DOWNS:	25	22
TIME OF POSSESSION:	35:12	34:48
TOTAL NET YARDS: (RU/PA):	472 (159/313)	327 (177/150)
SACKS/YARDS:	7/47	4/22
PUNTS/AVERAGE:	7-39.3	12-43.5
PENALTIES/YARDS:	12-166	11-87
FUMBLES/LOST:	3/3	1/0

INDIVIDUAL STATISTICS

PASSING: PIT: B.Roethlisberger 23-41-335 (TD, 3 INT); CLE: T.Taylor 15-40-197 (TD, INT)

RUSHING: PIT: J.Conner 31-135 (2 TD), B.Roethlisberger 3-16, R.Switzer 1-6; CLE: T.Taylor 8-77 (TD), C.Hyde 22-62 (TD), N.Chubb 3-21, D.Johnson Jr. 5-17.

RECEIVING: PIT: A.Brown 9-93 (TD), J.Smith-Schuster 5-119, J.Conner 5-57, J.James 3-60, J.Hunter 1-6; CLE: J.Landry 7-106, D.Njoku 3-13, R.Higgins 1-38, J.Gordon 1-17 (TD), D.Fells 1-12, D.Johnson Jr. 1-8, Carlos Hyde 1-3.

WEEK 2, GAME 2



BROWNS 18 SAINTS 21 Sept. 16, 2018



Mercedes-Benz Superdome, New Orleans, La.

In the first road game of 2018, the Cleveland Browns fell to the New Orleans Saints, 21-18. Despite leading 12-3 going into the final quarter, the Saints rallied to score 18 points in the final 8:41 of the contest, securing the victory. K Zane Gonzalez opened the scoring for the Browns with his first of two 39-yard, firsthalf field goals. However, Saints K Wil Lutz provided an equalizing field goal on the ensuing possession. At the half, the Browns went into the locker room with a 6-3 lead. New Orleans punted on the opening possession of the second half, as RB Carlos Hyde capped a 12-play, 79-yard drive with a one-yard rushing touchdown. On the Saints' first drive of the fourth quarter, WR Michael Thomas caught his first of two fourth guarter touchdowns from OB Drew Brees. Following a Browns QB Tyrod Taylor interception, New Orleans took their first lead of the game after another with Thomas' second score. Saints RB Alvin Kamara ran in the ensuing two-point conversion attempt. Following the two-minute warning, Taylor found WR Antonio Callaway for a 47-yard touchdown reception to tie the game at 18, as Gonzalez missed the extra point attempt. With 1:16 remaining, Brees orchestrated a six-play, 49-yard drive to set up th go-ahead field goal, which Lutz made from 44 yards out with 0:21 remaining. Taylor found Browns WR Jarvis Landry for a 25-yard reception, followed by a 16-yard catch from Callaway to set-up the game-tying field goal for Cleveland, but Gonzalez missed the attempt wide right.

TEAM	1	2	3	4	F
Cleveland	3	3	6	6	18
New Orleans	3	0	0	18	21

SCORING SUMMARY

Team	Q Time	Play
Browns	1 8:29	Z.Gonzalez 39 yd. Field Goal (6-25, 3:02)
Saints	1 2:47	W.Lutz 31 yd. Field Goal (11-63, 5:42)
Browns	2 1:55	Z.Gonzalez 39 yd. Field Goal (7-45, 2:21)
Browns	3 6:43	C.Hyde 1 yd. run (kick failed) (12-79, 6:27)
Saints	4 8:41	M.Thomas 2 yd. pass from D.Brees (W.Lutz kick) (9-66, 5:35)
Saints	4 2:40	M.Thomas 5 yd. pass from D.Brees (A.Kamara run) (4-18, 2:17)
Browns	4 1:16	A.Callaway 47 yd. pass from T.Taylor (kick failed) (6-75, 1:24)
Saints	4 0:21	W.Lutz 44 yd. Field Goal (6-49, 0:55)

TEAM STATISTICS	CLE	NO
FIRST DOWNS:	16	18
TIME OF POSSESSION:	27:19	32:41
TOTAL NET YARDS: (RU/PA):	327 (93/234)	275 (62/213)
SACKS/YARDS:	3/30	3/12
PUNTS/AVERAGE:	3-39.3	4-44.8
PENALTIES/YARDS:	4-43	4-53
FUMBLES/LOST:	3/0	5/5

INDIVIDUAL STATISTICS

PASSING: CLE: T.Taylor 22-30-246 (TD, INT); NO: D.Brees 28-45-243 (2 TD). RUSHING: CLE: C.Hyde 16-43 (TD), T.Taylor 4-26, N.Chubb 2-14, A.Callaway 2-7, D.Johnson Jr. 3-3; NO: A.Kamara 13-46, M.Gillislee 8-18, J.Williams 1-(-1), D.Brees 1- (-1).

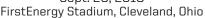
RECEIVING: CLE: A.Callaway 3-81 (TD), J.Landry 5-69, R.Higgins 5-47, D.Njoku 4-20, D.Fells 2-15, C.Hyde 1-7, D.Johnson Jr. 2-7; **NO**: M.Thomas 12-89 (2 TD), T.Ginn 4-55, A.Kamara 6-53, B.Watson 3-19, T.Smith 1-18, J.Hill 1-1, Z.Line 1-1.

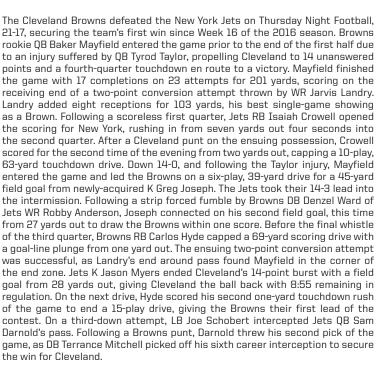


WEEK 3, GAME 3



JETS 18 BROWNS 21 Sept. 20, 2018





TEAM	1	2	3	4	F
New York	0	14	0	3	17
Cleveland	Π	3	11	7	21

SCORING SUMMARY

Team	Q	Time	Play
Jets	2	14:56	I.Crowell 7 yd. run (J.Myers kick) (5-28, 2:17)
Jets	2	7:54	I.Crowell 2 yd. run (J.Myers kick) (10-63, 5:37)
Browns	2	0:23	G.Joseph 45 yd. Field Goal (6-39, 1:19)
Browns	З	5:21	G.Joseph 27 yd. Field Goal (4-0, 0:58)
Browns	З	0:42	C.Hyde 1 yard run (J.Landry-B.Mayfield pass)
			(7-69, 2:49)
Jets	4	8:56	J.Myers 28 yd. Field Goal (12-65, 6:46)
Browns	4	2:04	C.Hyde 1 yd. run (G.Joseph kick) (15-75, 6:52)

TEAM STATISTICS	NYJ	CLE
FIRST DOWNS:	14	20
TIME OF POSSESSION:	29:08	30:52
TOTAL NET YARDS: (RU/PA):	268 (107/161)	323 (133/190)
SACKS/YARDS:	4/30	2/8
PUNTS/AVERAGE:	7-49.1	8-34.1
PENALTIES/YARDS:	6-55	5-41
FUMBLES/LOST:	2/1	2/0

INDIVIDUAL STATISTICS

PASSING: NYJ: S.Darnold 15-31-169 (2 INT); CLE: B.Mayfield 17-23-291, T.Taylor 4-14-19.

RUSHING: NYJ: B.Powell 14-73, I.Crowell 16-34 (2 TD); CLE: C.Hyde 23-98 (2 TD), T.Taylor 4-22, D.Johnson Jr. 2-9, N.Chubb 2-6, B.Mayfield 2-(-2).

RECEIVING: NYJ: Q.Enunwa 4-57, J.Kearse 3-35, R.Anderson 2-22, I.Crowell 2-17, C.Herndon 2-(-1), T.Pryor 1-25, E.Tomlinson 1-14; CLE: J.Landry 8-103, A.Callaway 4-20, R.Higgins 3-32, D.Njoku 2-36, D.Johnson Jr. 2-24, C.Hyde 2-5.

WEEK 4, GAME 4







Sept. 30, 2018 (OT) Oakland-Alameda County Coliseum Oakland, Calif.

The Cleveland Browns fell to the Oakland Raiders, 45-42, in the team's second overtime game of the season. Though leading by 14 points midway through the fourth quarter, the Browns allowed the Raiders to score 21 fourth-quarter points and the eventual game-winning field goal in the overtime period. Rookie QB Baker Mayfield, in his first career NFL start, threw for 295 yards and two touchdowns on 21 completions. Fellow rookie, RB Nick Chubb, rushed for 105 yards and a pair of scores on just three carries, a franchise rookie record. DBs E.J. Gaines and Damarious Randall each had an interception, giving the Browns 13 takeaways through the first four games of the season for the first time since 1989. RB Carlos Hyde also scored on the ground for a league-best fifth time this season. Following an exchange of punts to begin the game, Mayfield's second drive ended in an interception returned for a touchdown by Oakland DB Gareon Conley. Down, 7-O, the Browns rallied by scoring 17 unanswered points before the end of the first half. A field goal from K Greg Joseph with two minutes remaining in the first quarter got Cleveland on the board, along with a 63-yard score by Chubb. Following an Oakland missed field goal, Mayfield found TÉ Darren Fells for a 49-yard passing score, capping a four-play, 70-yard drive. Mayfield's connection with Fells was his first career touchdown pass. The Browns' ensuing two-point conversion attempt was successful, as RB Duke Johnson Jr. ran around the left end to put the Browns ahead by 10 points. However, the Raiders answered with a receiving score from WR Amari Cooper, leading to the halftime score of 17-14 in favor of Cleveland. The Browns scored on each of their first two drives in the second half, with a Joseph field goal and a WR Jarvis Landry touchdown reception, the first in his Browns career. After two fumbles and three punts on five possessions, the Raiders scored 13 unanswered points to take a 34-28 lead with less than 11 minutes remaining in regulation. Returning the favor, Hyde capped a seven-play, 77-yard drive with a one-yard rushing score after WR Antonio Callaway's 59-yard reception to set it up. Later, Chubb scored again with a 41-yard touchdown before Oakland put together a six-play, 53-yard scoring drive with a touchdown pass to TE Jared Cook from QB Derek Carr. The Raiders converted the two-point conversion attempt with a WR Jordy Nelson catch, taking the game into overtime, 42-42. Raiders K Matt McCrane missed his first field goal attempt on the team's first possession, but after forcing a Browns punt on the following drive, he redeemed himself and connected on a 29-yard attempt to secure Oakland's first win of the season.

TEAM	1	2	3	4	OT	F
Cleveland	3	14	11	14	0	42
Oakland	7	7	7	21	3	45

SCORING SUMMARY

Team	Q	Time	Play			
Raiders	1	10:01	G.Conley 36 yd. Interce	eption Return (M.McCr	ane kick)	
Browns	1	2:00	G.Joseph 25 yd. Field G	ioal (15-68, 8:01)		
Browns	2	12:35	N.Chubb 63 yd. run (pa	ss failed) (1-63, 0:11)		
Browns	2	9:00	D.Fells 49 yd. pass from	B.Mayfield (D.Johnson Jr	. run) (4-70, 1:58)	
Raiders	2	4:30	A.Cooper 8 yd. pass fro	m D.Čarr (M.McCrane k	ick) (8-75, 4:30)	
Browns	З	9:22	G.Joseph 28 yd. Field G	ioal (11-65, 5:38)		
Browns	З	7:26	J.Landry 2 yd. pass from	n B.Mayfield (D.Johnson	run) (2-31, 0:51)	
Raiders	З	5:34	J.Cook 7 yd. pass from		k) (3-7, 0:11)	
Raiders	4	14:14	M.McCrane 29 yd. Field Goal (6-58, 2:07)			
Raiders		12:46	J.Nelson 19 yd. pass fro		ck) (2-20, 0:40)	
Raiders	4	10:46	M.McCrane 44 yd. Field			
Browns		8:07	C.Hyde 1 yd. run (G.Jose			
Browns		4:20	N.Chubb 41 yd. run (G.J			
Raiders	4	0:30	J.Cook 7 yd. pass from) (6-53, 0:58)	
Raiders	OT	1:46	M.McCrane 29 yd. Field	d Goal (11-70, 3:41)		
TEAM ST	ΑΤΤ	STICS		CLE	DAK	
FIRST DO				21	27	
TIME OF I			ΩN:	31:23	36:51	
				87 (208/279)	565 (139/426)	

FIRST DOWNS:	21	27
TIME OF POSSESSION:	31:23	36:51
TOTAL NET YARDS: (RU/PA):	487 (208/279)	565 (139/426)
SACKS/YARDS:	3/11	2/16
PUNTS/AVERAGE:	7-50.0	6-44.5
PENALTIES/YARDS:	8-55	6-65
FUMBLES/LOST:	3/2	Π/Π

INDIVIDUAL STATISTICS

PASSING: CLE: B.Mayfield 21:41-295 (2 TD, 2 INT); OAK: D.Carr 35-58-437 (4 TD 2 INT). RUSHING: CLE: N.Chubb 3-105 (2 TD), C.Hyde 22-82, D.Johnson Jr. 2-11, B.Mayfield 4-10; OAK: M.Lynch 20-130, D.Martin 5-11, D.Carr 2-1, D.Harris 1-(-1), J.Richard 1-(-2). RECEIVING: CLE: R.Higgins 4-61, A.Callaway 3-54, D.Njoku 5-52, D.Fells 1-49 (TD), D.Johnson Jr. 4-45, J.Landry 4-34 (TD); OAK: A.Cooper 8-128 (TD), J.Cook 8-110 (2 TD), M.Bryant 3-51, J.Nelson 5-48 (TD), J.Richard 3-38, M.Lynch 3-27, L.Smith 3-23, S.Roberts 2-12.



WEEK 5, GAME 5



RAVENS 18 BROWNS 21 Oct. 7, 2018 (OT)



FirstEnergy Stadium, Cleveland, Ohio

The Cleveland Browns defeated the Baltimore Ravens in overtime, 12-9, the franchise's first win on a Sunday since 2015. With the win, Cleveland advanced to 2-2-1 on the season, the team's best start to a season since 2014 (3-2). Browns rookie QB Baker Mayfield threw for 342 yards on 25 completions and a touchdown. The 342 yards in a single game are the second most by a Browns rookie in franchise history. After a Mayfield pick on Cleveland's first offensive drive, Baltimore capped a four-play drive with a 44-yard field goal by K Justin Tucker to give the Ravens the early 3-0 lead. The three-point lead was Baltimore's only lead of the contest. With 40 seconds before the halftime whistle, Mayfield found WR Rashard Higgins for Higgins' first score of the 2018 season. Each team notched on a field goal in the third guarter, with Browns K Greg Joseph and Tucker connecting from 35 yards and 25 yards out, respectively. Later, Tucker would register his third field goal of the contest, this time from 32-yarder, to draw the score at 9-9. In the Browns' third overtime game of the year, each team exchanged punts after the Browns took the ball to start the overtime period. Getting the ball at the Cleveland 16 yard line, Mayfield orchestrated a sevenplay, 65-yard drive to set up Joseph for a 37-yard game winner.

TEAM	1	2	3	4	OT	F
Baltimore	3	0	3	3	0	9
Cleveland	0	6	3	0	3	12

SCORING SUMMARY

Team	Q Time	Play	
Ravens	1 8:37	J.Tucker 44 yd. Field Goal (4-7, 0:56)	
Browns	2 0:40	R.Higgins 19 yd. pass from B.Mayfield (kick failed) (6-78, 1:19)	
Browns	3 7:29	G.Joseph 35 yd. Field Goal (8-25, 2:59)	
Ravens	3 0:53	J.Tucker 25 yd. Field Goal (13-68, 6:36)	
Ravens	4 0:52	J.Tucker 32 yd. Field Goal (11-52, 3:37)	
Browns	OT 0:02	G.Joseph 37 yd. Field Goal (7-65, 2:55)	
TEAM ST	ATISTICS	BAL	CLE
FIRST DO	IWNS:	25	50

FIRST DOWNS:	25	20
TIME OF POSSESSION:	33:42	36:16
TOTAL NET YARDS: (RU/PA):	410 (116/294)	416 (112/304)
SACKS/YARDS:	5/38	2/4
PUNTS/AVERAGE:	8-45.8	9-50.2
PENALTIES/YARDS:	4-5415	10-66
FUMBLES/LOST:	2/1	1/0

INDIVIDUAL STATISTICS

PASSING: BAL: J.Flacco 29-56-298 (INT), L.Jackson O-1; CLE: B.Mayfield 25-43-342 (TD, INT)

RUSHING: BAL: A.Collins 12-59, J.Allen 8-34, J.Flacco 2-13, L.Jackson 3-10; CLE: C.Hyde 17-63, D.Johnson Jr. 5-35, B.Mayfield 2-23, N.Chubb 3-2, R.Streater 1-(-11).

RECEIVING: BAL: M.Crabtree 6-66, J.Allen 6-44, W.Snead IV 5-55, J.Brown 4-58, M.Williams 2-8, C.Moore 1-20, M.Andrews 1-16, N.Boyle 1-10, A.Collins 1-7, H.Hurst 1-7, D.Turner 1-7; CLE: D.Njoku 6-69, J.Landry 5-69, R.Higgins 3-66, D.Willies 3-61, A.Callaway 3-22, C.Hyde 2-14, S.DeValve 1-26, D.Fells 1-8, D.Johnson Jr. 1-7.

WEEK 6, GAME 6



CHARGERS 38 BROWNS 14 Oct. 14, 2018



FirstEnergy Stadium, Cleveland, Ohio

The Cleveland Browns fell to the Los Angeles Chargers, 38-14, for the second time in as many seasons, at FirstEnergy Stadium. Led by RB Melvin Gordon III's three rushing touchdowns and WR Tyrell Williams' two receiving touchdowns, the Chargers scored five total times and collected 449 yards of total offense. Browns QB Baker Mayfield accounted for 238 yards on 22 completions, adding a fourth-quarter touchdown to TE David Njoku. K Greg Joseph connected on two second-quarter field goals and Mayfield found WR Antonio Callaway on a successful two-point conversion attempt to account for Cleveland's 14 points. The Browns have now successfully converted four two-point conversion attempts on the season, the first time that a Browns team has had four in a single season since 1994. After Gordon III's first rushing touchdown in the first quarter, Joseph connected on a 33-yard field goal less than three minutes into the second frame to give the Browns their first points. Los Angeles tallied on Williams' two receiving touchdowns, before Joseph hit his second field goal of the game, this time from 28 yards out. At the half, the score was 21-6, in favor of the Chargers. Out of the intermission, Gordon III had his final two out of three total rushing touchdowns, giving the Bolts their largest lead of the game (29 points) through three quarters of play. In the fourth quarter, Mayfield orchestrated a seven-play, 42-yard drive that was capped by Njoku's touchdown. K Michael Badgley made a 44-yard field goal with four minutes remaining to finalize the score, 38-14.

TEAM	1	2	3	4	F
Los Angeles	7	14	14	3	38
Cleveland	0	6	0	8	14

SCORING SUMMARY

Team	Q	Time	Play
Chargers	1	10:14	M.Gordon 4 yd. run (M.Badgley kick) (5-57, 2:32)
Browns	2	12:47	G.Joseph 33 yd. Field Goal (7-18, 2:13)
Chargers	2	6:34	Ty.Williams 45 yd. pass from P.Rivers (M.Badgley kick) (2-89, 1:12)
Chargers	2	0:51	Ty.Williams 29 yd. pass from P.Rivers (M.Badgley kick) (6-77, 1:22)
Browns	2	0:00	G.Joseph 28 yd. Field Goal (8-59, 0:51)
Chargers	З	11:49	M.Gordon 10 yd. run (M.Badgley kick) (1-10, 0:05)
Chargers	З	3:12	M.Gordon 11 yd. run (M.Badgley kick) (11-81, 7:10)
Browns	4	12:26	D.Njoku 1 yd. pass from B.Mayfield (B.Mayfield-A.Callaway pass) (7-42, 1:50)
Chargers	4	4:15	M.Badgley 44 yd. Field Goal (5-[-1], 2:37)
TEANAOTA			

TEAM STATISTICS	LAC	CLE
FIRST DOWNS:	24	18
TIME OF POSSESSION:	33:42	36:16
TOTAL NET YARDS: (RU/PA):	449 (246/203)	317 (103/214)
SACKS/YARDS:	5/24	1/12
PUNTS/AVERAGE:	5-41.6	6-40.3
PENALTIES/YARDS:	10-72	6-53
FUMBLES/LOST:	2/0	1/0

INDIVIDUAL STATISTICS

PASSING: LAC: P.Rivers 11-20-207 (2 TD, INT), G.Smith 1-1-8; CLE: B.Mayfield 22-46-238 (TD, 2 INT).

RUSHING: LAC: M.Gordon III 18-132 (3 TD), A.Ekeler 7-60, K.Allen 4-41, M.Williams 1-10, J.Jackson 3-4, Ty.Williams 1-1, G.Smith 2-(-2); CLE: D.Johnson 2-36, C.Hyde 14-34, N. Chubb 3-25, B.Mayfield 2-8.

RECEIVING: LAC: Ty.Williams 3-118 (2 TD), K.Allen 4-62, M.Gordon 2-18, J.Jackson 1-8, A.Gates 1-5, M.Williams 1-4; CLE: D.Ratley 6-82, D.Johnson 4-73, D.Njoku 7-55, J.Landry 2-11, A.Callaway 2-9, O.Charles 1-8.



WEEK 7, GAME 7



BROWNS 23 BUCCANEERS 26 Oct. 21, 2018 (OT)

Raymond James Stadium, Tampa, Fla.



In Cleveland's fourth overtime game of the season, the Browns fell on the road to the Tampa Bay Buccaneers, 26-23. The overtime matchup tied a franchise record for overtime games in a season. Despite scoring two touchdowns in the fourth guarter and overcoming a 14-point halftime deficit, the Browns fell to 2-4-1 on the season when Buccaneers K Chandler Catanzaro made a 59-yard field goal in extra time. Browns QB Baker Mayfield completed 23 of 34 passes for 215 yards and two touchdowns. WR Jarvis Landry paced Cleveland's offense by setting a season-high mark of 10 receptions and accounted for 97 yards. Landry also caught his second touchdown of the season. The Browns forced four turnovers against the Buccaneers, advancing their season mark to 20 takeaways. Browns P Britton Colquitt averaged a season-best 51.7 yards per punt, notching a career-long 79 yard punt before the end of the first half to pin the Buccaneers at their own one-yard line. On Tampa Bay's opening drive, Browns DL Trevon Coley stopped Bucs RB Peyton Barber in the end zone for a safety, opening the afternoon's scoring. However, Cleveland would punt on each of their first six possessions, while Tampa Bay took a 16-2 lead after the first half. After the half and down by two touchdowns, Mayfield threw his first touchdown pass of the afternoon to TE David Njoku to bring the Browns within one score. . Tampa Bay answered with RB Ronald Jones' rushing score from two yards out, capping a 13-play, 73-yard series. Cleveland answered by orchestrating their longest drive of the game, as rookie RB Nick Chubb rushed for a one-yard score less than three minutes into the fourth quarter. After a DB Jabrill Peppers 32yard punt return to put the Browns inside of Tampa Bay's 20-yard line, Mayfield found Landry for the game-tying score with less than three minutes remaining in regulation. Set up for a game-winning field goal, Catanzaro missed wide right as time expired to force overtime. Browns LB Jamie Collins Sr. intercepted Bucs QB Jameis Winston on the first drive, but after an exchange of punts, Catanzaro redeemed himself by connecting on a 59-yard boot to down the Browns.

TEAM	1	2	3	4	ОТ	F
Cleveland	2	0	7	14	0	23
Tampa Bay	З	13	7	0	3	26

SCORING SUMMARY

Team	Q Time	Play	
Browns	1 9:18	P.Barber tackled in end zone by T.Coley for a Safety	
Bucs	1 3:02	C.Catanzaro 38 yd. Field Goal (11-52, 4:26)	
Bucs	2 14:54	D.Jackson 14 yd. run (kick failed, hru) (6-55, 1:44)	
Bucs	2 7:58	J.Winston 14 yd. run (C.Catanzaro kick) (10-75, 5:22)	
Browns	3 13:01	D.Njoku 15 yd. pass from B.Mayfield (G.Joseph kick) (3-26, 1:22)	
Bucs	3 0:28	R.Jones 2 yd. run (C.Catanzaro kick) (13-73, 6:30)	
Browns	4 12:17	N.Chubb 1 yd. run (G.Joseph kick) (7-75, 3:11)	
Browns	4 2:28	J.Landry 16 yd. pass from B.Mayfield (G.Joseph kick) (1-16, 0:08)	
Bucs	OT 1:50	C.Catanzaro 59 yd. Field Goal (6-7, 1:22)	
TEAM ST	ATISTICS	CLE	TB

TEANI JIAI JIICJ	ULE	10
FIRST DOWNS:	17	34
TIME OF POSSESSION:	30:27	37:43
TOTAL NET YARDS: (RU/PA):	305 (119/186)	456 (114/342)
SACKS/YARDS:	4/23	5/29
PUNTS/AVERAGE:	9-51.7	4-46.8
PENALTIES/YARDS:	14-114	8-65
FUMBLES/LOST:	2/1	3/2

INDIVIDUAL STATISTICS

PASSING: CLE: B.Mayfield 23-34-215 (2 TD); TB: J.Winston 32-52-365 (2 INT). RUSHING: CLE: N.Chubb 18-80 (TD), B.Mayfield 4-43, D.Johnson Jr. 1-(-4); TB: J.Winston 10-55 (TD), P.Barber 11-30, R.Jones 6-13 (TD), D.Jackson 2-8 (TD), J.Rodaers 3-8.

RECEIVING: CLE: J.Landry 10-97 (TD), D.Njoku 4-52 (TD), D.Johnson Jr. 4-23, D.Ratley 3-23, A.Callaway 1-14, B.Perriman 1-6; TB: M.Evans 7-107, O.Howard 5-67, C.Godwin 5-59, A.Humphries 4-37, D.Jackson 2-25, C.Brate 3-23, A.Auclair 3-15, R.Jones 1-15, J.Rodgers 1-11, A.Cross 1-6.



WEEK 8, GAME 8





Heinz Field, Pittsburgh, Pa.

The Cleveland Browns fell to the Pittsburgh Steelers, 33-18, at Heinz Field in Pittsburgh, Pa. The loss was Cleveland's first in 2018 division play. The 1-1-1 start against division opponents is the club's best mark through the first three divisional games since 2013 (2-1). The Browns opened the game with an 11play, 66-yard scoring drive that was capped by K Greg Joseph's 34-yard field goal, which was Cleveland's first score on an opening possession this season. Following Browns DB Derrick Kindred's interception, Joseph connected on his second attempt of the day from 45 yards out to give the Browns a 6-0 lead at the end of the first quarter. Pittsburgh answered early in the second quarter with a 43-yard touchdown pass from QB Ben Roethlisberger to WR Antonio Brown. Steelers DB Joe Haden intercepted Mayfield, as Pittsburgh orchestrated a 16-play, 87-yard drive, capped by a Brown receiving touchdown to lead 14-6 at the half. In the second half, Pittsburgh gained two points off a safety, as Browns OL Desmond Harrison was called for a holding penalty in the Browns' end zone. A free kick ensued, which the Browns recovered, setting up a WR Antonio Callaway one-yard receiving touchdown from Mayfield. After the missed extra point, Pittsburgh put together a five-play, 75-yard scoring drive, capped by a Conner 12-yard touchdown run. After regaining possession off of an exchange of punts, Steelers K Chris Boswell connected from 49 yards out, his longest kick of the season, to give Pittsburgh a 26-12 lead through three and a half quarters. Conner added an exclamation point to Pittsburgh's day, scoring a 22yard rushing touchdown just before the two-minute warning. Browns TE Seth DeValve caught his first touchdown of the season with six seconds remaining in regulation to give Mayfield his second passing score of the game. A failed twopoint conversion attempt drew the final tally to 33-18.

TEAM	1	2	3	4	F
Cleveland	6	0	6	6	18
Pittsburgh	0	14	9	10	33

SCORING SUMMARY

Team	Q	Time	Play
Browns	1	9:10	G.Joseph 34 yd. Field Goal (11-66, 5:50)
Browns	1	2:34	G.Joseph 45 yd. Field Goal (6-29, 2:20)
Steelers	2	11:26	A.Brown 43 yd. pass from B.Roethlisberger (C.Boswell kick) (6-69, 2:03)
Steelers	2	0:08	A.Brown 1 yd. pass from B.Roethlisberger (C.Boswell kick) (16-87, 7:12)
Steelers	З	8:07	Penalty on D.Harrison enforced in end zone for a Safety
Browns	3	5:24	A.Callaway 1 yd. pass from B.Mayfield (kick failed, wl) (4-24, 2:43)
Steelers	З	2:42	J.Conner 12 yd. run (C.Boswell kick) (5-75, 2:42)
Steelers	4	13:29	C.Boswell 42 yd. Field Goal (7-31, 2:46)
Steelers	4	2:04	J.Conner 22 yd. run (C.Boswell kick) (10-65, 5:37)
Browns	4	0:06	S.DeValve 24 yd. pass from B.Mayfield (pass failed) (9-75, 1:58)

TEAM STATISTICS	CLE	PIT
FIRST DOWNS:	17	25
TIME OF POSSESSION:	27:48	32:12
TOTAL NET YARDS: (RU/PA):	237 (74/163)	421 (168/253)
SACKS/YARDS:	1/4	2/17
PUNTS/AVERAGE:	5-47.0	4-44.0
PENALTIES/YARDS:	7-52	8-60
FUMBLES/LOST:	0/0	3/1

INDIVIDUAL STATISTICS

PASSING: CLE: B.Mayfield 22-36-180 (2 TD, INT); PIT: B.Roethlisberger 24-36-257 (2 TD. INT).

RUSHING: CLE: N.Chubb 18-65, B.Mayfield 1-9, D.Johnson 2-0; PIT: J.Conner 24-146 (2 TD), J.Samuels 4-17, B.Roethlisberger 2-6, J.Dobbs 1-(-1).

RECEIVING: CLE: J.Landry 8-39, A.Callaway 5-36 (TD), S.DeValve 2-28 (TD), D.Hilliard 1-24, D.Ratley 1-21, D.Johnson 2-16, N.Chubb 2-10, D.Fells 1-6; PIT: A.Brown 6-74 (2 TD), J.Conner 5-66, V.McDonald 3-47, J.Smith-Schuster 4-33, J.Hunter 2-15, S.Ridley 2-13, J.James 2-9.



WEEK 9, GAME 9



CHIEFS 37 BROWNS 21



Nov. 4, 2018 FirstEnergy Stadium, Cleveland, Ohio

The Cleveland Browns fell to the Kansas City Chiefs, 37-21, in interim head coach Gregg Williams' first game at the helm. Kansas City scored five touchdowns in their first six possessions, with Cleveland natives RB Kareem Hunt and TE Travis Kelce each accounting for multiple scores. Browns rookie QB Baker Mayfield threw for 297 yards on 29 completions and two touchdowns for his third consecutive game with multiple passing scores. RB Duke Johnson Jr., who led the Browns in receiving in 2017, tied a career high with nine receptions and accounted for 78 receiving yards and two touchdowns. After a Chiefs' opening-possession touchdown, the Browns scored on consecutive drives, both of which were at least 11 plays, to notch a 14-9 game midway through the second quarter. K Greg Joseph also made a career-long 51-yard field goal in the first quarter, followed by a RB Nick Chubb touchdown on the ensuing drive. Hunt then punched in his second score of the afternoon to give the Chiefs an edge with two minutes left in the half. Johnson Jr. caught his first receiving touchdown of the game with 26 seconds remaining in the first half. Following halftime, Kelce and Hunt each scored on Kansas City's two possessions in the third quarter, giving Kelce his second and Hunt his third total touchdown of the contest. Three seconds into the final quarter, Johnson Jr. scored his second touchdown of the game, bringing Cleveland within 13 points, 34-21. Chiefs K Harrison Butker made a 39-yard field goal later in the final quarter, drawing the final score to 37-21 in favor of Kansas City.

TEAM	1	2	3	4	F
Kansas City	7	14	13	3	37
Cleveland	3	12	0	6	21

SCORING SUMMARY

Team	Q	Time	Play
Chiefs	1	8:14	K.Hunt 50 yd. pass from P.Mahomes (H.Butker kick) (7-95, 2:43)
-	-		
Browns	Τ	2:45	G.Joseph 51 yd. Field Goal (11-42, 5:29)
Chiefs	2	13:30	T.Kelce 11 yd. pass from P.Mahomes (H.Butker kick) (7-75, 4:15)
Browns	2	6:29	N.Chubb 3 yd. run (pass failed) (12-75, 7:01)
Chiefs	2	2:24	K.Hunt 1 yd. run (H.Butker kick) (6-75, 4:05)
Browns	2	0:26	D.Johnson 19 yd. pass from B.Mayfield (pass failed) (9-79, 1:58)
Chiefs	3	10:03	T.Kelce 13 yd. pass from P.Mahomes (H.Butker kick) (10-75, 4:57)
Chiefs	З	7:28	K.Hunt 10 yd. run (kick failed, hru) (2-21, 0:35)
Browns	4	14:57	D.Johnson 5 yd. pass from B.Mayfield (pass failed) (15-75, 7:31)
Chiefs	4	9:27	H.Butker 39 yd. Field Goal (11-54, 5:30)

TEAM STATISTICS	KC	CLE
FIRST DOWNS:	27	26
TIME OF POSSESSION:	29:09	30:51
TOTAL NET YARDS: (RU/PA):	499 (139/360)	388 (102/286)
SACKS/YARDS:	2/22	2/15
PUNTS/AVERAGE:	2-31.5	2-19.5
PENALTIES/YARDS:	11-86	4-20
FUMBLES/LOST:	0/0	3/1

INDIVIDUAL STATISTICS

PASSING: KC: P.Mahomes 23-32-375 (3 TD, INT); CLE: B.Mayfield 29-42-297 (2 TD, INT).

RUSHING: KC: K.Hunt 17-91 (2 TD), P.Mahomes 2-18, T.Hill 2-16, S.Ware 2-12, S.Watkins 1-2; CLE: N.Chubb 22-85 (TD), B.Perriman 2-9, D.Johnson Jr. 1-8.

RECEIVING: KC: T.Kelce 7-99 (2 TD), S.Watkins 5-62, T.Hill 4-69, S.Ware 4-69, K.Hunt 1-50 (TD), C.Conley 1-23, D.Robinson 1-3; **CLE:** D.Johnson Jr. 9-78 (2 TD), J.Landry 6-50, D.Njoku 4-53, A.Callaway 3-51, R.Higgins 3-19, B.Perriman 2-36, D.Ratley 2-16, N.Chubb 1-5.

WEEK 10, GAME 10



FALCONS 16 BROWNS 28 Nov. 11, 2018



FirstEnergy Stadium, Cleveland, Ohio

The Cleveland Browns defeated the Atlanta Falcons, 28-16, for the team's third home win of the season. Browns QB Baker Mayfield completed each of his first 13 attempts to begin the game, carrying a perfect passer rating (158.3) into the third quarter. Mayfield finished the game with 17 completions for 216 yards and a career-best three passing touchdowns, recording his fourth consecutive multi-touchdown game. Mayfield finished the contest with a 151.2 rating, the best ever by a Browns rookie QB in a single contest. Browns RB Nick Chubb rushed for a career-best 176 yards, recording the franchise's longest run in history on a 92-yard score in the third quarter. For the second consecutive week, RB Duke Johnson Jr. led the team in receptions, recording four for 31 yards and a touchdown. Following an exchange of punts, Mayfield found WR Rashard Higgins for a 28-yard score, his second of the season, to give Cleveland an early 7-0 lead following a K Greg Joseph PAT. The Falcons answered on the ensuing possession, then again one possession later following a Browns interception. With a subsequent WR Julio Jones one-yard touchdown reception, Atlanta had their largest lead of the game, 10-7, with a little over five minutes remaining in the half. Chubb then put an exclamation point on an eight-play, 8D-yard scoring drive with a 13-yard receiving touchdown, giving the Browns the lead, 14-10, heading into the intermission. Out of the break and after an Atlanta fumble, Johnson Jr. caught an 11-yard passing touchdown, Mayfield's third passing score of the game, with 10:27 remaining in the third quarter. After forcing Atlanta to punt, Chubb broke free on the second play of the drive for his 92-yard rushing score to grant Cleveland their third-straight scoring possession. Following Chubb's third quarter score, the Browns had their largest lead of the game, 28-10. Atlanta TE Austin Hooper scored with 4:24 remaining in regulation to draw the final score to 28-16.

TEAM	1	2	3	4	F
Atlanta	0	10	0	6	16
Cleveland	7	7	14	0	28

SCORING SUMMARY

Team	Q Time	Play
Browns	1 4:36	R.H ⁱ ggins 28 yd. pass from B.Mayfield (G.Joseph kick) (8-88, 4:55)
Falcons	2 12:18	G.Tavecchio 40 yd. Field Goal (14-53, 7:18)
Falcons	2 5:04	J.Jones 1 yd. pass from M.Ryan (G.Tavecchio kick) (6-45, 3:26)
Browns	2 0:55	N.Chubb 13 yd. pass from B.Mayfield (G.Joseph kick) (8-80, 4:09)
Browns	3 10:27	D.Johnson 11 yd. pass from B.Mayfield (G.Joseph kick) (6-41, 3:00)
Browns	3 8:45	N.Chubb 92 yd. run (G.Joseph kick) (2-92, 0:16)
Falcons	4 4:24	A.Hooper 3 yd. pass from M.Ryan (pass failed) (13-69, 4:03)

TEAM STATISTICS	ATL	CLE
FIRST DOWNS:	25	19
TIME OF POSSESSION:	31:23	28:37
TOTAL NET YARDS: (RU/PA):	382 (71/311)	427 (211/216)
SACKS/YARDS:	0/0	2/19
PUNTS/AVERAGE:	3-39.3	4-46.8
PENALTIES/YARDS:	1-5	7-38
FUMBLES/LOST:	4/2	1/0

INDIVIDUAL STATISTICS

PASSING: ATL: M.Ryan 38-51-330 (2 TD); CLE: B.Mayfield 17-20-216 (3 TD), D.Hilliard O-1-0 (INT).

RUSHING: ATL: T.Coleman 11-44, M.Ryan 3-13, I.Smith 4-11, C.Ridley 1-3; CLE: N.Chubb 20-176 (TD), B.Mayfield 6-20, D.Johnson Jr. 3-15.

RECEIVING: ATL: A.Hooper 1-56 (TD), J.Jones 7-107 (TD), M.Sanu 6-47, I.Smith 4-15, C.Ridley 3-37, T.Coleman 3-19, L.Paulsen 2-13, E.Saubert 1-17, M.Hall 1-12, J.Hardy 1-7; **CLE**: D.Johnson Jr. 4-31 (TD), N.Chubb 3-33 (TD), A.Callaway 2-39, B.Perriman 2-33, J.Landry 2-22, R.Higgins 1-28 (TD), D.Njoku 1-16, D.Hilliard 1-6, O.Charles 1-6.



WEEK 12, GAME 11



BROWNS 35 BENGALS 20 Nov. 25, 2018



Paul Brown Stadium, Cincinnati, Ohio

The Cleveland Browns defeated the Cincinnati Bengals, 35-20, to secure the team's first road win since Week 5 of 2015. The Browns scored touchdowns on all four of their first-half possessions and continued the trend into the second half with a touchdown on the opening drive of the third quarter. QB Baker Mayfield threw for a career-best four touchdowns on 19 completions, along with 258 yards and no interceptions. Mayfield's four touchdown passes broke the franchise's rookie record for most passing touchdowns in a season (17), doing so in just his eighth NFL start. The Browns opened the game with Mayfield completing all six of his opening-drive pass attempts for 71 yards, which was capped by a rushing touchdown from RB Nick Chubb. Following a blocked field goal by DL Myles Garrett, Cleveland capped a four-play, 56-yard series with a 13-yard passing touchdown from Mayfield to WR Antonio Callaway. On the Browns' third possession of the game, they amassed a 12-play, 96-yard touchdown drive, ending with a TE David Njoku six-yard receiving score. After DB Damarious Randall recorded his third interception of the season, Mayfield found Chubb for the rookie RB's second score of the half, connecting from 14 yards out to give the Browns the team's largest lead over an opponent this season, 28-0. Bengals WR John Ross caught a two-yard touchdown pass before the half to cut into Cleveland's lead. Following the intermission, the Browns capitalized on a DL Emmanuel Ogbah fumble recovery, as TE Darren Fells caught Mayfield's fourth scoring pass of the game. Cincinnati rallied for touchdowns on back-to-back possessions later in the game, narrowing Cleveland's lead to two scores. Cleveland's defense ended the game by converting Cincinnati's final two possessions to consecutive turnovers on downs, cementing the final score, 35-20.

TEAM	1	2	3	4	F
Cleveland	14	14	7	0	35
Cincinnati	0	7	7	6	20

SCORING SUMMARY

ream	Ų	TIME	Play
Browns	1	9:11	N.Chubb 1 yd. run (G.Joseph kick) (10-78, 5:49)
Browns	1	1:37	A.Callaway 13 yd. pass from B.Mayfield (G.Joseph kick)
			(4-56, 1:24)
Browns	2	9:18	D.Njoku 6 yd. pass from B.Mayfield (G.Joseph kick)
			(12-96, 5:47)
Browns	2	2:25	N.Chubb 14 yd. pass from B.Mayfield (G.Joseph kick)
			(11-59, 6:44)
Bengals	2	0:32	J.Ross 2 yd. pass from A.Dalton (R.Bullock kick)
			(8-75, 1:53)
Browns	З	12:56	D.Fells 6 yd. pass from B.Mayfield (G.Joseph kick)
			(2-7, 0:45)
Bengals	З	4:56	T.Boyd 28 yd. pass from J.Driskel (R.Bullock kick)
			9-75, 5:39)
Bengals	4	7:57	J.Driskel 2 yd. run (kick failed, hlu) (14-94, 6:54)

CLE	CIN
24	25
32:04	27:56
342 (84/258)	372 (129/243)
1/12	0/0
4-47.0	2-49.5
7-61	13-96
0/0	1/1
	24 32:04 342 (84/258) 1/12 4-47.0 7-61

INDIVIDUAL STATISTICS

PASSING: CLE: B.Mayfield 19-26-258 (4 TD); CIN: A.Dalton 10-17-100 (TD, INT), J.Driskel 17-29-155 (TD).

RUSHING: CLE: N.Chubb 18-28-84 (TD), D.Johnson Jr. 2-16, B.Mayfield 4-(-4), B.Perriman 1-(-12); **CIN**: J.Mixon 14-89, A.Dalton 2-21, G.Bernard 1-10, J.Driskel 3-9 (TD).

RECEIVING: CLE: D.Njoku 5-63 (TD), A.Callaway 4-62 (TD), N.Chubb 3-44 (TD), J.Landry 3-30, R.Higgins 1-24, D.Johnson Jr. 1-23, B.Perriman 1-6, D.Fells 1-6 (TD); CIN: T.Boyd 7-85 (TD), J.Mixon 7-66, C.Uzomah 6-39, J.Ross 3-31 (TD), A.Tate 2-15, G.Bernard 1-12, C.Core 1-7.

WEEK 13, GAME 12







NRG Stadium, Houston, Texas

Despite two second-half red zone touchdowns, the Cleveland Browns fell to the Houston Texans, 29-13, on the road in Week 13. Browns QB Baker Mayfield finished the game with 397 passing yards and a touchdown, doing most of his work in the second half. Mayfield completed 24 of 30 attempts for 351 yards and a touchdown in the second half alone. His 351 second-half passing yards were the most by any NFL QB since 2016. Houston K Ka'imi Fairbairn converted a Texans field goal on the team's opening possession of the game. Following a Browns punt, Houston scored on an 11-yard touchdown reception to TE Jordan Thomas. Midway through the second quarter, Texans ILB Zach Cunningham returned a Mayfield interception 38 yards for a touchdown. After two more Fairbairn field goals, Houston took a 23-0 lead into the halftime period. Out of the break, Mayfield orchestrated a nine-play, 75-yard scoring drive, which was capped by a Nick Chubb two-yard touchdown rush to put the Browns on the scoreboard. On the scoring drive, Mayfield completed all five of his pass attempts for 73 yards to set up Chubb's club-record seventh rushing score of his rookie campaign. Fairbairn added a 53-yard field goal in the third quarter and a 38-yard field goal in the fourth quarter to extend Houston's lead. Toward the end of the fourth quarter, Mayfield again put together a nine-play, 75-yard scoring drive, ending with a WR Rashard Higgins 17-yard touchdown reception. Following an opening drive incompletion, Mayfield connected on eight consecutive passes for all 75 of the possession's accrued yards. The two second-half touchdowns helped Cleveland close the scoring differential gap, leading to the final score of 29-13.

TEAM	1	2	3	4	F
Cleveland	0	0	7	6	13
Houston	10	13	3	3	29

SCORING SUMMARY

Team	Q	Time	Play
Texans	1	8:12	K.Fairbairn 35 yd. Field Goal (13-63, 6:48)
Texans	1	0:38	J.Thomas 11 yd. pass from D.Watson (K.Fairbairn kick)
			(10-82, 5:38)
Texans	2	7:26	Z.Cunningham 38 yd. interception return (K.Fairbairn kick)
Texans	2	3:19	K.Fairbairn 42 yd. Field Goal (7-27, 3:18)
Texans	2	0:01	K.Fairbairn 48 yd. Field Goal (10-50, 1:43)
Browns	З	9:39	N.Chubb 2 yd. run (G.Joseph kick) (9-75, 5:21)
Texans	З	5:26	K.Fairbairn 53 yd. Field Goal (9-40, 4:13)
Texans	4	5:46	K.Fairbairn 38 yd. Field Goal (8-44, 3:59)
Browns	4	2:58	R.Higgins 17 yd. pass from B.Mayfield (pass failed)
			(9-75, 2:48)

TEAM STATISTICS	CLE	HOU
FIRST DOWNS:	20	25
TIME OF POSSESSION:	22:25	37:35
TOTAL NET YARDS: (RU/PA):	428 (31/397)	384 (187/197)
SACKS/YARDS:	4/27	0/0
PUNTS/AVERAGE:	2-45.5	3-38.0
PENALTIES/YARDS:	6-45	5-77
FUMBLES/LOST:	1/1	2/0

INDIVIDUAL STATISTICS

PASSING: CLE: B.Mayfield 29-43-397 (TD, 3 INT); HOU: D.Watson 22-31-224 (TD). RUSHING: CLE: N.Chubb 9-31 (TD); HOU: L.Miller 19-103, A.Blue 13-52, D.Watson 7-30.

RECEIVING: CLE: J.Landry 6-103, A.Callaway 3-84, R.Higgins 4-62 (TD), N.Chubb 3-41, D.Hilliard 4-40, B.Perriman 2-26, S.DeValve 1-19, D.Johnson Jr. 2-12, D.Njoku 3-8, D.Ratley 1-2; HOU: D.Hopkins 7-91, De.Thomas 3-32, J.Thomas 3-32, D.Carter 6-32, J.Atkins 1-13, L.Miller 1-12, R.Griffin 1-12.



WEEK 14, GAME 13



PANTHERS 20 BROWNS 21 Nov. 4, 2018



FirstEnergy Stadium, Cleveland, Ohio

The Cleveland Browns defeated the Carolina Panthers, 26-20, to advance to 5-7-1 on the season. Cleveland secured their fourth home win, honing the club's second-best winning percentage (643) at home since the team returned in 1999. Cleveland's nine fourth-quarter points propelled the Browns to a come from behind victory. Carolina scored on a RB Christian McCaffrey rush to take the early 7-0 lead on the game's opening possession. Then, on the Browns' first offensive play of the game, QB Baker Mayfield hit WR Breshad Perriman on a 66-yard reception, leading to the team's first score of the game. WR Jarvis Landry rushed for a three-yard touchdown, tying the game up at 7-7 through one quarter of play. McCaffrey then capitalized on a Cleveland fumble to take a 14-7 lead early in the second quarter, before Landry caught a 50-yard touchdown pass from Mayfield to tie the game up, 14-14. An exchange of field goals from Panthers K Chandler Catanzaro and Browns K Greg Joseph took the halftime score to 17-17. Catanzaro logged the only score in the third frame, a 34-yard field goal, before Browns RB Nick Chubb punched in a four-yard rushing score to give Cleveland their first lead of the game, less than two minutes into the fourth quarter. With over 8:50 remaining, Joseph connected on a 41-yard field goal, as the Browns defense stopped Carolina's final two drives down the stretch. Browns DB Damarious Randall logged his fourth interception of the season on Carolina's final possession to forbid a Panthers rout and lead to the final score of 26-20.

TEAM	1	2	3	4	F
Carolina	7	10	3	0	20
Cleveland	7	10	0	9	26

SCORING SUMMARY

Team	Q	Time	Play
Panthers	1	9:17	C.McCaffrey 4 yd. run (C.Catanzaro kick) (10-65, 5:43)
Browns	1	7:41	J.Landry 3 yd. run (G.Joseph kick) (3-75, 1:36)
Panthers	2	14:13	C.McCaffrey 1 yd. run (C.Catanzaro kick) (5-17, 2:18)
Browns	2	8:27	J.Landry 51 yd. pass from B.Mayfield (G.Joseph kick)
			(8-75, 5:46)
Panthers	2	4:03	C.Catanzaro 30 yd. Field Goal (8-70, 4:24)
Browns	2	0:59	G.Joseph 49 yd. Field Goal (8-44, 3:04)
Panthers	З	7:11	C.Catanzaro 34 yd. Field Goal (10-38, 4:26)
Browns	4	13:05	N.Chubb 4 yd. run (kick failed, hlu) (6-75, 3:31)
Browns	4	8:46	G.Joseph 41 yd. Field Goal (6-40, 3:55)

TEAM STATISTICS	CAR	CLE
FIRST DOWNS:	22	12
TIME OF POSSESSION:	33:50	26:10
TOTAL NET YARDS: (RU/PA):	393 (96/297)	348 (116/232)
SACKS/YARDS:	1/6	1/1
PUNTS/AVERAGE:	4-39.5	3-47.7
PENALTIES/YARDS:	10-68	7-52
FUMBLES/LOST:	0/0	3/2

INDIVIDUAL STATISTICS

PASSING: CAR: C.Newton 26-42-265 (INT), T.Heinicke 1-1-33; CLE: B.Mayfield 18-22-238 (TD), J.Landry 0-1-0.

RUSHING: CAR: C.McCaffrey 16-63 (2 TD), C.Newton 5-23, C.Artis-Payne 1-5, J.Wright 1-5; **CLE**: N.Chubb 13-66 (TD), J.Landry 2-54 (TD), B.Mayfield 4-2, D.Johnson 2-(-6).

RECEIVING: CAR: C.Samuel 4-80, I.Thomas 9-77, D.Moore 5-67, C.McCaffrey 6-38, J.Wright 3-36; **CLE:** B.Perriman 2-81, J.Landry 3-57, D.Njoku 3-35, D.Hilliard 2-20, R.Higgins 2-19, N.Chubb 4-17, O.Charles 1-9.

WEEK 15, GAME 14







Broncos Stadium at Mile High, Denver, Colo.

In the team's second primetime game of the season, the Cleveland Browns defeated the Denver Broncos, 17-16, to secure the team's fourth win in five games. QB Baker Mayfield threw for two passing touchdowns, his seventh multipassing touchdown game in 11 career starts. RB Nick Chubb also collected his third 100-yard rushing performance of the season. On the offense's opening possession, Mayfield put together a four-play, 51-yard scoring drive, which was capped by a 31-yard touchdown reception from WR Breshad Perriman. The opening-drive touchdown was the unit's third in four games, which marks the first time that a Browns team has done so since the franchise returned in 1999. On the ensuing drive, Denver QB Case Keenum ran in a score from one vard out. Following a K Brandon McManus field goal early in the second quarter, Denver took their first lead of the game, 10-7. Cleveland then answered with a field goal of their own as K Greg Joseph connected from 40 yards out on the following possession. Each QB threw an interception before the half, drawing the halftime score to 10-10. Out of the intermission, Denver forced a fumble of Mayfield to end Cleveland's 15-play drive, turning the takeaway into points off another McManus field goal. Cleveland then capitalized off a DB T.J. Carrie interception, as WR Antonio Callaway caught his fourth touchdown of the season to help the Browns regain the lead, one the team would not relinquish. McManus then connected on his third successful attempt on the ensuing possession to draw the game within one point. Cleveland would then hold off Denver's final offensive push to secure the victory.

TEAM	1	2	3	4	F
Cleveland	7	3	0	7	17
Nenver	7	3	З	3	16

SCORING SUMMARY

Team	Q	Time	Play
Browns	1	11:49	B.Perriman 31 yd. pass from B.Mayfield (G.Joseph kick)
			(4-51, 1:23)
Broncos	1	3:18	C.Keenum 1 yd. run (B.McManus kick) (13-88, 6:37)
Broncos	2	8:16	B.McManus 44 yd. Field Goal (12-61, 6:44)
Browns	2	4:53	G.Joseph 40 yd. Field Goal (9-53, 3:23)
Broncos	З	1:41	B.McManus 42 yd. Field Goal (8-36, 4:08)
Browns	4	11:44	A.Callaway 2 yd. pass from B.Mayfield (G.Joseph kick)
			(6-48, 2:57)
Browns	4	4:35	B.McManus 29 yd. Field Goal (13-64, 7:09)

TEAM STATISTICS	CLE	DEN
FIRST DOWNS:	21	22
TIME OF POSSESSION:	27:21	32:39
TOTAL NET YARDS: (RU/PA):	309 (134/175)	270 (32/238)
SACKS/YARDS	2/19	2/13
PUNTS/AVERAGE:	4-48.5	3-41.3
PENALTIES/YARDS:	6-75	8-51
FUMBLES/LOST:	1/1	0/0

INDIVIDUAL STATISTICS

PASSING: CLE: B.Mayfield 18-31-188 (2 TD, INT); DEN: C.Keenum 31-48-257 (2 INT). RUSHING: CLE: N.Chubb 20-100, D.Johnson Jr. 4-28, B.Mayfield 4-6; DEN: P.Lindsay 14-24, R.Freeman 4-7, C.Keenum 2-1 (TD).

RECEIVING: CLE: J.Landry 3-37, A.Callaway 5-35 (TD), B.Perriman 1-31 (TD), D.Njoku 3-30, R.Higgins 2-30, D.Johnson Jr. 4-25; DEN: T.Patrick 5-65, D.Hamilton 7-46, M.LaCrosse 4-43, C.Sutton 5-42, P.Lindsay 4-20, B.Parker 2-18, D.Booker 2-17, A.Holmes1-5, R.Freeman 1-1.



WEEK 16, GAME 15



BENGALS 18 BROWNS 26 Dec. 23, 2018



FirstEnergy Stadium, Cleveland, Ohio

The Cleveland Browns defeated the Cincinnati Bengals, 26-18, in the club's home finale at FirstEnergy Stadium in the 2018 season. Cleveland's defense kept the Bengals scoreless through three quarters, as RB Nick Chubb rushed for 112 yards on 19 carries, breaking the franchise's rookie rushing yard record. Browns QB Baker Mayfield completed 27 passes for 284 yards and three TDs, which places the rookie at 24 TDs this season, the third-most by an NFL rookie in a season. Following a scoreless opening quarter, Browns TE David Njoku caught a three-yard pass from Mayfield to open the scoring for the Browns, capping a 13-play, 74-yard drive. After forcing a Cincinnati three-and-out, Mayfield tossed another TD pass, his second of the game, to TE Darren Fells for the veteran's third TD this season. K Greg Joseph's extra point hit off of the right up-right, but 10 seconds before halftime, Joseph redeemed himself with a 37-yard field goal to take a 16-0 advantage into the break. At halftime, the Browns held Cincinnati to minus-15 net passing yards in the first half, the first time an NFL team has done so since 2015. On Cleveland's lone third quarter drive, Mayfield connected with WR Rashard Higgins on a 17-yard TD pass for his third passing score of the afternoon. Bengals K Randy Bullock connected on a 51-yard FG to prevent the shut out of Cincinnati's offense early in the fourth quarter. Joseph matched Bullock's score with a 31-yarder of his own, giving the Browns a 26-3 lead midway through the fourth quarter. Bengals QB Jeff Driskel connected on two TD passes in the final five minutes to add 15 points, but it would not be enough to prevent the Browns from winning five out of their last six games.

TEAM	1	2	3	4	F
Cincinnati	0	0	0	18	18
Cleveland	0	16	7	3	26

SCORING SUMMARY

Q Time Play Team 2 10:20 D.Njoku 3 yd. pass from B.Mayfield (G.Joseph kick) Browns (13-74, 7:23) Browns 2 7:12 D.Fells 1 yd. pass from B.Mayfield (kick failed, hru) (3-70, 1:33) G.Joseph 37 yd. Field Goal (10-61, 4:45) 2 0:10 Browns Browns 3 4:53 R.Higgins 17 yd. pass from B.Mayfield (G.Joseph kick) (9-87, 4:58) Bengals 4 14:55 R.Bullock 51 yd. Field Goal (10-36, 4:58) Browns 4 7:26 G.Joseph 31 yd. Field Goal (14-62, 7:29) 4 4:56 C.Uzomah 14 yd. pass from J.Driskel (R.Bullock kick) Bengals (6-75, 2:30) Bengals 4 2:56 J.Ross 3 vd. pass from J.Driskel (J.Driskel-C.Core pass) (3-23, 0:57)

TEAM STATISTICS	CIN	CLE
FIRST DOWNS:	15	23
TIME OF POSSESSION:	24:29	35:31
TOTAL NET YARDS: (RU/PA):	209 (102/107)	493 (146/347)
SACKS/YARDS	0/0	3/26
PUNTS/AVERAGE:	5-43.8	3-29.3
PENALTIES/YARDS:	3-15	6-57
FUMBLES/LOST:	1/0	0/0

INDIVIDUAL STATISTICS

PASSING: CIN: J.Driskel 13-19-133 (2 TD); CLE: B.Mayfield 27-37-284 (3 TD).

RUSHING: CIN: J.Mixon 17-68, J.Driskel 5-21, J.Ross 1-7, C.Fejedelem 1-6; CLE: N.Chubb 19-112, B.Mayfield 6-16, D.Johnson 2-12, J.Landry 1-6.

RECEIVING: CIN: C.Uzomah 4-49 (TD), C.Core 2-36, A.Erickson 2-35, J.Mixon 2-10, G.Bernard 2-0, J.Ross 1-3 (TD); **CLE:** R.Higgins 6-60 (TD), D.Johnson 6-54, J.Landry 4-47, D. Njoku 3-73 (TD), D.Fells 3-18 (TD), B.Perriman 2-76, N.Chubb 2-3, D.Hilliard 1-15, S.DeValve 1-1.



2018 STATISTICS

TD

TD

TD

B

TD

TD

50+ 1/2 0/1 1/3 3/5

Won 7, Lost 7, 1									Rushing N.Chubb			No. 183	Yds 972	Av 5.	3
9/9/2018	т	21-2	21		Pittsbur	gh Steel	ers		C.Hyde			114	382	3.	4
	Ĺ	18-2				Orleans		s	D Johnson			36	180	5.	0
	Ŵ	21-1			New Yo				B.Mayfield			39	131	3.	4
	L	42-4				and Raic	lore		T.Taylor			16	125	7.	
	W	42-4				re Rave			J.Landry			3	60	20.	
									A.Callaway			2	7	3.	
10/14/2018	L	14-3	8			geles Ch	arger	s	B.Perriman			3	-3	-1.	
10/21/2018	L	23-2	26		at Tamp Buccan				R.Streater			3 1	-3 -11	-11	
10/28/2018	L	18-3	3		at Pittsk	ourgh St	eelers	5	Team			397	1843	4.	6
11/4/2018	L	21-3	37		Kansas	City Ch	iefs		Opponents			412	1867	4.	5
	W	28- 1	6		Atlanta	Falcons									
	w	35-2				innati Be			Receiving			No.	Yds	Av	
	L	13-2				ston Texa			J.Landry			76	874	11.	
	Ŵ	26-2				a Panthe			D.Njoku			53	577	10.	9
		17-1							D.Johnson			46	426	9.	3
	W					er Brono			A.Callaway			39	507	13.	0
12/23/2018	W	26- 1	8		Cincinn	ati Beng	als		R.Higgins			35	486	13.	9
					Clev	eland	Oppo	onent	N.Chubb			18	153	8.	
Total First Dow	ns					296		353	B.Perriman			13	295	22.	
Rushing						92		114				13	295 144	22. 11.	
Passing						173		210	D.Ratley						
Penalty						31		210	D.Fells			10	114	11.	
3rd Down: Made	./Δ++				E	9/197	71	2/197	D.Hilliard			9	105	11.	
	#All				-				C.Hyde			6	29	4.	
3rd Down Pct.					3	35.0%		6.5%	S DeValve			5	74	14.	
4th Down: Made	Att					9/20		12/19	D.Willies			3	61	20.	3
4th Down Pct.						5.0%		3.2%	O Charles			3	23	7.	
Possession Ave					:	28:51		31:09	J.Gordon			1	17	17.	
Total Net Yards						5474		5825	B.Mayfield			0	0		0
Avg. Per Game					:	364.9	3	388.3	Team			330	3885	11.	
Total Plays						967		1049							
Avg. Per Play						5.7		5.6	Opponents			379	4191	11.	1
Net Yards Rush	ina					1843		1867	Interceptions			No.	Yds	Av	a
	ing					122.9		124.5	D.Randall			4	59	14.	
Avg. Per Game									D.Ward			3	26	8.	
Total Rushes						397		412				2	17	8.	
Net Yards Pass	ing					3631		3958	C Kirksey						
Avg. Per Game						242.1		263.9	E.Gaines			1	0	0.	
Sacked/Yards Lo	ost				3	8/254	35	5/233	D.Rice			1	0	0.	
Gross Yards						3885		4191	J.Collins			1	0	0.	
Attempts/Comple	etions				53	2/330	602	2/379	T.Mitchell			1	0	0.	0
Completion Pct.					6	62.0%	6	3.0%	T.Carrie			1	0	0.	0
Had Intercepted						14		17	J.Schobert			1	0	0.	0
Punts/Average					81	/44.3	67	/43.2	J.Peppers			1	0	0.	0
Net Punting Ave	a					38.1	0,	38.4	D.Kindred			1	-2	-2.	
	•				10	8/859	400	9/925	Team			17	100	5.	
Penalties/Yards					10				Opponents			14	198	14.	
Fumbles/Ball Lo	ost					19/7	2	25/13	opponents			14	190	14.	
Touchdowns						41		41	Punting	No	Yds	Avg	Net	тв	In
Rushing						15		18	B.Colquitt		3587	45.4	38.1		32
Passing						26		21	Team		3587	44.3	38.1		32
Returns						0		2	Opponents		2897	43.2	38.4		30
Score By Perio	ds		Q1	Q2	Q3	Q4	от	Pts		•••					
Team			52	94	86	100	3	335	Punt Returns		Ret	t FC	Yds	Av	g١
Opponents			54	126	83	97	6	366	J.Peppers		25	5 22	219	8.	8
Scoring	TD	D		Rt	PAT		2Pt		A.Callaway		2	2 1	15	7.	5
	TD	Ru	Pa			FG		Pts	J.Landry		2		10	5.	
G.Joseph	0	0	0	0	22/26	16/18	0	70	Team		29		244	8.	
N.Chubb	10	8	2	0	0/0	0/0	0	60	Opponents		37		397	10.	
C.Hyde	5	5	0	0	0/0	0/0	0	30	opponents		51	19	331	10.	1
A.Callaway	4	0	4	0	0/0	0/0	1	26	Kickoff Returns	5		No.	Yds	Av	g١
D.Njoku	4	0	4	0	0/0	0/0	0	24	J.Peppers			18	379	21.	
J.Landry	4	1	3	0	0/0	0/0	0	24	D.Hilliard			11	264	24.	
R.Higgins	4	Ö	4	Ő	0/0	0/0	Ő	24	A.Callaway			5	204 64	12.	
D.Johnson	3	Ő	3	0	0/0	0/0	2	22							
									T.Carrie			2	33	16.	
D.Fells	3	0	3	0	0/0	0/0	0	18	J Landry			2	22	11.	
Z Gonzalez	0	0	0	0	3/5	2/5	0	9	O.Charles			1	12	12.	
S.DeValve	1	0	1	0	0/0	0/0	0	6	T.Vallejo			1	2	2.	0
	1	0	1	0	0/0	0/0	0	6	Team			40	776	19.	4
B.Perriman	1	1	0	0	0/0	0/0	0	6	Opponents			22	537	24.	
B.Perriman T.Taylor	1	0	1	0	0/0	0/0	0	6							
		õ	0	õ	0/0	0/0	õ	2	Field Goals		1-19	20-29	30-3	39 4	0-4
T.Taylor J.Gordon			•	0			-	2	G.Joseph		0/0	4/4	6/	6	5/
T.Taylor J.Gordon T.Coley	0	-	Ω	Ω	n/n										
T.Taylor J.Gordon T.Coley B.Mayfield	0 0	0	0 26	0	0/0 25/31	0/0 18/23	1		Z.Gonzalez		0/0	0/ 0		2	
T.Taylor J.Gordon T.Coley	0	-	0 26 21	0 0 2	0/0 25/31 34/37	18/23	4	2 335 366			0/ 0 0/ 0	0/ 0 4/ 4	2/	2 8	0/ 5/

Sacks: M.Garrett 12.5, L.Ogunjobi 5.5, G.Avery 4.5, J.Schobert 3.0, E.Ogbah 3.0, J.Collins 3.0, C.Smith 1.0, J.Peppers 1.0, T.Carrie 1.0, T.Coley 0.5 **Team: 35.0, Opponents: 38.0**

Fumbles Lost: B.Mayfield 3, J.Landry 1, R.Higgins 1, J.Peppers 1, A.Callaway 1 **Total: 7**

Opponent Fumble Recoveries: J.Schobert 2, D.Ward 2, J.Peppers 1, G.Avery 1, J.Collins 1, T.Mitchell 1, T.Carrie 1, C.Kirksey 1, D.Randall 1, T.Coley 1, E.Ogbah 1 **Total: 13**

Passing	Att	Cmp	Yds	Cmp%	Yds/Att	TD	TD%	Int	Int%	Long	Sack	Lost	Rating
B.Mayfield	444	287	3349	64.6%	7.5	24	5.4%	11	2.5%	71	25/	173	95.1
T. Taylor	85	42	473	49.4%	5.6	2	2.4%	2	2.4%	47t	13/	81	64.5
J.Landry	2	1	63	50.0%	31.5	0	0.0%	0	0.0%	63	0/	0	95.8
D.Hilliard	1	0	0	0.0%	0.0	0	0.0%	1	100.0%	0	0/	0	0.0
Team	532	330	3885	62.0%	7.3	26	4.9%	14	2.6%	71	38/	254	89.5
Opponents	602	379	4191	63.0%	7.0	21	3.5%	17	2.8%	67	35/	233	83.4



2018 DEFENSIVE STATISTICS

	TACKL	ES				INTE	RCEPTIC	INS			FUM	BLES	
Player	Total	Solo	Asst	Sk	Yds	No	Yds	Lg	TD	PD	FF	FR	Yds
Jamie Collins Sr.	95	66	29	З	12	1	0	0	0	4	1	1	0
Joe Schobert	89	46	43	3	20	1	0	0	0	6	2	2	28
Damarious Randall	78	68	10	0	0	4	7	50	0	9	0	1	0
Jabrill Peppers	70	48	22	1	11	1	0	0	0	5	0	1	16
T.J. Carrie	68	52	16	1	9	1	0	0	0	8	2	1	0
Denzel Ward	53	41	12	0	0	3	26	26	0	11	1	2	29
Larry Ogunjobi	49	32	17	5.5	51.5	0	0	0	0	0	0	0	0
Briean Boddy-Calhour	n 46	37	9	0	0	0	0	0	0	2	1	0	0
Christian Kirksey	43	29	14	0	0	2	17	0	0	5	0	1	8
Myles Garrett	43	34	9	12.5	74.5	0	0	0	0	3	3	0	0
Trevon Coley	39	17	22	0.5	2	0	0	0	0	0	0	1	0
Genard Avery	38	28	10	4.5	26.5	0	0	0	0	4	1	1	5
Emmanuel Ogbah	37	22	15	З	13.5	0	0	0	0	7	0	1	0
Derrick Kindred	36	26	10	0	0	1	-2	0	0	1	1	0	0
Terrance Mitchell	31	29	2	0	0	1	0	0	0	5	2	1	0
Chris Smith	21	14	7	1	13	0	0	0	0	2	1	0	0
Tanner Vallejo	20	13	7	0	0	0	0	0	0	0	0	0	0
Anthony Zettel	14	7	7	0	0	0	0	0	0	0	0	0	0
E.J. Gaines	12	10	2	0	0	1	0	0	0	З	0	0	0
Brian Price	11	6	5	0	0	0	0	0	0	0	0	0	0
James Burgess Jr.	7	5	2	0	0	0	0	0	0	0	0	0	0
Phillip Gaines	6	4	2	0	0	0	0	0	0	0	0	0	0
Carl Davis	1	0	1	0	0	0	0	0	0	0	0	0	0
Tavierre Thomas	1	1	0	0	0	0	0	0	0	0	0	0	0
Denzel Rice	0	0	0	0	0	1	0	0	0	1	0	0	0
Totals	908	635	273	35	233	17	48	76	0	76	15	13	86

2018 SPECIAL TEAMS STATISTICS

	TACKL	ES				
Player	Total	Solo	Asst	FF	FR	Blk
Tanner Vallejo	7	6	1	1	0	0
Derrick Kindred	7	5	2	0	0	0
Tavierre Thomas	7	6	1	0	0	0
Nick Chubb	5	2	3	0	0	0
Orson Charles	5	З	2	0	O	0
Briean Boddy-Calhour	n 4	4	0	0	0	0
Charley Hughlett	4	З	1	1	0	0
D'Juan Hines	4	2	2	0	0	0
Denzel Rice	З	2	1	0	0	0
Seth DeValve	3	2	1	0	0	0
Dontrell Hilliard	2	1	1	0	0	0
Jabrill Peppers	2	0	2	0	1	0
Phillip Gaines	2	2	0	0	0	0
Jermaine Whitehead	2	2	0	0	0	0
Damarious Randall	1	1	0	0	0	0
E.J. Gaines	1	1	0	0	0	0
Duke Johnson Jr.	1	1	0	0	O	0
Darren Fells	1	0	1	0	0	0
Genard Avery	1	1	0	0	0	0
James Burgess Jr.	1	1	0	0	0	0
Jeremiah McKinnon	1	1	0	0	0	0
Rod Streater	1	0	1	0	0	0
T.J. Carrie	1	1	0	0	O	0
Ray-Ray Armstrong	1	1	0	0	0	0
Greg Joseph	1	1	0	0	O	0
Xavier Woodson-Lust	er l	1	0	0	0	0
Juston Burris	1	1	0	0	0	0
Denzel Ward	0	0	0	0	0	1
Myles Garrett	0	0	0	0	0	1
Totals	70	51	19	2	1	2

Cleveland Browns at Baltimore Ravens	Regular Season week 17, Game 10

SOTA WIZ	GELLAN	euus s	51A1.	151165	5
-					

Player	Tkl	FF	FR
JC Tretter	З	0	0
Duke Johnson Jr.	2	0	0
Jarvis Landry	2	0	0
Josh Gordon	1	0	0
Nick Chubb	1	0	0
Desmond Harrison	1	0	0
David Njoku	1	0	0
Tyrod Taylor	1	0	1
Joel Bitonio	1	0	2
Breshad Perriman	1	0	0
Rashard Higgins	0	0	1
Baker Mayfield	0	0	2
Carlos Hyde	0	0	1
Totals	14	0	7

2018 DEFENSIVE SCORING

	INT		FUMBLI	ES
<u>Player</u>	TD	Ret	Ret	Saf
Trevon Coley	0	0	0	1
Totals	0	0	0	1

							201	8 BR(2018 BROWNS		IE-B)	Y-GA	GAME-BY-GAME OFFENSIVE	ENS	3IVE	STA	TIS	STATISTICS	ŝ									
	1ST	1ST DOWNS	NS		DOWN CONV.	CONV.			RUSHIN	ڻ ن		PASS						TDs	ß	Ĕ	FGs	FUM	5	PEN		PUNTS		
<u>OPP</u>	ы	2	Pass	Pen.	<u>3rd</u>	<u>4th</u>	Net Yds.	Plays	Net	Att.	Avg.	Net	Skd-Yds.	Gross	∢	ы П	<u>TD</u> INT	T R	٩I	Ret.	⊠	No.	. Lost	t No.	Yds.	No.	Avg.	POSS.
vs. PIT (9/9)	22		9	9	5-18	0-1	327	85	177	38	4.7	150	7-47	197	_	15	3	1	-	0	0	-	0	7	87	12	43.5	34:48
at NO (9/16)	16	4	10	2	4-12	1-2	327	60	93	27	3.4	234	3-12	246	30	22	2	-	-	0	2 4	13	0	4	43	3	39.3	27:19
vs. NYJ (9/20)	20	6	10	-	7-18	0-0	323	74	133	33	4.0	190	4-30	220	37	21	2 0) 2	0	0	2 2	2	0	5	41	8	34.1	30:52
at OAK (9/30)	21	9	13	2	5-15	,	487	74	208	31	6.7	279	2-16	295	4	21	5 2	3	7	0	2 2	е С	7	80	55	7	50.0	31:23
vs. BAL (10/7)	20	9	13	-	6-19	0-1	416	76	112	28	4.0	304	5-38	342	43	25 1	-	0	-	0	2 3	~	0	10	66	0	50.2	36:16
vs. LAC (10/14)	18	4	13	-	6-16	1-3	317	72	103	21	4.9	214	5-24	238	46	22	1	0	-	0	2 2	-	0	9	53	9	40.3	28:23
at TB (10/21)	17	7	∞	2	3-14	0-2	305	62	119	23	5.2	186	5-29	215	34	23	3 0	-	2	0	0 0	2	-	14	114	6	51.7	30:27
at PIT (10/28)	17	5	ი	ო	3-13	<u>+</u>	237	59	74	21	3.5	163	2-17	180	36		2	0	2	0	2		0	7	52	5	47.0	27:48
vs. KC (11/4)	26	9	17	e	5-13	2-3	388	70	102	25	4.1	286	2-22	308	43	30	3	~	2		1	0	0	4	20	2	19.5	30:51
vs. ATL (11/11)	19	9	13	0	4-8	0-0	427	50	211	29	7.3	216	0-0	216	21	17 4	4	-	ო	0	0	-	0	7	38	4	46.8	28:37
at CIN (11/25)	24	7	14	e	5-10	, -	342	61	84	35	2.4	258	0-0	258	26	19	5 0	-	4	0	0 0	0	0	7	61	4	47.0	32:04
at HOU (12/2)	20	e	15	7	2-8	0-2	428	52	31	6	3.4	397	0-0	397	43	29	2 3	-	-	0	0	-	-	9	45	2	45.5	22:25
vs. CAR (12/9)	12	9	5	-	4-9	0-0	348	45	116	21	5.5	232	1-6	238	23	18	3) 2	-	0	2 2	3	2	7	52	e	47.7	33:50
at DEN (12/15)	21	5	13	ო	5-12	1-2	309	61	134	28	4.8	175	2-13	188	31	18	2	0	2	0	-	~	-	9	75	4	48.5	27:21
vs. CIN (12/23)	23	∞	14	-	5-12	1-1	493	99	146	28	5.2	347	0-0	347	38	28	3 0	0	ო	0	2 2	0	0	9	57	с	29.3	35:31
at BAL (12/30)																												
TOTAL	296	92	173	31	69-197	9-20	5474	967	1843	397	4.6	3631	38-254	3885	532 3	330 41	1 14	4 15	26	0	18 23	3 19	- 1	108	859	81	44.3	28:51
							201	8 BR(2018 BROWNS		1E-B)	GAME-BY-GAME		DEFENSIVE	S S	STAT		STICS	ŝ									
	1ST	IST DOWNS	NS		DOWN CONV.	CONV.			RUSHING	c)		PASS						TDs	o س	ĭ	FGs	FUN	5	PEN		PUNTS		
OPP	ы	К	Pass	Pen.	<u>3rd</u>	<u>4th</u>	Net Yds.	Plays	Net	Att.	Avg.	Net	Skd-Yds.	Gross	∢	н 0	TD	E N	٩	Ret. I	<u>N</u>	No.	. Lost	t No.	Yds.	No.	Avg.	POSS.
vs. PIT (9/9)	25		17	-	7-15	0-0	472			35	4.5	313	4-22	335			3 3			0		3	e	12	116	7	39.3	35:12
at NO (9/16)	18	4	1	ო	3-12	0-0	275	61	62	23	2.7	213	3-30	243	35	28	2 0	0	2	0	2 3	3	7	4	53	4	44.3	32:41
vs. NYJ (9/20)	14	5	6	0	6-15	1-1	268	63	107	30	3.6	161	2-8	169	31	15 2	2 2	2	0	0	1	2	~	9	55	7	49.1	29:08
at OAK (9/30)	27	9	20	-	5-16	0-1	565	06	139	29	4.8	426	3-11	437	58	35 5	5 2	0	4		3 5	0	0	9	65	9	44.5	36:51
vs. BAL (10/7)	25	10	14	-	4-16	+	410	84	116	25	4.6	294	2-4	298	57	29 (0	0	0	0	3 4	t 2	-	4	41	8	45.8	33:42
vs. LAC (10/14)	24	15	7	2	1-9	0-0	449	58	246	36	6.8	203	1-12	215	21	12	5 1	3	2	0	1		0	10	72	5	41.6	31:37
at TB (10/21)	34	∞	20	9	6-13	1-1	456	88	114	32	3.6	342	4-23	365	52	32	3 2	3	0	0	2 3	33	2	∞	65	4	46.8	37:43
at PIT (10/28)	25	10	14	~	6-13	+	421	68	168	31	5.4	253	4	257	36	24	4	- 2	2	0	-	ო 	-	80	60	4	44.0	32:12
vs. KC (11/4)	27	10	15	2	6-10	0-0	499	58	139	24	5.8	360	2-15	375	32	23	5 1	1	с	0	1	0	0	1	86	2	31.5	29:09
vs. ATL (11/11)	25	5	19	-	5-14	2-4	382	73	71	19	3.7	311	2-19	330	52	38	2 0	0	2	0	1	4	2	-	5	3	39.3	31:23
at CIN (11/25)	25	7	14	4	4-12	2-4	372	67	129	20	6.5	243	1-12	255	46	27 3	3	-	2	0	0	-	-	13	96	2	49.5	27:56
at HOU (12/2)	25	11	12	2	8-16	0-0	384	74	187	39	4.8	197	4-27	224	31	22	2 0	0	-	-	5 5	2	0	5	77	з	38.0	37:35
vs. CAR (12/9)	22	9	14	2	5-14	2-3	393	69	96	25	3.8	297	1-1	298	43	27 2	5	2	0	0	2 2	0	0	10	68	4	39.5	33:50
at DEN (12/15)	22	ю	17	2	5-14	1-2	270	70	32	20	1.6	238	2-19	257	48	31	1	~	0	0	3	0	0	80	51	ю	41.3	32:39
	!																							1				

Ð

2018 STATISTICS

43.2 31:09

67

925

13 109

25

33

26

2

18 21

17

1049

5825

72-197 12-19

29

353 114 210

41.3 32:39 43.8 24:29

ო 2

ω С

0 0

0 ~

ო ~

ო .

0 0

0 \sim

~ 0

0 \sim

133 257

2-19 3-26

238 107

1.6 4.3

24

32 102

70 46

270 209

1-2 ÷

5-14 1-8

2 .

17 ~

ო \sim 22 15

> vs. CIN (12/23) at BAL (12/30) TOTAL

15 51

CLEVELAND BROWNS ENTERTAINMENT

RADIO | ESPN 850 WKNR AND THE UNIVERSITY HOSPITALS CLEVELAND BROWNS RADIO NETWORK

GAME DAY PROGRAMMING

- Cleveland Browns Game Day (begins four hours before kickoff)
- · Cleveland Browns Kickoff Show (begins two hours before kickoff)
- Cleveland Browns football (game broadcast) | LA MEGA 87.7 FM (Spanish radio broadcast)
- The Official Postgame Show, presented by Value City Furniture (following the game's conclusion)

WEEKLY PROGRAMMING

- The Cleveland Browns Preview Show (Weds. throughout the season, 7-8 p.m.)
- Browns Huddle (Thurs. throughout the season, 7-8 p.m.)
- Cleveland Browns Daily, presented by JACK (Mon.-Fri., 1-3 p.m.) ESPN 850 WKNR
- The High School Football Show (Sat., 8-9 a.m.) ESPN 850 WKNR

UNIVERSITY HOSPITALS CLEVELAND BROWNS RADIO NETWORK

Akron	WAKR	1590 AM	Kenton	WKTN	95.3 FM
Akron	WONE	97.5 FM	Lima	WWSR	93.1 FM
Canton	WHBC	1480 AM	Mansfield	WRGM	1440 AM
Canton	WHBC-FM	94.1 FM	Mansfield	WVNO-FM	97.3 FM
Celina	WKKI	94.3 FM	Marietta	WJAW	100.9 FM
Cleveland	WKNR*	850 AM	Uhrichsville	WBTC	1540 AM
Cleveland	WKRK*	92.3 FM	Uhrichsville	WBTC-FM	101.9 FM
Cleveland	WNCX*	98.5 FM	Wheeling (W.Va.)	WKKX	1600 AM
Columbus	WTOH	98.9 FM	Wheeling (W.Va.)	WKKX-FM	98.1 FM
Dover	WJER	1450 AM	Wooster	WQKT	104.5 FM
Erie (Pa.)	WRIE	1260 AM	Youngstown	WHKZ	1440 AM
Fostoria	WFOB	1430 AM			
Geneva	WKKY	104.7 FM	*Denotes gameday	flagship stations	

TELEVISION | NEWS 5 (WEWS)

GAME DAY PROGRAMMING

- Browns All Access (Sunday, 10:30-11 a.m.) News 5 (WEWS)
- Browns Countdown, presented by Elk & Elk (Sundays from 11 a.m.-noon) News 5 (WEWS)

WEEKLY PROGRAMMING

• Red Zone (Mondays & Thursdays at 8 p.m.) SportsTime Ohio (STO)

CLEVELAND BROWNS TV NETWORK AFFILIATES

Columbus	WBNS
Dayton	WHIO
Toledo	WTOL
Youngstown	WYTV