DENVER BRONCOS

2014 SEASON IN REVIEW

Media Relations Staff

Patrick Smyth, *Vice President of Public Relations* • (303-264-5536) • patrick.smyth@broncos.nfl.net Rebecca Villanueva, *Media Services Manager* • (303-264-5598) • rebecca.villanueva@broncos.nfl.net Erich Schubert, *Media Relations Manager* • (303-264-5503) • erich.schubert@broncos.nfl.net

2 World Championships • 7 Super Bowls • 9 AFC Title Games • 14 AFC West Titles • 21 Playoff Berths • 27 Winning Seasons

FOR IMMEDIATE RELEASE

THURSDAY, JAN. 15, 2015



BRONCOS SEEK NEW HEAD COACH AFTER WRAPPING UP 2014 SEASON WITH AFC DIVISIONAL PLAYOFF LOSS



2014 QUICK HITS

- * The Denver Broncos won their fourth consecutive AFC West Division title in 2014 and earned a first-round playoff bye for the third straight year. See Page 4
- * The Broncos and Head Coach **John Fox** mutually parted ways after four seasons and a 49-22 overall record (.690) during that span. **See Page 7**
- * Denver's **Pat Bowlen** ranks in the Top 10 in every measurable category of success among owners in pro football history and ranks first among active NFL owners in wins (319), playoff berths (16) and Super Bowl appearances (6). **See Pages 6**
- * Since Executive Vice President of Football Operations/General Manager **John Elway** was hired in 2011, the Broncos have tied for the second-most regular-season wins (46) in the NFL. *See Page 7*
- * The Broncos in 2014 were the only NFL team to rank in the Top 5 in both total offense (4th / 402.9 ypg) and total defense (3rd / 305.2 ypg). See Page 5
- * Denver became the first team since the 1996 Carolina Panthers to acquire at least three veterans who made the Pro Bowl in their first year with the team. See Page 5
- * An NFL-high nine Broncos were named to the 2015 Pro Bowl, including three players who were signed by the club as free agents during the offseason. See Page 5
- * Broncos **QB Peyton Manning** is the NFL career leader in career touchdown passes (530), having broken Brett Favre's previous record of 508 touchdowns in Denver's Week 7 win against San Francisco. *See Page 9*
- * Broncos **WR Demaryius Thomas** set a franchise single-season record with 1,619 receiving yards in 2014 and ranked second in team annals with 111 catches on the year. *See Page 12*
- * Denver **RB C.J. Anderson** led all NFL players with 709 yards from scrimmage (472 rush / 237 rec.) during the month of November and tied for the league lead in touchdowns (7) in December. **See Page 15**
- * Broncos **LB Von Miller** totaled 14 sacks in 2014 to represent the third double-digit sack season in his first four years in the NFL. *See Page 17*
- * Denver **LB Brandon Marshall** opened 13-of-14 games played in 2014 and led Denver with 110 tackles (88 solo) to represent the second-most defensive stops by an NFL player this season in his first year as a starter. **See Page 18**
- * Denver **CB Chris Harris Jr.** is one of just six undrafted cornerbacks in pro football history to make a Pro Bowl with his original team. **See Page 18**
- * K Connor Barth connected on his first 11 field goal attempts in 2014 to tie the team record for most consecutive field goals made to begin a Broncos career. See Page 19

BRONCOS 2014 SCHEDULE

				DDECEACON									
VAIL	. Day	Date	Opponent	PRESEASON Site	Result	Rec.							
1	Thu.	Aug. 7	SEATTLE	Sports Authority Field at Mile High	W. 21-16	1-0							
2	Sun.	Aug. 17	at San Francisco	, ,	W. 34-0	2-0							
3	Sat.	Aug. 17 Aug. 23	HOUSTON	Sports Authority Field at Mile High	L, 18-17	2-1							
4	Thu.	Aug. 28	at Dallas	AT&T Stadium	W. 27-3	3-1							
7	iliu.	71ug. 20		EGULAR SEASON	W, 27 O	0 1							
W	Wk. Day Date Opponent Site Result Rec.												
1	Sun.	Sept. 7	INDIANAPOLIS	Sports Authority Field at Mile High	W, 31-24	1-0							
2	Sun.	Sept. 7	KANSAS CITY	Sports Authority Field at Mile High	W. 24-17	2-0							
3	Sun.	Sept. 14 Sept. 21	at Seattle	CenturyLink Field	L, 26-20 (OT)	2-0							
4	BYE	Sept. 21	at Seattle	GenturyLink Field	L, 20-20 (01)	2-1							
5	Sun.	Oct. 5	ARIZONA	Sports Authority Field at Mile High	W. 41-20	3-1							
6	Sun.	Oct. 12	at N.Y. Jets	MetLife Stadium	W, 31-17	4-1							
7	Sun.	Oct. 12	SAN FRANCISCO	Sports Authority Field at Mile High	W. 42-17	5-1							
8	Thu.	Oct. 23	SAN DIEGO	Sports Authority Field at Mile High	W, 35-21	6-1							
9	Sun.	Nov. 2	at New England	Gillette Stadium	L. 43-21	6-2							
10	Sun.	Nov. 9	at Oakland	O.co Coliseum	W. 41-17	7-2							
11	Sun.	Nov. 16	at St. Louis	Edward Jones Dome	L, 22-7	7-3							
12	Sun.	Nov. 23	MIAMI	Sports Authority Field at Mile High	W. 39-36	8-3							
13	Sun.	Nov. 30	at Kansas City	Arrowhead Stadium	W. 29-16	9-3							
14	Sun.	Dec. 7	BUFFALO	Sports Authority Field at Mile High	W. 24-17	10-3							
15	Sun.	Dec. 14	at San Diego	Qualcomm Stadium	W. 22-10	11-3							
16	Mon.	Dec. 22	at Cincinnati	Paul Brown Stadium	L. 37-28	11-4							
17	Sun.	Dec. 28	OAKLAND	Sports Authority Field at Mile High	W. 47-14	12-4							
				POSTSEASON									
Wk	. Day	Date	Opponent	Site	Result	Rec.							
1	BYE					-1001							
2	Sun.	Jan. 11	INDIANAPOLIS	Sports Authority Field at Mile High	L, 24-13	0-1							
					-								

FINAL 2014 AFC WEST STANDINGS

Team	W	L	Τ	PF	PA	Home	e Road	AFC	NFC	DIV	Streak
Denver	12	4	0	482	354	8-0	4-4	10-2	2-2	6-0	Won 1
Kansas City	9	7	0	353	281	6-2	3-5	7-5	2-2	3-3	Won 1
San Diego	9	7	0	348	348	5-3	4-4	6-6	3-1	2-4	Lost 1
Oakland	3	13	0	253	452	3-5	0-8	2-10	1-3	1-5	Lost 1

DENVER BRONCOS MEDIA ROOM

The Denver Broncos have a media-only website, which was created to assist accredited media in their coverage of the Broncos. By going to http://media.denverbroncos.com, members of the press will find weekly releases, press releases, rosters, depth charts, updated bios, transcripts, injury reports, game recaps, news clippings, photos, credential applications, a comprehensive historical database and much more.





2014 STATISTICS AT A GLANCE

BRONCOS 2014 TEAM STATISTICS	
REGULAR SEASON POSTS	
Record	
Turnover Margin (NFL Rank) +5 (T-11th)	+1
OFFENSE	000.0
Net Yards Per Game (NFL Rank) 402.9 (4th)	
Yards Per Play (NFL Rank)6.04 (3rd)	
Points Per Game (NFL Rank)	
Possession Average	
Net Rushing Yards Per Game 111.6 (15th)	
Net Passing Yards Per Game 291.3 (4th)	
Had Intercepted/Yards	
Sacks Allowed/Yards	
Fumbles/Lost	
Red Zone TD Pct. (NFL Rank) 62.9% (4th)	
Giveaways	
,	
<u>DEFENSE</u>	
Net Yards Per Game (NFL Rank) 305.2 (3rd)	
Yards Per Play (NFL Rank)	
Points Per Game (NFL Rank) 22.1 (T-16th)	
Net Rushing Yards Per Game	
Net Passing Yards Per Game 225.4 (9th)	
Intercepted By/Yards	
Sacks For/Yards	
Opponent Fumbles/Lost	
Third Down Pct. (NFL Rank) 36.5% (5th)	
Red Zone TD Pct. (NFL Rank)57.7% (22nd) Takeaways25	
Takeaways	1
SPECIAL TEAMS	
Punts-Average Yards (Gross) 44.2	
Punts-Average Yards (Net)	
Punt Returns-Average Per 7.2	
Punt Returns-Average Per Allowed 11.2	
Kickoff Returns-Average Per	
Kickoff Returns-Average Per Allowed 25.9	
Field Goals Made/Attempted 24/29	2/2
<u>PENALTIES</u>	
Penalties Against/Yards	2/8
Opponent Penalties Against/Yards 103/816	10/67

BRONCOS 2014 INDIVIDUAL LEADERS

REGULAR SEASON	POSTSEASON						
PASSING	YARDS						
Manning 4,727 Osweiler							
RUSHING	YARDS						
Anderson	Anderson						
RECEIVING	YARDS						
D. Thomas							
Sanders 1,404 J. Thomas 489	J. Thomas 53						
POINTS S	CORED						
	Barth						
INTERCE	PTIONS						
Moore	Moore 1						
SAC	<u>KS</u>						
Miller							
DEFENSIVE TACKLES (PRESS BOX TOTALS)						
Marshall110							
Ward							
Roby 64 Talib 63							
KICKOFF RETU	IDNG (AVC.)						
Bolden	inno (Ava.)						
PUNT RETUR	RNS (AVG.)						
Burse*	Welker 1 (-1.0)						
FIELD G	OALS						
Barth	Barth						
PUNTS (GROSS/NET AVG.)							
Colquitt 69 (44.2/37.6)	-						

— 2 —

* - player not currently on active roster





TEAM NOTES

	FINAL 2014 NFL STANDINGS										
AFC East											
Team	W	L	Т	Pct	PF	PA	Home	Road	Div	AFC	NFC
N.E.	12	4	0	.750	468	313	7-1	5-3	4-2	9-3	3-1
Buf.	9	7	0	.563	343	289	5-3	4-4	4-2	5-7	4-0
Mia.	8	8	0	.500	388	373	4-4	4-4	3-3	6-6	2-2
NYJ	4	12	0	.250	283	401	2-6	2-6	1-5	4-8	0-4
AFC No	rth										
Team	W	L	Τ	Pct	PF	PA	Home	Road	Div	AFC	NFC
Pit.	11	5	0	.688	436	368	6-2	5-3	4-2	9-3	2-2
Cin.	10	5	1	.656	365	344	5-2-1	5-3	3-3	7-5	3-0-1
Bal.	10	6	0	.625	409	302	6-2	4-4	3-3	6-6	4-0
Cle.	7	9	0	.438	299	337	4-4	3-5	2-4	4-8	3-1
AFC So	uth										
Team	W	L	T	Pct	PF	PA	Home	Road	Div	AFC	NFC
Ind.	11	5	0	.688	458	369	6-2	5-3	6-0	9-3	2-2
Hou.	9	7	0	.563	372	307	5-3	4-4	4-2	8-4	1-3
Jac.	3	13	0	.188	249	412	3-5	0-8	1-5	2-10	1-3
Ten.	2	14	0	.125	254	438	1-7	1-7	1-5	2-10	0-4
AFC We	est										
Team	W	L	T	Pct	PF	PA	Home	Road	Div	AFC	NFC
Den.	12	4	0	.750	482	354	8-0	4-4	6-0	10-2	2-2
K.C.	9	7	0	.563	353	281	6-2	3-5	3-3	7-5	2-2
S.D.	9	7	0	.563	348	348	5-3	4-4	2-4	6-6	3-1
Oak.	3	13	0	.188	253	452	3-5	0-8	1-5	2-10	1-3
NFC Ea	st										
Team	W	L	T	Pct	PF	PA	Home			NFC	
Dal.	12	4	0	.750	467	352	4-4	8-0	4-2	8-4	4-0
Phi.	10	6	0	.625	474	400	6-2	4-4	4-2	6-6	4-0
NYG	6	10	0	.375	380	400	3-5	3-5	2-4	4-8	2-2
Was.	4	12	0	.250	301	438	3-5	1-7	2-4	2-10	2-2
NFC No		_									
Team	W	L	T	Pct	PF	PA		Road			
G.B.	12	4	0	.750		348	8-0	4-4	5-1	9-3	3-1
Det.	11	5	0	.688	321		7-1	4-4	5-1	9-3	2-2
Min.	7	9	0	.438		343		2-6	1-5	6-6	1-3
Chi.	5	11	0	.313	319	442	2-6	3-5	1-5	4-8	1-3
NFC So			_								
Team	W	L	T	Pct	PF			Road			
Car.	7	8	1	.469		374	4-4	3-4-1		6-6	
N.O.	7	9	0	.438		424	3-5		3-3	6-6	1-3
Atl.	6	10	0	.375	381	417	3-5		5-1	6-6	0-4
T.B.	2	14	0	.125	277	410	8-0	2-6	0-6	1-11	1-3
NFC W			_	ъ.	B -	В.			Б.		
Team	W	L	T	Pct		PA		Road			
Sea.	12	4	0	.750		254	7-1	5-3		10-2	
Ari.	11	5	0	.688		299	7-1	4-4	3-3	8-4	3-1
S.F.	8	8	0	.500		340				7-5	1-3
Stl.	6	10	0	.375	324	354	3-5	3-5	2-4	4-8	2-2

BRONCOS ALL-TIME POSTSEASON RESULTS

Season (Date)	W/L	Result	Site				
1977 (12/24)	W	at Den. 34, Pit. 21*	Mile High Stadium				
1977 (1/1)	W	at Den. 20, Oak. 17 [^]	Mile High Stadium				
1977 (1/15)	L	Dal. 27, Den. 10#	Louisiana Superdome				
1978 (12/30)	L	at Pit. 33, Den. 10*	Three Rivers Stadium				
1979 (12/23)	L	at Hou. 13, Den. 7%	Astrodome				
1983 (12/24)	L	at Sea. 31, Den. 7%	Kingdome				
1984 (12/30)	L	Pit. 24, at Den. 17*	Mile High Stadium				
1986 (1/4)	W	at Den. 22, N.E. 17*	Mile High Stadium				
1986 (1/11)	W	Den. 23, at Cle. 20 (OT)^	Cleveland Stadium				
1986 (1/25)	L	NYG 39, Den. 20#	Rose Bowl				
1987 (1/10)	W	at Den. 34, Hou. 10*	Mile High Stadium				
1987 (1/17)	W	at Den. 38, Cle. 33 [^]	Mile High Stadium				
1987 (1/31)	L	Was. 42, Den. 10#	Jack Murphy Stadium				
1989 (1/7)	W	at Den. 24, Pit. 23*	Mile High Stadium				
1989 (1/14)	W	at Den. 37, Cle. 21 [^]	Mile High Stadium				
1989 (1/28)	L	S.F. 55, Den. 10#	Louisiana Superdome				
1991 (1/4)	W	at Den. 26, Hou. 24*	Mile High Stadium				
1991 (1/12)	L	at Buf. 10, Den. 7 [^]	Rich Stadium				
1993 (1/9)	L	at LAR 42, Den. 24%	L.A. Coliseum				
1996 (1/4)	L	Jac. 30, at Den. 27*	Mile High Stadium				
1997 (12/27)	W	at Den. 42, Jac. 17%	Mile High Stadium				
1997 (1/4)	W	Den. 14, at K.C. 10*	Arrowhead Stadium				
1997 (1/11)	W		Three Rivers Stadium				
1997 (1/25)	W	Den. 31, G.B. 24#	Qualcomm Stadium				
1998 (1/9)	W	at Den. 38, Mia. 3*	Mile High Stadium				
1998 (1/17)	W	at Den. 23, NYJ 10^	Mile High Stadium				
1998 (1/31)	W	Den. 34, Atl. 19#	Pro Player Stadium				
2000 (12/31)	L	at Bal. 21, Den. 3%	PSINet Stadium				
2003 (1/4)	L	at Ind. 41, Den. 10%	RCA Dome				
2004 (1/9)	L	at Ind. 49, Den. 24%	RCA Dome				
2005 (1/14)	W	at Den. 27, N.E. 13* INVE					
2005 (1/22)	L		SCO Field at Mile High				
2011 (1/8)	W	at Den. 29, Pit. 23 (OT)%					
2011 (1/14)	L	at N.E. 45, Den. 10*	Gillette Stadium				
2012 (1/12)	L	Bal. 38, at Den. 35 (OT)*	S.A.F. at Mile High				
2013 (1/12)	W	at Den. 24, S.D. 17*	S.A.F. at Mile High				
2013 (1/19)	W	at Den. 26, N.E. 16 [^]	S.A.F. at Mile High				
2013 (2/2)	L	Sea. 43, Den. 8#	MetLife Stadium				
2014 (1/11)	L	Ind. 24, at Den. 13*	S.A.F. at Mile High				
% - W.C. Playoff; * - Divisional Playoff; ^ - AFC Champ; # - Super Bowl							

ROUND-BY-ROUND PLAYOFF RECORD

The Broncos own a 20-19 (.513) all-time record in postseason games, including a 15-5 (.750) mark in home playoff contests.

DENVER'S ROUND-BY-ROUND PLAYOFF RECORD

Round	Overall	Home	<u>Away</u>
Wild Card	2-6 (.250)	2-0 (1.000)	0-6 (.000)
Divisional	9-6 (.600)	8-4 (.667)	1-2 (.333)
Conf. Champ.	7-2 (.778)	5-1 (.833)	2-1 (.667)
Super Bowl	2-5 (.333)	N/A	N/A
TOTALS	20-19 (.513)	15-5 (.750)	3-9 (.333)



TEAM NOTES

BRONCOS EARN POSTSEASON BYE

The Broncos finished the 2014 regular season with a 12-4 record to earn the AFC's No. 2 seed and a postseason bye.

This marks the third consecutive year and the 12th time overall the club has earned a first-round playoff bye.

BRONCOS SEASONS EARNING A PLAYOFF BYE

Year	Seed	Postseason (Rec.)
1978	2	0-1
1984	2	0-1
1986	2	S.B. (2-1)
1987	1	S.B. (2-1)
1989	1	S.B. (2-1)
1991	2	1-1
1996	1	0-1
1998	1	Champs (3-0)
2005	2	1-1
2012	1	0-1
2013	1	S.B. (2-1)
2014	2	0-1

BRONCOS FINISH PERFECT AT HOME

The Broncos finished with an 8-0 record at home this season to represent the sixth perfect mark record in team history.

Denver's six all-time unblemished home records tie for the second-most perfect home slates in pro football history.

BRONCOS SEASONS WITH A PERFECT HOME RECORD

Year	W	L	T	Coach	Postseason (Rec.)
1981	10	6	0	Dan Reeves	N/A
1996	13	3	0	Mike Shanahan	Playoffs (0-1)
1997	12	4	0	Mike Shanahan	S.B. Champs (4-0)
1998	14	2	0	Mike Shanahan	S.B. Champs (3-0)
2005	13	3	0	Mike Shanahan	AFC Champ. (1-1)
2014	12	4	0	John Fox	Playoffs (0-1)

MOST SEASONS WITH PERFECT HOME RECORDS, PRO FOOTBALL HISTORY

	Team	No.	Years
1.	Minnesota Vikings	7	1969-70, '73, '75, '89, '98, '09
2.	Denver Broncos	6	1981, '96-98, '05, '14
	Green Bay Packers	6	1962, '66, '96, '02, '11, '14
	New England Patriots	6	2003-04, '07, '09, '10, '13
5.	Miami Dolphins	5	1972-74, '82, '85
	Pittsburgh Steelers	5	1963, '72, '79, '82, '04

BRONCOS UNBEATEN IN AFC WEST PLAY

Denver finished 6-0 against divisional opponents in 2014 to represent its third unbeaten AFC West slate in team history.

BRONCOS SEASONS WITH A PERFECT AFC WEST RECORD

Year	W	L	T	Coach	Postseason (Rec.)
1998	8	0	0	Mike Shanahan	S.B. Champs (3-0)
2012	6	0	0	John Fox	Playoffs (0-1)
2014	6	0	0	John Fox	Playoffs (0-1)

BRONCOS DOMINANT IN DIVISIONAL PLAY

During the last four seasons, the Broncos have compiled a 20-4 (.833) record in divisional play to represent the highest win percentage against their own division in the NFL during that span.

BEST RECORDS AGAINST DIVISIONAL OPPONENTS. NFL. 2011-PRES.

	Team	W	L	T	Pct.
1	I. Denver	20	4	0	.833
	2. Green Bay	19	4	1	.813
3	3. New England	19	5	0	.792
4	1. Indianapolis	18	6	0	.750
Ę	5. Baltimore	16	8	0	.667
	New Orleans	16	8	0	.667

BRONCOS WIN FOURTH STRAIGHT AFC WEST TITLE

The Broncos have won four consecutive AFC West titles (2011-14) and 14 division titles overall—the most among division members.

The 2014 season marked the first time in franchise history the Broncos have captured four consecutive divisional crowns.

MOST AFC WEST DIVISION TITLES, NFL HISTORY

Team	No.
1. Denver	14
2. Oakland	12
3. San Diego	10
4. Kansas Čity	6
5. Seattle	2

MOST CONSECUTIVE AFC WEST TITLES, NFL HISTORY

No.	Years
5	1972-76
4	2011-13
4	2006-09
3	2000-02
3	1979-81
3	1963-65
	5 4 4 3 3

DENVER BRONCOS' AFC WEST TITLE SEASONS

<u>Year</u>	W	L	T	Coach	Postseason (Rec.)
1977	12	2	0	Red Miller	Super Bowl (2-1)
1978	10	6	0	Red Miller	Playoffs (0-1)
1984	13	3	0	Dan Reeves	Playoffs (0-1)
1986	11	5	0	Dan Reeves	Super Bowl (2-1)
1987	10	4	1	Dan Reeves	Super Bowl (2-1)
1989	11	5	0	Dan Reeves	Super Bowl (2-1)
1991	12	4	0	Dan Reeves	AFC Champ. (1-1)
1996	13	3	0	Mike Shanahan	Playoffs (0-1)
1998	14	2	0	Mike Shanahan	S.B. Champs (3-0)
2005	13	3	0	Mike Shanahan	AFC Champ. (1-1)
2011	8	8	0	John Fox	Playoffs (1-1)
2012	13	3	0	John Fox	Playoffs (0-1)
2013	13	3	0	John Fox	Super Bowl (2-1)
2014	12	4	0	John Fox	Playoffs (0-1)

DENVER'S DIVISIONAL ROAD WIN STREAK

The Broncos have won 12 consecutive divisional road games dating to 2011 to tie for the longest streak in NFL history.

MOST CONSECUTIVE DIVISIONAL ROAD WINS, NFL HISTORY

	Team	No.	Year	Head Coach
1.	Denver	12	2011-pres.	John Fox
	San Francisco	12	1987-90	Bill Walsh/George Seifert
3.	Carolina	10	2004-07	John Fox
	Chicago	10	1983-86	Mike Ditka
	Cleveland	10	1964-66	Blanton Collier
	Cleveland	10	1950-52	Paul Brown



BRONCOS POSTSEASON BREAKDOWN

BRONCOS OWN SEVEN SUPER BOWL BERTHS

Denver's seven Super Bowl appearances are tied for the third-most in NFL history.

MOST SUPER BOWL APPEARANCES, NFL HISTORY

	Team	No.
1.	Dallas	8
	Pittsburgh	8
3.	Denver	7
	New England	7
5.	San Francisco	6

BRONCOS EFFICIENT ON BOTH SIDES OF THE BALL

The Broncos were the only NFL team to rank in the Top 5 in both total offense (4th / 402.9 ypg) and total defense (3rd / 305.2 ypg) in 2014.

The 2014 season marked the fifth time in team history both units finished in the NFL's Top 5 in the same year.

SEASONS RANKING IN THE TOP 5 IN TOTAL OFFENSE AND TOTAL DEFENSE, BRONCOS HISTORY

Year	OYPG (Rk).	DYPG (Rk.)	Rec.	Postseason (rec.)
1996	361.9 (1)	279.4 (4)	13-3	Playoffs (0-1)
1997	367.0 (1)	291.9 (5)	12-4	Super Bowl Champion (4-0)
2004	395.8 (5)	278.7 (4)	10-6	Playoffs (0-1)
2012	397.9 (4)	290.8 (2)	13-3	Playoffs (0-1)
2014	402.9 (4)	305.2 (3)	12-4	Playoffs (0-1)

BRONCOS HAVE NINE PRO BOWL SELECTIONS

An NFL-high nine Broncos were selected to play in the 2015 Pro Bowl that will be played on Sunday, Jan. 25, at University of Phoenix Stadium in Glendale, Ariz.

In addition to representing the most selections in the NFL this season, Denver's nine Pro Bowlers this year tie for the second most in team history (1998 - 10; 1996 - 9).

Seven of Denver's nine selections were either drafted or signed by Broncos Executive Vice President of Football Operations/General Manager John Elway, including three defensive starters (Talib, Ward & Ware) acquired this past offseason.

DENVER BRONCOS 2014 PRO BOWL SELECTIONS

Player	Pos.	Selection
Ryan Clady	T	4th
Chris Harris Jr.	CB	1st
Peyton Manning	QB	14th
Von Miller	LB	3rd
Aqib Talib	CB	2nd
Demaryius Thomas	WR	3rd
Julius Thomas	TE	2nd
T.J. Ward	S	2nd
DeMarcus Ware	DE	8th

MOST PRO BOWL SELECTIONS, BRONCOS HISTORY

	Year	No.
1.	1998	10
2.	2014	9
	1996	9
4.	2012	7
	2001	7
	1978	7
7.	1995	6
	1986	6

OFFSEASON ADDITIONS PAY DIVIDENDS

The Broncos signed three free agents last offseason who were named to the 2015 Pro Bowl squad: cornerback Aqib Talib (second selection), safety T.J. Ward (second selection) and defensive end DeMarcus Ware (eighth selection).

Denver became the first team since the 1996 Carolina Panthers to acquire at least three veterans who made the Pro Bowl in their first year with the team.

Not included among Denver's Pro Bowlers was wide receiver Emmanuel Sanders, who after signing with Denver as an unrestricted free agent went on to post 101 receptions for 1,404 yards (13.9 avg.) with nine touchdowns—just the fourth player in history to reach those totals without being named to the Pro Bowl.

MOST PRO BOWL SELECTIONS IN FIRST YEAR WITH TEAM (Excluding Rookies)

	(Exoluting Hookies)					
	Team	Year	No.	Players		
1.	Carolina	1996	4	RB Michael Bates		
				CB Eric Davis		
				LB Kevin Greene		
				TE Wesley Walls		
2.	Denver	2014	3	CB Aqib Talib		
				S T.J. Ward		
				DE DeMarcus Ware		
	N.Y. Jets	2008	3	G Alan Faneca		
				QB Brett Favre*		
				DT Kris Jenkins*		
		*Acau	ired via trade			

TWO COLLEGE FREE-AGENTS MAKE ACTIVE ROSTER

For the 11th consecutive year, at least one rookie college free agent made the Broncos' active roster out of training camp for the first week of the regular season.

Entering the 2014 season, Denver's streak of 11 consecutive years with a college free agent on the Week 1 active roster tied for the third-longest active streak in the NFL.

COLLEGE FREE AGENTS TO MAKE DENVER'S 53-MAN ROSTER OUT OF TRAINING CAMP. SINCE 2004

Year	Player	College
2004	CB Roc Alexander	Washington
2005	TE Wesley Duke	Mercer
2006	RB Mike Bell	Arizona
2007	RB Selvin Young	Texas
2008	P Brett Kern	Toledo
2008	T Tyler Polumbus	Colorado
2008	ILB Wesley Woodyard	Kentucky
2009	DL Chris Baker	Hampton
2010	CB Cassius Vaughn	Mississippi
2011	CB Chris Harris	Kansas
2012	LS Aaron Brewer	San Diego State
2012	LB Steven Johnson	Kansas
2013	RB C.J. Anderson	California
2014	WR Isaiah Burse	Fresno State
2014	RB Juwan Thompson	Duke

CONSECUTIVE SEASONS WITH A ROOKIE CFA ON WEEK 1 ROSTER (Current NFL Streaks)

Team `	No.
1. Indianapolis	16
2. Kansas City	12
3. Denver	11
Baltimore	11
New England	11



TEAM NOTES

PAT BOWLEN WRAPS UP 31st SEASON WITH BRONCOS

The 2014 season marked Pat Bowlen's 31st season as owner of the Denver Broncos.

Mr. Bowlen's 289 regular-season wins and 307 overall victories were the most by an owner in their first 30 years in professional football history.

MOST OVERALL WINS BY AN OWNER IN FIRST 30 YEARS, PROFESSIONAL FOOTBALL HISTORY

	Owner	Years (No.)	R.S.	Overall
1.	Pat Bowlen, Den.	1984-2013 (30)	289	307
2.	Al Davis, Oak.	1972-2001 (30)	277	296
3.	Virginia Halas McCaskey, Chi.	1983-2012 (30)	259	269
4.	George Halas, Chi.	1922-1951 (30)	247	253
5.	Tom Benson, N.O.	1985-2014 (30)	245	252
6.	Edward DeBartolo Jr., S.F.	1977-1999 (23)	226	248
	Art Modell, Cle.	1961-1990 (30)	242	248
8.	Alex Spanos, S.D.	1984-2013 (30)	231	238
	Carroll Rosenbloom, Bal./LAN	1953-1978 (26)	226	238
10	. Clint Murchison Jr., Dal.	1960-1983 (24)	214	234

PAT BOWLEN REACHES 300 WINS

Broncos Owner Pat Bowlen earned his 300th win in Week 10 against San Diego in 2013 to become the first owner in professional football history to reach 300 wins in 30 years.

He also was the second-fastest owner to 300 wins in terms of games.

FEWEST YEARS TO REACH 300 OVERALL WINS BY AN OWNER, PROFESSIONAL FOOTBALL HISTORY

Owner Owner	<u>Years</u>
1. Pat Bowlen, Den.	30
2. Al Davis, Oak.	31
3. Lamar Hunt, K.C.	38
4. Art Modell, Cle./Bal.	39
5. Ralph Wilson, Buf.	40

FEWEST GAMES TO REACH 300 OVERALL WINS BY AN OWNER, PROFESSIONAL FOOTBALL HISTORY

<u>Owner</u>	Games
1. Al Davis, Oak.	495
2. Pat Bowlen, Den.	501
3. George Halas, Chi.	536
4. Art Modell, Cle./Bal.	570
5. Lamar Hunt, K.C.	574

PAT BOWLEN'S ALL-TIME RANKINGS AMONG PRO FOOTBALL PRIMARY OWNERS/CHAIRPERSONS

I IIIIIAIII OWNEIIO/OIIAIIII EIIOONO				
Category	No.	All-Time Rk.	Since '84	
Regular-Season Wins	301	9th	1st	
Overall Wins	319	8th	1st	
Winning Seasons	19	T-9th	1st	
Playoff Appearances	17	T-3rd	1st	
Playoff Wins	17	6th	4th	
Conference Championship Berths	8	5th	T-2nd	
Super Bowl Appearances	6	T-1st	T-1st	
Super Bowl Wins	2	T-7th	T-4th	

BOWLEN ERA MARKED BY ACHIEVEMENT

Introduced as the majority owner of the Denver Broncos on March 23, 1984, Pat Bowlen has positioned the Broncos among the league's top franchises during the last three decades.

REGULAR-SEASON WINS, NFL, 1984-PRES.

Team	No.
1. San Francisco	303
2. Denver	301
3. New England	296
4. Pittsburgh	291
5. Green Bay	283

OVERALL WINS, NFL, 1984-PRES.

	Team	No.
1.	San Francisco	327
2.	New England	321
3.	Denver	319
4.	Pittsburgh	310
5.	Green Bay	301

DIVISION TITLES, NFL, 1984-PRES.

Team	No.
1. New England	15
2. Pittsburgh	13
San Francisco	13
4. Denver	12
5. Green Bay	11
Indianapolis	11

SEASONS WITH A .500 OR BETTER RECORD

	Team	No.
1.	Denver	26
2.	New England	24
3.	Green Bay	23
	Miami	23
	Pittsburgh	23

CONFERENCE CHAMP. GAMES, NFL, 1984-PRES.

	Team	No.
1.	San Francisco	11
	New England	11
3.	Pittsburgh	9
4.	Denver	8

SUPER BOWL APPEARANCES. NFL. 1984-PRES.

	Team	No.
1.	New England	7
2.	Denver	6
3.	N.Y. Giants	5
	San Francisco	5
5.	Buffalo	4
	Pittsburgh	4

SUPER BOWL WINS, NFL, 1984-PRES.

	Team	No.
1.	San Francisco	4
2.	Dallas	3
	New England	3
	N.Y. Giants	3
5.	Den., G.B., Pit., Was.	2



TEAM / OFFENSIVENOTES

PAT BOWLEN HAS MADE SIX S.B. APPEARANCES

Broncos Owner Pat Bowlen made his sixth Super Bowl appearance with the Broncos following the 2013 season, tying him for the most Super Bowl berths among owners in professional football history.

MOST SUPER BOWL APPEARANCES BY A TEAM OWNER, PROFESSIONAL FOOTBALL HISTORY

Owner	Team	No.
1. Pat Bowlen	Denver	6
Robert Kraft	New England	6
Edward DeBartolo Jr.	San Francisco	5
Clint Murchison Jr.	Dallas	5
Joe Robbie	Miami	5

ELWAY HAS BRONCOS BACK TO WINNING WAYS

Since John Elway was hired in 2011 (and coming off a 4-12 record in 2010), the Broncos have tied for the second-most wins (46) in the NFL.

MOST REGULAR-SEASON WINS, NFL, 2011-PRES.

	Team	W	L	T	Playoff App.
1.	New England	49	15	0	4
2.	Denver	46	18	0	4
3.	Green Bay	46	17	1	4
4.	San Francisco	44	19	1	3
5.	Seattle	43	21	0	3

BRONCOS NFL RANKS UNDER JOHN ELWAY (2011-PRES.)

Statistic	No.	` Rk.
Reg. Season Wins	46	T-2nd
Overall Wins	49	T-2nd
Playoff Berths	4	T-1st
Division Titles	4	T-1st

BRONCOS COACHING RECORDS

Below is a look at the overall records (regular season and playoffs) for all of Denver's head coaches in the club's 55-year history.

BRONCOS ALL-TIME HEAD COACHES' OVERALL RECORDS

He	ead Coach	Years	W	L	T	Pct.
Fra	ank Filchock	1960-61	7	20	1	.268
Ja	ck Faulkner	1962-64	9	22	1	.297
M	ac Speedie*	1964-66	6	19	1	.250
Ra	y Malavasi*	1966	4	8	0	.333
Lo	u Saban	1967-71	20	42	3	.331
Je	rry Smith*	1971	2	3	0	.400
Jo	hn Ralston	1972-76	34	33	3	.507
Re	ed Miller	1977-80	42	25	0	.627
Da	ın Reeves	1981-92	117	79	1	.596
W	ade Phillips	1993-94	16	17	0	.485
M	ike Shanahan	1995-2008	146	91	0	.616
Jo	sh McDaniels	2009-10	11	17	0	.393
Er	ic Studesville*	2010	1	3	0	.250
Jo	hn Fox	2011-14	49	22	0	.690
*/	nterim Head Coach					

BRONCOS OFFENSIVE NOTES

QUICKLY:

- * **QB Peyton Manning**, who was signed by the Broncos on March 21, 2012, is the league's only five-time MVP and the NFL's active leader in nearly every major passing category.
- * Manning owns the second-most regular-season wins (179) by a starting quarterback in NFL history, trailing only Brett Favre in that category.
- * Manning is the NFL career leader in career touchdown passes (530), having broken Brett Favre's previous record of 508 touchdowns in Denver's Week 7 win against San Francisco.
- * Manning threw his 100th touchdown as a Bronco in his 35th game with the club to become the fastest player in NFL history to reach 100 touchdown passes with a team.
 - * Manning owns an NFL-record 11 seasons with at least 12 wins.
- * Manning has orchestrated an NFL-record 51 game-winning drives in the fourth quarter or overtime.
- * Manning's 27 career AFC Offensive Player of the Week honors are the most by a player since the award was initiated by the NFL in 1984.
- * Manning has been named to 14 career Pro Bowls to tie for the most selections in NFL history.
- * WR Demaryius Thomas posted at least 100 receiving yards in Games 4-10 to tie for the second-longest streak in league history.
- * **WR Emmanuel Sanders** ranked fourth and fifth, respectively, in league history in receiving yards (1,404) and receptions (101) by a player with a new team.
- * WR Wes Welker owns 890 career receptions to represent the most by an undrafted player in league history.
- * **TE Julius Thomas** is the first tight end in NFL history to total at least 12 touchdown receptions in back-to-back seasons.
- * **RB C.J. Anderson** led all NFL players with 709 yards from scrimmage (472 rush / 237 rec.) during the month of November and tied for the league lead in touchdowns (7) in December.

OFFENSIVE LINE PROVIDES PROTECTION

The Broncos have allowed the fewest sacks (58) in the NFL since 2012, including a league-low 17 quarterback takedowns in 2014.

FEWEST SACKS ALLOWED, NFL, 2012-PRES.

Team	No.
1. Denver	58
2. N.Y. Giants	90
3. New England	93
New Orleans	93
5. Houston	96

DENVER'S SACKS ALLOWED SINCE 2012

Year	No.	NFL Rk.
2012	21	2nd
2013	20	1st
2014	17	1st
TOTAL	58	1st



MANNING HAS APPEARED IN THREE SUPER BOWLS

Broncos quarterback Peyton Manning played in his third career Super Bowl following the 2013 season.

Manning joined Craig Morton and Kurt Warner as the only three quarterbacks in league history to lead multiple teams to the Super Bowl.

QB PEYTON MANNING'S SUPER BOWL GAME LOGS

Opp. (Date)	Res.	Att.	Cmp.	Yds.	TD	INT	Rtg.
Chi. (2/4/07)	W, 29-17	38	25	247	1	1	81.8
N.O. (2/7/10)	L, 31-17	45	31	333	1	1	88.5
Sea. (2/2/14)	L, 43-8	49	34	280	1	2	73.5
TOTALS	1-2	132	90	860	3	4	81.0

STARTING QBs TO LEAD MULTIPLE TEAMS TO THE SUPER BOWL Ouarterback First Team Second Team

additor baok	i iiot i ouiii	oooona roum
Craig Morton	Dallas (1970)	Denver (1977)
Kurt Warner	St. Louis (1999, 2001)	Arizona (2008)
Peyton Manning	Indianapolis (2006, '09)	Denver (2013)

MANNING A FIVE-TIME NFL MVP

Broncos quarterback Peyton Manning won his NFL-record fifth MVP award in 2013 after leading the NFL in nearly every significant passing category.

A runner-up for league MVP following his first season with Denver in 2012, Manning has finished first or second in MVP voting in eight of the 15 seasons he has played.

MOST NFL MVP AWARDS, NFL HISTORY

Player Player	MVPs	Years Selected
1. Peyton Manning	5	2003-04, '08-09, '13
Brett Favre	3	1995-97
Johnny Unitas	3	1959, '64, '67
Jim Brown	3	1957-58, '65
5. Tom Brady	2	2007, '10
Kurt Warner	2	1999, '01
Steve Young	2	1992, '94
Joe Montana	2	1989-90

MOST MVP AWARDS, MAJOR SPORTS LEAGUE HISTORY

,					
Player Player	League	MVPs			
1. Wayne Gretsky	NHL	9			
2. Barry Bonds	MLB	7			
3. Kareem Abdul-Jabbar	NBA	6			
Gordie Howe	NHL	6			
5. Peyton Manning	NFL	5			
Michael Jordan	NBA	5			
Bill Russell	NBA	5			

MANNING NAMED TO 14TH PRO BOWL IN 2014

Quarterback Peyton Manning was named to his 14th Pro Bowl in 2014 to tie for the most selections in NFL history.

MOST PRO BOWL SELECTIONS, NFL HISTORY

Player Player	No.
1. Peyton Manning	14
Tony Gonzalez	14
Bruce Matthews	14
4. Ray Lewis	13
Jerry Rice	13
Reggie White	13

MANNING ACCUSTOMED TO WINNING

Quarterback Peyton Manning owns the second-most regular-season wins (179) by a starting quarterback in NFL history, trailing only Brett Favre in that category.

MOST VICTORIES BY A STARTING QB, REGULAR SEASON, NFL HISTORY

Player	W	L	T	Pct.
1. Brett Favre	186	112	0	.624
2. Peyton Manning*	179	77	0	.699
3. Tom Brady*	160	47	0	.773
4. John Elway	148	82	1	.643
Dan Marino	147	93	0	.613
*active player				

MOST VICTORIES BY A STARTING QB, REGULAR SEASON, ACTIVE PLAYERS

	Player	W	L	T	Pct.
1.	Peyton Manning	179	77	0	.699
2.	Tom Brady	160	47	0	.773
3.	Drew Brees	117	83	0	.585
4.	Ben Roethlisberger	105	50	0	.677
5.	Eli Manning	91	75	0	.548

MANNING'S SITUATIONAL RECORDS

Below is a look at Peyton Manning's career situational records. He owns a career 179-77 (.699) regular-season record.

PEYTON MANNING CAREER SITUATIONAL RECORDS

Throws 0 TD passes14-13	on Sunday 156-69
Throws 1+TD passes 163-63	on Monday 13-5
Throws 2+TD passes 122-40	on Thursday10-2
Throws 3+TD passes 76-16	on Saturday 0-1
Throws 4+TD passes 32-3	in September 38-15
Throws for <200 yds. 25-16	in October 42-16
Throws for 200+yds. 154-61	in November 47-22
Throws for 300+yds. 59-33	in Dec./Jan 52-24
was not intercepted 103-14	at home 98-30
was intercepted76-63	on road 81-47
was not sacked 73-24	in division 73-31
was sacked 106-53	in conference 136-56
Posts 100+rating 88-10	out of conference 43-21

MANNING HAS EARNED WIN vs. EVERY NFL TEAM

Quarterback Peyton Manning is joined by Brett Favre as the only two quarterbacks in NFL history to beat each of the 32 current NFL franchises.

MOST NFL TEAMS A QUARTERBACK HAS DEFEATED, NFL HISTORY

Player Player	No.
1. Peyton Manning	32
Brett Favre	32
3. Tom Brady	31
Drew Brees	31
Kerry Collins	31
6. Ben Roethlisberger	30



MANNING'S 3,000/4,000-YARD PASSING SEASONS

Quarterback Peyton Manning has totaled 14 4,000-yard passing seasons to represent the most in NFL history.

Manning also owns 16 seasons with 3,000 passing yards to mark the second-most in NFL history (Brett Favre, 18).

MOST 4.000-YARD PASSING SEASONS. NFL HISTORY

Player	No.	Years
1. Peyton Manning*	14	1999-2004, '06-10, '12-14
2. Drew Brees*	9	2006-14
3. Tom Brady*	7	2005, '07, '09, '11-14
4. Philip Rivers*	6	2008-11, '13-14
Brett Favre	6	1995, '98-99, 2004, '07, '09
Dan Marino	6	1984-86, '88, '92, '94
*active		

MOST 3,000-YARD PASSING SEASONS, NFL HISTORY

Player Player	No.	Years
1. Brett Favre	18	1992-2009
2. Peyton Manning*	16	1998-2010, '12-14
3. Dan Marino	13	1984-92, '94-95, '97-98
4. John Elway	12	1985-91, '93-97
Tom Brady*	12	2002-07, '09-14
Drew Brees*	12	2002, '04-14
*active		

MANNING SETS NFL PASSING TD MARK

Quarterback Peyton Manning passed Brett Favre for the most passing touchdowns (509) in pro football history in Denver's 42-17 win against San Francisco in Week 7.

Manning equaled Favre's previous record of 508 touchdowns in 56 fewer games and 1,514 fewer attempts.

PEYTON MANNING'S TOUCHDOWN MILESTONES

TD	Opp. (Date)	Scoring Play
1	vs. Mia. (9/6/98)	Marvin Harrison (6 yds.)
100	vs. Mia. (11/11/01)	Marvin Harrison (11 yds.)
200	at Chi. (11/21/04)	Reggie Wayne (35 yds.)
300	at Bal. (12/9/07)	Joseph Addai (19 yds.)
400	vs. Pit. (9/9/12)	Demaryius Thomas (71 yds.)
500	vs. Ari. (10/5/14)	Julius Thomas (7 yds.)
509*	vs. S.F. (10/19/14)	Demaryius Thomas (8 yds.)
*NFL recor	rd `	, ,

FASTEST TO 508 CAREER PASSING TOUCHDOWNS

Player	GP	Att.
Manning	246	8,650
Favre	302	10 164

NFL CAREER PASSING TOUCHDOWN RECORDS SET (Since 1943)

	Record				Final	Career	
<u>Player</u>	TD	Year	GP	TD/G	TD	GP	TD/G
Peyton Manning	509	2014	246	2.07	530	256	2.07
Brett Favre	421	2007	237	1.78	508	302	1.68
Dan Marino	343	1995	182	1.88	420	242	1.74
Fran Tarkenton	291	1975	205	1.42	342	246	1.39
Johnny Unitas	213	1966	125	1.70	290	211	1.37
Y.A. Tittle	197	1963	166	1.19	212	178	1.19
Bobby Layne	188	1962	148	1.27	196	175	1.12
Sammy Baugh	67	1943	44	1.52	187	165	1.13

MANNING'S TOUCHDOWN RANKS

Below is a look at where Broncos quarterback Peyton Manning ranks among players in terms of single-game touchdown passes:

PEYTON MANNING'S CAREER TD PASS RANKINGS

Games with	No.	Rk.	
1+ touchdowns	228	2	
2+ touchdowns	162	1	
3+ touchdowns	92	1	
4+ touchdowns	35	1	
5+ touchdowns	9	1t	
6+ touchdowns	3	1	
7+ touchdowns	1	1t	

MANNING'S TOUCHDOWN STREAKS

Broncos quarterback Peyton Manning's streak of 51 games with at least one touchdown pass—the third-longest streak all-time—came to an end in Denver's Week 14 win against Buffalo.

Manning's NFL-record streak of 15 consecutive games with at least two touchdown passes was snapped in Week 11 against St. Louis.

MOST CONSECUTIVE GAMES WITH A TD PASS, NFL HISTORY

Player	No.	<u>Years</u>
1. Drew Brees	54	2009-12
2. Tom Brady	52	2010-13
3. Peyton Manning	51	2010-14
4. Johnny Unitas	47	1956-60
5. Tony Romo	38	2012-14

MOST CONSECUTIVE GAMES WITH A TD PASS, BRONCOS HISTORY

Player	No.	Years
1. Peyton Manning	43	2012-14
Brian Griese	23	2001-02
Kyle Orton	17	2009-10
4. John Elway	15	1995-96
John Elway	13	1985-86

MOST CONSECUTIVE GAMES WITH MULTIPLE TOUCHDOWN PASSES, NFL HISTORY

Player	No.	Year(s)
1. Peyton Manning	15	2013-14
2. Aaron Rodgers	13	2011
Tom Brady	13	2010-11
Peyton Manning	13	2004
Don Meredith	13	1965-66

MANNING FASTEST TO 100 TDs WITH A TEAM

Broncos quarterback Peyton Manning threw his 100th touchdown as a Bronco in his 35th game with the club to become the fastest player in NFL history to reach 100 touchdown passes with a team.

FEWEST GAMES TO RECORD 100 TD PASSES WITH A TEAM, NFL HISTORY

Player Player	No.
1. Peyton Manning, Den.	35
2. Dan Marino, Mia.	44
3. Daryle Lamonica, LAA	46
4. Kurt Warner, Stl.	50
George Blanda, Hou.	50



MANNING'S SINGLE-GAME TD MARK

Broncos quarterback Peyton Manning threw for an NFL record-tying seven touchdowns against Baltimore in Week 1 of the 2013 season.

His seven touchdown passes were the most in a single game since Joe Kapp accomplished the feat a year before the 1970 NFL-AFL merger.

MOST PASSING TOUCHDOWNS, SINGLE GAME, NFL HISTORY				
Player Player	Opponent (Date)	No.		
1. Peyton Manning, Den.	vs. Bal. (9/5/13)	7		
Nick Foles, Phi.	at Oak. (11/3/13)	7		
Joe Kapp, Min.	vs. Bal. (9/28/69)	7		
Y.A. Tittle, NYG	vs. Was. (10/28/62)	7		
George Blanda, Hou.	vs. NYT (11/19/61)	7		
Adrian Burk, Phi.	vs. Was. (10/17/54)	7		
Sid Luckman, Chi.	vs. NYG (11/14/43)	7		

MANNING'S REGULAR-SEASON STATISTICAL RANKINGS

Below is a look at where Broncos quarterback Peyton Manning ranks alltime in major regular-season statistical passing categories.

PEYTON MANNING'S REGULAR SEASON STATISTICAL PASSING RANKS **Career Statistic** Active Rk. All-Time Rk. No. Wins (QBs) 179 2 Attempts 9,049 2 Completions 5.927 2 Passing Yards 69.691 Passing TDs 1 530 Passer Rtg. (min. 1,500 att.) 97.5 3 3 300-yard Passing Games 91 1 1 Games with 3+ Passing TDs 92 1 1 Games with 100+ Passer Rtg. 111 1 3,000-yard passing seasons 2 15

5+ Passing TDs 15 1 Most Passing Attempts, NFL History

14

4,000-yard passing seasons

Seasons with 25+ Passing TDs

	Player	No.
1.	Brett Favre	10,169
2.	Peyton Manning	9,049
3.	Dan Marino	8,358
4.	Drew Brees	7,458
5.	John Elway	7.250

MOST PASSING COMPLETIONS, NFL HISTORY

Player	No.
1. Brett Favre	6,300
2. Peyton Manning	5,927
3. Dan Marino	4,967
4. Drew Brees	4,937
5. Tom Brady	4,551

MOST PASSING YARDS, NFL HISTORY

Player	No.
1. Brett Favre	71,838
2. Peyton Manning	69,691
3. Dan Marino	61,361
4. Drew Brees	56,033
5. Tom Brady	53.258

MOST PASSING TOUCHDOWNS, NFL HISTORY

Player	No.
1. Peyton Manning	530
2. Brett Favre	508
3. Dan Marino	420
4. Drew Brees	396
5. Tom Brady	392

MANNING'S 2012-14 STATISTICAL RANKINGS

Below is a look at where Broncos quarterback Peyton Manning ranks among NFL quarterbacks since he signed with the Broncos prior to the 2012 season:

PEYTON MANNING'S STATISTICAL PASSING RANKS, 2012-14

Statistic	No.	Rk.
Wins	38	1
Attempts	1,839	5
Completions	1,245	3
Passing Yards	14,863	2
Passing TDs	131	1
Completion Pct.	67.7	1
Passer Rtg.	107.8	2
300-yard Passing Games	28	2
Games with 3+ Passing TDs	28	1
Games with 100+ Passer Rtg.	29	1

MANNING CLIMBS DENVER RECORD BOOKS

In just three seasons, Broncos quarterback Peyton Manning already ranks second in franchise history in touchdown passes and passing yards.

MOST TOUCHDOWN PASSES, BRONCOS HISTORY

Player	<u>No.</u>
1. John Elway	300
2. Peyton Manning	131
3. Craig Morton	74
4. Jake Plummer	71
Brian Griese	71

MOST PASSING YARDS, BRONCOS HISTORY

Player	No.
1. John Elway	51,475
2. Peyton Manning	14,863
3. Craig Morton	11,895
4. Brian Griese	11,763
5. Jake Plummer	11,631

MANNING'S RECORD-BREAKING 2013 SEASON

Broncos quarterback Peyton Manning broke multiple NFL passing records in 2013, most notably the single-season marks for touchdowns (55) and yards (5,477).

PEYTON MANNING'S SINGLE-SEASON STATISTICAL RECORDS, 2013

Statistic	No.	Old Record
Passing Yards	5,477	5,476 (Drew Brees, 2011)
Passing TDs	55	51 (Tom Brady, 2007)
Passing First Downs	289	278 (Drew Brees, 2011)

MOST PASSING TOUCHDOWNS, SINGLE SEASON, NFL HISTORY

Player	Year	No.
1. Peyton Manning, Den.	2013	55
2. Tom Brady, N.E.	2007	50
3. Peyton Manning, Ind.	2004	49
4. Dan Marino, Mia.	1984	48
5. Drew Brees, N.O.	2011	46

MOST PASSING YARDS, SINGLE SEASON, NFL HISTORY

<u> Player</u>	Year	No.
1. Peyton Manning, Den.	2013	5,477
2. Drew Brees, N.O.	2011	5,476
3. Tom Brady, N.E.	2011	5,235
4. Drew Brees, N.O.	2012	5,177
5. Dan Marino, Mia.	1984	5,084

1

MANNING NO STRANGER TO POSTSEASON

Peyton Manning has led his teams to 14 postseason berths in his career to represent the most by a quarterback in NFL history.

MOST SEASONS LEADING A TEAM TO THE PLAYOFFS, QUARTERBACKS, NFL HISTORY

Player	No.
1. Peyton Manning	14
2. Tom Brady	12
Brett Favre	12
4. Joe Montana	11
5. Dan Marino	10

MANNING'S POSTSEASON STATISTICAL RANKINGS

Below is a look at where Broncos quarterback Peyton Manning ranks alltime in major postseason statistical passing categories.

PEYTON MANNING'S POSTSEASON STATISTICAL PASSING RANKS

Career Statistic	No.	Active Rk.	All-Time Rk.
Postseason Berths (QBs)	14	1	1
Wins (QBs)	11	2	8t
Attempts	935	2	2
Completions	598	2	2
Passing Yards	6,800	1	1
Passing TDs	38	2	4
Passer Rtg. (min. 100 att.)	88.5	8	13
300-yard Passing Games	9	1	1
Games with 3+ Passing TDs	5	1	2t
Games with 100+ Passer Rtg.	6	2t	7t

MOST POSTSEASON PASSING ATTEMPTS, NFL HISTORY

Player Player	No.
1. Tom Brady	1,000
2. Peyton Manning	935
3. Brett Favre	791
4. Joe Montana	734
5. Dan Marino	687

MOST POSTSEASON PASSING COMPLETIONS, NFL HISTORY

Player	No.
1. Tom Brady	623
2. Peyton Manning	598
3. Brett Favre	481
4. Joe Montana	460
5. Dan Marino	385

MOST POSTSEASON PASSING YARDS, NFL HISTORY

Player	No.
1. Peyton Manning	6,800
2. Tom Brady	6,791
3. Brett Favre	5,855
4. Joe Montana	5,772
5. John Elway	4,964

MOST POSTSEASON PASSING TOUCHDOWNS, NFL HISTORY

Player Player	No.
1. Tom Brady	46
2. Joe Montana	45
2. Brett Favre	44
4. Peyton Manning	38
5. Dan Marino	32

MANNING'S ACCURACY ON DISPLAY

Broncos quarterback Peyton Manning owns an NFL-record 88 career regular-season games completing at least 70 percent of his passes.

MOST GAMES COMPLETING 70 PERCENT OF PASSES, NFL HISTORY

Player	No.
1. Peyton Manning*	88
2. Drew Brees*	72
3. Brett Favre	59
4. Philip Rivers*	51
5. Steve Young	50
*active	

MANNING'S 300-YARD PASSING GAMES

Peyton Manning owns the most 300-yard passing games (91) in NFL history during the regular season after passing Hall of Fame quarterback Dan Marino with his 330-yard effort against Houston in Week 3 of 2012.

Including his eight 300-yard passing games in the postseason, Manning also owns the most overall 300-yard games (99) in NFL history.

MOST 300-YARD PASSING GAMES, REGULAR SEASON NFL HISTORY

	Player	No.
1.	Peyton Manning*	91
2.	Drew Brees*	86
3.	Tom Brady*	64
4.	Dan Marino	63
5.	Brett Favre	62
	*active	

MANNING'S PLAYER OF THE WEEK/MONTH HONORS

Broncos quarterback Peyton Manning owns the most conference Player of the Week honors (27) since the award was initiated by the NFL in 1984.

He also owns the most AFC Offensive Player of the Month honors (8) since the award's inception in 1986.

MOST CONFERENCE PLAYER OF THE WEEK AWARDS, NFL HISTORY

Player	No.
1. Peyton Manning*	27
2. Tom Brady*	24
3. Dan Marino	18
4. Drew Brees*	16
Brett Favre	16
6. John Elway	15
*active	

MOST CONFERENCE PLAYER OF THE MONTH AWARDS. NFL HISTORY

	Player	No.
1.	Peyton Manning*	8
2.	Tom Brady*	7
	Aaron Rodgers*	6
	Brett Favre	6
	Bruce Smith	6
	Steve Young	6
	Barry Sanders *active	6



MANNING'S GAME-WINNING DRIVES

Broncos quarterback Peyton Manning owns the most game-winning drives in the fourth quarter or overtime (51) since the 1970 NFL merger, according to Elias Sports Bureau.

Included in his career total are seven game-winning drives during the 1999 and 2009 seasons that are tied for the NFL single-season record.

MOST CAREER GAME-WINNING DRIVES IN FOURTH QUARTER OR OVERTIME. SINCE 1970 NFL MERGER

Player ^	No.
1. Peyton Manning, Den./Ind.	51
2. Dan Marino, Mia.	47
3. Brett Favre, Min./NYJ/G.B./Atl.	43
4. John Elway, Den.	40
5 Warren Moon K C /Sea /Min /Hou	35

MANNING GREAT AT 38

Broncos quarterback Peyton Manning's 94 touchdown passes from 2013-14 were the most in pro football history in a two-year span and more than double the output by any other player in Years 16 & 17 of their careers

The 38-year-old Manning also own the top three single-season passing touchdown totals by a player 35 years or older.

MOST PASSING TDs IN A TWO-YEAR SPAN, PRO FOOTBALL HISTORY

Player	Year	No.
1. Peyton Manning	94	2013-14
2. Peyton Manning	92	2012-13
3. Drew Brees	89	2011-12
4. Aaron Rodgers	84	2011-12
5. Drew Brees	82	2012-13

MOST PASSING TDs IN 16th & 17th SEASONS COMBINED

Player	No.
1. Peyton Manning	94
2. Brett Favre	46
Y.A. Tittle	46
4. George Blanda	37
5. Dan Marino	35

MOST PASSING TDs IN A SEASON BY A QB 35 YEARS OR OLDER

<u>Player</u>	TD	Age	<u>Year</u>
1. Peyton Manning	55	37	2013
2. Peyton Manning	39	38	2014
3. Peyton Manning	37	36	2012
4. Y.A. Tittle	36	37	1963
Steve Young	36	37	1998

DEMARYIUS THOMAS MAKES THIRD PRO BOWL

Broncos wide receiver Demaryius Thomas was named to his third consecutive Pro Bowl in 2014 to tie Ring of Famer Rod Smith for the most Pro Bowl selections by a receiver in team history.

MOST PRO BOWL SELECTIONS BY A WIDE RECEIVER, BRONCOS HISTORY

Player Player	No.
1. Demaryius Thomas	3
Rod Smith	3
3. Brandon Marshall	2
4 Several players	1

DEMARYIUS THOMAS SETS TEAM RECEIVING MARK

Broncos wide receiver Demaryius Thomas set a franchise single-season record with 1,619 receiving yards in 2014 and ranked second in team annals with 111 catches on the year.

MOST RECEIVING YARDS, SINGLE SEASON, BRONCOS HISTORY

Player	Year	Yds.
1. Demaryius Thomas	2014	1,619
2. Rod Smith	2000	1,602
3. Brandon Lloyd	2010	1,448
4. Demaryius Thomas	2012	1,434
5. Demarvius Thomas	2013	1,430

MOST RECEPTIONS. SINGLE SEASON. BRONCOS HISTORY

Player Player	Year	Rec.
1. Rod Smith	2000	113
2. Demaryius Thomas	2014	111
3. Brandon Marshall	2008	104
4. Brandon Marshall	2007	102
5. Emmanuel Sanders	2014	101
Brandon Marshall	2009	101
Ed McCaffrey	2000	101

DEMARYIUS THOMAS IN ELITE COMPANY

Broncos wide receiver Demaryius Thomas posted 111 receptions for 1,619 yards with 11 touchdowns in 2014 to join Marvin Harrison (4) and Jerry Rice (3) as the only players in league history with three consecutive seasons totaling at least 1,400 yards receiving and 10 receiving scores.

MOST CONSECUTIVE SEASONS WITH 1,400 RECEIVING YARDS AND 10 RECEIVING TDs, NFL HISTORY

	Player	No.	Year(s)
1.	Marvin Harrison, Ind.	4	1999-2002
2.	Demaryius Thomas, Den.	3	2012-14
	Jerry Rice, S.F.	3	1993-95

DEMARYIUS THOMAS' 100-YARD GAME STREAK

Broncos wide receiver Demaryius Thomas posted at least 100 receiving yards in Games 4-10 to tie for the second-longest streak in league history.

He became just the fifth player in pro football history to post a seven-game streak of at least 100 receiving yards (one of three players to accomplish that feat since the 1970 NFL merger).

MOST CONSECUTIVE 100-YARD RECEIVING GAMES, NFL HISTORY

	Player	No.	Year(s)
1.	Calvin Johnson, Det.	8	2012
2.	Demaryius Thomas, Den.	7	2014
	Michael Irvin, Dal.	7	1995
	Bill Groman, Hou.	7	1961
	Charley Hennigan, Hou.	7	1961

MOST CONSECUTIVE 100-YARD RECEIVING GAMES, BRONCOS HISTORY

	Player	No.	Year(s)
1.	Demaryius Thomas	7	2014
2.	Emmanuel Sanders	3	2014
	Demaryius Thomas	3	2012-13
	Brandon Lloyd	3	2010
	Brandon Marshall	3	2007-08
	Rod Smith	3	2000
	Anthony Miller	3	1994
	Mark Jackson	3	1988
	Lionel Taylor	3	1961

DEMARYIUS THOMAS' 100-YARD GAMES

Broncos wide receiver Demaryius Thomas has produced 28 career 100-yard receiving game (including playoffs) to rank second in Broncos history and second in the NFL since 2011 when he recorded his first 100-yard output.

His 10 individual 100-yard receiving games in 2014 represent the most in a single season in Broncos history and make him one of just seven players in pro football history with at least 10 100-yard games in a single year.

MOST 100-YARD RECEIVING GAMES, BRONCOS HISTORY (incl. playoffs)

Player Player	No.
1. Rod Smith	31
2. Demaryius Thomas	28
3. Lionel Taylor	24
4. Ed McCaffrey	18
Shannon Sharpe	18

MOST 100-YARD RECEIVING GAMES, NFL, 2011-PRES. (incl. playoffs)

<u>Player</u>	No.
1. Calvin Johnson, Det.	32
2. Demaryius Thomas, Den.	28
3. A.J. Green, Cin.	20
Julio Jones, Atl.	20
Brandon Marshall, Mia./Chi.	20

MOST 100-YARD RECEIVING GAMES, SINGLE SEASON, BRONCOS HISTORY

Player	Year	No.
1. Demaryius Thomas	2014	10
2. Rod Smith	2000	8
3. Emmanuel Sanders	2014	7
Demaryius Thomas	2012	7
Lionel Taylor	1960	7

MOST 100-YARD RECEIVING GAMES, SINGLE SEASON, PRO FOOTBALL HISTORY

Player Player	Year	No.
1. Michael Irvin, Dal.	1995	11
Calvin Johnson, Det.	2012	11
3. Demaryius Thomas, Den.	2014	10
Marvin Harrison, Ind.	2002	10
Charley Hennigan, Hou.	1961	10
Torry Holt, Stl.	2003	10
Herman Moore, Det.	1995	10

DEMARYIUS THOMAS' 1,000-YARD SEASONS

Broncos wide receiver Demaryius Thomas is one of just four players in franchise history to post 1,000 receiving yards in at least three consecutive seasons.

MOST CONSECUTIVE SEASONS WITH 1,000 RECEIVING YARDS, BRONCOS HISTORY

Player	No.	Year(s)
1. Rod Smith	6	1997-2002
2. Demaryius Thomas	3*	2012-14
Brandon Marshall	3	2007-09
Ed McCaffrey	3	1998-2000
*active streak		

D. THOMAS SETS BRONCOS SINGLE-GAME MARK

Wide receiver Demaryius Thomas set a Broncos record with 226 receiving yards and two touchdowns on eight catches (28.3 avg.) in Denver's Week 5 win against the Arizona Cardinals.

MOST RECEIVING YARDS. SINGLE GAME BRONCOS HISTORY

Player	Opponent (Date)	Rec.	Yds.	Avg.	TD
1. Demaryius Thomas	vs. Ari. (10/5/14)	8	226	28.3	2
2. Shannon Sharpe	at K.C. (10/20/02)	12	214	17.8	2
3. Jabar Gaffney	vs. K.C. (1/3/10)	14	213	15.2	0
4. Rod Smith	vs. Atl. (10/31/04)	9	208	23.1	1
5. Brandon Marshall	at Ind. (12/13/09)	21	200	9.5	2

D. THOMAS/SANDERS AMONG NFL RECEIVING LEADERS

Broncos wide receivers Demaryius Thomas and Emmanuel Sanders each finished the 2014 season ranked in the top five in both receptions and receiving yards to represent the top receiving tandem in the NFL.

The 2014 season marked the ninth time a Broncos tandem has each topped 1,000 yards in a season and the second time two Broncos have reach 100 catches in the same year.

MOST RECEPTIONS, NFL, 2014

Player	No.
1. Antonio Brown, Pit.	129
2. Demaryius Thomas, Den.	111
3. Julio Jones, Atl.	104
4. Matt Forte, Chi.	102
5. Emmanuel Sanders, Den.	101

MOST RECEIVING YARDS, NFL, 2014

Player	No.
1. Antonio Brown, Pit.	1,698
2. Demaryius Thomas, Den.	1,619
3. Julio Jones, Atl.	1,593
4. Jordy Nelson, G.B.	1,519
5 Emmanuel Sanders Den	1 404

MOST COMBINED RECEPTIONS BY AN OFFENSIVE TANDEM, NFL, 2014

	Team	Tandem	Rec.
1.	Denver	D. Thomas (111) / E. Sanders (101)	212
	Pittsburgh	A. Brown (129) / L. Bell (83)	212
3.	Chicago	M. Forte (102) / M. Bennett (90)	192
4.	Green Bay	J. Nelson`(98) / R. Cobb (91)	189
5.	Atlanta	J. Jones (104) / R. White (80)	184

MOST COMBINED RECEIVING YDS. BY AN OFFENSIVE TANDEM, NFL, 2014

	leam	landem	<u>Yds.</u>
1.	Denver	D. Thomas (1,619) / E. Sanders (1,404)	3,023
2.	Green Bay	J. Nelson (1,519) / R. Cobb (1,287)	2,806
3.	Pittsburgh	A. Brown (1,698) / L. Bell (854)	2,552
4.	Atlanta	J. Jones (1,593) / R. White (921)	2,514
5.	Detroit	G. Tate (1.331) / C. Johnson (1.077)	2.408

1,000-YARD RECEIVING TANDEMS, BRONCOS HISTORY

Year	Tandem (Yds.)
1994	Anthony Miller (1,107) / Shannon Sharpe (1,010)
1997	Rod Smith (1,180) / Shannon Sharpe (1,107)
1998	Rod Smith (1,222) / Ed McCaffrey (1,053)
1999	Rod Smith (1,020) / Ed McCaffrey (1,018)
2000	Rod Smith (1,602) / Ed McCaffrey (1,317)
2004	Rod Smith (1,144) / Ashley Lelie (1,084)
2012	Demaryius Thomas (1,434) / Eric Decker (1,064)
2013	Demaryius Thomas (1,430) / Eric Decker (1,288)
2014	Demaryius Thomas (1,619) / Emmanuel Sanders (1,404)

100-CATCH RECEIVING TANDEMS, BRONCOS HISTORY

<u>Year</u>	Tandem (Rec
2000	Rod Smith (113) / Ed McCaffrey (101
2014	Demaryius Thomas (111) / Emmanuel Sanders (101



SANDERS A NICE OFFSEASON PICK UP

Broncos wide receiver Emmanuel Sanders, who was signed by the Broncos as an unrestricted free agent in the offseason, ranked fourth and fifth, respectively, in league history in receiving yards (1,404) and receptions (101) by a player with a new team.

MOST RECEIVING YARDS BY A PLAYER WITH A NEW TEAM

Player	Year	No.
1. Brandon Marshall, Chi.	2012	1,508
2. Randy Moss, N.E.	2007	1,493
3. Santana Moss, Was.	2005	1,483
4. Emmanuel Sanders, Den.	2014	1,404
5. Henry Ellard, Was.	1994	1.397

MOST RECEPTIONS BY A PLAYER WITH A NEW TEAM

Player	Year	No.
1. Brandon Marshall, Chi.	2012	118
2. Wes Welker, N.E.	2007	112
3. Terance Mathis, Atl.	1994	111
4. Eric Metcalf, Atl.	1995	104
5. Emmanuel Sanders, Den.	2014	101

SANDERS RACKS UP THE BIG PLAYS

Broncos wide receiver Emmanuel Sanders, who established career highs in receptions (101), receiving yards (1,404) and touchdowns (9) in 2014, ranked second in the NFL with 16 catches of 25-plus yards.

Included in that total was three scoring catches covering 30+ yards.

MOST 25+YARD RECEPTIONS, NFL, 2014

Player Player	No.
1. T.Y. Hilton, Ind.	17
2. Emmanuel Sanders, Den.	16
3. Demaryius Thomas, Den.	15
DeSean Jackson, Was.	15
5. Antonio Brown, Pit.	14

WELKER TOPS AMONG UNDRAFTED RECEIVERS

Broncos wide receiver Wes Welker, who entered the NFL with San Diego as a college free agent in 2004, owns 890 career receptions to represent the most by an undrafted player in league history.

He passed Broncos Ring of Fame wide receiver Rod Smith (849 rec.) in that category during Denver's Week 5 win against Arizona.

MOST RECEPTIONS BY AN UNDRAFTED PLAYER, NFL HISTORY

Player	Years	Rec.	Yds.	Avg.	TD
1. Wes Welker, S.D./Mia./N.E./Den.	2004-Pres.	890	9,822	11.0	50
2. Rod Smith, Den.	1996-2006	849	11,389	13.4	68
3. Antonio Gates, S.D.	2003-Pres.	788	10,014	12.7	99
4. Gary Clark, Was./Ari./Mia.	1985-95	699	10,856	15.5	65
5. Wayne Chrebet, NYJ	1995-2005	580	7,365	12.7	41

WELKER TIED FOR FOURTH IN PLAYOFF CATCHES

Broncos wide receiver Wes Welker is tied for third in NFL postseason history with 88 receptions in his career.

MOST RECEPTIONS, NFL POSTSEASON HISTORY

Player	No.
1. Jerry Rice	151
2. Reggie Wayne	93
3. Wes Welker	88
Hines Ward	88
Michael Irvin	87

WELKER HITS THE CENTURY MARK

Wide receiver Wes Welker owns two of the Top 4 single-season receiving totals in NFL history in addition to being one of two players in league annals to top the 100-catch mark five times.

MOST SEASONS WITH 100+ RECEPTIONS, NFL HISTORY

	Player	No.	Years
1.	Wes Welker, S.D./Mia./N.E.	5	2007-09, '11-12
	Andre Johnson, Hou.	5	2006, '08-09, '12-13
3.	Marvin Harrison, Ind.	4	1999-2002
	Brandon Marshall, Den./Mia./Chi.	4	2007-09, '12
	Jerry Rice, S.F./Oak./Sea.	4	1990, '94-96
	Reggie Wayne, Ind.	4	2007, '09-10, '12
7.	Herman Moore, Det./NYG	3	1995-97

MOST RECEPTIONS, SINGLE SEASON, NFL HISTORY

Player Player	Year	Rec.	Yds.	TD
1. Marvin Harrison, Ind.	2002	143	1,722	11
Antonio Brown, Pit.	2014	129	1,698	13
4. Wes Welker, N.E.	2009	123	1,348	4
Herman Moore, Det.	1995	123	1,686	14
5. Wes Welker, N.E.	2011	122	1,569	9
Calvin Johnson, Det.	2012	122	1,964	5
Jerry Rice, S.F.	1995	122	1,848	15
Cris Carter, Min.	1995	122	1,371	17
Cris Carter, Min.	1994	122	1,256	7

JULIUS THOMAS: A RED ZONE TARGET

Julius Thomas, whose 12 receiving scores in 2014 tied for the fourth most in the NFL, is the first tight end in NFL history to total at least a dozen touchdown receptions in back-to-back seasons.

MOST SEASONS WITH 12+ RECEIVING TDs, TIGHT ENDS, NFL HISTORY

	Player	No.	Year(s)
1.	Julius Thomas	2	2013-14
	Vernon Davis, S.F.	2	2009, '13
	Antonio Gates, S.D.	2	2004, '14
	Rob Gronkowski, N.E.	2	2011, '14
3.	Jimmy Graham, N.O.	1	2013
	Wesley Walls, Car.	1	1999
	Todd Christensen, LAA	1	1983
	Jerry Smith, Was.	1	1967
	Mike Ditka, Chi.	1	1961

MOST RECEIVING TOUCHDOWNS BY A TIGHT END, SINGLE SEASON, BRONCOS HISTORY

	Player	Year	No.
1.	Julius Thomas	2014	12
	Julius Thomas	2013	12
3.	Shannon Sharpe	1998	10
	Shannon Sharpe	1996	10
5.	Shannon Sharpe	1993	9



JULIUS THOMAS A TWO-TIME PRO BOWLER

Broncos tight end Julius Thomas, who has made consecutive Pro Bowls, owns three career games with at least 100 receiving yards and two touchdowns, representing one third of the total such performances by a Broncos tight end.

Thomas also owns three of the top four receiving yardage outputs by a Broncos tight end since 2000.

100-YARD, TWO-TOUCHDOWN GAMES BY A TIGHT END, BRONCOS HISTORY

<u>Player</u>	Opponent (Date)	Rec.	Yds.	Avg.	TD
Riley Odoms	vs. K.C. (12/10/78)	7	165	23.6	2
Bob Micho	at K.C. (10/18/87)*	9	105	11.7	2
Shannon Sharpe	at LAA (1/2/94)	6	115	19.2	2
Shannon Sharpe	vs. S.D. (10/6/96)	13	153	11.8	3
Shannon Sharpe	at K.C. (10/20/02)	12	214	17.8	2
Shannon Sharpe	vs. S.D. (11/16/03)	7	101	14.4	3
Julius Thomas	vs. Bal. (9/5/13)	5	110	22.0	2
Julius Thomas	at Dal. (10/6/13)	9	122	13.6	2
Julius Thomas	vs. Ind. (9/7/14)	7	104	14.9	3
*Replacement Game					

MOST RECEIVING YARDS BY A BRONCOS TIGHT END, SINCE 2000

Player Player	Opponent (Date)	Rec.	Yds.	Avg.	TD
1. Shannon Sharpe	at K.C. (10/20/02)	12	214*	17.8	2
2. Julius Thomas	at Dal. (10/6/13)	9	122	13.6	2
3. Julius Thomas	vs. Bal. (9/5/13)	5	110	22.0	2
4. Julius Thomas	vs. Ind. (9/7/14)	7	104	14.9	3
5. Tony Scheffler	at S.D. (10/19/09)	6	101	16.8	1
Shannon Sharpe	vs. S.D. (11/16/03)	7	101	14.4	3
*Broncos record					

ANDERSON'S BIG DECEMBER

Broncos running back C.J. Anderson led the NFL with seven rushing touchdowns in December to tie for the third-most rushing scores by an undrafted player in a single month in NFL history.

MOST RUSHING TOUCHDOWNS IN DECEMBER, NFL, 2014

<u>Player</u>	<u>No.</u>
1. C.J. Anderson, Den.	7
2. Le'Veon Bell, Pit.	5
DeMarco Murray, Dal.	5
4. Marshawn Lynch, Sea.	4
Seven players	3

MOST RUSHING TDs BY AN UNDRAFTED PLAYER IN A SINGLE MONTH

	Player	Month (Year)	No.
1.	Priest Holmes, K.C.	Dec. (2003)	10
2.	Priest Holmes, K.C.	Oct. (2004)	9
3.	C.J. Anderson, Den.	Dec. (2014)	7
	Priest Holmes, K.C.	Sept. (2003)	7
	Priest Holmes, K.C.	Sept. (2002)	7
6.	Arian Foster, Hou.	Oct. (2014)	6
	Arian Foster, Hou.	Nov. (2010)	6
	Priest Holmes, K.C.	Oct. (2002)	6

ANDERSON: UNDRAFTED TO STARTER

Broncos running back C.J. Anderson's 10 total touchdowns in 2014 were the most by an undrafted running back in Broncos history.

MOST TOUCHDOWNS BY A BRONCOS UNDRAFTED RUNNING BACK

	Player	Year	No.
1.	C.J. Anderson	2014	10
2.	Mike Bell	2006	8
3.	Larry Canada	1981	4
	Reggie Rivers	1992	4
5.	Larry Canada	1978	3
	Derrick Clark	1994	3
	Cecil Sapp	2007	3

ANDERSON CARRIES THE LOAD IN NOVEMBER

Despite only starting 3-of-5 games in Weeks 9-13, Broncos running back C.J. Anderson led all NFL players with 709 total yards in five games during the month of November.

That total represents the third-most yards from scrimmage in franchise history during a single month.

In Weeks 11 & 12, Anderson rushed for 167 and 168 yards, respectively, to represent the top two rushing performances by an undrafted player in team history. He also became the first Bronco since Reuben Droughns in 2004 to rush for at least 150 yards in consecutive games.

MOST YARDS FROM SCRIMMAGE IN NOVEMBER, NFL, 2014

	Player	Rush	Rec.	Total
1.	C.J. Anderson, Den.	472	237	709
2.	Marshawn Lynch, Sea.	474	150	624
3.	Odell Beckham Jr., NYG	13	593	606
4.	Le'Veon Bell, Pit.	355	248	603
5.	Jamaal Charles, K.C.	450	115	565

MOST YARDS FROM SCRIMMAGE IN A SINGLE MONTH, BRONCOS HISTORY

	Player	Month/Year	Rush	Rec.	Total
1.	Clinton Portis	Dec./2002	672	154	826
2.	Otis Armstrong	Nov./1974	543	192	735
3.	C.J. Anderson	Nov./2014	472	237	709
4.	Terrell Davis	Nov./1997	579	124	703
5.	Reuben Droughns	Oct./2004	548	117	665

MOST RUSHING YARDS BY AN UNDRAFTED PLAYER, SINGLE GAME, BRONCOS HISTORY

	Player	Opponent (Date)	Att.	Yds.	Avg.	<u>TD</u>
1	. C.J. Anderson	at K.C. (11/30/14)	32	168	5.3	0
2	. C.J. Anderson	vs. Mia. (11/23/14)	27	167	6.2	1
3	S. Selvin Young	vs. K.C. (12/9/07)	17	156	9.2	0
4	. Mike Bell	vs. Ind. (10/29/06)	15	136	9.1	2
5	. Selvin Young	at K.C. (11/11/07)	20	109	5.5	1

OFFENSIVE / DEFENSIVE NOTES

ANDERSON'S THREE-TOUCHDOWN GAMES

Broncos running back C.J. Anderson totaled two games with three rushing touchdowns in 2014.

He joins Terrell Davis (3 - 1998) as the only players in team annals with multiple games in a season posting at least three rushing scores.

MOST RUSHING TOUCHDOWNS, SINGLE GAME, BRONCOS HISTORY

	Player	Opp. (Date)	No.
1.	Clinton Portis	vs. K.C. (12/7/03)	5
2.	Mike Anderson	at N.O. (12/3/00)	4
3.	C.J. Anderson	vs. Oak. (12/28/14)	3
	C.J. Anderson	vs. Buf. (12/7/14)	3
	Knowshon Moreno	vs. Jac. (10/13/13)	3
	Tatum Bell	at S.D. (12/31/05)	3
	Mike Anderson	vs. NYJ (11/20/05)	3
	Clinton Portis	vs. K.C. (12/15/02)	3
	Terrell Davis	vs. K.C. (12/6/98)	3
	Terrell Davis	vs. Jac. (10/25/98)	3
	Terrell Davis	vs. Dal. (9/13/98)	3
	Terrell Davis	vs. Oak. (11/24/97)	3
	Gaston Green	vs. S.D. (9/22/91)	3
	Otis Armostrong	vs. Hou. (12/8/74)	3
	Jon Keyworth	vs. K.C. (11/18/74)	3
	Floyd Little	vs. Cin. (9/16/73)	3

MOST GAMES BY A BRONCO WITH AT LEAST THREE RUSHING TDS

	Player	No.
1.	Terrell Davis	4
2.	C.J. Anderson	2
	Mike Anderson	2
	Clinton Portis	2
5.	Six players	1

ANDERSON BREAKS OUT vs. RAIDERS

Broncos running back C.J. Anderson rushed for 90 yards on 13 carries (6.9 avg.) against the Raiders in Week 10 in addition to catching four passes for 73 yards, including a 51-yard touchdown reception.

He became just the fifth running back in team history to post at least 70 yards rushing and 70 yards receiving in a single game.

BRONCOS RUNNING BACKS WITH AT LEAST 70 YDS. RUSHING & 70 YDS. RECEIVING IN A SINGLE GAME

<u>Player</u>	Opp. (Date)	Rush Yds.	Rec. Yds.
Floyd Little	vs. Buf. (11/24/68)	71	165
Floyd Little	vs. S.D. (11/11/73)	109	76
Otis Armstrong	vs. Pit. (9/22/74)	131	86
Terrell Davis	at Oak. (10/19/97)	85	70
Terrell Davis	vs. Jac. (10/25/98)	136	76
Clinton Portis	vs. K.C. (12/15/02)	130	75
Clinton Portis	at K.C. (10/5/03)	141	79
C.J. Anderson	at Oak. (11/9/14)	90	73

HILLMAN RUSHES FOR 100 YARDS IN FIRST NFL START

Broncos running back Ronnie Hillman totaled 100 rushing yards on 24 attempts (4.2 avg.) against the Jets in Week 6 to become just the fourth player in team history to rush for 100 yards in his first NFL start.

MOST RUSHING YARDS BY A BRONCO IN HIS FIRST NFL START

Player	Opponent (Date)	Att.	Yds.	Avg.	TD
1. Mike Anderson	vs. Atl. (9/10/00)	31	131	4.2	2
2. Clinton Portis	vs. S.D. (10/6/02)	20	102	5.1	0
Bobby Humphrey	vs. S.D. (10/8/89)	23	102	4.4	1
4. Ronnie Hillman	at NYJ (10/12/14)	24	100	4.2	0

CLADY MAKES FOURTH PRO BOWL

Broncos tackle Ryan Clady was named to his fourth career Pro Bowl in 2014 to become just the third offensive lineman in team history to be selected to three or more Pro Bowls.

MOST PRO BOWL SELECTIONS BY A BRONCOS OFFENSIVE LINEMAN

	Player	Pos.	No.
1.	Tom Nalen	С	5
2.	Ryan Clady	T	4
3.	Gary Zimmerman	T	3
4.	Keith Bishop	G	2

BRONCOS DEFENSIVE NOTES

QUICKLY:

- * The Broncos signed unrestricted free agents and 2013 Pro Bowlers **CB Aqib Talib** and **S T.J. Ward** to fortify their secondary in 2014.
- * The Broncos ranked second in the league in run defense, allowing opponents to rush for just 79.8 yards per game.
- * **DE DeMarcus Ware**, an eight-time Pro Bowler who signed with the Broncos in March, owns 127 career sacks to rank 14th in NFL history (3rd among active players).
- * Ware and LB Von Miller each rank in the Top 6 in NFL history (since 1982) in sacks per game among players who have appeared in 40 or more contests.
- *-Talib is tied for the second-most interceptions (27) by a cornerback in the NFL since he entered the NFL in 2008 and his six interceptions returned for a touchdown are tied for the most in the league since he became a regular starter in 2009.
- * CB Chris Harris Jr. is one of just five NFL players to record three or more interceptions in each of the last three seasons.
- * Ward leads NFL DBs with 15 tackles for a loss from 2013-14—a total that includes 3.5 quarterback sacks and 11.5 run stuffs.

DEFENSE MAKES A COMEBACK

Four current Broncos defensive starters ended the 2013 season on injured reserve after missing a combined 29 games during Denver's Super Bowl run.

All four Broncos—cornerback Chris Harris Jr., linebacker Von Miller, safety Rahim Moore and defensive end Derek Wolfe—returned to start all 16 regular-season games for Denver in 2014.

Harris Jr. and Miller returned from late-season ACL injuries and were selected to the 2015 Pro Bowl.

BRONCOS DEFENDERS WHO ENDED 2013 SEASON ON INJURED RESERVE

<u>Player</u>	'13 Games Missed*	'14 Games Started
Chris Harris Jr.	2	16
Von Miller	10	16
Rahim Moore	9	16
Derek Wolfe	8	16
	*Including playoffs	

DEFENSIVE NOTES

DENVER DEFENSE FORCES THREE-AND-OUTS

Denver's defense forced an NFL-high 60 three-and-outs on 195 opponent possessions to rank first in the league with its 30.8 percentage.

HIGHEST PERCENTAGE OF OPPONENT DRIVES RESULTING IN THREE-AND-OUTS, NFL, 2014

Team	Series	3 & Outs	Pct.
1. Denver	195	60	30.8
2. N.Y. Jets	183	52	28.4
Indianapolis	199	55	27.6
Detroit	182	47	25.8
Carolina	179	44	24.6

DENVER STOUT AGAINST THE RUN

The Broncos allowed just 79.8 rushing yards per game in 2014—the lowest figure in team history for a single season and the second-best mark in the NFL this year.

The Broncos also allowed just 29 runs covering double-digits in yardage—the second-fewest in the league.

FEWEST RUSHING YARDS ALLOWED PER GAME, BRONCOS HISTORY

	Year	Yds./G
1.	2014	79.8
2.	1998	80.4
3.	1996	83.2
4.	2005	85.2
5	1993	88.6

FEWEST RUSHING YARDS ALLOWED PER GAME, NFL, 2014

	Team	Yds./G
1.	Detroit	69.3
2.	Denver	79.8
3.	Seattle	81.5
4.	Baltimore	88.3
5.	N.Y. Jets	93.1

FEWEST 10+YARD RUNS ALLOWED, NFL, 2014

	Team	No.
1.	Detroit	26
2.	Denver	29
3.	Baltimore	30
	Seattle	30
5.	N.Y. Jets	35

WARE EARNS EIGHTH PRO BOWL SELECTION

Broncos defensive end DeMarcus Ware was named to his eighth Pro Bowl in 2014 to tie for the most selections by an active NFL defensive player

MOST PRO BOWL SELECTIONS AMONG ACTIVE NFL DEFENSIVE PLAYERS

	Player	Pos.	No.
1.	DeMarcus Ware	DE	8
	Charles Woodson	S	8
	Troy Polamalu	S	8
4.	Lance Briggs	LB	7
	Dwight Freeney	LB	7
	Patrick Willis	LB	7

WARE AMONG NFL'S TOP PASS RUSHERS

Broncos defensive end DeMarcus Ware, who signed with the Broncos on March 12, owns 127 career sacks to rank 14th in NFL history (3rd among active players).

MOST SACKS IN NFL HISTORY (Since 1982)

	Player	No.
1.	Bruce Smith	200.0
2.	Reggie White	198.0
3.	Kevin Greene	160.0
4.	Chris Doleman	150.5
5.	Michael Strahan	141.5
6.	Jason Taylor	139.5
7.	Richard Dent	137.5
	John Randle	137.5
9.	Jared Allen*	134.0
10.	John Abraham*	133.5
11.	Leslie O'Neal	132.5
	Lawrence Taylor	132.5
13.	Rickey Jackson	128.0
14.	DeMarcus Ware*	127.0
15.	Derrick Thomas	126.5
*ac	tive player	

MILLER/WARE A DANGEROUS DUO

Broncos linebacker Von Miller and defensive end DeMarcus Ware each rank in the Top 6 in NFL history (since 1982) in sacks per game among players who have appeared in 40 or more contests.

MOST SACKS PER GAME, NFL HISTORY (Since 1982 / min. 40 GP)

Player	GP `	Sk	Sk/G
1. J.J. Watt*	64	57.0	0.89
2. Aldon Smith*	50	44.0	0.88
3. Von Miller*	56	49.0	0.88
4. Reggie White	232	198.0	0.85
Justin Houston, K.C.	59	49.0	0.82
6. DeMarcus Ware*	157	127.0	0.81
*active player			

VON MILLER OFF TO A FAST START

Denver linebacker Von Miller has totaled the sixth-most sacks (49) in league history through a player's first four seasons.

MOST SACKS THROUGH FIRST FOUR SEASONS, NFL HISTORY (Since sacks were tracked beginning in 1982)

	Player	GP	<u>Sk.</u>
1.	Reggie White, Phi.	57	70.0
2.	Derrick Thomas, K.C.	63	58.0
3.	J.J. Watt, Hou.	64	57.0
4.	DeMarcus Ware, Dal.	64	53.5
5.	Dwight Freeney, Ind.	63	51.0
6.	Von Miller, Den.	56	49.0
	Richard Dent. Chi.	63	49.0

MILLER'S 10-SACK SEASONS

Broncos linebacker Von Miller totaled 14 sacks in 2014 to represent the third double-digit sack season in his first four years in the NFL.

His three seasons with 10 or more sacks are tied for the third-most in Broncos history.

MOST SEASONS WITH 10+ SACKS, BRONCOS HISTORY

	IIIOOI OLAGOIIO	WITH TOT ONORO, DITE	11000 1110 10111
	Player	No.	Years
1.	Simon Fletcher	5	1989-93
2.	Paul Smith	4	1970-73
3.	Von Miller	3	2011-12, '14
	Elvis Dumervil	3	2007, '09, '12
	Rulon Jones	3	1980, '84-85
	Rich Jackson	3	1968-70

DEFENSIVE NOTES

MARSHALL EMERGES AS KEY CONTRIBUTOR

Broncos linebacker Brandon Marshall opened 13-of-14 games played in 2014 and led Denver with 110 tackles (88 solo) to represent the second-most defensive stops by an NFL player this season in his first year as a starter.

MOST TACKLES BY A FIRST-YEAR STARTER, NFL. 2014

	Player	No.
1.	C.J. Mosley, Bal.*	129
2.	Brandon Marshall, Den.	110
3.	Preston Brown, Buf.	108
	Jelani Jenkins, Mia.	108
	Keenan Robinson, Was.	108
	*Denotes rookie	

WARD A FORCE IN THE BACKFIELD

Broncos safety T.J. Ward, who has earned a Pro Bowl selection in each of the last two seasons, leads all NFL defensive backs with 15 tackles for a loss during that span—a total that includes 3.5 quarterback sacks and 11.5 run stuffs.

MOST TACKLES FOR A LOSS BY A DEFENSIVE BACK, NFL, 2013-14

<u>Player</u>		Sk.	Stuff	<u>TFL</u>	
1. T.J. Ward	, Cle./Den.	3.5	11.5	15.0	
2. T.J. McDo	nald, Stl.	3.0	9.0	12.0	
3. James Ihe	digbo, Bal./Det.	2.0	9.5	11.5	
4. Troy Polar	nalu, Pit.	2.0	8.5	10.5	
5. Harrison S	mith, Min.	3.0	6.5	9.5	

HARRIS JR. IN ELITE COMPANY

Broncos cornerback Chris Harris Jr. is one of just five NFL players to record three or more interceptions in each of the last three seasons.

MOST CONSECUTIVE SEASONS WITH AT LEAST THREE INTs (active streaks)

	Player	No.
1.	Antonio Cromartie, S.D./NYJ/Ari.	6
2.	Richard Sherman, Sea.	4
3.	Chris Harris Jr., Den.	3
	Joe Haden, Cle.	3
	Patrick Peterson, Ari.	3

HARRIS JR.: UNDRAFTED TO PRO BOWLER

Signed by the Broncos as a college free agent in 2011, cornerback Chris Harris Jr. is one of just six undrafted cornerbacks in pro football history to make a Pro Bowl with his original team.

UNDRAFTED CBs TO MAKE A PRO BOWL WITH THEIR ORIGINAL TEAM

Player	Team	Rookie Yr.	First Pro Bowl
Cornell Green	Dallas	1962	1971*
Emmitt Thomas	Kansas City	1966	1971*
Robert James	Buffalo	1969	1972
Rolland Lawrence	Atlanta	1973	1977
Everson Walls	Dallas	1981	1981
Chris Harris Jr.	Denver	2011	2014

*Named an AFL All-Star before being selected to the Pro Bowl

HARRIS JR./TALIB FORM NICE DUO

Broncos cornerbacks Chris Harris Jr. and Aqib Talib ranked first and third, respectively, in opponent quarterback rating when targeting them defensively, according to Pro Football Focus (min. 75% of defensive snaps played).

They represent the first pair of cornerbacks to make the Pro Bowl for the Broncos in the same season.

LOWEST OPPONENT QB RATING, NFL, 2014 (Source: Pro Football Focus)

	Player	Rec.	Yds.	Rtg.
1.	Chris Harris Jr., Den.	46	356	47.8
2.	Richard Sherman, Sea.	31	422	48.4
3.	Aqib Talib, Den.	55	578	72.2
4.	Darrelle Revis, N.E.	41	557	72.6
5.	Desmond Trufant, Atl.	54	649	74.0

TALIB HAS A KNACK FOR THE BALL

Aqib Talib, who was selected to his second consecutive Pro Bowl in 2014, is tied for the second-most interceptions (27) by a cornerback in the NFL since he entered the NFL in 2008.

MOST INTERCEPTIONS BY A CORNERBACK, NFL, 2008-PRES.

	Player	GP	No.
1.	Asante Samuel	82	29
2.	Aqib Talib	92	27
	Tramon Williams	111	27
4.	DeAngelo Hall	95	26
5.	Richard Sherman	64	24

TALIB FINDS THE END ZONE

Broncos cornerback Aqib Talib's six interceptions returned for a touchdown are tied for the most in the league since he became a regular starter in 2009. His two such plays in 2014 tied for the most in team history for a single season.

MOST INTERCEPTIONS FOR TOUCHDOWNS, NFL, 2009-PRES.

	Player	No.
1.	Aqib Talib	6
	Charles Tillman	6
3.	Captain Munnerlyn	5
	Charles Woodson	5
	Janoris Jenkins	5

BRONCOS WITH MULTIPLE INTERCEPTIONS RETURNED FOR TOUCHDOWNS IN A SEASON

Player	Year	No.
Nemiah Wilson	1967	2
John Rowser	1976	2
Mike Harden	1986	2
Jimmy Spencer	2000	2
Deltha O'Neal	2002	2
Champ Bailey	2005	2
Chris Harris Jr.	2012	2
Agib Talib	2014	2



DEFENSIVE / SPECIAL TEAMS / MISCELLANEOUS NOTES

ROBY MAKES IMMEDIATE IMPACT

Broncos cornerback Bradley Roby, who was selected by Denver with the 31st overall pick in the 2014 NFL Draft, tied for the second-most passes defensed (13) among rookies in his debut season. He also tied for the most tackles (64) among cornerbacks in his rookie class.

Thought he started only two games, Roby played more than 75 percent of Denver's defensive snaps alongside Pro Bowl cornerbacks Chris Harris Jr. and Agib Talib.

MOST PASSES DEFENSED BY A ROOKIE, NFL, 2014

Player	GP	GS	PD
1. E.J. Gaines, Stl.	15	15	15
2. Bradley Roby, Den.	16	2	13
Bashaud Breeland, Was.	16	15	13
4. Kyle Fuller, Chi.	16	14	10
5. Travis Carrie, Oak,	13	4	8

MOST TACKLES BY A ROOKIE CORNERBACK, NFL, 2014

	Player	GP	GS	<u></u>
1.	E.J. Gaines, Stl.	15	15	70
2.	Bradley Roby, Den.	16	2	64
3.	Bashaud Breeland, Was.	16	15	58
4.	Kyle Fuller, Chi.	16	14	50
5.	Travis Carrie, Oak.	13	4	37

BRONCOS SPECIAL TEAMS NOTES

QUICKLY:

- * K Connor Barth connected on his first 11 field goal attempts in 2014 to tie the team record for most consecutive field goals made to begin a Broncos career.
- * K Brandon McManus finished the 2014 season ranked fourth in the NFL with a 70.3 touchback percentage (64-of-91).

BARTH MAKES AN IMMEDIATE IMPACT

Broncos kicker Connor Barth, who was signed by the team on Nov. 25, connected on his first 11 field goal attempts in 2014 to tie the team record for most consecutive field goals made to begin a Broncos career.

Despite playing in just five games for Denver, Barth already owns two of the four games in team history with five field goals made without a miss.

MOST CONSECUTIVE FIELD GOALS MADE TO BEGIN A BRONCOS CAREER

	Player	No.	Year
1.	Connor Barth	11	2014
	David Treadwell	11	1989
	Rich Karlis	11	1982
4.	Joe Nedney	6	2000
	Jason Elam	6	1993
	Fred Steinfort	6	1980

MOST FIELD GOALS MADE, SINGLE GAME, BRONCOS HISTORY

Player	Opp. (Date)	FGM	FGA
Connor Barth	at S.D. (12/14/14)	5	5
Connor Barth	at K.C. (11/30/14)	5	5
Jason Elam	vs. Mia. (10/13/02)	5	5
Jason Elam	at K.C. (11/16/97)	5	6
Jason Elam	vs. Buf. (9/3/95)	5	6
Rich Karlis	vs. Sea. (11/20/83)	5	5
Gene Mingo	vs. S.D. (10/6/63)	5	7
	Connor Barth Connor Barth Jason Elam Jason Elam Jason Elam Rich Karlis	Connor Barth at S.D. (12/14/14) Connor Barth at K.C. (11/30/14) Jason Elam vs. Mia. (10/13/02) Jason Elam at K.C. (11/16/97) Jason Elam vs. Buf. (9/3/95) Rich Karlis vs. Sea. (11/20/83)	Connor Barth at S.D. (12/14/14) 5 Connor Barth at K.C. (11/30/14) 5 Jason Elam vs. Mia. (10/13/02) 5 Jason Elam at K.C. (11/16/97) 5 Jason Elam vs. Buf. (9/3/95) 5 Rich Karlis vs. Sea. (11/20/83) 5

McManus Strong on Kickoffs

Broncos kicker Brandon McManus ranked fourth in the NFL with a 70.3 touchback percentage (64-of-91) in 2014.

MOST TOUCHBACKS ON KICKOFFS, NFL, 2014

KOs	TBs	Pct.
79	61	77.2
96	70	72.9
74	53	71.6
91	64	70.3
86	60	69.8
	79 96 74 91	79 61 96 70 74 53 91 64

BRONCOS MISCELLANEOUS NOTES

QUICKLY:

- * Now in their sixth decade of professional football, the Broncos are one of just four teams to record three 90+ win decades since 1960 and the only organization to do so in each of the last three decades.
- * The Broncos have sold out every home game since the beginning of the 1970 season (349 reg. season / 20 postseason).
- * The Broncos own the NFL's best overall home record (244-90 / .731) since 1975 and have posted a league-best five undefeated home schedules in the 16-game regular-season era (since 1978).
- * The Broncos' 357-game scoring streak is the longest active streak in the league.
- * Denver ranks third in the NFL with a 25-17-2 (.591) record in regular-season overtime games since the system was instituted in 1974.

DECADES OF SUCCESS

The Broncos are in their sixth decade of professional football, looking to build off a body of work that ranks as the most consistent in the NFL in terms of winning over the last three decades.

Denver is one of just four teams to record three 90+ win decades since 1960 and the only organization to do so in each of the last three decades.

Below is a look at the Broncos' record by the decade. In its 50-plus seasons of football, Denver has totaled the seventh-most regular-season wins (444 / 444-381-10) in the NFL and advanced to the postseason 20 times.

BRONCOS REGULAR-SEASON RECORD BY DECADE

Decade	W	L	T	Pct.	Playoff Berths	Win Rk.
1960s	39	97	4	.287	0	22nd
1970s	75	64	5	.539	3	8th
1980s	93	58	1	.615 5		4th
1990s	94	66	0	.588	5	7th
2000s	93	67	0	.581	4	6th
2010s	50	30	0	.625 4		T-5th
TOTALS	444	382	10	.537	22	7th

MOST DECADES WITH 90+ REGULAR SEASON WINS, SINCE 1960

ream	90+ Will Decaues	Decaues (Will Total)
1. Denver	3	1980s (93), 1990s (94), 2000s (93)
Green Bay	3	1960s (96), 1990s (93), 2000s (95)
Miami	3	1970s (104), 1980s (94), 1990s (95)
Pittsburgh	1 3	1970s (99), 1990s (93), 2000s (103)



MISCELLANEOUS NOTES

BRONCOS OWN NFL'S LONGEST SCORING STREAK

The Broncos' 357-game scoring streak is the longest active streak in the league. The streak, which began on *Monday Night Football* with a 16-13 overtime loss at Seattle on Nov. 30, 1992, is the second-longest such streak in NFL history.

LONGEST SCORING STREAKS, NFL HISTORY (Regular Season only)

Team	Games	Years
1. San Francisco	420	1977-2004
2. Denver	357*	1992-Pres.
Indianapolis	337*	1993-Pres.
4. Cleveland	274	1950-71
Minnesota	260	1991-2007
*Active Streaks		

BRONCOS SUCCESSFUL IN OVERTIME

The Denver Broncos rank third in the NFL with a 25-17-2 (.591) record in regular-season overtime games since the system was instituted in 1974.

BEST RECORDS IN OVERTIMES GAMES, REGULAR SEASON, NFL HISTORY

Team	W	L	T	Pct.
1. Washington	25	14	1	.638
2. Arizona	24	16	2	.595
3. Denver	25	17	2	.591
4. Buffalo	20	14	0	.588
Pittsburgh	21	15	2	.579

HOME SELLOUT STREAK

The Broncos have sold out every home game since the beginning of the 1970 season with the exception of two replacement games played during the 1987 strike (both games were sold out before the strike).

Denver has thus sold out 349 consecutive regular-season games, which marks the second-longest home sellout streak in the NFL. With postseason games factored in, the total reaches 369.

LONGEST HOME SELLOUT STREAKS, REGULAR SEASON,

		NLL HISTORT	
	Team	Games	Year Started
1.	Washington	373	1967
2.	Denver	349	1970
3.	Pittsburgh	330	1972
4.	N.Y. Giants	312	1974
5.	Green Bay	309	1960

HOME, SWEET HOME

The Broncos own the NFL's best home record since 1975 in the regular season and postseason with a 244-90 (.731) mark.

TOP HOME RECORDS, NFL, 1975-PRES.

	Team	Regular Season	<u>Postseason</u>	Total	Pct.
1.	Denver	229-85-0 (.729)	15-5 (.750)	244-90-0	.731
2.	Pittsburgh	222-89-1 (.713)	18-8 (.692)	240-97-1	.712
3.	Baltimore	106-45-1 (.701)	3-2 (.600)	109-47-1	.697
4.	New England	208-105-0 (.665)	16-4 (.800)	224-109-0	.673
5.	Minnesota	206-106-1 (.658)	8-5 (.615)	214-112-1	.656

BRONCOS ALL-TIME YEAR-BY-YEAR RECORDS

YEAR	PRESEASON	REG. SEASON	PLAYOFFS
		4-9-1	
		3-11	
		7-7	
1963		2-11-1	0-0
		2-11-1	
		4-10	
		4-10	
1967		3-11	0-0
1968	1-4	5-9	0-0
1970	3-2		0-0
1071	1-/	4-9-1	0-0
		5-9	
1975		6-8	0-0
1976		9-5	0-0
1977		12-2	. 2-1 (S.B. loss)
		10-6	
1979		10-6	0-1
1980		8-8	0-0
		10-6	
1982	4-0	2-7	0-0
1983	3-1	9-7	0-1
		13-3	
		11-5	
1000		11-5	2 1 (C D loce)
1900		11-5	. 2-1 (3.D. 1055)
1907		10-4-1	. 2-1 (S.B. 10SS)
1988		δ-δ	
		11-5	
		5-11	
		12-4	
		8-8	
		9-7	
1994		7-9	0-0
		8-8	
1996		13-3	0-1
1997		12-4	4-0 (S.B. win)
		14-2	
		6-10	
		11-5	
		8-8	
		9-7	
		10-6	
		10-6	
		13-3	
		9-7	
			0-0
		8-8	
		8-8	
		4-12	
2011		8-8	1-1
2012		13-3	0-1
		13-3	
		12-4	
TOTAL	.132-117 (.530)	. 444-382-10 (.537) .	20-19 (.513)
	() .		()

THE LAST TIME IT HAPPENED

(REFLECTS THE LAST TIME EACH INDIVIDUAL STATISTIC OCCURRED IN THE REGULAR SEASON AND PLAYOFFS) - 2014 PERFORMANCES BOLDED: SUPER BOWL PERFORMANCES IN ITALICS

100 YARDS RUSHING:

Broncos: C.J. Anderson, 32-168, 0 TD, at Kansas City, 11/30/14 Playoffs: Terrell Davis, 25-102, vs. Atlanta, 1/31/99 Opponents: Jeremy Hill, 22-147, 1 TD, at Cincinnati, 12/22/14

Playoffs: Ray Rice, 30-131, 1 TD, vs. Baltimore, 1/12/13

200 YARDS RUSHING:

Knowshon Moreno, 37-224, 1 TD, at New England, 11/24/13 Broncos:

Plavoffs: Has never happened

Jamaal Charles, 25-259, 2 TD, vs. Kansas City, 1/3/10 Opponents: Tim Smith, 23-204, 2TD, vs. Washington, 1/31/88 Playoffs:

TWO 100-YARD RUSHERS:

Willis McGahee (163) and Tim Tebow (118), at Oakland, 11/6/11 Broncos: Terrell Davis (184) and Derek Loville (103), vs. Jacksonville, 12/27/97 Playoffs: Opponents: Curt Warner (126) and John L. Williams (109), at Seattle, 12/11/88

Playoffs:

100-YARD RUSHER AND 100-YARD RECEIVER:

C.J. Anderson (167) and Emmanuel Sanders (125), vs. Miami, 11/23/14 Playoffs: Terrell Davis (102) and Rod Smith (152), vs. Atlanta, 1/31/99

Opponents: Tre Mason (113) and Kenny Britt (128), at St. Louis, 11/16/14 Playoffs: Tim Smith (204) and Ricky Sanders (193), vs. Washington, 1/31/88

100-YARD RUSHER AND TWO 100-YARD RECEIVERS:

Ronnie Hillman (109), Emmanuel Sanders (120) and Demaryius Thomas (105), vs. San Diego, 10/23/14 Broncos:

Playoffs: Has never happened

Ryan Grant (104), Greg Jennings (141) and James Jones (107) vs. Green Bay, 10/29/07 - OT Opponents:

Playoffs: Has never happened

 100-YARD RUSHER, 300-YARD PASSER, 100-YARD RECEIVER:

 Broncos:
 Willis McGahee (122), Peyton Manning (305), Demaryius Thomas (137), vs. N.O., 10/28/12

 Playoffs:
 Terrell Davis (102), John Elway (336), Rod Smith (152), vs. Atlanta, 1/31/99

 R. Grant (104 rush), B. Favre (331 pass), G. Jennings (141 rec.), J. Jones (107 rec.) vs. G.B., 10/29/07 - OT Opponents: Playoffs: Tim Smith (204), Doug Williams (340), Ricky Sanders (193), vs. Washington, 1/31/88

100-YARD RUSHER, 300-YARD PASSER AND TWO 100-YARD RECEIVERS:

M. Ball (117), P. Manning (403), E. Decker (174) and D. Thomas (106), at Kansas City, 12/1/13 Broncos:

Playoffs: Has never happened

Opponents: R. Grant (104 rush), B. Favre (331 pass), G. Jennings (141 rec.), J. Jones (107 rec.), vs. Green Bay, 10/29/07 - OT

Playoffs: Has never happened

100-YARD RUSHER AND 300-YARD PASSER:

Montee Ball (117) and Peyton Manning (403), at Kansas City, 12/1/13 Playoffs: Terrell Davis (102) and John Elway (336), vs. Atlanta, 1/31/99 Opponents: Ryan Mathews (120) and Philip Rivers (313), vs. San Diego, 1/2/11

Plavoffs: Ray Rice (131) and Joe Flacco (331), vs. Baltimore, 1/12/13

100-YARD RECEIVER AND 300-YARD PASSER:

Demaryius Thomas (115) and Peyton Manning (311), at Cincinnati, 12/22/14 Broncos:

Demaryius Thomas (134) and Peyton Manning (400), vs. New England, 1/19/14 Sammy Watkins (127) and Kyle Orton (355), vs. Buffalo, 12/7/14 Playoffs: Opponents: Playoffs: Rob Gronkowski (145) and Tom Brady (363), at New England, 1/14/12

TWO 100-YARD RECEIVERS AND 300-YARD PASSER:

Demarvius Thomas (103), Emmanuel Sanders (102) and Pevton Manning (389), at St. Louis, 11/16/14 Broncos:

Playoffs: Has never happened

Jerome Simpson (136), A.J. Green (124) and Andy Dalton (332), vs. Cincinnati, 9/18/11 Opponents:

Playoffs: Reggie Wayne (221), Dallas Clark (112) and Peyton Manning (458), at Indianapolis, 1/9/05

THREE 100-YARD RECEIVERS AND 300-YARD PASSER:

Has never happened Broncos: Playoffs Has never happened

Terrance Williams (151), Dez Bryant (141), Jason Witten (121) and Tony Romo (506), at Dallas, 10/6/13 Opponents:

Playoffs: Has never happened

TWO RUSHING TOUCHDOWNS:

Broncos: C.J. Anderson, 13-87, 3 TD, vs. Oakland, 12/28/14 Plavoffs: Mike Anderson, 19-69, 2 TD, vs. New England, 1/14/06 Opponents: Knile Davis, 22-79, 2 TD, vs. Kansas City, 9/14/14

Playoffs: Jamal Lewis, 30-110, 2 TD, at Baltimore, 12/31/00

THREE RUSHING TOUCHDOWNS:

Plavoffs:

C.J. Anderson, 13-87, 3 TD, vs. Oakland, 12/28/14 Broncos: Terrell Davis, 30-157, 3 TD, vs. Green Bay, 1/25/98 Playoffs: Ryan Matthews, 26-120, 3 TD, vs. San Diego, 1/2/11 Opponents:

Napoleon McCallum, 13-81, 3 TD, at L.A. Raiders, 1/9/94

FOUR RUSHING TOUCHDOWNS: Clinton Portis, 22-218, 5 TD, vs. Kansas City, 12/7/03 Broncos:

Playoffs: Has never happened

Curt Warner, 23-126, 4 TD, at Seattle, 12/11/88 Opponents:

Playoffs: Has never happened **FIVE RUSHING TOUCHDOWNS:**

Clinton Portis, 22-218, 5 TD, vs. Kansas City, 12/7/03 Broncos:

Playoffs: Has never happened Opponents: Has never happened Plavoffs: Has never happened

300 YARDS PASSING:

Peyton Manning, 28-44, 311 yds., 2 TD, 4 INT, at Cincinnati, 12/22/14 Tim Tebow, 10-21, 316 yds., 2 TD, 0 INT, vs. Pittsburgh, 1/8/12 Kyle Orton, 38-57, 355 yds., 1 TD, 2 INT, vs. Buffalo, 12/7/14 Broncos: Playoffs: Opponents: Playoffs: Joe Flacco, 18-34, 331 yds., 3 TD, 0 INT, vs. Baltimore, 1/12/13

400 YARDS PASSING:

Peyton Manning, 34-57, 438 yds., 2 TD, 2 INT, at New England, 11/2/14 Broncos: Playoffs: Peyton Manning, 32-43, 400 yds., 2 TD, 0 INT, vs. New England, 1/19/14

Opponents: Tony Romo, 25-36, 506 yds., 5 TD, 1 INT, at Dallas, 10/6/13

Plavoffs: Peyton Manning, 27-33, 458 yds., 4 TD, 1 INT, at Indianapolis, 1/9/05

THREE TOUCHDOWN PASSES:

Peyton Manning, 28-35, 257 yds., 4 TD, 0 INT, vs. Miami, 11/23/14 Broncos: Playoffs: Peyton Manning, 28-43, 290 yds., 3 TD, 2 INT, vs. Baltimore, 1/12/13 Ryan Tannehill, 26-36, 228 yds., 3 TD, 1 INT, vs. Miami, 11/23/14 Opponents: Playoffs: Joe Flacco, 18-34, 331 yds., 3 TD, 0 INT, vs. Baltimore, 1/12/13

FOUR TOUCHDOWN PASSES:

Peyton Manning, 28-35, 257 yds., 4 TD, 0 INT, vs. Miami, 11/23/14 Broncos:

Playoffs: Has never happened

Tom Brady, 33-53, 333 yds., 4 TD, 1 INT, at New England, 11/2/14 Tom Brady, 26-34, 363 yds., 6 TD, 1 INT, at New England, 1/14/12 Opponents:

Playoffs:

FIVE TOUCHDOWN PASSES:

Peyton Manning, 31-44, 340 yds., 5 TD, 2 INT, at Oakland, 11/9/14 Broncos:

Playoffs: Has never happened

Opponents: Tony Romo, 25-36, 506 yds., 5 TD, 1 INT, at Dallas, 10/6/13

Tom Brady, 26-34, 363 yds., 6 TD, 1 INT, at New England, 1/14/12 Playoffs:

SIX OR MORE TOUCHDOWN PASSES:

Peyton Manning, 27-42, 462 yds., 7 TD, 0 INT, vs. Baltimore, 9/5/13 Broncos: Playoffs:

Opponents: Len Dawson, 23-38, 435 yds., 6 TD, 0 INT, at Kansas City, 11/1/64

Playoffs: Tom Brady, 26-34, 363 yds., 6 TD, 1 INT, at New England, 1/14/12

100 YARDS RECEIVING:

Broncos: Demaryius Thomas, 8-115, vs. Oakland, 12/28/14 Plavoffs: Demaryius Thomas, 13-118, 1 TD, vs. Seattle, 2/2/14 Sammy Watkins, 7-127, vs. Buffalo, 12/7/14 Opponents: Plavoffs: Keenan Allen, 6-142, 2 TD, vs. San Diego, 1/12/14

200 YARDS RECEIVING:

Broncos: Demaryius Thomas, 8-226, 2 TD, vs. Arizona, 10/5/14 Demaryius Thomas, 4-204, 1 TD, vs. Pittsburgh, 1/8/12 Torrance Small, 6-200, 2 TD, vs. New Orleans, 12/24/94 Playoffs: Opponents:

TWO 100-YARD RECEIVERS:

Playoffs:

Demaryius Thomas, 7-103, and Emmanuel Sanders, 5-102, at St. Louis, 11/16/14 Broncos:

Playoffs: Has never happened

Opponents: Terrance Williams (151), Dez Bryant (141) and Jason Witten (121), at Dallas, 10/6/13

. Plavoffs Reggie Wayne (221) and Dallas Clark (112), at Indianapolis, 1/9/05

Reggie Wayne, 10-221, 2 TD, at Indianapolis, 1/9/05

TWO RECEIVING TOUCHDOWNS:

Emmanuel Sanders, 6-70, 2 TD, at Cincinnati, 12/22/14 Broncos: Playoffs: Clarence Kay, 3-57, 2 TD, vs. Houston, 1/10/88 Opponents: Jarvis Landry, 7-50, 2 TD, vs. Miami, 11/23/14 Playoffs: Keenan Allen, 6-142, 2 TD, vs. San Diego, 1/12/14

THREE RECEIVING TOUCHDOWNS:

Broncos: Playoffs: Demaryius Thomas, 10-87, 3 TD, vs. Miami, 11/23/14

Has never happened Opponents:

Dallas Clark, 5-43, 3 TD, at Indianapolis, 12/13/09 Rob Gronkowski, 10-145, 3 TD, at New England, 1/14/12 Playoffs:

FOUR RECEIVING TOUCHDOWNS:

Eric Decker, 8-174, 4 TD, at Kansas City, 12/1/13 Broncos:

Playoffs: Has never happened

Opponents: Lance Alworth, 9-171, 4 TD, vs. San Diego, 12/1/68

Plavoffs: Has never happened

TWO INTERCEPTIONS:

Broncos: Rahim Moore, 2, vs. Indianapolis, 9/7/14 Playoffs: Darrien Gordon, 2, vs. Atlanta, 1/31/99 Dre Kirkpatrick, 2, at Cincinnati, 12/22/14 Opponents: Playoffs: David Macklin, 2, at Indianapolis, 1/4/04

THE LAST TIME IT HAPPENED

THREE INTERCEPTIONS:

Deltha O'Neal, 4, vs. Kansas City, 10/7/01 Broncos:

Plavoffs: Has never happened

Mark Kelso, 3, at Buffalo, 12/12/92 Opponents:

Playoffs: Has never happened

FOUR INTERCEPTIONS:

Deltha O'Neal, 4, vs. Kansas City, 10/7/01 Broncos:

Playoffs: Has never happened Opponents: Has never happened Playoffs: Has never happened

TWO SACKS:

Von Miller, 2, at Kansas City, 11/30/14 Broncos: Playoffs: Shaun Phillips, 2, vs. San Diego, 1/12/14 Robert Mathis, 2, at Indianapolis, 10/20/13 Opponents: Playoffs: Terrell Suggs, 2, vs. Baltimore, 1/12/13

THREE SACKS:

Broncos: DeMarcus Ware, 3, vs. San Francisco, 10/19/14

Playoffs: Has never happened

Opponents: Chris Kelsay, 3, at Buffalo, 12/24/11 Playoffs: Michael McCrary, 3, at Baltimore, 12/31/00

FOUR SACKS:

Elvis Dumervil, 4, vs. Cleveland, 9/20/09 Broncos:

Playoffs: Has never happened

Michael Sinclair, 4, at Seattle, 9/8/96 Opponents:

Playoffs: Has never happened

TWO OPPONENT FUMBLE RECOVERIES:

Elvis Dumervil, 2, vs. Minnesota, 12/30/07 - OT Broncos:

Playoffs: Has never happened

Opponents: Glenn Dorsey, 2, at Kansas City, 12/6/09 Randy Hughes, 2, vs. Dallas, 1/15/78 Playoffs:

SHUTOUT ON ROAD:

by Broncos: Denver 12, at Cleveland 0, 9/27/92

Playoffs: Has never happened

by Opponents: at L.A. Raiders 24, Denver 0, 11/22/92

Playoffs: Has never happened

SHUTOUT AT HOME:

by Broncos: at Denver 27, N.Y. Jets 0, 11/20/05 Playoffs:

Has never happened by Opponents: Has never happened Playoffs: Has never happened

OVERTIME WIN AWAY FROM DENVER:

Denver 16, at San Diego 13, 11/27/11 Denver 23, at Cleveland 20, 1/11/87 Broncos: Plavoffs: at Seattle 26, Denver 20, 9/21/14 Opponents:

Playoffs: Has never happened

Denver 17, at Green Bay 17, 9/20/87

OVERTIME WIN IN DENVER:

Broncos: at Denver 13, Chicago 10, 12/11/09 at Denver 29, Pittsburgh 23, 1/8/12 Playoffs: Green Bay 19, at Denver 13, 10/29/07 Opponents: Baltimore 38, at Denver 25, 1/12/13 Playoffs: TIE: at Denver 35, Pittsburgh 35, 9/22/74

40 POINTS:

at Denver 47, Oakland 14, 12/28/14 Broncos: Playoffs: at Denver 42, Jacksonville 17, 12/27/97 at New England 43, Denver 21, 11/2/14 Opponents:

Playoffs: vs. Seattle 43, Denver 8, 2/2/14

50 POINTS:

at Denver 51, Tennessee 28, 12/8/13 Broncos:

Has never happened Playoffs:

Oakland 59, at Denver 14, 10/24/10 Opponents: San Francisco 55, Denver 10, 1/28/90 Playoffs:

TWO-POINT CONVERSION:

Broncos: Peyton Manning pass to Emmanuel Sanders, vs. Miami, 11/23/14

Playoffs: Peyton Manning pass to Wes Welker, vs. Seattle, 2/2/14

Opponents: Lamar Miller run, vs. Miami, 11/23/14

Has never happened Playoffs:

THREE FIELD GOALS:

Matt Prater, 3, at Houston, 12/22/13 Playoffs: Matt Prater, 3, vs. Pittsburgh, 1/8/12 Opponents: Adam Vinatieri, 3, at Indianapolis, 10/20/13 Playoffs: Mike Hollis, vs. Jacksonville, 1/4/97

FOUR FIELD GOALS:

Connor Barth, 4, vs. Oakland, 12/28/14 Broncos: Playoffs: Matt Prater, 4, vs. New England, 1/19/14 Dave Rayner, 4, at Buffalo, 12/24/11 Opponents:

Playoffs: Has never happened

FIVE FIELD GOALS:

Broncos: Connor Barth, 5, at San Diego, 12/14/14

Playoffs: Has never happened

Greg Zuerlein, 5, at St. Louis, 11/16/14 Opponents:

. Playoffs: Has never happened

SIX FIELD GOALS:

Broncos: Has never happened Playoffs Has never happened

Jeff Wilkins, 6, at St. Louis, 9/10/06 Opponents:

Playoffs: Has never happened

PUNT RETURN FOR A TOUCHDOWN:

Broncos: Trindon Holliday, 81 yds., at N.Y. Giants, 9/15/13 Playoffs: Trindon Holliday, 90 yds., vs. Baltimore, 1/12/13 Julian Edelman, 84 yds., at New England, 11/2/14 Opponents:

Playoffs: Has never happened

KICKOFF RETURN FOR A TOUCHDOWN:

Trindon Holliday, 105 yds., vs. Philadelphia, 9/29/13 Trindon Holliday, 104 yds., vs. Baltimore, 1/12/13 Knile Davis, 108 yds., at Kansas City, 12/1/13 Percy Harvin, 87 yds., vs. Seattle, 2/2/14 Broncos: Playoffs: Opponents: Playoffs:

INTERCEPTION RETURN FOR A TOUCHDOWN:

Aqib Talib, 33 yds., at Cincinnati, 12/22/14 Broncos:

Playoffs: Has never happened

Dre Kirkpatrick, 30 yds., at Cincinnati, 12/22/14 Opponents: Playoffs: Malcolm Smith, 69 yds., vs. Seattle, 2/2/14

FUMBLE RETURN FOR A TOUCHDOWN:

Tony Carter, 20 yds., vs. Oakland, 12/28/14 Broncos: Neil Smith, 79 yds., vs. Miami, 1/9/99 Keith McGill, 18 yds., vs. Oakland, 12/28/14 Playoffs: Opponents:

Plavoffs: Has never happened

MISSED FIELD GOAL RETURN FOR A TOUCHDOWN:

Has never happened Broncos: Playoffs: Has never happened

Opponents: Chris McAlister, 107 yds., at Baltimore, 9/30/02

Playoffs: Has never happened

BLOCKED PUNT:

Steven Johnson, vs. Philadelphia, 9/29/13 Broncos:

Playoffs: Has never happened

Jamize Olawale, at Oakland, 12/29/13 Opponents: Playoffs: Blake Spence, vs. N.Y. Jets. 1/17/99

BLOCKED PUNT RETURN FOR A TOUCHDOWN:

Broncos: Steven Johnson, vs. Philadelphia, 9/29/13

Playoffs: Has never happened

Opponents: Alex Bannister, 9 yds., at Seattle, 10/14/01 Playoffs: Travis Davis, 29 yds., vs. Jacksonville, 12/27/97

BLOCKED FIELD GOAL:

Derek Wolfe, at San Diego, 12/14/14 Broncos:

Playoffs Has never happened

Opponents: Julius Peppers, vs. Chicago, 12/11/11

Playoffs: Has never happened

BLOCKED FIELD GOAL RETURN FOR A TOUCHDOWN:

Broncos: Louis Wright, 60 yds., vs. San Diego, 11/17/85 Has never happened Playoffs: Cornelius Bennett, 80 yds., at Buffalo, 9/30/90 Opponents:

Playoffs: Has never happened

MISSED POINT-AFTER-TOUCHDOWN ATTEMPT:

Broncos: Matt Prater (Kick Failed), at San Francisco, 10/31/10

Jason Elam (Blocked by Clyde Simmons), vs. Jacksonville, 1/4/97 Josh Brown (Kick Failed), vs. St. Louis, 11/28/10 Playoffs:

Opponents:

Playoffs: Has never happened

SAFETY:

Broncos: Marshawn Lynch tackled in the end zone by Nate Irving and T.J. Ward, at Seattle, 9/21/14

Tony Eason sacked in the end zone by Rulon Jones, vs. New England, 1/4/87 Playoffs: P. Manning fumble forced by Robert Mathis out of bounds in end zone, at Indianapolis, 10/20/13 Opponents:

Playoffs: K. Moreno tackled in end zone by C. Avril, vs. Seattle, 2/2/14

2014 DENVER BRONCOS NUMERICAL ROSTER

Updated: Jan. 15, 2015									2014	PART	ГІСІРАТ	TION
No. Name	Pos.	Ht.	Wt.	Age	Exp.	College	Hometown	How Acq.	GP	GS	DNP	INA
1 Connor Barth	K	5-11	200	28	7	North Carolina	Wilmington, N.C.	FA-'14	5	0	0	0
4 Britton Colquitt	Р	6-3	205	29	6	Tennessee	Knoxville, Tenn.	FA-'09	16	0	0	0
8 Brandon McManus	K	6-3	201	23	1	Temple	Lansdale, Pa.	FA-'14	15	0	0	0
10 Emmanuel Sanders	WR	5-11	180	27	5	Southern Methodist	Bellville, Texas	UFA-'14	16	16	0	0
12 Andre Caldwell	WR	6-0	200	29	7	Florida	Tampa, Fla.	UFA-'12	16	2	0	0
14 Cody Latimer	WR	6-2	215	22	R	Indiana	Dayton, Ohio	D2-'14	8	0	0	8
17 Brock Osweiler	QB	6-8	240	24	3	Arizona State	Kalispell, Mont.	D2b-'12	4	0	12	0
18 Peyton Manning	QB	6-5	230	38	17	Tennessee	New Orleans	FA-'12	16	16	0	0
20 Josh Bush	S	5-11	205	25	3	Wake Forest	Lexington, N.C.	FA-'14	5	0	0	3
21 Aqib Talib	CB	6-1	205	28	7	Kansas	Richardson, Texas	UFA-'14	15	15	0	1
22 C.J. Anderson	RB RB	5-8 5-10	224	23 23	2	California	Vallejo, Calif.	CFA-'13	15 8	7 4	0	1 7
23 Ronnie Hillman	CB		195 199	25	3	San Diego State	La Habra, Calif.	D3-'12	16	16	0	0
25 Chris Harris Jr. 26 Rahim Moore	S	5-10 6-1	195	24	4	Kansas UCLA	Bixby, Okla. Los Angeles	CFA-'11 D2a-'11	16	16	0	0
27 Jeremy Stewart	RB	5-11	215	25	3	Stanford	Baton Rouge, La.	FA-'14	6	0	0	0
29 Bradley Roby	CB	5-11	194	22	R	Ohio State	Suwanee, Ga.	D1-'14	16	2	0	0
30 David Bruton Jr.	S	6-2	217	27	6	Notre Dame	Miamisburg, Ohio	D4a-'09	14	1	0	2
31 Omar Bolden	CB	5-10	195	26	3	Arizona State	Ontario, Calif.	D4a-'12	15	0	0	1
32 Tony Carter	CB	5-9	175	28	6	Florida State	Jacksonville, Fla.	FA-'11	8	0	0	8
36 Kayvon Webster	CB	5-11	198	23	2	South Florida	Opa-locka, Fla.	D3-'13	12	0	0	4
40 Juwan Thompson	RB	5-11	225	22	R	Duke	Fairburn, Ga.	CFA-'14	15	0	0	1
43 T.J. Ward	S	5-10	200	28	5	Oregon	Concord, Calif.	UFA-'14	16	16	0	0
46 Aaron Brewer	LS	6-5	230	24	3	San Diego State	Fullerton, Calif.	CFA-'12	16	0	0	0
50 Shaquil Barrett	LB	6-2	250	22	R	Colorado State	Baltimore, Md.	CFA-'14	0	0	0	1
51 Todd Davis	LB	6-1	230	22	R	Sacramento State	Lancaster, Calif.	W-'14	9	2	0	1
52 Corey Nelson	LB	6-1	226	22	R	Oklahoma	Dallas	D7-'14	16	0	0	0
53 Steven Johnson	LB	6-1	237	26	3	Kansas	Wallingford, Pa.	CFA-'12	14	7	0	2
54 Brandon Marshall	LB	6-1	250	25	3	Nevada	Las Vegas	FA-'13	14	13	0	2
55 Lerentee McCray	LB	6-3	249	24	2	Florida	Ocala, Fla.	CFA-'13	13	0	0	3
57 Lamin Barrow	LB	6-1	237	24	R	Louisiana State	Marrero, La.	D5-'14	16	1	0	0
58 Von Miller	LB	6-3	250	25	4	Texas A&M	DeSoto, Texas	D1-'11	16	16	0	0
63 Ben Garland	G	6-5	308	26	1	Air Force	Grand Junction, Colo.	CFA-'10	8	0	0	8
64 Will Montgomery	c	6-3	304	31	9	Virginia Tech	Clifton, Va.	FA-'14	16	8	0	0
65 Louis Vasquez	Т	6-5	335	27	6	Texas Tech	Corsicana, Texas	UFA-'13	16	16	0	0
66 Manny Ramirez	G/C	6-3	320	31	8	Texas Tech	Houston	FA-'11	16	16	0	0
71 Paul Cornick	T	6-6	310	25	1	North Dakota State	Orono, Minn.	FA-'12	12	6	0	4
74 Orlando Franklin	G	6-7	320	27	4	Miami	Delray Beach, Fla.	D2b-'11	16	16	0	0
75 Chris Clark	Т	6-5	305	29	6	Southern Mississippi	New Orleans	W-'10	13	8	0	3
76 Marvin Austin Jr.	DT	6-2	312	26	4	North Carolina	Washington D.C.	FA-'14	15	0	0	1
78 Ryan Clady	Т	6-6	315	28	7	Boise State	Rialto, Calif.	D1-'08	16	16	0	0
79 Michael Schofield	T	6-6	301	24	R	Michigan	Orland Park, III.	D3-'14	0	0	0	16
80 Julius Thomas	TE	6-5	250	26	4	Portland State	Stockton, Calif.	D4b-'11	13	10	1	2
83 Wes Welker	WR	5-9	185	33	11	Texas Tech	Oklahoma City	UFA-'13	14	8	0	0
84 Jacob Tamme	TE	6-3	230	29	7	Kentucky	Danville, Ky.	UFA-'12	15	0	0	1
85 Virgil Green	TE	6-5	255	26	4	Nevada	Tulare, Calif.	D7a-'11	13	9	0	3
86 Dominique Jones	TE	6-3	270	27	3	Shepherd	San Diego	FA-'14	1	0	0	2
88 Demaryius Thomas	WR	6-3	229	27	5	Georgia Tech	Montrose, Ga.	D1a-'10	16	16	0	0
92 Sylvester Williams	DT	6-2	313	26	2	North Carolina	Jefferson City, Mo.	D1-'13	16	13	0	0
94 DeMarcus Ware	DE	6-4	258	32	10	Troy	Auburn, Ala.	UFA-'14	16	15	0	0
95 Derek Wolfe	DE	6-5	285	24	3	Cincinnati	Lisbon, Ohio	D2a-'12	16	16	0	0
96 Mitch Unrein	DT	6-4	306	27	4	Wyoming	Eaton, Colo.	FA-'10	8	0	0	8
97 Malik Jackson	DE	6-5	293	25	3	Tennessee	Van Nuys, Calif.	D5-'12	16	2	0	0
98 Terrance Knighton	DT	6-3	331	28	6	Temple	Windsor, Conn.	UFA-'13	16	16	0	0
PRACTICE SQUAD												
2 Zac Dysert	QB	6-3	221	24	2	Miami-Ohio	Ada, Ohio	D7-'13	0	0	0	0
13 Nathan Palmer	WR	5-11	198	25	2	Northern Illinois	Elkhart, Ind.	FA-'14	0	0	0	0
16 Bennie Fowler	WR	6-1	212	23	R	Michigan State	Bloomfield, Mich.	CFA-'14	0	0	0	0
19 Isaiah Burse	WR	5-10	187	23	R	Fresno State	Modesto, Calif.	CFA-'14	12	0	0	0
35 Kapri Bibbs	RB	5-11	203	22	R	Colorado State	Plainfield, III.	CFA-'14	0	0	0	4
61 Matt Paradis	OL	6-3	300	25	R	Boise State	Council, Idaho	D6-'14	0	0	0	0
67 Jon Halapio	G	6-3	320	24	R	Florida	St. Petersburg, Fla.	FA-'14	0	0	0	0
72 DeMarcus Love	Т	6-4	315	24	4	Arkansas	Lancaster, Texas	FA-'14	0	0	0	0
99 Gerald Rivers	DE	6-2	250	24	2	Mississippi	Cedar Grove, Ga.	FA-'14	0	0	0	0
INJURED RESERVE												
11 Jordan Norwood	WR	5-11	180	28	5	Penn State	State College, Pa.	FA-'14	0	0	0	0
28 Montee Ball	RB	5-10	215	24	2	Wisconsin	Wentzville, Mo.	D2-'13	5	4	0	8
38 Quinton Carter	S	6-1	200	26	4	Oklahoma	Las Vegas	D4a-'11	11	0	0	2
56 Nate Irving	LB	6-1	245	26	4	North Carolina State	Teachey, N.C.	D3-'11	8	8	0	1
59 Danny Trevathan	LB	6-1	240	24	3	Kentucky	Leesburg, Fla.	D6-'12	3	1	0	3
91 Kenny Anunike	DE	6-5	260	24	R	Duke	Galena, Ohio	CFA-'14	0	0	0	0
90 John Youboty	DE	6-4	258	24	1	Temple	Houston	CFA-'13	0	0	0	0
93 Quanterus Smith	DE	6-5	255	25	2	Western Kentucky	Loganville, Ga.	D5a-'13	15	0	0	1
						COACHING STAFF						

COACHING STAFF

John Fox - Head Coach; Jack Del Rio - Defensive Coordinator; Adam Gase - Offensive Coordinator; Jeff Rodgers - Special Teams Coordinator; Clancy Barone - Tight Ends; Chris Beake, Defensive Assistant; Brian Callahan - Offensive Assistant; James Cregg - Assistant Offensive Line; Mike Eubanks - Assistant Strength; Sam Garnes - Assistant Strength; Bo Hardegree - Quality Control (Offense); Greg Knapp - Quarterbacks; Anthony Lomando - Assistant Strength; Dave Magazu - Offensive Line; Luke Richesson - Strength & Conditioning; Jay Rodgers - Defensive Line; Richard Smith - Linebackers; Eric Studesville - Running Backs; Derius Swinton - Assistant Special Teams; Tyke Tolbert - Wide Receivers; Cory Undlin - Secondary.

2014 DENVER BRONCOS ALPHABETICAL ROSTER

Updated: Jan. 3, 2015									2014	PART	TICIPAT	TION
No. Name	Pos.	Ht.	Wt.	Age	Exp.	College	Hometown	How Acq.	GP	GS	DNP	INA
22 Anderson, C.J.	RB	5-8	224	23	2	California	Vallejo, Calif.	CFA-'13	15	7	0	1
76 Austin Jr., Marvin	DT	6-2	312	26	4	North Carolina	Washington D.C.	FA-'14	15	0	0	1
50 Barrett, Shaquil	LB	6-2	250	22	R	Colorado State	Baltimore, Md.	CFA-'14	0	0	0	1
57 Barrow, Lamin	LB	6-1	237	24	R	Louisiana State	Marrero, La.	D5-'14	16	1	0	0
1 Barth, Connor	K	5-11	200	28	7	North Carolina	Wilmington, N.C.	FA-'14	5	0	0	0
31 Bolden, Omar	CB	5-10	195	26	3	Arizona State	Ontario, Calif.	D4a-'12	15	0	0	1
46 Brewer, Aaron	LS	6-5	230	24 27	3	San Diego State	Fullerton, Calif.	CFA-'12	16	0	0	0
30 Bruton Jr., David 20 Bush, Josh	S S	6-2 5-11	217 205	25	6 3	Notre Dame Wake Forest	Miamisburg, Ohio	D4a-'09 FA-'14	14 5	1 0	0	2
12 Caldwell, Andre	WR	6-0	200	29	7	Florida	Lexington, N.C. Tampa, Fla.	UFA-'12	16	2	0	0
32 Carter, Tony	CB	5-9	175	28	6	Florida State	Jacksonville, Fla.	FA-'11	8	0	0	8
78 Clady, Ryan	T	6-6	315	28	7	Boise State	Rialto, Calif.	D1-'08	16	16	0	0
75 Clark, Chris	T	6-5	305	29	6	Southern Mississippi	New Orleans	W-'10	13	8	0	3
4 Colquitt, Britton	P	6-3	205	29	6	Tennessee	Knoxville, Tenn.	FA-'09	16	0	0	0
71 Cornick, Paul	Т	6-6	310	25	1	North Dakota State	Orono, Minn.	FA-'12	12	6	0	4
51 Davis, Todd	LB	6-1	230	22	R	Sacramento State	Lancaster, Calif.	W-'14	9	2	0	1
74 Franklin, Orlando	G	6-7	320	27	4	Miami	Delray Beach, Fla.	D2b-'11	16	16	0	0
63 Garland, Ben	G	6-5	308	26	1	Air Force	Grand Junction, Colo.	CFA-'10	8	0	0	8
85 Green, Virgil	TE	6-5	255	26	4	Nevada	Tulare, Calif.	D7a-'11	13	9	0	3
25 Harris Jr., Chris	CB	5-10	199	25	3	Kansas	Bixby, Okla.	CFA-'11	16	16	0	0
23 Hillman, Ronnie	RB	5-10	195	23	3	San Diego State	La Habra, Calif.	D3-'12	8	4	1	7
97 Jackson, Malik	DE	6-5	293	25	3	Tennessee	Van Nuys, Calif.	D5-'12	16	2	0	0
53 Johnson, Steven	LB	6-1	237	26	3	Kansas	Wallingford, Pa.	CFA-'12	14	7	0	2
86 Jones, Dominique	TE	6-3	270	27	3	Shepherd	San Diego	FA-'14	1	0	0	2
98 Knighton, Terrance	DT	6-3	331	28	6	Temple	Windsor, Conn.	UFA-'13	16	16	0	0
14 Latimer, Cody	WR	6-2	215	22	R	Indiana	Dayton, Ohio	D2-'14	8	0	0	8
18 Manning, Peyton	QB	6-5	230	38	17	Tennessee	New Orleans	FA-'12	16	16	0	0
54 Marshall, Brandon	LB	6-1	250	25	3	Nevada	Las Vegas	FA-'13	14	13	0	2
55 McCray, Lerentee	LB	6-3	249	24	2	Florida	Ocala, Fla.	CFA-'13	13	0	0	3
8 McManus, Brandon	K	6-3	201	23	1	Temple	Lansdale, Pa.	FA-'14	15	0	0	0
58 Miller, Von	LB	6-3	250	25	4	Texas A&M	DeSoto, Texas	D1-'11	16	16	0	0
64 Montgomery, Will	С	6-3	304	31	9	Virginia Tech	Clifton, Va.	FA-'14	16	8	0	0
26 Moore, Rahim	S	6-1	195	24	4	UCLA	Los Angeles	D2a-'11	16	16	0	0
52 Nelson, Corey	LB	6-1	226	22	R	Oklahoma	Dallas	D7-'14	16	0	0	0
17 Osweiler, Brock	QB	6-8	240	24	3	Arizona State	Kalispell, Mont.	D2b-'12	4	0	12	0
66 Ramirez, Manny	G/C	6-3	320	31	8	Texas Tech	Houston	FA-'11	16	16	0	0
29 Roby, Bradley	CB	5-11	194	22	R	Ohio State	Suwanee, Ga.	D1-'14	16	2	0	0
10 Sanders, Emmanuel	WR	5-11	180	27	5	Southern Methodist	Bellville, Texas	UFA-'14	16	16	0	0
79 Schofield, Michael	T	6-6	301	24	R	Michigan	Orland Park, III.	D3-'14	0	0	0	16
27 Stewart, Jeremy	RB	5-11	215	25	3	Stanford	Baton Rouge, La.	FA-'14	6	0	0	0
21 Talib, Aqib	CB	6-1	205	28	7	Kansas	Richardson, Texas	UFA-'14	15	15	0	1
84 Tamme, Jacob	TE	6-3	230	29	7	Kentucky	Danville, Ky.	UFA-'12	15	0	0	1
88 Thomas, Demaryius	WR	6-3	229	27	5	Georgia Tech	Montrose, Ga.	D1a-'10	16	16	0	0
80 Thomas, Julius	TE	6-5	250	26	4	Portland State	Stockton, Calif.	D4b-'11	13	10	1	2
40 Thompson, Juwan	RB	5-11	225	22	R	Duke	Fairburn, Ga.	CFA-'14	15	0	0	1
96 Unrein, Mitch	DT	6-4	306	27	4	Wyoming	Eaton, Colo.	FA-'10	8	0	0	8
65 Vasquez, Louis	Т	6-5	335	27	6	Texas Tech	Corsicana, Texas	UFA-'13	16	16	0	0
43 Ward, T.J.	S	5-10	200	28	5	Oregon	Concord, Calif.	UFA-'14	16	16	0	0
94 Ware, DeMarcus	DE	6-4	258	32	10	Troy	Auburn, Ala.	UFA-'14	16	15	0	0
36 Webster, Kayvon	CB	5-11	198	23	2	South Florida	Opa-locka, Fla.	D3-'13	12	0	0	4
83 Welker, Wes	WR	5-9	185	33	11	Texas Tech	Oklahoma City	UFA-'13	14	8	0	0
92 Williams, Sylvester	DT	6-2	313	26	2	North Carolina	Jefferson City, Mo.	D1-'13	16	13	0	0
95 Wolfe, Derek	DE	6-5	285	24	3	Cincinnati	Lisbon, Ohio	D2a-'12	16	16	0	0
PRACTICE SQUAD								054.144				
35 Bibbs, Kapri	RB	5-11	203	22	R	Colorado State	Plainfield, III.	CFA-'14	0	0	0	4
19 Burse, Isaiah	WR	5-10	187	23	R	Fresno State	Modesto, Calif.	CFA-'14	12	0	0	0
2 Dysert, Zac	QB	6-3	221	24	2	Miami-Ohio	Ada, Ohio	D7-'13	0	0	0	0
16 Fowler, Bennie	WR	6-1	212	23	R	Michigan State	Bloomfield, Mich.	CFA-'14	0	0	0	0
67 Halapio, Jon	G	6-3	320	24	R	Florida	St. Petersburg, Fla.	FA-'14	0	0	0	0
72 Love, DeMarcus	T	6-4	315	24	4	Arkansas	Lancaster, Texas	FA-'14	0	0	0	0
13 Palmer, Nathan	WR	5-11	198	25	2	Northern Illinois	Elkhart, Ind.	FA-'14	0	0	0	0
61 Paradis, Matt	OL	6-3	300	25	R	Boise State	Council, Idaho	D6-'14	0	0	0	0
99 Rivers, Gerald	DE	6-2	250	24	2	Mississippi	Cedar Grove, Ga.	FA-'14	0	0	0	0
INJURED RESERVE										_	_	
91 Anunike, Kenny	DE	6-5	260	24	R	Duke	Galena, Ohio	CFA-'14	0	0	0	0
28 Ball, Montee	RB	5-10	215	24	2	Wisconsin	Wentzville, Mo.	D2-'13	5	4	0	8
38 Carter, Quinton	S	6-1	200	26	4	Oklahoma	Las Vegas	D4a-'11	11	0	0	2
56 Irving, Nate	LB	6-1	245	26	4	North Carolina State	Teachey, N.C.	D3-'11	8	8	0	1
11 Norwood, Jordan	WR	5-11	180	28	5	Penn State	State College, Pa.	FA-'14	0	0	0	0
93 Smith, Quanterus	DE	6-5	255	25	2	Western Kentucky	Loganville, Ga.	D5a-'13	15	0	0	1
59 Trevathan, Danny	LB	6-1	240	24	3	Kentucky	Leesburg, Fla.	D6-'12	3	1	0	3
90 Youboty, John	DE	6-4	258	24	1	Temple	Houston	CFA-'13	0	0	0	0
						COACHING STAFF						

COACHING STAFF

John Fox - Head Coach; Jack Del Rio - Defensive Coordinator; Adam Gase - Offensive Coordinator; Jeff Rodgers - Special Teams Coordinator; Clancy Barone - Tight Ends; Chris Beake, Defensive Assistant; Brian Callahan - Offensive Assistant; James Cregg - Assistant Offensive Line; Mike Eubanks - Assistant Strength; Sam Garnes - Assistant Strength; Bo Hardegree - Quality Control (Offense); Greg Knapp - Quarterbacks; Anthony Lomando - Assistant Strength; Dave Magazu - Offensive Line; Luke Richesson - Strength & Conditioning; Jay Rodgers - Defensive Line; Richard Smith - Linebackers; Eric Studesville - Running Backs; Derius Swinton - Assistant Special Teams; Tyke Tolbert - Wide Receivers; Cory Undlin - Secondary.

2014 DENVER BRONCOS DEPTH CHART

Updated: Jan. 15, 2015

0	С	С	Е	N	C	С
v	г	г	ᆫ	IV		_

OFFENSE						
WR	88	Demaryius Thomas	12	Andre Caldwell		
LT	78	Ryan Clady	75	Chris Clark		
LG	74	Orlando Franklin	63	Ben Garland		
С	64	Will Montgomery	66	Manny Ramirez		
RG	66	Manny Ramirez	63	Ben Garland		
RT	65	Louis Vasquez	71	Paul Cornick	<u>79</u>	Michael Schofield
TE	80	Julius Thomas	85	Virgil Green	84	Jacob Tamme
					86	Dominique Jones
WR	10	Emmanuel Sanders	<u>14</u>	Cody Latimer		
WR	83	Wes Welker	12	Andre Caldwell		
QB	18	Peyton Manning	17	Brock Osweiler		
RB	22	C.J. Anderson	23	Ronnie Hillman	<u>40</u>	Juwan Thompson
					27	Jeremy Stewart
DEFENSE						
LDE	95	Derek Wolfe	97	Malik Jackson		
DT	92	Sylvester Williams	96	Mitch Unrein		
NT	98	Terrance Knighton	76	Marvin Austin Jr.		
RDE	94	DeMarcus Ware	97	Malik Jackson		
SLB	58	Von Miller	55	Lerentee McCray	<u>50</u>	Shaquil Barrett
MLB	53	Steven Johnson	<u>57</u>	<u>Lamin Barrow</u>		
WLB	54	Brandon Marshall	<u>51</u>	Todd Davis	<u>52</u>	Corey Nelson
LCB	21	Aqib Talib	<u>29</u>	Bradley Roby	32	Tony Carter
RCB	25	Chris Harris Jr.	36	Kayvon Webster	31	Omar Bolden
SS	43	T.J. Ward	20	Josh Bush		
FS	26	Rahim Moore	30	David Bruton Jr.		
SPECIAL TEA	AMS					
PK	1	Connor Barth				
КО	8	Brandon McManus				
Р	4	Britton Colquitt				
Н	4	Britton Colquitt				
LS	46	Aaron Brewer				
PR	83	Wes Welker	10	Emmanuel Sanders		
KR	12	Andre Caldwell	31	Omar Bolden		

Rookies Underlined

PRONUNCIATION GUIDE

Lamin Barrow (Ia-MEAN)Michael Schofield (SKO-field)David Bruton (BRUTE-in)Quanterus Smith (qwan-TERR-us)Ryan Clady (CLAY-dee)Aqib Talib (UH-keeb TUH-leeb)Malik Jackson (muh-LEEK)Demaryius Thomas (duh-MARE-ee-us)Lerentee McCray (luh-REN-tay)Mitch Unrein (UN-rhine)Brock Osweiler (OSS-why-lur)Louis Vasquez (Lewis vas-KEZ)

2014 DENVER BRONCOS POSITION-BY-POSITION ROSTER

Updated: Jan. 15, 2015

OFFENSE							DEFENSE						
QUARTERBACKS (2)							DEFENSIVE LINE (7)						
No. Name	Pos.	Ht.	Wt.	Age	Exp.	College	No. Name	Pos.	Ht.	Wt.	Age	Exp.	College
18 Manning, Peyton	QB	6-5	230	38	17	Tennessee	76 Austin Jr., Marvin	DT	6-2	312	26	4	North Carolina
17 Osweiler, Brock	QB	6-8	240	24	3	Arizona State	97 Jackson, Malik	DE	6-5	293	25	3	Tennessee
	~~						98 Knighton, Terrance	DT	6-3	331	28	6	Temple
RUNNING BACKS (4)							96 Unrein, Mitch	DT	6-4	306	27	4	Wyoming
No. Name	Pos.	Ht.	Wt.	Age	Ехр.	College	94 Ware, DeMarcus	DE	6-4	258	32	10	Troy
22 Anderson, C.J.	RB	5-8	224	23	2	California	92 Williams, Sylvester	DT	6-2	313	26	2	North Carolina
23 Hillman, Ronnie	RB	5-10	195	23	3	San Diego State	95 Wolfe, Derek	DE	6-5	285	24	3	Cincinnati
27 Stewart, Jeremy	RB	5-11	215	25	3	Stanford							
40 Thompson, Juwan	RB	5-11	225	22	R	Duke	LINEBACKERS (8)						
							No. Name	Pos.	Ht.	Wt.	Age	Ехр.	College
WIDE RECEIVERS (5)							50 Barrett, Shaquil	LB	6-2	250	22	R	Colorado State
No. Name	Pos.	Ht.	Wt.	Age	Ехр.	College	57 Barrow, Lamin	LB	6-1	237	24	R	Louisiana State
12 Caldwell, Andre	WR	6-0	200	29	7	Florida	51 Davis, Todd	LB	6-1	230	22	R	Sacramento State
14 Latimer, Cody	WR	6-2	215	22	R	Indiana	53 Johnson, Steven	LB	6-1	237	26	3	Kansas
10 Sanders, Emmanuel	WR	5-11	180	27	5	Southern Methodist	54 Marshall, Brandon	LB	6-1	250	25	3	Nevada
88 Thomas, Demaryius	WR	6-3	229	27	5	Georgia Tech	55 McCray, Lerentee	LB	6-3	249	24	2	Florida
83 Welker, Wes	WR	5-9	185	33	11	Texas Tech	58 Miller, Von	LB	6-3	250	25	4	Texas A&M
							52 Nelson, Corey	LB	6-1	226	22	R	Oklahoma
TIGHT ENDS (3)													
No. Name	Pos.	Ht.	Wt.	Age	Ехр.	College	SECONDARY (10)						
85 Green, Virgil	TE	6-5	255	26	4	Nevada	No. Name	Pos.	Ht.	Wt.	Age	Ехр.	College
84 Tamme, Jacob	TE	6-3	230	29	7	Kentucky	31 Bolden, Omar	СВ	5-10	195	26	3	Arizona State
80 Thomas, Julius	TE	6-5	250	26	4	Portland State	30 Bruton Jr., David	S	6-2	217	27	6	Notre Dame
							20 Bush, Josh	S	5-11	205	25	3	Wake Forest
OFFENSIVE LINEMEN (9)							32 Carter, Tony	СВ	5-9	175	28	6	Florida State
No. Name	Pos.	Ht.	Wt.	Age	Ехр.	College	25 Harris Jr., Chris	СВ	5-10	199	25	3	Kansas
78 Clady, Ryan	Т	6-6	315	28	7	Boise State	26 Moore, Rahim	S	6-1	195	24	4	UCLA
75 Clark, Chris	Т	6-5	305	29	6	Southern Mississippi	29 Roby, Bradley	СВ	5-11	194	22	R	Ohio State
71 Cornick, Paul	Т	6-6	310	25	1	North Dakota State	21 Talib, Aqib	СВ	6-1	205	28	7	Kansas
74 Franklin, Orlando	G	6-7	320	27	4	Miami	43 Ward, T.J.	S	5-10	200	28	5	Oregon
63 Garland, Ben	G	6-5	308	26	1	Air Force	36 Webster, Kayvon	СВ	5-11	198	23	2	South Florida
64 Montgomery, Will	С	6-3	304	31	9	Virginia Tech							
66 Ramirez, Manny	G/C	6-3	320	31	8	Texas Tech	SPECIALISTS (4)						
79 Schofield, Michael	Т	6-6	301	24	R	Michigan	No. Name	Pos.	Ht.	Wt.	Age	Ехр.	College
65 Vasquez, Louis	Т	6-5	335	27	6	Texas Tech	1 Barth, Connor	K	5-11	200	28	7	North Carolina
							46 Brewer, Aaron	LS	6-5	230	24	3	San Diego State
								_				_	_

POSITION-BY-POSITION BREAKDOWN

4 Colquitt, Britton P 6-3 205 29 6

8 McManus, Brandon K 6-3 201 23 1

Tennessee

Temple

Position	No.	Position	No	
Quarterbacks	2	Defensive Linemen	7	
Running Backs	4	Defensive Ends	3	
Wide Receivers	5	DefensiveTackles	4	
Tight Ends	3	Linebackers	8	
Offensive Linemen	9	Defensive Backs	10	
Centers	1.5	Cornerbacks	6	
Guards	2.5	Safeties	4	
Tackles	5	Specialists	4	

HOW THE 2014 BRONCOS WERE BUILT

Updated: Jan. 15, 2015

YEAR	DRAFT/CFA	FREE AGENT	TRADE	WAIVERS
2008	T Ryan Clady (Rd. 1)			
2009	S David Bruton Jr. (Rd. 4a)	P Britton Colquitt		
2010	G Ben Garland (CFA)	DT Mitch Unrein		T Chris Clark (Min.)
	WR Demaryius Thomas (Rd. 1a)			
2011	S Quinton Carter (Rd. 4a)	CB Tony Carter		
	G Orlando Franklin (Rd. 2b)	T Paul Cornick		
	TE Virgil Green (Rd. 7a)	G/C Manny Ramirez		
	CB Chris Harris Jr. (CFA)			
	LB Nate Irving (Rd. 3)			
	LB Von Miller (Rd. 1)			
	S Rahim Moore (Rd. 2a)			
	TE Julius Thomas (Rd. 4b)			
2012	CB Omar Bolden (Rd. 4a)	WR Andre Caldwell (UFA-Cin.)		
	LS Aaron Brewer (CFA)	QB Peyton Manning		
	RB Ronnie Hillman (Rd. 3)	TE Jacob Tamme (UFA-Ind.)		
	DE Malik Jackson (Rd. 5)			
	LB Steven Johnson (CFA)			
	QB Brock Osweiler (Rd. 2b)			
	LB Danny Trevathan (Rd. 6)			
	DE Derek Wolfe (Rd. 2a)			
013	C.J. Anderson (CFA)	DT Terrance Knighton (UFA-Jac.)		
	RB Montee Ball (Rd. 2)	LB Brandon Marshall		
	LB Lerentee McCray (CFA)	T Louis Vasquez (UFA-S.D.)		
	DE Quanterus Smith (Rd. 5a)	WR Wes Welker (UFA-N.E.)		
	CB Kayvon Webster (Rd. 3)	DE John Youboty		
	DT Sylvester Williams (Rd. 1)			
014	DE Kenny Anunike (CFA)	DT Marvin Austin Jr.	K Brandon McManus (NYG)	LB Todd Davis (N.O.)
	LB Shaquil Barrett (CFA)	K Connor Barth		
	LB Lamin Barrow (Rd. 5)	TE Dominique Jones		
	WR Cody Latimer (Rd. 2)	C Will Montgomery		
	DE Greg Latta (CFA)	WR Jordan Norwood		
	LB Corey Nelson (Rd. 7)	WR Emmanuel Sanders (USA-Pit.)		
	CB Bradley Roby (Rd. 1)	Jeremy Stewart		
	T Michael Schofield (Rd. 3)	CB Aqib Talib (UFA-N.E.)		
	RB Juwan Thompson (CFA)	S T.J. Ward (UFA-Cle.)		
		DE DeMarcus Ware		

Italics denote players on injured reserve

2014 DENVER BRONCOS ROSTER BY EXPERIENCE

Updated: Jan. 15, 2015 No. Name	Pos.	Ht.	Wt.	Age	Ехр.	College 17 (1)	Hometown	How Acq.
18 Peyton Manning	QB	6-5	230	38	17	Tennessee 11 (1)	New Orleans	FA-'12
83 Wes Welker	WR	5-9	185	33	11	Texas Tech 10 (1)	Oklahoma City	UFA-'13
94 DeMarcus Ware	DE	6-4	258	32	10	Troy	Auburn, Ala.	UFA-'14
64 Will Montgomery	С	6-3	304	31	9	9 (1) Virginia Tech 8 (1)	Clifton, Va.	FA-'14
66 Manny Ramirez	G/C	6-3	320	31	8	Texas Tech 7 (5)	Houston	FA-'11
1 Connor Barth	K	5-11	200	28	7	North Carolina	Wilmington, N.C.	FA-'14
12 Andre Caldwell	WR	6-0	200	29	7	Florida	Tampa, Fla.	UFA-'12
21 Aqib Talib	СВ	6-1	205	28	7	Kansas	Richardson, Texas	UFA-'14
78 Ryan Clady	Т	6-6	315	28	7	Boise State	Rialto, Calif.	D1-'08
84 Jacob Tamme	TE	6-3	230	29	7	Kentucky	Danville, Ky.	UFA-'12
						6 (6)		
4 Britton Colquitt	P	6-3	205	29	6	Tennessee	Knoxville, Tenn.	FA-'09
30 David Bruton Jr.	S	6-2	217	27	6	Notre Dame	Miamisburg, Ohio	D4a-'09
32 Tony Carter	СВ	5-9	175	28	6	Florida State	Jacksonville, Fla.	FA-'11
65 Louis Vasquez	T	6-5	335	27	6	Texas Tech	Corsicana, Texas	UFA-'13
75 Chris Clark	T	6-5	305	29	6	Southern Mississippi	New Orleans	W-'10
98 Terrance Knighton	DT	6-3	331	28	6	Temple 5 (3)	Windsor, Conn.	UFA-'13
10 Emmanuel Sanders	WR	5-11	180	27	5	Southern Methodist	Bellville, Texas	UFA-'14
43 T.J. Ward	S	5-10	200	28	5	Oregon	Concord, Calif.	UFA-'14
88 Demaryius Thomas	WR	6-3	229	27	5	Georgia Tech 4 (7)	Montrose, Ga.	D1a-'10
26 Rahim Moore	S	6-1	195	24	4	UCLA	Los Angeles	D2a-'11
58 Von Miller	LB	6-3	250	25	4	Texas A&M	DeSoto, Texas	D1-'11
74 Orlando Franklin	G	6-7	320	27	4	Miami	Delray Beach, Fla.	D2b-'11
76 Marvin Austin Jr.	DT	6-2	312	26	4	North Carolina	Washington D.C.	FA-'14
80 Julius Thomas	TE	6-5	250	26	4	Portland State	Stockton, Calif.	D4b-'11
85 Virgil Green	TE	6-5	255	26	4	Nevada	Tulare, Calif.	D7a-'11
96 Mitch Unrein	DT	6-4	306	27	4	Wyoming 3 (11)	Eaton, Colo.	FA-'10
17 Brock Osweiler	QB	6-8	240	24	3	Arizona State	Kalispell, Mont.	D2b-'12
20 Josh Bush	S	5-11	205	25	3	Wake Forest	Lexington, N.C.	FA-'14
23 Ronnie Hillman	RB	5-10	195	23	3	San Diego State	La Habra, Calif.	D3-'12
25 Chris Harris Jr.	СВ	5-10	199	25	3	Kansas	Bixby, Okla.	CFA-'11
27 Jeremy Stewart	RB	5-11	215	25	3	Stanford	Baton Rouge, La.	FA-'14
31 Omar Bolden	СВ	5-10	195	26	3	Arizona State	Ontario, Calif.	D4a-'12
46 Aaron Brewer	LS	6-5	230	24	3	San Diego State	Fullerton, Calif.	CFA-'12
53 Steven Johnson	LB	6-1	237	26	3	Kansas	Wallingford, Pa.	CFA-'12
54 Brandon Marshall	LB DE	6-1 6-5	250 285	25 24	3	Nevada Cincinnati	Las Vegas	FA-'13 D2a-'12
95 Derek Wolfe 97 Malik Jackson	DE	6-5	293	25	3	Tennessee	Lisbon, Ohio Van Nuys, Calif.	D5-'12
22 C.J. Anderson	RB	5-8	224	23	2	2 (4) California	Vallejo, Calif.	CFA-'13
36 Kayvon Webster	СВ	5-8 5-11	198	23	2	South Florida	Opa-locka, Fla.	D3-'13
55 Lerentee McCray	LB	6-3	249	23	2	Florida	Ocala, Fla.	CFA-'13
92 Sylvester Williams	DT	6-2	313	26	2	North Carolina 1 (3)	Jefferson City, Mo.	D1-'13
8 Brandon McManus	K	6-3	201	23	1	Temple	Lansdale, Pa.	FA-'14
63 Ben Garland	G	6-5	308	26	1	Air Force	Grand Junction, Colo.	CFA-'10
71 Paul Cornick	T	6-6	310	25	1	North Dakota State R (8)	Orono, Minn.	FA-'12
14 Cody Latimer	WR	6-2	215	22	R	Indiana	Dayton, Ohio	D2-'14
29 Bradley Roby	СВ	5-11	194	22	R	Ohio State	Suwanee, Ga.	D1-'14
40 Juwan Thompson	RB	5-11	225	22	R	Duke	Fairburn, Ga.	CFA-'14
50 Shaquil Barrett	LB	6-2	250	22	R	Colorado State	Baltimore, Md.	CFA-'14
	LB	6-1	230	22	R	Sacramento State	Lancaster, Calif.	W-'14
51 Todd Davis								
51 Todd Davis 52 Corey Nelson	LB	6-1	226	22	R	Oklahoma	Dallas	D7-'14
	LB LB	6-1 6-1	226 237	22 24	R R	Oklahoma Louisiana State	Dallas Marrero, La.	D7-'14 D5-'14

John Fox - Head Coach; Jack Del Rio - Defensive Coordinator; Adam Gase - Offensive Coordinator; Jeff Rodgers - Special Teams Coordinator; Clancy Barone - Tight Ends; Chris Beake, Defensive Assistant; Brian Callahan - Offensive Assistant; James Cregg - Assistant Offensive Line; Mike Eubanks - Assistant Strength; Sam Garnes - Assistant Secondary; Jason George - Assistant Strength; Bo Hardegree - Quality Control (Offense); Greg Knapp - Quarterbacks; Anthony Lomando - Assistant Strength; Dave Magazu - Offensive Line; Luke Richesson - Strength & Conditioning; Jay Rodgers - Defensive Line; Richard Smith - Linebackers; Eric Studesville - Running Backs; Derius Swinton - Assistant Special Teams; Tyke Tolbert - Wide Receivers; Cory Undlin - Secondary.

DENVER BRONCOS 2013-14 TRANSACTIONS — by date/by player (Updated Jan. 15, 2015)

DV DATE	1		Cinned DE John Vauhahuta musetine anuad	E/40/44	Cianad DE Kanny Anunika (CEA)
BY DATE	Delegged I D. Ion Mayo	0/0/10	Signed DE John Youboty to practice squad	5/12/14	Signed DE Kenny Anunike (CFA)
7/23/13	Released LB Joe Mays	9/2/13	Signed LB Brandon Marshall to practice squad		Signed WR Isaiah Burse (CFA)
7/25/13	Signed DT Sylvester Williams (draft choice)	9/18/13	Signed T Winston Justice		Signed P Steven Clark (CFA)
7/27/13	Signed TE Jake O'Connell	40/0/40	Placed T Ryan Clady on injured reserve		Signed RB Brennan Clay (CFA)
7/00/40	Waived/injured TE Lucas Reed	10/8/13	Waived UR Addison Retrieves		Signed DT Mister Cobble (CFA)
7/28/13	Placed TE Lucas Reed on injured reserve	10/15/13	Waived C. Lystin Royan from injured recents		Signed WR Bennie Fowler (CFA)
7/29/13	Signed C Steve Vallos	10/10/10	Waived G Justin Boren from injured reserve		Signed DE Greg Latta (CFA)
0/4/40	Placed C Dan Koppen on injured reserve		Signed WR Tavarres King to active roster		Signed QB Bryn Renner (CFA)
8/1/13	Signed C/G Ryan Lilja	10/19/13	Waived WR Tavarres King		Signed CB Jordan Sullen (CFA) Signed RB Juwan Thompson (CFA)
0/0/10	Claimed CB Nigel Malone off waivers (Pit.)		2		1 ()
8/2/13 8/6/13	Waived TE Lucas Reed from injured reserve Signed TE Deangelo Peterson	11/5/13	Activated C J.D. Walton from Reserve/PUP Placed G John Moffitt on Exempt/Left Squad		Signed CB Louis Young (CFA) Waived S Charles Mitchell
8/7/13	Waived/injured G Justin Boren	11/11/12	Placed G John Moffitt on Reserve/Retired	5/16/14	Signed LB Shaquil Barrett (CFA)
8/8/13	Placed G Justin Boren on injured reserve	11/11/13		3/10/14	Signed RB Kapri Bibbs (CFA)
8/15/13	Waived/injured P Ryan Doerr	11/13/13	Signed S John Boyett to practice squad		Signed T Aslam Sterling (CFA)
8/20/13	Signed LB Paris Lenon		Placed S Rahim Moore on injured reserve-	5/19/14	Signed WR Greg Hardin (CFA)
8/21/13	Acquired G John Moffitt from Seattle in		designated for return	3/13/14	Signed S Charles Mitchell
0/21/10	exchange for DT Sealver Siliga		Released RB Edwin Baker		Signed LB Chase Vaughn
8/26/13	Waived WR Kemonte' Bateman	11/27/13	Signed DT Sione Fua		Waived P Steven Clark
0/20/10	Waived CB Mario Butler	11/2//10	Signed DE Brandon Moore to practice squad		Waived DT Mister Cobble
	Waived T Manase Foketi		Placed DT Kevin Vickerson on injured reserve		Placed DE John Youboty on injured reserve
	Waived QB Ryan Katz		Released WR Chad Bumphis	5/29/14	Waived T Ramon Harewood
	Waived LB Uona Kaveinga	12/17/13	Signed DE Jeremy Mincey	6/2/14	Signed WR Cody Latimer (draft choice)
	Waived CB Nigel Malone	, ,	Waived C J.D. Walton	0,2,	Signed LB Corey Nelson (draft choice)
	Waived WR Quincy McDuffie	12/24/13	Signed LB Brandon Marshall to active roster		Signed C Matt Paradis (draft choice)
	Waived WR Greg Orton		Signed WR Nathan Palmer to practice squad	6/3/14	Signed LB Lamin Barrow (draft choice)
	Waived TE Deangelo Peterson		Placed LB Von Miller on injured reserve		Signed OL Michael Schofield (draft choice)
	Waived C/G Quentin Saulsberry	12/31/13	-	6/10/14	Signed CB Bradley Roby (draft choice)
	Waived DE Lanston Tanyi		Signed LB L.J. Fort to future contract	7/22/14	Released TE Joel Dreessen (failed physical)
8/27/13	Placed C J.D. Walton on Reserve/PUP		Signed S Eric Hagg to future contract		Designated S Eric Hagg as reserve/retired
	Placed S Quinton Carter on injured reserve		Signed OL Ryan Miller to future contract	7/23/14	Signed K Mitch Ewald (CFA)
	Placed WR Quincy McDuffie on injured reserve		Signed WR Jordan Norwood to future contract	7/28/14	Waived T Aslam Sterling (left squad)
	Placed WR Greg Orton on injured reserve		Released DL Brandon Moore	7/30/14	Signed DT Cody Larsen
8/31/13	Released RB Lance Ball	1/7/14	Signed DE Hall Davis to practice squad		Signed DT Will Pericak
	Released C/G C.J. Davis	1/14/14	Signed CB Marquice Cole	8/5/14	Signed DE Brian Sanford
	Released RB Jeremiah Johnson		Signed T Vinston Painter to active roster		Waived DE Hall Davis (left squad)
	Released C/G Ryan Lilja		Placed CB Chris Harris Jr. on injured reserve	8/20/14	Waived/injured DE Greg Latta
	Released TE Jake O'Connell		Placed DE Derek Wolfe on injured reserve	8/25/14	Terminated/injured LB Jamar Chaney
	Waived DE Jeremy Beal	1/16/14	Signed WR Greg Wilson to practice squad		Released T Winston Justice
	Waived C/G Philip Blake	1/22/14	Signed LB Jamar Chaney to a future contract		Placed WR Jordan Norwood on injured reserve
	Waived T Paul Cornick		Signed TE Jameson Konz to a future contract		Waived/injured DE Chase Vaughn
	Waived DT Romney Fuga		Signed T Ramon Harewood to a future contract		Waived RB Brennan Clay
	Waived G Ben Garland		Signed LB Jerrell Harris to a future contract		Waived WR Greg Hardin
	Waived CB Aaron Hester		Signed S Charles Mitchell to future contract		Waived LB Jerrell Harris
	Waived LB Damien Holmes		Signed TE Cameron Morrah to a future contract		Waived DT Cody Larsen
	Waived WR Tavarres King		Signed CB Jerome Murphy to a future contract		Waived S Charles Mitchell
	Waived T Vinston Painter		Signed RB Jerodis Williams to a future contract		Waived DT Will Pericak
	Waived S Ross Rasner	2/4/14	Signed S John Boyett		Waived QB Bryn Renner
	Waived WR Gerell Robinson		Signed T Paul Cornick		Waived RB Jerodis Williams
	Waived WR Lamaar Thomas		Signed DE Hall Davis		Waived WR Greg Wilson
	Waived DE John Youboty		Signed G Ben Garland	8/26/14	Acquired K Brandon McManus via trade from
	Placed LB Stewart Bradley on injured reserve		Signed WR Nathan Palmer		N.Y. Giants
	Placed LB Lerentee McCray on injured reserve		Signed WR Greg Wilson	0/00/44	Waived K Mitch Ewald
0/4/40	Placed DE Quanterus Smith on injured reserve	0/5/4 4	Signed TE Carell Rebisson	8/30/14	Released DT Sione Fua
9/1/13	Claimed LB Adrian Robinson off waivers	2/5/14	Signed TE Gerell Robinson		Released TE Cameron Morrel
	from Philadelphia	3/6/14	Released CB Champ Bailey		Released CP, Joroma Murphy
	Released RB Jacob Hester	3/12/14	Signed CB Aqib Talib		Released CB Jerome Murphy
	Signed T Paul Corpiels to practice squad		Signed S.T.J. Ward		Released DL Brian Sanford
	Signed C Pan Carland to practice squad	0/40/4	Signed DE DeMarcus Ware		Released DT Kevin Vickerson
	Signed WB Toyarras King to practice squad	3/16/14	Signed C Will Montgomen		Waived LB Shaquil Barrett
	Signed WR Tavarres King to practice squad Signed T Vinston Painter to practice squad	4/2/14 4/24/14	Signed C Will Montgomery Waived OL Mike Farrell		Waived RB Kapri Bibbs Waived S John Boyett
	, ,	4/24/14 5/5/14	Signed DT Marvin Austin		Waived QB Zac Dysert
	Signed WR Gerell Robinson to practice squad	J/J/14	Olghou DT Iviatvili Austili		אימויסט עט במט טאספונ

	Waived LB L.J. Fort	12/29/14 Signed WR Jeremy Kelley to future contract	BURSE, Isaiah — WR
	Waived UB E.S. Fort Waived WR Bennie Fowler	Signed CB Curtis Marsh to future contract	5/12/14 Signed
		•	·
	Waived S Duke Ihenacho	Signed DE Chase Vaughn to future contract	12/6/14 Waived
	Waived G Ryan Miller	Signed WR Kyle Williams to future contract	12/8/14 Signed to practice squad
	Waived G Vinston Painter	1/5/15 Signed LB Danny Mason to a future contract	BUSH, Josh — S
	Waived WR Nathan Palmer	1/10/15 Signed LB Shaquil Barrett to active roster	11/18/14 Signed to practice squad
	Waived C Matt Paradis	Placed DE Quanterus Smith on injured reserve	12/17/14 Signed to active roster
	TE Gerell Robinson	1/13/15 Signed G Jon Halapio to future contract	BUTLER, Mario — CB
	Waived CB Jordan Sullen	1/14/15 Signed S Ross Madison to future contract	8/26/13 Waived
	Waived CB Louis Young		CARTER, Quinton — S
	Placed DE Kenny Anunike on injured reserve	BY PLAYER	8/27/13 Placed on injured reserve
8/31/14	Signed LB Shaqil Barrett to practice squad	ANUNIKE, Kenny — DE	12/13/14 Placed on injured reserve
	Signed RB Kapri Bibbs to practice squad	5/12/14 Signed	CHANEY, Jamar — LB
	Signed S John Boyett to practice squad	8/30/14 Placed on injured reserve	1/22/14 Signed to a future contract
	Signed QB Zac Dysert to practice squad	ASPER, Mark — T	8/25/14 Terminated/injured
	Signed WR Bennie Fowler to practice squad	11/18/14 Signed to practice squad	CLADY, Ryan — T
	Signed G Vinston Painter to practice squad	12/8/14 Released	9/18/13 Placed on injured reserve
			CLARK, Steven — P
	Signed WR Nathan Palmer to practice squad	AUSTIN, Marvin — DT	*
	Signed C Matt Paradis to practice squad	5/5/14 Signed	5/12/14 Signed
	Signed TE Gerell Robinson to practice squad	BAILEY, Champ — CB	5/19/14 Waived
9/1/14	Signed DE Zach Thompson to practice squad	3/6/14 Released	CLAY, Brennan — RB
9/2/14	Signed LS Kevin McDermott to practice squad	BAKER, Edwin — RB	5/12/14 Signed
9/3/14	Signed WR Nathan Palmer to active roster	11/19/13 Released	8/25/14 Waived
	Signed G Ryan Miller to practice squad	BALL, Lance — RB	COBBLE, Mister — DT
9/8/14	Released LS Kevin McDermott	8/31/13 Released	5/12/14 Signed
9/9/14	Signed TE Dominique Jones to practice squad	BALL, Montee — RB	5/19/14 Waived
	Waived WR Nathan Palmer	12/13/14 Placed on injured reserve	COLE, Marquice — CB
9/11/14	Signed WR Nathan Palmer to practice squad	BARRETT, Shaquil — LB	1/14/14 Signed
9/29/14	Waived DE Chase Vaughn from injured reserve	5/16/14 Signed	CORNICK, Paul — T
10/3/14	Released K Matt Prater	8/30/14 Waived	8/31/13 Waived
10/7/14	Released G Ryan Miller	9/1/14 Signed to practice squad	9/1/13 Signed to practice squad
10/7/14	Signed RB Jeremy Stewart to practice squad	10/15/14 Signed to active roster	2/4/14 Signed
		G	•
10/14/14	Placed LB Danny Trevathan on injured reserve-	10/20/14 Waived	DAVIS, C.J. — C
	designated for return	10/22/14 Signed to practice squad	8/31/13 Released
10/15/14	Signed LB Shaquil Barrett to active roster	1/10/15 Signed to active roster	DAVIS, Gerald — DE
	Signed DE Gerald Rivers to practice squad	BARROW, Lamin — LB	10/15/14 Signed to practice squad
10/20/14	Signed RB Kapri Bibbs to practice squad	6/3/14 Signed (draft choice)	DAVIS, Hall — DE
	Waived LB Shaquil Barrett	BARTH, Connor — K	1/7/14 Signed to practice squad
10/22/14	Signed LB Shaquil Barrett to practice squad	11/25/14 Signed	2/4/14 Signed
10/29/14	Signed WR Douglas McNeil to practice squad	BATEMAN, Kemonte' — WR	8/5/14 Waived (left squad)
	Waived DE Greg Latta from injured reserve	8/26/13 Waived	DAVIS, Todd — LB
11/13/14	Claimed LB Todd Davis off waivers (N.O.)	BEAL, Jeremy — DE	11/13/14 Claimed off waivers (N.O.)
	Placed LB Nate Irving on injured reserve	8/31/13 Waived	DOERR, Ryan — P
11/18/04	Signed T Mark Asper to practice squad	BIBBS, Kapri — RB	8/15/13 Waived/injured
	Signed S Josh Bush to practice squad	5/16/14 Signed	DREESSEN, Joel — TE
11/22/14	Signed RB Jeremy Stewart to active roster	8/30/14 Waived	7/22/14 Released (failed physical)
11/22/11	Waived RB Kapri Bibbs	9/1/14 Signed to practice squad	DYSERT, Zac — QB
11/25/14	Signed K Connor Barth	10/20/14 Signed to active roster	8/30/14 Waived
11/23/14	Waived K Brandon McManus	11/22/14 Waived	
44/00/44			• • •
	Signed RB Kapri Bibbs to practice squad	11/26/14 Signed to practice squad	EWALD, Mitch — K
12/4/14	Signed K Brandon McManus to practice squad	BLAKE, Philip — C/G	7/23/14 Signed
	Released DE Gerald Rivers	8/31/13 Waived	8/26/14 Waived
12/6/14	Signed K Brandon McManus	BOREN, Justin — G	FARRELL, Mike — OL
	Waived WR Isaiah Burse	8/7/13 Waived/injured	12/31/13 Signed to future contract
12/8/14	Signed WR Isaiah Burse to practice squad	8/8/13 Placed on injured reserve	4/24/14 Waived
	Released T Mark Asper	10/15/13 Waived from injured reserve	FOKETI, Manase — T
12/10/14	Signed DE Gerald Rivers to practice squad	BRADLEY, Stewart — LB	8/26/13 Waived
12/13/14	Signed TE Dominique Jones to active roster	8/31/13 Placed on injured reserve	FORT, L.J. — LB
	Placed RB Montee Ball on injured reserve	BOYETT, John — S	12/31/13 Signed to future contract
	Placed S Quinton Carter on injured reserve	11/19/13 Signed to practice squad	8/30/14 Waived
12/16/14	Placed LB Danny Trevathan on injured reserve	2/4/14 Signed	FOWLER, Bennie — WR
12/10/14	Waived TE Dominique Jones	8/30/14 Waived	5/12/14 Signed
19/17/14	'		•
12/1//14	Signed S. Josh Bush to active roster		8/30/14 Waived
40/46/11	Signed G Jon Halapio to practice squad	BUMPHIS, Chad — WR	9/1/14 Signed to practice squad
12/18/14	Signed TE Dominique Jones	10/22/13 Signed to practice squad	
	Signed T DeMarcus Love to practice squad	11/27/13 Released	

	I	1
FUA, Sione — DT	8/25/14 Waived	MOORE, Brandon — DE
11/27/13 Signed	LATIMER, Cody — WR	11/27/13 Signed to practice squad
8/30/14 Released	6/2/14 Signed (draft choice)	12/31/13 Released
FUGA, Romney — DT	LATTA, Greg — DE	MOORE, Rahim — S
8/31/13 Waived	5/12/14 Signed	11/19/13 Placed on injured reserve-designated for
GARLAND, Ben — G	8/20/14 Waived/injured	return
8/31/13 Waived	8/22/14 Placed on injured reserve	MORRAH, Cameron — TE
9/1/13 Signed to practice squad	10/29/14 Waived from injured reserve	1/22/14 Signed
2/4/14 Signed	LENON, Paris — LB	8/30/14 Released
HAGG, Eric — S	8/20/13 Signed	MURPHY, Jerome — CB
12/31/13 Signed to future contract 7/22/14 Designated as reserve/retired	LILJA, Ryan — C/G 8/1/13 Signed	1/22/14 Signed to future contract 8/30/14 Released
G	8/1/13 Signed 8/31/13 Released	
HALAPIO, Jon — G	LOVE, DeMarcus — T	NELSON, Corey — LB 6/2/14 Signed (draft choice)
12/17/14 Signed to practice squad 1/13/15 Signed to future contract	12/18/14 Signed to practice squad	6/2/14 Signed (draft choice) NORWOOD, Jordan — WR
HARDIN, Greg — WR	MADISON, Ross — S	12/31/13 Signed to future contract
5/19/14 Signed	1/14/15 Signed to future contract	8/25/14 Placed on injured reserve
8/25/14 Waived	MALONE, Nigel — CB	O'CONNELL, Jake — TE
HAREWOOD, Ramon — T	8/1/13 Claimed off waivers (Pit.)	7/27/13 Signed
1/22/14 Signed to a future contract	8/26/13 Waived	8/31/13 Released
5/29/14 Waived	MARSH, Curtis — CB	ORTON, Greg — WR
HARRIS JR., Chris — CB	12/29/14 Signed to future contract	8/26/13 Waived
1/14/14 Placed on injured reserve	MARSHALL, Brandon — LB	8/27/13 Placed on injured reserve
HARRIS, Jerrell — LB	9/2/13 Signed to practice squad	10/8/13 Waived from injured reserve
1/22/14 Signed to a future contract	12/24/13 Signed to active roster	PAINTER, Vinston — T
8/25/14 Waived	MASON, Danny — LB	8/31/13 Waived
HESTER, Aaron — CB	1/5/15 Signed to a future contract	9/1/13 Signed to practice squad
8/31/13 Waived	MAYS, Joe — LB	1/14/14 Signed to active roster
HESTER, Jacob — RB	7/23/13 Released	8/30/14 Waived
9/1/13 Released	McCRAY, Larentee — LB	9/1/14 Signed to practice squad
HOLMES, Damien — LB	8/31/13 Placed on injured reserve	PALMER, Nathan — WR
8/31/13 Waived	McDERMOTT, Kevin — LS	12/24/13 Signed to practice squad
HUFF, Michael — S	9/2/14 Signed to practice squad	2/4/14 Signed
11/19/13 Signed	9/8/14 Released	8/30/14 Waived
IHENACHO, Duke — S	McDUFFIE, Quincy — WR	9/1/14 Signed to practice squad
8/30/14 Waived	8/26/13 Waived	9/3/14 Signed to active roster
IRVING, Nate — LB	8/27/13 Placed on injured reserve	9/9/14 Waived
11/13/14 Placed on injured reserve	McMANUS, Brandon — K	9/11/14 Signed to practice squad
JOHNSON, Jeremiah — RB	8/26/14 Acquired via trade from N.Y. Giants	PARADIS, Matt — C
8/31/13 Released	11/25/14 Waived	6/2/14 Signed (draft choice)
JONES, Dominique — TE	12/4/14 Signed to practice squad	8/30/14 Waived
9/9/14 Signed to practice squad	12/6/14 Signed to active roster	9/1/14 Signed to practice squad
12/13/14 Signed to active roster	McNEIL, Douglas — WR	PETERSON, Deangelo — TE
12/16/14 Waived	10/29/14 Signed to practice squad	8/6/13 Signed
12/18/14 Signed	MILLER, Ryan — OL	8/26/13 Waived
JUSTICE, Winston — T	12/31/13 Signed to future contract	PERICAK, Will — DT
9/18/13 Signed	8/30/14 Waived	7/30/14 Signed
8/25/14 Released	9/3/14 Signed to practice squad	8/25/14 Waived
KATZ, Ryan — QB	10/7/14 Released	PRATER, Matt — K
8/26/13 Waived	MILLER, Von — LB	10/3/14 Released
	10/04/10 Discard on injured recomes	DACNED Dage C
KAVEINGA, Uona — LB	12/24/13 Placed on injured reserve	RASNER, Ross — S
KAVEINGA, Uona — LB 8/26/13 Waived	MINCEY, Jeremy — DE	8/31/13 Waived
•	· · · · · · · · · · · · · · · · · · ·	
8/26/13 Waived	MINCEY, Jeremy — DE	8/31/13 Waived
8/26/13 Waived KELLEY, Jeremy — WR 12/29/14 Signed to future contract KING, Tavarres — WR	MINCEY, Jeremy — DE 12/17/13 Signed MITCHELL, Charles — S 1/22/14 Signed to future contract	8/31/13 Waived REED, Lucas — TE 7/27/13 Waived/injured 7/28/13 Placed on injured reserve
8/26/13 Waived KELLEY, Jeremy — WR 12/29/14 Signed to future contract KING, Tavarres — WR 8/31/13 Waived	MINCEY, Jeremy — DE 12/17/13 Signed MITCHELL, Charles — S 1/22/14 Signed to future contract 5/12/14 Waived	8/31/13 Waived REED, Lucas — TE 7/27/13 Waived/injured 7/28/13 Placed on injured reserve 8/2/13 Waived from injured reserve
8/26/13 Waived KELLEY, Jeremy — WR 12/29/14 Signed to future contract KING, Tavarres — WR 8/31/13 Waived 9/1/13 Signed to practice squad	MINCEY, Jeremy — DE 12/17/13 Signed MITCHELL, Charles — S 1/22/14 Signed to future contract 5/12/14 Waived 5/19/14 Signed	8/31/13 Waived REED, Lucas — TE 7/27/13 Waived/injured 7/28/13 Placed on injured reserve 8/2/13 Waived from injured reserve RIVERS, Gerald — DE
8/26/13 Waived KELLEY, Jeremy — WR 12/29/14 Signed to future contract KING, Tavarres — WR 8/31/13 Waived 9/1/13 Signed to practice squad 10/16/13 Signed to active roster	MINCEY, Jeremy — DE 12/17/13 Signed MITCHELL, Charles — S 1/22/14 Signed to future contract 5/12/14 Waived 5/19/14 Signed 8/25/14 Waived	8/31/13 Waived REED, Lucas — TE 7/27/13 Waived/injured 7/28/13 Placed on injured reserve 8/2/13 Waived from injured reserve RIVERS, Gerald — DE 10/15/14 Signed to practice squad
8/26/13 Waived KELLEY, Jeremy — WR 12/29/14 Signed to future contract KING, Tavarres — WR 8/31/13 Waived 9/1/13 Signed to practice squad 10/16/13 Signed to active roster 10/19/13 Waived	MINCEY, Jeremy — DE 12/17/13 Signed MITCHELL, Charles — S 1/22/14 Signed to future contract 5/12/14 Waived 5/19/14 Signed 8/25/14 Waived MOFFITT, John — G	8/31/13 Waived REED, Lucas — TE 7/27/13 Waived/injured 7/28/13 Placed on injured reserve 8/2/13 Waived from injured reserve RIVERS, Gerald — DE 10/15/14 Signed to practice squad 12/4/14 Released
8/26/13 Waived KELLEY, Jeremy — WR 12/29/14 Signed to future contract KING, Tavarres — WR 8/31/13 Waived 9/1/13 Signed to practice squad 10/16/13 Signed to active roster 10/19/13 Waived KONZ, Jameson — TE	MINCEY, Jeremy — DE 12/17/13 Signed MITCHELL, Charles — S 1/22/14 Signed to future contract 5/12/14 Waived 5/19/14 Signed 8/25/14 Waived MOFFITT, John — G 8/21/13 Acquired from Seattle in exchange for DT	8/31/13 Waived REED, Lucas — TE 7/27/13 Waived/injured 7/28/13 Placed on injured reserve 8/2/13 Waived from injured reserve RIVERS, Gerald — DE 10/15/14 Signed to practice squad 12/4/14 Released 12/10/14 Signed to practice squad
8/26/13 Waived KELLEY, Jeremy — WR 12/29/14 Signed to future contract KING, Tavarres — WR 8/31/13 Waived 9/1/13 Signed to practice squad 10/16/13 Signed to active roster 10/19/13 Waived KONZ, Jameson — TE 1/22/14 Signed to future contract	MINCEY, Jeremy — DE 12/17/13 Signed MITCHELL, Charles — S 1/22/14 Signed to future contract 5/12/14 Waived 5/19/14 Signed 8/25/14 Waived MOFFITT, John — G 8/21/13 Acquired from Seattle in exchange for DT Sealver Siliga	8/31/13 Waived REED, Lucas — TE 7/27/13 Waived/injured 7/28/13 Placed on injured reserve 8/2/13 Waived from injured reserve RIVERS, Gerald — DE 10/15/14 Signed to practice squad 12/4/14 Released 12/10/14 Signed to practice squad RENNER, Bryn — QB
8/26/13 Waived KELLEY, Jeremy — WR 12/29/14 Signed to future contract KING, Tavarres — WR 8/31/13 Waived 9/1/13 Signed to practice squad 10/16/13 Signed to active roster 10/19/13 Waived KONZ, Jameson — TE 1/22/14 Signed to future contract 8/30/14 Released	MINCEY, Jeremy — DE 12/17/13 Signed MITCHELL, Charles — S 1/22/14 Signed to future contract 5/12/14 Waived 5/19/14 Signed 8/25/14 Waived MOFFITT, John — G 8/21/13 Acquired from Seattle in exchange for DT Sealver Siliga 11/5/13 Placed on Exempt/Left Squad	8/31/13 Waived REED, Lucas — TE 7/27/13 Waived/injured 7/28/13 Placed on injured reserve 8/2/13 Waived from injured reserve RIVERS, Gerald — DE 10/15/14 Signed to practice squad 12/4/14 Released 12/10/14 Signed to practice squad RENNER, Bryn — QB 5/12/14 Signed
8/26/13 Waived KELLEY, Jeremy — WR 12/29/14 Signed to future contract KING, Tavarres — WR 8/31/13 Waived 9/1/13 Signed to practice squad 10/16/13 Signed to active roster 10/19/13 Waived KONZ, Jameson — TE 1/22/14 Signed to future contract 8/30/14 Released KOPPEN, Dan — C	MINCEY, Jeremy — DE 12/17/13 Signed MITCHELL, Charles — S 1/22/14 Signed to future contract 5/12/14 Waived 5/19/14 Signed 8/25/14 Waived MOFFITT, John — G 8/21/13 Acquired from Seattle in exchange for DT Sealver Siliga 11/5/13 Placed on Exempt/Left Squad 11/11/13 Placed on Reserve/Retired	8/31/13 Waived REED, Lucas — TE 7/27/13 Waived/injured 7/28/13 Placed on injured reserve 8/2/13 Waived from injured reserve RIVERS, Gerald — DE 10/15/14 Signed to practice squad 12/4/14 Released 12/10/14 Signed to practice squad RENNER, Bryn — QB 5/12/14 Signed 8/25/14 Waived
8/26/13 Waived KELLEY, Jeremy — WR 12/29/14 Signed to future contract KING, Tavarres — WR 8/31/13 Waived 9/1/13 Signed to practice squad 10/16/13 Signed to active roster 10/19/13 Waived KONZ, Jameson — TE 1/22/14 Signed to future contract 8/30/14 Released KOPPEN, Dan — C 7/29/13 Placed on injured reserve	MINCEY, Jeremy — DE 12/17/13 Signed MITCHELL, Charles — S 1/22/14 Signed to future contract 5/12/14 Waived 5/19/14 Signed 8/25/14 Waived MOFFITT, John — G 8/21/13 Acquired from Seattle in exchange for DT Sealver Siliga 11/5/13 Placed on Exempt/Left Squad 11/11/13 Placed on Reserve/Retired MONTGOMERY, Will — C	8/31/13 Waived REED, Lucas — TE 7/27/13 Waived/injured 7/28/13 Placed on injured reserve 8/2/13 Waived from injured reserve RIVERS, Gerald — DE 10/15/14 Signed to practice squad 12/4/14 Released 12/10/14 Signed to practice squad RENNER, Bryn — QB 5/12/14 Signed 8/25/14 Waived ROBINSON, Adrian — LB
8/26/13 Waived KELLEY, Jeremy — WR 12/29/14 Signed to future contract KING, Tavarres — WR 8/31/13 Waived 9/1/13 Signed to practice squad 10/16/13 Signed to active roster 10/19/13 Waived KONZ, Jameson — TE 1/22/14 Signed to future contract 8/30/14 Released KOPPEN, Dan — C	MINCEY, Jeremy — DE 12/17/13 Signed MITCHELL, Charles — S 1/22/14 Signed to future contract 5/12/14 Waived 5/19/14 Signed 8/25/14 Waived MOFFITT, John — G 8/21/13 Acquired from Seattle in exchange for DT Sealver Siliga 11/5/13 Placed on Exempt/Left Squad 11/11/13 Placed on Reserve/Retired	8/31/13 Waived REED, Lucas — TE 7/27/13 Waived/injured 7/28/13 Placed on injured reserve 8/2/13 Waived from injured reserve RIVERS, Gerald — DE 10/15/14 Signed to practice squad 12/4/14 Released 12/10/14 Signed to practice squad RENNER, Bryn — QB 5/12/14 Signed 8/25/14 Waived

ROBINSON, Gerell - TE 8/31/13 Waived 9/1/13 Signed to practice squad 2/5/14 Signed 8/30/14 Waived 9/1/14 Signed to practice squad ROBY, Bradley — CB 6/10/14 Signed (draft choice) SANDERS, Emmanuel — WR 3/16/14 Signed SANFORD, Brian - DE 8/5/14 Signed 8/30/14 Released SAULSBERRY, Quentin - C/G 8/26/13 Waived SCHOFIELD, Michael - OL 6/3/14 Signed (draft choice) SILIGA, Sealver - DT 8/21/13 Traded to Seattle in exchange for G John Moffitt SMITH, Quanterus - DE 8/31/13 Placed on injured reserve 1/10/15 Placed on injured reserve STERLING, Aslam — T 5/16/14 Signed 7/28/14 Waived (left squad) STEWART, Jeremy - RB 10/8/14 Signed to practice squad 11/22/14 Signed to active roster SULLEN, Jordan — CB 5/12/14 Signed 8/30/14 Waived TALIB, Aqib — CB 3/12/14 Signed TANYI, Lanston — DE 8/26/13 Waived THOMAS, Lamaar - WR 8/31/13 Waived THOMPSON, Juwan - RB 5/12/14 Signed THOMPSON, Zach — DE 9/1/14 Signed to practice squad TREVATHAN, Danny — LB 10/14/14 Placed on IR-designated for return 12/16/14 Placed on injured reserve VALLOS, Steve - C 7/29/13 Signed VAUGHN, Chase - LB 5/19/14 Signed 8/25/14 Waived/injured 9/29/14 Waived from injured reserve 12/29/14 Signed to future contract VICKERSON, Kevin — DT 11/27/13 Placed on injured reserve 8/30/14 Released WALTON, J.D. — C 8/27/13 Placed on Reserve/PUP 11/5/13 Activated from Reserve/PUP 12/17/13 Waived WARD, T.J. - S 3/12/14 Signed WARE, DeMarcus — DE 3/12/14 Signed WILLIAMS, Jerodis - RB 1/22/14 Signed to a future contract 8/25/14 Waived

WILLIAMS, Kyle - WR 12/29/14 Signed to future contract WILLIAMS, Sylvester - DT 7/25/13 Signed (draft choice) WILSON, Greg - WR 1/16/14 Signed to practice squad 2/4/14 Signed 8/25/14 Waived WOLFE, Derek - DE 1/14/14 Placed on injured reserve YOUBOTY, John - DE 8/31/13 Waived 9/1/13 Signed to practice squad 2/4/14 Signed 5/19/14 Placed on injured reserve YOUNG, Louis - CB 5/12/14 Signed 8/30/14 Waived

DENVER BRONCOS /	WEEK 17 / THROUG	H SUNDAY, DI	ECEMBER 28, 2014	
WON 12, LOST 4			* RUSHING	No. Yds Avg Long TD
09/07 W 31-24	Indianapolis		Anderson	179 849 4.7 27 8
09/14 W 24-17	Kansas City		Hillman	106 434 4.1 37t 3
09/21 L 20-26 OT	at Seattle Arizona	68,447 76,895	J. Thompson	54 272 5.0 47 3 55 172 3.1 23 1
10/05 W 41-20 10/12 W 31-17	arizona at New York Jets	•	Sanders	8 44 5.5 13 0
10/12 W 31-17 10/19 W 42-17	San Francisco		Stewart	6 22 3.7 16 0
10/13 W 12 17 10/23 W 35-21	San Diego		Bruton	1 13 13.0 13 0
11/02 L 21-43	at New England	68,756		2 3 1.5 3 0
11/09 W 41-17	at Oakland		Osweiler	8 0 0.0 4 0
11/16 L 7-22	at St. Louis		Manning	24 -24 -1.0 4 0
11/23 W 39-36	Miami	76,987	TEAM	443 1785 4.0 47 15
11/30 W 29-16	at Kansas City	76,894	OPPONENTS	349 1276 3.7 85t 9
12/07 W 24-17	Buffalo		* RECEIVING	No. Yds Avg Long TD
12/14 W 22-10	at San Diego	•	D. Thomas	111 1619 14.6 86t 11
12/22 L 28-37	at Cincinnati		Sanders	101 1404 13.9 48 9
12/28 W 47-14	Oakland Denv.	•	Welker J. Thomas	49 464 9.5 39t 2 43 489 11.4 35t 12
TOTAL FIRST DOWN		Opp. 311	Anderson	34 324 9.5 51t 2
Rushing	98	60	Hillman	21 139 6.6 16 1
Passing	227	219	Tamme	14 109 7.8 26t 2
Penalty	35	32	Ball	9 62 6.9 16 0
3rd Down: Made	/Att 94/213	81/222	Green	6 74 12.3 38 1
3rd Down Pct.	44.1	36.5	Caldwell	5 47 9.4 15 0
4th Down: Made	/Att 6/13	10/17	J. Thompson	4 25 6.3 14 0
4th Down Pct.	46.2	58.8	Latimer	2 23 11.5 14 0
POSSESSION AVG.	30:35	29:25	TEAM	399 4779 12.0 86t 40
TOTAL NET YARDS	6446	4883	OPPONENTS	399 3859 9.7 81t 29
Avg. Per Game	402.9	305.2	* INTERCEPTIONS	No. Yds Avg Long TD
Total Plays	1067 6.0	1032 4.7	Talib	4 62 15.5 33t 2 4 36 9.0 19 0
Avg. Per Play NET YARDS RUSHIN		1276	Moore Harris	3 52 17.3 38 0
Avg. Per Game	111.6	79.8	Ward	2 55 27.5 37 0
Total Rushes	443	349	Roby	2 0 0.0 0 0
NET YARDS PASSING		3607	Bush LG	1 5 5.0 5 0
Avg. Per Game	291.3	225.4	Bush TM	1 5 5.0 5 0
Sacked/Yards L	ost 17/118	41/252	Ware	1 3 3.0 3 0
Gross Yards	4779	3859	Marshall	1 0 0.0 0 0
Att./Completion		642/399	TEAM	18 213 11.8 38 2
Completion Pct		62.1	OPPONENTS	15 228 15.2 52 1
Had Intercepted		18	* PUNTING	No. Yds Avg Net TB In Lg B
PUNTS/AVERAGE NET PUNTING AVG.	69/44.2 69/37.6	88/45.9 88/40.9	Colquitt TEAM	69 3048 44.2 37.6 4 25 65 0 69 3048 44.2 37.6 4 25 65 0
PENALTIES/YARDS	120/1045	103/816	OPPONENTS	88 4035 45.9 40.9 7 23 71 0
FUMBLES/BALL LOS'		21/7	* PUNT RETURNS	Ret FC Yds Avg Long TD
TOUCHDOWNS	58	41	Burse	29 24 211 7.3 22 0
Rushing	15	9	Welker	11 3 74 6.7 19 0
Passing	40	29	Sanders	1 1 11 11.0 11 0
Returns	3	3	TEAM	41 28 296 7.2 22 0
* SCORE BY PERIO			OPPONENTS	33 19 371 11.2 84t 1
TEAM	91 151 131		* KICKOFF RETURNS	No. Yds Avg Long TD
OPPONENTS			Bolden	13 429 33.0 77 0
* SCORING TI J. Thomas 1:	D-Ru-Pa-Rt K-PAT 2		Caldwell Sanders	12 278 23.2 54 0 3 54 18.0 22 0
	0 0 0 0 41/41		Latimer	2 22 11.0 14 0
D. Thomas 1			Austin	1 12 12.0 12 0
Anderson 1			Burse	1 7 7.0 7 0
	0 0 0 0 15/15		TEAM	32 802 25.1 77 0
	9 0 9 0		OPPONENTS	35 905 25.9 80 0
	4 3 1 0		* FIELD GOALS	1-19 20-29 30-39 40-49 50+
-	3 3 0 0		Barth	2/ 2 4/ 4 5/ 5 3/ 4 1/1
	2 0 0 2		McManus	0/ 0 5/ 5 2/ 3 2/ 3 0/2
	2 0 2 0 2 0 2 0		TEAM OPPONENTS	2/ 2 9/ 9 7/ 8 5/ 7 1/3 0/ 0 8/ 8 6/ 8 7/ 9 2/3
	1 1 0 0			()()()()()()(2G,24G,30G,33G,
	1 0 0 1			19G,49G,44G)(49N)(49G,36G,35G,
	1 0 1 0		21G)	
	0 0 0 0)(24G)(44G,53N,41G)(37G)()
TEAM 5	8 15 40 3 56/56	24/29 1 482	(53N)(41N)(20G,28G))()(38G,33N)()()()()()
OPPONENTS 4)(20G,46B,28G)(33G,48G)(30G)
2-Pt Conv: Sande:	rs, D. Thomas, TN	1 2-2,		G,45G)(41G)(37G,29G,22G,55G,
OPP 1-3	44 ** **			5B, 30G, 37N) (37G, 49G, 23G) ()
			-	, Ward 2, Wolfe 1.5, Q. Carter
		_		TM 41, OPP 17 FUM/LOST: Manning
J. Thomas 1/0, J		rr r/r, cordi	ııcı I/U, HIIIMan I/	/0, Sanders 1/0, Tamme 1/1,
* PASSING	. Indupson 1/0 Att Cmr	Yds Cmp%	Yds/Att TD TD% Ir	nt Int% Long Sack/Lost Rating
Manning	-	_	2 7.92 39 6.5 15	-
Osweiler	10	4 52 40.0		
TEAM		99 4779 65.		
OPPONENTS	642 39	99 3859 62.3	L 6.01 29 4.5 18	3 2.8 81t 41/ 252 82.3

	DENVER BRONCOS FINAL 2014 REGULAR-SEASON DEFENSIVE STATISTICS (12-4) (based on press box totals)												
	PLAYER	TT	UT	AT	Sk.	Yds.	Int.	Yds.	TFL	QBH	PD	FF	FR
1	Brandon Marshall	110	88	22	2	17	1	0	11	2	9	1	0
2	T.J. Ward	74	60	14	2	23	2	55	6	5	6	0	0
3	Bradley Roby	64	62	2	1	3	2	0	5	1	13	2	1
4	Agib Talib	63	54	9	1	8	4	62	2	1	17	1	0
5	Von Miller	60	43	17	14	82.5	0	0	16	28	2	1	1
6	Chris Harris	55	51	4	1	2	3	52	6	1	18	1	1
7	Rahim Moore	50	44	6	0	0	4	36	0	0	5	2	1
8	Nate Irving	44	25	19	1	8	0	0	6	2	0	0	0
9	Malik Jackson	42	33	9	3	20	0	0	8	12	4	1	0
10	DeMarcus Ware	41	34	7	10	56.5	1	3	15	20	1	2	0
11	Derek Wolfe	35	24	11	1.5	1	0	0	0	4	1	0	0
12	Terrance Knighton	30	18	12	2	13.5	0	0	4	6	3	0	0
13	Steven Johnson	22	13	9	0.5	0.5	0	0	0	2	0	0	0
14	Sylvester Williams	21	17	4	0	0	0	0	4	2	1	0	0
	David Bruton	21	16	5	0	0	0	0	1	0	3	2	0
16	Kayvon Webster	19	18	1	0	0	0	0	0	0	2	0	0
17	Quinton Carter	17	13	4	1	6	0	0	1	1	1	1	0
	Todd Davis	17	9	8	0	0	0	0	1	0	2	0	0
19	Corey Nelson	13	7	6	0	0	0	0	0	1	1	0	0
20	Marvin Austin	12	8	4	0	0	0	0	0	1	0	0	0
21	Danny Trevathan	11	9	2	0	0	0	0	0	0	0	0	0
	Quanterus Smith	11	7	4	0	0	0	0	2	1	2	0	0
23	Omar Bolden	7	7	0	0	0	0	0	0	0	0	0	0
24	Lerentee McCray	6	4	2	1	11	0	0	0	1	1	1	0
25	Tony Carter	5	5	0	0	0	0	0	0	0	1	0	1
26	Mitch Unrein	1	1	0	0	0	0	0	0	0	0	0	0
	Lamin Barrow	1	0	1	0	0	0	0	0	0	0	0	0
28	Josh Bush	0	0	0	0	0	1	5	0	0	1	0	0
	TEAM	852	670	182	41	252	18	213	88	91	94	15	5

		S	PECIAL	TEAMS	STATIST	ICS (bas	ed on pr	ess box t	totals)
	PLAYER TT		UT	AT	FF	FR	ВК	ВР	TD
1	Omar Bolden 12) -	9	3	0	1	0	0	0
2	Steven Johnson 10)	8	2	0	1	0	0	0
3	Lamin Barrow 8	}	6	2	0	0	0	0	0
4	Andre Caldwell 5	j	4	1	0	0	0	0	0
	Virgil Green 5	j	3	2	0	0	0	0	0
6	Kayvon Webster 4		4	0	0	0	0	0	0
	Quinton Carter 4	ļ	4	0	0	0	0	0	0
	David Bruton 4		3	1	0	0	0	0	0
	Corey Nelson 4	ļ	3	1	0	0	0	0	0
10	Jacob Tamme 3	}	3	0	0	0	0	0	0
	Aaron Brewer 3	}	3	0	0	0	0	0	0
12	Brandon Marshall 2		2	0	0	0	0	0	0
	Todd Davis 2) -	2	0	0	0	0	0	0
	Josh Bush 2		2	0	0	0	0	0	0
	Jeremy Stewart 2		2	0	0	0	0	0	0
	Nate Irving 2		1	1	0	0	0	0	0
17	Bradley Roby 1		1	0	0	1	0	0	0
	Britton Colquitt 1		0	1	0	0	0	0	0
19	Derek Wolfe 0)	0	0	0	0	1	0	0
	Terrance Knighton 0)	0	0	0	0	1	0	0
	Isaiah Burse C		0	0	0	1	0	0	0
	TEAM 74	ļ	60	14	0	4	2	0	0

 $\textbf{MIS. TACKLES:} \ \text{Ramirez 3, J. Thomas 3, Manning 2, D. Thomas 2, Anderson 1,} \\$

Clady 1, Hillman 1, Sanders 1, Tamme 1, Welker 1

MIS. FUMBLE RECOVERIES: Welker 3, Caldwell 2, Clady 1,

Colquitt1, Manning 1, Tamme 1

MIS. FORCED FUMBLES: None

TWO-POINT CONVERSION STOPS: None

DEFENSIVE TOUCHDOWNS: Talib (22-yd. INT return at NYJ, 10/12),

Talib (33-yd. INT return at Cin., 12/22), T. Carter (20-yd. FUM return vs. Oak., 12/28)

BLOCKED PUNTS: None

BLOCKED KICKS: Knighton (BFG at Sea., 9/21), Wolfe (BFG at S.D., 12/14)

DENVER BRONCOS / WEEK	19 / THROUG	H SUNDAY, J	ANUARY 11, 2015 / 1	POSTSEASON
WON 0, LOST 1			* RUSHING	No. Yds Avg Long TD
01/11 L 13-24 Indi	anapolis.	76,867	Anderson	18 80 4.4 22 0
	Denv.	Opp.	Hillman	2 8 4.0 10 0
TOTAL FIRST DOWNS	19	23	TEAM	20 88 4.4 22 0
Rushing	6	6	OPPONENTS	28 99 3.5 20 1
Passing	10	15	* RECEIVING	No. Yds Avg Long TD
Penalty	3	2	Sanders	7 46 6.6 17 0
3rd Down: Made/Att	4/16	5/13	J. Thomas	6 53 8.8 32 0
3rd Down Pct.	25.0	38.5	Anderson	6 29 4.8 15 0
4th Down: Made/Att	1/2	0/0	D. Thomas	5 59 11.8 24 1
4th Down Pct.	50.0	0.0	Welker	1 20 20.0 20 0
POSSESSION AVG.	25:59	34:01	Green	1 4 4.0 4 0
TOTAL NET YARDS	288	364	TEAM	26 211 8.1 32 1
Avg. Per Game	288.0	364.0	OPPONENTS	27 265 9.8 32 2
Total Plays	68	71	* INTERCEPTIONS	No. Yds Avg Long TD
Avg. Per Play	4.2	5.1	Roby	1 2 2.0 2 0
NET YARDS RUSHING	88	99	Moore	1 0 0.0 0 0
Avg. Per Game	88.0	99.0	TEAM	2 2 1.0 2 0
Total Rushes	20	28	OPPONENTS	0 0 0
NET YARDS PASSING	200	265	* PUNTING	No. Yds Avg Net TB In Lg B
Avg. Per Game	200.0	265.0	Colquitt	6 244 40.7 39.5 0 1 48 0
Sacked/Yards Lost	2/11	0/0	TEAM	6 244 40.7 39.5 0 1 48 0
Gross Yards	211	265	OPPONENTS	4 169 42.3 37.5 1 1 46 0
Att./Completions	46/26	43/27	* PUNT RETURNS	Ret FC Yds Avg Long TD
Completion Pct.	56.5	62.8	Welker	1 0 -1 -1.0 -1 0
Had Intercepted	0	2	TEAM	1 0 -1 -1.0 -1 0
PUNTS/AVERAGE	6/40.7	4/42.3	OPPONENTS	3 0 7 2.3 9 0
NET PUNTING AVG.	6/39.5	4/37.5	* KICKOFF RETURNS	No. Yds Avg Long TD
PENALTIES/YARDS	2/8	10/67	OPPONENTS	2 32 16.0 32 0
FUMBLES/BALL LOST	1/1	0/0	* FIELD GOALS	1-19 20-29 30-39 40-49 50+
TOUCHDOWNS	1	3	Barth	0/ 0 0/ 0 0/ 0 2/ 2 0/0
Rushing	0	1	TEAM	0/ 0 0/ 0 0/ 0 2/ 2 0/0
Passing	1	2	OPPONENTS	0/ 0 0/ 0 1/ 1 0/ 1 0/0
Returns	0	0	Barth: (45G,41G)	
* SCORE BY PERIODS	Q1 Q2 Q3	Q4 OT PTS	TM: (45G,41G)	
TEAM	7 3 0		OPP: (44N,30G)	
OPPONENTS	0 14 7	3 0 24		
* SCORING TD-Ru-	Pa-Rt K-PAT	FG S PTS		
Barth 0 0	0 0 1/1	2/207		
D. Thomas 1 0	1 0	0 6		
TEAM 1 0	1 0 1/1	2/ 2 0 13		
OPPONENTS 3 1	2 0 3/3	1/2024		
2-Pt Conv: TM 0-0, OF				
SACKS: OPP 2	-			
FUM/LOST: Manning 1/1				
* PASSING	Att Cmp	Yds Cmp%	Yds/Att TD TD%	Int Int% Long Sack/Lost Rating
Manning	-	26 211 56.		0 0.0 32 2/ 11 75.5
TEAM		6 211 56.		0 0.0 32 2/ 11 75.5
OPPONENTS		265 62.		2 4.7 32 0/ 0 76.2
		. 200 02.		

DENVER BRONCOS 2014 POSTSEASON DEFENSIVE STATISTICS (0-1)													
(based on press box totals)													
	PLAYER	TT	UT	AT	Sk.	Yds.	Int.	Yds.	TFL	QBH	PD	FF	FR
1	Steven Johnson	6	5	1	0	0	0	0	0	0	0	0	0
	Von Miller	6	5	1	0	0	0	0	2	1	0	0	0
	Brandon Marshall	6	4	2	0	0	0	0	1	0	0	0	0
	Todd Davis	6	3	3	0	0	0	0	0	0	0	0	0
5	Aqib Talib	4	4	0	0	0	0	0	0	0	1	0	0
-	DeMarcus Ware	4	3	1	0	0	0	0	0	0	0	0	0
	Malik Jackson	4	1	3	0	0	0	0	0	1	0	0	0
8	Chris Harris Jr.	3	3	0	0	0	0	0	0	0	1	0	0
	David Bruton	3	3	0	0	0	0	0	0	0	0	0	0
	Marvin Austin	3	2	1	0	0	0	0	0	0	0	0	0
-	Derek Wolfe	3	2	1	0	0	0	0	0	1	0	0	0
	Terrance Knighton	3	1	2	0	0	0	0	0	1	0	0	0
13	Bradley Roby	2	2	0	0	0	1	2	0	0	1	0	0
	Rahim Moore	2	2	0	0	0	1	0	0	0	1	0	0
	T.J. Ward	2	2	0	0	0	0	0	0	0	2	0	0
	Lerentee McCray	2	1	1	0	0	0	0	0	0	0	0	0
17	Sylvester Williams	1	1	0	0	0	0	0	0	0	0	0	0
	TEAM	60	44	16	0	0	2	2	3	4	6	0	0
SPECIAL TEAMS STATISTICS (based on press box totals)													
	PLAYER	TT	UT	AT	FF	FR	BK	ВР	TD				
1	Omar Bolden	2	2	0	0	0	0	0	0				
2	Steven Johnson	1	1	0	0	0	0	0	0				
	Corey Nelson	1	1	0	0	0	0	0	0				
	Jeremy Stewart	1	1	0	0	0	0	0	0				
	TEAM	5	5	0	0	0	0	0	0				

MIS. TACKLES: Ramirez 1 MIS. FUMBLE RECOVERIES: None MIS. FORCED FUMBLES: None TWO-POINT CONVERSION STOPS: None **DEFENSIVE TOUCHDOWNS:** None **BLOCKED PUNTS:** None **BLOCKED KICKS:** None

				BRO	NCO	S 20	14 (MA£	E-BY	′-GA	ME F	PART	TICIF	ATI	ON									
	(2/6)	K.C. (9/14)	Sea. (9/21)	Ari. (10/5)	NYJ (10/12)	S.F. (10/19)	.D. (10/23)	.E. (11/2)	(11/9)	Stl. (11/16)	vs. Mia. (11/23)	K.C. (11/30)	Buf. (12/7)	S.D. (12/14)	Cin. (12/22)	(12/28)							-	vs. Ind. (1/11)
	vs. Ind. (9/7)	vs. K.C.	at Sea.	vs. Ari.	at NYJ (vs. S.F.	vs. S.D.	at N.E. (at Oak. (11/9)	at Stl. (1	rs. Mia.	at K.C. (vs. Buf.	at S.D. (at Cin. (vs. Oak.	_	_	s		DNP		NA	AFC-D vs
Anderson, C.J.		P	P	INA	P			P	P	RB	RB	RB	RB	RB	RB	RB	15	-	7	-	0		1	P
Austin, Marvin	P	Р	Р	P	Р	Р	Р	Р	Р	P	INA	P	Р	Р	Р	P	15	-	0	-	0	-	1	P
Ball, Montee Barrett, Shaquil	RB PS	RB PS	RB PS	PS PS	INA PS	INA	INA PS	INA PS	INA PS	P PS	INA PS	INA PS	INA PS	IR PS	IR PS	IR PS	5	-	0		0	-	8	IR P
Barrow, Lamin	Р	Р	Р	Р	Р	Р	Р	Р	Р	Р	MLB	Р	Р	Р	Р	Р	16	·	1	•	0	•	0	Р
Barth, Connor Bibbs, Kapri	NWT PS	NWT PS	NWT PS	NWT PS	NWT PS	NWT PS	NWT INA	NWT INA	NWT INA	NWT INA	NWT NWT	P PS	P PS	P PS	P PS	P PS	5	•	0	•	0	-	0	P PS
Bolden, Omar	P	P	P	P	P	P	INA	P	P	P	P	P	P	P	P	P	15	-	0	-	0	-	1	P
Brewer, Aaron	P P	P	P P	P	P	P P	P P	Р	P P	P P	P P	Р	P P	P P	P P	P	16	-	0	-	0		0	P
Bruton Jr., David Burse, Isaiah	P P	INA P	P	INA P	P P	P	P	P P	P	P	P	P P	NWT	PS	PS	SS PS	14	•	0	•	0	-	0	P PS
Bush, Josh	NWT	NWT	NWT	NWT	NWT	NWT	NWT	NWT	NWT	NWT	PS	PS	PS	PS	Р	Р	5*	-	0	-	0	-	3*	P
Caldwell, Andre Carter, Quinton	<u>Р</u>	P P	P P	WR P	P P	P P	WR P	P INA	P P	P P	P P	P P	P INA	P IR	P IR	P IR	16		0		0		0	P IR
Carter, Tony	P	INA	INA	P	INA	INA	P	P	INA	INA	INA	P	P	P P	INA	P P	8	•	0	-	0	-	8	INA
Clady, Ryan	LT	LT	LT	LT	LT	LT	LT	LT	LT	LT	LT	LT	LT	LT	LT	LT	16	-	16	-	0	-	0	LT
Clark, Chris Colquitt, Britton	RT P	RT P	RT P	RT P	RT P	P P	P P	P P	P P	P P	INA P	INA P	INA P	TE P	TE P	P P	13	-	7		0	-	3	TE P
Cornick, Paul	Р	P	P	P	P	RT	RT	RT	INA	P	TE	TE	TE	INA	INA	INA	12	-	6	-	0	-	4	INA
Davis, Todd	NWT	NWT	NWT	NWT	NWT	NWT	NWT	NWT	NWT	INA	P	P	P	P	WLB	WLB	9*	-	2	-	0	-	1	P
Franklin, Orlando Garland, Ben	LG INA	LG INA	LG INA	LG INA	LG INA	LG INA	LG INA	LG INA	LG P	LG P	LG P	LG P	LG P	LG P	LG P	LG P	16	-	16 0		0	-	8	LG P
Green, Virgil	TE	TE	TE	Р	Р	Р	Р	INA	INA	INA	TE	TE	TE	TE	TE	TE	13	-	9	-	0	-	3	TE
Harris Jr., Chris	RCB	RCB DNP	RCB P	RCB P	RCB	RCB	RCB P	RCB RB	RCB	RCB	RCB	RCB	RCB	RCB	RCB	RCB	16	•	16 4	•	0	-	7	RCB
Hillman, Ronnie Irving, Nate	INA MLB	MLB	MLB	MLB	RB MLB	RB MLB	MLB	MLB	RB INA	INA IR	INA IR	INA IR	INA IR	INA IR	INA IR	P IR	8	-	8	-	0	-	7	P IR
Jackson, Malik	Р	Р	Р	Р	Р	Р	Р	Р	Р	Р	RDE	Р	Р	Р	DT	DT	16	-	3	-	0	-	0	DT
Johnson, Steven Jones, Dominique	P NWT	P PS	P PS	P PS	P PS	P PS	INA PS	INA PS	MLB PS	MLB PS	PS PS	MLB PS	MLB PS	MLB P	MLB INA	MLB INA	14	•	7	•	0	-	2	MLB INA
Knighton, Terrance	NT	NT	NT	NT	NT	NT	NT	NT	NT	NT	NT	NT	NT	NT	NT	NT	16	-	16	-	0		0	NT
Latimer, Cody	Р	INA	INA	INA	INA	INA	Р	Р	Р	INA	Р	Р	INA	INA	Р	Р	8	-	0	·	0	•	8	INA
Manning, Peyton Marshall, Brandon	QB WLB	QB WLB	QB WLB	QB WLB	QB P	QB WLB	QB WLB	QB WLB	QB WLB	QB WLB	QB WLB	QB WLB	QB WLB	QB WLB	QB INA	QB INA	16 14	-	16 13	•	0	-	2	QB WLB
McCray, Lerentee	P	P	INA	INA	INA	P	P	P	P	P	P	P	P	P	P	P	13	-	0	-	0	-	3	P
McManus, Brandon	P	P	P	Р	P	Р	P	P	P	Р	P	NWT	P	P	P	P	15	-	0	•	0		0	P
Miller, Von Montgomery, Will	SLB P	SLB P	SLB P	SLB P	SLB P	SLB P	SLB P	SLB P	SLB C	SLB C	SLB C	SLB C	SLB C	SLB C	SLB C	SLB C	16 16	•	16 8	•	0	-	0	SLB C
Moore, Rahim	FS	FS	FS	FS	FS	FS	FS	FS	FS	FS	FS	FS	FS	FS	FS	FS	16	-	16	-	0	-	0	FS
Nelson, Corey	P DNP	P DNP	P DNP	P DNP	P DNP	P P	P DNP	P DNP	P P	P DNP	P DNP	P DNP	P DNP	P P	P DNP	P P	16	-	0	-	0		0	P DNP
Osweiler, Brock Palmer, Nathan	INA	PS	PS	PS	PS	PS	PS	PS	PS	PS	PS	PS	PS	PS	PS	PS	0	•	0	•	12 0		0	PS
Ramirez, Manny	С	С	С	С	С	С	С	С	RG	RG	RG	RG	RG	RG	RG	RG	16	-	16	-	0	-	0	RG
Roby, Bradley Sanders, Emmanuel	P WR	P WR	P WR	P WR	P WR	P WR	P WR	P WR	P WR	P WR	CB WR	LCB WR	P WR	P WR	P WR	P WR	16		16		0	-	0	P WR
Schofield, Michael	INA	INA	INA	INA	INA	INA	INA	INA	INA	INA	INA	INA	INA	INA	INA	INA	0	÷	0	-	0		16	INA
Smith, Quanterus	Р	Р	Р	Р	Р	P	P	Р	Р	Р	Р	Р	Р	Р	INA	Р	15	-	0	-	0	-	1	IR
Stewart, Jeremy Talib, Agib	NWT LCB	NWT LCB	NWT LCB	NWT LCB	PS LCB	PS LCB	PS LCB	PS LCB	PS LCB	PS LCB	LCB	P INA	LCB	LCB	LCB	LCB	15	-	15	-	0	-	0	P LCB
Tamme, Jacob	Р	Р	Р	Р	Р	Р	Р	Р	Р	Р	Р	Р	Р	INA	Р	Р	15		0		0		1	P
Thomas, Demaryius	WR	WR	WR	WR	WR	WR	WR	WR	WR	WR	WR	WR	WR	WR	WR	WR	16	-	16	-	0	-	0	WR
Thomas, Julius Thompson, Juwan	TEP	TE P	TE P	TE P	TE P	TE P	TE P	TE P	TE P	TE P	INA P	INA P	DNP P	P P	P P	P INA	13 15	-	10	-	0	-	2	P INA
Trevathan, Danny	INA	INA	INA	P	WLB	IR	IR	IR	IR	IR	IR	IR	IR	P	IR	IR	3	-	1	-	0		3	IR
Unrein, Mitch	INA RG	P RG	INA RG	INA	INA RG	INA	INA RG	P RG	P RT	P RT	P RT	P RT	Р	INA RT	P RT	INA RT	16	-	0 16		0		8	INA RG
Vasquez, Louis Ward, T.J.	SS	SS	SS	RG SS	SS	RG SS	SS	SS	SS	SS	SS	SS	RT SS	SS	SS	INA	15	-	15	-	0	-	1	SS
Ware, DeMarcus	RDE	RDE	RDE	RDE	RDE	RDE	RDE	RDE	RDE	RDE	Р	RDE	RDE	RDE	RDE	RDE	16	-	15	-	0	-	0	RDE
Webster, Kayvon Welker, Wes	INA SUS	SUS	<u>Р</u> Р	P WR	P WR	P WR	P WR	P WR	P WR	P WR	P P	INA P	INA P	INA P	P P	P WR	12 14	•	<u>0</u> 8	•	0		0	P P
Williams, Sylvester	DT	DT	DT	DT	DT	DT	DT	DT	DT	DT	P	DT	DT	DT	P	P	16	-	13	-	0		0	P
Wolfe, Derek	LDE	LDE	LDE	LDE	LDE	LDE	LDE	LDE	LDE	LDE	LDE	LDE	LDE	LDE	LDE	LDE	16	-	16	-	0	-	0	LDE
				K	ET: IK-INJ	ureu reserv	e, INA-INA				ot with tear or NFL team		ace squad	, ouo-sus	hennea									

2014 GAME-BY-GAME STARTERS

OFFENSE											
GAME	WR	LT	LG	C	RG	RT	TE	WR	WR	QB	RB
vs. Ind. (9/7)	D. Thomas	Clady	Franklin	Ramirez	Vasquez	Clark	J. Thomas	Sanders	Green (TE)	Manning	Ball
vs. K.C. (9/14)	D. Thomas	Clady	Franklin	Ramirez	Vasquez	Clark	J. Thomas	Sanders	Green (TE)	Manning	Ball
at Sea. (9/21)	D. Thomas	Clady	Franklin	Ramirez	Vasquez	Clark	J. Thomas	Sanders	Green (TE)	Manning	Ball
vs. Ari. (10/5)	D. Thomas	Clady	Franklin	Ramirez	Vasquez	Clark	J. Thomas	Sanders	Welker	Manning	Caldwell (WR)
at NYJ (10/12)	D. Thomas	Clady	Franklin	Ramirez	Vasquez	Clark	J. Thomas	Sanders	Welker	Manning	Hillman
vs. S.F. (10/19)	D. Thomas	Clady	Franklin	Ramirez	Vasquez	Cornick	J. Thomas	Sanders	Welker	Manning	Hillman
vs. S.D. (10/23)	D. Thomas	Clady	Franklin	Ramirez	Vasquez	Cornick	J. Thomas	Sanders	Welker	Manning	Caldwell (WR)
at N.E. (11/2)	D. Thomas	Clady	Franklin	Ramirez	Vasquez	Cornick	J. Thomas	Sanders	Welker	Manning	Hillman
at Oak. (11/9)	D. Thomas	Clady	Franklin	Montgomery	Ramirez	Vasquez	J. Thomas	Sanders	Welker	Manning	Hillman
at Stl. (11/16)	D. Thomas	Clady	Franklin	Montgomery	Ramirez	Vasquez	J. Thomas	Sanders	Welker	Manning	Anderson
vs. Mia. (11/23)	D. Thomas	Clady	Franklin	Montgomery	Ramirez	Vasquez	Cornick	Sanders	Green (TE)	Manning	Anderson
at K.C. (11/30)	D. Thomas	Clady	Franklin	Montgomery	Ramirez	Vasquez	Cornick	Sanders	Green (TE)	Manning	Anderson
vs. Buf. (12/7)	D. Thomas	Clady	Franklin	Montgomery	Ramirez	Vasquez	Cornick	Sanders	Green (TE)	Manning	Anderson
at S.D. (12/14)	D. Thomas	Clady	Franklin	Montgomery	Ramirez	Vasquez	Clark	Sanders	Green (TE)	Manning	Anderson
at Cin. (12/22)	D. Thomas	Clady	Franklin	Montgomery	Ramirez	Vasquez	Clark	Sanders	Green (TE)	Manning	Anderson
vs. Oak. (12/28)	D. Thomas	Clady	Franklin	Montgomery	Ramirez	Vasquez	Green	Sanders	Welker	Manning	Anderson
vs. Ind. (1/11) AFC-D	D. Thomas	Clady	Franklin	Montgomery	Ramirez	Vasquez	Clark	Sanders	Green (TE)	Manning	Anderson
DEFENSE											
GAME	LE	DT	NT	RE	SLB	MLB	WLB	LCB	RCB	SS	FS
vs. Ind. (9/7)	Wolfe	Williams	Knighton	Ware	Miller	Irving	Marshall	Talib	Harris Jr.	Ward	Moore
vs. K.C. (9/14)	Wolfe	Williams	Knighton	Ware	Miller	Irving	Marshall	Talib	Harris Jr.	Ward	Moore
at Sea. (9/21)	Wolfe	Williams	Knighton	Ware	Miller	Irving	Marshall	Talib	Harris Jr.	Ward	Moore
vs. Ari. (10/5)	Wolfe	Williams	Knighton	Ware	Miller	Irving	Marshall	Talib	Harris Jr.	Ward	Moore
at NYJ (10/12)	Wolfe	Williams	Knighton	Ware	Miller	Irving	Trevathan	Talib	Harris Jr.	Ward	Moore
vs. S.F. (10/19)	Wolfe	Williams	Knighton	Ware	Miller	Irving	Marshall	Talib	Harris Jr.	Ward	Moore
vs. S.D. (10/23)	Wolfe	Williams	Knighton	Ware	Miller	Irving	Marshall	Talib	Harris Jr.	Ward	Moore
at N.E. (11/2)	Wolfe	Williams	Knighton	Ware	Miller	Irving	Marshall	Talib	Harris Jr.	Ward	Moore
at Oak. (11/9)	Wolfe	Williams	Knighton	Ware	Miller	Johnson	Marshall	Talib	Harris Jr.	Ward	Moore
at Stl. (11/16)	Wolfe	Williams	Knighton	Ware	Miller	Johnson	Marshall	Talib	Harris Jr.	Ward	Moore
vs. Mia. (11/23)	Wolfe	Roby (CB)	Knighton	Jackson	Miller	Barrow	Marshall	Talib	Harris Jr.	Ward	Moore
at K.C. (11/30)	Wolfe	Williams	Knighton	Ware	Miller	Johnson	Marshall	Roby	Harris Jr.	Ward	Moore
vs. Buf. (12/7)	Wolfe	Williams	Knighton	Ware	Miller	Johnson	Marshall	Talib	Harris Jr.	Ward	Moore
at S.D. (12/14)	Wolfe	Williams	Knighton	Ware	Miller	Johnson	Marshall	Talib	Harris Jr.	Ward	Moore
at Cin. (12/22)	Wolfe	Jackson	Knighton	Ware	Miller	Johnson	Davis	Talib	Harris Jr.	Ward	Moore
vs. Oak. (12/28)	Wolfe	Jackson	Knighton	Ware	Miller	Johnson	Davis	Talib	Harris Jr.	Bruton Jr.	Moore
vs. Ind. (1/11) AFC-D	Wolfe	Jackson	Knighton	Ware	Miller	Johnson	Marshall	Talib	Harris Jr.	Ward	Moore

BRONCOS 2014 OFFENSIVE PLAY-TIME ANALYSIS

						ANALISIS			
	vs. Ind. (9/7)	vs. K.C. (9/14)	at Sea. (9/21)	vs. Ari. (10/5)	at NYJ (10/12)	vs. S.F. (10/19)	vs. S.D. (10/23)	at N.E. (11/2)	
	vs. IIIu. (5/1)	VS. N.O. (5/14)	at 56a. (5/21)	VS. AII. (10/0)	at N13 (10/12)	V3. U.I. (10/13)	V3. U.D. (10/20)	at N.L. (11/2)	
_	Off. Pct. ST Pct.	Off. Pct. ST Pct.	Off. Pct. ST Pct.	Off. Pct. ST Pct.	Off. Pct. ST Pct.	Off. Pct. ST Pct.	Off. Pct. ST Pct.	Off. Pct. ST Pct.	
Anderson, C.J.	8 10.8% 7 24.1%	12 24.5% 1 4.5%	3 4.2% 0 0.0%	0 0.0% 0 0.0%	1 1.4% 1 2.9%	9 15.0% 5 16.7%	2 2.9% 5 18.5%	18 22.5% 10 30.3%	
Ball, Montee	66 89.2% 0 0.0%	37 75.5% 0 0.0%	54 75.0% 0 0.0%	30 37.0% 0 0.0%	0 0.0% 0 0.0%	0 0.0% 0 0.0%	0 0.0% 0 0.0%	0 0.0% 0 0.0%	
Bibbs, Kapri	0 0.0% 0 0.0%	0 0.0% 0 0.0%	0 0.0% 0 0.0%	0 0.0% 0 0.0%	0 0.0% 0 0.0%	0 0.0% 0 0.0%	0 0.0% 0 0.0%	0 0.0% 0 0.0%	
Burse, Isaiah	0 0.0% 7 24.1%	0 0.0% 2 9.1%	0 0.0% 8 25.0%	0 0.0% 13 31.7%	0 0.0% 7 20.0%	4 6.7% 6 20.0%	0 0.0% 4 14.8%	0 0.0% 5 15.2%	
Caldwell, Andre	40 54.1% 3 10.3% 74 100.0% 5 17.2%	5 10.2% 4 18.2% 49 100.0% 4 18.2%	2 2.8% 7 21.9% 72 100.0% 2 6.3%	6 7.4% 13 31.7% 81 100.0% 8 19.5%	3 4.3% 9 25.7% 70 100.0% 6 17.1%	20 33.3% 1 3.3% 54 90.0% 6 20.0%	8 11.8% 17 63.0% 68 100.0% 6 22.2%	9 11.3% 19 57.6% 80 100.0% 4 12.1%	
Clady, Ryan Clark, Chris	74 100.0% 5 17.2%	49 100.0% 4 18.2%	72 100.0% 2 6.3%	81 100.0% 8 19.5%	70 100.0% 6 17.1%	10 16.7% 9 30.0%	10 14.7% 9 33.3%	2 2.5% 14 42.4%	
Cornick, Paul	0 0.0% 8 27.6%	0 0.0% 8 36.4%	0 0.0% 7 21.9%	10 12.3% 13 31.7%	21 30.0% 10 28.6%	60 100.0% 6 20.0%	68 100.0% 6 22.2%	80 100.0% 4 12.1%	
Franklin, Orlando	74 100.0% 5 17.2%	49 100.0% 4 18.2%	72 100.0% 2 6.3%	81 100.0% 8 19.5%	70 100.0% 6 17.1%	60 100.0% 6 20.0%	68 100.0% 6 22.2%	80 100.0% 4 12.1%	
Garland, Ben	0 0.0% 0 0.0%	0 0.0% 0 0.0%	0 0.0% 0 0.0%	0 0.0% 0 0.0%	0 0.0% 0 0.0%	0 0.0% 0 0.0%	0 0.0% 0 0.0%	0 0.0% 0 0.0%	
Green, Virgil	42 56.8% 16 55.2%	15 30.6% 12 54.5%	12 16.7% 3 9.4%	5 6.2% 18 43.9%	15 21.4% 23 65.7%	17 28.3% 14 46.7%	13 19.1% 20 74.1%	0 0.0% 0 0.0%	
Hillman, Ronnie	0 0.0% 0 0.0%	0 0.0% 0 0.0%	14 19.4% 0 0.0%	39 48.1% 0 0.0%	52 74.3% 0 0.0%	37 61.7% 0 0.0%	52 76.5% 0 0.0%	50 62.5% 0 0.0%	
Jones, Dominique	0 0.0% 0 0.0%	0 0.0% 0 0.0%	0 0.0% 0 0.0%	0 0.0% 0 0.0%	0 0.0% 0 0.0%	0 0.0% 0 0.0%	0 0.0% 0 0.0%	0 0.0% 0 0.0%	
Latimer, Cody	0 0.0% 10 34.5%	0 0.0% 0 0.0%	0 0.0% 0 0.0%	0 0.0% 0 0.0%	0 0.0% 0 0.0%	0 0.0% 0 0.0%	0 0.0% 3 11.1%	2 2.5% 9 27.3%	
Manning, Peyton	74 100.0% 0 0.0%	49 100.0% 0 0.0%	72 100.0% 0 0.0% 0 0.0% 2 6.3%	81 100.0% 0 0.0%	70 100.0% 0 0.0% 0 0.0% 6 17.1%	51 85.0% 0 0.0%	68 100.0% 0 0.0% 0 0.0% 6 22.2%	80 100.0% 0 0.0% 1 1.3% 4 12.1%	
Montgomery, Will Osweiler, Brock	0 0.0% 5 17.2% 0 0.0% 0 0.0%	0 0.0% 4 18.2% 0 0.0% 0 0.0%	0 0.0% 2 6.3% 0 0.0% 0 0.0%	0 0.0% 8 19.5% 0 0.0% 0 0.0%	0 0.0% 6 17.1% 0 0.0% 0 0.0%	6 10.0% 6 20.0% 9 15.0% 0 0.0%	0 0.0% 6 22.2% 0 0.0% 0 0.0%	1 1.3% 4 12.1% 0 0.0% 0 0.0%	
Palmer, Nathan	0 0.0% 0 0.0%	0 0.0% 0 0.0%	0 0.0% 0 0.0%	0 0.0% 0 0.0%	0 0.0% 0 0.0%	0 0.0% 0 0.0%	0 0.0% 0 0.0%	0 0.0% 0 0.0%	
Ramirez, Manny	74 100.0% 0 0.0%	49 100.0% 0 0.0%	72 100.0% 1 3.1%	81 100.0% 8 19.5%	70 100.0% 6 17.1%	60 100.0% 6 20.0%	68 100.0% 0 0.0%	80 100.0% 0 0.0%	
Sanders, Emmanuel	69 93.2% 2 6.9%	48 98.0% 0 0.0%	71 98.6% 1 3.1%	77 95.1% 0 0.0%	69 98.6% 0 0.0%	49 81.7% 0 0.0%	60 88.2% 1 3.7%	73 91.3% 2 6.1%	
Schofield, Michael	0 0.0% 0 0.0%	0 0.0% 0 0.0%	0 0.0% 0 0.0%	0 0.0% 0 0.0%	0 0.0% 0 0.0%	0 0.0% 0 0.0%	0 0.0% 0 0.0%	0 0.0% 0 0.0%	
Stewart, Jeremy	0 0.0% 0 0.0%	0 0.0% 0 0.0%	0 0.0% 0 0.0%	0 0.0% 0 0.0%	0 0.0% 0 0.0%	0 0.0% 0 0.0%	0 0.0% 0 0.0%	0 0.0% 0 0.0%	
Tamme, Jacob	10 13.5% 20 69.0%	37 75.5% 12 54.5%	16 22.2% 25 78.1%	6 7.4% 29 70.7%	11 15.7% 17 48.6%	10 16.7% 16 53.3%	9 13.2% 15 55.6%	37 46.3% 26 78.8%	
Thomas, Demaryius	66 89.2% 2 6.9%	45 91.8% 0 0.0%	70 97.2% 0 0.0%	79 97.5% 0 0.0%	66 94.3% 0 0.0%	40 66.7% 0 0.0%	62 91.2% 1 3.7%	73 91.3% 0 0.0%	
Thomas, Julius	68 91.9% 2 6.9% 1 1.4% 11 37.9%	46 93.9% 0 0.0% 0 0.0% 6 27.3%	70 97.2% 0 0.0% 1 1.4% 14 43.8%	77 95.1% 0 0.0% 8 9.9% 5 12.2%	62 88.6% 0 0.0% 17 24.3% 0 0.0%	48 80.0% 0 0.0% 14 23.3% 7 23.3%	59 86.8% 1 3.7% 12 17.6% 6 22.2%	78 97.5% 0 0.0% 11 13.8% 19 57.6%	
Thompson, Juwan Vasquez, Louis	74 100.0% 5 17.2%	49 100.0% 4 18.2%	1 1.4% 14 43.8% 72 100.0% 1 3.1%	8 9.9% 5 12.2% 81 100.0% 0 0.0%	17 24.3% 0 0.0% 70 100.0% 0 0.0%	14 23.3% 7 23.3% 54 90.0% 0 0.0%	68 100.0% 6 22.2%	11 13.8% 19 57.6% 80 100.0% 4 12.1%	
Welker, Wes	0 0.0% 0 0.0%								
		0 0.0% 0 0.0%	47 65.3% 0 0.0%	68 84.0% 0 0.0%	33 47.1% 0 0.0%	48 80.0% 0 0.0%	53 77.9% 0 0.0%	46 57.5% 0 0.0%	
,		0 0.0% 0 0.0%	47 65.3% 0 0.0%	68 84.0% 0 0.0%	33 47.1% 0 0.0%	48 80.0% 0 0.0%		46 57.5% 0 0.0%	D 0 T. I. I.
	at Oak. (11/9)	at Stl. (11/16)	vs. Mia. (11/23)	at K.C. (11/30)	33 47.1% 0 0.0% vs. Buf. (12/7)	at S.D. (12/14)	at Cin. (12/22)	vs. Oak. (12/28)	Reg. Season Totals
	at Oak. (11/9)	at Stl. (11/16)	vs. Mia. (11/23)	at K.C. (11/30)	vs. Buf. (12/7)	at S.D. (12/14)	at Cin. (12/22)	vs. Oak. (12/28)	-
Anderson, C.J.			•	•	•	-	•	•	Reg. Season Totals Off. Pct. ST Pct. 495 43.9% 31 6.3%
	at Oak. (11/9) Off. Pct. ST Pct.	at Stl. (11/16) Off. Pct. ST Pct.	vs. Mia. (11/23) Off. Pct. ST Pct.	at K.C. (11/30) Off. Pct. ST Pct.	vs. Buf. (12/7) Off. Pct. ST Pct.	at S.D. (12/14) Off. Pct. ST Pct.	at Cin. (12/22) Off. Pct. ST Pct.	vs. Oak. (12/28) Off. Pct. ST Pct.	Off. Pct. ST Pct.
Anderson, C.J. Ball, Montee Bibbs, Kapri	at Oak. (11/9) Off. Pct. ST Pct. 41 51.3% 0 0.0% 0 0.0% 0 0.0% 0 0.0% 0 0.0%	at Stl. (11/16) Off. Pct. ST Pct. 64 92.8% 0 0.0% 4 5.8% 0 0.0% 0 0.0% 0 0.0%	vs. Mia. (11/23) Off. Pct. ST Pct. 67 89.3% 1 3.7% 0 0.0% 0 0.0% 0 0.0% 0 0.0%	at K.C. (11/30) Off. Pct. ST Pct. 70 85.4% 0 0.0% 0 0.0% 0 0.0% 0 0.0% 0 0.0%	vs. Buf. (12/7) Off. Pct. ST Pct. 43 78.2% 1 4.5% 0 0.0% 0 0.0% 0 0.0% 0 0.0%	at S.D. (12/14) Off. Pct. ST Pct. 58 87.9% 0 0.0% 0 0.0% 0 0.0% 0 0.0% 0 0.0%	at Cin. (12/22) Off. Pct. ST Pct. 63 91.3% 0 0.0% 0 0.0% 0 0.0% 0 0.0% 0 0.0%	VS. Oak. (12/28) Off. Pct. ST Pct. 36 46.2% 0 0.0% 0 0.0% 0 0.0% 0 0.0% 0 0.0% 0 0.0% 0 0.0%	Off. Pct. ST Pct. 495 43.9% 31 6.3% 191 16.9% 0 0.0% 0 0.0% 0 0.0%
Anderson, C.J. Ball, Montee Bilbs, Kapri Burse, Isalah	at Oak. (11/9) Off. Pet. ST Pet. 41 51.3% 0 0.0% 0 0.0% 0 0.0% 0 0.0% 0 0.0% 12 15.0% 9 25.0%	at Stl. (11/16) off. Pet. ST Pet. 64 92.8% 0 0.0% 4 5.8% 0 0.0% 0 0.0% 0 0.0% 2 2.9% 6 22.2%	vs. Mia. (11/23) off. Pet. ST Pet. 67 89.3% 1 3.7% 0 0.0% 0 0.0% 0 0.0% 0 0.0% 0 0.0% 3 11.1%	at K.C. (11/30) Off. Pct. ST Pct. 70 85.4% 0 0.0% 0 0.0% 0 0.0% 0 0.0% 0 0.0% 0 0.0% 0 0.0% 0 0.0% 0 0.0% 0 0.0% 0 0.0% 5 15.6%	off. Pct. ST Pct. 43 78.2% 1 4.5% 0 0.0% 0 0.0% 0 0.0% 0 0.0% 0 0.0% 0 0.0% 0 0.0% 0 0.0%	at S.D. (12/14) Off. Pct. ST Pct. 58 87.9% 0 0.0% 0 0.0% 0 0.0% 0 0.0% 0 0.0% 0 0.0% 0 0.0%	at Cin. (12/22) Off. Pct. ST Pct. 63 91.3% 0 0.0% 0 0.0% 0 0.0% 0 0.0% 0 0.0% 0 0.0% 0 0.0%	off. Pct. ST Pct. 36 46.2% 0 0.0% 0 0.0% 0 0.0% 0 0.0% 0 0.0% 0 0.0% 0 0.0% 0 0.0% 0 0.0%	Off. Pct. ST Pct. 495 43.9% 31 6.3% 191 16.9% 0 0.0% 0 0.0% 0 0.0% 18 1.6% 75 15.2%
Anderson, C.J. Ball, Montee Bibbs, Kapri Burse, Isalah Caldwell, Andre	at Oak. (11/9) Off. Pet. ST Pet. 41 51.3% 0 0.0% 0 0.0% 0 0.0% 0 0.0% 0 0.0% 12 15.0% 9 25.0% 17 21.3% 22 61.1%	at Stl. (11/16) Off. Pct. ST Pct. 64 92.8% 0 0.0% 4 5.8% 0 0.0% 0 0.0% 0 0.0% 2 2.9% 6 22.2% 34 49.3% 17 63.0%	vs. Mia. (11/23) off. Pet. ST Pet. 67 89.3% 1 3.7% 0 0.0% 0 0.0% 0 0.0% 0 0.0% 0 0.0% 3 11.1% 3 4.0% 12 24.4%	at K.C. (11/30) Off. Pct. ST Pct. 70 85.4% 0 0.0% 0 0.0% 0 0.0% 0 0.0% 5 15.6% 1 1.2% 19 59.4%	VS. Buf. (12/7) Off. Pct. ST Pct. 43 78.2% 1 4.5% 0 0.0% 0 0.0% 0 0.0% 0 0.0% 0 0.0% 0 0.0% 8 14.5% 15 68.2%	at S.D. (12/14) Off. Pct. ST Pct. 58 87.9% 0 0.0% 0 0.0% 0 0.0% 0 0.0% 0 0.0% 0 0.0% 17 65.0% 4 6.1% 17 65.0%	at Cin. (12/22) Off. Pct. ST Pct. 63 91.3% 0 0.0% 0 0.0% 0 0.0% 0 0.0% 0 0.0% 0 0.0% 0 0.0% 0 0.0% 10 4.4%	Off. Pet. ST Pct. 36 46.2% 0 0.0% 0 0.0% 0 0.0% 0 0.0% 0 0.0% 0 0.0% 0 0.0% 2 26.5% 22 61.1%	Off. Pct. ST Pct. 495 43.9% 31 6.3% 191 16.9% 0 0.0% 0 0.0% 0 0.0% 18 1.6% 75 15.2% 181 16.0% 213 43.3%
Anderson, C.J. Ball, Montee Bibbs, Kapri Burse, Isalah Caldwell, Andre Clady, Ryan	at Oak. (11/9) Off. Pct. ST Pct. 41 51.0% 0 0.0% 0 0.0% 0 0.0% 0 0.0% 0 0.0% 12 15.0% 9 25.0% 17 21.3% 22 61.1% 63 78.8% 7 19.4%	at StI. (11/16) Off. Pet. ST Pet. 64 92.8% 0 0.0% 4 5.8% 0 0.0% 0 0.0% 0 0.0% 2 2.9% 6 22.2% 34 49.3% 17 63.0% 69 100.0% 1 3.7%	VS. Mia. (11/23) Off. Pet. ST Pet. 67 89.3% 1 3.7% 0 0.0% 0 0.0% 0 0.0% 0 0.0% 0 0.0% 3 11.1% 3 4.0% 12 44.4% 75 100.0% 6 22.2%	at K.C. (11/30) Off. Pct. ST Pct. 70 85.4% 0 0.0% 0 0.0% 0 0.0% 0 0.0% 5 15.6% 1 1.2% 19 59.4% 82 100.0% 7 21.9%	VS. Buf. (12/7) Off. Pet. ST Pet. 43 78.2% 1 4.5% 0 0.0% 0 0.0% 0 0.0% 0 0.0% 0 0.0% 0 0.0% 8 14.5% 15 68.2% 55 100.0% 4 18.2%	at S.D. (12/14) Off. Pct. ST Pct. 58 87.9% 0 0.0% 0 0.0% 0 0.0% 0 0.0% 0 0.0% 0 0.0% 0 0.0% 4 6.1% 17 63.0% 13 19.7% 1 3.7%	at Cin. (12/22) Off. Pct. ST Pct. 63 91.03% 0 0.03% 0 0.03% 0 0.03% 0 0.03% 0 0.03% 0 0.03% 0 0.03% 0 0.03% 16 44.4% 69 100.03% 0 0.03%	Off. Pct. ST Pct. 36 46.2% 0 0.0% 0 0.0% 0 0.0% 0 0.0% 0 0.0% 0 0.0% 0 0.0% 0 0.0% 0 0.1% 21 26.9% 22 61.1% 78 100.0% 9 25.0%	Off. Pct. ST Pct. 495 43.9% 31 6.3% 191 16.9% 0 0.0% 0 0.0% 0 0.0% 18 1.6% 75 15.2% 181 16.0% 213 43.3% 1052 93.3% 76 15.4%
Anderson, C.J. Bail, Montee Bibbs, Kapri Burse, Isaiah Caldwell, Andre Clady, Ryan Clark, Chris	at Oak. (11/9) Off. Pct. ST Pct. 41 51.3% 0 0.0% 0 0.0% 0 0.0% 0 0.0% 0 0.0% 12 15.0% 9 25.0% 17 21.3% 22 61.1% 63 78.8% 7 19.4% 17 21.3% 7 19.4%	at Stl. (11/16) off. Pet. ST Pet. 64 92.8% 0 0.0% 4 5.8% 0 0.0% 0 0.0% 0 0.0% 2 2.9% 6 22.2% 34 49.3% 17 63.0% 69 100.0% 1 3.7% 0 0.0% 1 3.7%	vs. Mia. (11/23) off. Pct. ST Pct. 67 89.3% 1 3.7% 0 0.0% 0 0.0% 0 0.0% 3 11.1% 3 4.0% 12 44.4% 75 100.0% 6 22.2% 0 0.0% 0 0.0%	at K.C. (11/30) Off. Pct. ST Pct. 70 85.4% 0 0.0% 0 0.0% 0 0.0% 0 0.0% 0 0.0% 0 0.0% 0 1.0% 1 1.2% 19 59.4% 82 100.0% 7 21.9% 0 0.0% 0 0.0% 0 0.0%	VS. Buf. (12/7) 0ff. Pct. ST Pct. 43 78.2% 1 4.5% 0 0.0% 0 0.0% 0 0.0% 0 0.0% 0 0.0% 0 0.0% 8 14.5% 15 68.2% 55 100.0% 4 18.2% 0 0.0% 0 0.0%	at S.D. (12/14) Off. Pct. ST Pct. 58 87.9% 0 0.0% 0 0.0% 0 0.0% 0 0.0% 0 0.0% 0 0.0% 0 0.0% 4 6.1% 17 63.0% 4 6.1% 17 63.0% 60 90.9% 6 22.2%	at Cin. (12/22) Off. Pct. ST Pct. 63 91.3% 0 0.0% 0 0.0% 0 0.0% 0 0.0% 0 0.0% 0 0.0% 10 44.4% 69 100.0% 0 0.0% 11 15.9% 5 13.9%	Off. Pct. ST Pct. 36 46.2% 0 0.0% 0 0.0% 0 0.0% 0 0.0% 0 0.0% 0 0.0% 0 0.0% 0 0.0% 0 0.0% 21 26.9% 22 61.7% 78 100.0% 9 25.0% 16 20.5% 11 30.6%	Off. Pct. ST Pct. 495 43.9% 31 6.3% 191 16.9% 0 0.0% 0 0.0% 0 0.0% 18 1.5% 75 15.2% 181 16.0% 213 43.3% 1052 93.3% 76 15.4% 472 41.8% 87 17.7%
Anderson, C.J. Ball, Montee Bibbs, Kapri Burse, Isalah Caldwell, Andre Clady, Ryan Clark, Chris Cornick, Paul	at Oak. (11/9) Off. Pet. ST Pet. 41 51.3% 0 0.0% 0 0.0% 0 0.0% 0 0.0% 0 0.0% 12 15.0% 9 25.0% 17 21.3% 22 61.1% 63 78.8% 7 19.4% 17 21.3% 7 19.4% 0 0.0% 0 0.0%	at StI. (11/16) Off. Pct. ST Pct. 64 92.8% 0 0.0% 4 5.8% 0 0.0% 0 0.0% 0 0.0% 2 2.9% 6 22.2% 34 49.3% 17 63.0% 69 100.0% 1 3.7% 0 0.0% 1 3.7% 4 5.8% 1 3.7%	vs. Mia. (11/23) off. Pet. ST Pet. 67 89.3% 1 3.7% 0 0.0% 0 0.0% 0 0.0% 0 0.0% 0 0.0% 3 11.1% 3 4.0% 12 44.4% 75 100.0% 6 22.2% 0 0.0% 0 0.0% 17 22.7% 6 22.2%	at K.C. (11/30) Off. Pct. ST Pct. 70 85.4% 0 0.0% 0 0.0% 0 0.0% 0 0.0% 5 15.6% 1 1.2% 19 59.4% 82 100.0% 7 21.9% 0 0.0% 0 0.0% 2 4 29.3% 7 21.9%	VS. Buf. (12/7) Off. Pct. ST Pct. 43 78.2% 1 4.5% 0 0.0% 0 0.0% 0 0.0% 0 0.0% 0 0.0% 15 68.2% 55 100.0% 4 18.2% 0 0.0% 0 0.0% 16 29.1% 4 18.2%	at S.D. (12/14) Off. Pct. ST Pct. 58 87.9% 0 0.0% 0 0.0% 0 0.0% 0 0.0% 0 0.0% 4 6.1% 17 65.0% 13 19.7% 1 3.7% 60 90.9% 6 22.2% 0 0.0% 0 0.0%	at Cin. (12/22) Off. Pct. ST Pct. 63 91.3% 0 0.0% 0 0.0% 0 0.0% 0 0.0% 0 0.0% 0 0.0% 10 0.0% 0 0.0% 15 44.4% 69 100.0% 0 0.0% 11 15.9% 5 13.9% 0 0.0% 0 0.0%	Off. Pet. ST Pct. 36 46.2% 0 0.0% 0 0.0% 0 0.0% 0 0.0% 0 0.0% 0 0.0% 0 0.0% 2 26.5% 22 61.1% 78 100.0% 9 25.0% 16 20.5% 11 30.6% 0 0.0% 0 0.0%	Off. Pct. ST Pct. 495 43.9% 31 6.3% 191 16.9% 0 0.0% 0 0.0% 0 0.0% 18 1.6% 75 15.2% 181 16.0% 213 43.3% 1052 93.3% 76 15.4% 472 41.8% 87 17.7% 300 25.6% 80 16.3%
Anderson, C.J. Ball, Montee Bibbs, Kapri Burse, Isalah Caldwell, Andre Clady, Ryan Clark, Chris Cornick, Paul Franklin, Orlando	at Oak. (11/9) Off. Pet. ST Pet. 41 51.3% 0 0.0% 0 0.0% 0 0.0% 0 0.0% 0 0.0% 12 15.0% 0 25.0% 17 21.3% 22 61.1% 63 78.8% 7 19.4% 17 21.3% 7 19.4% 17 21.3% 7 19.4% 10 0.0% 0 0.0% 80 100.0% 7 19.4%	at Stl. (11/16) off. Pet. ST Pet. 64 92.8% 0 0.0% 4 5.8% 0 0.0% 0 0.0% 0 0.0% 2 2.9% 6 22.2% 34 49.3% 17 63.0% 69 100.0% 1 3.7% 0 0.0% 1 3.7%	vs. Mia. (11/23) off. Pct. ST Pct. 67 89.3% 1 3.7% 0 0.0% 0 0.0% 0 0.0% 3 11.1% 3 4.0% 12 44.4% 75 100.0% 6 22.2% 0 0.0% 0 0.0%	at K.C. (11/30) Off. Pct. ST Pct. 70 85.4% 0 0.0% 0 0.0% 0 0.0% 0 0.0% 0 0.0% 0 0.0% 0 1.0% 1 1.2% 19 59.4% 82 100.0% 7 21.9% 0 0.0% 0 0.0% 0 0.0%	VS. Buf. (12/7) 0ff. Pct. ST Pct. 43 78.2% 1 4.5% 0 0.0% 0 0.0% 0 0.0% 0 0.0% 0 0.0% 0 0.0% 8 14.5% 15 68.2% 55 100.0% 4 18.2% 0 0.0% 0 0.0%	at S.D. (12/14) Off. Pct. ST Pct. 58 87.9% 0 0.0% 0 0.0% 0 0.0% 0 0.0% 0 0.0% 4 6.1% 17 630,0 13 19.7% 1 3.7% 60 90.9% 6 22.2% 0 0.0% 0 0.0% 66 100.0% 6 22.2%	at Cin. (12/22) Off. Pct. ST Pct. 63 91.3% 0 0.0% 0 0.0% 0 0.0% 0 0.0% 0 0.0% 0 0.0% 16 44.4% 69 100.0% 0 0.0% 11 15.9% 5 13.9% 69 100.0% 5 13.9%	Off. Pet. ST Pct. 36 46.2% 0 0.0% 0 0.0% 0 0.0% 0 0.0% 0 0.0% 0 0.0% 0 0.0% 21 26.9% 22 61.1% 78 100.0% 9 25.0% 16 20.5% 11 30.6% 0 0.0% 0 0.0% 42 53.8% 3 3.3%	Off. Pct. ST Pct. 495 43.9% 31 6.3% 191 16.9% 0 0.0% 0 0.0% 0 0.0% 18 1.5% 75 15.2% 181 16.0% 213 43.3% 1052 93.3% 76 15.4% 472 41.8% 87 17.7%
Anderson, C.J. Ball, Montee Bibbs, Kapri Burse, Isalah Caldwell, Andre Clady, Ryan Clark, Chris Cornick, Paul	at Oak. (11/9) Off. Pet. ST Pet. 41 51.3% 0 0.0% 0 0.0% 0 0.0% 0 0.0% 0 0.0% 12 15.0% 0 25.0% 17 21.3% 22 61.1% 63 78.8% 7 19.4% 17 21.3% 7 19.4% 17 21.3% 7 19.4% 10 0.0% 0 0.0% 80 100.0% 7 19.4%	at StI. (11/16) Off. Pet. ST Pet. 64 92.8% 0 0.0% 0 0.0% 0 0.0% 2 2.9% 6 22.2% 34 49.3% 17 63.0% 69 100.0% 1 3.7% 6 58% 1 3.7% 6 9 100.0% 1 3.7% 6 9 100.0% 1 3.7%	VS. Mia. (11/23) Off. Pet. ST Pct. 67 89.3% 1 3.7% 0 0.0% 0 0.0% 0 0.0% 0 0.0% 0 0.0% 0 0.0% 0 0.0% 12.144% 4.4% 75 100.0% 6 22.2% 0 0.0% 0 0.0% 17 22.7% 6 22.2% 74 98.7% 5 18.5%	at K.C. (11/30) Off. Pct. ST Pct. 70 85.4% 0 0.0% 0 0.0% 0 0.0% 0 0.0% 5 15.6% 1 1.2% 19 59.4% 82 100.0% 7 21.9% 0 0.0% 0 0.0% 24 29.3% 7 21.9% 82 100.0% 7 21.9%	VS. Buf. (12/7) Off. Pet. ST Pct. 43 78.2% 1 4.5% 0 0.0% 0 0.0% 0 0.0% 0 0.0% 0 0.0% 0 0.0% 8 14.5% 15 68.2% 55 100.0% 4 18.2% 0 0.0% 0 0.0% 16 29.1% 4 18.2% 54 98.2% 4 18.2%	at S.D. (12/14) Off. Pct. ST Pct. 58 87.9% 0 0.0% 0 0.0% 0 0.0% 0 0.0% 0 0.0% 4 6.1% 17 630,0 13 19.7% 1 3.7% 60 90.9% 6 22.2% 0 0.0% 0 0.0% 66 100.0% 6 22.2%	at Cin. (12/22) Off. Pct. ST Pct. 63 91.3% 0 0.0% 0 0.0% 0 0.0% 0 0.0% 0 0.0% 0 0.0% 16 44.4% 69 100.0% 0 0.0% 11 15.9% 5 13.9% 69 100.0% 5 13.9%	Off. Pet. ST Pct. 36 46.2% 0 0.0% 0 0.0% 0 0.0% 0 0.0% 0 0.0% 0 0.0% 0 0.0% 21 26.9% 22 61.1% 78 100.0% 9 25.0% 16 20.5% 11 30.6% 0 0.0% 0 0.0% 42 53.8% 3 3.3%	Off. Pet. ST Pet. 495 43.9% 31 6.3% 191 16.9% 0 0.0% 0 0.0% 0 0.0% 18 1.6% 75 15.2% 181 16.0% 213 43.3% 1052 93.3% 76 15.4% 472 41.8% 87 17.7% 300 26.6% 80 16.3% 1090 96.6% 79 16.1%
Anderson, C.J. Ball, Montee Bibbs, Kapri Burse, Isalah Caldwell, Andre Clady, Ryan Clark, Chris Cornick, Paul Franklin, Orlando Garland, Ben Green, Virgil Hillman, Ronnie	at Oak. (11/9) Off. Pct. ST Pct. 41 51.8 ST Pct. 41 50.9 0 0.0% 0 0.0% 0 0.0% 12 15.0% 9 25.0% 17 21.3% 22 61.1% 63 78.8% 7 19.4% 17 21.3% 7 19.4% 10 0.0% 0 0.0% 80 100.0% 7 19.4% 5 6.3% 11 30.6% 0 0.0% 0 0.0% 31 38.8% 0 0.0%	at StI. (11/16) Off. Pet. ST Pet. 64 92.8% 0 0.0% 4 5.8% 0 0.0% 0 0.0% 0 0.0% 2 2.9% 6 22.2% 34 49.3% 17 63.0% 69 100.0% 1 3.7% 0 0.0% 1 3.7% 69 100.0% 1 3.7% 69 100.0% 1 3.7% 0 0.0% 8 29.6% 0 0.0% 0 0.0% 0 0.0% 0 0.0%	VS. Mia. (11/23) Off. Pet. ST Pct. 67 89.3% 1 3.7% 0 0.0% 0 0.0% 0 0.0% 0 0.0% 0 0.0% 0 0.0% 0 0.0% 12.2% 44.4% 75 100.0% 6 22.2% 0 0.0% 0 0.0% 17 22.7% 6 22.2% 74 98.7% 5 18.5% 1 1.3% 11 40.7% 54 72.0% 7 25.9% 0 0.0% 0 0.0%	at K.C. (11/30) Off. Pct. ST Pct. 70 85.4% 0 0.0% 0 0.0% 0 0.0% 0 0.0% 5 15.6% 1 1.2% 19 59.4% 82 100.0% 7 21.9% 0 0.0% 0 0.0% 82 100.0% 7 21.9% 0 0.0% 7 21.9% 0 0.0% 7 21.9% 0 0.0% 11 34.4% 62 75.6% 13 40.6% 0 0.0% 0 0.0%	VS. Buf. (12/7) Off. Pct. ST Pct. 43 78.2% 1 4.5% 0 0.0% 0 0.0% 0 0.0% 0 0.0% 0 0.0% 0 0.0% 8 14.5% 15 68.2% 55 100.0% 4 18.2% 0 0.0% 0 0.0% 16 29.1% 4 18.2% 54 98.2% 4 18.2% 2 3.6% 8 36.4% 46 83.6% 8 36.4% 46 83.6% 8 36.4%	at S.D. (12/14) Off. Pet. ST Pet. 58 87.9% 0 0.0% 0 0.0% 0 0.0% 0 0.0% 0 0.0% 4 6.1% 17 63.0% 13 19.7% 1 3.7% 60 90.9% 6 22.2% 0 0.0% 0 0.0% 66 100.0% 6 22.2% 2 3.0% 9 33.3% 50 75.8% 11 40.7% 0 0.0% 0 0.0%	at Cin. (12/22) Off. Pct. ST Pct. 63 91.3% 0 0.0% 0 0.0% 0 0.0% 0 0.0% 0 0.0% 0 0.0% 16 44.4% 69 100.0% 0 0.0% 11 15.9% 5 13.9% 1 0 0.0% 5 13.9% 1 1.4% 13 36.1% 18 26.1% 19 52.8% 0 0.0% 0 0.0%	Off. Pet. ST Pct. 36 46.2% 0 0.0% 0 0.0% 0 0.0% 0 0.0% 0 0.0% 0 0.0% 0 0.0% 21 26.9% 22 61.1% 78 100.0% 9 25.0% 16 20.5% 11 30.6% 0 0.0% 0 0.0% 42 53.8% 3 8.3% 36 46.2% 10 27.8% 45 57.7% 15 41.7% 45 57.7% 15 41.7% 35 44.9% 0 0.0%	Off. Pct. ST Pct. 495 43.9% 31 6.3% 191 16.9% 0 0.0% 0 0.0% 0 0.0% 18 1.6% 75 15.2% 181 16.0% 213 43.3% 1052 93.3% 76 15.4% 472 41.8% 87 17.7% 300 26.6% 80 16.3% 47 4.2% 81 16.5% 47 4.2% 81 16.5% 394 34.9% 179 36.4% 310 27.5% 0 0.0%
Anderson, C.J. Ball, Montee Bibbs, Kapri Burse, Isalah Caldwell, Andre Clady, Ryan Clark, Chris Cornick, Paul Franklin, Orlando Garland, Ben Green, Virgil Hillman, Ronnie Jones, Dominique	at Oak. (11/9) Off. Pct. ST Pct. 41 51.3% 0 0.0% 0 0.0% 0 0.0% 12 15.0% 9 25.0% 17 21.3% 22 61.1% 63 78.8% 7 19.4% 0 0.0% 0 0.0% 0 0.0% 17 21.3% 7 19.4% 17 21.3% 7 19.4% 17 21.3% 7 19.4% 0 0.0% 0 0.0% 80 100.0% 1 0.0% 5 6.3% 11 30.6% 0 0.0% 0 0.0% 31 38.8% 0 0.0% 0 0.0% 0 0.0%	at Stl. (11/16) Off. Pct. ST Pct. 64 92.8% 0 0.0% 4 5.8% 0 0.0% 0 0.0% 0 0.0% 2 2.9% 6 22.9% 34 49.3% 17 63.0% 69 100.0% 1 3.7% 0 0.0% 1 3.7% 4 5.8% 1 3.7% 69 100.0% 1 3.7% 0 0.0% 8 29.6% 0 0.0% 8 29.6% 0 0.0% 0 0.0% 0 0.0% 0 0.0%	vs. Mia. (11/23) Off. Pct. ST Pct. 67 893% 1 3.7% 0 0.0% 0 0.0% 0 0.0% 3 11.1% 3 4.0% 12 44.4% 75 100.0% 6 22.2% 74 98.7% 5 18.5% 1 1.3% 11 40.7% 54 72.0% 7 25.9% 0 0.0% 0 0.0% 0 0.0% 0 0.0%	at K.C. (11/30) Off. Pct. ST Pct. 70 85.4% 0 0.0% 0 0.0% 0 0.0% 0 0.0% 5 15.6% 1 1.2% 19 59.4% 82 100.0% 7 21.9% 0 0.0% 0 0.0% 24 29.3% 7 21.9% 82 100.0% 7 21.9% 62 75.6% 13 40.6% 0 0.0% 0 0.0% 0 0.0% 0 0.0%	VS. Buf. (12/7) Off. Pct. ST Pct. 43 78.2% 1 4.5% 0 0.0% 0 0.0% 0 0.0% 0 0.0% 8 14.5% 15 68.2% 55 100.0% 0 0.0% 16 29.1% 4 18.2% 54 98.2% 4 18.2% 54 98.2% 4 18.2% 6 3.6% 8 36.4% 6 33.6% 8 36.4% 0 0.0% 0 0.0%	at S.D. (12/14) Off. Pct. ST Pct. 58 87.9% 0 0.0% 0 0.0% 0 0.0% 0 0.0% 0 0.0% 4 6.1% 17 63.0% 13 19.7% 1 3.7% 60 90.9% 6 22.2% 0 0.0% 9 33.3% 60 100.0% 6 22.2% 2 3.0% 9 33.3% 50 75.8% 11 40.7% 0 0.0% 0 0.0% 4 6.1% 0 0.0%	at Cin. (12/22) Off. Pct. ST Pct. 63 91.3% 0 0.0% 0 0.0% 0 0.0% 0 0.0% 0 0.0% 0 0.0% 0 0.0% 0 0.0% 16 44.4% 69 100.0% 0 0.0% 11 15.9% 5 13.9% 0 0.0% 5 13.9% 69 100.0% 5 13.9% 11 14.9% 13 36.1% 18 26.1% 19 52.8% 0 0.0% 0 0.0% 0 0.0% 0 0.0%	VS. Oak. (12/28) Off. Pct. ST Pct. 36 46 2% 0 0.0% 0 0.0% 0 0.0% 0 0.0% 0 0.0% 21 26.9% 22 61.1% 78 100.0% 9 25.0% 16 20.5% 11 30.6% 0 0.0% 0 0.0% 42 53.8% 3 8.3% 45 57.7% 15 41.7% 35 44.9% 0 0.0% 0 0.0% 0 0.0%	Off. Pct. ST Pct. 495 43.9% 31 6.3% 191 16.9% 0 0.0% 0 0.0% 0 0.0% 18 1.6% 75 15.2% 181 16.0% 213 43.3% 1052 93.3% 76 15.4% 472 41.8% 87 17.7% 300 26.6% 80 16.3% 1090 96.6% 79 16.1% 47 4.2% 81 16.5% 394 34.9% 179 36.4% 310 27.5% 0 0.0% 4 0.4% 0 0.0%
Anderson, C.J. Bali, Montee Bibbs, Kapri Burse, Isaiah Caldwell, Andre Clady, Ryan Clark, Chris Cornick, Paul Franklin, Orlando Garland, Ben Green, Virgil Hillman, Ronnie Jones, Dominique Latimer, Cody	at Oak. (11/9) Off. Pet. ST Pct. 41 51.3% 0 0.0% 0 0.0% 0 0.0% 0 0.0% 0 0.0% 12 15.0% 9 25.0% 17 21.3% 22 61.1% 63 78.8% 7 19.4% 17 21.3% 7 19.4% 0 0.0% 0 0.0% 80 100.0% 7 19.4% 5 6.3% 11 30.6% 0 0.0% 0 0.0% 31 38.8% 0 0.0% 0 0.0% 0 0.0%	at Stl. (11/16) Off. Pet. ST Pct. 64 92.8% 0 0.0% 0 0.0% 0 0.0% 0 0.0% 1 0.0% 2 2.9% 6 22.2% 34 49.3% 17 63.0% 69 100.0% 1 3.7% 0 0.0% 1 3.7% 69 100.0% 1 3.7% 0 0.0% 0 0.0% 0 0.0% 0 0.0% 0 0.0% 0 0.0% 0 0.0% 0 0.0% 0 0.0% 0 0.0%	vs. Mia. (11/23) off. Pet. ST Pet. 67 89.3% 1 3.7% 0 0.0% 0 0.0% 0 0.0% 0 0.0% 3 4.0% 12 44.4% 75 100.0% 6 22.2% 0 0.0% 6 22.2% 74 98.7% 5 18.5% 1 1.3% 11 40.7% 54 72.0% 7 25.9% 0 0.0% 0 0.0% 0 0.0% 0 0.0% 0 0.0% 0 0.0% 0 0.0% 0 0.0% 0 0.0% 0 0.0% 0 0.0% 2 2.7% 8 29.6%	at K.C. (11/30) Off. Pct. ST Pct. 70 85.4% 0 0.0% 0 0.0% 0 0.0% 0 0.0% 5 15.6% 1 1.2% 19 59.4% 82 100.0% 7 21.9% 82 100.0% 7 21.9% 82 100.0% 7 21.9% 82 100.0% 7 21.9% 0 0.0% 11 34.4% 0 0.0% 13 34.6% 0 0.0% 13 40.6% 0 0.0% 0 0.0% 0 0.0% 0 0.0% 0 0.0% 0 0.0% 1 1.2% 7 21.9%	VS. Buf. (12/7) Off. Pct. ST Pct. 43 78.2% 1 4.5% 0 0.0% 0 0.0% 0 0.0% 0 0.0% 0 0.0% 0 0.0% 8 14.5% 15 68.2% 55 100.0% 4 18.2% 0 0.0% 0 0.0% 16 29.1% 4 18.2% 54 98.2% 4 18.2% 2 3.6% 8 36.4% 0 0.0% 0 0.0% 0 0.0% 0 0.0% 0 0.0% 0 0.0%	at S.D. (12/14) Off. Pet. ST Pet. 58 87.9% 0 0.0% 0 0.0% 0 0.0% 0 0.0% 0 0.0% 4 6.1% 17 65.0% 13 19.7% 1 3.7% 60 90.9% 6 22.2% 0 0.0% 0 0.0% 66 100.0% 6 22.2% 2 3.0% 9 33.3% 50 75.8% 11 40.7% 0 0.0% 0 0.0% 4 6.1% 0 0.0% 4 6.1% 0 0.0%	at Cin. (12/22) Off. Pct. ST Pct. 63 91.3% 0 0.0% 0 0.0% 0 0.0% 0 0.0% 0 0.0% 0 0.0% 10 0.0% 0 0.0% 10 0.0% 69 100.0% 5 13.9% 1 15.9% 5 13.9% 1 1.4% 13 36.1% 1 26.1% 19 52.8% 0 0.0% 0 0.0% 0 0.0% 0 0.0% 0 0.0% 0 0.0% 6 8.7% 8 22.2%	VS. Oak. (12/28) Off. Pet. ST Pct. 36 46.2% 0 0.0% 0 0.0% 0 0.0% 0 0.0% 0 0.0% 21 26.9% 22 61.1% 78 100.0% 9 25.0% 16 20.5% 11 30.6% 0 0.0% 0 0.0% 42 53.8% 3 8.3% 36 46.2% 10 27.8% 35 44.9% 0 0.0% 0 0.0% 0 0.0% 1 57.7% 15 41.7% 35 44.9% 0 0.0% 0 0.0% 0 0.0% 0 0.0% 0 0.0% 1 15.4% 21 58.3%	Off. Pct. ST Pct. 495 43.9% 31 6.3% 191 16.9% 0 0.0% 0 0.0% 0 0.0% 18 1.6% 75 15.2% 181 1.6% 75 15.2% 181 16.0% 213 43.3% 1052 93.3% 76 15.4% 472 41.8% 87 17.7% 300 26.6% 80 16.3% 1090 96.6% 79 16.1% 47 4.2% 81 16.5% 394 34.9% 179 36.4% 310 27.5% 0 0.0% 4 0.4% 0 0.0% 37 3.3% 70 14.2%
Anderson, C.J. Ball, Montee Bibbs, Kapri Burse, Isalah Caldwell, Andre Clady, Ryan Clark, Chris Cornick, Paul Franklin, Orlando Garland, Ben Green, Virgil Hillman, Ronnie Jones, Dominique Latimer, Cody	at Oak. (11/9) Off. Pct. ST Pct. 41 51.3% 0 0.0% 0 0.0% 0 0.0% 0 0.0% 0 0.0% 12 15.0% 9 25.0% 17 21.3% 22 61.1% 63 78.8% 7 19.4% 17 21.3% 7 19.4% 0 0.0% 0 0.0% 80 100.0% 7 19.4% 5 6.3% 11 30.6% 0 0.0% 0 0.0% 31 38.8% 0 0.0% 0 0.0% 0 0.0% 14 17.5% 4 11.1% 64 80.0% 0 0.0%	at Stl. (11/16) Off. Pet. ST Pct. 64 92.8% 0 0.0% 4 5.8% 0 0.0% 0 0.0% 0 0.0% 2 2.9% 6 22.2% 69 100.0% 1 3.7% 0 0.0% 1 3.7% 69 100.0% 1 3.7% 69 100.0% 1 3.7% 0 0.0% 8 29.6% 0 0.0% 0 0.0% 0 0.0% 0 0.0% 0 0.0% 0 0.0%	VS. Mia. (11/23) Off. Pet. ST Pct. 67 89.3% 1 3.7% 0 0.0% 0 0.0% 0 0.0% 0 0.0% 0 0.0% 0 0.0% 0 0.0% 0 0.0% 75 100.0% 6 22.2% 0 0.0% 0 0.0% 1 1.3% 11 40.7% 54 72.0% 7 25.9% 0 0.0% 0 0.0% 0 0.0% 0 0.0% 0 0.0% 0 0.0% 0 0.0% 0 0.0% 0 0.0% 0 0.0% 0 0.0% 0 0.0% 0 0.0% 0 0.0% 0 0.0% 0 0.0% 0 0.0% 0 0.0% 75 100.0%	at K.C. (11/30) Off. Pct. ST Pct. 70 85.4% 0 0.0% 0 0.0% 0 0.0% 0 0.0% 5 15.6% 1 1.2% 19 59.4% 82 100.0% 7 21.9% 0 0.0% 7 21.9% 0 0.0% 7 21.9% 0 0.0% 11 34.4% 62 75.6% 13 40.6% 0 0.0% 0 0.0% 0 0.0% 0 0.0% 1 1.2% 7 21.9% 0 0.0% 0 0.0%	VS. Buf. (12/7) Off. Pct. ST Pct. 43 78.2% 1 4.5% 0 0.0% 0 0.0% 0 0.0% 0 0.0% 0 0.0% 0 0.0% 6 14.5% 15 68.2% 55 100.0% 4 18.2% 0 0.0% 0 0.0% 16 29.1% 4 18.2% 54 98.2% 4 18.2% 2 3.6% 8 36.4% 46 83.6% 8 36.4% 46 83.6% 8 36.4% 0 0.0% 0 0.0% 0 0.0% 0 0.0% 0 0.0% 0 0.0% 55 100.0% 0 0.0%	at S.D. (12/14) Off. Pet. ST Pet. 58 87.9% 0 0.0% 0 0.0% 0 0.0% 0 0.0% 0 0.0% 0 0.0% 1 3 19.7% 1 3.7% 60 90.9% 6 22.2% 2 3.0% 9 33.3% 50 75.8% 11 40.7% 0 0.0% 0 0.0% 4 6.1% 0 0.0% 4 6.1% 0 0.0% 0 0.0% 0 0.0% 6 0 0.0% 0 0.0% 4 6.1% 0 0.0% 6 0 0.0% 0 0.0% 6 0 0.0% 0 0.0% 6 0 0.0% 0 0.0%	at Cin. (12/22) Off. Pct. ST Pct. 63 91.3% 0 0.0% 0 0.0% 0 0.0% 0 0.0% 0 0.0% 0 0.0% 0 0.0% 0 0.0% 16 44.4% 69 100.0% 0 0.0% 11 15.9% 5 13.9% 10 0.0% 5 13.9% 1 1.4% 13 36.1% 18 26.1% 19 52.8% 0 0.0% 0 0.0% 0 0.0% 0 0.0% 6 8.7% 8 22.2% 6 9 100.0% 0 0.0%	VS. Oak. (12/28) Off. Pet. ST Pct. 36 46.2% 0 0.0% 0 0.0% 0 0.0% 0 0.0% 0 0.0% 12 26.9% 22 61.1% 78 100.0% 9 25.0% 16 20.5% 11 30.6% 0 0.0% 0 0.0% 42 53.8% 3 8.3% 36 46.2% 10 27.8% 45 57.7% 15 41.7% 45 44.9% 0 0.0% 0 0.0% 0 0.0% 12 15.4% 21 58.3% 17 91.0% 0 0.0%	Off. Pct. ST Pct. 495 43.9% 31 6.3% 191 16.9% 0 0.0% 0 0.0% 0 0.0% 18 1.6% 75 15.2% 181 16.0% 213 43.3% 1952 93.3% 76 15.4% 472 41.8% 87 17.7% 300 26.6% 80 16.3% 1990 96.6% 79 16.1% 47 4.2% 81 16.5% 394 34.9% 179 36.4% 310 27.5% 0 0.0% 4 0.4% 0 0.0% 4 0.4% 0 0.0% 4 96.8% 0 0.0%
Anderson, C.J. Ball, Montee Bibbs, Kapri Burse, Isalah Caldwell, Andre Clady, Ryan Clark, Chris Cornick, Paul Franklin, Orlando Garland, Ben Green, Virgil Hillman, Ronnie Jones, Dominique Latimer, Cody Manning, Peyton Montgomery, Will	at Oak. (11/9) Off. Pct. ST Pct. 41 51.3% 0 0.0% 0 0.0% 0 0.0% 12 15.0% 9 25.0% 17 21.3% 22 61.1% 63 78.8% 7 19.4% 0 0.0% 0 0.0% 0 0.0% 0 0.0% 80 100.0% 1 0.0% 31 38.8% 0 0.0% 14 17.5% 4 11.3% 64 80.0% 0 0.0% 80 100.0% 0 0.0%	at Stl. (11/16) Off. Pct. ST Pct. 64 92.8% 0 0.0% 4 5.8% 0 0.0% 0 0.0% 0 0.0% 2 2.9% 6 22.9% 34 49.3% 17 63.0% 69 100.0% 1 3.7% 4 5.8% 1 3.7% 69 100.0% 1 3.7% 0 0.0% 8 29.6% 0 0.0% 8 29.6% 0 0.0% 0 0.0% 0 0.0% 0 0.0% 0 0.0% 0 0.0% 0 0.0% 0 0.0% 0 0.0% 0 0.0% 69 100.0% 1 0.0% 69 100.0% 1 3.7%	VS. Mia. (11/23) Off. Pct. ST Pct. 67 893% 1 3.7% 0 0.0% 0 0.0% 0 0.0% 3 11.1% 3 4.0% 12 44.4% 75 100.0% 6 22.2% 74 98.7% 5 18.5% 1 1.3% 11 40.7% 54 72.0% 7 25.9% 0 0.0% 0 0.0% 2 2.7% 8 29.6% 75 100.0% 0 0.0% 2 2.7% 8 29.6% 75 100.0% 0 0.0%	at K.C. (11/30) Off. Pct. ST Pct. 70 85.4% 0 0.0% 0 0.0% 0 0.0% 0 0.0% 5 15.6% 1 1.2% 19 59.4% 82 100.0% 7 21.9% 62 75.6% 13 40.6% 0 0.0% 11 34.4% 62 75.6% 13 40.6% 0 0.0% 0 0.0% 1 1.2% 7 21.9% 82 100.0% 7 21.9% 82 100.0% 7 21.9%	VS. Buf. (12/7) Off. Pct. ST Pct. 43 78.2% 1 4.5% 0 0.0% 0 0.0% 0 0.0% 0 0.0% 8 14.5% 15 68.2% 55 100.0% 4 18.2% 0 0.0% 0 0.0% 16 29.1% 4 18.2% 54 98.2% 4 18.2% 54 98.2% 4 18.2% 46 83.6% 8 36.4% 46 83.6% 8 36.4% 0 0.0% 0 0.0% 0 0.0% 0 0.0% 55 100.0% 0 0.0% 55 100.0% 0 0.0% 55 100.0% 0 0.0%	at S.D. (12/14) Off. Pet. ST Pet. 58 87.9% 0 0.0% 0 0.0% 0 0.0% 0 0.0% 0 0.0% 4 6.1% 17 63.0% 13 19.7% 1 3.7% 60 100.% 6 22.0% 66 100.0% 6 22.2% 0 0.0% 0 0.0% 4 6.1% 0 0.0% 66 10.0% 6 22.0% 0 0.0% 6 22.0%	at Cin. (12/22) Off. Pct. ST Pct. 63 91.3% 0 0.0% 0 0.0% 0 0.0% 0 0.0% 0 0.0% 0 0.0% 0 0.0% 0 0.0% 16 44.4% 69 100.0% 0 0.0% 69 100.0% 0 0.0% 1 1.4% 13 36.1% 18 26.1% 19 52.8% 0 0.0% 0 0.0% 6 0 0.0% 0 0.0% 6 0 0.0% 0 0.0% 6 8.7% 8 22.2% 6 9 100.0% 0 0.0% 6 9 100.0% 0 0.0% 6 8.7% 8 22.2% 6 9 100.0% 0 0.0%	VS. Oak. (12/28) Off. Pet. ST Pct. 36 46.2% 0 0.0% 0 0.0% 0 0.0% 0 0.0% 0 0.0% 21 26.9% 22 61.1% 78 100.0% 9 25.0% 0 0.0% 0 0.0% 16 20.5% 11 30.6% 0 0.0% 0 0.0% 42 53.8% 3 8.3% 45 57.7% 15 41.7% 35 44.9% 0 0.0% 12 15.4% 21 58.3% 71 91.0% 0 0.0% 71 91.0% 0 0.0%	Off. Pct. ST Pct. 495 43.9% 31 6.3% 191 16.9% 0 0.0% 0 0.0% 0 0.0% 18 1.6% 75 15.2% 181 16.0% 213 43.3% 1052 93.3% 76 15.4% 472 41.8% 87 17.7% 300 26.6% 80 16.3% 1090 96.6% 79 16.1% 47 4.2% 81 16.5% 394 34.9% 179 36.4% 310 27.5% 0 0.0% 37 3.3% 70 14.2% 1092 96.8% 0 0.0% 581 51.5% 86 17.5%
Anderson, C.J. Ball, Montee Bibbs, Kapri Burse, Isalah Caldwell, Andre Clady, Ryan Clark, Chris Cornick, Paul Franklin, Orlando Garland, Ben Green, Virgil Hillman, Ronnie Jones, Dominique Latimer, Cody Manning, Peyton Montgomery, Will Osweller, Brock	at Oak. (11/9) Off. Pct. ST Pct. 41 51.3% 0 0.0% 0 0.0% 0 0.0% 0 0.0% 0 0.0% 12 15.0% 9 25.0% 17 21.3% 22 61.1% 63 78.8% 7 19.4% 17 21.3% 7 19.4% 0 0.0% 0 0.0% 80 100.0% 7 19.4% 5 6.3% 11 30.6% 0 0.0% 0 0.0% 31 38.8% 0 0.0% 0 0.0% 0 0.0% 14 17.5% 4 11.1% 64 80.0% 0 0.0% 80 100.0% 7 19.4% 80 100.0% 7 19.4%	at StI. (11/16) Off. Pet. ST Pct. 64 92.8% 0 0.0% 0 0.0% 0 0.0% 0 0.0% 1 0.0% 2 2.9% 6 22.2% 34 49.3% 17 63.0% 69 100.0% 1 3.7% 0 0.0% 1 3.7% 69 100.0% 1 3.7% 0 0.0% 8 29.6% 0 0.0% 0 0.0% 0 0.0% 0 0.0% 0 0.0% 0 0.0% 0 0.0% 0 0.0% 69 100.0% 0 0.0% 69 100.0% 1 3.7%	vs. Mia. (11/23) off. Pet. ST Pet. ST <t< th=""><th>at K.C. (11/30) Off. Pct. ST Pct. 70 85.4% 0 0.0% 0 0.0% 0 0.0% 0 0.0% 5 15.6% 1 1.2% 19 59.4% 82 100.0% 7 21.9% 82 100.0% 7 21.9% 0 0.0% 11 34.4% 0 0.0% 13 43.6% 0 0.0% 0 0.0% 0 0.0% 10 0.0% 1 1.2% 7 21.9% 0 0.0% 0 0.0% 1 1.2% 7 21.9% 0 0.0% 0 0.0% 0 0.0% 1 34.6% 0 0.0% 0 0.0% 0 0.0% 0 0.0% 0 0.0% 0 0.0% 1 1.2% 7 21.9% 82 100.0% 7 21.9% 82 100.0% 7 21.9%</th><th>VS. Buf. (12/7) Off. Pct. ST Pct. 43 78.2% 1 4.5% 0 0.0% 0 0.0% 0 0.0% 0 0.0% 0 0.0% 0 0.0% 8 14.5% 15 68.2% 55 100.0% 4 18.2% 0 0.0% 0 0.0% 16 29.1% 4 18.2% 54 98.2% 4 18.2% 2 3.6% 8 36.4% 0 0.0% 0 0.0% 0 0.0% 0 0.0% 0 0.0% 0 0.0% 55 100.0% 0 0.0% 55 100.0% 0 0.0% 55 100.0% 4 18.2%</th><th>at S.D. (12/14) Off. Pet. ST Pet. 58 87.9% 0 0.0% 0 0.0% 0 0.0% 0 0.0% 0 0.0% 4 6.1% 17 65.0% 13 19.7% 1 3.7% 60 90.9% 6 22.2% 2 3.0% 9 33.3% 6 100.0% 6 22.2% 2 3.0% 9 30.3% 4 6.1% 0 0.0% 4 6.1% 0 0.0% 6 100.0% 0 0.0% 6 20.0% 0 0.0% 6 30.0% 0 0.0% 6 30.0% 0 0.0% 6 30.0% 0 0.0% 6 50.0% 0 0.0% 6 20.0% 0 0.0% 6 50.0% 0 0.0% 6 20.0% 0 0.0% 6 20.0% 0 0.0% 6 20.0% 0 0.0% 6 20.0% 0 0.0% 6 20.0% 0 0.0% 6 20.0% 0 0.0% 6 20.0% 0 0.0% 6 20.0% 0 0.0% 6 20.0% 0 0.0% 6 20.0% 0 0.0% 6 20.0% 0 0.0%</th><th>at Cin. (12/22) Off. Pct. ST Pct. 63 91.3% 0 0.0% 0 0.0% 0 0.0% 0 0.0% 0 0.0% 0 0.0% 16 44.4% 69 100.0% 0 0.0% 11 15.9% 5 13.9% 1 1.4% 13 36.1% 1 26.1% 19 52.8% 0 0.0% 0 0.0% 0 0.0% 0 0.0% 69 100.0% 0 0.0% 68 7.0% 0 0.0% 69 100.0% 0 0.0% 69 100.0% 0 0.0% 69 100.0% 0 0.0% 69 100.0% 5 13.9%</th><th>VS. Oak. (12/28) Off. Pet. ST Pct. 36 46.2% 0 0.0% 0 0.0% 0 0.0% 0 0.0% 0 0.0% 21 26.9% 22 61.1% 78 100.0% 9 25.0% 16 20.5% 11 30.6% 0 0.0% 0 0.0% 42 53.8% 3 8.3% 36 46.2% 10 27.8% 35 44.9% 0 0.0% 0 0.0% 0 0.0% 1 2 15.4% 21 58.3% 71 91.0% 0 0.0% 78 100.0% 0 0.0% 78 100.0% 0 0.0% 79 9.0% 0 0.0%</th><th>Off. Pct. ST Pct. 495 43.9% 31 6.3% 191 16.9% 0 0.0% 0 0.0% 0 0.0% 18 1.6% 75 15.2% 181 1.6% 75 15.2% 181 16.0% 213 43.3% 1052 93.3% 76 15.4% 472 41.8% 87 17.7% 300 26.6% 80 16.3% 1990 96.6% 79 16.1% 47 4.2% 81 16.5% 394 34.9% 179 36.4% 310 27.5% 0 0.0% 4 0.4% 0 0.0% 37 3.3% 70 14.2% 192 96.8% 0 0.0% 581 51.5% 86 17.5% 37 3.3% 0 0.0%</th></t<>	at K.C. (11/30) Off. Pct. ST Pct. 70 85.4% 0 0.0% 0 0.0% 0 0.0% 0 0.0% 5 15.6% 1 1.2% 19 59.4% 82 100.0% 7 21.9% 82 100.0% 7 21.9% 0 0.0% 11 34.4% 0 0.0% 13 43.6% 0 0.0% 0 0.0% 0 0.0% 10 0.0% 1 1.2% 7 21.9% 0 0.0% 0 0.0% 1 1.2% 7 21.9% 0 0.0% 0 0.0% 0 0.0% 1 34.6% 0 0.0% 0 0.0% 0 0.0% 0 0.0% 0 0.0% 0 0.0% 1 1.2% 7 21.9% 82 100.0% 7 21.9% 82 100.0% 7 21.9%	VS. Buf. (12/7) Off. Pct. ST Pct. 43 78.2% 1 4.5% 0 0.0% 0 0.0% 0 0.0% 0 0.0% 0 0.0% 0 0.0% 8 14.5% 15 68.2% 55 100.0% 4 18.2% 0 0.0% 0 0.0% 16 29.1% 4 18.2% 54 98.2% 4 18.2% 2 3.6% 8 36.4% 0 0.0% 0 0.0% 0 0.0% 0 0.0% 0 0.0% 0 0.0% 55 100.0% 0 0.0% 55 100.0% 0 0.0% 55 100.0% 4 18.2%	at S.D. (12/14) Off. Pet. ST Pet. 58 87.9% 0 0.0% 0 0.0% 0 0.0% 0 0.0% 0 0.0% 4 6.1% 17 65.0% 13 19.7% 1 3.7% 60 90.9% 6 22.2% 2 3.0% 9 33.3% 6 100.0% 6 22.2% 2 3.0% 9 30.3% 4 6.1% 0 0.0% 4 6.1% 0 0.0% 6 100.0% 0 0.0% 6 20.0% 0 0.0% 6 30.0% 0 0.0% 6 30.0% 0 0.0% 6 30.0% 0 0.0% 6 50.0% 0 0.0% 6 20.0% 0 0.0% 6 50.0% 0 0.0% 6 20.0% 0 0.0% 6 20.0% 0 0.0% 6 20.0% 0 0.0% 6 20.0% 0 0.0% 6 20.0% 0 0.0% 6 20.0% 0 0.0% 6 20.0% 0 0.0% 6 20.0% 0 0.0% 6 20.0% 0 0.0% 6 20.0% 0 0.0% 6 20.0% 0 0.0%	at Cin. (12/22) Off. Pct. ST Pct. 63 91.3% 0 0.0% 0 0.0% 0 0.0% 0 0.0% 0 0.0% 0 0.0% 16 44.4% 69 100.0% 0 0.0% 11 15.9% 5 13.9% 1 1.4% 13 36.1% 1 26.1% 19 52.8% 0 0.0% 0 0.0% 0 0.0% 0 0.0% 69 100.0% 0 0.0% 68 7.0% 0 0.0% 69 100.0% 0 0.0% 69 100.0% 0 0.0% 69 100.0% 0 0.0% 69 100.0% 5 13.9%	VS. Oak. (12/28) Off. Pet. ST Pct. 36 46.2% 0 0.0% 0 0.0% 0 0.0% 0 0.0% 0 0.0% 21 26.9% 22 61.1% 78 100.0% 9 25.0% 16 20.5% 11 30.6% 0 0.0% 0 0.0% 42 53.8% 3 8.3% 36 46.2% 10 27.8% 35 44.9% 0 0.0% 0 0.0% 0 0.0% 1 2 15.4% 21 58.3% 71 91.0% 0 0.0% 78 100.0% 0 0.0% 78 100.0% 0 0.0% 79 9.0% 0 0.0%	Off. Pct. ST Pct. 495 43.9% 31 6.3% 191 16.9% 0 0.0% 0 0.0% 0 0.0% 18 1.6% 75 15.2% 181 1.6% 75 15.2% 181 16.0% 213 43.3% 1052 93.3% 76 15.4% 472 41.8% 87 17.7% 300 26.6% 80 16.3% 1990 96.6% 79 16.1% 47 4.2% 81 16.5% 394 34.9% 179 36.4% 310 27.5% 0 0.0% 4 0.4% 0 0.0% 37 3.3% 70 14.2% 192 96.8% 0 0.0% 581 51.5% 86 17.5% 37 3.3% 0 0.0%
Anderson, C.J. Ball, Montee Bibbs, Kapri Burse, Isalah Caldwell, Andre Clady, Ryan Clark, Chris Cornick, Paul Franklin, Orlando Garland, Ben Green, Virgil Hillman, Ronnie Jones, Dominique Latimer, Cody Manning, Peyton Montgomery, Will Osweller, Brock Palmer, Nathan	at Oak. (11/9) Off. Pct. ST Pct. 41 51.3% 0 0.0% 0 0.0% 0 0.0% 12 15.0% 9 25.0% 17 21.3% 22 61.1% 63 78.8% 7 19.4% 17 21.3% 7 19.4% 17 21.3% 7 19.4% 18 100.0% 7 19.4% 5 6.3% 11 30.6% 0 0.0% 0 0.0% 31 38.8% 0 0.0% 0 0.0% 0 0.0% 44 17.5% 4 11.75% 44 11.75% 4 11.8% 64 80.0% 0 0.0% 80 100.0% 7 19.4% 64 80.0% 0 0.0% 80 100.0% 7 19.4% 64 80.0% 0 0.0% 80 100.0% 7 19.4% 64 80.0% 0 0.0%	at Stl. (11/16) Off. Pet. ST Pct. 64 92.8% 0 0.0% 4 5.8% 0 0.0% 0 0.0% 0 0.0% 2 2.9% 6 22.2% 64 49.3% 17 63.0% 69 100.0% 1 3.7% 0 0.0% 1 3.7% 69 100.0% 1 3.7% 0 0.0% 0 0.0% 0 0.0% 0 0.0% 0 0.0% 0 0.0% 0 0.0% 0 0.0% 0 0.0% 0 0.0% 69 100.0% 0 0.0% 69 100.0% 1 3.7% 69 100.0% 0 0.0% 0 0.0% 0 0.0% 0 0.0% 0 0.0% 0 0.0% 0 0.0% 69 100.0% 0 0.0% 69 100.0% 0 0.0% 0 0.0% 0 0.0%	VS. Mia. (11/23) Off. Pet. ST Pct. 67 89.3% 1 3.7% 0 0.0% 0 0.0% 0 0.0% 0 0.0% 0 0.0% 3 10.1% 3 4.0% 12 44.4% 75 100.0% 6 22.2% 74 98.7% 5 18.5% 1 1.3% 11 40.7% 54 72.0% 7 25.9% 0 0.0% 0 0.0% 0 0.0% 0 0.0% 0 0.0% 0 0.0% 0 0.0% 0 0.0% 75 100.0% 0 0.0% 0 0.0% 0 0.0% 0 0.0% 0 0.0% 0 0.0% 0 0.0%	at K.C. (11/30) Off. Pet. ST Pet. 70 85.4% 0 0.0% 0 0.0% 0 0.0% 0 0.0% 5 15.6% 1 1.2% 19 59.4% 82 100.0% 7 21.9% 0 0.0% 7 21.9% 0 0.0% 7 21.9% 0 0.0% 11 34.4% 62 150.0% 7 21.9% 0 0.0% 0 0.0% 1 1.2% 7 21.9% 0 0.0% 11 34.4% 62 75.6% 13 40.6% 0 0.0% 0 0.0% 1 1.2% 7 21.9% 82 100.0% 0 0.0% 1 1.2% 7 21.9% 82 100.0% 0 0.0% 82 100.0% 0 0.0% 82 100.0% 0 0.0% 82 100.0% 0 0.0% 0 0.0% 0 0.0%	VS. Buf. (12/7) Off. Pct. ST Pct. 43 78.2% 1 4.5% 0 0.0% 0 0.0% 0 0.0% 0 0.0% 0 0.0% 0 0.0% 55 100.0% 4 18.2% 55 100.0% 4 18.2% 6 29.1% 4 18.2% 54 98.2% 4 18.2% 2 3.6% 8 36.4% 4 6 3.6% 8 36.4% 0 0.0% 0 0.0% 0 0.0% 0 0.0% 55 100.0% 0 0.0% 55 100.0% 0 0.0% 55 100.0% 0 0.0% 55 100.0% 0 0.0% 55 100.0% 0 0.0% 0 0.0% 0 0.0% <	at S.D. (12/14) Off. Pet. ST Pet. 58 87.9% 0 0.0% 0 0.0% 0 0.0% 0 0.0% 0 0.0% 0 0.0% 17 68.0% 13 19.7% 17 68.0% 13 19.7% 1 3.7% 60 90.9% 6 22.2% 2 3.0% 9 33.3% 0 0.0% 0 0.0% 4 6.1% 17 68.0% 50 75.8% 11 40.7% 0 0.0% 0 0.0% 4 6.1% 0 0.0% 6 100.0% 0 0.0% 6 293.9% 0 0.0% 6 100.0% 0 0.0% 6 100.0% 0 0.0% 6 5 100.0% 0 0.0%	at Cin. (12/22) Off. Pct. S Pct. 63 91.3%	VS. Oak. (12/28) Off. Pet. ST Pct. 36 46.2% 0 0.0% 0 0.0% 0 0.0% 0 0.0% 0 0.0% 0 0.0% 0 0.0% 21 26.9% 22 61.1% 78 100.0% 9 25.0% 16 20.5% 11 30.6% 0 0.0% 0 0.0% 42 53.8% 3 8.3% 36 46.2% 10 27.8% 45 57.7% 15 41.7% 35 44.9% 0 0.0% 0 0.0% 0 0.0% 7 91.0% 0 0.0% 7 9.0% 0 0.0% 7 9.0% 0 0.0% 7 9.0% 0 0.0% 0 0.0% 0 0.0%	Off. Pct. ST Pct. 495 43.9% 31 6.3% 191 16.9% 0 0.0% 0 0.0% 0 0.0% 18 1.6% 75 15.2% 181 16.0% 213 43.3% 1052 93.3% 76 15.4% 472 41.8% 87 17.7% 300 26.5% 80 16.3% 1990 96.6% 79 16.1% 47 4.2% 81 16.5% 394 34.9% 179 36.4% 310 27.5% 0 0.0% 4 0.4% 0 0.0% 4 0.4% 0 0.0% 581 51.5% 86 17.5% 1092 96.8% 0 0.0% 581 51.5% 86 17.5% 37 3.3% 70 14.2% 581 51.5%
Anderson, C.J. Ball, Montee Bibbs, Kapri Burse, Isalah Caldwell, Andre Clady, Ryan Clark, Chris Cornick, Paul Franklin, Orlando Garland, Ben Green, Virgil Hillman, Ronnie Jones, Dominique Latimer, Cody Manning, Peyton Montgomery, Will Osweller, Brock	at Oak. (11/9) Off. Pct. ST Pct. 41 51.3% 0 0.0% 0 0.0% 0 0.0% 0 0.0% 0 0.0% 12 15.0% 9 25.0% 17 21.3% 22 61.1% 63 78.8% 7 19.4% 17 21.3% 7 19.4% 0 0.0% 0 0.0% 80 100.0% 7 19.4% 5 6.3% 11 30.6% 0 0.0% 0 0.0% 31 38.8% 0 0.0% 0 0.0% 0 0.0% 14 17.5% 4 11.1% 64 80.0% 0 0.0% 80 100.0% 7 19.4% 80 100.0% 7 19.4%	at Stl. (11/16) Off. Pet. ST Pct. 64 92.8% 0 0.0% 4 5.8% 0 0.0% 0 0.0% 0 0.0% 2 2.9% 6 22.2% 64 49.3% 17 63.0% 69 100.0% 1 3.7% 0 0.0% 1 3.7% 69 100.0% 1 3.7% 0 0.0% 0 0.0% 0 0.0% 0 0.0% 0 0.0% 0 0.0% 0 0.0% 0 0.0% 0 0.0% 0 0.0% 69 100.0% 0 0.0% 69 100.0% 1 3.7% 69 100.0% 0 0.0% 0 0.0% 0 0.0% 0 0.0% 0 0.0% 0 0.0% 0 0.0% 69 100.0% 0 0.0% 69 100.0% 0 0.0% 0 0.0% 0 0.0%	VS. Mia. (11/23) Off. Pet. ST Pct. 67 89.3% 1 3.7% 0 0.0% 0 0.0% 0 0.0% 0 0.0% 0 0.0% 3 11.1% 3 4.0% 12 44.4% 75 100.0% 6 22.2% 7 2.7% 6 22.2% 7 4.7% 5 1.8.5% 1 1.3% 11 40.7% 5 4.72.0% 7 2.99 0 0.0% 0 0.0% 0 0.0% 0 0.0% 0 0.0% 0 0.0% 75 100.0% 0 0.0% 75 100.0% 0 0.0% 75 100.0% 0 0.0% 0 0.0% 0 0.0% 0 0.0% 0 0.0% 0 0.	at K.C. (11/30) Off. Pct. To S5.4% O 0.0% 0 0.0% 0 0.0% 0 0.0% 0 0.0% 0 0.0% 5 15.6% 1 1.2% 19 59.4% 82 100.0% 7 21.9% 82 100.0% 7 21.9% 0 0.0% 11 34.4% 62 75.6% 13 40.6% 0 0.0% 0 0.0% 0 0.0% 0 0.0% 1 1.2% 7 21.9% 0 0.0% 17 21.9% 0 0.0% 17 21.9% 0 0.0% 17 21.9% 0 0.0% 17 21.9% 0 0.0% 17 21.9% 0 0.0% 19 0.0% 0 0.0% 0 0.0% 0 0.0% 0 0.0% 82 100.0% 7 21.9% 82 100.0% 7 21.9% 82 100.0% 7 21.9% 82 100.0% 7 21.9% 82 100.0% 0 0.0% 82 100.0% 0 0.0% 82 100.0% 0 0.0%	VS. Buf. (12/7) Off. Pct. ST Pct. 43 78.2% 1 4.5% 0 0.0% 0 0.0% 0 0.0% 0 0.0% 0 0.0% 0 0.0% 8 14.5% 15 68.2% 55 100.0% 4 18.2% 0 0.0% 0 0.0% 16 29.1% 4 18.2% 54 98.2% 4 18.2% 2 3.6% 8 36.4% 0 0.0% 0 0.0% 0 0.0% 0 0.0% 0 0.0% 0 0.0% 55 100.0% 0 0.0% 55 100.0% 0 0.0% 55 100.0% 4 18.2%	at S.D. (12/14) Off. Pet. ST Pet. 58 87.9% 0 0.0% 0 0.0% 0 0.0% 0 0.0% 0 0.0% 4 6.1% 17 65.0% 13 19.7% 1 3.7% 60 90.9% 6 22.2% 2 3.0% 9 33.3% 6 100.0% 6 22.2% 2 3.0% 9 30.3% 4 6.1% 0 0.0% 4 6.1% 0 0.0% 6 100.0% 0 0.0% 6 20.0% 0 0.0% 6 30.0% 0 0.0% 6 30.0% 0 0.0% 6 30.0% 0 0.0% 6 50.0% 0 0.0% 6 20.0% 0 0.0% 6 50.0% 0 0.0% 6 20.0% 0 0.0% 6 20.0% 0 0.0% 6 20.0% 0 0.0% 6 20.0% 0 0.0% 6 20.0% 0 0.0% 6 20.0% 0 0.0% 6 20.0% 0 0.0% 6 20.0% 0 0.0% 6 20.0% 0 0.0% 6 20.0% 0 0.0% 6 20.0% 0 0.0%	at Cin. (12/22) Off. Pct. ST Pct. 63 91.3% 0 0.0% 0 0.0% 0 0.0% 0 0.0% 0 0.0% 0 0.0% 16 44.4% 69 100.0% 0 0.0% 11 15.9% 5 13.9% 1 1.4% 13 36.1% 1 26.1% 19 52.8% 0 0.0% 0 0.0% 0 0.0% 0 0.0% 69 100.0% 0 0.0% 68 7.0% 0 0.0% 69 100.0% 0 0.0% 69 100.0% 0 0.0% 69 100.0% 0 0.0% 69 100.0% 5 13.9%	VS. Oak. (12/28) Off. Pet. ST Pct. 36 46.2% 0 0.0% 0 0.0% 0 0.0% 0 0.0% 0 0.0% 0 0.0% 0 0.0% 21 26.9% 22 61.1% 78 100.0% 9 25.0% 16 20.5% 11 30.6% 0 0.0% 0 0.0% 42 53.8% 3 8.3% 36 46.2% 10 27.8% 45 57.7% 15 41.7% 35 44.9% 0 0.0% 0 0.0% 0 0.0% 7 91.0% 0 0.0% 7 9.0% 0 0.0% 7 9.0% 0 0.0% 7 9.0% 0 0.0% 0 0.0% 0 0.0%	Off. Pct. ST Pct. 495 43.9% 31 6.3% 191 16.9% 0 0.0% 0 0.0% 0 0.0% 18 1.6% 75 15.2% 181 1.6% 75 15.2% 181 16.0% 213 43.3% 1052 93.3% 76 15.4% 472 41.8% 87 17.7% 300 26.6% 80 16.3% 1990 96.6% 79 16.1% 47 4.2% 81 16.5% 394 34.9% 179 36.4% 310 27.5% 0 0.0% 4 0.4% 0 0.0% 37 3.3% 70 14.2% 192 96.8% 0 0.0% 581 51.5% 86 17.5% 37 3.3% 0 0.0%
Anderson, C.J. Ball, Montee Bibbs, Kapri Bibbs, Kapri Burse, Isaiah Caldwell, Andre Clady, Ryan Clark, Chris Cornick, Paul Franklin, Orlando Garland, Ben Green, Virgil Hillman, Ronnie Jones, Dominique Latimer, Cody Manning, Peyton Montgomery, Will Osweller, Brock Palmer, Nathan Ramirez, Mannny	at Oak. (11/9) Off. Pct. ST Pct. 41 51.3% 0 0.0% 0 0.0% 0 0.0% 0 0.0% 0 0.0% 12 15.0% 9 25.0% 17 21.3% 22 61.1% 63 78.8% 7 19.4% 0 0.0% 0 0.0% 0 0.0% 0 0.0% 80 100.0% 7 19.4% 0 0.0% 0 0.0% 31 38.8% 0 0.0% 0 0.0% 0 0.0% 14 17.5% 4 11.1% 64 80.0% 0 0.0% 80 100.0% 7 19.4% 16 20.0% 0 0.0% 16 20.0% 0 0.0% 17 91.4% 18 17.5% 4 11.1% 19 18 18 18 18 18 18 18 18 18 18 18 18 18	at Stl. (11/16) Off. Pct. ST Pct. 64 92.8% 0 0.0% 4 5.8% 0 0.0% 0 0.0% 0 0.0% 2 2.9% 6 22.9% 34 49.3% 17 63.0% 69 100.0% 1 3.7% 0 0.0% 1 3.7% 0 0.0% 8 2.6% 0 0.0% 8 2.6% 0 0.0% 8 0.0% 0 0.0%	VS. Mia. (11/23) Off. Pet. ST Pct. 67 893% 1 3.7% 0 0.0% 0 0.0% 0 0.0% 0 0.0% 0 0.0% 3 11.1% 3 4.0% 12 44.4% 75 100.0% 6 22.2% 0 0.0% 0 0.0% 17 22.7% 6 22.2% 74 98.7% 5 18.5% 1 1.3% 11 40.7% 54 72.0% 7 25.9% 0 0.0% 0 0.0% 0 0.0% 0 0.0% 2 2 2.7% 8 29.6% 75 100.0% 0 0.0% 6 22.2% 0 0.0% 0 0.0% 6 22.2% 0 0.0% 0 0.0% 75 100.0% 6 22.2% 0 0.0% 0 0.0% 75 100.0% 1 3.7%	at K.C. (11/30) Off. Pet. ST Pct. 70 85.4% 0 0.0% 0 0.0% 0 0.0% 0 0.0% 5 15.6% 1 1.2% 19 59.4% 82 100.0% 7 21.9% 62 100.0% 7 21.9% 62 75.6% 13 40.6% 0 0.0% 0 0.0% 1 1 34.4% 62 75.6% 13 40.6% 0 0.0% 0 0.0% 1 1 1.2% 19 90.0% 82 100.0% 7 21.9% 82 100.0% 7 21.9% 82 100.0% 7 21.9% 82 100.0% 7 21.9% 82 100.0% 7 21.9% 82 100.0% 7 21.9% 82 100.0% 7 21.9% 0 0.0% 0 0.0% 0 0.0% 0 0.0% 0 0.0% 0 0.0% 0 0.0% 0 0.0% 0 0.0% 0 0.0% 0 0.0% 0 0.0% 0 0.0% 0 0.0%	VS. Buf. (12/7) Off. Pct. ST Pct. 43 78.2% 1 4.5% 0 0.0% 0 0.0% 0 0.0% 0 0.0% 0 0.0% 0 0.0% 8 14.5% 15 68.2% 55 100.0% 0 1.2% 16 29.1% 4 18.2% 54 98.2% 4 18.2% 46 83.6% 8 36.4% 0 0.0% 0 0.0% 0 0.0% 0 0.0% 55 100.0% 0 0.0% 5 100.0% 0 0.0% 55 100.0% 0 0.0% 0 0.0% 0 0.0% 0 0.0% 0 0.0% 0 0.0% 0 0.0% 0 0.0% 0 0.0% 0	at S.D. (12/14) Off. Pct. ST Pct. 58 87.9% 0 0.0% 0 0.0% 0 0.0% 0 0.0% 0 0.0% 4 6.1% 17 63.0% 13 19.7% 1 3.7% 60 90.9% 6 22.2% 2 3.0% 9 33.3% 50 75.8% 11 40.7% 0 0.0% 0 0.0% 6 6 100.0% 6 22.2% 5 7.6% 0 0.0% 6 293.9% 0 0.0% 6 293.9% 0 0.0% 6 5 10.0% 6 22.2% 5 7.6% 0 0.0% 6 100.0% 6 22.2%	at Cin. (12/22) Off. Pct. ST Pct. 63 91.3% 0 0.0% 0 0.0% 0 0.0% 0 0.0% 0 0.0% 0 0.0% 16 44.4% 69 100.0% 0 0.0% 69 100.0% 13.9% 0 0.0% 69 100.0% 0 0.0% 68 100.0% 0 0.0% 68 100.0% 0 0.0% 68 100.0% 0 0.0% 68 100.0% 0 0.0% 68 100.0% 0 0.0% 68 100.0% 0 0.0% 68 100.0% 0 0.0% 69 100.0% 0 0.0% 69 100.0% 0 0.0% 69 100.0% 0 0.0% 69 100.0% 0 0.0% 69 100.0% 0 0	VS. Oak. (12/28) Off. Pet. ST Pct. 36 46.2% 0 0.0% 0 0.0% 0 0.0% 0 0.0% 0 0.0% 0 0.0% 12 26.9% 12 61.1% 78 100.0% 0 0.0% 0 0.0% 12 25.3% 13.3% 14.5% 15.77% 15 41.7% 15 44.9% 0 0.0% 0 0.0% 0 0.0% 12 15.4% 15.5% 15 41.7% 15 41.9% 15 44.9% 0 0.0% 12 15.4% 15 57.7% 15 5 41.9% 17 91.0% 0 0.0% 12 15.4% 17 91.0% 0 0.0% 12 15.4% 17 91.0% 0 0.0% 12 15.0% 17 91.0% 0 0.0% 1	Off. Pct. ST Pct. 495 43.9% 31 6.3% 191 16.9% 0 0.0% 0 0.0% 0 0.0% 18 1.6% 75 15.2% 181 16.0% 213 43.3% 1052 93.3% 76 15.4% 472 41.8% 87 17.7% 300 26.6% 80 16.3% 1090 96.6% 79 16.1% 47 4.2% 81 16.5% 394 34.9% 179 36.4% 310 27.5% 0 0.0% 37 3.3% 70 14.2% 1092 96.8% 0 0.0% 581 51.5% 86 17.5% 37 3.3% 0 0.0% 581 51.5% 86 17.5% 37 3.3% 0 0.0% 581 51.5%
Anderson, C.J. Ball, Montee Bibbs, Kapri Burse, Isalah Caldwell, Andre Clady, Ryan Clark, Chris Cornick, Paul Franklin, Orlando Garland, Ben Green, Virgil Hillman, Ronnie Jones, Dominique Latimer, Cody Manning, Peyton Montgomery, Will Osweller, Brock Palmer, Nathan Ramirez, Manny Sanders, Emmanuel	at Oak. (11/9) Off. Pct. ST Pct. 41 51.3% 0 0.0% 0 0.0% 0 0.0% 0 0.0% 0 0.0% 12 15.0% 9 25.0% 17 21.3% 22 61.1% 63 78.8% 7 19.4% 17 21.3% 7 19.4% 0 0.0% 0 0.0% 80 100.0% 7 19.4% 5 6.3% 11 30.6% 0 0.0% 0 0.0% 31 38.8% 0 0.0% 0 0.0% 0 0.0% 14 17.5% 4 11.1% 64 80.0% 0 0.0% 80 100.0% 7 19.4% 16 20.0% 0 0.0% 80 100.0% 7 19.4% 16 20.0% 0 0.0% 17 93.8% 0 0.0% 0 0.0% 0 0.0% 18 100.0% 0 0.0% 19 0 0.0% 0 0.0% 19 0 0.0% 0 0.0% 19 0 0.0% 0 0.0% 19 0 0.0% 0 0.0% 19 0 0.0% 0 0.0% 19 0 0.0% 0 0.0% 19 0 0.0% 0 0.0%	at Stl. (11/16) Off. Pet. ST Pct. 64 92.8% 0 0.0% 0 0.0% 0 0.0% 0 0.0% 1 0.0% 2 2.9% 6 22.2% 34 49.3% 17 63.0% 69 100.0% 1 3.7% 0 0.0% 1 3.7% 0 0.0% 1 3.7% 0 0.0% 1 0.0% 0 0.0%	vs. Mia. (11/23) off. Pet. ST Pet. 67 89.3% 1 3.7% 0 0.0% 0 0.0% 0 0.0% 0 0.0% 0 0.0% 3 11.1% 3 4.0% 12 44.4% 75 100.0% 6 22.2% 0 0.0% 0 0.0% 1 22.7% 6 22.2% 4 498.7% 5 18.5% 1 1.3% 11 40.7% 5 472.0% 7 25.9% 0 0.0% 0 0.0% 0 0.0% 0 0.0% 75 100.0% 0 0.0% 75 100.0% 0 0.0% 0 0.0% 0 0.0% 0 0.0% 0 0.0% 0 0.0% 0 0.0% 0 0.0% <t< th=""><th>at K.C. (11/30) Off. Pct. ST Pct. 70 85.4% 0 0.0% 0 0.0% 0 0.0% 0 0.0% 0 0.0% 1 1.2% 19 59.4% 82 100.0% 7 21.9% 82 100.0% 7 21.9% 82 100.0% 7 21.9% 0 0.0% 11 34.4% 0 0.0% 13 43.6% 0 0.0% 10 0.0% 0 0.0% 10 0.0% 1 1.2% 7 21.9% 10 0.0% 10 0.0% 10 0.0% 10 0.0% 11 1.2% 7 21.9% 10 0.0% 10 0.0% 10 0.0% 10 0.0% 11 0.0% 10 0.0% 11 0.0% 10 0.0% 11 0.0% 10 0.0% 11 0.0% 10 0.0% 11 0.0% 10 0.0% 11 0.0% 10 0.0% 11 0.0% 10 0.0% 11 0.0% 10 0.0% 11 0.0% 10 0.0% 11 0.0% 10 0.0% 11 0.0% 10 0.0% 11 0.0% 10 0.0% 11 0.0% 10 0.0% 11 0.0% 10 0.0% 11 0.0% 10 0.0% 11 0.0% 10 0.0% 11 0.0% 10 0.0% 11 0.0% 10 0.0% 11 0.0% 10 0.0% 12 0.0% 10 0.0% 13 198.8% 10 0.0%</th><th>VS. Buf. (12/7) Off. Pct. ST Pct. 43 78.2% 1 4.5% 0 0.0% 0 0.0% 0 0.0% 0 0.0% 8 14.5% 15 68.2% 55 100.0% 4 18.2% 0 0.0% 0 0.0% 6 16 29.1% 4 18.2% 54 98.2% 4 18.2% 54 98.2% 4 18.2% 0 0.0% 0 0.0% 0 0.0% 0 0.0% 0 0.0% 0 0.0% 55 100.0% 0 0.0% 55 100.0% 4 18.2% 56 100.0% 0 0.0% 57 100.0% 0 0.0% 58 100.0% 0 0.0% 59 100.0% 0 0.0% 10 0.0% 0 0.0% 10 0.0% 0 0.0% 10 0.0% 0 0.0% 10 0.0% 0 0.0% 10 0.0% 0 0.0% 11 92.7% 1 4.5%</th><th>at S.D. (12/14) Off. Pet. ST Pet. 58 87.9% 0 0.0% 0 0.0% 0 0.0% 0 0.0% 0 0.0% 4 6.1% 17 65.0% 13 19.7% 1 3.7% 60 90.9% 6 22.2% 2 3.0% 9 33.3% 6 100.0% 6 22.2% 2 3.0% 9 30.3% 4 6.1% 0 0.0% 6 100.0% 0 0.0% 6 20.0% 0 0.0% 0 0.0% 6 5 75.8% 11 40.7% 0 0.0% 0 0.0% 6 100.0% 0 0.0% 6 22.3% 6 100.0% 0 0.0% 6 20.0% 6 20.0% 0 0.0% 0 0.0% 6 20.0%</th><th>at Cin. (12/22) Off. Pct. ST Pct. 63 91.3% 0 0.0% 0 0.0% 0 0.0% 0 0.0% 0 0.0% 0 0.0% 16 44.4% 69 100.0% 5 13.9% 1 14.59% 5 13.9% 1 14.4% 13 36.1% 1 26.1% 19 52.8% 0 0.0% 0 0.0% 0 0.0% 0 0.0% 69 100.0% 0 0.0% 69 100.0% 5 13.9% 69 100.0% 0 0.0% 69 100.0% 0 0.0% 69 100.0% 5 13.9% 0 0.0% 0 0.0% 69 100.0% 5 13.9% 0 0.0% 0 0.0% 69 100.0% 5 13.9% 0 0.0% 0 0.0% 69 100.0% 5 13.9%</th><th>VS. Oak. (12/28) Off. Pet. ST Pct. 36 46.2% 0 0.0% 0 0.0% 0 0.0% 0 0.0% 0 0.0% 21 26.9% 22 61.1% 78 100.0% 9 25.0% 16 20.5% 11 30.6% 42 53.8% 3 8.3% 36 46.2% 10 27.8% 35 44.9% 0 0.0% 0 0.0% 0 0.0% 1 2 15.4% 21 58.3% 71 91.0% 9 25.0% 78 100.0% 9 25.0% 78 100.0% 9 25.0% 0 0.0% 0 0.0% 78 100.0% 9 25.0% 0 0.0% 0 0.0% 0 0.0% 0 0.0% 78 100.0% 9 25.0% 0 0.0% 0 0.0% 78 100.0% 9 25.0%</th><th>Off. Pct. ST Pct. 495 43.9% 31 6.3% 191 16.9% 0 0.0% 0 0.0% 0 0.0% 18 1.6% 75 15.2% 181 1.6% 213 43.3% 1052 93.3% 76 15.4% 472 41.8% 87 17.7% 300 26.6% 80 16.3% 1990 96.6% 79 16.1% 47 4.2% 81 16.5% 394 34.9% 179 36.4% 310 27.5% 0 0.0% 4 0.4% 0 0.0% 37 3.3% 70 14.2% 1992 96.8% 0 0.0% 581 51.5% 86 17.5% 37 3.3% 0 0.0% 0 0.0% 0 0.0% 1123 99.6%</th></t<>	at K.C. (11/30) Off. Pct. ST Pct. 70 85.4% 0 0.0% 0 0.0% 0 0.0% 0 0.0% 0 0.0% 1 1.2% 19 59.4% 82 100.0% 7 21.9% 82 100.0% 7 21.9% 82 100.0% 7 21.9% 0 0.0% 11 34.4% 0 0.0% 13 43.6% 0 0.0% 10 0.0% 0 0.0% 10 0.0% 1 1.2% 7 21.9% 10 0.0% 10 0.0% 10 0.0% 10 0.0% 11 1.2% 7 21.9% 10 0.0% 10 0.0% 10 0.0% 10 0.0% 11 0.0% 10 0.0% 11 0.0% 10 0.0% 11 0.0% 10 0.0% 11 0.0% 10 0.0% 11 0.0% 10 0.0% 11 0.0% 10 0.0% 11 0.0% 10 0.0% 11 0.0% 10 0.0% 11 0.0% 10 0.0% 11 0.0% 10 0.0% 11 0.0% 10 0.0% 11 0.0% 10 0.0% 11 0.0% 10 0.0% 11 0.0% 10 0.0% 11 0.0% 10 0.0% 11 0.0% 10 0.0% 11 0.0% 10 0.0% 11 0.0% 10 0.0% 11 0.0% 10 0.0% 12 0.0% 10 0.0% 13 198.8% 10 0.0%	VS. Buf. (12/7) Off. Pct. ST Pct. 43 78.2% 1 4.5% 0 0.0% 0 0.0% 0 0.0% 0 0.0% 8 14.5% 15 68.2% 55 100.0% 4 18.2% 0 0.0% 0 0.0% 6 16 29.1% 4 18.2% 54 98.2% 4 18.2% 54 98.2% 4 18.2% 0 0.0% 0 0.0% 0 0.0% 0 0.0% 0 0.0% 0 0.0% 55 100.0% 0 0.0% 55 100.0% 4 18.2% 56 100.0% 0 0.0% 57 100.0% 0 0.0% 58 100.0% 0 0.0% 59 100.0% 0 0.0% 10 0.0% 0 0.0% 10 0.0% 0 0.0% 10 0.0% 0 0.0% 10 0.0% 0 0.0% 10 0.0% 0 0.0% 11 92.7% 1 4.5%	at S.D. (12/14) Off. Pet. ST Pet. 58 87.9% 0 0.0% 0 0.0% 0 0.0% 0 0.0% 0 0.0% 4 6.1% 17 65.0% 13 19.7% 1 3.7% 60 90.9% 6 22.2% 2 3.0% 9 33.3% 6 100.0% 6 22.2% 2 3.0% 9 30.3% 4 6.1% 0 0.0% 6 100.0% 0 0.0% 6 20.0% 0 0.0% 0 0.0% 6 5 75.8% 11 40.7% 0 0.0% 0 0.0% 6 100.0% 0 0.0% 6 22.3% 6 100.0% 0 0.0% 6 20.0% 6 20.0% 0 0.0% 0 0.0% 6 20.0%	at Cin. (12/22) Off. Pct. ST Pct. 63 91.3% 0 0.0% 0 0.0% 0 0.0% 0 0.0% 0 0.0% 0 0.0% 16 44.4% 69 100.0% 5 13.9% 1 14.59% 5 13.9% 1 14.4% 13 36.1% 1 26.1% 19 52.8% 0 0.0% 0 0.0% 0 0.0% 0 0.0% 69 100.0% 0 0.0% 69 100.0% 5 13.9% 69 100.0% 0 0.0% 69 100.0% 0 0.0% 69 100.0% 5 13.9% 0 0.0% 0 0.0% 69 100.0% 5 13.9% 0 0.0% 0 0.0% 69 100.0% 5 13.9% 0 0.0% 0 0.0% 69 100.0% 5 13.9%	VS. Oak. (12/28) Off. Pet. ST Pct. 36 46.2% 0 0.0% 0 0.0% 0 0.0% 0 0.0% 0 0.0% 21 26.9% 22 61.1% 78 100.0% 9 25.0% 16 20.5% 11 30.6% 42 53.8% 3 8.3% 36 46.2% 10 27.8% 35 44.9% 0 0.0% 0 0.0% 0 0.0% 1 2 15.4% 21 58.3% 71 91.0% 9 25.0% 78 100.0% 9 25.0% 78 100.0% 9 25.0% 0 0.0% 0 0.0% 78 100.0% 9 25.0% 0 0.0% 0 0.0% 0 0.0% 0 0.0% 78 100.0% 9 25.0% 0 0.0% 0 0.0% 78 100.0% 9 25.0%	Off. Pct. ST Pct. 495 43.9% 31 6.3% 191 16.9% 0 0.0% 0 0.0% 0 0.0% 18 1.6% 75 15.2% 181 1.6% 213 43.3% 1052 93.3% 76 15.4% 472 41.8% 87 17.7% 300 26.6% 80 16.3% 1990 96.6% 79 16.1% 47 4.2% 81 16.5% 394 34.9% 179 36.4% 310 27.5% 0 0.0% 4 0.4% 0 0.0% 37 3.3% 70 14.2% 1992 96.8% 0 0.0% 581 51.5% 86 17.5% 37 3.3% 0 0.0% 0 0.0% 0 0.0% 1123 99.6%
Anderson, C.J. Ball, Montee Bibbs, Kapri Burse, Isalah Caldwell, Andre Clady, Ryan Clark, Chris Cornick, Paul Franklin, Orlando Garland, Ben Green, Virgil Hillman, Ronnie Jones, Dominique Latimer, Cody Manning, Peyton Montgomery, Will Osweller, Brock Palmer, Nathan Ramirez, Manny Sanders, Emmanuel Schofield, Michael Stewart, Jeremy Tamme, Jacob	at Oak. (11/9) Off. Pct. ST Pct. 41 51.3% 0 0.0% 0 0.0% 0 0.0% 0 0.0% 0 0.0% 12 15.0% 9 25.0% 17 21.3% 22 61.1% 63 78.8% 7 19.4% 17 21.3% 7 19.4% 17 21.3% 7 19.4% 0 0.0% 0 0.0% 80 100.0% 7 19.4% 5 6.3% 11 30.6% 0 0.0% 0 0.0% 14 17.5% 4 11.1% 64 80.0% 0 0.0% 15 100.0% 7 19.4% 80 100.0% 7 19.4% 80 100.0% 7 19.4% 80 100.0% 7 19.4% 80 100.0% 7 19.4% 80 100.0% 7 19.4% 80 100.0% 7 19.4% 80 100.0% 7 19.4% 80 100.0% 0 0.0% 66 82.5% 0 0.0% 66 82.5% 0 0.0% 67 93.8% 0 0.0% 68 0 0.0% 0 0.0% 69 0 0.0% 0 0.0%	at Stl. (11/16) Off. Pet. ST Pct. 64 92.8% 0 0.0% 0 0.0% 0 0.0% 0 0.0% 0 0.0% 2 2.9% 6 22.2% 34 49.3% 17 63.0% 69 100.0% 1 3.7% 0 0.0% 1 3.7% 0 0.0% 1 3.7% 0 0.0% 1 3.7% 0 0.0% 69 100.0% 1 3.7% 0 0.0% 0 0.0% 69 100.0% 1 3.7% 69 100.0% 1 3.7%	vs. Mia. (11/23) off. Pet. ST Pct. ST 67 89.3% 1 3.7% 0 0.0% 0 0.0% 0 0.0% 0 0.0% 0 0.0% 3 11.1% 3 4.0% 12 44.4% 75 100.0% 6 22.2% 0 0.0% 5 18.5% 1 2.27% 6 22.2% 4 98.7% 5 18.5% 1 1.3% 11 40.7% 5 72.0% 7 5.9% 0 0.0% 0 0.0% 0 0.0% 0 0.0% 7 5 100.0% 0 0.0% 0 0.0% 0 0.0% 0 0.0% 0 0.0% 75 100.0% 6 22.2% 75 100.0% 6 22.0% 0 0.0% 0 0.0% 75 100.0% 1 3.7% 0 0.0% 0 0.0% 0 0.0% 1 3.7% 0 0.0% 1 3.7% 68 90.7% 1 3.7% 0 0.0% 4 14.8% 0 0.0% 4 14.8% 23 30.7% 1 3.7%	at K.C. (11/30) Off. Pct. ST Pct. 70 85.4% 0 0.0% 0 0.0% 0 0.0% 0 0.0% 0 0.0% 1 1.2% 19 59.4% 82 100.0% 7 21.9% 82 100.0% 7 21.9% 82 100.0% 7 21.9% 62 75.6% 13 34.6% 0 0.0% 0 0.0% 0 0.0% 0 0.0% 0 11.2% 7 21.9% 11.2% 19 59.4% 82 100.0% 7 21.9% 82 100.0% 7 21.9% 82 100.0% 7 21.9% 0 0.0% 0 0.0% 0 0.0% 0 0.0% 0 0.0% 0 0.0% 1 1.2% 7 21.9% 82 100.0% 7 21.9% 82 100.0% 7 21.9% 82 100.0% 0 0.0% 82 100.0% 0 0.0% 82 100.0% 0 0.0% 82 100.0% 0 0.0% 82 100.0% 0 0.0% 83 198.8% 0 0.0% 0 0.0% 0 0.0% 0 0.0% 1 237.5% 0 0.0% 12 37.5%	VS. Buf. (12/7) Off. Pct. ST Pct. 43 78.2% 1 4.5% 0 0.0% 0 0.0% 0 0.0% 0 0.0% 8 14.5% 15 68.2% 55 100.0% 4 18.2% 55 100.0% 0 0.0% 16 29.1% 4 18.2% 54 98.2% 4 18.2% 2 3.6% 8 36.4% 0 0.0% 0 0.0% 0 0.0% 0 0.0% 0 0.0% 0 0.0% 55 100.0% 0 0.0% 55 100.0% 4 18.2% 55 100.0% 1 0.0% 0 0.0% 0 0.0% 0 0.0% 0 0.0% 55 100.0% 0 0.0% 55 100.0% 1 0.0% 55 100.0% 1 0.0% 55 100.0% 3 13.6% 0 0.0% 0 0.0% 55 100.0% 3 13.6% 1 1.8% 11 50.0% 9 16.4% 0 0.0%	at S.D. (12/14) Off. Pet. ST Pet. 58 87.9% 0 0.0% 0 0.0% 0 0.0% 0 0.0% 0 0.0% 4 6.1% 17 65.0% 13 19.7% 1 3.7% 60 90.9% 6 22.2% 2 3.0% 9 33.3% 50 75.8% 11 40.7% 0 0.0% 0 0.0% 4 6.1% 0 0.0% 6 100.0% 6 22.2% 2 3.0% 9 30.3% 5 75.8% 11 40.7% 0 0.0% 0 0.0% 6 100.0% 6 22.2% 2 3.0% 9 30.3% 5 75.8% 10 40.7% 0 0.0% 0 0.0% 6 5 75.6% 0 0.0% 6 23.9% 0 0.0% 6 100.0% 6 22.2% 5 87.9% 2 7.4% 0 0.0% 0 0.0% 5 88 87.9% 2 7.4% 0 0.0% 0 0.0% 2 3.0% 14 51.9% 0 0.0% 0 0.0%	at Cin. (12/22) Off. Pct. ST Pct. 63 91.3% 0 0.0% 0 0.0% 0 0.0% 0 0.0% 0 0.0% 0 0.0% 16 44.4% 69 100.0% 5 13.9% 1 14.5% 13 36.1% 1 15.9% 5 13.9% 1 1.4% 13 36.1% 1 26.1% 19 52.8% 0 0.0% 0 0.0% 0 0.0% 0 0.0% 69 100.0% 0 0.0% 69 100.0% 5 13.9% 69 100.0% 5 13.9% 0 0.0% 0 0.0% 69 100.0% 5 13.9% 60 10.0% 5 13.9% 61 1 1.4% 18 50.0% 61 1.4% 18 50.0%	VS. Oak. (12/28) Off. Pet. ST Pct. 36 46.2% 0 0.0% 0 0.0% 0 0.0% 0 0.0% 0 0.0% 21 26.9% 22 61.1% 78 100.0% 9 25.0% 16 20.5% 11 30.6% 42 53.8% 3 8.3% 36 46.2% 10 27.8% 35 44.9% 0 0.0% 0 0.0% 0 0.0% 1 2 15.4% 21 58.3% 71 91.0% 9 25.0% 78 100.0% 9 25.0% 0 0.0% 0 0.0% 78 100.0% 9 25.0% 0 0.0% 0 0.0% 0 0.0% 0 0.0% 0 0.0% 0 0.0% 78 100.0% 9 25.0% 0 0.0%	Off. Pct. ST Pct. 495 43.9% 31 6.3% 191 16.9% 0 0.0% 0 0.0% 0 0.0% 18 1.6% 75 15.2% 181 16.0% 213 43.3% 1052 93.3% 76 15.4% 472 41.8% 87 17.7% 300 26.6% 80 16.3% 1090 96.6% 79 16.1% 47 4.2% 81 16.5% 394 34.9% 179 36.4% 310 27.5% 0 0.0% 4 0.4% 0 0.0% 4 0.4% 0 0.0% 37 3.3% 0 0.0% 581 51.5% 86 17.5% 37 3.3% 0 0.0% 581 51.5% 86 17.5% 37 3.3%
Anderson, C.J. Ball, Montee Bibbs, Kapri Bibbs, Kapri Burse, Isalah Caldwell, Andre Clady, Ryan Clark, Chris Cornick, Paul Franklin, Orlando Garland, Ben Green, Virgil Hillman, Ronnie Jones, Dominique Latimer, Cody Manning, Peyton Montgomery, Will Osweller, Brock Palmer, Nathan Ramirez, Manny Sanders, Emmanuel Schoffeld, Michael Stewart, Jeremy Tamme, Jacob Thomas, Demaryius	at Oak. (11/9) Off. Pct. ST Pct. 41 51.3% 0 0.0% 0 0.0% 0 0.0% 0 0.0% 0 0.0% 12 15.0% 9 25.0% 17 21.3% 22 61.1% 63 78.8% 7 19.4% 0 0.0% 0 0.0% 80 100.0% 7 19.4% 0 0.0% 0 0.0% 31 38.8% 11 30.6% 0 0.0% 0 0.0% 31 38.8% 11 30.6% 0 0.0% 0 0.0% 31 38.8% 0 0.0% 66 82.5% 0 0.0% 80 100.0% 7 19.4% 16 20.0% 0 0.0% 80 100.0% 7 19.4% 16 20.0% 0 0.0% 80 100.0% 7 19.4% 16 20.0% 0 0.0% 80 100.0% 0 0.0%	at Stl. (11/16) Off. Pct. ST Pct. 64 92.8% 0 0.0% 4 5.8% 0 0.0% 0 0.0% 0 0.0% 2 2.9% 6 22.9% 34 49.3% 17 63.0% 69 100.0% 1 3.7% 4 5.8% 1 3.7% 4 5.8% 1 3.7% 69 100.0% 1 3.7% 69 100.0% 0 0.0% 0 0.0% 0 0.0% 0 0.0% 0 0.0% 0 0.0% 0 0.0% 0 0.0% 0 0.0% 0 0.0% 0 0.0% 0 0.0% 0 0.0% 69 100.0% 1 3.7% 0 0.0% 0 0.0% 0 0.0% 0 0.0% 69 100.0% 0 0.0%	vs. Mia. (11/23) off. Pct. ST Pct. 67 89.3% 1 3.7% 0 0.0% 0 0.0% 0 0.0% 0 0.0% 0 0.0% 3 11.1% 3 4.0% 12 44.4% 75 100.0% 0 0.0% 17 22.7% 6 22.2% 74 98.7% 5 18.5% 5 11.3% 11 40.7% 54 72.0% 7 25.9% 0 0.0% 0 0.0% 0 0.0% 0 0.0% 2 2.7% 8 29.6% 75 100.0% 0 0.0% 0 0.0% 0 0.0% 75 100.0% 0 0.0% 0 0.0% 0 0.0% 75 100.0% 1 3.7% 68 <	at K.C. (11/30) Off. Pct. ST Pct. 70 854% 0 0 0.0% 0 0.0% 0 0.0% 0 0.0% 5 156% 1 1.2% 19 59.4% 82 100.0% 7 21.9% 82 100.0% 7 21.9% 82 100.0% 7 21.9% 82 100.0% 7 21.9% 82 100.0% 7 21.9% 82 100.0% 7 21.9% 82 100.0% 7 21.9% 82 100.0% 7 21.9% 82 100.0% 7 21.9% 82 100.0% 7 21.9% 82 100.0% 7 21.9% 82 100.0% 0 0.0% 1 1.2% 7 21.9% 0 0.0% 0 0.0% 1 1.2% 7 21.9% 0 0.0% 0 0.0% 81 10.0% 0 0.0% 82 100.0% 0 0.0% 82 100.0% 0 0.0% 82 100.0% 0 0.0% 83 198.3% 0 0.0% 84 198.3% 0 0.0% 85 100.0% 0 0.0% 86 100.0% 0 0.0% 87 198.3% 0 0.0% 88 100.0% 0 0.0% 89 100.0% 0 0.0% 80 0 0.0% 0 0.0% 81 198.3% 0 0.0% 82 100.0% 0 0.0% 81 198.3% 0 0.0% 82 100.0% 0 0.0%	VS. Buf. (12/7) Off. Pct. ST Pct. 43 78.2% 1 4.5% 0 0.0% 0 0.0% 0 0.0% 0 0.0% 0 0.0% 0 0.0% 8 14.5% 15 68.2% 55 100.0% 0 0.0% 0 0.0% 0 0.0% 54 98.2% 4 18.2% 46 83.6% 8 36.4% 46 83.6% 8 36.4% 0 0.0% 0 0.0% 0 0.0% 0 0.0% 55 100.0% 0 0.0% 55 100.0% 0 0.0% 55 100.0% 0 0.0% 55 100.0% 0 0.0% 55 100.0% 0 0.0% 55 100.0% 0 0.0%	at S.D. (12/14) Off. Pct. ST Pct. 58 87.9% 0 0.0% 0 0.0% 0 0.0% 0 0.0% 0 0.0% 4 6.1% 17 63.0% 13 19.7% 1 3.7% 60 90.9% 6 22.2% 0 0.0% 9 33.3% 50 75.8% 11 40.7% 0 0.0% 0 0.0% 4 6.1% 0 0.0% 6 100.0% 6 22.2% 5 76.8% 0 0.0% 6 100.0% 6 22.2% 5 76.8% 0 0.0% 6 100.0% 6 22.2% 5 76.8% 0 0.0% 6 100.0% 6 22.2% 5 76.8% 0 0.0% 6 100.0% 6 22.2% 5 88 87.9% 2 7.4% 0 0.0% 0 0.0% 2 3.0% 14 51.9% 0 0.0% 0 0.0% 2 3.0% 14 51.9% 0 0.0% 0 0.0%	at Cin. (12/22) Off. Pct. ST Pct. 63 91.3% 0 0.0% 0 0.0% 0 0.0% 0 0.0% 0 0.0% 0 0.0% 16 44.4% 69 100.0% 5 13.9% 0 0.0% 69 100.0% 0 0.0% 6 89 100.0% 0 0.0% 6 100.0% 0 0.0% 6 0.0% 0 0.0% 6 0.0% 0 0.0% 6 0.0% 0 0.0% 6 0.0% 0 0.0% 6 0.0% 0 0.0% 6 0.0% 0 0.0% 6 0.0% 0 0.0% 6 0.0% 0 0.0% 6 0.0% 0 0.0% 6 0.0% 0 0.0% 6 0.0% 0 0.0% 6 0.0% 0 0.0% 6 0.0% 0 0.0% 6 0.0% 0 0.0% 6 0.0% 0 0.0% 6 0.0% 0 0.0% 0 0.0% 6 0.0% 0 0.0% 0 0.0% 6 0.0% 0 0.0	VS. Oak. (12/28) Off. Pct. ST Pct. 36 46 2% 0 0.0% 0 0.0% 0 0.0% 0 0.0% 0 0.0% 0 0.0% 1 0 0.	Off. Pct. ST Pct. 495 43.9% 31 6.3% 191 16.9% 0 0.0% 0 0.0% 0 0.0% 18 1.6% 75 15.2% 181 16.0% 213 43.3% 1052 93.3% 76 15.4% 472 41.8% 87 17.7% 300 26.5% 80 16.3% 1090 96.6% 79 16.1% 47 4.2% 81 16.5% 334 34.9% 179 36.4% 310 27.5% 0 0.0% 4 0.4% 0 0.0% 37 3.3% 70 14.2% 192 96.8% 0 0.0% 581 51.5% 86 17.5% 37 3.3% 0 0.0% 581 51.5% 86 17.5% 37 3.3%
Anderson, C.J. Ball, Montee Bibbs, Kapri Bibbs, Kapri Burse, Isaiah Caldwell, Andre Clady, Ryan Clark, Chris Cornick, Paul Franklin, Orlando Garland, Ben Green, Virgil Hillman, Ronnie Jones, Dominique Latimer, Cody Manning, Peyton Montgomery, Will Osweller, Brock Palmer, Nathan Ramirez, Manny Sanders, Emmanuel Schoelid, Michael Stewart, Jeremy Tamme, Jacob Thomas, Demaryius	at Oak. (11/9) Off. Pct. ST Pct. 41 51.3% 0 0.0% 0 0.0% 0 0.0% 0 0.0% 0 0.0% 12 15.0% 9 25.0% 17 21.3% 22 61.1% 63 78.8% 7 19.4% 0 0.0% 0 0.0% 80 100.0% 0 0.0% 80 100.0% 0 0.0% 31 38.8% 0 0.0% 14 17.5% 4 11.1% 64 80.0% 0 0.0% 14 17.5% 4 11.1% 64 80.0% 0 0.0% 15 6.3% 10 0.0% 16 20.0% 0 0.0% 17 91.4% 18 100.0% 0 0.0% 19 0.0% 0 0.0% 19 0.0% 0 0.0% 19 0.0% 0 0.0% 19 0.0% 0 0.0% 19 0.0% 0 0.0% 19 23.8% 28 77.8% 61 76.3% 0 0.0%	at Stl. (11/16) Off. Pct. ST Pct. 64 92.8% 0 0.0% 0 0.0% 0 0.0% 0 0.0% 10.0% 34 49.3% 17 63.0% 69 100.0% 1 3.7% 4 5.8% 1 3.7% 4 5.8% 1 3.7% 69 100.0% 1 3.7% 0 0.0% 8 29.6% 0 0.0%	vs. Mia. (11/23) off. Pet. ST Pet. 67 89.3% 1 3.7% 0 0.0% 0 0.0% 0 0.0% 0 0.0% 0 0.0% 3 1.1% 3 4.0% 12 44.4% 75 100.0% 6 22.2% 74 98.7% 5 18.5% 1 1.3% 11 40.7% 54 72.0% 7 25.9% 0 0.0% 0 0.0% 2 2.7% 8 29.6% 75 100.0% 0 0.0% 0 0.0% 0 0.0% 0 0.0% 0 0.0% 0 0.0% 0 0.0% 0 0.0% 0 0.0% 0 0.0% 0 0.0% 0 0.0% 0 0.0% 0 0.0% <th>at K.C. (11/30) Off. Pet. ST Pct. 70 85.4% 0 0.0% 0 0.0% 0 0.0% 0 0.0% 5 15.6% 1 1.2% 19 59.4% 82 100.0% 7 21.9% 82 100.0% 7 21.9% 82 100.0% 7 21.9% 82 100.0% 7 21.9% 82 100.0% 0 0.0% 11 34.4% 62 75.6% 13 40.6% 0 0.0% 0 0.0% 1 14.2% 7 21.9% 82 100.0% 0 0.0% 1 19.0% 0 0.0% 1 19.0% 0 0.0% 1 19.0% 0 0.0% 1 19.0% 0 0.0% 1 19.0% 0 0.0% 1 19.3% 81 98.8% 0 0.0% 0 0.0% 0 0.0% 81 98.8% 0 0.0% 0 0.0% 1 0 0.0% 81 98.8% 0 0.0% 0 0.0% 1 2 37.5% 24 29.3% 2 6.3% 80 97.6% 0 0.0% 0 0.0% 1 0 0.0%</th> <th>VS. Buf. (12/7) Off. Pct. ST Pct. 43 78.2% 1 4.5% 0 0.0% 0 0.0% 0 0.0% 0 0.0% 0 0.0% 0 0.0% 8 14.5% 15 68.2% 55 100.0% 0 0.0% 16 29.1% 4 18.2% 4 18.2% 4 18.2% 4 83.6% 8 36.4% 0 0.0% 0 0.0% 0 0.0% 0 0.0% 55 100.0% 0 0.0% 55 100.0% 0 0.0% 55 100.0% 0 0.0% 55 100.0% 0 0.0% 55 100.0% 0 0.0% 55 100.0% 0 0.0% 55 100.0% 0 0.0%</th> <th>at S.D. (12/14) Off. Pct. ST Pct. 58 87.9% 0 0.0% 0 0.0% 0 0.0% 0 0.0% 0 0.0% 4 6.1% 17 63.0% 13 19.7% 1 3.7% 60 90.9% 6 22.2% 2 3.0% 0 9 33.3% 50 75.8% 11 40.7% 0 0.0% 0 0.0% 6 100.0% 6 20.0% 6 100.0% 6 22.2% 5 7.6% 0 0.0% 6 100.0% 6 22.2% 5 7.6% 0 0.0% 6 100.0% 6 22.2% 5 7.6% 0 0.0% 6 100.0% 6 22.2% 5 7.6% 0 0.0% 6 100.0% 6 22.2% 5 7.6% 0 0.0% 6 100.0% 6 22.2% 5 7.6% 0 0.0% 6 100.0% 6 22.2% 5 7.6% 0 0.0% 6 100.0% 6 22.2% 5 7.6% 0 0.0% 6 100.0% 6 22.2% 5 7.6% 0 0.0% 6 100.0% 6 22.2% 5 7.6% 0 0.0% 6 100.0% 6 22.2% 5 7.6% 0 0.0% 6 100.0% 6 22.2% 5 7.6% 0 0.0% 6 100.0% 6 22.2%</th> <th>at Cin. (12/22) Off. Pct. ST Pct. 63 91.3% 0 0.0% 0 0.0% 0 0.0% 0 0.0% 0 0.0% 0 0.0% 0 0.0% 0 0.0% 16 44.4% 69 100.0% 0 0.0% 69 100.0% 0 0.0% 1 1.4% 13 36.1% 18 26.1% 19 52.8% 0 0.0% 0 0.0% 68 100.0% 0 0.0% 69 100.0% 0 0.0% 69 100.0% 0 0.0% 69 100.0% 0 0.0% 69 100.0% 0 0.0% 69 100.0% 0 0.0% 69 100.0% 0 0.0% 69 100.0% 0 0.0% 69 100.0% 0 0.0% 69 100.0% 0 0.0% 69 100.0% 0 0.0% 69 100.0% 0 0.0% 69 100.0% 0 0.0% 69 100.0% 0 0.0% 61 11.4% 18 25.0% 7 10.1% 24 66.7% 68 98.6% 0 0.0% 68 98.6% 0 0.0% 68 98.6% 0 0.0%</th> <th>VS. Oak. (12/28) Off. Pet. ST Pct. 36 46.2% 0 0.0% 0 0.0% 0 0.0% 0 0.0% 0 0.0% 0 0.0% 0 0.0% 21 26.9% 22 61.1% 78 100.0% 9 25.0% 6 0 0.0% 0 0.0% 42 53.8% 3 8.3% 6 46.2% 10 27.8% 45 57.7% 15 41.7% 35 44.9% 0 0.0% 12 15.4% 21 58.3% 71 91.0% 0 0.0% 7 9.0% 0 0.0% 7 9.0% 0 0.0% 7 9.0% 0 0.0% 6 83.3% 0 0.0% 6 83.3% 0 0.0% 7 9.0% 22 61.1% 7 9.0% 2 61.1% 2 16.4% 2 16.4% 2 17.5% 3 10.0% 3 10.0% 3 10.0% 4 2 10.0% 5 10.0% 5 10.0% 6 10.0% 6 10.0% 6 10.0% 6 10.0% 6 10.0% 7 9.0% 7 9.0% 8 100.0% 9 25.0% 6 10.0% 9 25.0% 9 10.0% 9 25.0% 9 10.0% 9 25.0% 9 10.0% 9 25.0% 9 10.0% 9 25.0% 9 10.0% 9 25.0% 9 10.0% 9 25.0% 9 10.0% 9 25.0% 9 10.0% 9 25.0% 9 10.0% 9 25.0% 9 10.0% 9 25.0% 9 10.0% 9 25.0% 9 10.0% 9 25.0% 9 10.0% 9 25.0% 9 10.0% 9 26.0% 9 10.0% 9 27.0% 9 10.0% 9 26.0% 9 10.0% 9 27.0</th> <th>Off. Pct. ST Pct. 495 43.9% 31 6.3% 191 16.9% 0 0.0% 0 0.0% 0 0.0% 18 1.6% 75 15.2% 181 16.0% 213 43.3% 1052 93.3% 76 15.4% 472 41.8% 87 17.7% 300 26.6% 80 16.3% 47 4.2% 81 16.5% 394 34.9% 179 36.4% 310 27.5% 0 0.0% 37 3.3% 70 14.2% 1092 96.8% 0 0.0% 561 51.5% 86 17.5% 37 3.3% 0 0.0% 581 51.5% 86 17.5% 37 3.3% 0 0.0% 581 51.5% 86 17.5% 37 3.3%</th>	at K.C. (11/30) Off. Pet. ST Pct. 70 85.4% 0 0.0% 0 0.0% 0 0.0% 0 0.0% 5 15.6% 1 1.2% 19 59.4% 82 100.0% 7 21.9% 82 100.0% 7 21.9% 82 100.0% 7 21.9% 82 100.0% 7 21.9% 82 100.0% 0 0.0% 11 34.4% 62 75.6% 13 40.6% 0 0.0% 0 0.0% 1 14.2% 7 21.9% 82 100.0% 0 0.0% 1 19.0% 0 0.0% 1 19.0% 0 0.0% 1 19.0% 0 0.0% 1 19.0% 0 0.0% 1 19.0% 0 0.0% 1 19.3% 81 98.8% 0 0.0% 0 0.0% 0 0.0% 81 98.8% 0 0.0% 0 0.0% 1 0 0.0% 81 98.8% 0 0.0% 0 0.0% 1 2 37.5% 24 29.3% 2 6.3% 80 97.6% 0 0.0% 0 0.0% 1 0 0.0%	VS. Buf. (12/7) Off. Pct. ST Pct. 43 78.2% 1 4.5% 0 0.0% 0 0.0% 0 0.0% 0 0.0% 0 0.0% 0 0.0% 8 14.5% 15 68.2% 55 100.0% 0 0.0% 16 29.1% 4 18.2% 4 18.2% 4 18.2% 4 83.6% 8 36.4% 0 0.0% 0 0.0% 0 0.0% 0 0.0% 55 100.0% 0 0.0% 55 100.0% 0 0.0% 55 100.0% 0 0.0% 55 100.0% 0 0.0% 55 100.0% 0 0.0% 55 100.0% 0 0.0% 55 100.0% 0 0.0%	at S.D. (12/14) Off. Pct. ST Pct. 58 87.9% 0 0.0% 0 0.0% 0 0.0% 0 0.0% 0 0.0% 4 6.1% 17 63.0% 13 19.7% 1 3.7% 60 90.9% 6 22.2% 2 3.0% 0 9 33.3% 50 75.8% 11 40.7% 0 0.0% 0 0.0% 6 100.0% 6 20.0% 6 100.0% 6 22.2% 5 7.6% 0 0.0% 6 100.0% 6 22.2% 5 7.6% 0 0.0% 6 100.0% 6 22.2% 5 7.6% 0 0.0% 6 100.0% 6 22.2% 5 7.6% 0 0.0% 6 100.0% 6 22.2% 5 7.6% 0 0.0% 6 100.0% 6 22.2% 5 7.6% 0 0.0% 6 100.0% 6 22.2% 5 7.6% 0 0.0% 6 100.0% 6 22.2% 5 7.6% 0 0.0% 6 100.0% 6 22.2% 5 7.6% 0 0.0% 6 100.0% 6 22.2% 5 7.6% 0 0.0% 6 100.0% 6 22.2% 5 7.6% 0 0.0% 6 100.0% 6 22.2% 5 7.6% 0 0.0% 6 100.0% 6 22.2%	at Cin. (12/22) Off. Pct. ST Pct. 63 91.3% 0 0.0% 0 0.0% 0 0.0% 0 0.0% 0 0.0% 0 0.0% 0 0.0% 0 0.0% 16 44.4% 69 100.0% 0 0.0% 69 100.0% 0 0.0% 1 1.4% 13 36.1% 18 26.1% 19 52.8% 0 0.0% 0 0.0% 68 100.0% 0 0.0% 69 100.0% 0 0.0% 69 100.0% 0 0.0% 69 100.0% 0 0.0% 69 100.0% 0 0.0% 69 100.0% 0 0.0% 69 100.0% 0 0.0% 69 100.0% 0 0.0% 69 100.0% 0 0.0% 69 100.0% 0 0.0% 69 100.0% 0 0.0% 69 100.0% 0 0.0% 69 100.0% 0 0.0% 69 100.0% 0 0.0% 61 11.4% 18 25.0% 7 10.1% 24 66.7% 68 98.6% 0 0.0% 68 98.6% 0 0.0% 68 98.6% 0 0.0%	VS. Oak. (12/28) Off. Pet. ST Pct. 36 46.2% 0 0.0% 0 0.0% 0 0.0% 0 0.0% 0 0.0% 0 0.0% 0 0.0% 21 26.9% 22 61.1% 78 100.0% 9 25.0% 6 0 0.0% 0 0.0% 42 53.8% 3 8.3% 6 46.2% 10 27.8% 45 57.7% 15 41.7% 35 44.9% 0 0.0% 12 15.4% 21 58.3% 71 91.0% 0 0.0% 7 9.0% 0 0.0% 7 9.0% 0 0.0% 7 9.0% 0 0.0% 6 83.3% 0 0.0% 6 83.3% 0 0.0% 7 9.0% 22 61.1% 7 9.0% 2 61.1% 2 16.4% 2 16.4% 2 17.5% 3 10.0% 3 10.0% 3 10.0% 4 2 10.0% 5 10.0% 5 10.0% 6 10.0% 6 10.0% 6 10.0% 6 10.0% 6 10.0% 7 9.0% 7 9.0% 8 100.0% 9 25.0% 6 10.0% 9 25.0% 9 10.0% 9 25.0% 9 10.0% 9 25.0% 9 10.0% 9 25.0% 9 10.0% 9 25.0% 9 10.0% 9 25.0% 9 10.0% 9 25.0% 9 10.0% 9 25.0% 9 10.0% 9 25.0% 9 10.0% 9 25.0% 9 10.0% 9 25.0% 9 10.0% 9 25.0% 9 10.0% 9 25.0% 9 10.0% 9 25.0% 9 10.0% 9 26.0% 9 10.0% 9 27.0% 9 10.0% 9 26.0% 9 10.0% 9 27.0	Off. Pct. ST Pct. 495 43.9% 31 6.3% 191 16.9% 0 0.0% 0 0.0% 0 0.0% 18 1.6% 75 15.2% 181 16.0% 213 43.3% 1052 93.3% 76 15.4% 472 41.8% 87 17.7% 300 26.6% 80 16.3% 47 4.2% 81 16.5% 394 34.9% 179 36.4% 310 27.5% 0 0.0% 37 3.3% 70 14.2% 1092 96.8% 0 0.0% 561 51.5% 86 17.5% 37 3.3% 0 0.0% 581 51.5% 86 17.5% 37 3.3% 0 0.0% 581 51.5% 86 17.5% 37 3.3%
Anderson, C.J. Ball, Montee Bibbs, Kapri Burse, Isaiah Caidwell, Andre Clady, Ryan Clark, Chris Cornick, Paul Franklin, Orlando Garland, Ben Green, Virgil Hillman, Ronnie Jones, Dominique Latimer, Cody Manning, Peyton Montgomery, Will Osweller, Brock Palmer, Nathan Ramirez, Manny Sanders, Emmanuel Schofield, Michael Stewart, Jeremy Tamme, Jacob Thomas, Demaryius Thomas, Julius Thompson, Juwan	at Oak. (11/9) Off. Pct. ST Pct. 41 51.3% 0 0.0% 0 0.0% 0 0.0% 0 0.0% 0 0.0% 12 15.0% 9 25.0% 17 21.3% 22 61.1% 63 78.8% 7 19.4% 17 21.3% 7 19.4% 17 21.3% 7 19.4% 0 0.0% 0 0.0% 80 100.0% 7 19.4% 5 6.3% 11 30.6% 0 0.0% 0 0.0% 31 38.8% 0 0.0% 14 17.5% 4 11.1% 64 80.0% 0 0.0% 80 100.0% 7 19.4% 14 17.5% 4 11.1% 64 80.0% 0 0.0% 80 100.0% 7 19.4% 16 20.0% 0 0.0% 80 100.0% 7 19.4% 16 20.0% 0 0.0% 65 82.5% 0 0.0% 0 0.0% 0 0.0% 0 0.0% 0 0.0% 19 23.8% 28 77.8% 61 76.3% 0 0.0% 63 78.8% 0 0.0% 63 78.8% 0 0.0% 63 78.8% 0 0.0%	at Stl. (11/16) Off. Pet. ST Pct. 64 92.8% 0 0.0% 0 0.0% 0 0.0% 0 0.0% 0 0.0% 2 2.9% 6 22.2% 34 49.3% 17 63.0% 69 100.0% 1 3.7% 0 0.0% 1 3.7% 0 0.0% 1 3.7% 0 0.0% 1 3.7% 0 0.0% 69 100.0% 0 0.0% 0 0.0% 0 0.0% 0 0.0% 0 0.0% 69 100.0% 0 0.0% 69 100.0% 0 0.0% 69 100.0% 0 0.0% 69 100.0% 0 0.0% 69 100.0% 0 0.0% 69 100.0% 1 3.70% 68 98.6% 0 0.0% 68 98.6% 0 0.0% 68 98.6% 0 0.0% 13 18.8% 0 0.0%	vs. Mia. (11/23) off. Pet. ST Pet. 67 89.3% 1 3.7% 0 0.0% 0 0.0% 0 0.0% 0 0.0% 0 0.0% 3 11.1% 3 4.0% 12 44.4% 75 100.0% 6 22.2% 0 0.0% 0 0.0% 1 22.7% 6 22.2% 4 498.7% 5 18.5% 5 17.20% 7 25.9% 0 0.0% 0 0.0% 0 0.0% 0 0.0% 0 0.0% 0 0.0% 75 100.0% 0 0.0% 0 0.0% 0 0.0% 0 0.0% 0 0.0% 0 0.0% 0 0.0% 75 100.0% 1 3.7% 0 0.0%	at K.C. (11/30) Off. Pct. ST Pct. 70 85.4% 0 0.0% 0 0.0% 0 0.0% 0 0.0% 0 0.0% 1 1.2% 19 59.4% 82 100.0% 7 21.9% 82 100.0% 7 21.9% 82 100.0% 7 21.9% 82 100.0% 7 21.9% 82 100.0% 7 21.9% 83 100.0% 7 21.9% 11 1.2% 19 59.4% 84 100.0% 7 21.9% 10 0.0% 10 0.0% 10 0.0% 10 0.0% 10 0.0% 10 0.0% 10 0.0% 10 0.0% 11 1.2% 7 21.9% 82 100.0% 7 21.9% 82 100.0% 7 21.9% 82 100.0% 7 21.9% 83 100.0% 10 0.0% 84 100.0% 10 0.0% 85 100.0% 10 0.0% 86 100.0% 10 0.0% 87 21.9% 88 100.0% 10 0.0% 80 0.0% 10 0.0% 81 98.8% 0 0.0% 80 0.0% 10 0.0% 81 98.8% 0 0.0% 80 0.0% 12 37.5% 80 97.6% 0 0.0% 80 0.0% 10 0.0% 80 0.0% 10 0.0% 80 0.0% 10 0.0% 81 98.8% 0 0.0% 82 100.0% 10 0.0% 81 98.8% 0 0.0% 82 100.0% 10 0.0% 81 98.8% 0 0.0% 82 100.0% 10 0.0% 82 100.0% 10 0.0% 83 100.0% 10 0.0% 84 100.0% 10 0.0% 85 100.0% 10 0.0% 86 100.0% 10 0.0% 86 100.0% 10 0.0% 87 6% 0 0.0% 88 100.0% 10 0.0%	VS. Buf. (12/7) Off. Pct. ST Pct. 43 78.2% 1 4.5% 0 0.0% 0 0.0% 0 0.0% 0 0.0% 8 14.5% 15 68.2% 55 100.0% 4 18.2% 55 100.0% 4 18.2% 54 98.2% 4 18.2% 54 98.2% 4 18.2% 56 98.6% 8 36.4% 0 0.0% 0 0.0% 0 0.0% 0 0.0% 0 0.0% 0 0.0% 55 100.0% 0 0.0% 55 100.0% 0 0.0% 55 100.0% 1 18.2% 56 100.0% 0 0.0% 57 100.0% 0 0.0% 58 100.0% 0 0.0% 59 100.0% 0 0.0% 50 0.0% 0 0.0% 50 0.0% 0 0.0% 51 100.0% 0 0.0% 55 100.0% 1 18.2% 0 0.0% 0 0.0% 1 1.8% 11 50.0% 0 0.0% 0 0.0% 1 1.8% 11 50.0% 49 98.1% 1 4.5% 0 0.0% 0 0.0%	at S.D. (12/14) Off. Pet. ST Pet. 58 87.9% 0 0.0% 0 0.0% 0 0.0% 0 0.0% 0 0.0% 4 6.1% 17 65.0% 13 19.7% 17 65.0% 60 90.9% 6 22.2% 60 90.9% 6 22.2% 2 3.0% 9 33.3% 50 75.8% 11 40.7% 0 0.0% 0 0.0% 6 100.0% 6 22.2% 2 3.0% 9 30.3% 5 75.8% 11 40.7% 0 0.0% 0 0.0% 6 100.0% 6 22.2% 2 3.0% 9 30.3% 5 75.8% 10 40.7% 0 0.0% 0 0.0% 6 5 76.6% 0 0.0% 6 23.9% 0 0.0% 6 100.0% 6 22.2% 5 76.6% 0 0.0% 6 100.0% 6 22.2% 5 76.6% 0 0.0% 0 0.0% 1 0.0%	at Cin. (12/22) Off. Pct. ST Pct. 63 91.3% 0 0.0% 0 0.0% 0 0.0% 0 0.0% 0 0.0% 0 0.0% 16 44.4% 69 100.0% 5 13.9% 1 14.59% 5 13.9% 1 14.4% 13 36.1% 1 15.9% 5 13.9% 1 14.4% 13 36.1% 1 15.9% 0 0.0% 69 100.0% 0 0.0% 69 100.0% 0 0.0% 69 100.0% 0 0.0% 69 100.0% 5 13.9% 69 100.0% 5 13.9% 69 100.0% 5 13.9% 69 100.0% 5 13.9% 69 100.0% 5 13.9% 69 100.0% 5 13.9% 1 14.4% 18 50.0% 69 100.0% 5 13.9% 1 14.4% 18 50.0% 69 100.0% 5 13.9% 69 100.0% 5 13.9% 69 100.0% 5 13.9% 69 100.0% 5 13.9% 69 100.0% 5 13.9% 69 100.0% 5 13.9% 69 100.0% 5 13.9% 69 100.0% 5 13.9% 69 100.0% 5 13.9% 69 100.0% 5 13.9% 69 100.0% 5 13.9% 69 100.0% 5 13.9% 69 100.0% 5 13.9% 69 100.0% 5 13.9% 69 100.0% 5 13.9% 69 100.0% 5 13.9% 69 100.0% 5 13.9% 69 100.0% 5 13.9% 69 100.0% 5 13.9% 60 10.0% 5 13.9% 60 0.0% 5 0 0.0% 60 100.0% 5 0 0.0%	Ost. Otz/28 Off. Pet. ST Pct. 36 46.2% 0 0.0% 0 0.0% 0 0.0% 0 0.0% 0 0.0% 0 0.0% 0 0.0% 1 26.6% 22 61.1% 78 100.0% 9 25.0% 16 20.5% 11 30.6% 42 53.8% 3 8.3% 36 46.2% 10 27.8% 45 57.7% 15 41.7% 35 44.9% 0 0.0% 0 0.0% 0 0.0% 7 9.0% 0 0.0% 7 9.0% 0 0.0% 0 0.0% 0 0.0% 0 0.0% 0 0.0% 7 9.0% 0 0.0% 0 0.0% 0 0.0% 0	Off. Pct. ST Pct. 495 43.9% 31 6.3% 191 16.9% 0 0.0% 0 0.0% 0 0.0% 18 1.6% 75 15.2% 181 16.0% 213 43.3% 1052 93.3% 76 15.4% 472 41.8% 87 17.7% 300 26.6% 80 16.3% 47 4.2% 81 16.5% 394 34.9% 179 36.4% 310 27.5% 0 0.0% 4 0.4% 0 0.0% 4 0.4% 0 0.0% 37 3.3% 70 14.2% 192 96.8% 0 0.0% 551 51.5% 86 17.5% 37 3.3% 0 0.0% 0 0.0% 0 0.0% 1123 99.5% <td< th=""></td<>
Anderson, C.J. Ball, Montee Bibbs, Kapri Bibbs, Kapri Burse, Isaiah Caldwell, Andre Clady, Ryan Clark, Chris Cornick, Paul Franklin, Orlando Garland, Ben Green, Virgil Hillman, Ronnie Jones, Dominique Latimer, Cody Manning, Peyton Montgomery, Will Osweller, Brock Palmer, Nathan Ramirez, Manny Sanders, Emmanuel Schoelid, Michael Stewart, Jeremy Tamme, Jacob Thomas, Demaryius	at Oak. (11/9) Off. Pct. ST Pct. 41 51.3% 0 0.0% 0 0.0% 0 0.0% 0 0.0% 0 0.0% 12 15.0% 9 25.0% 17 21.3% 22 61.1% 63 78.8% 7 19.4% 0 0.0% 0 0.0% 80 100.0% 0 0.0% 80 100.0% 0 0.0% 31 38.8% 0 0.0% 14 17.5% 4 11.1% 64 80.0% 0 0.0% 14 17.5% 4 11.1% 64 80.0% 0 0.0% 15 6.3% 10 0.0% 16 20.0% 0 0.0% 17 91.4% 18 100.0% 0 0.0% 19 0.0% 0 0.0% 19 0.0% 0 0.0% 19 0.0% 0 0.0% 19 0.0% 0 0.0% 19 0.0% 0 0.0% 19 23.8% 28 77.8% 61 76.3% 0 0.0%	at Stl. (11/16) Off. Pct. ST Pct. 64 92.8% 0 0.0% 0 0.0% 0 0.0% 0 0.0% 10.0% 34 49.3% 17 63.0% 69 100.0% 1 3.7% 4 5.8% 1 3.7% 4 5.8% 1 3.7% 69 100.0% 1 3.7% 0 0.0% 8 29.6% 0 0.0%	vs. Mia. (11/23) off. Pet. ST Pet. 67 89.3% 1 3.7% 0 0.0% 0 0.0% 0 0.0% 0 0.0% 0 0.0% 3 1.1% 3 4.0% 12 44.4% 75 100.0% 6 22.2% 74 98.7% 5 18.5% 1 1.3% 11 40.7% 54 72.0% 7 25.9% 0 0.0% 0 0.0% 2 2.7% 8 29.6% 75 100.0% 0 0.0% 0 0.0% 0 0.0% 0 0.0% 0 0.0% 0 0.0% 0 0.0% 0 0.0% 0 0.0% 0 0.0% 0 0.0% 0 0.0% 0 0.0% 0 0.0% <th>at K.C. (11/30) Off. Pet. ST Pct. 70 85.4% 0 0.0% 0 0.0% 0 0.0% 0 0.0% 5 15.6% 1 1.2% 19 59.4% 82 100.0% 7 21.9% 82 100.0% 7 21.9% 82 100.0% 7 21.9% 82 100.0% 7 21.9% 82 100.0% 0 0.0% 11 34.4% 62 75.6% 13 40.6% 0 0.0% 0 0.0% 1 14.2% 7 21.9% 82 100.0% 0 0.0% 1 19.0% 0 0.0% 1 19.0% 0 0.0% 1 19.0% 0 0.0% 1 19.0% 0 0.0% 1 19.0% 0 0.0% 1 19.3% 81 98.8% 0 0.0% 0 0.0% 0 0.0% 81 98.8% 0 0.0% 0 0.0% 1 0 0.0% 81 98.8% 0 0.0% 0 0.0% 1 2 37.5% 24 29.3% 2 6.3% 80 97.6% 0 0.0% 0 0.0% 1 0 0.0%</th> <th>VS. Buf. (12/7) Off. Pct. ST Pct. 43 78.2% 1 4.5% 0 0.0% 0 0.0% 0 0.0% 0 0.0% 0 0.0% 0 0.0% 8 14.5% 15 68.2% 55 100.0% 0 0.0% 16 29.1% 4 18.2% 4 18.2% 4 18.2% 4 83.6% 8 36.4% 0 0.0% 0 0.0% 0 0.0% 0 0.0% 55 100.0% 0 0.0% 55 100.0% 0 0.0% 55 100.0% 0 0.0% 55 100.0% 0 0.0% 55 100.0% 0 0.0% 55 100.0% 0 0.0% 55 100.0% 0 0.0%</th> <th>at S.D. (12/14) Off. Pct. ST Pct. 58 87.9% 0 0.0% 0 0.0% 0 0.0% 0 0.0% 0 0.0% 4 6.1% 17 63.0% 13 19.7% 1 3.7% 60 90.9% 6 22.2% 2 3.0% 0 9 33.3% 50 75.8% 11 40.7% 0 0.0% 0 0.0% 6 100.0% 6 20.0% 6 100.0% 6 22.2% 5 7.6% 0 0.0% 6 100.0% 6 22.2% 5 7.6% 0 0.0% 6 100.0% 6 22.2% 5 7.6% 0 0.0% 6 100.0% 6 22.2% 5 7.6% 0 0.0% 6 100.0% 6 22.2% 5 7.6% 0 0.0% 6 100.0% 6 22.2% 5 7.6% 0 0.0% 6 100.0% 6 22.2% 5 7.6% 0 0.0% 6 100.0% 6 22.2% 5 7.6% 0 0.0% 6 100.0% 6 22.2% 5 7.6% 0 0.0% 6 100.0% 6 22.2% 5 7.6% 0 0.0% 6 100.0% 6 22.2% 5 7.6% 0 0.0% 6 100.0% 6 22.2% 5 7.6% 0 0.0% 6 100.0% 6 22.2%</th> <th>at Cin. (12/22) Off. Pct. ST Pct. 63 91.3% 0 0.0% 0 0.0% 0 0.0% 0 0.0% 0 0.0% 0 0.0% 0 0.0% 0 0.0% 16 44.4% 69 100.0% 0 0.0% 69 100.0% 0 0.0% 1 1.4% 13 36.1% 18 26.1% 19 52.8% 0 0.0% 0 0.0% 68 100.0% 0 0.0% 69 100.0% 0 0.0% 69 100.0% 0 0.0% 69 100.0% 0 0.0% 69 100.0% 0 0.0% 69 100.0% 0 0.0% 69 100.0% 0 0.0% 69 100.0% 0 0.0% 69 100.0% 0 0.0% 69 100.0% 0 0.0% 69 100.0% 0 0.0% 69 100.0% 0 0.0% 69 100.0% 0 0.0% 69 100.0% 0 0.0% 61 11.4% 18 25.0% 7 10.1% 24 66.7% 68 98.6% 0 0.0% 68 98.6% 0 0.0% 68 98.6% 0 0.0%</th> <th>VS. Oak. (12/28) Off. Pet. ST Pct. 36 46.2% 0 0.0% 0 0.0% 0 0.0% 0 0.0% 0 0.0% 0 0.0% 0 0.0% 21 26.9% 22 61.1% 78 100.0% 9 25.0% 6 0 0.0% 0 0.0% 42 53.8% 3 8.3% 6 46.2% 10 27.8% 45 57.7% 15 41.7% 35 44.9% 0 0.0% 12 15.4% 21 58.3% 71 91.0% 0 0.0% 7 9.0% 0 0.0% 7 9.0% 0 0.0% 7 9.0% 0 0.0% 6 83.3% 0 0.0% 6 83.3% 0 0.0% 7 9.0% 22 61.1% 7 9.0% 2 61.1% 2 16.4% 2 16.4% 2 17.5% 3 10.0% 3 10.0% 3 10.0% 4 2 10.0% 5 10.0% 5 10.0% 6 10.0% 6 10.0% 6 10.0% 6 10.0% 6 10.0% 7 9.0% 7 9.0% 8 100.0% 9 25.0% 6 10.0% 9 25.0% 9 10.0% 9 25.0% 9 10.0% 9 25.0% 9 10.0% 9 25.0% 9 10.0% 9 25.0% 9 10.0% 9 25.0% 9 10.0% 9 25.0% 9 10.0% 9 25.0% 9 10.0% 9 25.0% 9 10.0% 9 25.0% 9 10.0% 9 25.0% 9 10.0% 9 25.0% 9 10.0% 9 25.0% 9 10.0% 9 25.0% 9 10.0% 9 26.0% 9 10.0% 9 27.0% 9 10.0% 9 26.0% 9 10.0% 9 27.0</th> <th>Off. Pct. ST Pct. 495 43.9% 31 6.3% 191 16.9% 0 0.0% 0 0.0% 0 0.0% 18 1.6% 75 15.2% 181 16.0% 213 43.3% 1052 93.3% 76 15.4% 472 41.8% 87 17.7% 300 26.6% 80 16.3% 47 4.2% 81 16.5% 394 34.9% 179 36.4% 310 27.5% 0 0.0% 37 3.3% 70 14.2% 1092 96.8% 0 0.0% 561 51.5% 86 17.5% 37 3.3% 0 0.0% 581 51.5% 86 17.5% 37 3.3% 0 0.0% 581 51.5% 86 17.5% 37 3.3%</th>	at K.C. (11/30) Off. Pet. ST Pct. 70 85.4% 0 0.0% 0 0.0% 0 0.0% 0 0.0% 5 15.6% 1 1.2% 19 59.4% 82 100.0% 7 21.9% 82 100.0% 7 21.9% 82 100.0% 7 21.9% 82 100.0% 7 21.9% 82 100.0% 0 0.0% 11 34.4% 62 75.6% 13 40.6% 0 0.0% 0 0.0% 1 14.2% 7 21.9% 82 100.0% 0 0.0% 1 19.0% 0 0.0% 1 19.0% 0 0.0% 1 19.0% 0 0.0% 1 19.0% 0 0.0% 1 19.0% 0 0.0% 1 19.3% 81 98.8% 0 0.0% 0 0.0% 0 0.0% 81 98.8% 0 0.0% 0 0.0% 1 0 0.0% 81 98.8% 0 0.0% 0 0.0% 1 2 37.5% 24 29.3% 2 6.3% 80 97.6% 0 0.0% 0 0.0% 1 0 0.0%	VS. Buf. (12/7) Off. Pct. ST Pct. 43 78.2% 1 4.5% 0 0.0% 0 0.0% 0 0.0% 0 0.0% 0 0.0% 0 0.0% 8 14.5% 15 68.2% 55 100.0% 0 0.0% 16 29.1% 4 18.2% 4 18.2% 4 18.2% 4 83.6% 8 36.4% 0 0.0% 0 0.0% 0 0.0% 0 0.0% 55 100.0% 0 0.0% 55 100.0% 0 0.0% 55 100.0% 0 0.0% 55 100.0% 0 0.0% 55 100.0% 0 0.0% 55 100.0% 0 0.0% 55 100.0% 0 0.0%	at S.D. (12/14) Off. Pct. ST Pct. 58 87.9% 0 0.0% 0 0.0% 0 0.0% 0 0.0% 0 0.0% 4 6.1% 17 63.0% 13 19.7% 1 3.7% 60 90.9% 6 22.2% 2 3.0% 0 9 33.3% 50 75.8% 11 40.7% 0 0.0% 0 0.0% 6 100.0% 6 20.0% 6 100.0% 6 22.2% 5 7.6% 0 0.0% 6 100.0% 6 22.2% 5 7.6% 0 0.0% 6 100.0% 6 22.2% 5 7.6% 0 0.0% 6 100.0% 6 22.2% 5 7.6% 0 0.0% 6 100.0% 6 22.2% 5 7.6% 0 0.0% 6 100.0% 6 22.2% 5 7.6% 0 0.0% 6 100.0% 6 22.2% 5 7.6% 0 0.0% 6 100.0% 6 22.2% 5 7.6% 0 0.0% 6 100.0% 6 22.2% 5 7.6% 0 0.0% 6 100.0% 6 22.2% 5 7.6% 0 0.0% 6 100.0% 6 22.2% 5 7.6% 0 0.0% 6 100.0% 6 22.2% 5 7.6% 0 0.0% 6 100.0% 6 22.2%	at Cin. (12/22) Off. Pct. ST Pct. 63 91.3% 0 0.0% 0 0.0% 0 0.0% 0 0.0% 0 0.0% 0 0.0% 0 0.0% 0 0.0% 16 44.4% 69 100.0% 0 0.0% 69 100.0% 0 0.0% 1 1.4% 13 36.1% 18 26.1% 19 52.8% 0 0.0% 0 0.0% 68 100.0% 0 0.0% 69 100.0% 0 0.0% 69 100.0% 0 0.0% 69 100.0% 0 0.0% 69 100.0% 0 0.0% 69 100.0% 0 0.0% 69 100.0% 0 0.0% 69 100.0% 0 0.0% 69 100.0% 0 0.0% 69 100.0% 0 0.0% 69 100.0% 0 0.0% 69 100.0% 0 0.0% 69 100.0% 0 0.0% 69 100.0% 0 0.0% 61 11.4% 18 25.0% 7 10.1% 24 66.7% 68 98.6% 0 0.0% 68 98.6% 0 0.0% 68 98.6% 0 0.0%	VS. Oak. (12/28) Off. Pet. ST Pct. 36 46.2% 0 0.0% 0 0.0% 0 0.0% 0 0.0% 0 0.0% 0 0.0% 0 0.0% 21 26.9% 22 61.1% 78 100.0% 9 25.0% 6 0 0.0% 0 0.0% 42 53.8% 3 8.3% 6 46.2% 10 27.8% 45 57.7% 15 41.7% 35 44.9% 0 0.0% 12 15.4% 21 58.3% 71 91.0% 0 0.0% 7 9.0% 0 0.0% 7 9.0% 0 0.0% 7 9.0% 0 0.0% 6 83.3% 0 0.0% 6 83.3% 0 0.0% 7 9.0% 22 61.1% 7 9.0% 2 61.1% 2 16.4% 2 16.4% 2 17.5% 3 10.0% 3 10.0% 3 10.0% 4 2 10.0% 5 10.0% 5 10.0% 6 10.0% 6 10.0% 6 10.0% 6 10.0% 6 10.0% 7 9.0% 7 9.0% 8 100.0% 9 25.0% 6 10.0% 9 25.0% 9 10.0% 9 25.0% 9 10.0% 9 25.0% 9 10.0% 9 25.0% 9 10.0% 9 25.0% 9 10.0% 9 25.0% 9 10.0% 9 25.0% 9 10.0% 9 25.0% 9 10.0% 9 25.0% 9 10.0% 9 25.0% 9 10.0% 9 25.0% 9 10.0% 9 25.0% 9 10.0% 9 25.0% 9 10.0% 9 25.0% 9 10.0% 9 26.0% 9 10.0% 9 27.0% 9 10.0% 9 26.0% 9 10.0% 9 27.0	Off. Pct. ST Pct. 495 43.9% 31 6.3% 191 16.9% 0 0.0% 0 0.0% 0 0.0% 18 1.6% 75 15.2% 181 16.0% 213 43.3% 1052 93.3% 76 15.4% 472 41.8% 87 17.7% 300 26.6% 80 16.3% 47 4.2% 81 16.5% 394 34.9% 179 36.4% 310 27.5% 0 0.0% 37 3.3% 70 14.2% 1092 96.8% 0 0.0% 561 51.5% 86 17.5% 37 3.3% 0 0.0% 581 51.5% 86 17.5% 37 3.3% 0 0.0% 581 51.5% 86 17.5% 37 3.3%

RRANC	'NS 21	N14 DEFEN	ISIVE PI AY	-TIME ANALYSIS

			BHUNGUS	2014 DEFENSI	VE PLAY-IIIVII	E ANALYSIS			
	vs. Ind. (9/7)	vs. K.C. (9/14)	at Sea. (9/21)	vs. Ari. (10/5)	at NYJ (10/12)	vs. S.F. (10/19)	vs. S.D. (10/23)	at N.E. (11/2)	
	Def. Pct. ST Pct.	Def. Pct. ST Pct.		Def. Pct. ST Pct.	Def. Pct. ST Pct.		Def. Pct. ST Pct.	Def. Pct. ST Pct.	
Austin Jr., Marvin Barrett, Shaquil	17 23.0% 7 24.1% 0 0.0% 0 0.0%	14 16.3% 4 18.2% 0 0.0% 0 0.0%	28 35.9% 10 31.3% 0 0.0% 0 0.0%	16 27.6% 9 22.0% 0 0.0% 0 0.0%	11 17.5% 6 17.1% 0 0.0% 0 0.0%	27 41.5% 4 13.3% 0 0.0% 0 0.0%	19 30.6% 4 14.8% 0 0.0% 0 0.0%	26 31.0% 0 0.0% 0 0.0% 0 0.0%	
Barrow, Lamin	0 0.0% 18 62.1%	0 0.0% 17 77.3%	11 14.1% 29 90.6%	8 13.8% 33 80.5%	0 0.0% 22 62.9%	9 13.8% 24 80.0%	0 0.0% 14 51.9%	1 1.2% 29 87.9%	
Bolden, Omar	0 0.0% 11 37.9%	0 0.0% 17 77.3%	0 0.0% 25 78.1%	0 0.0% 33 80.5% 0 0.0% 0 0.0%	0 0.0% 23 65.7%	15 23.1% 22 73.3%	0 0.0% 0 0.0%	0 0.0% 17 51.5% 1 1.2% 29 87.9%	
Bruton Jr., David Bush, Josh	0 0.0% 8 27.6% 0 0.0% 0 0.0%	0 0.0% 0 0.0% 0 0.0% 0 0.0%	0 0.0% 24 75.0% 0 0.0% 0 0.0%	0 0.0% 0 0.0% 0 0.0% 0 0.0%	0 0.0% 29 82.9% 0 0.0% 0 0.0%	10 15.4% 24 80.0% 0 0.0% 0 0.0%	1 1.6% 21 77.8% 0 0.0% 0 0.0%	1 1.2% 29 87.9% 0 0.0% 0 0.0%	
Carter, Quinton	30 40.5% 24 82.8%	17 19.8% 17 77.3%	2 2.6% 29 90.6%	0 0.0% 33 80.5%	0 0.0% 29 82.9%	23 35.4% 24 80.0%	12 19.4% 21 77.8%	0 0.0% 0 0.0%	
Carter, Tony Davis, Todd	33 44.6% 6 20.7% 0 0.0% 0 0.0%	0 0.0% 0 0.0% 0 0.0% 0 0.0%	0 0.0% 0 0.0% 0 0.0% 0 0.0%	0 0.0% 1 2.4% 0 0.0% 0 0.0%	0 0.0% 0 0.0% 0 0.0% 0 0.0%	0 0.0% 0 0.0% 0 0.0% 0 0.0%	0 0.0% 7 25.9% 0 0.0% 0 0.0%	0 0.0% 12 36.4% 0 0.0% 0 0.0%	
Harris Jr., Chris	39 52.7% 2 6.9%	80 93.0% 0 0.0%	72 92.3% 0 0.0%	56 96.6% 0 0.0%	63 100.0% 0 0.0%	54 83.1% 0 0.0%	62 100.0% 0 0.0%	82 97.6% 0 0.0%	
Irving, Nate Jackson, Malik	38 51.4% 7 24.1% 37 50.0% 3 10.3%	71 82.6% 8 36.4% 48 55.8% 5 22.7%	74 94.9% 16 50.0% 36 46.2% 6 18.8%	20 34.5% 26 63.4% 27 46.6% 4 9.8%	15 23.8% 16 45.7% 35 55.6% 10 28.6%	23 35.4% 9 30.0% 39 60.0% 4 13.3%	50 80.6% 8 29.6% 34 54.8% 3 11.1%	58 69.0% 10 30.3% 37 44.0% 7 21.2%	
Johnson, Steven	6 8.1% 24 82.8%	10 11.6% 18 81.8%	0 0.0% 30 93.8%	0 0.0% 33 80.5%	1 1.6% 29 82.9%	0 0.0% 14 46.7%	0 0.0% 0 0.0%	0 0.0% 0 0.0%	
Knighton, Terrance	32 43.2% 9 31.0%	47 54.7% 9 40.9%	47 60.3% 8 25.0%	25 43.1% 9 22.0%	29 46.0% 9 25.7%	21 32.3% 9 30.0%	25 40.3% 8 29.6%	45 53.6% 9 27.3%	
Marshall, Brandon McCray, Lerentee	74 100.0% 6 20.7% 18 24.3% 12 41.4%	86 100.0% 1 4.5% 4 4.7% 1 4.5%	78 100.0% 1 3.1% 0 0.0% 0 0.0%	38 65.5% 13 31.7% 0 0.0% 0 0.0%	61 96.8% 5 14.3% 0 0.0% 0 0.0%	65 100.0% 4 13.3% 25 38.5% 10 33.3%	62 100.0% 7 25.9% 7 11.3% 14 51.9%	84 100.0% 3 9.1% 7 8.3% 19 57.6%	
Miller, Von	56 75.7% 0 0.0%	57 66.3% 0 0.0%	67 85.9% 0 0.0%	52 89.7% 0 0.0%	54 85.7% 0 0.0%	49 75.4% 0 0.0%	55 88.7% 0 0.0%	78 92.9% 0 0.0%	
Moore, Rahim	74 100.0% 6 20.7% 0 0.0% 15 51.7%	85 98.8% 6 27.3% 0 0.0% 13 59.1%	76 97.4% 2 6.3% 2 2.6% 24 75.0%	58 100.0% 1 2.4% 0 0.0% 29 70.7%	63 100.0% 2 5.7% 36 57.1% 26 74.3%	65 100.0% 3 10.0% 20 30.8% 19 63.3%	62 100.0% 3 11.1% 0 0.0% 17 63.0%	82 97.6% 2 6.1% 21 25.0% 22 66.7%	
Nelson, Corey Roby, Bradley	0 0.0% 15 51.7% 63 85.1% 8 27.6%	0 0.0% 13 59.1% 61 70.9% 6 27.3%	2 2.6% 24 75.0% 59 75.6% 11 34.4%	40 69.0% 16 39.0%	48 76.2% 11 31.4%	20 30.8% 19 63.3% 63 96.9% 10 33.3%	0 0.0% 17 63.0% 55 88.7% 3 11.1%	56 66.7% 2 6.1%	
Smith, Quanterus	24 32.4% 1 3.4%	31 36.0% 0 0.0%	24 30.8% 1 3.1%	15 25.9% 0 0.0%	25 39.7% 0 0.0%	29 44.6% 0 0.0%	9 14.5% 0 0.0%	15 17.9% 0 0.0%	
Talib, Aqib Trevathan, Danny	72 97.3% 0 0.0% 0 0.0% 0 0.0%	83 96.5% 1 4.5% 0 0.0% 0 0.0%	75 96.2% 1 3.1% 0 0.0% 0 0.0%	57 98.3% 0 0.0% 55 94.8% 0 0.0%	53 84.1% 0 0.0% 2 3.2% 0 0.0%	62 95.4% 0 0.0% 0 0.0% 0 0.0%	58 93.5% 0 0.0% 0 0.0% 0 0.0%	83 98.8% 0 0.0% 0 0.0% 0 0.0%	
Unrein, Mitch	0 0.0% 0 0.0%	9 10.5% 12 54.5%	0 0.0% 0 0.0%	0 0.0% 0 0.0%	0 0.0% 0 0.0%	0 0.0% 0 0.0%	0 0.0% 0 0.0%	0 0.0% 17 51.5%	
Ward, T.J.	74 100.0% 4 13.8%	86 100.0% 0 0.0%	78 100.0% 0 0.0%	58 100.0% 0 0.0%	60 95.2% 0 0.0%	65 100.0% 0 0.0%	62 100.0% 0 0.0%	84 100.0% 0 0.0%	
Ware, DeMarcus Webster, Kayvon	50 67.6% 0 0.0% 0 0.0% 0 0.0%	71 82.6% 1 4.5% 5 5.8% 17 77.3%	9 11.5% 24 75.0%	44 75.9% 0 0.0% 11 19.0% 33 80.5%	47 74.6% 0 0.0% 20 31.7% 25 71.4%	41 63.1% 0 0.0% 25 38.5% 20 66.7%	42 67.7% 0 0.0% 2 3.2% 17 63.0%	61 72.6% 0 0.0% 11 13.1% 29 87.9%	
Williams, Sylvester	32 43.2% 0 0.0%	30 34.9% 1 4.5%	30 38.5% 4 12.5%	21 36.2% 3 7.3%	20 31.7% 1 2.9%	31 47.7% 4 13.3%	26 41.9% 3 11.1%	27 32.1% 2 6.1%	
Wolfe, Derek	45 60.8% 4 13.8%	52 60.5% 0 0.0%	47 60.3% 4 12.5%	38 65.5% 4 9.8%	50 79.4% 3 8.6%	52 80.0% 4 13.3%	39 62.9% 3 11.1%	64 76.2% 7 21.2%	
	at Oak. (11/9)	at Stl. (11/16)	vs. Mia. (11/23)	at K.C. (11/30)	vs. Buf. (12/7)	at S.D. (12/14)	at Cin. (12/22)	vs. Oak. (12/28)	Reg. Season Totals
	Def. Pct. ST Pct.	Def. Pct. ST Pct.	Def. Pct. ST Pct.	Def. Pct. ST Pct.	Def. Pct. ST Pct.		Def. Pct. ST Pct.	Def. Pct. ST Pct.	Def. Pct. ST Pct.
Austin Jr., Marvin	18 28.6% 0 0.0% 0 0.0% 0 0.0%	21 32.3% 1 3.7%	0 0.0% 0 0.0% 0 0.0% 0 0.0%	1 2.2% 0 0.0%	12 15.0% 0 0.0%	11 16.7% 3 11.1%	19 30.2% 1 2.8%	33 56.9% 3 8.3%	273 25.5% 52 10.6% 0 0.0% 0 0.0%
Barrett, Shaquil Barrow, Lamin	0 0.0% 0 0.0% 0 0.0% 26 72.2%	0 0.0% 0 0.0% 0 0.0% 20 74.1%	0 0.0% 0 0.0% 20 32.3% 16 59.3%	0 0.0% 0 0.0% 0 0.0% 25 78.1%	0 0.0% 0 0.0% 0 0.0% 18 81.8%	0 0.0% 0 0.0% 0 0.0% 17 63.0%	0 0.0% 0 0.0% 0 0.0% 31 86.1%	0 0.0% 0 0.0% 0 0.0% 27 75.0%	0 0.0% 0 0.0% 49 4.6% 366 74.4%
Bolden, Omar	0 0.0% 23 63.9%	0 0.0% 19 70.4%	16 25.8% 18 66.7%	0 0.0% 25 78.1%	0 0.0% 17 77.3%	0 0.0% 20 74.1%	1 1.6% 28 77.8%	17 29.3% 24 66.7%	49 4.6% 322 65.4%
Bruton Jr., David Bush, Josh	0 0.0% 29 80.6% 0 0.0% 0 0.0%	0 0.0% 26 96.3% 0 0.0% 0 0.0%	2 3.2% 21 77.8% 0 0.0% 0 0.0%	0 0.0% 25 78.1% 0 0.0% 0 0.0%	59 73.8% 18 81.8% 0 0.0% 0 0.0%	27 40.9% 21 77.8% 0 0.0% 0 0.0%	43 68.3% 31 86.1% 0 0.0% 11 30.6%	45 77.6% 6 16.7% 13 22.4% 19 52.8%	188 17.5% 312 63.4% 13 1.2% 30 6.1%
Carter, Quinton	44 69.8% 28 77.8%	25 38.5% 26 96.3%	39 62.9% 21 77.8%	26 57.8% 15 46.9%	0 0.0% 0 0.0%	0 0.0% 0 0.0%	0 0.0% 0 0.0%	0 0.0% 0 0.0%	218 20.3% 267 54.3%
Carter, Tony	0 0.0% 0 0.0% 0 0.0% 0 0.0%	0 0.0% 0 0.0% 0 0.0% 0 0.0%	0 0.0% 0 0.0% 0 0.0% 15 55.6%	27 60.0% 7 21.9% 1 2.2% 23 71.9%	6 7.5% 6 27.3% 0 0.0% 14 63.6%	4 6.1% 8 29.6% 28 42.4% 15 55.6%	0 0.0% 0 0.0% 49 77.8% 10 27.8%	13 22.4% 0 0.0% 58 100.0% 3 8.3%	83 7.7% 47 9.6% 136 12.7% 80 16.3%
Davis, Todd Harris Jr., Chris	0 0.0% 0 0.0% 62 98.4% 2 5.6%	65 100.0% 6 22.2%	62 100.0% 13 33.0%	45 100.0% 0 0.0%	79 98.8% 2 9.1%	64 97.0% 1 3.7%	49 77.8% 10 27.8% 57 90.5% 1 2.8%	45 77.6% 0 0.0%	987 92.1% 15 3.0%
Irving, Nate	0 0.0% 0 0.0%	0 0.0% 0 0.0%	0 0.0% 0 0.0%	0 0.0% 0 0.0%	0 0.0% 0 0.0%	0 0.0% 0 0.0%	0 0.0% 0 0.0%	0 0.0% 0 0.0%	349 32.6% 100 20.3%
Jackson, Malik Johnson, Steven	29 46.0% 3 8.3% 19 30.2% 9 25.0%	37 56.9% 5 18.5% 40 61.5% 18 66.7%	32 51.6% 4 14.8% 11 17.7% 18 66.7%	23 51.1% 2 6.3% 18 40.0% 20 62.5%	48 60.0% 2 9.1% 21 26.3% 15 68.2%	32 48.5% 4 14.8% 20 30.3% 21 77.8%	39 61.9% 7 19.4% 41 65.1% 17 47.2%	32 55.2% 2 5.6% 23 39.7% 15 41.7%	565 52.7% 71 14.4% 210 19.6% 281 57.1%
Knighton, Terrance	18 28.6% 9 25.0%	42 64.6% 6 22.2%	33 53.2% 9 33.3%	21 46.7% 8 25.0%	33 41.3% 6 27.3%	39 59.1% 10 37.0%	43 68.3% 11 30.6%	20 34.5% 11 30.6%	520 48.5% 140 28.5%
Marshall, Brandon McCray, Lerentee	63 100.0% 9 25.0% 2 3.2% 26 72.2%	65 100.0% 11 40.7% 2 3.1% 19 70.4%	50 80.6% 1 3.7% 8 12.9% 16 59.3%	45 100.0% 0 0.0% 3 6.7% 15 46.9%	80 100.0% 1 4.5% 10 12.5% 12 54.5%	19 28.8% 0 0.0% 8 12.1% 16 59.3%	0 0.0% 0 0.0% 7 11.1% 17 47.2%	0 0.0% 0 0.0% 20 34.5% 24 66.7%	870 81.2% 62 12.6% 121 11.3% 201 40.9%
Miller, Von	61 96.8% 0 0.0%	63 96.9% 0 0.0%	49 79.0% 0 0.0%	42 93.3% 0 0.0%	70 87.5% 0 0.0%	58 87.9% 0 0.0%	61 96.8% 0 0.0%	38 65.5% 0 0.0%	910 84.9% 0 0.0%
Moore, Rahim	63 100.0% 1 2.8%	65 100.0% 0 0.0%	60 96.8% 0 0.0%	45 100.0% 4 12.5%	80 100.0% 5 22.7%	66 100.0% 8 29.6%	62 98.4% 6 16.7%	48 82.8% 2 5.6%	1054 98.3% 51 10.4%
Nelson, Corey Roby, Bradley	0 0.0% 26 72.2% 44 69.8% 0 0.0%	0 0.0% 20 74.1% 25 38.5% 0 0.0%	2 3.2% 16 59.3% 58 93.5% 2 7.4%	0 0.0% 23 71.9% 44 97.8% 2 6.3%	0 0.0% 14 63.6% 59 73.8% 4 18.2%	0 0.0% 17 63.0% 49 74.2% 6 22.2%	0 0.0% 24 66.7% 37 58.7% 1 2.8%	27 46.6% 15 41.7% 44 75.9% 1 2.8%	108 10.1% 320 65.0% 805 75.1% 83 16.9%
Smith, Quanterus	33 52.4% 0 0.0%	14 21.5% 0 0.0%	18 29.0% 0 0.0%	3 6.7% 0 0.0%	23 28.8% 1 4.5%	16 24.2% 0 0.0%	0 0.0% 0 0.0%	26 44.8% 0 0.0%	305 28.5% 3 0.6%
Talib, Aqib Trevathan, Danny	63 100.0% 0 0.0% 0 0.0% 0 0.0%	65 100.0% 0 0.0% 0 0.0% 0 0.0%	17 27.4% 0 0.0% 0 0.0% 0 0.0%	0 0.0% 0 0.0% 0 0.0% 0 0.0%	74 92.5% 0 0.0% 0 0.0% 0 0.0%	62 93.9% 0 0.0% 42 63.6% 0 0.0%	62 98.4% 0 0.0% 0 0.0% 0 0.0%	31 53.4% 0 0.0% 0 0.0% 0 0.0%	917 85.5% 2 0.4% 99 9.2% 0 0.0%
Unrein, Mitch	12 19.0% 6 16.7%	0 0.0% 0 0.0%	3 4.8% 9 33.3%	13 28.9% 6 18.8%	8 10.0% 6 27.3%	0 0.0% 0 0.0%	1 1.6% 15 41.7%	0 0.0% 0 0.0%	46 4.3% 84 17.1%
Ward, T.J.	63 100.0% 0 0.0%	65 100.0% 0 0.0%	62 100.0% 0 0.0%	45 100.0% 0 0.0%	80 100.0% 0 0.0%	66 100.0% 0 0.0%	55 87.3% 0 0.0%	0 0.0% 0 0.0%	1003 93.6% 4 0.8%
Ware, DeMarcus Webster, Kayvon	33 52.4% 0 0.0% 0 0.0% 26 72.2%	47 72.3% 0 0.0% 0 0.0% 25 92.6%	41 66.1% 0 0.0% 30 48.4% 13 48.1%	42 93.3% 0 0.0% 0 0.0% 0 0.0%	57 71.3% 0 0.0% 0 0.0% 0 0.0%	50 75.8% 0 0.0% 0 0.0% 0 0.0%	45 71.4% 0 0.0% 0 0.0% 17 47.2%	25 43.1% 0 0.0% 17 29.3% 26 72.2%	739 68.9% 2 0.4% 130 12.1% 272 55.3%
Williams, Sylvester	31 49.2% 1 2.8%	29 44.6% 1 3.7%	25 40.3% 1 3.7%	19 42.2% 1 3.1%	33 41.3% 1 4.5%	16 24.2% 4 14.8%	24 38.1% 1 2.8%	32 55.2% 2 5.6%	426 39.7% 30 6.1%
Wolfe, Derek	35 55.6% 3 8.3%	45 69.2% 6 22.2%	44 71.0% 4 14.8%	32 71.1% 2 6.3%	48 60.0% 2 9.1%	49 74.2% 4 14.8%	47 74.6% 6 16.7%	31 53.4% 2 5.6%	718 67.0% 58 11.8%
			BRONCOS 20	14 SPECIAL TE	AMS PLAY-TI	ME ANALYSIS			
	vs. Ind. (9/7)	vs. K.C. (9/14)	at Sea. (9/21)	vs. Ari. (10/5)	at NYJ (10/12)	vs. S.F. (10/19)	vs. S.D. (10/23)	at N.E. (11/2)	
	` '	, ,	, ,	, ,	, ,	` ,	` ,	, ,	
Barth, Connor	O/D Pct. ST Pct.	O/D Pct. ST Pct. 0 0.0%	O/D Pct. ST Pct.	O/D Pct. ST Pct. 0 0.0%	O/D Pct. ST Pct.	. O/D Pct. ST Pct. 0 0.0%	O/D Pct. ST Pct. 0 0.0%	O/D Pct. ST Pct. 0 0.0%	
Brewer, Aaron	10 34.5%	7 31.8%	10 31.3%	12 29.3%	15 42.9%	10 33.3%	10 37.0%	7 21.2%	
Colquitt, Britton McManus, Brandon	10 34.5% 11 37.9%	7 31.8% 9 40.9%	10 31.3% 7 21.9%	12 29.3% 16 39.0%	15 42.9% 12 34.3%		10 37.0% 12 44.4%	7 21.2% 8 24.2%	
momanus, Dialluuli			•						Don Cooper Tetal-
	at Oak. (11/9)	at Stl. (11/16)	vs. Mia. (11/23)	at K.C. (11/30)	vs. Buf. (12/7)	at S.D. (12/14)	at Cin. (12/22)	vs. Oak. (12/28)	Reg. Season Totals
Doub Conner	O/D Pct. ST Pct.	O/D Pct. ST Pct.	O/D Pct. ST Pct.	0/D Pct. ST Pct.	O/D Pct. ST Pct.		O/D Pct. ST Pct.	O/D Pct. ST Pct.	0/D Pct. ST Pct.
Barth Connor Brewer, Aaron	0 0.0% 12 33.3%	0 0.0% 6 22.2%	0 0.0% 7 25.9%	15 46.9% 13 40.6%	4 0.0% 7 0.0%		5 13.9% 11 30.6%	9 25.0% 12 33.3%	39 7.9% - 158 32.1%
Colquitt, Britton	12 33.3%	6 22.2%	7 0.2593	13 40.6%	7 0.0%	9 33.3%	11 30.6%	12 33.3%	158 32.1%
McManus, Brandon	15 41.7%	3 11.1%	13 0.4815	0 0.0%	5 0.0%	7 25.9%	5 13.9%	10 27.8%	146 29.7%

POSTSEASON PLAY-TIME ANALYSIS (OFF.)

	V	s Ina.	(1/1	2)	PO	stseaso	n Io	tais
	Off.	Pct.	ST	Pct.	Off.	Pct.	ST	Pct.
Anderson, C.J.	51	72.9%	0	0.0%	51	72.9%	0	0.0%
Ball, Montee	0	0.0%	0	0.0%	0	0.0%	0	0.0%
Bibbs, Kapri	0	0.0%	0	0.0%	0	0.0%	0	0.0%
Burse, Isaiah	0	0.0%	0	0.0%	0	0.0%	0	0.0%
Caldwell, Andre	1	1.4%	14	51.9%	1	1.4%	14	51.9%
Clady, Ryan	70	100.0%	3	11.1%	70	100.0%	3	11.1%
Clark, Chris	12	17.1%	3	11.1%	12	17.1%	3	11.1%
Cornick, Paul	0	0.0%	0	0.0%	0	0.0%	0	0.0%
Franklin, Orlando	70	100.0%	3	11.1%	70	100.0%	3	11.1%
Garland, Ben	0	0.0%	8	29.6%	0	0.0%	8	29.6%
Green, Virgil	30	42.9%	14	51.9%	30	42.9%	14	51.9%
Hillman, Ronnie	19	27.1%	0	0.0%	19	27.1%	0	0.0%
Jones, Dominique	0	0.0%	0	0.0%	0	0.0%	0	0.0%
Latimer, Cody	0	0.0%	0	0.0%	0	0.0%	0	0.0%
Manning, Peyton	70	100.0%	0	0.0%	70	100.0%	0	0.0%
Montgomery, Will	70	100.0%	3	11.1%	70	100.0%	3	11.1%
Osweiler, Brock	0	0.0%	0	0.0%	0	0.0%	0	0.0%
Palmer, Nathan	0	0.0%	0	0.0%	0	0.0%	0	0.0%
Ramirez, Manny	70	100.0%	3	11.1%	70	100.0%	3	11.1%
Sanders, Emmanuel	68	97.1%	0	0.0%	68	97.1%	0	0.0%
Schofield, Michael	0	0.0%	0	0.0%	0	0.0%	0	0.0%
Stewart, Jeremy	0	0.0%	9	33.3%	0	0.0%	9	33.3%
Tamme, Jacob	7	10.0%	19	70.4%	7	10.0%	19	70.4%
Thomas, Demaryius	68	97.1%	0	0.0%	68	97.1%	0	0.0%
Thomas Julius	38	54 3%	Λ	በ በ%	38	54 3%	n	በ በ%

POSTSEASON PLAY-TIME ANALYSIS (DEF.)

0 0.0% 0 0.0%

70 100.0% 0 0.0%

4 14.8%

56 80.0%

Thompson, Juwan

Vasquez, Louis

Welker, Wes

0.0%

0.0%

14.8%

0 0.0% 0

100.0%

80.0%

70

56

	V	s Ind.	(1/1	2)	Po	stseaso	n To	tals
	Def.	Pct.	ST	Pct.	Def.	Pct.	ST	Pct.
Austin Jr., Marvin	20	26.7%	6	22.2%	20	26.7%	6	22.2%
Barrett, Shaquil	0	0.0%	0	0.0%	0	0.0%	0	0.0%
Barrow, Lamin	0	0.0%	24	88.9%	0	0.0%	24	88.9%
Bolden, Omar	0	0.0%	22	81.5%	0	0.0%	22	81.5%
Bruton Jr., David	41	54.7%	24	88.9%	41	54.7%	24	88.9%
Bush, Josh	0	0.0%	12	44.4%	0	0.0%	12	44.4%
Carter, Quinton	0	0.0%	0	0.0%	0	0.0%	0	0.0%
Carter, Tony	0	0.0%	0	0.0%	0	0.0%	0	0.0%
Davis, Todd	36	48.0%	6	22.2%	36	48.0%	6	22.2%
Harris Jr., Chris	72	96.0%	0	0.0%	72	96.0%	0	0.0%
Irving, Nate	0	0.0%	0	0.0%	0	0.0%	0	0.0%
Jackson, Malik	45	60.0%	5	18.5%	45	60.0%	5	18.5%
Johnson, Steven	35	46.7%	20	74.1%	35	46.7%	20	74.1%
Knighton, Terrance	48	64.0%	7	25.9%	48	64.0%	7	25.9%
Marshall, Brandon	39	52.0%	0	0.0%	39	52.0%	0	0.0%
McCray, Lerentee	29	38.7%	13	48.1%	29	38.7%	13	48.1%
Miller, Von	63	84.0%	0	0.0%	63	84.0%	0	0.0%
Moore, Rahim	74	98.7%	5	18.5%	74	98.7%	5	18.5%
Nelson, Corey	0	0.0%	15	55.6%	0	0.0%	15	55.6%
Roby, Bradley	40	53.3%	0	0.0%	40	53.3%	0	0.0%
Smith, Quanterus	0	0.0%	0	0.0%	0	0.0%	0	0.0%
Talib, Aqib	74	98.7%	0	0.0%	74	98.7%	0	0.0%
Trevathan, Danny	0	0.0%	0	0.0%	0	0.0%	0	0.0%
Unrein, Mitch	0	0.0%	0	0.0%	0	0.0%	0	0.0%
Ward, T.J.	75	100.0%	0	0.0%	75	100.0%	0	0.0%
Ware, DeMarcus	54	72.0%	0	0.0%	54	72.0%	0	0.0%
Webster, Kayvon	0	0.0%	20	74.1%	0	0.0%	20	74.1%
Williams, Sylvester	32	42.7%	5	18.5%	32	42.7%	5	18.5%
Wolfe, Derek	48	64.0%	5	18.5%	48	64.0%	5	18.5%

POSTSEASON PLAY-TIME ANALYSIS (S.T.)

	VS	Ind.	(1/1	2)	Pos	tseaso	n To	tals
	0/D	Pct.	ST	Pct.	O/D	Pct.	ST	Pct.
Barth, Connor	-	-	3	11.1%	-	-	3	11.1%
Brewer, Aaron	-	-	9	33.3%	-	-	9	33.3%
Colquitt, Britton	-	-	9	33.3%		-	9	33.3%
McManus, Brandon	-	-	4	14.8%	-	-	4	14.8%

						BR	ONCOS 2	014 GAM	E-BY-GAI	ME STATI	STICS								
	(<i>1</i> /t	7/14)	/21)	0/5)	1/12)	10/19)	10/23)	1/1)	1/9)	/16)	Mia. (11/23)	1/30)	12/7)	2/14)	2/22)	(12/28)	SEASON IL	(/11)	NOS
	vs. Ind. (9/7)	vs. K.C. (7/14)	at Sea. (9/21)	vs. Ari. (10/5)	at NYJ (10/12)	vs. S.F. (10/19)	vs. S.D. (10/23)	at N.E. (11/1)	at Oak. (11/9)	at STL (11/16)	vs. Mia. (at K.C. (11/30)	vs. Buf. (12/7)	at S.D. (12/14)	at Cin. (12/22)	vs. Oak. (REG. SEA Total	vs. Ind. (1/11)	POSTSEASON Total
First Downs Total	24	19	20	24	21	23	27	26	25	21	29	21	15	18	22	25	360	19	19
Rushing	8	4	1	5	7	6	9	2	7	1	10	9	10	4	6	9	98	6	6
Passing Penalty	13	14	18 1	18 1	13	14 3	14 4	20 4	17	19 1	15 4	11 1	2	10	15 1	13 3	227 35	10 3	10 3
Third-Down Efficiency Converted	7	3	6	7	7	5	8	3	7	4	9	9	4	3	5	7	94	4	4
Attempts Efficiency	14 50.0%	8 38.0%	16 38.0%	16 44.0%	16 44.0%	9 56.0%	13 62.0%	11 27.0%	15 47.0%	12 33.0%	13 69.0%	21 43.0%	10 40.0%	12 25.0%	12 42.0%	15 47.0%	213 44.1%	16 25.0%	16 25.0%
Fourth-Down Efficiency Converted	0	1	0	0	0	0	0	0	1	0	1	2	0	0	0	1	6		1
Attempts Efficiency	0.0%	100.0%	0.0%	0.0%	0.0%	0.0%	0.0%	0.0%	100.0%	0.0%	100.0%	100.0%	0.0%	0.0%	0.0%	100.0%	13 46.2%	50.0%	50.0%
Total Offense																			
Net Yards Plays	361 69	325 46	332 70	568 76	359 68	419 56	425 65	472 75	471 76	397 66	450 71	388 80	306 49	337 61	385 65	451 74	6446 1067	288 68	288 68
Avg./play	5.2	7.1	4.7	7.5	5.3	7.5	6.5	6.3	6.2	6.0	6.3	4.9	6.2	5.5	5.9	6.1	6.0	4.2	4.2
Rushing Net Yards	102	88	36	92	138	115	139	43	118	28	201	214	133	111	85	142	1785	88	88
Attempts Avg./rush	32 3.2	19 4.6	20 1.8	28 3.3	33 4.2	27 4.3	30 4.6	17 2.5	27 4.4	10 2.8	35 5.7	45 4.8	29 4.6	38 2.9	19 4.5	34 4.2	443 4.0	20 4.4	20 4.4
TFL - yds.	1-1	3-7	5-10	4-5	1-3	1-3	2-2	0-0	2-5	0-0	1-1	6-15	2-7	3-7	3-9	3-10	37-85	2-4	2-4
Passing Net Yards	259	237	296	476	221	304	286	429	353	369	249	174	173	226	300	309	4,661	200	200
Sacks	1	1	1	1	2	2	0	1	0	2	1	1	0	1	2	1	17	2	2
Yds. Lost Gross Yds.	10 269	5 242	303	3 479	16 237	14 318	0 286	9 438	0 353	20 389	8 257	5 179	0 173	233	11 311	3 312	118 4.779	11 211	11 211
Attempts	36	26	49	47	33	27	35	57	49	54	35	34	20	22	44	39	607	46	46
Compl. Pct.	22 61.1%	21 80.8%	31 63.3%	31 66.0%	22 66.7%	22 81.5%	25 71.4%	34 59.6%	67.3%	34 63.0%	28 80.0%	17 50.0%	70.0%	14 63.6%	28 63.6%	23 59.0%	399 65.7%	26 56.5%	26 56.5%
Int.	0	0	1	2	0	0	0	2	2	2	0	0	2	0	4	0	15	0	0
Avg./play Kickoffs	7.0	8.8	5.9	9.9	6.3	10.5	8.2	7.4	7.2	6.6	6.9	5.0	8.7	9.8	6.5	7.7	7.7	4.2	4.2
No. In End Zone-TB	6 6-6	5 5-4	5 5-4	8-8	6 4-0	7 7-6	6 6-6	4 4-3	8 8-6	2 2-0	7 7-5	9 0-0	5 5-4	7 7-5	5 5-2	10 7-5	100 86-64	4 3-2	4 3-2
Punts																			
No. Yards	5 234	132	8 378	199	8 352	4 171	162	135	5 226	5 183	<u>1</u> 45	139	3 149	121	283	139	69 3048	6 244	6 244
Avg.	46.8	44.0	47.3	49.8	44.0	42.8	40.5	45.0	45,2	36.6	45.0	34.8	49.7	40.3	47.2	46.3	44.2	40.7	40.7
Net Avg. Had Blocked	42.0 0	43.3	42.8 0	48.0 0	41.8 0	41.8 0	39.0 0	17.0 0	40.4 0	34.0 0	28.0	34.8 0	43.0 0	20.0	31.8 0	32.0 0	579.7 0	39.5 0	39.5 0
Kicks, Had Blocked Field Goals-PATs	0-0	0-0	0-0	0-0	0-0	0-0	0-0	0-0	0-0	0-0	0-0	0-0	0-0	0-0	0-0	0-0	0-0	0-0	0-0
Punt Returns				0-0	0-0			0-0		0-0	0-0	0-0	0-0			0-0		0-0	0-0
No. Yards	3 4	0	2 15	38	0	22	2 18	<u>1</u> 9	52 52	1 0	3 12	41	7	27	3 14	5 37	43 296	-1	-1 -1
Avg.	1.3	0.0	7.5	4.8	0.0	7.3	9.0	9.0	13.0	0.0	4.0	10.3	7.0	9.0	4.7	7.4	6.9	-1.0	-1.0
No.	0	1	1	0	2	1	2	6	1	2	3	4	2	3	3	1	32	0	0
Yards	0	54	22	0	32	7	64	81	30	24	100	76	50	65	121	76	802	0	0
Avg. Interception Returns	0.0	54.0	22.0	0.0	16.0	7.0	32.0	13.5	30.0	12.0	33.3	19.0	25.0	21.7	40.3	76.0	25.1	0.0	0.0
No. Yards	2 17	0	1 13	0	1 22	1	2	1	2 18	0	1 37	1 3	2 38	23	1 33	1 5	18 213	2	2
Avg.	8.5	0.0	13.0	0.0	22.0	3.0	0.5	0.0	9.0	0.0	37.0	3.0	19.0	11.5	33.0	5.0	11.8		1.0
Penalties Number	7	11	4	7	11	8	9	10	12	8	9	5	5	7	6	1	120	2	2
Yds. Lost	70	71	27	67	101	75	71	72	95	62	98	32	45	71	72	16	1045		8
Fumbles No.	2	0	1	0	2	1	2	1	1	0	1	1	1	1	0	2	16	1	1
Lost	0	0	1	0	0	0	0	0	0	0	1	1	1	0	0	1	5	1	1
Touchdowns Total TDs	4	3	2	5	4	6	5	3	5	1	5	2	3	1	4	5	58	1	1
Rush	1	0	0	1	0	2	2	1	0	0	1	0	3	0	1	3	15		0
Pass Returns	3 0	3 0	2 0	4 0	3 1	4 0	3 0	2 0	5 0	1 0	4 0	2 0	0	0	2 1	1	40 3		1 0
Extra Points Made-Attempts	4-4	3-3	2-2	5-5	4-4	6-6	5-5	3-3	5-5	1-1	5-5	2-2	3-3	1-1	4-4	5-5	58-58	1-1	1-1
Kicking MdAtt.	4-4	3-3	1-1	5-5	4-4	6-6	5-5	3-3	5-5	1-1	4-4	2-2	3-3	1-1	4-4	5-5	56-56	1-1	1-1
Rushing MdAtt. Passing MdAtt.	0-0 0-0	0-0 0-0	0-0 1-1	0-0 0-0	0-0 0-0	0-0 0-0	0-0 0-0	0-0 0-0	0-0 0-0	0-0 0-0	0-0 1-1	0-0 0-0	0-0 0-0	0-0 0-0	0-0 0-0	0-0 0-0	0-0 2-2	0-0 0-0	0-0 0-0
Field Goals																			
Made-Attempts Red Zone Efficiency	1-1	1-1	1-1	2-3	1-1	0-0	0-1	0-1	2-2	0-0	1-2	5-5	1-1	5-5	0-1	4-4	24-29	2-2	2-2
Scored-Attempts	3-4	3-4	1-2	3-3	2-3	3-3	4-4	3-4	2-4	0-0	5-8	1-7	3-3	0-3	3-4	3-6	39-62	1-1	1-1
Efficiency Goal-to-Go Efficiency	75.0%	75.0%	50.0%	100.0%	67.0%	100.0%	100.0%	75.0%	50.0%	0.0%	63.0%	14.0%	100.0%	0.0%	75.0%	50.0%	62.9%	100.0%	100.0%
Scored-Attempts	3-4 75.0%	2-3	1-2	3-3	2-2	3-3	4-4	1-2 50.0%	0-1	0-0	3-3	0-2	2-2	0-2	3-3	2-3	29-39	1-1	1-1
Efficiency Safeties	75.0% 0	67.0% 0	1	100.0%	0	100.0%	100.0%	50.0%	0.0%	0.0%	100.0%	0	100.0%	0	100.0%	67.0% 0	74.4% 1	100.0%	100.0% 0
Total Points Time of Poss. Avg.	31 32:24	24 23:46	20 27:42	41 35:17	31 33:34	42 27:59	35 30:46	21 30:33	41 32:22	7 24:10	39 34:17	29 38:47	24 26:31	22 32:44	28 28:22	47 33:01	482 30:35	13 25:59	13 25:59
imic ui russ. Avy.	32.24	۷۵.40	41.42	JJ.17	00.04	۷1.59	JU.40	JU.JJ	JZ.ZZ	44.10	υ 4 .1/	J0.4/	١٥.٥١	JZ.44	۷۵.۷۷	JJ.UI	JU:J5	20.09	20:09

						OPF	PONENTS	2014 GA	ME-BY-G	AME STA	TISTICS								
	vs. Ind. (9/7)	vs. K.C. (7/14)	at Sea. (9/21)	vs. Ari. (10/5)	at NYJ (10/12)	vs. S.F. (10/19)	vs. S.D. (10/23)	at N.E. (11/1)	at Oak. (11/9)	at STL (11/16)	vs. Mia. (11/23)	at K.C. (11/30)	vs. Buf. (12/7)	at S.D. (12/14)	at Cin. (12/22)	vs. Oak. (12/28)	REG. SEASON Total	vs. Ind. (1/11)	POSTSEASON Total
First Downs Total	24	28	26	9	15	22	22	29	10	16	25	11	24	20	20	10	311	23	23
Rushing	2	6	8	1	1	3	3	3	0	4	5	2	6	3	10	3	60	6	6
Passing Penalty	20	18 4	16 2	7 1	13 1	16 3	15 4	22 4	<u>9</u> 1	12 0	17 3	<u>8</u>	18 0	13 4	<u>8</u> 2	7 0	219 32	15 2	15
Third-Down Efficiency																			
Converted Attempts	13	11 16	7 17	3 16	<u>5</u> 14	13	10	6 16	5 18	6 17	<u>4</u> 8	<u>1</u> 9	9 16	6 13	<u>2</u> 11	<u>5</u> 15	81 222	5 13	5 13
Efficiency	31.0%	69.0%	41.0%	19.0%	36.0%	23.0%	40.0%	38.0%	28.0%	35.0%	50.0%	11.0%	67.0%	46.0%	18.0%	33.0%	36.5%	38.0%	10
Fourth-Down Efficiency Converted	2	0	0	0	0	1	1	1	0	0	1	1	2	0	1	0	10	0	0
Attempts	4	1	0	0	0	2	1	- i	0	0	- i	2	3	0	1	1	17	0	0
Efficiency Total Offense	50.0%	0.0%	0.0%	0.0%	0.0%	50.0%	100.0%	100.0%	0.0%	0.0%	100.0%	50.0%	67.0%	0.0%	100.0%	0.0%	58.8%	0.0%	0.0%
Net Yards	408	380	384	215	204	310	306	398	222	337	313	151	415	288	353	199	4883	364	364
Plays	70 5.8	75 5.1	75 5.1	56 3.8	62 3.3	70 4.4	58 5.3	79 5.0	62 3.6	65 5.2	58 5.4	3.4	77 5.4	61 4.7	63 5.6	57 3.5	1032 4.7	71 5.1	71 5.1
Avg./play Rushing	5.0	J. I		3.0	3.3	4.4	5.5	5.0	3.0		3.4	3.4	3.4	4.7		3.3		J.1	3.1
Net Yards	54 14	133 31	129 37	37 19	31 15	62 18	61	66 25	30 15	131 33	97 21	41 15	74 16	56 20	207 37	67 18	1276 349	99 28	99 28
Attempts Avg./rush	3.9	4.3	3.5	1.9	2.1	3.4	15 4.1	2.6	2.0	4.0	4.6	2.7	4.6	2.8	5.6	3.7	3.7	3.5	3.5
TFL - yds.	2-2	2-6	3-4	4-8	2-2	2-5	3-8	4-6	2-5	3-5	2-6	1-4	1-2	2-6	5-11	1-2	39-82	2-6	2-6
Passing Net Yards	354	247	255	178	173	248	245	332	192	206	216	110	341	232	146	132	3607	265	265
Sacks	3	2	2	3	4	6	2	1	0	3	1	6	4	0	0	3	40	0	0
Yds. Lost Gross Yds.	16 370	8 255	20 275	21 199	17 190	53 301	7 252	333	0 192	14 220	12 228	43 153	14 355	232	0 146	26 158	252 3859	0 265	0 265
Attempts	53	42	35	34	43	46	41	53	47	29	36	23	57	41	26	36	642	43	43
Compl. Pct.	35 66.0%	26 61.9%	25 71.4%	35.3%	23 53.5%	27 58.7%	73.2%	62.3%	30 63.8%	20 69.0%	26 72.2%	15 65.2%	38 66.7%	24 58.5%	17 65.4%	18 50.0%	399 62.1%	27 62.8%	27 62.8%
Int.	2	0	1	0	1	1	2	1	2	0	1	1	2	2	1	1	18	2	2
Avg./play Kickoffs	6.3	5.6	6.7	4.8	3.7	4.8	5.7	6.1	4.1	6.4	5.8	3.8	5.6	5.7	5.6	3.4	5.3	6.2	6.2
No.	5	4	6	5	4	4	4	9	4	_ 7	6	4	4	3	8	3	80	5	5
In End Zone-TB Punts	4-4	4-3	5-5	5-5	4-2	3-3	3-2	3-3	3-2	5-5	5-2	2-0	1-1	0-0	6-5	3-2	56-44	5-5	5-5
No.	. 4	2	6	11	7	5	4	5	9	6	3	5	3	4	. 5	9	88	4	4
Yards Avg.	199 49.8	80 40.0	301 50.2	487 44.3	319 45.6	272 54.4	197 49.3	223 44.6	389 43.2	260 43.3	160 53.3	218 43.6	102 34.0	199 49.8	211 42.2	418 46.4	4035 45.9	169 42.3	169 42.3
Net Avg.	43.8	40.0	47.7	39.0	42.7	50.0	44.8	34.8	37.4	43.3	49.3	35.4	31.7	43.0	31.4	42.3	41.0	37.5	37.5
Had Blocked Kicks, Had Blocked	0	0	0	0	0	0	0	0	0	0	0	0	0	0	0	0	0	0	0
Field Goals-PATs	0-0	0-0	1-0	0-0	0-0	0-0	0-0	0-0	0-0	0-0	0-0	0-0	0-0	1-0	0-0	0-0	2-0	0-0	0-0
Punt Returns No.	5	2	5	2	4	1	1	1	1	2	1	1	0	2	3	2	33	3	3
Yards	24	2	36	7	18	4	6	84	4	13	17	0	0	61	72	23	371	7	7
Avg. Kickoff Returns	4.8	1.0	7.2	3.5	4.5	4.0	6.0	84.0	4.0	6.5	17.0	0.0	0.0	30.5	24.0	11.5	11.2	2.3	2.3
No.	0	0	1	0	6	1	0	1	2	2	2	8	1	2	3	5	34	2	2
Yards Avg.	0.0	0.0	13.0	0.0	153 25.5	33.0	0.0	22 22.0	48 24.0	49 24.5	20.0	199 24.9	27 27.0	47 23.5	134 44.7	103 20.6	868 25.5	32 16.0	32 16
Interception Returns																			
No. Yards	0	0	1 52	2 24	0	0	0	2 41	<u>2</u>	<u>2</u> 4	0	0	<u>2</u> 57	0	44	0	15 228	0	0
Avg.	0.0	0.0	52.0	12.0	0.0	0.0	0.0	20.5	3.0	2.0	0.0	0.0	28.5	0.0	11.0	0.0	15.2	0.0	Ō
Penalties Number	9	7	7	3	2	6	7	9	4	3	6	5	11	8	7	9	103	10	10
Yds. Lost	45	62	34	15	9	62	77	71	37	25	50	35	98	65	45	86	816		67
Fumbles No.	1	1	1	1	2	0	0	1	1	1	3	2	2	0	2	2	20	0	0
Lost	0	0	Ó	Ö	1	0	0	0	i	0	0	2	1	0	1	1	7		0
Touchdowns Total TDs	3	2	3	2	2	2	3	5	2	1	5	2	2	1	4	2	41	3	3
Rush	1	2	1	1	0	0	0	0	0	0	2	0	1	0	1	0	9	1	1
Pass Returns	0	0	0	1 0	2 0	0	3	<u>4</u> 1	0	1 0	3	0	1 0	1 0	<u>2</u>	<u>1</u> 1	29 3	0	2 0
Extra Points																			
Made-Attempts Kicking MdAtt.	3-3 3-3	2-2 2-2	2-2 2-2	2-2 2-2	2-2 2-2	2-2 2-2	3-3 3-3	4-5 4-4	2-2 2-2	1-1 1-1	5-5 4-4	1-2 1-1	2-2 2-2	1-1 1-1	4-4 4-4	2-2 2-2	38-40 27-27	3-3 3-3	3-3 3-3
Rushing MdAtt.	0-0	0-0	0-0	0-0	0-0	0-0	0-0	0-0	0-0	0-0	0-0	0-0	0-0	0-0	0-0	0-0	0-0	0-0	0-0
Passing MdAtt. Field Goals	0-0	0-0	0-0	0-0	0-0	0-0	0-0	0-1	0-0	0-0	1-1	0-1	0-0	0-0	0-0	0-0	1-3	0-0	0-0
Made-Attempts	1-1	1-2	2-3	2-2	1-1	1-2	0-0	3-3	1-1	5-5	0-0	1-1	1-1	1-3	3-3	0-0	23-28	1-2	1-2
Red Zone Efficiency Scored-Attempts	2-4	2-4	2-4	1-2	2-3	1-3	3-3	4-5	2-2	0-3	5-5	1-1	2-3	1-5	1-4	1-1	30-52	3-4	3-4
Efficiency	50.0%	50.0%	50.0%	50.0%	67.0%	33.0%	100.0%	80.0%	100.0%	0.0%	100.0%	100.0%	67.0%	20.0%		100.0%	57.7%	75.0%	75.0%
Goal-to-Go Efficiency Scored-Attempts	2-4	2-4	2-3	1-2	2-2	1-3	3-3	4-4	0-0	0-0	5-5	0-0	2-2	1-2	1-2	1-1	27-37	2-2	2-2
Efficiency	50.0%	50.0%	67.0%	50.0%	100.0%	33.0%	100.0%	100.0%	0.0%	0.0%	100.0%	0.0%	100.0%	50.0%	50.0%	100.0%	73.0%	100.0%	100.0%
Safeties Total Points	0 24	0 17	0 26	0 20	0 17	0 17	0 21	0 43	0 17	0 22	0 36	0 16	0 17	0 10	0 37	0 14	0 354	0 24	0 24
Time of Poss. Avg.	27:36	36:14	38:04	24:43	26:26	32:01	29:14	29:27	27:38	35:50	25:43	21:13	33:29	27:16	31:38	26:59	29:25		34:01

DENVER BRONCOS 2014 QUARTER-BY-QUARTER STATISTICS

					FIRST	UUA								
								Dwn.			Dwn.			nalties
Denver	Pts.	Yds. 121	Rush 35	Pass 86	1st Dwn.	Md.	Att.	Pct. 75.0%	Md.	Att.	Pct. 0.0%	TOP 9:49	No.	Yds 5
Jenver rs. Ind.(9/7)	0	68	12	56	3	1	2	50.0%	0	0	0.0%	5:11	2	10
	7	92	7	85	4	0	2	0.0%	0	0	0.0%	7:01	2	10
Denver vs. K.C. (9/14)	3	93	44	49	6	1	3	33.3%	0	0	0.0%	7:01	2	15
Denver	3	80	19	61	6	2	3	66.7%	0	0	0.0%	8:28	0	0
at Sea. (9/21)	3	31	10	21	1	0	3	0.0%	0	0	0.0%	6:32	3	15
Denver	7	88	5	83	5	3	4	75.0%	0	0	0.0%	5:42	2	21
rs. Ari. (10/5)	6	100	11	89	6	3	5	60.0%	0	0	0.0%	9:18	1	5
Denver	3	86	21	65	3	1	2	50.0%	0	0	0.0%	6:32	2	25
at N.Y.J. (10/12)	7	51	-1	52	5	0	2	0.0%	0	0	0.0%	8:28	0	0
Denver	14	130	21	109	7	2	2	100.0%	0	0	0.0%	8:18	3	19
rs. S.F. (10/19)	0	44	13	31	3	0	3	0.0%	0	0	0.0%	6:42	0	0
Denver	0	136	33	103	6	2	4	50.0%	0	0	0.0%	9:25	2	15
vs. S.D. (10/23)	0	19	-1	20	1	1	3	33.3%	0	0	0.0%	5:35	0	0
Denver	7	75	6	69	5	0	2	0.0%	0	0	0.0%	7:19	2	20
at N.E. (11/2)	3	87	13	74	5	2	4	50.0%	0	0	0.0%	7:41	1	12
Denver	3	122	37	85	8	2	3	66.7%	0	0	0.0%	8:35	2	10
at Oak. (11/9)	3	34	6	28	2	1	3	33.3%	0	0	0.0%	6:25	1	21
Denver	0	95	12	83	4	2	4	50.0%	0	1	0.0%	6:52	3	17
at STL. (11/16)	10	138	39	99	5	2	4	50.0%	0	0	0.0%	8:08	0	0
Denver	3	44	33	11	4	1	3	33.3%	0	0	0.0%	6:13	1	12
vs. Mia. (11/23)	7	104	62	42	5	1	2	50.0%	0	0	0.0%	8:47	1	15
Denver	14	130	58	72	7	5	5	100.0%	0	0	0.0%	9:52	0	0
at K.C. (11/30)	0	-10	4	-14	0	0	3	0.0%	0	0	0.0%	5:08	1	5
Denver	7	67	23	44	3	0	1	0.0%	0	0	0.0%	4:52	2	15
rs. Buf. (12/7)	0	104	52	52	6	2	3	66.7%	0	1	0.0%	10:08	2	10
Denver	3	126	48	78	7	2	4	50.0%	0	0	0.0%	12:38	0	0
at S.D. (12/14)	0	10	6	10	0	0	2	0.0%	0	0	0.0%	2:22	3	16
Denver	7	45	15	30	2	0	3	0.0%	0	0	0.0%	7:21	1	10
at Cin. (12/22)	7	119	85	34	3	1	3	33.0%	0	0	0.0%	7:39	0	0
Denver	10	138	35	103	7	2	3	66.7%	0	0	0.0%	9:40	1	16
vs. Oak. (12/28)	7	4	9	-5	0	0	3	0.0%	0	0	0.0%	5:20	3	15
Denver	7	72	36	36	6	0	2	0.0%	0	0	0.0%	5:05	0	0
vs. Ind. (1/11)	0	107	11	96	5	1	3	33.3%	0	0	0.0%	9:55	2	16
DEN. REG. SEASON TOT.	91	1575	408	1167	85	27	49	55.1%	0	1	0.0%	128:37	24	195
OPP. REG. SEASON TOT.	56	996	364	638	51	15	48	31.3%	Ō	1	0.0%	111:23	20	139
DEN. POSTSEASON TOT.						0	2		0	0				
	7	72	36	36	6			0.0%			0.0%	5:05	0	0

UFF. FUSISEASUN IUI.	U	107	- !!	90	บ		ა	აა.ა%	U	U	0.0%	9.00	۷.	10
					THIRD	QUA								
								Dwn.			Dwn.			alties
	Pts.	Yds.	Rush	Pass	1st Dwn.	Md.		Pct.	Md.	Att.	Pct.	TOP	No.	Yds.
Denver vs. Ind.(9/7)	0	43 84	18 17	25 67	3 7	1	3	33.3% 33.3%	0	0	0.0%	5:35 9:25	3	40 10
Denver	0	49 62	25	24	2	0	2	0.0%	1	1	100.0%	10:00	4	39
rs. K.C. (9/14)			6	56		3		75.0%	0	_	0.0%	5:00	2	20
Denver	0	62	8	54	2	0	4	0.0%	0	0	0.0%	5:24	1	5
at Sea. (9/21)	0	62	20	42	3	1	4	25.0%	0	0	0.0%	9:36	0	0
Denver	3	123	50	73	6	0	4	0.0%	0	0	0.0%	10:27	1	6
rs. Ari. (10/5)	7	74	2	72	1	0	3	0.0%	0	0	0.0%	4:33	2	10
Denver	7	97	65	32	6	1	2	50.0%	0	0	0.0%	7:18	5	38
at N.Y.J. (10/12)	3	52	1	51	4	2	5	40.0%	0	0	0.0%	7:42	1	4
Denver	21	212	71	141	10	1	2	50.0%	0	0	0.0%	9:38	1	12
rs. S.F. (10/19)	0	17	14	3	2	0	3	0.0%	0	0	0.0%	5:22	2	16
Denver	14	120	61	59	9	1	1	100.0%	0	0	0.0%	7:02	4	35
rs. S.D. (10/23)	7	72	1	71	6	1	4	25.0%	1	1	100.0%	7:58	3	51
Denver	14	110	1	109	7	2	2	100.0%	0	0	0.0%	4:16	2	12
at N.E. (11/2)	10	137	16	121	10	3	6	50.0%	1	1	100.0%	10:44	5	29
Denver	21	154	23	131	8	1	2	50.0%	1	1	100.0%	9:18	5	35
at Oak. (11/9)	0	27	5	22	2	0	4	0.0%	0	0	0.0%	5:42	2	10
	0	78	16	62	6	0	2	0.0%	0	0	0.0%	6:36	3	30
Denver at STL. (11/16)	3	78 75	16 42	33	4	2	4	50.0%	0	0	0.0%	8:24	2	20
										_				
Denver	7	99 20	95 3	4 17	6	2	4	50.0%	1 0	1	100.0%	9:05 5:55	1	5 5
vs. Mia. (11/23)						_		50.0%		-			_	
Denver	3	72	62	10	4	1	5	20.0%	0	0	0.0%	11:25	1	5
at K.C. (11/30)	3	7	7	0	0	0	2	0.0%	0	0	0.0%	3:35	0	0
Denver	10	126	64	62	5	2	4	50.0%	0	0	0.0%	8:06	2	20
vs. Buf. (12/7)	0	97	5	92	5	2	2	100.0%	0	0	0.0%	6:54	3	30
Denver	7	75	35	40	5	0	1	0.0%	0	0	0.0%	5:56	1	5
at S.D. (12/14)	0	74	2	72	5	1	3	33.3%	0	0	0.0%	9:04	2	15
Denver	21	186	18	168	13	2	2	100.0%	0	0	0.0%	7:46	1	15
at Cin. (12/22)	7	101	23	78	7	1	-1	100.0%	0	0	0.0%	7:14	3	10
Denver	10	65	55	10	4	1	2	50.0%	0	0	0.0%	5:26	0	0
vs. Oak. (12/28)	7	125	25	100	7	3	4	75.0%	0	0	0.0%	9:34	2	41
Denver	0	53	13	40	4	1	4	25.0%	1	1	100.0%	7:53	0	0
vs. Ind. (1/11)	7	101	2	99	6	2	3	66.7%	0	0	0.0%	7:07	3	24
			667											302
DEN. TOTALS Opp. Totals	131 57	1671 1086	189	1004 897	96 74	15 21	42 54	35.7% 38.9%	3 2	3	100.0% 66.7%	123:18 116:42	35 32	302 271
UII. IUIALO	JI	1000	103	03/	14	41	J4	JU.3/0		J	UU.1/0	110.42	UL	211
DEN. POSTSEASON TOT.	0	53	13	40	4	1	4	25.0%	1	1	100.0%	7:53	0	0
OPP. POSTSEASON TOT.	7	101	2	99	6	2	3	66.7%	Ö	ò	0.0%	7:07	3	24

SECOND QUARTER														
								Dwn.			Dwn.			nalties
	Pts. 21	Yds. 153	Rush 40	Pass 113	1st Dwn.	Md.	Att.	Pct. 60.0%	Md.	Att.	Pct. 0.0%	TOP 9:42	No.	Yds.
enver s. Ind.(9/7)	7	153	40 22	113 47	10 6	1	4	25.0%	0	0	0.0%	9:42 5:18	2	15
,			52				-							
enver s. K.C. (9/14)	14	158 83	52 57	106 26	11 6	3	3	100.0% 75.0%	0	0	0.0%	7:39 7:21	2	10
			-							_				
Denver It Sea. (9/21)	0	22 175	-4 47	26 138	2 10	1	4	25.0% 75.0%	0	0	0.0%	5:30 9:30	1	5 10
,							-					0.00		
Denver	14	198 39	-1 22	199 17	4 2	1	3 5	33.3%	0	0	0.0%	7:48 7:12	3	30
s. Ari. (10/5)						_		0.0%		_	0.0%			_
Denver	14	131	39	92	9	3	5	60.0%	0	0	0.0%	10:50	3	35
t N.Y.J. (10/12)	0	31	9	22	2	1	3	33.3%	0	0	0.0%	4:10	0	0
Denver	7	63	9	54	6	2	3	66.7%	0	0	0.0%	5:32	2	24
s. S.F. (10/19)	10	144	10	134	9	2	3	66.7%	0	0	0.0%	9:28	3	36
Denver	14	79	8	71	5	3	4	75.0%	0	0	0.0%	4:45	1	11
s. S.D. (10/23)	7	105	14	91	7	1	3	33.3%	0	0	0.0%	10:15	3	25
Denver	0	115	15	100	7	0	3	0.0%	0	1	0.0%	9:50	4	25
t N.E. (11/2)	24	108	5	103	9	1	3	33.3%	0	0	0.0%	5:10	1	- 11
enver	17	161	37	124	7	3	6	50.0%	0	0	0.0%	6:39	3	35
it Oak. (11/9)	7	51	8	43	2	2	7	28.6%	0	0	0.0%	8:21	0	0
Denver	7	109	0	109	4	2	4	50.0%	0	0	0.0%	4:22	0	0
it STL. (11/16)	3	90	26	64	5	1	4	25.0%	0	0	0.0%	10:38	0	0
Denver	14	168	32	136	9	5	5	100.0%	0	0	0.0%	7:33	2	20
rs. Mia. (11/23)	14	108	28	80	8	2	2	100.0%	0	0	0.0%	7:27	1	9
Denver	6	108	44	64	7	2	6	33.3%	2	2	100.0%	10:32	1	5
it K.C. (11/30)	7	69	20	49	4	0	1	0.0%	1	1	100.0%	4:28	2	20
Denver	7	91	33	58	6	1	2	50.0%	0	0	0.0%	7:10	0	0
rs. Buf. (12/7)	3	26	10	16	2	1	4	25.0%	0	0	0.0%	7:50	3	30
Denver	6	73	21	52	3	1	4	25.0%	0	0	0.0%	6:34	1	10
it S.D. (12/14)	3	82	26	56	4	2	5	40.0%	0	0	0.0%	8:26	2	25
Denver	0	80	22	58	4	2	3	66.7%	0	0	0.0%	5:02	1	10
it Cin. (12/22)	13	105	81	24	8	0	3	0.0%	1	1	100.0%	9:58	1	5
Denver	10	108	15	93	7	1	4	25.0%	0	0	0.0%	7:56	0	0
Jenver is. Oak. (12/28)	0	41	17	24	1	1	4	25.0%	0	0	0.0%	7:04	2	10
Denver	3	64	38	26	5	1	5	20.0%	0	0	0.0%	7:42	2	8
rs. Ind. (1/11)	14	94	53	41	8	1	3	33.3%	0	0	0.0%	7:18	5	27
DEN. TOTALS	151	1817	362	1455	101	33	64	51.6%	2	3	0.0%	117:24	26	235
OPP. TOTALS	126	1326	402	934	85	21	59	35.6%	2	2	0.0%	122:36	23	206
DEN DOOTOFACON TOT	0	-	00	00	_		Ę	00.00		_	0.00/	7.40		_
DEN. POSTSEASON TOT. DPP. POSTSEASON TOT.	3 14	64 94	38 53	26 41	5 8	1	5 3	20.0% 33.3%	0	0	0.0% 0.0%	7:42 7:18	2	8 27
JFF. FUSISEASUN IUI.	14	94	อง	41	ŏ	1 1	3	33.3%	ı U	U	U.U%	1.18	ıυ	21

				F0	URTH	QU								
	D1-	V-1-	Durch	D	4-4 D		3rd E				Dwn.	TOD		nalties
Denver	Pts.	Yds.	Rush 9	35 35	1st Dwn.	Md.	Att. 4	Pct. 0.0%	Md.	Att.	Pct. 0.0%	TOP 7:18	No.	Yds. 10
vs. Ind.(9/7)	14	187	3	184	8	2	6	33.3%	2	3	66.7%	7:42	3	15
Denver	3	26	4	22	2	0	1	0.0%	0	0	0.0%	4:06	3	12
vs. K.C. (9/14)	7	142	26	116	9	4	5	80.0%	0	0	0.0%	10:54	1	17
Denver	17	168	13	155	10	3	5	60.0%	0	0	0.0%	8:20	1	12
at Sea. (9/21)	3	41	12	29	4	1	4	25.0%	0	0	0.0%	6:40	3	9
Denver	17	159	38	121	9	3	5	60.0%	0	0	0.0%	11:20	1	10
vs. Ari. (10/5)	0	2	2	0	0	0	3	0.0%	0	0	0.0%	3:40	0	0
Denver	7	45	13	32	3	3	6	50.0%	0	0	0.0%	8:54	1	3
at N.Y.J. (10/12)	7	70	22	48	4	2	4	50.0%	0	0	0.0%	6:06	1	5
Denver	0	14	14	0	0	0	2	0.0%	0	0	0.0%	4:31	2	20
vs. S.F. (10/19)	7	105	25	80	8	1	4	25.0%	1	2	50.0%	10:29	1	10
Denver	7	90	37	53	7	2	4	50.0%	0	0	0.0%	9:34	2	10
vs. S.D. (10/23)	7	110	47	63	8	0	0	0.0%	0	0	0.0%	5:26	1	1
Denver	0	172	21	151	7	1	4	25.0%	0	3	0.0%	9:08	2	15
at N.E. (11/2)	6	66	32	34	5	0	3	0.0%	0	0	0.0%	5:52	2	19
Denver	0	34	21	13	2	1	4	25.0%	0	0	0.0%	7:50	2	15
at Oak. (11/9)	7	110	11	99	4	2	4	50.0%	0	0	0.0%	7:10	1	6
Denver	0	115	0	115	7	0	2	0.0%	0	2	0.0%	6:20	2	15
at STL. (11/16)	6	34	24	10	2	1	5	20.0%	0	0	0.0%	8:40	1	5
Denver	22	139	41	98	10	1	1	100.0%	0	0	0.0%	8:58	5	61
vs. Mia. (11/23)	8	81	4	77	8	0	2	0.0%	1	1	100.0%	6:02	3	21
Denver	6	78	50	28	3	1	5	20.0%	0	0	0.0%	6:58	3	22
at K.C. (11/30)	6	85	10	75	7	1	3	33.3%	0	1	0.0%	8:02	2	10
Denver	0	22	13	9	1	1	3	33.3%	0	0	0.0%	6:23	1	10
vs. Buf. (12/7)	14	188	7	181	11	4	7	57.1%	2	2	100.0%	8:37	3	28
Denver	6	63	7	56	3	0	3	0.0%	0	0	0.0%	7:36	5	56
at S.D. (12/14)	7	122	18	104	11	3	3	100.0%	0	0	0.0%	7:24	1	9
Denver	0	74	30	44	3	1	4	25.0%	0	0	0.0%	8:13	3	37
at Cin. (12/22)	10	28	18	0	2	0	4	0.0%	0	0	0.0%	6:47	3	30
Denver	17	140	37	103	7	3	6	50.0%	1	1	100.0%	9:59	0	0
vs. Oak. (12/28)	0	29	16	13	2	1	4	25.0%	0	-1	0.0%	5:01	2	20
Denver	3	99	1	98	4	2	5	40.0%	0	1	0.0%	5:19	0	0
vs. Ind. (1/11)	3	62	33	29	4	1	4	25.0%	0	0	0.0%	9:41	0	0
DEN. TOTALS	109	1383	348	1035	78	20	59	33.9%	1	6	16.7%	125:28	34	308
OPP. TOTALS	109	1400	277	1113	93	22	61	36.1%	6	10	60.0%	114:32	28	205
DEN. POSTSEASON TOT.	3	99	1	98	4	2	5	40.0%	0	1	0.0%	5:19	0	0
DEN. POSTSEASON TOT. OPP. POSTSEASON TOT.	3	99 62	1 33	98 29	4	1	4	40.0% 25.0%	U	1	0.0%	5:19 9:41	0	0

	OVERTIME													
							3rd l	Dwn.		4th [Own.		Per	nalties
	Pts.	Yds.	Rush	Pass	1st Dwn.	Md.	Att.	Pct.	Md.	Att.	Pct.	TOP	No.	Yds.
Denver	0	0	0	0	0	0	0	0.0%	0	0	0.0%	0:00	0	0
at Seattle (9/21)	6	75	35	40	6	2	2	100.0%	0	0	0.0%	5:46	1	5
DEN. TOTALS	0	0	0	0	0	0	0	0.0%	0	0	0.0%	0:00	0	0
OPP TOTALS	6	75	35	40	6	2	2	100 0%	n	n	0.0%	5:46	1	5

DENVER BRONCOS 2014 HALF-BY-HALF STATISTICS

					FIRST	HA	LF							
	Pts.	Yds.	Rush	Pass	1st Dwn.	Md.	3rd i Att.	Dwn. Pct.	Md.	4th I	Dwn. Pct.	TOP	Per No.	alties Yds.
Denver	24	274	75	199	17	6	7	85.7%	0	0	0.0%	19:31	3	20
rs. Ind.(9/7)	7	137	34	103	9	1	4	25.0%	0	0	0.0%	10:29	4	20
Denver	21	250	59	191	15	3	5	60.0%	0	0	0.0%	14:40	4	20
vs. K.C. (9/14)	10	176	101	75	12	4	7	57.1%	0	0	0.0%	15:20	4	25
Denver	3	102	15	87	8	3	7	42.9%	0	0	0.0%	13:58	1	5
nt Sea. (9/21)	17	206	57	149	11	3	7	42.9%	0	0	0.0%	16:02	4	25
Denver	21	286	4	282	9	4	7	57.1%	0	0	0.0%	13:30	5	51
vs. Ari. (10/5)	13	139	33	196	8	3	10	30.0%	0	0	0.0%	16:30	1	5
Denver	17	217	60	157	12	3	8	37.5%	0	0	0.0%	17:22	5	60
at N.Y.J. (10/12)	7	82	8	74	7	1	5	20.0%	0	0	0.0%	12:38	0	0
Denver	21	193	30	163	13	4	5	80.0%	0	0	0.0%	13:50	5	43
vs. S.F. (10/19)	10	188	23	165	12	2	6	33.3%	0	0	0.0%	16:10	3	36
Denver	14	215	41	174	11	5	8	62.5%	0	0	0.0%	14:10	3	26
vs. S.D. (10/23)	7	124	13	111	8	3	6	50.0%	0	0	0.0%	15:50	3	25
Denver	7	190	21	169	12	0	5	0.0%	0	1	0.0%	17:09	6	45
at N.E. (11/2)	27	195	18	177	14	3	7	42.9%	0	0	0.0%	12:51	2	23
Denver	20	283	74	209	15	5	9	55.6%	0	0	0.0%	15:14	5	45
at Oak. (11/9)	10	85	14	71	4	3	10	30.0%	0	0	0.0%	14:46	1	21
Denver	7	204	12	192	8	4	8	50.0%	0	1	0.0%	11:14	3	17
at STL. (11/16)	13	228	65	163	10	3	8	37.5%	0	0	0.0%	18:46	0	0
Denver	17	212	65	147	13	6	8	75.0%	0	0	0.0%	16:14	3	32
vs. Mia. (11/23)	21	212	90	122	13	3	4	75.0%	0	0	0.0%	13:46	2	24
Denver	20	238	102	136	14	7	11	63.6%	2	2	100.0%	20:24	1	5
at K.C. (11/30)	7	59	24	35	4	0	4	0.0%	1	1	100.0%	9:36	3	25
Denver	14	158	56	102	9	1	3	33.3%	0	0	0.0%	12:02	2	15
vs. Buf. (12/7)	3	130	62	68	8	3	7	42.9%	0	1	0.0%	17:58	5	40
Denver	9	199	69	130	10	3	8	37.5%	0	0	0.0%	19:12	1	10
at S.D. (12/14)	3	92	36	56	4	1	3	33.3%	0	0	0.0%	10:48	5	41
Denver	7	125	37	88	6	2	6	33.3%	0	0	0.0%	12:23	2	20
at Cin. (12/22)	20	224	166	58	11	1	6	16.7%	1	1	100.0%	17:37	1	5
Denver	20	246	50	196	14	3	7	42.9%	0	0	0.0%	17:36	1	16
rs. Oak. (12/28)	7	45	26	19	1	1	7	14.3%	0	0	0.0%	12:24	5	25
Denver	10	136	74	62	11	1	7	14.3%	0	0	0.0%	12:47	2	8
rs. Ind. (1/11)	14	201	64	137	13	2	6	33.3%	0	0	0.0%	17:13	7	43
DEN. REG. SEASON TOT.	242	3392	770	2622	186	59	112	52.7%	2	4	50.0%	248:29	50	430
OPP. REG. SEASON TOT.	182	2322	770	1642	136	35	101	34.7%	2	3	66.7%	231:31	43	340
DEN. POSTSEASON TOT.	10	136	72	62	11	1	7	14.3%	0	0	0.0%	12:47	2	8
OPP. POSTSEASON TOT.	14	201	64	137	13	2	6	33.3%	0	0	0.0%	17:13	7	43

					ECON	_								
	Pts.	Yds.	Rush	Pass	1st Dwn.	Md.	ara Att.	Dwn. Pct.	Md.	4th I	DWN. Pct.	TOP	No.	altie: Yds
)enver	7	87	27	60	7	1	7	14.3%	0	0	0.0%	12:53	4	50
s. Ind.(9/7)	17	271	20	251	15	3	9	33.3%	2	4	50.0%	17:07	5	25
)enver	3	75	29	46	4	0	3	0.0%	1	1	100.0%	9:06	7	51
s. K.C. (9/14)	7	204	32	172	16	7	9	77.8%	0	0	0.0%	20:54	3	37
Denver	17	230	21	209	12	3	9	33.3%	0	0	0.0%	13:44	2	17
t Sea. (9/21)	9	178	67	111	13	4	10	40.0%	0	0	0.0%	22:02	4	14
Denver	20	282	88	194	15	3	9	33.3%	0	0	0.0%	21:47	2	16
s. Ari. (10/5)	7	76	4	72	1	0	6	0.0%	0	0	0.0%	8:13	2	10
)enver	14	142	78	64	9	4	8	50.0%	0	0	0.0%	16:12	6	4
t N.Y.J. (10/12)	10	122	23	99	8	4	9	44.4%	0	0	0.0%	13:48	2	9
Denver	21	226	85	141	10	1	4	25.0%	0	0	0.0%	14:09	3	3:
s. S.F. (10/19)	7	122	39	83	10	1	7	14.3%	1	2	50.0%	15:51	3	2
Denver	21	210	98	112	16	3	5	60.0%	0	0	0.0%	16:36	6	4
s. S.D. (10/23)	14	182	48	134	14	1	4	25.0%	1	1	100.0%	13:24	4	5
Denver	14	282	22	260	14	3	6	50.0%	0	3	0.0%	13:24	4	2
t N.E. (11/2)	16	203	48	155	15	3	9	33.3%	1	1	100.0%	16:36	7	4
Denver	21	188	44	144	10	2	6	33.3%	1	1	100.0%	17:08	7	5
t Oak. (11/9)	7	137	16	121	6	2	8	25.0%	0	0	0.0%	12:52	3	- 1
Denver	0	193	16	177	13	0	4	0.0%	0	2	0.0%	12:56	5	4
t STL. (11/16)	9	109	66	43	6	3	9	33.3%	0	0	0.0%	17:04	3	2
Denver	22	238	136	102	16	3	5	60.0%	1	1	100.0%	18:03	6	6
s. Mia. (11/23)	15	101	7	94	12	1	4	25.0%	1	1	100.0%	11:57	3	2
Denver	9	150	112	38	7	2	10	20.0%	0	0	0.0%	18:23	4	2
t K.C. (11/30)	9	92	17	75	7	1	5	20.0%	0	1	0.0%	11:37	2	- 1
)enver	10	148	77	71	6	3	7	42.9%	0	0	0.0%	14:29	3	3
s. Buf. (12/7)	14	285	12	273	16	6	9	66.7%	2	2	100.0%	15:31	6	5
Denver	13	138	42	96	8	0	4	0.0%	0	0	0.0%	13:32	6	6
t S.D. (12/14)	7	196	20	176	16	4	6	66.7%	0	0	0.0%	16:28	3	2
Denver	21	260	48	212	16	3	6	50.0%	0	0	0.0%	15:59	4	5
t Cin. (12/22)	17	129	41	88	9	1	5	20.0%	0	0	0.0%	14:01	6	4
Denver	27	205	92	113	11	4	8	50.0%	1	1	100.0%	15:25	0	0
s. Oak. (12/28)	7	154	41	113	9	4	8	50.0%	0	1	0.0%	14:35	4	6
Denver	3	152	14	138	8	3	9	33.3%	1	2	50.0%	13:12	0	0
s. Ind. (1/11)	10	163	35	128	10	3	7	42.9%	0	0	0.0%	16:48	3	2
DEN. REG. SEASON TOT.	240	3054	1015	2039	174	35	101	34.7%	4	9	44.4%	243:46	69	61
OPP. REG. SEASON TOT.	172	2561	501	2060	173	45	117	38.5%	8	13	61.5%	242:00	60	47

DENVER BRONCOS 2014 TIME SPENT IN LEAD CHART

		LE	D	TII	E D	ВЕН	IND
GAME	W/L	TIME	PCT	TIME	PCT	TIME	PCT
vs. Ind. (9/7)	W, 31-24	50:14:00	83.7%	9:46:00	16.3%	0:00:00	0.0%
vs. K.C. (9/14)	W, 24-17	53:06:00	88.5%	3:41:00	6.1%	3:13:00	5.4%
at Sea. (9/21)	L, 26-20 (OT)	0:00:00	0.0%	25:53:00	39.4%	39:53:00	60.6%
vs. Ari. (10/5)	W, 41-20	49:43:00	82.9%	5:51:00	9.8%	4:26:00	7.4%
at NYJ (10/12)	W, 31-17	44:27:00	74.1%	2:07:00	3.5%	13:26:00	22.4%
vs. S.F. (10/19)	W, 42-17	53:29:00	89.1%	6:31:00	10.9%	0:00:00	0.0%
vs. S.D. (10/23)	W, 35-21	41:00:00	68.3%	19:00:00	31.7%	0:00:00	0.0%
at N.E. (11/2)	L, 43-21	7:13:00	12.0%	7:51:00	13.1%	44:56:00	74.9%
at Oak. (11/9)	W, 41-17	35:47:00	59.6%	10:09:00	16.9%	14:04:00	23.4%
at Stl. (11/16)	L, 22-7	0:00:00	0.0%	5:46:00	9.6%	54:14:00	90.4%
vs. Mia. (11/23)	W, 39-33	5:01:00	8.4%	3:38:00	6.1%	51:21:00	85.6%
at K.C. (11/30)	W, 29-16	53:57:00	89.9%	6:03:00	10.1%	0:00:00	0.0%
vs. Buf. (12/7)	W, 24-17	47:43:00	79.5%	12:17:00	20.5%	0:00:00	0.0%
at S.D. (12/14)	W, 22-10	51:55:00	86.5%	8:05:00	13.5%	0:00:00	0.0%
at Cin. (12/22)	L, 37-28	9:03:00	15.1%	19:14:00	32.1%	31:43:00	52.9%
vs. Oak. (12/28)	W, 47-14	54:40:00	91.1%	5:20:00	8.9%	0:00:00	0.0%
	TOTAL	557:18:00	57.7%	151:12:00	15.7%	257:16:00	26.6%
	AVERAGE	34:49:53	01.1 /0	9:27:00	10.77	16:04:45	20.0 /0

DENVER BRONCOS 2014 POSTSEASON TIME SPENT IN LEAD CHART

		LE	D	TI	ED	ВЕН	IIND
GAME	W/L	TIME	PCT	TIME	PCT	TIME	PCT
vs. S.D. (1/12)	L, 24-13	10:46:00	17.9%	11:51:00	19.8%	37:23:00	62.3%
	TOTAL	10:46:00	17.9%	11:51:00	19.8%	37:23:00	62.3%
	AVERAGE	10:46:00	17.970	11:51:00	19.070	37:23:00	02.3%

Category	Player	AFC Rank	AFC Leader	NFL Rank	NFL Leader
Scoring	J. Thomas - 72	T-19th	Gostkowski, N.E 156	T-40th	Gostkowski, N.E 156
Rushing Yards	Anderson - 849	7th	Bell, Pit 1,361	T-16th	Murray, Dal 1,845
Passing Yards	P. Manning - 4,727	3rd	Roethlisberger, Pit 4,952	4th	Two Players - 4,952
Passer Rating	P. Manning - 101.5	2nd	Roethlisberger, Pit 103.3	4th	Romo, Dal 113.2
Receiving Yards	D. Thomas - 1,619	2nd	Brown, Pit 1,698	2nd	Brown, Pit 1,698
Receptions	D. Thomas - 111	2nd	Brown, Pit 129	2nd	Brown, Pit 129
Gross Punting Avg	B. Colquitt - 44.2	14th	Anger, Jac 47.5	T-23rd	Anger, Jac., Way, Was 47.5
Net Punting Avg	B. Colquitt - 37.6	16th	Koch, Bal 43.3	28th	Koch, Bal 43.3
Interceptions	R. Moore, A. Talib - 4	T-4th	Gipson, Cle 6	T-8th	Quin, Det 7
Sacks	V. Miller - 14.0	5th	Houston, K.C 22.0	6th	Houston, K.C 22.0
Kickoff Ret. Avg	O. Bolden - 33.0	3rd	Owusu, NYJ - 51.0	5th	Saunders, N.O 60.0
Punt Ret. Avg	I. Burse* - 7.3	10th	Edelman, N.E 12.0	20th	Sproles, Phi 13.0

HOW THE BRONCOS RANK IN THE AFC AND NFL — 2014 REGULAR SEASON

Offense	Total	AFC Rank	AFC Leader	NFL Rank	NFL Leader
Points Per Game	30.1	1st	Denver - 30.1	2nd	Green Bay - 30.4
Total Yards Per Game	402.9	3rd	Pittsburgh - 411.1	4th	New Orleans - 411.4
Yards Per Play	6.04	2nd	Pittsburgh - 6.16	3rd	Green Bay - 6.17
Rushing Yards Per Game	111.6	7th	New York Jets - 142.5	15th	Seattle - 172.6
Net Passing Yds. Per Game	291.3	3rd	Indianapolis - 305.9	4th	Indianapolis - 305.9
Interceptions (fewest)	15	T-8th	Kansas City - 6	T-16th	Green Bay, Kansas City - 6
Sacks (fewest)	17	1st	Denver - 17	1st	Denver - 17
First Downs Per Game	22.5	5th	Pittsburgh - 23.7	6th	New Orleans - 24.7
Third-Down Efficiency	44.1%	4th	San Diego - 45.1%	8th	New Orleans - 48.3%
Fourth-Down Efficiency	46.2%	8th	Oakland - 60.0%	18th	Arizona - 75.0%
Red-Zone Efficiency	62.9%	2nd	Oakland - 72.4%	4th	Oakland - 72.4%
Kickoff Ret. Avg.	25.1	6th	Baltimore - 28.3	8th	Baltimore - 28.3
Punt Ret. Avg.	7.2	9th	Kansas City - 12.1	20th	Atlanta -13.3
Defense	Total	AFC Rank	AFC Leader	NFL Rank	NFL Leader
Points Per Game	22.1	9th	Kansas City - 17.6	T-16th	Seattle - 15.9
Total Yards Per Game	305.2	1st	Denver - 305.2	3rd	Seattle - 267.1
Yards Per Play	4.73	1st	Denver - 4.73	2nd	Seattle - 4.63
Rushing Yards Per Game	79.8	1st	Denver - 79.8	2nd	Detroit - 69.3
Net Passing Yds. Per Game	225.4	6th	Kansas City - 203.3	9th	Seattle - 185.6
Interceptions Thrown (most)	18	5th	Cleveland - 21	T-7th	San Francisco - 23
Sacks (most)	41	T-6th	Buffalo - 54	T-9th	Buffalo - 54
First Downs Per Game	19.4	T-7th	New York Jets - 18.8	T-14th	Seattle - 17.3
Third-Down Efficiency	36.5%	4th	Buffalo - 33.2%	5th	Buffalo - 33.2%
Fourth-Down Efficiency	58.8%	13th	New York Jets - 0.0%	27th	NYJ, Stl 0.0%
Red-Zone Efficiency	57.7%	13th	Kansas City - 38.9%	22nd	Kansas City - 38.9%
Kickoff Ret. Avg.	25.9	12th	Buffalo - 20.0	24th	Chicago - 17.5
Punt Ret. Avg.	11.2	15th	Indianapolis - 5.9	29th	New Orleans - 4.1

^{* -} not on active roster

2014	DENVER BRONCO		-WEEK NFL	. KANKINGS		
		OFFENSE			DEFENSE	
Game	Total	Rush	Pass	Total	Rush	Pass
vs. Indianapolis (9/7)	17	18t	11	25	4	17
vs. Kansas City (9/14)	14t	24	11	25	4	17
at Seattle (9/21)	17	28	8	30	12	31
BYE (9/29)	17	28	8	27	12	31
vs. Arizona (10/5)	6	29	3	14	7	23
at N.Y. Jets (10/12)	9	26	4	4	4	16
vs. San Francisco (10/19)	5	25	3	6	3	18
vs. San Diego (10/23)	6	21	3	4	1	17
at New England (11/2)	5	27	2	7	1	20
at Oakland (11/9)	3	26	2	5	1	19
at St. Louis (11/16)	3	27	2	5	2	18
vs. Miami (11/23)	3	21	2	6	2	15
at Kansas City (11/30)	5	18	2	3	2	10
vs. Buffalo (12/7)	4	17	4	4	2	13
at San Diego (12/14)	4	16	4	4	2	16
at Cincinnati (12/22)	4	16	4	3	2	12
vs. Oakland (12/28)	4	15	4	3	2	9

Category	Player	AFC Rank	AFC Leader	NFL Rank	NFL Leader
Scoring	C. Barth - 7	6th	Vinatieri, Ind 20	13th	Vinatieri, Ind 20
Rushing Yards	Anderson - 80	3rd	Forsett, Bal 169	6th	Murray, Dal 198
Passing Yards	P. Manning - 211	5th	Luck, Ind 641	10th	Luck, Ind 641
Passer Rating	P. Manning - 75.5	5th	Flacco, Bal 100.7	10th	Wilson, Sea 149.2
Receiving Yards	D. Thomas - 59	18th	Hilton, Ind 175	31st	Hilton, Ind 175
Receptions	E. Sanders - 7	T-8th	Herron, Ind 18	T-11th	Herron, Ind 18
Gross Punting Avg	B. Colquitt - 40.7	3rd	Koch, Bal 50.0	5th	Koch, Bal 50.0
Net Punting Avg	B. Colquitt - 39.5	2nd	Huber, Cin 43.1	3rd	Jones, Dal 44.5
Interceptions	R. Moore, B. Roby - 1	T-1st	Seven Players - 1	T-1st	13 Players - 1
Sacks	N/A		Dumervil, Bal 2		Four Players - 2
Kickoff Ret. Avg	N/A		Cribbs, Ind 33.0		Cribbs, Ind 33.0
Punt Ret. Avg	N/A		Edelman, N.E 15.0		Edelman, N.E 15.0

HOW THE BRONCOS RANK IN THE AFC AND NFL — 2014 POSTSEASON

Offense	Total	AFC Rank	AFC Leader	NFL Rank	NFL Leader
Points Per Game	13.0	5th	New England - 35.0	11th	New England - 35.0
Total Yards Per Game	288.0	5th	Indianapolis - 423.0	10th	Green Bay - 425.0
Yards Per Play	4.24	6th	New England - 6.39	11th	Seattle - 6.69
Rushing Yards Per Game	88.0	4th	Cincinnati - 110.0	9th	Carolina - 160.0
Net Passing Yds. Per Game	200.0	5th	New England - 408.0	10th	New England - 408.0
Interceptions (fewest)	0	T-1st	Cin, Den 0	T-1st	Five Teams - 0
Sacks (fewest)	2	T-3rd	Bal., Ind 1	T-4th	Three Teams - 1
First Downs Per Game	19.0	5th	New England - 29.0	T-8th	New England - 29.0
Third-Down Efficiency	25.0%	T-5th	New Engalnd - 54.6%	T-10th	Green Bay - 64.3%
Fourth-Down Efficiency	50.0%	3rd	Baltimore - 100.0%	4th	Baltimore - 100.0%
Red-Zone Efficiency	100.0%	T-1st	Three Teams - 100.0%	T-1st	Three Teams - 100.0%
Kickoff Ret. Avg.	0.0	6th	Cincinnati - 26.7	12th	Arizona - 29.5
Punt Ret. Avg.	-1.0	6th	New England - 15.0	12th	New England - 15.0
Defense	Total	AFC Rank	AFC Leader	NFL Rank	NFL Leader
Points Per Game	24.0	2nd	Indianapolis - 11.5	T-6th	Indianapolis - 11.5
Total Yards Per Game	364.0	3rd	Indianapolis - 271.0	7th	Carolina - 213.0
Yards Per Play	5.13	2nd	Indianapolis - 4.27	3rd	Indianapolis - 4.27
Rushing Yards Per Game	99.0	T-3rd	Baltimore - 410	T-5th	Baltimore - 41.0
Net Passing Yds. Per Game	265.0	3rd	Indianapolis - 172.0	3rd	Carolina - 149.5
Interceptions Thrown (most)	2	T-2nd	Baltimore - 3	T-2nd	Baltimore - 3
Sacks (most)	0	T-5th	Baltimore - 7	T-11th	Baltimore - 7
First Downs Per Game	23.0	4th	Indianapolis - 16.5	9th	Carolina - 12.0
Third-Down Efficiency	38.5%	4th	New England - 11.1%	5th	New England - 11.1%
Fourth-Down Efficiency	0.0%	T-1st	Cin., Den 0.0%	T-1st	Six Teams - 0.0%
Red-Zone Efficiency	75.0%	4th	Cincinnati - 25.0%	9th	Cincinnati - 25.0%
Kickoff Ret. Avg.	16.0	1st	Denver - 16.0	2nd	Dallas - 14.0
Punt Ret. Avg.	2.3	2nd	Pittsburgh - 0.0	6th	Four Teams - 0.0

BR	ONCO	S 2014	4 TD DRIVE	AN/	ALYSIS	
	TD	TD Drive				
Yards	Length	Length	Posession Time	TDs	Plays	TDs
1-9 yards	29	1	00:00-00:59	8	1	2
10-19 yards	10	2	01:00-01:59	9	2	2
20-29 yards	5	1	02:00-02:59	9	3	5
30-39 yards	7	2	03:00-03:59	10	4	3
40-49 yards	2	6	04:00-04:59	12	5	6
50-59 yards	1	7	05:00-05:59	5	6	6
60-69 yards	-	7	06:00-06:59	1	7	6
70-79 yards	-	10	07:00-07:59	1	8	8
80-89 yards	1	18	08:00-08:59	-	9	6
90-99 yards	-	1	09:00-09:59	-	10	5
			10:00-10:59	-	11	4
			11:00-11:59	-	12	2
			12:00-12:59	-	13	-
			13:00-13:59	-	14	-
			14:00-14:59	-	15	-
			15:00 +	-	16	-
TOTAL	55	55		55		55

	BRO	NCOS	OPPO	DNENT	
YARDS	TD	FG	TD	FG	
(MINUS)	-	-	-	-	
0-9	1	2	1	5	
10-19	2	-	3	1	
20-29	1	3	2	4	
30-39	2	-	1	1	
40-49	6	2	4	2	
50-59	7	6	1	4	
60-69	7	7	6	5	
70-79	10	3	1	-	
80-89	18	1	16	1	
90-99	1	-	3	-	
TOTAL	55	24	38	23	

2014 LONGEST/SHORTEST SCORING DRIVES

MOST PLAYS		
Broncos:	16	(vs. Ind., Sept. 7, FG, 77 yds., 6:35)
Opponent:	17	(vs. Buf., Dec. 7, TD, 90 yds., 3:25)
FEWEST PLAYS		
Broncos:	1	(twice, last vs. S.F., Oct. 19, TD, 40 yds., 0:07)
Opponent:	1	four times, last at Cin., Dec. 22, TD, 85 yds., 0:23)
MOSY YARDS		
Broncos:	91	(at Cin., Dec. 22, TD, 8 plays, 3:31)
Opponent:	97	(at Oak., Nov. 9, TD, 8 plays, 3:42)
FEWEST YARDS		
Broncos:	2	(at K.C., Nov. 30, FG, 4 plays, 0:58)
Opponent:	2	(at K.C., Nov. 30, FG, 4 plays, 1:17)
MOST TIME		
Broncos:	7:12	(vs. Mia., Nov. 23, FG, 12 plays, 53 yds.)
Opponent:	7:42	(vs. K.C., Sept. 14, TD, 14 plays, 90 yds.)
LEAST TIME		
Broncos:	0:07	(vs. S.F., Oct. 19, TD, 1 play, 40 yds.)
Opponent:	0:04	(at N.E., Nov. 2, TD. 1 play, 10 vds.)

20	14 G/	AME-	OPENI	NG DR	IVES	
		BRONC	os		OPPONEN	NT
	Pts.	FD	Yds.	Pts.	FD	Yds.
vs. Ind. (9/7)	3	5	77	0	2	39
vs. K.C. (9/14)	7	4	80	0	3	37
at Sea. (9/21)	0	0	9	0	0	5
vs. Ari. (10/5)	7	5	80	3	4	65
at NYJ (10/12)	3	1	62	0	1	19
vs. S.F. (10/19)	7	4	57	0	0	-3
vs. S.D. (10/23)	0	1	23	0	1	18
at N.E. (11/2)	0	0	3	0	1	19
at Oak. (11/9)	0	1	10	3	2	26
at Stl. (11/16)	0	1	24	3	3	61
vs. Mia. (11/23)	3	4	53	7	4	80
at K.C. (11/30)	7	3	74	0	0	5
vs. Buf. (12/7)	0	0	-4	0	1	23
at S.D. (12/14)	0	1	9	0	0	0
at Cin. (12/22)	0	1	26	0	0	9
vs. Oak. (12/28)	3	2	23	0	0	-6
TOTAL	40	33	606	16	22	397

2014	2ND	HAL	F-OPE	NING E	DRIVE	S
		BRONC	os		OPPONEN	NT.
	Pts.	FD	Yds.	Pts.	FD	Yds.
vs. Ind. (9/7)	0	0	-14	0	2	44
vs. K.C. (9/14)	0	2	29	0	7	61
at Sea. (9/21)	0	0	8	0	1	21
vs. Ari. (10/5)	0	0	3	0	0	2
at NYJ (10/12)	7	6	87	0	0	9
vs. S.F. (10/19)	0	0	7	0	0	7
vs. S.D. (10/23)	7	4	51	0	0	-1
at N.E. (11/2)	7	2	57	0	2	26
at Oak. (11/9)	7	1	18	0	0	3
at Stl. (11/16)	0	3	37	0	2	27
vs. Mia. (11/23)	0	5	65	0	2	13
at K.C. (11/30)	0	0	2	3	0	2
vs. Buf. (12/7)	7	3	80	0	1	9
at S.D. (12/14)	0	0	7	0	1	16
at Cin. (12/22)	7	3	21	7	1	27
vs. Oak. (12/28)	7	1	30	7	4	80
TOTAL	49	30	488	17	23	346

Opponent	Plays	Yards	Time	Res.	Qtr	GAME SCORING DRIVES Scoring Play	Quarterbac
vs. Ind. (9/7)	16	77	6:35	FG	1	McManus 21 yd. Field Goal	Mannin
	8	54	4:00	TD	2	J. Thomas 3 yd. pass from Manning	Mannin
	9	83	5:24	TD	2	J. Thomas 35 yd. pass from Manning	Mannin
	7	71	3:13	TD	2	J. Thomas 5 yd. pass from Manning	Mannin
	6	48	3:31	TD	4	Ball 3 yd. run	Mannin
vs. K.C. (9/14)	7	80	3:41	TD	1	J. Thomas 4 yd. pass from Manning	Mannin
	7	75	3:13	TD	2	Tamme 4 yd. pass from Manning	Mannin
	11	88	4:26	TD	2	D. Thomas 12 yd. pass from Manning	Mannin
	7	44	3:44	FG	4	McManus 20 yd. Field Goal	Mannin
at Sea. (9/21)	15	75	7:06	FG	1	McManus 24 yd. Field Goal	Mannin
	5	19	1:42	TD	4	J. Thomas 3 yd. pass from Manning	Mannin
	6	80	0:41	TD	4	Tamme 26 yd. pass from Manning	Mannin
vs. Ari. (10/5)	12	80	4:26	TD	1	J. Thomas 7 yd. pass from Manning	Mannin
	7	80	3:13 0:11	TD	2	D. Thomas 31 yd. pass from Manning	Mannin
	1 7	86 45	2:32	TD FG	2	D. Thomas 86 yd. pass from Manning McManus 44 yd. Field Goal	Mannin
	8	45 57			4	McManus 41 yd. Field Goal	Mannin
	8	80	4:15 4:33	FG TD	4	J. Thomas 12 yd. pass from Manning	Mannin Mannin
	5	46	2:07	TD	4	Thompson 8 yd. run	Mannin
at NYJ (10/12)	5	62	2:07	FG	1	McManus 37 yd. Field Goal	Mannin
Bt N13 (10/12)	10	43	4:35	TD	2	D. Thomas 1 yd. pass from Manning	Mannin
	9	80	2:32	TD	2	J. Thomas 22 yd. pass from Manning	Mannin
	10	87	4:54	TD	3	J. Thomas 4 yd. pass from Manning	Mannin
vs. S.F. (10/19)	9	57	5:00	TD	1	Sanders 3 yd. pass from Manning	Mannin
(-3/ ±3/	3	59	1:22	TD	1	Welker 39 yd. pass from Manning	Mannin
	11	80	4:21	TD	2	D. Thomas 8 yd. pass from Manning	Mannin
	1	40	0:07	TD	3	D. Thomas 40 yd. pass from Manning	Mannin
	3	86	0:41	TD	3	Hillman 37 yd. run	Mannin
	12	73	7:08	TD	3	Hillman 1 yd. run	Mannin
vs. S.D. (10/23)	7	69	3:18	TD	2	Sanders 2 yd. pass from Manning	Mannin
	8	74	2:35	TD	2	Sanders 31 yd. pass from Manning	Mannin
	6	51	2:42	TD	3	Sanders 3 yd. pass from Manning	Mannin
	5	61	1:41	TD	3	Thompson 2 yd. run	Mannin
	8	65	4:10	TD	4	Thompson 1 yd. run	Mannin
at N.E. (11/2)	9	80	3:15	TD	1	Hillman 1 yd. run	Mannin
	6	57	2:24	TD	3	J. Thomas 18 yd. pass from Manning	Mannin
	4	72	1:37	TD	3	Hillman 15 yd. pass from Manning	Mannin
at Oak. (11/9)	12	73	5:29	FG	1	McManus 20 yd. Field Goal	Mannin
	9	55	3:04	FG	2	McManus 28 yd. Field Goal	Mannin
	3	53	0:46	TD	2	Anderson 51 yd. pass from Manning	Mannin
	4	62	1:12	TD	2	Sanders 32 yd. pass from Manning	Mannin
	3	18	1:28	TD	3	J. Thomas 10 yd. pass from Manning	Mannin
	8	81	4:21	TD	3	J. Thomas 32 yd. pass from Manning	Mannin
	6	34	2:49	TD	3	Sanders 15 yd. pass from Manning	Mannin
at Stl. (11/16)	5	80	1:35	TD	2	Sanders 42 yd. pass from Manning	Mannin
vs. Mai. (11/23)	12	53	7:12	FG	1	McManus 38 yd. Field Goal	Mannin
	11	77	5:45	TD	2	D. Thomas 5 yd. pass from Manning	Mannin
	8	80	1:42	TD	2	D. Thomas 14 yd. pass from Manning	Mannin
	9	60	3:02	TD	4	D. Thomas 5 yd. pass from Manning	Mannin
	11	70	6:16	TD	4	Anderson 10 yd. run	Mannin
	2	8	0:17	TD	4	Welker 2 yd. pass from Manning	Mannin
at K.C. (11/30)	8	74	4:54	TD	1	D. Thomas 23 yd. pass from Manning	Mannin
	10	48	4:46	TD	1	Anderson 15 yd. pass form Manning	Mannin
	15	63	7:58	FG	2	Barth 22 yd. Field Goal	Mannin
	10	53	2:46	FG	2	Barth 24 yd. Field Goal	Mannin
	4	2	0:58	FG	3	Barth 30 yd. Field Goal	Mannin
	7 9	23	3:06	FG	4	Barth 33 yd. Field Goal	Mannin
us Buf (12/7)		65	7:33	FG		Barth 37 yd. Field Goal	Mannin
vs. Buf. (12/7)	5 10	61 60	2:52	TD	1	Anderson 6 yd. run	Mannin
	10 5	60 80	5:27 2:59	TD TD	2	Anderson 1 yd. run Anderson 3 yd. run	Mannin
	8	28	3:49	FG	3	Barth 50 yd. Field Goal	Mannin Mannin
at S.D. (12/14)	9	68	3:49	FG	1	Barth 19 yd. Field Goal	
(14/14)	12	61	6:06	FG	2	Barth 26 yd. Field Goal	Mannin Mannin
	11	63	5:08	FG	2	Barth 19 yd. Field Goal	Mannin
	7	73	4:01	TD	3	D. Thomas 28 yd. pass from Manning	Mannin
	10	57	5:20	FG	4	Barth 49 yd. Field Goal	Mannin
	4	8	0:20	FG	4	Barth 44 yd. Field Goal	Mannin
at Cin. (12/22)	3	21	0:48	TD	3	Anderson 1 yd. run	Mannin
. ,,,	9	79	3:27	TD	3	Sanders 4 yd. pass from Manning	Mannin
	8	91	3:31	TD	3	Sanders 5 yd. pass from Manning	Mannir
vs. Oak. (12/28)	8	23	3:40	FG	1	Barth 49 yd. Field Goal	Mannir
, , , ,	4	51	1:34	TD	1	Anderson 11 yd. run	Mannin
	10	80	5:34	TD	2	Anderson 1 yd. run	Mannir
	9	56	2:09	FG	2	Barth 36 yd. Field Goal	Mannir
	2	30	0:52	TD	3	Anderson 25 yd. run	Mannir
	8	63	3:17	FG	3	Barth 35 yd. Field Goal	Mannir
	15	86	5:59	FG	4	Barth 21 yd. Field Goal	Mannir
	6	44	2:24	TD	4	Green 1 yd. pass from Osweiler	Osweile
AVERAGE	7.7	60.5	3:27		*		- Swelle
		64.0	3:04				
TD AVG.							
TD AVG. FG AVG.	6.9 9.6	52.5	4:20				

	BRONCOS 2014 POSTSEASON GAME-BY-GAME SCORING DRIVES												
Opponent	Plays	Yards	Time	Res.	Qtr	Scoring Play	Quarterback						
vs. Ind. (1/11)	7	68	3:37	TD	1	D. Thomas 1 yd. pass from Manning	Manning						
	7	25	1:26	FG	2	Barth 45 yd. Field Goal	Manning						
	14	53	6:23	FG	4	Barth 41 yd. Field Goal	Manning						
AVERAGE	9.3	48.7	3:48										
TD AVG.	7.0	68.0	3:37										
FG AVG.	10.5	39.0	3:54										

						DENVE	R BR	ONCOS	S 2014 TH	IRD DOWN	N DISTANCE (CHART				
	_	L 3RD [1	RUSI			PASS			3RD DOW	N TOTALS		GAINED	3RD DOWN	AVERAGES
Game	Md.	Att.	Pct.	Md.		Pct.	Md.	Att.	Pct.	Penalty	Yds. Needed	Yds. Gained	Run	Pass	Yds. Needed	Yds. Gained
Denver	7	14	50.0%	3	4	75.0%	4	10	40.0%	0	82	57	7	50	5.9	4.1
vs. Ind.(9/7)	4	13	30.8%	0	1	0.0%	4	12	33.3%	0	91	83	5	78	7.0	6.4
Denver	3	8	37.5%	1	2	50.0%	2	6	33.3%	0	64	77	35	42	8.0	9.6
vs. K.C. (9/14)	11	16	68.8%	1	4	25.0%	10	12	83.3%	3	125	162	30	132	7.8	10.1
Denver	6	16	37.5%	1	4	25.0%	5	12	41.7%	0	98	50	2	48	6.1	3.1
at Sea. (9/21)	7	17	41.2%	5	8	62.5%	2	9	22.2%	0	108	71	25	46	6.4	4.2
Denver	7	16	43.8%	1	2	50.0%	6	14	42.9%	0	109	126	2	124	6.8	7.9
vs. Ari. (10/5)	3	16	18.8%	0	1	0.0%	3	15	20.0%	0	133	59	0	59	8.3	3.7
Denver	7	16	43.8%	2	4	50.0%	5	12	41.7%	0	119	53	15	38	7.4	3.3
at N.Y.J. (10/12)	5	14	35.7%	0	0	0.0%	5	14	35.7%	0	123	73	0	73	8.8	5.2
Denver	5	9	55.6%	1	2	50.0%	4	7	57.1%	0	75	76	11	65	8.3	8.4
vs. S.F. (10/19)	3	13	23.1%	1	1	100.0%	2	12	16.7%	2	114	38	2	36	8.8	2.9
Denver	8	13	61.5%	2	4	50.0%	6	9	66.7%	0	58	97	9	88	4.5	7.5
vs. S.D. (10/23)	4	10	40.0%	0	0	0.0%	4	10	40.0%	2	82	53	0	53	8.2	5.3
Denver	3	11	27.3%	0	0	0.0%	3	11	27.3%	1	101	75	0	75	9.2	6.8
at N.E. (11/2)	6	16	37.5%	0	2	0.0%	6	14	42.9%	1	105	76	-1	77	6.6	4.8
Denver	7	15	46.7%	1	2	50.0%	6	13	46.2%	0	122	130	5	125	8.1	8.7
at Oak. (11/9)	5	18	27.8%	0	0	0.0%	5	18	27.8%	1	94	66	0	66	5.2	3.7
Denver	4	12	33.3%	0	0	0.0%	4	12	33.3%	0	77	103	0	103	6.4	8.6
at STL. (11/16)	6	17	35.3%	0	4	0.0%	6	13	46.2%	0	108	83	13	70	6.4	4.9
Denver	9	13	69.2%	1	1	100.0%	8	12	66.7%	1	60	112	21	91	4.6	8.6
vs. Mia. (11/23)	4	8	50.0%	1	1	100.0%	3	7	42.9%	0	68	50	10	40	8.5	6.3
Denver	9	21	42.9%	1	4	25.0%	8	17	47.1%	0	140	151	20	131	6.7	7.2
at K.C. (11/30)	1	9	11.1%	0	2	0.0%	1	7	14.3%	0	63	-29	-4	-25	7.0	-3.2
Denver	4	10	40.0%	4	5	80.0%	0	5	0.0%	2	72	74	60	14	7.2	7.4
vs. Buf. (12/7)	9	16	56.3%	1	1	100.0%	8	15	53.3%	0	126	156	2	154	7.9	9.8
Denver	3	12	25.0%	0	6	0.0%	3	6	50.0%	2	99	70	8	62	8.3	5.8
at S.D. (12/14)	6	13	46.2%	1	2	50.0%	5	11	45.5%	1	93	67	9	58	7.2	5.2
Denver	5	12	41.7%	3	4	75.0%	2	8	25.0%	0	85	95	44	51	7.1	7.9
at Cin. (12/22)	2	11	18.2%	0	1	0.0%	2	10	20.0%	0	83	53	0	53	7.5	4.8
Denver	7	15	46.7%	1	1	100.0%	6	14	42.9%	1	83	154	2	152	5.5	10.3
vs. Oak. (12/28)	5	15	33.3%	0	2	0.0%	5	13	38.5%	0	109	88	5	83	7.3	5.9
DENVER TOTAL	94	213	44.1%	22	45	48.9%	72	168	42.9%	7	1444	1500	241	1259	6.8	7.0
OPPONENT TOTAL	81	222	36.5%	10	30	33.3%	71	192	37.0%	10	1625	1149	96	1053	7.3	5.2

	DENVER BRONCOS 2014 POSTSEASON THIRD DOWN DISTANCE CHART															
POSTSEASON	TOTA	L THIR	D DOWNS		RUS	HING		PAS	SING		3RD DOW	N TOTALS	YARDS	GAINED	3RD DOWN	AVERAGES
Game	Md.	Att.	Pct.	Md.	Att.	Pct.	Md.	Att.	Pct.	Penalty	Yds. Needed	Yds. Gained	Run	Pass	Yds. Needed	Yds. Gained
Denver	4	16	25.0%	1	1	100.0%	3	15	20.0%	1	117	60	2	58	7.3	3.8
vs. Ind. (1/11)	5	13	38.5%	2	5	40.0%	3	8	37.5%	1	88	66	6	60	6.8	5.1
DENVER TOTAL	4	16	25.0%	1	1	100.0%	3	15	20.0%	1	117	60	2	58	7.3	3.8
OPPONENT TOTAL	5	13	38.5%	2	5	40.0%	3	8	37.5%	1	88	66	6	60	6.8	5.1

	DENVER BRONCOS 2014 FIELD POSITION CHART										
		CUMULATIVE	AVG.	INSIDE	AT	INSIDE	AT	PAST	INSIDE		
Game	OFF. DRIVES	STARTING LINE	START	OWN 20	OWN 20	50 11	50	50 1	OPP. 20		
Denver vs. Ind.(9/7)	12 12	298 351	DEN 24 IND 29	3	5 6	10	0	2	0		
(·)		163	DEN 20	3	2	7	0		•		
Denver vs. K.C. (9/14)	8 8	198	KC 25	ა 1	4	8	0	1 0	0		
	14	333	DEN 24			13	0		,		
Denver at Sea. (9/21)	15	427	SEA 28	5 4	5 4	13	0	1 2	1 0		
Denver	16	455	DEN 28	1	7	15	0	1	0		
vs. Ari. (10/5)	15	435	ARI 29	2	8	14	0	1	1		
Denver	12	277	DEN 23	5	4	10	0	2	0		
at N.Y.J. (10/12)	13	375	NJY 29	3	1	12	0	1	0		
Denver	12	335	DEN 28	3	3	11	0	1	0		
vs. S.F. (10/19)	11	248	S.F. 23	3	6	11	0	1	0		
Denver	10	267	DEN 27	2	2	10	0	0	0		
vs. S.D. (10/23)	11	252	S.D. 23	2	6	11	0	0	0		
Denver	15	345	DEN 23	2	7	15	0	0	0		
at N.E. (11/2)	13	486	N.E. 37	1	3	10	0	3	1		
Denver	15	581	DEN 39	2	2	11	0	4	1		
at Oak. (11/9)	15	368	OAK 25	5	5	13	0	2	1		
Denver	13	231	DEN 18	6	5	13	0	0	0		
at STL. (11/16)	12	392	STL 33	2	1	11	0	1	0		
Denver	9	321	DEN 36	1	2	7	0	2	1		
vs. Mia. (11/23)	10	293	MIA 29	2	5	8	0	2	1		
Denver	13	568	DEN 44	1	0	8	0	5	2		
at K.C. (11/30)	12	384	KC 32	3	0	11	0	1	0		
Denver	11	461	DEN 42	0	1	8	0	3	0		
vs. Buf. (12/7)	11	213	BUF 19	4	5	11	0	0	0		
Denver	11	335	DEN 30	2	0	10	0	1	0		
at S.D. (12/14)	10	281	SD 28	1	5	9	0	1	1		
Denver	14	320	DEN 23	3	7	13	0	1	0		
at Cin. (12/22)	14	541	CIN 39	4	3	9	0	5	1		
Denver	13	436	DEN 34	4	2	11	0	2	0		
vs. Oak. (12/28)	13	271	OAK 21	2	6	13	0	0	0		
DENVER TOTAL	198	5726	DEN 29	43	54	173	0	25	5		
OPP. TOTAL	195	5515	OPP 28	40	68	174	Ö	22	6		

DENVER BRONCOS 2014 POSTSEASON FIELD POSITION CHART										
POSTSEASON		CUMULATIVE	AVG.	INSIDE	AT	INSIDE	AT	PAST	INSIDE	
Game	OFF. DRIVES	STARTING LINE	START	OWN 20	OWN 20	50	50	50	OPP. 20	
Denver	12	296	DEN 25	1	6	12	0	0	0	
vs. Ind. (1/11)	12	340	IND 31	1	2	11	0	1	0	
DENVER TOTAL	12	296	DEN 25	1	6	12	0	0	0	
OPPONENT TOTAL	12	340	OPP 31	1	2	11	0	1	0	

					S 2014 REI						
	_		D BREAKDOV			RING EFFIC	-		FAI		
Game	Pos.	TDs	Run	Pass	TD%	FGs	Score%	MFG	DWN	TO_	EOH
Denver	4	3 2	1	2	75.0%	1	100.0% 75.0%	0	0	0	0
vs. Ind.(9/7)	-			•	50.0%	1					-
Denver	4	3	0	3	75.0%	1	100.0%	0	0	0	0
vs. K.C. (9/14)	4	2	2	0	50.0%	0	50.0%	1	1	0	0
Denver	2	1	0	1	50.0%	1	100.0%	0	0	0	0
at Seattle (9/21)	4	2	1	1	50.0%	2	100.0%	0	0	0	0
Denver	3	3	1	2	100.0%	0	100.0%	0	0	0	0
vs. Arizona (10/5)	2	1	1	0	50.0%	1	100.0%	0	0	0	0
Denver	3	2	0	2	66.7%	1	100.0%	0	0	0	0
at N.Y.J. (10/12)	3	2	0	2	66.7%	1	100.0%	0	0	0	0
Denver	3	3	1	2	100.0%	0	100.0%	0	0	0	0
vs. S.F. (10/19)	3	1	0	1	33.3%	1	66.7%	0	1	0	0
Denver	4	4	2	2	100.0%	0	100.0%	0	0	0	0
vs. S.D. (10/23)	3	3	0	3	100.0%	0	100.0%	0	0	0	0
Denver	4	3	1	2	75.0%	0	75.0%	0	1	0	0
at N.E. (11/2)	5	4	0	4	80.0%	1	100.0%	0	0	0	0
Denver	4	2	0	2	50.0%	2	100.0%	0	0	0	0
at Oak. (11/9)	2	2	0	2	100.0%	0	100.0%	0	0	0	0
Denver	0	0	0	0	0.0%	0	0.0%	0	0	0	0
at STL. (11/16)	3	0	0	0	0.0%	3	100.0%	0	0	0	0
Denver		_		_				_			-
vs. Mia. (11/23)	8 5	5 5	1 2	3	62.5% 100.0%	1 0	75.0% 100.0%	1 0	0	0	0
, , ,		-		-							-
Denver	7	1	0	1	14.3%	5	85.7%	0	0	0	1
at K.C. (11/30)	1	1	0	1	100.0%	0	100.0%	0	0	0	0
Denver	3	3	3	0	100.0%	0	100.0%	0	0	0	0
vs. Buf. (12/7)	3	2	1	1	66.7%	0	66.7%	0	0	1	0
Denver	3	0	0	0	0.0%	3	100.0%	0	0	0	0
at S.D. (12/14)	5	1	0	1	20.0%	1	40.0%	2	0	1	0
Denver	4	3	1	2	75.0%	0	75.0%	0	0	1	0
at Cin. (12/22)	4	1	0	1	25.0%	2	75.0%	0	0	1	0
Denver	6	3	2	1	50.0%	3	100.0%	0	0	0	0
vs. Oak. (12/28)	1	1	0	1	100.0%	0	100.0%	0	0	0	0
DENVER TOTAL	62	39	13	26	62.9%	18	91.9%	1	1	1	2
OPPONENT TOTAL	52	30	8	22	57.7%	13	82.7%	3	3	3	0

DENVER BRONCOS 2014 POSTSEASON RED ZONE CHART											
		TI	TD BREAKDOWN SCORING EFFICIENCY FAILED							LED	
Game	Pos.	TDs	Run	Pass	TD%	FGs	Score%	MFG	DWN	TO	EOH
Denver	1	1	0	1	100.0%	0	100.0%	0	0	0	0
vs. Ind. (1/11)	4	3	1	2	75.0%	1	100.0%	0	0	0	0
DENVER TOTAL	1	1	0	1	100.0%	0	100.0%	0	0	0	0
OPPONENT TOTAL	4	3	1	2	75.0%	1	100.0%	0	0	0	0

DENVER BRONCOS 2014 GOAL-TO-GO CHART											
			BREAKDO\			RING EFFIC	-		FAII		
Game	Pos.	TDs	Run	Pass	TD%	FGs	Score%	MFG	DWN	TO	EOH
Denver	4	3	1	2	75.0%	1	100.0%	0	0	0	0
vs. Ind. (9/7)	4	2	1	1	50.0%	1	75.0%	0	1	0	0
Denver	3	2	0	2	66.7%	1	100.0%	0	0	0	0
vs. K.C. (9/14)	4	2	2	0	50.0%	0	50.0%	1	1	0	0
Denver	2	1	0	1	50.0%	1	100.0%	0	0	0	0
at Sea. (9/21)	3	2	1	1	66.7%	1	100.0%	0	0	0	0
Denver	3	3	1	2	100.0%	0	100.0%	0	0	0	0
vs. Ari. (10/5)	2	1	1	0	50.0%	1	100.0%	0	0	0	0
Denver	2	2	0	2	100.0%	0	100.0%	0	0	0	0
at N.Y.J. (10/12)	2	2	0	2	100.0%	0	100.0%	0	0	0	0
Denver	3	3	1	2	100.0%	0	100.0%	0	0	0	0
vs. S.F. (10/19)	3	1	0	1	33.3%	1	66.7%	0	1	0	0
Denver	4	4	2	2	100.0%	0	100.0%	0	0	0	0
vs. S.D. (10/23)	3	3	3	0	100.0%	0	100.0%	0	0	0	0
Denver	2	1	1	0	50.0%	0	50.0%	0	1	0	0
at N.E. (11/2)	4	4	0	4	100.0%	0	100.0%	0	0	0	0
Denver	1	0	0	0	0.0%	1	100.0%	0	0	0	0
at Oak. (11/9)	0	0	0	0	0.0%	0	0.0%	0	0	0	0
(' ',				•				•			
Denver at STL. (11/16)	0	0	0	0	0.0%	0	0.0% 0.0%	0	0	0	0
· ´				-				-			
Denver	3	3	1	2	100.0%	0	100.0%	0	0	0	0
vs. Mia. (11/23)	5	5	2	3	100.0%	0	100.0%	0	0	0	0
Denver	2	0	0	0	0.0%	1	50.0%	0	0	0	1
at K.C. (11/30)	0	0	0	0	0.0%	0	0.0%	0	0	0	0
Denver	2	2	2	0	100.0%	0	100.0%	0	0	0	0
vs. Buf. (12/7)	2	2	1	1	100.0%	0	100.0%	0	0	0	0
Denver	2	0	0	0	0.0%	2	100.0%	0	0	0	0
at S.D. (12/14)	2	1	0	1	50.0%	0	50.0%	0	0	1	0
Denver	3	3	1	2	100.0%	0	100.0%	0	0	0	0
at Cin. (12/22)	2	1	0	1	50.0%	0	50.0%	0	0	1	0
Denver	3	2	1	1	66.7%	1	100.0%	0	0	0	0
vs. Oak. (12/28)	1	1	0	1	100.0%	0	100.0%	0	0	0	0
DENVER TOTAL	39	29	11	18	74.4%	8	94.9%	0	1	0	1
OPPONENT TOT.	37	27	11	16	73.0%	4	83.8%	1	3	2	0

DENVER BRONCOS 2014 POSTSEASON GOAL-TO-GO CHART											
		TD	TD BREAKDOWN SCORING EFFICIENCY FAILED								
Game	Pos.	TDs	Run	Pass	TD%	FGs	Score%	MFG	DWN	TO	EOH
Denver	1	1	0	1	100.0%	0	100.0%	0	0	0	0
vs. Ind. (1/11)	2	2	0	2	100.0%	0	100.0%	0	0	0	0
DENVER TOTAL	1	1	0	1	100.0%	0	100.0%	0	0	0	0
OPPONENT TOT.	2	2	0	2	100.0%	0	100.0%	0	0	0	0

BRONCOS 2014 100-YARD RUSHING AND RECEIVING / 300-YARD PASSING GAMES **100-YARD RUSHING GAMES** BRONCOS (4 reg. season; 0 postseason) OPPONENTS (2 reg. season; 0 postseason) GAME TDs GAME TDs Att. Yds. LG Yds. LG Player Player Avg. vs. Indianapolis (9/7) vs. Indianapolis (9/7) None None vs. Kansas City (9/14) None vs. Kansas City (9/14) None at Seattle (9/21) None at Seattle (9/21) None None vs. Arizona (10/5) vs. Arizona (10/5) None at N.Y.J (10/12) Hillman 24 4.2 26 at N.Y.J (10/12) 100 0 None vs. San Francisco (10/19) None vs. San Francisco (10/19) None vs. San Diego (10/23) HIIIman 20 5.5 37 vs. San Diego (10/23) 109 0 None at New England (11/2) None at New England (11/2) None at Oakland (11/9) None at Oakland (11/9) None None Mason 27 at St. Louis (11/17) at St. Louis (11/17) 29 113 3.9 vs. Miami (11/23) 27 vs. Miami (11/23) Anderson 167 6.2 26 1 None at Kansas City (11/30) 168 5.3 20 Anderson 32 0 at Kansas City (11/30) None vs. Buffalo (12/7) None vs. Buffalo (12/7) None at San Diego (12/14) None at San Diego (12/14) None Hill at Cincinnati (12/22) 22 147 6.7 85t None at Cincinnati (12/22) vs. Oakland (12/28) None vs. Oakland (12/28) None POSTSEASON POSTSEASON vs. Indianapolis (1/11) None vs. Indianapolis (1/11) None **100-YARD RECEIVING GAMES** BRONCOS (18 reg. season; 0 postseason) OPPONENTS (4 reg. season; 0 postseason) Player Avg. vs. Indianapolis (9/7) J. Thomas 104 3 vs. Indianapolis (9/7) vs. Kansas City (9/14) Sanders 8 108 13.5 0 vs. Kansas City (9/14) at Seattle (9/21) Sanders 11 149 13.5 42 0 at Seattle (9/21) vs. Arizona (10/5) 226 28.3 86t 2 vs. Arizona (10/5) 4 D. Thomas 8 Ellington 128 81t 30 101 14.4 0 at N.Y.J (10/12) D. Thomas 10 124 12.4 54 1 at N.Y.J (10/12) None 171 2 vs. San Francisco (10/19) D. Thomas 21.4 49 vs. San Francisco (10/19) None 9 vs. San Diego (10/23) Sanders 120 13.3 38 3 vs. San Diego (10/23) D. Thomas 105 13.1 23 0 at New England (11/2) at New England (11/2) Sanders 10 151 15.1 28 0 Gronkowski 9 D. Thomas 127 18.1 41 0 11 at Oakland (11/9) D. Thomas 108 21 0 at Oakland (11/9) None at St. Louis (11/17) D. Thomas 103 14.7 23 0 at St. Louis (11/17) 63t 102 20.4 42t vs. Miami (11/23) Sanders 13 125 13.9 35 0 vs. Miami (11/23) at Kansas City (11/30) None at Kansas City (11/30) None vs. Buffalo (12/7) None vs. Buffalo (12/7) Watkins D. Thomas 6 123 20.5 at San Diego (12/14) 36 1 at San Diego (12/14) None 115 46 0 at Cincinnati (12/22) at Cincinnati (12/22) D. Thomas 27 0 vs. Oakland (12/28) D. Thomas 115 vs. Oakland (12/28) None POSTSEASON POSTSEASON s. Indianapolis (1/11) None None **300-YARD PASSING GAMES** OPPONENTS (3 reg. season; 0 postseason) BRONCOS (7 reg. season; 0 postseason) GAME Player Cmp.-Att. Yds. TDs INTs Rtg. GAME Player Cmp.-Att. Yds. TDs INTs Rtg. 83.1 vs. Indianapolis (9/7) None vs. Indianapolis (9/7) Luck 35-53 370 2 2 vs. Kansas City (9/14) None vs. Kansas City (9/14) None at Seattle (9/21) Manning 31-49 303 85.7 at Seattle (9/21) None vs. Arizona (10/5) Manning 31-47 479 2 110.2 vs. Arizona (10/5) None at N.Y.J (10/12) None at N.Y.J (10/12) None vs. San Francisco (10/19) Manning 22-26 318 0 157.2 vs. San Francisco (10/19) None vs. San Diego (10/23) None vs. San Diego (10/23) None at New England (11/2) Manning 34-57 438 2 80.9 at New England (11/2) Brady 33-53 97.4 at Oakland (11/9) Manning 31-44 340 2 111.9 at Oakland (11/9) None at St. Louis (11/17) Manning 34-54 389 75.3 at St. Louis (11/17) None vs. Miami (11/23) None vs. Miami (11/23) None at Kansas City (11/30) None at Kansas City (11/30) None 38-57 74.8 vs. Buffalo (12/7) None vs. Buffalo (12/7) Orton 355 2 at San Diego (12/14) None at San Diego (12/14) None 28-44 311 2 61.8 at Cincinnati (12/22) Manning 4 at Cincinnati (12/22) None vs. Oakland (12/28) None vs. Oakland (12/28) None POSTSEASON POSTSEASON vs. Indianapolis (1/11) None vs. Indianapolis (1/11) None

					ICOS 2014 BIG-P		_
		COS RUSI	•	•		BRONCOS	
Vs. Ind. (9/7)	Qtr.	Time 10:27	Yards 15	Player Ball	Vs. Ind. (9/7)	Qtr. Ti	n
(2,1.)	1	7:23	13	Anderson		2	
	2	7:29	11	Sanders		2 4	
vs. K.C. (9/14)	2	4:34	13	Anderson	vs. K.C. (9/14)	1	
	2	2:00 2:36	12 23	Anderson Ball		1 2	
at Sea. (9/21)	4	4:56	10	Ball	at Sea. (9/21)	4	
vs. Ari. (10/5)	3	11:04	12	Hillman	vs. Ari. (10/5)	<u>4</u> 1	
10.7111 (10/0)	3	7:16	16	Hillman	(10,70)	2	
						2 2	
						3	
						3	
						4 4	
						4	_
at N.Y.J. (10/12)	1 2	4:16 13:51	12 10	Hillman Hillman	at N.Y.J. (10/12)	1 2	
	2	8:44	11	Hillman		2	
	3	11:43 11:03	16 26	Thompson Hillman			
vs. S.F. (10/19)	1	1:29	11	Hillman	vs. S.F. (10/19)	1	-
	3	9:33	37	Hillman*		1	
						2	
						3	
vs. S.D. (10/23)	3	12:30 2:26	11 37	Hillman Hillman	vs. S.D. (10/23)	1 2	
	3	2.20	31	Пішнан		3	
at N.E. (11/2)			None	е	at N.E. (11/2)	1	
						2 2	
						3	
						3	
						4 4	
						4	
at Oak. (11/9)	1 2	8:24 1:40	16 17	Anderson Anderson	at Oak. (11/9)	1 2	
	2	1:15	12	Anderson		2	
ot C.T.L. (11/16)	3	9:32	16 Non-	Anderson	ot C.T.L. (11/16)	3 1	
at S.T.L. (11/16)			None	е	at S.T.L. (11/16)	2	
						2	
vs. Mia. (11/23)	2	10:47	25	Anderrson	vs. Mia. (11/23)	2 2	
10 (11/20)	3	13:42	12	Anderson	Vo. IIIIa: (11/20)	2	
	3	12:02 0:17	21 20	Thompson Anderson			
	4	5:05	10	Anderson*			
at I/ C /11/20\	4	1:30	26 16	Anderson Anderson	at V.C. (11/20)	1	
at K.C. (11/30)	1 1	13:!1 4:59	11	Anderson	at K.C. (11/30)	1	
	2	13:32	13	Bruton Jr.		4	
	2	8:38 2:25	13 10	Anderson Anderrson			
	3	1:02	17	Thompson			
	4	11:41	16	Anderson			
vs. Buf. (12/7)	2	9:51 7:27	20 13	Anderson Sanders	vs. Buf. (12/7)	1	-
, ,	3	13:12	47	Thompson		2	
	3 4	3:08 8:09	14 10	Thompson Anderson		3	
at S.D. (12/14)	3	1:51	16	Stewart	at S.D. (12/14)	1	-
						1	
						2	
at Cin. (12/22)	2	6:33	13	Anderson	at Cin. (12/22)	1	_
	4	1:24	27	Anderson		2	
						3 3	
						4	
vs. Oak. (12/28)	1	5:42	11	Anderson* Anderson*	vs. Oak. (12/28)	1	
	3	14:!5 8:48	25 13	Hillman		1 2	
	4	12:50	22	Anderson		4	
vs. Ind (1/11)	1	5:47	22	Anderson	vs. Ind. (1/11)	1	
vo. IIIu (1/11)	2	5:47 12:40	22 10	Hillman	vs. IIIu. (1/11)	4	
	2	4:33	14	Anderson		4	
SEASON TOT			_		SEASON TO		
TOTALO	No.	Yds.	Avg.	TDs	TOTALO	No. Yo	
TOTALS	47	798	17.0	4	TOTALS	67 20	11
POST SEASO					POST SEAS		
	No.	Yds.	Avg.	TDs	TOTALS	No. Yo	
TOTALS	3	46	15.3	0		3 76	

		OS PASS	•	•
Game (0/7)	Qtr.	Time	Yards	Player (QB)
vs. Ind. (9/7)	1 2	2:12 6:50	34 35	J. Thomas (Manning) J. Thomas (Manning)*
	2	2:51	40	Sanders (Manning)
	4	10:26	26	D. Thomas (Manning)
vs. K.C. (9/14)	1	14:57	48	Sanders (Manning)
	1	2:02	55	D. Thomas (Manning)
ot Coo. (0/01)	2 4	3:08	21 42	D. Thomas (Manning)
at Sea. (9/21)	4	0:52 0:24	42 26	Sanders (Manning) Tamme (Manning)*
vs. Ari. (10/5)	1	6:06	24	D. Thomas (Manning)
vo. / iii. (10/0)	2	9:52	30	Sanders (Manning)
	2	7:36	31	D. Thomas (Manning)*
	2	1:48	86	D. Thomas (Manning)*
	3	11:33	20	Sanders (Manning)
	3	2:33	25	J. Thomas (Manning)
	4	11:11	28	D. Thomas (Manning)
	4	9:15	20	Welker (Manning)
at N.Y.J. (10/12)	1	6:40 15:00	20 54	D. Thomas (Manning) D. Thomas (Manning)
al IV. T.J. (10/12)	2	1:30	20	Sanders (Manning)
	2	0:27	22	J. Thomas (Manning)*
	-	0.2.		o. momao (maming)
vs. S.F. (10/19)	1	12:31	32	D. Thomas (Manning)
	1	3:05	39	Welker (Manning)*
	2	6:57	20	Sanders (Manning)
	3	11:55	40	D. Thomas (Manning)*
ue CD /10/00\	3	10:05	49	D. Thomas (Manning)
vs. S.D. (10/23)	1 2	1:53 0:39	38 31	Sanders (Manning) Sanders (Manning)*
	3	9:15	23	D. Thomas (Manning)
at N.E. (11/2)	1	5:43	21	Sanders (Manning)
ut 14.2. (11/2)	2	10:25	24	D. Thomas (Manning)
	2	6:32	25	Sanders (Manning)
	3	12:52	27	D. Thomas (Manning)
	3	6:40	25	Sanders (Manning)
	4	13:51	41	D. Thomas (Manning)
	4	12:40	28	Sanders (Manning)
-+ O-I: (11(0)	4	10:23	24	Anderson (Manning)
at Oak. (11/9)	1 2	6:48 3:00	21 51	D. Thomas (Manning) Anderson (Manning)*
	2	0:35	32	Sanders (Manning)*
	3	6:59	32	J. Thomas (Manning)*
at S.T.L. (11/16)	1	9:04	22	Sanders (Manning)
	2	11:44	21	Anderson (Manning)
	2	3:57	23	D. Thomas (Manning)
	2	2:28	42	Sanders (Manning)*
vs. Mia. (11/23)	2	1:54	21	D. Thomas (Manning)
	2	0:51	35	Sanders (Manning)
at K.C. (11/30)	1	11:07	20	Sanders (Manning)
	1 4	9:02 10:20	23 23	D. Thomas (Manning)* Sanders (Manning)
	7	10.20	23	Saliuers (Mailling)
D (//2				MGIL /**
vs. Buf. (12/7)	1	5:35	38	Welker (Manning)
	2	1:49	37	Sanders (Manning)
	3	12:23	21	Welker (Manning)
at S.D. (12/14)	1	9:29	36	D.Thomas (Manning)
3.0. (12/17)	i	0:41	30	J. Thomas (Manning)
	2	4:59	29	D. Thomas (Manning)
	3	0:38	28	D. Thomas (Manning)*
at Cin. (12/22)	1	13:04	21	Sanders (Manning)
. ,	2	0:37	26	J. Thomas (Manning)
	3	10:45	33	Sanders (Manning)
	3	3:53	46	D. Thomas (Manning)
	4	2:13	20	Anderson (Manning)
	1	6:26	27	D.Thomas (Manning)
vs. Oak. (12/28)	1	0:30	31 23	Sanders (Manning)
vs. Oak. (12/28)	0	13:43		D.Thomas (Manning) Welker (Manning)
vs. Oak. (12/28)	2		35 38	Welker (Manning) Green (Osweiler)
vs. Oak. (12/28)	4	15:00		GIEGH (OSWEIIGI)
	4 4	3:59		
	4		32 20	J. Thomas (Manning)
	4 4 1	3:59 10:40	32	
vs. Oak. (12/28) vs. Ind. (1/11) SFASON TOT	4 4 1 4 4	3:59 10:40 4:02	32 20	J. Thomas (Manning) Welker (Manning)
vs. Ind. (1/11)	4 4 1 4 4 A	3:59 10:40 4:02 0:09	32 20 24	J. Thomas (Manning) Welker (Manning) D. Thomas (Manning)
vs. Ind. (1/11) SEASON TOT	4 4 4 ALS No.	3:59 10:40 4:02 0:09 Yds.	32 20 24 Avg .	J. Thomas (Manning) Welker (Manning) D. Thomas (Manning) TDs
vs. Ind. (1/11) SEASON TOT	4 4 1 4 4 A	3:59 10:40 4:02 0:09	32 20 24	J. Thomas (Manning) Welker (Manning) D. Thomas (Manning)
vs. Ind. (1/11) SEASON TOT	4 4 4 4 7 ALS No. 67	3:59 10:40 4:02 0:09 Yds. 2079	32 20 24 Avg .	J. Thomas (Manning) Welker (Manning) D. Thomas (Manning) TDs
vs. Ind. (1/11)	4 4 4 4 7 ALS No. 67	3:59 10:40 4:02 0:09 Yds. 2079	32 20 24 Avg .	J. Thomas (Manning) Welker (Manning) D. Thomas (Manning) TDs

	UDDUN	ENT RUS	LING (10	. Vardo)		UDDUN	IENT PASS	IMI
0			•	•	0			HIN
Game vs. Ind. (9/7)	Qtr.	Time	Yards None	Player	Game vs. Ind. (9/7)	Qtr. 2	7ime 0:34	
vo. ma. (<i>5/1</i>)			140110		V3. IIId. (3/1)	4	9:10	
						4	7:57	
vs. K.C. (9/14)	1	11:19	10	Smith	vs. K.C. (9/14)	3	14:21	
, ,	1	8:46	25	Davis		3	13:51	
	1	7:30	15	Davis		4	9:43	
	2	14:26	25	Smith		4	7:52	
	2	7:19	19	Davis		4	2:09	
						4	1:51	
at Sea. (9/21)			None		at Sea. (9/21)	2	4:39	
4 : (40(5)					A : (40/5)	2	3:12	
vs. Ari. (10/5)			None		vs. Ari. (10/5)	1	4:03	
-+ NLV L (40/40)	4	11.00		O: Hb	-+ N V L (40/40)	3	3:16	
at N.Y.J. (10/12) vs. S.F. (10/19)	<u>4</u> 3	11:20 1:31	11 10	Smith	at N.Y.J. (10/12) vs. S.F. (10/19)	2	9:32 1:54	
VS. S.F. (10/19)	3	1.31	10	Hyde	VS. 3.F. (10/19)	2	0:49	
						4	1:04	
vs. S.D. (10/23)	4	12:15	17	Rivers	vs. S.D. (10/23)	2	3:57	
vs. o.b. (10/20)	4	0:18	23	Oliver	V3. G.D. (10/20)	3	6:21	
	•	55		001		3	5:06	
at N.E. (11/2)	4	3:04	13	Gray	at N.E. (11/2)	1	3:49	
,				•		2	1:11	
						3	9:52	
						4	14:38	
at Oak. (11/9)			None		at Oak. (11/9)	4	3:10	
						4	2:46	
at S.T.L. (11/16)	1	11:47	19	Mason	at S.T.L. (11/16)	1	13:50	
	1	7:16	15	Mason		1	1:18	
	3	5:11	27	Mason		2	8:51	
(((0.0)	4	1:16	10	Mason				
vs. Mia. (11/23)	1	13:54	22	Miller	vs. Mia. (11/23)	1	12:41	
	2	15:00	11	Miller		4	3:08	
-+ I/ O (11/00)	2	4:33	10	Thomas	-+ K O (11 (00)	0	0.00	
at K.C. (11/30)	2	4:30	11	Charles	at K.C. (11/30)	2	3:08	
vs. Buf. (12/7)	1	8:57	12	Jackson	vs. Buf. (12/7)	3	5:33	
	1	2:37	11	Dixon		4	11:56	
	1	1:17	12	Goodwin		4	1:55	
+ C D (10(14)	3	10:42	23	Jackson	-+ C.D. (40/44)	0	0.00	
at S.D. (12/14)	4	14:19	11	Oliver	at S.D. (12/14)	3	6:39	
at Cin. (12/22)	1	10:25	85	Hill*	at Cin. (12/22)	3	12:43	
	2	9:50	10	Dalton		3	1:29	
	2	3:55	23	Bernard				
	3	5:41	10	Hill				
0.1 (40(00)	4	1:07	14	Hill	0.1 (10/00)	0	40.44	
vs. Oak. (12/28)	<u>4</u> 2	1:23	11 20	Reece	vs. Oak. (12/28)	<u>3</u>	12:11	
vs. Ind. (1/11)	2	6:18	20	Luck	vs. Ind. (1/11)		3:42	
						1	1:22	
						2	8:57	
						3	10:05	
SEASON TO	TALS				SEASON TO	TALS		
	No.	Yds.	Avg.	TDs		No.	Yds.	Αv
TOTALS	29	515	17.8	1	TOTALS	39	1096	28
POST SEASO	N TOTA	LS			POST SEASO	ON TOTAL	LS	
	No.	Yds.	Avg.	TDs		No.	Yds.	Αv
			-		1 1		97	24

	OPPON	ENT PAS	SING (20-	+Yards)
Game	Qtr.	Time	Yards	Player (QB)
vs. Ind. (9/7)	2	0:34	20	Wayne (Luck)
	4	9:10	22	Bradshaw (Luck)
14.0 (0.4.4)	4	7:57	41	Allen (Luck)*
vs. K.C. (9/14)	3	14:21	39	Avery (Smith)
	3 4	13:51 9:43	20 22	Kelce (Smith) Fasano (Smith)
	4	9.43 7:52	22 24	Kelce (Smith)
	4	2:09	20	Kelce (Smith)
	4	1:51	21	Bowe (Smith)
at Sea. (9/21)	2	4:39	21	Lynch (Wilson)
	2	3:12	39	Lockette (Wilson)*
vs. Ari. (10/5)	1	4:03	33	Fitzgerald (Stanton)
	3	3:16	81	Ellington (Thomas)*
at N.Y.J. (10/12)	4	9:32	27	Salas (Smith)
vs. S.F. (10/19)	2	1:54	37	Lloyd (Kaepernick)
	2	0:49	25	Johnson (Kaepernick)
vs. S.D. (10/23)	2	1:04 3:57	20 31	Ellington (Gabbert)* Gates (Rivers)
vs. J.D. (10/23)	3	6:21	22	Oliver (Rivers)
	3	5:06	26	Floyd (Rivers)
at N.E. (11/2)	1	3:49	20	Gronkowski (Brady)
(1.72)	2	1:11	26	Edelman (Brady)
	3	9:52	21	Amendola (Brady)
	4	14:38	20	Gronkowski (Brady)
at Oak. (11/9)	4	3:10	28	Moore (Carr)
	4	2:46	25	Rivera (Carr)
at S.T.L. (11/16)	1	13:50	33	Britt (Hill)
	1	1:18	63	Britt (Hill)*
	2	8:51	21	Britt (Hill)
vs. Mia. (11/23)	1	12:41	20	Landry (Tannehill)
	4	3:08	21	Hartline (Tannehill)
at K.C. (11/30)	2	3:08	20	Fasano (Smith)*
vs. Buf. (12/7)	3	5:33	35	Watkins (Orton)
,	4	11:56	21	Watkins (Orton)
	4	1:55	23	Chandler (Orton)
at S.D. (12/14)	3	6:39	20	Royal (Rivers)
at Cin. (12/22)	3	12:43	22	Bernard (Dalton)*
	3	1:29	20	Gresham (Dalton)
vs. Oak. (12/28)	3	12:11	46	Murray (Carr)
vs. Ind. (1/11)	1	3:42	20	Hilton (Luck)
(1/11)	1	1:22	23	Hilton (Luck)
	2	8:57	22	Moncrief (Luck)
	3	10:05	32	Fleener (Luck)
SEASON TOT	ALS			, ,
	No.	Yds.	Avg.	TDs
TOTALS	39	1096	28.1	7
POST SEASO	N TOTAL	_S		
	No.	Yds.	Avg.	TDs
TOTALS	4	97	24.3	0

^{*}Play resulted in a touchdown

DENVER BRONCOS 2014 TAKEAWAY CHART											
					NCOS		I	OPPONENTS			
GAME	W/L	+/-	INT	FUM	Total	Pts.	INT	FUM	Total	Pts.	
vs. Ind. (9/7)	W	+2	2	0	2	7	0	0	0	0	
vs. K.C. (9/14)	W	EVEN	0	0	0	0	0	0	0	0	
at Sea. (9/21)	L	-1	1	0	1	7	1	1	2	6	
vs. Ari. (10/5)	W	-2	0	0	0	0	2	0	2	7	
at NYJ (10/12)	W	+2	1	1	2	7	0	0	0	0	
vs. S.F. (10/19)	W	+1	1	0	1	7	0	0	0	0	
vs. S.D. (10/23)	W	+2	2	0	2	7	0	0	0	0	
at N.E. (11/2)	L	-1	1	0	1	7	2	0	2	14	
at Oak. (11/9)	W	+1	2	1	3	21	2	0	2	10	
at Stl. (11/16)	L	-2	0	0	0	0	2	0	2	6	
vs. Mia. (11/23)	W	EVEN	1	0	1	7	0	1	1	7	
at K.C. (11/30)	W	+2	1	2	3	6	0	1	1	3	
vs. Buf. (12/7)	W	EVEN	2	1	3	3	2	1	3	0	
at S.D. (12/14)	W	+2	2	0	2	3	0	0	0	0	
at Cin. (12/22)	L	-2	1	1	2	14	4	0	4	14	
vs. Oak. (12/28)	W	+1	1	1	2	7	0	1	1	7	
TOTALS	12-4	+5	18	7	25	103	15	5	20	74	

	DENVER BRONCOS 2014 POSTSEASON TAKEAWAY CHART										
				BRO	NCOS			OPPONENTS			
GAME	W/L	+/-	INT	FUM	Total	Pts.	INT	FUM	Total	Pts.	
vs. Ind. (1/11)	L	+1	2	0	2	6	0	1	1	7	
TOTALS	0-1	+1	2	0	2	6	0	1	1	7	

DENVER BRONCOS 2014 TURNOVER LOG (+5)

					PERVE	I BHONGC	
TA	KEAV	VAYS	(25 TO	Г., 18	INT, 7 FUM	, 103 pts.)	
Game	Qtr.	Time	Takeawa	ay	Player	Field Pos.	Pts.
vs. Ind. (9/7)	1	3:25	Intercep	tion	Moore	DEN 46	7
	4	5:32	Intercep	tion	Moore	DEN 13	0
vs. K.C. (9/14)					None		
at Sea. (9/21)	4	11:12	Intercep	tion	Harris Jr.	SEA 19	7
vs. Ari. (10/5)					None		
at NYJ (10/12)	2	12:57	Fumble		Johnson	NYJ 43	0
	4	0:23	Intercep	tion	Talib	TD	7
vs. S.F. (10/19)	3	12:03	Interception		Talib	SF 40	7
vs. S.D. (10/23)	3	13:42	Intercep	tion	Harris Jr.	SD 36	7
	4	4:59	Intercept	tion	Moore	DEN 4	0
at N.E. (11/2)	3	13:35	Intercep	tion	Roby	DEN 43	7
at Oak. (11/9)	2	3:37	Intercep	tion	Roby	DEN 47	7
•	3	14:22	Fumble		Harris Jr.	OAK 18	7
	3	3:56	Intercep	tion	Ward	OAK 34	7
at Stl. (11/16)			·		None		
vs. Mia. (11/23)	4	3:45	Intercep	tion	Ward	MIA 8	7
at K.C. (11/30)	3	7:23	Interception		Ware	KC 13	3
	3	3:01	Fumble		Bolden	KC 37	3
	4	3:55	Fumble		Roby	DEN 31	0
vs. Buf. (12/7)	1	12:26	Fumble		Moore	BUF 46	0
	3	10:15	Intercep	tion	Marshall	BUF 33	0
	3	5:07	Intercep	tion	Harris Jr.	DEN 40	3
at S.D. (12/14)	4	4:27	Intercep	tion	Talib	SD 34	3
	4	2:04	Intercep	tion	Moore	DEN 14	0
at Cin. (12/22)	1	10:43	Intercep	tion	Talib	TD	7
	3	5:07	Fumble		Miller	DEN 9	7
vs. Oak. (12/28)	4	4:59	Fumble		T. Carter	TD	7
(, , ,	4	0:39	Intercep	tion	Bush	DEN 41	0
BRONCOS T	AVE.	A 147 A V	LEADE	De			
Plaver		FUM	Totals	Pts.			
Moore	1N 1 4	FUIVI 1	1 otais 5	71 5.			
Harris Jr.	3	1	5 4	7 24			
	3 4	0	4	24			
Talib	2	1	3	14			
Roby	2	0	2	14			
Ward Bolden	0	1	1	14 3			
	1	0	1	3 0			
Bush		-					
Johnson Maraball	0 1	1 0	1 1	0			
Marshall Millor	-	1	-	0 7			
Miller	0	1	1	7 7			
T. Carter	0 1	0	1 1	3			
Ware	18	0 7	-				
TOTALS	10	1	25	103			

Game	Qtr.	Time	Giveaway	Player	Field Pos.	Pts.
vs. Ind. (9/7)				None		
vs. K.C. (9/14)				None		
at Sea. (9/21)	1	13:33	Fumble	Ball	DEN 23	3
	4	2:25	Interception	Manning	DEN 35	3
vs. Ari. (10/5)	2	13:32	Interception	Manning	ARI 45	0
	2	0:00	Interception	Manning	DEN 5	7
at NYJ (10/12)				None		
vs. S.F. (10/19)				None		
vs. S.D. (10/23)				None		
at N.E. (11/2)	2	13:42	Interception	Manning	DEN 34	7
	3	7:46	Interception	Manning	DEN 10	7
at Oak. (11/9)	1	14:30	Interception	Manning	DEN 49	3
	2	12:49	Interception	Manning	DEN 12	7
at Stl. (11/16)	4	15:00	Interception	Manning	STL 47	3
	4	5:30	Interception	Manning	DEN 41	3
vs. Mia. (11/23)	3	3:35	Fumble	Burse	DEN 12	7
at K.C. (11/30)	3	14:10	Fumble	Manning	DEN 23	3
vs. Buf. (12/7)	2	11:44	Interception	Manning	BUF 40	0
,	2	0:39	Fumble	Tamme	BUF 10	0
	3	9:05	Interception	Manning	BUF 26	0
at S.D. (12/14)			'	None		
at Cin. (12/22)	2	9:57	Interception	Manning	DEN 22	7
	4	13:20	Interception	Manning	DEN 23	0
	4	2:50	Interception	Manning	TD	7
	4	1:14	Interception	Manning	CIN 5	0
vs. Oak. (12/28)	1	3:51	Fumble	Manning	TD	7

BRONCOS GIVEAWAY LEADERS

Player	INT	FUM	Totals	Pts
Manning	15	2	17	64
Ball	0	1	1	3
Burse	0	1	1	7
Tamme	0	1	1	0
TOTALS	15	5	20	74

DENVER BRONCOS 2014 POSTSEASON TURNOVER LOG (+1)

	TAKE	AWA	/S (2 TC)T., 2	INT, O FUM	, 6 pts.)	
Game	Qtr.	Time	Takeawa	ay	Player	Field Pos.	Pts.
vs. Ind. (1/11)	2	1:37	Intercept	tion	Roby	DEN 49	3
, ,	3	5:23	Intercep	tion	Moore	DEN 24	3
BRONCOS	TAKE	WAY	LEADE	RS			
Player	INT	FUM	Totals	Pts.			
Moore	1	0	1	3			
Roby	1	0	1	3			
TOTALS	2	0	2	6			

Game	Qtr.	Time	Giveawa	ıy Player	Field Pos.	Pts.
vs. Ind. (1/11)	2	11:12	Fumble	Manning	DEN 41	7
BRONCOS (Player	GIVE <i>A</i>		LEADE Totals	RS Pts.		

March Marc		2014 IND	IVIDU	AL GAME-BY	-GAME	STATISTICS -	— BR	ONCOS LEAD	ERS		
March Marc		SCORING		RUSHES		RUSH YDS		RECEPTION	NS	REC. YD	S
No. Maries Depth (1974) Diver Pigeres 6 Bull 12 Bull 60 Suctions 8 Suctions 10	Game								,		
No. Maries De 1994	vs. Indianapolis (9/7)	J. Thomas	18	Ball	23	Ball	67	J. Thomas	7	J. Thomas	104
	. , ,										
Na. Accord (1905) Na. Accord (1905) Na. Accord (1905) Na. San Frenezica (1917) Na. Marian (1917)	- , ,	1									
MITHAFF 1972 1.0	, ,										
s. S. Ga Fraccocc (1019) st. S. Ga Migray (102) st. Sam Divogy (102) st.	1										
as. San Page (1922) as. San Framerico (1922) billiman as. San Braine (1923) billiman as. Sanders as. S	, ,										
Memor England (11/2) Milmam 12 Milmam 13 Anderson 18 Canderson 10 Cande	, ,										
## Chablend (119) ## Chablend (129) ## Chablend	- ' '								-		
## St. Louis (11/16) Sanders 6 Anderson 9 Anderson 22 Anderson 127 Anderson 127 Anderson 128 Ande	- , ,										
No. Montrol (1/20) D. Thomas 18 Anderson 27 Anderson 167 States, D. Thomas 13 States 17 States 18 States 17 Anderson 18 States 18	at Oakland (11/9)	J. Thomas, Sanders		Anderson		Anderson				D. Thomas	
Marchange (ty (1.40) Santh 17	at St. Louis (11/16)	Sanders	6	Anderson	9	Anderson	29	Anderson	8	D. Thomas	103
Standard (127)	vs. Miami (11/23)	D. Thomas	18	Anderson	27	Anderson	167	Sanders, D. Thomas	13	Sanders	125
18 San Depsy (12714) 18 San Depsy (12714) 18 San Depsy (12714) 18 San Depsy (12714) 18 Sandurs 1 12 18 Anderson 1 18 19 Anderson 1 18 19 Anderson 1 18 10 Ande	at Kansas City (11/30)	Barth	17	Anderson	32	Anderson	168	Sanders, D. Thomas	6	Sanders	73
Anderson 12 Anderson 13 Anderson 15 Anderson 1	vs. Buffalo (12/7)	Anderson	18	Anderson	21	Thompson	63	Welker	6	Welker	82
Marchage Anderson 18	at San Diego (12/14)	Barth	16	Anderson	29	Anderson	85	D. Thomas	6	D. Thomas	123
MERABE	at Cincinnati (12/22)	Sanders	12	Anderson	18	Anderson	83	Anderson	8	D. Thomas	115
POSTSEASON Sunidanapolis (1/11) Burth 7.0 Anderson 18.0 Anderson 18.0 Burth 7.0 SACKS	vs. Oakland (12/28)	Anderson	18	Anderson	13	Anderson	87	D. Thomas	8	D. Thomas	115
POSTSEASON Sunidanapolis (1/11) Burth 7.0 Anderson 18.0 Anderson 18.0 Burth 7.0 SACKS	AVERAGE		13.3		18.4		81.4		8.6		124.8
TACKLES SACKS SACKS SACKS STACKS STA	POSTSEASON										
TACKLES SACKS SACKS SACKS STACKS STA	vs. Indianapolis (1/11)	Barth	7.0	Anderson	18.0	Anderson	80.0	Sanders	7.0	D. Thomas	59.0
TACKLES	. , ,										
Marshall 9		TACKLES		CACKE		INTO		DACCEC DE		ST TACK	
Marshall 9	Game	TACKLES		SAUNS		INTO		PAGGEG DI	г.	ST. TAUKL	EO
Name		Marchall	a	Ware	1.5	Moore	2	Roby Talih	3	Carter	2
Internation 1	. , ,										
Var. Arizona (10/5)		I -						-		-	
Marshall Narshall 10 Marshall 13 None N/A Roby, Ward 1 Roby 2 Bolden 1 Marshall 13 None N/A Roby, Ward 1 Roby 2 Bolden 1 Marshall 13 None N/A Roby, Ward 1 Roby 2 Bolden 1 Marshall 15 Three Players 1 Roby 2 Three Players 1 Roby 2 Marshall Marshall 15 Three Players 1 Marshall Marshall 15 Three Players 1 Marshall Mars	, ,	•		-						*	
Name	, ,										
None N/A Non	at N.Y.J (10/12)	Nelson		Miller	2.0	Talib	1	Roby, Talib		Johnson	2
at New England (11/2)	vs. San Francisco (10/19)	Marshall	8	Ware	3.0	Talib	1	Harris, Jr.	2	Bolden, Webster	1
at Oakland (11/5)	vs. San Diego (10/23)	Marshall	10	Miller	1.0	Harris Jr., Moore	1	Moore, Talib	2	None	N/A
at St. Louis (11/16) More More 6 Knighton 1.0 None N/A Ward 2 Four Players 1 1 More 14 Marshall (11/23) More 6 Knighton 1.0 Ward 1 Ward 2 Four Players 1 1 Bolden, Johnson 2 St. Marshall (12/27) Three Players 9 Three Players 1.0 Harris Jr., Marshall 1 Marshall 3 Nelson 1 At San Diego (12/74) Tailb 7 None N/A None N/A More, Tailb 1 Tailb 3 Johnson 2 St. Galdwall (12/28) Davis 6 Three Players 1.0 Bush 1 Four Players 2 Barrow, Caldwall 2 St. Marshall (12/28) Davis 6 Three Players 1.0 Bush 1 Four Players 2 Barrow, Caldwall 2 St. Marshall (12/28) Davis 6 None N/A More, Roby 1.0 Ward 2.0 Bolden 2.0 None N/A More, Roby 1.0 Ward 2.0 Bolden 2.0 None N/A More, Roby 1.0 Ward 2.0 Bolden 2.0 None N/A More, Roby 1.0 Ward 2.0 Bolden 2.0 None N/A More, Roby 1.0 Ward 2.0 Bolden 2.0 None N/A More, Roby 1.0 Ward 2.0 Bolden 2.0 None N/A More, Roby 1.0 Ward 2.0 Bolden 2.0 None N/A More N/A None N/A More N/A None N/A Caldwall 1 Caldwall 54 Colquitt 3 St. Arizona (10/5) Burse 3 Burse 4 None N/A Caldwall 1 Caldwall 54 Colquitt 8 None N/A None N/A None N/A None N/A Caldwall 2 Caldwall 3 Caldwall 4 None N/A Caldwall 4 Caldwall 4 None N/A Caldwall 4 None N	at New England (11/2)	Moore, Ward	8	Ware	1.0	Roby	1	Roby	2	Bolden	1
None	at Oakland (11/9)	Marshall	13	None	N/A	Roby, Ward	1	Roby	2	Three Players	1
at Kansas City (11/30) Warshall, Ward 6 Miller 1.5 Ware 1 Four Players 1 Bolden, Johnson 2 Three Players 9 Three Players 1.0 Harris Jr., Marshall 1 Marshall 3 Nelson 1 Talib 7 None N/A Talib 1 Talib 3 Johnson 2 at Cincinnat (12/22) Wards 9 None N/A Talib 1 Talib 3 Caldwell 2 ws. Cakland (12/28) Davis 6 Three Players 1.0 Bush 1 Four Players 2 Barrow, Caldwell 2 Wards 9 None N/A Talib 1 Talib 3 Caldwell 2 Wards 9 None N/A Talib 1 Talib 3 Caldwell 2 Wards 9 None N/A Talib 1 Talib 3 Caldwell 2 Wards 9 None N/A Talib 1 Talib 3 Caldwell 2 Wards 9 None N/A Talib 1 Four Players 2 Barrow, Caldwell 2 Wards 9 None N/A Talib 1 Four Players 2 Barrow, Caldwell 2 Wards 2 None N/A None N/A Moore, Roby 1.0 Ward 2.0 Bolden 2.0 WarRAGE 9.0 Ward 2.0 Bolden 2.0 Caldwell 3 Caldwell 3 Caldwell 3 Caldwell 3 Caldwell 3 Caldwell 3 Colquitt 4 Ward 2.0 Bolden 2.0 Ward 2.0 Bolden 3 Bolden 100 Colquitt 4 Ward 2.0 Bolden 3 Bolden 100 Colquitt 1 Ward 2.0 Bolden 3 Bolden 100 Colquitt 5 Ward 2.0 Bolden 1 Bolden 76 Colquitt 3 Ward 2.0 Bolden 1 Bo	at St. Louis (11/16)	Marshall	15	Three Players	1.0	None	N/A	None	N/A	Four Players	1
at Kansas City (11/30) Marshall, Ward 6 Miller 1.5 Ware 1 Four Players 1 Bolden, Johnson 2 Three Players 9 Three Players 1.0 Harris Jr., Marshall 1 Marshall 3 Nelson 1 Talib 7 None N/A Talib 1 Talib 3 Johnson 2 Talib 7 None N/A Talib 1 Talib 3 Johnson 2 Talib 1 Talib 3 Johnson 2 Talib 3 Caldwell 2 Talib 3 Caldwell 2 Talib 3 Caldwell 2 Talib 3 Caldwell 2 Talib 1 Talib 3 Caldwell 2 Talib 3 Caldwell 2 Talib 3 Caldwell 2 Talib 1 Talib 3 Caldwell 2 Talib 3 Caldwell 2 Talib 3 Caldwell 2 Talib 1 Talib 3 Caldwell 2 Talib 4 Talib 3 Caldwell 2 Talib 4 Talib 3 Caldwell 2 Talib 5 Caldwell 2 Talib 5 Caldwell 2 Talib 6 Talib 3 Caldwell 2 Talib 6 Talib 6 Talib 6 Talib 7 Talib 3 Caldwell 2 Talib 7 Talib 8 Talib 7 Talib 8 Talib 7 Talib 8 Talib 7 Talib 7 Talib 8 Talib 7	vs. Miami (11/23)	Moore	6	Knighton	1.0	Ward	1	Ward	2	Four Players	1
As Buffalo (12/7) Three Players 9 Three Players 1.0 Harris Jr., Marshall 1 Marshall 3 Nelson 1	, ,			_	1.5	Ware	1	Four Plavers	1	-	
At San Diego (12/14) At Cincinant (14/22) Average At Cincinant (14/22) Average Ave	- , , ,							-			
## Clincinant (12/22) Wards 9 None N/A Talib 1 Talib 3 Caldwell 2	, ,	Ī -									
Average	- , ,										
None N/A Non	, ,										
Punt Ref. Four Players 6.0 None N/A None N/	, ,	Davis		Inree Players		BUST		Four Players		Barrow, Caldwell	
None N/A Non			9.0		1.4		1.1		2.3		1.5
## AVERAGE FRYDS FRYDS FRYDS FRYDS FUNTS F											
PUNT RET. PR YDS KICKOFF RET. KOR YDS PUNTS	. , ,	Four Players	6.0	None	N/A	Moore, Roby	1.0	Ward	2.0	Bolden	2.0
## Surse 3 Burse 3 Burse 4 None N/A None N/A Colquitt 5	AVERAGE		6.0		0.0		1.0		2.0		2.0
vs. Indianapolis (9/7) Burse 3 Burse 4 None N/A None N/A Colquitt 5 vs. Kansas City (9/14) None N/A None N/A Caldwell 1 Caldwell 54 Colquitt 3 vs. Kansas City (9/14) Burse 2 Burse 15 Sanders 1 Sanders 22 Colquitt 8 vs. Arizona (10/5) Burse 6 Burse 38 None N/A None N/A Colquitt 4 vs. San Francisco (10/19) Burse 3 Burse 22 Burse 1 Burse 7 Colquitt 4 vs. San Diego (10/23) Burse 2 Burse 18 Caldwell 2 Caldwell 3 Colquitt 4 vs. San Diego (10/23) Burse 1 Burse 18 Caldwell 2 Caldwell 4 Colquitt 4 at New England (11/2) Burse 1 Burse<		PUNT RET.		PR YDS		KICKOFF RET		KOR YDS	;	PUNTS	
vs. Kansas City (9/14) None N/A None N/A Caldwell 1 Caldwell 54 Colquitt 3 at Seattle (9/21) Burse 2 Burse 15 Sanders 1 Sanders 22 Colquitt 8 vs. Arizona (10/5) Burse 6 Burse 38 None N/A None N/A Coldwell 2 Coldwell 4 at N.Y.J (10/12) None N/A None N/A Caldwell 2 Caldwell 32 Colquitt 4 vs. San Diego (10/23) Burse 3 Burse 22 Burse 1 Burse 7 Colquitt 4 vs. San Diego (10/23) Burse 1 Burse 9 Caldwell 2 Caldwell 4 Colquitt 4 at New England (11/2) Burse 1 Burse 9 Caldwell 3 Caldwell 4 Colquitt 3 at St. Louis (11/16) Burse	Game										
at Seattle (9/21)	vs. Indianapolis (9/7)	Burse	3	Burse	4	None	N/A	None	N/A	Colquitt	5
ss. Arizona (10/5) ss. Arizona (10/5) ss. San Francisco (10/12) ss. San Francisco (10/19) ss. San Francisco (10/19) ss. San Diego (10/23) ss. San Diego (10/24) ss. San Diego (1	vs. Kansas City (9/14)	None	N/A	None	N/A	Caldwell	1	Caldwell	54	Colquitt	3
at N.Y.J. (10/12) None N/A Non	at Seattle (9/21)	Burse	2	Burse	15	Sanders	1	Sanders	22	Colquitt	8
Surse 3	vs. Arizona (10/5)	Burse	6	Burse	38	None	N/A	None	N/A	Colquitt	4
Surse 3	at N.Y.J (10/12)	None	N/A	None	N/A	Caldwell	2	Caldwell	32	Colquitt	8
Surse 2 Burse 18 Caldwell 2 Caldwell 64 Colquitt 4	vs. San Francisco (10/19)										
at New England (11/2) at New England (11/2) burse 1 Burse 9 Caldwell 3 Caldwell 3 Caldwell 3 Colquitt 5 at St. Louis (11/16) Burse 1 Burse 0 Caldwell 1 Caldwell 2 Caldwell 24 Colquitt 5 at St. Louis (11/16) Burse 1 Burse 0 Caldwell 2 Caldwell 24 Colquitt 5 at St. Louis (11/16) Burse 3 Burse 12 Bolden 3 Bolden 100 Colquitt 1 at Kansas City (11/30) Burse 4 Burse 4 Burse 41 Bolden 3 Bolden 62 Colquitt 4 at Kansas City (11/30) Welker 1 Welker 7 Bolden, Caldwell 1 Caldwell 26 Colquitt 3 at San Diego (12/14) Welker 2 Welker 16 Bolden 2 Bolden 53 Colquitt 3 at Cincinnati (12/22) Welker 3 Welker 14 Bolden 2 Bolden 53 Colquitt 3 at Cincinnati (12/22) Welker 3 Welker 14 Bolden 2 Bolden 53 Colquitt 3 at Cincinnati (12/28) Welker 5 Welker 37 Bolden 1 Bolden 76 Colquitt 3 AVERAGE 2.9 20.4 1.8 50.0 4.3 POSTSEASON vs. Indianapolis (1/11) Welker 1 Welker -1 None N/A None N/A Colquitt 6	vs. San Diego (10/23)									=	
at Oakland (11/9)	, ,									=	
at St. Louis (11/16) Burse 1 Burse 0 Caldwell 2 Caldwell 24 Colquitt 5 vs. Miami (11/23) Burse 3 Burse 12 Bolden 3 Bolden 100 Colquitt 1 at Kansas City (11/30) Burse 4 Burse 41 Bolden 3 Bolden 62 Colquitt 4 vs. Buffalo (12/7) Welker 1 Welker 7 Bolden, Caldwell 1 Caldwell 26 Colquitt 3 at San Diego (12/14) Welker 2 Welker 16 Bolden 2 Bolden 53 Colquitt 3 at Cincinnati (12/22) Welker 3 Welker 14 Bolden 2 Bolden 53 Colquitt 3 at Cincinnati (12/22) Welker 3 Welker 14 Bolden 2 Bolden 102 Colquitt 6 vs. Oakland (12/28) Welker 5 Welker 37 Bolden 1 Bolden 76 Colquitt 3 AVERAGE 2.9 20.4 1.8 50.0 4.3 POSTSEASON vs. Indianapolis (1/11) Welker 1 Welker -1 None N/A None N/A Colquitt 6	- ', '										
vs. Miami (11/23) Burse 3 Burse 12 Bolden 3 Bolden 100 Colquitt 1 at Kansas City (11/30) Burse 4 Burse 41 Bolden 3 Bolden 62 Colquitt 4 vs. Buffalo (12/7) Welker 1 Welker 7 Bolden, Caldwell 1 Caldwell 26 Colquitt 3 at San Diego (12/14) Welker 2 Welker 16 Bolden 2 Bolden 53 Colquitt 3 at Cincinnati (12/22) Welker 3 Welker 14 Bolden 2 Bolden 102 Colquitt 6 vs. Oakland (12/28) Welker 5 Welker 37 Bolden 1 Bolden 76 Colquitt 3 AVERAGE 2.9 20.4 1.8 50.0 4.3 POSTSEASON vs. Indianapolis (1/11) Welker 1 Welker -1 None N/A None N/A Colquitt 6										•	
at Kansas City (11/30) Burse										=	
vs. Buffalo (12/7) Welker 1 Welker 7 Bolden, Caldwell 1 Caldwell 26 Colquitt 3 at San Diego (12/14) Welker 2 Welker 16 Bolden 2 Bolden 53 Colquitt 3 at Cincinnati (12/22) Welker 3 Welker 14 Bolden 2 Bolden 102 Colquitt 6 vs. Oakland (12/28) Welker 5 Welker 37 Bolden 1 Bolden 76 Colquitt 3 AVERAGE 2.9 20.4 1.8 50.0 4.3 POSTSEASON vs. Indianapolis (1/11) Welker 1 Welker -1 None N/A None N/A Colquitt 6	, ,										
at San Diego (12/14) Welker 2 Welker 16 Bolden 2 Bolden 53 Coquitt 3 at Cincinnati (12/22) Welker 3 Welker 14 Bolden 2 Bolden 102 Colquitt 6 vs. Oakland (12/28) Welker 5 Welker 37 Bolden 1 Bolden 76 Colquitt 3 AVERAGE 2.9 20.4 1.8 50.0 4.3 POSTSEASON vs. Indianapolis (1/11) Welker 1 Welker -1 None N/A None N/A Colquitt 6	- , ,									•	
at Cincinnati (12/22) Welker 3 Welker 14 Bolden 2 Bolden 102 Colquitt 6 vs. Oakland (12/28) Welker 5 Welker 37 Bolden 1 Bolden 76 Colquitt 3 AVERAGE 2.9 20.4 1.8 50.0 4.3 POSTSEASON vs. Indianapolis (1/11) Welker 1 Welker -1 None N/A None N/A Colquitt 6	, ,										
vs. Oakland (12/28) Welker 5 Welker 37 Bolden 1 Bolden 76 Colquitt 3 AVERAGE 2.9 20.4 1.8 50.0 4.3 POSTSEASON vs. Indianapolis (1/11) Welker 1 Welker -1 None N/A None N/A Colquitt 6	- , ,									=	
AVERAGE 2.9 20.4 1.8 50.0 4.3 POSTSEASON Vs. Indianapolis (1/11) Welker 1 Welker -1 None N/A None N/A Colquitt 6	at Cincinnati (12/22)					Bolden		Bolden		Colquitt	
POSTSEASON us. Indianapolis (1/11) Welker 1 Welker -1 None N/A None N/A Colquitt 6	vs. Oakland (12/28)	Welker	5	Welker	37	Bolden	1	Bolden	76	Colquitt	3
vs. Indianapolis (1/11) Welker 1 Welker -1 None N/A None N/A Colquitt 6	AVERAGE		2.9		20.4		1.8		50.0		4.3
	POSTSEASON										
AVERAGE 1.0 -1.0 0.0 0.0 6	vs. Indianapolis (1/11)	Welker	1	Welker	-1	None	N/A	None	N/A	Colquitt	6
	AVERAGE		1.0		-1.0		0.0		0.0		6

	2014 IND	VIDU <i>i</i>	AL GAME-BY-0	AME	STATISTICS -	– OPF	ONENT LEAD	ERS		
	SCORING		RUSHES		RUSH YDS		RECEPTION	IS	REC. YD	S
Game										
vs. Indianapolis (9/7)	Three Players	6	Richardson	6	Richardson	20	Wayne	9	Wayne	98
vs. Kansas City (9/14)	Davis	12	Davis	22	Davis	79	Davis	6	Kelce	81
at Seattle (9/21)	Three Players	6	Lynch	26	Lynch	88	Harvin	7	Baldwin	56
vs. Arizona (10/5)	Ellington	12	Ellington	16	Ellington	32	Ellington	4	Ellington	112
, ,	-		-	8	-		_		_	
at N.Y.J (10/12)	Amaro, Decker	6	lvory		Smith	11	Amaro	10	Amaro	68
vs. San Francisco (10/19)	Ellington, Johnson	6	Gore	9	Gore	20	Boldin	7	Johnson	79
vs. San Diego (10/23)	Gates	12	Oliver	13	Oliver	36	Allen	9	Allen	73
at New England (11/2)	Edelman	12	Gray	12	Gray	33	Gronkowski, Edelman	9	Gronkowski	105
at Oakland (11/9)	Butler, Rivera	6	McFadden	7	McFadden	14	Jones	8	Rivera	68
at St. Louis (11/16)	Zuerlein	16	Mason	29	Mason	113	Britt, Cunningham	4	Britt	128
vs. Miami (11/23)	Landry	12	Miller	12	Miller	59	Landry	7	Landry	50
at Kansas City (11/30)	Charles, Fasano	6	Charles	10	Charles	35	Charles	4	Kelce	36
vs. Buffalo (12/7)	Hogan, Orton	6	Jackson	8	Jackson	35	Jackson	10	Watkins	127
at San Diego (12/14)	Gates	6	Oliver	12	Oliver	26	Gates	6	Gates	54
at Cincinnati (12/22)	Nugent	13	Hill	22	Hill	147	Gresham	11	Gresham	62
vs. Oakland (12/28)	Olawale	6	Murray	10	Murray	37	Murray	4	Murray	60
AVERAGE		8.9	,	13.9	,	49.1	,	7.2	,	78.6
POSTSEASON		0.5		10.5		70.1				
vs. Indianapolis (1/11)	Three Players	6.0	Herron	23.0	Herron	63.0	Herron	8.0	Hilton	72.0
AVERAGE		6.0		23.0		63.0		8.0		72.0
	TACKLES		SACKS		INTS		PASSES DE	F.	ST. TACK	LES
Game										
vs. Indianapolis (9/7)	Landry	7	Walden	1.0	None	N/A	Toler	3	Three Players	1
vs. Kansas City (9/14)	Parker	7	Hali	1.0	None	N/A	Cooper	2	Martin	1
at Seattle (9/21)	Maxwell, Wagner	11	Schofield	1.0	Chancellor	1	Burley, Chancellor	2	Two Players	1
vs. Arizona (10/5)	Powers	7	Rucker	1.0	Campbell, Powers	1	Cromartie	3	Six Players	1
, ,									-	
at N.Y.J (10/12)	Landry	13	Douzable, Wilkerson	1.0	None	N/A	Adams, Walls	2	Pryor	1
vs. San Francisco (10/19)	Borland	8	Borland, Lynch	1.0	None	N/A	None	N/A	Three Players	1
vs. San Diego (10/23)	Weddle	11	None	N/A	None	N/A	Wright	2	Four Players	1
at New England (11/2)	Collins	11	Ayers	1.0	Browner, Ninkovich	1	Chung	3	Casillas	3
at Oakland (11/9)	Asante, Woodson	10	None	N/A	Hayden, Tuck	1	Hayden	3	Olawale	2
at St. Louis (11/16)	Ogletree	13	Donald, Laurinaitis	1.0	Johnson, Ogletree	1	McDonald	3	Alexander	2
vs. Miami (11/23)	Jenkins	11	Jenkins	1.0	None	N/A	Grimes	1	Trusnik	3
at Kansas City (11/30)	Houston	8	Houston	1.0	None	N/A	Houston	2	Martin	2
vs. Buffalo (12/7)	Bradham, Brown	6	None	N/A	Gilmore, Graham	1	Gilmore, Graham	1	Three Players	1
at San Diego (12/14)	Addae, Weddle	7	Ingram	1.0	None	N/A	None	N/A	Phillips	2
at Cincinnati (12/22)	Rey	11	Dunlap, Mays	1.0	Kirkpatrick	2	Kirkpatrick	2	Kirkpatrick	2
vs. Oakland (12/28)	Armstrong, Ross	8	Tuck	1.0	None	N/A	Hayden	3	Six Players	1
AVERAGE	Armstrong, noss	9.3	TUCK	1.0	NOTIC	1.1	Hayuen	2.3	SIX Flayers	
		9.0		1.0		1.1		2.3		1.6
POSTSEASON										
vs. Indianapolis (1/11)	Jackson	11.0	Walden	1.0	None	N/A	Davis	5.0	McDonald	1.0
AVERAGE		11.0		1.0		0.0		5.0		1.0
	PUNT RET.		PR YDS		KICKOFF RE	T.	KOR YDS		PUNTS	\$
Game										
vs. Indianapolis (9/7)	Whalen	5	Whalen	24	None	N/A	None	N/A	McAfee	4
vs. Kansas City (9/14)	Hammond	2	Hammond	2	Hammond	1	Hammond	37	Colquitt	2
at Seattle (9/21)	Walters	5	Walters	36	Harvin	1	Harvin	13	Ryan	6
vs. Arizona (10/5)	Ginn	2	Ginn	7	None	N/A	None	N/A	Zastudil	11
at N.Y.J (10/12)	Powell	4	Powell	18	Powell	6	Powell	153	Quigley	7
vs. San Francisco (10/19)		1		4		1		33	Lee	5
` ,	Ellington		Ellington		Ellington		Ellington			
vs. San Diego (10/23)	Allen	1	Ellington	6	None	N/A	None	N/A	Scifres	4
at New England (11/2)	Edelman	1	Edelman	84	Amendola	1	Amendola	22	Allen	5
at Oakland (11/9)	Moore	1	Moore	4	Murray	2	Murray	48	King	9
at St. Louis (11/16)	Austin	2	Austin	13	Cunningham	2	Cunningham	49	Hekker	6
vs. Miami (11/23)	Landry	1	Landry	17	Landry, Williams	1	Landry, Williams	20	Fields	3
at Kansas City (11/30)	Cooper	1	Cooper	0	Thomas	4	Davis, Thomas	89	Colquitt	5
vs. Buffalo (12/7)	None	N/A	None	N/A	Thigpen	1	Thigpen	27	Schmidt	3
at San Diego (12/14)	Allen, Royal	1	Royal	58	Davis	2	Davis, Thomas	47	McBriar	4
at Cincinnati (12/22)	Jones	2	Tate	49	Jones	3	Jones	134	Huber	5
vs. Oakland (12/28)	Woodson	2	Woodson	23	Atkinson	3	Atkinson	66	King	9
AVERAGE		2.1		23.0		2.2		56.8	9	5.5
		£.1		20.0		۲.۲		00.0		J.Ü
POSTSEASON	Outline -		Outhbr	_	Outher Till		Oribba	00	84-84	
vs. Indianapolis (1/11)	Cribbs	3	Cribbs	7	Cribbs, Tipton	1	Cribbs	32	McAfee	4
AVERAGE		3.0		7.0		1.0		32.0		4.0

DEN	IVER BRONG	OS 2014	REGULA	R SEAS	ON MIS	CELLA	NEOUS GAME INFOR	MATION
GAME vs. Indianapolis (9/7)	W/L W, 31-24	KICKOFF 6:30 MDT	LENGTH 3:13	ATTN. 76,939	TEMP. 75°F	TV NBC	BROADCAST CREW Al Michaels Cris Collinsworth	OFFICIALS REF: Corrente (99); UMP: Ferrell (64); HL: Hayward (54); LJ: Lewis (130); SJ: Hochull (83); FJ: Cavaletto (60); BJ: Wilson (119); RO: Howard
vs. Kansas City (9/14)	W, 24-17	2:25 MDT	3:08	76,900	85°F	CBS	Jim Nantz Phil Simms	REF: Steratore (114); UMP: Stritesky (102); HL: Mackie (106); LJ: Arthur (108); SJ: Weatherford (116); FJ: Waggoner (25); BJ: Paganelli (105); RO: Weidner
at Seattle (9/21)	L, 20-26 OT	1:25 PDT	3:33	68,447	70°F	CBS	Jim Nantz Phil Simms	REF: Vinovich (52); UMP: King (121); HL: McKinnely (10); LJ: Baynes (59); SJ: DeBell (58); FJ: Jenkins (117); BJ: Quirk (63); RO: Hamer
vs. Arizona (10/5)	W, 41-20	2:05 MDT	3:16	76,895	71°F	FOX	Joe Buck Troy Aikman	REF: Leavy (127); UMP: Fowler (71); HL: Mackle (106); LJ: Perlman (9); SJ: Novak (1); FJ: Buchanan (86); BJ: Ferguson (61); RO: Nemmers
at NYJ (10/12)	W, 31-17	1:02 EDT	3:16	78,160	61°F	CBS	lan Eagle Dan Fouts	REF: Allen (122); UMP: Bryan (11); HL: Mello (48); LJ: Symonette (100); SJ: Hill (97); FJ: Rosenbaum (67); BJ: Steed (12); RO: Lapetina
vs. San Francisco (10/19)	W, 42-17	6:30 MDT	3:08	77,047	67°F	NBC	Al Michaels Cris Collinsworth	REF: Parry (132); UMP: Pellis (131); HL: Bowers (74); LJ: Mapp (10); SJ: Larrew (73); FJ: Lucivansky (89); BJ: Paganelli (46); RO: McGrath
vs. San Diego (10/23)	W, 35-21	6:26 MDT	3:05	76,907	68°F	CBS	Jim Nantz Phil Simms	REF: McAulay (77); UMP: Neale (92); HL: Bradley (98); LJ: Stephan (68); SJ: Coleman (95); FJ: Prioleau (109); BJ: Steed (12); RO: Frantz
at New England (11/2)	L, 21-43	4:25 EST	3:32	68,756	35°F	CBS	Jim Nantz Phil Simms	REF: Anderson (66); UMP: Rice (44); HL: Stelljes (22); LJ: Boston (18); SJ: Meyer (78); FJ: Hall (103); BJ: Miles (111); RO: Smith
at Oakland (11/9)	W, 41-17	1:05 PST	3:08	54,803	68°F	CBS	Greg Gumbel Trent Green	REF: Cheffers (51); UMP: Wash (96); HL: Payne (79); LJ: Seeman (45); SJ: Meyer (78); FJ: Freeman (88); BJ: Prukop (30); RO: Stewart
at St. Louis (11/16)	L, 7-22	12:00 CST	3:02	59,401	Indoors	CBS	lan Eagle Dan Fouts	REF: Corrente (99); UMP: Ferrell (64); HL: Hayward (54); LJ: Marinucci (107); SJ: Hochull (83); FJ: Cavalette (60); BJ: Wilson (119); RO: Slavin
vs. Miami (11/23)	W, 39-36	2:25 MST	3:10	76,987	39°F	CBS	Jim Nantz Phil Simms	REF: Triplette (42); UMP: Hannah (40); HL: McGrath (5); LJ: Bergman (32); SJ: Cheek (41); FJ: Kemp (55); BJ: Freeman (133); RO: Wimmer
at Kansas City (11/30)	W, 29-16	7:32 CST	3:05	76,894	27°F	NBC	Al Michaels Cris Collinsworth	REF: Coleman (65); UMP: Schuster (129); HL: Bergman (32); LJ: Spanier (90); SJ: Banks (72); FJ:Gautreaux (80); BJ: Martinez (39); RO: Nazzaro
vs. Buffalo (12/7)	W, 24-17	2:05 MST	3:07	76,913	63°F	CBS	Kevin Harlan Rich Gannon	REF: Torbert (62); UMP: Paganelli (124); HL: Howey (37); LJ: Hussey (35); SJ: Edwards (3); FJ: Anderson (20); BJ: Yette (38); RO: Spyksma
at San Diego (12/14)	W, 22-10	1:05 PST	3:06	68,682	64°F	CBS	Jim Nantz Phil Simms	REF: Wrolstad (4); UMP: Ellison (81); HL: Hittner (28); LJ: Podraza (47); SJ: Lamberth (21); FJ: Rosenbaum (67); BJ: Dyer (27); RO: Hynes
at Cincinnati (12/22)	L, 28-37	8:30 EST	3:20	66,107	47°F	ESPN	Mike Tirico Jon Gruden	REF: Vinovich (52); UMP: King (121); HL: McKinnely (10); LJ: Baynes (59); SJ: DeBell (58); FJ: Jenkins (117); BJ: Quirk (63); RO: Hamer
vs. Oakland (12/28)	W, 47-14	2:25 MST	3:18	76,929	40°F	CBS	Greg Gumbel Trent Green	REF: Blakeman (34); UMP: Fowler (71); HL: Veteri (36); LJ: Marinucci (107); SJ: Patterson (15); FJ: Meslow (118); BJ: Patrick (17); RO: Reels
vs. Indianapolis (1/11)	L, 13-24	2:40 MST	3:08	76,867	40°F	CBS	Jim Nantz Phil Simms	REF: Leavy (127); UMP: Fowler (71); HL: Mello (48); LJ: Mapp (10); SJ: Coleman (95); FJ: Zimmer (33); BJ: Freeman (133); RO: Nemmers

2014 DENVER BRONCO FINAL MISCELLANEOUS STATISTICS (Won 12, Lost 4)

DRIVE ENGINEERING	Drives	Drive	es En	ded By							Points	Pts./	Quarterba	ıck	Direct	ing Offe	nse**	
Quarterback	Started	TD	FG	FGA	PNT	DWN	TRN	SAF	CLK	RPL	Yielded	Drive	Drive Effic	ciency*	Plays	Yards	Avg.	3 & Out
P. MANNING	188	54	25	4	63	7	19	0	15	1	452	2.40	42.0%	48.0%	1010	6366	6.3	41
#B. OSWEILER	10	1	0	0	6	0	0	0	4	0	7	0.70	10.0%	16.7%	28	104	3.7	5
DENVER	198	55	25	4	69	7	19	0	19	(1)	459	2.32	40.4%	46.9%	1038	6470	6.2	46
Opponents	195	38	23	5	88	6	23	1	11	(0)	333	1.71	31.3%	33.8%	1027	4887	4.8	71

Osweiler replaced Manning on the 12th drive of the Oakland game (11/09; punt); thus his "ended by" adds to one more than drive started.

(*—the second number is the percentage the quarterback has put his team in position to score, allowing for missed field goals and subtracting those drives ended by the clock and replaced due to injury. Quarterbacks who leave the game during a drive only get a replacement credit if team goes on to earn at least one first down. Blocked punts for safeties counted as drive ended by punt; **—does not include plays when not at helm or not truly setting a play in motion, i.e., muffed punts/kneel downs/spiked balls: Manning 23-for-[-18], Osweiler 6-for-[-6]; Opponents 5-for-[-4]. (3 & outs includes all drives without first downs, minus FGs and clock.)

KICKOFF ANALYSIS	No.	Орр										OSY-		ASY		
Kicker	Total	Ret.	FC	MF	NA	TB EZ+	In20/25	TD	ОВ	OnS SQB	FK	All	Ret.	All	Ret.	
B. McMANUS	91	27	0	0	0	64 51	10/81	0	0	(0) (0)	(0)	1835	655	021	024	(In Denver: 55 KO / 44 TB / 38 EZ+)
C. BARTH	8	8	0	0	0	0 0	0 / 1	0	0	(0) (0)	(0)	263	263	O33	O33	(In Denver: 0 KO / 0 TB / 0 EZ+)
Opponents	75	31	0	0	0	44 32	6 / 57	0	0	(4) (0)	(1)	1754	874	D23	O28	(In Denver: 35 KO / 22 TB / 18 EZ+)

(KEY: MF—muffed; EZ+—through or over end zone; OSY—Opponent Cumulative Starting Yardlines; ASY—Average Starting Yardline; Ret—averages using returned kicks only. Onsides (OnS), short squibs (SOB) and free kicks (FK) omitted in figuring the above (return counts could be off); out-of-bounds (OB) are not. Yardlines determined from spot of penalties. Returns on onside kicks/squibs are omitted from the above.)

FIRST DOWN TENDENCIES	Rushi	ng		Passin	g		Overall-			Time	s Gaiı	ned				Mis	cellany	
Team	Plays	Yards	Avg.	Plays	Yards	Avg.	Plays	Yards A	Avg.	20+	10+	5+	2-	0	Neg.	TD	QBS	TO
DENVER	252	941	3.7	235	1915	8.1	487	2856	5.86	29	95	205	218	102	43	19	8	8
Opponents	203	708	3.5	255	1423	5.6	458	2131	4.65	17	84	165	232	110	47	23	10	10

YARDS GAINED ANALYSIS

	1st I	Down		2nd I	Down		3rd I	Down		4th Down Season By Quarter						Plus	Territor	у (50-і	n)					
Team	Att	Yards	Avg.	Att '	Yards A	vg.	Att	Yards .	Avg.	Att	Yards	Avg.	Att.	Yards	Avg.	1st	2nd	3rd	4th	ОТ	Att.	Yards	Avg.	Pts
DENVER	487	2856	5.9	354	2000	5.6	213	1526	7.1	13	64	4.9	1067	6446	6.04	1575	1817	1671	1383	-	491	2750	5.6	445
Opponents	458	2131	4.7	335	1521	4.5	222	1113	5.0	17	118	6.9	1032	4883	3 4.73	996	1326	1086	1400	75	406	1966	4.8	312
Drives In Oppo	nent 1	Territor	y (minu	ıs driv	es with	50+ s	cores	or no p	olays):	Denv	er 10	9/196	(55.6%	5, 25.2	vpd); Op	ponent	s 84/19	3 (43.5	%, 23.4	ypd).				

THIRD DOWN EFFICIENCY ANALYSIS 20+ 3rd Down &: 1 Rush Pass Half/OT DENVER..... 21-30 18-22 6-17 7-12 9-19 10-17 7-13 3-12 1-12 9-23 2-18 0-11 1- 7 | 22-45 72-168 35-101 **94-213 44.1** 14-25 8-14 15-24 7-16 6-22 5-16 2-10 5-15 2-10 7-20 6-28 3-16 1- 6 | 10-30 | 71-192 | 45-117 | **81-222** 36.5 OVERTIME: Denver 0-0, Opponents 2-2. AVERAGE YARDS TO GO: Denver 6.8 (213/1439); Opponents 7.3 (222/1624).

DENVER DEFENSE: 15 QB sacks (100 yards), 1 safety, 6 INT (1 TD), 1 fumble recovery. OPPONENT DEFENSE: 5 QB sacks (39 yards), 3 INT (1 TD), 2 fumble recoveries.

SECOND DOWN EFFICIENCY: Denver 119-354 (33.6; 1-4 yds: 40-72); Opponent 94-335 (28.1; 1-4 yds: 26-60)

TURNOVER ANALYSIS

BY QTR (20): 3 / 7 / 4 / 6 (0 OT) DENVER's 20 turnovers led to 74 Opponent points: 8 TD, 6 FG; 20.9% of Opponents' total points (354). OPPONENTS' 25 turnovers led to 103 Denver points: 13 TD, 2 FG; 21.4% of Denver's total points (482). BY QTR (25): 3/2/9/11 (0 OT)

AVERAGE STARTING FIELD POSITION

Denver	Opponent
198	195
5726	5515
D29	O28
25	22
16/12,4	20/11,9
0/4/0	0/1/1
1/0/4	0/0/0
95 (42/53)	110 (40/70)
147 (18/7)	157 (19/8)
2 (14)	6 (34)
	198 5726 D29 25 16/12,4 0/4/0 1/0/4 95 (42/53) 147 (18/7)

SCORING PERCENTAGE INSIDE-THE-20 (RED ZONE)

	Denver	Opponent
Times Penetrated Opponent 20	60	52
Total Scores	57	43
Touchdowns (Rush/Pass)	39 (13/26)	30 (8/22)
Field Goals-Attempts	18-19	13-16
Turnovers/Downs/Punts/Clock	1/1/0/0	3/3/0/0
Scores From The 20 & Outside/TD,FG	22/16,6	18/8,10
Total Red Zone Plays-Yards	168-613/3.6	134-380/2.8
Third Down Efficiency	18-37/48.6	8-25/32.0
Fourth Down Efficiency	1-2/50.0	1-4/25.0
Overall Scoring Percentage	95.0	82.7
TD Percentage	65.0	57.7
#-Ran Out Clock Not Trying To Score	2	0
(#—not included in total count or any stats abo	ve once choice	is made.)

YARDS LOST DUE TO PENALTIES	Denver	Opponent
Times Penalized After Offensive Gain/Score	27	11
Yards Lost Due To Penalties	384	170
Touchdowns Called Back	3	2
Field Goals Called Back	0	0
First Downs Lost	12	0

FIRST DOWNS EARNED

Player	Rush	Pass	Rec.	_	Total	(3/4)
P. MANNING	0	225	0	_	225	(71)
E. SANDERS	3	0	69	_	72	(24)
D. THOMAS	0	0	70	_	70	(19)
C. ANDERSON	46	0	13	_	59	(16)
J. THOMAS	0	0	30	_	30	(14)
R. HILLMAN	21	0	6	_	27	(4)
W. WELKER	0	0	23	_	23	(9)
J. THOMPSON	17	0	0	_	17	(5)
M. BALL	9	0	2	_	11	(5)
V. GREEN	0	0	5	_	5	(2)
A. CALDWELL	0	0	4	_	4	(0)
J. TAMME	0	0	4	_	4	(0)
B. OSWEILER	0	2	0	_	2	(2)
D. BRUTON	1	0	0	_	1	(1)
C. LATIMER	0	0	1	_	1	(0)
J. STEWART	1	0	0	_	1	(1)
(3/4-first downs earned on the	nird and	d fourth	down n	lavs)		

TRUE QUARTERBACK RUSHING

Player	Att.	Yds	Avg.	K-downs	Abort	Adju	sted		Spiked Ps
P. MANNING	. 24	-24	-1.0	19-(-18)	2-(0)	3	-6	-2.0	2
B. OSWEILER	. 8	0	-0.0	6-(-6)	Ó	2	6	3.0	0

GOAL-TO-GO SITUATIONS

	Summa	ary						GIG	Plays-	
Team	Total*	TD	FG F	GΑ	DWN	TO 0	CLK	Plays	TDs	Pct.
DENVER	36	27	8	0	1	0	0	82	27	32.9
OPPONENTS	. 37	27	4	1	3	2	0	76	27	35.5
(*-does not inclu	ide purp	osely	runn/	ing	out th	e clo	ck: De	enver 1,	Орроп	ent 0.)

TIME SPENT IN THE LEAD	Denver	Tied	Opponent	
16 Games (965:46 total time)	557:18	151:12	257:16	Denver led in 14 games.
Percentage	. 58.9	16.0	25.1	Opponent led in 9 games.

EXPANDED PUNT	ING			No.	Return	Avg.	Long	Pct. Not	Net					Owi	ո 25 &	Inside	Plus Ter	r. /	Adjuste	d 50 &	ι Out
Player	Punts	Yards	Avg.	Ret.	Yards	Return	Return	Returned	d Avg.	In 20/15/10/5	TB	FC	60+ 50+	No.	Yds.	Avg.	NoYds	(In20)	No.	Yds.	Avg.
B COLOUITT	60	30/18	44 17	33	371	11 2	2/t	52.2	37.64	25 / 15 / 6 / 2	1	19	2 17	22	1024	46.5	13-469	(10)	56	2579	16 1

DRIVE ENGINEERING	Drives	Drive	es En	ded By							Points	Pts./	Quarterba	ack	Directi	ing Offe	ense**	
Quarterback	Started	TD	FG	FGA	PNT	DWN	TRN	SAF	CLK	RPL	Yielded	Drive	Drive Effic	ciency*	Plays	Yards	Avg.	3 & Out
P. MANNING	12	1	2	0	6	1	1	0	1	0	13	1.08	25.0%	27.3%	67	288	4.3	4
DENVER	12	1	2	0	6	1	1	0	1	(1)	13	1.08	25.0%	27.3%	67	288	4.3	4
Opponents	11	3	1	1	4	0	2	0	0	(0)	24	2.18	36.4%	45.5%	71	364	5.1	3

(*—the second number is the percentage the quarterback has put his team in position to score, allowing for missed field goals and subtracting those drives ended by the clock and replaced due to injury. Quarterbacks who leave the game during a drive only get a replacement credit if team goes on to earn at least one first down. Blocked punts for safeties counted as drive ended by punt; **—does not include plays when not at helm or not truly setting a play in motion, i.e., muffed punts/kneel downs/spiked balls: Manning 1-for-[0]; Opponents 0-for-[0]. (3 & outs includes all drives without first downs, minus FGs and clock.)

KICKOFF ANALYSIS	No.	Орр											OSY-		ASY		
Kicker	Total	Ret.	FC	MF	NA	TB I	EZ+	In20/25	TD	ОВ	OnS SQB	FK	All	Ret.	All	Ret.	
B. McMANUS	3	2	0	0	0	2	2	0/2	0	0	(0) (1)	(0)	64	24	021	024	(In Denver: 3 KO / 2 TB / 2 EZ+)
Opponents	5	5	0	0	0	5	4	0/5	0	0	(0) (0)	(0)	100	100	D20	O20	(In Denver: 5 KO / 5 TB / 4 EZ+)

(KEY: MF—muffed; EZ+—through or over end zone; OSY—Opponent Cumulative Starting Yardlines; ASY—Average Starting Yardline; Ret—averages using returned kicks only. Onsides (OnS), short squibs (SOB) and free kicks (FK) omitted in figuring the above (return counts could be off); out-of-bounds (OB) are not. Yardlines determined from spot of penalties. Returns on onside kicks/squibs are omitted from the above.)

FIRST DOWN TENDENCIES	Rushi	ng		Passing	J		Overall-			Time	s Gain	ed				Mis	cellany	
<u>Team</u>	Plays	Yards	Avg.	Plays	Yards	Avg.	Plays	Yards A	vg.	20+	10+	5+	2-	0	Neg.	TD	QBS	TO
DENVER	11	55	5.0	17	80	4.7	28	135	4.8	2	5	9	17	5	2	1	0	0
Opponents	15	64	4.3	15	44	2.9	30	108	3.6	1	2	8	13	5	2	0	0	0

YARDS GAINED ANALYSIS

	1st I	Down		2nd [Down		3rd I	Down		4th E	own		Seas	son		By Qua	rter				Plus	Territor	y (50-ir	n)
Team	Att	Yards	Avg.	Att \	ards /	Avg.	Att	Yards	Avg.	Att	Yards	Avg.	Att.	Yards	Avg.	1st	2nd	3rd	4th	ОТ	Att.	Yards	Avg.	Pts
DENVER	28	135	4.8	22	79	3.6	16	60	3.8	2	14	7.0	68	288	3 4.24	72	64	53	99	-	24	111	4.6	14
Opponents	30	108	3.6	28	190	6.8	13	66	5.1	0	0	0.0	71	364	5.13	107	94	101	62	-	40	203	5.1	24
Drives In Oppor	Drives In Opponent Territory (minus drives with 50+ scores or no plays): Denver 6/12 (50.0%, 18.5 ypd); Opponents 7/11 (63.6%, 29.0 ypd).																							

THIRD DOWN FFFICIENCY ANALYSIS

IIIIIID DOIIII	LI I IOILI	10 1 7117	IL I UIU													Second		
Team 3rd Do	wn &: 1	2	3	4	5	6	7	8	9	10	11-14	15-19	20+	Rush	Pass	Half/OT	Total	Pct.
DENVER	1- 1	1 0-0	0-0	1- 2	0-3	1- 1	0- 1	0-2	0-2	0- 1	1- 3	0-0	0-0	1- 1	3-15	3- 9	4-16	25.0
Opponents	2- 2	2 0-2	2 1-1	0- 1	0-0	1- 1	0-0	0-0	0- 1	0- 1	0-3	1- 1	0-0	2- 5	3- 8	3- 7	5-13	38.5

AVERAGE YARDS TO GO: Denver 7.3 (16/117); Opponents 7.0 (13/91).

DENVER DEFENSE: 0 QB sacks (0 yards), 2 interceptions. OPPONENT DEFENSE: 1 QB sack (9 yards), 1 fumble recovery.

SECOND DOWN EFFICIENCY: Denver 5-22 (22.7; 1-4 yds: 3-3); Opponent 14-28 (50.0; 1-4 yds: 2-6)

TURNOVER ANALYSIS

DENVER's **1** turnover led to **7** Opponent points: 1 TD, 0 FG; **20.8%** of Opponents' total points (24).

OPPONENTS' **2** turnovers led to **10** Denver points: 1 TD, 1 FG; **76.9%** of Denver's total points (13).

BY QTR (1): 0 / 1 / 0 / 0 (0 OT)

BY QTR (2): 0 / 1 / 1 / 0 (0 OT)

AVERAGE STARTING FIELD POSITION

	Denver	Opponent
Drives Started	12	11
Cumulative Starting Yardlines	296	340
Average Field Position	D25	O31
Drives Started In Plus Territory	0	1
Scores/TD,FG	0/0,0	1/1,0
FGA/Punts/Downs	0/0/0	0/0/0
Turnovers/Clock/Ran Out Clock	0/0/0	0/0/0
Drives Started Inside Own 20/At Own 20	7 (1/6)	3 (1/2)
Points Scored (TD/FG)	0 (0/0)	0 (0/0)
*Drives Started Inside Opponent 20 (Pts)	0 (0)	0 (0)

SCORING PERCENTAGE INSIDE-THE-20 (RED ZONE)

	Denver	Opponent
Times Penetrated Opponent 20	1	4
Total Scores	1	4
Touchdowns (Rush/Pass)	1 (0/1)	3 (1/2)
Field Goals-Attempts	`0-Ó	`1-Í
Turnovers/Downs/Punts/Clock	0/0/0/0	0/0/0/0
Scores From The 20 & Outside/TD,FG	2/0,2	0/0,0
Total Red Zone Plays-Yards	1-1/1.0	14-42/3.0
Third Down Efficiency	0-0/0.0	2-3/66.7
Fourth Down Efficiency	0-0/0.0	0-0/0.0
Overall Scoring Percentage	100.0	100.0
TD Percentage	100.0	75.0
#-Ran Out Clock Not Trying To Score	0	0
(#—not included in total count or any stats above	once choice is	: made.)

YARDS LOST DUE TO PENALTIES	Denver	Opponent
Times Penalized After Offensive Gain/Score	0	2
Yards Lost Due To Penalties	0	10
Touchdowns Called Back	0	1
Field Goals Called Back	0	0
First Downs Lost	0	1

FIRST DOWNS EARNED

Player	Rush	Pass	Rec.	_	Total	(3/4)
P. MANNING	0	10	0	_	10	(3)
C. ANDERSON	5	0	1	_	6	(2)
D. THOMAS	0	0	4	_	4	(1)
E. SANDERS	0	0	2	_	2	(1)
J. THOMAS	0	0	2	_	2	(0)
R. HILLMAN	1	0	0	_	1	(0)
W. WELKER	0	0	1	_	1	(0)
(3/4-first downs earned on the	nird and	d fourth	down p	lays.)		

TRUE QUARTERBACK RUSHING

Player	Att.	Yds	Avg.	K-downs	Abort	Adju	sted	;	Spiked Ps
P. MANNING	. 0	0	0.0	0-(-0)	0-(0)	0	0	0.0	1

GOAL-TO-GO SITUATIONS

	Summa	ary						GTGF	³lays-	
Team	Total*	TD	FG F	GA	DWN	TO 0	CLK	Plays	TDs	Pct.
DENVER	1	1	0	0	0	0	0	1	1	100.0
OPPONENTS	. 2	2	0	0	0	0	0	6	2	33.3
(*-does not inclu	ude purp	osely	/ runr	ing	out th	e clo	ck: De	enver 0, C	Oppor	nent 0.)

TIME SPENT IN THE LEAD	Denver	Tied	Opponent	
1 Game (60:00 total time)	10:46	11:51	37:23	Denver led in 1 game.
Percentage	17.9	19.8	62.3	Opponent led in 1 game.

EXPANDED PUNT	TING			No.	Return	Avg.	Long	Pct. Not	t Net					Own	25 &	Inside	Plus Teri	r	Adjuste	d 50 8	، Out
Player	Punts	Yards	Avg.	Ret.	Yards	Return	Return	Returne	ed Avg.	In 20/15/10/5	TB	FC 60+	· 50+	No.	Yds.	Avg.	NoYds	(In20)	No.	Yds.	Avg.
B COLOUITT	6	244	40.67	3	7	2.3	9	5.0	39 17	1/1/1/1	0	0 0	0	4	178	44.5	1-36	(1)	5	208	416



C.J. ANDERSON

22

running back

5-8 • 224 • 2ND YR. • CALIFORNIA

BORN: Feb. 10, 1991, in Vallejo, Calif.

HIGH SCHOOL: Bethel High School, Vallejo, Calif.

Acquired: College Free Agent, 2013

NFL Year: 2nd • Year with Broncos: 2nd

NFL Games Played/Started: 20/7 • Postseason GP/GS: 2/1

ANDERSON AT A GLANCE:

- A second-year player who played in 20 regular-season games (7 starts) and two postseason contests (1 start) for the Broncos after making 53-man roster as a college free agent in 2013.
- Emerged as a starter in 2014 and totaled 179 carries for 849 yards (4.7 avg.) with eight rushing touchdowns and two 100-plus yard rushing games.
- Finished the 2014 season with 10 total touchdowns (8 rush, 2 rec.), marking the most by an undrafted Broncos running back in a single season.
- Led the NFL with seven rushing touchdowns in December 2014 to tie for the third-most rushing scores by an undrafted player in a single month in NFL history.
- Posted the top two rushing performances by an undrafted player in team history in back-to-back weeks in 2014 (167 and 168 yds., Weeks 11 and 12).
- Totaled two games with three rushing touchdowns in 2014, becoming only the second player in team annals (Terrell Davis, 3-1998) with multiple games in a season posting at least three rushing scores.
- Finished his rookie season with seven carries for 38 yards (5.4 avg.) while contributing in 22 offensive plays and 36 special-teams snaps for Denver.
- Totaled 69 rushing yards on 15 carries (4.6 avg.) in the Broncos' preseason opener at San Francisco (8/8/13) before injuring his knee the following week during training camp and missing the next 10 games.
- Saw action in all 25 games (2 starts) in two seasons at the University of California-Berkley and rushed for 1,135 yards and 12 touchdowns on 198 carries (5.7 avg.) after transferring from Laney College.
- Entered the NFL with Denver as a college free agent on May 1, 2013.

CAREER TRANSACTIONS: Signed by Denver as a college free agent 5/1/13.



2014: Anderson played in 15 regular-season games (7 starts) totaling 849 yards on 179 carries (4.7 avg.) with eight touchdowns and 324 yards receiving on 34 receptions (9.5 avg.) with two receiving touchdowns... Finished the regular season with 10 total touchdowns (8 rush, 2 rec.), the most by an undrafted Broncos running back in a single season... Posted the top two rushing performances by an undrafted player in team history in back-toback weeks (167 and 168 yards, Weeks 11 and 12)... Rushed for 90 yards on 13 carries (6.9 avg.) in addition to catching four passes for 73 yards at Oak. (11/9)... Became just the fifth running back in team history to post at least 70 yards rushing and 70 yards receiving in a single game... Racked up 123 yards from scrimmage (71 rec., 52 rush) in the first half, which was the most by a Broncos running back through two quarters since 2007... Posted a 51-vard touchdown reception in the second quarter against the Raiders, which was the longest TD catch by a Broncos RB since 2005 and the third longest by an NFL running back in 2014... Made his first career start at STL (11/16)... Notched his first career rushing touchdown vs. Mia. (11/23)... Totaled 195 yards from scrimmage (167 rushing/28 receiving) against the Dolphins to represent the second-highest single-game mark (WR Rod Smith, 214 yds. vs. Atl., 10/31/04) in team history.... Rushed for career-highs in carries (32) and yards (168) at K.C. (11/30), setting a new franchise record for most rushing yards by an undrafted player (besting his total from the previous week)... Earned FedEx Ground Player of the Week honors for his performance against the Chiefs... Started only 3-of-5 games in Weeks 9-13 but led all NFL players with 709 total yards (472 rush, 237 rec.), good for third in franchise history for yards from scrimmage in a single month... Became the first Bronco to rush for at least 150 yards in consecutive games since 2004... Tallied a career-high three rushing touchdowns vs. Buffalo (12/7) to tie for third most in a game in club history... Named AFC Offensive Player of the Week for his three-touchdown performance against the Raiders (12/28)... Led the NFL with seven rushing touchdowns in December to tie for the third-most rushing scores by an undrafted player in a single month in NFL history.

2013: Anderson, who entered the NFL with Denver as a college free agent on May 1, appeared in five regular-season games, finishing his rookie season with 38 yards rushing on seven carries (5.4 avg.)... Missed the

final three preseason games and the first seven contests of the regular season with a knee injury sustained during training camp... Made his NFL debut and posted 22 yards on four attempts (5.5 avg.) vs. Was. (10/27)... Rushed twice for nine yards (4.5 avg.) and caught his first career pass for 14 yards in Super Bowl XLVIII vs. Sea. (2/2).

COLLEGE: Anderson appeared in all 25 games (2 starts) in two seasons at the University of California-Berkley after transferring from Laney College... Rushed for 1,135 yards and 12 touchdowns on 198 carries (5.7 avg.) for the Golden Bears and added 22 receptions for 350 yards and two scores... Totaled 126 rushes for 790 yards (6.3 avg.) and four touchdowns as a senior while topping the 100-yard mark on three occasions... Earned first-team All-America honors and led the NorCal Conference in rushing during his final season at Laney College in 2010, racking up 1,644 yards and 13 touchdowns on 206 attempts (8.0 avg.).

PERSONAL: Anderson attended Bethel High School in Vallejo, Calif., where he rushed for nearly 4,000 yards during his prep career and led his team to four consecutive playoff appearances... Majored in interdisciplinary studies at Cal... Cortrelle Javon Anderson was born on Feb. 10, 1991.

ANDERSON'S REGULAR SEASON RECORD

				RU	ISHING	i			RECE	IVING				SCOR	ING			
Year Club	G	S	No.	Yds.	Avg.	LG	TD	No.	Yds.	Avg.	LG	TD	TD	TDr	TDp	TDrt	2pt l	Pts.
2013 Denver	5	0	7	38	5.4	11	0	0	0	0.0	_	0	0	0	Ö	0	0	0
2014 Denver	15	7	179	849	4.7	27	8	34	324	9.5	51t	2	10	8	2	0	0	60
CARFER TOTALS	20	7	186	887	48	27	8	34	324	9.5	51t	2	10	8	2	U	n	60

ADDITIONAL STATISTICS: Miscellaneous tackles — 2014 (1), TOTAL (1).

ander son's POSTSEASON RECORD

					RU	SHING	ì			RECE	IVING				SCOR	ING			
Year Club)	G	S	No.	Yds.	Avg.	LG	TD	No.	Yds.	Avg.	LG	TD	TD	TDr	TDp	TDrt	2pt F	Pts.
2013 Den	ver	1	0	2	9	4.5	6	0	1	14	14.0	14	0	0	0	Ö	0	.0	0
2014 Den	ver	1	1	18	80	4.4	22	0	6	29	4.8	15	0	0	0	0	0	0	0
CAREER TO	TALS	2	1	20	89	4.5	22	0	7	43	6.1	15	0	0	0	0	0	0	0

ander son's Single-Game Highs


(Postseason in parentheses)

Rushes — 32, at Kansas City, 11/30/14 (18 vs. Indianapolis, 1/11/15). Rushing yards — 168 at Kansas City, 11/30/14 (80 vs. Indianapolis, 1/11/15). Longest rush — 27 at Cincinnati, 12/22/14 (22 vs. Indianapolis, 1/11/15). Rushing touchdowns — 3, twice, last vs. Oakland, 12/28/14 (none). Receptions — 8, twice, last at Cincinnati, 12/22/14 (6 vs. Indianapolis, 1/11/15). Receiving yards — 86 at St. Louis, 11/16/14 (29 vs. Indianapolis, 1/11/15). Longest reception — 51t at Oakland, 11/9/14 (15 vs. Indianapolis, 1/11/15). Receiving touchdowns — 1, twice, last at Kansas City, 11/30/14 (none).

C.J. ANDERSON's career Game-by-Game

(Victories asterisked)

2014 de	enver (12-4)			RU	ISHIN	IG			REC	EIVI	NG		SCOR	NG
Date	Opponent	P/S	No.	Yds.	Avg.	LG	TD	No.	Yds.	Avg.	LG	TD	2pt.	Pts.
Sep 7	vs. Indianapolis*	Р	4	27	6.8	13	0	0	0	0.0	_	0	0	0
Sep 14	vs. Kansas City*	Р	5	31	6.2	13	0	0	0	0.0	_	0	0	0
Sep 21	at Seattle	Р	2	-3	-1.5	-1	0	1	1	1.0	1	0	0	0
Oct 5	vs. Arizona*					IN.	IACTIVI	=						
Oct 12	at N.Y. Jets*	Р	0	0	0.0	_	0	0	0	0.0	_	0	0	0
Oct 19	vs. San Francisco*	Р	2	9	4.5	5	0	0	0	0.0	_	0	0	0
Oct 23	vs. San Diego*	Р	1	0	0.0	0	0	0	0	0.0	_	0	0	0
Nov 2	at New England	Р	3	18	6.0	8	0	3	33	11.0	24	0	0	0
Nov 9	at Oakland*	Р	13	90	6.9	17	0	4	73	18.3	51t	1	0	6
Nov 16	at St. Louis	S	9	29	3.2	9	0	8	86	10.8	21	0	0	0
Nov 23	vs. Miami*	S	27	167	6.2	26	1	4	28	7.0	9	0	0	6
Nov 30	at Kansas City*	S	32	168	5.3	20	0	2	17	8.5	15t	1	0	6
Dec 7	vs. Buffalo*	S	21	58	2.8	10	3	0	0	0.0	_	0	0	18
Dec 14	at San Diego*	S	29	85	2.9	9	0	2	11	5.5	8	0	0	0
Dec 22	at Cincinnati	S	18	83	4.6	27	1	8	55	6.9	20	0	0	6
Dec 28	vs. Oakland*	S	13	87	6.7	25t	3	2	20	10.0	15	0	0	18
Regular	Season Totals	15/7	179	849	4.7	27	8	34	324	9.5	51t	2	0	60
Jan 11	vs. Indianapolis+	S	18	80	4.4	22	0	6	29	4.8	15	0	0	0
	on Totals risional Playoff Game	1/1	18	80	4.4	22	0	6	29	4.8	15	0	0	0



MARVIN AUSTIN JR.

Defensive Tackle

6-2 • 312 • 4TH YR. • NORTH CAROLINA BORN: Jan. 1, 1989, in Washington D.C.

HIGH SCHOOL: Ballou High School, Washington D.C.

Acquired: Free Agent, 2014

NFL Year: 4th • Year with Broncos: 1st

NFL GAMES PLAYED/STARTED: 26/0 • POSTSEASON GP/GS: 1/0



- A fourth-year defensive tackle who appeared in 26 games during his first four NFL seasons with the N.Y. Giants (2011-12), Miami (2013), Dallas (2013) and Denver (2014).
- Saw action in a career-best 15 games for the Broncos in 2014 and totaled 12 tackles (8 solo) while playing on defense and special teams.
- Spent his rookie season with the Giants on injured reserve after tearing his left pectoral in a preseason game vs. Chicago (8/22/11).
- Started 25-of-38 career games at the University of North Carolina, where he earned second-team All-Atlantic Coast Conference recognition following his junior campaign.
- Joined the Broncos as a free agent on May 5, 2014.
- Selected by the N.Y. Giants in the second round (52nd overall) of the 2011 NFL Draft.

<u>CAREER TRANSACTIONS:</u> Signed by N.Y. Giants as a draft choice 7/29/11; Placed on injured reserve (pectoral) by N.Y. Giants 8/30/11; Waived by N.Y. Giants 8/31/13; Signed by Miami 9/24/13; Waived by Miami 10/15/13; Signed by Dallas 10/21/13; Waived by Dallas 11/5/13; Signed by Denver 5/5/14.



2014: Austin played a career-high 15 regular-season games, totaling 12 tackles (8 solo) in the regular season and three tackles (2 solo) in the AFC Divisional Playoff Game... Contributed to a defensive line that allowed just 79.8 rushing yards per game in 2014—the lowest single-season figure in team history and second-best mark in the NFL that season... Made his Broncos debut in the season opener vs. Ind. (9/7) on a defensive line that allowed only 54 rushing yards by the Colts... Notched a career-high five solo tackles at STL (11/16).

2013: Austin appeared in three games (0 starts) and totaled two solo tackles for Miami and Dallas after being waived by the Giants at the end of the preseason... Signed by Miami on Sept. 24 and made his debut with the Dolphins at N.O. (9/30), contributing one tackle on defense... Waived by Miami on Oct. 15 and signed by Dallas on Oct. 21... Recorded a tackle in his only appearance for the Cowboys at Det. (10/27)... Inactive vs. Min. (11/3) before being waived by Dallas on Nov. 5.

2012: Austin played eight games (0 starts) for the Giants on defense and special teams and registered five tackles (3 solo)... Made his NFL debut at Car. (9/20).

2011: Spent the 2011 season on injured reserve (pectoral).

2010: Selected by the N.Y. Giants in the second round (52nd overall) of the 2011 NFL Draft, Austin spent his rookie season on injured reserve after tearing his pectoral during the preseason.

COLLEGE: Austin saw action in 38 games (25 starts) at North Carolina and totaled 106 career tackles (59 solo), nine sacks (76 yds.), one interception (23 yds.), one forced fumble and one fumble recovery... Earned second-team All-Atlantic Coast Conference honors following his junior season in 2009 after tallying 42 tackles (22 solo) and four sacks (40 yds.) for the Tar Heels.

PERSONAL: Austin graduated from Ballou High School in Washington D.C., where he was the consensus No. 1 defensive tackle in the nation after recording 85 tackles and 17 sacks as a senior... Began his prep career at Coolidge High School in Washington D.C., totaling 12 sacks as a junior... Marvin Austin was born on Jan. 1, 1989.

		A	UST	IN j	r.′s	s Re	gul a	r Se	aso	n F	Rec	ord			
	Club N.Y. Giants	G	S	UT	A	TT	S-Yds. Njured R	I-Yds. ESERVE	PD	FF	FR	TD-Int.	TD-FR	S	Pts.
2012	N.Y. Giants	8	0	5	3	8	0-0	0-0	0	0	0	0	0	0	0
2013	Mia./Dal.	3	0	2	0	2	0-0	0-0	0	0	0	0	0	0	0
2014	Denver	15	0	8	4	12	0-0	0-0	0	0	0	0	0	0	0
CAREE	R TOTALS	26	0	15	6	21	0-0	0-0	0	0	0	0	0	0	0
			AU	STIN	ı ز ل <u>ا</u>	r.'s	post	Seas	on	Re	CO	rd			
Year	Club	G	S	UT	Α	TT	S-Yds.	I-Yds.	PD	FF	FR	TD-Int.	TD-FR	S	Pts.
2014	Denver	1	0	2	1	3	0-0	0-0	0	0	0	0	0	0	0
CAREE	R TOTALS	- 1	0	2	1	3	0-0	0-0	0	0	0	0	0	0	0



AUSTIN j r.'s singl e-game highs

(Postseason in parentheses)


Tackles — 5 at St. Louis, 11/16/14 (3 vs. Indianapolis, 1/11/15).

MARVIN AUSTIN j r.'s Game-by-Game

(Victories asterisked)

2014 D	enver (12-4)		TA	CKLE	ES						
Date	Opponent	P/S	UT	Α	TT	S-Yds.	I-Yds.	PD	FF	FR	
Sep 7	vs. Indianapolis*	Р	0	0	0	0-0	0-0	0	0	0	
Sep 14	vs. Kansas City*	Р	0	0	0	0-0	0-0	0	0	0	
Sep 21	at Seattle	Р	0	2	2	0-0	0-0	0	0	0	
Oct 5	vs. Arizona*	Р	0	0	0	0-0	0-0	0	0	0	
Oct 12	at N.Y. Jets*	Р	0	0	0	0-0	0-0	0	0	0	
Oct 19	vs. San Francisco*	Р	0	0	0	0-0	0-0	0	0	0	
Oct 23	vs. San Diego*	Р	1	0	1	0-0	0-0	0	0	0	
Nov 2	at New England	Р	1	0	1	0-0	0-0	0	0	0	
Nov 9	at Oakland*	Р	0	0	0	0-0	0-0	0	0	0	
Nov 16	at St. Louis	Р	5	0	5	0-0	0-0	0	0	0	
Nov 23	vs. Miami*			INA	CTIVE						
Nov 30	at Kansas City*	Р	0	0	0	0-0	0-0	0	0	0	
Dec 7	vs. Buffalo*	Р	1	0	1	0-0	0-0	0	0	0	
Dec 14	at San Diego*	Р	0	1	1	0-0	0-0	0	0	0	
Dec 22	at Cincinnati	Р	0	1	1	0-0	0-0	0	0	0	
Dec 28	vs. Oakland*	Р	0	0	0	0-0	0-0	0	0	0	
Regular	Season Totals	15/0	8	4	12	0-0	0-0	0	0	0	
Jan 11	vs. Indianapolis+	Р	2	1	3	0-0	0-0	0	0	0	
Postseas	son Totals	1/0	2	1	3	0-0	0-0	0	0	0	

⁺AFC Divisional Playoff Game



SHAQUIL BARRETT

6-1 • 237 • R • COLORADO STATE

BORN: Nov. 17, 1992, in Baltimore, Md.

HIGH SCHOOL: Boys Town (Neb.) High School

Acquired: College Free Agent, 2014

NFL Year: Rookie • Year with Broncos: 1st

NFL GAMES PLAYED/STARTED: 0/0



BARRETT AT A GLANCE:

- A rookie linebacker from Colorado State University, who spent the majority of the 2014 season competing on the Broncos' practice squad.
- Appeared in 38 career games (35 starts) for the Rams and totaled 246 tackles (116 solo), 18 sacks (119 yds.), 32.5 tackles for a loss (149 yds.) and three interceptions (101 yds.).
- Finished his career at Colorado State with seven forced fumbles, four fumble recoveries and three blocked kicks.
- Named Mountain West Conference Defensive Player of the Year as a senior in 2013 after ranking fifth in the nation with 12 sacks (77 yds.) and 20.5 tackles for a loss (98 yds.).
- Entered the NFL with Denver as a college free agent on May 16, 2014.

CAREER TRANSACTIONS: Signed by Denver as a college free agent 5/16/14; Waived by Denver on 8/30/14; Signed by Denver (practice squad) 9/1/14; Signed by Denver (active roster) 10/15/14; Waived by Denver on 10/20/14; Signed by Denver (practice squad) on 10/22/14; Signed by Denver (active roster) on 1/10/15.



2014: Barrett spent 16 weeks of the regular season competing on the club's practice squad before being promoted to the active roster on Jan. 10... Was on the Broncos' 53-man roster for their game vs. S.F. (10/19) but was a gameday inactive.... Was active but did not play in the club's AFC Divisional Playoff Game vs. Ind. (1/11).

COLLEGE: Barrett played three seasons (2011-13) for the Rams after transferring from the University of Nebraska-Omaha, which dropped its football program... Started 35-of-38 games for CSU and totaled 246 tackles (116 solo), 18 sacks (119 yds.), 32.5 tackles for a loss (149 yds.), three interceptions (101 yds.), six passes defensed, seven forced fumbles, four fumble recoveries and three blocked kicks... Named Mountain West Conference Defensive Player of the Year as a senior in 2013 after ranking fifth in the nation with 12 sacks (77 yds.) and 20.5 tackles for a loss (98 yds.)... Earned 2013 New Mexico Bowl Defensive MVP honors after forcing a fumble with under two minutes left in the game to set up the game-tying score... Ranked third on the team with 80 tackles (38 solo) and added one interception, four forced fumbles, two fumble recoveries and three blocked kicks... Received honorable mention all-conference recognition as a junior in 2012 after starting 10-of-12 games and finishing fifth on the Rams with 67 tackles (33 solo) in addition to recording 3.5 sacks (28 yds.), one interception (49 yds.), two forced fumbles and one fumble recovery... Played all 12 games (11 starts) as a sophomore at CSU and collected a team-high 99 tackles (45 solo) to go along with 2.5 sacks (14 yds.), one interception (52 yds.), three passes defensed, one forced fumble and two fumble recoveries... Spent his freshman year at Nebraska-Omaha, where he opened 10-of-11 games played in 2010 and posted 82 tackles (51 solo), 8.5 sacks, three forced fumbles and four blocked kicks.

<u>PERSONAL:</u> Attended Boys Town (Neb.) High School, where he was an all-state defensive lineman... Named Athlete of the Year at Boys Town... Shaquil Akeem Barrett was born on Nov. 17, 1992, in Baltimore, Md.

	barrett's REGULAR SEASON Record														
Year		G	S	UT	Α	TT	S-Yds.	I-Yds.	PD	FF	FR	TD-Int.	TD-FR	S	Pts.
2014	Denver	0	0	0	0	0	0-0	0-0	0	0	0	0	0	0	0
CAREE	R TOTALS	0	0	0	0	0	0-0	0-0	0	0	0	0	0	0	0

shaquil barrett's Game-by-Game

(Victories asterisked)

2014 DENVER (12-4)		TA	CKLE	S						
Date Opponent Games 1-5 Oct 19 vs. San Francisco* Games 7-16	P/S	UT	INA	TT CTICE SC CTIVE CTICE SC	I-Yds	PD	FF	FR		
Regular Season Totals	0/0	0	0	0	0-0	0-0	0	0	0	
Jan 11 vs. Indianapolis+	n 11 vs. Indianapolis+ DID NOT PLAY									
Postseason Totals	0	0	0	0-0	0-0	0	0	0		
+AFC Divisional Playoff Game										



LAMIN BARROW

Linebacker

6-1 • 237 • LOUISIANA STATE

Born: Nov. 29, 1990, in Marrero, La.

HIGH SCHOOL: John Ehret High School, Monroe, La.

AQUIRED: Draft #5 (156th overall), 2014

NFL Year: Rookie • Year with Broncos: 1st

NFL GAMES PLAYED/STARTED: 16/1 • POSTSEASON GP/GS: 1/0

BARROW AT A GLANCE:

- A rookie linebacker who saw action in all 16 games (1 start) his first NFL season, totaling one tackle and eight special-teams tackles.
- Appeared in 51 games (28 starts) during his four-year playing career at Louisiana State University, totaling 230 tackles (87 solo), 1.5 sacks (9 yds.), seven passes defensed, one forced fumble and four fumble recoveries.
- Opened all 26 games for the Tigers during his final two seasons as the school's starting weakside linebacker and tallied a team-high 195 tackles during that stretch.
- Named a second-team All-Southeastern Conference selection following his final collegiate campaign after collecting 91 defensive stops and posting three games with double-digit tackle totals.
- Issued No. 18 prior to his senior season in 2013 as a tribute to him being the consummate LSU Tiger.
- Selected as the District 8-5A Most Valuable Player and earned first-team Class 5A All-State recognition as a senior at John Ehret High School in Monroe, La., after totaling 71 tackles, two interceptions, five forced fumbles and four fumble recoveries.
- Selected by the Broncos in the fifth round (156th overall) of the 2014 NFL Draft.

CAREER TRANSACTIONS: Signed by Denver as a draft choice 6/3/14.



2014: Barrow played in 16 regular-season games (1 start), totaling one tackle and eight special-teams tackles... Made his Broncos debut in the season opener vs. Ind. (9/7)... Recorded two special-teams tackles at Sea. (9/21)... Made his first career start vs. Mia. (11/23).

<u>COLLEGE:</u> Barrow opened all 26 games for the Tigers during his final two seasons as the school's starting weakside linebacker and tallied a team-high 195 tackles during that stretch... Earned second-team All-Southeastern Conference honors after leading LSU with 91 tackles (23 solo) to go along with 1.5 sacks (9 yds.), two passes defensed and one fumble recovery as a senior... Voted as the LSU player to wear the traditional No. 18 jersey representing an individual that leads on and off the field and embodies what it means to be a Tiger... Ranked second on the team as a junior with a career-best 104 tackles (52 solo) in addition to five passes defensed, one forced fumble and two fumble recoveries...

HIGH SCHOOL: Barrow attended John Ehret High School in Monroe, La., where he was named District 8-5A Most Valuable Player and earned first-team Class 5A all-state recognition as a senior after posting 71 tackles, two interceptions, five forced fumbles and four fumble recoveries... Selected to the Louisiana Top 40 by *SuperPrep* and was named to the Blue-Chip list by the *New Orleans Times-Picayune*.

PERSONAL: Barrow majored in general studies at Louisiana State... First name is pronounced la-MEAN... Lamin Samboujang Barrow, who is of Ethiopian descent, was born on Nov. 29, 1990.

BARROW'S REGULAR SEASON Record														
Year Club 2014 Denver CAREER TOTALS	G 16 16	\$ 1 1	UT 0 0	A 1 1	1 1	S-Yds. 0-0 0-0	I-Yds. 0-0 0-0	PD 0 0	FF 0 0	FR 0 0	TD-Int. 0 0	TD-FR 0 0	S 0 0	Pts. 0 0
ADDITIONAL STATISTICS: Special-teams tackles — 2014 (8), TOTAL (8). BARROW'S postsEASON Record														
Year Club 2014 Denver CAREER TOTALS	G 1 1	S 0 0	UT 0 0	A 0 0	TT 0 0	S-Yds. 0-0 0-0	I-Yds. 0-0 0-0	PD 0 0	FF 0 0	FR 0 0	TD-Int. 0 0	TD-FR 0 0	S 0 0	Pts. 0 0

LAMIN BARROW's Game-by-Game

(Victories asterisked)

2014 D	ENVER (12-4)		TA	CKLE	ES						
Date	Opponent	P/S	UT	Α	TT	S-Yds.	I-Yds	PD	FF	FR	
Sep 7	vs. Indianapolis*	P	0	0	0	0-0	0-0	0	0	0	
Sep 14	vs. Kansas City*	Р	0	0	0	0-0	0-0	0	0	0	
Sep 21	at Seattle	Р	0	1	1	0-0	0-0	0	0	0	
Oct 5	vs. Arizona*	Р	0	0	0	0-0	0-0	0	0	0	
Oct 12	at N.Y. Jets*	Р	0	0	0	0-0	0-0	0	0	0	
Oct 19	vs. San Francisco*	Р	0	0	0	0-0	0-0	0	0	0	
Oct 23	vs. San Diego*	Р	0	0	0	0-0	0-0	0	0	0	
Nov 2	at New England	Р	0	0	0	0-0	0-0	0	0	0	
Nov 9	at Oakland*	Р	0	0	0	0-0	0-0	0	0	0	
Nov 16	at St. Louis	Р	0	0	0	0-0	0-0	0	0	0	
Nov 23	vs. Miami*	S	0	0	0	0-0	0-0	0	0	0	
Nov 30	at Kansas City*	Р	0	0	0	0-0	0-0	0	0	0	
Dec 7	vs. Buffalo*	Р	0	0	0	0-0	0-0	0	0	0	
Dec 14	at San Diego*	Р	0	0	0	0-0	0-0	0	0	0	
Dec 22	at Cincinnati	Р	0	0	0	0-0	0-0	0	0	0	
Dec 28	vs. Oakland*	Р	0	0	0	0-0	0-0	0	0	0	
Regular Season Totals		16/1	0	1	1	0-0	0-0	0	0	0	
Jan 11	vs. Indianapolis+	P	0	0	0	0-0	0-0	0	0	0	
Postseas	on Totals	1/0	0	0	0	0-0	0-0	0	0	0	

⁺AFC Divisional Playoff Game



CONNOR BARTH

kicker

5-11 • 200 • NORTH CAROLINA BORN: April 11, 1986, in Arlington, Va.

HIGH SCHOOL: Hoggard High School, Wilmington, N.C.

AQUIRED: Free Agent, 2014

NFL YEAR: 7th • YEAR WITH BRONCOS: 1st

NFL GAMES PLAYED/STARTED: 71/0 • POSTSEASON GP/GS: 1/0

BARTH AT A GLANCE:

- A seventh-year kicker who saw action in 71 games during his first five NFL seasons with Kansas City (2008), Tampa Bay (2009-12) and Denver (2014).
- Connected on his first 11 field goal attempts in 2014 to tie the team record for most consecutive field goals made to begin a Broncos career.
- Owns two of four games in Broncos history with five field goals made without a miss, despite only playing in five games for Denver.
- Named AFC Special Teams Player of the Month for December 2014 after converting 10-of-11 field goals (90.9%) and all 13 extra point attempts.
- Converted 91-of-108 (84.3%) field goal attempts in his four seasons playing in Tampa Bay, making him the most accurate kicker in Buccaneers history.
- Set a Tampa Bay single-season record with a 92.9 field goal percentage (26-28) in 2011.
- Established a Buccaneers franchise record for consecutive field goals made with 25.
- Finished his four-year run in Tampa Bay ranked fifth in team history for field goals (91), PATs (110), and points (383).
- Saw action in 47 career games at the University of North Carolina where he converted a school-record 54-of-71 field goals (76.1%) and 103-of-109 PATs (94.5%) for 265 points.
- Joined the Broncos as a free agent on Nov. 25, 2014.
- Entered the NFL with Kansas City as a college free agent on Aug. 30, 2008.

CAREER TRANSACTIONS: Signed by Kansas City as a college free agent 10/21/08; Waived by Kansas City 7/28/09; Signed by Miami 8/10/09; Waived by Miami 8/29/09; Signed by Tampa Bay 11/03/09; Placed on Injured Reserve/Non-Football Injury List (achilles) 7/24/13; Waived by Tampa Bay 8/29/14; Signed by Denver 11/25/14.



2014: Barth played five regular-season games for Denver, converting 15-of-16 field goal attempts (.938) and 15 PATs after being signed to the active roster on Nov. 25... Made 11 consecutive field goals to begin his Broncos career, tying a team record... Owns two of four games in Broncos history with five field goals made without a miss, despite only playing in five games for Denver... Converted on all five field goal attempts in his Broncos debut at K.C. (11/30) to tie the club record for field goals in a single game... Joined K Jason Elam (vs. Mia., 10/13/02) and K Rich Karlis (vs. Sea. (11/20/83) as the only players in franchise history to make five field goals in a game without a missed attempt... Finished the game against the Chiefs with a team-high and career-high 17 points (5 FGs, 2 PATs), which ranked tied for second in the NFL for Week 13 (Tre Mason, Stl.—18 pts.)... Tied the Broncos' single-game record for the second time in three weeks with five field goals (19, 26, 19, 49, 44) at S.D. (12/14)... Matched his career-high of 17 points vs. Oak. (12/28) with four field goals and five PATs, marking his third game with 3-plus field goals, an NFL best since he joined the team in late November... Named AFC Special Teams Player of the Month for December 2014 after converting 10-of-11 field goals (90.9%) and all 13 extra point attempts.

2013: Barth was placed on Injured Reserve/Non-Football Injury list on July 24 after tearing his Achilles tendon during the offseason.

2012: Barth totaled a career-high 123 points (28-33 FGs, 39-39 PATs) and converted on six field goals of 50-plus yards to set a franchise single-season record... Kicked a career-long 57-yard field goal vs. Was. (9/30)... Converted a career-high six PATs at Oak. (11/4).

2011: Barth set a Bucs franchise record with a 92.9 field goal percentage (26-28) in 2011, shattering Steve Christie's 85.2 percent (23-27) mark in 1990... Finished the season ranked second in the NFL in field goal percentage... Tied for first in the league in field goals of 40-plus yards (15-17, 88.2 percent)... Recorded a season-high 14 points (4 FGs, 2 PATs) in a 26-20 win vs. N.O. (10/16)... Went 4-for-4 on field goal attempts, converting from 50, 47, 46 and 44 yards, in the first half vs. Car. (12/4) to become just the third NFL player in history to record at least four field goals of 40 or more yards in one half.

2010: Barth converted 82.1 percent of his field goal attempts (23-28) to mark the eighth best single-season performance in team history... Totaled 105 points, the sixth-best point total by a kicker in team history... Recorded the second punt of his career at Car. (9/19) for 33 yards... Kicked his second career game-winning field goal at Cin. (10/10), connecting from 31 yards with one second remaining in the game... Made a season-long 53-yard field goal vs. Stl. (10/24) while going 4-of-4 on field goal attempts against the Rams and setting a new careerhigh for field goals made and tying his career high for attempts.

2009: Barth made 14-of-19 field goals (73.7%) and all 12 PATs totaling 54 points... Kicked first career game-winning field goal at N.O. (12/27), connecting from 47 yards in overtime... Became the first kicker in Buccaneers history and just fourth in NFL history to make three field goals of 50 yards or more in one game at Mia. (11/15)... Recorded his first career punt for 46 yards at Atl. (11/29).

2008: Barth, who entered the NFL with Kansas City as a college free agent, finished his rookie season making 10-of-12 field goals (83.3 percent) and 24-of-24 PATs... Saw his first NFL action at NYJ (10/26), connecting on a 30-yarder... Converted nine straight field goals to begin his pro career.

<u>COLLEGE:</u> Barth saw action in 47 games at the University of North Carolina where he converted a school-record 54-of-71 field goals (76.1%) and 103-of-109 PATs for 265 points... Connected on a school-record 19 consecutive field goals... Left North Carolina ranked first in school history with 54 career field goals, second with 71 field goal attempts and third with 265 career points... Earned first-team All-Atlantic Coast Conference honors as a senior, hitting 19-of-22 field goals (86.4%) and producing a team-high 78 points... Made at least one field goals in 10-of-12 games his senior year... Named a second-team Freshman All-American and earned honorable mention All-ACC honors in 2004.

HIGH SCHOOL: Barth attended Hoggard High School in Wilmington, N.C., where he was named first-team high school All-America by *USA Today...* Attended the U.S. Army All-American Bowl Combine and was selected as the event's top kicker... Set the North Carolina state record for field goals in a season and career (38)... Connected on 20-of-21 field goals and 48-of-50 PATs for 108 points as a senior.

PERSONAL: Barth majored in communications at North Carolina... Sponsored the "Barth Vaders" Front Row Fans section to provide a special gameday experience at Raymond James Stadium for local charities... Connor Barth was born on April 11, 1986, in Arlington, Va.

			BAF	RTH's	s Re	gul	ar S	ea	son F	Reco	ord		
					FIEL	D GOALS	S				PA	Ts	
Year	Club	G	1-19	20-29	30-39	40-49	50-59	60+	TOTAL	Pct.	Md./Att.	Pct.	Pts.
2008	Kansas City	10	0/0	6/6	3/4	1/1	0/1	0/0	10/12	.833	24/24	1.000	54
2009	Tampa Bay	9	0/0	2/2	4/6	5/7	3/4	0/0	14/19	.737	12/12	1.000	54
2010	Tampa Bay	16	0/0	6/6	10/10	6/10	1/2	0/0	23/28	.821	36/36	1.000	105
2011	Tampa Bay	16	0/0	5/5	6/6	13/14	2/3	0/0	26/28	.929	23/23	1.000	101
2012	Tampa Bay	15	0/0	7/7	3/4	12/13	6/9	0/0	28/33	.848	39/39	1.000	123
2013	Tampa Bay				11	NJURED	RESERV	Έ					
2014	Denver	5	2/2	4/4	5/5	3/4	1/1	0/0	15/16	.938	15/15	1.000	60
CARE	ER TOTALS	71	2/2	30/30	31/35	40/49	13/20	0/0	116/136	.853	149/149	1.000	497

ADDITIONAL STATISTICS: Kickoffs — 2008 (45 for 2,784 yds., 61.9 avg., 4 TBs), 2009 (35 for 2,301 yds., 65.7 avg., 6 TBs), 2010 (76 for 4,792 yds., 63.1 avg., 1 TBs), 2014 (8 for 456 yds., 57.0 avg., 0 TBs), TOTAL (164 for 10,333 yds., 63.0 avg., 11 TBs). Special-teams tackles — 2008 (3), TOTAL (3). Punts — 2009 (1 for 46 yds.), 2010 (1 for 33 yds.), TOTAL (2 for 79 yds., 39.5 avg.).

	BARTH's postSeason Record													
	FIELD GOALS													
Year Club	G	1-19	20-29	30-39	40-49	50-59	60+	TOTAL	Pct.	Md./Att.	Pct.	Pts.		
2014 Denver	1	0/0	0/0	0/0	2/2	0/0	0/0	2/2	1.000	1/1	1.000	7		
CAREER TOTALS	1	0/0	0/0	0/0	2/2	0/0	0/0	2/2	1.000	1/1	1.000	7		

bar th's Singl e-Game Highs
(Postseason in parentheses)

Field goals made — 5, twice, last at San Diego, 12/14/14 (2 vs. Indianapolis, 1/11/15). **Field goals attempted** — 5, three times, last at San Diego, 12/14/14 (2 vs. Indianapolis, 1/11/15). **Longest field goal made** — 57 vs. Washington, 9/30/12 (45 vs. Indianapolis, 1/11/15). **PATs made** — 6 at Oakland, 11/4/12 (1 vs. Indianapolis, 1/11/15). **Points scored** — 17, twice, last vs. Oakland, 12/28/14 (7 vs. Indianapolis, 1/11/15).

CONNOR BARTH's Game-by-Game

2014 denver (12-4)			f	iel d	goal	ls				pa	ts	
Date Opponent Games 1-11	Р	10-19	20-29	30-39 NOT	40-49 WITH T	50-59 EAM	60+	TOTAL	Pct.	Md./Att.	Pct.	Pts.
Nov 30 at Kansas City* Dec 7 vs. Buffalo* Dec 14 at San Diego* Dec 22 at Cincinnati Dec 28 vs. Oakland*	P P P P	0/0 0/0 2/2 0/0 0/0	2/2 0/0 1/1 0/0 1/1	3/3 0/0 0/0 0/0 0/0 2/2	0/0 0/0 2/2 0/1 1/1	0/0 1/1 0/0 0/0 0/0	0/0 0/0 0/0 0/0 0/0	5/5 1/1 5/5 0/1 4/4	1.000 1.000 1.000 .000 1.000	2/2 3/3 1/1 4/4 5/5	1.000 1.000 1.000 1.000 1.000	17 6 16 4 17
Regular Season Totals Jan 11 vs. Indianapolis+	5/0 P	2/2 0/0	4/4 0/0	5/5 0/0	3/4 2/2	1/1 0/0	0/0 0/0	15/16 2/2	.938 1.000	15/15 1/1	1.000 1.000	60 7
Postseason Totals +AFC Divisional Game	1/0	0/0	0/0	0/0	2/2	0/0	0/0	2/2	1.000	1/1	1.000	7



OMAR BOLDEN

cor ner back

5-10 • 195 • 3rd Yr. • Arizona State Born: Dec. 20, 1988, in Ontario, Calif.

HIGH SCHOOL: Colony High School, Ontario, Calif. **Acquired:** Draft #4a (101st overall), 2012

NFL YEAR: 3rd • YEAR WITH BRONCOS: 3rd

NFL GAMES PLAYED/STARTED: 47/1 • POSTSEASON GP/GS: 5/0

BOLDEN AT A GLANCE:

- A third-year cornerback who appeared 47 regular-season games (1 start) and five postseason games during his first three NFL seasons with the Broncos, ranking second on the club with 24 special-teams tackles during that span.
- Transitioned from cornerback to safety in 2013 and contributed 11 defensive tackles (8 solo) in 16 games played (1 start) for Denver.
- Totaled a team-high 14 kickoff returns for 270 yards (19.3 avg.) and ranked third on the club with nine special-teams stops in 2012.
- Started four years for Arizona State University and totaled 138 career tackles (112 solo), seven interceptions (114 yds.) and 21 pass breakups.
- Voted one of four unanimous first-team All-Pac-10 Conference players following his redshirt junior season in 2010 at cornerback in addition to receiving second-team all-conference recognition as a return specialist.
- Played 29 consecutive games to begin his collegiate career, including 23 starts during that period, before suffering a mid-season injury in 2009 and being granted a medical redshirt by the NCAA.
- Selected by the Broncos in the fourth round (101st overall) of the 2012 NFL Draft.

CAREER TRANSACTIONS: Signed by Denver as a draft choice 5/18/12.



2014: Bolden played in 15 regular-season games, totaling seven solo tackles and a team-high 12 special-teams tackles in addition to 13 kickoff returns for 429 yards (33.0 avg.)... Recorded two special-teams tackles (1 solo) at Sea. (9/21)... Notched a season-high three solo tackles in the team's 42-17 win vs. S.F. (10/19)... Made his first career special-teams fumble recovery in the third quarter at K.C. (11/30), which set up a Broncos scoring drive... Recorded a career-long 77-yard kickoff return at Cin. (12/22), the longest by a Bronco since 9/29/13... Followed up his career-long return in Game 15 with a 76-yard kickoff return to start the second half vs. Oak. (12/28) in the team's regular-season finale... Led the team with two special-teams stops vs. Ind. (1/11) in the AFC Divisional Game.

2013: Bolden appeared in all 16 regular-season games (1 start) for the second consecutive season and made the transition from cornerback to safety... Totaled a career-best 11 tackles (8 solo) and added three special-teams stops... Appeared in all three postseason games for the Broncos... Made his first career start vs. S.D. (12/12).

2012: Selected by the Broncos in the fourth round (101st overall) of the 2012 NFL Draft, Bolden played all 16 regular-season contests as well as Denver's playoff game during his rookie year and ranked third on the club with nine special-teams stops to go along with four defensive tackles and a pass breakup... Returned a team-high 14 kickoffs for 270 yards (19.3 avg.).

COLLEGE: Bolden was a four-year starter at Arizona State University, where he totaled 138 tackles (112 solo), seven interceptions (114 yds.) and 21 pass breakups during his collegiate career... Missed his 2011 senior campaign after suffering a knee injury during spring practices... Selected as one of four unanimous first-team All-Pac 10 Conference performers as a cornerback in 2010 in addition to receiving second-team all-conference accolades as a return specialist... Saw action in 29 straight games to begin his career with the Sun Devils before an injury midway through the 2009 season that led to a medical redshirt.

PERSONAL: Bolden attended Colony High School in Ontario, Calif., where he played running back and cornerback... Named the CIF Central Division Most Valuable Player and the Inland Valley Player of the Year following his senior campaign in which he led Colony to its first CIF title by winning the league rushing crown (2,003 yards and 26 touchdowns)... Totaled 80 tackles and one interception on defense during his final prep season... Graduated from ASU in the spring of 2011 with a degree in interdisciplinary studies (justice studies/sociology)... Created a website (www.omarbolden.com/positive-living) and designs elastic bracelets to promote the benefits of optimistic thinking through "Positive Living"... Omar Bolden was born on Dec. 20, 1988, in Ontario, Calif.

bol den's Regul ar Season **Record** S-Yds. I-Yds. PD G **S** 0 Year Club UT A TT FF FR TD-Int. TD-FR S Pts. 2012 16 0 0 0 Denver 4 4 0-0 0-0 0 0 0 2013 0-0 0 Denver 16 8 3 11 0-0 0 0 0 0 0 0 15 0-0 0-0 Ō 2014 Denver 0 0 0 0 0 0 0 0 **CAREER TOTALS** 19 22 0-0 0-0 0 0 0 47 1 3 1 0 0 0

ADDITIONAL STATISTICS: Special-teams tackles — 2012 (9), 2013 (3), 2014 (12), TOTAL (24). Kickoff returns — 2012 (14 for 270 yds., 19.3 avg., 33 LG), 2013 (2 for 44 yds., 22.0 avg., 25 LG), 2014 (13 for 429 yds., 33.0 avg., 77 LG), TOTAL (29 for 743 yds., 25.6 avg., 77 LG).

	bol den's PostSeason Record														
Year	Club	G	S	UT	Α	TT	S-Yds.	I-Yds.	PD	FF	FR	TD-Int.	TD-FR	S	Pts.
2012	Denver	1	0	0	0	0	0-0	0-0	0	0	0	0	0	0	0
2013	Denver	3	0	0	0	0	0-0	0-0	0	0	0	0	0	0	0
2014	Denver	1	0	0	0	0	0-0	0-0	0	0	0	0	0	0	0
CAREE	CAREER TOTALS 5 0 0 0 0 0-0 0-0 0 0 0 0 0 0 0														
ADDIT	IONAL STATI	STICS.	Speci	al-teams	tackle	es — 20	012 (1), 201	14 (2), TOT	AL (3).						

bol den's singl e-game highs

(Postseason in parentheses)

Tackles — 4 vs. Tennessee, 12/8/13 (none). **Kick returns** — 4 at San Diego, 10/15/12 (none). **Kick return yards** — 102 at Cincinnati, 12/22/14 (none). **Longest kick return** — 77 at Cincinnati, 12/22/14 (none). **Kick return touchdowns** — None (none).

omar bol den's Game-by-Game

2014 d	enver (12-4)		TA	CKLE	ES						
Date	Opponent	P/S	UT	Α	TT	S-Yds.	I-Yds.	PD	FF	FR	
Sep 7	vs. Indianapolis*	Р	0	0	0	0-0	0-0	0	0	0	
Sep 14	vs. Kansas City*	Р	0	0	0	0-0	0-0	0	0	0	
Sep 21	at Seattle	Р	0	0	0	0-0	0-0	0	0	0	
Oct 5	vs. Arizona*	Р	0	0	0	0-0	0-0	0	0	0	
Oct 12	at N.Y. Jets*	Р	0	0	0	0-0	0-0	0	0	0	
Oct 19	vs. San Francisco*	Р	3	0	3	0-0	0-0	0	0	0	
Oct 23	vs. San Diego*			INA	CTIVE						
Nov 2	at New England	Р	0	0	0	0-0	0-0	0	0	0	
Nov 9	at Oakland*	Р	0	0	0	0-0	0-0	0	0	0	
Nov 16	at St. Louis	Р	0	0	0	0-0	0-0	0	0	0	
Nov 23			2	0	2	0-0	0-0	0	0	0	
Nov 30	at Kansas City*	Р	0	0	0	0-0	0-0	0	0	0	
Dec 7	vs. Buffalo*	Р	0	0	0	0-0	0-0	0	0	0	
Dec 14	at San Diego*	Р	0	0	0	0-0	0-0	0	0	0	
Dec 22	at Cincinnati	Р	1	0	1	0-0	0-0	0	0	0	
Dec 28	vs. Oakland*	Р	1	0	1	0-0	0-0	0	0	0	
Regular	Season Totals	15/0	7	0	7	0-0	0-0	0	0	0	
Jan 11	vs. Indianapolis+	Р	0	0	0	0-0	0-0	0	0	0	
Postseas	son Totals	1/0	0	0	0	0-0	0-0	0	0	0	

⁺AFC Divisional Playoff Game



AARON BREWER

I ong snapper

6-5 • 230 • 3RD YR. • SAN DIEGO STATE BORN: July. 25, 1990, in Fullerton, Calif. HIGH SCHOOL: Troy High School, Fullerton, Calif.

Acquired: College Free Agent, 2012

NFL Year: 3rd • Year with Broncos: 3rd

NFL GAMES PLAYED/STARTED: 48/0 • POSTSEASON GP/GS: 5/0



BREWER AT A GLANCE:

- A third-year long snapper who has seen action in every possible game during his professional and collegiate career.
- Earned Denver's long-snapper job during training camp of his rookie campaign in 2012 and made two special-teams stops for the Broncos during the regular season.
- Totaled 15 special-teams tackles for San Diego State University, where he was a four-time All-Mountain West Conference selection during his four seasons with the Aztecs.
- Entered the NFL with Denver as a college free agent on May 3, 2012.

CAREER TRANSACTIONS: Signed by Denver as a college free agent 5/3/12.



2014: Brewer played in all 16 regular-season games for the third consecutive season... Snapped for all five of Connor Barth's field goals at K.C. (11/30) and at S.D. (12/14), both tying the club record for field goals in a single game.

2013: Brewer played all 16 regular-season games for the second year in a row and made a pair of special-teams tackles... Appeared in all three postseason games for Denver... Snapped for Matt Prater's NFL-record 64-yard field goal vs. Ten. (12/8).

2012: Brewer, who entered the NFL with the Broncos as a college free agent on May 3, earned Denver's long-snapper job during training camp and played every game for Denver in 2012... Posted two special-teams stops during the regular season.

<u>COLLEGE:</u> Brewer appeared in all 50 possible games for San Diego State University, where he was a four-time All-Mountain West Conference selection... Posted 15 career special-teams tackles, including six stops (five solo) as a senior in 2011... Was part of an Aztec special-teams unit that converted 160-of-170 PATs and 41-of-66 field-goal attempts... Contributed to a punting team that made 250 punts for 10,599 yds. (42.4 avg.).

PERSONAL: Brewer attended Troy High School in Fullerton, Calif., where he was an all-conference linebacker in addition to his long-snapping duties... Rated as the No. 3 long snapper in the country by chrissailerkicking.com following his senior season... Majored in finance at San Diego State... Aaron Brewer was born on July 5, 1989.

brewer'S Regul ar Season Record

Year	Club	G	S
2012	Denver	16	0
2013	Denver	16	0
2014	Denver	16	0
CARF	FR TOTALS	48	n

ADDITIONAL STATISTICS: Special-teams tackles — 2012 (2), 2013 (2), 2014 (3), TOTAL (7).

brewer'S postSeason Record

Year	Club	G	S
2012	Denver	1	0
2013	Denver	3	0
2014	Denver	1	0
CARE	ER TOTALS	5	0



DAVID BRUTON JR.

30

safety



6-2 • 217 • 6TH YR. • NOTRE DAME
BORN: July 23, 1987, in Winchester, Ky.
HIGH SCHOOL: Miamisburg (Ohio) High School
Acquired: Draft #4a (114th overall), 2009
NFL YEAR: 6th • YEAR WITH BRONCOS: 6th

NFL GAMES PLAYED/STARTED: 91/5 • POSTSEASON GP/GS: 6/2

BRUTON AT A GLANCE:

- A sixth-year safety who appeared in 91-of-96 possible regular-season games during his first six NFL campaigns while leading the Broncos with 43 special-teams tackles during that span.
- Voted as a team captain by his teammates for two consecutive seasons (2013-14).
- Appeared in all 16 regular-season games in 2012, leading the Broncos in special-teams plays (376) and being named a third alternate for the AFC Pro Bowl squad as a special-teamer.
- Played 15 regular-season games (1 start) in 2011, ranking third on the team with eight special-teams tackles, before opening both playoff games at free safety and tying for the club lead with 15 defensive stops.
- Saw action in all 16 games (2 starts) for Denver in 2010, recording 14 tackles (12 solo) and a pass breakup on defense along with a career-high 12 tackles and two fumble recoveries on special teams.
- Started during his final two years at the University of Notre Dame, leading the Fighting Irish with 182 tackles and seven interceptions during that stretch.
- Posted 97 tackles (61 solo) as a senior at Notre Dame that marked the third-highest single-season total by a defensive back in school history to earn honorable mention All-America recognition from *The NFL Draft Report*.
- Established himself as one of the top special-teams gunners in the country while appearing in 596 career special-teams plays at Notre Dame.
- Selected by the Broncos in the fourth round (114th overall) of the 2009 NFL Draft.

CAREER TRANSACTIONS: Signed by Denver as a draft choice 7/27/09.



2014: Bruton Jr., who was voted by his teammates as a team captain for the second consecutive season, played in 14 regular-season games (1 start), totaling 21 tackles (16 solo), three passes defensed, two forced fumbles, and four special-teams tackles... Played eight snaps on special teams before leaving the season opener vs. Ind. (9/7) with a shoulder injury... Recorded his first special-teams tackle of the season at Sea. (9/21) after missing one game due to injury... Rushed for 13 yards on a fake punt at K.C. (11/30) to represent the first such play since Oct. 13, 2013 when Bruton Jr. converted a fake punt attempt with a 35-yard run against Jacksonville... Tallied a career-high nine solo tackles, one pass defensed, and his first career forced fumble vs. Buf. (12/7)... Made his first start of the season vs. Oak. (12/28) and totaled four tackles (3 solo) and one pass defensed before leaving the game in the fourth quarter with a concussion.

2013: Bruton Jr., who was voted as a team captain prior to the season by his teammates, played all 16 regular-season games for the second consecutive season... Made a career-high 16 defensive tackles (14 solo) and tied for second on the team with seven special-teams stops... Saw action in all three postseason games and totaled one solo defensive stop... Blocked a punt that led to a Broncos' touchdown vs. Bal. (9/5)... Tied for the team lead with a career-best three special-teams stops at NYG (9/15)... Executed a 35-yard run on a fake punt vs. Jac. (10/13)... Tied for the team lead with five defensive tackles at Oak. (12/29).

2012: Bruton Jr. played all 16 games for the second time in his career and was named a third alternate to the AFC Pro Bowl squad as a special-teamer... Contributed two solo tackles and one interception (-2 yds.) on defense in addition to three special-teams stops... Deflected a Shane Lechler punt in the third quarter vs. Oak. (9/30) to give Denver possession inside the red zone... Recovered an onside kick to seal the victory for Denver at Cin. (11/4)... Made his first career interception, picking off former Notre Dame and Broncos teammate Brady Quinn to close Denver's win at K.C. (11/25).

2011: Bruton Jr. played 15 games (1 start) in the regular season and totaled 13 solo tackles on defense in addition to eight special-teams stops which ranked third on the club... Opened both of Denver's playoff games, tying for the team lead with 15 defensive tackles (11 solo) and adding a pass defensed.

2010: Bruton Jr. played all 16 games (2 starts) and totaled 14 tackles (12 solo) and one pass defensed on defense... Finished second on the club with 12 special-teams stops and recovered two fumbles on special-teams units... Deflected a punt and recorded a season-high two special-teams stops vs. Stl. (11/28)... Started Games 12-13 in place of injured safety Brian Dawkins.

2009: Selected by the Broncos in the fourth round (114th overall) of the 2009 NFL Draft, Bruton appeared in 14

games (1 start) for the club as a rookie and posted five tackles (4 solo) along with one pass breakup... Tied for fourth on the Broncos with nine special-teams tackles... Notched two special-teams stops at S.D. (10/19), at Bal. (11/1) and vs. NYG (11/26)... Made his first career start vs. Oak. (12/20), replacing Renaldo Hill, and finished the game with five tackles (4 solo) and one pass breakup.

<u>COLLEGE:</u> Bruton Jr. totaled 214 tackles (138 solo), one sack (10 yds.), seven interceptions (77 yds.), 16 pass breakups, three forced fumbles and three fumble recoveries in 48 games (24 starts) at the University of Notre Dame... Saw extensive action on special teams, appearing in 596 career special-teams plays during his time at Notre Dame... Started all 13 games as a senior team captain and totaled 97 tackles (61 solo), four interceptions (57 yds.), 10 pass breakups, two forced fumbles and two fumble recoveries to earn honorable mention All-America honors from *The NFL Draft Report...* Led Notre Dame with four interceptions and ranked second on the team with 97 tackles that marked the third-best single-season total by a defensive back in school annals... Played 12 games (11 starts) as a junior for Notre Dame and led the team with three interceptions.

PERSONAL: Bruton Jr. attended Miamisburg (Ohio) High School, where he totaled 112 tackles, 11 interceptions and 470 receiving yards during his final two seasons... Earned All-Division I-II and All-Area honors from the *Dayton Daily News* as well as all-district accolades as a senior after posting 54 tackles and three interceptions... Received all-conference honors and was a special mention All-Southwest Ohio selection as a junior, posting 58 tackles and eight interceptions that year... Had 200 receiving yards as a senior and 270 receiving yards as a junior... Majored in both political science and sociology at Notre Dame... Worked as a substitute teacher in his hometown of Miamisburg during the 2011 offseason... Named a 2014 Denver Broncos Community Champion Award winner for his contributions off the field... Partnered with Western Dairy to served as a spokesman and ambassador for its Fuel Up to Play 60 platform... David Lee Bruton was born on July 23, 1987, in Winchester, Ky.

	br	ut	on j	j r./	s Re	egul a	ar Se	asc	on	Re	cord	k		
Year Club	G	S	UT	Α	TT	S-Yds.	I-Yds.	PD	FF	FR	TD-Int.	TD-FR	S	Pts.
2009 Denver	14	1	4	1	5	0-0	0-0	1	0	0	0	0	0	0
2010 Denver	16	2	12	2	14	0-0	0-0	1	0	0	0	0	0	0
2011 Denver	15	1	13	0	13	0-0	0-0	3	0	0	0	0	0	0
2012 Denver	16	0	2	0	2	0-0	12	1	0	0	0	0	0	0
2013 Denver	16	0	14	2	16	0-0	0-0	0	0	0	0	0	0	0
2014 Denver	14	1	16	5	21	0-0	0-0	3	2	0	0	0	0	0
CAREER TOTALS	91	5	61	10	71	0-0	1-2	9	2	0	0	0	0	0

ADDITIONAL STATISTICS: Special-teams tackles — 2009 (9), 2010 (12), 2011 (8), 2012 (3), 2013 (7), 2014 (4), TOTAL (43). Special teams fumbles — 2009 (1FF), 2010 (2FR), TOTAL (1FF, 2 FR). Blocked punts — 2013 (1), TOTAL (1). One rush (fake punt) for 35 yards vs. Jacksonville, 10/13/13. One rush (fake punt) for 13 yards on a fake punt at Kansas City, 11/30/14.

bruton j r.'s postSeason Record														
Year Club	G	S	UT	Α	TT	S-Yds.	I-Yds.	PD	FF	FR	TD-Int.	TD-FR	S	Pts.
2011 Denver	2	2	11	4	15	0-0	0-0	1	0	0	0	0	0	0
2012 Denver	1	0	0	0	0	0-0	0-0	0	0	0	0	0	0	0
2013 Denver	3	0	1	0	1	0-0	0-0	0	0	0	0	0	0	0
2014 Denver	1	0	3	0	3	0-0	0-0	0	0	0	0	0	0	0
CAREER TOTALS	7	2	15	4	19	0-0	0-0	1	0	0	0	0	0	0
	Bruton ir 's single-game highs													

(Postseason in parentheses)

Tackles — 9 vs. Buffalo, 12/7/14 (8 vs. Pittsburgh, 1/8/12). **Interceptions** — 1 at Kansas City, 11/25/12 (none). **Interception return yards** — -2 at Kansas City, 11/25/12 (none). **Passes defensed** — 1, eight times, last at Cincinnate, 12/22/14 (1 vs. Pittsburgh, 1/8/12). **Forced fumbles** — 1, twice, last at Cincinnate, 12/22/14 (none). **Special-teams tackles** — 3 at N.Y. Giants, 9/15/2013 (none).

David bruton j r.'s Game-By-Game

(Victories asterisked)

2014 de	enver (12-4)		TA	CKLE	ES						
Date	Opponent	P/S	UT	Α	TT	S-Yds.	I-Yds.	PD	FF	FR	
Sep 7	vs. Indianapolis*	Р	0	0	0	0-0	0-0	0	0	0	
Sep 14	vs. Kansas City*				CTIVE						
Sep 21	at Seattle	Р	0	0	0	0-0	0-0	0	0	0	
Oct 5	vs. Arizona*			INA	CTIVE						
Oct 12	at N.Y. Jets*	Р	0	0	0	0-0	0-0	0	0	0	
Oct 19	vs. San Francisco*	Р	0	0	0	0-0	0-0	0	0	0	
Oct 23	vs. San Diego*	Р	0	0	0	0-0	0-0	0	0	0	
Nov 2	at New England	Р	0	0	0	0-0	0-0	0	0	0	
Nov 9	at Oakland*	Р	0	0	0	0-0	0-0	0	0	0	
Nov 16	at St. Louis	Р	0	0	0	0-0	0-0	0	0	0	
Nov 23	vs. Miami*	Р	0	0	0	0-0	0-0	0	0	0	
Nov 30	at Kansas City*	Р	0	0	0	0-0	0-0	0	0	0	
Dec 7	vs. Buffalo*	Р	9	0	9	0-0	0-0	1	1	0	
Dec 14	at San Diego*	Р	2	1	3	0-0	0-0	0	0	0	
Dec 22	at Cincinnati	Р	2	3	5	0-0	0-0	1	1	0	
Dec 28	vs. Oakland*	S	3	1	4	0-0	0-0	1	0	0	
Regular	Season Totals	14/1	16	5	21	0-0	0-0	3	2	0	
Jan 11	vs. Indianapolis+	Р	3	0	3	0-0	0-0	0	0	0	
	on Totals	1/0	3	0	3	0-0	0-0	0	0	0	

+AFC Divisional Playoff Game



Josh Bush

20

safetv



BORN: March 6, 1989, in Lexington, N.C.

HIGH SCHOOL: West Davidson High School, Lexington, N.C.

AQUIRED: Free Agent, 2014

NFL YEAR: 3rd • YEAR WITH BRONCOS: 1st

NFL GAMES PLAYED/STARTED: 37/0 • POSTSEASON GP/GS: 1/0



- A third-year safety who has played 37 career games in his first three seasons with the New York Jets (2012-14) and Denver Broncos (2014).
- Has totaled 10 tackles (7 solo), one interception (5 yds.), one pass defensed, one forced fumble and 21 special-teams stops over his first three seasons.
- Played 46 games (29 starts) at Wake Forest University and recorded 134 tackles, seven interceptions, 16 passes defensed, and a fumble recovery as a Demon Deacon.
- Named to the All-ACC first team for his play as a senior.
- Joined the Broncos as practice-squad signee on Nov. 18, 2014.
- Selected by the N.Y. Jets in the sixth round (187th overall) of the 2012 NFL Draft.

CAREER TRANSACTIONS: Signed by N.Y. Jets as a draft choice 5/6/12; Waived by N.Y. Jets 10/15/14; Signed by Denver (practice squad) 11/18/14; Signed by Denver (active roster) 12/17/14.



2014: Bush appeared in two regular-season games and one postseason contest for the Broncos, totaling one interception (5 yds.), one pass defensed, and two special-teams tackles... Played in three games for the N.Y. Jets before being waived and signed to the Broncos' practice squad, where he spent four weeks competing before being promoted to the club's active roster on Dec. 17... Tallied one special-teams tackle in three games with the Jets this season... Made his Broncos debut on special teams at Cin. (12/22)... Recorded his first career interception when he picked off QB Derek Carr in the fourth quarter on fourth-and-5 vs. Oak. (12/28).

2013: Bush played in all 16 games for the second consecutive season, totaling 11 special-teams tackles along with 10 defensive tackles, one pass defensed and a forced fumble... Recorded five tackles and a forced fumble on *Monday Night Football* at Atl. (10/7).

2012: Bush played in all 16 games and finished third on the team with 14 special-teams tackles... Led the team with two special-teams tackles in his NFL debut vs. Buf. (9/9)... Logged a team-high four special-teams tackles at N.E. (10/21).

COLLEGE: Bush saw action at both safety and cornerback, starting 29-of-46 games, notching 134 tackles, seven interceptions, 16 passes defensed and a fumble recovery for the Demon Deacons... Started all 13 games and was named All-ACC first team as he returned to the safety position for his senior season.

PERSONAL: Bush was named Davidson County Defensive Player of the Year in 2006 as a senior and was also a three-time all-conference selection and two-time all-county choice at West Davidson High School...Amassed more than 3,200 career all-purpose yards on offense, playing wide receiver until moving to quarterback his senior season... Was also an all-conference baseball player as a junior in high school... Majored in communications at Wake Forest... Josh Bush was born on March 6, 1989, in Lexington, N.C.

	BUSH'S REGULAR SEASON Record														
Year	Club	G	S	UT	Α	TT	S-Yds.	I-Yds.	PD	FF	FR	TD-Int.	TD-FR	S	Pts.
2012	N.Y. Jets	16	0	1	1	2	0-0	0-0	0	0	0	0	0	0	0
2013	N.Y. Jets	16	0	6	2	8	0-0	0-0	0	1	0	0	0	0	0
2014	N.Y. Jets	3	0	0	0	0	0-0	0-0	0	0	0	0	0	0	0
2014	Denver	2	0	0	0	0	0-0	1-5	1	0	0	0	0	0	0
CAREE	R TOTALS	37	0	7	3	10	0-0	1-5	1	1	0	0	0	0	0

ADDITIONAL STATISTICS: Special-teams tackles — 2012 (9), 2013 (9), 2014 (3), TOTAL (21).

Year Club G S UT A TT S-Yds. I-Yds. PD FF FR TD-Int. TD-FR S 2014 Denver 1 0 0 0 0-0 0-0 0 0 0 0 0 0	BUSH'S postSEASON Record														
CAREER IDIALS 1 0 0 0 0 0-0 0-0 0 0 0 0 0 0		G 1 1	S 0 0	UT 0 0	A 0 0	TT 0 0			PD 0 0	FF 0 0	FR 0 0	TD-Int . 0 0	TD-FR 0 0	S 0 0	Pts. 0 0

bush's singl e-game highs

(Postseason in parentheses)

Tackles — 3, twice, last at Cincinnati, 10/27/13. Interceptions — 1 vs. Oakland, 12/28/14 (none). Interception yards — 5 vs. Oakland, 12/28/14 (none). Passes Defensed — 1 vs. Oakland, 12/28/14 (none). Forced fumbles — 1 at Atlanta, 10/7/13 (none).

JOSH BUSH's Game-by-Game

2014 N	YJ (4-12)/den.	(12-4)	TA	CKLE	S						
Date	Opponent	P/S	UT	Α	TT	S-Yds.	I-Yds	PD	FF	FR	
Sep 7	vs. Oakland			INAC	CTIVE						
Sep 14	at Green Bay			INAC	CTIVE						
Sep 22	vs. Chicago	Р	0	0	0	0-0	0-0	0	0	0	
Sep 28	vs. Detroit	Р	0	0	0	0-0	0-0	0	0	0	
Oct 5	at San Diego	Р	0	0	0	0-0	0-0	0	0	0	
Oct 12	vs. Denver			INAC	CTIVE						
		WAIVED BY N	I.Y. JETS	ON OCT.	15 / SIG	GNED BY DEI	NVER ON N	IOV. 18			
Games 7	'-11			NOT W	/ITH TEA	ΑM					
Games 1	2-14			PRACT	ICE SQU	AD					
Dec 22	at Cincinnati	Р	0	0	0	0-0	0-0	0	0	0	
Dec 28	vs. Oakland*	Р	0	0	0	0-0	1-5	1	0	0	
Regular	Season Totals	5/0	0	0	0	0-0	1-5	1	0	0	
Jan 11	vs. Indianapolis+	P	0	0	0	0-0	0-0	0	0	0	
	son Totals visional Playoff Gam	1/0 ne	0	0	0	0-0	0-0	0	0	0	



ANDRE CALDWELL

WIDE RECEIVER

6-0 • 200 • 7TH YR. • FLORIDA **BORN:** April 15, 1985, in Tampa Fla.

HIGH SCHOOL: Thomas Jefferson High School, Tampa, Fla.

Acquired: Unrestricted Free Agent (Cincinnati), 2012

NFL YEAR: 7th • YEAR WITH BRONCOS: 3rd

NFL GAMES PLAYED/STARTED: 91/18 • POSTSEASON GP/GS: 5/1

CALDWELL AT A GLANCE:

- A seventh-year wide receiver in his third year with the Broncos who has appeared in 91 games (18 starts) and totaled 146 receptions for 1,437 yards (9.8 avg.) with nine touchdowns in his first seven NFL seasons with Cincinnati (2008-11) and Denver (2012-14).
- Averaged nearly 38 receptions per year from 2009-11, highlighted by his '09 campaign in which he played all 16 games (3 starts) and set career highs in catches (51), receiving yards (432) and touchdowns (3) for the AFC North-Champion Bengals.
- Played 53 career games at the University of Florida and left as the school's all-time leader in receptions (185), while ranking third in Gator annals in receiving yards (2,349).
- Younger brother of Reche Caldwell, who played six NFL seasons with San Diego (2002-05), New England (2006) and Washington (2007).
- Joined the Broncos as an unrestricted free agent on March 30, 2012.
- Selected by Cincinnati in the third round (97th overall) of the 2008 NFL Draft.

<u>CAREER TRANSACTIONS:</u> Signed by Cincinnati as a draft choice 7/27/08; Signed by Denver as an unrestricted free agent 3/30/12.

2014: Caldwell played in all 16 regular-season games (2 starts), totaling 47 yards receiving on five receptions (9.4 avg.) and 278 yards on 12 kickoff returns (23.2 avg.)... Recorded a career-high 54-yard kickoff return in the fourth quarter vs. K.C. (9/14)... Returned a kickoff vs. S.D. (10/23) in the second quarter for 30 yards, setting up Denver's second touchdown scoring drive of the game... Recorded a season-high 31 yards (10.3 avg.) on three receptions at STL (11/16)... Led the team with two special-teams tackles at Cin. (12/22).

2013: Caldwell played all 16 regular-season games (2 starts) for the second time in his career... Caught 16 passes for 200 yards (12.5 avg.) and tied a career-high with three touchdown receptions... Saw action in all three postseason games and contributed two catches for 26 yards (13.0 avg.)... Caught his longest pass as a Bronco, a 36-yard reception at NYG (9/15)... Posted his first career multi-touchdown game, finishing with a game-high six catches and 59 yards with a pair of scores vs. S.D. (12/12).

2012: Caldwell played eight games in his first season with the Broncos and totaled one reception for 18 yards, one rush for 14 yards and one special-teams tackle... Inactive for eight regular-season contests as well as Denver's AFC Divisional Playoff Game vs. Bal. (1/12).

2011: Caldwell played 13 games (2 starts) for the Bengals and totaled 37 receptions for 317 yards (8.6 avg.) and tied a career-high with three touchdowns... Posted multiple catches in 11-of-13 games played... Recorded the longest touchdown reception (49 yds.) of his career at Bal. (11/20)... Missed the Bengals' final three regular-season games and the postseason due to a hernia... Officially placed on injured reserve on Dec. 27.

2010: Caldwell saw action in 15 games, including a career-high five starts, and registered 25 receptions for 345 yards (13.8 avg.)... Totaled the three highest receiving yardage outputs of his career over the last three weeks of the season, averaging five receptions and 90 yards per game over that span... Set career-highs in catches (7) and receiving yards (94) in Cincinnati's season finale at Bal. (1/2).

2009: Caldwell played all 16 games (3 starts) for the first time in his career and tallied a career-best 51 receptions for 432 yards (8.5 avg.) with three touchdowns for the AFC North Champions... Returned 29 kickoffs for 539 yards (18.6 avg.)... Recorded two catches for 25 yards (12.5 avg.) in Cincinnati's AFC Wild Card Game vs. NYJ (1/9)... Produced multiple receptions in 15-of-17 games played, including the postseason.

2008: Selected by the Bengals in the third round (97th overall) of the 2008 NFL Draft, Caldwell played seven games (4 starts) as a rookie and caught 11 passes for 78 yards (7.1 avg.)... Returned 13 kickoffs for 338 yards (26.0 avg.)... Made his NFL debut vs. Pit. (10/19) and returned three kickoffs for 88 yards (29.3 avg.)... Made three receptions for 26 yards (8.7 avg.) in his first career start at Pit. (11/20).

<u>COLLEGE:</u> Caldwell played 53 games for the University of Florida and left as the school's all-time receptions leader (185), while ranking third all-time in receiving yards (2,349)... Accounted for 20 total touchdowns (16 receiving, 4 rushing)... Totaled 56 receptions for 761 yards (13.6 avg.) with seven touchdowns as a senior in 2007... Caught a touchdown pass in Florida's national title game victory over Ohio State to cap his junior cam-



paign... Played all 13 games as a true freshman in 2003 and earned Southeastern Conference All-Freshman Team honors from *The Sporting News*.

PERSONAL: Caldwell attended Thomas Jefferson High School in Tampa, Fla., where he earned senior All-America honors from *Parade* and *SuperPrep* after scoring 38 touchdowns and leading his team to a 13-2 record and a berth in the state title game... Older brother, Reche Caldwell, played six seasons as a wide receiver in the NFL with San Diego (2002-05), New England (2006) and Washington (2007)... Majored in sociology at Florida... Andre Caldwell, who is nicknamed 'Bubba,' was born on April 15, 1985, in Tampa, Fla.

cal dwel I 's REGULAR SEASON RECORD **RECEIVING KICKOFF RETURNS** SCORING **Avg.** 26.0 Club Year No. Yds. Avg. LG TD No. Yds. LG TD TD TDr TDp TDrt 2pt Pts. Cincinnati 7.1 18.6 Cincinnati 8.5 Cincinnati 2 0 2 2 13.8 26.3 Cincinnati 8.6 49t 0.0 Õ Denver 18 18.0 n 0.0 N 3 N Denver 12.5 23.5 Denver 9.4 23.2 **CAREER TOTALS** 9.8 63 1375 21.8 **BRONCOS TOTALS 40** N 265 12.0 419 23.3 ADDITIONAL STATISTICS: Rushing — 2008 (5-53, 10.6 avg., 16 LG, 0 TD), 2009 (3-22, 7.3 avg., 15 LG, 0 TD), 2010 (1--2, -2.0 avg., -2 LG, 0 TD), 2012 (1-14, 14.0 avg., 14 LG, 0 TD), 2013 (1-7, 7.0 avg., 7 LG, 0 TD), TOTAL (11-94, 8.5 avg., 26 LG, 0 TD). Special-teams tackles — 2008 (1), 2010 (2), 2011 (1), 2013 (4), 2014 (5) TOTAL (12). Fumble recoveries — 2014

			Cá	al d	we	's	s p	os	tSE	EAS	ON	R	EC	OR	D				
	RECEIVING KICKOFF RETURNS SCORING Year Club G S No. Yds. Avg. LG TD No. Yds. Avg. LG TD TD TDr TDp TDrt 2pt Pts.																		
Year	Club	G	S	No.	Yds.	Avg.	LG	TD	No.	Yds.	Avg.	LG	TD	TD	TDr	TDp	TDrt	2pt I	Pts.
2009	Cincinnati	1	1	2	25	12.5	13	0	0	0	0.0	_	0	0	0	Ö	0	.0	0
2013	Denver	3	0	2	26	13.0	15	0	0	0	0.0	_	0	0	0	0	0	0	0
2014	Denver	1	0	0	0	0.0	_	0	0	0	0.0	_	0	0	0	0	0	0	0
CAREE	R TOTALS		1	4	51	12.8	15	Ö	Ö	Ŏ	0.0	_	Ŏ	Ö	Ö	Ŏ	Ö	Ŏ	Ö
	cal dwel I 's Singl e-Game Highs																		

(2) TOTÁL (2).

(Postseason in parentheses)

Receptions — 7 at Baltimore, 1/2/11 (2 vs. N.Y. Jets 1/9/10). **Receiving yards** — 94 at Baltimore, 1/2/11 (25 vs. N.Y. Jets, 1/9/10). **Longest reception** — 53 vs. Cleveland, 12/19/10 (15 vs. San Diego, 1/12/13). **Receiving touchdowns** — 2 vs. San Diego, 12/12/13 (none). **Kick returns** — 6 at Indianapolis, 12/7/08 (none). **Kick return yards** — 154 at Indianapolis, 12/7/08 (none). **Longest kick return** — 54 vs. Kansas City, 9/14/14 (none). **Kick return touchdowns** — None (none).

andre cal dwel I 'S Game-by-Game

					(* / 0)	01100 401	.0110110	u)						
2014 D	ENVER (12-4)			RE	CEIVI	NG		K	ICK	RETU	JRNS		SCOR	NG
Date	Opponent	P/S	No.	Yds.	Avg.	LG	TD	No.	Yds.	Avg.	LG	TD	2pt.	Pts.
Sep 7	vs. Indianapolis*	Р	2	16	8.0	8	0	0	0	0.0	_	0	0	0
Sep 14	vs. Kansas City*	Р	0	0	0.0	_	0	1	54	54.0	54	0	0	0
Sep 21	at Seattle	Р	0	0	0.0	_	0	0	0	0.0	_	0	0	0
Oct 5	vs. Arizona*	S	0	0	0.0	_	0	0	0	0.0	_	0	0	0
Oct 12	at N.Y. Jets*	Р	0	0	0.0	_	0	2	32	16.0	21	0	0	0
Oct 19	vs. San Francisco*	Р	0	0	0.0	_	0	0	0	0.0	_	0	0	0
Oct 23	vs. San Diego*	S	0	0	0.0	_	0	2	64	32.0	34	0	0	0
Nov 2	at New England	Р	0	0	0.0	_	0	3	48	16.0	19	0	0	0
Nov 9	at Oakland*	Р	0	0	0.0	_	0	1	30	30.0	30	0	0	0
Nov 16	at St. Louis	Р	3	31	10.3	15	0	2	24	12.0	14	0	0	0
Nov 23	vs. Miami*	Р	0	0	0.0	_	0	0	0	0.0	_	0	0	0
Nov 30	at Kansas City*	Р	0	0	0.0	_	0	0	0	0.0	_	0	0	0
Dec 7	vs. Buffalo*	Р	0	0	0.0	_	0	1	26	26.0	26	0	0	0
Dec 14	at San Diego*	Р	0	0	0.0	_	0	0	0	0.0	_	0	0	0
Dec 22	at Cincinnati	Р	0	0	0.0	_	0	0	0	0.0	_	0	0	0
Dec 28	vs. Oakland*	Р	0	0	0.0	_	0	0	0	0.0	_	0	0	0
Regular	Season Totals	16/2	5	47	9.4	15	0	12	278	23.2	54	0	0	0
Jan 11	vs. Indianapolis+	Р	0	0	0.0	_	0	0	0	0.0	_	0	0	0
	son Totals visional Playoff Game	1/0	0	0	0.0	_	0	0	0	0.0	_	0	0	0



TONY CARTER

ું

cor ner back

5-9 • 175 • 6TH YR. • FLORIDA STATE BORN: May 24, 1986, in Tallahassee, Fla.

HIGH SCHOOL: Mandarin High School, Jacksonville, Fla.

Acquired: Free Agent, 2011

NFL YEAR: 6th • YEAR WITH BRONCOS: 5th

NFL GAMES PLAYED/STARTED: 42/3 • POSTSEASON GP/GS: 5/0

CARTER AT A GLANCE

- A sixth-year cornerback who appeared in 42 career regular-season games (3 starts) and five playoff contests with Denver (2009, '11-14) and New England (2010), totaling 42 tackles (37 solo), three interceptions (55 yds.), 22 passes defensed and three fumble recoveries during his first six NFL seasons.
- Allowed the fewest completions (27) among players with at least 60 defensive targets during the 2012 season as one of just three NFL players with a fumble recovery for a touchdown and interception for a touchdown.
- Became the 14th player in team history to recover a fumble and intercept a pass in the same game at San Diego (10/15/12).
- Saw action in three regular-season contests and both playoff games for Denver in 2011 after spending a portion of the year on the team's practice squad.
- Spent the first 13 games of the 2010 season on New England's practice squad before being promoted to the Patriots' active roster for the final three weeks.
- Competed on Denver's practice squad for the first 14 weeks of his rookie year in 2009 before spending the final three weeks of the season on its active roster, playing in two games (1 start).
- Started 33 consecutive games to finish his career at Florida State University, where he opened all 50 games played for his collegiate career.
- Received second-team All-Atlantic Coast Conference honors as a 13-game starter for the Seminoles as a senior.
- Joined the Broncos as a free agent on Nov. 30, 2011.
- Entered the NFL with Denver as a college free agent on April 27, 2009.

<u>CAREER TRANSACTIONS:</u> Signed by Denver as a college free agent 4/27/09; Waived by Denver 9/5/09; Signed by Denver (practice squad) 9/6/09; Signed by Denver (active roster) 12/19/09; Waived/injured by Denver 8/23/10; Signed by New England (practice squad) 9/7/10; Signed by New England (active roster) 12/18/10; Waived by New England 7/29/11; Signed by Minnesota 8/11/11; Waived by Minnesota 9/3/11; Signed by Denver (practice squad) 11/30/11; Signed by Denver (active roster) 12/13/11.



2014: Carter played in eight regular-season games, totaling five solo tackles, one pass defensed and one fumble recovery returned for a touchdown... Saw action on defense and special teams in the season opener vs. Ind. (9/7) and recorded two solo tackles and a pass defensed... Matched a season-high of two solo tackles at K.C. (11/30)... Recovered a fumble and returned it 20 yards for a touchdown vs. Oak. (12/28).

2013: Carter played 12 regular-season games (2 starts) for the Broncos and totaled 11 tackles (10 solo), one interception (0 yds.) and eight passes defensed in addition to a pair of special-teams stops... Appeared in two playoff games and contributed five tackles (4 solo) to go along with two passes defensed... Made his second NFL start and set a career high with four pass breakups that tied for the sixth-most in team history in a single game vs. Bal. (9/5)... Intercepted a pass and matched his career high with four pass breakups and one tackle for loss in Denver's Week 2 win at NYG (9/15)... Set a career postseason high with four tackles and two pass breakups in Denver's AFC Championship Game vs. N.E. (1/19).

2012: Carter set career highs in every category, finishing with 24 tackles, two interceptions, 12 pass breakups, one fumble recovery and two defensive touchdowns (one fumble return, one interception return) in 15 regular-season games... Totaled the most pass breakups (12) in the NFL by a non-starter and tied for third among undrafted players... Represented one of three players to return both an interception and fumble for a touchdown... Allowed the fewest completions (27) among NFL players targeted at least 60 times... Recorded the sixth-longest fumble return for a touchdown in team history (65 yds.) and became the 14th player in Broncos history to recover a fumble and intercept a pass in the same game at S.D. (10/15)... Intercepted Panthers quarterback Cam Newton's pass and returned it 40 yards for his second touchdown of the season at Car. (11/11)... Made a special-teams stop in Denver's AFC Divisional Playoff Game vs. Bal. (1/12).

2011: Carter played in Denver's final three regular-season games and both playoff contests after spending two weeks on the club's practice squad... Signed to the practice squad on Nov. 30... Contributed a special-teams tackle in Denver's AFC Divisional Playoff Game at N.E. (1/14).

2010: Carter was signed to New England's practice squad on Sept. 7 after being waived/injured by Denver on



Aug. 23... Spent the first 13 games of the season on the Patriots' practice squad before being promoted to the active roster on Dec. 18... Played two games and contributed one solo tackle on the year.

2009: Carter entered the NFL with the Broncos as a college free agent on April 27 and played two games (1 start) for the club as a rookie, registering one solo tackle, one pass breakup and one fumble recovery... Added two stops on special teams... Joined defensive lineman Chris Baker and punter Britton Colquitt as one of three college free agents to play for Denver as a rookie in 2009... Spent the first 14 weeks of the year on Denver's practice squad before he was signed to its active roster on Dec. 19... Made his NFL debut vs. Oak. (12/20) and recorded one solo tackle, one pass breakup, one fumble recovery and one special-teams stop... Started his first career game at Phi. (12/27) and had one special-teams tackle in that contest.

COLLEGE: Carter started all 50 career games he played at Florida State University and totaled 139 tackles (104 solo), nine interceptions (173 yds.) and 26 pass breakups... Returned three interceptions and one fumble for touchdowns... Added nine career punt returns for 132 yards (14.7 avg.) with one touchdown... Started 33 consecutive games to end his collegiate career... Started all 13 games for FSU as a senior in 2008, earning second-team All-Atlantic Coast Conference honors... Became the first player in Florida State history to return a blocked extra point and a blocked field goal for scores in the same game when he accomplished the feat as a sophomore against Clemson (9/16/06)... Named second-team freshman All-America and freshman All-ACC as a redshirt freshman in 2005, registering a team-high 12 pass breakups while starting all 13 games.

<u>PERSONAL:</u> Carter attended Mandarin High School in Jacksonville, Fla., where he was rated the No. 2 cornerback in the nation by Rivals.com and also saw time at quarterback and wide receiver... Father, Tony Sr., played basketball at Florida State... Carter received a bachelor's degree in social science from Florida State and is working toward a second degree in political science from the school... Tony Lamar Carter Jr. was born on May 24, 1986, in Tallahassee. Fla.

			car	ter	's	Reg	ul ar	Sea	sor	n Re	ecc	ord			
Year	Club	G	S	UT	Α	TT	S-Yds.	I-Yds.	PD	FF	FR	TD-Int.	TD-FR	S	Pts.
2009	Denver	2	1	1	0	1	0-0	0-0	1	0	1	0	0	0	0
2010	New England	2	0	1	0	1	0-0	0-0	0	0	0	0	0	0	0
2011	Denver	3	0	0	0	0	0-0	0-0	0	0	0	0	0	0	0
2012	Denver	15	0	20	4	24	0-0	2-55	12	0	1	1	1	0	12
2013	Denver	12	2	10	1	11	0-0	1-0	8	0	0	0	0	0	0
2014	Denver	8	0	5	0	5	0-0	0-0	1	0	1	0	1	0	6
CAREE	R TOTALS	42	3	37	5	42	0-0	3-55	22	0	3	1	2	0	18

ADDITIONAL STATISTICS: Special-teams tackles — 2009 (2), 2012 (2), 2013 (2), TOTAL (6).

		C	art	er	's p	ostS	easo	n R	ec	or	d			
Year Club	G	S	UT	Α	TT	S-Yds.	I-Yds.	PD	FF	FR	TD-Int.	TD-FR	S	Pts.
2011 Denver	2	0	0	0	0	0-0	0-0	0	0	0	0	0	0	0
2012 Denver	1	0	1	0	1	0-0	0-0	0	0	0	0	0	0	0
2013 Denver	2	0	4	1	5	0-0	0-0	2	0	0	0	0	0	0
CAREER TOTALS	5	0	5	1	6	0-0	0-0	2	0	0	0	O	0	0

ADDITIONAL STATISTICS: Special-teams tackles — 2011 (1), 2012 (1), TOTAL (2).

Carter's single-game highs

(Postseason in parentheses)

Tackles — 6 at Oakland, 12/6/12 (4 vs. New England, 1/19/14). **Interceptions** — 1, three times, last at N.Y. Giants, 9/15/13 (none). **Interception return yards** — 40 at Carolina, 11/11/12 (none). **Passes Defensed** — 4, twice, last at N.Y. Giants, 9/15/13 (2 vs. New England, 1/19/14). **Fumble recoveries** — 1, three times, last vs. Oakland, 12/28/14 (none). **Fumble return yards** — 65 at San Diego, 10/15/12 (none).

tony carter's Game-by-Game

2014 d	enver (12-4)		TA	CKLE	S						
Date	Opponent	P/S	UT	Α	TT	S-Yds.	I-Yds.	PD	FF	FR	
Sep 7	vs. Indianapolis*	Р	2	0	2	0-0	0-0	1	0	0	
Sep 14	vs. Kansas City*				CTIVE						
Sep 21	at Seattle				CTIVE						
Oct 5	vs. Arizona*	Р	0	0	0	0-0	0-0	0	0	0	
Oct 12	at N.Y. Jets*				CTIVE						
Oct 19	vs. San Francisco*			INA	CTIVE						
Oct 23	vs. San Diego*	P	0	0	0	0-0	0-0	0	0	0	
Nov 2	at New England	Р	0	0	0	0-0	0-0	0	0	0	
Nov 9	at Oakland*				CTIVE						
Nov 16	at St. Louis				CTIVE						
Nov 23	vs. Miami*	_	_		CTIVE			_	_	_	
Nov 30	at Kansas City*	P	2	0	2	0-0	0-0	0	0	0	
Dec 7	vs. Buffalo*	P	0	0	0	0-0	0-0	0	0	0	
Dec 14	at San Diego*	Р	0	0	0	0-0	0-0	0	0	0	
Dec 22	at Cincinnati	_		_	CTIVE			•			
Dec 28	vs. Oakland*	Р	1	0	1	0-0	0-0	0	0	1	
Regular	Regular Season Totals		5	0	5	0-0	0-0	1	0	1	
Jan 11	vs. Indianapolis+			INA	CTIVE						
	in Totals	0/0	0	0	0	0-0	0-0	0	0	0	



RYAN CLADY

3/5

Offensive Tackle

78's TROPHY CASE

Pro Bowls (4) 2009, '11-12, '14

All-Pro (First Team) 2009, '12

6-6 • 315 • 7TH YR. • BOISE STATE
BORN: Sept. 6, 1986, in Long Beach, Calif.

HIGH SCHOOL: Eisenhower High School, Rialto, Calif.

Acquired: Draft #1 (12th overall), 2008

NFL Year: 7th • Year with Broncos: 7th

NFL GAMES PLAYED/STARTED: 98/98 • POSTSEASON GP/GS: 4/4



CLADY AT A GLANCE:

- A seventh-year offensive tackle who opened all 98 regular-season games and four playoff contests he appeared in during his first seven NFL seasons with Denver.
- Owns the most Pro Bowl selections (4) for an offensive tackle in team history.
- Before being placed on injured reserve two games into the 2013 season, Clady was just the fourth offensive

lineman in NFL history to start every game (80) and make at least three Pro Bowls (3) during his first five seasons.

- Joined cornerback Brandon Carr and quarterback Joe Flacco as the only players from the 2008 draft class to start every possible game from 2008-12.
- Earned his third Pro Bowl selection in 2012 and was named first-team All-Pro by the Associated Press and PFW/PFWA after allowing the fewest sacks in the NFL (1.0) among 16-game starting tackles.
- Selected to the 2012 USA Football All-Fundamentals Team for exhibiting exemplary football techniques for youth players to emulate.
- Named to his second career Pro Bowl in 2011 after helping Denver lead the NFL with a team-record 164.5 yards per game on the ground.
- Elected as Denver's recipient of the Ed Block Courage Award in 2010 after recovering from an offseason knee injury to start all 16 games.
- Named a first-team All-Pro by the Associated Press in 2009, making him only the fifth tackle since the 1970 NFL merger to earn that distinction by his second professional season.
- Became just the 11th tackle in NFL history to receive Pro Bowl honors by his second season in 2009 when he was voted a starter for the league's all-star contest.
- Did not allow a full sack in his first 20 starts according to Stats Inc., marking the longest such streak by a tackle to begin his career since at least 1994.
- Earned second-team All-Pro honors (Associated Press) while finishing third in NFL Offensive Rookie of the Year voting in 2008 after helping Denver tie for first in the NFL in fewest sacks allowed (12) and rank second in the league in yards per game (395.8).
- Became the first offensive lineman to be named Diet Pepsi NFL Rookie of the Week in the five-year history of the award for his play vs. Kansas City (12/7/08).
- Started 37 of his 39 career games played at Boise State University, where he earned first-team All-Western Athletic Conference honors during his final two seasons and was part of its undefeated team (13-0) in 2006.
- Selected by the Broncos in the first round (12th overall) of the 2008 NFL Draft.

CAREER TRANSACTIONS: Signed by Denver as a draft choice 7/25/08; Placed on injured reserve by Denver 9/18/13.



2014: Clady started at left tackle for all 16 regular-season game and earned his fourth Pro Bowl selection—the most by an offensive tackle in Broncos history... Helped the Broncos surrender the fewest sacks (17) in the NFL while ranking fourth in total offense (402.9 ypg.).

2013: Clady injured his foot in Denver's Week 2 win at NYG (9/15) and was placed on injured reserve on Sept. 18. **2012:** Clady opened all 16 games for the fifth consecutive season and allowed the fewest sacks in the NFL (1.0) among starting tackles to earn his third career Pro Bowl selection... Named a first-team All-Pro by the Associated Press and PFW/PFWA... Recognized as the offensive lineman of the week by Peter King of *Sports Illustrated* after playing on a unit that earned the Madden Most Valuable Protectors Award for allowing zero sacks, one quarter-

back hit and helping the team rush for 225 yards vs. N.O. (10/28).

2011: Clady opened all 16 regular-season games for the fourth consecutive season to begin his career and earned his second Pro Bowl selection... Opened both of Denver's postseason contests... Helped the Broncos lead the NFL in rushing, setting a franchise record with 164.5 yards per game on the ground.

2010: Clady recovered from an offseason knee injury to start all 16 games for Denver and run his consecutive games started streak to 48 contests to begin his career... Named the Broncos' recipient of the Ed Block Courage Award for his heart and determination in rehabbing from his patella tendon injury.

2009: Clady earned the first Pro Bowl selection (starter) of his NFL career and was a consensus All-Pro, starting all 16 games at left tackle for the Broncos and not missing a snap for the second consecutive year... Became only the fifth tackle since the 1970 NFL merger to be named a first-team Associated Press All-Pro by his second professional season... Became just the 11th tackle in NFL history to earn Pro Bowl honors by his second professional season... Joined Gary Zimmerman (1995-97) and Tony Jones (1998) as one of three tackles in Denver history to receive Pro Bowl honors... Also picked up All-Pro recognition from *Pro Football Weekly*/PFWA, *The Sporting News* and ESPN.com... Named to the inaugural USA Football/NFLPA All-Fundamentals Team... Did not give up a full sack in Denver's first four games, extending his streak without giving up a full sack to his first 20 career starts to mark the longest such streak by a tackle to begin his career since at least 1994 (Stats Inc.)... Penalized only once for holding on the year.

2008: Selected by the Broncos in the first round (12th overall) of the 2008 NFL Draft, Clady started all 16 games and played every offensive snap for Denver at left tackle as a rookie... Named a second-team All-Pro by the Associated Press... Finished third in the Associated Press' NFL Offensive Rookie of the Year voting and received all-rookie honors from *Pro Football Weekly*/PFWA and *The Sporting News.*.. Also named All-AFC by *Pro Football Weekly*/PFWA and All-Joe by *USA Today.*.. Became the first offensive lineman to be named Diet Pepsi NFL Rookie of the Week in the five-year history of the award for his play vs. K.C. (12/7)... Credited with allowing the fewest sacks (0.5) among all 16-game starting tackles in the NFL according to Stats Inc.... Called for just three penalties (2 false start, 1 holding) on the year... One of three rookies in the NFL to start every game at left tackle, joining Jake Long (Miami) and Duane Brown (Houston)... Helped Denver tie for first in the league in sacks allowed with a franchise record-low 12 and rank second in the league in total offense (395.8 ypg.)... Blocked for a Denver offense that ranked third in the NFL in yards per rush (4.8) despite placing a league-high seven running backs on injured reserve.

<u>COLLEGE:</u> Clady played 39 career games (37 starts) in three seasons at Boise State University, where he earned first-team All-Western Athletic Conference honors during his final two years at left tackle... Received first-team All-America honors from the American Football Coaches Association and *The Sporting News* while earning second-team recognition from the Walter Camp Football Foundation as a junior... Helped Boise State become the only undefeated major college football team in the country (13-0) en route to a final ranking of No. 5 (Associated Press) after its Fiesta Bowl win against Oklahoma in 2006... Started at right tackle as a redshirt freshman after competing along the defensive line on Boise State's scout team as a true freshman.

PERSONAL: Clady received first-team All-Citrus Belt League honors as well as first-team all-county and All-CIF recognition as a defensive lineman at Eisenhower High School in Rialto, Calif.... Registered 60 tackles, five sacks and one fumble recovery as a senior... Brother, Chris, lettered as a defensive lineman at Colorado State University-Pueblo in 2009... Majored in communications at Boise State... Is the son of Ross Clady... Ryan Clady was born on Sept. 6, 1986, in Long Beach, Calif.

		cl	ady's	Regul	ar	Season	Recor
Year	Club	G	S				
2008	Denver	16	16				
2009	Denver	16	16				
2010	Denver	16	16				
2011	Denver	16	16				
2012	Denver	16	16				
2013	Denver	2	2				
2014	Denver	16	16				
CARE	R TOTALS	98	98				

ADDITIONAL STATISTICS: Miscellaneous tackles — 2008 (1), 2010 (1), 2011 (1), 2014 (1), TOTAL (4). Miscellaneous fumble recoveries — 2014 (1), TOTAL (1).

		cl	ady	y's postSeason Record
Year	Club	G	S	
2011	Denver	2	2	
2012	Denver	1	1	
2014	Denver	1	1	
CARE	ER TOTALS	4	4	



CHRIS CLARK

Acres (Arrent Saran)

offensive tackle

6-5 • 305 • 6TH YR. • SOUTHERN MISSISSIPPI

Born: Oct. 1, 1985, in New Orleans

HIGH SCHOOL: McDonogh 35 High School, New Orleans

Acquired: Waivers (Minnesota), 2010

NFL Year: 6th • Year with Broncos: 5th

NFL Games Played/Started: 69/27 • Postseason GP/GS: 7/4

CLARK AT A GLANCE:

- A sixth-year offensive tackle who appeared in 69 games (27 starts) with Denver during the last five seasons (2010-14) after two years competing on Minnesota's practice squad.
- Started 14 regular-season games and three playoff contests at left tackle in place of injured All-Pro Ryan Clady in 2013 as part of an offensive line that allowed the fewest sacks (20) in the NFL.
- Spent the 2008 and '09 seasons on the Vikings' practice squad after competing in Tampa Bay's training camp as a rookie in '08.
- Started every game at left tackle during his final three seasons at the University of Southern Mississippi, earning All-Conference USA recognition following his senior year.
- Played in the New Orleans High School All-Star Game and was named an All-District offensive guard as a senior at McDonogh 35 High School in New Orleans.
- Assigned to the Broncos via waivers from Minnesota on Sept. 5, 2010.
- Entered the NFL with Tampa Bay as a college free agent on May 2, 2008.

<u>CAREER TRANSACTIONS:</u> Signed by Tampa Bay as a college free agent 5/2/08; Waived by Tampa Bay 8/30/08; Signed by Minnesota (practice squad) 9/10/08; Signed by Minnesota to a future contract 1/7/09; Waived by Minnesota 9/5/09; Signed by Minnesota (practice squad) 9/7/09; Signed by Minnesota to a future contract 1/25/10; Waived by Minnesota 9/4/10; Claimed off waivers by Denver 9/5/10.



2014: Clark played in 13 regular-season games (7 starts) on offense... Started at right tackle and lined up on all 346 offensive snaps in the first five games of the season... Started at S.D. (12/14) and at Cin. (12/22) lined up as a tight end... Contributed to an offensive line that allowed the fewest sacks (17) in the NFL and ranked fourth for total offense (402.9 ypg.)... Lined up as a tight end to start the club's AFC Divisional Playoff Game.

2013: Clark appeared in all 16 regular-season games for the third consecutive season and set a career high with 14 starts at left tackle in place of injured All-Pro Ryan Clady... Started all three postseason contests... Was part of an offensive line unit that allowed the fewest sacks (20) in the NFL, as well as the most games allowing zero sacks (6)... Opened his first career game at left tackle in Denver's Week 3 win vs. Oak. (9/23)... Part of an offensive line group that was named a collective Offensive Player of the Week by *Sports Illustrated's* Peter King for its performance in which it allowed zero sacks and zero quarterback hits against the NFL's top-ranked sack defense vs. K.C. (11/17).

2012: Clark appeared in all 16 regular-season games for the second consecutive season, seeing action in 63 snaps on offense and 88 plays on special teams.

2011: Clark played all 16 regular-season games (6 starts) and both playoff contests for Denver, seeing time on special teams and as an extra blocking tight end on offense.

2010: Clark played in Denver's final eight games (0 starts) after being assigned to the Broncos off waivers from Minnesota on Sept. 5... Played primarily on special teams and on Denver's goal-line and short-yardage packages... Made his NFL debut vs. K.C. (11/14), lining up as an eligible tackle on quarterback Tim Tebow's 1-yard touchdown run in the second quarter.

2009: Clark spent the 2009 season on Minnesota's practice squad.

2008: Clark, who entered the NFL as a college free agent with Tampa Bay on May 2, competed with the Buccaneers during training camp before being waived and spending his rookie season on Minnesota's practice squad.

<u>COLLEGE:</u> Clark played 48 games (39 starts) at the University of Southern Mississippi, opening every contest during his final three seasons at left tackle (30 starts) and left guard (9 starts)... Earned All-Conference USA honors following his junior and senior seasons as the Golden Eagles posted more than 2,000 rushing yards in both campaigns... Named to the Conference USA All-Freshman Team in 2004.

PERSONAL: Clark received all-district distinction at offensive guard and played in the 2002 New Orleans High School All-Star Game following his senior season at McDonogh 35 High School in New Orleans... Won district and regional titles in shot put and discus as a prep senior... Chris Clark was born on Oct. 1, 1985, in New Orleans.

cLARK's Regul ar Season Record

Year	Club	G	S
2008	Minnesota	PRACTICE	SQUAD
2009	Minnesota	PRACTICE	SQUAD
2010	Denver	8	0
2011	Denver	16	6
2012	Denver	16	0
2013	Denver	16	14
2014	Denver	13	7
CARFE	P TOTAL S	60	27

CAREER TOTALS 69 27
ADDITIONAL STATISTICS: Miscellaneous tackles — 2011 (1), TOTAL (1).

cLARK's postSeason Record

Year	Club	G	S
2011	Denver	2	0
2012	Denver	1	0
2013	Denver	3	3
2014	Denver	1	- 1
CAREE	R TOTALS	7	4

ADDITIONAL STATISTICS: Miscellaneous tackles — 2013 (1), TOTAL (1).



BRITTON COLQUITT

punter

6-3 • 205 • 6TH YR. • TENNESSEE

Born: March 20, 1985, in Knoxville, Tenn.

HIGH SCHOOL: Bearden High School, Knoxville, Tenn.

Acquired: Free Agent, 2009

NFL Year: 6th • Year with Broncos: 6th

NFL GAMES PLAYED/STARTED: 80/0 • POSTSEASON GP/GS: 7/0

COLQUITT AT A GLANCE:

- A sixth-year punter who has played 80 regular-season and seven postseason game for the Broncos, and is the franchise career leader in gross (45.5) and net (39.0) punting average (min. 100 punts).
- Broke his own franchise record with a 42.1 net punting average in 2012 that ranked third in the NFL, while ranking second in the league holding opponents to a 6.0-yard return average.
- Established Broncos single-season records in both gross (47.4) and net (40.2) punting average in 2011.
- Became just the third player in NFL history to post a 50-yard gross average and a 43-yard net average during a single month (min. 20 att.) when he averaged 50.3 gross yards and 43.5 net yards per punt in October 2011.
- Tied for the NFL lead with six games grossing 50 or more yards in 2010, while posting the 10th-highest gross punting average (44.6) in team annals.
- Punted five times for 281 yards at Arizona (12/12/10) to mark the highest single-game average (56.2) for a road game in franchise history.
- Completed brief stints on the Broncos' active roster and Miami's practice squad as a rookie in 2009.
- Joined by Kansas City's Dustin Colquitt as the first pair of brothers to punt in the NFL at the same time since 1941 (George and Wes McAfee).
- Averaged 42.6 yards on 209 career punts at the University of Tennessee, where he was a two-time All-Southeastern Conference selection and also handled kickoff duties.
- Entered the NFL with Denver as a college free agent on April 27, 2009.

<u>CAREER TRANSACTIONS:</u> Signed by Denver as a college free agent 4/27/09; Waived by Denver 9/1/09; Signed by Miami (practice squad) 12/22/09; Signed by Denver (active roster) 12/30/09.



2014: Colquitt played all 16 regular-season games, totaling 3,048 yards on 66 punts (44.2 avg./37.6 net)... Punted a season-high eight times for 378 yards (47.3 avg./42.8 net) with three punts inside the 20 at Sea. (9/21)... Notched a season-long 65-yard punt at Oak. (11/9).

2013: Colquitt played all 16 regular-season games and punted 65 times for 2,893 yards (44.5 gross / 38.8 net)... Recorded just three touchbacks to represent a personal best and tie for the sixth-fewest in the NFL... Punted in all three postseason games for the Broncos... Tied a career high by placing five punts inside the 20-yard line vs. Bal. (9/5)... Punted three times and placed two punts inside the 20, while only allowing one return for zero yards at K.C. (12/1)... Held for Matt Prater's NFL-record 64-yard field goal vs. Ten. (12/8).

2012: Colquitt played all 16 games and ranked third in the NFL with a 42.1 net average to break his own team record from the previous season... Punted 67 times for 3,099 yards (46.3 avg.) with 27 placed inside the 20 and just four touchbacks... Allowed just 6.0 yards per return to rank second in the NFL... Launched a career-long 67-yard punt at Atl. (9/17)... Set postseason career highs with a 48.8 gross average and 44.4 net average with three of his five punts downed inside the 20 in Denver's AFC Divisional Playoff Game vs. Bal. (1/12).

2011: Colquitt set franchise single-season records for gross (47.4) and net (40.2) average after punting 101 times for 4,783 yards with 33 kicks placed inside the 20-yard line... Averaged 51.5 yards on 36 punts from Denver's own 25-yard line and in... Kicked in both of Denver's postseason games, punting 11 times for 436 yards (39.6 gross / 37.1 net) with two punts inside the 20... Posted the second-highest single-game net punting average (51.0) on six punts vs. Cin. (9/18)... Averaged 50.3 gross yards and 43.5 net yards per punt in October to become just the third player in NFL history to post a 50-yard gross average and a 43-yard net average during a single month... Placed a career-high five punts inside the 20-yard line in Denver's season finale vs. K.C. (1/1).

2010: Colquitt played all 16 games and ranked fifth in the AFC and 11th in the NFL with a 44.6-yard gross average... Punted 86 times for 3,838 yards (44.6 gross / 36.6 net) with 19 punts placed inside the 20-yard line... Tied for the NFL lead with six games recording a gross average of 50-plus yards... Registered a 56.2 gross average at

Ari. (12/12) to mark the third-highest total in franchise history (highest on the road).

2009: Colquitt, who entered the NFL with the Broncos as a college free agent on April 27, was waived by the club at the conclusion of training camp... Signed to Miami's practice squad on Dec. 22 before Denver signed him to its active roster on Dec. 30... Declared inactive for the Broncos' season finale vs. K.C. (1/3).

COLLEGE: Colquitt played 43 career games at Tennessee, punting 209 times for 8,897 yards (42.6 avg.) with 73 punts placed inside the 20-yard line while also handling kickoff duties... Only had one punt blocked at Tennessee... Earned All-Southeastern Conference honors twice... Played seven games as a senior in 2008, punting 42 times for 1,821 yards (43.4 avg.) with 13 punts placed inside the 20-yard line and a 71-yard long... Saw time in all 13 games for the Volunteers as a junior in 2007 and averaged 41.6 yards per punt (62-2,579) to earn second-team All-SEC honors... Ranked seventh in the nation and second in the SEC with a 44.9-yard punting average (46-2,066) as a sophomore in 2006 to earn consensus first-team All-SEC honors... Placed fourth in school history with his 44.9-yard punting average.

PERSONAL: Colquitt received all-state honors as a junior and senior at Bearden High School in Knoxville, Tenn., where he kicked and punted... Also lettered in soccer in high school, helping Bearden to a No. 1 national ranking and a state championship as a junior (25-0 record)... Father (Craig), brother (Dustin) and uncle (Jimmy) all punted for Tennessee... Craig Colquitt won two Super Bowl rings as the Steelers' punter from 1978-84, Dustin Colquitt punts for the Chiefs and Jimmy Colquitt punted for the Seahawks in 1985... Majored in mechanical engineering at Tennessee... Britton Colquitt was born on March 20, 1985, in Knoxville, Tenn.

	COLQUITT's Regul ar Season Record													
Year	Club	G	S	No.	Yds.	Avg.	Net.	ТВ	In 20	LG	Blk.			
2009	Den./Mia.	0	0	0	0	0.0	0.0	0	0	_	0			
2010	Denver	16	0	86	3,835	44.6	36.6	7	19	63	0			
2011	Denver	16	0	101	4,783	47.4	40.2	7	33	66	0			
2012	Denver	16	0	67	3,099	46.3	42.1	4	27	67	0			
2013	Denver	16	0	65	2,893	44.5	38.8	3	23	60	1			
2014	Denver	16	0	69	3,048	44.2	37.6	4	25	65	0			
CARE	R TOTALS	80	0	388	17,664	45.5	39.0	25	127	67	1			

ADDITIONAL STATISTICS: Special-teams tackles — 2010 (1), 2012 (1), 2014 (1), TOTAL (3). Kickoffs — 2010 (1 for 69 yds., 69.0 avg.), TOTAL (1 for 69 yds., 69.0 avg.).

			CC	LQU	ITT's	POst	Seas	son	Rec	or d	
Year	Club	G	S	No.	Yds.	Avg.	Net.	TB	In 20	LG	Blk.
2011	Denver	2	0	11	436	39.6	37.1	0	2	50	0
2012	Denver	1	0	5	244	48.8	44.4	0	3	59	0
2013	Denver	3	0	3	108	36.0	29.3	1	1	48	0
2014	Denver	1	0	6	244	40.7	39.5	0	1	48	0
CAREE	R TOTALS	7	0	25	1,032	41.3	38.2	1	7	59	0

COLQUITT's Singl e-Game Highs

(postseason in parentheses)

Punts — 9, four times, last vs. Kansas City, 1/1/12 (7 at New England, 1/14/12). **Gross punt average** — 56.2 at Arizona, 12/12/10 (48.8 vs. Baltimore, 1/12/13). **Net punt average** — 51.0 vs. Cincinnati, 9/18/11 (44.4 vs. Baltimore, 1/12/13). **Longest punt** — 67 at Atlanta, 9/17/12 (59 vs. Baltimore, 1/12/13). **Punts inside the 20** — 5, twice, last vs. Baltimore, 9/5/13 (3 vs. Baltimore, 1/12/13).

BRITTON COLQUITT's Game-by-Game

(Victories asterisked)

2014 de	2014 denver (12-4) puntING												
Date	Opponent	P/S	No.	Yds.	Avg.	Net.	ТВ	In 20	LG	Blk.	Opp. Ret.	Ret. Yds.	
Sep 7	vs. Indianapolis*	P	5	234	46.8	42.0	0	1	53	0	5	24	
Sep 14	vs. Kansas City*	Р	3	132	44.0	43.3	0	1	53	0	2	2	
Sep 21	at Seattle	Р	8	378	47.3	42.8	0	3	58	0	5	36	
Oct 5	vs. Arizona*	Р	4	199	49.8	48.0	0	2	60	0	2	7	
Oct 12	at N.Y. Jets*	Р	8	352	44.0	41.8	0	2	53	0	4	18	
Oct 19	vs. San Francisco*	Р	4	171	42.8	41.8	0	2	46	0	1	4	
Oct 23	vs. San Diego*	Р	4	162	40.5	39.0	0	3	49	0	1	6	
Nov 2	at New England	Р	3	135	45.0	17.0	0	0	53	0	1	84t	
Nov 9	at Oakland*	Р	5	226	45.2	40.4	1	3	65	0	1	4	
Nov 16	at St. Louis	Р	5	183	36.6	34.0	0	1	45	0	2	13	
Nov 23	vs. Miami*	Р	1	45	45.0	28.0	0	0	45	0	1	17	
Nov 30	at Kansas City*	Р	4	139	34.8	34.8	0	3	48	0	1	0	
Dec 7	vs. Buffalo*	Р	3	149	49.7	43.0	1	2	53	0	0	0	
Dec 14	at San Diego*	Р	3	121	40.3	20.0	0	0	51	0	2	61	
Dec 22	at Cincinnati	Р	6	283	47.2	31.8	1	2	54	0	3	72	
Dec 28	vs. Oakland*	Р	3	139	46.3	32.0	1	0	56	0	2	23	
Regular	Season Totals	16/0	69	3,048	44.2	37.6	4	25	65	0	33	371	
Jan 11	vs. Indianapolis	Р	6	244	40.7	39.5	0	1	48	0	3	7	
Postseas	on Totals	1/0	6	244	40.7	39.5	0	1	48	0	3	7	

+AFC Divisional Playoff Game



PAUL CORNICK

offensive tackle

6-6 • 310 • 1st Yr. • North Dakota State

BORN: March 15, 1989, in Orono, Minn.
HIGH SCHOOL: Orono (Minn.) High School
ACQUIRED: Practice Squad Signee, 2012
NFL YEAR: 1st • YEAR WITH BRONCOS: 1st

NFL GAMES PLAYED/STARTED: 12/6



CORNICK AT A GLANCE:

- A first-year offensive tackle who played 12 games (6 starts) for the Broncos in 2014.
- Competed on Denver's practice squad from 2012-13 after being signed to the unit on Dec. 10, 2012
- Entered the NFL with the N.Y. Jets as a college free agent on July 12, 2012, and spent the first four weeks of his rookie season on the club's practice squad
- Helped lead North Dakota State to its first Football Championship Series title as a senior in 2011 and earned consensus first-team All-America honors
- Graded out to 96.5 percent at tackle and compiled 102 knockdown blocks while allowing just one sack and no quarterback hurries.
- Joined the Broncos' practice squad on Dec. 10, 2012.

CAREER TRANSACTIONS: Signed by the Broncos' practice squad 12/10/12; Signed to future contract 1/15/13; Signed to Broncos' practice squad 9/1/13; Signed to Denver Broncos 2/4/14.



2014: Cornick played 12 regular-season games (6 starts) on offense and special teams... Contributed to an offensive line that allowed the fewest sacks (17) in the NFL and ranked fourth for total offense (402.9 ypg.)... Made his Broncos debut in the season opener vs. Ind. (9/7) on special teams... Made his first career start vs. S.F. (10/19)... Started at tight end vs. Mia. (11/23) and at K.C. (11/30)... Missed the final three games of the regular season with a toe injury.

<u>COLLEGE:</u> Helped lead North Dakota State to its first Football Championship Series title as a senior in 2011 and earned consensus first-team All-America honors... Graded out to 96.5 percent at tackle and compiled 102 knockdown blocks while allowing just one sack and no quarterback hurries... Opened all 14 games as a junior in 2010, including a dozen starts at right guard, and garnered second-team All-Missouri Valley Football Conference recognition... Appeared in all 11 games (1 start) as a sophomore in 2009 after seeing action in eight contests during his 2008 redshirt freshman campaign.


PERSONAL: Played defensive line at Orono (Minn.) High School, where he was an all-conference pick and team Defensive MVP for the 7-4 Spartans as a senior... Collected 141 tackles, 16 sacks and three forced fumbles over his final two prep seasons... His father, Jim Cornick, played college baseball for Army (1970-73)... Paul Cornick was born on March 15, 1989.

CORNICK'S Regul ar Season Record

 Year
 Club
 G
 S

 2014
 Denver
 12
 6

 CAREER TOTALS
 12
 6



TODD DAVIS

Linebacker

6-1 • 230 • SACRAMENTO STATE

BORN: May 17, 1992, in Palmdale, Calif.

HIGH SCHOOL: Paraclete High School, Lancaster, Calif.

AQUIRED: Waivers (New Orleans), 2014

NFL Year: Rookie • Year with Broncos: 1st

NFL GAMES PLAYED/STARTED: 9/2 • POSTSEASON GP/GS: 1/0

DAVIS AT A GLANCE:

2014 Denver

CAREER TOTALS

- A rookie linebacker who saw action in nine games (2 starts) with the Saints and Broncos in 2014, and totaled 17 tackles (9 solo), two passes defensed and five special teams tackles during the regular season.
- Played 45 games for Sacramento State and finished his collegiate career with 351 tackles (157 solo), 9.5 sacks (68 yds.), three interceptions (35 yds.), six passes defensed and one blocked kick.
- Left Sacramento State ranked second in school history with 351 tackles (157 solo).
- Appeared in 12 games as a senior and tallied 131 tackles (54 solo), five sacks (36 yds.), two forced fumbles, two interceptions (34 yds.) and four passes defensed.
- Assigned to the Broncos via waivers from New Orleans on Nov. 13, 2014.
- Entered the NFL with New Orleans as a college free agent on June 23, 2014.

CAREER TRANSACTIONS: Signed by New Orleans as a college free agent 6/23/14; Waived by New Orleans 8/30/14; Signed by New Orleans (practice squad) 9/1/14; Waived by New Orleans 9/1/14; Signed by New Orleans (practice squad) 9/18/14; Signed by New Orleans (active roster) 10/18/14; Waived by New Orleans 10/20/14; Signed by New Orleans (practice squad) 10/22/14; Signed by New Orleans (active roster) 10/29/14; Waived by New Orleans 11/12/14; Claimed off waivers by Denver 11/13/14.



2014: Davis played in nine regular-season games (2 starts) for the Saints and Broncos, totaling 17 tackles (9 solo), two passes defensed and five special-teams tackles... Appeared in three games and tallied three special-teams tackles for the New Orleans Saints before being waived on Nov. 12... Claimed off waivers by Denver on Nov. 13... Made his Broncos debut vs. Mia. (11/23), playing 15 special-teams snaps and tallying a special-teams tackle... Recorded his first career tackle during the third quarter at S.D. (12/14) and finished the game with four total tackles (1 solo)... Made his first career start on *Monday Night Football* at Cin. (12/22) and finished with a career-high seven tackles (3 solo)... Led the team with six tackles (5 solo) and recorded his first pass defensed vs. Oak. (12/28).

<u>COLLEGE:</u> Davis played 45 games at Sacramento State and finished his collegiate career ranked second in school history with 351 tackles (157 solo) in addition to totaling 9.5 sacks (68 yds.), four forced fumbles, one fumble recovery, three interceptions (35 yds.), six passes defensed and one blocked kick... Appeared in 12 games as a senior and tallied a team-leading 131 tackles (54 solo), five sacks (36 yds.), two forced fumbles, two interceptions (34 yds.), four passes defensed one blocked kick... Named a first-team All-Big Sky Conference selection and second-team All-America by The Sports Network his senior year...Saw action in 11 contests as a junior and posted a team-leading 103 tackles (45 solo) and 13.5 tackles for a loss... Posted 3.5 sacks (24 yds.), one fumble recovery and two passes defensed in 2012... Named second-team All-Big Sky and the team's defensive MVP as a junior.

HIGH SCHOOL: Davis attended Paraclete High School in Lancaster, Calif., where he recorded 119 tackles and three sacks as a senior to earn first-team all-state honors.

PERSONAL: Todd Davis was born on May 17, 1992, in Palmdale, Calif.

	· · · · · · · · · · · · · · · ·														
			DA	VIS'	S R	EGL	JLAR	SEAS	ON	Re	COI	rd			
Year 2014 2014 CARE	Club New Orleans Denver ER TOTALS	G 3 6 9	\$ 0 2 2	UT 0 9 9	A 0 8 8	TT 0 17 17	S-Yds. 0-0 0-0 0-0	I-Yds. 0-0 0-0 0-0	PD 0 2 2	FF 0 0 0	FR 0 0 0	TD-Int. 0 0 0 0	TD-FR 0 0 0	S 0 0 0	Pts. 0 0 0
<i>ADDI1</i>	TIONAL STATIS	STIC	S : Spec	ial-team	is tack	les — 2	2014 (5), T	OTAL (5).							
				DAV	IS'S	po	stSE	ASON	J Re	ecc	r d				
Year	Club	G	S	UT	Α	TT	S-Yds.	I-Yds.	PD	FF	FR	TD-Int.	TD-FR	S	Pts.

0-0

0-0

0-0

0-0

0

0

0

0

6

TODD DAVIS's Game-by-Game

2014 N	.o. (7-9)/DEN. ((12-4)	TA	CKLE	S						
Date	Opponent	P/S	UT	Α	TT	S-Yds.	I-Yds	PD	FF	FR	
Games 1	-2			T WITH T							
Games 3	-5		PR/	ACTICE S	QUAD						
Oct 19	at Detroit	Р	0	0	0	0-0	0-0	0	0	0	
Oct 26	vs. Green Bay*		PR/	ACTICE S	QUAD						
Oct 30	at Carolina*	Р	0	0	0	0-0	0-0	0	0	0	
Nov 9	vs. San Francisco	Р	0	0	0	0-0	0-0	0	0	0	
		WAIVED BY	NEW OF	RLEANS (ON NOV.	12 / SIGNED	BY DENVE	R ON NO)V. 13		
Nov 16	at St. Louis		INA	CTIVE							
Nov 23	vs. Miami*	Р	0	0	0	0-0	0-0	0	0	0	
Nov 30	at Kansas City*	Р	0	0	0	0-0	0-0	0	0	0	
Dec 7	vs. Buffalo*	Р	0	0	0	0-0	0-0	0	0	0	
Dec 14	at San Diego*	Р	1	3	4	0-0	0-0	0	0	0	
Dec 22	at Cincinnati	S	3	4	7	0-0	0-0	0	0	0	
Dec 28	vs. Oakland*	S	5	1	6	0-0	0-0	2	0	0	
Regular	Regular Season Totals		9	8	17	0-0	0-0	2	0	0	
Jan 11	vs. Indianapolis+	P	3	3	6	0-0	0-0	0	0	0	
Postseas	son Totals	1/0	3	3	6	0-0	0-0	0	0	0	

⁺AFC Divisional Playoff Game



ORLANDO FRANKLIN

offensive Guard

6-7 • 320 • 4TH YR. • MIAMI

Born: Dec. 16, 1987, in Kingston, Jamaica

HIGH SCHOOL: Atlantic High School, Delray Beach, Fla.

Acquired: Draft #2b (46th overall), 2011

NFL Year: 4th • Year with Broncos: 4th

NFL Games Played/Started: 63/63 • Postseason GP/GS: 7/7

FRANKLIN AT A GLANCE:

- A fourth-year player who started 63 regular-season games and seven playoff contests for the Broncos during his first three NFL seasons.
- Allowed the fewest sacks (3.5) in the NFL among 16-game starting right tackles in 2012.
- Became the first right tackle and just the sixth offensive lineman overall in team history to start every regular-season game as a rookie in 2011.
- Named to the All-Rookie Team by *Football Outsiders* after opening all 16 regular-season contests and playing in 98.2 percent of the team's offensive snaps in 2011 while helping the club lead the NFL in rushing with a franchise-record 164.5 yards per game on the ground.
- Played 51 games (39 starts) at left guard and left tackle during his career at the University of Miami, twice earning All-Atlantic Coast Conference recognition.
- Voted the Miami Sports Hall of Fame Unsung Hero and was a second-team All-ACC selection following his senior season in 2010 when he led the Hurricanes with 61 pancake blocks to go along with 16 cut blocks.
- Grew up in Toronto, Canada and played two seasons of high school football before moving to Florida to receive college recruiting attention.
- Lived in Jamaica until the age of 3 before moving to Canada.
- Selected by the Broncos in the second round (46th overall) of the 2011 NFL Draft.

CAREER TRANSACTIONS: Signed by Denver as a draft choice 7/27/11.



2014: Franklin started all 16 regular-season games for the third time in his career... Was the only Broncos player to have played every snap from scrimmage on offense or defense in the first 10 games... Helped the Broncos surrender the fewest sacks (17) in the NFL while ranking fourth in total offense (402.9 ypg.).

2013: Franklin started 15 regular-season games and three playoff contests at right tackle for the Broncos in 2013... Was part of an offensive line unit that allowed the fewest sacks (20) in the NFL as well as the most games allowing zero sacks (6)... Part of an offensive line group that was named a collective Offensive Player of the Week by *Sports Illustrated's* Peter King for its performance in which it allowed zero sacks and zero quarterback hits against the NFL's top-ranked sack defense vs. K.C. (11/17)... Helped a unit that did not allow a sack or a quarterback hit in Denver's AFC Championship Game vs. N.E. (1/19).

2012: Franklin started all 16 regular-season games for the second consecutive season to start his career and tied for third among 16-game-starting tackles with just 3.5 sacks allowed (first among right tackles)... Blocked for an offensive line that gave up the second-fewest sacks (21) in the NFL.

2011: Selected by the Broncos in the second round (46th overall) of the 2011 NFL Draft, Franklin opened all 16 regular-season games and both playoff contests for the Broncos at right tackle... Earned all-rookie honors from *Football Outsiders* after playing in 98.2 of the team's offensive snaps and blocking for a rushing attack that ranked first in the league with a team-record 164.5 yards per game.

<u>COLLEGE:</u> Franklin played 51 career games (39 starts) at the University of Miami at left guard and left tackle, earning All-Atlantic Coast Conference recognition following his final two seasons... Led the team with 61 pancake blocks and 16 cut blocks his senior season and received the Miami Sports Hall of Fame Unsung Hero Award as

FRANKLIN PROTECTS THE QUARTERBACK FEWEST SACKS ALLOWED, 16-GAME STARTING TACKLES, NFL, 2012 (Stats Inc.) Pos. GS No. **Player** Ryan Clady, Den. LT 16 1.0 Max Starks, Pit. LT 16 3.0 **3.5** 3.5 Orlando Franklin, Den. 16 RT Sam Baker, Atl. 16 IT Nate Solder, N.E. ΙT

FRANKLIN STARTS EVERY GAME AS A ROOKIE

ROOKIE OFFENSIVE LINEMEN TO START EVERY REGULAR-SEASON GAME, BRONCOS HISTORY

Player	Pos.	Year
Orlando Franklin	RT	2011
J.D. Walton	С	2010
Ryan Clady	LT	2008
Russell Freeman	LT	1992
Tom Glassic	LG	1976
Claudie Minor	LT	1974

the Hurricanes ranked first in the ACC with a school-record 5,477 yards of total offense (421.3 ypg.)... Graded out to 95 percent as a junior while opening 11 contests at left guard and two games at left tackle... Started 11-of-13 games played as a sophomore and saw time in 12 contests (3 starts) as a true freshman in 2007 to share the school's Rookie of the Year Award.

PERSONAL: Franklin allowed zero sacks as a senior in his only season at Atlantic High School in Delray Beach, Fla., where he was rated as the No. 2 offensive tackle on the *Florida Times-Union* Super 75 Team... Played two seasons of high school football in Toronto, Canada before relocating to Florida to receive recruiting attention... Grew up in Toronto after moving from Jamaica at the age of 3... Orlando Franklin was born on Dec. 16, 1987, in Kingston, Jamaica.

FRANKLIN'S Regul ar Season Record

Year	Club	G	S
2011	Denver	16	16
2012	Denver	16	16
2013	Denver	15	15
2014	Denver	16	16
CARE	ER TOTALS	63	63

ADDITIONAL STATISTICS: Fumbles — 2011 (1 FR), TOTAL (1 FR). Miscellaneous tackles — 2011 (1), 2012 (3), 2013 (2), TOTAL (6).

FRANKLIN'S postSeason Record

Year	Club	G	S
2011	Denver	2	2
2012	Denver	1	1
2013	Denver	3	3
2014	Denver	1	1
CARE	ER TOTALS	7	7

ADDITIONAL STATISTICS: Miscellaneous tackles — 2013 (1) TOTAL (1).



BEN GARLAND

NAMES AND ADDRESS OF THE PARTY OF THE PARTY

offensive guard

6-5 • 308 • 1st Yr. • AIR FORCE

BORN: April 6, 1988, in Grand Junction, Colo.

HIGH SCHOOL: Central High School, Grand Junction, Colo.

Acquired: College Free Agent, 2010

NFL Year: 1st • Year with Broncos: 1st

NFL GAMES PLAYED/STARTED: 8/0 • POSTSEASON GP/GS: 1/0

GARLAND AT A GLANCE:

- A first-year offensive guard who saw action on offense and special teams in eight games in 2014.
- Spent the 2012 and 2013 seasons on the practice squad with the Denver Broncos.
- Competed as a defensive lineman on the club's practice squad in 2012 before making the switch to offensive guard.
- Spent the 2010 preseason with the Broncos before spending 2010-11 on Denver's reserve/ military list while fulfilling his obligations to the Air Force Academy.
- Named the Broncos' 2014 Walter Payton NFL Man of the Year for his leadership on the field and in the comunity.
- Joined the Broncos as a college free agent on April 30, 2010.

<u>CAREER TRANSACTIONS:</u> Signed by the Broncos as a college free agent 4/30/10; Placed on reserve/military 9/4/10; Signed to the Broncos practice squad 9/1/12; Signed to future contract with Broncos 1/15/12; Signed to the practice squad 9/1/13; Signed to the Broncos 2/14/14.




2014: Garland played in eight regular-season games this season... Contributed to an offensive line that allowed the fewest QB takedowns (17) in the NFL and ranked fourth for total offense (402.9 ypg.)... Made his Broncos debut at Oak. (11/9) during the Raiders' Salute to Service military recognition game.

<u>COLLEGE:</u> Garland totaled 115 tackles (52 solo), 11.5 sacks (66 yds.), three forced fumbles and two blocked kicks in 39 career games (34 starts) for the Air Force Falcons... Opened all 13 contests as a senior and totaled 45 tackles (21 solo) and 4.5 sacks (30 yds.) to earn second-team All-Mountain West Conference honors from the league coaches... Started all 13 games at nose guard as a junior and placed fourth on Air Force with 7.5 tackles for a loss (28 yds.) while adding 39 total stops and four sacks... Played all 13 games (8 starts) as a sophomore and finished second among the team's defensive linemen with 31 tackles (15 solo)... Played four games as a true freshman for the Falcons.

PERSONAL: Garland earned first-team all-state honors in football as a senior at Central High School in Grand Junction, Colo., and played one year of basketball at the school... Sworn into the Colorado Air National Guard on May 31, 2012, where he currently works as a public affairs officer and was promoted to the rank of captain... Served as an element leader in Cadet Squadron 27 at Air Force and majored in systems engineering... Co-founded and serves as the Executive Directory of the SoDE Solution, which works to create sustainable and changing economic situations to end sex trafficking... Named the Broncos' 2014 Walter Payton NFL Man of the Year for outstanding leadership both on the field and in the community... Ben Garland was born on April 6, 1988, in Grand Junction, Colo.

	Garl	nd'S Regul ar	Season Record
Year Club 2014 Denver	G 8	S	
CAREER TOTALS	8	Ö	
	Gai	l and'S postse	ason Record
Year Club	G	S	
2014 Denver CAREER TOTALS	1	0 n	



VIRGIL GREEN

0

tight end

6-5 • 255 • 4TH **Y**R. • **N**EVADA **BORN:** Aug. 3, 1988, in Tulare, Calif.

HIGH SCHOOL: Tulare Union (Calif.) High School Acquired: Draft #7a (204th overall), 2011

NFL YEAR: 4th • YEAR WITH BRONCOS: 4th

NFL GAMES PLAYED/STARTED: 56/17 • POSTSEASON GP/GS: 7/2



- A fourth-year tight end who played 56 regular-season games (17 starts) and seven playoff contests (2 starts) during his first four years in the league.
- Made a career-high nine starts for Denver in 2014, contributing to the run game and hauling in his first touchdown reception.
- Appeared in every game for the Broncos in 2013 and recorded nine receptions for 45 yards (5.0 avg.).
- Saw action in 176 snaps on offense in 2012, catching five passes for 63 yards (12.6 avg.), while participating in an additional 202 plays on special teams.
- Played 15 regular-season games (3 starts) and both playoff contests (1 start) for the Broncos as a rookie in 2011.
- Contributed mostly as a blocking tight end for Denver's league-leading rushing offense (164.5 ypg.) in 2011 in addition to catching three passes for 24 yards (8.0 avg.) and totaling three tackles as a mainstay on special teams.
- Played 50 career games (34 starts) for the University of Nevada and helped the Wolf Pack average 500.2 yards per game during his four-year career (2007-10) to rank third in the nation in that period.
- Secured first-team All-Western Athletic Conference honors following his senior campaign at Nevada in which he totaled a career-high 35 receptions for 515 yards (14.7 avg.) with five touchdowns.
- Named Nevada's Strength and Conditioning Athlete of the Year as a junior in 2009 in addition to being selected to the All-WAC second team.
- Selected by the Broncos in the seventh round (204th overall) of the 2011 NFL Draft.

CAREER TRANSACTIONS: Signed by Denver as a draft choice 7/28/11.



2014: Green played in 13 regular-season games (9 starts), totaling 74 yards on six receptions (12.3 avg.) with one touchdown... Started and recorded one reception for 10 yards and had a rush attempt at Sea. (9/21) before leaving the game with a concussion in the first half... Missed Games 8-10 due to a calf injury...Caught three passes for 46 yards (15.3 avg.)—both career-highs—and hauled in his first career touchdown vs. Oak. (12/28).

2013: Green played all 16 regular-season games (3 starts) for the first time in his career and caught a personal-best nine passes for 45 yards (5.0 avg.)... Finished with three special-teams stops... Appeared in all three playoff games, carrying the ball once for six yards.

2012: Green played 12 regular-season games (2 starts) for the Broncos, setting career highs with five catches for 63 yards (12.6 avg.)... Caught a career-best three passes for 44 yards, including a long of 28 yards, vs. N.O. (10/28)... Recovered an onside kick late in the fourth quarter vs. S.D. (11/18).

2011: Selected by Denver in the seventh round (204th overall) of the 2011 NFL Draft, Green played 15 regular-season games (3 starts) and contributed three catches for 24 yards (8.0 avg.) in addition to blocking for the league's No. 1 rushing attack (164.5 ypg.)... Logged the fourth-most plays on special teams for the Broncos and totaled three tackles on those units... Played in both of Denver's postseason contests, including a start in the Broncos AFC Divisional Playoff Game at N.E. (1/14).

<u>COLLEGE:</u> Green played 50 career games (34 starts) at the University of Nevada and totaled 72 receptions for 939 yards (13.0 avg.) with 11 touchdowns while helping the Wolf Pack rank fifth in the nation with 500.2 total yards per game from 2007-10... Recorded a personal-best 35 catches for 515 yards (14.7 avg.) with five touchdowns in his senior campaign to earn first-team All-Mountain West Conference honors... Named the Nevada Strength and Conditioning Athlete of the Year as a junior in 2009 in addition to being selected to the All-WAC second team.

PERSONAL: Green totaled 61 receptions for 1,014 yards (16.6 avg.) with 12 touchdowns during his career at

Tulare Union (Calif.) High School, where he earned first-team All-East Yosemite League honors following his senior season... Lettered four years in basketball and another in track and field... Majored in general studies at Nevada... Named a 2014 Denver Broncos Community Champion Award winner for his contributions off the field... Works with the Mile High United Way to support successful learning for children in schools... Virgil Leo Green was born on Aug. 3, 1988, in Tulare, Calif.

green'S Regul ar Season Record														
RECEIVING SCORING														
Year Club	G	S	No.	Yds.	Avg.	LG	TD	TD	TDr	TDp	TDrt	2pt	Pts.	
2011 Denver	15	3	3	24	8.0	9	0	0	0	Ö	0	.0	0	
2012 Denver	12	2	5	63	12.6	28	0	0	0	0	0	0	0	
2013 Denver	16	3	9	45	5.0	10	0	0	0	0	0	0	0	
2014 Denver	13	9	6	74	12.3	38	1	1	0	1	0	0	6	
CAREER TOTALS	56	17	23	206	9.0	38	1	1	0	1	0	0	6	

ADDITIONAL STATISTICS: Special-teams tackles — 2011 (3), 2012 (1), 2013 (3), 2014 (5), TOTAL (12). Miscellaneous tackles — 2011 (1), TOTAL (1). Rushing — 2014 (2 rush, 3 yards), TOTAL (2 rush, 3 yards).

green'S POstSeason Record														
	RECEIVING													
Year Club	G	S	No.	Yds.	Avg.	LG	TD	TD	TDr	TDp	TDrt	2pt	Pts.	
2011 Denver	2	1	0	0	0.0	_	0	0	0	Ö	0	0	0	
2012 Denver	1	0	0	0	0.0	_	0	0	0	0	0	0	0	
2013 Denver	3	0	1	3	3.0	3	0	0	0	0	0	0	0	
2014 Denver	1	1	1	4	4.0	4	0	0	0	0	0	0	0	
CAREER TOTALS	7	2	2	7	3.5	4	0	0	0	0	0	0	0	

ADDITIONAL STATISTICS: Rushed once for 6 yards vs. New England, 1/19/14.

green'S Single-Game Highs

(Postseason in parentheses)

Receptions — 3, twice, last vs. Oakland, 12/28/14 (1, twice, last vs. Indianapolis, 1/11/15). **Receiving yards** — 46 vs. Oakland, 12/28/14 (4 vs. Indianapolis, 1/11/15). **Longest reception** — 38 vs. Oakland, 12/28/14 (4 vs. Indianapolis, 1/11/15). **Receiving touchdowns** — 1 vs. Oakland, 12/28/14 (none).

virgil green'S Game-by-Game

2014 de	2014 denver (12-4)			RECI	EIVIN	IG	SCOF	RING		
Date	Opponent	P/S	No.	Yds.	Avg.	LG	TD	2pt.	Pts.	
Sep 7	vs. Indianapolis*	S	1	8	8.0	8	0	0	0	
Sep 14	vs. Kansas City*	S	0	0	0	_	0	0	0	
Sep 21	at Seattle	S	1	10	10.0	10	0	0	0	
Oct 5	vs. Arizona*	Р	0	0	0.0	_	0	0	0	
Oct 12	at N.Y. Jets*	Р	0	0	0.0	_	0	0	0	
Oct 19	vs. San Francisco*	Р	0	0	0.0	_	0	0	0	
Oct 23	vs. San Diego*	Р	0	0	0.0	_	0	0	0	
Nov 2	at New England			11	VACTIVE					
Nov 9	at Oakland*			11	NACTIVE					
Nov 16	at St. Louis		INACTIVE							
Nov 23	vs. Miami*	S	0	0	0.0	_	0	0	0	
Nov 30	at Kansas City*	S	1	10	10.0	10	0	0	0	
Dec 7	vs. Buffalo*	S	0	0	0.0	_	0	0	0	
Dec 14	at San Diego*	S	0	0	0.0	_	0	0	0	
Dec 22	at Cincinnati	S	0	0	0.0	_	0	0	0	
Dec 28	vs. Oakland*	S	3	46	15.3	38	1	0	6	
Regular S	Regular Season Totals		6	74	12.3	38	1	0	6	
Jan 11	vs. Indianapolis+	S	1	4	4.0	4	0	0	0	
Postseaso	n Totals	1/1	1	4	4.0	4	0	0	0	

⁺AFC Divisional Playoff Game



CHRIS HARRIS JR.

cor ner back

5-10 • 199 • 4TH YR. • KANSAS

BORN: June 18, 1989, in Bixby, Okla.

HIGH SCHOOL: Bixby (Okla.) High School

ACQUIRED: College Free Agent, 2011

NFL YEAR: 4th • YEAR WITH BRONCOS: 4th

NFL Games Played/Started: 63/47 • Postseason GP/GS: 5/4



HARRIS JR. AT A GLANCE:

• A fourth-year cornerback who played 63 regular-season games (47 starts) in his first four NFL campaigns, totaling 10 interceptions (212 yds.) and 47 passes defensed during that span.

25's **TROPHY CASE Pro Bowls (1)**2014

- Earned his first Pro Bowl selection in 2014 after starting all 16 games for the Broncos and ranking first in opponent quarterback rating when targeted, according to Pro Football Focus.
- Voted by his teammates as the recipient of the 2014 Ed Block Courage Award after coming back from a torn ACL in 2013 and making his first career Pro Bowl in 2014 after starting every contest for the Broncos.
- Posted his third consecutive season with at least three interceptions in 2014, becoming one of just five NFL players to reach that mark.
- Tied for the team lead with three interceptions and ranked second among the Broncos' defensive backs with 65 tackles in 2013.
- Recognized as the recipient of the Darrent Williams Good Guy Award in 2013 given annually to the Bronco who best exemplifies Williams' enthusiasm, cooperation and honesty while dealing with members of the press.
- Emerged as a regular starter for the Broncos in 2012, opening the final 12 games of the regular season and allowing the fifth-fewest receiving yards (400) and tying for the eighth-fewest completions allowed (35) in the NFL among players targeted at least 60 times.
- Represented one of just two defensive backs in the league in 2012 to record multiple interceptions (3) and sacks (2.5), while returning two of his picks for touchdowns to tie the franchise single-season record.
- Recorded longest interception return for a touchdown in Broncos history with his 98-yard pick-six at Baltimore (12/16/12).
- Posted his first career multiple-interception game and his first career touchdown on a 46-yard interception return to seal Denver's win at San Diego (10/15/12).
- Played all 16 regular-season games (4 starts) and two playoff contests (1 start) as a rookie in 2011 after becoming the 13th college free agent since 1997 to make Denver's active roster out of training camp.
- Named to the 2011 NFL All-Rookie Team by the PFW/PFWA and *Football Outsiders* after ranking first among NFL rookie defensive backs (fourth on the Broncos) with 65 tackles (56 solo) to go along with one interception (15 yds.), six passes defensed and six special-teams stops.
- Played 50 games (41 starts) for the University of Kansas and finished his career ranked third among defensive backs with 290 tackles (197 solo) in addition to four sacks (21 yds.) and three interceptions (11 yds.).
- Saw time at safety and cornerback as a senior captain for the Jayhawks, earning KU Defensive Back of the Year honors.
- Started 10 games as a true freshman at Kansas and garnered Big 12 Conference Newcomer of the Year accolades as well as honorable mention Freshman All-America recognition.
- Entered the NFL with Denver as a college free agent on July 27, 2011.

<u>CAREER TRANSACTIONS:</u> Signed by Denver as a college free agent 7/27/11. Placed on injured reserve (knee) by Denver 1/14/14.



selection just months after having ACL surgery... Became just the sixth undrafted cornerback in pro football history to make a Pro Bowl with his original team... Selected as the Broncos' 2014 Ed Block Courage Award winner for his commitment to the principles of sportsmanship and courage... Totaled 55 tackles (51 solo), three interceptions (52 yds.), a team-high 18 passes defensed, one forced fumble and one fumble recovery... Became one of just five NFL players to record three or more interceptions in each of the last three seasons... Ranked first for all cornerbacks for both pass coverage (27.2 rating) and overall (28.4) and did not allow a single touchdown all season according to Pro Football Focus.... Recorded his 200th career tackle vs. Kansas City (9/14), finished the game with six solo tackles, with two tackles for a loss... Notched his first interception of the season in the fourth quarter at Sea. (9/21) and returned it for 13 yards to the Seattle 19-yard line, which set up a 5-play touchdown drive... Recorded a careerhigh four passes defensed and allowed zero receptions vs. Ari. (10/5), which led the NFL for Week 5... Intercepted QB Philip Rivers on third-and-11 in the third quarter vs. S.D. (10/23) to set up a scoring drive that extended the Broncos' lead to 21-7... Recorded his first career fumble recovery in the third quarter at Oak. (11/9), which set up a Broncos touchdown drive... Notched his first career forced fumble vs. Mia. (11/23)... Intercepted QB Kyle Orton and returned it for 38 yards vs. Buf. (12/7) to set up a scoring drive... Posted his fourth career sack in the fourth quarter against the Bills.

2013: Harris Jr. played all 16 regular-season games (15 starts) and matched his career high with 65 tackles to rank second among Broncos defensive backs... Tied for the team lead with three interceptions and set a new career mark with 14 pass breakups... Saw action in one playoff game for the Broncos before a season-ending knee injury... Made a diving interception of a Joe Flacco pass vs. Bal. (9/5) that led to a Broncos touchdown... Became the first player since Champ Bailey in 2009 to record interceptions in back-to-back games when he picked off a pass from Eli Manning in the fourth quarter at NYG (9/15)... Led the team with a career-best 11 tackles vs. Jac. (10/13)... Tied for the team lead with six tackles and added a career-best three pass breakups at K.C. (12/1)... Suffered a torn ACL in Denver's AFC Divisional Playoff Game vs. S.D. (1/12) and was placed on injured reserve on Jan. 14.

2012: Harris Jr. played 15 games in the regular season, opening a career-high 12 contests and tying for the team lead with three interceptions—two of them returned for touchdowns—and nine passes defensed... Added 61 tackles (51 solo) and 2.5 sacks (17.5 yds.) as one of just two defensive backs in the NFL to post multiple interceptions and sacks... Ranked fifth in the NFL in receiving yards allowed (400) and tied for the eighth-fewest completions (35) allowed among players with at least 60 defensive targets... Finished fifth in the league with his 144 interception return yards to represent the fourth-highest single-season total in franchise history... Missed Denver's Week 2 contest at Atl. (9/17) with an ankle injury... Recorded his first career multiple-interception game and his first career touchdown on a 46-yard interception return to cap Denver's 24-point comeback at S.D. (10/15)... Sacked Panthers quarterback Cam Newton and led the Broncos with seven tackles while seeing time at outside cornerback, nickel corner, and safety at Car. (11/11)... Intercepted Ravens quarterback Joe Flacco and returned it a franchise-record 98 yards for a touchdown in addition to holding wide receiver Anquan Boldin without a catch for the first time in 106 games at Bal. (12/16)... Tied a franchise postseason record with four pass breakups in Denver's AFC Divisional Playoff Game vs. Bal. (1/12).

2011: Harris Jr., who entered the NFL with Denver as a college free agent on July 27, played all 16 regular-season games (4 starts) as a rookie and finished fifth on the club (first among NFL rookie defensive backs) with 65 tackles (56 solo) to go along with one interception (15 yds.) and six passes defensed... Ranked fifth on the Broncos with six special-teams stops... Played in both of Denver's postseason contests, including a start in the AFC Divisional Playoff Game at N.E. (1/14), and tied for third on the team with 13 tackles (7 solo)... Named to the 2011 NFL All-Rookie Team by the PFW/PFWA and *Football Outsiders*.

COLLEGE: Harris Jr. finished his career at the University of Kansas ranked third among defensive backs with 290 tackles (197 solo) and added four sacks (21 yds.) and three interceptions (11 yds.) for the Jayhawks... Played 50 career games (41 starts), seeing time at cornerback and safety... Named KU Defensive Back of the Year as a senior and was selected as the co-recipient of Kansas' Don Fambrough Award for unselfishness following his junior campaign... Opened 10 games as a true freshman for Kansas in 2007 and was tabbed as the Big 12 Conference Newcomer of the Year in addition to receiving honorable mention Freshman All-America recognition.

PERSONAL: Harris Jr. attended Bixby (Okla.) High School, where he was an all-state defensive back and was named district player of the year as a senior in 2006... Lettered in basketball and track and was a member of the academic state champion teams during his final two prep seasons... Majored in social psychology at Kansas... Started the Chris Harris Jr. Foundation to support "underdogs"--individuals, particularly children, who are at a disadvantage because of circumstances beyond their control... Selected as the Broncos' 2014 Ed Block Courage Award winner for his commitment to the principles of sportsmanship and courage... Named the 2013 winner of the Darrent Williams Good Guy Award, an award given for accountability and accessibility in the day-to-day workings of the season presented by the Denver chapter of the Pro Football Writers of America... Chris Harris was born on June 18, 1989, in Bixby, Okla.

	harris Jr.'s Regul ar Season Record														
Year Club	G	S	UT	Α	TT	S-Yds.	I-Yds.	PD	FF	FR	TD-Int.	TD-FR	S	Pts.	
2011 Denver	16	4	56	9	65	0-0	1-15	6	0	0	0	0	0	0	
2012 Denver	15	12	51	10	61	2.5-17.5	3-144	9	0	0	2	0	0	12	
2013 Denver	16	15	58	7	65	0-0	3-1	14	0	0	0	0	0	0	
2014 Denver	16	16	51	4	55	1-2	3-52	18	1	1	0	0	0	0	
CAREER TOTALS	63	47	216	30	246	3.5-19.5	10-212	47	1	1	2	0	0	12	

ADDITIONAL STATISTICS: Special-teams tackles — 2011 (6), TOTAL (6). Special-teams fumble recoveries — 2011 (1), 2012 (1), TOTAL (2).

harris Jr.'s POSTSeason Record														
Year Club	G	S	UT	Α	TT	S-Yds.	I-Yds.	PD	FF	FR	TD-Int.	TD-FR	S	Pts.
2011 Denver	2	1	7	6	13	0-0	0-0	0	0	0	0	0	0	0
2012 Denver	1	1	3	0	3	0-0	0-0	4	0	0	0	0	0	0
2013 Denver	1	1	2	0	2	0-0	0-0	1	0	0	0	0	0	0
2014 Denver	1	1	3	0	3	0-0	0-0	1	0	0	0	0	0	0
CAREER TOTALS	5	4	15	6	21	0-0	0-0	6	0	0	0	0	0	0

harris Jr.'S singl e-Game Highs

(Postseason in parentheses)

Tackles — 11 vs. Jacksonville, 10/13/13 (8 at New England, 1/14/12). **Interceptions** — 2 at San Diego, 10/15/12 (none). **Interception return yards** — 98 at Baltimore, 12/16/12 (none). **Passes defensed** — 4 vs. Arizona, 10/5/14 (4 vs. Baltimore, 1/12/13). **Sacks** — 1, three times, last vs. Buffalo, 12/7/14 (none). **Sack yards** — 11 vs. Oakland, 9/30/12 (none). **Forced fumbles** — 1 vs. Miami, 11/23/14 (none). **Fumble recoveries** — 1 at Oakland, 11/9/14 (none).

chris harris Jr.'s Game-by-Game

2014 D	ENVER (12-4)		TA	CKLE	ES						
Date	Opponent	P/S	UT	Α	TT	S-Yds.	I-Yds	PD	FF	FR	
Sep 7	vs. Indianapolis*	S	3	0	3	0-0	0-0	2	0	0	
Sep 14	vs. Kansas City*	S	6	0	6	0-0	0-0	1	0	0	
Sep 21	at Seattle	S	2	1	3	0-0	1-13	1	0	0	
Oct 5	vs. Arizona*	S	2	0	2	0-0	0-0	4	0	0	
Oct 12	at N.Y. Jets*	S	1	0	1	0-0	0-0	0	0	0	
Oct 19	vs. San Francisco*	S	3	0	3	0-0	0-0	2	0	0	
Oct 23	vs. San Diego*	S	3	1	4	0-0	1-1	1	0	0	
Nov 2			5	0	5	0-0	0-0	0	0	0	
Nov 9	Nov 9 at Oakland*		4	0	4	0-0	0-0	1	0	1	
Nov 16	at St. Louis	S	2	0	2	0-0	0-0	0	0	0	
Nov 23	vs. Miami*	S	5	0	5	0-0	0-0	1	1	0	
Nov 30	at Kansas City*	S	2	0	2	0-0	0-0	1	0	0	
Dec 7	vs. Buffalo*	S	5	0	5	1-2	1-38	1	0	0	
Dec 14	at San Diego*	S	4	0	4	0-0	0-0	1	0	0	
Dec 22	at Cincinnati	S	3	1	4	0-0	0-0	1	0	0	
Dec 28	vs. Oakland*	S	1	1	2	0-0	0-0	1	0	0	
Regular	Season Totals	16/16	51	4	55	1-2	3-52	18	1	1	
Jan 11	vs. Indianapolis+	S	3	0	3	0-0	0-0	1	0	0	
Postsea	son Totals	1/1	3	0	3	0-0	0-0	1	0	0	

⁺AFC Divisional Playoff Game



RONNIE HILLMAN

running back

5-10 • 195 • 3RD YR. • SAN DIEGO STATE BORN: Sept. 14, 1991, in Long Beach, Calif. HIGH SCHOOL: La Habra (Calif.) High School ACQUIRED: Draft #3 (67th overall), 2012 NFL YEAR: 3rd • YEAR WITH BRONCOS: 3rd

NFL GAMES PLAYED/STARTED: 32/4 • POSTSEASON GP/GS: 2/0

HILLMAN AT A GLANCE:

- A third-year running back who appeared in 32 regular-season games (4 starts) during his first three seasons while totaling 982 yards rushing on 246 carries (4.0 avg.) with five touchdowns during that span.
- Finished third on the Broncos with 330 rushing yards and one touchdown as the NFL's youngest player in 2012.
- Recorded a Broncos postseason rookie-record 22 carries for 83 yards (3.8 avg.) in Denver's AFC Divisional Playoff Game vs. Baltimore (1/12/13).
- Played 26 games (20 starts) at San Diego State University and finished third in school history with 3,243 yards rushing in just two seasons with the Aztecs.
- Totaled 15 100-yard rushing games and three 200-yard outputs to go along with 36 rushing scores during his collegiate career at SDSU.
- Received first-team All-Mountain West Conference honors following both of his seasons in addition to being selected as the MWC Freshman of the Year in 2010.
- Selected by the Broncos in the third round (67th overall) of the 2012 NFL Draft.

CAREER TRANSACTIONS: Signed by Denver as a draft choice 7/24/12.



2014: Hillman played eight regular-season games (4 starts) for the Broncos, totaling career-highs in yards rushing (434), carries (106) and touchdowns (3)... Became just the fourth player in team history to reach the century mark in his first NFL start when he rushed for a career-high 24 carries and 100 yards (4.2 avg.) at NYJ (10/12)... Notched his first career multiple-touchdown game with two rushing scores on *Sunday Night Football* vs. S.F. (10/19)... Rushed for a career-high 109 yards (5.5 avg.) on 20 carries vs. S.D. (10/23)... Hauled in his first career receiving touchdown at N.E. (11/2)... Became the first Bronco since RB Correll Buckhalter (vs. Hou., 12/26/10) to post a rushing touchdown (1 yd.) and a receiving score (15 yds.) in the same game with his effort against the Patriots... Missed Games 10-15 with a foot injury... Returned for the final regular-season game and totaled 56 yards rushing on 15 carries (3.7 avg.) vs. Oak. (12/28).

2013: Hillman played 10 regular-season games and totaled 55 carries for 218 yards (4.0 avg.) for the Broncos in 2013... Averaged 7.3 yards per carry, rushing nine times for a game-high 66 yards on *Monday Night Football* vs. Oak. (9/23)... Posted a career-best four catches for 42 yards at Dal. (10/6).

2012: Hillman was selected by the Broncos in the third round (67th overall) of the 2012 NFL Draft, Hillman played 14 regular-season games and finished third on the team with 330 rushing yards and one touchdown on 85 carries... Made his NFL debut, registering two carries for seven yards and one catch for one yard vs. Hou. (9/23)... Set career marks with 14 carries for 86 yards (6.1 avg.) and a long of 31 vs. N.O. (10/28)... Scored his first career touchdown on a 5-yard run at Car. (11/11)... Ran the ball a team-high 12 times, totaling 59 yards of offense vs. S.D. (11/18)... Had a career high with 15 carries at Bal. (12/16)... Relieved injured starter Knowshon Moreno in Denver's AFC Divisional Playoff Game vs. Bal. (1/12) and totaled 83 yards on 22 carries (3.8 avg.) to mark the most attempts by a Broncos rookie in postseason history.

COLLEGE: Hillman saw action in 26 games (20 starts) at San Diego State University and ranked third in school history with 3,243 yards rushing in just two seasons with the Aztecs... Accounted for 15 100-yard rushing games and three 200-yard outputs, while scoring 36 rushing touchdowns... Named first-team All-Mountain West Conference as a redshirt sophomore in 2011 after rushing for a career-high 1,711 yards and 19 touchdowns on 311 carries (5.5 avg.) and earning MWC Player of the Week honors on three occasions... Ranked fourth in the NCAA in rushing (131.6 ypg) and ninth in scoring (9.2 ppg) in 2011... Selected as the MWC Freshman of the Year in 2010 after totaling 262 carries for 1,532 yards (5.8 avg.) with 17 touchdowns.

PERSONAL: Hillman attended La Habra (Calif.) High School, where as a senior he led his team to the 2008 CIF Southern Section Southwest Division title after rushing for 1,251 yards and 14 touchdowns on just 97 carries (12.9 avg.)... Accounted for 2,104 all-purpose yards and 27 total touchdowns to earn first-team all-county pick honors from the *Orange County Register* in addition to being selected as the Freeway League MVP... Earned Southeast Division Offensive Player of the Year honors following his junior season in which he amassed 1,615 yards and 20

touchdowns rushing... Studied social science at San Diego State... Played on a youth football team in Los Angeles coached by rapper Snoop Dogg... Ronnie Hillman was born on Sept. 14, 1991, in Long Beach, Calif.

hil I man's REGULAR SEASON RECORD

				RUSHING					RECE	IVING				SCOR	ING			
Year Club	G	S	No.	Yds.	Avg.	LG	TD	No.	Yds.	Avg.	LG	TD	TD	TDr	TDp	TDrt	2pt	Pts.
2012 Denver	14	0	85	330	3.9	31	1	10	62	6.2	29	0	1	1	Ö	0	0	6
2013 Denver	10	0	55	218	4.0	19	1	12	119	9.9	19	0	1	1	0	0	0	6
2014 Denver	8	4	106	434	4.1	37t	3	21	139	6.6	16	1	4	3	1	0	0	24
CAREER TOTALS	32	4	246	982	4.0	37t	5	43	320	7.4	29	- 1	6	5	- 1	0	0	36

ADDITIONAL STATISTICS: Miscellaneous tackles — 2014 (1), TOTAL (1).

hil I man's postSEASON RECORD

				RUSHING					RECE	IVING				SCOR	ING			
Year Club	G	S	No.	Yds.	Avg.	LG	TD	No.	Yds.	Avg.	LG	TD	TD	TDr	TDp	TDrt	2pt F	'ts.
2012 Denver	1	0	22	83	3.8	11	0	3	20	6.7	11	0	0	0	Ö	0	0	0
2014 Denver	1	0	2	8	4.0	10	0	0	0	0.0	_	0	0	0	0	0	0	0
CARFER TOTALS	2	n	24	91	3.8	11	Π	3	20	6.7	11	N	n	n	Π	n	n	n

hil I man's Singl e-Game Highs

(Postseason in parentheses)


Rushes — 24, at N.Y. Jets, 10/12/14 (22 vs. Baltimore, 1/12/13). **Rushing yards** — 109, vs. San Diego, 10/23/14 (83 vs. Baltimore, 1/12/13). **Longest rush** — 37, twice, last vs. San Diego, 10/23/14 (11 vs. Baltimore, 1/12/13). **Rushing touchdowns** — 2 vs. San Francisco, 10/19/14 (none). **Receptions** — 7, at New England, 11/2/14 (3 vs. Baltimore, 1/12/13). **Receiving yards** — 47 at New England, 11/2/14 (20 vs. Baltimore, 1/12/13). **Longest reception** — 29 vs. Oakland, 9/30/12 (11 vs. Baltimore, 1/12/13). **Receiving touchdowns** — 1, at New England, 11/2/14 (none).

ronnie hil I man's Game-by-Game

(Victories asterisked)

2014 d	enver (12-4)			RU	ISHIN	IG			REC	CEIVII	NG		SCOR	NG
Date	Opponent	P/S	No.	Yds.	Avg.	LG	TD	No.	Yds.	Avg.	LG	TD	2pt.	Pts.
Sep 7	vs. Indianapolis*				IN	ACTIVE								
Sep 14	vs. Kansas City*				DI	D NOT	PLAY							
Sep 21	at Seattle	Р	2	2	1.0	2	0	1	7	7.0	7	0	0	0
Oct 5	vs. Arizona*	Р	15	64	4.3	16	0	0	0	0.0	_	0	0	0
Oct 12	at N.Y. Jets*	S	24	100	4.2	26	0	3	16	5.3	9	0	0	0
Oct 19	vs. San Francisco*	S	14	74	5.3	37t	2	4	29	7.3	11	0	0	12
Oct 23	vs. San Diego*	P 20 109 5.5 37						3	29	9.7	16	0	0	0
Nov 2	at New England	S	10	16	1.6	4	1	7	47	6.7	15t	1	0	12
Nov 9	at Oakland*	S 6 13 2.2 6 0				2	9	4.5	8	0	0	0		
Nov 16	at St. Louis					ACTIVE								
Nov 23	vs. Miami*					ACTIVE								
Nov 30	at Kansas City*					ACTIVE								
Dec 7	vs. Buffalo*					ACTIVE								
Dec 14	at San Diego*					ACTIVE								
Dec 22	at Cincinnati					ACTIVE								
Dec 28	vs. Oakland*	Р	15	56	3.7	13	0	1	2	2.0	2	0	0	0
Regular	Season Totals	8/4	106	434	4.1	37t	3	21	139	6.6	16	1	0	24
Jan 11	vs. Indianapolis+	Р	2	8	4.0	10	0	0	0	0	0	0	0	0
Postseas	on Totals	1/0	2	8	4.0	10	0	0	0	0	0	0	0	0

+AFC Divisional Playoff Game



MALIK JACKSON

7

defensive end

6-5 • 293 • 3RD YR. • TENNESSEE

Born: Jan. 11, 1990, in Northridge, Calif.

HIGH SCHOOL: Birmingham High School, Van Nuys, Calif.

Acquired: Drafted #5 (137th overall), 2012

NFL Year: 3rd • Year with Broncos: 3rd

NFL GAMES PLAYED/STARTED: 46/8 • POSTSEASON GP/GS: 5/4

JACKSON AT A GLANCE:

- A third-year defensive lineman who appeared in 46 regular-season games (8 starts) and five playoff contests (4 starts) during his first three NFL seasons with Denver.
- Played in all 16 regular-season games in 2014 for the second consecutive season, matching his career-high of 42 tackles (33 solo).
- Led the Broncos with 11 tackles for a loss and 15 quarterback hits in 2013 while starting 5-of-16 games played during the regular season.
- Played 14 games as a rookie in 2012, seeing action in more than 100 snaps on defense and contributing five tackles.
- Spent two seasons each at the University of Tennessee (2010-11) and the University of Southern California (2008-09) and played 46 games (24 starts) while collecting 136 tackles (67 solo), 13 sacks (71 yds.), four forced fumbles and one fumble recovery.
- Started 24-of-25 games played for the Volunteers in two seasons, earning first-team All-Southeastern Conference honors following his senior season and second-team all-conference recognition at the conclusion of his junior campaign.
- Appeared in 21 games in two years as a reserve defensive end for Southern California before transferring to Tennessee in 2010.
- Selected by the Broncos in the fifth round (137th overall) of the 2012 NFL Draft.

CAREER TRANSACTIONS: Signed by Denver as a draft choice 5/19/12.



2014: Jackson played in all 16 games (3 starts) for the second consecutive season, matching a career-high with 42 tackles (33 solo) and added 3.0 sacks (20 yds.), four passes defensed and one forced fumble... Was part of a defense that forced an NFL-high 60 three-and-outs on 195 opponent possessions to rank first in the league with its 30.8 percentage... Contributed to a defensive line that allowed just 79.8 rushing yards per game in 2014—the lowest single-season figure in team history and second-best mark in the NFL for the season... Sacked QB Colin Kaepernick for a loss of 9 yards for a third-down stop vs. S.F. (10/19)... Forced a fumble on third-and-8 at Oak. (11/9), which was recovered by Denver and set up a touchdown scoring drive... Made his first start of the season at defensive tackle vs. Mia. (11/23)... Totaled a season-high six solo tackles and brought down QB Kyle Orton for a loss of six yards vs. Buf. (12/7)... Tied a career-high two passes defensed at S.D. (12/14) and vs. Oak. (12/28).

2013: Jackson played all 16 regular-season games (5 starts) and led the team's defensive linemen with 42 tackles... Ranked second on the team with six sacks (43 yds.) and led the club with 11 tackles for a loss and 15 quarterback hits... Added four pass breakups and one forced fumble... Opened all three postseason games for the Broncos, totaling eight tackles (7 solo), one sack (5 yds.) and two passes defensed... Recorded his first NFL sack, splitting a QB takedown with Wesley Woodyard vs. Oak. (9/23)... Registered his first full sack and finished with two quarterback hits at Dal. (10/6)... Sandwiched a pair of sacks around a tackle for a loss to force a three-and-out in the third quarter and finished second on the team with a career-best seven tackles vs. Jac. (10/13)... Made his first NFL start and forced his first career fumble while adding two solo tackles at K.C. (12/1)... Made his first postseason start and finished with three tackles, including a 5-yard sack of Philip Rivers, in Denver's AFC Divisional Playoff Game vs. S.D. (1/12).

2012: Jackson was selected by Denver in the fifth round (137th overall) of the 2012 NFL Draft, Jackson played 14 games as a rookie and totaled five tackles while seeing action in 113 snaps along the defensive line... Made his NFL postseason debut in Denver's AFC Divisional Playoff Game vs. Bal. (1/12).

COLLEGE: Jackson played 46 games (24 starts) at the University of Tennessee (2010-11) and the University of Southern California (2008-09), totaling 136 tackles (67 solo), 13 sacks (71 yds.), four forced fumbles and one fumble recovery... Opened 24-of-25 games played for the Volunteers in two seasons, earning first-team All-Southeastern Conference honors as a senior and second-team all-conference recognition as a junior... Led the Volunteers in sacks (2.5), quarterback hurries (10) and tackles for a loss (11) during his senior campaign... Contributed as a reserve defensive lineman for USC, seeing action in 21 games and combining for 22 tackles (15 solo), 5.5 sacks (30 yds.) and two forced fumbles.

PERSONAL: Jackson tallied 103 tackles and 14.5 sacks as a senior at Birmingham High School in Van Nuys,

Calif., and earned All-L.A. City and All-West Valley League co-Defensive MVP honors... Helped lead Birmingham to the 2006 L.A. City title with 10.5 sacks as a junior in 2006... Jackson's twin brother, Marquis, was an all-conference defensive end for Texas Southern University from 2010-11... Malik Jackson was born on Jan. 11, 1990, in Northridge, Calif.

	j	ack	SO	n's	Reg	gul ai	Sea	so	n R	ec	ord			
Year Club 2012 Denver 2013 Denver 2014 Denver CAREER TOTALS	G 14 16 16 46	S 0 5 3 8	UT 3 30 33 66	A 2 12 9 23	TT 5 42 42 89	S-Yds. 0-0 6-43 3-20 9-63	I-Yds. 0-0 0-0 0-0 0-0	PD 0 4 4 8	FF 0 1 1 2	FR 0 0 0 0	TD-Int. 0 0 0 0 0	TD-FR 0 0 0 0 0	S 0 0 0 0	Pts. 0 0 0
		j a	cks	sor	n's F	osts	easo	on F	Rec	cor	d			
Year Club 2012 Denver 2013 Denver 2014 Denver CAREER TOTALS	G 1 3 1 5	\$ 0 3 1 4	UT 0 7 1 8	A 0 1 3 4	TT 0 8 4 12	S-Yds. 0-0 1-5 0-0 1-5	I-Yds. 0-0 0-0 0-0 0-0	PD 0 2 0 2	FF 0 0 0 0	FR 0 0 0 0	TD-Int. 0 0 0 0	TD-FR 0 0 0 0 0	\$ 0 0 0	Pts. 0 0 0
i ackson's single-game highs														

(Postseason in parentheses)

Tackles — 7 vs. Jacksonville, 10/13/13 (5 vs. Seattle, 2/2/14). Sacks — 2 vs. Jacksonville, 10/13/13 (1 vs. San Diego, 1/12/14). Sack yards — 12 vs. Jacksonville, 10/13/13 (5 vs. San Diego, 1/12/14). Passes defensed — 2, three times, last vs. Oakland, 12/28/14 (1, twice, last vs. Seattle, 2/2/14).

Mal ik Jackson's Game-by-Game

(Victories asterisked)

2014 D	enver (12-4)		TA	CKLE	ES						
Date	Opponent	P/S	UT	Α	TT	S-Yds.	I-Yds.	PD	FF	FR	
Sep 7	vs. Indianapolis*	Р	1	1	2	0.5-3.5	0-0	0	0	0	
Sep 14	vs. Kansas City*	Р	1	0	1	0-0	0-0	0	0	0	
Sep 21	at Seattle	Р	0	5	5	0-0	0-0	0	0	0	
Oct 5	vs. Arizona*	Р	1	1	2	0.5-1.5	0-0	0	0	0	
Oct 12	at N.Y. Jets*	Р	3	1	4	0-0	0-0	0	0	0	
Oct 19	vs. San Francisco*	Р	1	0	1	1-9	0-0	0	0	0	
Oct 23	vs. San Diego*	Р	1	0	1	0-0	0-0	0	0	0	
Nov 2			1	1	2	0-0	0-0	0	0	0	
Nov 9	Nov 9 at Oakland*		1	0	1	0-0	0-0	0	1	0	
Nov 16	at St. Louis	Р	5	0	5	0-0	0-0	0	0	0	
Nov 23	vs. Miami*	S	3	0	3	0-0	0-0	0	0	0	
Nov 30	at Kansas City*	Р	0	0	0	0-0	0-0	0	0	0	
Dec 7	vs. Buffalo*	Р	6	0	6	1-6	0-0	0	0	0	
Dec 14	at San Diego*	Р	2	0	2	0-0	0-0	2	0	0	
Dec 22	at Cincinnati	S	5	0	5	0-0	0-0	0	0	0	
Dec 28	vs. Oakland*	S	2	0	2	0-0	0-0	2	0	0	
Regular	Season Totals	16/3	33	9	42	3-20	0-0	4	1	0	
Jan 11	vs. Indianapolis+	S	1	3	4	0-0	0-0	0	0	0	
Postseas	son Totals	1/1	1	3	4	0-0	0-0	0	0	0	

+AFC Divisional Playoff Game



STEVEN JOHNSON

I inebacker

6-1 • 237 • 3RD YR. • KANSAS

BORN: March 28, 1988, in Wallingford, Pa.

HIGH SCHOOL: Strath Haven High School, Wallingford, Pa.

Acquired: College Free Agent, 2012

NFL Year: 3rd • Year with Broncos: 3rd

NFL Games Played/Started: 41/7 • Postseason GP/GS: 5/1

JOHNSON AT A GLANCE:

- A third-year linebacker who played 41 regular-season (7 starts) games and made 27 special-teams stops in his first three NFL seasons with Denver.
- Appeared in 14 regular-season games (7 starts) for the Broncos in 2014, totaling career-highs in tackles (22) and special-teams tackles (10), while recording his first QB takedown and fumble recovery.
- Tied for second on the team with seven special-teams tackles and blocked a punt that he returned for a touchdown in 2013.
- Totaled 10 special-teams stops in 2011 to become just the third rookie since at least 1994 (LB Wesley Woodyard, 2008; S Darcel McBath, 2009) to lead the Broncos in that category.
- Finished his four-year career at the University of Kansas with 229 tackles, 6.5 tackles for a loss and two sacks.
- Led the Big 12 Conference and ranked 21st in the nation with 124 tackles as a senior captain for the Jayhawks in 2011.
- Entered the NFL with Denver as a college free agent on May 3, 2012.

CAREER TRANSACTIONS: Signed by Denver as a college free agent 5/3/12.



2014: Johnson played in 14 regular-season games (7 starts), totaling a career-high 22 tackles (13 solo), 0.5 sacks and 10 special-teams tackles... Recovered a muffed punt by the Jets in the second quarter at NYJ (10/12) to set the Broncos' offense up at the Jets' 43-yard line... Recorded two solo tackles at Oak. (11/9) in his first career start... Notched a career-high six tackles (3 solo) at STL (11/16)... Recorded his first career QB takedown vs. Buf. (12/7)... Led the team with six tackles (5 solo) in his first career postseason start vs. Ind. (1/11).

2013: Johnson played all 16 regular-season games for the first time in his career, making one defensive stop and tying for second on the team with seven special-teams tackles... Appeared in all three postseason contests for the Broncos... Tied for the team lead and set a career high with three special-teams tackles at NYG (9/15).... Blocked a punt and returned it 17 yards for a touchdown and added a special-teams tackle vs. Phi. (9/29)... Made his first career defensive tackle vs. K.C. (11/17), stopping Jamaal Charles for no gain on 3rd-and-goal from the Denver 1-yard line and forcing the Chiefs to settle for a field goal.

2012: Johnson, who entered the NFL with the Broncos as a college free agent on May 3, played 11 regular-season games and tied for the team lead with 10 special-teams tackles in addition to seeing a handful of snaps on defense... Became just the third Broncos rookie since at least 1994 to lead the team in special-teams stops... Matched a career high with two special-teams tackles and forced a special teams fumble at Bal. (12/16)... Saw action in Denver's AFC Divisional Playoff Game vs. Bal. (1/12) and contributed a special-teams tackle.

COLLEGE: Johnson finished his four-year career at the University of Kansas with 229 tackles, 6.5 tackles for a loss and two sacks... Led the Jayhawks in tackles each of his final two seasons... Led the Big 12 Conference and ranked 21st in the country in tackles with 124 stops his senior season, while serving as a team captain... Tallied 95 tackles as a junior, including 4.5 for a loss and two sacks... Played in 10 games as a sophomore, recording nine stops on defense and contributing on special teams.

PERSONAL: Johnson earned all-state honors at Strath Haven High School in Wallingford, Pa., after leading the state in tackles (123) as a senior while also seeing time at running back... Named Defensive MVP and earned all-county honors as a senior... Competed in basketball and track for three years in high school... Majored in economics at Kansas, with a business minor... Named a 2014 Denver Broncos Community Champion Award winner for his contributions off the field... Steven Johnson was born on March 28, 1988, in Wallingford, Pa.

	j OHNSON's Regul ar Season Record														
Year	Club	G	S	UT	Α	TT	S-Yds.	I-Yds.	PD	FF	FR	TD-Int.	TD-FR	S	Pts.
2012	Denver	11	0	0	0	0	0-0	0-0	0	0	0	0	0	0	0
2013	Denver	16	0	1	0	1	0-0	0-0	0	0	0	0	0	0	0
2014	Denver	14	7	13	9	22	0.5-0.5	0-0	0	0	1	0	0	0	0
CAREE	R TOTALS	41	7	14	9	23	0.5-0.5	0-0	Ō	Ó	1	Ō	Ô	0	O

ADDITIONAL STATISTICS: Special-teams tackles — 2012 (10), 2013 (7), 2014 (10), TOTAL (27). Special-teams forced fumbles — 2012 (1), TOTAL (1). Blocked a punt and returned it 17 yards for a touchdown vs. Philadelphia 9/29/13.

	j OHNSON's postSeason Record														
Year Club	G	S	UT	Α	TT	S-Yds.	I-Yds.	PD	FF	FR	TD-Int.	TD-FR	S	Pts.	
2012 Denver	1	0	0	0	0	0-0	0-0	0	0	0	0	0	0	0	
2013 Denver	3	0	0	0	0	0-0	0-0	0	0	0	0	0	0	0	
2014 Denver	1	1	5	1	6	0-0	0-0	0	0	0	0	0	0	0	
CAREER TOTALS	5	1	5	1	6	0-0	0-0	Ŏ	Ŏ	Ŏ	Ŏ	Ŏ	Ŏ	Ŏ	

ADDITIONAL STATISTICS: Special-teams tackles — 2012 (1), 2014 (1), TOTAL (2).

j ohnsON'S singl e-game highs


(Postseason in parentheses)

Tackles — 6 at St. Louis, 11/16/14 (6 vs. Indianapolis, 1/11/15). **Sacks** — 0.5 vs. Buffalo, 12/7/14 (none). **Special-teams tackles** — 3 at N.Y. Giants, 9/15/13 (1, twice, last vs. Indianapolis, 1/11/15).

Steven Johnson's Game-by-Game

2014 D	2014 Denver (12-4) TACKLES													
Date	Opponent	P/S	UT	Α	TT	S-Yds.	I-Yds.	PD	FF	FR				
Sep 7	vs. Indianapolis*	Р	0	1	1	0-0	0-0	0	0	0				
Sep 14	vs. Kansas City*	Р	1	0	1	0-0	0-0	0	0	0				
Sep 21	at Seattle	Р	0	0	0	0-0	0-0	0	0	0				
Oct 5	vs. Arizona*	Р	0	0	0	0-0	0-0	0	0	0				
Oct 12	at N.Y. Jets*	Р	0	0	0	0-0	0-0	0	0	0				
Oct 19	vs. San Francisco*	Р	0	0	0	0-0	0-0	0	0	0				
Oct 23	vs. San Diego*			INA	CTIVE									
Nov 2 at New England				INA	CTIVE									
Nov 9	at Oakland*	S	2	0	2	0-0	0-0	0	0	0				
Nov 16	at St. Louis	S	3	3	6	0-0	0-0	0	0	0				
Nov 23	vs. Miami*	Р	0	0	0	0-0	0-0	0	0	0				
Nov 30	at Kansas City*	S	2	0	2	0-0	0-0	0	0	0				
Dec 7	vs. Buffalo*	S	1	2	2 3	0.5-0.5	0-0	0	0	0				
Dec 14	at San Diego*	S	2	0	2	0-0	0-0	0	0	0				
Dec 22	at Cincinnati	S	1	2	3	0-0	0-0	0	0	0				
Dec 28	vs. Oakland*	S	1	1	2	0-0	0-0	0	0	0				
Regular	Season Totals	14/7	13	9	22	0.5-0.5	0-0	0	0	0				
Jan 11	vs. Indianapolis+	S	5	1	6	0-0	0-0	0	0	0				
Postseas	on Totals	1/1	5	1	6	0-0	0-0	0	0	0				

⁺AFC Divisional Playoff Game



DOMINIQUE JONES

6-3 • 270 • 3RD **Y**R. • **SHEPHERD BORN:** Aug. 15, 1987, in San Diego

HIGH SCHOOL: Horizon Christian Academy, San Diego

Acquired: Free Agent, 2014

NFL Year: 3rd • Year with Broncos: 1st

NFL GAMES PLAYED/STARTED: 13/3

tight end

JONES AT A GLANCE:

- A third-year tight end who has appeared in 13 career games (3 starts) with Indianapolis (2012-13), Kansas City (2013) and Denver (2014), totaling three receptions for 42 yards (14.0 avg.).
- Spent 13 weeks of the 2014 regular season competing on the Broncos' practice squad.
- Earned All-America third-team honors and was a second-team all-conference selection his senior year after totaling 403 yards on 34 receptions (11.9 avg.) with nine touchdowns.
- Signed by Denver as a free agent on Sept. 9, 2014
- Entered the NFL with Indianapolis as a college free agent on April 30, 2012.

CAREER TRANSACTIONS: Signed by Indianapolis as a college free agent 4/30/12; Waived by Indianapolis 10/8/12; Signed by Indianapolis (practice squad) 10/10/12; Waived by Indianapolis 10/16/12; Signed by Miami (practice squad) 10/23/12; Waived by Miami 11/19/12; Signed by Indianapolis 11/21/12; Waived by Indianapolis 12/3/12; Signed by Indianapolis (practice squad) 12/4/12; Signed by Indianapolis 1/7/13; Waived by Indianapolis 8/31/13; Signed by Indianapolis (practice squad) 9/1/13; Signed by Indianapolis (active roster) 9/3/13; Waived by Indianapolis 10/22/13; Signed by Kansas City (practice squad) 10/30/13; Signed by Kansas City (active roster) 12/7/13; Placed on Injured Reserve/Non-Football Injury 12/17/13; Activated from PUP 2/3/14; Waived by Kansas City 3/6/14; Signed by Buffalo 7/26/14; Waived by Buffalo 8/29/14; Signed by Denver (practice squad) 9/914; Signed by Denver (active roster) 12/13/14; Waived by Denver 12/16/14; Signed by Denver 12/18/14.



2014: Jones competed on the Broncos' practice squad for 13 weeks this season before being promoted to the active roster and appearing in one game for Denver... Made his Broncos debut at S.D. (12/14), playing four offensive snaps.

2013: Jones played in six games (2 starts), totaling two receptions for 34 yards (17.0 avg.) for the Indianapolis Colts before being waived and signed to Kansas City's practice squad on Oct. 30... Promoted to Chiefs' active roster on Dec. 7 and saw action in two games.

2012: Jones appeared in four games (1 start) for Indianapolis before being waived and signed to Miami's practice squad on Oct. 23... Recorded his first career reception for eight yards in his first career start for the Colts at Chi. (9/9)... Spent the majority of the season competing on the Colts' and Dolphins' practice squads.

COLLEGE: Jones totaled 34 receptions for 403 yards (11.9 avg.) with nine touchdowns as a senior at Shepherd University... Helped the team win a school-record 12 games while reaching the Division II National Semifinals his senior year. Earned All-America third-team honors and second-team all-conference honors for his senior year campaign.

<u>PERSONAL:</u> Played with the Reading Express of the Indoor Football League and the Sacramento Mountain Lions of the United Football League following his collegiate career... Dominique Jones was born on Aug. 15, 1987, in San Diego.

	JONES' Regul ar Season Record														
					REC	CEIVING					SCOR	ING			
Year	Club	G	S	No.	Yds.	Avg.	LG	TD	TD	TDr	TDp	TDrt	2pt	Pts.	
2012	Indianapolis	4	1	1	8	8.0	8	0	0	0	Ö	0	0	0	
2013	Indianapolis	6	2	2	34	17.0	21	0	0	0	0	0	0	0	
2013	Kansas City	2	0	0	0	0.0	_	0	0	0	0	0	0	0	
2014	Denver	1	0	0	0	0.0	_	0	0	0	0	0	0	0	
CARE	ER TOTALS	13	3	3	42	14.0	21	0	0	0	0	0	0	0	

JONES' Single-Game Highs

(Postseason in parentheses)

Receptions — 2 vs. Miami, 9/15/13 (none). **Receiving yards** — 21 vs. Seattle, 10/6/13 (none). **Longest reception** — 21 vs. Seattle, 10/6/13 (none).



DOMINIQUE JONES' Game-by-Game

2014 de	enver (12-4)		RE	CEIVIN	IG		SCOR	RING
Date Game 1 Games 2-	Opponent 13	P/S		. Avg . /ITH A TE/ TICE SQU <i>A</i>		TD	2pt.	Pts.
Dec 14 Dec 22 Dec 28	at San Diego* at Cincinnati vs. Oakland*	Р	0 INACT INACT	–	_	0	0	0
Regular S Jan 11	Season Totals vs. Indianapolis+	1/0	0 Inact	0.0 IVE	_	0	0	0
Postsease +AFC Divi	on Totals sional Playoff Game	0/0	0	0.0	_	0	0	0



TERRANCE KNIGHTON

defensive tackl e

6-3 • 331 • 6TH YR. • TEMPLE

BORN: July 4, 1986, in Hartford, Conn.

HIGH SCHOOL: Milford Academy, New Berlin, N.Y.

Acquired: Unrestricted Free Agent (Jacksonville), 2013

NFL YEAR: 6th • YEAR WITH BRONCOS: 2nd

NFL GAMES PLAYED/STARTED: 93/81 • POSTSEASON GP/GS: 4/4

KNIGHTON AT A GLANCE:

- A sixth-year defensive tackle who started 81-of-93 career games during his first six NFL seasons with Jacksonville (2009-12) and Denver (2013-14) and totaled 323 tackles (187 solo), 12.5 sacks (79.5 yds.), two interceptions (-1 yds.), 13 passes defensed, three forced fumbles and one fumble recovery.
- Started every game for the Broncos his first two seasons with the club and totaled 61 tackles (36 solo), five sacks (31.5 yds.), one interception (2 yds.) and one fumble recovery.
- Tallied 59 quarterback pressures in his first four seasons for the Jaguars, including 57 pressures during the last three seasons to rank second on the team during that span.
- Played under Broncos Defensive Coordinator Jack Del Rio in Jacksonville from 2009-11, starting all 45 games he appeared in for the former Jaguars head coach.
- Became the first defensive lineman in Jaguars history to start all 16 games as a rookie.
- Played 46 games (34 starts) at Temple University and totaled 26 career tackles for a loss as a three-year starter for the Owls.
- Joined the Broncos as an unrestricted free agent (Jacksonville) on March 14, 2013.
- Selected by Jacksonville in the third round (72nd overall) of the 2009 NFL Draft.

CAREER TRANSACTIONS: Signed by Jacksonville as a draft choice 7/31/09; Signed by Denver as an unrestricted free agent 3/14/13.



2014: Knighton, who was named team captain prior to the season as voted on by his teammates, started all 16 regular-season games for the second consecutive season, totaling 30 tackles (18 solo), two sacks (13.5 yds.) and three passes defensed... Was part of a defense that forced an NFL-high 60 three-and-outs on 195 opponent possessions to rank first in the league with its 30.8 percentage... Contributed to a defensive line that allowed just 79.8 rushing yards per game in 2014—the lowest single-season figure in team history and second-best mark in the NFL that season... Recorded a career-high two passes defensed vs. K.C. (9/14) including one on fourth-and-2 to prevent a potential game-tying TD pass from QB Alex Smith to WR Dwayne Bowe... Blocked a field goal attempt in the third quarter at Sea. (9/21)... Recorded his 300th career tackle in the first quarter vs. Ari. (10/5)... Recorded his first sack of the season vs. S.D. (10/23) when he brought down QB Philip Rivers with DE Derek Wolfe for a loss of two yards... Brought down QB Ryan Tannehill vs. Mia. (11/23) for a loss of 12 yards... Broke up a pass from QB Alex Smith in the third quarter at K.C. (11/30), which was intercepted by DE DeMarcus Ware and set up a Broncos scoring drive.

2013: Knighton started all 16 regular-season games in his first season with the Broncos, finishing with 31 tackles (18 solo), three sacks (18 yds.), one interception (2 yds.), five tackles for a loss, seven quarterback hits, one pass defensed and one fumble recovery... Opened all three playoff games, totaling 12 tackles (10 solo) and one sack (10 yds.)... Made a pair of tackles, including one sack and a team-high three QB hits vs. Was. (10/27)... Registered a sack for his third consecutive game, dropping Philip Rivers for a 3-yard loss at S.D. (11/10)... Recovered his first career fumble and returned it 13 yards at N.E. (11/25)... Made his second career interception on a pass deflected by Von Miller vs. Ten. (12/8)... Posted three tackles and one QB hit in his postseason debut in Denver's AFC Divisional Playoff Game vs. S.D. (1/12)... Tied for third on the team with four tackles, including two for a loss and one fourth-down sack of quarterback Tom Brady in Denver's AFC Championship Game vs. N.E. (1/19)... Made five tackles, including one for a loss, in Super Bowl XLVIII vs. Sea. (2/2).

2012: Knighton played all 16 games (5 starts) for the third time in his career and totaled 61 tackles (31 solo), two sacks (12 yds.), three passes defensed and two forced fumbles... Ranked second on the Jaguars with 17 quarterback pressures.

2011: Knighton started all 13 games played and tallied 61 tackles (38 solo) and one pass defensed while ranking third on the club with 17 quarterback pressures... Missed Games 9-11 with an ankle injury... Totaled 10 tackles (4 solo) at NYJ (9/18) to represent the third double-digit output of his career.

2010: Knighton opened all 16 games for the second consecutive season to begin his career and recorded a career-high 85 tackles (53 solo), four sacks (27 yds.), one interception (-3 yds.) and four passes defensed...

Ranked third on the club with 23 quarterback pressures and tied for fifth among AFC defensive tackles with his four sacks... Notched a career-best 11 tackles (9 solo) vs. Ten. (10/18)... Posted his first career interception at Dal. (10/31).

2009: Selected by Jacksonville in the third round (72nd overall) of the 2009 NFL Draft, Knighton became the first defensive lineman in team history to start every game as a rookie... Recorded 53 tackles (29 solo), 1.5 sacks (9 yds.), one pass defensed and one forced fumble... Played every defensive snap and added four tackles in his NFL debut at Ind. (9/13).

COLLEGE: Knighton started three seasons at Temple University and totaled 184 tackles (105 solo), seven sacks, 26 tackles for a loss, three forced fumbles, six fumble recoveries and four blocked kicks in 46 games played (34 starts)... Accumulated at least 50 tackles in each of his final three seasons for the Owls, earning the team's defensive MVP honor as a junior and serving as a team captain his senior season.

<u>PERSONAL:</u> Knighton attended Windsor (Conn.) High School, where he was a two-year letterman at defensive end and tight end... Earned all-state honors in football as a junior and was named an All-CCC West League selection on the hardwood... Spent the 2004 season at Milford Academy in New Berlin, N.Y.... Named the 2014 winner of the Darrent Williams Good Guy Award, an award given for accountability and accessibility in the day-to-day workings of the season presented by the Denver chapter of the Pro Football Writers of America... Terrance Knighton was born on July 4, 1986, in Hartford, Conn.

	knighton's REGULAR SEASON Record														
Year	Club	G	S	UT	Α	TT	S-Yds.	I-Yds.	PD	FF	FR	TD-Int.	TD-FR	S	Pts.
2009	Jacksonville	16	16	29	24	53	1.5-9	0-0	1	1	0	0	0	0	0
2010	Jacksonville	16	16	53	34	87	4-27	1-3	4	0	0	0	0	0	0
2011	Jacksonville	13	13	38	23	61	0-0	0-0	1	0	0	0	0	0	0
2012	Jacksonville	16	4	31	30	61	2-12	0-0	3	2	0	0	0	0	0
2013	Denver	16	16	18	13	31	3-18	1-2	1	0	1	0	0	0	0
2014	Denver	16	16	18	12	30	2-13.5	0-0	3	0	0	0	0	0	0
CARE	R TOTALS	93	81	187	136	323	12.5-79.5	2-1	13	3	- 1	0	0	0	0

ADDITIONAL STATISTICS: Blocked field goals — 2014 (1), TOTAL (1).

	knighton's PostSEASON Record														
Year Club	G	S	UT	Α	TT	S-Yds.	I-Yds.	PD	FF	FR	TD-Int.	TD-FR	S	Pts.	
2013 Denver	3	3	10	2	12	1-10	0-0	0	0	0	0	0	0	0	
2014 Denver	1	1	1	2	3	0-0	0-0	0	0	0	0	0	0	0	
CAREER TOTALS 4 4 11 4 15 1-10 0-0 0 0 0 0 0 0 0															

knighton'S Singl e-Game Highs

(Postseason in parentheses)


Tackles — 11 vs. Tennessee, 10/18/10 (5 vs. Seattle, 2/2/14). **Sacks** — 1.5 vs. Philadelphia, 9/26/10 (1 vs. New England, 1/19/14). **Sack yards** — 21.5 vs. Philadelphia, 9/26/10 (10 vs. New England, 1/19/14). **Passes defensed** — 2, vs. Kansas City, 9/14/14 (none). **Interceptions** — 1, twice, last vs. Tennessee, 12/8/13 (none). **Interception return yards** — 2 vs. Tennessee, 12/8/13 (none).

terrance knighton's Game-by-Game

(Victories asterisked)

2014 D	ENVER (12-4)		T/	ACKLE	ES						
Date	Opponent	P/S	UT	Α	TT	S-Yds.	I-Yds.	PD	FF	FR	
Sep 7	Indianapolis*	S	0	2	2	0-0	0-0	0	0	0	
Sep 14	vs. Kansas City*	S	2	0	2	0-0	0-0	2	0	0	
Sep 21	at Seattle	S	0	2	2	0-0	0-0	0	0	0	
Oct 5	vs. Arizona*	S	3	0	3	0-0	0-0	0	0	0	
Oct 12	at N.Y. Jets*	S	1	2	3	0-0	0-0	0	0	0	
Oct 19	vs. San Francisco*	S	0	1	1	0-0	0-0	0	0	0	
Oct 23	vs. San Diego*	S	1	1	2	0.5-1	0-0	0	0	0	
Nov 2	at New England	S	1	0	1	0-0	0-0	0	0	0	
Nov 9	at Oakland*	S	1	0	1	0-0	0-0	0	0	0	
Nov 16	at St. Louis	S	1	1	2	0-0	0-0	0	0	0	
Nov 23	vs. Miami*	S	3	0	3	1-12	0-0	0	0	0	
Nov 30	at Kansas City*	S	0	1	1	0-0	0-0	1	0	0	
Dec 7	vs. Buffalo*	S	0	1	1	0.5-0.5	0-0	0	0	0	
Dec 14	at San Diego*	S	1	1	2	0-0	0-0	0	0	0	
Dec 22	at Cincinnati	S	3	0	3	0-0	0-0	0	0	0	
Dec 28	vs. Oakland*	S	1	0	1	0-0	0-0	0	0	0	
Regular	Season Totals	16/16	18	12	30	2-13.5	0-0	3	0	0	
Jan 11	vs. Indianapolis+	S	1	2	3	0-0	0-0	0	0	0	
Postseas	on Totals	1/1	1	2	3	0-0	0-0	0	0	0	

+AFC Divisional Playoff Game



CODY LATIMER

....

Wide Receiver

6-2 • 215 • INDIANA

BORN: Oct. 10, 1992, in Dayton, Ohio

HIGH SCHOOL: Jefferson Township High School, Dayton, Ohio

Acquired: Draft #2 (56th overall), 2014

NFL Year: Rookie • Year with Broncos: 1st

NFL GAMES PLAYED/STARTED: 8/0

LATIMER AT A GLANCE:

- A rookie wide receiver who saw limited action on special teams and offense in eight games his first season, totaling two receptions for 23 yards (11.5 avg.) and two kickoff returns for 22 yards (11.0 avg.).
- Opened 24-of-32 games at Indiana University and finished his collegiate career ranked seventh in school history in receptions (135) and yards (2,042).
- Made at least one catch in every game played for Indiana, tying for the fourth most 100-yard receiving games (7) by a Hoosier.
- Named Indiana's Most Valuable Player as a junior in 2013 and received second-team All-Big Ten Conference recognition after posting 72 receptions for 1,096 yards (15.2 avg.) with nine touchdowns.
- Selected as ESPN's All-America Player of the Week after catching 11 catches for 189 yards (17.2 avg.) with three touchdowns in a 52-35 win vs. Illinois (11/9/13).
- Earned second-team all-conference recognition as a sophomore in 2012 after leading the Hoosiers with 805 yards and six touchdowns on 52 receptions (15.8 avg.).
- Played wide receiver and defensive back at Jefferson Township High School in Dayton, Ohio, where he totaled 18 touchdowns as a senior to earn first-team all-conference accolades.
- Selected by the Broncos in the second round (56th overall) of the 2014 NFL Draft.

CAREER TRANSACTIONS: Signed by Denver as a draft choice 6/2/14.



2014: Latimer played in eight regular-season games totaling two receptions for 23 yards (11.5 avg.) and 22 yards on two kickoff returns (11.0 avg.)... Made his Broncos debut in the season opener vs. Ind. (9/7) and saw action in 10 special-teams plays... Recorded his first career kickoff return (8 yds.) at N.E. (11/2)... Hauled in his first career reception at Oak. (11/9)... Returned a kickoff for a career-long 14 yards at K.C. (11/30) to set the offense up at Denver's 41-yard line to start the ensuing scoring drive.

COLLEGE: Latimer played in 32 games (24 starts) at Indiana University and finished his collegiate career ranked seventh in school history in receptions (135) and yards (2,042)... Made at least one catch in every game played for the Hoosiers, tying for the fourth most 100-yard receiving games (7) at Indiana... Started all 12 games as a senior and led_the team with 72 receptions for 1,096 yards (15.2 avg.) with nine touchdowns... Named a second-team All-Big Ten Conference selection for the second consecutive season and was recognized as Indiana's Anthony Thompson Most Valuable Player... Recorded five 100-yard receiving games and caught at least three passes in all but one contest... Opened 10-of-12 games his junior year and led the team with 805 yards and six touchdowns on 52 catches (15.8 avg.) to earn second-team all-conference honors... Appeared in eight games (2 starts) for Indiana as a true freshman and contributed 12 receptions for 141 yards (11.8 avg.) with two touchdowns.

<u>HIGH SCHOOL:</u> Latimer competed at wide receiver and defensive back at Jefferson Township High School in Dayton, Ohio, where he was named a first-team all-conference selection following his senior season... Scored 12 offensive touchdowns, one defensive touchdown and five special-teams touchdowns during his final prep campaign.

<u>PERSONAL:</u> Latimer majored in general studies at Indiana... His late father, Colby Latimer, was a member of the Bowling Green football team in 1986... Cody Derek Latimer was born on Oct. 10, 1992, in Dayton, Ohio.


I atimer's REGULA	R SEASON Re	cord
RECEIVING	PUNT RETURNS	KICKOFF RETURNS

No. Yds. Avg. No. Yds. Avg. LG TD. Club LG TD No. Yds. Avg. LG TD Year 2014 Denver 0 23 11.5 14 0 0 0 0.0 0 22 11.0 14 **CAREER TOTALS** 22 11.0 23 11.5 0.0



cody I atimer's career Game-by-Game

2014 d	enver (12-4)								KICK RETURNS				SCORING			
Date	Opponent	P/S	No.	Yds.	Avg.	LG	TD	No.	Yds.	Avg.	LG	TD	2pt.	Pts.		
Sep 7	vs. Indianapolis*	Р	0	0	0.0	—	0	0	0	0.0	_	0	0	0		
Sep 14	vs. Kansas City*				NACTIVE											
Sep 21	at Seattle				NACTIVE											
Oct 5	vs. Arizona*				NACTIVE											
Oct 12	at N.Y. Jets*				NACTIVE											
Oct 19 vs. San Francisco* INACTIVE																
Oct 23	vs. San Diego*	Р	0	0	0.0	_	0	0	0	0.0	_	0	0	0		
Nov 2	at New England	Р	0	0	0.0	_	0	1	8	8.0	8	0	0	0		
Nov 9	at Oakland*	Ρ	1	9	9.0	9	0	0	0	0.0	_	0	0	0		
Nov 16	at St. Louis			11	NACTIVE											
Nov 23	vs. Miami*	Р	0	0	0.0	_	0	0	0	0.0	_	0	0	0		
Nov 30	at Kansas City*	Р	0	0	0.0	_	0	1	14	14.0	14	0	0	0		
Dec 7	vs. Buffalo*			11	NACTIVE											
Dec 14	at San Diego*			11	NACTIVE											
Dec 22	at Cincinnati	Р	0	0	0.0	_	0	0	0	0.0	_	0	0	0		
Dec 28	vs. Oakland*	Р	1	14	14.0	14	0	0	0	0.0	_	0	0	0		
Regular	Season Totals	8/0	2	23	11.5	14	0	2	22	11.0	14	0	0	0		
Jan 11	vs. Indianapolis+			11	NACTIVE											
Postseas	on Totals	0/0	0	0	0.0	_	0	0	0	0.0	_	0	0	0		
+AFC Div	risional Playoff Game															



PEYTON MANNING

....

quar ter back

18's TROPHY CASE

NFL MVP (5) 2003-04, '08-09, '13

Super Bowl XLI MVP..... 2006

Pro Bowls (14) . .1999-2000, '02-10, '12-14

All-Pro (1st Team) (7). .2003-05, '08-09, '12-13

All-Pro (2nd Team) (3)... 1999-2000, '06

Comeback Player of the Year 2012

6-5 • 230 • 17th Yr. • Tennessee

BORN: March 24, 1976, in New Orleans

HIGH SCHOOL: Isidore Newman High School, New Orleans

Acquired: Free Agent, 2012

NFL Year: 17th • Year with Broncos: 3rd

NFL GAMES PLAYED/STARTED: 256/256 • POSTSEASON GP/GS: 24/24

MANNING AT A GLANCE:

- A 17th-year quarterback and the NFL's only five-time Most Valuable Player whose 14 Pro Bowl selections are the most in league history at his position (tied for first among all players).
- Passed Brett Favre for the most passing touchdowns (509) in pro football history and ended the 2014 season with an NFL-record 530 career passing scores.
- Finished the 2014 season ranked second in NFL history in passing yards (69,691), completions (5,927) and pass attempts (9,049).
- Recorded his 14th 4,000-yard passing season in 2014 to represent the most in NFL hsitory.
- Threw his 100th touchdown as a Bronco in his 35th game with the club to become the fastest player in NFL history to reach 100 touchdown passes with a team.
- Leads the NFL in wins (38), touchdown passes (131) and completion percentage (67.7) in his three seasons with the Broncos after spending his first 14 years with the Indianapolis Colts.
- Joins Brett Favre) as the only quarterbacks in NFL history to beat each of the 32 current NFL franchises.
- Named MVP by the Associated Press for the fifth time in his career in 2013 after setting league single-season records for passing yards (5,477) and touchdown passes (55) while directing the highest-scoring offense (606 pts.) in NFL history.
- Totaled the second-most overall wins (179) by a quarterback in NFL annals, including a league-record 13 double-digit victory seasons.
- Won three AFC Championships (Indianapolis—2006, '09; Denver—2013), joining Craig Morton and Kurt Warner as the only quarterbacks to lead multiple teams to the Super Bowl.
- Led his teams to the playoffs a league-record 14 times in 16 seasons played, compiling the most passing yards (6,800) in NFL postseason history.
- Owns the most career game-winning drives in the fourth quarter or overtime (51) since the 1970 NFL merger.
- Named NFL Comeback Player of the Year by the Associated Press and finished as the runner-up for MVP following his first season with the Broncos in 2012 in which he led the team to its second consecutive AFC West title and the AFC's No. 1 seed.
- Selected to the NFL's All-Decade Team for the 2000s as chosen by the Pro Football Hall of Fame Selection Committee.
- Voted Super Bowl XLI MVP (2006 season) after leading the Colts to their first World Championship since 1970 in a 29-17 win over the Bears.
- Named AFC Offensive Player of the Week on 27 occasions while being selected as AFC Offensive Player of the Month eight times—both NFL records.
- Posted at least 300 yards in 99 total games (91 reg. season, 9 postseason) and three or more touchdowns in 92 combined games (86 reg. season, 6 postseason), setting all-time NFL marks in both categories.
- Received the Byron "Whizzer" White Humanitarian Award in 2004 in addition to being named the Walter Payton NFL Man of the Year in 2005, *Sports Illustrated's* Sportsman of the Year in 2013 and the 2015 Bart Starr Award Winner.
- His jersey No. 18 is technically retired by the Broncos, but former quarterback Frank Tripucka gave Manning his blessing to wear the number.

The second



- Started 45-of-48 games at the University of Tennessee and set 33 school records, eight Southeastern Conference marks and two NCAA standards.
- Led the Volunteers to an SEC Championship as a senior in 1997 and finished as the Heisman trophy runner-up and a consensus All-American.
- Joined the Broncos as an unrestricted free agent on March 20, 2012.
- Selected by Indianapolis in the first round (1st overall) of the 1998 NFL Draft.

CAREER TRANSACTIONS: Signed by Indianapolis as a draft choice 7/29/98; Released by Indianapolis 3/7/12; Signed by Denver 3/20/12.

2014: Manning started all 16 regular-season games, earning his NFL record-tying 14th Pro Bowl selection after totaling 4,727 yards passing on 395 completions with 39 touchdowns and a passer rating of 101.5... Tied center Bruce Matthews and tight end Tony Gonzalez for the most Pro Bowl selections in NFL history... Set the NFL's all-time passing touchdown record in the first half vs. S.F. (10/19) with his 509th career scoring toss.... Became just the eighth player since 1943 to hold the NFL record, doing so in his 246th career regular-season game played (8,659th career attempt)... Surpassed 4,000 passing yards on the season for the 14th time in his career to extend his NFL record in that category... Topped 3,000 passing yards for his 16th season, which ranks second in NFL history... Became only the second quarterback (Brett Favre) in NFL history to earn a win against each of the current 32 NFL franchises with his 269-yard performance in the team's season-opening win vs. Ind. (9/7)... Became the fastest player in NFL history to record 100 touchdowns with a team (35th career game) with his 26-yard TD pass to tight end Jacob Tamme in the fourth quarter against Seattle... Recorded a career-high 479 passing yards in the team's 41-20 win vs. Ari. (10/5)... Gave Denver a 7-3 lead in the first quarter against the Cardinals with his 500th career touchdown pass... Joined Brett Favre as the only players in NFL history to reach 500-plus career touchdowns and reached the mark in 49 fewer games and 1,381 fewer attempts than Favre... Moved into first place in NFL history vs. S.D. (10/23) for most seasons (16) with at least 20 touchdown passes... Was 31-of-44 (70.5%) for 340 yards with five touchdowns at Oak. (11/9), which was the ninth five-touchdown game of Manning's career, breaking quarterback Drew Brees' previous NFL record of eight and extended his record-streak of games with multiple passing touchdowns to 15... Completed 28-of-35 passes (80.0 %) for 257 yards with four touchdowns (135.4 rtg.) in Denver's come-from-behind 39-36 win vs. Mia. (11/23)... Cappéd his NFL-record 51st game-winning drive in thé fourth quarter or overtime with his 2-yard touchdown pass to wide receiver Wes Welker with 3:13 remaining in the game... Did not throw a touchdown pass vs. Buf. (12/7), ending his streak of games with at least one passing score at 51—the third-longest streak of all-time... Threw a 1-yard touchdown pass vs. Ind. (1/11) in the AFC Divisional Playoff Game to extend his streak of postseason games with a passing score to 13, the longest active streak and third-longest all-time.

2013: Manning started all 16 games for the Broncos, earning his NFL-record fifth MVP Award, 13th Pro Bowl selection and seventh first-team All-Pro honor after setting league single-season records for touchdown passes (55) and passing yards (5,477)... Directed the highest-scoring offense (606 pts.) in NFL history while completing 450-of-659 passes (63.3%) for 5,466 yards with 55 touchdowns and 10 interceptions (115.1 rtg.)... Opened all three postseason games for Denver and completed 91-of-128 passes (71.1%) for 910 yards with five touchdowns and three interceptions (94.2 rtg.)... Guided the Broncos to their first Super Bowl appearance in 15 years to join Craig Morton and Kurt Warner as the third quarterback in NFL history to win conference championship with multiple teams... Named AFC Offensive Player of the months for September and December... Tied an NFL record with seven touchdown passes in Denver's season-opening win vs. Bal. (9/5) while totaling 462 passing yards the second highest mark of his career... Set a Broncos franchise record with an 86.5% completion percentage (32-of-37) on Monday Night Football vs. Oak. (9/23)... Turned in his 24th career four-touchdown game vs. Phi. (9/29) to set a league record... Passed Pro Football Hall of Fame quarterback Dan Marino for second place on the NFL's all-time passing yardage list after throwing for 414 yards and four touchdowns in a come-from-behind 51-48 win at Dal. (10/6)... Completed 29-of-49 passes for 386 yards with three touchdowns and one interception at Ind. (10/20) in his first career game against his former team... Engineered his 50th career game-winning drive in the fourth quarter or overtime, extending his NFL record in that category, vs. Was. (10/27)... Broke his own Broncos single-season touchdown record after throwing for 403 yards with five touchdowns at K.C. (12/1)... Set franchise records with 39 completions and 59 attempts while throwing for 397 yards and four touchdowns vs. Ten. (12/8) with a frigid temperature of 18 degrees at kickoff... Threw for 400 yards and four touchdowns at Hou. (12/22) to set a new NFL single-season passing touchdown mark... Completed 25-of-28 passes for 266 yards with four touchdowns (145.8 rtg.) at Oak. (12/29) for the second-highest single-game completion percentage (89.3) in league history while finishing the regular season with NFL records in passing yards (5,477) and touchdowns (55)... Completed 25-of-36 passes for 230 yards and two touchdowns with one interception in Denver's Divisional Round win vs. S.D. (1/12)... Earned his third career Super Bowl trip after completing 32-of-43 passes for 400 yards with two touchdowns in the AFC Championship Game vs. N.E. (1/19)... Set a Super Bowl record with a career postseason-best 34 completions in Super Bowl XLVIII vs. Sea. (2/2).

2012: Manning started all 16 games in his first season as a Bronco and set franchise single-season records in nearly every major passing category, including completions (400), completion percentage (68.6), passing yards (4,659), touchdown passes (37) and quarterback rating (105.8)... Earned NFL Comeback Player of the Year and first-team All-Pro accolades from the Associated Press in addition to finishing as runner-up for league MVP... Selected to his 12th career Pro Bowl to set an NFL record for quarterbacks... Became the third (and fastest) player to 400 career touchdowns with his 71-yard scoring pass to wide receiver Demaryius Thomas in Denver's

season-opening 31-19 win vs. Pit. (9/9)... Passed John Elway for third place in all-time pass attempts at Atl. (9/17)... Threw for 330 yards vs. Hou. (9/23) to mark his 64th career 300-yard game, setting an NFL record... Earned AFC Offensive Player of the Week honors as he led the Broncos back from a 24-point deficit to defeat the Chargers, throwing for 309 yards on 24-of-30 passing with three touchdowns and one interception at S.D. (10/15)... Became the second quarterback (Steve Young, 1998) to throw for 300 yards with three touchdowns in four consecutive games after completing 22-of-30 passes for 305 yards with three touchdowns vs. N.O. (10/28)... Led his 48th career game-winning drive in the fourth quarter or overtime to set an NFL record in Denver's 31-23 win at Cin. (11/4)... Moved into second place all time with his 149th win and secured his 14th season with at least 25 touchdown passes after throwing for two scores at K.C. (11/25)... Passed Marino for second all-time in completions and became the Broncos single-season franchise leader with his 28th touchdown pass of the season vs. T.B. (12/2)... Completed his 5,000th career pass, finishing 26-of-36 for 310 yards with one touchdown and one interception at Oak. (12/6)... Became the first quarterback in the Super Bowl era to achieve nine 11-win seasons with Denver's 34-17 victory at Bal. (12/16)... Tied Brett Favre with his 72nd game with three-or-more passing touchdowns vs. Cle. (12/23)... Threw three touchdowns in Denver's AFC Divisional Playoff Game vs. Bal. (1/12) to tie Dan Marino for the fourth-most passing touchdowns (32) in playoff annals.

COLLEGE: Manning was a four-year starter at the University of Tennessee, where he left college with 33 school records, eight Southeastern Conference marks and two NCAA standards... Ended his career with the most wins in SEC history (39-6), including a 26-4 mark as a starter in conference games... Ranked third in NCAA history with 11,201 passing yards and fourth in Division-I annals with 89 touchdowns... Named a consensus All-American and was the Heisman Trophy runner-up as a senior in 1997 after leading the Volunteers to an SEC Championship... Named MVP of the SEC Championship Game after completing 25-of-43 passes (58.1%) for 373 yards with four touchdowns and two interceptions in a 30-29 win over Auburn University... Won the Maxwell Award for college football's player of the year and the Davey O'Brien Award for the nation's top quarterback... Named to the AFCA Good Works Team for community service... Led Tennessee to a 10-2 record and was the MVP of the Volunteers' 48-28 Citrus Bowl win over Northwestern University... Went 11-1 as a sophomore, including a 20-14 Citrus Bowl win against Ohio State University... Named SEC Freshman of the Year in 1994 after starting 8-of-11 games.

PERSONAL: Manning attended Isidore Newman High School in New Orleans, where he helped the team to a 34-5 record in three seasons as a starter... Named Gatorade Circle of Champions National Player of the Year and Columbus (Ohio) Touchdown Club National Offensive Player of the Year as a senior... Formed the PeyBack Foundation in 1999 to provide growth and leadership opportunities for disadvantaged youth in Colorado, Indiana, Louisiana and Tennessee... The PeyBack Foundation has provided more than \$10 million of impact to at risk youth through its grants and programs since its inception....Distributed \$1 million in grants to youth based organizations in 2014... Continues to maintain a strong relationship with St. Vincent's Children's Hospital (Indianapolis), which in 2007 was renamed the "Peyton Manning Children's Hospital at St. Vincent"... Serves as a member of the American Red Cross National Celebrity Cabinet and The Pat Summitt Foundation.. Started the Peyton Manning Scholarship program at Tennessee that has honored 21 incoming college students in the last 17 years on the basis of academic achievement, leadership and community service... Manning and his wife, Ashley, have 3-year-old twins, a boy and a girl, Marshall Williams and Mosley Thompson... Peyton Williams Manning was born on March 24, 1976, in New Orleans.

Manning's 300-YARD PASSING GAMES

MOST CAREER REGULAR-SEASON GAMES WITH AT LEAST 300 PASSING YARDS, NFL HISTORY

1.	Player Peyton Manning	Team(s) Den./Ind.	No. 91
2.	Drew Brees	N.O./S.D.	86
3.	Tom Brady	N.E.	65
4.	Dan Marino	Mia.	63
5.	Brett Favre	Min./NYJ/G.B./Atl.	62



Manning's Regul ar Season Record **PASSING G** 16 % 4.5 Pct. Year Club S Att. Yds. Yds./Att. TD % LG Sack/Yds. Rtg. Comp. Int. 4.9 16 3,739 26 Indianapolis 326 1998 575 56.7 6.5 28 78t 22/109 71.2 1999 Indianapolis 16 16 533 331 357 62.1 4,135 26 33 4.9 15 2.8 2.6 80t 14/116 90.7 2000 Indianapolis 16 16 571 62.5 4,413 5.8 15 78t 20/131 94.7 2001 Indianapolis 16 16 547 343 62.7 4.131 7.6 26 4.8 23 4.2 86t 29/232 84.1 591 27 19 2002 16 392 4,200 4.6 3.2 23/145 Indianapolis 16 66.3 7.1 69 88.8 7.5 9.2 29 2003 16 379 67.0 4,267 10 Indianapolis 16 566 5.1 1.8 79t 18/107 99.0 2004 Indianapolis 16 16 497 336 67.6 4,557 49 9.9 10 2.0 80t 13/101 121.1 28 2005 16 16 453 305 3,747 8.3 6.2 10 80t 17/81 Indianapolis 67.3 104.1 31 31 27 Indianapolis 362 4.397 7.9 9 2006 16 16 557 65.0 5.6 1.6 68t 14/86 101.0 7.8 7.2 2007 16 4.040 6.0 14 12 2.7 73t 75 21/124 16 515 337 Indianapolis 65.4 98.0 2008 16 371 4.9 Indianapolis 16 555 66.8 4,002 14/86 95.0 33 33 2009 Indianapolis 16 16 571 393 68.8 4,500 7.9 5.8 16 2.8 80t 10/74 99.9 2010 Indianapolis 16 16 679 450 66.3 4,700 6.9 4.9 17 2.5 73t 16/91 91.9 2011 Indianapolis 0 Õ 0.0 0.0 0 0 0 0.0 0/0 0 0 71t 4,659 37 55 6.3 8.3 2012 16 16 583 400 68.6 8.0 21/137 105.8 Denver 11 1.9 2013 8.3 Denver 16 16 659 450 68.3 5,477 10 1.5 78t 18/120 115.1 2014 Denver 16 16 597 395 66.2 4,727 7.9 39 6.5 15 2.5 86t 17/118 101.5 5,927 1,245 5.9 7.1 256 256 9,049 7.7 530 2.6 2.0 86t 287/1,858 97.5 86 56/375 107.8 **CAREER TOTALS** 65.5 69,691 234 **BRONCOS TOTALS** 48 1,839 67.7 8.08 131 36 48 14,863 RUSHING SCORING Year Club Yds TD TD **TDr** TDp **TDrt** 2pt Pts. Avg. 1998 Indianapolis 15 62 15 2 1999 Indianapolis 35 37 35 38 73 2.1 13 2 2 0 0 0 12 2000 Indianapolis 116 3.1 14 n n 4 2 24 2001 Indianapolis 157 4.5 33t 4 4 0 0 0 2002 Indianapolis 148 3.9 13 2 0 0 12 Indianapolis 28 25 33 23 20 20 0.9 0 0 2003 26 10 0 0 0 0 0 19 12 0 2004 Indianapolis 38 1.5 0 N 0 N n 0 2005 45 0 0 Indianapolis 1.4 0 0 0 0 12 2006 Indianapolis 36 1.6 4 4 4 0 0 0 24 3 2007 Indianapolis -5 -0.3 3 3 0 0 18 Indianapolis 21 12 2008 0 0 0 1.1 6 Indianapolis 3 0 0 2009 -13 -0.70 0 0 0 0 27 2010 18 0 Indianapolis 18 1.0 0 0 0 0 0 2011 Indianapolis 0 23 32 24 0 0.0 0 0 0 0 2012 Denver 6 0.3 10 0 0 0 Denver 2013 -31 -1.0N N n 6 1t 1 -24 2014 Denver n 0 -1.0 4 U 0 0 U U

425 79 **BRONCOS TOTALS** -49 -0.6 10 ADDITIONAL STATISTICS: Receptions -- (1- -2, 2.0 avg., 2 LG), Fumble recoveries -1999 (2), 2000 (1), 2001 (3), 2002 (2), 2003 (4), 2004 (3), 2007 (3), 2010 (1), TOTAL (19)

18

18

0

0

0

108

18

33t

1.6

673

CAREER TOTALS



Manning's POstSeason Record													
PASSING													
Year 1999 Indianapolis 2000 Indianapolis 2002 Indianapolis 2004 Indianapolis 2005 Indianapolis 2006 Indianapolis 2007 Indianapolis 2008 Indianapolis 2009 Indianapolis 2010 Indianapolis 2010 Indianapolis 2010 Indianapolis 2011 Denver 2013 Denver 2014 Denver CAREER TOTALS BRONCOS TOTALS	G S 1 1 1 1 1 1 3 3 2 2 1 1 4 4 4 1 1 1 1 3 3 1 1 1 1 3 3 1 1 24 24 5	38 153 48 42 128 26 43 128 46 935	Comp. 19 17 14 67 54 22 97 33 25 87 18 28 91 26 598 145	Pct. 44.2 53.1 45.2 65.0 72.0 57.9 63.4 68.8 59.5 68.0 69.2 65.1 71.1 56.5 64.0 66.8	Yds. 227 194 137 918 696 290 1,034 402 310 956 225 290 910 211 6800 1411	Yds./Att. 5.3 6.1 4.4 8.9 9.3 7.6 6.8 8.4 7.4 7.5 8.7 6.7 7.1 4.6 7.3 6.50	TD 0 1 0 9 4 1 3 3 1 6 1 3 5 1 38 9	% 0.0 3.1 0.0 8.7 5.3 2.6 2.0 6.3 2.4 4.7 3.8 7.0 3.9 2.2 4.1 4.1	1nt. 0 0 2 4 2 0 7 2 0 2 3 0 2 4 5	% 0.0 0.0 6.5 3.9 2.7 0.0 4.6 4.2 0.0 1.6 0.0 2.6 2.3 SCOF	LG 33 30 17 87t 49 50t 53t 55t 72t 46 57t 32 37 32 87t 37 RING	Sack/Yds. 0/0 0/0 1/13 5/41 2/12 5/43 6/41 0/0 1/8 4/30 1/6 3/17 1/1 2/11 31/223 6/29	Rtg. 60.9 82.0 31.3 106.4 107.4 90.9 70.5 97.7 90.4 98.9 108.7 88.3 94.2 75.5 88.5 89.1
Year Club 1999 Indianapolis 2000 Indianapolis 2002 Indianapolis 2003 Indianapolis 2004 Indianapolis 2006 Indianapolis 2007 Indianapolis 2008 Indianapolis 2009 Indianapolis 2010 Indianapolis 2010 Indianapolis 2011 Denver 2012 Denver 2013 Denver 2014 Denver CAREER TOTALS BRONCOS TOTALS ADDITIONAL STATIST	Att. 3 1 4 2 0 8 1 1 3 0 1 3 0 28 4	Yds. 22 -2 2 3 8 0 3 -6 -1 -2 0 24 -3 slee recover.	7.3 -2.0 2.0 0.8 4.0 0.0 0.4 -6.0 -1.0 -0.7 0.0 -1.0 0.0 0.9 - 0.8	LG 15t -2 2 3 7 -7 -6 -1 0 -1 -1 -1 -1 0 33 (1), 70	TD 1 0 0 0 0 1 1 0 0 0 0 0 0 0 0 0 0 0 0			D 1 1 1 0 0 0 0 0 1 1 0 0 0 0 0 0 0 0 0 0	1 0 0 0 1 0 1 0 0 0 0 0 0 0 0 0 0 0 0 0	TDp 0 0 0 0 0 0 0 0 0 0 0 0 0 0 0 0 0 0 0	TDr (((((((((((((((((((Pts. 6 0 0 0 0 6 0 0 0 0 0 0 0 0 0 0 0 0 0


Manning's singl e-game highs

(Postseason in parentheses)

Pass attempts — 59 vs. Tennessee, 12/8/13 (49 vs. Seattle, 2/2/14). Pass completions — 40 at Houston, 9/12/10 (34 vs. Seattle, 2/2/14). Passing yards — 479 vs. Arizona (10/5/14) (458 vs. Denver, 1/9/05). Completion percentage (min. 10 att.) — 89.3% (25-28) at Oakland, 12/29/13 (84.6% (22-26) vs. Denver, 1/4/04). Touchdown passes — 7 vs. Baltimore, 9/5/13 (5 vs. Denver, 1/4/04). Longest pass completion — 86t, twice, last vs. Arizona, 10/5/14 (87t vs. Denver, 1/4/04). Rushing attempts — 7 vs. Buffalo, 9/23/01 (3, twice, last at Baltimore, 1/13/07). Rushing yards — 44 at Buffalo, 11/4/01 (22 vs. Tennessee, 1/16/00). Longest rush — 33t at Buffalo, 11/4/01 (15t vs. Tennessee, 1/16/00). Rushing touchdowns — 1, 18 times, last at Dallas, 10/6/13 (1, three times, last vs. New England, 1/21/07).

Peyton Manning's Game-by-Game

(Victories asterisked) **PASSING** RUSHING 2014 Denver (12-4) Opponent P/S Att. Comp. Yds. Pct. TD INT LG S/Yds. Rtg. Att. Yds. Avg. LG TD -3 -0.8 N vs. Ind. (9/7) 36 269 61.1 3 n 40 1/10 111.9 0 26 3 vs. K.C. (9/14)* 21 242 80.8 0 48 1/5 143.9 -1.0 -1 0 at Sea. (9/21) 49 31 303 63.3 2 1 42 1/7 85.7 -1.0-1 0 vs. Ari. (10/5)* at NYJ (10/12)* 47 31 22 2 0 4 2 86t 110.2 -2 -1 0 -1 579 66.0 1/3 2/16 3 0 0 0.0 0 33 237 66.7 54 117.9 -1 vs. S.F. (10/19)* 26 22 318 84.6 0 2/14 157.2 -1 -1.0 0 vs. S.D. (10/23)* at N.E. (11/2) 35 57 25 34 3 124.2 286 0 38 0/0 0 0.0 0 71.4 2 4 59.6 41 0 438 1/9 80.9 1.5 at Oak. (11/9)* 2 44 31 340 70.5 5 51t 0/0 111.9 0 0.0 0 at STL (11/16) 54 34 389 63.0 42t 2/20 1 -1 -1 0 1 75.3 -1.035 0 2 2 2 28 80.0 -1.0 257 35 135.4 -1 0 vs. Mia. (11/23)3 1/8 at K.C. (11/30) 34 17 179 50.0 2 0 23t 1/5 85.3 -6 -3.0 -1 0 vs. Buf. (12/7)* at S.D. (12/14)* 20 0 -2 14 173 70.0 2 38 0/0 56.9 -1.0 -1 0 20 70.0 3 -3 -1.0 -1 14 0 36 0 233 1 1/7 125.6 at Cin. (12/22) 44 28 311 63.6 2 4 46 2/11 61.8 0 0 0.0 0 37 0 0 35 -5 0 vs. Oak. (12/28)* 21 273 56.8 1/3 80.1 -5 -5.0 Regular Season Totals 16/16 597 395 4,727 66.2 39 86t 17/118 101.5 24 -24 -1.0 4 0 15 vs. Ind. (1/11)+ S 46 26 211 56.5 1 0 32 2/11 75.5 0 0 0.0 0 **Postseason Totals** 46 26 211 56.5 0 32 2/11 75.5 0 0 0.0 0 +AFC Divisional Playoff Game



BRANDON MARSHALL

I inebacker

6-1 • 238 • 3RD YR. • NEVADA Born: Sept. 10, 1989, in Las Vegas

HIGH SCHOOL: Cimarron-Memorial High School, Las Vegas

Acquired: Free Agent, 2013

NFL YEAR: 3rd • YEAR WITH BRONCOS: 2nd

NFL GAMES PLAYED/STARTED: 20/13 • POSTSEASON GP/GS: 4/1

MARSHALL AT A GLANCE:

- A third-year linebacker who played 20 career regular-season games (13 starts) and four playoff contests (1 start) during his first three NFL seasons with Jacksonville (2012) and Denver (2013-14).
- Led the Broncos with 110 tackles (88 solo) in 2014 despite missing the final two contests with a foot injury.
- Spent the majority of the 2013 season on the Broncos' practice squad before being elevated to the active roster and appearing in Denver's final four games of the year (1 reg. season, 3 postseason).
- Saw action in five games for the Jaguars as a rookie in 2012 and contributed three special-teams tackles for the club.
- Totaled 259 career tackles, including 40 stops for a loss, as a four-year starter at the University of Nevada.
- Joined the Broncos as a practice-squad signee on Sept. 2, 2013.
- Selected by Jacksonville in the fifth round (142nd overall) of the 2012 NFL Draft.

CAREER TRANSACTIONS: Signed by Jacksonville as a draft choice 6/5/12; Waived by Jacksonville 10/27/12; Signed by Jacksonville 10/30/12; Waived by Jacksonville 11/1/12; Signed by Jacksonville (practice squad) 11/5/12; Signed by Jacksonville (active roster) 12/18/12; Waived by Jacksonville 8/30/13; Signed by Denver (practice squad) 9/2/13: Signed by Denver (active roster) 12/24/13.



2014: Marshall played in 14 regular-season games (13 starts), totaling a team-high 110 tackles (88 solo), two sacks (17 yds.), one interception (0 yds.), nine passes defensed, one forced fumble and two special-teams tackles... Racked up the second-most defensive stops by an NFL player in his first year as a starter in 2014... Made his first career start in the season opener vs. Ind. (9/7)... Notched his first career sack when he tackled Alex Smith for a loss of five yards vs. K.C. (9/14)... Recorded a team-high eight solo tackles vs. S.F. (10/19)... Totaled a career-best 15 tackles (13 solo) at STL (11/16) to represent the most by a Broncos defender since LB Wesley Woodyard recorded 15 defensive stops at New England on Nov. 24, 2013... Led the team with nine solo tackles vs. Buf. (12/7) and swatted down a career-high three passes defensed to become just the sixth player in the NFL in 2014 to post at least nine tackles and three passes defensed in a single game... Recorded his first career interception when he picked off Bills QB Kyle Orton in the third quarter... Missed the final two games of the regular season with a foot injury... Made his first career postseason start vs. Ind. (1/11) and posted a career-high six tackles (4 solo).

2013: Marshall spent the first 16 weeks of the 2013 season on Denver's practice squad after being waived by Jacksonville at the conclusion of training camp... Signed to the Broncos' active roster Dec. 24... Appeared in Denver's regular-season finale as well as all three playoff contests... Made his first career defensive tackle to go along with a special-teams stop at Oak. (12/29)... Contributed a special-teams tackle in Super Bowl XLVIII vs. Sea. (2/2).

2012: Selected by Jacksonville in the fifth round (142nd overall) of the 2012 NFL Draft, Marshall saw action in four of the team's first six games as a rookie before splitting time on the Jaguars' practice squad and active roster during the second half of the season... Posted three special-teams tackles.

<u>COLLEGE:</u> Marshall recorded 259 tackles (145 solo), 40 tackles for a loss, six sacks, three interceptions, seven fumble recoveries and three forced fumbles as a four-year starter at the University of Nevada... Made 102 tackles with 10 tackles for a loss as a senior to earn second-team All-Western Athletic Conference honors from Phil Steele Publications.

PERSONAL: Marshall played linebacker, running back and tight end at Cimarron-Memorial High School in Las Vegas, earning first-team All-Sunset Conference and second-team all-state as a senior... Finished his prep career with 68 tackles, 13 sacks, 57 quarterback pressures, four fumble recoveries and 10 offensive touchdowns... Partnered with the Rose Andom Center in December 2014 to host a clothing drive benefiting survivors of domestic violence... Brandon Markieth Marshall was born on Sept 10, 1989, in Las Vegas.

Marshall's Regular Season Record S-Yds. Year Club S UT Α TT I-Yds. PD FF FR TD-Int. TD-FR S Pts. 2012 Jacksonville 0 0 5 0 0 0 0-0 0-0 0 0 0 0 0 0 2013 Denver 0 0 0-0 0-0 0 0 0 0 0 0 2014 Denver 2-17 1-0 Ō 13 88 22 110 9 0 0 0 0 1 22 Ŏ 2-17 CAREER TOTALS 20 1-0 9 0 0 0 13 89 111 1 0

ADDITIONAL STATISTICS: Special-teams tackles — 2012 (3), 2013 (1), 2014 (2), TOTAL (6).

		Ma	ırsh	nal	l's	post	Seas	on	Re	CO	rd			
Year Club	G	S	UT	Α	TT	S-Yds.	I-Yds.	PD	FF	FR	TD-Int.	TD-FR	S	Pts.
2013 Denver	3	0	0	0	0	0-0	0-0	0	0	0	0	0	0	0
2014 Denver	1	1	4	2	6	0-0	0-0	0	0	0	0	0	0	0
CARFER TOTALS	4	- 1	4	2	6	0-0	0-0	0	Π	Π	n	n	Π	0

ADDITIONAL STATISTICS: Special-teams tackles — 2013 (1), TOTAL (1).

Mar shal I 'S singl e-game highs

(Postseason in parentheses)

Tackles — 15, at St. Louis, 11/16/14 (6 vs. Indianapolis, 1/11/15). Sacks — 1, twice, last at Kansas City, 11/30/14 (none). Sack yards — 12 at Kansas City, 11/30/14 (none). Interceptions — 1 vs. Buffalo, 12/7/14 (none). Passes defensed — 3 vs. Buffalo, 12/7/14 (none). Forced fumbles — 1 vs. Kansas City, 9/14/14 (none). Special-teams tackles — 1, six times, last at N.Y. Jets, 10/12/14 (1 vs. Seattle, 2/2/14).

Brandon Marshall's Game-by-Game

2014 D	enver (12-4)		T/	ACKLI	ES						
Date	Opponent	P/S	UT	Α	TT	S-Yds.	I-Yds.	PD	FF	FR	
Sep 7	Indianapolis*	S	7	2	9	0-0	0-0	1	0	0	
Sep 14	vs. Kansas City*	S	6	2	8	1-5	0-0	1	1	0	
Sep 21	at Seattle	S	5	7	12	0-0	0-0	0	0	0	
Oct 5	vs. Arizona*	S	2 5	0	2	0-0	0-0	1	0	0	
Oct 12	at N.Y. Jets*	Р		1	6	0-0	0-0	0	0	0	
Oct 19	vs. San Francisco*	S	8	0	8	0-0	0-0	1	0	0	
Oct 23	vs. San Diego*	S	8	2	10	0-0	0-0	1	0	0	
Nov 2	at New England	S	4	1	5	0-0	0-0	0	0	0	
Nov 9	at Oakland*	S	11	2	13	0-0	0-0	1	0	0	
Nov 16	at St. Louis	S	13	2	15	0-0	0-0	0	0	0	
Nov 23	vs. Miami*	S	2	1	3	0-0	0-0	0	0	0	
Nov 30	at Kansas City*	S S S	2 5	1	6	1-12	0-0	0	0	0	
Dec 7	vs. Buffalo*	S	9	0	9	0-0	1-0	3	0	0	
Dec 14	at San Diego*	S	3	1	4	0-0	0-0	0	0	0	
Dec 22	at Cincinnati			IN/	ACTIVE						
Dec 28	vs. Oakland*			IN/	ACTIVE						
Regular	Season Totals	14/13	88	22	110	2-17	1-0	9	1	0	
Jan 11	vs. Indianapolis+	S	4	2	6	0-0	0-0	0	0	0	
	son Totals visional Playoff Game	1/1	4	2	6	0-0	0-0	0	0	0	



LERENTEE McCray

I inebacker

6-3 • 249 • 2ND YR. • FLORIDA BORN: Aug. 26, 1990, in Ocala, Fla.

HIGH SCHOOL: Dunnellon High School, Ocala, Fla.

Acquired: College Free Agent, 2013

NFL Year: 2nd • Year with Broncos: 2nd

NFL GAMES PLAYED/STARTED: 13/0 • POSTSEASON GP/GS: 1/0

McCRAY AT A GLANCE:

- A second-year linebacker who saw action in 13 regular-season games and totaled six tackles (4 solo), one sack (11 yds.), one pass defensed and one forced fumble his first season on the active roster for the Broncos.
- Spent his rookie season with Denver on injured reserve after hurting his ankle during the club's preseason finale.
- Appeared in all four preseason contests (1 start) for the Broncos in 2013 and tied for the team lead with a pair of sacks (16 yds.) to go along with eight tackles (5 solo) and one forced fumble.
- Saw action in 42 games (17 starts) for the University of Florida and tallied 65 tackles (40 solo), 4.5 sacks (25 yds.), one interception (25 yds.), five passes defensed, three forced fumbles and one fumble recovery.
- Opened all 12 games as a senior for the Gators and collected 25 tackles, three sacks, one interception and one forced fumble.
- Entered the NFL with Denver as a college free agent on April 30, 2013.

action vs. Ind. (1/11) and totaled two tackles (1 solo).

CAREER TRANSACTIONS: Signed by Denver as a college free agent 4/30/13; Placed on injured reserve (ankle) by Denver 8/31/13.

2014: McCray played in 13 games this season, totaling six tackles (4 solo), one sack (11 yds.), one pass defensed and one forced fumble... Made his Broncos debut in the season opener vs. Ind. (9/7) and recorded his first career tackle... Recorded two tackles (1 solo) vs. S.F. (10/19) after missing three games due to a knee injury... Notched his first career pass defensed when he broke up a third-quarter pass from QB Kyle Orton to RB Fred Jackson vs. Buf. (12/7)... Recorded his first QB takedown in the fourth quarter vs. Oak. (12/28) when he sacked QB Derek Carr for a loss of 11 yards and forced a fumble that Tony Carter returned 20 yards for a touchdown... Saw his first postseason

2013: McCray, who entered the NFL with the Broncos as a college free agent, spent his rookie year on injured reserve after hurting his ankle in Denver's preseason finale.

COLLEGE: McCray appeared in 42 games (17 starts) for the University of Florida and totaled 65 tackles (40 solo), 4.5 sacks (25 yds.), one interception (25 yds.), five passes defensed, three forced fumbles and one fumble recovery... Started all 12 games as a senior for the Gators and tallied 25 tackles, three sacks, one interception and one forced fumble.

PERSONAL: Starred as a two-way player for Dunnellon High School in Ocala, Fla., where he collected 118 tackles and nine sacks on defense and 500 rushing yards to go along with 11 touchdowns on offense as a senior to earn first-team Class 3A all-state honors... Lerentee McCray was born on Aug. 26, 1990.

McCray's Regul ar Season Record														
Year Club 2013 Denver	G	S	UT	A	TT	S-Yds. Jured re	I-Yds. SERVE	PD	FF	FR	TD-Int.	TD-FR	S	Pts.
2014 Denver CAREER TOTALS	13 13	0 0	4 4	2 2	6 6	1-11 1-11	0-0 0-0	1 1	1	0 0	0 0	0 0	0 0	0 0
McCray's postSeason Record														
Year Club 2014 Denver CAREER TOTALS	G 1 1	S 0 0	UT 1 1	A 1 1	TT 2 2	S-Yds. 0-0 0-0	I-Yds. 0-0 0-0	PD 0 0	FF 0 0	FR 0 0	TD-Int . 0 0	TD-FR 0 0	S 0 0	Pts. 0 0



LERENTEE MCCRAY's Game-by-Game

2014 D	enver (12-4)		TA	CKLE	S						
Date	Opponent	P/S	UT	Α	TT	S-Yds.	I-Yds.	PD	FF	FR	
Sep 7	Indianapolis*	Р	1	0	1	0-0	0-0	0	0	0	
Sep 14	vs. Kansas City*	Р	0	0	0	0-0	0-0	0	0	0	
Sep 21	at Seattle				CTIVE						
Oct 5	vs. Arizona*				CTIVE						
Oct 12	at N.Y. Jets*			INA	CTIVE						
Oct 19	vs. San Francisco*	Р	1	1	2	0-0	0-0	0	0	0	
Oct 23	vs. San Diego*	Р	0	0	0	0-0	0-0	0	0	0	
Nov 2	at New England	Р	0	0	0	0-0	0-0	0	0	0	
Nov 9	at Oakland*	Р	0	0	0	0-0	0-0	0	0	0	
Nov 16	at St. Louis	Р	0	0	0	0-0	0-0	0	0	0	
Nov 23	vs. Miami	P	0	0	0	0-0	0-0	0	0	0	
Nov 30	at Kansas City*	Р	0	0	0	0-0	0-0	0	0	0	
Dec 7	vs. Buffalo*	P	0	0	0	0-0	0-0	1	0	0	
Dec 14	at San Diego*	P	0	0	0	0-0	0-0	0	0	0	
Dec 22	at Cincinnati	Р	1	0	1	0-0	0-0	0	0	0	
Dec 28	vs. Oakland*	Р	1	1	2	1-11	0-0	0	1	0	
Regular	Season Totals	13/0	4	2	6	1-11	0-0	1	1	0	
Jan 11	vs. Indianapolis+	P	1	1	2	0-0	0-0	0	0	0	
Postseas	son Totals	1/0	1	1	2	0-0	0-0	0	0	0	

⁺AFC Divisional Playoff Game



Brandon McManus

KICKER

6-3 • 201 • 1st Yr. • TEMPLE Born: July 25, 1991, in Philadelphia

HIGH SCHOOL: North Penn High School, Lansdale, Pa.

Acquired: Free Agent, 2014

NFL YEAR: 1st • YEAR WITH BRONCOS: 1st

NFL GAMES PLAYED/STARTED: 15/0 • POSTSEASON GP/GS: 1/0

McMANUS AT A GLANCE:

- A first-year kicker who saw action in 15 regular-season games his first year in Denver, producing 64 touchbacks on 91 kickoffs (70.3%), which ranked fourth in the NFL for touchback percentage.
- Spent the 2013 preseason with the Indianapolis Colts and the first three games of the 2014 preseason with the New York Giants.
- Received the 2012 College Football Performance Awards Specialist Trophy as the nation's best overall kicker his senior year at Temple University.
- Holds Temple career records for points scored (338), field goals made (60) and attempted (83) and punting average (45.4).
- Joined the Broncos on Aug. 26, 2014, in a trade with N.Y. Giants that sent a conditional seventh-round pick to Giants.

<u>CAREER TRANSACTIONS:</u> Signed by Indianapolis as a college free agent 4/30/13; Waived by Indianpolis 8/26/13; Signed to a future contract by N.Y. Giants on 1/2/14; Traded to Denver 8/26/14; Waived by Denver 11/25/14; Signed by Denver (practice squad) 12/4/14; Signed by Denver (active roster) 12/6/14.



2014: McManus played 15 games for the Broncos totaling 64 touchbacks on 91 kickoffs (.703), connecting on 9-of-13 (.692) on field goals and converting all 41 PATs... Ranked fourth in the NFL for touchback percentage on kickoffs (70.3%, 64-of-91)... Waived on Nov. 25, before being signed back to the active roster prior to Week 14 to handle kickoff duties... Produced touchbacks on 4-of-5 kickoffs vs. Buf. (12/7), with all five kickoffs reaching the end zone.

<u>COLLEGE:</u> McManus holds Temple career records for points scored (338), field goals made (60) and attempted (83) and punting average (45.4)... Was the recipient of the 2012 College Football Performance Awards Specialist Trophy as the nation's best overall kicker... As a senior, led the Owls in scoring (74), converting 14 of17 field goals and 32 of 33 extra point tries... Also punted 54 times for 2,433 yards (45.1 avg.), including a career-long 68-yarder, and had 15 punts longer than 50 yards... Earned All-Big East first-team honors as a punter and was a second-team choice as a kicker... Set the conference season record for field goal accuracy (82.4%) and set game records for extra points made and attempted (9).

PERSONAL: A four-year letterwinner as a kicker and punter at North Penn High School in Lansdale, Pa.... Selected to play in the 2009 Big 33 All-Star Game... Named to All-Suburban One Conference first-team and *Times-Herald* All-Area first-team selection as a senior... Scored 229 career points and helped his team win district championships in 2005 and 2008 and conference titles in 2006 and 2008... Hit all 78 extra point tries in 2008... Earned all-state honorable mention accolades and first-team all-league and all-area honors as a junior after setting a school and District 1 record with a 55-yard field goal... As a sophomore in 2006, earned first-team all-league and all-area honors... Majored in biology/pre-med... Brandon Tyler McManus was born on July 25, 1991, in Philadelphia.

McManus's Regul ar Season Record

				LIEL	D GUAL	•				PA	118	
Year Club	G	1-19	20-29	30-39	40-49	50-59	60+	TOTAL	Pct.	Md./Att.	Pct.	Pts.
2014 Denver	15	0/0	5/5	2/3	2/3	0/2	0/0	9/13	.692	41/41	1.000	68
CAREER TOTALS	15	0/0	5/5	2/3	2/3	0/2	0/0	9/13	.692	41/41	1.000	68
ADDITIONAL STAT	TISTIC	S: Kicko	offs — 91	for 5,98	1 yards,	65.7 avg	g., 64 T	Bs.				

McManus's postseason Record

				FIEL	D GOALS	3				PAT	Γs	
Year Club	G	1-19	20-29	30-39	40-49	50-59	60+	TOTAL	Pct.	Md./Att.	Pct.	Pts.
2014 Denver	1	0/0	0/0	0/0	0/0	0/0	0/0	0/0	.000	0/0	0.0	0
CAREER TOTALS	1	0/0	0/0	0/0	0/0	0/0	0/0	0/0	.000	0/0	0.0	0
ADDITIONAL STAT	ISTIC	S: Kicko	ffs — 4	for 235 y	ards, 58	.8 avg., 1	2 TBs.					

BRANDON MCMANUS's Game-by-Game

2014 d	lenver (12-4)			f	iel d	goal	S				pa	ts	
Date	Opponent	P/S	10-19	20-29	30-39	40-49	50-59	60+	TOTAL	Pct.	Md./Att.	Pct.	Pts.
Sep 7	vs. Indianapolis*	Ρ	0/0	1/1	0/0	0/0	0/0	0/0	1/1	1.000	4/4	1.000	7
Sep 14	vs. Kansas City*	Ρ	0/0	1/1	0/0	0/0	0/0	0/0	1/1	1.000	3/3	1.000	6
Sep 21	at Seattle	Ρ	0/0	1/1	0/0	0/0	0/0	0/0	1/1	1.000	2/2	1.000	5
Oct 5	vs. Arizona*	Ρ	0/0	0/0	0/0	2/2	0/1	0/0	2/3	.667	5/5	1.000	11
Oct 12	at N.Y. Jets*	Ρ	0/0	0/0	1/1	0/0	0/0	0/0	1/1	1.000	4/4	1.000	7
Oct 19	vs. San Francisco	* P	0/0	0/0	0/0	0/0	0/0	0/0	0/0	.000	6/6	1.000	6
Oct 23	vs. San Diego*	Ρ	0/0	0/0	0/0	0/0	0/1	0/0	0/1	.000	5/5	1.000	5
Nov 2	at New England	Ρ	0/0	0/0	0/0	0/1	0/0	0/0	0/1	.000	3/3	1.000	3
Nov 9	at Oakland*	Ρ	0/0	2/2	0/0	0/0	0/0	0/0	2/2	1.000	5/5	1.000	11
Nov 16	at St. Louis	Ρ	0/0	0/0	0/0	0/0	0/0	0/0	0/0	.000	1/1	1.000	1
Nov 23	vs. Miami*	Ρ	0/0	0/0	1/2	0/0	0/0	0/0	1/2	.500	4/4	1.000	7
Game 1	2				NOT	WITH T	EAM						
Dec 7	vs. Buffalo*	Ρ	0/0	0/0	0/0	0/0	0/0	0/0	0/0	.000	0/0	.000	0
Dec 14	at San Diego*	Ρ	0/0	0/0	0/0	0/0	0/0	0/0	0/0	.000	0/0	.000	0
Dec 22	at Cincinnati	Ρ	0/0	0/0	0/0	0/0	0/0	0/0	0/0	.000	0/0	.000	0
Dec 28	vs. Oakland*	Ρ	0/0	0/0	0/0	0/0	0/0	0/0	0/0	.000	0/0	.000	0
Regular	Season Totals	15/0	0/0	3/3	2/3	2/3	0/2	0/0	9/13	.692	41/41	1.000	68
Jan 11	vs. Indianapolis+	P	0/0	0/0	0/0	0/0	0/0	0/0	0/0	.000	0/0	.000	0
	son Totals	1/0	0/0	0/0	0/0	0/0	0/0	0/0	0/0	.000	0/0	.000	0

⁺AFC Divisional Playoff Game



VON MILLER

58

I inebacker

58's TROPHY CASE

Pro Bowls (3) 2011-12, '14

NFL Defensive Rookie of the Year....2011

6-3 • 250 • 4TH YR. • TEXAS A&M
BORN: March 26, 1989, in DeSoto, Texas
HIGH SCHOOL: DeSoto (Texas) High School
ACQUIRED: Draft #1 (2nd overall), 2011
NFL YEAR: 4th • YEAR WITH BRONCOS: 4th

NFL GAMES PLAYED/STARTED: 56/56 • POSTSEASON GP/GS: 4/4



MILLER AT A GLANCE:

- A fourth-year linebacker whose 49 career sacks represent the 6th most by an NFL player through his first four seasons (since 1982).
- Became the fifth Broncos linebacker to be selected to at least three Pro Bowls and just the sixth player in team history to make at least three Pro Bowls in his first four years in the league.
- Ranks third in NFL history with a sack rate of 0.88/ game during his career among players appearing in at least 40 contests.
- Posted his third season with 10 or more sacks in 2014, tied for the third-highest total in franchise history.
- Named AFC Defensive Player of the Month for October 2014 after leading all NFL players in sacks (7) and tackles for a loss (10).
- Voted as runner-up for the NFL Defensive Player of the Year in 2012, setting a Broncos single-season record with 18.5 sacks and finishing the year also ranked in the NFL's Top 5 in quarterback knockdowns (27), quarterback hurries (12), tackles for a loss (28), run stuffs (13) and forced fumbles (6).
- Joined current teammate DeMarcus Ware (Dal., 2008) in 2012 as the only two players since at least 1994 with 15 sacks, 25 tackles for a loss and five forced fumbles in a single season.
- Won AFC Defensive Player of the Month honors after leading the conference with eight sacks and 10 tackles for a loss in November 2012.
- Received All-Pro recognition from the Associated Press following each of his first two seasons, including first-team designation in 2012 and second-team honors as a rookie in 2011.
- Named NFL Defensive Rookie of the Year and a Pro Bowl starter in 2011 after tying the franchise rookie sack record (11.5).
- Finished fifth on the Broncos with 64 tackles (50 solo) as a rookie in addition to leading the club with 19 tackles for a loss and 24 quarterback hits in 15 starts.
- Became just the second player in Broncos history (K David Treadwell, 1989) to be selected to the Pro Bowl as a rookie.
- Posted 27.5 sacks in 26 starts over his last two seasons at Texas A&M University and won the Butkus Award (nation's best linebacker) in addition to being named a consensus All-American as a senior in 2010.
- Finished his collegiate career with 33 sacks (fourth in school history) and 50.5 tackles for a loss in 47 games played (30 starts).
- Named to *The Sporting News'* Freshman All-Big 12 Team in 2007 after seeing action in nine games as a true freshman for the Aggies.
- Selected by the Broncos in the first round (2nd overall) of the 2011 NFL Draft.

<u>CAREER TRANSACTIONS:</u> Signed by Denver as a draft choice 7/29/11; Placed on injured reserve (knee) by Denver 12/24/13.



<u>2014:</u> Miller started all 16 regular-season games for the second time in his career and earned his third Pro Bowl nod after totaling 59 tackles (42 solo), 14 sacks (82.5 yds.), two passes defensed and a fumble recovery... Became the fifth Broncos linebacker to be selected to at least three Pro Bowls and just the sixth player in team history to make at least three Pro Bowls in his first four years in the league... Led the Broncos with 16 tackles

for a loss and 28 quarterback hits... Moved into fourth place on the club's single-season sack chart with his 14 sacks... Tied for the sixth most sacks in NFL history (since 1982) through a player's first four seasons (49)... Posted his third season with 10 or more sacks, which is tied for the third-highest total in franchise history... Was part of a defense that forced an NFL-high 60 three-and-outs on 195 opponent possessions to rank first in the league with its 30.8 percentage... Recorded seven tackles (5 solo) and sacked QB Alex Smith for a loss of three yards vs. K.C. (9/14)... Notched seven tackles (3 solo) and sacked QB Russell Wilson for a loss of three yards in the first quarter at Sea. (9/21)... Recorded his 12th career multi-sack game vs. S.F. (10/19) when he sacked 49ers QB Colin Kaepernick twice for a loss of 18 yards... Brought down QB Philip Rivers on third-and-7 in the second quarter vs. S.D. (10/23) for a loss of five yards... Posted six consecutive games with a sack (Games 2-7), which tied for the longest sack streak of his career... Named AFC Defensive Player of the Month for October after leading all NFL players in sacks (7) and tackles for a loss (10) for the month... Recorded his 13th multiple-sack game (2-11) at K.C. (11/30)... Recorded a team-high six tackles (5 solo) with two tackles for losses in the AFC Divisional Game vs. Ind. (1/11).

2013: Miller started all nine games he appeared in after serving a six-game suspension to begin the season and ending the year on injured reserve... Made his 2013 debut with two tackles, including one for a loss and two quarterback hits at Ind. (10/20)... Sacked Robert Griffin III and forced a fumble that was recovered by Derek Wolfe vs. Was. (10/27)... Recovered his first career fumble and returned it 60 yards for a touchdown at N.E. (11/24) to mark seventh-longest such play in team history... Tore his ACL at Hou. (12/22) and was placed on injured reserve on Dec. 24.

2012: Miller started every game for the Broncos in his second NFL season and finished as the runner-up for NFL Defensive Player of the Year after ranking in the league's Top 5 in sacks (18.5), quarterback knockdowns (27), quarterback hurries (12), tackles for a loss (28), run stuffs (13) and forced fumbles (6)... Ranked fourth on the team with 68 tackles (55 solo) and added an interception returned for a touchdown while receiving first-team All-Pro recognition and being selected to his second consecutive Pro Bowl as a starter... Set the franchise single-season record with 18.5 sacks to rank third in the NFL and joined DeMarcus Ware (Dal., 2008) as one of two players since at least 1994 with 15 sacks, 25 tackles for a loss and five forced fumbles in a single season... Named AFC Defensive Player of the Month for November after totaling 20 tackles (18 solo), eight sacks (54 vds.), 10 tackles for a loss and three forced fumbles in four games... Tied his career high with a pair of sacks, while adding eight tackles (7 solo), one

mil I er'S SACKS BY QUARTERBACK

*denotes win (Miller's teams are 28-10, including postseason, in games in which he records at least one half of a sack.)

QB	Sacks	Dates
Philip Rivers	8.0	1 vs. S.D., 10/9/11, 1 at S.D., 11/27/11*,
		1 at S.D., 10/15/12*, 3 vs. S.D., 11/18/12*
		1 at S.D., 11/10/13*, 1 vs. S.D., 10/23/14*
Tom Brady	4.0	2 at N.E., 11/24/13, 2 at N.E., 10/7/12
Andy Dalton	4.0	1 vs. Cin., 9/18/11*, 3 at Cin., 11/4/12*
Ben Roethlisberge		1 vs. Pit., 1/8/12*, 2 vs. Pit., 9/9/12*
Alex Smith	3.0	1 vs. K.C., 9/14/14*, 2 at K.C., 11/30/14*
Colin Kaepernick	2.0	2 vs. S.F., 10/19/14*
Brady Quinn	2.0	1 at K.C., 11/25/12*, 1 vs. K.C., 12/30/12*
Aaron Rodgers	2.0	2 at G.B., 10/2/11
Geno Smith	2.0	2 at NYJ, 10/12/14*
Matt Cassel	1.5	1.5 at K.C., 11/13/11*
Carson Palmer	1.5	0.5 at Oak., 11/6/11*, 1 at Oak., 12/6/12*
Mark Sanchez	1.5	1.5 vs. NYJ, 11/17/11*
Brandon Weeden	1.5	1.5 vs. Cle., 12/23/12*
Derek Carr	1.0	1.0 vs. Oak., 12/28/14*
Josh Freeman	1.0	1 vs. T.B., 12/2/12*
Robert Griffin III	1.0	1 vs. Was., 10/27/13*
Caleb Hanie	1.0	1 vs. Chi., 12/11/11*
Matt Hasselbeck	1.0	1 at Ten., 9/25/11
Shaun Hill	1.0	1 at STL, 11/16/14
Matt Moore	1.0	1 at Mia., 10/23/11*
Cam Newton	1.0	1 at Car., 11/11/11*
Kyle Orton	1.0	1 vs. Bufl, 12/7/14*
Matt Ryan	1.0	1 at Atl., 9/17/12
Drew Stanton	1.0	1 vs. Ari., 10/5/14*
Russell Wilson	1.0	1 at Sea., 9/21/14
Joe Flacco	0.5	0.5 vs. Bal., 1/12/13
Logan Thomas	0.5	0.5 vs. Ari., 10/5/14

pass breakup, one forced fumble and five tackles for a loss at N.E. (10/7)... Set a career high with three sacks (18 yds.) at Cin. (11/4)... Earned Peter King's Defensive Player of the Week award after making six tackles—all of which came for a loss or no gain—in addition to one sack, one forced fumble and a quarterback hit on quarterback Cam Newton that resulted in an interception returned for a touchdown at Car. (11/11)... Became the first Bronco since at least 1982 to record three sacks and two forced fumbles in a single game vs. S.D. (11/18), earning Earned Peter King's Defensive Player of the Week award for the second consecutive week... Intercepted his first career pass and returned it 26 yards for a touchdown vs. T.B. (12/2)... Extended his sack streak to a career-best six games, strip-sacking quarterback Carson Palmer for his fifth forced fumble in a five-week span at Oak. (12/6)... Became the Broncos' single-season sack record holder with 1.5 sacks vs. Cle. (12/23)... Sacked quarterback Brady Quinn to extend his single-season record to 18.5 vs. K.C. (12/30)... Led the team with nine tackles and a half sack in Denver's AFC Divisional Playoff Game vs. Bal. (1/12).

2011: Selected by Denver in the first round (2nd overall) of the 2011 NFL Draft, Miller started all 15 games played and tied the franchise rookie record with 11.5 sacks en route to being named the Associated Press NFL Defensive Player of the Year... Elected as a starter for the Pro Bowl to become just the second Bronco to play in the league's annual All-Star game as a rookie in addition to garnering second-team All-Pro honors from the Associated Press... Finished fifth on the club with 64 tackles (50 solo) and added a team-best 19 tackles for a loss and 24 quarterback hits to go along with four passes defensed and two forced fumbles... Named the Denver Athletic Club's Colorado Athlete of the Year... Missed Week 13 with a thumb injury and was forced to play the season's final six games, including the playoffs, with a cast on his hand... Produced two separate five-game stretches with at least a half sack.

<u>COLLEGE:</u> Miller played 47 games (30 starts) at Texas A&M University and finished his career with 182 tackles (104 solo), 33 sacks (fourth in school history), 50.5 tackles for a loss, 10 forced fumbles and four fumble recoveries... Posted 27.5 sacks in 26 starts over his last two seasons and won the Butkus Award (nation's best

linebacker) in addition to being named a consensus All-American as a senior in 2010... Tabbed as a unanimous All-Big 12 Conference performer after leading the nation with 17 sacks (115 yds.) as a junior in 2009 playing a hybrid "jack" position... Named to *The Sporting News* Freshman All-Big 12 Team in 2007 after seeing action in nine games as a true freshman for the Aggies.

PERSONAL: Miller attended DeSoto (Texas) High School, where he was named the District 8-5A Defensive MVP as a senior after totaling 76 tackles and six sacks... Rated the No. 6 middle linebacker in the nation by *Scout.com* and was named to Dave Campbell's Texas Football Super Team (second-team defensive line)... Majored in university studies with a concentration in agriculture and life sciences at Texas A&M... Started Von's Vision, a foundation dedicated to providing eye care, glasses and contact lenses to underprivileged youth... Visited the Middle East as part of an NFL USO Tour in March 2013... Von Miller was born on March 26, 1989, in DeSoto, Texas.

		Mil	ler	's	Reg	gul ar	Sea	son	Re	ecc	ord			
Year Club 2011 Denver 2012 Denver 2013 Denver 2014 Denver CAREER TOTALS	G 15 16 9 16 56	\$ 15 16 9 16 56	UT 50 55 27 42 174	14 13 7 17 51	64 68 34 59 225	S-Yds. 11.5-77 18.5-129.5 5-29 14-82.5 49-318	I-Yds. 0-0 1-26 0-0 0-0 1-26	PD 4 2 1 2 9	FF 2 6 3 1 12	FR 0 0 1 1 2	TD-Int. 0 1 0 0 1 1 1	TD-FR 0 0 1 0 1	S 0 0 0 0 0	Pts. 0 6 0 12
		I	/lil l	er	's p	ostS	easo	n R	ec	or	d			
Year Club 2011 Denver 2012 Denver 2014 Denver CAREER TOTALS	G 2 1 1 4	\$ 2 1 1 4	UT 3 7 5 15	A 0 2 1 3	TT 3 9 6 18	S-Yds. 1-4 0.5-3.5 0-0 1.5-7.5	I-Yds. 0-0 0-0 0-0 0-0	PD 0 0 0 0	FF 0 0 0	FR 0 0 0	TD-Int. 0 0 0 0	TD-FR 0 0 0 0	\$ 0 0	Pts. 0 0 0

Mil I er's singl e-game highs

(Postseason in parentheses)

Tackles — 10 at San Diego, 11/27/11 (9 vs. Baltimore, 1/12/13). **Sacks** — 3, twice, last vs. San Diego, 11/18/12 (1 vs. Pittsburgh, 1/8/12). **Sack yards** — 29 vs. San Diego, 11/18/12 (4 vs. Pittsburgh, 1/8/12). **Interceptions** — 1 vs. Tampa Bay, 12/2/12 (none). **Interception return yards** — 26t vs. Tampa Bay, 12/2/12 (none). **Forced Fumbles** — 2 vs. San Diego, 11/18/12 (none). **Fumble recoveries** — 1, twice, last at Cincinnati, 12/22/14 (none). **Fumble return yards** — 60t at New England, 11/24/13 (none). **Consecutive games with at least one sack** — 6, twice, last time Games 2-7, 2014 (1 vs. Pittsburgh, 1/8/12).

mil I er's MULTIPLE-sack GAMES (13)

*denotes win (The Broncos are 10-3 when Miller records more than one sack in a game.)

Date	Opponent	S-Yds.
10/2/11	at Green Bay	2-12
11/13/11	at Kansas City*	1.5-6.5
11/17/11	vs. N.Y. Jets*	1.5-12
9/9/12	vs. Pittsburgh*	2-15
10/7/12	at New England	2-7
11/4/12	at Cincinnati*	3-18
11/18/12	vs. San Diego*	3-29
12/23/12	vs. Cleveland*	1.5-12.5
11/24/13	at New England	2-11
10/5/14	vs. Arizona*	2-15.5
10/12/14	at N.Y. Jets*	2-10
10/19/14	vs. San Francisco*	2-18
11/30/14	at Kansas City*	2-11

Von Mil I er 'S Game-by-Game

2014 D	ENVER (12-4)		T/	ACKLE	ES						
Date	Opponent	P/S	UT	Α	TT	S-Yds.	I-Yds	PD	FF	FR	
Sep 7	vs. Indianapolis*	S	1	0	1	0-0	0-0	0	0	0	
Sep 14	vs. Kansas City*	S	5	2	7	1-3	0-0	0	0	0	
Sep 21	at Seattle	S	3	4	7	1-3	0-0	0	0	0	
Oct 5	vs. Arizona*	S	2	2	4	2-15.5	0-0	0	0	0	
Oct 12	at N.Y. Jets*	S	3	3	6	2-10	0-0	1	0	0	
Oct 19	vs. San Francisco*	S	2	0	2	2-18	0-0	0	0	0	
Oct 23	vs. San Diego*	S	2	0	2	1-5	0-0	0	0	0	
Nov 2	at New England	S	1	0	1	0-0	0-0	0	0	0	
Nov 9	at Oakland*	S	4	3	7	0-0	0-0	0	0	0	
Nov 16	at St. Louis	S	5	0	5	1-5	0-0	0	0	0	
Nov 23	vs. Miami*	S	1	0	1	0-0	0-0	0	0	0	
Nov 30	at Kansas City*	S	3	0	3	2-11	0-0	1	0	0	
Dec 7	vs. Buffalo*	S	2	0	2	1-5	0-0	0	0	0	
Dec 14	at San Diego*	S	3	1	4	0-0	0-0	0	0	0	
Dec 22	at Cincinnati	S	2	1	3	0-0	0-0	0	1	1	
Dec 28	vs. Oakland*	S	3	1	4	1-7	0-0	0	0	0	
	Season Totals	16/16	42	17	59	14-82.5	0-0	2	1	1	
Jan 11	vs. Indianapolis+	S	5	1	6	0-0	0-0	0	0	0	
Postseas	on Totals	1/1	5	1	6	0-0	0-0	0	0	0	



WILL MONTGOMERY

64

Center

6-3 • 304 • 9TH YR. • VIRGINIA TECH

BORN: Feb. 13, 1983, in Brunswick, Maine

HIGH SCHOOL: Centreville High School, Clifton, Va.

Acquired: Free Agent, 2014

NFL Year: 9th • Year with Broncos: 1st

NFL GAMES PLAYED/STARTED: 106/71 • POSTSEASON GP/GS: 2/2



MONTGOMERY AT A GLANCE:

- A ninth-year offensive lineman who appeared in 106 career regular-season games with Carolina (2006), the N.Y. Jets (2007-08), Washington (2008-13) and Denver (2014), opening 54 contests at center, 10 at right guard and seven at left guard.
- Started every game for the Redskins from 2010-12, competing at center in all but two contests and playing in 3,387 of 3,393 (99.8%) possible offensive snaps.
- Appeared in six games (4 starts) in 2006 as a rookie for Carolina under current Broncos Head Coach John Fox.
- Saw action in 43 career games (36 starts) at Virginia Tech, working his way up from a walkon defensive tackle to become a three-time Atlantic Coast Conference Offensive Lineman of the Week as a senior in 2005.
- Joined the Broncos as a free agent on April 2, 2014.
- Selected by Carolina in the seventh round (234th overall) of the 2006 NFL Draft.

CAREER TRANSACTIONS: Drafted by Carolina 4/30/06; Waived by Carolina 9/2/07; Signed by N.Y. Jets 9/19/07; Waived by N.Y. Jets 9/25/08; Signed by N.Y. Jets 9/29/08; Waived by N.Y. Jets 10/14/08; Signed by Washington 12/9/08; Released by Washington 3/14/14; Signed by Denver 4/2/14.



2014: Montgomery played in 16 regular-season games (8 starts) and helped the Broncos surrender the fewest sacks (17) in the NFL while ranking fourth in total offense (402.9 ypg.).... Made his Broncos debut in the season opener vs. Ind. (9/7) on special teams... Recorded his first start at center for the Broncos at Oak. (11/9)... Posted his 100th career game Week 11 at Stl. (11/16).

2013: Montgomery started all 16 games for the third consecutive season and participated in every offensive snap for the Redskins... Helped Washington finish in ninth in the NFL in total offense (369.7 ypg) and fifth in the league in rushing offense (135.3 ypg).

2012: Montgomery opened all 16 regular-season games as well as Washington's playoff contest while helping the club lead the league in rushing with their highest output (169.3 ypg) in 61 years.

2011: Montgomery started all 16 games for the first time in his career, opening 14 contests at center and two at left guard.

2010: Montgomery appeared in 13 games (6 starts) for the Redskins and saw time at guard and center as well as on special teams.

2009: Montgomery played all 16 games for the first time in his career, earning three starts during the regular season.

2008: Montgomery did not see any game action but spent time with the N.Y. Jets and Washington during the regular season... Waived by the Jets on Sept. 25 before being re-acquired by the club four days later... Waived again by the Jets on Oct. 14 and was signed by the Redskins on Dec. 9.

2007: Montgomery appeared in seven games for the Jets with two starts at left guard.

2006: Selected by Carolina in the seventh round (234th overall) of the 2006 NFL Draft, Montgomery started 4-of-6 games played as a rookie for the Panthers... Made his first NFL start at right guard at Min. (9/17).

<u>COLLEGE:</u> Montgomery opened 36-of-43 games played at Virginia Tech, ending his career as a senior by being named Atlantic Coast Conference Offensive Lineman of the Week on three occasions... Began his collegiate career as a walk-on defensive tackle.

PERSONAL: Montgomery attended Centreville High School in Clifton, Va., where he played on the offensive and defensive lines... Helped the Wildcats win the Virginia AAA Division 6 state championship as a senior and was named a first-team all-state selection by the Associated Press... Earned a bachelor's in business information technology at Virginia Tech in addition to a master's in health promotion... Participated in the Harvard Business School MBA program offered by the NFL during the 2012 offseason... Will Montgomery was born on Feb. 13, 1983, in Brunswick, Maine.




montgomery's Regul ar Season Record

Year	Club	G	S
2006	Carolina	6	4
2007	N.Y. Jets	7	2
2008	NYJ/Was.	0	0
2009	Washington	16	3
2010	Washington	13	6
2011	Washington	16	16
2012	Washington	16	16
2013	Washington	16	16
2014	Denver	16	8
CAREE	R TOTALS	106	71

montgomery's postSeason Record

Year	Club	G	S
2012	Washington	1	- 1
2014	Denver	1	- 1
CARE	ER TOTALS	2	2



RAHIM MOORE

26

safety

6-1 • 195 • 4TH YR. • UCLA

BORN: Feb. 11, 1990, in Los Angeles

HIGH SCHOOL: Susan Miller Dorsey High School, Los Angeles

Acquired: Draft #2a (45th overall), 2011

NFL Year: 4th • Year with Broncos: 4th

NFL GAMES PLAYED/STARTED: 57/48 • POSTSEASON GP/GS: 3/2

MOORE AT A GLANCE:

- A fourth-year safety who started 48-of-57 regular-season games during his first four NFL seasons with the Broncos, totaling 196 tackles (169 solo), one sack (3 yds.), eight interceptions (95 yds.), 20 passes defensed, two forced fumbles and two fumble recoveries.
- Started all 16 games for the first time in his career in 2014 and tied for a team-high four interceptions (36 yds.).
- Opened Denver's first 10 games at free safety in 2013 before being diagnosed with acute lateral compartment syndrome in his leg and spending the remainder of the year on injured reserve.
- Started 15-of-16 contests in 2012 and ranked third on the club with 71 tackles (59 solo) to go along with one interception (23 yds.), seven passes defensed and one fumble recovery.
- Saw action in 15 regular-season games (7 starts) as a rookie in 2011 and totaled 31 tackles (28 solo) and one interception (18 yds.).
- Started all 37 games played at UCLA and tied for fourth in school history with 14 career interceptions.
- Named a team captain during his final campaign with the Bruins as a junior and received first-team All-America honors by *The Sporting News* in addition to first-team All-Pacific-10 Conference accolades for the second consecutive year.
- Led the nation with 10 interceptions as a sophomore in 2009 (second most in Bruins history) and was the co-defensive winner of UCLA's Henry R. 'Red' Sanders Award for team MVP.
- Started all 12 games in 2008, becoming the first true freshman in seven years to start a season opener on offense or defense for UCLA.
- Selected by the Broncos in the second round (45th overall) of the 2011 NFL Draft.

<u>CAREER TRANSACTIONS:</u> Signed by Denver as a draft choice 7/29/11; Placed on injured reserve (leg) by Denver 11/19/13.



2014: Moore started all 16 regular-season games for the first time in his career, totaling 50 tackles (44 solo), four interceptions (36 yds.), five passes defensed, two forced fumbles and one fumble recovery... Tallied a career-high four interceptions (36 yds.), which was tied for the team lead with Pro Bowl CB Aqib Talib... Ranked second on the team for most defensive snaps played (97.5%)... Was part of a defense that forced an NFL-high 60 three-and-outs on 195 opponent possessions to rank first in the league with its 30.8 percentage... Started in the season opener vs. Ind. (9/7) and notched the first multiple-interception game of his career with two takeaways for 17 yards... Intercepted QB Andrew Luck in the fourth quarter when the Colts were driving in Broncos territory and finished with three solo tackles and two passes defensed... Intercepted QB Philip Rivers deep in Denver territory in the fourth quarter vs. S.D. (10/23)... Recorded a team-high eight solo tackles at N.E. (11/2)... Led the team with seven tackles (6 solo) and had his first career forced fumble vs. Mia. (11/23)... Recorded his second consecutive game with a forced fumble when he knocked the ball loose in the fourth quarter at K.C. (11/30)... Intercepted QB Philip Rivers on first-and-7 in the end zone to prevent a touchdown and seal Denver's AFC West title-clinching victory at S.D. (12/14)... Notched his first postseason interception vs. Ind. (1/11).

2013: Moore started the first 10 games of the season for Denver, totaling 44 tackles (38 solo), a career-high two interceptions (18 yds.) and six passes defensed before being placed on injured reserve with acute lateral compartment syndrome in his leg... Intercepted a pass from Eli Manning and finished with three tackles and two pass breakups at NYG (9/15)... Led the team with six tackles at Dal. (10/6)... Intercepted a pass from Robert Griffin III and returned it 18 yards vs. Was. (10/27).

2012: Moore started 15-of-16 regular-season games and played the most snaps (1,044) of any player on defense while posting the third-most tackles (71) on the club... Added one sack (3 yds.), one interception (23 yds.), seven passes defensed and one fumble recovery on defense to go along with two special-teams stops... Set a career high and tied for the team lead with 12 tackles (6 solo) at N.E. (10/7)... Led the team with eight tackles and recorded his first career sack vs. K.C. (12/30)... Tied for second on the team with seven tackles in Denver's AFC Divisional Playoff Game vs. Bal. (1/12).

2011: Selected by the Broncos in the second round (45th overall) of the 2011 NFL Draft, Moore played 15 regular-season games (7 starts) and totaled 31 tackles (28 solo), one interception (18 yds.), two passes defensed and one fumble recovery as a rookie... Saw action in Denver's AFC Divisional Playoff Game at N.E. (1/14) and recorded three tackles.

COLLEGE: Moore opened all 37 games played at UCLA and tied for fourth in school history with 14 career interceptions to go along with 186 tackles (119 solo), 29 PBUs, and three fumble recoveries... Received first-team All-America honors from *The Sporting News* and first-team All-Pacific-10 Conference honors following his junior season... Led the nation with 10 interceptions and was a first-team All-Pac-10 selection as a sophomore... Started all 12 games as a true freshman in 2008.

PERSONAL: Moore attended Susan Miller Dorsey High School in Los Angeles, where he lettered four years as a defensive back and wide receiver... Invited to play in the U.S. Army All-American Bowl after totaling 112 tackles, eight interceptions, 18 passes defensed and three fumble recoveries as a senior... Rated as the second-best safety prospect in the nation by Scout.com... Majored in sociology at UCLA and was named to the Director's Honor Roll in Fall 2009... Rahim Shaheed Moore was born on Feb. 11, 1990, in Los Angeles.

		Mo	ore	e's	Reg	ul ar	Seas	son	Re	ecc	ord			
Year Club	G	S	UT	Α	TT	S-Yds.	I-Yds.	PD	FF	FR	TD-Int.	TD-FR	S	Pts.
2011 Denver	15	7	28	3	31	0-0	1-18	2	0	1	0	0	0	0
2012 Denver	16	15	59	12	71	1-3	1-23	7	0	1	0	0	0	0
2013 Denver	10	10	38	6	44	0-0	2-18	6	0	0	0	0	0	0
2014 Denver	16	16	44	6	50	0-0	4-36	5	2	1	0	0	0	0
CAREER TOTALS	57	48	169	27	196	1-3	8-95	20	2	3	0	0	0	0
ADDITIONAL STAT	TISTIC	S: Spe	cial-tean	ıs tacl	kles — 2	2012 (2), TO	OTAL (2).							

Moore's postSeason Record														
Year Club	G	S	UT	Α	TT	S-Yds.	I-Yds.	PD	FF	FR	TD-Int.	TD-FR	S	Pts.
2011 Denver	1	0	1	2	3	0-0	0-0	0	0	0	0	0	0	0
2012 Denver	1	1	6	1	7	0-0	0-0	0	0	0	0	0	0	0
2014 Denver	1	1	2	0	2	0-0	1-0	1	0	0	0	0	0	0
CAREER TOTALS	3	2	9	3	12	0-0	1-0	1	0	0	0	0	0	0

Moore's single-game highs


(Postseason in parentheses)

Tackles — 12 at New England 10/7/12 (7 vs. Baltimore, 1/12/13). Interceptions — 2 vs. Indianapolis, 9/7/14 (1 vs. Indianapolis, 1/11/15). Interception return yards — 23 at Carolina, 11/11/12 (none). Passes defensed — 2, four times, last vs. San Diego, 10/23/14 (1 vs. Indianapolis, 1/11/15). Sacks — 1 vs. Kansas City, 12/30/12 (none). Sack yards — 3 vs. Kansas City, 12/30/12 (none). Forced fumbles — 1, twice, last at Kansas City, 11/30/14 (none). Fumble recoveries — 1, three times, last vs. Buffalo, 12/7/14 (none). Special-teams tackles — 1, twice, last vs. Cleveland, 12/23/12 (none).

Rahim Moor e's Game-by-Game

2014 D	ENVER (12-4)		TA	CKLE	ES						
Date	Opponent	P/S	UT	Α	TT	S-Yds.	I-Yds	PD	FF	FR	
Sep 7	vs. Indianapolis*	S	3	0	3	0-0	2-17	2	0	0	
Sep 14	vs. Kansas City*	S	4	0	4	0-0	0-0	0	0	0	
Sep 21	at Seattle	S	2	1	3	0-0	0-0	0	0	0	
Oct 5	vs. Arizona*	S	1	0	1	0-0	0-0	0	0	0	
Oct 12	at N.Y. Jets*	S	1	2	3	0-0	0-0	0	0	0	
Oct 19	vs. San Francisco*	S	2	0	2	0-0	0-0	0	0	0	
Oct 23	vs. San Diego*	S	1	0	1	0-0	1-0	2	0	0	
Nov 2	at New England	S	8	0	8	0-0	0-0	0	0	0	
Nov 9	at Oakland*	S	2	0	2	0-0	0-0	0	0	0	
Nov 16	at St. Louis	S	5	0	5	0-0	0-0	0	0	0	
Nov 23	vs. Miami*	S	6	1	7	0-0	0-0	0	1	0	
Nov 30	at Kansas City*	S	1	0	1	0-0	0-0	0	1	0	
Dec 7	vs. Buffalo*	S	2	1	3	0-0	0-0	0	0	1	
Dec 14	at San Diego*	S	2	0	2	0-0	1-19	1	0	0	
Dec 22	at Cincinnati	S	3	1	4	0-0	0-0	0	0	0	
Dec 28	vs. Oakland*	S	1	0	1	0-0	0-0	0	0	0	
Regular	Season Totals	16/16	44	6	50	0-0	4-36	5	2	1	
Jan 11	vs. Indianapolis+	S	2	0	2	0-0	1-0	1	0	0	
Postseas	son Totals	1/1	2	0	2	0-0	1-0	1	0	0	

⁺AFC Divisional Playoff Game



COREY NELSON

6-1 • 226 • OKLAHOMA

BORN: April 22, 1992, in Dallas

HIGH SCHOOL: Skyline High School, Dallas

AQUIRED: Draft #7 (242nd overall), 2014

NFL YEAR: Rookie • YEAR WITH BRONCOS: 1st

NFL Games Played/Started: 16/0 • Postseason GP/GS: 1/0



NELSON AT A GLANCE:

- A rookie linebacker who saw action in all 16 games his first season, totaling 13 tackles (7 solo), one pass defensed, and four special-teams tackles.
- Named the Broncos' inaugural Community Rookie of the Year in 2014 for his off-field contributions his first NFL season.
- A linebacker who played 45 games (27 starts) for the University of Oklahoma and finished his collegiate career with 154 tackles (76 solo), 7.5 sacks (43 yds.), one interception (24 yds.), 11 passes defensed and one fumble recovery.
- Started 27 of his final 31 contests for the Sooners, including all five games played as a senior in 2013 before suffering a season-ending pectoral injury.
- Ranked second among linebackers and sixth on the team with 47 tackles (23 solo) as a junior in 2012.
- Received honorable mention All-Big 12 Conference recognition following his sophomore campaign in which he totaled a career-best 59 tackles (29 solo) to go along with four passes defensed and one fumble recovery.
- Appeared in all 14 games for the Sooners as a true freshman in 2010, contributing 21 tackles (11 solo) on defense and a blocked punt on special teams.
- Attended Skyline High School in Dallas, where he was named 5A Defensive Player of the Year by the Associated Press and a first-team All-American by MaxPreps.com following his senior year.
- Selected by the Broncos in the seventh round (242nd overall) of the 2014 NFL Draft. **CAREER TRANSACTIONS:** Signed by Denver as a draft choice 6/2/14.



2014: Nelson played in all 16 regular-season games, totaling 13 tackles (7 solo), one pass defensed and four special-teams tackles... Made his Broncos debut in the season opener vs. Ind. (9/7) on special teams... Recorded his first career special-teams tackle at Sea. (9/21)... Tallied his first career tackle in the first quarter at NYJ (10/12)... Led the team with seven tackles (3 solo) in the team's road win against the Jets... Posted his first pass defensed vs. Oak. (12/28).

<u>COLLEGE:</u> Nelson started 27 of his final 31 contests for the University of Oklahoma, including all five games played as a senior in 2013 before suffering a season-ending pectoral injury... totaled 27 tackles (13 solo), one sack (1 yd.), one interception (24 yds.) and five passes defensed before missing the rest of the 2013 season with a pectoral injury... Finished second among linebackers and sixth on the team as a junior with 47 defensive stops (23 solo) to go along with one sack (8 yds.) and two passes defensed... Named an honorable mention All-Big 12 Conference selection as a sophomore after appearing in all 13 games (11 starts) and totaling a career-high 59 tackles (29 solo) in addition to 5.5 sacks (34 yds.), four passes defensed and one fumble recovery... Played all 14 games for the Sooners as a true freshman and contributed 21 tackles (11 solo) on defense as well as a blocked punt on special teams.

HIGH SCHOOL: Nelson was named 5A Defensive Player of the Year by the Associated Press and a first-team All-American by MaxPreps.com after his senior year at Skyline High School in Dallas, where he collected 133 tackles and nine sacks while blocking five field goals... Selected as an all-state defensive end as a sophomore.

PERSONAL: Nelson majored in communication at Oklahoma and was selected to the Academic All-Big 12 Teams in 2011 (first team) and 2012 (second team)... Named the Broncos' inaugural Community Rookie of the Year in 2014 for his contributions to the community in his first NFL season... Corey Nelson was born on April 22, 1992, in Dallas.

	P	JEL	.sor	l'S	REC	SULAF	SEA	SOI	N R	ec	ord			
Year Club	G	S	UT	Α	TT	S-Yds.	I-Yds.	PD	FF	FR	TD-Int.	TD-FR	S	Pts.
2014 Denver	16	0	7	6	13	0-0	0-0	1	0	0	0	0	0	0
CAREER TOTALS	16	0	7	6	13	0-0	0-0	1	0	0	0	0	0	0

ADDITIONAL STATISTICS: Special-teams tackles — 2014 (4), TOTAL (4).



NELSON'S postSEASON Record


Year Club 2014 Denver CAREER TOTALS S G UT Α TT S-Yds. I-Yds. PD FF FR TD-Int. TD-FR S Pts. 0 0 0-0 0-0 0 **0** 0 0 0 0 0 0 0 0 0 0-0 0-0 0 0 0

ADDITIONAL STATISTICS: Special-teams tackles — 2014 (1), TOTAL (1).

COREY NELSON's Game-by-Game

2014 D	ENVER (12-4)		TA	CKLE	S						
Date	Opponent	P/S	UT	Α	TT	S-Yds.	I-Yds	PD	FF	FR	
Sep 7	vs. Indianapolis*	P	0	0	0	0-0	0-0	0	0	0	
Sep 14	vs. Kansas City*	Р	0	0	0	0-0	0-0	0	0	0	
Sep 21	at Seattle	Р	0	0	0	0-0	0-0	0	0	0	
Oct 5	vs. Arizona*	Р	0	0	0	0-0	0-0	0	0	0	
Oct 12	at N.Y. Jets*	Р	3	4	7	0-0	0-0	0	0	0	
Oct 19	vs. San Francisco*	Р	1	0	1	0-0	0-0	0	0	0	
Oct 23	vs. San Diego*	Р	0	0	0	0-0	0-0	0	0	0	
Nov 2	at New England	Р	2	1	3	0-0	0-0	0	0	0	
Nov 9	at Oakland*	Р	0	0	0	0-0	0-0	0	0	0	
Nov 16	at St. Louis	Р	0	0	0	0-0	0-0	0	0	0	
Nov 23	vs. Miami*	Р	0	0	0	0-0	0-0	0	0	0	
Nov 30	at Kansas City*	Р	0	0	0	0-0	0-0	0	0	0	
Dec 7	vs. Buffalo*	Р	0	0	0	0-0	0-0	0	0	0	
Dec 14	at San Diego*	Р	0	0	0	0-0	0-0	0	0	0	
Dec 22	at Cincinnati	Р	0	0	0	0-0	0-0	0	0	0	
Dec 28	vs. Oakland*	Р	1	1	2	0-0	0-0	1	0	0	
Regular	Season Totals	16/0	7	6	13	0-0	0-0	1	0	0	
Jan 11	vs. Indianapolis+	Р	0	0	0	0-0	0-0	0	0	0	
Postseas	son Totals	1/0	0	0	0	0-0	0-0	0	0	0	

⁺AFC Divisional Playoff Game



BROCK OSWEILER

quar ter back

6-8 • 240 • 3RD YR. • ARIZONA STATE

BORN: Nov. 22, 1990, in Coeur d'Alene, Idaho

HIGH SCHOOL: Flathead High School, Kalispell, Mont.

Acquired: Drafted #2b (57th overall), 2012 **NFL YEAR:** 3rd • **YEAR WITH BRONCOS:** 3rd

NFL GAMES PLAYED/STARTED: 13/0



OSWEILER AT A GLANCE:

- A third-year player who completed 17-of-30 passes (56.7%) for 159 yards with one touch-down pass in 13 games as the backup quarterback for Denver during the last three seasons.
- Played in four games as the backup quarterback for the Broncos in 2014 and threw his first touchdown pass to TE Virgil Green against Oakland (12/28/14).
- Appeared in four games as the No. 2 quarterback for the Broncos in 2013 and completed 11-of-16 attempts (68.8%) for 95 yards.
- Saw action in five contests during his rookie season in 2012 and completed 2-of-4 passes for 12 yards.
- Started 15-of-25 games played at Arizona State University and completed 412-of-680 (60.6%) passes for 5,082 yards with 33 touchdowns and 15 interceptions.
- Left for the NFL after his junior campaign in which he opened all 13 contests for the Sun Devils and became just the fourth player in Pac-12 Conference history to throw for 4,000 yards.
- Combined to complete 108-of-157 (68.8%) passes for 1,262 yards with nine touchdowns and three interceptions (151.4 rtg.) against ASU's four ranked opponents in 2011.
- Threw for at least 300 yards in 7-of-15 games started during his career at ASU.
- Tied for the tallest Bronco in team history at 6'8".
- Originally committed to attend Gonzaga University on a basketball scholarship before electing to pursue football instead at ASU.
- Selected by the Broncos in the second round (57th overall) of the 2012 NFL Draft.

CAREER TRANSACTIONS: Signed by Denver as a draft choice 7/24/12.



2014: Osweiler played in four regular-season games, going 4-for-10 (40.0 percent) for 52 yards with one touchdown... Saw his first regular-season action in the fourth quarter vs. S.F. (10/19) and attempted one pass in his nine offensive snaps played... Played 16 snaps in the fourth quarter at Oak. (11/9) and was 2-of-5 for 13 yards... Named NFLPA's Community MVP for the Week of Nov. 10 for his work with Rocky Mountain Hospital for Children... Was a perfect 2-for-2 for 39 yards and a 158.3 passer rating vs. Oak. (12/28), throwing his first career touchdown pass to TE Virgil Green in the fourth quarter.

2013: Osweiler appeared in four games, completing 11-of-16 passes (68.8%) for 95 yards... Played one snap on the field-goal block unit in overtime at N.E. (11/24)... Played the entire second half at Oak. (12/29) and completed 9-of-13 attempts (69.2%) for 85 yards.

2012: Selected by Denver in the second round (57th overall) of the 2012 NFL Draft, Osweiler played five games during his rookie season, completing 2-of-4 passes for 12 yards after earning the backup quarterback job out of training camp... Saw his first regular-season NFL action on Denver's final snap of its 37-6 win vs. Oak. (9/30)... Completed his first NFL pass for a 5-yard gain in Denver's regular-season finale vs. K.C. (12/30).

<u>COLLEGE:</u> Osweiler played 25 career games (15 starts) at Arizona State University and completed 412-of-680 passes (60.6%) for 5,082 yards with 33 touchdowns and 15 interceptions... Named a team captain as a junior in 2011 and totaled 4,036 yards on 326-of-516 (63.2%) passing with 26 touchdowns and 13 interceptions... Set school records for completions, attempts and yards while his 26 scores through the air marked the fourth most in ASU annals... Ranked second in the Pac-12 Conference and 11th in the nation with 317.3 passing yards per game... Combined to complete 108-of-157 (68.8%) passes for 1,262 yards with nine touchdowns and three interceptions (151.4 rtg.) against ASU's four ranked opponents in 2011... Appeared in six games (1 start) as a sophomore and completed 62-of-109 (56.9%) passes for 797 yards with five touchdowns and zero interceptions (133.4 rtg.)... Named MVP of the Territorial Cup after throwing for 267 yards and one touchdown in his only start of the season in the Sun Devils' 30-29 overtime win at Arizona (12/2/11)... Played six games (1 start) as a true freshman for Arizona State, completing 24-of-55 (43.6%) passes for 249 yards with two touchdowns and two interceptions for an 86.4 passer rating... Became the first ASU true freshman quarterback to start a game since Jake Plummer in 1993 when he opened the Sun Devils' game at No. 14 Oregon (11/14/09).

PERSONAL: Osweiler was named the 2008-09 Gatorade State Player of the Year for Montana following his senior season at Flathead High School in Kalispell, Mont., after completing 189-of-303 (62.4%) passes for 2,703 yards with 29 touchdowns... Averaged 24.9 points and 14.5 rebounds as a junior on the hardwood and was listed as a three-star basketball recruit by Scout.com... Originally committed to Gonzaga University to play basketball before deciding to pursue football collegiately.... Studied sociology and political science at ASU... Named NFLPA's Community MVP for the Week of Nov. 10 in 2014 for his work with Rocky Mountain Hospital for Children... Brock Alan Osweiler was born on Nov. 22, 1990, in Coeur d'Alene, Idaho.

							-							
	os	W	eil e	er's	Reg	jul a	r Sea	aso	on I	Red	cor	d		
						PASSII	NG							
Year Club	G	S	Att.	Comp.	Pct.	Yds.	Yds./Att.	TD	%	Int.	%	LG	Sack/Yds.	Rtg.
2012 Denver	5	0	4	Ż	50.0	12	3.0	0	0.0	0	0.0	7	0/0	56.3
2013 Denver	4	0	16	11	68.8	95	5.9	0	0.0	0	0.0	19	2/8	84.1
2014 Denver	4	0	10	4	40.0	52	5.2	1	10.0	0	0.0	38	0/0	90.4
CAREER TOTALS	13	0	30	17	56.7	159	5.3	- 1	3.3	0	0.0	38	2/8	82.5
		F	RUSHIN	G							SCOF	RING		
Year Club	Att.		Yds.	Avg.	LG	TD		1	D '	TDr	TDp	TDr	t 2pt	Pts.
2012 Denver	8	3	-13	-1.6	-1	0			0	0	Ö	C	0 (0
2013 Denver	3	3	2	0.7	4	0			0	0	0	(0	0
2014 Denver	8	3	0	0.0	4	0			0	0	0	C	0	0
CAREER TOTALS	19)	-11	-0.6	4	0			0	0	0	0) 0	0

ADDITIONAL STATISTICS: Fumble recoveries — 2012 (1), TOTAL (1).

Osweil er's singl e-game highs


(Postseason in parentheses)

Pass attempts — 13 at Oakland, 12/29/13 (none). **Pass completions** — 9 at Oakland, 12/29/13 (none). **Passing yards** — 85 at Oakland, 12/29/13 (none). **Longest pass completion** — 38 vs. Oakland, 12/28/14 (none). **Touchdown passes** — 1 vs. Oakland, 12/28/14 (none). **Rushing attempts** — 3, three times, last at Oakland, 11/9/14 (none). **Rushing yards** — 3 vs. Philadelphia, 9/29/13 (none). **Longest rush** — 4, twice, last at Oakland, 11/9/14 (none).

Brock Osweil er's Game-by-Game

					() //	JEOIT	oo u	0101101	lou)						
2014 Denver	(12-4)			P	ASSI	NG	ì					RUS	HINC	}	
Opponent	P/S	Att.	Comp.	Yds.	Pct.	TD	INT	LG	S/Yds.	Rtg.	Att.	Yds.	Avg.	LG	TD
vs. Ind. (9/7)*					D	ID N	10T I	PLAY							
vs. K.C. (9/14)*					D	ID N	IOT I	PLAY							
at Sea. (9/21)					D	ID N	IOT I	PLAY							
vs. Ari. (10/5)*					D	ID N	IOT I	PLAY							
at NYJ (10/12)*					D	ID N	IOT I	PLAY							
vs. S.F. (10/19)*	Р	1	0	0	0.0	0	0	_	0/0	39.6	3	0	0.0	2	0
vs. S.D. (10/23)*					D	ID N	10T I	PLAY							
at N.E. (11/2)					D	ID N	10T I	PLAY							
at Oak. (11/9)*	Р	5	2	13	40.0	0	0	9	0/0	47.9	3	2	0.7	4	0
at STL (11/16)					D	ID N	10T I	PLAY							
vs. Mia. (11/23)*					D	ID N	10T I	PLAY							
at K.C. (11/30)*					D	ID N	IOT I	PLAY							
vs. Buf. (12/7)*					D	ID N	IOT I	PLAY							
at S.D. (12/14)*	Р	2	0	0	0.0	0	0	0	0/0	39.6	1	-1	-1.0	-1	0
at Cin. (12/22)					D	ID N	IOT I	PLAY							
vs. Oak. (12/28)*	Р	2	2	39	100.0	1	0	38	0/0	158.3	1	-1	-1.0	-1	0
Regular Season Totals	s 4/0	10	4	52	40.0	1	0	38	0/0	90.4	8	0	0.0	4	0
vs. Ind. (1/11)+	-				D	ID N	IOT I	PLAY							
Postseason Totals	0/0	0	0	0	0.0	0	0	_	0/0	0.0	0	0	0.0	_	0

⁺AFC Divisional Playoff Game



MANNY RAMIREZ

66

Center

6-3 • 320 • 8TH YR. • TEXAS TECH BORN: Feb. 13, 1983, in Houston

HIGH SCHOOL: Willowridge High School, Houston

Acquired: Free Agent, 2011

NFL YEAR: 8th • YEAR WITH BRONCOS: 4th

NFL GAMES PLAYED/STARTED: 67/58 • POSTSEASON: 7/4



RAMIREZ AT A GLANCE:

- An eighth-year player who started 58-of-67 regular-season games played and 4-of-7 postseason contests in his first seven NFL seasons with Detroit (2007-10) and Denver (2011-14).
- Started every game at center for the first time in his career in 2013, helping the Broncos set the NFL single-season scoring record (606 pts.) while allowing the fewest sacks (20) in the league.
- Opened 12-of-13 games for the Lions in 2008 and was penalized just three times while allowing only a half sack according to Stats Inc.
- Started four seasons at Texas Tech University, calling the offensive line's blocking schemes during his final two seasons and earning numerous All-Big 12 Conference accolades.
- Part of an offensive aerial attack that led the country with 398.9 passing yards per game in his four seasons (2003-06) with the Red Raiders.
- Established a Texas Tech school lifting record with his 550-pound bench press.
- Joined the Broncos as a free agent on Jan. 4, 2011.
- Selected by the Lions in the fourth round (117th overall) of the 2007 NFL Draft.

CAREER TRANSACTIONS: Signed by Detroit as a draft choice 7/18/07; Waived by Detroit 10/6/10; Signed by Denver to a future contract 1/4/11.



2014: Ramirez started all 16 regular-season games for the second consecutive season.... Started at center for the first eight games of the season before making the switch to start at right guard for the final eight regular season games... Part of an offensive line that helped the Broncos surrender the fewest sacks (17) in the NFL while ranking fourth in total offense (402.9 ypg.).

2013: Ramirez opened all 16 regular-season games and all three playoff contests at center for the Broncos in 2013... Was part of an offensive line unit that allowed the fewest sacks (20) in the NFL as well as the most games allowing zero sacks (6)... Earned a spot on Pro Football Focus' All-Week 3 Team for his performance vs. Oak. (9/23)... Part of an offensive line group that was named a collective Offensive Player of the Week by *Sports Illustrated's* Peter King for its performance in which it allowed zero sacks and zero quarterback hits against the NFL's top-ranked sack defense vs. K.C. (11/17)... Part of an offensive line that did not allow a sack or a quarterback hit in Denver's AFC Championship Game vs. N.E. (1/19).

2012: Ramirez established a career high with 15 games played, starting 11 contests for the Broncos at right quard... Penalized just three times on the year... Saw action in Denver's AFC Divisional Playoff Game vs. Bal. (1/12).

2011: Ramirez played two games (0 starts) in his first season with the Broncos and was inactive for the remaining 14 regular-season games as well as both playoff contests.

2010: Ramirez spent the season out of football after being waived by Detroit on Oct. 6.

2009: Ramirez played a career-high 13 games (12 starts) at left guard for Detroit... Penalized only three times and was credited with just one half sack allowed according to Stats. Inc.

2008: Ramirez played four games (3 starts) for Detroit, opening two contests at right guard and one at left guard... Was not called for a penalty and allowed just two sacks on the season according to Stats Inc... Made his first career start vs. Chi. (10/5).

2007: Selected by the Lions in the fourth round (117th overall) of the 2007 NFL Draft, Ramirez played one game (0 starts) as a rookie... Made his NFL debut vs. K.C. (12/23) playing on special teams.

<u>COLLEGE:</u> Ramirez was part of the nation's most explosive aerial attack during his four seasons (2003-06) as a starter at Texas Tech University, as the Red Raiders led the country with 398.9 passing yards per game during that span... Earned numerous All-Big 12 Conference honors following his senior season that marked his second consecutive year calling the blocking schemes along the offensive line... Established a school lifting record with his 550-pound bench press.

PERSONAL: Ramirez was a first-team All-District 20-5A selection in his final two seasons at Willowridge High School in Houston... Majored in exercise sport science at Texas Tech... Manuel Ramirez was born on Feb. 13, 1983, in Houston.

		RAMI	REZ'	s Re	gul	ar S	Seasc	n Record	ı
Year	Club	G	S						
2007	Detroit	1	0						
2008	Detroit	4	3						
2009	Detroit	13	12						
2010	Detroit	0	0						
2011	Denver	2	0						
2012	Denver	15	11						
2013	Denver	16	16						
2014	Denver	16	16						
CAREE	R TOTALS	67	58						
ADDIT	TONAL STATI	STICS: Fumble	es — 200	9 (1 FR)	, TOTAL (1 FR); I	Miscellaneou	ıs Tackles — 2014 (3)), TOTAL (3).

RAMIREZ's postSeason Record

				The second secon
Year	Club	G	S	
2011	Denver	2	0	
2012	Denver	1	0	
0040	ь.	_	_	

2013 Denver 3 3
2014 Denver 1 1
CAREER TOTALS 7 4
ADDITIONAL STATISTICS: Miscellaneous Tackles — 2014 (1), TOTAL (1).



BRADLEY ROBY

25

cor ner back

5-11 • 194 • OHIO STATE

BORN: May 1, 1992, in Fort Worth, Texas

HIGH SCHOOL: Peachtree Ridge High School, Suwanee, Ga.

Aquired: Draft #1 (31st overall), 2014

NFL Year: Rookie • Year with Broncos: 1st

NFL GAMES PLAYED/STARTED: 16/2 • POSTSEASON GP/GS: 1/0

ROBY AT A GLANCE:

- A rookie cornerback who played in all 16 regular-season games (2 starts) in his first NFL season, and totaled 64 tackles (62 solo), two interceptions, one sack (3 yds.), 13 passes defensed, two forced fumbles and two fumble recoveries.
- Became the first NFL rookie in eight years and the only NFL rookie cornerback in last 25-plus years to have multiple interceptions, forced fumbles, and fumble recoveries along with at least one sack his first year in the league.
- Tied for the second-most passes defensed (13) among rookies and recorded the second-most tackles (64) among rookie cornerbacks in 2014.
- Started all 37 games played during his career at Ohio State University, totaling eight interceptions and 44 passes defensed.
- Contributed five touchdowns during his career, including two from interception returns, two from blocked punts and one from a recovered fumble.
- Named a first-team All-Big Ten Conference selection in 2013 after recording 69 tackles (54 solo), three interceptions (120 yds.) and 16 passes defensed for the Buckeyes.
- Led the nation with 19 passes defensed as a first-team all-conference selection in 2012 and was the only player in the country to score touchdowns three different ways (INT, FR, BP).
- Received Ohio State's First Year Defensive Player Award after opening all 13 games as a redshirt freshman in 2011 tying for the team lead with three interceptions.
- Excelled as a three-way player (WR, CB, KR) at Peachtree Ridge High School in Suwanee, Ga., where he capped his prep career with All-Gwinnett County honors in 2009.
- Selected by the Broncos in the first round (31st overall) of the 2014 NFL Draft.

CAREER TRANSACTIONS: Signed by Denver as a draft choice 6/10/14.



2014: Roby played 16 regular-season games (2 starts), totaling 64 tackles (62 solo), one sack (3 yds.), two interceptions (0 yds.), 13 passes defensed, two forced fumbles and two fumble recoveries... Tied for the second-most passes defensed (13) among rookies and recorded the second-most tackles (64) among rookie cornerbacks in 2014... Became the first NFL rookie in eight years and the only NFL rookie cornerback in last 25-plus years to have multiple interceptions, forced fumbles, and fumble recoveries along with at least one sack his first year in the league... Was the first Broncos rookie since the late Darrent Williams (2005) to have a sack and interception in rookie season... Made his Broncos debut in the season opener vs. Ind. (9/7) and finished with seven solo tackles, three passes defensed and a fumble recovery... Broke up a fourth-and-6 pass from Colts QB Andrew Luck to six-time Pro Bowler Reggie Wayne late in the fourth quarter... Recorded three solo tackles, two passes defensed and his first career sack (3 yds.) in the team's road win at NYJ (10/12)... Joined Houston DE J.J. Watt as the only defensive players in Week 6 to record a sack and multiple passes defensed... Picked off QB Tom Brady at N.E. (11/2) for his first career interception, setting up a Broncos scoring drive... Was the only NFL rookie (1-of-6 players overall) with an interception, sack, forced fumble, and fumble recovery at the Week 9 mark... Recorded his second career interception when he picked off QB Derek Carr at Oak. (11/9)... Tallied four solo tackles and one pass defensed in his first career start vs. Mia. (11/23)... Totaled a career-high nine solo tackles and one forced fumble vs. Buf. (12/7)... Picked off QB Andrew Luck in the second quarter of the AFC Divisional Playoff Game vs. Ind. (1/11) joining S Quinton Carter (2011) as the only rookies in team history with a postseason pick.

COLLEGE: Roby started all 37 games played during his career at Ohio State University, totaling eight interceptions (two returned for touchdowns) and 44 passes defensed... Returned two blocked punts for touchdowns and one recovered fumble for a touchdown as a Buckeye... Named a first-team All-Big Ten Conference selection for his 2013 campaign in which he totaled 69 tackles (54 solo), three interceptions (120 yds.) and 16 passes defensed... Opened all 12 games in 2012 for the undefeated Buckeyes and was named a second-team All-America selection in addition to a first-team all-conference pick... Led the nation and tied a school record with 19 passes defensed while being tabbed as a Jim Thorpe Award semifinalist... Finished his 2012 season as the only player in the country to score touchdowns three different ways (INT, FR, BP)... Started all 13 games as a redshirt freshman in 2011 and earned the Buckeyes' First Year Defensive Player Award after tying for the team lead with three

interceptions (57 yds.)... Redshirted as a true freshman.

HIGH SCHOOL: Roby starred as a cornerback, wide receiver and kick returner at Peachtree Ridge High School in Suwanee, Ga., where he was a four-time scholar athlete... Received All-Gwinnett County accolades following his senior year in 2009 after leading his team to the state quarterfinals.


PERSONAL: Roby majored in communications at Ohio State... The son of Betty and James, Bradley Roby was born on May 1, 1992, in Fort Worth, Texas.

		R	OBY's	s R	egu	ıl ar s	Seas	on	Re	cor	⁻ d			
Year Club 2014 Denver CAREER TOTALS	G 16 16	\$ 2 2	UT 62 62	A 2 2	TT 64 64	S-Yds. 1-3 1-3	I-Yds. 2-0 2-0	PD 13 13	FF 2 2	FR 2 2	TD-Int. 0 0	TD-FR 0 0	S 0 0	Pts. 0 0
			ROE	3 Y ′s	ро	st S e	asor	Re	co	rd				
Year Club 2014 Denver CAREER TOTALS	G 1 1	S 0 0	UT 2 2	A 0 0	TT 2 2 2	S-Yds. 0-0 0-0	I-Yds. 1-2 1-2	PD 1 1	FF 0 0	FR 0 0	TD-Int. 0 0	TD-FR 0 0	S 0 0	Pts. 0 0

BRADLEY ROBY's Game-by-Game

2014 d	enver (12-4)		TA	CKLE	ES						
Date	Opponent	P/S	UT	Α	TT	S-Yds.	I-Yds.	PD	FF	FR	
Sep 7	vs. Indianapolis*	Р	7	0	7	0-0	0-0	3	0	1	
Sep 14	vs. Kansas City*	Р	6	0	6	0-0	0-0	0	0	0	
Sep 21	at Seattle	Р	5	0	5	0-0	0-0	0	0	0	
Oct 5	vs. Arizona*	Р	2	0	2	0-0	0-0	1	0	0	
Oct 12	at N.Y. Jets*	Р	3	0	3	1-3	0-0	2	0	0	
Oct 19	vs. San Francisco*	Р	6	1	7	0-0	0-0	0	0	0	
Oct 23	vs. San Diego*	Р	4	0	4	0-0	0-0	0	0	0	
Nov 2	at New England	Р	2	0	2	0-0	1-0	2	1	0	
Nov 9	at Oakland*	Р	4	0	4	0-0	1-0	2	0	0	
Nov 16	at St. Louis	Р	1	0	1	0-0	0-0	0	0	0	
Nov 23	vs. Miami*	S	4	0	4	0-0	0-0	1	0	0	
Nov 30	at Kansas City*	S	1	0	1	0-0	0-0	0	0	1	
Dec 7	vs. Buffalo*	Р	9	0	9	0-0	0-0	0	1	0	
Dec 14	at San Diego*	Р	4	0	4	0-0	0-0	0	0	0	
Dec 22	at Cincinnati	Р	1	1	2	0-0	0-0	0	0	0	
Dec 28	vs. Oakland*	Р	3	0	3	0-0	0-0	2	0	0	
Regular	Season Totals	16/2	62	2	64	1-3	2-0	13	2	2	
Jan 11	vs. Indianapolis+	Р	2	0	2	0-0	1-2	1	0	0	
	son Totals	1/0	2	0	2	0-0	1-2	1	0	0	

⁺AFC Divisional Playoff Game



EMMANUEL SANDERS

wide receiver

5-11 • 180 • 5th Yr. • Southern Methodist

BORN: March 17, 1987, in Bellville, Texas HIGH SCHOOL: Bellville (Texas) High School

Acquired: Unrestricted Free Agent (Pittsburgh), 2014

NFL YEAR: 5th • YEAR WITH BRONCOS: 1st

NFL GAMES PLAYED/STARTED: 72/34 • POSTSEASON GP/GS: 4/0

SANDERS AT A GLANCE:

- A fifth-year player who saw action in 72 regular-season games (34 starts) for Pittsburgh (2010-13) and Denver (2014), totaling 262 receptions for 3,434 yards (13.1 avg.) with 20 touchdowns during that span.
- Starting all 16 games in his first season with the Broncos and ranked fourth and fifth, respectively, in league history in receiving yards (1,404) and receptions (101) by a player in his first season with a new team.
- Established career highs in receptions (101), receiving yards (1,404) and touchdowns (9) in 2014 and ranked second in the NFL with 16 catches of 25-plus yards.
- Combined with teammate Demaryius Thomas to record the most receiving yards (3,023) and tie for the most receptions (212) by an offensive tandem in the NFL in 2014.
- Owns 1,070 career kickoff return yards on 44 attempts (24.3 avg.) and is one of just four NFL players since he entered the league in 2010 to post at least 3,000 yards receiving and 1,000 yards on kickoff returns.
- Started 10-of-16 games played as the Steelers' No. 2 receiver in 2013 and recorded career highs in catches (67), receiving yards (740) and touchdowns (6).
- Named AFC Special Teams Player of the Week during his rookie season after posting two kickoff returns of 35-plus yards, including a 37-yarder that set up the Steelers' game-winning field goal at Miami (10/24/10).
- Finished his collegiate career at Southern Methodist University as the school's all-time leader in career receptions (235), receiving yards (3,791), receiving touchdowns (34) and 100-yard receiving games (16).
- Joined the Broncos as an unrestricted free agent (Pittsburgh) on March 16, 2014.
- Selected by Pittsburgh in the third round (82nd overall) of the 2010 NFL Draft.

CAREER TRANSACTIONS: Signed by Pittsburgh as a draft choice 6/14/10; Signed by Denver as an unrestricted free agent 3/16/14.

2014: Sanders started all 16 games for the first time in his career, setting career-highs in receptions (101), receiving yards (1,404) and touchdowns (9)... Recorded 16 catches of 25-plus yards, the second-best mark in the NFL in 2014... Ranked fourth and fifth, respectively, in NFL history for receiving yardage and reception totals for players in their first year with a new team... Combined with Demaryius Thomas (111) to become just the second 100-catch duo in franchise history (Rod Smith/Ed McCaffrey, 2000)... Became only the fourth player in league history to reach the season marks he had and not be named to the Pro Bowl... Notched his first career 100-yard game vs. K.C. (9.14)... Had a career-high 11 receptions for 149 yards at Sea. (9/21) with eight of those receptions converting for first downs... Hauled in his first touchdown as a Bronco in the first quarter vs. S.F. (10/19)... Totaled nine receptions for 120 yards (13.3 avg.) and a career-high three touchdowns vs. S.D. (10/23)... Tied for second most single-game touchdown receptions (3) in team history against the Chargers and tied for the most in the NFL in Week 8... Posted his fifth 100-yard receiving game this season (10 rec. for a career-high 151 yds.) at N.E. (11/2) to become just the third Bronco (WR Rod Smith, 2000; WR Brandon Lloyd, 2010) to record at least five 100-yard receiving games through the team's first eight contests... Recorded his second career multi-touchdown game (5-67, 2 TDs) and his second such performance in three games at Oak. (11/9)... Notched his sixth 100-yard receiving game (5-102) before leaving the game with a concussion sustained in the third guarter at STL (11/16)... Topped 1,000 yards on the season for the first time in his career with his 125-yard performance vs. Mia. (11/23)... Made his first career postseason start in the AFC Divisional Playoff Game vs. Ind. (1/11).

2013: Sanders played all 16 games for the second consecutive season and started a personal-best 10 contests while setting career highs in receptions (67) receiving yards (740) and touchdowns... Totaled four catches of 40-plus yards, including a career-long 55-yard touchdown reception at NYJ (10/13)... Returned 10 kickoffs for 268 yards (26.8 avg.)... Made seven catches in the Steelers' regular-season opener vs. Ten. (9/8) to surpass 100



career receptions... Ran for a two-point conversion at Oak. (10/27)... Posted a career-high 98 yards receiving on six catches (16.3 avg.) at N.E. (11/3)... Caught a touchdown in three consecutive contests (Games 11-13).

2012: Sanders appeared in all 16 regular-season games for the Steelers and registered 44 receptions for 626 yards (14.2 avg.) with one touchdown... Converted first downs on 15-of-18 third-down catches... Added nine punt returns for 93 yards (10.3 avg.) on special teams.

2011: Sanders saw action in 11 regular-season games and totaled 22 catches for 288 yards (13.1 avg.) with two touchdowns... Missed five games with knee and foot injuries... Led the Steelers with six receptions for 81 yards (13.5 avg.) in Pittsburgh's AFC Wild Card Game at Den. (1/8).

2010: Selected by Pittsburgh in the third round (82nd overall) of the 2010 NFL Draft, Sanders played in 13 regular-season games (1 start) for the Steelers and finished his rookie season with 28 receptions for 376 yards (13.4 avg.) with two touchdowns... Served as the club's primary kickoff returner and totaled 628 yards on 25 returns (25.1 avg.)... Appeared in all three postseason contests for the Steelers and contributed seven catches for 91 yards (13.0 avg.)... Caught his first career touchdown pass vs. N.E. (11/14)... Started his first career game in Pittsburgh's regular-season finale at Cle. (1/2)... Contributed two catches for 17 yards (8.5 avg.) in Super Bowl XLV vs. G.B. (2/6) before leaving the game with a foot injury.

COLLEGE: Sanders finished his collegiate career as Southern Methodist University's all-time career leader in receptions (235), receiving yards (3,791), receiving touchdowns (34) and 100-yard receiving games (16) as he topped the 600-yard mark in all four seasons on campus... Named first-team All-Conference USA following his senior year when he set single-season school records with 98 catches for 1,339 yards (13.7 avg.) to go along with seven touchdowns.

PERSONAL: Sanders was an all-district running back, wide receiver and safety at Bellville (Texas) High School, where he was named Team MVP and Tri-County Offensive Player of the Year following his senior campaign... Emmanuel Sanders was born on March 17, 1987.

sanders' REGULAR SEASON RECORD

					RE	CEIVI	NG		K	ICKOF	F RETI	JRNS	3		PUNT	RETU	JRNS		
Year	Club	G	S	No.	Yds.	Avg.	LG	TD	No.	Yds.	Avg.	LG	TD	No.	FC	Yds.	Avg.	LG	TD
2010	Pittsburgh	13	1	28	376	13.4	35	2	25	628	25.1	48	0	4	- 1	60	15.0	38	0
2011	Pittsburgh	11	0	22	288	13.1	32	2	5	93	18.6	25	0	3	0	22	7.3	10	0
2012	Pittsburgh	16	7	44	626	14.2	37	1	1	27	27.0	27	0	9	9	93	10.3	63	0
2013	Pittsburgh	16	10	67	740	11.0	55t	6	10	268	26.8	46	0	0	0	0	0.0	_	0
2014	Denver	16	16	101	1,404	13.9	48	9	3	54	18.0	22	0	1	- 1	11	11.0	11	0
CAREE	R TOTALS	72	34	262	3.434	13.1	55t	20	44	1.070	24.3	48	0	17	-11	186	10.9	63	0

ADDITIONAL STATISTICS: Special-teams tackles — 2010 (12), 2011 (2), TOTAL (14). Miscellaneous Tackles — 2014 (1), TOTAL (1). Special-teams fumbles — 2010 (1 FF), 2011 (1 FR), TOTAL (1 FF, 1 FR). Rushing — 2012 (1 for 4 yds.), 2013 (1 for 25 yds.), 2014 (8 for 44 yds.) TOTAL (10 for 73 yds., 7.3 avg., 25 LG). Completed a 15-yard pass vs. Seattle (9/18/11). Sacked for a loss of seven yards on a pass attempt vs. Washington (10/28/12). Ran for a two-point conversion at Oakland (10/27/13).

sanders' postSEASON RECORD

					RE	CEIVIN	١G		K	CKOF	F RETU	JRNS	3		PUNT	RETU	JRNS		
Year	Club	G	S	No.	Yds.	Avg.	LG	TD	No.	Yds.	Avg.	LG	TD	No.	FC	Yds.	Avg.	LG	TD
2010	Pittsburgh	3	0	7	91	13.0	12	0	0	0	0.0	_	0	0	0	0	0.0	_	0
2011	Pittsburgh	1	0	6	81	13.5	18	0	0	0	0.0	_	0	0	0	0	0.0	_	0
2014	Denver	1	1	7	46	6.6	17	0	0	0	0.0	_	0	0	0	0	0.0	_	0
CAREE	R TOTALS	5	1	20	218	10.9	20	0	0	0	0.0	_	0	0	0	0	0.0	_	0

ADDITIONAL STATISTICS: Special-teams tackles — 2010 (5), TOTAL (5).

sanders' Single-Game Highs

(Postseason in parentheses)

Receptions — 11 at Seattle, 9/21/14 (7 vs. Indianapolis, 1/11/15). Receiving yards — 151 at New England, 11/2/14 (81 at Denver, 1/8/12). Longest reception — 55t at N.Y. Jets, 10/13/13 (20 vs. N.Y. Jets, 1/23/11). Receiving touchdowns — 3, vs. San Diego, 10/23/14 (none). Kick returns — 6 vs. New England, 11/14/10 (none). Kick return yards — 156 vs. New England, 11/14/10 (none). Longest kick return — 48 at Miami, 10/24/10 (none). Punt returns — 3, three times, last at Cleveland, 11/25/12 (none). Punt return yards — 76 at N.Y. Giants, 11/4/12 (none). Longest punt return — 63 at N.Y. Giants, 11/4/12 (none).

SANDERS' 100-Yard Receiving Games (7)


*denotes win (Sanders' teams are 4-3 when he records 100 or more yards receiving in a game.)

Date	Opponent	No.	Yds.	Avg.	LG	TD
9/14/14	vs. Kansas City*	8	108	13.5	48	0
9/21/14	at Seattle	11	149	13.5	42	0
10/5/14	vs. Arizona*	7	101	14.4	30	0
10/23/14	vs. San Diego*	9	120	13.3	38	3
11/2/14	at New England	10	151	15.1	28	0
11/16/14	at St. Louis	5	102	20.4	42t	1
11/23/14	vs. Miami*	9	125	13.9	35	0

emmanuel sanders Game-by-Game

2014 D	enver (12-4)			R	ECE	IVI	NG	ŀ	Cick	Re	tu	r n s	5	Pu	nt I	Retu	ır n	s
Date	Opponent	P/S	No.	Yds.	Avg.	LG	TD	No.	Yds.	Avg.	LG	TD	No.	FC	Yds.	Avg.	LG	TD
Sep 7	Indianapolis*	S	6	77	12.8	40	0	0	0	0.0	_	0	0	0	0	0.0	_	0
Sep 14	vs. Kansas City*	S	8	108	13.5	48	0	0	0	0.0	_	0	0	0	0	0.0	_	0
Sep 21	at Seattle	S	11	149	13.5	42	0	- 1	22	22.0	22	0	0	0	0	0.0	_	0
Oct 5	vs. Arizona*	S	7	101	14.4	30	0	0	0	0.0	_	0	0	0	0	0.0	_	0
Oct 12	at N.Y. Jets*	S	3	38	12.7	20	0	0	0	0.0	_	0	0	0	0	0.0	_	0
Oct 19	vs. San Francisco)* S	3	41	13.7	20	1	0	0	0.0	_	0	0	0	0	0.0	_	0
Oct 23	vs. San Diego*	S	9	120	13.3	38	3	0	0	0.0	_	0	0	0	0	0.0	_	0
Nov 2	at New England	S	10	151	15.1	28	0	1	13	13.0	13	0	0	0	0	0.0	_	0
Nov 9	at Oakland*	S	5	67	13.4	32t	2	0	0	0.0	_	0	0	0	0	0.0	_	0
Nov 16	at St. Louis	S	5	102	20.4	42t	1	0	0	0.0	_	0	0	0	0	0.0	_	0
Nov 23	vs. Miami*	S	9	125	13.9	35	0	0	0	0.0	_	0	0	0	0	0.0	_	0
Nov 30	at Kansas City*	S	6	73	12.2	23	0	0	0	0.0	_	0	0	0	0	0.0	_	0
Dec 7	vs. Buffalo*	S	4	56	14.0	37	0	0	0	0.0	_	0	0	0	0	0.0	_	0
Dec 14	at San Diego*	S	3	53	17.7	33	0	0	0	0.0	_	0	1	1	11	11.0	11	0
Dec 22	at Cincinnati	S	6	70	11.7	33	2	1	19	19.0	19	0	0	0	0	0.0	_	0
Dec 28	vs. Oakland*	S	6	73	12.2	31	0	0	0	0.0	_	0	0	0	0	0.0	_	0
Regular	Season Totals	16/16	101	1,404	13.9	48	9	3	54	18.0	22	0	1	1	11	11.0	11	0
Jan 11	vs. Indianapolis+	S	7	46	6.6	17	0	0	0	0.0	_	0	0	0	0	0.0	_	0
	son Totals	1/1	7	46	6.6	17	0	0	0	0.0	_	0	0	0	0	0.0	_	0

⁺AFC Divisional Playoff Game



MICHAEL SCHOFIELD

Offensive Lineman

6-6 • 301 • MICHIGAN

BORN: Nov. 15, 1990, in Orland Park, III.

HIGH SCHOOL: Carl Sandburgh High School, Orland Park, III.

Aquired: Draft #3 (95th overall), 2014

NFL Year: Rookie • Year with Broncos: 1st

NFL GAMES PLAYED/STARTED: 0/0

SCHOFIELD AT A GLANCE:

- An offensive lineman who appeared in all 52 possible games during his career at the University of Michigan, making 26 starts at right tackle and opening another 10 contests at left guard.
- Delivered 31 touchdown-resulting blocks for the Wolverines' rushing attack during his three seasons (2011-13) as a starter along the offensive line.
- Received second-team All-Big Ten Conference recognition from the *NFL Draft Report* in 2013 after starting all 13 games for Michigan and helping the team rank second in the league with just 17 sacks allowed on the season.
- Opened 10-of-13 games at left guard during his sophomore season and blocked for a rushing offense that ranked second in the Big Ten (13th in the nation) with 221.9 yards per game and featured a pair of 1.000-yard rushers (Dennard Robinson and Fitzgerald Toussaint).
- Named Most Valuable Player following his senior year at Carl Sandburgh High School in Orland Park, Ill., where he allowed zero sacks as an offensive tackle and led the team with 83 tackles as a defensive lineman.
- Selected by the Broncos in the third round (95th overall) of the 2014 NFL Draft.

CAREER TRANSACTIONS: Signed by Denver as a draft choice 6/3/14.



2014: Schofield was inactive for all 16 regular-season games and the club's AFC Divisional Playoff game his rookie season.

<u>COLLEGE:</u> Schofield appeared in all 52 possible games during his career at the University of Michigan, making 26 starts at right tackle and opening another 10 contests at left guard... Delivered 31 touchdown-resulting blocks for the Wolverines' rushing attack during his three seasons (2011-13) as a starter... Named second-team All-Big Ten Conference from *NFL Draft Report* after starting all 13 games at right tackle as senior and helping the Wolverines rank second in the Big Ten Conference with just 17 sacks allowed on the season... Posted 67 knockdowns and 10 touchdown-resulting blocks during his senior campaign... Started all 13 games at right tackle for the Wolverines his junior year and tallied 84 knockdowns to go along with 11 touchdown-resulting blocks... Opened 10-of-13 games at left guard his sophomore year for the Sugar Bowl-champion Wolverines... Blocked for a rushing offense that ranked second in the Big Ten (13th in the nation) with 221.9 yards per game and featured a pair of 1,000-yard rushers (Dennard Robinson and Fitzgerald Toussaint)... Appeared in all 13 games for Michigan as a redshirt freshman.

HIGH SCHOOL: Schofield attended Carl Sandburgh High School in Orland Park, Ill., where he was a three-year starter at offensive tackle... Allowed zero sacks as a senior team captain and was named the offense's most valuable player while also pacing the defense with 83 tackles.

<u>PERSONAL:</u> Schofield, who majored in physical education at Michigan, was the recipient of the school's Athletic Achievement Award during his redshirt season in 2009... Last name is pronounced SKO-field... Michael Ross Schofield III was born on Nov. 15, 1990, in Orland Park, III.

SCHOFIELD'S Regul ar Season Record

 Year
 Club
 G
 S

 2014
 Denver
 0
 0

 CAREER TOTALS
 0
 0



JEREMY STEWART

2

RUNNING BACK

5-11 • 215 • 3rd Yr. • Stanford Born: Feb. 17, 1989, in Baton Rouge, La.

HIGH SCHOOL: Catholic High School, Baton Rouge, La.

Acquired: Free Agent, 2014

NFL YEAR: 3rd • YEAR WITH BRONCOS: 1st

NFL GAMES PLAYED/STARTED: 23/0 • POSTSEASON GP/GS: 1/0

STEWART AT A GLANCE:

- A third-year running back who appeared in 23 games during his first three NFL seasons with Oakland (2012-13) and Denver (2014) and rushed for 125 yards and one touchdown on 33 attempts (3.8 avg.).
- Spent six weeks of the 2014 regular season competing on the Broncos' practice squad.
- Recorded is first career touchdown by recovering a blocked punt in the end zone vs. Washington (9/29/13).
- Played four years at Stanford where he rushed for 920 yards on 209 carries (4.4 avg.) with 14 touchdowns.
- Entered the NFL with the Philadelphia Eagles as a college free agent on April 29, 2012.

CAREER TRANSACTIONS: Signed by Philadelphia as a college free agent 4/29/12; Waived by Philadelphia 8/7/12; Claimed off waivers by N.Y. Jets 8/8/12; Waived by N.Y. Jets 8/27/12; Signed by Oakland (practice squad) 9/3/12; Signed by Oakland (active roster) 11/10/12; Waived by Oakland 8/30/14; Signed by Denver (practice squad) 10/8/14; Signed by Denver (active roster) 11/22/14.



2014: Stewart played six regular-season games for the Broncos this season, totaling 22 yards rushing on six carries (3.7 avg.) and two special-teams tackles... Competed with the Raiders during the preseason before being waived on Aug. 30.. Spent six weeks of the regular season on the Broncos' practice squad before being elevated to the active roster on Nov. 22... Made his Broncos debut vs. Mia. (11/23) on special teams... Had a career-long 16-yard rush at S.D. (12/14).

2013: Stewart appeared in 13 games for Oakland, primarily on special teams... Recovered a block punt in the end zone for his first career touchdown vs. Was. (9/29)... Notched five special-teams tackles... Recorded his first career rushing touchdown vs. Phi. (11/3).

2012: Stewart, who entered the NFL with Philadelphia as a college free agent, competed in training camp with the N.Y. Jets before signing with the Raiders... Played in four games with Oakland after spending the first eight weeks of the season on the club's practice squad... Totaled 101 yards on 25 rush attempts (4.0 avg.) and caught eight passes for 62 yards (7.8 avg.)... Led the team with 46 yards on nine carries (5.1 avg.) vs. Cle. (12/2).

<u>COLLEGE:</u> Played four years at Stanford where he rushed for 920 yards on 209 carries (4.4 avg.) with 14 touchdowns... Caught 18 passes for 123 yards (6.8 avg.) with one touchdown... Rushed 55 times for 257 yards (4.7 avg.) with a career-high nine touchdowns as a senior... Was part of a running back group that amassed the second-highest rushing total in school history (2,779 yards) in 2010.

PERSONAL: Attended Catholic High School in Baton Rouge, La... Helped his team to a 13-1 record and state semifinal game... Named first-team all-state, all-district and all-metro his senior year... Jeremy Stewart was born on Feb. 17, 1989, in Baton Rouge, La.

STEWART'S REGULAR SEASON Record																			
					RUS	HING			RE	CEIVIN		SCORING							
Year	Club	G	S	No.	Yds.	Avg.	LG	TD	No.	Yds.	Avg.	LG	TD	TD	TDr	TDp	TDrt	2pt	Pts.
2012	Oakland	4	0	25	101	4.0	14	0	8	62	7.8	26	0	0	0	Ö	0	.0	0
2013	Oakland	13	0	2	2	1.0	2t	1	2	6	3.0	5	0	2	1	0	1	0	12
2014	Denver	6	0	6	22	3.7	16	0	0	0	0.0	_	0	0	0	0	0	0	0
CAREER TOTALS 23		23	0	33	125	3.8	16	1	10	68	6.8	26	0	2	0	0	- 1	0	12
ADDITIONAL STATISTICS: Special-teams tackles — 2013 (5), 2014 (2), TOTAL (7). Recovered blocked punt in the end zone for a																			
toucha	touchdown vs. Was. (9/29/13).																		

STEWART'S postSEASON Record																		
RUSHING									RE			SCORING						
Year Club	G	S	No.	Yds.	Avg.	LG	TD	No.	Yds.	Avg.	LG	TD	TD	TDr	TDp	TDrt	2pt I	Pts.
2014 Denver	1	0	0	0	Ŏ	0	0	0	0	Ō	0	0	0	0	Ö	0	.0	0
CAREER TOTALS	1	0	0	0	0	0	0	0	0	0	0	0	0	0	0	0	0	0
ADDITIONAL STATISTICS: Special-teams tackles — 2014 (1), TOTAL (1).																		



STEWART's Singl e-Game Highs


(Postseason in parentheses)

 $\begin{array}{l} \textbf{Rushes} \longrightarrow 9 \text{ vs. Cleveland, } 12/2/12 \text{ (none). } \textbf{Rushing yards} \longrightarrow 46 \text{ vs. Cleveland, } 12/2/12 \text{ (none). } \textbf{Longest rush} \longrightarrow 16 \text{ at San Diego, } 12/14/14 \text{ (none). } \textbf{Rushing touchdowns} \longrightarrow 1 \text{ vs. Philadelphia, } 11/3/13 \text{ (none). } \textbf{Receiving yards} \longrightarrow 6 \text{ at Cincinnati, } 11/25/12 \text{ (none). } \textbf{Longest reception} \longrightarrow 26 \text{ at Cincinnati, } 11/25/12 \text{ (none).} \end{aligned}$

JEREMY STEWART'S Game-by-Game

2014 d	enveR (12-4)			RU	ISHIN	IG			REC	EIVII	NG		SCOR	NG
Date	Opponent	P/S	No.	Yds.	Avg.	LG	TD	No.	Yds.	Avg.	LG	TD	2pt.	Pts.
Games 1	-4				NO	T WITH	I A TEA	.M		_			-	
Games 5	-10				PR	ACTICE	SQUA	D						
Nov 23	vs. Miami*	Р	0	0	0.0	_	0	0	0	0.0	_	0	0	0
Nov 30	at Kansas City*	Р	0	0	0.0	_	0	0	0	0.0	_	0	0	0
Dec 7	vs. Buffalo*	Р	1	1	1.0	1	0	0	0	0.0	_	0	0	0
Dec 14	at San Diego*	Р	1	16	16.0	16	0	0	0	0.0	_	0	0	0
Dec 22	at Cincinnati	Р	0	0	0.0	_	0	0	0	0.0	_	0	0	0
Dec 28	vs. Oakland*	Р	4	5	1.3	5	0	0	0	0.0	_	0	0	0
Regular	Season Totals	6/0	6	22	3.7	16	0	0	0	0.0	_	0	0	0
Jan 11	vs. Indianapolis+	Р	0	0	0	0	0	0	0	0	0	0	0	0
Postseas	son Totals	1/0	0	0	0	0	0	0	0	0	0	0	0	0

⁺AFC Divisional Playoff Game



AQIB TALIB

Safety



6-1 • 205 • 7th Yr. • Kansas Born: Feb. 13, 1986, in Cleveland

HIGH SCHOOL: Berkner High School, Richardson, Texas Acquired: Unrestricted Free Agent (New Englend), 2014

NFL YEAR: 7th • YEAR WITH BRONCOS: 1st

NFL GAMES PLAYED/STARTED: 92/78 • POSTSEASON GP/GS: 5/5

TALIB AT A GLANCE:

• A seventh-year player who appeared in 92 career regular-season games (78 starts) with Tampa Bay (2008-12), New England (2012-13) and Denver (2014), totaling the second-most interceptions (27) in the NFL among cornerbacks since he entered the league in 2008.

21's TROPHY CASE

Pro Bowls (2) 2013-14 **All-Pro (Second Team) (1)** 2013

- Earned his second consecutive Pro Bowl nod in 2014 after ranking third in opponent quarter-back rating when targeted defensively, according to Pro Football Focus, in his first season with the Broncos.
- Named to his first career Pro Bowl in 2013 in addition to being recognized as a second-team All-Pro selection by the Associated Press.
- Tied for first in the NFL with six interceptions returned for touchdowns since becoming a regular starter in 2009.
- Selected as the NFL Alumni Defensive Back of the Year following his 2010 season when he totaled a career-high six interceptions for Tampa Bay.
- Posted two interceptions, including one returned 45-yards for a touchdown, at Arizona (10/31/10) to earn NFC Defensive Player of the Week honors.
- Matched a Buccaneers franchise record with a career-best three interceptions at Washington (10/4/09).
- Started 32-of-34 games played at the University of Kansas and earned consensus first-team All-America honors and unanimous first-team All-Big 12 Conference recognition following his final season for the Jayhawks in 2007.
- Joined the Broncos as an unrestricted free agent (New England) on March 12, 2014.
- Selected by Tampa Bay in the first round (20th overall) of the 2008 NFL Draft.

<u>CAREER TRANSACTIONS</u>: Signed by Tampa Bay as a draft choice 7/25/08; Traded to New England 11/1/12; Signed by Denver as an unrestricted free agent 3/12/14.



2014: Talib started 15 regular-season games and earned his second consecutive Pro Bowl selection after totaling 63 tackles (54 solo), four interceptions (62 yds.), two interceptions returned for touchdowns, 17 passes defensed, one sack (8 yds.) and one forced fumble... Tied for most interceptions returned for touchdowns (2) in in franchise history (single season)... Started in the season opener vs. Ind. (9/7) and tallied four solo tackles and three passes defensed in his debut as a Bronco... Broke up a pass from QB Russell Wilson to WR Percy Harvin that was then intercepted by Chris Harris Jr. and returned for 13 yards at Sea. (9/21)... Secured the Broncos' win at NYJ (10/12) with a 22-yard interception return for a touchdown with 15 seconds remaining in the contest... Forced his first fumble of the season vs. Mia. (11/23)... Picked off QB Philip Rivers at S.D. (12/14) to tie for second-most interceptions by a cornerback (DeAngelo Hall, Tramon Williams) since he entered the NFL in 2008... Was named AFC Defensive Player of the Week for his season-high eight tackles, one interception and three passes defensed in the team's win against the Chargers, becoming the first NFL cornerback and fourth player this season to reach those marks in a single game... Picked off QB Andy Dalton at Cin. (12/22) for a 33-yard interception returned for a touchdown in the first quarter to represent the sixth such play of his career... Became just the eighth player in Broncos history to record multiple interceptions returned for a touchdown in the same season... Recorded his first QB takedown when he sacked QB Derek Carr for a loss of eight yards vs. Oak. (12/28).

2013: Talib started all 13 games played for the Patriots and earned his first career Pro Bowl selection in addition to being named second-team All-Pro by the Associated Press... Totaled 44 tackles (35 solo), four interceptions (12 yds.), 14 passes defensed, one forced fumble and one fumble recovery in the regular season... Added five tackles (3 solo) in two postseason starts... Combined to make four interceptions in Weeks 2-4 to represent the second three-game interception streak of his career... Matched his career high with three takeaways (2 INTs, 1 FF) vs. NYJ (9/12)... Tied a career high with four passes defensed at Atl. (9/29).

2012: Talib started 9-of-10 games played with Tampa Bay and New England, splitting time between the two clubs after a mid-season trade... Tallied 40 tackles (33 solo), two interceptions (59 yds.), 10 passes defensed and one fumble recovery on defense... Appeared in the season's first four games for the Buccaneers and recorded 21 tackles (20 solo), one interception (0 yds.) and seven passes defensed... Blocked his first career punt in the season opener vs. Car. (9/9)... Traded to New England on Nov. 1 along with a 2013 seventh-round draft pick in exchange for a 2013 fourth-round selection... Opened 5-of-6 regular-season games for the Patriots and registered 19 tackles (13 solo), one interception (59 yds.), two passes defensed and one fumble recovery... Started both of New England's playoff games and contributed 10 tackles (9 solo) and one pass defensed... Intercepted Colts quarterback Andrew Luck and returned it 59 yards for a touchdown vs. Ind. (11/18) in his first game with the Patriots... Posted a career-best 10 tackles (9 solo) in New England's AFC Divisional Playoff Game vs. Hou. (1/13).

2011: Talib opened all 13 games played for Tampa Bay and totaled 42 tackles (41 solo), two interceptions (55 yds., 2 TDs), 11 passes defensed and one forced fumble... Forced a fumble and scored on a 27-yard interception return at Ten. (11/27).

2010: Talib started all 11 games he appeared in for the Buccaneers and made a career-high six interceptions (91 yds.) to go along with 50 tackles (47 solo) and 11 passes defensed... Named NFL Alumni Defensive Back of the Year, joining teammate Ronde Barber (2001) as the only players in franchise history to receive the honor... Recorded interceptions in his first three games of the season... Selected as NFC Defensive Player of the Week after posting two interceptions, including one returned 45 yards for a score, at Ari. (10/31)... Placed on injured reserve with a hip injury on Dec. 6.

2009: Talib started a career-high 15 games for Tampa Bay and tallied a personal-best 69 tackles (62 solo), 15 passes defensed and one fumble recovery in addition to intercepting five passes.

2008: Selected by Tampa Bay in the first round (20th overall) of the 2008 NFL Draft, Talib appeared in 15 games (2 starts) as a rookie and contributed 27 tackles (19 solo), four interceptions (32 yds.) and nine passes defensed... Recorded his first career interception vs. Atl. (9/14).

<u>COLLEGE:</u> Talib opened 32-of-34 career games played at the University of Kansas and totaled 162 tackles, 13 interceptions, 43 passes defensed, two forced fumbles and two fumble recoveries for the Jayhawks... Entered the NFL Draft following his junior season after being named a consensus first-team All-American and unanimous first-team All-Big 12 Conference selection... Named MVP of the 2008 Orange Bowl vs. Virginia Tech (1/3/08) after giving Kansas its first lead with a 60-yard interception returned for a touchdown.

PERSONAL: Talib attended Berkner High School in Richardson, Texas, where he was a first-team all-district and all-city defensive back... Agib Talib (pronounced UH-keeb TUH-leeb) was born on Feb. 13, 1986, in Cleveland.

			ta	ıl ib'	s R	egu	ıl ar	Seas	on	Re	cor	^d			
Year	Club	G	S	UT	Α	TT	S-Yds.	I-Yds.	PD	FF	FR	TD-Int.	TD-FR	S	Pts.
2008	Tampa Bay	15	2	19	8	27	0-0	4-32	9	0	0	0	0	0	0
2009	Tampa Bay	15	15	62	7	69	0-0	5-99	15	0	1	0	0	0	0
2010	Club G S UT A Tampa Bay 15 2 19 8 Tampa Bay 15 15 62 7 Tampa Bay 11 11 47 3 Tampa Bay 13 13 41 1 T.B./N.E. 10 9 33 7 New England 13 13 35 9 Denver 15 15 54 9		3	50	0-0	6-91	11	0	0	1	0	0	6		
2011	Tampa Bay	G S UT A pa Bay 15 2 19 8 pa Bay 15 15 62 7 pa Bay 11 11 47 3 pa Bay 13 13 41 1 N.E. 10 9 33 7 England 13 13 35 9 ver 15 15 54		1	42	0-0	2-55	11	1	0	2	0	0	12	
2012	T.B./N.E.	10	9	33	7	40	0-0	2-59	9	0	1	1	0	0	6
2013	008 Tampa Bay 15 2 19 8 009 Tampa Bay 15 15 62 7 010 Tampa Bay 11 11 47 3 011 Tampa Bay 13 13 41 1 012 T.B./N.E. 10 9 33 7 013 New England 13 13 35 9 014 Denver 15 15 54 9				44	0-0	4-12	14	1	1	0	0	0	0	
2014	Year Club G S UT A 1008 Tampa Bay 15 2 19 8 1009 Tampa Bay 15 15 62 7 1010 Tampa Bay 11 11 47 3 1011 Tampa Bay 13 13 41 1 1012 T.B./N.E. 10 9 33 7 1013 New England 13 13 35 9 1014 Denver 15 15 54 9					63	1-8	4-62	17	1	0	2	0	0	12
CARE	R TOTALS	92	78	261	44	335	1-8	27-410	87	3	3	6	0	0	36

ADDITIONAL STATISTICS: Blocked a punt vs. Carolina, 9/9/12.

				tal i	ib's	po	stSe	asor	Re	CO	rd				
Year	Club	G	S	UT	Α	TT	S-Yds.	I-Yds.	PD	FF	FR	TD-Int.	TD-FR	S	Pts.
2012	New England	2	2	9	1	10	0-0	0-0	1	0	0	0	0	0	0
2013	New England	2	2	3	2	5	0-0	0-0	0	0	0	0	0	0	0
2014	Denver	1	1	4	0	4	0-0	0-0	1	0	0	0	0	0	0
CARE	R TOTALS	5	5	16	3	19	0-0	0-0	2	0	0	0	0	0	0

tal ib's singl e-game highs

(Postseason in parentheses)

Tackles — 9 vs. Carolina, 11/14/10 (10 vs. Houston, 1/13/13). Interceptions — 3 at Washington, 10/4/09 (none). Interception return yards — 61 at Washington, 10/4/09 (None). Passes Defensed — 4, twice, last at Atlanta, 9/29/13 (1, twice, last vs. Indianapolis, 1/11/15). Sacks — 1 vs. Oakland, 12/28/14 (None). Sack yards — 8 vs. Oakland, 12/28/14 (None).

tal ib's interceptions by quarterback

Quarterback	INTs	Quarterback	INTs
Jason Campbell	3	Max Hall	1
Matt Ryan	3	Matt Hasselbeck	1
Geno Smith	3	Colin Kaepernick	1
Derek Anderson	1	Andrew Luck	1
Charlie Batch	1	Carson Palmer	1
Tom Brady	1	Philip Rivers	1
Jimmy Clausen	1	Aaron Rodgers	1
Andy Dalton	1	Tony Romo	1
Jake Delhomme	1	Matthew Stafford	1
Joe Flacco	1	Seneca Wallace	1
Josh Freeman	1		

aqib tal ib's Game-by-Game

2014 d	enver (12-4)		TA	CKL	ES						
Date	Opponent	P/S	UT	Α	TT	S-Yds.	I-Yds	PD	FF	FR	
Sep 7	vs. Indianapolis*	S	4	0	4	0-0	0-0	3	0	0	
Sep 14	vs. Kansas City*	S	2	0	2	0-0	0-0	1	0	0	
Sep 21	at Seattle	S	5	1	6	0-0	0-0	1	0	0	
Oct 5	vs. Arizona*	S	3	0	3	0-0	0-0	0	0	0	
Oct 12	at N.Y. Jets*	S	4	0	4	0-0	1-22	2	0	0	
Oct 19	vs. San Francisco*	S	2	0	2	0-0	1-3	1	0	0	
Oct 23	vs. San Diego*	S	6	1	7	0-0	0-0	2	0	0	
Nov 2	at New England	S	7	0	7	0-0	0-0	0	0	0	
Nov 9	at Oakland*	S	1	1	2	0-0	0-0	1	0	0	
Nov 16	at St. Louis	S	2	2	4	0-0	0-0	0	0	0	
Nov 23	vs. Miami*	S	2	0	2	0-0	0-0	0	1	0	
Nov 30	at Kansas City*			INA	CTIVE						
Dec 7	vs. Buffalo*	S	3	1	4	0-0	0-0	0	0	0	
Dec 14	at San Diego*	S	7	1	8	0-0	1-4	3	0	0	
Dec 22	at Cincinnati	S	3	1	4	0-0	1-33	3	0	0	
Dec 28	vs. Oakland*	S	3	1	4	1-8	0-0	0	0	0	
Regular	Season Totals	15/15	54	9	63	1-8	4-62	17	1	0	
Jan 11	vs. Indianapolis+	S	4	0	4	0-0	0-0	1	0	0	
Postseas	son Totals	1/1	4	0	4	0-0	0-0	1	0	0	

Postseason Totals +AFC Divisional Playoff Game



JACOB TAMME

0'

tight end

6-3 • 230 • 7th Yr. • Kentucky Born: March 15, 1985, in Danville, Ky.

HIGH SCHOOL: Boyle County High School, Danville, Ky. **AcquireD:** Unrestricted Free Agent (Indianapolis), 2012

NFL YEAR: 7th • YEAR WITH BRONCOS: 3rd

NFL Games Played/Started: 107/23 • Postseason GP/GS: 10/1

TAMME AT A GLANCE:

- A seventh-year tight end who totaled 178 receptions for 1,703 yards (9.6 avg.) with 10 touch-downs in 107 career games (23 starts) with Indianapolis (2008-11) and Denver (2012-14).
- Ranked third on the Broncos in both catches (52) and receiving yards (555) in his first year with the club in 2012.
- Recorded a career-high 67 catches for 631 yards (9.4 avg.) and four scores for the Colts in 2010—all in the last 10 games after starting tight end Dallas Clark was placed on injured reserve—with his reception total leading the NFL during that stretch.
- Owns 29 career special-teams tackles, including a career-best 13 stops in 2009 that ranked fourth on the Colts.
- Opened 37-of-48 games played at the University of Kentucky and finished his career ranked first in school history with 133 receptions for 1,417 yards (10.7 avg.) and 11 touchdowns.
- Named a first-team All-Southeastern Conference selection following his final two seasons for the Wildcats to become the first tight end in school history to earn the honor twice in his career.
- Joined the Broncos as an unrestricted free agent (Indianapolis) on March 29, 2012.
- Selected by the Colts in the fourth round (127th overall) of the 2008 NFL Draft.

CAREER TRANSACTIONS: Signed by Indianapolis as a draft choice 7/23/08; Signed by Denver as an unrestricted free agent 3/29/12.



2014: Tamme played in 15 regular-season games, totaling 109 yards on 14 receptions (7.8 avg.) with two touchdowns... Caught the 26-yard game-tying touchdown pass from Peyton Manning with 24 seconds left at Sea. (9/21) to cap a 17-point fourth-quarter comeback and force overtime... Played in his 100th career game at N.E. (11/2)... Recorded a season-high 31 yards (7.8 avg.) on four receptions at STL (11/16)... Missed game at S.D. (12/14) with a rib injury.

2013: Tamme played all 16 games (1 start) for the Broncos in 2013 and led the team with 10 special-teams tackles in addition to posting 20 receptions for 184 yards (9.2 avg.) with one touchdown... Appeared in all three postseason games, catching four passes for 33 yards and one touchdown... Posted a career-high three special-teams stop at Dal. (10/6)... Caught a team-high five passes at N.E. (11/24), including three third-down conversions and one touchdown... Notched his first career postseason touchdown on a 1-yard catch in the second quarter in Denver's AFC Championship Game vs. N.E. (1/19).

2012: Tamme played all 16 regular-season games (eight starts) in his first year with the Broncos and ranked third on the club in catches (52) and receiving yards (555) to go along with two touchdowns... Caught a 1-yard touchdown pass in his Broncos debut vs. Pit. (9/9) to give Denver a fourth-quarter lead... Caught a game-high nine passes for a season-best 89 yards vs. T.B. (12/2)... Posted a career-long 36-yard catch in the second quarter vs. Cle. (12/23)... Totaled three receptions for 44 yards in Denver's AFC Divisional Playoff Game vs. Bal. (1/12).

2011: Tamme played all 16 games (5 starts) for the third consecutive season and totaled 19 receptions for 177 yards (9.3 avg.) with one touchdown in addition to tying for the team lead with eight special-teams tackles.

2010: Tamme saw action in all 16 regular-season games, including a career-high eight starts, and tied for second on the Colts with 67 receptions for 631 yards (9.4 avg.) with four touchdowns—all coming in the last 10 games of the year after starting tight end Dallas Clark was placed on injured reserve... Added five special-teams tackles during the regular season... Grabbed a career-best 11 passes for 108 yards (9.8 avg.) with one touchdown at Phi. (11/7)... Totaled seven or more receptions in 7-of-10 games to end the season... Opened Indianapolis' AFC Wild Card Game vs. N.Y. Jets (1/8) and totaled five receptions for 46 yards (9.2 avg.).

2009: Tamme played all 16 games (1 start) for the first time in his career and ranked fourth on the club with 13 special-teams tackles in addition to collecting three receptions for 35 yards (11.7 avg.) on offense... Played in all three postseason games for the Colts, including Super Bowl XLIV vs. N.O. (2/7), and contributed three stops on special teams.

2008: Selected by Indianapolis in the fourth round (127th overall) of the 2008 NFL Draft, Tamme played 12

games (0 starts) as a rookie and recorded three catches for 12 yards (4.0 avg.) to go along with two special-teams tackles... Played in the Colts' AFC Wild Card Game at S.D. (1/8).

<u>COLLEGE:</u> Tamme started 37-of-48 career games at the University of Kentucky and totaled 1,417 yards and 11 touchdowns on his 133 receptions that ranked first in school history and second all-time in Southeastern Conference annals among tight ends... Earned first-team All-SEC honors following his final two seasons and received a National Scholar-Athlete Award from the National Football Foundation and College Hall of Fame as a senior... Recognized as a finalist for the Draddy Award (Academic Heisman) and was selected to the National Good Works team and SEC Community Service Team.

PERSONAL: Tamme played wide receiver and defensive back at Boyle County High School in Danville, Ky., where he totaled 97 receptions for 1,866 yards (19.2 avg.) with 32 touchdowns and 23 interceptions for his prep career... Helped Boyle County win four consecutive state titles (named championship game MVP his final two years) and compile a 58-2 record during his four seasons... Jacob Tamme was born on March 15, 1985, in Danville, Ky.

		Т	am	me'	S Re	gula	ar S	eas	son Re	eco	rd			
					REC	CEIVING					SCOR	ING		
Year	Club	G	S	No.	Yds.	Avg.	LG	TD	TD	TDr	TDp	TDrt	2pt	Pts.
2008	Indianapolis	12	0	3	12	4.0	6	0	0	0	Ö	0	0	0
2009	Indianapolis	16	1	3	35	11.7	21	0	0	0	0	0	0	0
2010	Indianapolis	16	8	67	631	9.4	30	4	4	0	4	0	0	24
2011	Indianapolis	16	5	19	177	9.3	29	1	1	0	1	0	0	6
2012	Denver [*]	16	8	52	555	10.7	36	2	2	0	2	0	0	12
2013	Denver	16	1	20	184	9.2	15	1	1	0	1	0	0	6
2014	Denver	15	0	14	109	7.8	26t	2	2	0	2	0	0	12
CARE	ER TOTALS	107	23	178	1,703	9.6	36	10	10	0	10	0	0	60

ADDITIONAL STATISTICS: Special-teams tackles — 2008 (2), 2009 (13), 2010 (5), 2011 (8), 2012 (1), 2013 (10), 2014 (3), TOTAL (41). Miscellaneous tackles — 2012 (2), 2014 (1), TOTAL (3). Defensive tackles — 2013 (1), TOTAL (1).

			Ta	amm	e'S l	POst	Sea	aso	n Rec	or d				
					REC	CEIVING					SCOR	ING		
Year	Club	G	S	No.	Yds.	Avg.	LG	TD	TD	TDr	TDp	TDrt	2pt	Pts.
2008	Indianapolis	1	0	0	0	0.0	_	0	0	0	Ö	0	0	0
2009	Indianapolis	3	0	0	0	0.0	_	0	0	0	0	0	0	0
2010	Indianapolis	1	1	5	46	9.2	15	0	0	0	0	0	0	0
2012	Denver '	1	0	3	44	14.7	21	0	0	0	0	0	0	0
2013	Denver	3	0	4	33	8.3	23	1	1	0	1	0	0	6
2014	Denver	1	0	0	0	0.0	_	0	0	0	0	0	0	0
CAREE	R TOTALS	10	1	12	123	10.3	23	1	1	0	1	0	0	6
BRON	COS TOTALS	5	0	7	77	11.0	23	1	1	Ō	1	0	0	6

Tamme'S Singl e-Game Highs

ADDITIONAL STATISTICS: Special-teams tackles — 2009 (3) TOTAL (3).

(Postseason in parentheses)

Receptions — 11 at Philadelphia, 11/7/10 (5 vs. N.Y. Jets, 1/8/11). **Receiving yards** — 108 at Philadelphia, 11/7/10 (46 vs. N.Y. Jets, 1/8/11). **Longest reception** — 36 vs. Cleveland, 12/23/12 (23 vs. New England, 1/19/14). **Receiving touchdowns** — 1, 10 times, last at Seattle, 9/21/14 (1 vs. New England, 1/19/14). **Special-teams tackles** — 3 at Dallas, 10/6/13 (none).

Jacob Tamme'S Game-by-Game

(Victories asterisked)

2014 DE				DECI	=11/118	10	,	6000	INIC
	ENVER (12-4)			RECI				SCOR	
Date	Opponent	P/S	No.	Yds.	Avg.	LG	TD	2pt.	Pts.
Sep 7	vs. Indianapolis*	Р	0	0	0.0	_	0	0	0
Sep 14	vs. Kansas City*	Р	1	4	4.0	4t	1	0	6
Sep 21	at Seattle	Р	2	22	11.0	26t	1	0	6
Oct 5	vs. Arizona*	Р	0	0	0.0	_	0	0	0
Oct 12	at N.Y. Jets*	Р	0	0	0.0	_	0	0	0
Oct 19	vs. San Francisco	P	Ö	Ō	0.0	_	Ö	Ö	Ö
Oct 23	vs. San Diego*	Р	1	4	4.0	4	0	0	0
Nov 2	at New England	Р	1	10	10.0	10	0	0	0
Nov 9	at Oakland*	Р	0	0	0.0	_	0	0	0
Nov 16	at St. Louis	Р	4	31	7.8	10	0	0	0
Nov 23	vs. Miami*	Р	1	-1	-1.0	-1	0	0	0
Nov 30	at Kansas City*	Р	1	4	4.0	4	0	0	0
Dec 7	vs. Buffalo*	Р	1	10	10.0	10	0	0	0
Dec 14	at San Diego*			11	VACTIV	E			
Dec 22	at Cincinnati	Р	1	8	8.0	8	0	0	0
Dec 28	vs. Oakland*	Р	0	0	0.0	_	0	0	0
Regular S	Season Totals	15/0	14	109	7.8	26t	2	0	12
Jan 11	vs. Indianapolis+	P	0	0	0.0	_	0	0	0
Postseaso	· · · · · · · · · · · · · · · · · · ·	1/0	0	0	0.0		0	0	0
	oional Dlavoff Como	1/0	U	U	0.0		U	U	U

+AFC Divisional Playoff Game



DEMARYIUS THOMAS

88

wide receiver

6-3 • 229 • 5TH YR. • **GEORGIA TECH BORN:** Dec. 25, 1987, in Montrose, Ga.

HIGH SCHOOL: West Laurens High School, Montrose, Ga.

Acquired: Draft #1a (22nd overall), 2010

NFL YEAR: 5th • YEAR WITH BRONCOS: 5th

NFL GAMES PLAYED/STARTED: 69/55 • POSTSEASON GP/GS: 7/7



THOMAS AT A GLANCE:

- A fifth-year wide receiver who has played in 69 regular-season games (55 starts) and started all seven postseason contests for the Broncos during his first five seasons in Denver.
- Ranks first in franchise history with 28 100-plus yard receiving games (regular + postseason) and second in the NFL since 2011 when he recorded his first 100-yard output.
- Pro Bowls (3)
 2012-14

 All-Pro (2nd team) (1)
 2013

88's TROPHY CASE

- Named to his third consecutive Pro Bowl in 2014 after setting a franchise single-season record with 1,619 receiving yards and ranking second in team annals with 111 catches on the year.
- Set a new franchise record in 2014 for most single-season games with 100-plus yards receiving (10) and became just the seventh player in pro football history with at least 10 100-yard games in a single year.
- Posted seven consecutive games with 100-plus receiving yards (Games 4-10) in 2014 to tie for the second-longest streak in league history and set a new franchise record.
- Combined with teammate Emmanuel Sanders to record the most receiving yards (3,023) and tie for the most receptions (212) by an offensive tandem in the NFL in 2014.
- Hauled in 111 receptions for 1,619 yards with 11 touchdowns in 2014 to join Marvin Harrison (4) and Jerry Rice (3) as the only players in NFL history with three consecutive seasons totaling at least 1,400 yards receiving and 10 receiving scores.
- Set a Broncos single-game receiving yardage record with his 226-yard performance against Arizona (10/5/14).
- Ranked second in the NFL with 14 receiving touchdowns and fourth in the league with 1,430 yards on 92 catches in 2013 to earn his second consecutive Pro Bowl selection and Associated Press second-team All-Pro recognition.
- Combined with teammate Eric Decker to represent the most prolific receiving tandem (2,718 yds.) in the NFL in 2013.
- Selected to his first Pro Bowl following the 2012 season in which he caught 94 passes for 1,434 yards (15.3 avg.) with 10 touchdowns, ranking fourth in the league in receiving yards and posting the second-most 25+yard receptions (18) in the NFL.
- Combined with teammate Eric Decker in 2012 to represent the third-most prolific receiving tandem (2,498 yds.) in the league and become the first Broncos 1,000-yard receiving duo since 2004.
- Led the Broncos in receiving yards in each of his final seven contests, including the postseason, in 2011 to set a franchise record.
- Fueled Denver's 29-23 win against Pittsburgh in the AFC Wild Card round (1/8/12) with his four-catch, 204-yard performance that included an 80-yard game-winning touchdown reception on the first play of overtime.
- Totaled eight receptions for 97 yards (12.1 avg.) with one touchdown in his NFL debut vs. Seattle (9/19/10) to mark the second-most catches by a Broncos rookie in his pro debut and become just the ninth player (since 1970) to record at least eight catches in their first NFL game.
- Finished his career at Georgia Tech ranked fourth in school history in receiving yards (2,339), fourth in touchdown catches (15) and seventh in receptions (120).
- Averaged nearly 20 yards per reception during his collegiate career, posting the fifth-best receiving average (19.5) for a career in Atlantic Coast Conference history.
- Selected by the Broncos in the first round (22nd overall) of the 2010 NFL Draft.

CAREER TRANSACTIONS: Signed by Denver as a draft choice 8/1/10.



2014: Thomas started all 16 regular-season games for the third consecutive season, earning his third consecutive Pro Bowl selection after setting a new Broncos single-season record with 1,619 yards on 111 receptions (14.6 avg.) with 11 touchdowns and 66 points... Set a new franchise record in 2014 for most single-season games with 100-plus yards receiving (10) and became just the seventh player in pro football history with at least 10 100-yard games in a single year... Recorded at least 100 receiving yards in Games 4-10 to tie for the second-longest streak in league history and set a new club record... Joined Marvin Harrison & Jerry Rice as the only wideouts in NFL history with three consecutive 1,400-yard, 10-touchdown seasons... Became only the second 100-catch duo in club history (Rod Smith/Ed McCaffrey, 2000) with Emmanuel Sanders... Combined with Emmanuel Sanders to record the most receiving yards (3.023) and tie for the most receptions (212) by an offensive tandem in the NFL in 2014... Joined Broncos Ring of Famer Rod Smith (2000-01, '05) as the only receivers in franchise history to be named to at least three Pro Bowls... Extended the game-tying touchdown drive at Sea. (9/21) with his 12-yard reception from Peyton Manning on third-and-10... Caught the game-tying two-point conversion pass from Manning to force overtime against the Seahawks... Set a Broncos single-game receiving yardage record with his 226 yards vs. Ari. (10/5) and was named AFC Offensive Player of the Week for his performance... Reeled in an 86-yard touchdown reception in the second quarter against the Cardinals to represent the fourth-longest catch in team history... Recorded the first 200-yard, multiple-touchdown receiving effort by an NFL player in 2014 and just the second such effort in franchise history... Caught 11 passes for 108 yards (9.8 avg.) at Oak. (11/9) top 1,000 yards (55-1,002) on the year and become just the fourth player in Broncos history with at least three consecutive 1,000-yard receiving seasons... Caught seven passes for 103 yards (14.7 avg.) at STL (11/19) to represent his seventh consecutive game with at least 100 yards receiving, marking the longest streak of its kind in team history by four games and one shy of the NFL record of eight consecutive contests... Topped 1,200 receiving yards and 10 receiving touchdowns on the year with his 63-yard and one-score performance at K.C. (11/30), making him one of just six players in NFL history to reach both of those milestones in at least three consecutive seasons... Topped the 100-reception mark for the first time in his career with his 7-reception, 115-yard game at Cin. (12/22)... Caught five passes for 59 yards (11.8 avg.) with one touchdown in the AFC Divisional Playoff Game vs. Ind. (1/11) to tie for first place with Rod Smith for most postseason TD receptions in franchise history.

2013: Thomas started all 16 regular-season games for the second consecutive season, earning his second consecutive Pro Bowl selection and Associated Press second-team All-Pro honors after posting 92 receptions for 1,430 yards (15.5 avg.) with 14 touchdowns... Ranked fourth in the NFL in receiving yards and second in receiving scores... Led all NFL players in receptions (28) and receiving yards (327) in addition to collecting two touchdown catches in three postseason games... Set a career high with 10 receptions for 94 yards (9.4 avg.) vs. Oak. (9/23)... Posted a career-high three touchdown catches at S.D. (11/10) to earn AFC Offensive Player of the Week honors... Surpassed the 1,000-yard mark for the second straight season after catching three passes for 106 yards (35.3 avg.), including a game-long 77-yard reception, at K.C. (12/1)... Caught a game-high eight passes (54 yds.) and opened the scoring with a 2-yard touchdown catch in the first quarter of Denver's AFC Divisional Playoff Game vs. S.D. (1/12)... Caught seven passes for a game-high 134 yards (19.1 avg.) with one touchdown in Denver's AFC Championship Game vs. N.E. (1/19)... Set a Super Bowl record with 13 receptions for 118 yards (9.1 avg.) with one touchdown in Super Bowl XLVIII vs. Sea. (2/2).

2012: Thomas started all 16 regular-season games for the first time in his career and earned his first Pro Bowl selection after finishing as the team's leading receiver with 94 catches for 1,434 yards (15.3 avg.) and 10 touchdowns... Ranked in the league's top 10 in receiving yards (4th), receptions (8th), receiving average (2nd), touchdowns (7th) and 25+yard catches (2nd)... Topped the 100-yard mark in seven games to tie for second-most in franchise single-season history in that category and his 1,434 receiving yards were third-most in team history... Caught quarterback Peyton Manning's 400th career touchdown pass when he took a screen pass 71 yards to the end zone in the third quarter vs. Pit. (9/9)... Set a regular-season career high with 180 receiving yards on nine catches at N.E. (10/7) to marked the sixth-highest regular-season total in franchise history... Tied a career high with nine receptions and finished with a game-high 135 yards at Car. (11/11)... Surpassed the 1,000-yard mark for the first time in his career, finishing with a game-high 82 receiving yards with one touchdown at K.C. (11/25)... Registered his second career multiple-touchdown game with a pair of scoring catches vs. T.B. (12/2)... Tied a career high with nine catches and topped the 100-yard mark for the sixth game of the season vs. Cle. (12/23)... Made a 17-yard touchdown catch in Denver's AFC Divisional Playoff Game vs. Bal. (1/12).

2011: Thomas played 11 regular-season games (5 starts) and ranked second on the team with 32 receptions for 551 yards (17.2 avg.) with four touchdowns... Inactive for the first five games of the year while recovering from an offseason Achilles injury and a broken thumb suffered in training camp... Started both postseason contests and totaled 10 catches for 297 yards (29.7 avg.) with one score... Set a franchise record by leading the Broncos in receiving in the season's final seven games... Posted 25 receptions for 448 yards (17.9 avg.) with three touchdowns in Denver's final five regular-season games... Fueled Denver's 29-23 win vs. Pit. (1/8) in the AFC Wild Card Game when he caught an 80-yard touchdown reception on the first play of overtime (longest overtime scoring play in NFL postseason history)... Totaled four receptions for 204 yards against the Steelers to mark the most receiving yards by a Bronco in playoff history and the second-highest receiving average (51.0) in a single game in NFL annals.

2010: Selected by Denver in the first round (22nd overall) of the 2010 NFL Draft, Thomas played 10 games (2 starts) and totaled 22 receptions for 283 yards (12.9 avg.) with two touchdowns to go along with 16 kickoff returns for 398 yards (24.9 avg.)... Recorded eight receptions for 97 yards (12.1 avg.) with one touchdown vs. Sea. (9/19) in his NFL debut to mark the second-most catches by a Broncos rookie in his pro debut and become just the ninth player in league history (since 1970) to record at least eight catches in his first NFL game... Caught a 17-yard touchdown vs. NYJ (10/17) over All-Pro cornerback Darrelle Revis in the third quarter... Missed Denver's season opener at Jac.

(9/12) with a foot injury that sidelined him the entire preseason... Inactive in Games 11-15 due to an ankle injury.

COLLEGE: Thomas played 39 games (36 starts) at Georgia Tech, where finished his career ranked fourth in school history in receiving yards (2,339), fourth in touchdown catches (15) and seventh in receptions (120)... Averaged nearly 20 yards per reception during his career, posting the fifth-best receiving average (19.5) in Atlantic Coast Conference history... Earned third-team All-America honors from the Associated Press and first-team All-ACC accolades as a senior in 2009 after ranking second in the nation with a school-record 25.1-yard average on 46 catches for 1,154 yards, which ranked second all-time in Georgia Tech annals.

PERSONAL: Thomas attended West Laurens High School in Montrose, Ga., where he was a first-team Class AA all-state selection by the *Atlanta Journal Constitution* and a two-time all-region and All-Heart of Georgia choice... Caught 56 passes for 756 yards (13.5 avg.) with seven touchdowns as a senior... Played on the school's state championship basketball team... First name is pronounced duh-MARE-ee-us... Demaryius Thomas was born on Dec. 25, 1987, in Montrose, Ga.

		Т	HOI	VIAS	' Re	egu	al a	ar S	ea	aso	n R	ec	or	d				
				RECI	IVING				KICK	OFF R	ETURN	S			SCO	RING		
Year Club	G	S	No.	Yds.	Avg.	LG	TD	No.	Yds.	Avg.	LG	TD	TD	TDr	TDp	TDrt	2pt	Pts.
2010 Denve	r 10	2	22	283	12.9	31	2	16	398	24.9	65	0	2	0	2	0	.0	12
2011 Denve	r 11	5	32	551	17.2	47	4	0	0	0.0	_	0	4	0	4	0	0	24
2012 Denve	r 16	16	94	1,434	15.3	71t	10	0	0	0.0	_	0	10	0	10	0	0	60
2013 Denve	r 16	16	92	1,430	15.5	78t	14	0	0	0.0	_	0	14	0	14	0	0	84
2014 Denve	r 16	16	111	1,619	14.6	86t	11	0	0	0.0	_	0	11	0	11	0	- 1	66
CAREER TOTA	ALS 69	55	351	5,317	15.1	86t	41	16	398	24.9	65	0	41	0	41	0	1	248

ADDITIONAL STATISTICS: Rushing — 2010 (2-1, 0.5 avg., 1 LG), 2011 (1 for 5), TOTAL (3-6, 2.0 avg., 5 LG). Special-teams tackles — 2010 (3), TOTAL (3). Miscellaneous tackles — 2010 (2), 2013 (2), TOTAL (4). Fumbles — 2010 (1 FR), TOTAL (1 FR).

				TH	OM	AS'	PC)st	Sea	S	on I	Red	cor	r d					
					RECE	EIVING				KICK	OFF RE	ETURN	S			SCC	RING		
Year	Club	G	S	No.	Yds.	Avg.	LG	TD	No. Y	ds.	Avg.	LG	TD	TD	TDr	TDp	TDrt	2pt	Pts.
2011	Denver	2	2	10	297	29.7	80t	1	0	0	0.0	_	0	1	0	ì	0	.0	6
2012	Denver	1	1	3	37	12.3	17t	1	0	0	0.0	_	0	1	0	1	0	0	6
2013	Denver	3	3	28	306	10.9	30	3	0	0	0.0	_	0	1	0	1	0	0	6
2014	Denver	1	1	5	59	11.8	24	1	0	0	0.0	_	0	1	0	1	0	0	6
CAREE	R TOTALS	7	7	46	699	15.2	80t	6	0	0	0.0	_	0	3	0	3	0	0	24

THOMAS' Singl e-Game Highs

(Postseason in parentheses)

Receptions — 11 at Oakland (11/9/14) (13* vs. Seattle, 2/2/14). Receiving yards — 226 vs. Arizona, 10/5/14 (204 vs. Pittsburgh, 1/8/12). Longest reception — 86t vs. Arizona, 10/5/14 (80t vs. Pittsburgh, 1/8/12). Receiving touchdowns — 3, twice, last vs. Miami, 11/23/14 (1, six times, last vs. Indianapolis, 1/11/15). Consecutive games with 100 receiving yards — 7, Games 4-10, 2014 (2, 1/19/14-2/2/14). Rushes — 1, three times, last vs. Chicago, 12/11/11 (none). Rushing yards — 5 vs. Chicago, 12/11/11 (none). Longest rush — 5 vs. Chicago, 12/11/11 (none). Rushing touchdowns — None (none). Kick returns — 5 at San Francisco (London), 10/31/10 (none). Kick return yards — 144 at Tennessee, 10/3/10 (none). Longest kick return — 65 at Tennessee, 10/3/10 (none).

Thomas' 100-Yar d Receiving Games (28; incl udes 3 postseason)

*denotes win (Thomas' teams are 22-6, including postseason, when he records 100 or more yards receiving in a game.)


	3,	/				. ,
Date	Opponent	No.	Yds.	Avg.	LG	TD
12/4/11	at Minnesota*	4	144	36.0	42	2
12/18/11	vs. New England	7	116	16.6	39	0
1/8/12	vs. Pittsburgh*^	4	204	51.0	80t	1
9/9/12	vs. Pittsburgh*	5	110	22.0	71t	1
9/30/12	vs. Oakland*	5	103	20.6	40	0
10/7/12	at New England	5 5 9	180	20.0	38	0
10/28/12	vs. New Orleans*	7	137	19.6	41	1
11/11/12	at Carolina*		135	15.0	46	0
12/23/12	vs. Cleveland*	9	102	11.3	23	1
12/30/12	vs. Kansas City*	9 9 7	122	17.4	36	1
9/5/13	vs. Baltimore*	5	161	32.2	78t	2
11/10/13	at San Diego*	5 7	108	15.4	34t	2
11/17/13	vs. Kansas City*	5	121	24.2	70	0
12/1/13	at Kansas City*	5 3	106	35.3	77	0
12/22/13	at Houston*	8 6 7	123	15.4	36t	1
12/29/13	at Oakland*	6	113	18.8	63t	2 1
1/19/14	vs. New England*^		134	19.1	30	1
2/2/14	vs. Seattle [^]	13	118	9.1	23	1
10/5/14	vs. Arizona*	8	226	28.3	86t	1 2 1
10/12/14	at N.Y. Jets*	10	124	12.4	54	1
10/19/14	vs. San Francisco*	8	171	21.4	49	2
10/23/14	vs. San Diego*	8 7	105	13.1	23	0
11/2/14	at New England	7	127	18.1	41	0
11/9/14	at Oakland*	11	108	9.8	21	0
11/16/14	at St. Louis	7	103	14.7	23	0
12/14/14	at San Diego*	6	123	20.5	36	1
12/22/14	at Cincinnati	7	115	16.4	46	0
12/28/14	vs. Oakland*	8	115	14.4	27	0
^Playoff Gam	е					

^{*}Super Bowl Record

DEMARYIUS THOMAS' Game-by-Game

2014 d€	enver (12-4)			REC	EIVIN	IG		SCOR	ING	
Date	Opponent	P/S	No.	Yds.	Avg.	LG	TD	2pt.	Pts.	
Sep 7	vs. Indianapolis*	S	4	48	12.0	26	0	0	0	
Sep 14	vs. Kansas City*	S	5	62	12.4	21	1	0	6	
Sep 21	at Seattle	S	4	31	7.8	12	0	2	0	
Oct 5	vs. Arizona*	S	8	226	28.3	86t	2	0	12	
Oct 12	at N.Y. Jets*	S	10	124	12.4	54	1	0	6	
Oct 19	vs. San Francisco*	S	8	171	21.4	49	2	0	12	
Oct 23	vs. San Diego*	S	8	105	13.1	23	0	0	0	
Nov 2	at New England	S	7	127	18.1	41	0	0	0	
Nov 9	at Oakland*	S	11	108	9.8	21	0	0	0	
Nov 16	at St. Louis	S	7	103	14.7	23	0	0	0	
Nov 23	vs. Miami*	S	10	87	8.7	21	3	0	18	
Nov 30	at Kansas City*	S	6	63	10.5	23t	1	0	6	
Dec 7	vs. Buffalo*	S	2	11	5.5	6	0	0	0	
Dec 14	at San Diego*	S	6	123	20.5	36	1	0	6	
Dec 22	at Cincinnati	S	7	115	16.4	46	0	0	0	
Dec 28	vs. Oakland*	S	8	115	14.4	27	0	0	0	
Regular S	eason Totals	16/16	111	1,619	14.6	86t	11	2	66	
Jan 11	vs. Indianapolis+	S	5	59	11.8	24	1	0	6	
Postseaso	on Totals	1/1	5	59	11.8	24	1	0	6	

⁺AFC Divisional Playoff Game



JULIUS THOMAS

80

tight end

6-5 • 250 • 4TH YR. • PORTLAND STATE
BORN: June 27, 1988, in Stockton, Calif.
HIGH SCHOOL: Tokay High School, Lodi, Calif.
ACQUIRED: Draft #4b (129th overall), 2011
NFL YEAR: 4th • YEAR WITH BRONCOS: 4th

NFL Games Played/Started: 36/25 • Postseason GP/GS: 4/3



2THOMAS AT A GLANCE:

- A fourth-year tight end who appeared in 36 regular-season games (25 starts) during his first four years with Denver, totaling 109 receptions for 1,282 yards (11.8 avg.) with 24 touchdowns.
- Earned his second consecutive Pro Bowl nod in 2014 after he became the first tight end in NFL history to record 12 touchdowns in back-to-back seasons.
- Owns three career games with at least 100 yards receiving and two touchdowns, which represents one third of the total such performances by a Broncos tight end.
- Set a Broncos record in 2014 for most games (3) in a single season with multiple touchdowns by a tight end.
- Joined WR Demaryius Thomas (2012-13) and former Broncos WR Eric Decker (2012-13) as the only players in franchise history with back-to-back seasons catching at least 10 touch-downs
- Earned his first career Pro Bowl selection in 2013 after recording the most touchdowns (12) by a tight end in Broncos history (T-5th in the NFL) and contributing 65 catches for 788 yards (12.1 avg.).
- Appeared in Denver's first four games in 2012 before being shut down for the rest of the season due to a lingering ankle injury.
- Saw action in five games (1 start) for the Broncos as a rookie in 2011 despite being limited by an ankle injury suffered in Week 2.
- Started in Denver's 2011 season opener vs. Oakland (9/12/11) and joined three other teammates as the first rookie guartet to start a season opener since at least 1968.
- Played just one season of college football after playing basketball for Portland State University and earned first-team All-Big Sky Conference by finishing third on the Vikings with 29 receptions for 453 yards (15.6 avg.) with two touchdowns as a senior.
- Participated in the East-West Shrine Game following his senior season and caught a 5-yard touchdown to go along with a two-point conversion for the West.
- Lettered four times in basketball for the Vikings, leading them to their first two NCAA Tournament appearances in school history (2008, '09) and finishing as the program's all-time leader in games played (121), career wins (78) and field goal percentage (.663).
- Selected by the Broncos in the fourth round (129th overall) of the 2011 NFL Draft.

CAREER TRANSACTIONS: Signed by Denver as a draft choice 7/27/11.



2014: Thomas played 13 regular-season games (10 starts), totaling 489 yards on 43 receptions (11.4 avg.) with 12 touchdowns for a total of 72 points and earned his second consecutive Pro Bowl selection... Tied his own team-record of 12 receiving touchdowns by a tight end... Became the first tight end in NFL history to record 12 touchdowns in back-to-back seasons... Led the team with seven receptions for 104 yards (14.9 avg.) with three touchdowns in the season opener vs. Ind. (9/7) and was named AFC Offensive Player of the Week... Was just the ninth time a Denver tight end has totaled 100 yards and multiple touchdowns (third time for Thomas) in a game... Caught QB Peyton Manning's 500th career touchdown pass in the first quarter vs. Ari. (10/5)... Broke the franchise record set last year for most touchdown catches (7) through the Broncos' first four games of a season in the fourth quarter against the Cardinals... Named NFLPA's Community MVP for the week of Oct. 10 for his impact through his foundation Reading Equates to Success... Hauled in two touchdowns in Denver's road win at NYJ (10/12) to give him nine receiving touchdowns on the season and tie for the most in NFL history through a player's first five games (most among tight ends)... Marked his third contest with multiple touchdowns this season

to set a Broncos record for a tight end... Posted his NFL-leading 10th receiving touchdown of the season at N.E. (11/2) to mark just the 15th time in league history a player reached double-digit receiving touchdown totals in just eight games... Joined WR Demaryius Thomas (2012-13) and former Broncos WR Eric Decker (2012-13) as the only players in franchise history with back-to-back seasons catching at least 10 touchdowns... Hauled in his 100th career reception at Oak. (11/9)... Posted his 11th and 12 touchdown passes against the Raiders to tie the NFL record for most receiving scores through nine games..

2013: Thomas started all 14 games played and earned his first career Pro Bowl selection after finishing with 65 receptions for 788 yards (12.1 avg.) with 12 touchdowns... Tied for fifth in the league with his 12 receiving scores and passed Pro Football Hall of Famer Shannon Sharpe for the most touchdowns in a season by a Broncos tight end... Opened all three postseason contests and contributed 18 catches for 188 yards (10.4 avg.)... Caught five passes for 110 yards and a pair of touchdowns vs. Bal. (9/5) to represent his first career 100-yard receiving game... Set career highs in receptions (9) and receiving yards (122) while adding a pair of touchdowns at Dal. (10/6)... Recorded the second-longest scoring catch by a tight end in team history with his 74-yard touchdown at S.D. (11/10)... Set a franchise tight end record with his 11th touchdown catch of the season vs. Ten. (12/8)... Caught six passes for 78 yards (13.0 avg.) at Hou. (12/22), including a 25-yard scoring reception that represented quarterback Peyton Manning's NFL record-breaking 51st of the season... Led the team with 76 receiving yards on six catches (12.7 avg.) in his postseason debut in Denver's AFC Divisional Playoff Game vs. S.D. (1/12)... Paced the club with eight catches for 85 yards (10.6 avg.) in Denver's AFC Championship Game vs. N.E. (1/19).

2012: Thomas saw action in Denver's first four regular-season games before being declared a gameday inactive for the remainder of the season.

2011: Selected by Denver in the fourth round (129th overall) of the 2011 NFL Draft, Thomas played five regular-season games (1 start) and posted one reception for five yards as a rookie... Joined three other teammates who became the first quartet of rookies to start a season opener for the Broncos since at least 1968... Inactive for 11 regular-season games and two playoff contests due to an ankle injury sustained in Denver's Week 2 win vs. Cin. (9/18).

<u>COLLEGE:</u> Thomas, who played just one season of college football, saw action in 11 games (1 start) for Portland State University in 2010 and earned first-team All-Big Sky Conference honors after finishing third on the team with 29 receptions for 453 yards (15.6 avg.) with two touchdowns... Hauled in nine passes of 20 or more yards and produced 18 first downs... Invited to play in the East-West Shrine Game, where he hauled in a 5-yard touchdown pass and caught the ensuing two-point conversion to account for the West's only points of the game... Walked on to the football team during the spring after exhausting his eligibility in basketball.

PERSONAL: Thomas attended Tokay High School in Lodi, Calif., where he was a standout center and power forward on the basketball team... Helped lead Tokay to a 25-9 overall record and a Sac-Joaquin Section title during his senior year when he was named co-Player of the Year by *The Record* (San Joaquin)... Lettered four seasons in basketball at Portland State, setting school records for games played (121), career wins (78) and field goal percentage (.663)... Named to the Big Sky Conference All-Tournament Team in 2008 and '09, helping the Vikings capture conference titles and advance to the NCAA Tournament in both seasons... Averaged 10.8 points and 5.9 rebounds while shooting a school-record .671 from the floor as a senior... Graduated from Portland State with a degree in business administration... Julius Thomas was born on June 27, 1988, in Stockton, Calif.

	Thomas' Regul ar Season Record													
RECEIVING SCORING														
Year	Club	G	S	No.	Yds.	Avg.	LG	TD	TD	TDr	TDp	TDrt	2pt	Pts.
2011	Denver	5	1	1	5	5.0	5	0	0	0	Ö	0	.0	0
2012	Denver	4	0	0	0	0.0	_	0	0	0	0	0	0	0
2013	Denver	14	14	65	788	12.1	74t	12	12	0	12	0	0	72
2014	Denver	13	10	43	489	11.4	35t	12	12	0	12	0	0	72
CARE	ER TOTALS	36	25	109	1.282	11.8	74t	24	24	0	24	0	0	144

ADDITIONAL STATISTICS: Special-teams tackles — 2011 (3), TOTAL (3). Miscellaneous tackles — 2011 (1), 2014 (3), TOTAL (4).

Thomas' Postseason Record													
				RE	CEIVING					SCOR	ING		
Year Club	G	S	No.	Yds.	Avg.	LG	TD	TD	TDr	TDp	TDrt	2pt	Pts.
2013 Denver	3	3	18	188	10.4	37	0	0	0	Ö	0	.0	0
2014 Denver	1	0	6	53	8.8	32	0	0	0	0	0	0	0
CAREER TOTALS	4	3	24	241	10.0	37	0	Ō	Ō	0	0	0	0
ADDITIONAL STATIS	STICS:	Miscel	llaneous	tackles -	— 2013 <i>(</i> 2	2). TOTA	AL (2).						

thomas' Singl e-Game Highs

(Postseason in parentheses)

Receptions — 9 at Dallas, 10/6/13 (8 vs. New England, 1/19/14). **Receiving yards** — 122 at Dallas, 10/6/13 (85 vs. New England, 1/19/14). **Longest reception** — 74t at San Diego, 11/10/13 (37 vs. New England, 1/19/14). **Receiving touchdowns** — 3, vs. Indianapolis, 9/7/14 (none).

Thomas' 100-Yard Receiving Games (3)


*denotes win (Thomas' teams are 3-0 when he records 100 or more yards receiving in a game.)

Date	Opponent	No.	Yds.	Avg.	LG	TD
9/5/13	vs. Baltimore*	5	110	22.0	44	2
10/6/13	at Dallas*	9	122	13.6	29	2
9/7/14	vs. Indianapolis*	7	104	14.9	35t	3

Jul ius Thomas' Game-by-Game

2014 De	enver (12-4)			RECI	EIVIN	IG		SCOF	RING	
Date	Opponent	P/S	No.	Yds.	Avg.	LG	TD	2pt.	Pts.	
Sep 7	vs. Indianapolis*	S	7	104	14.9	35t	3	0	18	
Sep 14	vs. Kansas City*	S	4	39	9.8	16	1	0	6	
Sep 21	at Seattle	S S	3	17	5.7	9	1	0	6	
Oct 5	vs. Arizona*		6	66	11.0	25	2	0	12	
Oct 12	at N.Y. Jets*	S	4	51	12.8	22t	2	0	12	
Oct 19	vs. San Francisco*	S S	4	27	6.8	10	0	0	0	
Oct 23	vs. San Diego*		2	23	11.5	17	0	0	0	
Nov 2	at New England	S S S	2	33	16.5	18t	1	0	6	
Nov 9	at Oakland*	S	6	63	10.5	32t	2	0	12	
Nov 16	at St. Louis	S	2	3	1.5	2	0	0	0	
Nov 23	vs. Miami*			11	NACTIV	E				
Nov 30	at Kansas City*				NACTIV					
Dec 7	vs. Buffalo*			D	ID NOT		,			
Dec 14	at San Diego*	Р	1	30	30.0	30	0	0	0	
Dec 22	at Cincinnati	Р	2	33	16.5	26	0	0	0	
Dec 28	vs. Oakland*	Р	0	0	0.0	_	0	0	0	
Regular S	eason Totals	13/10	43	489	11.4	35t	12	0	72	
Jan 11	vs. Indianapolis+	Р	6	53	8.8	32	0	0	0	
Postseaso	on Totals	1/0	6	53	8.8	32	0	0	0	

⁺AFC Divisional Playoff Game



JUWAN THOMPSON

running back

5-11 • 225 • R • DUKE BORN: May 13, 1992, in Atlanta

HIGH School: Woodward Academy, Atlanta **Acquired:** College Free Agent, 2014

NFL Year: Rookie • Year with Broncos: 1st

NFL GAMES PLAYED/STARTED: 15/0



- A rookie running back who played in 15 regular-season games and rushed for 272 yards on 54 carries (5.0 avg.) after making the Broncos' opening-week roster as a college free agent.
- Became the first undrafted rookie since 2006 to record multiple rushing touchdowns in a game with his two-touchdown performance against San Diego on Oct. 23, 2014.
- Appeared in 49 career games (24 starts) for the Blue Devils and totaled 274 rushes for 1,244 yards (4.5 avg.) with nine touchdowns.
- Finished his career at Duke with 56 receptions for 397 yards (7.1 avg.) with three scores and 15 kickoff returns for 326 yards (21.7 avg.).
- Played all 14 games (4 starts) as a senior in 2013 and recorded 355 rushing yards on 64 attempts (5.4 avg.) with one touchdown along with seven catches for 46 yards (6.6 avg.)
- Entered the NFL with Denver as a college free agent on May 12, 2014.

CAREER TRANSACTIONS: Signed by Denver as a college free agent 5/12/14.



2014: Thompson played in 15 regular-season games totaling 272 yards on 54 carries (5.0 avg.) with three touchdowns... Recorded his first career rushing touchdown in the fourth quarter vs. Ari. (10/5)... Grabbed his first career reception at NYJ (10/12)... Notched the first multiple-touchdown career of his game vs. S.D. (10/23)... Became the first undrafted rookie to record multiple rushing touchdowns in a game since 2006... Posted career-highs in carries (10) and rushing yards (39) at K.C. (11/30)... Led the team against the Chiefs with a career-high 63 yards on four carries (15.8 avg.), including a season-long 47-yard run for the club.

<u>COLLEGE:</u> Thompson appeared in 49 career games (24 starts) for the Blue Devils and totaled 274 rushes for 1,244 yards (4.5 avg.) with nine touchdowns, 56 receptions for 397 yards (7.1 avg.) with three scores and 15 kickoff returns for 326 yards (21.7 avg.)... Played all 14 games (4 starts) as a senior in 2013 and recorded 355 rushing yards on 64 attempts (5.4 avg.) with one touchdown along with seven catches for 46 yards (6.6 avg.)... Started all 12 games played as a junior in 2012 and rushed 75 times for 352 yards (4.7 avg.) with one touchdown while catching 24 passes for 128 yards (4.7 avg.) and two scores... Totaled career highs in rushing attempts (110), rushing yards (457) and rushing touchdowns (7) during his sophomore campaign in 2011 while adding 22 receptions for 182 yards (8.3 avg.) with one touchdown... Received the school's Bob Pascal Award as the Most Outstanding Offensive Back... Saw action in 11 games (1 start) as a true freshman in 2010 and contributed 25 rushes for 87 yards (3.5 avg.). three receptions for 41 yards (13.7 avg.) and 15 kickoff returns for 327 yards (21.8 avg.).

PERSONAL: Attended Woodward Academy in Atlanta, where he rushed for 1,622 yards and 22 touchdowns as a senior to earn honorable mention all-state honors... Majored in sociology with a minor in education at Duke... Juwan Thompson was born on May 13, 1992.


thompson's REGULAR SEASON Record

RUSHING						RECEIVING				SCORING								
Year Club	G	S	No.	Yds.	Avg.	LG	TD	No.	Yds.	Avg.	LG	TD	TD	TDr	TDp	TDrt	2pt	Pts.
2014 Denver	15	0	54	272	5.0	47	3	4	25	6.3	14	0	3	3	Ö	0	0	18
CAREER TOTALS	15	0	54	272	5.0	47	3	4	25	6.3	14	0	3	3	0	0	0	18

j uwan thompson's Game-by-Game

2014 d	enveR (12-4)			RU	ISHIN	IG			REC	EIVII	NG		SCOR	NG
Date	Opponent	P/S	No.	Yds.	Avg.	LG	TD	No.	Yds.	Avg.	LG	TD	2pt.	Pts.
Sep 7	vs. Indianapolis*	Р	0	0	0.0	_	0	0	0	0.0	_	0	0	0
Sep 14	vs. Kansas City*	Р	0	0	0.0	_	0	0	0	0.0	_	0	0	0
Sep 21	at Seattle	Р	0	0	0.0	_	0	0	0	0.0	_	0	0	0
Oct 5	vs. Arizona*	Р	3	15	5.0	8t	1	0	0	0.0	_	0	0	6
Oct 12	at N.Y. Jets*	Р	8	38	4.8	16	0	1	0	0.0	0	0	0	0
Oct 19	vs. San Francisco*	Р	6	30	5.0	9	0	0	0	0.0	_	0	0	0
Oct 23	vs. San Diego*	Р	7	24	3.4	5	2	0	0	0.0	_	0	0	12
Nov 2	at New England	Р	2	6	3.0	6	0	1	6	6.0	6	0	0	0
Nov 9	at Oakland*	Р	4	8	2.0	5	0	0	0	0.0	_	0	0	0
Nov 16	at St. Louis	Р	0	0	0.0	_	0	1	5	5.0	5	0	0	0
Nov 23	vs. Miami*	Р	5	33	6.6	21	0	0	0	0.0	_	0	0	0
Nov 30	at Kansas City*	Р	10	39	3.9	17	0	0	0	0.0	_	0	0	0
Dec 7	vs. Buffalo*	Р	4	63	15.8	47	0	1	14	14.0	14	0	0	0
Dec 14	at San Diego*	Р	4	14	3.5	8	0	0	0	0.0	_	0	0	0
Dec 22	at Cincinnati	Р	1	2	2.0	2	0	0	0	0.0	_	0	0	0
Dec 28	vs. Oakland*				IN	IACTIVE								
	Season Totals	15/0	54	272	5.0	47	3	4	25	6.3	14	0	0	18
Jan 11	vs. Indianapolis+				IN	IACTIVE								
	on Totals	0	0	0	0.0	_	0	0	0	0.0	_	0	0	0

⁺AFC Divisional Playoff Game



MITCH UNREIN

96

defensive tackle

6-4 • 306 • 4TH YR. • WYOMING

BORN: March 25, 1987, in Eaton, Colo.

HIGH SCHOOL: Eaton High School, Eaton, Colo. **Acquired:** Free Agent, 2010

NFL YEAR: 4th • YEAR WITH BRONCOS: 4th

NFL Games Played/Started: 54/3 • Postseason GP/GS: 6/0



UNREIN AT A GLANCE:

- A fourth-year player who saw action in 54 regular-season games (3 starts) during the last four seasons (2011-14) after spending his rookie campaign on Denver's practice squad.
- Appeared in all 16 regular-season games for the second consecutive season in 2013 and tied his career high with 20 tackles (15 solo).
- Played all 16 regular-season games (2 starts) for the Broncos in 2012, participating in over 36 percent of the team's defensive snaps and totaling 20 tackles (12 solo).
- Contributed in 14 games as a reserve defensive lineman with the Broncos in 2011 and collected seven tackles (5 solo) along with one special-teams stop.
- Became the first defensive lineman in Broncos history to catch a touchdown pass with his 1-yard reception from Peyton Manning vs. Tampa Bay (12/2/12).
- Competed with the Texans during training camp as a rookie in 2010 before being signed by the Broncos and spending the final 11 weeks of the season on the club's practice squad.
- Received honorable mention All-Mountain West distinction in each of his final three seasons at the University of Wyoming, where he totaled 162 career tackles and 10.5 sacks.
- Named the Defensive MVP of the New Mexico Bowl in 2009 after collecting six tackles, two sacks, one forced fumble and one fumble recovery for the Cowboys.
- Joined the Broncos as a practice-squad signee on Oct. 20, 2010.
- Entered the NFL with Houston as a college free agent on May 7, 2010.

CAREER TRANSACTIONS: Signed by Houston as a college free agent 5/7/10; Waived by Houston 9/4/10; Signed by Denver (practice squad) 10/20/10.



2014: Unrein played eight regular-season games, seeing action on defense and special teams... Recorded his first tackle of the season at K.C. (11/30).

2013: Unrein appeared in all 16 games (1 start) for the second consecutive season and tied his career high with 20 tackles (15 solo)... Played all three postseason games and contributed two defensive stops (1 solo)... Started his first game of the season and tied his career high with three tackles at K.C. (12/1)... Matched his career high with three stops vs. S.D. (12/12)... Made two tackles, including one for a loss, in Super Bowl XLVIII vs. Sea. (2/2).

2012: Unrein played all 16 regular-season games (two starts) and contributed 20 tackles and one fumble recovery to mark career highs in each category... Saw time on offense as a fullback in short-yardage situations... Made his first career start as Denver opened the game with a goal-line package at Atl. (9/17)... Lined up at fullback and threw a key block on running back Willis McGahee's 1-yard touchdown run in the first quarter vs. N.O. (10/28)... Caught 1-yard touchdown pass from quarterback Peyton Manning vs. T.B. (12/2) in addition to hitting Bucs quarterback Josh Freeman to force an interception returned for a touchdown ... Tied a personal best with three tackles and recovered his first career fumble at Oak. (12/6)... Made three tackles in Denver's AFC Divisional Playoff Game vs. Bal. (1/12).

2011: Unrein played 14 games (0 starts) for the Broncos in the regular season and totaled seven tackles (5 solo) along with one special-teams stop... Saw action in both of Denver's playoff games and collected one tackle.

2010: Unrein, who entered the NFL with Houston as a college free agent on May 7, was waived by the Texans

UNREIN FINDS THE END ZONE OFFENSIVE TOUCHDOWNS BY A DEFENDER, BRONCOS HISTORY **Player** Pos. Opp. (Date) **Scoring Play** Dwight Harrison CB vs. Mia. (9/19/71) 31-yd. catch Dwight Harrison ĊВ vs. Cin. (11/14/71) 43-yd. catch vs. K.C. (11/16/86) Steve Wilson CB 43-yd. catch LB at S.D. (12/5/93) Dave Wyman 1-yd. catch Mitch Unrein DΤ vs. T.B. (12/2/12) 1-yd. catch

during final roster cutdowns before signing with Denver on Oct. 20 and spending the final 11 weeks of the season on the club's practice squad.

COLLEGE: Unrein totaled 162 tackles (67 solo), 20.5 tackles for losses (75 yds.) and 10.5 sacks (75 yds.) with two forced fumbles and one fumble recovery in 48 career games (38 starts) for the University of Wyoming... Garnered honorable mention All-Mountain West Conference accolades in each of his final three years for the Cowboys... Registered 41 total tackles, including six tackles for a loss (21 yds.) and four sacks (17 yds.), as a senior and was named the Defensive MVP of the New Mexico Bowl in 2009 after collecting six tackles, two sacks, one forced fumble and one fumble recovery.

<u>PERSONAL:</u> Unrein earned first-team all-state honors as a junior and senior at Eaton (Colo.) High School, where he was also among the top wrestlers in the state... Mitch Unrein was born on March 25, 1987, in Eaton, Colo.

		unr	eir	ı's l	Reg	ul ar	Seas	sor	Re	ecc	or d			
Year Club	G	S	UT	Α	TT	S-Yds.	I-Yds.	PD	FF	FR	TD-Int.	TD-FR	S	Pts.
2010 Denver					PF	RACTICE SO	QUAD							
2011 Denver	14	0	5	2	7	0-0	0-0	0	0	0	0	0	0	0
2012 Denver	16	2	12	8	20	0-0	0-0	0	0	1	0	0	0	0
2013 Denver	16	1	15	5	20	0-0	0-0	0	0	0	0	0	0	0
2014 Denver	8	0	1	0	1	0-0	0-0	0	0	0	0	0	0	0
CAREER TOTALS	54	3	33	15	48	0-0	0-0	Ö	Ŏ	1	Ö	Ŏ	Ŏ	Ŏ

ADDITIONAL STATISTICS: Special-teams tackles — 2011 (1), TOTAL (1). Kickoff returns — 1 for 8 yards, vs. Oakland (9/23/13). Caught a 1-yard TD pass vs. Tampa Bay (12/2/12).

unr ein's POSTSeason Record														
Year Club	G	S	UT	Α	TT	S-Yds.	I-Yds.	PD	FF	FR	TD-Int.	TD-FR	S	Pts.
2011 Denver	2	0	0	1	1	0-0	0-0	0	0	0	0	0	0	0
2012 Denver	1	0	1	2	3	0-0	0-0	0	0	0	0	0	0	0
2013 Denver	3	0	1	1	2	0-0	0-0	0	0	0	0	0	0	0
CAREER TOTALS	6	0	2	4	6	0-0	0-0	0	0	0	0	0	0	0

Unrein'S Single-Game Highs

(Postseason in parentheses)

Tackles — 3, five times, last at vs. San Diego, 12/12/13 (3 vs. Baltimore, 1/12/13). Sacks — None (none). Sack yards — None (none). Interceptions — None (none). Interception return yards — None (none). Receptions — 1 vs. Tampa Bay, 12/2/12 (none). Receiving yards — 1 vs. Tampa Bay, 12/2/12 (none). Receiving touchdowns — 1 vs. Tampa Bay, 12/2/12 (none).

Mitch Unrein's Game-by-Game

2014 D	ENVER (12-4)		TA	CKLE	S						
Date	Opponent	P/S	UT	Α	TT	S-Yds.	I-Yds	PD	FF	FR	
Sep 7	vs. Indianapolis*			INAC	TIVE						
Sep 14	vs. Kansas City*	Р	0	0	0	0-0	0-0	0	0	0	
Sep 21	at Seattle			INAC							
Oct 5	vs. Arizona*			INAC							
Oct 12	at N.Y. Jets*			INAC							
Oct 19	vs. San Francisco*			INAC							
Oct 23	vs. San Diego*			INAC	TIVE						
Nov 2	at New England	Р	0	0	0	0-0	0-0	0	0	0	
Nov 9	at Oakland*	Р	0	0	0	0-0	0-0	0	0	0	
Nov 16	at St. Louis	Р	0	0	0	0-0	0-0	0	0	0	
Nov 23	vs. Miami*	Р	0	0	0	0-0	0-0	0	0	0	
Nov 30	at Kansas City*	Р	1	0	1	0-0	0-0	0	0	0	
Dec 7	vs. Buffalo*	Р	0	0	0	0-0	0-0	0	0	0	
Dec 14	at San Diego*			INAC	TIVE						
Dec 22	at Cincinnati	Р	0	0	0	0-0	0-0	0	0	0	
Dec 28	vs. Oakland*			INAC	TIVE						
Regular Season Totals		8/0	1	0	1	0-0	0-0	0	0	0	
Jan 11				INAC	TIVE						
Postseas	on Totals	0/0	0	0	0	0-0	0-0	0	0	0	

⁺AFC Divisional Playoff Game



Louis Vasquez

65

offensive guard

6-5 • 335 • 6TH YR. • TEXAS TECH

BORN: April 11, 1987, in Corsicana, Texas

HIGH SCHOOL: Corsicana (Texas) High School

ACQUIRED: Unrestricted Free Agent (San Diego), 2013

NFL Year: 6th • Year with Broncos: 2nd

NFL GAMES PLAYED/STARTED: 86/86 • POSTSEASON GP/GS: 5/5



• A sixth-year offensive guard who started all 86 regular-season and five postseason games played during his first six NFL seasons in San Diego (2009-12) and Denver (2013-14), allowing only 14.5 sacks and committing just nine penalties in that span.

65's TROPHY	CASE
Pro Bowls (1)	2013
All-Pro (1st team) (1)	2013

- Selected to his first career Pro Bowl in 2013 and became the first offensive guard in Broncos history to be named a first-team All-Pro selection by the Associated Press.
- Finished his first season in Denver as one of just three 16-game starting NFL guards to allow zero sacks while participating in every offensive snaps (1,207).
- Helped San Diego's offense rank fourth in the NFL in points per game (25.8) during his four seasons (2009-12) with the franchise and was assessed just one penalty as a Charger.
- Named to the PFW/PFWA All-Rookie Team in 2009 after opening 14 games for San Diego and helping the Chargers win their fourth consecutive AFC West Division title.
- Played four seasons at Texas Tech University, helping the Red Raiders rank second in the nation in total offense (529.6 ypg) and scoring (40.0 ppg) during his junior campaign in 2007.
- Joined the Broncos as an unrestricted free agent (San Diego) on March 12, 2013.
- Selected by the Chargers in the third round (78th overall) of the 2009 NFL Draft.

<u>CAREER TRANSACTIONS:</u> Signed by San Diego as a draft choice 7/25/09. Signed by Denver as an unrestricted free agent 3/12/13.



2014: Vasquez started all 16 regular-season games for the third consecutive season... Started at right guard the first eight games of the season before making the switch to start at right tackle for the last eight games... Helped the Broncos surrender the fewest sacks (17) in the NFL while ranking fourth in total offense (402.9 ypg.).

2013: Vasquez started all 16 regular-season games in his first season with Denver and was named to his first career Pro Bowl... Became the first offensive guard in Broncos history to received first-team All-Pro recognition from the Associated Press... Finished the season as the only player to participate in 100 percent of the team's offensive or defensive snaps (1,207 plays)... Part of an offensive line that allowed the fewest overall sacks (20) in the NFL and helped set the NFL single-season scoring record (606 pts.)... Opened all three playoff contests for Denver, allowing zero sacks during the postseason... Earned a spot on Pro Football Focus' All-Week 3 Team for his performance vs. Oak. (9/23)... Part of an offensive line group that was named a collective Offensive Player of the Week by *Sports Illustrated's* Peter King for its performance in which it allowed zero sacks and zero quarter-back hits against the NFL's top-ranked sack defense vs. K.C. (11/17)... Helped the offensive line allow zero sacks or quarterback hits in Denver's AFC Championship Game vs. N.E. (1/19).

2012: Vasquez opened all 16 games for the first time in his career as one of two Chargers offensive linemen to start every contest... Finished as the only 16-game starting offensive lineman in the NFL to commit zero penalties and allow three of fewer sacks (2.5).

2011: Vasquez started all 14 games played and helped San Diego rank sixth in the NFL in total offense (393.1 ypg) while tying for fifth in the league scoring 25.4 points per game... Missed Games 10-11 with an ankle injury.

2010: Vasquez started 10 contests for the Chargers, missing Games 4-5 with a knee injury and Games 11-14 with a neck injury.

2006: Selected by the Chargers in the third round (78th overall) of the 2009 NFL Draft, Vasquez started all 14 games played and was named to the PFW/PFWA All-Rookie Team... Started his first career game in San Diego's season opener at Oak. (9/14) before injuring his ankle and missing the Charger's next two contests.

COLLEGE: Vasquez was a four-year letterman at Texas Tech University, where he started 34-of-39 career games and received All-Big 12 Conference recognition following his final three seasons... Named a third-team All-America selection following his senior season... Blocked for the nation's top passing attack as a junior in 2007

VASQUEZ TOUGH TO GET THROUGH

FEWEST SACKS ALLOWED AMONG OFFENSIVE GUARDS, NFL, 2013

	Player	No.
1.	Louis Vasquez, Den.	0.0
	Larry Warford, Det.	0.0
	Jeremy Zuttah, T.B.	0.0
4.	Willie Colon, NYJ	1.0
5.	Five players	1.5

and was tabbed as a first-team all-conference pick after allowing zero sacks on the year.

PERSONAL: Vasquez attended Corsicana (Texas) High School, where helped his team to a combined 21-3 record over his final two seasons... Earned first-team Class 4A all-state honors from the Associated Press and was named to the All-Area Team by the *Dallas Morning News* following his senior campaign... Majored in general studies at Texas Tech... Louis Vasquez (pronounced LEW-is VAS-kez) was born on April 11, 1987, in Corsicana, Texas.


vasquez'S Regul ar Season Record

Year	Club	G	S
2009	San Diego	14	14
2010	San Diego	10	10
2011	San Diego	14	14
2012	San Diego	16	16
2013	Denver	16	16
2014	Denver	16	16
CARE	R TOTALS	86	86

ADDITIONAL STATISTICS: Miscellaneous tackles — 2011 (1), 2012 (1), TOTAL (2). Fumbles — 2009 (1FR), TOTAL (1FR).

vasquez'S POSTSeason Record

Year	Club	G	S
2009	San Diego	1	1
2013	Denver	3	3
2014	Denver	1	- 1
CARE	ER TOTALS	5	5



T.J. WARD

5-11 • 200 • 5TH YR. • OREGON

BORN: Dec. 12, 1986, in San Francisco

HIGH SCHOOL: De La Salle High School, Concord, Calif. Acquired: Unrestricted Free Agent (Cleveland), 2014

NFL YEAR: 5th • YEAR WITH BRONCOS: 1st

NFL Games Played/Started: 69/69 • Postseason GP/GS: 1/1



 A fifth-year safety who started all 69 career games played for Cleveland (2010-13) and Denver (2014) during his first five NFL seasons, totaling 413 tackles (313 solo), seven interceptions (188 yds.), 5.5 sacks (52 yds.), 32 passes defensed, five forced fumbles and one fumble recovery.

43's TROPHY CASE

Pro Bowls (2) 2013-14 **All-Pro (Second Team) (1)** 2013

- Became only the second safety to post a sack in each of the last four seasons (Reggie Nelson, Cin.), and the first Broncos safety since Brian Dawkins in 2011 to post multiple sacks in a season with his two-sack performance in 2014.
- Totaled the most tackles for a loss (15) by a defensive back in the NFL from 2013-14.
- Earned his first career Pro Bowl selection and was named second-team All-Pro by the Associated Press in 2013 after recording a career-high 129 tackles (96 solo), including 10 stops behind the line of scrimmage to lead all NFL defensive backs.
- Voted by his teammates as Cleveland's recipient of the 2013 Ed Block Courage Award after overcoming a knee injury in 2012 to start all 16 games in 2013.
- Led all NFL rookies with 105 tackles in 2010 and became the first Browns rookie in 18 years to start all 16 games for the club.
- Appeared in 37 career games at the University of Oregon and totaled 190 tackles and three interceptions after entering the program as a walk-on.
- Joined the Broncos as an unrestricted free agent (Cleveland) on March 12, 2014.
- Selected by Cleveland in the second round (38th overall) of the 2010 NFL Draft.

CAREER TRANSACTIONS: Signed by Cleveland as a draft choice 7/26/10; Signed by Denver as an unrestricted free agent 3/12/14.



2014: Ward started 15 regular-season games and earned his second consecutive Pro Bowl selection after totaling 74 tackles (60 solo), with two sacks (23 yds.), two interceptions (55 yds.), and six passes defensed... Ranked first for most defensive snaps played (98%) for the Broncos... Sacked QB Russell Wilson for a loss of 10 yards in the second quarter at Sea. (9/21/14)... Became only the second safety to post a sack in each of the last four seasons (Reggie Nelson, Cin.)... Tackled RB Marshawn Lynch in the Seattle end zone for a safety early in the fourth quarter... Recorded a team-high eight solo tackles at N.E. (11/2)... Intercepted QB Derek Carr at Oak. (11/9) to notch his first pick as a Bronco... Picked off QB Ryan Tannehill with 3:45 remaining in the fourth quarter vs. Mia. (11/23) and returned it 37 yards to the Miami 8-yard line to set up Denver's game-winning touchdown... Registered his second sack of the year in the first quarter at K.C. (11/30) to become the first Broncos safety since Brian Dawkins in 2011 to post multiple sacks in a season... Surpassed 400 career tackles with his six-tackle performance at S.D. (12/14)... Led the Broncos at Cin. (12/22) with a season-high nine tackles (5 solo) before leaving the game in the fourth quarter with a neck injury... Missed the final regular season game vs. Oak. (12/28) with a neck injury... Saw his first career postseason action vs. Ind. (1/11) and totaled two solo tackles and two passes defensed.

2013: Ward was named to his first Pro Bowl and received second-team All-Pro honors from the Associated Press after starting all 16 games for the Browns and totaling a career-high 129 tackles (96 solo), two interceptions (57 yds.), two sacks (12 yds.), nine passes defensed and one fumble recovery... Led all NFL defensive backs with 10 tackles for a loss according to press box totals... Scored two defensive touchdowns—on a 44-yard interception return vs. Buf. (10/3) and a 51-yard fumble return vs. Chi. (12/15)... Recorded double-digit tackle totals on five occasions, including a personal-best 13 defensive stops (10 solo) at G.B. (10/20)... Voted by his teammates as the recipient of the Ed Block Courage Award for recovering from a knee injury sustained in 2012 and starting every game for Cleveland.

2012: Ward started all 14 games played for Cleveland and registered 68 tackles (50 solo), one interception (37

yds.), one sack (10 yds.), four passes defensed and a career-best three forced fumbles... Missed the Browns' final two games after being placed on injured reserve with a knee injury on Dec. 18... Forced two fumbles in the Browns' 20-14 win vs. Pit. (11/25).

2011: Ward opened the Browns' first eight games and totaled 38 tackles (27 solo), one sack (7 yds.), three passes defensed and one forced fumble... Inactive for six games with a foot sprain before being placed on injured reserve on Dec. 22.

2010: Selected by Cleveland in the second round (38th overall) of the 2010 NFL Draft, Ward opened all 16 games for the club and led all league rookies with 105 tackles (80 solo) to go along with two interceptions (39 yds.), 10 passes defensed and one forced fumble... Became the first Browns rookie defensive back to start all 16 games since Antonio Langham in 1994.

COLLEGE: Ward began his collegiate career at the University of Oregon as a walk-on before earning a scholar-ship and going on to play in 37 career games for the Ducks... Totaled 190 tackles, three interceptions and one sack during his four seasons in Eugene... Led Oregon with 101 tackles as a junior in 2008 to earn honorable mention all-Pacific-10 Conference recognition.

PERSONAL: Ward attended De La Salle High School in Concord, Calif., where he contributed as a reserve defensive back on three consecutive national championship squads (2001-03) before injuring his knee during the preseason in 2004 and missing his entire senior campaign... Was a prep teammate of Broncos Offensive Assistant Brian Callahan... His father, Terrell, played defensive back at San Diego State and was drafted by Philadelphia in the seventh round (188th overall) in 1980... His younger brother, Terron, is a senior running back at Oregon State University... Established the T.J. Ward Foundation, which focuses on education, family values and community service... Terrell Ray Williams Ward Jr. was born on Dec. 12, 1986, in San Francisco.

	Ward's Regul ar Season Record													
Year Club	G	S	UT	Α	TT	S-Yds.	I-Yds.	PD	FF	FR	TD-Int.	TD-FR	S	Pts.
2010 Cleve	land 16	16	80	25	105	0-0	2-39	10	1	0	0	0	0	0
2011 Cleve	land 8	8	27	11	38	1-7	0-0	3	1	0	0	0	0	0
2012 Cleve	land 14	14	50	18	68	1-10	1-37	4	3	0	0	0	0	0
2013 Cleve	land 16	16	96	33	129	1.5-12	2-57	9	0	1	1	1	0	12
2014 Denve	er 15	15	60	14	74	2-23	2-55	6	0	0	0	0	0	0
CAREER TOT	ALS 69	69	313	101	413	5.5-52	7-188	32	5	- 1	1	1	0	12

ADDITIONAL STATISTICS: Special-teams tackles — 2010 (18), 2011 (1), TOTAL (19). Returned a fumble 51 yards for a TD vs. Chicago, 12/15/13. Blocked a field goal vs. Atlanta, 10/10/10.

		1	War	d's	po	stSe	asor	n Re	co	rd				
Year Club	G	S	UT	Α	TT	S-Yds.	I-Yds.	PD	FF	FR	TD-Int.	TD-FR	S	Pts.
2014 Denver	1	1	2	0	2	0-0	0-0	2	0	0	0	0	0	0
CAREER TOTALS	1	1	2	0	2	0-0	0-0	2	0	0	0	0	0	0

(Postseason in parentheses)

d's singl e-game nigns


Tackles — 13 at Green Bay, 10/20/13 (2 vs. Indianapolis, 1/11/15). **Interceptions** — 2 at Jacksonville, 11/21/10 (none). **Interception return yards** — 44 vs. Buffalo, 10/3/13 (none). **Passes Defensed** — 2, six times, last vs. Miami, 11/23/14 (2 vs. Indianapolis, 1/11/15). **Sacks** — 1, five times, last at Kansas City, 11/30/14 (none).

t.j. ward's Career Game-by-Game

(Victories asterisked)

2014 d	2014 denver (12-4) TACKLES												
Date	Opponent	P/S	UT	Α	TT	S-Yds.	I-Yds	PD	FF	FR			
Sep 7	vs. Indianapolis*	S	2	1	3	0-0	0-0	1	0	0			
Sep 14	vs. Kansas City*	S	5	0	5	0-0	0-0	0	0	0			
Sep 21	at Seattle	S	4	4	8	1-10	0-0	0	0	0			
Oct 5	vs. Arizona*	S	3	0	3	0-0	0-0	0	0	0			
Oct 12	at N.Y. Jets*	S	2	1	3	0-0	0-0	0	0	0			
Oct 19	vs. San Francisco*	S	4	0	4	0-0	0-0	0	0	0			
Oct 23	vs. San Diego*	S	3	0	3	0-0	0-0	1	0	0			
Nov 2	at New England	S	8	0	8	0-0	0-0	0	0	0			
Nov 9	at Oakland*	S	4	3	7	0-0	1-18	1	0	0			
Nov 16	at St. Louis	S	1	0	1	0-0	0-0	0	0	0			
Nov 23	vs. Miami*	S	2	1	3	0-0	1-37	2	0	0			
Nov 30	at Kansas City*	S	6	0	6	1-13	0-0	0	0	0			
Dec 7	vs. Buffalo*	S	5	0	5	0-0	0-0	1	0	0			
Dec 14	at San Diego*	S	6	0	6	0-0	0-0	0	0	0			
Dec 22	at Cincinnati	S	5	4	9	0-0	0-0	0	0	0			
Dec 28	vs. Oakland*			INA	CTIVE								
Regular Season Totals 15/15 60 14 74							2-55	6	0	0			
Jan 11	vs. Indianapolis+	S	2	0	2	0-0	0-0	2	0	0			
	son Totals	1/1	2	0	2	0-0	0-0	2	0	0			

+AFC Divisional Playoff Game



DEMARCUS WARE

dEFENSIVE eND

6-4 • 258 • 10TH YR. • TROY BORN: July 31, 1982, in Auburn, Ala. HIGH SCHOOL: Auburn (Ala.) High School

Acquired: Free Agent, 2014

NFL Year: 10th • Year with Broncos: 1st

NFL GAMES PLAYED/STARTED: 157/155 • POSTSEASON GP/GS: 5/5



WARE AT A GLANCE:

- A 10th-year defensive end and member of the 2000s NFL All-Decade Team who ranks third among active players and 14th all-time with 127 career sacks.
- Earned his eighth Pro Bowl nod in 2014, tied for the most selections by an active NFL defensive player.
- Spent his first nine NFL seasons in Dallas and was selected to start in seven Pro Bowls as a Cowboy in addition to being named first-or second-team All-Pro by the Associated Press on seven occasions.

94's TROPHY CASE

- Registered double-digit sack totals in seven of his 10 NFL seasons, including league-leading marks in 2008 (20.0) and 2010 (15.5).
- Ranks second in NFL history with a sack rate of 0.81/game during his career, trailing only Pro Football Hall of Fame defensive end Reggie White (0.85/game) among players appearing in at least 75 games.
- Owns 31 career multi-sack games, including eight contests with three sacks and one game with a career-best four sacks (at Philadelphia, 10/30/11).
- Forced 34 fumbles, including 28 strip-sacks, during his career to rank fourth in the NFL since he entered the league in 2005.
- Recorded a career-best 20 quarterback takedowns in 2008 (eighth-most all-time in a single season) to earn NFC Defensive Player of the Year honors from the KC Committee of 101 as well as NFL Alumni Pass Rusher of the Year recognition.
- Posted a sack in 10 consecutive games (2007-08) to tie former Broncos defensive end Simon Fletcher for the longest sack streak in league history since the statistic became official in 1982.
- Played outside linebacker in the Cowboys' 3-4 base defense during his first eight seasons and was chosen as the only two-time winner of the Dick Butkus Award (2008, '11), given to the top linebacker at the high school, collegiate and professional levels of football.
- Named NFC Defensive Player of the Week on four occasions (Week 16 2005; Week 15 2008; Week 15 2009; Week 3 2010).
- Totaled 201 tackles, 27.5 sacks, 58 tackles for a loss and nine forced fumbles during his collegiate career at Troy University, earning Sun Belt Conference Defensive Player of the Year honors as a senior in 2007 after leading the Trojans to their first-ever bowl appearance.
- Joined the Broncos as a free agent on March 12, 2014.
- Selected by Dallas in the first round (11th overall) of the 2005 NFL Draft.

CAREER TRANSACTIONS: Signed by Dallas as a draft choice 7/30/05; Released by Dallas 3/11/14; Signed by Denver 3/12/14.



2014: Ware, who was named a team captain prior to the season by his teammates, played all 16 games (15 starts) for the ninth time in career and earned his eighth Pro Bowl selection after totaling 41 tackles (34 solo), 10 sacks (56.5 yds.), one interception (3 yds.), one pass defensed, and two forced fumbles... Tied for the most Pro Bowl selections (8) among active NFL defensive players... Became only the eighth player in NFL history to surpass 800 career sack yards... Was part of a defense that forced an NFL-high 60 three-and-outs on 195 opponent possessions to rank first in the league with its 30.8 percentage... Contributed to a defensive line that allowed just 79.8 rushing yards per game in 2014—the lowest single-season figure in team history and second-best mark in the NFL for the season... Recorded 1.5 sacks for a loss of 4.5 yards in his debut as a Denver Bronco vs. Ind. (9/7)... Had the initial hit on Seahawks RB Marshawn Lynch before LB Brandon Marshall and S T.J. Ward tackled

him in the end zone for a safety at Sea. (9/21)... Totaled his fifth, sixth and seventh sacks of the season vs. S.F. (10/19) to pass Simeon Rice into 15th place on the NFL's all-time list with 123 career sacks... Recorded his most sacks (3-26) against the 49ers Week 7 since posting four sacks at Philadelphia on Oct. 30, 2011... Notched his eighth sack of the season at N.E. (11/2)... Joined LB Von Miller to represent just the eighth pair of teammates since 1982 to post at least eight sacks apiece through a season's first eight games... Posted his 127th career sack at K.C. (11/30) to pass Chiefs great Derrick Thomas for the 14th-most sacks in NFL history... Recorded his third career interception in the third quarter against the Chiefs.

2013: Ware started all 13 games played for the Cowboys and totaled 36 tackles (24 solo), six sacks (40 yds.), one interception (0 yds.), two passes defensed and one fumble recovery after making the switch from outside linebacker to defensive end... Missed Games 7-9 with a quad injury, snapping his streak of 134 consecutive regular-season games played to begin his career.

2012: Ware opened all 16 games for the eighth consecutive season to begin his career and recorded 72 tackles (48 solo), 11.5 sacks (64 yds.) and five forced fumbles... Earned his seventh straight Pro Bowl selection... Posted two sacks at N.Y. Giants (9/5) in his 113th game to give him 101.5 for his career and make him the second-fastest player (Reggie White, 96 games) to reach 100 sacks... Set a career high with 13 tackles (8 solo) at Sea. (9/16) and matched that total four games later at Car. (10/21)... Registered his 107th career sack vs. NYG (10/28) to become Dallas' all-time sack leader.

2011: Ware earned his sixth consecutive Pro Bowl selection and fourth career first-team All-Pro recognition from the Associated Press after opening all 16 games and tallying 67 tackles (51 solo), 19.5 sacks (125 yds.), three passes defensed and two forced fumbles... Contributed a career-best four sacks (23 yds.) and a forced fumble at Phi. (10/30).

2010: Ware was named to his fifth career Pro Bowl after starting all 16 games for the Cowboys and leading the NFL with 15.5 sacks (105 yds.) to go along with 108 tackles (64 solo), one pass defensed, two forced fumbles and two fumble recoveries... Posted three sacks at Hou. (9/26) to earn his fourth career NFC Defensive Player of the Week honor... Registered his second three-sack performance of the season at Phi. (1/2) and added a 17-yard fumble return for a touchdown.

2009: Ware started all 16 games as a Pro Bowl starter and first-team Associated Press All-Pro selection and recorded 92 tackles (50 solo), 11 sacks (51 yds.), two passes defensed and five forced fumbles... Opened both of Dallas' postseason games and contributed 13 tackles (6 solo), three sacks (18 yds.) and one forced fumble... Named NFC Defensive Player of the Week after notching a pair of sacks and forced fumbles at N.O. (12/19)... Logged two sacks in Dallas' NFC Wild Card Playoff Game vs. Phi. (1/9).

2008: Ware set a club-record with an NFL-best 20 sacks (115 yds.) in 16 starts for Dallas while also posting career highs in tackles (110) and forced fumbles... Added three passes defensed and one fumble recovery... Earned his third career Pro Bowl selection along with first-team All-Pro honors from the Associated Press... Recorded three sacks at Stl. (10/19) to tie the NFL record for consecutive games (10) with a quarterback takedown... Tallied his third three-sack game of the season and eclipsed 50 career sacks vs. NYG (12/14) to take home NFC Defensive Player of the Week honors.

2007: Ware was named a Pro Bowl starter for the second consecutive season and a first-team All-Pro designee for the first time in his career after recording 80 tackles (50 solo), 14 sacks (109 yds.), four passes defensed and four forced fumbles for the Cowboys... Registered four solo tackles and a sack in Dallas' NFC Divisional Playoff Game vs. NYG (1/13).

2006: Ware made his first career Pro Bowl and was a second-team All-Pro selection by the Associated Press after starting all 16 games and totaling 82 tackles (62 solo), 11.5 sacks (89 yds.), one interception (41 yds.), three passes defensed, five forced fumbles and one fumble recovery... Scored two defensive touchdowns—a 69-yard fumble return for a score at Phi. (10/8) and a 41-yard interception brought back for a touchdown at Atl. (12/16)... Posted the first three-sack performance of his career at Car. (10/29) and equaled that effort in Dallas' regular-season finale vs. Det. (12/31).

2005: Selected by Dallas in the first round (11th overall) of the 2005 NFL Draft, Ware opened all 16 games for the Cowboys and racked up 66 tackles (44 solo), eight sacks (47 yds.) and three forced fumbles... Recorded his first career sack by taking down 49ers quarterback Tim Rattay at S.F. (9/25)... Earned NFL Defensive Rookie of the Month honors in October after totaling 16 tackles and three sacks in five games... Posted three sacks (all of which forced fumbles) at Car. (12/24) to earn NFC Defensive Player of the Week and Diet Pepsi Rookie of the Week recognition.

<u>COLLEGE:</u> Ware started for three seasons at Troy University and finished his collegiate career with 201 tackles, 27.5 sacks, 58 tackles for a loss and nine forced fumbles... Led the Trojans to their first-ever Bowl appearance as a senior in 2004 and was named Sun Belt Conference Defensive Player of the Year after totaling 53 tackles, 19 tackles for a loss, 10.5 sacks and four forced fumbles.

PERSONAL: Ware played two seasons of prep football at Auburn (Ala.) High School, where he earned all-area honors as a senior linebacker and wide receiver... Earned a degree in business information systems from Troy, becoming the first member of his family to graduate from college... Volunteered his time for numerous community initiatives in and around the Dallas area, including the Boys & Girls Club of Arlington and Make-a-Wish Foundation of North Texas... Served as an NFL Play 60 Spokesperson, which included a public service announcement at the White House with President Obama... Named a 2014 Denver Broncos Community Champion Award winner for his contributions off the field... DeMarcus Ware was born on July 31, 1982, in Auburn, Ala.



Ware's Regul ar Season Record															
Year	Club	G	S	UT	Α	TT	S-Yds.	I-Yds.	PD	FF	FR	TD-Int.	TD-FR	S	Pts.
2005	Dallas	16	16	44	22	66	8-47	0-0	0	3	0	0	0	0	0
2006	Dallas	16	16	62	21	82	11.5-89	1-41	3	5	1	1	1	0	12
2007	Dallas	16	16	50	30	80	14-109	0-0	4	4	0	0	0	0	0
2008	Dallas	16	16	56	54	110	20-115	0-0	3	6	1	0	0	0	0
2009	Dallas	16	15	50	42	92	11-51	0-0	2	5	0	0	0	0	0
2010	Dallas	16	16	64	44	108	15.5-105	0-0	1	2	2	0	1	0	6
2011	Dallas	16	16	51	16	67	19.5-125	0-0	3	2	0	0	0	0	0
2012	Dallas	16	16	48	24	72	11.5-64	0-0	0	5	0	0	0	0	0
2013	Dallas	13	13	24	12	36	6-40	1-0	2	0	1	0	0	0	0
2014	Denver	16	15	34	7	41	10-56.5	1-3	1	2	0	0	0	0	0
CARE	R TOTALS	157	155	483	272	755	127-803.5	3-44	19	34	5	1	2	0	18

ADDITIONAL STATISTICS: Special-teams tackles — 2010 (18), 2011 (1), TOTAL (19). Returned an interception 41 yards for a score at Atlanta, 12/16/06. Returned a fumble 69 yards for a score at Philadelphia, 10/8/06. Returned a fumble 17 yards for a touchdown at Philadelphia, 1/2/11.

	Ware's postSeason Record													
Year Club	G	S	UT	Α	TT	S-Yds.	I-Yds.	PD	FF	FR	TD-Int.	TD-FR	S	Pts.
2006 Dallas	1	1	1	0	1	0-0	0-0	0	0	0	0	0	0	0
2007 Dallas	1	1	3	1	4	1-9	0-0	0	0	0	0	0	0	0
2009 Dallas	2	2	6	7	13	3-18	0-0	0	1	0	0	0	0	0
2014 Denver	1	1	3	1	4	0-0	0-0	0	0	0	0	0	0	0
CAREER TOTALS	5	5	13	9	22	4-27	0-0	Ō	1	O	Ō	Ô	0	Ō

ware's single-game highs

(Postseason in parentheses)

Tackles — 13, twice, last at Carolina, 10/21/12 (8 at Minnesota, 1/17/10). Sacks — 4 at Philadelphia, 10/30/11 (2 vs. Philadelphia, 1/9/10). Sack Yards — 27 at Philadelphia, 1/2/11 (9, twice, last at Minnesota, 1/17/10). Interceptions — 1, three times, last at Kansas City, 11/30/14 (none). Interception return yards — 41 at Atlanta, 12/16/06 (none). Passes Defensed — 2, twice, last vs. St. Louis, 10/23/11 (none).

ware's sacks by quarterback

Quarterback Sacks Quarterback Eli Manning 14.5 Ma Donovan McNabb 8.5 Sh Michael Vick 6.5 Sa Rex Grossman 6.0 Ma Drew Brees 5.0 Ma Alex Smith 5.0 Jo Tom Brady 4.0 Ma Marc Bulger 4.0 Ma	res in italics include postseason tota uarterback	
Donovan McNabb 8.5 Sh Michael Vick 6.5 Sa Rex Grossman 6.0 Ma Drew Brees 5.0 Ma Alex Smith 5.0 Jo Tom Brady 4.0 Ma Marc Bulger 4.0 Ma	att Schauh 3.0	
Michael Vick 6.5 Sa Rex Grossman 6.0 Ma Drew Brees 5.0 Ma Alex Smith 5.0 Jo Tom Brady 4.0 Ma Marc Bulger 4.0 Ma	att oonaabo.o	Ryan Fitzpatrick1.0
Rex Grossman 6.0 Ma Drew Brees 5.0 Ma Alex Smith 5.0 Jo Tom Brady 4.0 Ma Marc Bulger 4.0 Ma	naun Hill2.5	Jeff Garcia1.0
Drew Brees 5.0 Malex Smith 5.0 Jo Alex Smith 5.0 Jo Malex Smith Malex Smith <td>am Bradford2.0</td> <td>Bruce Gradkowski1.0</td>	am Bradford2.0	Bruce Gradkowski1.0
Alex Smith 5.0 Jo Tom Brady 4.0 Ma Marc Bulger 4.0 Ma	ark Brunell2.0	Kurt Warner1.0
Tom Brady	att Cassel2.0	
Marc Bulger 4.0 Ma	e Flacco2.0	Peyton Manning1.0
	att Moore2.0	Jamie Martin1.0
	ark Sanchez2.0	Josh McCown1.0
Matt Hasselbeck4.0 Vii	nce Young2.0	Carson Palmer1.0
Kevin Kolb4.0 Tro	ent Edwards1.5	Tim Rattay1.0
Matt Ryan 3.5 An	ndrew Luck1.5	
	en Roethlisberger1.5	Geno Smith1.0
	erek Anderson1.0	
Brett Favre	erry Collins1.0	Nick Foles 0.5
	odd Collins1.0	
Colin Kaepernick 3.0 Ja	y Cutler1.0	Logan Thomas
	ndy Dalton1.0	
	y Feeley1.0	

ware's MULTIPLE-sack GAMES (31)

*denotes win (Wa	are's teams are 20-11	l, including the μ	oostseason, when he rec	cords multiple sacks i	in a game.)
Date	Opponent	S-Yds.	Date	Opponent	S-Yds.
12/24/2005	at Carolina*	3-13	12/19/2010	vs. Washington*	2-11
12/31/2006	vs. Detroit	3-11	1/2/2011	at Philadelphia*	3-27
9/23/2007	at Chicago*	2-21	9/11/2011	at N.Y. Jets	2-11
10/8/2007	at Buffalo*	1.5-13.5	9/18/2011	at San Francisco*	2-15
11/4/2007	at Philadelphia*	1.5-7.5	10/16/2011	at New England	2-11
12/22/2007	at Carolina*	2-11.5	10/30/2011	at Philadelphia	4-23
10/19/2008	at St. Louis	3-15	12/24/2011	vs. Philadelphia	2-12
11/27/2008	vs. Seattle*	3-21	1/1/2012	at N.Y. Giants	1.5-12.5
12/14/2008	vs. N.Y. Giants*	3-18	9/5/2012	at N.Y. Giants*	2-21
10/11/2009	at Kansas City*	2-14	9/23/2012	vs. Tampa Bay*	2-19
10/25/2009	vs. Atlanta*	2-10	11/4/2012	at Atlanta	1.5-1.5
11/15/2009	at Green Bay	2-7	9/15/2013	at Kansas City	2-12
12/19/2009	at New Orleans*	2-9	9/22/2013	vs. St. Louis*	2-12
1/9/2010	vs. Philadelphia*^	2-8	9/7/2014	vs. Indianapolis*	1.5-4.5
9/26/2010	at Houston*	3-16	10/19/2014	vs. San Francisco*	3-26
10/10/2010	vs. Tennessee	2-3			
^Playoff Game					

demarcus ware's Game-by-Game

2014 d	2014 dENVER (12-4) TACKLES												
Date	Opponent	P/S	UT	Α	TT	S-Yds.	I-Yds.	PD	FF	FR			
Sep 7	vs. Indianapolis*	S	1	1	2	1.5-4.5	0-0	0	0	0			
Sep 14	vs. Kansas City*	S	1	1	2	0-0	0-0	0	0	0			
Sep 21	at Seattle	S	2	1	3	1-7	0-0	0	1	0			
Oct 5	vs. Arizona*	S	2	1	3	0.5-4	0-0	0	0	0			
Oct 12	at N.Y. Jets*	S	1	1	2	1-4	0-0	0	0	0			
Oct 19	vs. San Francisco*	S	4	0	4	3-26	0-0	0	0	0			
Oct 23	vs. San Diego*	S	0	0	0	0-0	0-0	0	0	0			
Nov 2	at New England	S	4	0	4	1-1	0-0	0	0	0			
Nov 9	at Oakland*	S	2	0	2	0-0	0-0	0	0	0			
Nov 16	at St. Louis	S	6	1	7	1-9	0-0	0	1	0			
Nov 23	vs. Miami*	Р	2	0	2	0-0	0-0	0	0	0			
Nov 30	at Kansas City*	S	3	0	3	1-1	1-3	1	0	0			
Dec 7	vs. Buffalo*	S	0	0	0	0-0	0-0	0	0	0			
Dec 14	at San Diego*	S	1	0	1	0-0	0-0	0	0	0			
Dec 22	at Cincinnati	S	2	1	3	0-0	0-0	0	0	0			
Dec 28	vs. Oakland*	S	3	0	3	0-0	0-0	0	0	0			
Regular	Season Totals	16/15	34	7	41	10-56.5	1-3	1	2	0			
Jan 11	vs. Indianapolis+	S	3	1	4	0-0	0-0	0	0	0			
Postseason Totals		1/1	3	1	4	0-0	0-0	0	0	0			

⁺AFC Divisional Playoff Game



KAYVON WEBSTER

cor ner back

5-11 • 198 • 2nd Yr. • South Florida

BORN: Feb. 1, 1991, in Opa-Locka, Fla.

HIGH SCHOOL: Monsignor Pace High School, Opa-Locka, Fla.

Acquired: Draft #3 (90th overall), 2013

NFL Year: 2nd • Year with Broncos: 2nd

NFL GAMES PLAYED/STARTED: 26/2 • POSTSEASON GP/GS: 4/0

WEBSTER AT A GLANCE:

- A second-year cornerback who has played in 26 games (2 starts) his first two NFL seasons, tallying 57 tackles (52 solo), one interception (10 yds.), 11 passes defensed and one forced fumble
- Appeared in 14 regular-season games (2 starts) as a rookie in 2013, totaling 38 tackles (34 solo), one interception (10 yds.), nine passes defensed and one forced fumble.
- Saw action in 49-of-50 possible games (32 starts) during his career at the University of South Florida and totaled 190 tackles (136 solo), two sacks (39 yds.), three interceptions (34 yds.), 18 passes defensed, four forced fumbles and two fumble recoveries.
- Earned first-team All-Big East Conference recognition following his senior season in which he led the Bulls with a career-high 82 tackles (61 solo) and added forced three fumbles.
- Started all 11 games played as a junior in 2011 and received second-team All-Big East honors after contributing two interceptions and nine passes defensed for South Florida.
- Clocked at 4.34 seconds in the 40-yard dash as one of the most physically gifted players in the 2013 draft class.
- Selected by the Broncos in the third round (90th overall) of the 2013 NFL Draft.

CAREER TRANSACTIONS: Signed by Denver as a draft choice 6/13/13.



2014: Webster played in 12 regular-season games totaling 19 tackles (18 solo), two passes defensed and four special-teams tackles... Recorded a season-high four solo tackles at NYJ (10/12)... Matched his season-high of four solo tackles vs. Mia. (11/23) before leaving the game with a shoulder injury... Missed Games 12-14 with a shoulder injury... Recorded a career-high two passes defensed along with two solo tackles in the team's regular-season finale vs. Oak. (12/28).

2013: Selected by the Broncos in the third round (90th overall) of the 2013 NFL Draft, Webster played 14 games (2 starts) as a rookie, finishing eighth on the team with 38 tackles to go along with one interception (10 yds.), nine passes defensed and one forced fumble... Added two tackles on special teams... Appeared in all three postseason contests for Denver... Made a pair of special-teams stops in Denver's Week 2 win at NYG (9/15)... Made his first NFL start at Dal. (10/6) and forced a fumble that was recovered by safety Duke Ihenacho... Intercepted his first NFL pass and returned it 10 yards vs. Jac. (10/13)... Established a career high with five tackles at S.D. (11/10).

<u>COLLEGE:</u> Webster played 49-of-50 possible games (32 starts) at the University of South Florida, totaling 190 career tackles (136 solo), two sacks (39 yds.), three interceptions (34 yds.), 18 passes defensed, four forced fumbles and two fumble recoveries... Opened 11-of-12 games fas a senior and was named a first-team All-Big East Conference selection after becoming the league's only cornerback to lead his team in tackles (82)... Started all 11 games played for the Bulls as a junior and was a second-team all-conference pick after tallying 49 tackles (36 solo), two interceptions (0 yds.), nine passes defensed, one forced fumble and one fumble recovery.

PERSONAL: Webster was a two-time All-Dade County selection in football as a two-way player for Monsignor Pace High School in Opa-Locka, Fla.... Caught 30 passes for 500 yards (16.7 avg.) and eight touchdowns on offense in addition to 65 tackles, four sacks, seven forced fumbles and 10 fumble recoveries on defense as a senior... Graduated from South Florida with a degree in health science... Kayvon Webster was born on Feb. 1, 1991, in Opa-Locka, Fla.

	W	/eb	ste	r's	Re	gul a	r Sea	aso	n R	ec	ord			
Year Club	G	S	UT	Α	TT	S-Yds.	I-Yds.	PD	FF	FR	TD-Int.	TD-FR	S	Pts.
2013 Denver	14	2	34	4	38	0-0	1-10	9	1	0	0	0	0	0
2014 Denver	12	0	18	1	19	0-0	0-0	2	0	0	0	0	0	0
CAREER TOTALS	26	2	52	5	57	0-0	1-10	11	1	0	0	0	0	0
ADDITIONAL STATISTICS: Special-teams tackles — 2013 (2), 2014 (4), TOTAL (6).														

	Webster's postSeason Record														
	Club	G	S	UT	Α	TT	S-Yds.	I-Yds.	PD	FF	FR	TD-Int.	TD-FR	S	Pts.
2013	Denver	3	0	0	0	0	0-0	0-0	0	0	0	0	0	0	0
2014	Denver	1	0	0	0	0	0-0	0-0	0	0	0	0	0	0	0
CAREE	R TOTALS	4	0	0	0	0	0-0	0-0	0	0	0	0	0	0	0

Webster's single-game highs

(Postseason in parentheses)

kayvon webster's Game-by-Game

2014 denver (12-4) TACKLES											
Date	Opponent	P/S	UT	Α	TT	S-Yds.	I-Yds.	PD	FF	FR	
Sep 7	vs. Indianapolis*			INA	CTIVE						
Sep 14	vs. Kansas City*	Р	2	0	2	0-0	0-0	0	0	0	
Sep 21	at Seattle	Р	2	0	2	0-0	0-0	0	0	0	
Oct 5	vs. Arizona*	Р	0	0	0	0-0	0-0	0	0	0	
Oct 12	at N.Y. Jets*	Р	4	0	4	0-0	0-0	0	0	0	
Oct 19	vs. San Francisco*	Р	1	1	2	0-0	0-0	0	0	0	
Oct 23	vs. San Diego*	Р	1	0	1	0-0	0-0	0	0	0	
Nov 2	at New England	Р	2	0	2	0-0	0-0	0	0	0	
Nov 9	at Oakland*	Р	0	0	0	0-0	0-0	0	0	0	
Nov 16	at St. Louis	Р	0	0	0	0-0	0-0	0	0	0	
Nov 23	vs. Miami*	Р	4	0	4	0-0	0-0	0	0	0	
Nov 30	at Kansas City*				CTIVE						
Dec 7	vs. Buffalo*				CTIVE						
Dec 14	at San Diego*			INA	CTIVE						
Dec 22	at Cincinnati	Р	0	0	0	0-0	0-0	0	0	0	
Dec 28	vs. Oakland*	Р	2	0	2	0-0	0-0	2	0	0	
Regular	Season Totals	12/0	18	1	19	0-0	0-0	2	0	0	
Jan 11	vs. Indianapolis+	P	0	0	0	0-0	0-0	0	0	0	
	son Totals visional Playoff Game	1/0	0	0	0	0-0	0-0	0	0	0	



WES WELKER

83

wide receiver

83's TROPHY CASE

Pro Bowls (5) 2008-12

All-Pro (First Team) (2)2009, '11

All-Pro (Second Team) (2) . . . 2007-08

5-9 • 185 • 11TH YR. • TEXAS TECH **BORN:** May 1, 1981, in Oklahoma City

HIGH SCHOOL: Heritage Hall High School, Oklahoma City ACQUIRED: Unrestricted Free Agent (New England), 2013

NFL YEAR: 11th • YEAR WITH BRONCOS: 2nd

NFL GAMES PLAYED/STARTED: 167/101 • POSTSEASON GP/GS: 13/11



WELKER AT A GLANCE:

- An 11th-year wide receiver who finished his second season with Denver in 2014 tied for the most 100-catch campaigns (5) in NFL history.
- Selected to the Pro Bowl in five of the last seven years, earning All-Pro honors from the Associated Press in four of those seasons.
- Owns the NFL record for most career receptions by an undrafted player (890).
- Totaled a career-best 10 receiving touchdowns in his first year with the Broncos in 2013, including at least one in Denver's first six games to set a league record for a player with a new team.
- Tied for the third-most receptions (88) in NFL postseason history with his 6.8 catches per game in the playoffs tied for fourth-most among all players with at least four games played.
- Totaled the most receptions (672) in Patriots history from 2007-12 to represent the most productive six-season stretch in NFL history.
- Recorded two of the top eight single-season reception totals in league history, including a personal-best 123 catches in 2009 to tie for second on the NFL's all-time single-season list.
- Tied for the second-most receptions (11) in Super Bowl history (T-1st at the time) in New England's S.B. XLII loss vs. the New York Giants (2/3/08).
- Started 86-of-102 combined games for New England after seeing action in 47 contests (3 starts) for San Diego (2004) and Miami (2004-05) to begin his career.
- Earned AFC Special Teams Player of the Week honors during his rookie season at New England (10/10/04) after becoming the first individual in league history to record a punt return, a kickoff return, a field goal, an extra point and a kickoff in the same game.
- Set Texas Tech University records with 259 receptions and 3,069 yards during his collegiate career, receiving first-team All-Big 12 Conference accolades during three of his four seasons with the Red Raiders.
- Graduated college as the NCAA career record-holder for punt return yards (1,761) and punt return scores (8).
- Joined the Broncos as an unrestricted free agent (New England) on March 15, 2013.
- Entered the NFL with San Diego as a college free agent on April 30, 2004.

<u>CAREER TRANSACTIONS:</u> Signed by San Diego as a college free agent 4/30/04; Waived by San Diego 9/15/04; Signed by Miami 9/21/04; Traded to New England 3/5/07; Placed on injured reserve 1/6/10; Signed by Denver as an unrestricted free agent 3/15/13.



2014: Welker played 14 regular-season games (7 starts), totaling 464 yards receiving on 49 receptions (9.5 avg.) with two touchdowns and 11 punt returns for 74 yards (6.7 avg.)... Moved into first place for most receptions (890) by an undrafted player in NFL history... Recorded six catches for 60 yards (10.0 avg.) at Sea. (9/21), his first game back after serving a two-game suspension... Caught seven passes for 58 yards (8.3 avg.) vs. Ari. (10/5) to pass Broncos Ring of Fame WR Rod Smith for the most career receptions in NFL history by an undrafted player... Hauled in a 37-yard pass for his first score of the season vs. S.F. (10/19)... Made his 100th career start at wide receiver at Oak. (11/9)... Notched his 50th career touchdown in the fourth quarter vs. Mia. (11/23)... Recorded a season-high 82 yards on six receptions (13.7) and his first punt return of the season vs. Buf. (12/7)... Posted a season-long 19-yard punt return vs. Oak. (12/28), setting up a Broncos scoring drive... Moved into third place for most career playoff receptions (88) with his 20-yard reception in the AFC Divisional Playoff Game vs. Ind. (1/11).

2013: Welker started all 13 regular-season games played in his first season for the Broncos in 2013, catching

73 passes for 778 yards (10.7 avg.) with a career-high 10 touchdowns... Opened all three postseason contests for Denver and totaled 18 receptions for 160 yards (8.9 avg.) with one score... Caught a game-high nine passes for 67 yards (7.4 avg.) and a pair of touchdowns in his Broncos debut vs. Bal. (9/5)... Became the only player in the NFL to catch touchdown passes in the first five games of the season with his 2-yard scoring catch in the third quarter at Dal. (10/6)... Became the first player in NFL history to catch a touchdown pass in his first six games with a new team after collecting a 20-yard touchdown reception in the first quarter vs. Jac. (10/13)... Set a career high with his 10th touchdown catch of the season vs. Ten. (12/8)... Caught his first postseason touchdown as a Bronco, finishing with six receptions for 38 yards (6.3 avg.) in Denver's AFC Divisional Playoff Game vs. S.D. (1/12).

2012: Welker earned his fifth consecutive Pro Bowl selection after starting 12-of-16 regular-season games and totaling 118 receptions for 1,354 yards (11.5 avg.) with six touchdowns... Added three kickoff returns for 33 yards (11.0 avg.) and 25 punt returns for 243 yards (9.7 avg.)... Opened both postseason contests and caught 16 passes for 248 yards (15.5 avg.) with one touchdown to go along with five punt returns for 56 yards (11.2 avg.)... Totaled his 557th catch as a Patriot vs. Ari. (9/16) to pass Troy Brown as the franchise's career leader in receptions... Topped the 100-catch mark with his five-catch, 56-yard outing vs. S.F. (12/16) to become the first player in NFL history with five seasons totaling 100 or more receptions... Set a career postseason high with 131 yards on eight catches (16.4 avg.) in New England's AFC Divisional Playoff Game vs. Hou. (1/13).

2011: Welker played all 16 regular-season games (15 starts) and totaled a career-high 1,569 receiving yards and nine touchdowns while leading the NFL in receptions (122)... Contributed eight punt returns for 82 yards (10.3 avg.)... Earned his fourth career Pro Bowl honor and received first-team All-Pro recognition from the Associated Press... Joined Cris Carter as the only players in NFL history with two career 120-catch seasons... Started all three playoff games and registered 19 receptions for 168 yards (8.8 avg.) with one touchdown... Tied for the longest play from scrimmage in NFL history with his 99-yard touchdown reception from quarterback Tom Brady in the fourth quarter at Mia. (9/12)... Caught a career-best 16 passes for 217 yards—setting franchise records in both categories—at Buf. (9/25)... Recorded his 500th catch as a Patriot at NYJ (11/13) in his 70th game with the organization to become the fastest player to record 500 receptions with one team... Caught seven passes for 60 yards (8.6 avg.) and added two rushes for 21 yards (10.5 avg.) in Super Bowl XLVI vs. NYG. (2/5).

2010: Welker earned his third career Pro Bowl honor and was the team's recipient of the Ed Block Courage Award after returning from a knee injury in the 2009 finale and starting 11-of 15 regular-season games for New England... Totaled 86 catches for 848 yards (9.9 avg.) with seven touchdowns in addition to five punt returns for 36 yards (7.2 avg.)... Converted an extra point attempt and handled a kickoff at Cle. (11/7), filling in for injured kicker Stephen Gostkowski... Recorded seven catches for 57 yards (8.1 avg.) in New England's AFC Divisional Playoff Game vs. NYJ (1/16).

2009: Welker totaled a career-high 123 receptions (T-2nd in NFL single-season history) for 1,348 yards (11.0 avg.) and four touchdowns to earn first-team All-Pro honors from the Associated Press as well as his second Pro Bowl selection... Returned 27 punts for 338 yards to rank first in the AFC and second in the NFL with a 12.5-yard average... Added two kickoff returns for 45 yards (22.5 avg.)... Recorded 12 catches for 93 yards (7.8 avg.) in the Patriots' season opener vs. Buf. (9/14) before missing the next two games due to injury... Injured his knee in New England's final regular-season game at Hou. (1/3) and missed the entire postseason after being placed on injured reserve on Jan. 6.

2008: Welker earned his first career Pro Bowl selection after opening 14-of-16 regular-season games for the Patriots and catching 111 passes for 1,165 yards (10.5 avg.) with three touchdowns... Added 24 punt returns for 237 yards (9.9 avg.) and one kickoff return for 26 yards... Received second-team All-Pro recognition from the Associated Press... Set an NFL record by catching at least six passes in each of the first 11 games of a season.

2007: Welker started 13-of-16 regular-season games in his first year with the Patriots, catching a franchise-record 112 passes for 1,175 yards (10.5 avg.) with eight touchdowns to go a long with 25 punt returns for 249 yards (10.0 avg.) and seven kickoff returns for 176 yards (25.1 avg.)... Named to the Associated Press All-Pro second team... Opened all three postseason games and totaled 27 receptions for 213 yards (7.9 avg.) with two touchdowns... Topped the 1,000-yard mark for the first time in his career vs. NYJ (12/16)... Led the team in catches (11) and yards (122) at NYG (12/29) while breaking Troy Brown's franchise single-season record of 101 receptions... Tied for the most catches (11) in Super Bowl history while adding 103 receiving yards in the Patriots' S.B. XLII loss vs. NYG (2/3).

2006: Welker played all 16 games (2 starts) and led the Dolphins with 67 receptions while placing second on the team with 687 receiving yards (10.3 avg.)... Returned 41 punts for 378 yards (9.2 avg.) and 48 kickoffs for 1,064 yards (22.2 avg.).

2005: Welker saw action in all 16 games (1 start) for the first time in his career and caught 29 passes for 434 yards (15.0 avg.)... Added 43 punt returns for 390 yards (9.1 avg.) and 61 kickoff returns for 1,379 yards (22.6 avg.)... Made the first start of his career vs. Oak. (11/27), catching one pass for 16 yards and returning five kickoffs for 141 yards (28.2 avg.).

2004: Welker, who entered the NFL with San Diego as a college free agent on April 30, played one game for the Chargers before being waived and signing with Miami for the rest of the season... Made his NFL debut and returned four kickoffs for 102 yards (25.5 avg.) at Hou. (9/12) in his only game with San Diego before being waived on Sept. 15... Signed by the Dolphins on Sept. 21 and played 14 more games for Miami totaling 43 punt returns for 464 yards (10.8 avg.) and 57 kickoff returns for 1,313 yards (23.0 avg.), including a 95-yard touchdown... Pressed into service as an emergency kicker at N.E. (10/10) when Olindo Mare injured his calf in

pre-game warm ups and was named AFC Special Teams Player of the Week after converting a 29-yard field goal and an extra point attempt as well as handling the team's kickoff duties... Posted a career-long 71-yard punt return on *Monday Night Football* vs. N.E. (12/20)... Recorded a 95-yard kickoff return for a touchdown in Miami's season finale vs. Bal. (1/2) to become the first Dolphins player in 15 years to return a kickoff for a score.

<u>COLLEGE:</u> Welker appeared in 50 career games as a four-year letterman for Texas Tech University, finishing with a school-record 259 receptions for 3,069 yards (11.8 avg.) and 21 touchdowns to go along with 559 rushing yards and a touchdown on 79 attempts (7.1 avg.) and 152 punt returns for 1,761 yards (11.6 avg.) and eight scores... Received first-team All-Big 12 Conference accolades in three of his four seasons (2000, 2002-02) and left school as the NCAA career record-holder for punt return yards and punt return scores.

PERSONAL: Welker attended Heritage Hall High School in Oklahoma City, where he played running back and defensive back... Accumulated 3,235 rushing yards and 2,551 receiving yards during his prep career while totaling 90 total touchdowns... Named Oklahoma Player of the Year by several media outlets following his senior season... Established the "83 Foundation" to provide underprivileged children an opportunity to play football in his hometown of Oklahoma City... Named the winner of the Dolphins' Nat Moore Community Service Award in 2005... Graduated from Texas Tech with a degree in management... Wesley Welker was born on May 1, 1981, in Oklahoma City.

wel ker's 100-Yard Receiving Games (31; incl udes 3 postseason)

*denotes win (Welker's teams are 23-8, including postseason, when he records 100 or more yards receiving in a game.)

Date	Opponent	No.	Yds.	Avg.	LG	TD
10/14/07	at Dallas*	11	124	11.3	35t	2
10/21/07	at Miami*	9	138	15.3	36	2
11/25/07	vs. Philadelphia*	13	149	11.5	42	0
12/29/07	at N.Y. Giants*	11	122	11.1	28	0
2/3/08	vs. N.Y. Giants^	11	103	9.4	19	0
11/9/08	vs. Buffalo*	9	107	11.9	27	0
11/13/08	vs. N.Y. Jets	7	108	15.4	29	0
11/23/08	at Miami*	8	120	15.0	64	0
12/7/08	at Seattle*	12	134	11.2	25	0
10/18/09	vs. Tennessee*	10	150	15.0	48	2
10/25/09	at Tampa Bay*	10	107	10.7	16	1
11/22/09	vs. N.Y. Jets*	15	192	12.8	43	0
12/6/09	at Miami	10	167	16.7	58	0
12/13/09	vs. Carolina*	10	105	10.5	23	0
12/27/09	vs. Jacksonville*	13	138	10.6	29	0
12/12/10	at Chicago*	8	115	14.4	24	0
9/12/11	at Miami*	8	160	20.0	99t	2
9/25/11	at Buffalo	16	217	13.6	33	2
10/2/11	at Oakland*	9	158	17.6	32	1
10/9/11	vs. N.Y. Jets*	5	124	24.8	73	0
11/6/11	vs. N.Y. Giants	9	136	15.1	28	0
11/27/11	at Philadelphia*	8	115	14.4	41t	2
12/4/11	vs. Indianapolis*	11	110	10.0	18	0
12/24/11	vs. Miami*	12	138	11.5	42	0
9/23/12	at Baltimore	8	142	17.8	59	0
9/30/12	at Buffalo*	9	129	14.3	26	0
10/7/12	vs. Denver*	13	104	8.0	15	1
10/14/12	at Seattle	10	138	13.8	46t	1
12/2/12	at Miami*	12	103	8.6	14	1
1/13/2013	vs. Houston*^	8	131	16.4	47	0
1/20/2013	vs. Baltimore^	8	117	14.6	36	1
^Playoff Gan	ne					

wel ker's REGULAR SEASON RECORD

.....

					RE	CEIVI	NG		K	ICKOF	f Reti	JRNS	,		PUNT	RETU	JRNS		
Year	Club	G	S	No.	Yds.	Avg.	LG	TD	No.	Yds.	Avg.	LG	TD	No.	FC	Yds.	Avg.	LG	TD
2004	S.D./Mia.	15	0	0	0	0.0	_	0	61	1,415	23.2	95t	1	43	12	464	10.8	71	0
2005	Miami	16	1	29	434	15.0	47	0	61	1,379	22.6	46	0	43	23	390	9.1	47	0
2006	Miami	16	2	67	687	10.3	38	1	48	1,064	22.2	46	0	41	29	378	9.2	47	0
2007	New England	16	13	112	1,175	10.5	42	8	7	176	25.1	33	0	25	7	249	10.0	35	0
2008	New England	16	14	111	1,165	10.5	64	3	1	26	26.0	26	0	24	6	237	9.9	44	0
2009	New England	14	13	123	1,348	11.0	58	4	2	45	22.5	27	0	27	16	338	12.5	69	0
2010	New England	15	11	86	848	9.9	35	7	0	0	0.0	_	0	5	7	36	7.2	22	0
2011	New England	16	15	122	1,569	12.9	99t	9	0	0	0.0	_	0	8	6	82	10.3	25	0
2012	New England	16	12	118	1,354	11.5	59	6	3	33	11.0	17	0	25	7	243	9.7	31	0
2013	Denver	13	13	73	778	10.7	33	10	0	0	0.0	_	0	10	2	70	7.0	27	0
2014	Denver	14	7	49	464	9.5	39t	2	0	0.0	0	0	0	11	3	74	6.7	19	
CAREE	R TOTALS	167	101	890	9822	11.0	99t	50	183	4.138	22.6	95t	1	262	118	2561	9.8	71	0

ADDITIONAL STATISTICS: Rushing — 2005 (1 for 5 yds., 5.0 avg., 5 LG), 2007 (4 for 34 yds., 8.5 avg., 27 LG), 2008 (3 for 26 yds., 8.7 avg., 19 LG), 2009 (5 for 36 yds., 7.2 avg., 11 LG), 2011 (4 for 30 yds., 7.5 avg., 19 LG), 2012 (2 for 20 yds., 10.0 avg., 11 LG), TOTAL (19 for 151 yds., 7.9 avg., 27 LG). Special teams tackles — 2004 (7), 2012 (1), 2013 (1), TOTAL (9). Fumble recoveries — 2004 (2), 2006 (1), TOTALS (3). Field goals — 2004 (29-yd. FG, 10/10/04), TOTAL (1-1, 29 LG). PATS — 2004 (1-1, 10/10/04), 2010 (1-1, 11/7/10), TOTAL (2-2). Kickoffs — 2004 (3 for 158 yds., 52.7 avg.), 2010 (1 for 45 yds.), TOTAL (4 for 203 yds., 50.8 avg.).



wel ker's postSEASON RECORD

					RE	CEIVIN	IG		KI	CKOF	RETU	JRNS			PUNT	RETU	IRNS		
Year	Club	G	S	No.	Yds.	Avg.	LG	TD	No.	Yds.	Avg.	LG	TD	No.	FC	Yds.	Avg.	LG	TD
2007	New England	3	3	27	213	7.9	19	2	0	0	0.0	_	0	2	2	29	14.5	15	0
2009	New England						- 1	NJURI	ED RES	ERVE									
2010	New England	1	0	7	57	8.1	13	0	0	0	0.0	_	0	0	1	0	0.0	_	0
2011	New England	3	3	19	168	8.8	19	1	0	0	0.0	_	0	1	2	0	0.0	0	0
2012	New England	2	2	16	248	15.5	47	1	0	0	0.0	_	0	5	2	56	11.2	28	0
2013	Denver	3	3	18	160	8.9	22	1	0	0	0.0	_	0	0	0	0	0.0	_	0
2014	Denver	1	0	1	20	20.0	20	0	0	0	0.0	_	0	1	0	-1	-1.0	-1	0
CARE	R TOTALS	13	11	88	866	9.8	47	5	0	0	0.0	_	0	9	7	84	9.3	28	0

ADDITIONAL STATISTICS: Rushing — 2007 (1 for 13 yds., 13.0 avg., 13 LG), 2011 (2 for 21 yds., 10.5 avg., 11 LG), TOTAL (3 for 34 yds., 11.3 avg., 13 LG). Two-point conversions — 2013 (1), TOTAL (1).

wel ker's Singl e-Game Highs

(Postseason in parentheses)

wes wel ker's Game-by-Game

2014 D	enver (12-4)			R	ECE	IVII	NG	K	(ick	Re	tu	ns	5	Pu	nt I	Retu	ır r	15
Date	Opponent	P/S	No.	Yds.	Avg.	LG	TD	No.	Yds.	Avg.	LG	TD	No.	FC	Yds.	Avg.	LG	TD
Games 1					F	RESE	RVE/	SUSPE	ENDED)								
Sep 21	at Seattle	Р	6	60	10.0	15	0	0	0	0.0	_	0	0	0	0	0.0	_	0
Oct 5	vs. Arizona*	S	7	58	8.3	20	0	0	0	0.0	_	0	0	0	0	0.0	_	0
Oct 12	at N.Y. Jets*	S	1	8	8.0	8	0	0	0	0.0	_	0	0	0	0	0.0	_	0
Oct 19	vs. San Francisco		3	50	16.7	39t	1	0	0	0.0	_	0	0	0	0	0.0	_	0
Oct 23	vs. San Diego*	S	2	5	2.5	5	0	0	0	0.0	_	0	0	0	0	0.0	_	0
Nov 2	at New England	S	3	31	10.3	14	0	0	0	0.0	_	0	0	0	0	0.0	_	0
Nov 9	at Oakland*	S	4	24	6.0	13	0	0	0	0.0	_	0	0	0	0	0.0	_	0
Nov 16	at St. Louis	S	4	28	7.0	13	0	0	0	0.0	_	0	0	0	0	0.0	_	0
Nov 23	vs. Miami*	Р	4	18	4.5	6	1	0	0	0.0	_	0	0	0	0	0.0	_	0
Nov 30	at Kansas City*	Р	1	12	12.0	12	0	0	0	0.0	_	0	0	0	0	0.0	_	0
Dec 7	vs. Buffalo*	Р	6	82	13.7	38	0	0	0	0.0	_	0	1	0	/	7.0	7	0
Dec 14	at San Diego*	Р	2	16	8.0	11	0	0	0	0.0	_	0	2	0	16	8.0	11	0
Dec 22	at Cincinnati	Р	4	30	7.5	13	0	0	0	0.0	_	0	3	0	14	4.7	9	0
Dec 28	vs. Oakland*	P	2	42	21.0	35	0	0	0	0.0		0	5	3	37	7.4	19	0
Regular	Season Totals	14/7	49	464	9.5	39t	2	0	0	0.0	_	0	11	3	74	6.7	19	0
Jan 11	vs. Indianapolis+	Р	1	20	20.0	20	0	0	0	0.0	_	0	1	0	-1	-1.0	-1	0
	son Totals visional Playoff Gam	1/0 ie	1	20	20.0	20	0	0	0	0.0	_	0	1	0	-1	-1.0	-1	0



SYLVESTER WILLIAMS

Defensive Tackle

6-2 • 313 • 2ND YR. • NORTH CAROLINA BORN: Nov. 21, 1988, in Jefferson City, Mo.

HIGH SCHOOL: Jefferson City High School, Jefferson City, Mo.

Acquired: Draft #1 (28th overall), 2013

NFL Year: 2nd • Year with Broncos: 2nd

NFL GAMES PLAYED/STARTED: 29/17 • POSTSEASON GP/GS: 4/3

WILLIAMS AT A GLANCE:

- A second-year defensive tackle who appeared in 29 regular-season games (17 starts) and four postseason contests (3 starts) for the Broncos during his first two seasons.
- Played 13 regular-season games (4 starts) during his rookie campaign in 2013 and totaled 19 tackles (12 solo), two sacks (8 yds.) and one fumble recovery.
- Opened all 45 games played during his collegiate career at the University of North Carolina (2011-12) and Coffeyville Community College (2009-10).
- Recognized as a first-team All-America and All-Atlantic Coast Conference selection following his senior campaign for the Tar Heels in which his six sacks tied for the league lead among defensive tackles.
- Started all 20 contests at Coffeyville C.C., working his way up from a walk-on in 2009 to a first-team All-Kansas Jayhawk Community College Conference pick in 2010.
- Worked the night shift at Modine Manufacturing Company making radiator parts for large trucks before enrolling in college and pursuing a career in football.
- Selected by the Broncos in the first round (28th overall) of the 2013 NFL Draft.

CAREER TRANSACTIONS: Signed by Denver as a draft choice 7/25/13.



2014: Williams played in all 16 regular-season games (13 starts), totaling 21 tackles (17 solo) and one pass defensed... Contributed to a defensive line that allowed just 79.8 rushing yards per game in 2014—the lowest single-season figure in team history and second-best mark in the NFL that season... Notched three tackles (2 solo) in the season opener vs. Ind. (9/7)... Recorded his first pass defensed vs. S.F. (10/19).

2013: Selected by the Broncos in the first round (28th overall) of the 2013 NFL Draft, Williams played 13 games (4 starts) as a rookie, totaling 19 tackles (12 solo), two sacks (8 yds.), five tackles for a loss and one fumble recovery... Contributed two special teams tackles during the regular season... Started all three playoff games for Denver and recorded three tackles (2 solo)... Posted one solo tackle for a loss in his NFL debut vs. Bal. (9/5)... Made his first NFL start vs. Ten. (12/8)... Registered his first career sack and tallied a career-best five tackles vs. S.D. (12/12)... Led the Broncos with three tackles for a loss at Hou. (12/22)... Recovered his first career fumble at Oak. (12/29).

<u>COLLEGE:</u> Williams started all 45 games played during his collegiate career at the University of North Carolina (2011-12) and Coffeyville Community College (2009-10), totaling 184 tackles (84 solo), 15.5 sacks (89 yds.), one interception (0 yds.), five passes defensed, two forced fumbles and four blocked kicks... Named a first-team All-America and All-Atlantic Coast Conference selection following his senior campaign for the Tar Heels in which his six sacks tied for the league lead among defensive tackles... Started all 13 games in his first season at North Carolina in 2011 and was the recipient of the team's Jeffrey Cowell Memorial Award given to the outstanding first-year player for the defense... Opened all 20 contests at Coffeyville C.C., working his way up from a walk-on in 2009 to a first-team All-Kansas Jayhawk Community College Conference pick in 2010.

PERSONAL: Williams played just one season of prep football at Jefferson City (Mo.) High School, making the team as a 310-pound senior and helping the school to a final ranking of No. 12 in the state and a Freelance Football League title... Graduated from North Carolina with a degree in communications... Worked the night shift at Modine Manufacturing Company making radiator parts for large trucks before enrolling in college and pursuing a career in football... Sylvester Williams was born on Nov. 21, 1988, in Jefferson City, Mo.

	•	wil	l iar	ns'	Reg	gul ar	Sea	sor	n R	ec	ord			
Year Club	G	S	UT	Α	TT	S-Yds.	I-Yds.	PD	FF	FR	TD-Int.	TD-FR	S	Pts.
2013 Denver	13	4	12	7	19	2-8	0-0	0	0	1	0	0	0	0
2014 Denver	16	13	17	4	21	0-0	0-0	1	0	0	0	0	0	0
CAREER TOTALS	29	17	29	11	40	2-8	0-0	1	0	- 1	0	0	0	0
ADDITIONAL STA	TISTICS	S: Spec	ial-team	s tackl	es — 20	013 (2), TO	TAL (2).							

			W	'il l i	am	s' p	ostS	easc	n R	ec	or	d			
Year	Club	G	S	UT	Α	TT	S-Yds.	I-Yds.	PD	FF	FR	TD-Int.	TD-FR	S	Pts.
2013	Denver	3	3	2	1	3	0-0	0-0	0	0	0	0	0	0	0
2014	Denver	1	0	1	0	1	0-0	0-0	0	0	0	0	0	0	0
CARE	R TOTALS	4	3	3	1	4	0-0	0-0	0	0	0	0	0	0	0


Wil I iams' singl e-game highs

(Postseason in parentheses)

syl vester wil I iams' Game-by-Game

2014 D	enver (12-4)		TA	CKLE	ES						
Date	Opponent	P/S	UT	Α	TT	S-Yds.	I-Yds.	PD	FF	FR	
Sep 7	vs. Indianapolis*	S	2	1	3	0-0	0-0	0	0	0	
Sep 14	vs. Kansas City*	S	0	0	0	0-0	0-0	0	0	0	
Sep 21	at Seattle	S	2	2	4	0-0	0-0	0	0	0	
Oct 5	vs. Arizona*	S	1	0	1	0-0	0-0	0	0	0	
Oct 12	at N.Y. Jets*	S	1	0	1	0-0	0-0	0	0	0	
Oct 19	vs. San Francisco*	S	2	0	2	0-0	0-0	1	0	0	
Oct 23	vs. San Diego*	S	1	0	1	0-0	0-0	0	0	0	
Nov 2	at New England	S	0	0	0	0-0	0-0	0	0	0	
Nov 9	at Oakland*	S	0	1	1	0-0	0-0	0	0	0	
Nov 16	at St. Louis	S	3	0	3	0-0	0-0	0	0	0	
Nov 23	vs. Miami*	Р	1	0	1	0-0	0-0	0	0	0	
Nov 30	at Kansas City*	S	0	0	0	0-0	0-0	0	0	0	
Dec 7	vs. Buffalo*	S	2	0	2	0-0	0-0	0	0	0	
Dec 14	at San Diego*	S	1	0	1	0-0	0-0	0	0	0	
Dec 22	at Cincinnati	Р	1	0	1	0-0	0-0	0	0	0	
Dec 28	vs. Oakland*	Р	0	0	0	0-0	0-0	0	0	0	
Regular	Season Totals	16/13	17	4	21	0-0	0-0	1	0	0	
Jan 11	vs. Indianapolis+	P	1	0	1	0-0	0-0	0	0	0	
Postseas	son Totals	1/0	1	0	1	0-0	0-0	0	0	0	

⁺AFC Divisional Playoff Game



DEREK WOLFE

7

defensive end

6-5 • 285 • 3RD YR. • CINCINNATI **BORN:** Feb. 24, 1990, in Lisbon, Ohio

HIGH SCHOOL: Beaver Local High School, Lisbon, Ohio

Acquired: Draft #2a (36th overall), 2012

NFL Year: 3rd • Year with Broncos: 3rd

NFL GAMES PLAYED/STARTED: 43/43 • POSTSEASON GP/GS: 2/2

WOLFE AT A GLANCE:

- A third-year defensive lineman who started all 43 regular-season games played during his first three NFL seasons, totaling 91 tackles (61 solo), 11.5 sacks (76 yds.) three passes defensed and one fumble recovery.
- Opened all 16 contests in 2012 to join Barney Chavous (1973) as the only Broncos defensive linemen in team history to start every game as a rookie.
- Finished fourth on the team with six sacks (41 yds.) during his rookie campaign while participating in the seventh-most defensive snaps (903) on the club.
- Started his final 38 games at the University of Cincinnati, finishing fourth on the Bearcats' all-time list with 19.5 career sacks.
- Named Big East Conference co-Defensive Player of the Year and earned second-team All-America honors as a senior in 2011 after recording 9.5 sacks on the season and ranking first among Football Subdivision defensive tackles with 21.5 tackles for a loss.
- Recognized as the All-American Strength and Conditioning Athlete of the Year by the National Strength and Conditioning Association (NSCA) in April 2011.
- Selected by the Broncos in the second round (36th overall) of the 2012 NFL Draft.

CAREER TRANSACTIONS: Signed by Denver as a draft choice 5/21/12; Placed on injured reserve by Denver 1/14/14.



2014: Wolfe started all 16 regular-season games for the second time in his career, totaling 35 tackles (24 solo), 1.5 sacks (1 yd.), and one pass defensed... Contributed to a defensive line that allowed just 79.8 rushing yards per game in 2014—the lowest single-season figure in team history and second-best mark in the NFL for the season... Was part of a defense that forced an NFL-high 60 three-and-outs on 195 opponent possessions to rank first in the league with its 30.8 percentage... Started and recorded a season-high five tackles at NYJ (10/12)... Recorded his first sack of the season vs. S.D. (10/23) when he brought down QB Philip Rivers with DT Terrance Knighton for a loss of two yards... Tied his season-high mark of five tackles (4 solo) at N.E. (11/2)... Brought down QB Shaun Hill on third-and-4 in the fourth quarter at STL (11/16)... Blocked a field goal on the Chargers' first drive of the second quarter at S.D. (12/14).

2013: Wolfe started the first 11 games for Denver, registering 16 tackles (11 solo) and four sacks (34 yds.) before missing six games and eventually being placed on injured reserve due to an illness... Made a pair of tackles behind the line of scrimmage in Denver's Week 1 win vs. Bal. (9/5)... Recovered his first career fumble and sacked quarterback Robert Griffin III vs. Was. (10/27).

2012: Wolfe opened all 16 regular-season games as well as Denver's postseason contest to join Barney Chavous (1973) as the only defensive linemen in Broncos history to start every game as a rookie... Finished third on the team with six sacks (41 yds.) and added 40 tackles (26 solo) while playing 903 defensive snaps... Became just the sixth Broncos rookie to register a sack in the team's season opener as he dropped quarterback Ben Roethlisberger for a 9-yard loss vs. Pit. (9/9)... Sacked quarterback Brady Quinn for a 5-yard loss in the second quarter vs. K.C. (12/30) to mark his third consecutive game with a quarterback takedown... Made three tackles in Denver's AFC Divisional Playoff Game vs. Bal. (1/12).

COLLEGE: Wolfe played 45 career games at the University of Cincinnati, starting his final 38 games and totaling 161 tackles (89 solo), 19.5 sacks (126 yds.), two passes defensed, three forced fumbles and three fumble recoveries... Finished fourth on the school's all-time sack list... Named Big East Conference co-Defensive Player of the Year and a second-team All-America selection after totaling 70 tackles (37 solo), 9.5 sacks (66 yds.), two forced fumbles and one fumble recovery as a senior... Ranked fifth in the nation with 21.5 tackles for a loss—a total that represented the fourth-most in school history and the most by a Football Bowl Subdivision defensive tackle in 2011... Recorded 48 tackles (29 solo), four sacks (21 yds.) and one pass defensed as a junior to earn second-team all-conference honors from *The NFL Draft Report*... Contributed as a 13-game starter a as sophomore, totaling 41 tackles (21 solo), five sacks (32 yds.), one forced fumble and one fumble recovery... Played seven games at defensive tackle as a true freshman after being recruited to the Bearcats as an offensive tackle.

PERSONAL: Wolfe lettered three times as a defensive end, outside linebacker, tight end and offensive tackle



at Beaver Local High School in Lisbon, Ohio, where he finished his prep career with 205 tackles... Collected 78 tackles and seven sacks as a senior in 2007 to earn Division III All-Ohio, All-Ohio Valley Athletic Conference, All-Eastern District and All-Ohio Valley Class AAAA first-team honors... Competed on the school's powerlifting team and qualified for the state finals as a junior and senior... Majored in criminal justice at Cincinnati and was named to the Big East Academic Honor Roll as a senior... Derek J. Wolfe was born on Feb. 24, 1990, in Lisbon, Ohio.

		wo	lfe	's F	Reg	ul ar	Seas	son	Re	co	rd			
Year Club	G	S	UT	Α	TT	S-Yds.	I-Yds.	PD	FF	FR	TD-Int.	TD-FR	S	Pts.
2012 Denver	16	16	26	14	40	6-41	0-0	2	0	0	0	0	0	0
2013 Denver	11	11	11	5	16	4-34	0-0	0	0	1	0	0	0	0
2014 Denver	16	16	24	11	35	1.5-1	0-0	1	0	0	0	0	0	0
CAREER TOTALS	43	43	61	30	91	11.5-76	0-0	3	0	1	0	0	0	0

ADDITIONAL STATISTICS: Blocked a field goal at San Diego, 12/14/14.

		V	vol	fe'	s PO	DSTS	easo	n R	eco	ord	k			
Year Club	G	S	UT	Α	TT	S-Yds.	I-Yds.	PD	FF	FR	TD-Int.	TD-FR	S	Pts.
2012 Denver	1	1	2	1	3	0-0	0-0	0	0	0	0	0	0	0
2014 Denver	1	1	2	1	3	0-0	0-0	0	0	0	0	0	0	0
CAREER TOTALS	2	2	4	2	6	0-0	0-0	0	0	0	0	0	0	0
	Wolfe's single-game highs													

(Postseason in parentheses)

Tackles — 6 at Cincinnati, 11/4/12 (3, twice, last vs. Indianapolis, 1/11/15). Sacks — 1, 11 times, last at St. Louis, 11/16/14 (none). Sack yards — 14 vs. Kansas City, 11/17/13 (none). Pass breakups — 1, three times, last at N.Y. Jets, 10/12/14 (none). Fumble recoveries — 1, twice, last at Cincinnati, 11/4/12 (none). Fumble return yards — 1 vs. Washington, 10/27/13 (none).

Der ek Wol fe's career Game-by-Game

2014 D	enver (12-4)		T/	ACKLE	ES						
Date	Opponent	P/S	UT	Α	TT	S-Yds.	I-Yds.	PD	FF	FR	
Sep 7	vs. Indianapolis*	S	1	1	2	0-0	0-0	0	0	0	
Sep 14	vs. Kansas City*	S	1	0	1	0-0	0-0	0	0	0	
Sep 21	at Seattle	S	2	2	4	0-0	0-0	0	0	0	
Oct 5	vs. Arizona*	S	1	1	2	0-0	0-0	0	0	0	
Oct 12	at N.Y. Jets*	S	4	1	5	0-0	0-0	1	0	0	
Oct 19	vs. San Francisco*	S	2	1	3	0-0	0-0	0	0	0	
Oct 23	vs. San Diego*	S	1	1	2	0.5-1	0-0	0	0	0	
Nov 2	at New England	S	4	1	5	0-0	0-0	0	0	0	
Nov 9	at Oakland*	S	1	0	1	0-0	0-0	0	0	0	
Nov 16	at St. Louis	S	2	0	2	1-0	0-0	0	0	0	
Nov 23	vs. Miami*	S	1	1	2	0-0	0-0	0	0	0	
Nov 30	at Kansas City*	S	2	0	2	0-0	0-0	0	0	0	
Dec 7	vs. Buffalo*	S	0	1	1	0-0	0-0	0	0	0	
Dec 14	at San Diego*	S	0	0	0	0-0	0-0	0	0	0	
Dec 22	at Cincinnati	S	2	0	2	0-0	0-0	0	0	0	
Dec 28	vs. Oakland*	S	0	1	1	0-0	0-0	0	0	0	
Regular	Season Totals	16/16	24	11	35	1.5-1	0-0	1	0	0	
Jan 11	vs. Indianapolis+	S	2	1	3	0-0	0-0	0	0	0	
	son Totals	1/1	2	1	3	0-0	0-0	0	0	0	

⁺AFC Divisional Playoff Game

Denver 31, Indianapolis 24

Sunday, Sept. 7, 2014 • 6:30 p.m. MDT • Sports Authority Field at Mile High • Denver

WEATHER: Mostly Cloudy, 75°, Wind NW 6 mph • TIME: 3:13 • ATTENDANCE: 76,939

The defending AFC Champion Denver Broncos held off a late charge by quarterback Andrew Luck and the Indianapolis Colts to preserve a 31-24 victory at Sports Authority Field at Mile High on opening weekend.

Quarterback Peyton Manning connected with tight end Julius Thomas for a touchdown on three occasions in the second quarter, and safety Rahim Moore netted the first two-interception game of his career to lead the Broncos to their first win over the Colts since 2004

The Broncos notched the first score of the game midway through the first quarter with a 21-yard field goal by Brandon McManus, capping a 16-play, 77-yard drive.

On the ensuing possession, with the Colts driving, newly acquired cornerback Aqib Talib tipped a pass from Luck and Moore hauled in the deflected ball for his first interception of the game.

The turnover prompted a scoring flurry by the Broncos, as Denver's next three possessions ended with Manning-to-Thomas touchdowns passes of 3, 35 and 5 yards, respectively.

Luck put the Colts on the board on their final drive of the first half. The third-year quarterback went 6-for-6 passing for 62 yards and capped the drive with a 9-yard touchdown run to pull within 24-7 at the half

While the first half showcased the Broncos' high-octane offense, Denver's revamped defense was on display throughout the night, creating timely turnovers and earning critical stops.

After the Colts forced a quick Denver three-and-out to start the second half, Luck moved the Colts deep into Broncos territory, but on fourth-and-goal from the 1-yard line, the Denver defense, led by linebacker Brandon Marshall, stopped Luck's quarterback sneak short of the goal line to force a turnover on downs.

Indianapolis marched down the field on its next possession and moved into a first-and-goal situation at the Denver 4-yard line. After stops on back-to-back plays, Denver defensive end DeMarcus Ware sacked Luck on third down to force a field goal by kicker Adam Vinatieri that cut the Broncos' lead to 24-10.

Early in the fourth quarter, Denver running back Montee Ball scored on a 3-yard touchdown run.

Moore's second interception was sandwiched between fourth quarter touchdowns by the Colts. Rookie cornerback and first-round draft pick Bradley Roby deflected a fourth-down pass from Luck to wide receiver Reggie Wayne to thwart the Colts' final drive of the game.

The victory gave Manning (22-of-36 for 269 yards, 3 TDs, 0 INT, 111.9 rtg.) his first victory against the club he spent 14 seasons with from 1997-2011 and made him just the second quarterback to earn a victory against every NFL franchise.

OFFICIALS:

Referee — Tony Corrente (99); Umpire — Dan Ferrell (64); Head Linesman — George Hayward (54); Line Judge — Darryll Lewis (130); Side Judge — Shawn Hochuli (83); Field Judge — Gary Cavaletto (60); Back Judge — Gregory Wilson (119); Replay — Howard Slavin.

DENVER BRONCOS

OFFE	NSF		DEFEN	ISF-	
WR	88	D. Thomas	LDE	95	D. Wolfe
TE	80	J. Thomas	DT	92	S. Williams
LT	78	R. Clady	NT	98	T. Knighton
LG	74	O. Franklin	RDE	94	D. Ware
C	66	M. Ramirez	SLB	58	V. Miller
RG	65	L. Vasquez	MLB	56	N. Irving
RT	75	C. Clark	WLB	54	B. Marshall
TE	85	V. Green	LCB	21	A. Talib
WR	10	E. Sanders	RCB	25	C. Harris Jr.
QB	18	P. Manning	SS	43	T. Ward
RB	28	M. Ball	FS	26	R. Moore

BRONCOS SUBSTITUTIONS: P 4 B.Colquitt, K 8 B.McManus, WR 12 A.Caldwell, WR 14 C.Latimer, WR 19 I.Burse, RB 22 C.Anderson, CB 29 B.Roby, S 30 D.Bruton, CB 31 O.Bolden, CB 32 T.Carter, S 38 C.Carter, RB 40 J.Thompson, LS 46 A.Brewer, LB 52 C.Nelson, LB 53 S.Johnson, LB 55 L.McCray, LB 57 L.Barrow, C 64 W.Montgomery, T 71 P.Cornick, DT 76 M.Austin, TE 84 J.Tamme, DE 93 Q. Smith, DE 97 M.Jackson. DID NOT PLAY: QB 17 B.Osweiler. INACTIVE: RB 21 R.Hillman, CB 36 K.Webster, LB 59 D. Trevathan, G 63 B. Garland, OL 79 M. Schofield, DT 96 M. Unrein.

INDIANAPOLIS COLTS

OFFE	NSE		DEFEN	ISF -	
OIIL	NOL		DELLE	IOL	
WR	87	R. Wayne	DE	90	C. Redding
LT	74	A. Castonzo	NT	96	J. Chapman
LG	75	J. Mewhort	DT	97	A. Jones
C	53	A. Shipley	SLB	93	E. Walden
RG	69	H. Thornton	MLB	52	D. Jackson
RT	78	G. Cherilus	WLB	50	J. Freeman
TE	80	C. Fleener	RUSH	92	B. Werner
WR	13	T. Hilton	LCB	28	G. Toler
QB	12	A. Luck	SS	29	M. Adams
FB	83	D. Allen	FS	30	L. Landry
RB	34	T. Richardson	RCB	21	V. Davis

COLTS SUBSTITUTIONS: P 1 P.McAfee, K 4 A.Vinatieri, WR 10 D.Moncrief, WR 14 H.Nicks, WR 17 G.Whalen, CB 20 D.Butler, CB 23 L.Purifoy, CB 27 J.Gordy, S 32 C.Anderson, RB 36 D.Herron, RB 44 A.Bradshaw, LS 45 M.Overton, FB 48 M.Harvey, ILB 57 J.McNary, OLB 58 A.Studebaker, OLB 59 C.Johnson, G 60 L.Louis, C 72 J.Harrison, TE 84 J.Doyle, DE 91 J.Newsome, NT 94 Z.Kerr, DT 99 R.Jean Francois. DID NOT PLAY: QB 8 M.Hasselbeck, T 64 J.Meredith. INACTIVE: WR 16 D.Rogers, RB 37 Z.Tipton, S 38 S.Brown, ILB 51 H.Muamba, C/G 62 K.Holmes, G 76 J.Reitz, DT 95 M.Hughes.

		1	2	3	4	OT	TOTAL	FIELD GOALS (made () missed)
VISITOR	Indianapolis Colts	0	7	3	14	_	24	A. Vinatieri (25)
HOME	Denver Broncos	3	21	0	7	_	31	B. McManus (21)

Toom	Qtr	Clock Time	PLAY DESCRIPTION (Extra Point) (Drive Info)	sco	SCORE	
Team				Visitor	Home	
BRONCOS	1	5:14	B. McManus 21 yd. Field Goal (16-77, 6:35)	0	3	
BRONCOS	2	14:14	J. Thomas 3 yd. pass from P. Manning (B. McManus kick) (8-54, 4:00)	0	10	
BRONCOS	2	6:41	J.Thomas 35 yd. pass from P.Manning (B.McManus kick) (9-83, 5:24)	0	17	
BRONCOS	2	1:57	J.Thomas 5 yd. pass from P.Manning (B.McManus kick) (7-71, 3:13)	0	24	
COLTS	2	0:19	A.Luck 9 yd. run (A.Vinatieri kick) (8-80, 1:38)	7	24	
COLTS	3	1:31	A.Vinatieri 25 yd. Field Goal (11-60, 5:58)	10	24	
BRONCOS	4	9:54	M.Ball 3 yd. run (B.McManus kick) (6-48, 3:31)	10	31	
COLTS	4	7:46	D.Allen 41 yd. pass from A.Luck (A.Vinatieri kick) (7-80, 2:08)	17	31	
COLTS	4	3:26	H.Nicks 9 yd. pass from A.Luck (A.Vinatieri kick) (5-45, 0:49)	24	31	

						FIN	AL IN	DIVID	JAL STATISTI	CS									
		Inc	lianap	oolis C	olts								Denve	er Broi	ıcos				
RUSHING		ATT		YDS	AVG		LG	TD	RUSHING			ATT	١	/DS	AVG		LG		Т
T. Richardson		6		20	3.3		7	0	M. Ball			23		67	2.9		15		
B. Pierce		5		19	3.8		9	1	C. Anderson			4		27	6.8		13		
A. Bradshaw		3		15	5.0		9	0	R. Hillman			1		11	11.0		11		
									P. Manning			4		-3	-0.8		0		
TOTAL		14		54	3.9	1	9	1	TOTAL			32		102	3.2		15		
				Т	KD/									Т	KD/				
PASSING	ATT	CMP	YDS		D TD	LG	IN	Rta.	PASSING	-	ATT	CMP	YD		YD T	D I	LG	IN	Rte
A. Luck	53	35	370	3/	16 2	41	2	83.1	P. Manning		36	22	26	9 1/	10	3 4	40	0	111
TOTAL	53	35	370	3/	16 2	41	2	83.1	TOTAL		36	22	26	9 1/	10	3	40	0	111.
PASS RECEIVING			NO) YI)S	AVG	LG	TD	PASS RECEIVING				N	10	YDS	A۱	/G	LG	т
R. Wayne			9		98	10.9	22	0	J. Thomas				-	7	104	14		35	
A. Bradshaw			5		70	14.0	22	0	E. Sanders					6	77	12		40	
T. Hilton			5		11	8.2	9	0	D. Thomas					4	48	12		26	
H. Nicks			5		36	7.2	13	1	A. Caldwell					2	16		3.0	8	
D. Allen			4		64	16.0	41	1	M. Ball					2	16		3.0	13	
T. Richardson			3	3	31	10.3	16	0	V. Green					1	8	8	3.0	8	
C. Fleener			3	3	21	7.0	12	0											
D. Moncrief			1		9	9.0	9	0											
TOTAL			35	3	70	10.6	41	2	TOTAL				2	27	462	17	.1	78	
INTERCEPTIONS			NO	YDS	A	VG	LG	TD	INTERCEPTIONS				NO	YDS	ı	WG		LG	Т
									C. Harris Jr.				2	17		8.5		15	
TOTAL			0	0	(0.0	_	0	TOTAL				2	17		8.5		15	
PUNTING	NO	YD	S	AVG	NET	ТВ	IN20	LG	PUNTING		NO		YDS	AVG	NI	T	ТВ	IN20	L
P. McAfee	4	19	99	49.8	43.8	1	0	59	B. Colquitt		5		234	46.8	42	.0	0	1	5
TOTAL	4	19	99	49.8	43.8	1	0	59	TOTAL		5		234	46.8	42	.0	0	1	5
PUNT RETURNS		N	10	YDS	AVG	FC	LG	TD	PUNT RETURNS				NO	YDS	AVO	à I	FC	LG	Т
G. Whalen			5	24	4.8	0	10	0	I. Burse				3	4	1.3	3	0	4	
									[TOUCHBACK]				1	0	0.0)	0	0)
RETURNS			5	24	4.8	0	10	0	RETURNS				3	4	1.3	3	0	4	ļ
KICKOFF RETURNS		N	10	YDS	AVG	FC	LG	TD	KICKOFF RETURI	NS			NO	YDS	AVO	à I	FC	LG	i T
[TOUCHBACK]			6	0	0.0	0	0	0	[TOUCHBACK]				4	0	0.0)	0	0)
RETURNS			0	0	0.0	0	0	0	RETURNS				0	0	0.0)	0	0)
Indianapolis Colts		Own			01	nn.		Out	Denver Broncos			Own			0	pp.			0
	n Lost	Rec.	Yds	TD	FF Re		s TD	Bnds	FUMBLES	Fum	Lost	Rec.	Yds	TD		lec.	Yds	TD	Bno
D. Allen	1 0	1	0	0	0	0 (0 0	0	I. Burse	1	0	0	0	0	0	0	0	0)
J. Freeman	0 0	0	0	0	1	0	0 0	0	J. Thomas	1	0	0	0	0	0	0	0	0)
L. Purifoy	0 0	0	0	0	1	0	0 0	0	B. Roby	0	0	1	3	0	0	0	0	0	J
-									A. Caldwell	0	0	1	0	0	0	0	0	0	J
									Q. Carter	0	0	0	0	0	1	0	0	0)
					2	0	0 0	0	TOTAL				3		1				1

	F	INAL TEAN	I STATISTICS		
	COLTS	BRONCOS		COLTS	BRONCOS
TOTAL FIRST DOWNS	24	24	FGs - PATs Had Blocked	0-0	0-0
By Rushing	2	8	Net Punting Average	43.8	42.0
By Passing	20	13	TOTAL RETURN YARDAGE (Not Including Kickoffs)	24	21
By Penalty	2	3	No. and Yards Punt Returns	5-24	3-4
	4-13-31%	7-14-50%	No. and Yards Kickoff Returns	0-0	0-0
FOURTH DOWN EFFICIENCY	2-4-0%	0-0-0%	No. and Yards Interception Returns	0-0	2-17
TOTAL NET YARDS	408	361	PENALTIES Number and Yards	9-45	7-70
Total Offensive Plays (inc. times thrown passing)	70	69	FUMBLES Number and Lost	1-0	2-0
Average gain per offensive play	5.8	5.2	TOUCHDOWNS	3	4
NET YARDS RUSHING	54	102	Rushing	1	1
Total Rushing Plays	14	32	Passing	2	3
Average gain per rushing play	3.9	3.2	EXTRA POINTS Made-Attempts	3-3	4-4
Tackles for a loss-number and yards	2-2	1-1	Kicking Made-Attempts	3-3	4-4
NET YARDS PASSING	354	259	FIELD GOALS Made-Attempts	1-1	1-1
Times thrown - yards lost attempting to pass	3-16	1-10	RED ZONE EFFICIENCY	2-4-50% 2-4-50%	3-4-75%
Gross yards passing PASS ATTEMPTS-COMPLETIONS-HAD INTERCEPTED	370 53-35-2	269 36-22-0	GOAL TO GO EFFICIENCY SAFETIES	2-4-30%	3-4-75%
Avg gain per pass play (inc.# thrown passing)	6.3	7.0	FINAL SCORE	24	31
KICKOFFS Number-In End Zone-Touchbacks	5-4-4	6-6-6	TIME OF POSSESSION	27:36	32:24
PUNTS Number and Average	4-49.8	5-46.8	THINE OF TOOOLOGION	27.30	32.24
Had Blocked	0	0			

	BRONCOS DEFENSIVE STATISTICS																
	(Press Box Totals)																
PLAYER	UT	Α	TT	S-YDS	I-YDS	PD	FF	FR	PLAYER	UT	Α	TT	S-YDS	I-YDS	PD	FF	FR
B. Marshall	7	2	9	0-0	0-0	1	0	0	D. Ware	1	1	2	1.5-4.5	0-0	0	1	0
B. Roby	7	0	7	0-0	0-0	3	0	0	M. Jackson	1	1	2	0.5-3.5	0-0	0	0	0
N. Irving	4	1	5	1-8	0-0	0	0	0	D. Wolfe	1	1	2	0-0	0-0	0	0	0
Q. Carter	4	1	5	0-0	0-0	0	1	0	T. Knighton	0	2	2	0-0	0-0	0	0	0
A. Talib	4	0	4	0-0	0-0	3	0	0	V. Miller	1	0	1	0-0	0-0	0	0	0
C. Harris	3	0	3	0-0	0-0	2	0	0	L. McCray	1	0	1	0-0	0-0	0	0	0
R. Moore	3	0	3	0-0	2-17	2	0	0	S. Johnson	0	1	1	0-0	0-0	0	0	0
T. Ward	2	1	3	0-0	0-0	1	0	0	TEAM TOTALS	43	12	55	3-16	2	13	1	0
S. Williams	2	1	3	0-0	0-0	0	0	0									
T. Carter	2	0	2	0-0	0-0	1	0	0									





Denver 24, Kansas City 17

Sunday, Sept. 14, 2014 • 2:25 p.m. MDT • Sports Authority Field at Mile High • Denver

WEATHER: Partly Cloudy, 85°, Wind SE 7 mph • **TIME:** 3:08 • **ATTENDANCE:** 76,900

For the second week in a row, the Denver Broncos defense rose to the challenge in the waning moments to fend off a comeback, as Denver defeated Kansas City 24-17 at Sports Authority Field at Mile High Stadium, improving to 2-0 on the season.

A week after rookie cornerback Bradley Roby batted down a fourth-down pass from Andrew Luck to help the Broncos hold off the Colts, Denver defensive tackle Terrance Knighton deflected a pass from Chiefs quarterback Alex Smith on fourth-and-goal with 18 seconds left to nix Kansas City's comeback attempt.

Broncos quarterback Peyton Manning and the Broncos were in control through the first half, but the Chiefs played keep-away from the five-time MVP in the second half, possessing the ball for nearly 21 minutes through the final two quarters.

On the game's opening drive, the Broncos' offense marched 80 yards on seven plays, highlighted by a 48-yard pass from Manning to wide receiver Emmanuel Sanders on the first play from scrimmage. The drive continued with a pass-run-pass mix and ended with a 4-yard touchdown pass from Manning to tight end Julius Thomas. The touchdown catch was Thomas' fourth of the year, the most by a Bronco in team history through two games.

After a Chiefs field goal and a 2-yard touchdown run by running back Knile Davis put Kansas City up 10-7, Manning again took charge and drove Denver down the field. A 7-play, 75-yard drive culminated with a touchdown pass from Manning to tight end Jacob Tamme to put the Broncos back in the lead, 14-10.

The Broncos scored on their final drive of the half, as Manning connected on two critical passes to wide receiver Demaryius Thomas. The first of Manning's passes to Thomas was a 21-yard gain on third-and-6. The second connection between the two was a 12-yard touchdown pass, giving the Broncos a 21-10 halftime lead.

The Chiefs started the second half with a 19-play, 10-minute drive that ended with a missed field goal by kicker Cairo Santos, as the third quarter featured only one possession for each team and zero points.

Davis added a 4-yard touchdown run to cut Denver's lead to 21-17 midway through the fourth quarter.

Manning and Co. answered with a 7-play, 44-yard drive that ended with a 20-yard field goal by kicker Brandon McManus and put the Broncos up by a touchdown, 24-17.

Manning completed 21-of-26 passes (80.8%) for 242 yards with three touchdowns (143.9 rtg.) in Denver's win to mark the second consecutive week he posted three touchdowns and zero interceptions.

Sanders posted the first 100-yard receiving game of his career, totaling eight catches for 108 yards (13.5 avg.).

OFFICIALS:

Referee — Gene Steratore (114); Umpire — Bruce Stritesky (102); Head Linesman — Wayne Mackie (106); Line Judge — Gary Arthur (108); Side Judge — Mike Weatherford (116); Field Judge — Bob Waggoner (25); Back Judge — Dino Paganelli (105); Replay — Paul Weidner.

DENVER BRONCOS

OFFE	NSE		DEFEN	ISE-	
WR	88	D. Thomas	LDE	95	D. Wolfe
TE	80	J. Thomas	DT	92	S. Williams
LT	78	R. Clady	NT	98	T. Knighton
LG	74	O. Franklin	RDE	94	D. Ware
C	66	M. Ramirez	SLB	58	V. Miller
RG	65	L. Vasquez	MLB	56	N. Irving
RT	75	C. Clark	WLB	54	B. Marshall
TE	85	V. Green	LCB	21	A. Talib
WR	10	E. Sanders	RCB	25	C. Harris Jr.
QB	18	P. Manning	SS	43	T. Ward
RB	28	M. Ball	FS	26	R. Moore

BRONCOS SUBSTITUTIONS: P 4 B.Colquitt, K 8 B.McManus, WR 12 A.Caldwell, WR 19 I.Burse, RB 22 C.Anderson, CB 29 B.Roby, S 31 O.Bolden, CB 36 K.Webster, S 38 Q.Carter, RB 40 J.Thompson, LS 46 A.Brewer, LB 52 C.Nelson, MLB 53 S.Johnson, LB 55 L.McCray, LB 57 L.Barrow, C 64 W.Montgomery, T 71 P.Cornick, DT 76 M.Austin, TE 84 J.Tamme, DE 93 Q.Smith, DT 96 M.Unrein, DE 97 M.Jackson. DID NOT PLAY: QB 17 B.Osweiler, RB 23 R.Hillman. INACTIVE: WR 14 C.Latimer, S 30 D.Bruton, CB 32 T.Carter, LB 59 D.Trevathan, G 63 B.Garland, OL 79 M. Schofield.

KANSAS CITY CHIEFS

OFFE	NSF		DEFEN	ISF-	
WK	1/	D. Avery	LDE	96	J. Howard
LT	72	E. Fisher	NT	92	D. Poe
LG	75	M. McGlynn	RDE	97	A. Bailey
C	61	R. Hudson	LOLB	50	J. Houston
RG	73	Z. Fulton	LILB	90	J. Mauga
RT	68	R. Harris	RILB	52	J. Johnson
TE	80	A. Fasano	ROLB	91	T. Hall
WR	82	D. Bowe	LCB	31	M. Cooper
QB	11	A. Smith	RCB	21	S. Smith
FB	25	J. Charles	SS	29	E. Berry
RB	42	A. Sherman	FS	39	H. Abdullah

CHIEFS SUBSTITUTIONS: P 2 D.Colquitt, K 5 C.Santos, WR 15 A.Jenkins, CB 20 C.Owens, CB 23 P.Gaines, S 24 K.McCray, S 27 K.Coleman, RB 32 C.Gray, RB 34 K.Davis, CB 38 R.Parker, LS 43 T.Gafford, LB 51 F.Zombo, LB 55 D.Ford, LB 59 J.Franklin, T 74 J.Linkenbach, TE 84 D.Harris, WR 85 F.Hammond, TE 87 T.Kelce, WR 88 J.Hemingway, DT 94 K. Vickerson, LB/DE 95 J.Martin, DE 99 V.Walker. DID NOT PLAY: QB 10 C.Daniel, C 64 E.Kush. INACTIVE: QB 7 A.Murray, WR 12 A.Wilson, RB/ST 13 D.Thomas, RB 22 J.McKnight, S 30 J.Fleming, OL 76 L.Duvernay-Tardif, DE 98 D.Square.

		1	2	3	4	OT.	TOTAL	FIELD GOALS (made () missed)
VISITOR	Kansas City Chiefs	3	7	0	7	_	17	C.Santos (45) 37
HOME	Denver Broncos	7	14	0	3	_	24	B. McManus (20)

Team	Qtr	Clock Time	PLAY DESCRIPTION (Extra Point) (Drive Info)	SCO Visitor	ORE Home
BRONCOS	1	11:19	J. Thomas 4 yd. pass from P. Manning (B.McManus kick) (7-80, 3:41)	0	7
CHIEFS	1	2:02	C. Santos 45 yd. Field Goal (6-33, 2:21)	3	7
CHIEFS	2	10:32	K. Davis 2 yd. run (C. Santos kick) (10-66, 4:32)	10	7
BRONCOS	2	7:19	J. Tamme 4 yd. pass from P. Manning (B. McManus kick) (7-75, 3:13)	10	14
BRONCOS	2	1:09	D. Thomas 12 yd. pass from P. Manning (B. McManus kick) (11-88, 4:26)	10	21
CHIEFS	4	7:11	K. Davis 4 yd. run (C. Santos kick) (14-90, 7:42)	17	21
BRONCOS	4	3:27	B. McManus 20 yd. Field Goal (7-44, 3:44)	17	24

							FIN/	AL IN	DIVIDU	IAL STATISTICS	S									
		Kar	ısas	City C	hief	S								Denve	r Bron	cos				
RUSHING		ATT		YDS		AVG		LG	TD	RUSHING			ATT	YI	os	AV	G	LO	ì	TD
K. Davis		22		79		3.6		25	2	M. Ball			12	1	60	5.	.0	23	3	0
A. Smith		5		42		8.4		25	0	C. Anderson			5	;	31	6.	.2	13	3	0
C. Gray		2		8		4.0		6	0	P. Manning			1		-1	-1.	.0	-1	I	0
J. Charles		2		4		2.0		2	0	E. Sanders			1		-2	-2.	.0	-1	I	0
TOTAL		31		133		4.3		25	2	TOTAL			19		88	4.	.6	23	3	0
					TKD/										TK	D/				
PASSING	ATT	CMP	YD	S	YD	TD	LG	IN	Rtg.	PASSING	ATT	(MP	YDS	Υ	D	TD	LG	IN	Rtg.
A. Smith	42	26	25	5	2/8	0	24	0	79.0	P. Manning	26		21	242	1/	/5	3	48	0	143.9
TOTAL	42	26	25	5	2/8	0	24	0	79.0	TOTAL	26		21	242	1/	/5	3	48	0	143.9
PASS RECEIVING			N	0 Y	'DS	-	AVG	LG	TD	PASS RECEIVING				NC) '	YDS		AVG	LG	TD
K. Davis				6	26		4.3	11	0	E. Sanders				8	3	108		13.5	48	0
T. Kelce				4	81	2	0.3	24	0	D. Thomas				5	5	62		12.4	21	1
D. Bowe				3	40	1	3.3	21	0	J. Thomas				4	1	39		9.8	16	1
A. Fasano				3	39	1	3.0	22	0	M. Ball				3	}	29		9.7	16	0
A. Jenkins				3	16		5.3	11	0	J. Tamme				1		4		4.0	4	1
D. Avery				3	14		4.7	6	0	0. 14.11110									·	
J. Hemingway				2	21	4	0.5	13	0											
D. Harris				1	10		0.0	10	0											
J. Charles				1	8		8.0	8	0											
TOTAL					o 255		9.8	24	0	TOTAL				21		242		11.5	48	3
INTERCEPTIONS			NO -	YD		AVI		LG	TD	INTERCEPTIONS				NO Z	YDS	L-1L	AVG	11.0	LG	TD
TOTAL			0		5 0	0.		LG O	U 0	TOTAL				0	0 8ur		0.0			0
TUTAL			U	'	U	U.	J	U	U	TUTAL				U	U		0.0		_	
PUNTING	NO	YD		AVG		NET	TB	IN20	LG	PUNTING		NO		YDS	AVG		NET	TB	IN20	
D. Colquitt	2	8		40.0		10.0	0	2	40	B. Colquitt		3		132	44.0		43.3	0	1	53
TOTAL	2	8	0	40.0	4	0.0	0	2	40	TOTAL		3		132	44.0	4	13.3	0	1	53
PUNT RETURNS		N	0	YDS	A۱	/G	FC	LG	TD	PUNT RETURNS				NO	YDS	A	VG	FC	LG	TD
F. Hammond			2	2	1	.0	1	3	0	I. Burse				0	0	(0.0	1	0	0
										[DOWNED]				1	0		0	0	0	0
RETURNS			2	2	1	.0	1	3	0	RETURNS				0	0	(0.0	1	0	0
KICKOFF RETURNS		N	0	YDS	A۱	/G	FC	LG	TD	KICKOFF RETURNS				NO	YDS	A	VG	FC	LG	TD
F. Hammond			1	37	37	.0	0	37	0	A. Caldwell				1	54	54	4.0	0	54	0
[TOUCHBACK]			4	0	0	.0	0	0	0	[TOUCHBACK]				3	0	(0.0	0	0	0
RETURNS			1	37	37	.0	0	37	0	RETURNS				1	54	54	4.0	0	54	0
Kansas City Chiefs		Own				Орр			Out	Denver Broncos		0	wn				Opp.			Out
FUMBLES Fum	Lost		Yds	TD	FF	Rec		TD	Bnds		ım L	ost P		Yds	TD	FF	Rec.	Yds	TD	Bnds
K. Davis 1		0	0	0	0	(1	B. Marshall	0	0	0	0	0	1	0	0		
TOTAL 1	0	0	0	0	0	(0	0	1	TOTAL	0	0	0	0	0	1	0	0	0	0

	F	INAL TEAN	1 STATISTICS		
	CHIEFS	BRONCOS		CHIEFS	BRONCOS
TOTAL FIRST DOWNS	28	19	FGs - PATs Had Blocked	0-0	0-0
By Rushing	6	4	Net Punting Average	40.0	43.3
By Passing	18	14	TOTAL RETURN YARDAGE (Not Including Kickoffs)	2	0
By Penalty	4	1	No. and Yards Punt Returns	2-2	0-0
THIRD DOWN EFFICIENCY	11-16-69%	3-8-38%	No. and Yards Kickoff Returns	1-37	1-54
FOURTH DOWN EFFICIENCY	0-1-0%	1-1-100%	No. and Yards Interception Returns	0-0	0-0
TOTAL NET YARDS	380	325	PENALTIES Number and Yards	7-62	11-71
Total Offensive Plays (inc. times thrown passing)	75	46	FUMBLES Number and Lost	1-0	0-0
Average gain per offensive play	5.1	7.1	TOUCHDOWNS	2	3
NET YARDS RUSHING	133	88	Rushing	2	0
Total Rushing Plays	31	19	Passing	0	3
Average gain per rushing play	4.3	4.6	Punt Returns	0	0
Tackles for a loss-number and yards	2-6	3-7	EXTRA POINTS Made-Attempts	2-2	3-3
NET YARDS PASSING	247	237	Kicking Made-Attempts	2-2	3-3
Times thrown - yards lost attempting to pass	2-8	1-5	FIELD GOALS Made-Attempts	2-2	3-3
Gross yards passing	255	242	RED ZONE EFFICIENCY	2-4-50%	3-4-75%
PASS ATTEMPTS-COMPLETIONS-HAD INTERCEPTE		26-21-0	GOAL TO GO EFFICIENCY	2-4-50%	2-3-67%
Avg gain per pass play (inc.# thrown passing)	5.6	8.8	SAFETIES	.0	0
KICKOFFS Number-In End Zone-Touchbacks	4-4-3	5-5-4	FINAL SCORE	17	24
PUNTS Number and Average	2-40.0	3-44.0	TIME OF POSSESSION	36:14	23:46
Had Blocked	0	0	T. Control of the Con		

							(Press B	ox Totals)								
PLAYER	UT	Α	TT	S-YDS	I-YDS	PD	FF	FR	PLAYER	UT	Α	TT	S-YDS	I-YDS	PD	FF	FF
N. Irving	7	4	11	0-0	0-0	0	0	0	A. Talib	2	0	2	0-0	0-0	1	0	(
B. Marshall	6	2	8	1-5	0-0	1	1	0	K. Webster	2	0	2	0-0	0-0	0	0	(
V. Miller	5	2	7	1-3	0-0	0	0	0	D. Ware	1	1	2	0-0	0-0	0	0	(
C. Harris	6	0	6	0-0	0-0	1	0	0	Q. Smith	1	0	1	0-0	0-0	0	0	(
B. Roby	6	0	6	0-0	0-0	0	0	0	S. Johnson	1	0	1	0-0	0-0	0	0	(
T. Ward	5	0	5	0-0	0-0	0	0	0	M. Jackson	1	0	1	0-0	0-0	0	0	(
R. Moore	4	0	4	0-0	0-0	0	0	0	D. Wolfe	1	0	1	0-0	0-0	0	0	(
T. Knighton	2	0	2	0-0	0-0	2	0	0	TEAM TOTALS	50	9	59	2-8	0-0	5	1	(





Seattle 26, Denver 20 (OT)

Sunday, Sept. 21, 2014 • 1:25 p.m. PDT • CenturyLink Fleld • Seattle

WEATHER: Sunny, 70°, Wind SSE 7 mph • TIME: 3:33 • ATTENDANCE: 68,447

Despite a 14-point fourth-quarter comeback by Denver, the Seattle Seahawks toppled the Broncos 26-20 in overtime in a rematch of Super Bowl XLVIII at CenturyLink Field in Seattle.

The first half was largely controlled by each team's defense. After the clubs traded field goals in the first quarter, Seahawks quarterback Russell Wilson threw touchdown passes to wide receiver Ricardo Lockette and running back Marshawn Lynch, giving the Seahawks a 17-3 halftime lead.

The third quarter featured three possessions for each team, but neither squad found the end zone.

The Seahawks began their first possession of the fourth quarter on their own 8-yard line, but a sack by Denver defensive end DeMarcus Ware backed Seattle up to the 1-yard line. On third down, Denver's Nate Irving and T.J. Ward combined to tackle Lynch in the end zone, resulting in a safety to cut the Seahawks lead to 17-5.

On the Broncos' following drive, quarterback Peyton Manning (31-for-49 passing, 303 yards, 2 TDs, 1 INT, 85.7 rtg) connected with tight end Julius Thomas on a shovel pass for a three-yard touchdown to make the score 17-12. The touchdown catch was Thomas' fifth of the season, the most in Broncos history through three games.

The Broncos marched into Seattle territory on their next possession, but Seahawks safety Kam Chancellor intercepted a pass from Manning and returned it 52 yards, setting up a 28-yard field goal from Hauschka with 59 seconds remaining to make the score 20-12.

Manning took Denver 80 yards down the field in just six plays and 41 seconds, capping the drive with a 26-yard touchdown pass to tight end Jacob Tamme with 18 seconds remaining.

The Manning-to-Tamme scoring pass was Manning's 100th touchdown pass as Bronco, making him the fastest player in NFL history to record 100 touchdowns with a team (35th career game).

Manning then found wide receiver Demaryius Thomas, who made a leaping catch in the back of the end zone, to convert the two-point attempt and tie the game 20-20 to force overtime.

That would be the last time Denver's offense would touch the ball, as the Broncos lost the coin flip and Seattle took possession to begin overtime.

The Seahawks drove down the field against a Denver defense that had made key stops throughout the game but found itself winded in the waning moments. Seattle used several short passes and quarterback Russell Wilson scrambled to convert a pair of third downs before Lynch took a first-and-goal handoff from the 6-yard line and plunged into the end zone to clinch the victory for Seattle.

OFFICIALS:

Referee — Bill Vinovich (52); Umpire — Paul King (121); Head Linesman — Phil McKinnely (10); Line Judge — Rusty Baynes (59); Side Judge — Jimmy DeBell (58); Field Judge — John Jenkins (117); Back Judge — Jim Quirk (63); Replay — Dale Hamer.

9:20

0:59

0:18

BRONCOS

SEAHAWKS

BRONCOS

SEAHAWKS

DENVER BRONCOS

OFFE	NSF		DEFEN	ISF -	
					D W-16-
WR	88	D. Thomas	LDE	95	D. Wolfe
LT	78	R. Clady	DT	92	S. Williams
LG	74	O. Franklin	NT	98	T. Knighton
C	66	M. Ramirez	RDE	94	D. Ware
RG	65	L. Vasquez	SLB	58	V. Miller
RT	75	C. Clark	MLB	56	N. Irving
TE	80	J. Thomas	WLB	54	B. Marshall
WR	10	E. Sanders	LCB	21	A. Talib
TE	85	V. Green	RCB	25	C. Harris Jr.
QB	18	P. Manning	SS	43	T. Ward
RB	28	M. Ball	FS	26	R. Moore

BRONCOS SUBSTITUTIONS: P 4 B.Colquitt, K 8 B.McManus, WR 12 A.Caldwell, WR 19 I.Burse, RB 22 C.Anderson, RB 23 R.Hillman, CB 29 B.Roby, S 30 D.Bruton, S 31 O.Bolden, CB 36 K.Webster, S 38 O.Carter, RB 40 J.Thompson, LS 46 A.Brewer, LB 52 C.Nelson, MLB 53 S.Johnson, LB 57 L.Barrow, C 64 W.Montgomery, T 71 P.Cornick, DT 76 M.Austin, WR 83 W.Welker, TE 84 J.Tamme, DE 93 O.Smith, DE 97 M.Jackson. DID NOT PLAY: OB 17 B.Osweiler. INACTIVE: WR 14 C.Latimer, CB 32 T.Carter, LB 55 L.McCray, LB 59 D.Trevathan, G 63 B.Garland, OL 79 M.Schofield, DT 96 M.Unrein.

SEATTLE SEAHAWKS

OFFE	NSE		- DEFEN	ISE-	
WR	_	D. Baldwin			M. Bennett
LT	76	R. Okung	LDT	99	T. McDaniel
LG	77	J. Carpenter	RDT	92	B. Mebane
C	60	M. Unger	RDE	56	C. Avril
RG	64	J. Sweezy	OLB	53	M. Smith
RT	68	J. Britt	MLB	54	B. Wagner
TE	86	Z. Miller	OLB	50	K. Wright
WR	15	J. Kearse	LCB	25	R. Sherman
QB	3	R. Wilson	RCB	41	B. Maxwell
FB	40	D. Coleman	SS	31	K. Chancellor
RB	24	M. Lynch	FS	29	E. Thomas

SEAHAWKS SUBSTITUTIONS: K 4 S.Hauschka, P 9 J.Ryan, WR 10 P.Richardson, WR 11 P.Harvin, WR 19 B.Walters, RB 22 R.Turbin, SS 23 J.Johnson, CB 28 M.Burley, CB 32 J.Stewart, CB 35 D.Shead, LS 49 C.Gresham, LB 52 B.Coyle, LB 57 M.Morgan, LB 58 K.Pierre-Louis, G 63 S.Schilling, T 78 A.Bailey, TE 82 L.Willson, WR 83 R.Lockette, TE 84 C.Helfet, DE 91 C.Marsh, DE 93 O.Schofield, DT 94 K.Williams, DT 97 J.Hill. DID NOT PLAY: QB 7 T.Jackson. INACTIVE: CB 27 T.Simon, RB 33 C.Michael, LB 51 B.Irvin, T 70 A.McDonald, T 79 G.Gilliam, WR 81 K.Norwood, DE 98 G. Scruggs.

12

12

20

17

20

20

			1	2	3	4	OT.	TOTAL		FIELD GOALS	(made ()) misse	ed)
VISITOR	Denver	Broncos	3	0	0	17	0	20		B. McManus	(24)		
HOME	Seattle S	Seahawks	3	14	0	3	6	26		S. Hauschka	(20) 46WL	L (28)	
Team	Qtr	Clock Time	PLAY DI	SCRIPTIO	N (Extra P	oint) (Driv	e Info)				Vi	SCC isitor	RE Home
SEAHAWI	KS 1	10:33	S. Hauscl	nka 20 yd. Fi	eld Goal (5-	21, 2:50)						0	3
BRONCOS	3 1	3:27	B. McMar	nus 24 yd. Fi	eld Goal (15	5-75, 7:06)						3	3
SEAHAWI	KS 2	3:05	R. Locket	te 39 yd. pas	s from R. V	Vilson (S. H	auschka kid	ck) (4-73, 2:2	2)			3	10
SEAHAWI	KS 2	0:12	M. Lynch	5 yd. pass f	rom R. Wils	on (S. Haus	chka kick)	(10-68, 2:26)				3	17
BRONCOS	5 4	13:07	M. Lynch	tackled in er	nd zone by I	N. Irving, T.	Ward for a	safety				5	17

J. Tamme 26 yd. pass from P. Manning (P.Manning - D.Thomas pass) (6-80, 0:41)

J. Thomas 3 yd. pass from P. Manning (B. McManus kick) (5-19, 1:42)

S. Hauschka 28 vd. Field Goal (5-25, 1:13)

M. Lynch 6 yd. run (13-80, 5:46)

								FINA	L IN	DIVID	JAL STATISTICS	S									
			Den	ver	Bronc	os								5	Seattle	Seah	awk	s			
RUSHING			ATT		YDS	A۱	/G		LG	TD	RUSHING			ATT	Υ	'DS	A۱	/G	LO	ì	T
M. Ball			14		38	2	.7		10	0	M. Lynch			26		88	3	.4	12	2	
R. Hillman			2		2	1	.0		2	0	R. Wilson			9		40	4	.4	()	
V. Green			1		0	C	.0		0	0	R. Turbin			2		1	0	.5	1		
P. Manning			1		-1	-1	.0		-1	0											
C. Anderson			2		-3	-1	.5		-1	0											
TOTAL			20		36	1	.8		10	0	TOTAL			37		129	3	.5	12	2	
					TK	D/										Т	KD/				
PASSING	ATT	C	MP	YDS	Y		D	LG	IN	Rtg.	PASSING	AT	Т	СМР	YDS		YD	TD	LG	IN	Rt
P. Manning	31		49	303	1/	7	2	42	1	85.7	R. Wilson	2	24	34	258	3 3/	20	2	39	1	99
											J. Kearse		1	1	17)/0	0	17	0	118
TOTAL	31		21	316	3/2	3	2	73	0	122.5	TOTAL		25	35	275		20	2	39	1	101
PASS RECEIVING				NO	YD	s	ΑV	'G	LG	TD	PASS RECEIVING				N	0	YDS		AVG	LG	-
E. Sanders				11	14	9	13	.5	42	0	P. Harvin					7	42		6.0	11	
W. Welker				6	6		10		15	0	D. Baldwin					4	56		14.0	16	
D. Thomas				4	3			.8	12	0	M. Lynch					3	40		13.3	21	
J. Thomas				3	1			.7	9	1	B. Walters					2	22		11.0	11	
J. Tamme				2	2		11		26	1	J. Kearse					2	22		11.0	12	
M. Ball				2		6		.0	4	0	Z. Miller					2	12		6.0	8	
V. Green				1	1		10		10	0	R. Lockette					1	39		39.0	39	
R. Hillman				1		7		.0	7	0	R. Wilson					1	17		17.0	17	
C. Anderson				1		1	1	.0	1	0	D. Coleman					1	14		14.0	14	
											P. Richardson					1	7		7.0	7	
											R. Turbin					1	4		4.0	4	
TOTAL				32	30	3	9	.8	42	2	TOTAL				2	25	275		11.0	39	
INTERCEPTIONS			NO		YDS		AVG		LG	TD	INTERCEPTIONS				NO	YDS		AVG		LG	1
C. Harris			1		13		13.0		13	0	K. Chancellor				1	52		52.0		52	
TOTAL			1		13		13.0		13	0	TOTAL				1	52		52.0		52	
PUNTING	N)	YDS		AVG	NE	Т	TB	IN20	LG	PUNTING		NO		YDS	AVG		NET	TB	IN20	ı
B. Colquitt		В	378		47.3	42.	8	0	3	58	J. Ryan		6		301	50.2		47.7	0	5	
TOTAL		В	378		47.3	42.	8	0	3	58	TOTAL		6		301	50.2		47.7	0	5	- 1
PUNT RETURNS			NO	١	'DS	AVG		FC	LG	TD	PUNT RETURNS				NO	YDS	A	VG	FC	LG	1
I. Burse			2		15	7.5		3	15	0	B. Walters				5	36		7.2	3	11	
[DOWNED]			1		0	0		0	0	0											
RETURNS			2		15	7.5		3	15	0	RETURNS				5	36		7.2	3	11	
KICKOFF RETURNS			NO	١	'DS	AVG		FC	LG	TD	KICKOFF RETURNS				NO	YDS	A	VG	FC	LG	· ·
E. Sanders			1		22	22.0		0	22	0	P. Harvin				1	13	1	3.0	0	13	
[TOUCHBACK]			5		0	0.0		0	0	0	[TOUCHBACK]				4	0		0.0	0	0)
RETURNS			1		22	22.0		0	22	0	RETURNS				1	13	1	3.0	0	13	}
Denver Broncos		Ow	'n				Орр.			Out	Seattle Seahawks			0wn				Opp.			0
	n Los	t Re	c. Y	ds	TD		Rec.	Yds	TD	Bnds		ım	Lost		Yds	TD	FF	Rec.	Yds	TD	Bn
	1		0	0	0	0	0	0	0	0	K. Chancellor	0	0	0	0	0	1	0	0	0	
			-	-	-	-	•	,	•	•	K. Wright	0	0	0	0	0	0	1	0	0	
				0	0	0	0	0	0	0	TOTAL			0	0	0		1		0	
TOTAL	1 .	1	0									0	0				1		0		

	F	INAL TEAP	M STATISTICS		
	BRONCOS	SEAHAWKS		BRONCOS	SEAHAWKS
TOTAL FIRST DOWNS	20	26	FGs - PATs Had Blocked	0-0	0-0
By Rushing	1	8	Net Punting Average	42.8	47.7
By Passing	18	16	TOTAL RETURN YARDAGE (Not Including Kickoffs)	28	88
By Penalty	1	2	No. and Yards Punt Returns	2-15	5-36
THIRD DOWN EFFICIENCY	6-16-38%	7-17-41%	No. and Yards Kickoff Returns	1-22	1-13
FOURTH DOWN EFFICIENCY	0-1-0%	0-0-0%	No. and Yards Interception Returns	1-13	1-52
TOTAL NET YARDS	332	384	PENALTIES Number and Yards	4-27	7-34
Total Offensive Plays (inc. times thrown passing)	70	75	FUMBLES Number and Lost	1-1	1-0
Average gain per offensive play	4.7	5.1	TOUCHDOWNS	2	3
NET YARDS RUSHING	36	129	Rushing	0	1
Total Rushing Plays	20	37	Passing	2	2
Average gain per rushing play	1.8	3.5	EXTRA POINTS Made-Attempts	2-2	2-2
Tackles for a loss-number and yards	5-10	3-4	Kicking Made-Attempts	1-1	2-2
NET YARDS PASSING	296	255	FIELD GOALS Made-Attempts	1-1	2-3
Times thrown - yards lost attempting to pass	1-7	3-20 275	RED ZONE EFFICIENCY	1-2-50%	2-4-50%
Gross yards passing PASS ATTEMPTS-COMPLETIONS-HAD INTERCEPTE	303 D 49-31-1	35-25-1	GOAL TO GO EFFICIENCY SAFETIES	1-2-50%	2-3-67%
Avg gain per pass play (inc.# thrown passing)	5.9	6.7	FINAL SCORE	20	26
KICKOFFS Number-In End Zone-Touchbacks	5-5-4	6-5-5	TIME OF POSSESSION	27:42	38:04
PUNTS Number and Average	8-47.3	6-50.2	THE OF FOOLSSION	21.42	30.04
Had Blocked	0-47.5	0-30.2			

									ISIVE STATI	000							
							(Press B	ox Totals)								
PLAYER	UT	Α	TT	S-YDS	I-YDS	PD	FF	FR	PLAYER	UT	Α	TT	S-YDS	I-YDS	PD	FF	FR
N. Irving	2	11	13	0-0	0-0	0	0	0	C. Harris Jr.	2	1	3	0-0	1-13	1	0	C
B. Marshall	5	7	12	0-0	0-0	0	0	0	R. Moore	2	1	3	0-0	0-0	0	0	(
T. Ward	4	4	8	1-10	0-0	0	0	0	K. Webster	2	0	2	0-0	0-0	0	0	(
V. Miller	3	4	7	1-3	0-0	0	0	0	D. Ware	1	1	2	1-7	0-0	0	1	(
A. Talib	5	1	6	0-0	0-0	1	0	0	T. Knighton	0	2	2	0-0	0-0	0	0	(
B. Roby	5	0	5	0-0	0-0	0	0	0	Q. Smith	0	2	2	0-0	0-0	0	0	(
M. Jackson	0	5	5	0-0	0-0	0	0	0	M. Austin	0	2	2	0-0	0-0	0	0	(
S. Williams	2	2	4	0-0	0-0	0	0	0	L. Barrow	0	1	1	0-0	0-0	0	0	(
D. Wolfe	2	2	4	0-0	0-0	0	0	0	TEAM TOTALS	35	46	81	3-20	1-13	2	1	(





Denver 41, Arizona 20

Sunday, Oct. 5, 2014 • 2:05 p.m. MDT • Sports Authority Field at Mile High • Denver

WEATHER: Sunny, 71°, Wind NW 10 mph • **TIME:** 3:16 • **ATTENDANCE:** 76,895

Denver quarterback Peyton Manning threw his 500th career touchdown pass en route to a record-setting 41-20 victory over the previously unbeaten Arizona Cardinals in front of a crowd of 76,895 at Sports Authority Field at Mile High.

The Broncos totaled 568 yards (92 rushing, 476 passing) to set a franchise single-game mark in that category.

The Cardinals received the opening kickoff and took their first drive into Denver's red zone before settling for a 33-yard field goal to take a 3-0 lead

Manning then orchestrated a 12-play, 80-yard drive, and the Broncos took a 7-3 lead on Manning's 500th career touchdown pass—a 7-yard toss to tight end Julius Thomas.

Arizona added another field goal on its next possession, and Denver carried a 7-6 lead into the second quarter.

On the Broncos' second possession of the second frame, Manning threw a short slant to wide receiver Demaryius Thomas, and Thomas weaved in and out of traffic for a 31-yard touchdown to give Denver a 14-6 lead.

Later in the quarter, Manning attempted a screen pass to Montee Ball, but Cardinals defensive end Calais Campbell intercepted the pass and returned it 23 yards to the Denver 5-yard line. Arizona running back Andre Ellington would score on the next play to cut Denver's lead to 14-13.

With 1:48 remaining in the first half, Denver's offense took over on its own 14-yard line. On the first play of the series, Manning again connected with Demaryius Thomas, who outran the defense for an 86-yard touchdown score. The long catch-and-run score was the fourth-longest such play in franchise history.

On the final play of the first half, Manning completed a 5-yard pass to wide receiver Wes Welker. The reception was the 850th of Welker's career, as he passed Broncos Ring of Famer Rod Smith for most career receptions by an undrafted player in NFL history.

Denver kicker Brandon McManus made a 44-yard field goal to open the scoring in the second half, and Arizona would later cut Denver's lead to 24-20 when rookie third-string quarterback Logan Thomas threw an 81-yard touchdown pass to Ellington.

McManus added a 41-yard field goal early in the fourth quarter, marking the first of three consecutive Denver scoring drives.

Manning found Julius Thomas again for a 12-yard score, and rookie running back Juwan Thompson scored his first career touchdown on an 8-yard run for Denver's final score of the game.

For the game, Manning completed 31-of-47 passes (66.0%) for 479 yards with four touchdowns and two interceptions (110.2 rtg.).

Demaryius Thomas set a single-game franchise record with 226 receiving yards on eight catches and cornerback Chris Harris Jr. paced the secondary with a career-high four passes defensed.

OFFICIALS:

Referee — Bill Leavy (127); Umpire — Ruben Fowler (71); Head Linesman — Wayne Mackie (106); Line Judge — Mark Perlman (9); Side Judge — Scott Novak (1); Field Judge — Jimmy Buchanan (86); Back Judge — Keith Ferguson (61); Replay — Larry Nemmers.

DENVER BRONCOS

OFFE	NSE		DEFEN	ISE-	
WR	88	D. Thomas	LDE	95	D. Wolfe
WR	12	A. Caldwell	DT	92	S. Williams
LT	78	R. Clady	NT	98	T. Knighton
LG	74	O. Franklin	RDE	94	D. Ware
C	66	M. Ramirez	SLB	58	V. Miller
RG	65	L. Vasquez	MLB	56	N. Irving
RT	75	C. Clark	WLB	54	B. Marshall
TE	80	J. Thomas	LCB	21	A. Talib
WR	10	E. Sanders	RCB	25	C. Harris Jr.
WR	83	W. Welker	SS	43	T. Ward
QB	18	P. Manning	FS	26	R. Moore

BRONCOS SUBSTITUTIONS: P 4 B.Colquitt, K 8 B.McManus, WR 19 I.Burse, RB 23 R.Hillman, CB 29 B.Roby, S 31 O.Bolden, CB 36 K.Webster, S 38 Q.Carter, RB 40 J.Thompson, LS 46 A.Brewer, LB 52 C.Nelson, MLB 53 S.Johnson, LB 57 L.Barrow, LB 59 D.Trevathan, C 64 W.Montgomery, T 71 P.Cornick, DT 76 M.Austin, TE 84 J.Tamme, TE 85 V.Green, DE 93 Q.Smith, DE 97 M.Jackson. DID NOT PLAY: QB 17 B.Osweiler, CB 32 T.Carter. INACTIVE: WR 14 C.Latimer, RB 22 C.Anderson, S 30 D.Bruton, LB 55 L.McCray, G 63 B.Garland, OL 79 M.Schoffield, DT 96 M.Unrein.

ARIZONA CARDINALS

OFFE	NSE		– DEFEN	ISE-	
WR	13	Ja. Brown	DE	93	C. Campbell
LT	68	J. Veldheer	NT	91	F. Cox
LG	62	T. Larsen	SAM	98	C. Barwin
C	63	L. Sendlein	ILB	59	D. Ryans
RG	74	P. Fanaika	DE	95	M. Kendricks
RT	70	B. Massie	LCB	58	T. Cole
FB	39	R. Hughes	DB	24	B. Fletcher
WR	15	M. Floyd	DB	26	C. Williams
QB	5	D. Stanton	RDB	29	N. Allen
RB	38	A. Ellington	SS	28	E. Wolff
TE	89	J. Carlson	FS	22	B. Boykin

CARDINALS SUBSTITUTIONS: QB 6 L.Thomas, K 7 C.Catanzaro, P 9 D.Zastudil, WR 11 L.Fitzgerald, WR 12 Jo.Brown, WR 19 T.Ginn, CB 28 J.Bethel, RB 30 S.Taylor, S 32 T.Mathieu, LB 51 K.Minter, LB 54 K.Demens, LB 57 A.Okafor, NT 66 A.Ta'amu, DT 72 E.Stinson, G 78 E.Watford, T 79 B.Sowell, LS 82 M.Leach, TE 84 R.Housler, TE 87 T.Niklas, NT 92 D.Williams, LB 94 S.Acho, LB 97 L.Alexander, DT 98 F.Rucker. DID NOT PLAY: G 61 J.Cooper. INACTIVE: QB 3 C.Palmer, RB 23 M.Grice, LB 52 D.Bishop, OLB 53 T.Keiser, LB 56 G.Carson, DT 75 B.Gaston, TE 85 D.Fells.

			1	2	3	4	OT	TOTAL	T	FIELD GOALS	(made () miss	ed)
VISITOR	Arizona C	ardinals	6	7	7	0	_	20		C. Catanzaro	(33) (48)	
HOME	Denver B	roncos	7	14	3	17	_	41		B. McManus	(44) 53WL (41)	
Team	Qtr	Clock Time	PLAY DE	SCRIPTIO	N (Extra P	oint) (Driv	re Info)				SC(Visitor	ORE Home
CARDINA	ALS 1	9:09	C. Catanz	aro 33 yd. Fie	eld Goal (12	2-65, 5:51)					3	0
BRONCO	S 1	4:43	J. Thomas	s 7 yd. pass	from P. Ma	nning (B. M	cManus kic	k) (12-80, 4:2	26)		3	7
CARDINA	ALS 1	1:41	C. Catanz	aro 48 yd. Fie	eld Goal (10	0-50, 3:02)			,		6	7
BRONCO	S 2	7:30	D. Thoma	s 31 yd. pas	s from P. M	lanning (B. I	McManus k	ick) (7-80, 3:	13)		6	14
CARDINA	ALS 2	4:37	A.Ellingto	n 5 yd. run (C.Catanzaro	kick) (1-5,	0:05)	, ,			13	14
BRONCO	S 2	1:37	D.Thomas	s 86 yd. pass	from P.Ma	nning (B.Mo	Manus kick	() (1-86, 0:11)		13	21
BRONCO	S 3	9:33	B.McMan	us 44 yd. Fie	ld Goal (7-4	45, 2:32)					13	24
CARDINA	ALS 3	3:03	A.Ellingto	n 81 yd. pas	from L.Th	omas (C.Ca	tanzaro kicl	<) (1-81, 0:13)		20	24
BRONCO	S 4	13:48	B.McMan	us 41 vd. Fie	ld Goal (8-	57, 4:15)					20	27
BRONCO	S 4	7:47	J.Thomas	12 yd. pass	from P.Mai	nning (B.Mc	Manus kick	(8-80, 4:33))		20	34
BRONCO	S 4	4:33	J.Thomps	on 8 yd. run	(B.McMan	us kick) (5-4	46, 2:07)				20	41

						FINA	AL IN	DIVID	JAL STATISTICS								
		Ariz	ona	Cardii	nals							Denve	er Bror	icos			
RUSHING		ATT		YDS	AVG		LG	TD	RUSHING		ATT	Υ	/DS	AVG	L	G	1
A. Ellington		16		32	2.0		6	1	R. Hillman		15		64	4.3	1	6	
S. Taylor		1		6	6.0		6	0	J. Thompson		3		15	5.0		8	
R. Hughes		1		0	0.0		0	0	E. Sanders		2		8	4.0		5	
T. Ginn		1		-1	-1.0		-1	0	M. Ball		6		7	1.2		5	
									P. Manning		2		-2	-1.0	-	1	
TOTAL		19		37	1.9		6	1	TOTAL		28		92	3.3	1	6	
				Т	KD/								TI	(D/			
PASSING	ATT	CMP	YDS	١ ١	D TD	LG	IN	Rtg.	PASSING	ATT	CMP	YDS	s Y	D TD	LG	IN	Rt
D. Stanton	26	11	118	1/	10 0	33	0	56.2	P. Manning	47	31	479	9 1	/3 4	86	2	110
N. Foles	8	1	81			81	0	108.9									
TOTAL	34	12	199			81	0	65.7	TOTAL	47	31	479	9 1	/3 4	86	2	110
PASS RECEIVING			NO	YE)S	AVG	LG	TD	PASS RECEIVING			N	10	YDS	AVG	LG	
A. Ellington			4	1:		28.0	81	1	D. Thomas				8	226	28.3	86	
L. Fitzgerald			3			19.0	33	0	W. Welker				7	101	14.4	30	
J. Carlson			2		19	9.5	14	0	E. Decker				7	58	8.3	20	
Jo. Brown			2		4	2.0	2	0	J. Thomas				6	66	11.0	25	
M. Floyd			1		7	7.0	7	0	R. Hillman				2	11	5.5	9	
IVI. I IOYU			'		1	7.0	,	U	K. Moreno				1	17	17.0	17	
TOTAL			12	19	99	16.6	81	1	TOTAL				31	479	17.0 15.5	86	
INTERCEPTIONS		M	0	YDS	AV		LG	TD	INTERCEPTIONS			NO	YDS	AV		LG	1
C. Campbell			1	23	23		23	0	INTENCEPTIONS			NO	103	AVI	a .	Lu	'
J. Powers			1	1	1.		1	0									
TOTAL			2	24	12		23	0	TOTAL			0	0	0.	n	_	
PUNTING	NO	YDS		AVG	NET	ТВ	IN20	LG	PUNTING	N	n	YDS	AVG	NET	ТВ	IN20	
D. Zastudil	11	487		44.3	39.0	1	1	53	B. Colquitt		4	199	49.8	48.0	0	2	
TOTAL	11	487		44.3	39.0	1	1	53	TOTAL		4	199	49.8		0	2	
PUNT RETURNS		N(YDS	AVG	FC .	LG.	TD	PUNT RETURNS		•	NO	YDS	AVG	FC	LG	
				าบ ง 7				0									
T. Ginn		2		0	3.5 0.0	1	7 0	0	I. Burse			6 2	38 0	6.3	2	15	
[OUT OF BOUNDS]			1	U	0.0	U	U	U	[OUT OF BOUNDS]				-	0.0	-	(
				_			_		[TOUCHBACK]			1	0	0.0	0		
RETURNS		- 1	2	7	3.5	1	7	0	RETURNS			6	38	6.3	2	15)
KICKOFF RETURNS		NO		YDS	AVG	FC	LG	TD	KICKOFF RETURNS			NO	YDS	AVG	FC	LG	
[TOUCHBACK]		8		0	0.0	0	0	0	[TOUCHBACK]			5	0	0.0	0	(
RETURNS			3	0	0.0	0	0	0	RETURNS			5	0	0.0	0	()
Arizona Cardinals		0wn			Орј).		Out	Denver Broncos		0wn			Орр	١.		0
FUMBLES Fum	Lost	Rec.	Yds	TD	FF Rec	. Yds	TD	Bnds	FUMBLES Fu	m Los	t Rec.	Yds	TD	FF Red	. Yds	TD:	Bn
T. Ginn 1	0	0	0	0	0	0 0	0	0									
E. Watford 0	0	1	0	0	0	0 0	0	0									
TOTAL 1	0	1	0	0	0	0 0	0	0	TOTAL	0 (0	0	0	0	0 0) (

	F	INAL TEAN	I STATISTICS		
	CARDINALS	BRONCOS		CARDINALS	BRONCOS
TOTAL FIRST DOWNS	9	24	FGs - PATs Had Blocked	0-0	0-0
By Rushing	1	5	Net Punting Average	39.0	48.0
By Passing	7	18	TOTAL RETURN YARDAGE (Not Including Kickoffs		38
By Penalty	1	1	No. and Yards Punt Returns	2-7	6-38
THIRD DOWN EFFICIENCY	3-16-19%	7-16-44%	No. and Yards Kickoff Returns	0-0	0-0
FOURTH DOWN EFFICIENCY	0-0-0%	0-0-0%	No. and Yards Interception Returns	2-24	0-0
TOTAL NET YARDS	215	568	PENALTIES Number and Yards	3-15	7-67
Total Offensive Plays (inc. times thrown passing)	56	76	FUMBLES Number and Lost	1-0	0-0
Average gain per offensive play	3.8	7.5	TOUCHDOWNS	2	5
NET YARDS RUSHING	37	92	Rushing	1	1
Total Rushing Plays	19	28	Passing	1	4
Average gain per rushing play	1.9	3.3	Kickoff Returns	0	0
Tackles for a loss-number and yards	4-8	4-5	Other (Blocked Kicks, etc.)	0	_ 0
NET YARDS PASSING	199	476	EXTRA POINTS Made-Attempts	2-2	5-5
Times thrown - yards lost attempting to pass	3-21	1-3	Kicking Made-Attempts	2-2	5-5
Gross yards passing	199	479	FIELD GOALS Made-Attempts	2-2	2-3
PASS ATTEMPTS-COMPLETIONS-HAD INTERCEPTE		47-31-2	RED ZONE EFFICIENCY	1-2-50%	3-3-100%
Avg gain per pass play (inc.# thrown passing)	4.8	9.9	GOAL TO GO EFFICIENCY	1-2-100%	1-1-100%
KICKOFFS Number-In End Zone-Touchbacks	5-5-5	8-8-8	SAFETIES	0	0
PUNTS Number and Average	11-44.3	4-49.8	FINAL SCORE	20	41
Had Blocked	0	0	TIME OF POSSESSION	24:43	35:17

									ISIVE STATIS								
							(Press B	ox Totals)								
PLAYER	UT	Α	TT	S-YDS	I-YDS	PD	FF	FR	PLAYER	UT	Α	TT	S-YDS	I-YDS	PD	FF	FR
D. Trevathan	6	1	7	0-0	0-0	0	0	0	B. Roby	2	0	2	0-0	0-0	1	0	0
D. Ware	3	0	3	0.5-4	0-0	0	0	0	B. Marshall	2	0	2	0-0	0-0	1	0	0
T. Ward	3	0	3	0-0	0-0	0	0	0	M. Jackson	1	1	2	0.5-1.5	0-0	0	0	0
A. Talib	3	0	3	0-0	0-0	0	0	0	D. Wolfe	1	1	2	0-0	0-0	0	0	0
T. Knighton	3	0	3	0-0	0-0	0	0	0	R. Moore	1	0	1	0-0	0-0	0	0	0
V. Miller	2	1	3	2-15.5	0-0	0	0	0	S. Williams	1	0	1	0-0	0-0	0	0	0
C. Harris Jr.	2	0	2	0-0	0-0	4	0	0	TEAM TOTALS	30	4	34	3-21	0-0	6	0	0





Denver 31, N.Y. Jets 17

Sunday, Oct. 12, 2014 • 1:02 p.m. EDT • MetLife Stadium • East Rutherford, N.J.

WEATHER: Sunny, 61°, Wind NE 5 mph • TIME: 3:16 • ATTENDANCE: 78,160

The Denver Broncos, boosted by a strong defensive effort and a balanced offensive attack, earned a gritty 31-17 road win against the New York Jets in front of 78,160 at MetLife Stadium in East Rutherford, New Jersey.

Denver quarterback Peyton Manning threw for three touchdowns and running back Ronnie Hillman (24-100) became just the fourth player in team history to rush for 100 yards in his first NEI start

The Broncos opened the game with a 5-play, 62-yard drive that ended with kicker Brandon McManus booting a 37-yard field goal to give Denver a 3-0 lead. The drive was highlighted by a 54-yard pass from Manning to wide receiver Demaryius Thomas on the first play of the game.

The Jets moved into Denver territory for the first time midway through the first quarter, and after a roughing the passer penalty gave New York a 1st-and-10 in the red zone, Geno Smith connected on his next three passes. His third completion was a 2-yard touchdown pass to rookie tight end Jace Amaro to give the Jets a 7-3 lead.

Denver would reclaim the lead in the second quarter when Manning scrambled around on third-and-goal from the 1 and flicked the ball to an open Demaryius Thomas in the end zone.

With 27 seconds remaining in the first half, Manning capped a 9-play, 80-yard drive with a 22-yard touchdown pass to tight end Julius Thomas to give the Broncos a 17-7 lead at the intermission. It marked Denver's fifth touchdown drive after the first half two-minute warning this season.

The Broncos would score on their first drive of the second half when Manning connected with Julius Thomas on a slant route for a 4-yard touchdown pass to give Denver a 24-7 lead. The receiving touchdown was the ninth for Julius Thomas, the most by a tight end in NFL history through his team's first five games of a season.

After Jets kicker Nick Folk added a field goal on the final drive of the third quarter, New York cut Denver's lead to 24-17 with a 2-yard touchdown pass from Smith to former Broncos wide receiver Eric Decker.

Smith and the Jets had a final opportunity with 56 seconds remaining, but a sack by linebacker Von Miller put New York at its own 1-yard line with 23 seconds left.

On the next play, Smith was intercepted by cornerback Aqib Talib, who returned it 22 yards for a score to seal the game for Denver.

Manning finished 22-of-33 passing (66.7%) for 237 yards and three touchdowns (117.9 rtg) while Demaryius Thomas (10-124) produced his second consecutive 100-yard receiving output.

Rookie linebacker Corey Nelson paced Denver with seven tackles while Miller led the Broncos with a pair of sacks.

OFFICIALS:

Referee — Brad Allen (122); Umpire — Fred Bryan (11); Head Linesman — Jim Mello (48); Line Judge — Thomas Symonette (100); Side Judge — Tom Hill (97); Field Judge — Doug Rosenbaum (67); Back Judge — Gregory Steed (12); Replay — Jim Lapetina.

DENVER BRONCOS

OFFE	NSF		DEFEN	ISF -	
WR	88	D. Thomas	LDE	95	D. Wolfe
LT	78	R. Clady	DT	92	S. Williams
LG	74	O. Franklin	NT	98	T. Knighton
C	66	M. Ramirez	RDE	94	D. Ware
RG	65	L. Vasquez	SLB	58	V. Miller
RT	75	C. Clark	MLB	56	N. Irving
TE	80	J. Thomas	WLB	59	D. Trevathan
WR	10	E. Sanders	LCB	21	A. Talib
WR	83	W. Welker	RCB	25	C. Harris Jr.
QB	18	P. Manning	SS	43	T. Ward
RB	23	R. Hillman	FS	26	R. Moore

BRONCOS SUBSTITUTIONS: P 4 B.Colquitt, K 8 B.McManus, WR 12 A.Caldwell, WR 19 I.Burse, RB 22 C.Anderson, CB 29 B.Roby, S 0. D.Bruton, CB 31 O.Bolden, CB 36 K.Webster, S 38 Q.Carter, RB 40 J.Thompson, LS 46 A.Brewer, LB 52 C.Nelson, LB 53 S.Johnson, LB 57 L.Barrow, C 64 W.Montgomery, T 71 P.Cornick, DT 76 M.Austin Jr., TE 84 J.Tamme, TE 85 V.Green, DE 93 Q.Smith, DE 97 M.Jackson. DID NOT PLAY: QB 17 B.Osweiler. INACTIVE: WR 14 C.Latimer, RB 28 M.Ball, CB 32 T.Carter, LB 55 L.McCray, G 63 B.Garland, T 79 M.Schofield, DT 96 M.Unrein.

NEW YORK JETS

AFFF	NOF		DEEEL	IOF	
OFFE			DEFEN	19E -	
WR	11	J. Kerley	END	96	M. Wilkerson
LT	60	D. Ferguson	NT	94	D. Harrison
LG	67	B. Winters	T	91	S. Richardson
C	74	N. Mangold	OLB	98	Q. Coples
RG	66	W. Colon	WILL	56	D. Davis
RT	68	B. Giacomini	MIKE	52	D. Harris
TE	85	J. Cumberland	OLB	97	C. Pace
WR	87	E. Decker	CB	24	P. Adams
QB	7	G. Smith	CB	27	D. Milliner
WR	17	G. Salas	S	25	C. Pryor
RB	33	C. Ivory	S	26	D. Landry

JETS SUBSTITUTIONS: K 2 N.Folk, P 4 R.Quigley, WR 10 T.Graham, WR 15 S.Hakim, WR 18 W.Powell, CB 20 K.Wilson, RB 21 C.Johnson, RB 29 B.Powell, CB 30 D.Walls, S 37 J.Jarrett, FB 38 J.Conner, S 39 A.Allen, TE 44 Z.Sudfield, LS 46 T.Purdum, LB 54 N.Bellore, LB 55 A.Edds, LB 57 T.Reilly, LB 58 J. Babin, C 63 D.Freeman, OL 75 O.Aboushi, DL 78 L.Douzable, TE 88 J.Amaro, DT 93 K.Eliis. DID NOT PLAY: QB 1 M.Vick. INACTIVE: WR 14 C.Owusu, S 32 J.Bush, LB 51 I.Enemkpali, OL 70 D.Dozier, T 71 B.Ijalana, WR 86 D.Nelson, NT 99 T.Barnes.

		1	2	3	4	OT.	TOTAL	FIELD GOALS (made () missed)
VISITOR	Denver Broncos	3	14	7	7	_	31	B. McManus (37)
HOME	New York Jets	7	0	3	7	_	17	N. Folk (30)

Toom	Otr	Clock	DLAV DESCRIPTION (Futus Deint) (Prime Into)	SCO	DRE
Team	uır	Time	PLAY DESCRIPTION (Extra Point) (Drive Info)	Visitor	Home
BRONCOS	1	12:53	B. McManus 37 yd. Field Goal (5-62, 2:07)	3	0
JETS	1	4:16	J. Amaro 2 yd. pass from G. Smith (N. Folk kick) (7-47, 3:21)	3	7
BRONCOS	2	5:50	D. Thomas 1 yd. pass from P. Manning (B. McManus kick) (10-43, 4:35)	10	7
BRONCOS	2	0:27	J. Thomas 22 yd. pass from P. Manning (B. McManus kick) (9-80, 2:32)	17	7
BRONCOS	3	8:08	J. Thomas 4 yd. pass from P. Manning (B. McManus kick) (10-87, 4:54)	24	7
JETS	3	0:36	N.Folk 30 yd. Field Goal (12-41, 3:35)	24	10
JETS	4	7:56	E.Decker 2 yd. pass from G.Smith (N.Folk kick) (9-63, 4:06)	24	17
BRONCOS	4	0:15	A.Talib 22 yd. interception return (B.McManus kick)	31	17

						FINA	AL IN	DIVIDU	IAL STATISTI	CS								
		De	nver E	3ronco	S								New Y	ork Je	ts			
RUSHING		ATT		DS	AVG		LG	TD	RUSHING			ATT	YE		AVG	L		TE
R. Hillman		24		00	4.2		26	0	G. Smith			2	1	11 9	5.5	1		(
J. Thompson P. Manning		8 1		38	4.8 0.0		16 0	0 0	C. Johnson C. Ivorv			3 8		9 7	3.0 0.9		4 5	
r. Mailling		1		U	0.0		U	U	B. Powell			2		4	2.0		3 4	ì
TOTAL		33	1	38	4.2		26	0	TOTAL			15	3	31	2.1	1		ì
				TKE)/									TKI)/			
PASSING	ATT	CMP	YDS	YD	TD	LG	IN	Rtg.	PASSING	I	ATT	CMP	YDS	YI		LG	IN	Rtg
P. Manning	33	22	237	2/16	3	54	0	117.9	G. Smith		43	23	190	4/1		27	1	70.9
TOTAL	33	22	237	2/16	3	54	0	117.9	TOTAL		43	23	190	4/1	7 2	27	1	70.9
PASS RECEIVING			NO	YDS		AVG	LG	TD	PASS RECEIVING	ì			NO		DS	AVG	LG	TI
D. Thomas			10	124		2.4	54	1	J. Amaro				10		68	6.8	15	
J. Thomas			4	51		2.8	22	2	E. Decker				6		54	9.0	15	
E. Sanders R. Hillman			3	38 16	Ī	5.3	20 9	0	J. Cumberland				1		10 27	5.0 27.0	5 27	(
K. Milliali W. Welker			ა 1	8		8.0	8	0	C. Beasley G. Escobar				1		14	14.0	14	(
J. Thompson			1	0		0.0	0	0	D. Harris				1		11	11.0	11	ľ
J. HIUHIPSUH			'	U		0.0	U	U	D. Murray				1		4	4.0	4	ì
									J. Hanna				1		2	2.0	2	(
TOTAL			22	237	1	0.8	54	3	TOTAL				23		190	8.3	27	2
INTERCEPTIONS		N	0	YDS	AV	G	LG	TD	INTERCEPTIONS				NO	YDS	AV	ì	LG	TD
A. Talib			1	22	22.		22	1										
TOTAL			1	22	22.	0	22	1	TOTAL				0	0	0.0)	0	(
PUNTING	NO	YDS		AVG	NET	TB	IN20	LG	PUNTING		NO		YDS	AVG	NET	TB	IN20	
B. Colquitt	8	352		14.0	41.8	0	2	53	R. Quigley		7		319	45.6	42.7	1	2	
TOTAL	8	352	: 4	4.0	41.8	0	2	53	TOTAL		7		319	45.6	42.7	1	2	60
PUNT RETURNS		NO			AVG	FC	LG	TD	PUNT RETURNS				NO	YDS	AVG	FC	LG	
I. Burse		(0	0.0	4	0	0	W. Powell				4	18	4.5	1	15	
[DOWNED] [OUT OF BOUNDS]				0	0.0	0	0	0	[DOWNED]				3	0	0.0	0	0) (
[TOUCHBACK]				0	0.0	0	0	0										
RETURNS)	0	0.0	4	0	0	RETURNS				4	18	4.5	1	15	. (
KICKOFF RETURNS		NO) YI	os	AVG	FC	LG	TD	KICKOFF RETUR	NS			NO	YDS	AVG	FC	LG	TE
A. Caldwell		2	2 ;	32	16.0	0	21	0	W. Powell				6	153	25.5	0	36	
[TOUCHBACK]		4	1	0	0.0	0	0	0										
RETURNS		4	1 !	93	23.3	0	21	0	RETURNS				6	153	25.5	0	36	i (
Denver Broncos		0wn			Opp			Out	New York Jets			0wn			Opp			Ou
FUMBLES Fum					F Rec			Bnds	FUMBLES	Fum	Lost		Yds	TD	FF Rec			Bnd
R. Hillman 1	0	0	0		0 (0	0	G. Smith	1	0	1	0	0		0 0		
P. Manning 1 A. Caldwell 0	0	0	-7	-	0 (0	W. Powell	1	1	0	0	0	-	0 0		
A. Caldwell 0 W. Welker 0	-	1	0		0 (0	S. Richardson	0	U	0	U	U	1	0 0	0	(
vv. vveiker U																		
S. Johnson 0	0	0	0	0	0 .	0	0	0										

	F	INAL TEAN	I STATISTICS		
	BRONCOS	JETS		BRONCOS	JETS
TOTAL FIRST DOWNS	21	15	FGs - PATs Had Blocked	0-0	0-0
By Rushing	7	1	Net Punting Average	41.8	42.7
By Passing	13	13	TOTAL RETURN YARDAGE (Not Including Kickoffs)	22	18
By Penalty	1	1	No. and Yards Punt Returns	0-0	4-18
	7-16-44%	5-14-36%	No. and Yards Kickoff Returns	2-32	6-153
FOURTH DOWN EFFICIENCY	0-0-0%	0-0-0%	No. and Yards Interception Returns	1-22	0-0
TOTAL NET YARDS	359	204	PENALTIES Number and Yards	11-101	2-9
Total Offensive Plays (inc. times thrown passing)	68	62	FUMBLES Number and Lost	2-0	2-1
Average gain per offensive play	5.3	3.3	TOUCHDOWNS	4	2
NET YARDS RUSHING	138	31	Rushing	0	0
Total Rushing Plays	33	15	Passing	. 3	2
Average gain per rushing play	4.2	2.1	EXTRA POINTS Made-Attempts	4-4	2-2
Tackles for a loss-number and yards	1-3	2-2	Kicking Made-Attempts	4-4	2-2
NET YARDS PASSING	221	173	Passing Made-Attempts	0-0	0-0
Times thrown - yards lost attempting to pass	2-16	4-17	Rushing Made-Attempts	0-0	0-0
Gross yards passing	237	190	FIELD GOALS Made-Attempts	1-1	1-1
PASS ATTEMPTS-COMPLETIONS-HAD INTERCEPTED		43-23-1	RED ZONE EFFICIENCY	2-3-67%	2-3-67%
Avg gain per pass play (inc.# thrown passing)	6.3	3.7	GOAL TO GO EFFICIENCY	2-2-100%	2-2-100%
KICKOFFS Number-In End Zone-Touchbacks	6-4-0	4-4-2	SAFETIES	0	0
PUNTS Number and Average	8-44.0	7-45.6	FINAL SCORE	31	17
Had Blocked	0	0	TIME OF POSSESSION	33:34	26:26

					В	RON	cos i	DEFEN	ISIVE STATIS	TICS							
							(Press B	ox Totals)								
PLAYER	UT	Α	TT	S-YDS	I-YDS	PD	FF	FR	PLAYER	UT	Α	TT	S-YDS	I-YDS	PD	FF	FR
C. Nelson	3	4	7	0-0	0-0	0	0	0	T. Knighton	1	2	3	0-0	0-0	0	0	0
B. Marshall	5	1	6	0-0	1-0	0	0	0	R. Moore	1	2	3	0-0	0-0	0	0	0
V. Miller	3	3	6	2-10	0-0	1	0	0	N. Irving	2	0	2	0-0	0-0	0	0	0
D. Wolfe	4	1	5	0-0	0-0	1	0	0	D. Ware	1	1	2	1-4	0-0	0	0	0
A. Talib	4	0	4	0-0	1-22	2	0	0	S. Williams	1	0	1	0-0	0-0	0	0	0
K. Webster	4	0	4	0-0	0-0	0	0	0	C. Harris Jr.	1	0	1	0-0	0-0	0	0	0
M. Jackson	3	1	4	0-0	0-0	0	0	0	Q. Smith	0	1	1	0-0	0-0	1	0	0
B. Roby	3	0	3	1-3	0-0	2	0	0	TEAM TOTALS	38	17	55	4-17	1-22	7	Ó	Ó
T. Ward	2	1	3	0-0	0-0	0	0	0									

Denver 42, San Francisco 17

Sunday, Oct. 19, 2014 • 6:30 p.m. MDT • Sports Authority Field at Mile High • Denver

WEATHER: Mostly Clear, 67°, Wind NE 4 mph • TIME: 3:08 • ATTENDANCE: 77,047

Denver quarterback Peyton Manning became the NFL's all-time career touchdown leader in an historic 42-17 victory over the San Francisco 49ers in front of crowd of 77,047 at Sports Authority Field at Mile High Stadium in Denver.

Manning entered the game needing just three scores to pass Brett Favre on the NFL's all-time passing touchdowns list. After a pair of first quarter scoring tosses, Manning found wide receiver Demaryius Thomas near the front right pylon for an 8-yard score—the 509th of his career—to break the record.

The historic moment highlighted an impressive all-around performance by the Broncos, who jumped out to an early lead and cruised to their largest victory of the season.

Manning connected with wide receiver Emmanuel Sanders on a 3-yard scoring toss to cap Denver's first drive of the game. On the Broncos' following possession, Manning, who was a perfect 8-for-8 passing for 116 yards in the opening quarter, hit wide receiver Wes Welker for a 39-yard touchdown pass to carry a 14-0 lead into the second frame.

San Francisco kicker Phil Dawson knocked in a 22-yard field goal in the second quarter to cut Denver's lead to 14-3, but the Broncos answered on their next drive with Manning's record-setting pass to Thomas to extend the lead to 21-3.

The 49ers added a touchdown just before intermission as quarterback Colin Kaepernick went 5-for-5 for 87 yards on the drive, which ended with a 4-yard scoring toss to wide receiver Stevie Johnson. The Broncos led 21-10 at the half.

The 49ers' first drive of the third quarter ended when Kaepernick overthrew Johnson, allowing Denver cornerback Aqib Talib to notch his 25th career interception.

Denver took over, and Manning launched a 40-yard scoring strike to Thomas on the first play of the possession, giving Denver a 28-10 lead.

Broncos defensive end Malik Jackson sacked Kaepernick for a 9-yard loss to halt the following San Francisco drive, and Denver's quick scores continued. Manning threw a 49-yard pass to Thomas on first down, and after an incompletion, running back Ronnie Hillman scampered 37 yards for another Denver touchdown.

Hillman would add another score on Denver's next possession, as the Broncos took a 42-10 lead into the fourth quarter. San Francisco added a late score from second-string quarterback Blaine Gabbert to wide receiver Bruce Ellington.

Manning finished 22-of-26 for 318 yards with four touchdowns (157.2 rtg.). Thomas posted his third consecutive 100-yard receiving game, catching 8 passes for 171 yards and two scores

Defensive end DeMarcus Ware finished with three sacks, and linebacker Brandon Marshall paced Denver with eight tackles.

OFFICIALS:

Referee — John Parry (132); Umpire — Mark Pellis (131); Head Linesman — Derick Bowers (74); Line Judge — Julian Mapp (10); Side Judge — Joe Larrew (73); Field Judge — Jon Lucivansky (89); Back Judge — Perry Paganelli (46); Replay — Bob McGrath.

DENVER BRONCOS

BRONCOS SUBSTITUTIONS: P 4 B.Colquitt, K 8 B.McManus, WR 12 A.Caldwell, QB 17 B.Osweiler, WR 19 I.Burse, RB 22 C.Anderson, CB 29 B.Roby, S 30 D.Bruton, CB 31 O.Bolden, CB 36 K.Webster, S 38 Q.Carter, RB 40 J.Thompson, LS 46 A.Brewer, LB 52 C.Nelson, LB 53 S.Johnson, LB 55 L.McCray, LB 57 L.Barrow, C 64 W.Montgomery, T 75 C.Clark, DT 76 M.Austin, TE 84 J.Tamme, TE 85 V.Green, DE 93 Q.Smith, DE 97 M.Jackson. DID MOT PLAY: None. INACTIVE: WR 14 C.Latimer, RB 28 M.Ball, CB 32 T.Carter, LB 50 S.Barrett, G 63 B.Garland, T 79 M.Schofield, DT 96 M.Unrein.

SAN FRANCISCO 49ERS

OFFE	MCE		DEFEN	IQF_	
OIIL	NOL	•	DELLE	IOL	
WR	81	A. Boldin	LDT	91	R. McDonald
LT	74	J. Staley	NT	93	I. Williams
LG	78	J. Looney	RDT	94	J. Smith
C	67	D. Kilgore	OLB	55	A. Brooks
RG	75	A. Boone	ILB	57	M. Wilhoite
RT	76	A. Davis	ILB	50	C. Borland
TE	85	V. Davis	OLB	51	D. Skuta
WR	15	M. Crabtree	LCB	26	T. Brock
WR	13	S. Johnson	RCB	20	P. Cox
RB	21	F. Gore	SS	35	E. Reid
QB	7	C. Kaepernick	FS	41	A. Bethea

49ERS SUBSTITUTIONS: QB 2 B.Gabbert, P 4 A.Lee, K 9 P.Dawson, WR 10 B.Ellington, WR 14 K.Osgood, CB 22 C.Cook, S 23 R.Ventrone, RB 28 C.Hyde, S 31 L.McCray, CB 36 D.Johnson, S 43 C.Dahl, TE 46 D.Carrier, FB 49 B.Miller, LB 54 N.Moody, G 56 D.Farrell, LB 59 A.Lynch, DT 63 T.Jerod-Eddie, T 71 J.Martin, TE/DT 83 D.Dobbs, WR 84 B.Lloyd, TE/LS 86 K.Nelson, TE 89 V.McDonald, DT 92 Q.Dial, LB 96 C.Lemonier. DID NOT PLAY: None. INACTIVE: WR 11 Q.Patton, DB 25 J.Ward, CB 29 C.Culliver, LB 52 P.Willis, C 66 M.Martin, G 77 M.Iupati, DT 95 C.Carradine

				1	2	3	4	OT	TOTAL		FIELD GOALS (made	() miss	ed)
VISITOR	San I	Franci	isco 49ers	0	10	0	7	_	17		P. Dawson 51WL (22)		
HOME	Denv	er Br	oncos	14	7	21	0	_	42				
Team		Qtr	Clock Time	PLAY DE	SCRIPTIO	N (Extra P	oint) (Driv	re Info)				SC(Visitor	ORE Home
BRONCO	OS	1	8:29	E. Sand	ers 3 yd. p	ass from	P. Mannin	g (B. McN	/lanus kick)	(9-	-57, 5:00)	0	7
BRONC	OS	1	2:44	W. Welk	er 20 yd. p	ass from	P. Mannir	ig (B. Mcl	Manus kick	(1	2-95, 6:08)	0	14
49ERS		2	7:30	P. Daws	on 22 yd.	Field Goal	(12-83, 6	:30)				3	14
BRONC	OS	2	3:09	D. Thom	nas 8 yd. p	ass from	P. Mannin	g (B. McN	Manus kick	(1	1-80, 4:21)	3	21
49ERS		2	0:11								7-80, 2:58)	10	21
BRONCO	OS	3	11:48								1-40, 0:07)	10	28
BRONC	OS	3	9:24		an 37 yd. i					, ,	,	10	35
BRONC	OS	3	1:36	R. Hillm	an 1 yd. rı	ın (B. Mcl	Manus kic	k) (12-73	, 7:08)			10	42
49ERS		4	1:00	B. Elling	ton 20 yd.	pass fron	n B. Gabb	ert (P. Da	wson kick)	(9-	45, 1:49)	17	42

							FIN/	AL IN	DIVIDU	JAL STATISTIC	S			_						
		Sai	ı Fra	ncisco	49e	rs								Denve	r Bron	cos				
RUSHING		ATT		YDS		AVG		LG	TD	RUSHING			ATT	Υ	DS	A۱	/G	LG	ì	TE
F. Gore		9		20		2.2		7	0	R. Hillman			14		74	5	.3	37	7	2
C. Kaepernick		3		18		6.0		7	0	J. Thompson			6		30	5	.0	ç)	(
C. Hyde		3		15		5.0		10	0	C. Anderson			2		9	4	.5	5	5	(
B. Gabbert		1		5		5.0		5	0	V. Green			1		3	3	.0	3	3	(
B. Anger		1		2		2.0		2	0	B. Osweiler			3		0	0	.0	2)	0
J. Todman		1		2		2.0		2	0	P. Manning			1		-1	-1	.0	-1		C
TOTAL		18		62		3.4		10	0	TOTAL			27	1	115	4	.3	37	7	2
					TKD/										TH	(D/				
PASSING	ATT	CMP	YI	os	YD	TD	LG	IN	Rtg.	PASSING	Α	TT	CMP	YDS	١ ١	'D	TD	LG	IN	Rtg.
C. Kaepernick	39	24	2	63 (6/53	1	37	1	79.3	P. Manning		26	22	318	2/	14	4	49	0	157.2
B. Gabbert	7	3		38	0/0	1	20	0	100.0	B. Osweiler		1	0	0	0	/0	0	0	0	39.6
TOTAL	46	27	3	01 (6/53	2	37	1	83.7	TOTAL		27	22	318	2/	14	4	49	0	155.3
PASS RECEIVING			ı	10	YDS	A	VG	LG	TD	PASS RECEIVING				N	0	YDS		AVG	LG	TD
A. Boldin				7	50		7.1	18	0	D. Thomas					8	171		21.4	49	2
S. Johnson				5	79	1	5.8	31	1	R. Hillman					4	29		7.3	11	0
M. Crabtree				4	27		6.8	11	0	J. Thomas					4	27		6.8	10	0
B. Lloyd				3	63	2	1.0	37	0	W. Welker					3	50		16.7	39	1
B. Ellington				3	44	1	4.7	20	1	E. Sanders					3	41		13.7	20	1
V. Davis				2	21	1	0.5	14	0											
C. Hyde				2	8		4.0	7	0											
D. Carrier				1	9		9.0	9	0											
TOTAL				27	301	1	1.1	37	2	TOTAL				2	2	318		14.5	49	4
INTERCEPTIONS			NO	YD	S	AVG	ì	LG	TD	INTERCEPTIONS				NO	YDS		AVG		LG	TD
										A. Talib				1	3		3.0		3	0
TOTAL			0		0	0.0)	0	0	TOTAL				1	3		3.0		3	0
PUNTING	NO	Υ	DS	AVG	-	NET	ТВ	IN20	LG	PUNTING		NO		YDS	AVG		NET	ТВ	IN20	LG
A. Lee	5	2	72	54.4	5	0.0	0	1	71	B. Colquitt		4		171	42.8		41.8	0	2	46
TOTAL	5	2	72	54.4	5	0.0	0	1	71	TOTAL		4		171	42.8		41.8	0	2	46
PUNT RETURNS			NO	YDS	A۱	/G	FC	LG	TD	PUNT RETURNS				NO	YDS	A	VG	FC	LG	TD
B. Ellington			1	4	4	.0	2	4	0	I. Burse				3	22		7.3	2	9	0
[OUT OF BOUNDS]			1	0	0	.0	0	0	0											
RETURNS			1	4	4	.0	2	4	0	RETURNS				3	22		7.3	2	9	0
KICKOFF RETURNS			NO	YDS	A۱	/G	FC	LG	TD	KICKOFF RETURNS	S			NO	YDS	A	VG	FC	LG	TD
B. Ellington			1	33	33	.0	0	33	0	I. Burse				1	7		7.0	0	7	0
[TOUCHBACK]			6	0	0	.0	0	_	0	[TOUCHBACK]				3	0		0.0	0	_	. 0
RETURNS			1	33	33	.0	0	33	0	RETURNS				1	7		7.0	0	7	0
San Francisco 49ers	;	Own				Орр			Out	Denver Broncos			Own				Opp.			Out
FUMBLES Fum		Rec.	Yds	TD	FF	Rec.		TD	Bnds		Fum	Lost		Yds	TD	FF	Rec.	Yds	TD	Bnds
										I. Burse	1	0	1	0	0	0	0	0	0	

	F	INAL TEAN	I STATISTICS		
	49ERS	BRONCOS		49ERS	BRONCOS
TOTAL FIRST DOWNS	22	23	FGs - PATs Had Blocked	0-0	0-0
By Rushing	3	6	Net Punting Average	50.0	41.8
By Passing	16	14	TOTAL RETURN YARDAGE (Not Including Kickoffs)	4	25
By Penalty	3	3	No. and Yards Punt Returns	1-4	3-22
	3-13-23%	5-9-56%	No. and Yards Kickoff Returns	1-33	1-7
FOURTH DOWN EFFICIENCY	1-2-50%	0-0-0%	No. and Yards Interception Returns	0-0	1-3
TOTAL NET YARDS	310	419	PENALTIES Number and Yards	6-62	8-75
Total Offensive Plays (inc. times thrown passing)	70	56	FUMBLES Number and Lost	0-0	1-0
Average gain per offensive play	4.4	7.5	TOUCHDOWNS	2	6
NET YARDS RUSHING	62	115	Rushing	0	2
Total Rushing Plays	18	27	Passing	2	4
Average gain per rushing play	3.4	4.3	Interceptions	0	0
Tackles for a loss-number and yards	2-5	1-3	EXTRA POINTS Made-Attempts	2-2	6-6
NET YARDS PASSING	248	304	Kicking Made-Attempts	2-2	6-6
Times thrown - yards lost attempting to pass	6-53	2-14	Passing Made-Attempts	0-0	0-0
Gross yards passing	301	318	FIELD GOALS Made-Attempts	1-2	0-0
PASS ATTEMPTS-COMPLETIONS-HAD INTERCEPTED		27-22-0	RED ZONE EFFICIENCY	1-3-33%	3-3-100%
Avg gain per pass play (inc.# thrown passing)	4.8	10.5	GOAL TO GO EFFICIENCY	1-3-33%	3-3-100%
KICKOFFS Number-In End Zone-Touchbacks	4-3-3	7-7-6	SAFETIES	0	0
PUNTS Number and Average	5-54.4	4-42.8	FINAL SCORE	17	42
Had Blocked	0	0	TIME OF POSSESSION	32:01	27:59

							(Press B	ox Totals)								
PLAYER	UT	Α	TT	S-YDS	I-YDS	PD	FF	FR	PLAYER	UT	Α	TT	S-YDS	I-YDS	PD	FF	FR
B. Marshall	8	0	8	0-0	0-0	1	0	0	N. Irving	2	0	2	0-0	0-0	0	0	0
B. Roby	6	1	7	0-0	0-0	0	0	0	R. Moore	2	0	2	0-0	0-0	0	0	0
D. Ware	4	0	4	3-26	0-0	0	0	0	Q. Carter	1	1	2	0-0	0-0	1	0	0
T. Ward	4	0	4	0-0	0-0	0	0	0	K. Webster	1	1	2	0-0	0-0	0	0	0
C. Harris Jr.	3	0	3	0-0	0-0	2	0	0	L. McCray	1	1	2	0-0	0-0	0	0	0
O. Bolden	3	0	3	0-0	0-0	0	0	0	M. Jackson	1	0	1	1-9	0-0	1	0	0
D. Wolfe	2	1	3	0-0	0-0	0	0	0	C. Nelson	1	0	1	0-0	0-0	0	0	0
V. Miller	2	0	2	2-18	0-0	0	0	0	Q. Smith	1	0	1	0-0	0-0	0	0	0
S. Williams	2	0	2	0-0	0-0	1	0	0	T. Knighton	0	1	1	0-0	0-0	0	0	0
A. Talib	2	0	2	0-0	1-3	1	0	0	TEAM TOTALS	46	6	52	6-53	1-3	6	0	0





Denver 35, San Diego 21

Thursday, Oct. 23, 2014 • 6:25 p.m. MDT • Sports Authority Field at Mile High • Denver

WEATHER: Partly Cloudy, 68°, Wind E 3 mph • **TIME:** 3:05 • **ATTENDANCE:** 76,907

In a meeting between two of the top teams in the NFL, The Denver Broncos extended their lead in the AFC West with a 35-21 victory against the San Diego Chargers on Thursday Night Football at Sports Authority Field at Mile High Stadium in Denver.

The Broncos offense utilized a balanced attack to rack up 425 yards, while the Denver defense collected two sacks and a pair of interceptions to cool down one of the hottest offenses in the NFL.

After a scoreless first quarter, Denver got on the scoreboard with a 2-yard pass from quarterback Peyton Manning to receiver Emmanuel Sanders, capping 7-play drive that covered 69 yards. Manning was a perfect 4-for-4 passing for 62 yards on the drive, including three completions to Sanders.

The Chargers answered with a 13-play touchdown drive that spanned 84 yards and ended when quarterback Philip Rivers found wide receiver Keenan Allen for a 2-yard score.

Denver's offense moved down the field quickly, as Manning completed four of his first five passes on the next drive. With 39 seconds remaining in the first half, Manning dropped an over-the-shoulder pass into the hands of Sanders, who crossed the goal line for a 31-yard touchdown to give Denver a 14-7 lead heading into halftime.

On the third play of the second half, Rivers' pass intended for Allen was intercepted by Denver cornerback Chris Harris Jr. The Broncos would score six plays later when the Manning-to-Sanders connection struck again for a 3-yard touchdown.

The three touchdowns for Sanders represented a career high and tied for the second-most receiving scores in a single game in team history

After another San Diego series ended with a punt, Denver drove 59 yards in four plays before rookie running back Juwan Thompson scored the second touchdown of his career on a 2-yard run, giving the Broncos a 28-7 lead.

San Diego answered with a 12-play touchdown drive to cut Denver's lead to 28-14, but Denver running back Ronnie Hillman rattled off 37-yard jaunt on the following possession to put the Broncos in Chargers territory.

Thompson scored on a 1-yard run four plays later to extend Denver's lead to 35-14.

The Chargers scored another quick touchdown on their next series, but Denver safety Rahim Moore ended the potential comeback when he picked off a deep pass from Rivers with 4:53 left.

Manning completed 25-of-35 passes (71.4%) for 286 yds with three scores (124.2 rtg), while wideout Demaryius Thomas set a team record with his fourth consecutive 100-yard receiving game (8-105).

Linebacker Brandon Marshall paced Denver with 10 tackles, while linebacker Von Miller notched his team-leading ninth sack.

OFFICIALS:

Referee — Terry McAulay (77); Umpire — Bryan Neale (92); Head Linesman — Greg Bradley (98); Line Judge — Tom Stephan (68); Side Judge — James Coleman (95); Field Judge — Dyrol Prioleau (109); Back Judge — Gregory Steed (12); Replay — Ernie Frantz.

DENVER BRONCOS

OFFE	NSF		DEFEN	ISF -	
					D 14/ 1/
WR	12	A. Caldwell	LDE	95	D. Wolfe
WR	88	D. Thomas	DT	92	S. Williams
LT	78	R. Clady	NT	98	T. Knighton
LG	74	O. Franklin	RDE	94	D. Ware
C	66	M. Ramirez	SLB	58	V. Miller
RG	65	L. Vasquez	MLB	56	N. Irving
RT	71	P. Cornick	WLB	54	B. Marshall
TE	80	J. Thomas	LCB	21	A. Talib
WR	10	E. Sanders	RCB	25	C. Harris Jr.
WR	83	W. Welker	SS	43	T. Ward
QB	18	P. Manning	FS	26	R. Moore

BRONCOS SUBSTITUTIONS: P 4 B.Colquitt, K 8 B.McManus, WR 14 C.Latimer, WR 19 I.Burse, RB 22 C.Anderson, RB 23 R. Hillman, CB 29 B.Roby, S 30 D.Bruton, CB 32 T.Carter, CB 36 K.Webster, S 38 Q.Carter, RB 40 J.Thompson, LS 46 A.Brewer, LB 52 C.Nelson, LB 55 L.McCray, LB 57 L.Barrow, C 64 W.Montgomery, T 75 C.Clark, DT 76 M.Austin, TE 84 J.Tamme, TE 85 V.Green, DE 93 Q.Smith, DE 97 M.Jackson. DID NOT PLAY: QB 17 B.Osweiler. INACTIVE: RB 28 M.Ball, CB 31 Q.Bolden, RB 35 K.Bibbs, LB 53 S.Johnson, G 63 B.Garland, T 79 M.Schofield, DT 96 M.Unrein.

SAN DIEGO CHARGERS

OFFE	NSE		DEFEN	ISF-	
OIIL	NOL		DELE	IOL	
WR	13	K. Allen	DE	91	K. Reyes
LT	77	K. Dunlap	LE	94	C. Liuget
LG	78	C. Rinehart	OLB	93	D. Freeney
C	74	R. Ohrnberger	ILB	59	A. Gachkar
RG	63	J. Troutman	ILB	56	D. Butler
RT	76	D. Fluker	OLB	96	J. Johnson
WR	11	E. Royal	LCB	22	J. Varrett
TE	85	A. Gates	RCB	29	S. Wright
WR	80	M. Floyd	SS	38	M. Gilchrist
QB	17	P. Rivers	FS	32	E. Weddle
RB	43	B. Oliver	S	37	J. Addae

CHARGERS SUBSTITUTIONS: P 5 M.Scifres, K 9 N.Novak, WR 16 S.Ajirotutu, CB 20 C.Davis, S 25 R.Stuckey, RB 28 S.Draughn, RB 30 R.Brown, CB 31 R.Marshall, LS 47 M.Windt, LB 52 R.Walker, ILB 53 K.Conner, OLB 58 T.Williams, G 65 C.Watt, DT 72 T.Palepoi, TE 83 J.Phillips, TE 88 D.Johnson, TE 89 L.Green, DE 90 R.Mathews, NT 92 R.Carrethers, NT 98 S.Lissemore, DID NOT PLAY: QB 10 K.Clemens, WR 15 D.Inman, C 60 T.Robinson, T 69 W.Smith INACTIVE: CB 23 S.Williams, RB 24 Ry.Mathews, B 26 B.Flowers, RB 34 D.Brown, ILB 50 M.Te'o, OLB 97 J.Attaochu, OLB 99 C.Law.

		1	2	3	4	OT	TOTAL	FIELD GOALS (made () missed)
VISITOR	San Diego Chargers	0	7	7	7	_	21	
HOME	Denver Broncos	0	14	14	7	_	35	B. McManus 53WL
	Clock							SCUDE

Toom	04	Clock	DLAY DESCRIPTION (Fisher Point) (Prive Info)	SCO	DRE
Team	Qtr	Time	PLAY DESCRIPTION (Extra Point) (Drive Info)	Visitor	Home
BRONCOS	2	13:35	E. Sanders 2 yd. pass from P. Manning (B. McManus kick) (7-69, 3:18)	0	7
CHARGERS	2	3:07	K. Allen 2 yd. pass from P. Rivers (N. Novak kick) (13-84, 7:31)	7	7
BRONCOS	2	0:32	E. Sanders 31 yd. pass from P. Manning (B. McManus kick) (8-74, 2:35)	7	14
BRONCOS	3	10:53	E. Sanders 3 yd. pass from P. Manning (B. McManus kick) (6-51, 2:42)	7	21
BRONCOS	3	7:34	J. Thompson 2 yd. run (B. McManus kick) (5-61, 1:41)	7	28
CHARGERS	3	2:39	A. Gates 4 yd. pass from P. Rivers (N. Novak kick) (12-80, 4:55)	14	28
BRONCOS	4	13:29	J. Thompson 1 yd. run (B. McManus kick) (8-65, 4:10)	14	35
CHARGERS	4	9:31	A. Gates 10 yd. pass from P. Rivers (N. Novak kick) (8-80, 3:58)	21	35

							FIN	AL IN	DIVIDU	IAL STATISTI	CS								
		San	Die	jo Cha	arger	s								Denve	r Bron	cos			
RUSHING		ATT		YDS		AVG		LG	TD	RUSHING			ATT	Υ	DS	AVG		LG	T
B. Oliver		13		36		2.8		23	0	R. Hillman			20	1	109	5.5		37	
P. RIvers		1		17	1	17.0		17	0	J. Thompson			7		24	3.4		5	
R. Brown		1		8		8.0		8	0	E. Sanders			1		6	6.0		6	
										P. Manning			1		0	0.0		0	
										C. Anderson			1		0	0.0		0	
TOTAL		15		61		4.1		23	0	TOTAL			30	1	139	4.6		37	
					TKD/											(D/			
PASSING	ATT	CMP	YD		YD	TD	LG	IN	Rtg.	PASSING	1	ATT	CMP	YDS		'D TD	LG	IN	Rtg
P. Rivers	41	30	25		2/7	3	31	2	92.7	P. Manning		35	25	286		/0 3		0	124.2
TOTAL	41	30	25	2	2/7	3	31	2	92.7	TOTAL		35	25	286	0	/0 3	38	0	124.
PASS RECEIVING			N	0 ۱	/DS	F	VG	LG	TD	PASS RECEIVING	i			N	0	YDS	AVG	LG	TE
K. Allen				9	73		8.1	19	1	E. Sanders					9	120	13.3	38	;
B. Oliver				7	27		3.9	22	0	D. Thomas					8	105	13.1	23	-
A. Gates				5	54		8.0	31	2	R. Hillman					3	29	9.7	16	
M. Floyd				4	58		4.5	26	1	J. Thomas					2	23	11.5	17	
E. Royal				3	29		9.7	15	0	W. Welker					2	5	2.5	5	
L. Green				1	9		9.0	9	0	J. Tamme					1	4	4.0	4	
R. Brown				1	2		2.0	2	0										
TOTAL			3	0 :	252		8.4	31	3	TOTAL				2	5	286	11.4	38	3
INTERCEPTIONS		1	10	YD	S	AVG	ì	LG	TD	INTERCEPTIONS				NO	YDS		/G	LG	TD
										C. Harris Jr.				1	1		.0	1	(
			_		_					R. Moore				1	0		1.0	0	(
TOTAL			0		0	0.0			0	TOTAL				2	1		.5	1	(
PUNTING	NO	YD		AVG		ET	TB	IN20	LG	PUNTING		NO		YDS	AVG	NE.		IN20	
M. Scifres	4	19		49.3		4.8	0	1	58	B. Colquitt		4		162	40.5	39.0		1	
TOTAL	4	19		49.3	44	1.8	0	1	58	TOTAL		4		162	40.5	39.0) 0	1	
PUNT RETURNS		N		YDS	AV		FC	LG	TD	PUNT RETURNS				NO	YDS	AVG	FC	LO	
K. Allen			1	6	6.		3	6	0	I. Burse				2	18	9.0	2	14	
RETURNS			1	6	6.	0	3	6	0	RETURNS				2	18	9.0	2	14	4 (
KICKOFF RETURNS		N	0	YDS	AV	G	FC	LG	TD	KICKOFF RETUR	NS			NO	YDS	AVG	FC	LG	3 TE
[TOUCHBACK]			6	0	0.	0	0	0	0	A. Caldwell				2	64	32.0	0	34	
										[TOUCHBACK]				2	0	0.0	0	(
RETURNS			0	0	0.	0	0	0	0	RETURNS				2	64	32.0	0	34	1 (
San Diego Chargers		0wn				Opp			Out	Denver Broncos			0wn			0p	•		Ou
FUMBLES Fun		Rec.	Yds	TD	FF	Rec.	Yds		Bnds	FUMBLES	Fum		Rec.	Yds	TD		ec. Yo) Bnd:
T. Holliday		1	0	0	0	0			0	T. Richardson	1	1	0	0	0	0	0	0 0	
R. Hillman		0	0	0	0	0			0	S. Havili	0	0	0	0	0	1	0	0 0	
TOTAL	1 2	1	0	0	1	1	0	0	1	TOTAL	1	1	0	0	0	3	2	0 () (

	F	INAL TEAN	I STATISTICS		
	CHARGERS	BRONCOS		CHARGERS	BRONCOS
TOTAL FIRST DOWNS	22	27	FGs - PATs Had Blocked	0-0	0-0
By Rushing	3	9	Net Punting Average	44.8	39.0
By Passing	15	14	TOTAL RETURN YARDAGE (Not Including Kickoffs)	6	19
By Penalty	4	4	No. and Yards Punt Returns	1-6	2-18
THIRD DOWN EFFICIENCY	4-10-40%	8-13-62%	No. and Yards Kickoff Returns	0-0	2-64
FOURTH DOWN EFFICIENCY	1-1-100%	0-0-0%	No. and Yards Interception Returns	0-0	2-1
TOTAL NET YARDS	306	425	PENALTIES Number and Yards	7-77	9-71
Total Offensive Plays (inc. times thrown passing)	58	65	FUMBLES Number and Lost	0-0	2-0
Average gain per offensive play	5.3	6.5	TOUCHDOWNS	3	5
NET YARDS RUSHING	61	139	Rushing	0	2
Total Rushing Plays	15	30	Passing	3	_ 3
Average gain per rushing play	4.1	4.6	EXTRA POINTS Made-Attempts	3-3	5-5
Tackles for a loss-number and yards	3-8	2-2	Kicking Made-Attempts	3-3	5-5
NET YARDS PASSING	245	286	Passing Made-Attempts	0-0	0-0
Times thrown - yards lost attempting to pass	2-7	0-0	FIELD GOALS Made-Attempts	0-0	0-1
Gross yards passing	252	286	RED ZONE EFFICIENCY	3-3-100%	4-4-100%
PASS ATTEMPTS-COMPLETIONS-HAD INTERCEPTE		35-25-0	GOAL TO GO EFFICIENCY	3-3-100%	4-4-100%
Avg gain per pass play (inc.# thrown passing)	5.7	8.2	SAFETIES	0	1
KICKOFFS Number-In End Zone-Touchbacks	4-3-2	6-6-6	FINAL SCORE	21	35
PUNTS Number and Average	4-49.3	4-40.5	TIME OF POSSESSION	29:14	30:46
Had Blocked	0	0	I and the second		

					В	RON	COS	DEFEN	ISIVE STATIS	TICS							
							(Press B	ox Totals)								
PLAYER	UT	Α	TT	S-YDS	I-YDS	PD	FF	FR	PLAYER	UT	Α	TT	S-YDS	I-YDS	PD	FF	FR
B. Marshall	8	2	10	0-0	0-0	1	0	0	D. Wolfe	1	1	2	0.5-1	0-0	0	0	0
A. Talib	6	1	7	0-0	0-0	2	0	0	Q. Carter	1	1	2	0-0	0-0	0	0	0
N. Irving	6	1	7	0-0	0-0	0	0	0	R. Moore	1	0	1	0-0	1-0	2	0	0
B. Roby	4	0	4	0-0	0-0	0	0	0	S. WIlliams	1	0	1	0-0	0-0	0	0	0
C. Harris Jr.	3	1	4	0-0	1-1	1	0	0	M. Austin	1	0	1	0-0	0-0	0	0	0
T. Ward	3	0	3	0-0	0-0	1	0	0	M. Jackson	1	0	1	0-0	0-0	0	0	0
V. Miller	2	0	2	1-5	0-0	0	0	0	K. Webster	1	0	1	0-0	0-0	0	0	0
T. Knighton	1	1	2	0.5-1	0-0	0	0	0	TEAM TOTALS	40	8	48	2-7	2-1	7	0	0





New England 43, Denver 21

Sunday, Nov. 2, 2014 • 4:25 p.m. EST • Gillette Stadium • Foxborough, Mass.

WEATHER: Cloudy, 25°, Wind NW 19 mph • TIME: 3:32 • ATTENDANCE: 68,756

In a rematch of the 2013 AFC Championship game, the Denver Broncos saw their four-game winning streak snapped with a 43-21 loss to the New England Patriots at Gillette Stadium in Foxborough, Mass.

After a snow storm moved out of the area prior to kickoff, both teams battled blustery conditions, with winds gusting to 26 miles per hour, and a pair of interceptions and special teams miscues led to the Broncos' second loss of the season.

The Patriots opened the scoring with a 49-yard field goal by Stephen Gostkowski midway through the first quarter. Denver answered with a nine-play, 80-yard touchdown drive, capped by a 1-yard score by running back Ronnie Hillman to take a 7-3 lead after the first quarter.

After Gostkowski added another field goal early in the second frame to cut Denver's lead to 7-6, Broncos quarterback Peyton Manning threw his first of two interceptions when Patriots defensive end Rob Ninkovich picked off his pass to Demaryius Thomas and returned it to the Denver 34-yard line. The Patriots scored four plays later when quarterback Tom Brady connected with receiver Julian Edelman on a 5-yard touchdown pass.

Denver was forced to punt on its next possession, and after punter Britton Colquitt bobbled the snap to get the kick off, Edelman returned it 84 yards for a touchdown.

The Broncos had an opportunity to cut into the Patriots' 20-7 lead midway through the second quarter, but kicker Brandon McManus' 41-yard field goal attempt hit the right upright.

New England scored again on a 5-yard pass from Brady to running back Shane Vereen with eight seconds remaining in the second quarter to give the Patriots a 27-7 lead entering halftime.

Rookie cornerback Bradley Roby posted his first career interception to open the second half, which led to an 18-yard scoring pass to tight end Julius Thomas. The touchdown gave Manning his 47th consecutive game with a scoring pass to tie Johnny Unitas for third-longest streak all-time.

Gostkowski booted a 45-yard field goal on the next possession, and after Manning threw his second interception, Brady tossed a 10-yard touchdown pass to receiver Brandon LaFell to give New England a 37-14 lead.

Denver reached the end zone for the final time later in the third quarter when Manning threw a 15-yard scoring pass to Hillman.

The Patriots effectively sealed the game with a 14-play, 80-yard touchdown drive, capped by a 1-yard touchdown catch by tight end Rob Gronkowski early in the fourth quarter.

The Broncos stayed alive with a quick drive into Patriots territory but their 4th-and-goal attempt from the 8-yard line was unsuccessful and the 43-21 defecit stood as the final score.

OFFICIALS:

Referee — Walt Anderson (66); Umpire — Jeff Rice (44); Head Linesman — Steve Stelljes (22); Line Judge — Byron Boston (18); Side Judge — Greg Meyer (78); Field Judge — Eugene Hall (103); Back Judge — Terrence Miles (111); Replay — Billy Smith.

DENVER BRONCOS

OFFE	NSF		DEFEN	ISF -	
WR	88	D. Thomas	LDE	95	D. Wolfe
LT	78	R. Clady	DT	92	S. Williams
LG	74	O. Franklin	NT	98	T. Knighton
C	66	M. Ramirez	RDE	94	D. Ware
RG	65	L. Vasquez	SLB	58	V. Miller
RT	71	P. Cornick	MLB	56	N. Irving
TE	80	J. Thomas	WLB	54	B. Marshall
WR	10	E. Sanders	LCB	21	A. Talib
WR	83	W. Welker	RCB	25	C. Harris Jr.
QB	18	P. Manning	SS	43	T. Ward
RB	23	R. Hillman	FS	26	R. Moore

BRONCOS SUBSTITUTIONS: P 4 B.Colquitt, K 8 B.McManus, WR 12 A.Caldwell, WR 14 C.Latimer, WR 19 I.Burse, RB 22 C.Anderson, CB 29 B.Roby, S 30 D.Bruton, CB 31 O.Bolden, CB 32 T.Carter, CB 36 K.Webster, RB 40 J.Thompson, LS 46 A.Brewer, LB 52 C.Nelson, LB 55 L.McCray, LB 57 L.Barrow, C 64 W.Montgomery, T 75 C.Clark,DT 76 M.Austin, TE 84 J.Tamme, DE 93 Q.Smith, DT 96 M.Unrein, DE 97 M.Jackson. DID NOT PLAY: QB 17 B.Osweiler. INACTIVE: RB 28 M.Ball, RB 35 K.Bibbs, S 38 Q.Carter, LB 53 S.Johnson, G 63 B.Garland, T 79 M.Schofield, TE 85 V.Green.

NEW ENGLAND PATRIOTS

OFFE	NSF		DEFEN	ISF-	
WR	19	B. LaFell	LE	50	R. Ninkovich
LT	77	N. Solder	NT	75	V. Wilfork
LG	63	D. Connolly	RE	94	Chr. Jones
C	66	B. Stork	LB	91	J. Collins
RG	62	R. Wendell	LB	54	D. Hightower
RT	76	S. Vollmer	LB	55	A. Ayers
TE	87	R. Gronkowski	LCB	24	D. Revis
WR	11	J. Edelman	RCB	39	B. Browner
QB	12	T. Brady	S	23	P. Chung
RB	35	J. Gray	S	32	D. McCourty
TE	47	M. Hoomanawanui	DB	25	K. Arrington

PATRIOTS SUBSTITUTIONS: K 3 S.Gostkowski, P 6 R.Allen, WR 18 M.Slater, CB 21 M.Butler, CB 26 L.Ryan, DB 27 T.Wilson, S 29 D.Jones, DB 30 D.Harmon, RB 34 S.Vereen, RB 38 B.Bolden, DB 43 N.Ebner, FB 46 J.Develin, LS 48 D.Aiken, LB 52 J.Casillas, LB 59 C.White, OL 61 M.Cannon, OL 67 J.Kline, DL 74 D.Easley, WR 80 D.Amendola, TE 81 T.Wright, WR 84 B.Tyms, DL 97 A.Branch, DL 98 C.Walker. DID NOT PLAY: OB 10 J.Garopollo. INACTIVE: WR 17 A.Dobson, RB 28 J.White, CB 37 A.Dennard, T 65 J.Devey, OL 71 C.Fleming, DL 90 Z.Moore, DE 95 Cha.Jones.

				1	2	3	4	OT.	TOTAL	FIELD GOALS (mad	e () miss	ed)
VISITOR	Den	ver Br	oncos	7	0	14	0	_	21	B. McManus 41RU		
HOME	New	Engla	and Patriots	3	24	10	6	_	43	S. Gostkowski (49)(29)(45)	
Team		Qtr	Clock Time	PLAY DE	SCRIPTIO	N (Extra P	oint) (Driv	e Info)			SC(Visitor	ORE Home
PATRIO [*]	TS	1	7:09	S. Gostl	owski 49	yd. Field G	ioal (4-8,	1:50)			0	3
BRONCO	0S	1	3:54	R. Hillm	an 1 yd. r	un (B.McN	lanus kick	(9-80,	3:15)		7	3
PATRIO [*]	TS	2				yd. Field G			,		7	6
PATRIO [*]	TS	2	11:41	J. Edeln	nan 5 yd. i	bass from	T.Brady (S	Gostkov	wski kick) (4	4-34, 1:53)	7	13
PATRIO [*]	TS	2	8:11	J. Edeln	nan 84 yd.	punt retur	n (S.Gost	kowski k	ick) (. ,	7	20
PATRIO [®]	TS	2	0:08	S. Veree	n 5 yd. pa	iss from T.	Brady (S	. Gostkov	wski kick) (9	9-57, 1:57)	7	27
BRONCO	0S	3	11:06	J.Thoma	as 18 yd. _I	pass from	P.Manning	(B.McN	lanus kick)	(6-57, 2:24)	14	27
PATRIO [*]	TS	3	7:46	S. Gostl	kowski 45	yd. Field G	ioal (12-5	3, 3:20)	,	,	14	30
PATRIO [*]	TS	3	7:27	B. LaFel	l 10 yd. pa	ass from T.	Brady (S.	Gostkow	ski kick) (1-	·10, 0:04)	14	37
BRONCO	OS	3	5:50	R. Hillm	an 15 yd.	pass from	P.Mannin	g (B.Mcl	Manus kick)	(4-72, 1:37)	21	37
PATRIO [*]	TS	4	13:57	R. Gron	kowski 1 y	d. pass fro	om T.Brad	y (pass f	failed) (14-8	0, 6:53)	21	43

							EIN!	AL IMI	וחועוח	IAL STATISTICS								
		n	onvo	r Bro	nene		TIIN/	AL IIVI	טועוענ	IAL STATISTICS		Nov	v Engl	and Da	triote			
			enve														_	
RUSHING		ATT		YDS		AVG		LG	TD	RUSHING		ATT	YE		AVG	L		TI
C. Anderson		3		18		6.0		8	0	J. Gray		12		33	2.8		3	
R. Hillman		10		16		1.6		4	1	S. Vereen		11	3	39	2.6		9	
J. Thompson		2		6		3.0		6	0	T. Brady		2		4	2.0		4	
P. Manning		2		3		1.5		4	0									
TOTAL		17		43		2.5		8	1	TOTAL		25	(66	2.6	1	1	
					TKD/									TKE				
PASSING	ATT	CMP	YD	S	YD	TD	LG	IN	Rtg.	PASSING	ATT	CMP	YDS	YE) TD	LG	IN	Rtg
P. Manning	57	34	43	8	1/9	2	41	2	80.9	T. Brady	53	33	333	1/1	4	26	1	97.4
TOTAL	57	34	43	8	1/9	2	41	2	80.9	TOTAL	53	33	333	1/1	4	26	1	97.
PASS RECEIVING			N	0	YDS	ı	WG	LG	TD	PASS RECEIVING			NO	Y	DS	AVG	LG	TI
E. Sanders			1	0	151	1	5.1	28	0	R. Gronkowski			9		105	11.7	20	
D. Thomas				7	127	1	8.1	41	0	K. Moreno			9	1	89	9.9	26	
R. Hillman				7	47		6.7	15	1	W. Welker			6		53	8.8	18	
C. Anderson				3	33	1	1.0	24	0	E. Decker			5		38	7.6	18	
W. Welker				3	31		0.3	14	0	J. Thomas			2		35	17.5	21	
J. Thomas				2	33		6.5	18	1	J. Develin			2		13	6.5	10	
J. Tamme				1	10		0.0	10	0	o. Dovoiiii			-		10	0.0	10	,
J. Thompson				1	6		6.0	6	0									
TOTAL				4	438		2.9	41	2	TOTAL			33	:	333	10.1	26	4
INTERCEPTIONS			NO	Υſ	19	AVO	2	LG	TD	INTERCEPTIONS			10	YDS	A۱	ıc	LG	TI
B. Roby			1		0	0.0	-	0	0	B. Browner			1	30	30	-	30	
D. HODY					U	0.1	,	U	U	R. Ninkovich			1	11	11		11	ì
TOTAL			1		0	0.0)	0	0	TOTAL			2	41	20		30	ì
PUNTING	NO	YD	ns	AVG		NET	ТВ	IN20	LG	PUNTING	NO		YDS	AVG	NET	т тв	IN20	LO
B. Colquitt	3		35	45.0		17.0	0	0	53	R. Allen	5		223	44.6	34.8		1	
TOTAL	3		35	45.0		17.0	o	0	53	TOTAL	5		223	44.6	34.8		1	
PUNT RETURNS			NO	YDS	۸۱	/G	FC	LG	TD	PUNT RETURNS			NO.	YDS	AVG	FC	LG	
I. Burse			1	9		9.0	1	9	0	J. Edelman			1	84	84.0	0	84	
[DOWNED]			1	0		0.0	0	0	0	D. Amendola			0	04	0.0	2	04	
[TOUCHBACK]			2	0	-	0.0	0	0	0	D. Allicitudia			U	U	0.0	2	U	
RETURNS			1	9).0	1	9	0	RETURNS			1	84	84.0	0	84	
KICKOFF RETURNS		h	NO	YDS	A۱	/G	FC	LG	TD	KICKOFF RETURNS			NO	YDS	AVG	FC	LG	TI
A. Caldwell			3	48	16		0	19	0	D. Amendola			1	22	22.0	0	22	
E. Sanders			1	13	13		0	13	0	[TOUCHBACK]			3	0	0.0	0	0	
O. Bolden			1	12	12		0	12	0	[. 500.157.01.]			-	•	0.0	3	·	
C. Latimer			1	8		3.0	0	8	0									
[TOUCHBACK]			3	0	-	0.0	0	0	0									
RETURNS			6	81	13		0	19	0	RETURNS			1	22	22.0	0	2	
Denver Broncos		Own				Орр			Out	New England Patriots		Own			Ор	n		01
	n Lost	Rec.	Yds	TD	FF	Rec.		TD	Bnds	FUMBLES Fum		Rec.	Yds	TD	oր FF Re		. TN	Bnd
CHMBIES E																		
	1 0	neu. 1	0	0	0	neu.		0	0	TOMBLEO TUN	ı Lust	nec.	ius	10		. Iu	טו פ	Diit

	FI	INAL TEAM	STATISTICS		
	BRONCOS	PATRIOTS		BRONCOS	PATRIOTS
TOTAL FIRST DOWNS	26	29	FGs - PATs Had Blocked	0-0	0-0
By Rushing	2	3	Net Punting Average	17.0	34.8
By Passing	20	22	TOTAL RETURN YARDAGE (Not Including Kickoffs)	9	125
By Penalty	4	4	No. and Yards Punt Returns	1-9	1-84
THIRD DOWN EFFICIENCY	3-11-27%	6-16-38%	No. and Yards Kickoff Returns	6-81	1-22
FOURTH DOWN EFFICIENCY	0-4-0%	1-1-100%	No. and Yards Interception Returns	1-0	2-41
TOTAL NET YARDS	472	398	PENALTIES Number and Yards	10-72	9-71
Total Offensive Plays (inc. times thrown passing)	75	79	FUMBLES Number and Lost	1-0	1-0
Average gain per offensive play	6.3	5.0	TOUCHDOWNS	3	5
NET YARDS RUSHING	43	66	Rushing	1	0
Total Rushing Plays	17	25	Passing	2	4
Average gain per rushing play	2.5	2.6	Punt Returns	0	1
Tackles for a loss-number and yards	0-0	4-6	EXTRA POINTS Made-Attempts	3-3	4-5
NET YARDS PASSING	429	332	Kicking Made-Attempts	3-3	4-4
Times thrown - yards lost attempting to pass	1-9	1-1	Passing Made-Attempts	0-0	0-1
Gross yards passing	438	333	FIELD GOALS Made-Attempts	0-1	3-3
PASS ATTEMPTS-COMPLETIONS-HAD INTERCEPTED		54-33-1	RED ZONE EFFICIENCY	3-4-75%	4-5-80%
Avg gain per pass play (inc.# thrown passing)	7.4	6.1	GOAL TO GO EFFICIENCY	1-2-50%	4-4-100%
KICKOFFS Number-In End Zone-Touchbacks	4-4-3	9-3-3	SAFETIES	0	0
PUNTS Number and Average	3-45.0	5-44.6	FINAL SCORE	21	43
Had Blocked	0	0	TIME OF POSSESSION	30:33	29:27

							-	Press B	ox Totals)								
PLAYER	UT	Α	TT	S-YDS	I-YDS	PD	FF	FR	PLAYER	UT	Α	TT	S-YDS	I-YDS	PD	FF	FF
Γ. Ward	8	0	8	0-0	0-0	0	0	0	B. Roby	2	0	2	0-0	1-0	2	1	(
R. Moore	8	Ō	8	0-0	0-0	Õ	Ō	Ō	K. Webster	2	Ō	2	0-0	0-0	0	0	
. Talib	7	0	7	0-0	0-0	0	0	0	M Jackson	1	1	2	0-0	0-0	ñ	ñ	
). Wolfe	4	1	5	0-0	0-0	0	0	0	V. Miller	i	Ö	1	0-0	0-0	Ô	ñ	
. Marshall	4	1	5	0-0	0-0	0	0	0	Q. Smith	1	0	1	0-0	0-0	1	0	
. Ware	4	0	4	1-1	0-0	0	0	0	T. Knighton	1	0	i	0-0	0-0	Ó	0	
. Harris Jr.	4	0	4	0-0	0-0	0	0	0			-	- 1			0	0	
I. irving	2	2	4	0-0	0-0	0	0	0	M. Austin		0		0-0	0-0	0	U	
C. Nelson	2	1	3	0-0	0-0	0	0	0	TEAM TOTALS	52	6	58	1-1	1-0	3	1	







Denver 41, Oakland 17

Sunday, Nov. 9, 2014 • 1:05 p.m. PST • O.co Coliseum • Oakland

WEATHER: Sunny, 68°, Wind WSW 6 mph • TIME: 3:08 • ATTENDANCE: 54,803

The Denver Broncos overcame a slow start and cruised to their 15th win in their last 16 division games with a 41-17 victory over the Oakland Raiders at O.co Coliseum.

Quarterback Peyton Manning shook off a pair of first half interceptions by throwing five touchdowns in the game—all in a span of less than 17 minutes—as the Broncos racked up 471 yards and the Denver defense limited the winless Raiders to 222 yards.

Manning's first interception came on the third play of the game, as Oakland cornerback D.J. Hayden picked off a pass intended for receiver Emmanuel Sanders near midfield. After a pair of first downs, Raiders kicker Sebastian Janikowski booted a 41-yard field goal to give Oakland an early 3-0 advantage.

The Broncos answered with a pair of field goals from kicker Brandon McManus and led 6-3 early in the second quarter, but a pass from Manning to tight end Julius Thomas was tipped and intercepted at the line of scrimmage by defensive end Justin Tuck, who returned it seven yards to the Denver 12-yard line. Three plays later, Raiders rookie quarterback Derek Carr found receiver Brice Butler in the end zone for a 5-yard touchdown to take a 10-6 lead.

The turning point for Denver came with 3:37 remaining in the first half. Rookie cornerback Bradley Roby collected his second interception in as many games when he picked off Carr near midfield. On the ensuing possession, Manning fired a quick pass on third-and-8 to running back C.J. Anderson, who darted down the sideline, broke a handful of tackles, crossed the field and scored a 51-yard touchdown to give the Broncos a 13-10 lead.

After a quick Oakland three-and-out, the Broncos scored on a 4-play, 62-yard drive capped by a 32-yard touchdown reception by Sanders to give Denver a 20-10 lead entering halftime.

Denver defensive end Malik Jackson forced a fumble on Oakland's first drive of the second half, and cornerback Chris Harris Jr. recovered to set up a 10-yard scoring toss from Manning to Julius Thomas, giving Denver a 27-10 lead.

The Broncos scored on their next two possessions, beginning with a 32-yard touchdown catch by Julius Thomas on a screen pass from Manning. On the following drive, safety T.J. Ward intercepted Carr, and six plays later, Manning connected with Sanders on a 15-yards scoring toss to give Denver a 41-10 lead at the end of the third quarter.

Manning's performance (31-of-44 passing, 70.5%, 340 yards, 5 TDs, 111.9 rtg) represented the ninth five-touchdown game of his career, breaking QB Drew Brees' previous NFL record of eight.

Broncos wide receiver Demaryius Thomas (11 catches, 108 yds.) logged his sixth consecutive 100-yard receiving game, becoming just the ninth player in league history to accomplish that feat.

OFFICIALS:

Referee — Carl Cheffers (51); Umpire — Undrey Wash (96); Head Linesman — Kent Payne (79); Line Judge — Jeff Seeman (45); Side Judge — Greg Meyer (78); Field Judge — Brad Freeman (88); Back Judge — Todd Krukop (30); Replay — Charles Stewart.

DENVER BRONCOS

NSF		DFFFN	ISF -	
				D. Wolfe
78	R. Clady	DT	92	S. Williams
74	O. Franklin	NT	98	T. Knighton
64	W. Montgomery	RDE	94	D. Ware
66	M. Ramirez	SLB	58	V. Miller
65	L. Vasquez	MLB	53	S. Johnson
80	J. Thomas	WLB	54	B. Marshall
10	E. Sanders	LCB	21	A. Talib
83	W. Welker	RCB	25	C. Harris Jr.
18	P. Manning	SS	43	T. Ward
23	R. Hillman	FS	26	R. Moore
	88 78 74 64 66 65 80 10 83 18	88 D. Thomas 78 R. Clady 74 O. Franklin 64 W. Montgomery 66 M. Ramirez 65 L. Vasquez 80 J. Thomas 10 E. Sanders 83 W. Welker 18 P. Manning 23 R. Hillman	88 D. Thomas 78 R. Clady 74 O. Franklin 64 W. Montgomery 66 M. Ramirez 65 L. Vasquez 80 J. Thomas 10 E. Sanders 83 W. Welker 18 P. Manning St. D. D. Thomas 18 S. W. Welker 19 S.	88 D. Thomas LDE 95 78 R. Clady DT 92 74 O. Franklin NT 98 64 W. Montgomery RDE 94 66 M. Ramirez SLB 58 65 L. Vasquez MLB 53 80 J. Thomas WLB 54 10 E. Sanders LCB 21 83 W. Welker RCB 25 18 P. Manning SS 43

BRONCOS SUBSTITUTIONS: P 4 B.Colquitt, K 8 B.McManus, WR 12 A.Caldwell, WR 14 C.Latimer, QB 17 B.Osweiler, WR 19 I.Burse, RB 22 C.Anderson, CB 29 B.Roby, S 30 D.Bruton, CB 31 O.Bolden, CB 36 K.Webster, S 38 Q.Carter, RB 40 J.Thompson, LS 46 A.Brewer, LB 52 C.Nelson, LB 55 L.McCray, LB 57 L.Barrow, G 63 B.Garland, T 75 C.Clark, DT 76 M.Austin, TE 84 J.Tamme, DE 93 Q.Smith, DT 96 M.Unrein, DE 97 M.Jackson, DID NOT PLAY: None. INACTIVE: RB 28 M.Ball, CB 32 T.Carter, RB 35 K.Bibbs, LB 56 N.Irving, T 71 P.Cornick, T 79 M.Schofield, TE 85 V.Green.

OAKLAND RAIDERS

ı	OFFE	NSF		DEFEN	SF-	
ı					_	
l	WR	85	K. Thompkins	RE	94	A. Smith
	LT	72	D. Penn	NT	78	J. Ellis
	LG	69	K. Barnes	LE	91	J. Tuck
	C	61	S. Wisniewski	WLB	55	S. Moore
	RG	77	A. Howard	MLB	56	M. Burris
	RT	71	M. Watson	SLB	52	K. Mack
	TE	87	B. Leonhardt	RCB	23	T. Brown
	WR	18	A. Holmes	LCB	25	D. Hayden
	QB	4	D. Carr	CB	29	B. Ross
	RB	20	D. McFadden	FS	24	C. Woodson
	FB	45	M. Reece	SS	42	L. Asante

RAIDERS SUBSTITUTIONS: P 7 M.King, QB 8 M.Schaub, K 11 S.Janikowski, WR 12 B.Butler, WR 17 D.Moore, WR 19 V.Brown, RB 21 M.Jones-Drew, RB 28 L.Murray, CB 31 N.Thorpe, CB 39 K.McGill, S 41 J.Dowling, FB/RB 49 J.Olawale, LB 51 J.Chaney, LB 57 R.Armstrong, LS 59 J.Condo, G 67 K.Boothe, T 73 M.McCants, TE 81 M.Rivera, WR 89 J.Jones, DT 90 P.Sims, DT 92 S.McGee, DE 95 B.Mayowa, DE 96 D.Autry, DL 98 C.Wilson, DID NOT PLAY: None, INACTIVE: QB 14 M.McGloin, CB 27 C.Rogers, CB 35 C.Chekwa, CB 38 T.Carrie, G 66 G.Jackson, G 70 T.Bergstrom, TE 86 D.Ausberry.

			1	2	3	4	OT.	TOTAL	FIELD GOALS (made	() miss	ed)
	Denver B Oakland I		3 3	17 7	21 0	0 7	_	41 17	B. McManus (20) (28 S. Janikowski (41))	
Team	Qtr	Clock Time	PLAY DE	SCRIPTIO	N (Extra P	oint) (Driv	e Info)			SC(Visitor	ORE Home
RAIDERS	S 1	9:35	S. Janik	owski 41	yd. Field G	oal (9-26,	4:45)			0	3
BRONCO)S 1	4:06	B. McM	anus 20 y	d. Field Go	al (12-73,	5:29)			3	(
BRONCO)S 2	14:22	B. McM	anus 28 y	d. Field Go	al (9-55, 3	3:04)			6	;
RAIDERS	S 2	11:19	B. Butle	r 5 yd. pas	ss from D.	Carr (S. J	lanikows	ki kick) (3-1:	2, 1:20)	6	1
BRONCO)S 2	2:44	C. Ande	rson 51 yo	d. pass fro	m P. Manı	ning (B. I	McManus kid	ck) (3-53, 0:46)	13	1
BRONCO)S 2	0:28	E. Sando	ers 32 yd.	pass from	P. Manni	ng (B. M	cManus kick	(4-62, 1:12)	20	1
BRONCO)S 3	12:43	J. Thom	as 10 yd.	pass from	P. Mannii	ng (B. Mo	Manus kick) (3-18, 1:28)	27	1
BRONCO)S 3	6:52	J. Thom	as 32 yd.	pass from	P. Mannii	ng (B. Mo	Manus kick) (8-81, 4:21)	34	1
BRONCO)S 3	1:01							(6-34, 2:49)	41	1
RAIDERS	S 4	0:48	M. Rive	ra 18 vd. r	ass from	D. Carr (S	. Janikov	vski kick) (8	-97. 3:42)	41	1

						FINA	AI IN		JAL STATISTICS								
		Der	nver E	3ronco:	s	1 1147	AL IIV		JAL GIAIIGIIGG			Oaklaı	nd Rai	iders			
RUSHING C. Anderson R. Hillman J. Thompson E. Sanders B. Osweiler		ATT 13 6 4 1 3		90 13 8 5 2	AVG 6.9 2.2 2.0 5.0 0.7		LG 17 6 5 5 4	TD 0 0 0 0 0 0 0 0	RUSHING D. McFadden M. Jones-Drew L. Murray M. Reece D. Moore K. Thompkins		7 3 2 1 1 1 1 1 15	Y	'DS 14 10 4 3 1 -2 30	AVG 2.0 3.3 2.0 3.0 1.0 -2.0 2.0	-	G 6 6 3 3 1 2 6	TD 0 0 0 0 0
PASSING ATT P. Manning 44 B. Osweiler 5	4 5	CMP 31 2 33	YDS 340 13 353	TKD YD 0/0 0/0 0/0	/ TD 5 0 5	LG 51 9 51	IN 2 0 2	Rtg. 111.9 47.9 105.2	PASSING D. Carr TOTAL	ATT 47 47	CMP 30	YDS 192	2 (KD/ YD TD)/0 2	LG 28	IN 2 2	Rtg. 68.8
PASS RECEIVING D. Thomas J. Thomas E. Sanders C. Anderson W. Welker R. Hillman C. Latimer			NO 11 6 6 4 4 2 1	YDS 108 63 67 73 24 9	1 1 1	VG 9.8 0.5 3.4 8.3 6.0 4.5 9.0	21 32 32 51 13 8	TD 0 2 2 1 0 0	PASS RECEIVING J. Jones M. Rivera D. McFadden V. Brown B. Butler D. Moore L. Murray M. Jones-Drew B. Leonhardt K. Barnes	<u> </u>		N	8 6 4 3 2 1 1 1 1	YDS 20 64 22 20 12 28 7 7 5 1	AVG 2.5 10.7 5.5 6.7 6.0 28.0 7.0 7.0 5.0 1.0	LG 10 25 7 9 7 28 7 7 5	TD 0 1 0 0 0 0 0 0 0 0 0 0
TOTAL INTERCEPTIONS T. Ward B. Roby TOTAL		NO 1 1	1	353 YDS 18 0 18	AV (18.0 0.0 18. 0)	51 LG 18 0 18	TD 0 0 0	TOTAL INTERCEPTIONS J. Tuck D. Hayden TOTAL			NO 1 1 2	YDS 7 -1 6	AVO 7.1 -1.1 3.1)	28 LG 7 -1 7	7D 0 0
PUNTING N B. Colquitt TOTAL	5 5	YDS 226 226	4	VG 5.2 5.2	NET 40.4 40.4	TB 1	IN20 3 3	LG 65 65	PUNTING M. King TOTAL	NO 9 9)	YDS 389 389	43.2 43.2	37.4	TB 0 0	IN20 0 0	LG 54 54
PUNT RETURNS I. Burse [DOWNED] RETURNS		NO 4 1		52 1	AVG 3.0 0.0	FC 4 0	LG 21 0	TD 0 0 0	PUNT RETURNS D. Moore [DOWNED] [TOUCHBACK] RETURNS			NO 1 1 1 1	YDS 4 0 0 4	AVG 4.0 0.0 0.0 4.0	FC 2 0 0 2	LG 4 0 0 4	0 0
KICKOFF RETURNS A. Caldwell [TOUCHBACK] RETURNS		NO 1 2 1		30 3 0	AVG 30.0 0.0 80.0	FC 0 0 0	LG 30 0 30	TD 0 0 0	KICKOFF RETURNS L. Murray [TOUCHBACK] RETURNS			NO 2 6 2	YDS 48 0 48	AVG 24.0 0.0 24.0	FC 0 0	LG 27 0 27	0
Denver Broncos FUMBLES Fum Lo J. Thompson 1 J. Tamme 0 M. Jackson 0 C. Harris Jr. 0 TOTAL 1		Own Rec. Y 0 1 0 0 1	ds 7 0 0 0 0 0	0 0	Opp F Rec. 0 (0 1 (1 1 1	Yds 0 0 0 0 0 0	TD 0 0 0 0 0 0 0	Out Bnds 0 0 0 0	Oakland Raiders FUMBLES Fum K. Barnes 1 K. Mack (0	0	Yds 0 0	TD 0 0 0	1		0 0	

	F	INAL TEAN	I STATISTICS		
	BRONCOS	RAIDERS	1	BRONCOS	RAIDERS
TOTAL FIRST DOWNS	25	10	FGs - PATs Had Blocked	0-0	0-0
By Rushing	7	0	Net Punting Average	40.4	37.4
By Passing	17	9	TOTAL RETURN YARDAGE (Not Including Kickoffs)	70	10
By Penalty	1	1	No. and Yards Punt Returns	4-52	1-4
THIRD DOWN EFFICIENCY	7-15-47%	5-18-28%	No. and Yards Kickoff Returns	1-30	2-48
FOURTH DOWN EFFICIENCY	1-1-100%	0-0-0%	No. and Yards Interception Returns	2-18	2-6
TOTAL NET YARDS	471	222	PENALTIES Number and Yards	12-95	4-37
Total Offensive Plays (inc. times thrown passing)	76	62	FUMBLES Number and Lost	1-0	1-1
Average gain per offensive play	6.2	3.6	TOUCHDOWNS	5	2
NET YARDS RUSHING	118	30	Rushing	0	0
Total Rushing Plays	27	15	Passing	_ 5	2
Average gain per rushing play	4.4	2.0	EXTRA POINTS Made-Attempts	5-5	2-2
Tackles for a loss-number and yards	2-5	2-5	Kicking Made-Attempts	5-5	2-2
NET YARDS PASSING	353	192	FIELD GOALS Made-Attempts	2-2	1-1
Times thrown - yards lost attempting to pass	0-0	0-0	RED ZONE EFFICIENCY	2-4-50%	2-2-100%
Gross yards passing	353	192	GOAL TO GO EFFICIENCY	0-1-0%	0-0-0%
PASS ATTEMPTS-COMPLETIONS-HAD INTERCEPTED		47-30-2	SAFETIES	.0	.0
Avg gain per pass play (inc.# thrown passing)	7.2	4.1	FINAL SCORE	41	1/
KICKOFFS Number-In End Zone-Touchbacks	8-8-6	4-3-2	TIME OF POSSESSION	32:22	27:38
PUNTS Number and Average	5-45.2	9-43.2			
Had Blocked	0	0	I and the second		

					В	NUN	JUS L	JEFER	ISIVE STATIS	1169							
							(Press B	ox Totals)								
PLAYER	UT	Α	TT	S-YDS	I-YDS	PD	FF	FR	PLAYER	UT	Α	TT	S-YDS	I-YDS	PD	FF	FR
B. Marshall	11	2	13	0-0	0-0	1	0	0	R. Moore	2	0	2	0-0	0-0	0	0	0
T. Ward	4	3	7	0-0	1-18	1	0	0	Q. Smith	2	0	2	0-0	0-0	0	0	0
V. Miller	4	3	7	0-0	0-0	0	0	0	A. Talib	1	1	2	0-0	0-0	1	0	0
B. Roby	4	0	4	0-0	1-0	2	0	0	T. Knighton	1	0	1	0-0	0-0	0	0	0
C. Harris Jr.	4	0	4	0-0	0-0	1	0	0	M. Jackson	1	0	1	0-0	0-0	1	0	0
Q. Carter	2	0	2	0-0	0-0	0	0	0	D. Wolfe	1	0	1	0-0	0-0	0	0	0
D. Ware	2	0	2	0-0	0-0	0	0	0	S. Williams	0	1	1	0-0	0-0	0	0	0
S. Johnson	2	0	2	0-0	0-0	0	0	0	TEAM TOTALS	55	15	70	4-20	0-0	7	0	0





St. Louis 22, Denver 7

Sunday, Nov. 16, 2014 • 12 p.m. CST • Edward Jones Dome • St. Louis, Mo.

WEATHER: Indoors • TIME: 3:02 • ATTENDANCE: 59,401

Playing their third consecutive road game, the Denver Broncos struggled to find an offensive rhythm and dropped a 22-7 decision to the St. Louis Rams at the Edward Jones Dome in St. Louis.

For Denver, it was the lowest scoring output since a 7-3 loss to Kansas City in the final game of the 2011 regular season.

St. Louis took the first possession of the game into the red zone, but facing third-and-4 from the Denver 14-yard line, Broncos linebacker Von Miller sacked Rams quarterback Shaun Hill for a 5-yard loss. On fourth down, kicker Greg Zuerlein made a 37-yard field goal to give the Rams the early 3-0 advantage.

Later in the first quarter, after a 10-play drive by Denver ended with a turnover on downs at the St. Louis 37-yard line, Hill launched a 63-yard touchdown pass to wide receiver Kenny Britt to give the Rams a 10-0 lead.

St. Louis extended its lead in the second quarter. Hill led a methodical 11-play, 69-yard drive that took 6:55 off the clock, and Zuerlein capped the drive with a 29-yard field goal to give the Rams a 13-0 advantage.

Denver answered quickly with its best drive of the day, starting with a 23-yard completion from Manning to wide receiver Demaryius Thomas. After a 15-yard completion from Manning to Thomas put Denver in St. Louis territory, Manning found wide receiver Emmanuel Sanders for a 42-yard touchdown pass to cut the Broncos' deficit to 13-7 heading into halftime.

The Broncos opened the second half with a quick first down pass. Three plays later, Manning attempted a pass to Sanders down the sideline, but Sanders was hit by safety Rodney McLeod, who was flagged for unnecessary roughness. The penalty gave Denver a first down at the Rams' 38-yard line, where the drive stalled after a rush for no gain and two incompletions.

Zuerlein added a 22-yard field goal on the Rams' final drive of the third quarter to extend their lead to 16-7.

On the first play of the fourth quarter, Rams linebacker Alec Ogletree picked off a pass from Manning to set up a 55-yard field goal from Zuerlein.

Denver reached St. Louis territory on the following possession, but on fourth-and-4 from the Rams' 28-yard line, Manning was sacked by rookie Aaron Donald.

With 5:30 remaining, Manning threw his second interception of the game. Zuerlein hit a 53-yard field goal, his fifth of the game, with under five minutes remaining to cap the scoring at 22-7.

Despite the loss, Manning (34-of-54 passing for 389 yards, 1 TD, 2 INTs) surpassed 3,000 yards passing on the season, while Thomas (7 catches, 103 yds.) notched his seventh consecutive 100-yard receiving game.

Linebacker Brandon Marshall paced Denver with 15 tackles.

OFFICIALS:

Referee — Tony Corrente (99); Umpire — Dan Ferrell (64); Head Linesman — George Hayward (54); Line Judge — Ron Marinucci (107); Side Judge — Shawn Hochuli (83); Field Judge — Gary Cavaletto (60); Back Judge — Gregory Wilson (119); Replay — Howard Slavin.

DENVER BRONCOS

NSF		DEFEN	ISF -	
			-	
88	D. Thomas	LDE	95	D. Wolfe
78	R. Clady	DT	92	S. Williams
74	O. Franklin	NT	98	T. Knighton
64	W. Montgomery	RDE	94	D. Ware
66	M. Ramirez	SLB	58	V. Miller
65	L. Vasquez	MLB	53	S. Johnson
80	J. Thomas	WLB	54	B. Marshall
10	E. Sanders	LCB	21	A. Talib
83	W. Welker	RCB	25	C. Harris Jr.
18	P. Manning	SS	43	T. Ward
22	C. Anderson	FS	26	R. Moore
	88 78 74 64 66 65 80 10 83 18	88 D. Thomas 78 R. Clady 74 O. Franklin 64 W. Montgomery 66 M. Ramirez 65 L. Vasquez 80 J. Thomas 10 E. Sanders 83 W. Welker 18 P. Manning 22 C. Anderson	88 D. Thomas 78 R. Clady 74 O. Franklin 64 W. Montgomery 66 M. Ramirez 65 L. Vasquez 80 J. Thomas 10 E. Sanders 83 W. Welker 18 P. Manning St LDE DT RDE RDE RDE RDE RDE RDE RDE RDE RDE RCB RCB RCB RCB RCS	88 D. Thomas LDE 95 78 R. Clady DT 92 74 O. Franklin NT 98 64 W. Montgomery RDE 94 66 M. Ramirez SLB 58 65 L. Vasquez MLB 53 80 J. Thomas WLB 54 10 E. Sanders LCB 21 83 W. Welker RCB 25 18 P. Manning SS 43

BRONCOS SUBSTITUTIONS: P 4 B.Colquitt, K 8 B.McManus, WR 12 A.Caldwell, WR 19 I.Burse, RB 28 M.Ball, CB 29 B.Roby, S 30 D.Bruton, CB 31 O.Bolden, CB 36 K.Webster, S 38 Q.Carter, RB 40 J.Thompson, LS 46 A.Brewer, LB 52 C.Nelson, LB 55 L.McCray, LB 57 L.Barrow, G 63 B.Garland, T 71 P.Cornick, T 75 C.Clark, DT 76 M.Austin, TE 84 J.Tamme, DE 93 Q.Smith, DT 96 M.Unrein, DE 97 M.Jackson. DID NOT PLAY: QB 17 B.Osweiler. INACTIVE: WR 14 C.Latimer, RB 23 R.Hillman, CB 32 T.Carter, RB 35 K.Bibbs, LB 51 T.Davis, T 79 M.Schofield, TE 85 V.Green.

ST. LOUIS RAMS

OFFE	NSE		DEFEN	ISF-	
_	_				
WR	81	K. Britt	LDE	97	E. Sims
FB	46	C. Harkey	LDT	99	A. Donald
LT	79	G. Robinson	RDT	90	M. Brockers
LG	76	R. Saffold	RDE	94	R. Quinn
C	63	S. Wells	RLB	33	E. Gaines
RG	69	D. Joseph	MLB	55	J. Laurinaitis
RT	72	J. Barksdale	LLB	52	A. Ogletree
WR	11	T. Austin	LCB	22	T. Johnson
QB	14	S. Hill	RCB	21	J. Jenkins
RB	27	T. Mason	FS	23	R. McCleod
TE	88	L. Kendricks	SS	25	T. McDonald

RAMS SUBSTITUTIONS: K 4 G.Zuerlein, P 6 J.Hekker, WR 12 S.Bailey, WR 13 C.Givens, S 26 M.Barron, S 31 M.Alexander, RB 34 C.Reynolds, RB 36 B.Cunningham, S 38 C.Davis, RB 42 T.Watts, LS 44 J.McQuaide, LB 51 M.McFadden, LB 54 W.Herring, LB 59 K.Toomer, C 61 T.Barnes, G/C 67 B.Jones, T 73 M.Person, TE 89 J.Cook, DL 93 E.Westbrooks, DE 95 W.Hayes, DT 98 K.Langford, DID NOT PLAY: QB 9 A.Davis, RB 30 Z.Stacy, LB 58 J.Dunbar, INACTIVE: WR 10 D.Williams, DB 20 L.Joyner, TE 82 A.Bayer, DT 92 A.Carrington.

			1	2	3	4	OT	TOTAL	FIELD GOALS (mad	le () miss	ed)
VISITOR	Denver B	roncos	0	7	0	0	_	7			
HOME	St. Louis	Rams	10	3	3	6	_	22	G. Zuerlein (37) (29	9) (22) (55)	(53)
Team	Qtr	Clock Time	PLAY DE	SCRIPTIO	N (Extra Po	oint) (Driv	ve Info)			SC(Visitor	ORE Home
RAMS	1	9:14	G. Zuerle	in 37 yd.	Field Goal	(11-61, 5	5:46)			0	3
RAMS	1	1:10	K. Britt 6	3 yd. pas	s from S. I	HÌII (G. Zı	uerlein kid	ck) (1-63, 0:	08)	0	10
RAMS	2	3:57	G. Zuerle	in 29 yd.	Field Goal	(11-69, 6	6:55)	, ,	,	0	13
BRONCO)S 2	2:22	E. Sande	rs 42 vd.	pass from	P. Manni	ing (B. M	cManus kick	(5-80, 1:35)	7	13
RAMS	3	1:41	G. Zuerle	in 22 vd.	Field Goal	(8-48, 4:	:07)		, (, ,	7	16
RAMS	4	11:59	G. Zuerle	in 55 vd.	Field Goal	(7-16, 2:	:56)			7	19
RAMS	4	4:44	G. Zuerle	in 53 vd.	Field Goal	(4-6, 0:3	(9)			7	22

								FIN	A 1 . I A 1		IAL OTATIOTIC	20									
					D			FIN.	AL IN	ועועוע	JAL STATISTIC	58			O4 1 a	.ia Da					
			L	envo	er Bro	ncos									St. Loi	iis Ka	ıms				
RUSHING			ATT		YDS		AVG		LG	TD	RUSHING		1	ATT	YE	-	AV		L(TI
C. Anderson			9		29		3.2		9	0	T. Mason			29	11	13	3.	-	2		(
P. Manning			1		-1		-1.0		-1	0	T. Austin			2		11	5.	5		9	(
											B. Cunningham			2		7	3.			6	(
TOTAL			10		28		2.8		9	0	TOTAL			33	13	31	4.	0	2	7	(
						TKD/	1									TK	D/				
PASSING	1	ATT	CMP	ΥI	os	YD	TD	LG	IN	Rtg.	PASSING	I	ATT C	MP	YDS	Υ	D	TD	LG	IN	Rtg
P. Manning		54	34	3	89	2/20	1	42	2	75.3	S. Hill		29	20	220	3/1	4	1	63	0	102.7
TOTAL		54	34	3	89	2/20	1	42	2	75.3	TOTAL		29	20	220	3/1	4	1	63	0	102.7
PASS RECEIVING	ì			N	10	YDS		AVG	LG	TD	PASS RECEIVIN	G			NC) ,	YDS		AVG	LG	TD
C. Anderson					8	86		10.8	21	0	K. Britt				4	ļ	128	3	32.0	63	1
D. Thomas					7	103		14.7	23	0	B. Cunningham				4	ļ	31		7.8	12	0
E. Sanders					5	102		20.4	42	1	S. Bailey				3	3	26		8.7	10	0
J. Tamme					4	31		7.8	10	0	J. Cook				3	3	19		6.3	9	0
W. Welker					4	28		7.0	13	0	T. Austin				2)	10		5.0	5	0
A. Caldwell					3	31		10.3	15	0	L. Kendricks				2	2	5		2.5	8	0
J. Thomas					2	3		1.5	2	0	T. Mason				1		1		1.0	1	0
J. Thompson					1	5		5.0	5	0	S. Hill				1		0		0.0	0	0
TOTAL				;	34	389		11.4	42	1	TOTAL				20)	220	1	11.0	63	1
INTERCEPTIONS				NO	Υ	DS	ΑV	'G	LG	TD	INTERCEPTIONS	3		1	10	YDS		AVG		LG	TD
											T. Johnson				1	4		4.0		4	0
											A. Ogletree				1	0		0.0		0	0
TOTAL				0		0	0	.0	_	0	TOTAL				2	4		2.0		4	0
PUNTING		NO	ΥI	os	AVG	ì	NET	TB	IN20	LG	PUNTING		NO	,	YDS	AVG	1	NET	TB	IN20	LG
B. Colquitt		5	18	83	36.6	6	34.0	0	1	45	J. Hekker		6		260	43.3	4	3.3	0	4	54
TOTAL		5	18	83	36.6	i	34.0	0	1	60	TOTAL		6		275	43.3	4	3.3	0	4	54
PUNT RETURNS			- 1	NO	YDS	А	VG	FC	LG	TD	PUNT RETURNS	3		- 1	١0	YDS	A۱	/G	FC	LG	TD
I. Burse				1	0		0.0	5	0	0	T. Austin				2	13	6	6.5	3	10	0
RETURNS				1	0	1	0.0	5	0	0	RETURNS				2	13	6	.5	3	10	0
KICKOFF RETUR	NS		-	NO.	YDS	Α	VG	FC	LG	TD	KICKOFF RETUR	RNS			۷0	YDS	A۱	/G	FC	LG	TD
A. Caldwell				2	24	1	2.0	0	14	0	B. Cunningham				2	49	24	1.5	0	25	0
[TOUCHBACK]				5	0		0.0	0	0	0	3										
RETURNS				2	24	1	2.0	0	14	0	RETURNS				2	49	24	.5	0	25	0
Denver Broncos			Own				Ор	D.		Out	St. Louis Rams		n	wn				Opp.			Out
	m	Lost		Yds	TD	FF			TD:	Bnds			Lost R		Yds	TD		Rec.	Yds	TD	Bnds
D. Ware	0	0	0	0	0	1		0 (0	S. Hill	1	0	1	0	0	0	0	0		C
TOTAL	0	0	0	0	0	1		0 (0	TOTAL	1	0	1	0	0	0	0	0		
TOTAL	٠		<u> </u>								TOTAL	'				•		<u> </u>			

	F	INAL TEAN	I STATISTICS		
	BRONCOS	RAMS	1	BRONCOS	RAMS
TOTAL FIRST DOWNS	21	16	FGs - PATs Had Blocked	0-0	0-0
By Rushing	1	4	Net Punting Average	34.0	43.3
By Passing	19	12	TOTAL RETURN YARDAGE (Not Including Kickoffs)	0	17
By Penalty	1	0	No. and Yards Punt Returns	1-0	2-13
THIRD DOWN EFFICIENCY	4-12-33%	6-17-35%	No. and Yards Kickoff Returns	2-24	2-49
FOURTH DOWN EFFICIENCY	0-3-0%	0-0-0%	No. and Yards Interception Returns	0-0	0-0
TOTAL NET YARDS	397	337	PENALTIES Number and Yards	8-62	3-25
Total Offensive Plays (inc. times thrown passing)	66	65	FUMBLES Number and Lost	0-0	1-0
Average gain per offensive play	6.0	5.2	TOUCHDOWNS	1	1
NET YARDS RUSHING	28	131	Rushing	0	0
Total Rushing Plays	10	33	Passing	. 1	. 1
Average gain per rushing play	2.8	4.0	EXTRA POINTS Made-Attempts	1-1	1-1
Tackles for a loss-number and yards	0-0	3-5	Kicking Made-Attempts	1-1	1-1
NET YARDS PASSING	369	206	FIELD GOALS Made-Attempts	0-0	5-5
Times thrown - yards lost attempting to pass	2-20	3-14	RED ZONE EFFICIENCY	0-0-0%	0-3-0%
Gross yards passing	389	220	GOAL TO GO EFFICIENCY	0-0-0%	0-0-0%
PASS ATTEMPTS-COMPLETIONS-HAD INTERCEPTE		29-20-0	SAFETIES FINAL COOPE	U	0
Avg gain per pass play (inc.# thrown passing)	6.6	6.4	FINAL SCORE	04:10	22
KICKOFFS Number-In End Zone-Touchbacks	2-2-0 5-36.6	7-5-5	TIME OF POSSESSION	24:10	35:50
PUNTS Number and Average		6-43.3			
Had Blocked	0	0	T. Control of the Con		

									ISIVE STATIS								
							(Press B	ox Totals)								
PLAYER	UT	Α	TT	S-YDS	I-YDS	PD	FF	FR	PLAYER	UT	Α	TT	S-YDS	I-YDS	PD	FF	FR
B. Marshall	13	2	15	0-0	0-0	0	0	0	S. Williams	3	0	3	0-0	0-0	0	0	0
D. Ware	6	1	7	1-9	0-0	0	1	0	Q. Carter	2	1	3	0-0	0-0	0	0	0
S. Johnson	3	3	6	0-0	0-0	0	0	0	D. Wolfe	2	0	2	1-0	0-0	0	0	0
/. Miller	5	0	5	1-5	0-0	0	0	0	C. Harris	2	0	2	0-0	0-0	0	0	0
R. Moore	5	0	5	0-0	0-0	0	0	0	T. Knighton	1	1	2	0-0	0-0	0	0	C
VI. Austin	5	0	5	0-0	0-0	0	0	0	B. Roby	1	0	1	0-0	0-0	0	0	0
M. Jackson	5	0	5	0-0	0-0	0	0	0	T. Ward	1	0	1	0-0	0-0	0	0	(
A. Talib	2	2	4	0-0	0-0	0	0	0	TEAM TOTALS	56	10	66	3-14	0-0	0	1	(





Denver 39, Miami 36

Sunday, Nov. 23, 2014 • 2:25 p.m. MST • Sports Authority Field at Mile High • Denver

WEATHER: Mostly Cloudy, 39°, Wind Gusts to 16, Wind Chill: 35° • TIME: 3:10 • ATTENDANCE: 76,987

The Denver Broncos scored 22 fourth-quarter points to rally from an 11-point deficit and defeat the Miami Dolphins 39-36 at Sports Authority Field at Mile High in Denver.

Denver utilized its most balanced attack of the season in the win, tallying 249 yards through the air and 201 on the ground.

The Dolphins struck first on their opening drive, as backup running back Daniel Thomas scored on a 3-yard touchdown run.

The Broncos responded on their next drive with a 38-yard field goal from kicker Brandon McManus.

Miami extended its lead to 14-3 when quarterback Ryan Tannehill took a designed run into the end zone for a 1-yard score. Denver found the end zone on its next possession when quarterback Peyton Manning hit wide receiver Demaryius Thomas on

a 5-yard scoring strike.

Tannehill and the Dolphins offense responded with a 10-play, 87-yard touchdown drive that included three fumbles — all recovered by Miami — and a 10-yard scoring pass from Tannehill to receiver Mike Wallace with less than two minutes remaining in the first half.

The Broncos answered with 14-yard touchdown toss from Manning to Thomas. The 8-play, 80-yard drive, highlighted by a 35-yard diving reception by wide receiver Emmanuel Sanders, cut Miami's lead to 21-17 heading into halftime.

The third quarter began with a pair of Denver special teams miscues. After a 12-play drive by Denver stalled at the Miami 15-yard line, McManus' 33-yard field goal attempt bounced off the right upright.

Miami's next possession ended with a punt, but Denver returner Isaiah Burse fumbled at the Denver 12-yard line. The Dolphins recovered, and four plays later, Tannehill found wide receiver Jarvis Landry for a 5-yard touchdown to extend Miami's lead to 28-17.

Manning again connected with Thomas on a 5-yard touchdown completion early in the fourth quarter, and the Broncos successfully converted the 2-point attempt to trim Miami's lead to 28-25.

Minutes later, Denver drove back into Miami territory. This time, Denver turned to its ground game, and running back C.J. Anderson scampered 10 yards into the end zone to give the Broncos their first lead of the game, 32-28, with 5:01 remaining.

On the third play of the Dolphins' next possession, Tannehill attempted a pass to Landry, but the pass was tipped by Broncos cornerback Chris Harris Jr. and intercepted by safety T.J. Ward, who returned it 37 yards to the Denver 8-yard line. That set up a 2-yard touchdown pass from Manning to Welker to give Denver a 39-28 lead.

The Dolphins added another touchdown and a 2-point conversion, but Denver recovered the ensuing onside kick to secure the victory.

Anderson ran for 167 yards and one touchdown on 27 carries, while Manning completed 28-of-35 passes (80.0%) for 257 yards and 4 touchdowns (135.4 rtg.) in the win.

OFFICIALS:

Referee — Jeff Triplette (42); Umpire — Butch Hannah (40); Head Linesman — John McGrath (5); Line Judge — Jeff Bergman (32); Side Judge — Boris Cheek (41); Field Judge — Alex Kemp (55); Back Judge — Steve Freeman (133); Replay — Mike Wimmer.

DENVER BRONCOS

NSF		DEFEN	ISF -	
88	D. Thomas	LDE	95	D. Wolfe
85	V. Green	NT	98	T. Knighton
78	R. Clady	RDE	97	M. Jackson
74	O. Franklin	SLB	58	V. Miller
64	W. Montgomery	MLB	57	L. Barrow
66	M. Ramirez	WLB	54	B. Marshall
65	L. Vasquez	LCB	21	A. Talib
71	P. Cornick	RCB	25	C. Harris Jr.
10	E. Sanders	CB	29	B. Roby
18	P. Manning	SS	43	T. Ward
22	C. Anderson	FS	26	R. Moore
	88 85 78 74 64 66 65 71 10 18	88 D. Thomas 85 V. Green 78 R. Clady 74 O. Franklin 64 W. Montgomery 66 M. Ramirez 65 L. Vasquez 71 P. Cornick 10 E. Sanders 18 P. Manning 22 C. Anderson	88 D. Thomas	88 D. Thomas LDE 95 85 V. Green NT 98 78 R. Clady RDE 97 74 O. Franklin SLB 58 64 W. Montgomery MLB 57 66 M. Ramirez WLB 54 65 L. Vasquez LCB 21 71 P. Cornick RCB 25 10 E. Sanders CB 29 18 P. Manning SS 43

BRONCOS SUBSTITUTIONS: P 4 B.Colquitt, K 8 B.McManus, WR 12 A.Caldwell, WR 14 C.Latimer, WR 19 I.Burse, RB 27 J.Stewart, S 30 D.Bruton, CB 31 O.Bolden, CB 36 K.Webster, CB 38 Q.Carter, RB 40 J.Thompson, LS 46 A.Brewer, LB 51 T.Davis, LB 52 C.Nelson, LB 53 S.Johnson, LB 55 L.McCray, G 63 B.Garland, WR 83 W.Welker, TE 84 J.Tamme, DT 92 S.Williams, DE 93 Q.Smith, DE 94 D.Ware, DT 96 M.Unrein. DID NOT PLAY: QB 17 B.Osweiler. IMACTIVE: RB 23 R.Hillman, RB 28 M.Ball, CB 32 T.Carter, T 75 C.Clark, DT 76 M.Austin, T 79 M.Schofield, TE 80 J.Thomas.

MIAMI DOLPHINS

OFFEN	NSF		DEFEN	ISF-	
OIIL	IOL		DELLE	IOL	
WR	82	B. Hartline	LE	91	C. Wake
LT	70	J. James	DT	98	J. Odrick
LG	67	D. Colledge	DT	90	E. Mitchell
C	64	S. Satele	RE	50	O. Vernon
RG	51	M. Pouncey	CB	27	J. Wilson
RT	63	D. Thomas	LB	55	K. Misi
TE	80	D. Sims	LB	53	J. Jenkins
WR	11	M. Wallace	CB	21	B. Grimes
QB	17	R. Tannehill	CB	22	J. Taylor
RB	26	L. Miller	S	25	L. Delmas
WR	14	J. Landry	S	20	R. Jones

DOLPHINS SUBSTITUTIONS: P 2 B.Fields, K 9 C.Sturgis, WR 10 B.Gibson, WR 18 R.Matthews, RB 30 Da.Thomas, RB 33 L.James, RB 34 D.Williams, S 35 W.Aikens, CB 40 L.Rose, S 44 J.Kovacs, LB 52 P.Wheeler, LB 57 J.Tripp, LB 58 C.McCain, G 66 S.Smith, T 74 J.Fox, DE 78 T.Fede, DE 79 D.Shelby, TE 89 G.Hoskins, LS 92 J.Denney, LB 93 J.Trusnik, DT 94 R.Starks, DE 95 D.Jordan, LB 97 K.Sheppard. DID NOT PLAY: OB 8 M.Moore. INACTIVE: CB 24 C.Finnegan, CB 32 J.Brown, TE 42 C.Clay, LB 56 J.Freeny, G 75 N.Garner, DT 76 A.Johnson, G 77 B.Turner.

				1	2	3	4	OT	TOTAL	FIELD GOALS (made	() miss	ed)
VISITOR	Miai	mi Do	Iphins	7	14	7	8	_	36			
HOME	Den	ver Bı	roncos	3	14	0	22	_	39	B. McManus (38) 33	RU	
Team		Qtr	Clock Time	PLAY DI	SCRIPTION	l (Extra P	oint) (Driv	re Info)			SC(Visitor	ORE Home
DOLPHI	INS	1	11:22	Da. Tho	mas 3 yd. i	run (C. St	urgis kick) (8-80, 3	:39)		7	0
BRONC	0S	1	4:10	B. McM	anus 38 yd	. Field Go	al	,	,		7	3
DOLPHI	INS	2	12:53	R. Tann	ehill 1 yd. r	un (C. St	urgis) (8-4	47, 3:47)			14	3
BRONC	0S	2	7:08	D. Thon	nas 5 yd. p	ass from	P. Mannin	g (B. Mcl	Manus kick)	(11-77, 5:45)	14	10
DOLPHI	INS	2	1:54	M. Wall	ace 10 yd.	pass fron	n R. Tanne	ehill (C. St	turgis kick)	(10-87, 5:14)	21	10
BRONC	0S	2	0:10	D. Thon	nas 14 yd.	pass from	n P. Manni	ing (B. Mo	Manus kick	k) (8-80, 1:42)	21	17
DOLPHI	INS	3	2:11						gis kick) (4-		28	17
BRONC	0S	4	14:09	D. Thon	nas 5 yd. p	ass from	P. Mannin	g (P. Man	ining-E. Sar	nders pass) (9-60, 3:02)	28	25
BRONC	0S	4	5:01		rson 10 yd						28	32
BRONC	08	4	3:13	W. Welk	er 2 yd. pa	ss from F	P. Manning	(B. McN	lanus kick)	(2-8, 0:17)	28	39
DOLPHI	INS	4	1:34	J. Landı	ry 1 yd. pas	s from R	. Tannehil	l (L. Mille	r run) (9-84	l, 1:39)	36	39



								FIN	AL IN	DIVID	JAL STATISTICS									
			Mia	ami	Dolp	hins				J.11.5)enve	r Bror	icos			
RUSHING			ATT		YDS		AVG		LG	TD	RUSHING		А	TT	YI	os	AVG	L	G	TI
L. Miller			12		59	-	4.9		22	0	C. Anderson			27		67	6.2		26	-
Da. Thomas			3		19		6.3		10	1	J. Thompson			5		33	6.6		21	
R. Tannehill			4		15		3.8		8	i	E. Sanders			1		3	3.0	-	3	
L. James			2		4		2.0		3	0	P. Manning			2		-2	-1.0		-1	
TOTAL			21		97		4.6		22	2	TOTAL			35		01	5.7		26	
						TKD/										TI	(D/			
PASSING	ATT		СМР	YD		YD	TD	LG	IN	Rtg.	PASSING	ATT	r ci	ИP	YDS		D TD	LG	IN	Rtq
R. Tannehill	36	•	26	22	-	/12	3	21	1	104.9	P. Manning	35		28	257		/8 4	35	0	135.
TOTAL	36		26	22		/12	3	21	1	104.9	TOTAL	35	-	28	257		/8 4	35	Õ	135.
PASS RECEIVING				N		DS		/G	LG	TD	PASS RECEIVING	-	_		N(YDS	AVG	LG	
J. Landry					0 i 7	50		7.1	20	2	D. Thomas				10		87	8.7	21	
B. Gibson					5	42		3.4	13	0	E. Sanders				(-	125	13.9	35	
M. Wallace					ა 4	35	-	3.8	11	1	C. Anderson				2	-	28	7.0	33 9	
					4	31			16	0					4		20 18		6	
D. Sims						39		7.8 9.5	21	0	W. Welker						-1	4.5	ი -1	
B. Hartline					2					-	J. Tamme					l	-1	-1.0	-1	
R. Matthews					2	24		2.0	18	0										
L. Miller					1	8	-	3.0	8	0										
D. Williams					1	-1		0.1	-1	0										
TOTAL				2	6	228	8	8.8	21	3	TOTAL				28	3	257	9.2	35	4
INTERCEPTIONS			N	0	YD	S	AVG		LG	TD	INTERCEPTIONS			N	0	YDS	AV		LG	TE
				_		_				_	T. Ward				1	37	37.		37	1
TOTAL				0		0	0.0		_	0	TOTAL				1	37	37.		37	- (
PUNTING	N		YDS		AVG	N	ET	TB	IN20	LG	PUNTING		NO	1	/DS	AVG	NET		IN20	
B. Fields		3	160		53.3	4	9.3	0	1	55	B. Colquitt		1		45	45.0	28.0	0	() 4
TOTAL		3	160		53.3	49	9.3	0	1	55	TOTAL		1		45	45.0	28.0	0	() 45
PUNT RETURNS			NO		YDS	AV	G	FC	LG	TD	PUNT RETURNS			1	10	YDS	AVG	FC	LO	
J. Landry			1		17	17.	0	0	17	0	I. Burse				3	12	4.0	0	12	
RETURNS			1		17	17.	0	0	17	0	RETURNS				3	12	4.0	0	12	2 (
KICKOFF RETURI	NS		NO		YDS	AV	G	FC	LG	TD	KICKOFF RETURNS	3		1	10	YDS	AVG	FC	L	G TE
D. Williams			1		20	20.	0	0	20	0	O. Bolden				3	100	33.3	0	40	0 (
J. Landry			1		20	20.	0	0	20	0	[TOUCHBACK]				2	0	0.0	0	(0 (
[TOUCHBACK]			5	,	0	0.	0	0	0	0										
RETURNS			2	2	40	20.	0	0	20	0	RETURNS				3	100	33.3	0	40	0 (
Miami Dolphins		0	wn				Opp.			Out	Denver Broncos		Ow	n			Opp).		Ou
	m Los	t R	lec. Y	/ds	TD	FF	Rec.	Yds	TD	Bnds	FUMBLES Fur	n L	ost Re	c.	Yds	TD	FF Re		s TI) Bnd:
B. Gibson	2	0	0	0	0	0	0	0	0	2	I. Burse	1	1	0	0	0	0	0	-) (
R. Matthews	1	0	0	0	0	0	0	0	0	0	C. Harris Jr.	0	0	0	0	0	1	0	0 () (
L. Miller	0	0	1	0	0	0	0	0	0	0	B. Marshall	0	0	0	0	0	1	0	0 () (
D. Williams	0	0	0	0	0	1	0	0	0	0	A. Talib	0	0	0	0	0	1	0	0 (0
J. Denney	0	0	0	0	0	0	1	0	0	0										
									-											

	F	INAL TEAI	M STATISTICS		
	DOLPHINS	BRONCOS		DOLPHINS	BRONCOS
TOTAL FIRST DOWNS	25	29	FGs - PATs Had Blocked	0-0	0-0
By Rushing	5	10	Net Punting Average	49.3	28.0
By Passing	17	15	TOTAL RETURN YARDAGE (Not Including Kickoffs)	17	49
By Penalty	3	4	No. and Yards Punt Returns	1-17	3-12
THIRD DOWN EFFICIENCY	4-8-50%	9-13-69%	No. and Yards Kickoff Returns	2-40	3-100
FOURTH DOWN EFFICIENCY	1-1-100%	1-1-100%	No. and Yards Interception Returns	0-0	1-37
TOTAL NET YARDS	313	450	PENALTIES Number and Yards	6-50	9-98
Total Offensive Plays (inc. times thrown passing)	59	71	FUMBLES Number and Lost	3-0	1-1
Average gain per offensive play	5.4	6.3	TOUCHDOWNS	5	5
NET YARDS RUSHING	97	201	Rushing	2	1
Total Rushing Plays	21	35	Passing	_ 3	_ 4
Average gain per rushing play	4.6	5.7	EXTRA POINTS Made-Attempts	5-5	5-5
Tackles for a loss-number and yards	2-6	1-1	Kicking Made-Attempts	4-4	4-4
NET YARDS PASSING	216	249	Passing Made-Attempts	0-0	1-1
Times thrown - yards lost attempting to pass	1-12	1-8	Rushing Made-Attempts	1-1	0-0
Gross yards passing	228	257	FIELD GOALS Made-Attempts	0-0	1-2
PASS ATTEMPTS-COMPLETIONS-HAD INTERCEPTE		35-28-0	RED ZONE EFFICIENCY	5-5-100%	5-8-63%
Avg gain per pass play (inc.# thrown passing)	5.8	6.9	GOAL TO GO EFFICIENCY	5-5-100%	3-3-100%
KICKOFFS Number-In End Zone-Touchbacks	6-5-2	7-7-5	SAFETIES	0	0
PUNTS Number and Average	3-53.3	1-45.0	FINAL SCORE	36	39
Had Blocked	0	0	TIME OF POSSESSION	25:43	34:17

								Drace R	ox Totals)								
PLAYER	UT	Α	TT	S-YDS	I-YDS	PD	FF	FR	PLAYER	UT	Α	TT	S-YDS	I-YDS	PD	FF	FR
R. Moore	5	1	6	0-0	0-0	0	0	0	D. Ware	2	0	2	0-0	0-0	0	0	0
C. Harris Jr.	5	0	5	0-0	0-0	1	1	0	A. Talib	2	0	2	0-0	0-0	0	1	0
B. Roby	4	0	4	0-0	0-0	1	0	0	O. Bolden	2	0	2	0-0	0-0	0	0	0
K. Webster	4	0	4	0-0	0-0	0	0	0	D. Wolfe	1	1	2	0-0	0-0	0	0	0
T. Knighton	3	0	3	1-12	0-0	0	0	0	V. Miller	1	0	1	0-0	0-0	0	0	0
M. Jackson	3	0	3	0-0	0-0	0	0	0	S. Williams	1	0	1	0-0	0-0	0	0	0
T. Ward	2	1	3	0-0	1-37	2	0	0	Q. Smith	1	0	1	0-0	0-0	0	0	0
B. Marshall	2	1	3	0-0	0-0	0	1	0	TEAM TOTALS	39	4	43	1-12	1-37	4	3	0





Denver 29, Kansas City 16

Sunday, Nov. 30, 2014 • 7:32 p.m. CST • Arrowhead Stadium • Kansas City, Mo.

WEATHER: Cloudy, 27°, Wind N 18 mph • TIME: 3:05 • ATTENDANCE: 76,894

The Denver Broncos used a powerful rushing attack and stingy defense to defeat the Kansas City Chiefs 29-16 in front of a crowd of 76,894 in Arrowhead Stadium in Kansas City.

The victory gave the Broncos their 11th consecutive road win over a division opponent and kept their late-season lead in the AFC west race.

The Broncos, who never trailed in the game, jumped out to a 7-0 lead midway through the first quarter on a 23-yard touchdown pass from Peyton Manning to wide receiver Demaryius Thomas.

Denver followed up with another touchdown minutes later as Manning found running back C.J. Anderson over the middle for a 15-yard scoring strike.

In the first quarter, the Broncos' offense converted 5-of-5 third down attempts, scoring touchdowns on two of them, while the Denver defense limited the Chiefs to negative-10 yards.

After Denver's first drive of the second quarter appeared to end with a quick three-and-out, special teams captain David Bruton Jr. took a direct snap for 13 yards around the left end for a first down. The successful fake punt attempt led to a 22-yard field goal by kicker Connor Barth to extend Denver's advantage to 17-0.

The Chiefs responded on their next possession, moving into Denver territory with an 11-yard carry by running back Jamaal Charles on fourth-and-1 at midfield. Kansas City quarterback Alex Smith connected with tight end Travis Kelce for a gain of 19 yards before a 20-yard touchdown pass to tight end Anthony Fasano cut the deficit to 17-7.

Denver answered with a 24-yard field goal by Barth to give the Broncos a 20-7 halftime lead.

On the opening possession of the second half, Chiefs linebacker Justin Houston sacked Manning, who fumbled the ball, and Kansas City recovered. Denver's defense held the Chiefs to just two yards before kicker Cairo Santos kicked a 39-yard field goal.

On the first play of Kansas City's next drive, Denver defensive end DeMarcus Ware notched the third interception of his career by catching the deflection of a pass from Smith that defensive tackle Terrance Knighton tipped. The turnover led to a 30-yard field goal by Barth, giving Denver a 23-10 lead.

After Barth knocked in a 33-yard field goal at the start of the fourth quarter, Kansas City scored a touchdown on a 12-yard pass from Smith to Charles. The Chiefs' two-point conversion attempt failed, and Barth hit his team record-tying fifth field goal of the night to cap the scoring at 29-16.

Anderson rushed for a career-high 168 yards on 32 carries (5.3 avg.) and added two catches for 17 yards and one touchdown.

Linebacker Von Miller accounted for two of Denver's six sacks in the game.

OFFICIALS:

Referee — Walt Coleman (65); Umpire — Bill Schuster (129); Head Linesman — Jeff Bergman (32); Line Judge — Michael Spanier (90); Side Judge — Michael Banks (72); Field Judge — Greg Gautreaux (80); Back Judge — Rich Martinez (39); Replay — Louis Nazzaro.

DENVER BRONCOS

OFFE	NSF		DEFEN	ISF -	
WR	88	D. Thomas	LDE	97	D. Wolfe
LT	78	R. Clady	DT	92	S. Williams
LG	74	O. Franklin	NT	98	T. Knighton
C	64	W. Montgomery	RDE	94	D. Ware
RG	66	M. Ramirez	SLB	58	V. Miller
RT	65	L. Vasquez	MLB	53	S. Johnson
TE	85	V. Green	WLB	54	B. Marshall
WR	10	E. Sanders	LCB	29	B. Roby
WR	83	W. Welker	RCB	25	C. Harris Jr.
QB	18	P. Manning	SS	43	T. Ward
RB	22	C. Anderson	FS	26	R. Moore

BRONCOS SUBSTITUTIONS: K 1 C.Barth, P 4 B.Colquitt, WR 12 A.Caldwell, WR 14 C.Latimer, WR 19 I.Burse, RB 27 J.Stewart, S 30 D.Bruton, CB 31 O.Bolden, CB 32 T.Carter, S 38 Q.Carter, RB 40 J.Thompson, LS 46 A.Brewer, LB 51 T.Davis, LB 52 C.Nelson, LB 55 L.McCray, LB 57 L.Barrow, G 63 B.Garland, T 71 P.Cornick, DT 76 M.Austin Jr., TE 84 J.Tamme, DE 93 Q. Smith, DT 96 M.Unrein, DE 97 M.Jackson, DID NOT PLAY: QB 17 B.Osweiler, INACTIVE: CB 21 A.Talib, RB 23 R.Hillman, RB 28 M.Ball, CB 36 K.Webster, T 75 C.Clark, T 79 M.Schofield, TE 80 J.Thomas.

KANSAS CITY CHIEFS

OFFF	NSF		DEFEN	ISF-	
		D. Avery			J. Howard
		E. Fisher	NT	92	D. Poe
LG	75	M. McGlynn	RDE	97	A. Bailey
C	61	R. Hudson	LOLB	50	J. Houston
RG	73	Z. Fulton	LILB	90	J. Mauga
RT	68	R. Harris	RILB	52	J. Johnson
TE	80	A. Fasano	ROLB	91	T. Hali
WR	82	D. Bowe	LCB	23	P. Gaines
WR	13	D. Thomas	RCB	21	S. Smith
QB	11	A. Smith	SS	38	R. Parker
RB	25	J. Charles	FS	39	H. Abdullah

CHIEFS SUBSTITUTIONS: P 2 D.Colquitt, K 5 C.Santos, WR 12 A.Wilson, CB 20 C.Owens, S 24 K.McCray, S 27 K.Coleman, CB 31 M.Cooper, RB 34 K.Davis, RB 35 C.West, FB 42 A.Sherman, LS 43 T.Gafford, S 49 D.Sorensen, LB 51 F.Zombo, LB 53 J.Mays, LB 55 D.Ford, OL 74 J.Linkenbach, OL 79 D.Stephenson, WR 81 J.Avant, WR 85 F.Hammond, TE 87 T.Kelce, DT 94 K.Vickerson, LB/DE 95 J.Martin, DE 99 V.Walker, DID NOT PLAY: QB 10 C.Daniel. INACTIVE: QB 7 A.Murray, CB 30 J.Fleming, C 64 E.Kush, OL 76 L.Duvernay-Tardif, WR 88 J.Hemingway, TE 89 P.Supernaw, DL 98 N.Williams.

				1	2	3	4	ОТ	TOTAL	T	FIELD GOALS (made	() miss	ed)
VISITOR	Denve	er Broi	ncos	14	6	3	6	0	29		C. Barth (22) (24) (30	0) (33) (37	7)
HOME	Kansa	as City	Chiefs	0	7	3	6	0	16		C. Santos (39)		
Team	Q	ltr	Clock Time	PLAY DE	SCRIPTION	l (Extra Po	oint) (Driv	e Info)				SC(Visitor	ORE Home
BRONC	os ·	1	8:57	D. Thom	as 23 yd. r	oass from	P. Manni	ng (C. Ba	rth kick) (8	-74,	, 4:54)	7	0
BRONC	os ·	1	1:58	C. Ander	son 15 yd.	pass from	m P. Manr	ning (C. B	arth kick)	10-	48, 4:46)	14	0
BRONC	OS 2	2	7:14	C. Barth	22 yd. Fiel	d Goal (1	5-63, 7:58	3)	,		<i>'</i>	17	0
CHIEFS		2	3:02	A. Fasan	o 20 yd. pa	ass from a	A. Smith (C. Santos	s kick) (7-6	9, 4	:12)	17	7
BRONC	OS 2	2	0:16	C. Barth	24 yd. Flel	d Goal (1	0-53, 2:46	5)	, ,		,	20	7
CHIEFS	3	3	12:43	C. Santo	s 39 yd. Fi	eld GoaÌ (4-2, 1:17)				20	10
BRONC	0S 3	3	6:16	C. Barth	30 yd. Flel	d Goal (4	-2, 0:58)					23	10
BRONC	0S 4	4	14:44	C. Barth	33 yd. Flel	d Goal (7	-23, 3:06))				26	10
CHIEFS	4	4	11:46	J. Charle	s 12 yd. pa	ass from	A. Smith	pass faile	ed) (7-62, 2	2:58)	26	16
BRONC	0S 4	4	7:33	C. Barth	37 yd. Flel	d Goal (9	-65, 4:13))			,	29	16

						FIN	AL IN	DIVIDL	JAL STATISTIC	S								
		De	enver I	Bronc	os							K	ansas (City C	hiefs			
RUSHING		ATT	Υ	DS	AVG		LG	TD	RUSHING			ATT	YD	S	AVG	L	G	TD
C. Anderson		32	1	68	5.3		20	0	J. Charles			10	3	35	3.5	1	1	0
J. Thompson		10		39	3.9		17	0	A. Smith			5		6	1.2		5	(
D. Bruton Jr.		1		13	13.0		13	0										
P. Manning		2		-6	-3.0		-1	0										
TOTAL		45	2	214	4.8		20	0	TOTAL			15	4	11	2.7	1	1	0
				TK	D/									TK	D/			
PASSING	ATT	CMP	YDS	Y		LG	IN	Rta.	PASSING	A	ATT (CMP	YDS	Υ		LG	IN	Rta.
P. Manning	34	17	179	1/	5 2	23	0	85.3	A. Smith		23	15	153	6/4	3 2	20	1	95.0
TOTAL	34	17	179	1/	5 2	23	0	85.3	TOTAL		23	15	153	6/4	3 2	20	1	95.0
PASS RECEIVING			NO	YD	3	AVG	LG	TD	PASS RECEIVING	G			NO	,	YDS	AVG	LG	TD
E. Sanders			6	7		12.2	23	0	J. Charles				4		24	6.0	12	1
D. Thomas			6	6		10.5	23	1	T. Kelce				3		36	12.0	19	0
C. Anderson			2	1		8.5	15	1	J. Avant				2		30	15.0	19	0
W. Welker			1	1:		12.0	12	0	D. Bowe				2		18	9.0	10	0
V. Green			1	1	_	10.0	10	0	D. Thomas				2		5	2.5	5	0
J. Tamme			1		1	4.0	4	0	D. Averv				1		20	20.0	20	0
o. iaiiiiio			'		7	4.0	7	U	A. Fasano				1		20	20.0	20	1
TOTAL			17	17	9	10.5	23	2	TOTAL				15		153	10.2	20	2
INTERCEPTIONS		N	10	YDS	A۱	IG.	LG	TD	INTERCEPTIONS				NO	YDS	AV	G	LG	TD
D. Ware			1	3		.0	3	0	INTERIOLI TIONO	•			•••	100	A	u	Lu	10
TOTAL			1	3		.0	3	0	TOTAL				2	20	10.	0	20	0
PUNTING	NO	YDS	s <i>i</i>	AVG	NET	ТВ	IN20	LG	PUNTING		NO		YDS	AVG	NET	ТВ	IN20	LG
B. Colquitt	4			34.8	34.8	0	3	48	D. Colquitt		5		218	43.6	35.4		0	
TOTAL	4			4.8	34.8	Ö	3	48	TOTAL		5		218	43.6	35.4	-	Ö	
PUNT RETURNS		N		DS	AVG	FC	LG	TD	PUNT RETURNS				NO '	YDS	AVG	FC	LG	
I. Burse				41	10.3	0	22	0	D. McCluster				1	0	0.0	0	0	
[DOWNED]			1	0	0.0	0	0	0	OUT OF BOUND	121			3	0	0.0	0	0	-
RETURNS			•	41	10.3	0	22	Õ	RETURNS	,0]			1	0	0.0	O	0	-
KICKOFF RETURI	10	N	n vi	DS	AVG	FC	LG	TD	KICKOFF RETUR	2NS			NO '	YDS	AVG	FC	LG	TD
O. Bolden	10			62	20.7	0	25	0	D. Thomas	INO			4	89	22.3	0	31	
C. Latimer				02 14	14.0	0	14	0	K. Davis				3	89	29.7	0	36	
G. Latilliel			1	14	14.0	U	14	U	A. Wilson				ა 1	21	21.0	0	21	
RETURNS			4	76	19.0	0	25	n	RETURNS				•	199	24.9	0	36	-
Denver Broncos		Own	-		Ор			Out	Kansas City Chi	ofe		lwn			Opi	,		Out
	m Lost		Yds	TD	FF Re		TD	Bnds	•	ris Fum	Lost F		Yds	TD	FF Re		TD :	Bnds
P. Manning	1 1	0	0	0	0	0 0		0	D. Avery	1	1	0	0	0	0	0 (
R. Moore	0 0	-	0	0	1	0 0	-	0	M. Cooper	1	1	0	0	0	0	0 (-	-
O. Bolden	0 0	-	0	0	0	1 0	-	0	J. Houston	0	0	0	0	0	1	0 (-
		-	-	0	0	1 0	-	0	K. Coleman	-	-	0	0	0	0	-) 0	-
R Rohy	() ()	()	- ()								- 11							
B. Roby TOTAL	0 0 1 1	0 0	0 0	0	1	2 0		0	TOTAL	0 2	0 2	0	0	0	1	1 (

	FI	INAL TEAN	1 STATISTICS		
	BRONCOS	CHIEFS		BRONCOS	CHIEFS
TOTAL FIRST DOWNS	21	11	FGs - PATs Had Blocked	0-0	0-0
By Rushing	9	2	Net Punting Average	34.8	35.4
By Passing	11	8	TOTAL RETURN YARDAGE (Not Including Kickoffs)	44	0
By Penalty	1	1	No. and Yards Punt Returns	4-41	1-0
THIRD DOWN EFFICIENCY	9-21-43%	1-9-11%	No. and Yards Kickoff Returns	4-76	8-199
FOURTH DOWN EFFICIENCY	2-2-100%	1-2-50%	No. and Yards Interception Returns	1-3	0-0
TOTAL NET YARDS	388	151	PENALTIES Number and Yards	5-32	5-35
Total Offensive Plays (inc. times thrown passing)	80	44	FUMBLES Number and Lost	1-1	2-2
Average gain per offensive play	4.9	3.4	TOUCHDOWNS	2	2
NET YARDS RUSHING	214	41	Rushing	0	0
Total Rushing Plays	45	15	Passing	2	2
Average gain per rushing play	4.8	2.7	EXTRA POINTS Made-Attempts	2-2	1-2
Tackles for a loss-number and yards	6-15	1-4	Kicking Made-Attempts	2-2	1-1
NET YARDS PASSING	174	110	Passing Made-Attempts	0-0	0-1
Times thrown - yards lost attempting to pass	1-5	6-43	FIELD GOALS Made-Attempts	5-5	1-1
Gross yards passing	179	153	RED ZONE EFFICIENCY	1-7-14%	1-1-100%
PASS ATTEMPTS-COMPLETIONS-HAD INTERCEPTE		23-15-1	GOAL TO GO EFFICIENCY	0-2-0%	0-0-0%
Avg gain per pass play (inc.# thrown passing)	5.0	3.8	SAFETIES	0	0
KICKOFFS Number-In End Zone-Touchbacks	8-0-0	4-2-0	FINAL SCORE	29	16
PUNTS Number and Average Had Blocked	4-34.8 0	5-43.6 0	TIME OF POSSESSION	38:47	21:13

									ISIVE STATIS								
							(Press B	ox Totals)								
PLAYER	UT	Α	TT	S-YDS	I-YDS	PD	FF	FR	PLAYER	UT	Α	TT	S-YDS	I-YDS	PD	FF	FF
T. Ward	6	0	6	1-13	0-0	0	0	0	S. Johnson	2	0	2	0-0	0-0	0	0	C
B. Marshall	5	1	6	1-12	0-0	0	0	0	T. Carter	2	0	2	0-0	0-0	0	0	C
V. Miller	3	0	3	2-11	0-0	1	0	0	R. Moore	1	0	1	0-0	0-0	0	1	C
D. Ware	3	0	3	1-1	1-3	1	0	0	B. Roby	1	0	1	0-0	0-0	0	0	1
Q. Carter	3	0	3	1-6	0-0	0	0	0	M. Unrein	1	0	1	0-0	0-0	0	0	C
D. Wolfe	2	0	2	0-0	0-0	0	0	0	T. Knighton	0	1	1	0-0	0-0	1	0	C
C. Harris Jr.	2	0	2	0-0	0-0	1	0	0	TEAM TOTALS	31	2	33	6-43	1-3	4	1	1





Denver 24, Buffalo 17

Sunday, Dec. 7, 2014 • 2:05 p.m. MST • Sports Authority Field at Mile High • Denver

WEATHER: Mostly Sunny, 63°, Wind SE 3 mph • **TIME:** 3:07 • **ATTENDANCE:** 76,913

The Denver Broncos forced three turnovers and posted four sacks on defense to earn a 24-17 win over the Buffalo Bills in front of 76,913 fans at Sports Authority Field at Mile High Stadium in Denver.

The Bills opened the game with a quick first down, and on the next play, former Broncos quarterback Kyle Orton connected with rookie wide receiver Sammy Watkins on a 13-yard completion. Denver's rookie cornerback Bradley Roby, however, dislodged the ball from Watkins after the reception, and safety Rahim Moore recovered.

After the Broncos were unable to score off the turnover, Denver began its next possession with a 38-yard completion from quarterback Peyton Manning to wide receiver Wes Welker. Anderson capped the drive with four consecutive rushes, including a 6-yard touchdown run to give Denver a 7-0 advantage.

Buffalo answered with a 44-yard field goal early in the second quarter to cut the deficit to 7-3.

The Bills got the ball back moments later when Manning was intercepted by cornerback Corey Graham, but Buffalo was unable to earn points from the Manning misfire.

On their next series, the Broncos marched back down the field using their ground attack. Anderson, wide receiver Emmanuel Sanders and running backs Juwan Thompson and Jeremy Stewart combined for 29 yards on 8 carries before Anderson plowed into the end zone for a 1-yard touchdown.

Denver threatened to score again before halftime, but tight end Jacob Tamme fumbled on the Buffalo 8-yard line. The Bills recovered and ran out the clock, giving Denver a 14-3 halftime lead.

The Broncos scored quickly on their first possession of the second half. Thompson notched the longest rushing play of the season for Denver when he jaunted 47 yards on a third-and-1 play. After a 21-yard completion from Manning to Welker, Anderson notched his third rushing score of the game on a 3-yard run.

The next three possessions in the game ended with interceptions. Orton was first picked off by Broncos linebacker Brandon Marshall, and four plays later, Manning was intercepted by Bills cornerback Stephon Gilmore. After a 7-play, 55-yard drive put Buffalo in the red zone, Broncos cornerback Chris Harris Jr. snatched a pass from Orton in the end zone.

Harris Jr.'s interception led to a 50-yard field goal by kicker Connor Barth to give Denver its largest lead of the night, 24-3.

Orton led the Bills on two late touchdown drives but Denver recovered an onside kick with less than a minute remaining to preserve the win.

Anderson's three touchdowns, which represented a career high, provided Denver all the scoring it needed as Manning's 51-game streak with a touchdown pass came to an end.

OFFICIALS:

Referee — Ronald Torbert (62); Umpire — Carl Paganelli (124); Head Linesman — Jim Howey (37); Line Judge — John Hussey (35); Side Judge — Scott Edwards (3); Field Judge — Barry Anderson (20); Back Judge — Greg Yette (38); Replay — Bill Spyksma.

DENVER BRONCOS

OFFE	NSF		DEFEN	ISF -	
WR	88	D. Thomas	LDE	95	D. Wolfe
TE	85	V. Green	DT	92	S. Williams
LT	78	R. Clady	NT	98	T. Knighton
LG	74	O. Franklin	RDE	94	D. Ware
C	64	W. Montgomery	SLB	58	V. Miller
RG	66	M. Ramirez	MLB	53	S. Johnson
RT	65	L. Vasquez	WLB	54	B. Marshall
TE	71	P. Cornick	LCB	21	A. Talib
WR	10	E. Sanders	RCB	25	C. Harris Jr.
QB	18	P. Manning	SS	43	T. Ward
RB	22	C. Anderson	FS	26	R. Moore

BRONCOS SUBSTITUTIONS: K 1 C.Barth, P 4 B.Colquitt, K 8 B.McManus, WR 12 A.Caldwell, RB 27 J.Stewart, CB 29 B.Roby, S 30 D.Bruton, CB 31 O.Bolden, CB 32 T.Carter, RB 40 J.Thompson, LS 46 A.Brewer, LB 51 T.Davis, LB 52 C.Nelson, LB 55 L.McCray, LB 57 L.Barrow, G 63 B.Garland, DT 76 M.Austin, WR 83 W.Welker, TE 84 J.Tamme, DE 93 Q.Smith, DT 96 M.Unrein, DE 97 M.Jackson. DID NOT PLAY: QB 17 B.Osweiler, TE 80 J.Thomas. INACTIVE: WR 14 C.Latimer, RB 23 R.Hillman, RB 28 M.Ball, CB 36 K.Webster, S 38 Q.Carter, T 75 C.Clark, T 79 M.Schofield.

BUFFALO BILLS

OFFE	MCE		DEFEN	IQF_	
OIIL	INOL		DELLE	IOL	
WR	10	R. Woods	LDE	94	Ma. Williams
LT	77	C. Glenn	DT	95	K. Williams
LG	60	K. Urbik	DT	99	M. Dareus
C	70	E. Wood	RDE	55	J. Hughes
RG	79	E. Pears			P. Brown
RT	66	S. Henderson	MLB	51	B. Spikes
TE	48	M. Gray	SLB	53	N. Bradham
QB	18	K. Orton	LCB	20	C. Graham
RB	22	F. Jackson	DS	25	D. Searcy
TE	85	L. Smith	DS	23	A. Williams
WR	14	S. Watkins	RCB	24	S. Gilmore

BILLS SUBSTITUTIONS: K 2 D.Carpenter, K 4 J.Gay, P 6 C.Schmidt, WR 11 M.Thigpen, WR 15 C.Hogan, RB 26 A.Dixon, S 27 D.Williams, CB 29 R.Cockrell, CB 33 R.Brooks, RB 35 B.Brown, CB 37 N.Robey, LB 54 L.Dean, LB 56 K.Rivers, LB 57 T.Powell, LS 65 G.Sanborn, G 68 C.Richardson, T 75 C.Hairston, WR 81 M.Easley, TE 84 S.Chandler, WR 88 M.Goodwin, DE 91 M.Lawson, DT 96 S.Charles, DT 97 C.Bryant. DID NOT PLAY: QB 3 E.Manuel. INACTIVE: WR 19 Mi.Williams, S 30 B.Rambo, FB 38 F.Summers, LB 58 R.Johnson, T 71 C.Kouandjio, TE 89 C.Gragg, DE 92 J.Wynn.

BRONCOS 1 2:43 C. Anderson 6 yd. run (C. Barth kick) (5-61, 2:52) 0 BILLS 2 11:51 D. Carpenter 44 yd. Field Goal (12-55, 5:52) 3 BRONCOS 2 3:26 C. Anderson 1 yd. run (C. Barth kick) (10-60, 5:27) 3 BRONCOS 3 12:01 C. Anderson 3 yd. run (C. Barth kick) (5-80, 2:59) 3 BRONCOS 3 1:07 C. Barth 50 yd. Field Goal (8-28, 3:49) 3 BILLS 4 10:46 C. Hogan 14 yd. pass from K. Orton (D. Carpenter kick) (13-80, 5:21) 10	HOME Denver Broncos 7 7 10 0 0 24 C. Barth (50) Team Qtr Clock Time PLAY DESCRIPTION (Extra Point) (Drive Info) State of Control of C	ed)	e () misse	FIELD GOALS (made	TOTAL	OT	4	3	2	1			
Team Qtr Time Clock Time PLAY DESCRIPTION (Extra Point) (Drive Info) SCORE Visitor Number of Head Point BRONCOS 1 2:43 C. Anderson 6 yd. run (C. Barth kick) (5-61, 2:52) 0 BILLS 2 11:51 D. Carpenter 44 yd. Field Goal (12-55, 5:52) 3 BRONCOS 2 3:26 C. Anderson 1 yd. run (C. Barth kick) (10-60, 5:27) 3 BRONCOS 3 12:01 C. Anderson 3 yd. run (C. Barth kick) (5-80, 2:59) 3 BRONCOS 3 1:07 C. Barth 50 yd. Field Goal (8-28, 3:49) 3 BILLS 4 10:46 C. Hogan 14 yd. pass from K. Orton (D. Carpenter kick) (13-80, 5:21) 10	Team Qtr Clock Time PLAY DESCRIPTION (Extra Point) (Drive Info) Stream Visitor BRONCOS 1 2:43 C. Anderson 6 yd. run (C. Barth kick) (5-61, 2:52) 0 BILLS 2 11:51 D. Carpenter 44 yd. Field Goal (12-55, 5:52) 3 BRONCOS 2 3:26 C. Anderson 1 yd. run (C. Barth kick) (10-60, 5:27) 3 BRONCOS 3 12:01 C. Anderson 3 yd. run (C. Barth kick) (5-80, 2:59) 3 BRONCOS 3 1:07 C. Barth 50 yd. Field Goal (8-28, 3:49) 3 BILLS 4 10:46 C. Hogan 14 yd. pass from K. Orton (D. Carpenter kick) (13-80, 5:21) 10			. ,		-		-	3	0			
Team Qtr Time PLAY DESCRIPTION (Extra Point) (Drive Info) Visitor Ho BRONCOS 1 2:43 C. Anderson 6 yd. run (C. Barth kick) (5-61, 2:52) 0 BILLS 2 11:51 D. Carpenter 44 yd. Field Goal (12-55, 5:52) 3 BRONCOS 2 3:26 C. Anderson 1 yd. run (C. Barth kick) (10-60, 5:27) 3 BRONCOS 3 12:01 C. Anderson 3 yd. run (C. Barth kick) (5-80, 2:59) 3 BRONCOS 3 1:07 C. Barth 50 yd. Field Goal (8-28, 3:49) 3 BILLS 4 10:46 C. Hogan 14 yd. pass from K. Orton (D. Carpenter kick) (13-80, 5:21) 10	Team Qtr Time PLAY DESCRIPTION (Extra Point) (Drive Info) Visitor BRONCOS 1 2:43 C. Anderson 6 yd. run (C. Barth kick) (5-61, 2:52) 0 BILLS 2 11:51 D. Carpenter 44 yd. Field Goal (12-55, 5:52) 3 BRONCOS 2 3:26 C. Anderson 1 yd. run (C. Barth kick) (10-60, 5:27) 3 BRONCOS 3 12:01 C. Anderson 3 yd. run (C. Barth kick) (5-80, 2:59) 3 BRONCOS 3 1:07 C. Barth 50 yd. Field Goal (8-28, 3:49) 3 BILLS 4 10:46 C. Hogan 14 yd. pass from K. Orton (D. Carpenter kick) (13-80, 5:21) 10			C. Barth (50)	24	0	0	10	7	7	roncos	Denver B	HOME
BRONCOS 1 2:43 C. Anderson 6 yd. run (C. Barth kick) (5-61, 2:52) 0 BILLS 2 11:51 D. Carpenter 44 yd. Field Goal (12-55, 5:52) 3 BRONCOS 2 3:26 C. Anderson 1 yd. run (C. Barth kick) (10-60, 5:27) 3 BRONCOS 3 12:01 C. Anderson 3 yd. run (C. Barth kick) (5-80, 2:59) 3 BRONCOS 3 1:07 C. Barth 50 yd. Field Goal (8-28, 3:49) 3 BILLS 4 10:46 C. Hogan 14 yd. pass from K. Orton (D. Carpenter kick) (13-80, 5:21) 10	BRONCOS 1 2:43 C. Anderson 6 yd. run (C. Barth kick) (5-61, 2:52) 0 BILLS 2 11:51 D. Carpenter 44 yd. Field Goal (12-55, 5:52) 3 BRONCOS 2 3:26 C. Anderson 1 yd. run (C. Barth kick) (10-60, 5:27) 3 BRONCOS 3 12:01 C. Anderson 3 yd. run (C. Barth kick) (5-80, 2:59) 3 BRONCOS 3 1:07 C. Barth 50 yd. Field Goal (8-28, 3:49) 3 BILLS 4 10:46 C. Hogan 14 yd. pass from K. Orton (D. Carpenter kick) (13-80, 5:21) 10	ORE	SCC			. 1.6.	(D. 1	N (E E	ODIDTIO	DI AV DE	Clock	01	
BILLS 2 11:51 D. Carpenter 44 yd. Field Goal (12-55, 5:52) 3 BRONCOS 2 3:26 C. Anderson 1 yd. run (C. Barth kick) (10-60, 5:27) 3 BRONCOS 3 12:01 C. Anderson 3 yd. run (C. Barth kick) (5-80, 2:59) 3 BRONCOS 3 1:07 C. Barth 50 yd. Field Goal (8-28, 3:49) 3 BILLS 4 10:46 C. Hogan 14 yd. pass from K. Orton (D. Carpenter kick) (13-80, 5:21) 10	BILLS 2 11:51 D. Carpenter 44 yd. Field Goal (12-55, 5:52) 3 BRONCOS 2 3:26 C. Anderson 1 yd. run (C. Barth kick) (10-60, 5:27) 3 BRONCOS 3 12:01 C. Anderson 3 yd. run (C. Barth kick) (5-80, 2:59) 3 BRONCOS 3 1:07 C. Barth 50 yd. Field Goal (8-28, 3:49) 3 BILLS 4 10:46 C. Hogan 14 yd. pass from K. Orton (D. Carpenter kick) (13-80, 5:21) 10	Home	Visitor			/e into)	oint) (Driv	N (EXTra P	SCRIPTIO	PLAY DE	Time	utr	leam
BRONCOS 2 3:26 C. Anderson 1 yd. run (C. Barth kick) (10-60, 5:27) 3 BRONCOS 3 12:01 C. Anderson 3 yd. run (C. Barth kick) (5-80, 2:59) 3 BRONCOS 3 1:07 C. Barth 50 yd. Field Goal (8-28, 3:49) 3 BILLS 4 10:46 C. Hogan 14 yd. pass from K. Orton (D. Carpenter kick) (13-80, 5:21) 10	BRONCOS 2 3:26 C. Anderson 1 yd. run (C. Barth kick) (10-60, 5:27) 3 BRONCOS 3 12:01 C. Anderson 3 yd. run (C. Barth kick) (5-80, 2:59) 3 BRONCOS 3 1:07 C. Barth 50 yd. Field Goal (8-28, 3:49) 3 BILLS 4 10:46 C. Hogan 14 yd. pass from K. Orton (D. Carpenter kick) (13-80, 5:21) 10	7	0		52)	(5-61, 2:	arth kick)	run (C. B	son 6 yd.	C. Ander	2:43	S 1	BRONC
BRONCOS 3 12:01 C. Anderson 3 yd. run (C. Barth kick) (5-80, 2:59) 3 BRONCOS 3 1:07 C. Barth 50 yd. Field Goal (8-28, 3:49) 3 BILLS 4 10:46 C. Hogan 14 yd. pass from K. Orton (D. Carpenter kick) (13-80, 5:21) 10	BRONCOS 3 12:01 C. Anderson 3 yd. run (C. Barth kick) (5-80, 2:59) 3 BRONCOS 3 1:07 C. Barth 50 yd. Field Goal (8-28, 3:49) 3 BILLS 4 10:46 C. Hogan 14 yd. pass from K. Orton (D. Carpenter kick) (13-80, 5:21) 10	7	3		,	, 5:52)	oal (12-55	d. Field Go	nter 44 y	D. Carpe	11:51	2	BILLS
BRONCOS 3 1:07 C. Barth 50 yd. Field Goal (8-28, 3:49) 3 BILLS 4 10:46 C. Hogan 14 yd. pass from K. Orton (D. Carpenter kick) (13-80, 5:21) 10	BRONCOS 3 1:07 C. Barth 50 yd. Field Goal (8-28, 3:49) 3 BILLS 4 10:46 C. Hogan 14 yd. pass from K. Orton (D. Carpenter kick) (13-80, 5:21) 10	14	3		:27)	(10-60, 5)	Barth kick)	run (C. B	son 1 yd.	C. Ander	3:26	S 2	BRONCO
BILLS 4 10:46 C. Hogan 14 yd. pass from K. Orton (D. Carpenter kick) (13-80, 5:21) 10	BILLS 4 10:46 C. Hogan 14 yd. pass from K. Orton (D. Carpenter kick) (13-80, 5:21)	21	3		59)	(5-80, 2:	Barth kick)	run (C. B	son 3 yd.	C. Ander	12:01	S 3	BRONCO
		24	3)	8-28, 3:49	eld Goal (8	50 yd. Fie	C. Barth	1:07	S 3	BRONCO
BILLS 4 0.55 K Orton 1 vd. run (D. Carpenter kick) (17-90, 3:25)	DILLO 4 0.55 I/ Ostan 4 and man /D Composition (47 00 0.05)	24	10	3-80, 5:21)	ter kick) (13	D. Carper	K. Orton (ass from	14 yd. p	C. Hogar	10:46	4	BILLS
DILLO 4 0.00 K. Ottom i ya. ian (D. oarpontor kiok) (17 00, 0.20)	BILLS 4 0:55 K. Orton i ya. run (D. Carpenter kick) (17-90, 3:25)	24	17		3:25)	(17-90, 3)	enter kick)	(D. Carpe	1 yd. run	K. Orton	0:55	4	BILLS

						FII	IAI II	חועות	UAL STATISTIC	S								
			Buffal	o Bill:	s				ONE OTHER				Denve	er Bron	cos			
RUSHING		ATT	١	/DS	AV	G	LG	TD	RUSHING			ATT	Υ	DS	AVG	LO	ì	TD
F. Jackson		8		35	4.	.4	12	0	J. Thompson			4		63	15.8	47	7	0
A. Dixon		3		15	5.	.0	11	0	C. Anderson			21		58	2.8	10)	3
M. Goodwin		1		12	12.	-	12	0	E. Sanders			1		13	13.0	10		0
B. Brown		3		11	3.		7	0	J. Stewart			1		1	1.0			0
K. Orton		. 1		1	1.	-	1	1	P. Manning			3		-1	-0.3	(-	0
TOTAL		16		74	4.	.6	12	1	TOTAL			29	1	133	4.6	47	7	3
					KD/									TK				
PASSING	ATT	CMP	YDS		D T			Rtg.	PASSING	A		MP	YDS			LG	IN	Rtg.
K. Orton	57	38	355	4/1		1 35		74.8	P. Manning		20	14	173			38	2	56.9
TOTAL	57	38	355	4/1	14	1 35	2	74.8	TOTAL	2	20	14	173	3 0/	0 0	38	2	56.9
PASS RECEIVING			NO	YD		AVG	LG	TD	PASS RECEIVING	ì			N	-	/DS	AVG	LG	TD
F. Jackson			10	_	37	3.7	12	0	W. Welker					6	82	13.7	38	0
S. Chandler			8		31	10.1	23	0	E. Sanders					4	56	14.0	37	0
S. Watkins			7	12		18.1	35	0	D. Thomas					2	11	5.5	6	0
C. Hogan			7		54	7.7	14	1	J. Thompson					1	14	14.0	14	0
R. Woods			3		36	12.0	17	0	J. Tamme					1	10	10.0	10	0
B. Brown			2		4	7.0	9 6	0										
L. Smith TOTAL			1 38		6	6.0 9.3	35	0 1	TOTAL				4	4	173	12.4	38	0
INTERCEPTIONS		ı	10	YDS		AVG	LG	TD	INTERCEPTIONS			I	NO	YDS	AVO		LG	TD
C. Graham			1	30		30.0	30	0	C. Harris				1	38	38.		38	0
S. Gilmore TOTAL			1 2	27 57		27.0 2 8.5	27 30	0 0	B. Marshall TOTAL				1 1	0 38	0.0 38 .0		0 38	0 0
PUNTING	NO	YD		AVG	NET				PUNTING		NO		YDS	AVG	NET	TB	IN20	
C. Schmidt	3	10:		34.0	31.7				B. Colquitt		3		149	49.7	43.0	1	2	
TOTAL	3	10	2 :	34.0	31.7	7 () (48	TOTAL		2		65	49.7	43.0	1	2	53
PUNT RETURNS		N		'DS	AVG	FC	LG	TD	PUNT RETURNS				NO	YDS	AVG	FC	LG	
[DOWNED]			2	0	0.0	0	0	0	W. Welker				1	7	7.0	0	7	
[TOUCHBACK]			1	0	0.0	0	0	0	[OUT OF BOUND:	S]			2	0	0.0	0	0	
RETURNS			0	0	0.0	0	0	0	RETURNS				1	7	7.0	0	7	
KICKOFF RETUR	NS	N		'DS	AVG	FC	LG	TD	KICKOFF RETURI	NS			NO	YDS	AVG	FC	LG	
M. Thigpen			1	27	27.0	0	27	0	A. Caldwell				1	26	26.0	0	26	-
[TOUCHBACK]			4	0	0.0	0	0	0	O. Bolden				1	24	24.0	0	24	
RETURNS			1	27	27.0	0	27	0	[TOUCHBACK] RETURNS				1 2	0 50	0.0 25.0	0 n	0 26	
				21			21						2	อบ			26	
Buffalo Bills		Own	Vda	TD		pp.	J. TO	Out	Denver Broncos		_	wn	Vda	TD	Opp		TO	Out
FUMBLES Fu F. Jackson	m Lost 1 0	Kec.	Yds O	TD 0	FF R	ec. Y	ds TD 0 0		FUMBLES F J. Tamme	um 1	Lost R	(ec .	Yds O	TD 0	FF Rec	. Yds 0 0		Bnds 0
F. Jackson S. Watkins	1 1	0	0	0	0	0	0 0	-	J. ramme D. Bruton	0	0	0	0	0	-	0 0 0 0	-	-
D. Williams	0 0	0	0	0	1	0	0 0		B. Roby	0	0	0	0	0		0 0	-	
C. Graham	0 0	0	0	0	0	1	0 0	-	R. Moore	0	0	0	0	0		10	-	-
TOTAL	2 1	1	0	0	1	1	0 0	-	TOTAL	1	1	0	0	0	-	1 0	-	-
IOIAL	- '	•	U	U	•	•			TOTAL	•	•		U	U	-		U	J

	F	INAL TEAP	M STATISTICS		
	BILLS	BRONCOS		BILLS	BRONCOS
TOTAL FIRST DOWNS	24	15	FGs - PATs Had Blocked	0-0	0-0
By Rushing	6	10	Net Punting Average	31.7	43.0
By Passing	18	3	TOTAL RETURN YARDAGE (Not Including Kickoffs)	57	45
By Penalty	0	2	No. and Yards Punt Returns	0-0	1-7
THIRD DOWN EFFICIENCY	9-16-56%	4-10-40%	No. and Yards Kickoff Returns	1-27	2-50
FOURTH DOWN EFFICIENCY	2-3-67%	0-0-0%	No. and Yards Interception Returns	2-57	2-38
TOTAL NET YARDS	415	306	PENALTIES Number and Yards	11-98	5-45
Total Offensive Plays (inc. times thrown passing)	77	49	FUMBLES Number and Lost	2-1	1-1
Average gain per offensive play	5.4	6.2	TOUCHDOWNS	2	3
NET YARDS RUSHING	74	133	Rushing	1	3
Total Rushing Plays	16	29	Passing	1	0
Average gain per rushing play	4.6	4.6	EXTRA POINTS Made-Attempts	2-2	3-3
Tackles for a loss-number and yards	1-2	2-7	Kicking Made-Attempts	2-2	3-3
NET YARDS PASSING	341	173	FIELD GOALS Made-Attempts	1-1	1-1
Times thrown - yards lost attempting to pass	4-14	0-0	RED ZONE EFFICIENCY	2-3-67%	3-3-100%
Gross yards passing	355	173	GOAL TO GO EFFICIENCY	2-2-100%	3-3-100%
PASS ATTEMPTS-COMPLETIONS-HAD INTERCEPTE		20-14-2	SAFETIES	0	0
Avg gain per pass play (inc.# thrown passing)	5.6	8.7	FINAL SCORE	17	24
KICKOFFS Number-In End Zone-Touchbacks	4-1-1	5-5-4	TIME OF POSSESSION	33:29	26:31
PUNTS Number and Average	3-34.0	3-49.7			
Had Blocked	0	0			

					В	RONG	cos i	DEFEN	ISIVE STATIS	TICS							
							(Press B	ox Totals)								
PLAYER	UT	Α	TT	S-YDS	I-YDS	PD	FF	FR	PLAYER	UT	Α	TT	S-YDS	I-YDS	PD	FF	FR
B. Marshall	9	0	9	0-0	1-0	3	0	0	S. Johnson	1	2	3	0.5-0.5	0-0	0	0	0
D. Bruton	9	0	9	0-0	0-0	1	1	0	V. Miller	2	0	2	1-5	0-0	0	0	0
B. Roby	9	0	9	0-0	0-0	0	1	0	S. Williams	2	0	2	0-0	0-0	0	0	0
M. Jackson	6	0	6	1-6	0-0	0	0	0	M. Austin	1	0	1	0-0	0-0	0	0	0
C. Harris Jr.	5	0	5	1-2	1-38	1	0	0	T. Knighton	0	1	1	0.5-0.5	0-0	0	0	0
T. Ward	5	0	5	0-0	0-0	1	0	0	D. Wolfe	0	1	1	0-0	0-0	0	0	0
A. Talib	3	1	4	0-0	0-0	0	0	0	L. McCray	0	0	0	0-0	0-0	1	0	0
R. Moore	2	1	3	0-0	0-0	0	0	1	TEAM TOTALS	54	6	60	4-14	2-38	7	2	1





Denver 22, San Diego 10

Sunday, Dec. 14, 2014 • 1:05 p.m. PST • Qualcomm Stadium • San Diego

WEATHER: Sunny, 64°, Wind WNW 6 mph • TIME: 3:06 • ATTENDANCE: 68,682

The Denver Broncos clinched their fourth consecutive AFC West Division title with a 22-10 win over the San Diego Chargers in front of 66,682 fans at Qualcomm Stadium in San Diego.

The win gave Denver its 12th consecutive road victory over a division opponent, tying the San Francisco 49ers from 1987-90 for the longest such streak in league history. In clinching the division title, Broncos Head Coach John Fox became just the second head coach in NFL history to win division titles in each of his first four years with a team.

The Broncos struck first midway through the first quarter with 9-play, 68-yard drive that ended with a 19-yard field goal by Connor Barth.

The Chargers' offense went 3-and-out on both of its possessions in the opening frame, marking the second time in 2014 that Denver's defense didn't allow a first down in the first quarter.

Denver's offense had another long possession late in the first quarter, but the 12-play, 61-yard drive stalled at the San Diego 8-yard line, resulting in a 26-yard field goal from Barth to extend Denver's lead to 6-0.

The Chargers answered with a long drive of their own on the ensuing possession. Quarterback Philip Rivers went 5-for-6 for 61 yards to move the San Diego to the Denver 15-yard line before penalties on consecutive plays backed up the Chargers to the Denver 36. After a short gain on third-and-31, kicker Nick Novak's 46-yard field goal attempt was blocked by Denver's Derek Wolfe, and San Diego's 13-play drive that consumed over seven minutes of game time ended without a score.

The Broncos responded by driving down to the Chargers' 1-yard line. Three tries from the one, however, were stuffed by San Diego, and Barth booted his second 19-yard field goal of the day.

San Diego's biggest play of the day came with one minute remaining in the first half, as Eddie Royal returned a punt 58 yards to give the Chargers a first-and-10 inside the red zone. Denver's defense stood tall, and San Diego came away with a 30-yard field goal to make the score 9-3 at halftime.

After Novak's third field goal attempt of the game bounced off the left upright midway through the third quarter, Broncos quarterback Peyton Manning found wide receiver Demaryius Thomas on a 28-yard back-shoulder pass for Denver's only touchdown of the day.

Rivers answered with a 5-yard scoring toss to Antonio Gates early in the fourth quarter to cut the Chargers' deficit to 16-10.

Minutes later, Barth kicked a 49-yard field goal to put Denver up 19-10. After an interception by Denver cornerback Aqib Talib, Barth made his fifth and final field goal to give Denver a 22-10 lead.

San Diego's final drive ended when Denver safety Rahim Moore picked off Rivers' pass in the end zone.

OFFICIALS:

Referee — Craig Wrolstad (4); Umpire — Roy Ellison (81); Head Linesman — Mark Hittner (28); Line Judge — Tim Podraza (47); Side Judge — Jeff Lamberth (21); Field Judge — Doug Rosenbaum (67); Back Judge — Lee Dyer (27); Replay — Al Hynes.

DENVER BRONCOS

NSF		DEFEN	ISF -	
			-	D. Wolfe
		DT		S. Williams
74	O. Franklin	NT	98	T. Knighton
64	W. Montgomery	RDE	94	D. Ware
66	M. Ramirez	SLB	58	V. Miller
65	L. Vasquez	MLB	53	S. Johnson
75	C. Clark	WLB	54	B. Marshall
85	V. Green	LCB	21	A. Talib
10	E. Sanders	RCB	25	C. Harris Jr.
18	P. Manning	SS	43	T. Ward
22	C. Anderson	FS	26	R. Moore
	88 78 74 64 66 65 75 85 10 18	88 D. Thomas 78 R. Clady 74 O. Franklin 64 W. Montgomery 66 M. Ramirez 65 L. Vasquez 75 C. Clark 85 V. Green 10 E. Sanders 18 P. Manning 22 C. Anderson	88 D. Thomas LDE 78 R. Clady DT 74 O. Franklin NT 64 W. Montgomery RDE 66 M. Ramirez SLB 65 L. Vasquez MLB 75 C. Clark WLB 85 V. Green LCB 10 E. Sanders RCB 18 P. Manning SS	88 D. Thomas LDE 95 78 R. Clady DT 92 74 O. Franklin NT 98 64 W. Montgomery RDE 94 66 M. Ramirez SLB 58 65 L. Vasquez MLB 53 75 C. Clark WLB 54 85 V. Green LCB 21 10 E. Sanders RCB 25 18 P. Manning SS 43

BRONCOS SUBSTITUTIONS: K 1 C.Barth, P 4 B.Colquitt, K 8 B.McManus, WR 12 A.Caldwell, QB 17 B.Osweiler, RB 27 J.Stewart, CB 29 B.Roby, S 30 D.Bruton, CB 31 O.Bolden, CB 32 T.Carter, RB 40 J.Thompson, LS 46 A.Brewer, LB 51 T.Davis, LB 52 C.Nelson, LB 55 L.McCray, LB 57 L.Barrow, LB 59 D.Trevathan, G 63 B.Garland, DT 76 M.Austin, TE 80 J.Thomas, WR 83 W.Welker, TE 86 D.Jones, DE 93 Q.Smith, DE 97 M.Jackson. INACTIVE: WR 14 C.Latimer, RB 23 R.Hillman, CB 36 K.Webster, T 71 P.Cornick, T 79 M.Schofield, TE 84 J.Tamme, DT 96 M.Unrein.

SAN DIEGO CHARGERS

OFFE	NSE		DEFEN	ISF-	
					I/ D
WK	13	K. Allen	KE	91	K. Reyes
LT	77	K. Dunlap	NT	90	Ric. Mathews
LG	78	C. Rinehart	DT	94	C. Liuget
C	65	C. Watt	OLB	59	A. Gachkar
RG	63	J. Troutman	ILB	50	M. Te'o
RT	76	D. Fluker	OLB	93	D. Freeney
OT	69	W. Smith	LCB	26	B. Flowers
TE	88	D. Johnson	RCB	29	S. Wright
WR	80	M. Floyd	S	37	J. Addae
QB	17	P. Rivers	FS	38	M. Gilchrist
RB	43	B. Oliver	FS	32	E. Weddle

CHARGERS SUBSTITUTIONS: P 1 M.McBriar, K 9 N.Novak, WR-KR 11 E.Royal, WR 16 S.Ajirotutu, CB 20 C.Davis, CB 23 S.Williams, S 25 D.Stuckey, RB 30 R.Brown, RB 34 D.Brown, LS 47 M.Windt, LB 52 R.Walker, ILB 53 K.Conner, ILB 56 D.Butler, OLB 58 T.Williams, D T 72 T.Palepoi, TE 83 J.Phillips, TE 85 A.Gates, DE 91 K.Reyes, OLB 96 J.Johnson, OLB 97 J.Attaochu, NT 98 S.Lissemore. DID NOT PLAY. QB 10 K.Clemens, C 60 T.Robinson, T 75 J.Sirles. INACTIVE: P 5 M.Scifres, WR 15 D.Inman, RB 24 Ry.Mathews, DT 71 D.Square, TE 89 L.Green, NT 92 R.Carrethers, OLB 99 C.Law.

			1	2	3	4	OT.	TOTAL	FIELD GOALS (made	e () miss	ed)
VISITOR	Denver	Broncos	3	6	7	6	0	22	C. Barth (19) (26) (1	9) (49) (44	4)
HOME	San Die	go Chargers	0	3	0	7	0	10	N. Novak 46B (30) 3	7LU	
Team	Qtr	Clock Time	PLAY DE	SCRIPTION	I (Extra P	oint) (Driv	re Info)			SC(Visitor	ORE Home
BRONCO)S 1	6:55	C. Barth	19 yd. Fiel	d Goal (9	-68, 3:51))			3	0
BRONCO)S 2	14:21	C. Barth	26 yd. Fiel	d Goal (1	2-61, 6:06	6)			6	0
BRONCO)S 2	1:50	C. Barth	19 yd. Fiel	d Goal (1	1-63, 5:08	8)			9	0
CHARGE	RS 2	0:10	N. Nova	k 30 yd. Fie	eld Goal (4-5, 0:40)				9	3
BRONCO)S 3	0:31	D. Thom	as 28 yd. _I	oass from	P. Manni	ng (C. Ba	rth kick) (7	-73, 4:01)	16	3
CHARGE	RS 4	10:13	A. Gates	5 yd. pass	from P.	Rivers (N.	Novak ki	ick) (11-80,	5:18)	16	10
BRONCO)S 4	4:53		49 yd. Flel				, ,	′	19	10
BRONCO)S 4	3:56	C. Barth	44 yd. Flel	ld Goal (4	1-8, 0:20)	,			22	10

							FINA	AL IN	DIVIDU	JAL STATISTICS	S									
		D	enve	r Bro	1005								Sa	n Die	go Ch	arge	ers			
RUSHING		ATT		YDS		AVG		LG	TD	RUSHING			ATT	Υ	/DS	A۱	VG	LO	ì	TD
C. Anderson		29		85		2.9		9	0	B. Oliver			12		26	2	2.2	11		0
J. Stewart		2		16		8.0		16	0	D. Brown			5		18	3	3.6	7	7	0
J. Thompson		4		14		3.5		8	0	R. Brown			2		9	4	1.5	8	3	C
B. Osweiler		1		1		-1.0		-1	0	P. Rivers			1		3		3.0	3		0
P. Manning		3		-3		-1.0		-1	0				-		-					-
TOTAL		39		111		2.8		16	Ö	TOTAL			20		56	2	2.8	11	ı	0
					TKD/										т	KD/				
PASSING	ATT	CMP	YD		YD.	TD	LG	IN	Rtg.	PASSING	Δ	TT	СМР	YDS	-	YD	TD	LG	IN	Rtg.
P. Manning	20	14	23	-	1/7	1	36	0	125.6	P. Rivers		41	24	232	-	0/0	1	20	2	62.2
B. Osweiler	2	0		0	0/0	0	0	0	39.6	1.1117613		41	24	20	_	0/0	'	20	2	02.2
TOTAL	22	14	23	-	1/7	1	36	0	114.4	TOTAL		41	24	23	2	0/0	1	20	2	62.2
PASS RECEIVING			N		DS.		VG	LG	TD	PASS RECEIVING		••			10	YDS		AVG	LG	TD
D. Thomas					123		vu 0.5	36	1	A. Gates				IV	6	54		9.0	15	1
				3					0						4	44				0
E. Sanders					53		7.7	33		B. Oliver								11.0	17	
W. Welker				2	16		8.0	11	0	D. Brown					4	38		9.5	17	0
C. Anderson				2	11		5.5	8	0	M. Floyd					3	34		11.3	17	0
J. Thomas				1	30	3	0.0	30	0	E. Royal					3	27		9.0	20	0
										K. Allen					3	18		6.0	. 7	0
										S. Ajirotutu					1	17		17.0	17	0
TOTAL			1	4	233	10	6.6	36	1	TOTAL				2	24	232		9.7	20	1
INTERCEPTIONS		1	10	YD		AVG		LG	TD	INTERCEPTIONS				NO	YDS		AVG		LG	TD
R. Moore			1	1	9	19.0		19	0											
A. Talib			1		4	4.0		4	0											
TOTAL			2	2	3	11.5	j	19	0	TOTAL				0	0		0.0		_	0
PUNTING	NO	YD		AVG		NET	TB	IN20	LG	PUNTING		NO		YDS	AVO	-	NET	TB	IN20	
B. Colquitt	3	12		40.3		20.0	0	0	51	M. McBriar		4		199	49.		43.0	0	0	
TOTAL	3	12	6	40.3	2	20.0	0	0	51	TOTAL		4		199	49.	3	43.0	0	0	54
PUNT RETURNS		N	0	YDS	A۱	/G	FC	LG	TD	PUNT RETURNS				NO	YDS	I	AVG	FC	LG	TD
W. Welker			2	16	8	3.0	0	11	0	E. Royal				1	58	5	8.0	1	58	0
E. Sanders			1	11	11	.0	1	11	0	K. Allen				1	3		3.0	0	3	0
RETURNS			3	27	g	.0	1	11	0	RETURNS				2	61	3	0.5	1	58	0
KICKOFF RETURN	S	N	0	YDS	Α	/G	FC	LG	TD	KICKOFF RETURN	IS			NO	YDS	ı	AVG	FC	LG	TD
O. Bolden			2	53	26	6.5	0	33	0	C. Davis				2	47	2	23.5	0	26	0
M. Austin			1	12	12	2.0	0	12	0	[TOUCHBACK]				5	0		0.0	0	0	0
RETURNS			3	65		.7	Ō	33	0	RETURNS				2	47	2	3.5	Ō	26	
Denver Broncos		Own				Орр			Out	San Diego Chargo	ers		Own				Opp.			Out
	ı Lost		Yds	TD	FF	Rec.	Yds	TD	Bnds		ım	Lost		Yds	TD	FF	Rec.	Yds	TD	Bnds
P. Manning 1		0	0	0	0	0			0	M. Ingram	0	0	0	0	0	1	0	0		
R. Clady (-	1	-2	0	0	0		-	0	g.u	9	0	J		0		0	3	Ü	U
TOTAL 1		1	-2	0	0	0			0	TOTAL	0	0	0	0	0	0	0	0	0	0
						·	U		-										u	

	F	INAL TEAT	M STATISTICS		
	BRONCOS	CHARGERS		BRONCOS	CHARGERS
TOTAL FIRST DOWNS	18	20	FGs - PATs Had Blocked	0-0	1-0
By Rushing	4	3	Net Punting Average	20.0	43.0
By Passing	10	13	TOTAL RETURN YARDAGE (Not Including Kickoffs)	50	61
By Penalty	4	4	No. and Yards Punt Returns	3-27	2-61
THIRD DOWN EFFICIENCY	3-12-25%	6-13-46%	No. and Yards Kickoff Returns	3-65	2-47
FOURTH DOWN EFFICIENCY	0-0-0%	0-0-0%	No. and Yards Interception Returns	2-23	0-0
TOTAL NET YARDS	337	288	PENALTIES Number and Yards	7-71	8-65
Total Offensive Plays (inc. times thrown passing)	62	61	FUMBLES Number and Lost	1-0	0-0
Average gain per offensive play	5.4	4.7	TOUCHDOWNS	1	1
NET YARDS RUSHING	111	56	Rushing	0	0
Total Rushing Plays	39	20	Passing	1	1
Average gain per rushing play	2.8	2.8	EXTRA POINTS Made-Attempts	1-1	1-1
Tackles for a loss-number and yards	3-7	2-6	Kicking Made-Attempts	1-1	1-1
NET YARDS PASSING	226	232	FIELD GOALS Made-Attempts	5-5	1-3
Times thrown - yards lost attempting to pass	1-7	0-0	RED ZONE EFFICIENCY	0-3-0%	1-5-20%
Gross yards passing	233	232	GOAL TO GO EFFICIENCY	0-2-0%	1-2-5%
PASS ATTEMPTS-COMPLETIONS-HAD INTERCEPTED		41-24-2	SAFETIES	0	0
Avg gain per pass play (inc.# thrown passing)	9.8	5.7	FINAL SCORE	22	10
KICKOFFS Number-In End Zone-Touchbacks	7-7-5	3-0-0	TIME OF POSSESSION	32:44	27:16
PUNTS Number and Average	3-40.3	4-49.8			
Had Blocked	0	0			

					В	RON	cos c	DEFEN	ISIVE STATIS	TICS							
							(Press B	ox Totals)								
PLAYER	UT	Α	TT	S-YDS	I-YDS	PD	FF	FR	PLAYER	UT	Α	TT	S-YDS	I-YDS	PD	FF	FR
A. Talib	7	1	8	0-0	1-4	3	0	0	M. Jackson	2	0	2	0-0	0-0	2	0	0
T. Ward	6	0	6	0-0	0-0	0	0	0	R. Moore	2	0	2	0-0	1-19	1	0	0
C. Harris	4	0	4	0-0	0-0	1	0	0	S. Johnson	2	0	2	0-0	0-0	0	0	0
B. Roby	4	0	4	0-0	0-0	1	0	0	T. Knighton	1	1	2	0-0	0-0	0	0	0
B. Marshall	3	1	4	0-0	0-0	0	0	0	S. Williams	1	0	1	0-0	0-0	0	0	0
D. Trevathan	3	1	4	0-0	0-0	0	0	0	D. Ware	1	0	1	0-0	0-0	0	0	0
V. Miller	3	1	4	0-0	0-0	0	0	0	Q. Smith	1	0	1	0-0	0-0	0	0	0
T. Davis	1	3	4	0-0	0-0	0	0	0	M. Austin	0	1	1	0-0	0-0	0	0	0
D. Bruton	2	1	3	0-0	0-0	0	0	0	TEAM TOTALS	43	10	53	0-0	2-23	7	0	0



Cincinnati 37, Denver 28

Monday, Dec. 22, 2014 • 8:30 p.m. EST • Paul Brown Stadium • Cincinnati

WEATHER: Cloudy, 47°, Wind N 8 mph • TIME: 3:20 • ATTENDANCE: 66,107

The Cincinnati Bengals used a 10-point fourth quarter to rally to defeat the Denver Broncos 37-28 in a back-and-forth *Monday Night Football* matchup at Paul Brown Stadium in Cincinnati.

The Bengals picked off three fourth-quarter passes from Denver quarterback Peyton Manning, including one that cornerback Dre Kirkpatrick returned for a 30-yard score to seal the victory and cement a playoff birth for Cincinnati.

Cornerback Aqib Talib started the scoring for Denver by intercepting a pass from Bengals quarterback Andy Dalton and returning it 33 yards for a touchdown.

On the first play of the next drive, Cincinnati running back Jeremy Hill broke an attempted tackle behind the line of scrimmage before breaking away for an 85-yard touchdown to tie the game.

The Bengals would take a 10-7 lead early in the second quarter on a 37-yard field goal from kicker Mike Nugent.

Denver's first possession of the second quarter ended on the second play, as Bengals safety Reggie Nelson notched an interception on a pass intended for tight end Julius Thomas. Four plays later, quarterback Andy Dalton connected with tight end Jermaine Gresham for a 2-yard scoring toss to give Cincinnati a 17-7 lead.

Nugent added a 49-yard field goal to his stat sheet with 1:08 remaining in the first half. After a quick drive by the Broncos ended with a missed field goal off the foot of Connor Barth, the Bengals held a 20-7 advantage at the half.

Denver opened the third quarter with a 77-yard kickoff return by Omar Bolden that set up a 1-yard touchdown run by running back C. J. Anderson

Cincinnati answered with an 80-yard return by Adam Jones on the ensuing kickoff. That led to a 22-yard touchdown pass from Dalton to running back Giovani Bernard that gave Cincinnati a 27-14 lead.

The Broncos scored again on their next drive as Manning completed 6-of-7 passes on the drive for 68 yards, including a 4-yard scoring strike to wide receiver Emmanuel Sanders.

The Bengals drove deep into Denver territory on their next possession but Broncos linebacker Von Miller snatched the ball away from running back Jeremy Hill. The Broncos took over at their own 9-yard line before an 8-play, 91-yard drive ended with a 5-yard touchdown pass from Manning to Sanders to give Denver a 28-27 lead.

Jones picked off Manning early in the fourth quarter in Denver territory, but a taunting penalty and a stingy Broncos defense kept Cincinnati off the board.

Down two points late in the fourth quarter, the Broncos had a chance to re-take the lead before Kirkpatrick's two interceptions kept Denver off the scoreboard for the remainder of the game.

OFFICIALS:

Referee — Bill Vinovich (52); Umpire — Paul King (121); Head Linesman — Phil McKinnely (10); Line Judge — Rusty Baynes (59); Side Judge — Jimmy DeBell (58); Field Judge — John Jenkins (117); Back Judge — Jim Quirk (63); Replay — Dale Hamer.

DENVER BRONCOS

NSF		DFFFN	ISF -	
			-	D. Wolfe
		DT		M. Jackson
	,	NT		T. Knighton
64	W. Montgomery	RDE	94	D. Ware
66	M. Ramirez	SLB	58	V. Miller
65	L. Vasquez	MLB	53	S. Johnson
75	C. Clark	WLB	54	B. Marshall
85	V. Green	LCB	21	A. Talib
10	E. Sanders	RCB	25	C. Harris Jr.
18	P. Manning	SS	43	T. Ward
22	C. Anderson	FS	26	R. Moore
	88 78 74 64 66 65 75 85 10 18	88 D. Thomas 78 R. Clady 74 O. Franklin 64 W. Montgomery 66 M. Ramirez 65 L. Vasquez 75 C. Clark 85 V. Green 10 E. Sanders 18 P. Manning 22 C. Anderson	88 D. Thomas LDE 78 R. Clady DT 74 O. Franklin NT 64 W. Montgomery RDE 66 M. Ramirez SLB 65 L. Vasquez MLB 75 C. Clark WLB 85 V. Green LCB 10 E. Sanders RCB 18 P. Manning SS	88 D. Thomas LDE 95 78 R. Clady DT 97 74 O. Franklin NT 98 64 W. Montgomery RDE 94 66 M. Ramirez SLB 58 65 L. Vasquez MLB 53 75 C. Clark WLB 54 85 V. Green LCB 21 10 E. Sanders RCB 25 18 P. Manning SS 43

BRONCOS SUBSTITUTIONS: K 1 C.Barth, P 4 B.Colquitt, K 8 B.McManus, WR 12 A.Caldwell, WR 14 C.Latimer, S 20 J.Bush, RB 27 J.Stewart, CB 29 B.Roby, S 30 D.Bruton, CB 31 O.Bolden, CB 36 K.Webster, RB 40 J.Thompson, LS 46 A.Brewer, LB 52 C.Nelson, LB 55 L.McCray, LB 57 L.Barrow, G 63 B.Garland, DT 76 M.Austin, TE 80 J.Thomas, WR 83 W.Welker, TE 84 J.Tamme, DT 92 S.Williams, DT 96 M.Unrein. DID NOT PLAY: OB 17 B.Osweiler. INACTIVE: RB 23 R.Hillman, CB 32 T.Carter, LB 54 B.Marshall, T 71 P.Cornick, T 79 M.Schofield, TE 86 D.Jones, DE 93 Q.Smith.

CINCINNATI BENGALS

OFFE	NCE		DEFEN	IQF_	
OIIL	NOL		DELLI	IOL	
WR	18	A. Green	LDE	96	C. Dunlap
LT	77	A. Whitworth	NT	94	D. Peko
LG	65	C. Boling	DT	97	G. Atkins
C	61	R. Bodine	RDE	95	W. Gilberry
RG	68	K. Zeitler	SLB	53	M. Flowers
RT	73	E. Winston	MLB	58	R. Maualuga
TE	84	J. Gresham	WLB	57	V. Rey
H-B	89	R. Hewitt	LCB	23	T. Newman
WR	12	M. Sanu	RCB	29	L. Hall
QB	14	A. Dalton	SS	43	G. Iloka
RB	32	J. Hill	FS	20	R. Nelson

BENGALS SUBSTITUTIONS: K 2 M.Nugent, P 10 K.Huber, WR 11 D.Sanzenbacher, WR 19 B.Tate, CB 21 D.Dennard, CB 24 A.Jones, HB 25 G.Bernard, S 26 T.Mays, CB 27 D.Kirkpatrick, HB 30 C.Peerman, HB 33 R.Burkhead, S 36 S.Williams, LS 46 C.Harris, LB 52 N.Johnson, LB 56 C.Carter, G 67 M.Pollak, OT 74 M.Newhouse, TE 83 K.Brock, DE 91 R.Geathers, DE 93 W.Clarke, DT 98 B.Thompson, DE 99 M.Hunt. DID NOT PLAY: QB 17 J.Campbell, C 60 T.Johnson. INACTIVE: QB 5 A.McCarron, CB 37 C.Lewis-Harris, LB 59 E.Lamur, G 72 T.Hawkinson, DT 75 D.Still, WR 86 J.Wright, WR 88 G.Little.

			1	2	3	4	OT.	TOTAL	FIELD GOALS (made	() miss	ed)
VISITOR	Denver B	Broncos	7	0	21	0	0	28	C. Barth 49WL		
HOME	Cincinna	ti Bengals	7	13	7	10	0	37	M. Nugent (37) (49)	(23)	
Team	Qtr	Clock Time	PLAY DI	SCRIPTIO	N (Extra F	oint) (Driv	re Info)			SC0 Visitor	ORE Home
BRONCO)S 1	10:32	A. Talib	33 yd. inter	ception re	turn (C. Ba	rth kick)			7	0
BENGAL	.S 1	10:09	J. Hill 85	yd. run (N	1. Nugent	kick) (1-85	, 0:23)			7	7
BENGAL	.S 2	10:23	M. Nuge	nt 37 yd. F	ield Goal (10-26, 5:20	3)			7	10
BENGAL	.S 2	8:01	J. Gresh	am 2 yd. p	ass from A	A. Dalton (N	1. Nugent	kick) (4-22,	1:54)	7	17
BENGAL	S 2	1:03	M. Nuge	nt 49 yd. F	ield Goal (10-54, 3:27	7)			7	20
BRONCO)S 3	14:12	C. Ander	son 1 yd. r	un (C. Bar	th kick) (3-	21, 0:48)			14	20
BENGAL	.S 3	12:35	G. Berna	rd 22 yd. p	ass from I	A. Dalton (I	VI. Nugent) (3-27, 1:37	7)	14	27
BRONCO)S 3	9:08	E. Sande	ers 4 yd. pa	ss from P.	Manning (C. Barth k	ick) (9-28, 0):45)	21	27
BRONCO)S 3	1:29	E. Sande	ers 5 yd. pa	ss from P.	Manning (C. Barth k	ick) (8-91, 3	3:31)	28	27
BENGAL	.S 4	7:49	M. Nuge	nt 23 yd. F	ield Goal (4-7, 1:54)				28	30
BENGAL	.S 4	2:41	D. Kirkpa	atrick 30 yo	l. intercept	ion return	(M. Nuger	nt kick)		28	37

						FINA	AL IN	DIVID	JAL STATISTICS	3							
		De	nver l	Bronco	s						(Cincin	nati Be	engals			
RUSHING		ATT		DS	AVG		LG	TD	RUSHING		ATT		YDS	AVG	LG		TD
C. Anderson		18		83	4.6		27	1	J. Hill		22		147	6.7	85		1
J. Thompson		1		2	2.0		2	0	G. Bernard		8		36	4.5	23		(
									A. Dalton		6		25	4.2	10		(
									D. Sanzenbacher		_1		-1	-1.0	-1		(
TOTAL		18	1	14	6.3		31	0	TOTAL		37		207	5.6	85	ō	1
				TKI										KD/			
PASSING	ATT	CMP	YDS	YD		LG	IN	Rtg.	PASSING	ATT	CMF			YD TD	LG	IN	Rtg
P. Manning	44	28	311	2/11	2	46	4	61.8	A. Dalton	26	17			0/0 2	22	1	89.6
TOTAL	44	28	311	2/11	2	46	4	61.8	TOTAL	26	17	14	6 (0/0 2	22	1	89.6
PASS RECEIVING			NO	YDS		AVG	LG	TD	PASS RECEIVING			- 1	00	YDS	AVG	LG	TD
C. Anderson			8	55		6.9	20	0	J. Greshman				9	62	6.9	20	1
D. Thomas			7	115		16.4	46	0	G. Bernard				5	45	9.0	22	1
E. Sanders			6	70		11.7	33	2	M. Sanu				1	16	16.0	16	(
W. Welker			4	30		7.5	13	0	B. Tate				1	12	12.0	12	(
J. Thomas			2	33		16.5	26	0	D. Sanzenbacher				1	11	11.0	11	(
J. Tamme TOTAL			1 28	8 311		8.0 I1.1	8 46	0 2	TOTAL				17	146	8.6	22	2
				YDS									YDS				
INTERCEPTIONS		N			AV		L G 33	TD 1	INTERCEPTIONS			NO		AVG		LG	TD
A. Talib			1	33	33	.0	33	ı	D Kirkpatrick A. Jones			2 1	30 11	15.0 11.0		30 11	1
									R. Nelson			1	3	3.0		3	(
TOTAL			1	33	33.	.0	33	1	TOTAL			4	44	11.0		30	1
PUNTING	NO	YDS		AVG	NET	ТВ	IN20	LG	PUNTING	N	0	YDS	AVG	i NET	ТВ	IN20	LG
B. Colquitt	6	283		7.2	31.8	1	2	54	K. Huber		5	211	42.2		2	1	51
TOTAL	6	283		7.2	31.8	1	2	54	TOTAL		5	211	42.2		2	1	51
PUNT RETURNS		NC	ı Yı	os	AVG	FC	LG	TD	PUNT RETURNS			NO	YDS	AVG	FC	LG	TD
W. Welker		3		14	4.7	0	9	0	A. Jones			2	23	11.5	0	21	
[TOUCHBACK]		2		0	0.0	0	0	0	B. Tate			1	49	49.0	0	49	-
[100011571011]				•	0.0	Ü		ŭ	[DOWNED]			1	0	0.0	0	0	-
									OUT OF BOUNDS	1		1	0	0.0	0	0	Ċ
									[TOUCHBACKS]	•		1	0	0.0	0	0	(
RETURNS		3	3	14	4.7	0	9	0	RETURNS			3	72	24.0	0	49	0
KICKOFF RETURN	S	NC) YI	os	AVG	FC	LG	TD	KICKOFF RETURN	S		NO	YDS	AVG	FC	LG	TD
O. Bolden		2	2 1	02	51.0	0	77	0	A. Jones			3	134	44.7	0	80	0
E. Sanders		1		19	19.0	0	19	0	[TOUCHBACK]			2	0	0.0	0	0	(
[TOUCHBACK]		5		0	0.0	0	_0	0									
RETURNS		3	1	21	10.3	0	77	0	RETURNS			3	134	44.7	0	80	
Denver Broncos		0wn			Opp			Out	Cincinnati Bengal		0wn			Opp		_	Out
	Lost				F Rec			Bnds	FUMBLES Fu		st Rec.		TD	FF Rec			Bnds
D. Bruton (0	0	-		0 0	-	0	J. Gresham		0 0	-	0	0 (-	-	-
V. Miller (0	0	0	0	1	1 2	0	0	J. Hill		1 0		0	0 (-	-	
TOTAL 4		•							C. Boling	-	0 1	0	0	0 (-	-	-
TOTAL () 0	0	0	0	2	1 2	0	0	TOTAL	2	1 1	0	0	0 () 0	0	0

	FI	INAL TEAI	M STATISTICS		
	BRONCOS	BENGALS		BRONCOS	BENGALS
TOTAL FIRST DOWNS	22	20	FGs - PATs Had Blocked	0-0	0-0
By Rushing	6	10	Net Punting Average	31.8	31.4
By Passing	15	8	TOTAL RETURN YARDAGE (Not Including Kickoffs)	47	116
By Penalty	1	2	No. and Yards Punt Returns	3-14	3-72
THIRD DOWN EFFICIENCY	5-12-42%	2-11-18%	No. and Yards Kickoff Returns	3-121	3-134
FOURTH DOWN EFFICIENCY	0-0-0%	1-1-100%	No. and Yards Interception Returns	1-33	4-44
TOTAL NET YARDS	385	353	PENALTIES Number and Yards	6-72	7-45
Total Offensive Plays (inc. times thrown passing)	65	63	FUMBLES Number and Lost	0-0	2-1
Average gain per offensive play	5.9	5.6	TOUCHDOWNS	4	4
NET YARDS RUSHING	85	207	Rushing	1	1
Total Rushing Plays	19	37	Passing	2	2
Average gain per rushing play	4.5	5.6	Interception	1	1
Tackles for a loss-number and yards	3-9	5-11	EXTRA POINTS Made-Attempts	4-4	4-4
NET YARDS PASSING	300	146	Kicking Made-Attempts	4-4	4-4
Times thrown - yards lost attempting to pass	2-11	0-0	FIELD GOALS Made-Attempts	0-1	3-3
Gross yards passing	311	146	RED ZONE EFFICIENCY	3-4-75%	1-4-25%
PASS ATTEMPTS-COMPLETIONS-HAD INTERCEPTE		26-17-1	GOAL TO GO EFFICIENCY	3-3-100%	1-2-50%
Avg gain per pass play (inc.# thrown passing)	6.5	5.6	SAFETIES	0	0
KICKOFFS Number-In End Zone-Touchbacks	5-5-2	8-6-5	FINAL SCORE	28	37
PUNTS Number and Average	6-47.2	5-42.2	TIME OF POSSESSION	28:22	31:38
Had Blocked	0	0			

					В	RON	cos i	DEFEN	ISIVE STATIS	TICS							
							(Press B	ox Totals)								
PLAYER	UT	Α	TT	S-YDS	I-YDS	PD	FF	FR	PLAYER	UT	Α	TT	S-YDS	I-YDS	PD	FF	FR
T. Ward	5	4	9	0-0	0-0	0	0	0	D. Ware	2	1	3	0-0	0-0	0	0	0
T. Davis	3	4	7	0-0	0-0	0	0	0	S. Johnson	1	2	3	0-0	0-0	0	0	0
M. Jackson	5	0	5	0-0	0-0	0	0	0	D. Wolfe	2	0	2	0-0	0-0	0	0	0
D. Bruton Jr.	2	3	5	0-0	0-0	1	1	0	B. Roby	1	1	2	0-0	0-0	0	0	0
A. Talib	3	1	4	0-0	1-33	3	0	0	S. Williams	1	0	1	0-0	0-0	0	0	0
C. Harris Jr.	3	1	4	0-0	0-0	1	0	0	L. McCray	1	0	1	0-0	0-0	0	0	0
R. Moore	3	1	4	0-0	0-0	0	0	0	O. Bolden	1	0	1	0-0	0-0	0	0	0
T. Knighton	3	0	3	0-0	0-0	0	0	0	M. Austin	0	1	1	0-0	0-0	0	0	0
V. Miller	2	1	3	0-0	0-0	0	1	1	TEAM TOTALS	38	20	58	0-0	1-33	5	2	1





Denver 34, Oakland 14

Sunday, Dec. 28, 2013 • 2:25 p.m. MST • Sports Authority Field at Mile High • Denver

WEATHER: Partly Cloudy, 40°, Wind NE 7 mph • **TIME:** 3:18 • **ATTENDANCE:** 76,929

The Denver Broncos clinched the No. 2 seed in the AFC and a first-round bye in the playoffs with a 47-14 victory over the Oakland Raiders at Sports Authority Field at Mile High in Denver.

The win gave Denver its third perfect divisional record and sixth unblemished home record in team history.

Denver jumped out to a 10-0 lead early after a 49-yard field goal by kicker Connor Barth and an 11-yard touchdown run by running back C.J. Anderson.

The Raiders' first score of the day came when Justin Tuck knocked down a lateral pass from Broncos quarterback Peyton Manning to wide receiver Emmanuel Sanders, and Oakland cornerback Keith McGill recovered the loose ball and returned it 18 yards for a touchdown.

On Denver's next drive, Manning connected with Sanders and wide receiver Demaryius Thomas on completions of 31 and 23 yards, respectively, to set up a 1-yard touchdown run by Anderson.

Barth added a 36-yard field goal as the first half came to a close to give the Broncos a 20-7 advantage at halftime.

Denver's Omar Bolden returned the opening kickoff of the second half 76 yards to the Oakland 30-yard line. The Broncos turned to Anderson again, as he rattled off a 5-yard run before a 25-yard touchdown scamper to extend Denver's lead to 27-7.

Oakland responded with a 10-play, 80-yard touchdown drive, highlighted by a 46-yard completion from quarterback Derek Carr to running back Latavius Murray. Carr capped the possession with a 1-yard scoring toss to fullback Jamize Olawale to make the score 27-14.

Denver drove back down the field on their ensuing possession before settling for a 35-yard field goal.

Barth booted his fourth field goal of the game on the Broncos' opening drive of the fourth quarter to give Denver a 33-14 advantage.

With 4:59 remaining in the game, Denver linebacker Lerentee McCray sacked Carr and forced the rookie quarterback to fumble. Broncos cornerback Tony Carter recovered and ran 20 yards into the end zone for another Denver touchdown.

With a 40-14 lead, backup quarterback Brock Osweiler took control of the Denver offense and completed a 38-yard pass to tight end Virgil Green. Three plays later, Osweiler found Green again for a 1-yard touchdown pass, giving Denver a 47-14 advantage.

Thomas finished with eight receptions for 115 yards to give him 1,619 receiving yards on the season—a new Broncos single-season record.

Rookie linebacker Todd Davis led Denver with six tackles (5 solo) and was one of four Broncos with multiple passes defensed against the Raiders.

OFFICIALS:

Referee — Clete Blakeman (34); Umpire — Ruben Fowler (71); Head Linesman — Tony Veteri (36); Line Judge — Ron Marinucci (107); Side Judge — Rick Patterson (15); Field Judge — David Meslow (118); Back Judge — Steve Patrick (17); Replay — Richard Reels.

DENVER BRONCOS

WR 88 D. Thomas LT 78 R. Clady LG 74 O. Franklin C 64 W. Montgomery RG 66 M. Ramirez RT 65 L. Vasquez TE 85 V. Green WLB 51 T. Davis WR 83 W. Welker WR 10 E. Sanders QB 18 P. Manning LDE 95 D. Wolfe NT 98 T. Knighton RDE 94 D. Ware SLB 58 V. Miller RT 65 L. Vasquez MLB 53 S. Johnson WLB 51 T. Davis RCB 25 C. Harris Jr. RCB 25 C. Harris Jr. RCB 18 P. Manning SS 30 D. Bruton	OFFE	NSE		DEFEN	12F -	
LT 78 R. Clady LG 74 O. Franklin C 64 W. Montgomery RG 66 M. Ramirez RT 65 L. Vasquez TE 85 V. Green WLB 51 T. Davis WR 83 W. Welker WR 10 E. Sanders QB 18 P. Manning DT 97 M. Jackson NT 98 T. Knighton NT 98 T	OIIL	IVOL		DELLE	IOL	
LG74O. FranklinNT98T. KnightonC64W. MontgomeryRDE94D. WareRG66M. RamirezSLB58V. MillerRT65L. VasquezMLB53S. JohnsonTE85V. GreenWLB51T. DavisWR83W. WelkerLCB21A. TalibWR10E. SandersRCB25C. Harris Jr.QB18P. ManningSS30D. Bruton	WR	88	D. Thomas	LDE	95	D. Wolfe
C64W. MontgomeryRDE94D. WareRG66M. RamirezSLB58V. MillerRT65L. VasquezMLB53S. JohnsonTE85V. GreenWLB51T. DavisWR83W. WelkerLCB21A. TalibWR10E. SandersRCB25C. Harris Jr.QB18P. ManningSS30D. Bruton	LT	78	R. Clady	DT	97	M. Jackson
RG 66 M. Ramirez SLB 58 V. Miller RT 65 L. Vasquez MLB 53 S. Johnson TE 85 V. Green WLB 51 T. Davis WR 83 W. Welker LCB 21 A. Talib WR 10 E. Sanders RCB 25 C. Harris Jr. QB 18 P. Manning SS 30 D. Bruton	LG	74	O. Franklin	NT	98	T. Knighton
RT 65 L. Vasquez MLB 53 S. Johnson TE 85 V. Green WLB 51 T. Davis WR 83 W. Welker LCB 21 A. Talib WR 10 E. Sanders RCB 25 C. Harris Jr. QB 18 P. Manning SS 30 D. Bruton	C	64	W. Montgomery	RDE	94	D. Ware
TE 85 V. Green WLB 51 T. Davis WR 83 W. Welker LCB 21 A. Talib WR 10 E. Sanders RCB 25 C. Harris Jr. QB 18 P. Manning SS 30 D. Bruton	RG	66	M. Ramirez	SLB	58	V. Miller
WR83W. WelkerLCB21A. TalibWR10E. SandersRCB25C. Harris Jr.QB18P. ManningSS30D. Bruton	RT	65	L. Vasquez	MLB	53	S. Johnson
WR 10 E. Sanders QB 18 P. Manning RCB 25 C. Harris Jr. SS 30 D. Bruton	TE	85	V. Green	WLB	51	T. Davis
QB 18 P. Manning SS 30 D. Bruton	WR	83	W. Welker	LCB	21	A. Talib
· ·	WR	10	E. Sanders	RCB	25	C. Harris Jr.
BB 00 0 4 1	QB	18	P. Manning	SS	30	D. Bruton
RB 22 C. Anderson FS 26 R. Moore	RB	22	C. Anderson	FS	26	R. Moore

BRONCOS SUBSTITUTIONS: K 1 C.Barth, P 4 B.Colquitt, K 8 B.McManus, WR 12 A.Caldwell, WR 14 C.Latimer, QB 17 B.Osweiler, S 20 J.Bush, RB 23 R.Hillman, RB 27 J.Stewart, CB 29 B.Roby, CB 31 O.Bolden, CB 32 T.Carter, CB 36 K.Webster, LS 46 A.Brewer, LB 52 C.Nelson, LB 55 L.McCray, LB 57 L.Barrow, G 63 B.Garland, T 75 C.Clark, DT 76 M.Austin, TE 80 J.Thomas, TE 84 J.Tamme, DT 92 S.Williams, DE 93 Q.Smith. INACTUPE: RB 40 J.Thompson, S 43 T.Ward, LB 54 B.Marshall, T 71 P.Cornick, T 79 M.Schofield, TE 86 D.Jones, DT 96 M.Unrein.

OAKLAND RAIDERS

OFFE	MCE		DEFEN	IQF_	
OIIL	NOL				
WR	85	K. Thompkins	LCB	37	C. Casey
LT	72	D. Penn	DT	94	A. Smith
LG	66	G. Jackson	NT	78	J. Ellis
C	61	S. Wisniewski	LE	91	J. Tuck
RG	77	A. Howard	WLB	57	R. Armstrong
RT	69	K. Barnes	MLB	56	M. Burris
TE	81	M. Rivera	SLB	52	K. Mack
WR	18	A. Holmes	RCB	39	K. McGill
QB	4	D. Carr	CB	25	D. Hayden
RB	28	L. Murray	FS	24	C. Woodson
FB	45	M. Reece	SS	29	B. Ross

RAIDERS SUBSTITUTIONS: P 7 M.King, QB 8 M.Schaub, K 11 S.Janikowski, WR 12 B.Butler, RB 20 D.McFadden, CB 31 N.Thorpe, RB 34 G.Atkinson, DB 36 R.Dowling, FB/RB 49 J.Olawale, LB 50 S.Hadley, LB 54 B.Filimoeatu, LS 59 J.Condo, G 67 K.Boothe, T 73 M.McCants, T 75 S.Harris, TE 83 S.Simonson, WR 89 J.Jones, DT 90 P.Sims, DT 93 R.Lumpkin, DE 95 B.Mayowa, DE 96 D.Autry, DL 98 C.Wilson. DID NOT PLAY: QB 14 M.McGloin, RB 21 M.Jones-Drew, INACTIVE: WR 17 D.Moore, WR 19 V.Brown, CB 35 C.Chekwa, CB 38 T.Carrie, G 70 T.Bergstrom, T 71 M.Watson, DT 92 S.McGee.

				1	2	3	4	OT.	TOTAL	FIELD GOALS (made	e () miss	ed)
VISITOR	Oakla	and F	Raiders	7	0	7	0	0	14			
HOME	Denv	er Br	roncos	10	10	10	17	0	47	C. Barth (49) (36) (3	35) (21)	
Team	(Qtr	Clock Time	PLAY DI	SCRIPTIO	N (Extra F	oint) (Driv	re Info)			SC(Visitor	ORE Home
BRONC	0S	1	9:40	C. Barth	49 vd. Fie	ld Goal (8	3-23, 3:40)			0	3
BRONC	0S	1	5:37	C. Ande	rson 11 yo	I. run (C.`	Barth kick	(4-51, 1	:34)		0	10
RAIDER	RS	1	3:42	K. McGi	II 18 yd. fu	ımble reti	ırn (S. Jar	ikowski k	kick)		7	10
BRONC	0S	2	13:08	C. Ande	rson 1 yd.	run (C. B	arth kick)	(10-80, 5)	i:34)		7	17
BRONC	0S	2	0:23	C. Barth	36 yd. Fie	ld Gòal (9	9-56, 2:09)`	Í		7	20
BRONC	0S	3	14:08	C. Ande	rson 25 yo	I. run (C.	Barth kick	(2-30, 0	1:52)		7	27
RAIDER	RS	3	8:55	J. Olawa	ale 1 yd. pa	ass from	D. Carr (S.	Janikow	ski kick) (10	-80, 5:13)	14	27
BRONC	0S	3	5:38	C. Barth	35 yd. Fie	ld Goal (8	3-63, 3:17)	, ,	,	14	30
BRONC	0S	4	10:18	C. Barth	21 yd. Fie	ıld Goal ([*]	15-86, 5:5	9)			14	33
BRONC	08	4	4:48	T. Carte	r 20 yd. fu	mble retù	rn (C. Barl	h kick)			14	40
BRONC	08	4	1:56	V. Green	1 yd. pas	s from B.	Osweiler	(C. Barth	kick) (6-44,	2:24)	14	47

						FINA	AL IN	DIVIDL	JAL STATISTICS	3							
		0a	kland	Raide	ers							Denv	er Bro	ncos			
RUSHING		ATT	١	/DS	AVG		LG	TD	RUSHING		ATT	,	YDS	AVG	LO	ì	TD
L. Murray		10		37	3.7		8	0	C. Anderson		13		87	6.7	25		3
D. McFadden		4		13	3.3		4	0	R. Hillman		13		56	3.7	13		0
M. Reece		1		11	11.0		11	Ō	J. Stewart		4		5	1.3			0
D. Carr		3		6	2.0		5	0	B. Osweiler		1		-1	-1.0	-1		0
									P. Manning		1		-5	-5.0	-5	5	0
TOTAL		18		67	3.7		11	0	TOTAL		20		64	3.2	11		0
				TK	D/								Т	KD/			
PASSING	ATT	CMP	YDS	YI) TD	LG	IN	Rtg.	PASSING	ATT	CMP	YD	S	YD TD	LG	IN	Rtg.
D. Carr	36	18	158	3/20	6 1	46	1	59.7	P. Manning	37	21	27	3 .	1/3 0	35	0	80.1
									B. Osweiler	2	2			0/0 1	38		158.3
TOTAL	36	18	158	3/2	6 1	46	1	59.7	TOTAL	39	23	31	2	1/3 1	38	0	93.1
PASS RECEIVING			NO	YDS	-	AVG	LG	TD	PASS RECEIVING			N	10	YDS	AVG	LG	TD
L. Murray			4	60		15.0	46	0	D. Thomas				8	115	14.4	27	0
M. Reece			3	30		10.0	14	0	E. Sanders				6	73	12.2	31	0
M. RIvera			2			13.0	14	0	V. Green				3	46	15.3	38	1
J. Jones			2			8.5	9	0	W. Welker				2	42	21.0	35	0
A. Holmes			2		•	5.0	7	0	C. Anderson				2	20	10.0	15	0
D. McFadden			2		6	3.0	6	0	C. Latimer				1	14	14.0	14	0
B. Butler			1		6	6.0	6	0	R. Hillman				1	2	2.0	2	0
K. Thompkins			1		2	2.0	2	0									
J. Olawale			1 18	15	1	1.0	1 46	1 1	TOTAL				23	312	13.6	38	
TOTAL						8.8											1
INTERCEPTIONS		1	10	YDS	AV	G	LG	TD	INTERCEPTIONS J. Bush			NO 1	YDS 5	AV(LG 5	TD 0
TOTAL			0	0	0.	.0	_	0	TOTAL			1	5			5	0
PUNTING	NO	YD	S	AVG	NET	ТВ	IN20	LG	PUNTING	N	0	YDS	AVG	NET	ТВ	IN20	LG
M. King	9	41	8	46.4	42.3	0	4	58	B. Colquitt		3	139	46.3	32.0	1	0	56
TOTAL	9	41	8	46.4	42.3	0	4	58	TOTAL		3	139	46.3	32.0	1	0	56
PUNT RETURNS		N	0 Y	'DS	AVG	FC	LG	TD	PUNT RETURNS			NO	YDS	AVG	FC	LG	TD
C. Woodson			2	23	11.5	0	23	0	W. Welker			5	37	7.4	3	19	0
[TOUCHBACK]			1	0	0.0	0	0	0	[OUT OF BOUNDS]		1	0	0.0	0	0	
RETURNS			2	23	11.5	0	23	0	RETURNS			5	37	7.4	3	19	0
KICKOFF RETURNS	S	N		'DS	AVG	FC	LG	TD	KICKOFF RETURN	S		NO	YDS	AVG	FC	LG	
G. Atkinson			3	66	22.0	0	28	0	O. Bolden			1	76	76.0	0	76	
K. Thompkins			2	37	18.5	0	21	0	[TOUCHBACK]			2	0	0.0	0	0	0
[TOUCHBACK]			5	0	0.0	0	0	0							_		_
RETURNS			5 1	103	20.6	0	28	0	RETURNS			1	76	76.0	0	76	0
Oakland Raiders		0wn			Opp	o		Out	Denver Broncos		0wn			Орр			Out
	Lost		Yds		FF Rec			Bnds		m Los			TD	FF Rec			Bnds
D. Carr 2		0 1	-21	0		0 0		0	C. Anderson		0 0 1 0		0		0 0	0	
D. Penn 0 R. Armstrong 0		1 0	0	0		0 0		0	P. Manning		1 0 0 1	0	0		0 0 0 0	0	
R. Armstrong 0 J. Tuck 0		0	0	0		0 0		0	W. Welker		U 1 D 0	•	0		0 0 0 0	0	
J. IUCK U	U	-	-	-		u u 1 18	-	-	L. McCray	-		-	-			-	-
		Λ	Λ														
K. McGill 0		0 1	0 -21	0 n	•	1 18		0 n	T. Carter TOTAL	-	0 0 1 1	-	0 n	-	1 20 1 20	1	-

	F	INAL TEAP	M STATISTICS		
	RAIDERS	BRONCOS		RAIDERS	BRONCOS
TOTAL FIRST DOWNS	10	25	FGs - PATs Had Blocked	0-0	0-0
By Rushing	3	9	Net Punting Average	42.3	32.0
By Passing	7	13	TOTAL RETURN YARDAGE (Not Including Kickoffs)	23	42
By Penalty	0	3	No. and Yards Punt Returns	2-23	5-37
THIRD DOWN EFFICIENCY	5-15-33%	7-15-47%	No. and Yards Kickoff Returns	5-103	1-76
FOURTH DOWN EFFICIENCY	0-1-0%	1-1-100%	No. and Yards Interception Returns	0-0	1-5
TOTAL NET YARDS	199	451	PENALTIES Number and Yards	9-86	1-16
Total Offensive Plays (inc. times thrown passing)	57	74	FUMBLES Number and Lost	2-1	2-1
Average gain per offensive play	3.5	6.1	TOUCHDOWNS	2	5
NET YARDS RUSHING	67	142	Rushing	0	3
Total Rushing Plays	18	34	Passing	1	1
Average gain per rushing play	3.7	4.2	Fumbles	1	1
Tackles for a loss-number and yards	1-2	3-10	EXTRA POINTS Made-Attempts	2-2	5-5
NET YARDS PASSING	132	309	Kicking Made-Attempts	2-2	5-5
Times thrown - yards lost attempting to pass	3-26	1-3	FIELD GOALS Made-Attempts	0-0	4-4
Gross yards passing	158	312	RED ZONE EFFICIENCY	1-1-100%	3-6-50%
PASS ATTEMPTS-COMPLETIONS-HAD INTERCEPTED		39-23-0	GOAL TO GO EFFICIENCY	1-1-100%	2-3-67%
Avg gain per pass play (inc.# thrown passing)	3.4	7.7	SAFETIES	.0	.0
KICKOFFS Number-In End Zone-Touchbacks	3-3-2	10-7-5	FINAL SCORE	14	47
PUNTS Number and Average	9-46.4	3-46.3	TIME OF POSSESSION	26:59	33:01
Had Blocked	0	0			

					В	RON	cos i	DEFEN	ISIVE STATIS	TICS							
							(Press B	ox Totals)								
PLAYER	UT	Α	TT	S-YDS	I-YDS	PD	FF	FR	PLAYER	UT	Α	TT	S-YDS	I-YDS	PD	FF	FR
T. Davis	5	1	6	0-0	0-0	2	0	0	C. Harris Jr.	1	1	2	0-0	0-0	1	0	0
V. Miller	3	1	4	1-7	0-0	0	0	0	S. Johnson	1	1	2	0-0	0-0	0	0	0
A. Talib	3	1	4	0-0	0-0	0	0	0	T. Carter	1	0	1	0-0	0-0	0	0	- 1
D. Bruton	3	1	4	0-0	0-0	1	0	0	O. Bolden	1	0	1	0-0	0-0	0	0	0
B. Roby	3	0	3	0-0	0-0	2	0	0	R. Moore	1	0	1	0-0	0-0	0	0	0
D. Ware	3	0	3	0-0	0-0	0	0	0	T. Knighton	1	0	1	0-0	0-0	0	0	0
M. Jackson	2	Ō	2	0-0	0-0	2	Õ	Ō	Q. Smith	Ò	Ĩ	1	0-0	0-0	Ō	Ō	Ō
K. Webster	2	Ō	2	0-0	0-0	2	Õ	Ō	D. Wolfe	Õ	1	1	0-0	0-0	Ō	Ō	Ō
L. McCray	ī	Ĭ	2	1-11	0-0	0	Ĭ	Ō	J. Bush	Õ	Ó	Ò	0-0	1-5	Ĭ	Ō	Ō
C. Nelson	1	1	2	0-0	0-0	Ĭ	Ó	Ö	TEAM TOTALS	32	10	42	3-26	1-5	12	Ť	ĺ



Indianapolis 24, Denver 13

Sunday, Jan. 11, 2015 • 2:40 p.m. MST • Sports Authority Field at Mile High • Denver

WEATHER: Cloudy, 40°, Wind N 7 mph • TIME: 3:08 • ATTENDANCE: 76,867

2014 AFC Divisional Playoff Game

The Denver Broncos' 2014 campaign ended with a 24-13 loss to the Indianapolis Colts in an AFC Divisional Playoff Game in front of 76,867 fans at Sports Authority Field at Mile High in Denver.

The Broncos jumped out to an early 7-0 lead when quarter-back Peyton Manning hit wide receiver Demaryius Thomas on a one-yard touchdown pass. The score was set up by a 32-yard completion from Manning to tight end Julius Thomas, who was pushed out of bounds at the one-yard line.

The Colts tied the game 7-7 when running back Daniel Herron took a third-and-1 carry from the 6-yard line into the end zone.

On the ensuing possession, Denver drove to midfield before Indianapolis linebacker Jonathan Newsome sacked Manning, who fumbled as he was attempting to pass. Linebacker Jerrell Freeman recovered, and Indianapolis took over at the Denver 41-yard line.

From there, Colts quarterback Andrew Luck completed three consecutive passes, including a 22-yard pass to wide receiver Donte Moncrief to move the Colts inside the red zone. After a defensive holding penalty on third down gave Indianapolis a new set of downs at the Denver 3-yard line, Luck found tight end Dwayne Allen for a three-yard touchdown toss to claim a 14-7 advantage.

Late in the first half, rookie cornerback Bradley Roby intercepted Luck's pass to give Denver the ball at its own 49-yard line. Manning and wide receiver Emmanuel Sanders connected on a 17-yard pass to help set up a 45-yard field goal from kicker Connor Barth, who cut Indianapolis' lead to 14-10 before the half.

After Denver opened the second half with a three-and-out, the Colts conducted an 11-play, 72-yard drive that ended when Luck threw a 15-yard touchdown pass to wide receiver Hakeem Nicks to give Indianapolis a 21-10 lead.

Broncos safety Rahim Moore posted Denver's second interception of the day late in the third quarter, allowing Denver to pull within eight points after a 14-play, 53-yard scoring drive capped by a Barth field goal.

Indianapolis answered with a 30-yard field goal off the foot of kicker Adam Vinatieri with 4:06 remaining to make it a two possession game again.

Denver's chances to cut into Indianapolis' lead dwindled after a completion from Manning to Anderson on fourth-and-8 with three minutes remaining went for only seven yards. The Broncos challenged the spot of the ball, but the ruling was upheld.

Indianapolis took a minute off the clock and forced Denver to take its remaining two timeouts to effectively seal the game.

OFFICIALS:

Referee — Bill Leavy (127); Umpire — Ruben Fowler (71); Head Linesman — Jim Mello (48); Line Judge — Julian Mapp (10); Side Judge — James Coleman (95); Field Judge — Steve Zimmer (33); Back Judge — Steve Freeman (133); Replay — Larry Memmers.

DENVER BRONCOS

OFFE	NSF		DEFEN	ISF -	
WR				-	D Welfe
WH	ÖÖ	D. Thomas	LDE	95	D. Wolfe
TE	75	C. Clark	DT	97	M. Jackson
LT	78	R. Clady	NT	98	T. Knighton
LG	74	O. Franklin	RDE	94	D. Ware
C	64	W. Montgomery	SLB	58	V. Miller
RG	66	M. Ramirez	MLB	53	S. Johnson
RT	65	L. Vasquez	WLB	54	B. Marshall
TE	85	V. Green	LCB	21	A. Talib
WR	10	E. Sanders	RCB	25	C. Harris Jr.
QB	18	P. Manning	SS	43	T. Ward
RB	22	C. Anderson	FS	26	R. Moore

BRONCOS SUBSTITUTIONS: K 1 C.Barth, P 4 B.Colquitt, K 8 B.McManus, WR 12 A.Caldwell, S 20 J.Bush, RB 23 R.Hillman, RB 27 J.Stewart, CB 29 B.Roby, S 30 D.Bruton, CB 31 O.Bolden, CB 36 K.Webster, LS 46 A.Brewer, LB 50 S.Barrett, LB 51 T.Davis, LB 52 C.Nelson, LB 55 L.McCray, LB 57 L.Barrow, G 63 B.Garland, DT 76 M.Austin, TE 80 J.Thomas, WR 83 W.Welker, TE 84 J.Tamme, DT 92 S.Williams. DID NOT PLAY; OB 17 B.Osweiler. INACTIVE: WR 14 C.Latimer, CB 32 T.Carter, RB 40 J.Thompson, T 71 P.Cornick, T 79 M.Schofield, TE 86 D.Jones, DT 96 M.Unrein.

INDIANAPOLIS COLTS

NEFE	NSF		– DEFEN	ISF-	
OIIL	NOL		DELLI	IOL	
WR	87	R. Wayne	DE	90	C. Redding
LT	74	A. Castonzo	NT	96	J. Chapman
LG	75	J. Mewhort	DT	97	A. Jones
C	62	K. Holmes	SLB	93	E. Walden
RG	60	L. Louis	MIKE	52	D. Jackson
RT	76	J. Reitz	WILL	50	J. Freeman
WR	10	D. Moncrief	RUSH	92	B. Werner
WR	13	T. Hilton	LCB	28	G. Toler
QB	12	A. Luck	SS	29	M. Adams
TE	80	C. Fleener	FS	30	L. Landry
RB	36	D. Herron	RCB	21	V. Davis

CHARGERS SUBSTITUTIONS: P 1 P.McAfee, K 4 A.Vinatieri, WR 14 H.Nicks, RS 16 J.Cribbs, CB 20 D.Butler, RB 23 M.Hill, CB 27 J.Gordy, S 31 D.McDonald, S 32 C.Anderson, RB 37 Z.Tipton, S 38 S.Brown, LS 45 M.Overton, ILB 54 A.Jackson, OLB 55 S.Phillips, ILB 57 J.McNary, OLB 58 A.Studebaker, C 63 A.Shipley, G 65 D.Arkin, TE 83 D.Allen, TE 84 J.Doyle, OLB 91 J.Newsome, DT 95 M.Hughes, DT 99 R.Jean Francois. DID MOT PLAY: OB 8 M.Hasselbeck. INACTIVE: CB 25 J.Brown, RB 34 T.Richardson, CB 40 S.Price, ILB 51 H.Muamba, T 71 X.Nixon, C 72 J.Harrison, NT 94 Z.Kerr.

			1	2	3	4	OT.	TOTAL	F	IELD GOALS (made	() miss	ed)
VISITOR	Indiana	polis Colts	0	14	7	3	0	24	А	. Vinatieri 44WR (30)	
HOME	Denver	Broncos	7	3	0	3	0	13	C	. Barth (45) (41)		
T	04	Clock	DI AV DI	CODIDTIO	V (Federa D	nint) (Duin	- I-f-\				SCO	ORE
Team	Qtı	Time	PLAY DI	SCRIPTIO	N (EXTra P	oint) (Driv	e into)				Visitor	Home
BRONC	OS 1	10:00	D. Thon	nas 1 yd. p	ass from	P. Mannin	g (C. Bar	th kick) (7-	68, 3:3	37)	0	7
COLTS	2	14:14	D. Herro	n 6 yd. ru	n (A. Vina	tieri kick)	(9-73, 5:	05)			7	7
COLTS	2	7:23	D. Allen	3 yd. pass	from A. I	_uck (A. V	inatieri k	ick) (8-41,	3:41)		14	7
BRONC	OS 2	0:02	C. Barth	45 yd. Fie	ld Goal (7	-25, 1:26)				14	10
COLTS	3	8:21	H. Nicks	15 yd. pa	ss from A	. Luck (A.	Vinatieri	kick) (11-7	2, 5:16	6)	21	10
BRONC	OS 4	13:50	C. Barth	41 yd. Fie	ld Goal (1	4-53, 6:23	3)				21	13
COLTS	4	4:06	A. Vinat	ieri 30 yd.	Field Goal	(13-54, 8	3:14)				24	13

						F	INA	I IN	וחועום	JAL STATISTICS									
		Ind	ianap	olis (olts	ď							Den	ver Br	oncos	S			
RUSHING		ATT		YDS	AV	G		LG	TD	RUSHING		AT	Т	YDS	Α'	VG	L	3	TD
D. Herron		23		63	2.	7		8	1	C. Anderson		1	8	80	4	1.4	2	2	0
A. Luck		2		21	10.	5		20	0	R. Hillman			2	8	4	4.0	10	0	0
Z. Tipton		2		14	7.	-		9	0										
T. Hilton		1		1	1.			1	0										
TOTAL		28		99	3.	5		20	1	TOTAL		2	0	88	4	1.4	2	2	0
				-	KD/										TKD/				
PASSING	ATT	CMP	YDS		D T		LG	IN	Rtg.	PASSING	ATT	CM		DS	YD	TD	LG	IN	Rtg.
A. Luck	43	27	265				32	2	76.2	P. Manning	46				2/11	1	32	0	75.5
TOTAL	43	27	265) U	/0	2 ;	32	2	76.2	TOTAL	46	2	6 2	211 2	2/11	1	32	0	75.5
PASS RECEIVING			NO		S	AVG		LG	TD	PASS RECEIVING				NO	YDS		AVG	LG	TD
D. Herron			8		32	4.0		10	0	E. Sanders				7	46		6.6	17	0
T. Hilton			4		72	18.0		23	0	J. Thomas				6	53		8.8	32	0
D. Allen			4		30	7.5		18	1	C. Anderson				6	29		4.8	15	0
C. Fleener			3		49	16.3		32	0	D. Thomas				5	59		11.8	24	1
J. Doyle			3		14	4.7		8	0	W. Welker				1	20		20.0	20	0
D. Moncrief			2		32	16.0		22	0	V. Green				1	4	ŀ	4.0	4	0
H. Nicks			2		24	12.0		15	1										
Z. Tipton			1 18		12	12.0		12 49	0 2	TOTAL				2	211		8.1	32	
TOTAL					17	12.1				TOTAL							8.1		1
INTERCEPTIONS		N	10	YDS	I	AVG		LG	TD	INTERCEPTIONS			NO	YDS		AVG		LG	TD
										B. Roby			1		2	2.0		2	0
TOTAL			0	0		0.0			0	R. Moore TOTAL			1 2) 2	0.0 2.0		0 2	0 0
PUNTING	NO	YD		AVG	NET		TB	IN20	LG	PUNTING		NO	YDS			NET	TB	IN20	LG
P. McAfee	4	16		42.3	37.5		1	1	46	B. Colquitt		6	244			39.5	0	1	48
TOTAL	4	16	9	42.3	37.5	j .	1	1	46	TOTAL		6	244	40	.7	39.5	0	1	48
PUNT RETURNS		N		YDS	AVG	F		LG	TD	PUNT RETURNS			NO	YDS		AVG	FC	LG	
J. Cribbs			3	7	2.3		0	9	0	W. Welker			1	-1		-1.0	0	-1	-
[DOWNED]			1	0	0.0		0	0	0	[DOWNED]			1	0		0.0	0	0	
[OUT OF BOUNDS]		2	0	0.0		0	0	0	[OUT OF BOUNDS]			1	0		0.0	0	0	
RETURNS			3	7	2.3		0	9	0	[TOUCHBACK] RETURNS			1 1	0 -1		0.0 • 1.0	0 0	0 0	
							_												
KICKOFF RETURN	S	N		YDS	AVG	F		LG	TD	KICKOFF RETURNS	S		NO	YDS		AVG	FC	LG	
J. Cribbs			1	32	32.0		0	32	0	[TOUCHBACK]			5	0		0.0	0	0	0
Z. Tipton			1	0	0.0		0	0	0										
[TOUCHBACK] RETURNS			2 2	0 32	0.0 16.0		0 0	0 32	0 0	RETURNS			0	0		0.0	0	0	0
			-	JL			•	UL				0		U					
Indianapolis Colts FUMBLES Fun	: 1 Lost	Own Bec	Yds	TD		pp. ec.	Yds	TD	Out Bnds	Denver Broncos FUMBLES Fu	m I	Owr ost Rec	-	s TD	FF	Opp. Rec.	Yds	Tn	Out Bnds
) ()	nec. ()	0	0	77 n	0	0	0	Olius ()		1). Tu:		0	nec.	1 113		
	0 0	0	0	0	0	1	0	0	0	i. ivialillily	1	1	0 (, 0	0	U	U	U	U
	0	0	0	0	1	1	0	0	0	TOTAL	1	1	0 (0 0	0	0	0	0	0
	. 0	•	•		•	•					•	•	٠ '						

	F	INAL TEAI	M STATISTICS		
	COLTS	BRONCOS		COLTS	BRONCOS
TOTAL FIRST DOWNS	23	19	FGs - PATs Had Blocked	0-0	0-0
By Rushing	6	6	Net Punting Average	37.5	39.5
By Passing	15	10	TOTAL RETURN YARDAGE (Not Including Kickoffs)	7	1
By Penalty	2	3	No. and Yards Punt Returns	3-7	11
THIRD DOWN EFFICIENCY	5-13-38%	4-16-25%	No. and Yards Kickoff Returns	2-32	0-0
FOURTH DOWN EFFICIENCY	0-0-0%	1-2-50%	No. and Yards Interception Returns	0-0	2-2
TOTAL NET YARDS	364	288	PENALTIES Number and Yards	10-67	2-8
Total Offensive Plays (inc. times thrown passing)	71	68	FUMBLES Number and Lost	0-0	1-1
Average gain per offensive play	5.1	4.2	TOUCHDOWNS	3	1
NET YARDS RUSHING	99	88	Rushing	1	0
Total Rushing Plays	28	20	Passing	2	. 1
Average gain per rushing play	3.5	4.4	EXTRA POINTS Made-Attempts	3-3	1-1
Tackles for a loss-number and yards	2-6	2-4	Kicking Made-Attempts	3-3	1-1
NET YARDS PASSING	265	200	FIELD GOALS Made-Attempts	1-2	2-2
Times thrown - yards lost attempting to pass	0-0	2-11	RED ZONE EFFICIENCY	3-4-75%	1-1-100%
Gross yards passing	265	211	GOAL TO GO EFFICIENCY	2-2-100%	1-1-100%
PASS ATTEMPTS-COMPLETIONS-HAD INTERCEPTED		46-26-0	SAFETIES	0	0
Avg gain per pass play (inc.# thrown passing)	6.2	4.2	FINAL SCORE	24	13
KICKOFFS Number-In End Zone-Touchbacks	5-5-5	4-3-2	TIME OF POSSESSION	34:01	25:59
PUNTS Number and Average	4-42.3	6-40.7			
Had Blocked	0	0			

	BRONCOS DEFENSIVE STATISTICS																
	(Press Box Totals)																
PLAYER	UT	Α	TT	S-YDS	I-YDS	PD	FF	FR	PLAYER	UT	Α	TT	S-YDS	I-YDS	PD	FF	FR
V. Miller	5	1	6	0-0	0-0	0	0	0	D. Wolfe	2	1	3	0-0	0-0	0	0	0
S. Johnson	5	1	6	0-0	0-0	0	0	0	M. Austin Jr.	2	1	3	0-0	0-0	0	0	0
B. Marshall	4	2	6	0-0	0-0	0	0	0	T. Knighton	1	2	3	0-0	0-0	0	0	0
T. Davis	3	3	6	0-0	0-0	0	0	0	T. Ward	2	0	2	0-0	0-0	2	0	0
A. Talib	4	0	4	0-0	0-0	1	0	0	B. Roby	2	0	2	0-0	1-2	1	0	0
D. Ware	3	1	4	0-0	0-0	0	0	0	R. Moore	2	0	2	0-0	1-0	1	0	0
M. Jackson	1	3	4	0-0	0-0	0	0	0	L. McCrav	1	1	2	0-0	0-0	0	0	0
C. Harris Jr.	3	0	3	0-0	0-0	1	0	0	S. Williams	1	0	1	0-0	0-0	0	0	0
D. Bruton	3	0	3	0-0	0-0	0	0	0	TEAM TOTALS	44	16	60	0-0	2-2	6	0	0