

#### NEW ENGLAND PATRIOTS

Þ

GILLETTE STADIUM \* ONE PATRIOT PLACE \* FOXBORDUGH, MA 02035 \* 508.384.4203 FAX: 508.543.9053 \* WWW.PATRIOTS.COM \* HTTP://MEDIA.PATRIOTS.COM

### PATRIOTS TO FACE UNDEFEATED SAINTS ON MONDAY NIGHT

MED		50	Э	EDUI	F	
WEDNESDAY, NO						
10:50 -11:10 a.m.					ress C	onf
11:10 - 11:55 a.m.				cker R		0111.
11:10 - 11:20 a.m.					ailabili	tv
Approx. 1:00 p.m.				Availa		.,
2:45 p.m.					onf. C	all
3:30 p.m.				,		
3:30 p.m.Darren Sharper Conf. CallTHURSDAY, NOVEMBER 26						
No Media Access- T						
FRIDAY, NOVEMI				ng		
11:10 - 11:55 a.m.				cker R	200m	
Approx. 1:00 p.m.				Availa		
SATURDAY, NOV					onity	
11:30 a.m.				. <u></u> Availa	hility	
1:15 - 2:00 p.m.				cker R	,	
2:00 - 2:15 p.m.					ress C	onf
2009 PA						
REGULAR SEASO				3011		- L-
Mon., Sept. 14	-	, - 3 Iffa	•		w	25-24
Sun., Sept. 14					L	23-24 9-16
		lan			Ŵ	26-10
Sun., Sept. 27		altii			Ŵ	
Sun., Oct. 4		env			Lot	27-21 17-20
Sun., Oct. 11 at Sun., Oct. 18					W	
				see Bay	W	59-0 35-7
Sun., Oct. 25 # Sun., Nov. 1					vv	30-7
	BYE WEEK					
Sun Nov 8	Mi				w	27-17
Sun., Nov. 8 Sun., Nov. 15 at		iam	ni		W L	27-17 34-35
Sun., Nov. 15 at	In	iam dia	ni Ina	apolis	W L W	34-35
Sun., Nov. 15 at Sun., Nov. 22	In N.	iam dia Y	ni Ina Jet	apolis	L	34-35 31-14
<b>Sun., Nov. 15</b> at <b>Sun., Nov. 22</b> Mon., Nov. 30 at	In N. Ne	iam dia Y	ni Ina Jet Orl	apolis ts	L W	<b>34-35</b> <b>31-14</b> ESPN
Sun., Nov. 15         at           Sun., Nov. 22            Mon., Nov. 30         at           Sun., Dec. 6         at	In N. Ne Mi	iam dia Y w (	ni Ina Jet Orl	apolis ts	L W 8:30 8:20*	<b>34-35</b> <b>31-14</b> ESPN NBC*
Sun., Nov. 15         at           Sun., Nov. 20         at           Mon., Nov. 30         at           Sun., Dec. 6         at           Sun., Dec. 13         at	In N. Mi Ca	iam dia Y ew ( ami	ni Jet Orl	apolis ts	L W 8:30 8:20* 1:00*	<b>34-35</b> <b>31-14</b> ESPN NBC* FOX*
Sun., Nov. 15         at           Sun., Nov. 22            Mon., Nov. 30         at           Sun., Dec. 6         at           Sun., Dec. 13            Sun., Dec. 20         at	In N. Mi Ca Bu	ian dia Y ew ( ami roli ffal	ni Jet Orl na o	apolis ts	L W 8:30 8:20* 1:00* 1:00*	<b>34-35</b> <b>31-14</b> ESPN NBC* FOX* CBS*
Sun., Nov. 15         at           Sun., Nov. 22	In N. Mia Ca Bu Jao	ian dia Y ew ( ami roli ffal ckso	ni Jet Orl na o	apolis ts eans ville	L W 8:30 8:20* 1:00* 1:00*	<b>34-35</b> <b>31-14</b> ESPN NBC* FOX* CBS* CBS*
Sun., Nov. 15         at           Sun., Nov. 22            Mon., Nov. 30         at           Sun., Dec. 6         at           Sun., Dec. 13            Sun., Dec. 20         at	In Ne Mia Ca Bu Jao Ho	iam dia Y ew ( ami roli ffal ckso oust	ni Jet Orl na o onv onv	apolis ts eans ville	L W 8:30 8:20* 1:00* 1:00*	<b>34-35</b> <b>31-14</b> ESPN NBC* FOX* CBS* CBS*
Sun., Nov. 15         at           Sun., Nov. 22         Mon., Nov. 30         at           Mon., Dec. 6         at         sun., Dec. 13           Sun., Dec. 20         at         sun., Dec. 27           Sun., Jan. 3         at           #Wembley Stadium, Long         Long	In Ne Mia Ca Bu Jao Ho	iam dia Y ew ( ami roli ffal ckso bust	ni Ina Jei Orli Ina o Onvion	apolis ts eans ville	L W 8:30 8:20* 1:00* 1:00* 1:00*	<b>34-35</b> <b>31-14</b> ESPN NBC* FOX* CBS* CBS*
Sun., Nov. 15         at           Sun., Nov. 22         Mon., Nov. 30         at           Mon., Dec. 6         at         sun., Dec. 13           Sun., Dec. 13         sun., Dec. 20         at           Sun., Dec. 27         sun., Jan. 3         at           #Wembley Stadium, Long         AFC           AFC East         AFC	In Ne Mia Ca Bu Jac Ho Ion, E	iam dia Y ww ( ami roli ffal ckso bust Engla L	ni Jei Orli i na o onv on and <b>N</b> <b>I</b>	apolis ts eans ville DING Pct.	L W 8:30 8:20* 1:00* 1:00* 1:00* S PF	34-35 31-14 ESPN NBC* FOX* CBS* CBS* CBS*
Sun., Nov. 15         at           Sun., Nov. 22         Mon., Nov. 30         at           Mon., Dec. 6         at         sun., Dec. 13           Sun., Dec. 20         at         sun., Dec. 27           Sun., Jan. 3         at           #Wenbley Stadium, Long         AFC           AFC East         PATRIOTS	In Ne Mia Ca Bu Jac Hc Ion, E Si V V	iam dia Y ew ( ami roli ffal ckso oust Engla L 3	ni Jei Drl Drl na o onv onv onv onv onv onv onv onv onv o	apolis ts eans /ille DING Pct. .700	L W 8:30 8:20* 1:00* 1:00* 1:00* 1:00* 5 PF 290	34-35 31-14 ESPN NBC* FOX* CBS* CBS* CBS* CBS*
Sun., Nov. 15         at           Sun., Nov. 22         Mon., Nov. 30         at           Mon., Nov. 30         at         sun., Dec. 6         at           Sun., Dec. 13         Sun., Dec. 20         at         sun., Dec. 27         sun., Jan. 3         at           #Wembley Stadium, Long         AFC         AFC         AFC           AFC East         PATRIOTS         Miami Dolphins         AFC	In N. Ne Mii Ca Bu Jac Hcc Ion, E SI V 7 5	iam dia Y ew ( ami roli ffal ckso bust Engla Engla S	ni Jei Drl Drl na o onv onv onv onv onv onv o n O	ville PING Pct. .500	L W 8:30 8:20* 1:00* 1:00* 1:00* 1:00* 5 PF 290 218	34-35 31-14 ESPN NBC* FOX* CBS* CBS* CBS* CBS*
Sun., Nov. 15         at           Sun., Nov. 22         Mon., Nov. 30         at           Mon., Dec. 6         at         sun., Dec. 13           Sun., Dec. 20         at         sun., Dec. 27           Sun., Jan. 3         at           #Wenbley Stadium, Long         AFC           AFC East         PATRIOTS	In Ne Mia Ca Bu Jac Hc Ion, E Si V V	iam dia Y ew ( ami roli ffal ckso oust Engla L 3	ni Jei Drl Drl na o onv onv onv onv onv onv onv onv onv o	apolis ts eans /ille DING Pct. .700	L W 8:30 8:20* 1:00* 1:00* 1:00* 1:00* 5 PF 290	34-35 31-14 ESPN NBC* FOX* CBS* CBS* CBS* CBS*
Sun., Nov. 15 at Sun., Nov. 22 Mon., Nov. 30 at Sun., Dec. 6 at Sun., Dec. 13 Sun., Dec. 20 at Sun., Dec. 27 Sun., Jan. 3 at #Wembley Stadium, Lond AFC East PATRIOTS Miami Dolphins New York Jets Buffalo Bills	In N. Ne Mia Ca Bu Jac Hoc Lon, E S V 7 5 4 3	iam dia Y www ami roli ffal ckso bust Engla L 3 5 6 7	ni Jei Drl Drl i na o nv o nv o nv o nv o nv o nv o nv o	<b>apolis</b> ts eans ville <b>Pet.</b> .500 .400 .300	L W 8:30 8:20* 1:00* 1:00* 1:00* 1:00* S PF 290 218 213 155	34-35 31-14 ESPN NBC* FOX* CBS* CBS* CBS* CBS* CBS* 227 189 228
Sun., Nov. 15 at Sun., Nov. 22 Mon., Nov. 30 at Sun., Dec. 6 at Sun., Dec. 13 Sun., Dec. 20 at Sun., Dec. 27 Sun., Jan. 3 at #Wembley Stadium, Lond AFC East PATRIOTS Miami Dolphins New York Jets Buffalo Bills AFC North	In N.e Mii Ca Bu Jac Ho Ion, E S V V 7 5 4 3 W	iam dia Y ww ( ami rroli ffal ckso bust Engla S 5 6 7 L	ni Jei Orli i na o onv on and <u>T</u> 0 0 0 0 0 T	apolis ts eans ville <u>Pct.</u> .700 .500 .400 .300 Pct.	L W 8:30 8:20* 1:00* 1:00* 1:00* S PF 290 218 213 155 PF	34-35 31-14 ESPN NBC* FOX* CBS* CBS* CBS* CBS* CBS* 164 227 189 228 PA
Sun., Nov. 15 at Sun., Nov. 22 Mon., Nov. 30 at Sun., Dec. 6 at Sun., Dec. 13 Sun., Dec. 20 at Sun., Dec. 27 Sun., Jan. 3 at #Wembley Stadium, Lond AFC East PATRIOTS Miami Dolphins New York Jets Buffalo Bills AFC North Cincinnati Bengals	In N.e Mii Ca Bu Jac Hc Jon, F S S V 7 5 4 3 W 7 5 4 3 W 7	iam dia Y w ( ami roli ffal ckso bust Engla 5 6 7 4 3	ni Jet Orl Orl On On On O O O O O O O O O O O O O O O	Apolis ts eans /ille Pct. .700 .500 .400 .300 Pct. .700	L W 8:30 8:20* 1:00* 1:00* 1:00* S PF 290 218 213 155 PF 215	34-35 31-14 ESPN NBC* FOX* CBS* CBS* CBS* CBS* CBS* 227 189 228 PA 167
Sun., Nov. 15 at Sun., Nov. 22 Mon., Nov. 30 at Sun., Dec. 6 at Sun., Dec. 13 Sun., Dec. 20 at Sun., Dec. 27 Sun., Jan. 3 at #Wembley Stadium, Lond AFC East PATRIOTS Miami Dolphins New York Jets Buffalo Bills AFC North	In N. Ne Mii Ca Bu Jac Ho lon, F <b>S</b> V 7 5 4 3 <b>W</b> 7 6	iam dia Y w ( ami roli ffal ckso bust Engla 5 6 7 L 3 4	ni Jef Orl Orl Onv onv onv onv onv onv O O O O O O O O O O O O O O	Apolis ts eans /ille <b>Pct.</b> .700 .300 Pct. .700 .600	L W 8:30 8:20* 1:00* 1:00* 1:00* S PF 290 218 213 155 PF 215 231	34-35 31-14 ESPN NBC* FOX* CBS* CBS* CBS* CBS* CBS* CBS* CBS* CBS
Sun., Nov. 15 at Sun., Nov. 22 Mon., Nov. 30 at Sun., Dec. 6 at Sun., Dec. 13 Sun., Dec. 20 at Sun., Dec. 27 Sun., Jan. 3 at #Wembley Stadium, Lone AFC East PATRIOTS Miami Dolphins New York Jets Buffalo Bills AFC North Cincinnati Bengals Pittsburgh Steelers	In N.e Mii Ca Bu Jac Hc Jon, F S S V 7 5 4 3 W 7 5 4 3 W 7	iam dia Y w ( ami roli ffal ckso bust Engla 5 6 7 4 3	ni Jef Orl Orl On On On On O O O O O O O O O O O O O	Apolis ts eans /ille Pct. .700 .500 .400 .300 Pct. .700	L W 8:30 8:20* 1:00* 1:00* 1:00* S PF 290 218 213 155 PF 215	34-35 31-14 ESPN NBC* FOX* CBS* CBS* CBS* CBS* CBS* 227 189 228 PA 167
Sun., Nov. 15 at Sun., Nov. 22 Mon., Nov. 30 at Sun., Dec. 6 at Sun., Dec. 13 Sun., Dec. 20 at Sun., Dec. 27 Sun., Jan. 3 at #Wembley Stadium, Long AFC East PATRIOTS Miami Dolphins New York Jets Buffalo Bills AFC North Cincinnati Bengals Pittsburgh Steelers Baltimore Ravens Cleveland Browns	In N. Ne Mii Ca Bu Jac Hc Ion, F <b>V</b> 7 5 4 3 <b>W</b> 7 6 5 1	iam dia dia V ww ( ami roli roli roli ckso bust Engla 5 6 7 L 3 4 5 9	ni Jef Drl Drl Drl Drl Drl Drl Drl Drl Drl Drl	Apolis ts eans /ille Pct. .700 .500 .400 .300 Pct. .700 .600 .500 .100	L W 8:30 8:20* 1:00* 1:00* 1:00* 210* 218 213 155 PF 215 231 237 115	34-35 31-14 ESPN NBC* FOX* CBS* CBS* CBS* CBS* CBS* 227 189 228 PA 167 184 171 263
Sun., Nov. 15 at Sun., Nov. 22 Mon., Nov. 30 at Sun., Dec. 6 at Sun., Dec. 13 Sun., Dec. 20 at Sun., Dec. 27 Sun., Jan. 3 at #Wembley Stadium, Lonc AFC East PATRIOTS Miami Dolphins New York Jets Buffalo Bills AFC North Cincinnati Bengals Pittsburgh Steelers Baltimore Ravens Cleveland Browns AFC South	In N. Ne Mii Ca Bu Jac Ho Ho Jon, F <b>S</b> <b>V</b> 7 5 4 3 <b>W</b> 7 5 4 3 <b>W</b> 7 5 4 3	iam dia y ew ( ami roli ffal cks bust Engla 5 6 7 L 3 4 5	ni Jef Orlina onvion and Onvion onvion onvion <b>NI</b> O 0 0 0 0 0 0 0 0 0 0 0 0 0 0	Apolis ts eans /ille DING Pct. .700 .300 .400 .300 .400 .300 .500	L W 8:30 8:20* 1:00* 1:00* S PF 290 218 213 155 PF 215 231 237	34-35 31-14 ESPN NBC* FOX* CBS* CBS* CBS* CBS* CBS* CBS* CBS* 228 <b>PA</b> 167 184 171
Sun., Nov. 15 at Sun., Nov. 22 Mon., Nov. 30 at Sun., Dec. 6 at Sun., Dec. 13 Sun., Dec. 20 at Sun., Dec. 27 Sun., Jan. 3 at #Wembley Stadium, Lond AFC East PATRIOTS Miami Dolphins New York Jets Buffalo Bills AFC North Cincinnati Bengals Pittsburgh Steelers Baltimore Ravens Cleveland Browns AFC South Indianapolis Colts Jacksonville Jaguars	In N. Ne Mii Ca Bu Jac Hc Hc Hc S V 7 5 4 3 <b>W</b> 7 6 5 1 <b>W</b> 7 6 5 1 <b>W</b> 7 6 5 1 0 0 6	iam idia (dia Y ew ( ami roli roli ffal cks bust inffal cks bust inffal cks bust inffal cks bust inffal cks bust inffal cks c bust inffal cks c bust inffal c s c s c i c i c i c i c i c i c i c i	ni Jei Orli ina onvonand To 0 0 0 T 0 0 0 0 0 0 0 0 0 0 0 0 0 0	Apolis ts eans ville <u>Pct.</u> .700 .500 .400 .300 <u>Pct.</u> .700 .600 .100 <u>Pct.</u> 1.000 .600	L W 8:30 8:20* 1:00* 1:00* 1:00* 5 210 218 213 155 PF 215 231 237 115 PF 269 199	34-35 31-14 ESPN NBC* FOX* CBS* CBS* CBS* CBS* CBS* CBS* 227 189 228 PA 164 227 189 228 PA 167 184 171 263 PA 157 235
Sun., Nov. 15 at Sun., Nov. 22 Mon., Nov. 30 at Sun., Dec. 6 at Sun., Dec. 13 Sun., Dec. 20 at Sun., Dec. 27 Sun., Jan. 3 at #Wembley Stadium, Long AFC East PATRIOTS Miami Dolphins New York Jets Buffalo Bills AFC North Cincinnati Bengals Pittsburgh Steelers Battimore Ravens Cleveland Browns AFC South Indianapolis Colts Jacksonville Jaguars Houston Texans	In N. Ne Mii Ca Bu Jac Hc Hc Hc S W 7 5 4 3 W 7 6 5 1 W 10 6 5	iam iadia y ww ( amii rroli fffal cks: oust <u>cks:</u> oust <u>cks:</u> oust <u>5</u> 6 7 <u>L</u> 3 4 5 9 <u>L</u> 0 4 5	ni Jei Orli ina onvonand To 0 0 0 T 0 0 0 0 T 0 0 0 0 T 0 0 0 0	Apolis ts eans /ille Pct. .700 .500 .400 .300 Pct. .700 .600 .500 .100 Pct. 1.000 .600 .500	L W 8:30 8:20* 1:00* 1:00* 1:00* 2:0	34-35 31-14 ESPN NBC* FOX* CBS* CBS* CBS* CBS* CBS* CBS* CBS* CBS
Sun., Nov. 15 at Sun., Nov. 22 Mon., Nov. 30 at Sun., Dec. 6 at Sun., Dec. 13 Sun., Dec. 20 at Sun., Dec. 27 Sun., Jan. 3 at #Wembley Stadium, Lond AFC East PATRIOTS Miami Dolphins New York Jets Buffalo Bills AFC North Cincinnati Bengals Pittsburgh Steelers Baltimore Ravens Cleveland Browns AFC South Indianapolis Colts Jacksonville Jaguars	In N. Ne Mii Ca Bu Jac Hc Hc Hc S V 7 5 4 3 <b>W</b> 7 6 5 1 <b>W</b> 7 6 5 1 <b>W</b> 7 6 5 1 0 0 6	iam idia (dia Y ew ( ami roli roli ffal cks bust inffal cks bust inffal cks bust inffal cks bust inffal cks bust inffal cks c bust inffal cks c bust inffal c s c s c i c i c i c i c i c i c i c i	ni Jei Orli ina onvonand To 0 0 0 T 0 0 0 0 0 0 0 0 0 0 0 0 0 0	Apolis ts eans ville <u>Pct.</u> .700 .500 .400 .300 <u>Pct.</u> .700 .600 .100 <u>Pct.</u> 1.000 .600	L W 8:30 8:20* 1:00* 1:00* 1:00* 5 210 218 213 155 PF 215 231 237 115 PF 269 199	34-35 31-14 ESPN NBC* FOX* CBS* CBS* CBS* CBS* CBS* CBS* 227 189 228 PA 164 227 189 228 PA 167 184 171 263 PA 157 235
Sun., Nov. 15 at Sun., Nov. 22 Mon., Nov. 30 at Sun., Dec. 6 at Sun., Dec. 13 Sun., Dec. 20 at Sun., Dec. 27 Sun., Jan. 3 at #Wembley Stadium, Long AFC East PATRIOTS Miami Dolphins New York Jets Buffalo Bills AFC North Cincinnati Bengals Pittsburgh Steelers Battimore Ravens Cleveland Browns AFC South Indianapolis Colts Jacksonville Jaguars Houston Texans	In N. Ne Mii Ca Bu Jac Hc Hc Hc S W 7 5 4 3 W 7 6 5 1 W 10 6 5	iam iadia y ww ( amii rroli fffal cks: oust <u>cks:</u> oust <u>cks:</u> oust <u>5</u> 6 7 <u>L</u> 3 4 5 9 <u>L</u> 0 4 5	ni Jei Orli ina onvonand To 0 0 0 T 0 0 0 0 T 0 0 0 0 T 0 0 0 0	Apolis ts eans /ille Pct. .700 .500 .400 .300 Pct. .700 .600 .500 .100 Pct. 1.000 .600 .500	L W 8:30 8:20* 1:00* 1:00* 1:00* 2:0	34-35 31-14 ESPN NBC* FOX* CBS* CBS* CBS* CBS* CBS* CBS* CBS* CBS

Denver Broncos

Kansas City Chiefs

Oakland Raiders

6 4 0.600

3 7 0 .300

7

0.300

170 183

169 239

108 234

#### NEW ENGLAND PATRIOTS (7-3) at NEW ORLEANS SAINTS (10-0)

Monday, Nov. 30, 2009 \* Louisiana Superdome (68,000) \* 8:30 p.m. EDT

The New England Patriots will face the 10-0 New Orleans Saints on Monday Night Football from the Louisiana Superdome this week. It will be the second time in three weeks that the Patriots will face an undefeated opponent on national television after facing the 8-0 Colts on Nov. 15<sup>th</sup> in Indianapolis. The last NFL teams to face two games against teams that were 8-0 or better in the same season were Kansas City and San Diego in 1998 when both faced Denver twice. The Broncos won their first 13 games to start the season that year.

The Patriots have won 17 consecutive games against the NFC with the last loss coming in Week 2 of the 2005 season when Carolina beat the Patriots, 27-17 (9/18/05). New England is 2-0 against NFC teams so far in 2009.

#### **BROADCAST INFORMATION**

TELEVISION: This week's game will be nationally televised by ESPN and can be seen in Boston on WCVB-TV Channel 5. Mike Tirico, Ron Jaworski and Jon Gruden will call the game. Suzy Kolber and Michele Tafoya will be the sideline reporters.

NATIONAL RADIO: This week's game will be broadcast to a national audience by Westwood One. Kevin Harlan and Boomer Esiason will call the game. Mark Malone will be the sideline reporter.

RADIO: 98.5 FM, The Sports Hub, is the flagship station for the Patriots Radio Network. A complete listing of the network's 36 stations can be found in this press release. Play-by-play broadcaster Gil Santos is in his 33rd season as the voice of the Patriots and will call the action along with Patriots Hall of Famer Gino Cappelletti. Santos and Cappelletti are celebrating their 26th season as a tandem.

#### PATRIOTS MEDIA WEBSITE

The Patriots' media-only website, located at http://media.patriots.com, will be updated for registered users throughout the season with all the latest media information, schedules, rosters and press releases. The media site also serves as the team's primary credentialing system.

#### STRONG IN THE SECOND HALF

The Patriots have traditionally stepped things up a notch as the calendar has flipped to November. Since 2001, New England has done a remarkable job of finishing the season strong, compiling a 72-18 (.800) record after Nov. 1, including playoff games. Additionally, since 2001, the Patriots are 52-10 (.839) in games played after Thanksgiving Day and are 23-4 (.852) in games played after Christmas.

#### PATRIOTS BEFORE AND AFTER NOV. 1, SINCE 2001

<u>Season</u>	<u>Pre-11/1</u>	<u>Post-11/1</u>	<u>Totals</u>	<u>Post-T'giving</u>	Post-Christmas
2001	3-4	11-1	14-5	9-0	4-0
2002	3-4	6-3	9-7	3-2	1-0
2003	6-2	11-0	17-2	8-0	4-0
2004	6-1	11-1	17-2	8-1	5-0
2005	4-3	7-4	11-7	5-3	2-2
2006	6-1	8-4	14-5	7-2	3-1
2007	8-0	10-1	18-1	8-1	3-1
2008	5-2	6-3	11-5	4-1	1-0
2009	5-2	2-1	7-3	0-0	0-0
Totals	46-19 (.708)	72-18 (.800)	118-37 (.7	761) 52-10	23-4
NOTE: Inc	cludes Regular S	Season and Play	offs		
		MEDIA CO	ONTACTS	5	
PAT	<b>TRIOTS MED</b>	IA RELATIO	NS OFFIC	E: 508-384-42	03
Stacey James.	Vice Presid	ent of Media Rela	ations <u>stac</u>	eyj@patriots.com	508-384-9105
Aaron Salkin	Asst. Direc	tor of Media Rel	lations <u>aarc</u>	ons@patriots.com	508-326-6870
Scott Barboza	Media Rela	tions Assistant.	<u>sco</u>	ttb@patriots.com	508-384-9195
Christy Berker	yMedia Rela	tions Assistant .	<u>chris</u> t	tyb@patriots.com	508-549-0518
Tara Bertrand	Administra	tive Assistant	<u>taı</u>	ab@patriots.com	508-384-4311
Jeff Cournoye	<b>r</b> Dir. of Corp	orate Communic	ations jeff	co@patriots.com	508-549-0492



## PATRIOTS VS. SAINTS

#### SERIES HISTORY

The Patriots will square off with the New Orleans Saints in the regular season for the first time in four years. The last time the teams tangled in the regular season was on Nov. 20, 2005 when the Patriots beat New Orleans 24-17 in the Saints first regular-season visit to Gillette Stadium.



This week's game marks

the first time the Patriots will travel to New Orleans for a game against the Saints since the 1998 season. It will be New England's first trip to New Orleans since the Super Bowl XXXVI victory over St. Louis (2/3/02).



The inter-conference foes will meet for just the third time in the last 10 seasons, with the Patriots riding a three-game winning streak after capturing contests in 1998, 2001 and 2005. The series dates back to 1972, when the Patriots claimed a 17-10 victory at Tulane Stadium as Jim Plunkett threw a pair of touchdowns and the Patriots

defense intercepted Saints signal caller Archie Manning three times.

New England 8, New Orleans 3						
Date	Result	Score	H/A	Stadium		
12/10/72	W	17-10	Α	Tulane Stadium		
12/05/76	W	27-6	Н	Schaefer Stadium		
12/21/80	W	38-27	Α	Louisiana Superdome		
12/04/83	W	7-0	Н	Sullivan Stadium		
11/30/86	W	21-20	Α	Louisiana Superdome		
11/12/89	L	24-28	Н	Sullivan Stadium		
11/08/92	L	14-31	Н	Foxboro Stadium		
12/03/95	L	17-31	Н	Foxboro Stadium		
10/04/98	W	30-27	Α	Louisiana Superdome		
11/25/01	W	34-17	Н	Foxboro Stadium		
11/20/05	W	24-17	Н	Gillette Stadium		
		SFRIFS	TRFN	DS		

Record in Foxborough4-3	3
Record at Schaefer/Sullivan/Foxboro Stadium3-	3
Record at Gillette Stadium1-	0
Record in New Orleans4-	0
Record at Tulane Stadium1-	0
Record at Louisiana Superdome3-	0
Total Points in the SeriesPatriots 253, Saints 21	4
Bill Belichick vs. New Orleans 2-1 (2-0 with New England	J)
Sean Payton vs. New England0-	0
Tom Brady vs. New Orleans	0
Drew Brees vs. New England (while with SD)2-	0

#### PATRIOTS IN NEW ORLEANS

The Patriots have played in three Super Bowls in New Orleans at the Louisiana Superdome. New England has reached the Super Bowl three of the last four times the game has been played in New Orleans. The 1985 Patriots qualified for the first Super Bowl in team history, but lost to the Chicago Bears, 46-10, in Super Bowl XX. In the 1996 season, the Patriots reached their second Super Bowl in the Crescent City and fell to the Green Bay Packers, 35-21, in Super Bowl XXXI. New England returned to the Big Easy following the 2001 season for Super Bowl XXXVI and defeated the St. Louis Rams, 20-17, to claim the first NFL title in team history. The next Super Bowl scheduled for New Orleans will be Super Bowl XLVII played on Feb. 3, 2013.

TALE OF THE TAPE						
2009 Regular Season	New England	New Orleans				
Record	7-3	10-0				
Divisional Standings	1st	1st				
Total Yards Gained	4,161	4,205				
Total Offense (Rank)	416.1 (2)	420.5 (1)				
Rush Offense	113.8 (15)	154.3 (5)				
Pass Offense	302.3 (2)	266.2(6)				
Points Per Game	29.0 (3)	36.9 (1)				
Total Yards Allowed	2,967	3,306				
Total Defense	296.7 (6)	330.6 (17)				
Rush Defense	109.4 (15)	115.7 (20)				
Pass Defense	187.3 (6)	214.9 (15)				
Points Allowed/Game	16.4(2)	20.4 (10)				
Possession Avg.	34:26	30:56				
Sacks Allowed/Yards Lost	14/78	28/187				
Sacks Made/Yards	18/143	17/100				
Penalties Against/Yards	59/519	82/687				
Punts/Avg.	37/38.6	39/42.7				
Takeaway/Giveaway Ratio	+12	+10				
THE LAST MEETING – PATRIOT	Nov. 20, 2005 at Gil S 24, SAINTS 1					

FAIRIC	1325	t, SAIN	131/			
	1	2	3	4	Final	
New Orleans Saints	0	7	0	10	— 17	
New England Patriots	7	7	7	3	- 24	

Eugene Wilson intercepted an Aaron Brooks pass in the end zone on the final play of the game to clinch a 24-17 Patriots victory over the New Orleans Saints at Gillette Stadium. Tom Brady completed 15 of 29 passes for 222 yards and three touchdowns on the day, recording a 111.6 guarterback rating. Brady hit Andre' Davis on a 60-yard touchdown pass in the third quarter. Brady spread the ball to six different receivers on the day, including linebacker Mike Vrabel, who entered the game as a goal line tight end in the second guarter and caught a 1-yard touchdown from Brady. The Patriots began their first possession at their own 2-yard line and converted three third downs and one fourth down as they marched 98 yards downfield, punctuating the drive with a 2-yard touchdown pass from Brady to Deion Branch. The Patriots took a 14-0 lead early in the second quarter on Vrabel's touchdown, but the Saints responded with an 83-yard drive late in the quarter to shorten the Patriots' halftime lead to 14-7. The Patriots completed their second drive of over 90 yards when Brady hit Davis on the 60-yard touchdown bomb in the third quarter, widening the Patriots' lead to 21-7. Adam Vinatieri then opened the scoring in the fourth quarter with a 37-yard field goal to stretch the margin to 24-7. The Saints mounted a comeback late in the game, closing the gap to 24-17 on a touchdown reception and a field goal. Then, Wilson ruined the Saints' last-second bid to force overtime when he intercepted a Brooks pass intended for Joe Horn in the end zone.

PRO BOWL BALLOTING HAS STARTED AT NFL.COM
The New England Patriots have 13 players in the top five in Pro-
Bowl votes in their respective positions.
QB Tom Brady
WR Randy Moss (3rd in AFC Voting – 232,652
C Dan Koppen (4th in AFC Voting - 58,334
T Matt Light
G Logan Mankins
S Brandon Meriweather
FB Sammy Morris
DT Vince Wilfork (2 <sup>nd</sup> in AFC Voting - 104,038
LB Jerod Mayo
KR Wes Welker (4 <sup>th</sup> in AFC Voting – 31,788
K Stephen Gostkowski
P Chris Hanson
SPT Sam Aiken



## <u>Patriots vs. Saints</u>

#### CONNECTIONS

- Patriots LB Rob Ninkovich was a member of the New Orleans Saints in 2006 and 2008.
- Patriots LB Junior Seau and Saints QB Drew Brees were teammates on the San Diego Chargers from 2001-02.
- Brees was also teammates with Patriots T Matt Light at Purdue from 1997-2000.
- Patriots RB Fred Taylor and Saints backup QB Mark Brunell were teammates on the Jacksonville Jaguars from 1998-2003. Brunell was also on Jacksonville with Patriots P Chris Hanson from 2001-03, as was Saints G Jamar Nesbit in 2003.
- Saints TE Darnell Dinkins played on the Baltimore Ravens with Patriots LB Adalius Thomas from 2004-05 and on the Cleveland Browns with Patriots CB Leigh Bodden from 2006-07.
- Saints LB Jo-Lonn Dunbar played collegiately at Boston College and was teammates with Patriots DL Ron Brace from 2004-07.
- Saints FB Kyle Eckel played in 12 games and scored two touchdowns for the Patriots in 2007.
- Saints FB Heath Evans played four seasons for the Patriots, from 2005-08. Evans was also teammates with Patriots CB Shawn Springs on the Seattle Seahawks from 2001-03.
- Patriots LB Tully Banta-Cain and Saints LB Scott Fujita played college football together at California from 1999-2001.
- Saints CB Randall Gay was a New England Patriot from 2004-07. Gay and Saints WR Devrey Henderson were teammates with Patriots LB/special teamer Eric Alexander at LSU from 2000-03 and Patriots DE Jarvis Green from 2000-01.
- Patriots QB Tom Brady and Saints C Jonathan Goodwin were teammates at Michigan in 1999. Goodwin was later teammates on the New York Jets with Patriots TE Chris Baker from 2002-05.
- Patriots TE Benjamin Watson and Saints DE Charles Grant were teammates at Georgia in 2001.
- Saints CB Jabari Greer and Patriots captain Sam Aiken played together for the Buffalo Bills from 2004-08. Aiken was also teammates on the Bills with Saints DL Anthony Hargrove from 2006-07. Saints S Pierson Prioleau was also teammates with Sam Aiken on the Bills from 2003-04 and with Patriots RB Fred Taylor on the Jacksonville Jaguars in 2008.
- Patriots LB Jerod Mayo, Saints WR Robert Meachem and Saints LB Marvin Mitchell were teammates at Tennessee from 2004-06.
- Patriots RT Nick Kaczur and Saints WR Lance Moore were teammates at Toledo from 2001-04.
- Patriots LB Gary Guyton and Saints S Chris Reis played together on Georgia Tech from 2004-05.
- Patriots QB Tom Brady and Saints Head Coach Sean Payton hail from San Mateo, Calif.
- Saints TE David Thomas was originally drafted by New England in the third round of the 2006 draft and played for the Patriots until being traded to New Orleans at the end of the 2009 training camp.

#### PATRIOTS ON MONDAY NIGHT FOOTBALL

The New England Patriots are 17-21 all-time on Monday Night Football, including a streak of six-straight wins on Monday Night dating back to a 31-21 win at the New York Jets on December 26, 2005. The Patriots are 8-8 in home Monday Night Football games and 9-13 on the road. The Patriots opened the 2009 season with a come-from-behind 25-24 win at home against the Buffalo Bills on Monday Night Football.

#### BRADY ON MONDAY NIGHT FOOTBALL

QB Tom Brady owns an 8-3 record when playing on Monday Night Football. His best statistical performance on Monday Night Football was the 2009 season opener when he went 39-of-53 for 378 yards and two touchdowns to lead the Patriots to a 25-24 win over Buffalo. He earned AFC Offensive Player of the week for his performance.

Date	OPP.	ATT	CMP	YDS	TD	INT	LG	SCORE
9/9/02	Pit	43	29	294	3	0	40t	W 30-14
12/16/02	@Ten	29	14	134	0	1	35	L 7-24
11/3/03	@Den	35	20	350	3	1	66t	W 30-26
11/22/04	@KC	26	17	315	1	0	48	W 27-19
12/20/04	@Mia	29	18	171	3	4	31t	L 28-29
11/7/05	Ind	33	22	265	3	0	35	L 21-40
12/26/05	@NYJ	29	18	185	2	1	23	W 31-21
10/30/06	@Min	43	29	372	4	1	45	W 31-7
10/1/07	@Cin	32	25	231	3	1	23	W 34-13
12/3/07	@Bal	38	18	257	2	1	43	W 27-24
9/14/09	Buf	53	39	378	2	1	31	W 25-24
Totals		390	249	2952	26	11	66t	8-3

#### PATRIOTS VS. THE NFC

The Patriots have been successful against NFC teams in recent seasons, compiling a 30-4 (.882) regular-season record against the conference since 2001. Including the postseason, the Patriots are 33-5 (.868) against the NFC with a 3-1 Super Bowl record since 2001. During that time span, the Patriots have finished 4-0 against the NFC four times, including the last three seasons (2006-08). The Patriots have won 17 consecutive games against the NFC with the last loss coming in Week 2 of the 2005 season when Carolina beat the Patriots, 27-17 (9/18/05).

The Patriots are 2-0 so far in 2009 against the NFC following a 26-10 win over Atlanta on Sept. 27 at Gillette Stadium and a 35-7 win vs. Tampa Bay on Oct. 25 in London.

#### PATRIOTS VS. NFC SOUTH

The Patriots play each of the teams from the NFC South this season as part of the NFL's schedule rotation that was implemented in 2002. New England lost its first game against the division, dropping a 27-17 decision at Carolina in Week Two in 2005. Following that loss, the Patriots have not lost to an NFC team. The Patriots hold an all-time mark of 21-13 (including postseason) against the four teams that make up the NFC South.

#### 2009 HONORS AND AWARDS

#### QB Tom Brady

- AFC Offensive Player of the Week (Wk. 1 vs. Buffalo)
- AFC Offensive Player of the Week (Wk. 6 vs. Tennessee)
- AFC Offensive Player of the Month (October)

#### S Brandon Meriweather

- AFC Defensive Player of the Week (Wk. 7 at Tampa Bay)
- ESPN, *Sports Illustrated* and *Pro Football Weekly* midseason All-Pro

#### K Stephen Gostkowski

- AFC Special Teams Player of the Week (Wk. 9 vs. Miami)
- Sports Illustrated midseason All-Pro



## AST WEEK: PATRIOTS-JETS

#### PATRIOTS 31, JETS 14

November 22, 2009 🖈 Gillette Stadium						
	1	2	3	4	Final	
New York Jets	0	7	7	0	14	
New England Patriots	14	10	0	7	31	

The New England Patriots defense forced five turnovers and allowed just one touchdown in a 31-14 victory over the New York Jets to improve to 7-3 and keep a two-game lead in the AFC East race.

Cornerback Leigh Bodden had three of QB Mark Sanchez's four interceptions, including one that he returned 53 yards for a touchdown in the first quarter.

The Patriots held the Jets to just two first downs and 34 net yards while building a 24-7 halftime lead. The Jets scored their first half touchdown on a blocked punt that was returned for a touchdown.

There were plenty of offensive stars for New England. QB Tom Brady completed 28-of-41 passes for 310 yards, his fifth straight 300-yard game. WR Wes Welker set career highs with 15 receptions for 192 yards. Welker had eight receptions for 139 yards in the first half. And RB Laurence Maroney ran for two touchdowns, his fifth consecutive game with at least one touchdown.

After Bodden opened the scoring for the Patriots with his interception return, the New England defense held the Jets to three-and-out on the next two series. The New England offense capitalized with touchdown drives to build a 21-0 lead. Brady finished a 9-play, 76-yard drive with a 4-yard touchdown pass to WR Randy Moss for a 14-0 first quarter lead. Then Maroney scored the first of his two touchdowns with a 4-yard run to cap a 7-play, 59-yard drive in the second quarter for a 21-0 lead. Bodden's second interception helped position New England for a 26-yard field goal for a 24-0 lead.

The Jets' only sustained drive of the game came on the first series in the third quarter when Sanchez led the Jets on an 80yard drive that was culminated with a 29-yard pass to WR Jerricho Cotchery.

New England scored their final touchdown in the fourth quarter on a 1-yard run by Maroney. The score was set up when S Brandon Meriweather picked off a Sanchez pass at the New York 25-yard line.

#### WELKER HAS 2<sup>ND</sup> MOST CATCHES IN A GAME IN TEAM HISTORY; MOST IN NON-OVERTIME GAME

Wes Welker had 15 receptions for 192 yards against the Jets, setting the team record for most catches in a non-overtime game. Welker's 15 receptions are the second highest singlegame total in team history, trailing Troy Brown's team-record 16 catches in an overtime game against Kansas City on Sept. 22, 2002. Welker's 15 receptions top his previous career high of 13 catches, set against Philadelphia on Nov. 25, 2007

#### WELKER HAS 3<sup>RD</sup> HIGHEST RECEIVING TOTAL IN TEAM HISTORY; MOST IN HOME GAME

Welker totaled 192 receiving yards on 15 catches against the Jets, setting a new career high with the third-best single-game receiving total in the 50-year history of the Patriots franchise and the most in team history in a home game. Welker's 192 receiving yards are the most for a Patriots player in a decade, dating back to Terry Glenn's team-record 214-yard performance at Cleveland on Oct. 3, 1999. Welker's previous career high was 150 receiving yards, set on Oct. 18, 2009 against Tennessee.

#### WELKER GOES OVER 10 RECEPTIONS

Welker had 15 catches and registered his fourth game of the season with 10 or more receptions. The NFL record for most 10plus reception games in a season is seven, set by Houston's Andre Johnson in 2008.

#### BODDEN HAS THREE INT. TO TIE TEAM RECORD

Leigh Bodden registered a career-high three interceptions to tie the Patriots franchise record for most interceptions in a game. The feat has now been achieved by the Patriots on nine occasions. Prior to Bodden, the last time a Patriots player had three interceptions in a game was when Asante Samuel had three interceptions vs. Chicago on Nov. 26, 2006.

- It was the second time in Bodden's career that he has had at least two interceptions in a game. He had two interceptions at Cincinnati on Dec. 23, 2007, when he played for Cleveland.
- Bodden is the second New England player to have at least two interceptions in a game this season. S Brandon Meriweather had two interceptions at Tampa Bay on Oct. 25.
- It was the first game that a Patriots player has had at least two interceptions in a game at Gillette Stadium since Asante Samuel had two vs. Philadelphia on Nov. 25, 2007. BODDEN RETURNS INT. 53-YDS FOR A TD

Bodden scored on a 53-yard interception return in the first quarter. It was his first interception returned for a touchdown and the second NFL touchdown of his career. He also scored a touchdown on a 59-yard blocked field goal return at Pittsburgh (11-13-05) when he was with Cleveland.

- Bodden's touchdown was the second defensive touchdown for New England in 2009. S Brandon Meriweather scored on a 39-yard interception return against Tampa Bay on Oct. 25 in London.
- Bodden's 53-yard return is the longest for the Patriots since LB Adalius Thomas scored on a 65-yard interception return vs. San Diego (9-16-07).
- Bodden's touchdown was the first interception returned for a touchdown at Gillette Stadium for the Patriots since S Eugene Wilson returned an interception five yards for a touchdown on Dec. 16, 2007 against the Jets.

#### BRADY GOES OVER 3,000 YARDS FOR 2009

Brady now has 3,049 passing yards for the season, tying Drew Bledsoe for the Patriots' team record for most 3,000-yard seasons. Brady and Bledsoe have each thrown for more than 3,000 yards in a season seven times as a Patriot. Brady's 13yard completion to WR Randy Moss in the third guarter pushed him over 3,000 yards for the season.

#### **BRADY REACHED 20 TOUCHDOWNS FOR 2009**

Brady threw his 20th touchdown of the season on a 4-yard touchdown pass to Randy Moss in the first guarter. Brady now has thrown 20 or more touchdowns seven times in his 10 NFL seasons and owns the Patriots record for most seasons with 20 or more touchdown passes

#### MARONEY SCORES IN FIVE-STRAIGHT GAMES

RB Laurence Maroney scored a touchdown for the fifth straight game when he scored on a2-yard run in the second quarter. His five straight games with a touchdown are tied for the third longest streak in Patriots history. Maroney is the first Patriots player to score a rushing touchdown in five or more consecutive games in over a decade, dating back to Robert Edwards' streak of six straight games with a touchdown in 1998.

#### **BANTA-CAIN HAS A PAIR OF SACKS**

Tully Banta-Cain sacked Mark Sanchez twice, bringing his season total to a team-high 5.0 sacks. The two-sack game was his second of the season, having also had 2.0 sacks against Buffalo in the 2009 regular season opener on Sept. 14. Banta-Cain's 5.0 sacks are the second highest total of his seven-year career. trailing only his 5.5 sacks with the Patriots in 2006.



### INSIDE THE NUMBERS

#### MILESTONES APPROACHING

QB Tom Brady needs one more 300-yard passing game this week to tie the NFL record for most consecutive games with 300 yards passing. Brady has five consecutive 300-yard games. The NFL record is six by Steve Young (1998), Kurt Warner (2000) and Rich Gannon (2002).

#### 3

The number of 10-plus reception games Wes Welker needs in 2009 to match the single-season record of seven set by Houston's Andre Johnson in 2008. Welker has four 10-plus reception games so far this season.

#### 4

The number of 300-yard passing games QB Tom Brady needs this season to tie the NFL record for most 300-yard games in a single season. Rich Gannon (2002) and Drew Brees (2008) share the record with 10.

9.9

The number of receptions per game that WR Wes Welker is averaging in 2009. He currently has 79 receptions despite missing two games due to injury. If he keeps that pace he will finish the season with a team record of 138 catches. The 138 would rank second in NFL history to Marvin Harrison's record of 143.

#### 12

The number of 100-yard receiving games WR Randy Moss (64) needs to tie WR Jerry Rice's NFL record of 76 100-yard receiving games.

#### 75

The number of yards WR Randy Moss (925) needs to join Jerry Rice (14) as the only players in NFL history to record 10 seasons with 1,000 receiving yards.

#### 163

The number of passing yards QB Tom Brady (29,495) needs to pass Patriots' all-time leader Drew Bledsoe (29,657).

#### STREAKING

5

The number of consecutive games that RB Laurence Maroney has scored a rushing TD The team record is seven consecutive games by RB Curtis Martin (10/13/96 to 11/24/96).

#### 8

The number of consecutive seasons in which the Patriots have won nine or more regular-season games. They are the only team in the NFL to have won at least nine games in each of the last eight seasons entering 2009.

#### 14

The number of consecutive regular-season games the Patriots have won when a New England player has a 100-yard rushing game. The last time New England lost a game in which one of its runners broke the 100-yard mark was on Dec. 20, 2004, when the Patriots lost 29-28 at Miami despite a 121-yard effort by Corey Dillon.

#### 17

The number of consecutive regular-season games the Patriots have won against NFC opponents. The Patriots have won 17 consecutive games against the NFC with the last loss coming in Week 2 of the 2005 season when Carolina beat the Patriots, 27-17 (9/18/05).

#### 21

The number of consecutive home games the Patriots have won when Tom Brady starts, including the postseason.

#### 167

The number of consecutive home games the Patriots have sold out. The streak includes every preseason, regular-season and playoff game since the 1994 regular-season opener.

#### ACCOMPLISHMENTS

The number of NFL receivers that have reached 14,000 receiving yards. WR Randy Moss became the seventh player to reach the milestone and now has 14,126 receiving yards.

The number of seasons that QB Tom Brady has passed for more than 3,000 yards to tie the team record with Drew Bledsoe for most 3,000-yard seasons. Both have seven seasons with 3,000 yards or more.

11

The number of NFL receivers that have reached 900 career receptions. Moss became the  $11^{th}$  player to reach the milestone and now has 906 career receptions.

#### 14

The number of times QB Tom Brady has earned AFC Offensive Player of the Week honors, after earning the award for his 378yard passing effort in the Patriots' come-from-behind 25-24 win on opening week vs. Buffalo and for a 6 TD effort vs. Tennessee.

#### 29

The number of regular season 300-yard passing games by Tom Brady, a new team record. Brady's six 300-yard games in 2009 moved him past QB Drew Bledsoe (26) for the team record.

#### 64

The number of 100-yard receiving games by WR Randy Moss, which ranks second in NFL history to WR Jerry Rice's 76 100-yard receiving games.

### THE KRAFT ERA

The number of Super Bowl championships the Patriots have won since Robert Kraft purchased the team in 1994. That mark is the highest total in the NFL over that span. Only Denver (2; 1997 and 1998) and Pittsburgh (2; 2005 and 2008) have won multiple Super Bowl titles since 1994.

#### 5

The number of conference championships the Patriots have won since Robert Kraft purchased the team in 1994. That mark is the highest total in the NFL over that span. Pittsburgh has won three conference titles since 1994.

#### 17

The number of playoff games the Patriots have won since Robert Kraft purchased the team in 1994. That mark is the highest total in the NFL over that span. Pittsburgh ranks second with 15 playoff wins over that span.

#### 24

The number of playoff games the Patriots have appeared in since 1994. The mark is the highest in the NFL, ahead of the 23 games played by Pittsburgh.

#### THE BELICHICK ERA 4

Bill Belichick is one of just four head coaches to win three championships since the Super Bowl era began following the 1966 season. Coach Belichick joins three members of the Pro Football Hall of Fame in the exclusive club (Chuck Knoll 4, Joe Gibbs 3, and Bill Walsh 3). Belichick is the only coach to win three Super Bowls in the post-1993 salary cap era.

#### 104-34

The Patriots' regular-season record since 2001 under Head Coach Bill Belichick. Under Belichick, the Patriots have won 75.4 percent of their regular-season games, recording the highest winning percentage of any major American professional sports team over that span.



## **ROBERT KRAFT NEWS & NOTES**

Since Robert Kraft purchased the team in 1994, the Patriots have experienced one of the most dramatic turnarounds in the history of sports. In 15 seasons of ownership, Kraft has transformed one of the league's least successful clubs into what many observers view as a model NFL franchise. In the five



seasons immediately preceding his purchase (1989-93), the Patriots were a moribund team, winning just 19 of 80 games (.311 pct.) and recording the worst record in the NFL over that span. When he bought the franchise on Jan. 21, 1994, Kraft announced his intention to bring a championship to New England, a tall order considering the team's previous success rate. But under Kraft's leadership, the Patriots have won eight division titles, five conference crowns and three Super Bowl championships. The Patriots have made five Super Bowl appearances since Kraft purchased the team, a period during which no other NFL franchise has earned more than three berths.

	Pre-Kraft	1000.00	Kraft Era
	<u>1960-93</u>	<u>1989-93</u>	<u>1994-09</u>
Overall Record	225-276-9	19-61	180-94
Winning Pct.	.450	.311	.657
Super Bowl Titles	0	0	3
Conference Titles	1	0	5
Division Titles	3	0	8
Playoff Seasons	5	0	10
Playoff Record	4-6		17-7
Home Playoff Games	1	0	11
Home Playoff Record	0-1		11-0

#### A CHAMPIONSHIP TRADITION

The Patriots, the Los Angeles Lakers and the San Antonio Spurs are the only teams from the four major professional sports leagues to have won three titles since 2001.

#### MULTIPLE LEAGUE CHAMPIONSHIPS SINCE 2001

Team	League	Titles
New England Patriots	NFL	
Los Angeles Lakers	NBA	3
San Antonio Spurs		
Boston Red Sox		

CHAMPIONSHIP GAME/SEF	RIES APPEARAN	NCES SINCE 1994
Team	League	<b>Appearances</b>
New York Yankees	MLB	7
Los Angeles Lakers	NBA	6
Detroit Red Wings	NHL	6
New England Patriots	NFL	
San Antonio Spurs		
New Jersey Devils		

#### SELLOUT STREAK

In the early 1990s, the Patriots seemed destined for relocation until Robert Kraft's purchase of the team rejuvenated local interest. In 1991, the season ticket base was just 17,635, barely enough to support the club. Now, the season-ticket base stands at a capped total of 61,759 and more than 50,000 fans are on a waiting list. The Patriots have sold out 167 consecutive home games (dating back to the 1994 regular-season opener).

#### SUCCESS STORY

Since Robert Kraft purchased the team in 1994, the Patriots have been one of the NFL's elite franchises. Over the first 15plus years of Kraft's ownership, the Patriots own the NFL's highest winning percentage and have won more Super Bowl titles, more conference championships and more playoff games than any other NFL team.

#### SINCE ROBERT KRAFT PURCHASED THE TEAM IN 1994.

SINCE ROBERT KRAFT PUR	CHASED	THE T	EAM II	<u>N 1994</u>
TOTAL VICTORIES SIN	CF 1994	(Incl. I	Postsez	ason)
New England Patriots				
Pittsburgh Steelers				
Green Bay Packers				
Indianapolis Colts				165
Denver Broncos				
Philadelphia Eagles				150
WINNING PERCENTAGE S	INCE 19	94 (Inc	cl. Post	season)
Team	W	L	Т	Pct.
New England Patriots	180	94	0	.657
Pittsburgh Steelers	172	100	1	.632
Green Bay Packers	166	103	0	.617
Indianapolis Colts	165	104	0	.613
Denver Broncos	159	104	0	.605
Philadelphia Eagles	150	118	2	.559
Minnesota Vikings	147	116	0	.559
SUPER BOWL CHAM				
New England Patriots				
Pittsburgh Steelers				
Denver Broncos				
9 Teams				
CONFERENCE CHAM				
New England Patriots				
Pittsburgh Steelers				
Denver Broncos				
Green Bay Packers				
St. Louis Rams 16 Teams				
				1
PLAYOFF VICTO				47
New England Patriots				
Pittsburgh Steelers Green Bay Packers				
Philadelphia Eagles				
Indianapolis Colts				
PLAYOFF GAMES New England Patriots				24
Pittsburgh Steelers				
Green Bay Packers				
Philadelphia Eagles				
Indianapolis Colts				
Denver Broncos				13
San Francisco 49ers				13
PLAYOFF SEAS	SONS SH	NCE 19	94	
Indianapolis Colts				11
New England Patriots				
Green Bay Packers				10
Pittsburgh Steelers				9
Philadelphia Eagles				9
Dallas Cowboys				
PLAYOFF WINNING P	ERCENT	AGE SI	NCE 19	994
Team New England Patriots	W	<u> </u>		Pct.
Arizona Cardinals				
Pittsburgh Steelers				
Baltimore Ravens	7 9			
LIPUVEL READCOS	×	5		615

#### **ANNUAL ACHIEVEMENTS**

The Patriots are the only team in the NFL to have recorded nine or more wins in each of the last eight seasons including 2008. The Patriots have won 10 or more games seven times in the last eight seasons and have won 11 or more games six times in the last eight seasons.

#### MOST SEASONS OF 9+ WINS SINCE 2001

New England 8	Denver5
Indianapolis 7	Dallas5
Pittsburgh6	Tennessee4
Philadelphia 5	N.Y. Giants4
Seattle	Baltimore4
Green Bay5	



### **BILL BELICHICK NEWS & NOTES**

THE HEAD COACH

Overall Record: 160-93 (.632) Regular Season: 145-89 (.620) Postseason: 15-4 (.789) With Patriots overall: 123-48 (.719) Overall since 2001: 118-37 (.761) Super Bowl Titles: 5 (86, 90, 01, 03, 04) Conf. Titles: 7 (86, 90, 96, 01, 03, 04, 07) Division Titles: 13 (75, 78, 86, 89, 90, 96, 98, 01, 03, 04, 05, 06, 07)



Bill Belichick is the only head coach in NFL history to win three Super Bowl titles in a four-year span. He spent 20 years as an assistant coach in the NFL and this is his 15th season as a head coach. According to the Elias Sports Bureau, he is the only man in NFL history to serve 20 or more seasons as an assistant coach and at least 15 seasons as a head coach. Over a 100-game span from 2003-08, Belichick directed the team to an 82-18 record, marking the best 100-game span for any team in NFL history. In the 2007 season, Belichick led the Patriots to the fourth undefeated and untied regular season in the NFL's 88-year history and the first since the NFL established a 16-game schedule in 1978. He has led the Patriots to the Super Bowl four times in the last eight seasons and has produced six division championships in the last eight seasons, including five straight from 2003-07. Belichick's Patriots teams own the all-time NFL records for consecutive total victories (21 from 2003-04), consecutive regular-season victories (21 from 2006-08) and consecutive playoff victories (10 from 2001-05). Belichick owns the second-best postseason record in NFL history (15-4) and is the winningest NFL head coach since 2001 (118-37). From 2003-04, he directed the Patriots to back-to-back Super Bowl titles while posting consecutive 17-win campaigns. Belichick has spent more seasons in the league than any other current NFL head coach, and in that time has been a part of five Super Bowl championship teams. His overall record of 123-48 with the Patriots gives him the most victories and the best winning percentage of any head coach in franchise history.

#### ELITE COMPANY

Bill Belichick is one of nine NFL head coaches to win three or more championships since the league began postseason play in 1933. With the Patriots' victory in Super Bowl XXXIX, Belichick joined an exclusive club in which each of the eight other members has been enshrined in the Pro Football Hall of Fame.

#### HEAD COACHES WITH THREE OR MORE NFL TITLES (Listed alphabetically)

(Listed alphabetically)	
Head Coach	Championship Team(s)
Bill Belichick	New England Patriots
Paul Brown	Cleveland Browns
Weeb Ewbank	Baltimore Colts, New York Jets
Joe Gibbs	Washington Redskins
George Halas	Chicago Bears
Curly Lambeau	Green Bay Packers
Vince Lombardi	Green Bay Packers
Chuck Noll	Pittsburgh Steelers
Bill Walsh	San Francisco 49ers

#### BELICHICK'S PATRIOTS RENAISSANCE

Any successful project requires a sound plan and once head coach Bill Belichick implemented his design on the Patriots, his approach has given him the best record of any NFL head coach who has coached at least 40 games since 2001.

Coach	Team	w	L	Т	Pct.
Bill Belichick	NE	118	37	0	.761
Tony Dungy	TB/IND	101	41	0	.711
Mike Tomlin	PIT	31	15	0	.674
Wade Phillips	ATL/DAL	31	15	0	.674
Bill Cowher	PIT	70	35	1	.665
Andy Reid	PHI	95	56	1	.628
Mike Martz	STL	46	29	0	.613

#### BELICHICK WINS 100<sup>th</sup> REGULAR-SEASON GAME WITH PATRIOTS

The Patriots' victory over Oakland on Dec. 14, 2008 was Bill Belichick's 100th regular-season victory as Patriots head coach. His 100th victory came in his 142nd regular-season game as head coach only three NFL coaches have won their 100<sup>th</sup> game with a team in fewer tries – Oakland's John Madden (136 games), Miami's Don Shula (137) and Cleveland's Paul Brown (138).

#### AMONG THE GREATS

Coach Belichick has recorded 160 career wins and is one of 15 coaches in NFL history to win 160 or more games. Belichick owns a career winning percentage of .632, which is third all-time, behind Don Shula (.666) and George Halas (.682).

#### TOP WINNING PERCENTAGE AMONG HEAD COACHES WITH AT LEAST 150 WINS (INCL. POSTSEASON)

Head Coach	Team(s)	Years	w	L	Т	Pct.
George Halas	CHI	1920-29,33-41,46-55,58-67	324	151	31	.682
Don Shula	BAL/MIA	1963-95	347	173	6	.666
Bill Belichick	CLV/NE	1991-95,00-09	160	93	0	.632
Curly Lambeau	GB/CHC/WAS	1921-53	229	134	22	.630
Joe Gibbs	WAS	1981-92,04-07	171	101	0	.629
NOTE: Winning percentage calculated using current NFL rules, counting a tie as a half-win, half-loss.						

#### SUPER SUCCESS

Bill Belichick is one of just four head coaches to win three Super Bowl championships. Belichick is the only coach to win three Super Bowls in the post-1993 salary cap era.

MOST SUPER BOWL VICTORIES					
Head Coach	Team	Titles	Seasons		
Chuck Noll	PIT	4	1974, 1975, 1978, 1979		
Bill Belichick	NE	3	2001, 2003, 2004		
Joe Gibbs	WAS	3	1982, 1987, 1991		
Bill Walsh	SF	3	1981, 1984, 1988		
NOTE: Sorted by most re	NOTE: Sorted by most recent championship. Super Bowls have determined NFL champion since 1966.				

#### PLAYOFF SUCCESS

Coach Belichick has won 15 career playoff games, a total that is the fifth-highest by a head coach in NFL history.

#### MOST PLAYOFF WINS BY AN NFL HEAD COACH

<u>Coach</u>	Team(s)	Wins		
Tom Landry	Dallas Cowboys	20		
Don Shula	Baltimore Colts, Miami Dolphins	19		
Joe Gibbs	Washington Redskins	17		
Chuck Noll	Pittsburgh Steelers	16		
Bill Belichick	Cleveland Browns, New England Patric	ots 15		
POSTSEASON PROWESS				

Bill Belichick is the second winningest head coach in NFL playoff history, trailing only the legendary Vince Lombardi, whose name is emblazoned on the Super Bowl trophy.

#### BEST POSTSEASON RECORDS IN NFL HISTORY

Head Coach	Team(s)	W	L	Pct.		
Vince Lombardi	GB/WAS	9	1	.900		
Bill Belichick	CLE/NE	15	4	.789		
TOPS IN TEAM HISTORY						

Bill Belichick is the most successful head coach in Patriots history. He has recorded more wins (123) and a higher winning percentage (.719) than any of the 13 previous head coaches.

#### WINNINGEST HEAD COACHES IN PATRIOTS HISTORY


		Career	Overall	Playoff
Coach	Years	Winning Pct.	W-L-T	W-L
Bill Belichick	2000-09	.719	123-48-0	14-3
Raymond Berry	1984-89	.554	51-41-0	3-2
Pete Carroll	1997-99	.549	28-23-0	1-2
Ron Meyer	1982-84	.529	18-16-0	0-1



### **QB TOM BRADY NEWS & NOTES**

#### RECORDING SUCCESS

Tom Brady has quarterbacked the Patriots to victories in 94 of his 121 career regularseason starts, compiling a .777 winning percentage and giving him the best record of any quarterback in the Super Bowl Era (since 1966). Including his 14-3 record in the playoffs, he is 108-30 (.783) as a starter.



#### TOP WINNING PERCENTAGES IN SUPER BOWL ERA

(Since 1966, Minimum 50 Starts, Regular Season Only)						
Player Team(s) Years W L T						Pct.
Tom Brady	NE	2000-09	94	27	0	.777
Roger Staubach	DAL	1969-79	85	29	0	.746
Joe Montana	SF/KC	1979-94	117	47	0	.713

#### ACTIVE QUARTERBACKS WINNING PERCENTAGE

Minimum 32 Starts (two full seasons), Regular Season Only

Winning JZ Sta	within the seasons), regular season only						
<u>Quarterback</u>	Team(s)	W	L	Т	Pct.		
Tom Brady	NE	94	27	0	.777		
Philip Rivers	SD	33	11	0	.750		
Ben Roethlisberger	PIT	45	20	0	.692		
Peyton Manning	IND	116	55	0	.678		

#### ON PACE FOR 4,878 PASSING YDS AND 34 TDS

Tom Brady currently has 3,049 passing yards through 10 games, putting him on pace for 4,878 passing yards. He is now tied in team history with Drew Bledsoe with seven seasons of 3,000 or more yards. If Brady goes over 4,000 yards it would give him his third season with over 4,000 passing yards. Bledsoe and Brady are tied with two 4,000 yard seasons.

Brady has 20 touchdown passes through the first ten games, putting him on pace for 32 touchdown passes. It would mark his second season of 30 or more touchdowns. He set a franchise record with 50 touchdown passes in 2007. Brady has thrown for 25 or more touchdowns in a single season four times.

TOM BRADY'S RECORD AS A STARTER						
Reg	j. Season	Playoffs	Total			
Overall:	94-27	14-3	108-30			
Home:	52-10	8-0	60-10			
Road:	42-17	6-3*	48-20*			
By Yardage Total						
Less than 200:	21-11	3-0	24-11			
200-299:	47-13		56-15			
300 or more:		2-1				
Other Records						
On Artificial Turf:	43-3	4-1				
Temp. Below 40:		8-0				
Thanksgiving or later:		14-3				
Leading at Halftime:	74-5	10-2				
Leading after 3 Qtrs: .	77-3					
Overtime:	6-1	1-0	7-1			
Final margin <7 pts:		6-2				
Final margin <4 pts:		6-1				
Passer rating >100.0:		6-0				
*-Includes three Super Bow	ls at neutral sites					

#### WINNINGEST COACH/QB TANDEM

Bill Belichick and Tom Brady are 94-27 (.777) as a head coachstarting quarterback tandem, marking the best winning percentage of any coach-quarterback tandem since the 1970 AFL-NFL Merger. In the playoffs, the tandem is 14-3 (.824), for an overall record of 108-30 (.783).

#### WINNINGEST COACH/QB TANDEMS SINCE 1970

(Regular Season Only)							
Quarterback/Head Coach	Team	Ŵ	L	Т	Pct.		
Tom Brady/Bill Belichick	NE	94	27	0	.777		
Ken Stabler/John Madden	OAK	60	19	1	.756		
Jim McMahon/Mike Ditka	CHI	46	15	0	.754		
Peyton Manning/Tony Dungy	IND	73	24	0	.753		

#### AFC OFFENSIVE PLAYER OF THE MONTH

Brady enters the New Orleans game with five consecutive 300 yard games (380, 308, 332, 375 and 310). The NFL record for most consecutive 300 yard games is six by Steve Young (1998), Kurt Warner (2000) and Rich Gannon (2002).

BRADY IN ELITE COMPANY							
Tom Brady passed Steve Grogan into second place on the							
Patriots all-time passing yards list at the Jets (9/20/09) and							
needs 163 yards to pass Drew Bledsoe and take over first place							
in franchise history							

#### PATRIOTS ALL-TIME LEADING PASSERS

FAIR	IOIS ALL		LEADIN	IG FASSE
Player	YEARS	ATT	COMP	YARDS
Drew Bledsoe	1993-01	4,518	2,544	29,657
Tom Brady	2000-09	4,046	2,562	29,495
Steve Grogan	1975-90	3,593	1,879	26,886

#### 30,000 YARDS PASSING WITHIN REACH

Brady needs 505 yards to reach the 30,000-yard milestone. Brady and Drew Brees (New Orleans, 29,004) may hit the mark in 2009. Kurt Warner reached the milestone in Week 6 and Donovan McNabb reached 30,000 in Week 7. If all of those other players reach the milestone, then the NFL list will expand to 32 players in NFL History.

#### 200 TOUCHDOWNS

Brady became the 27th player in NFL history to reach 200 touchdowns with his 36-yard touchdown pass to TE Chris Baker in the fourth quarter of the Atlanta game (9/27). Brady reached the milestone in a short period of time. His 217 career NFL touchdowns are  $20^{1h}$  on the NFL list.

NFL RECORD BOOK / FASTEST TO 200 TOUCHDOWN PASSES					
Games	Player	Team(s)	NFL Debut	200th TD	
89	Dan Marino	Miami	9/19/83	9/17/89	
106	Peyton Manning	Indianapolis	9/6/98	11/21/04	
107	Brett Favre	Atlanta/Green Bay	10/27/91	11/15/98	
116	Tom Brady	New England	11/23/00	9/27/09	
121	Johnny Unitas	Baltimore Colts	1956	1963	
			CVC		

#### BRADY'S COMEBACKS

Tom Brady has engineered 29 career game-winning performances to lead his team to a victory from a fourth-quarter deficit or tie. He has accomplished the feat 23 times in the regular season and six times in the playoffs.

### TOM BRADY'S GAME-WINNING PERFORMANCES (29)

Time Remaining Passing Statistics^						cs^			
Date	Opp.	Score	in Reg.	Att	Cmp	Yds	TD	Int	Final
09/14/09	BUF	13-24	5:32	11	13	112	2	0	25-24
12/29/07	at NYG	23-28	15:00	12	8	130	1	0	38-35
12/03/07	at BAL	17-24	14:25	17	7	113	1	0	27-24
11/25/07	PHI	24-28	15:00	16	11	109	0	0	31-28
11/04/07	at IND	10-20	9:42	10	8	144	2	0	24-20
01/14/07	at SD*	13-21	8:35	14	9	122	1	1	24-21
12/03/06	DET	13-21	13:07	15	14	101	0	0	28-21
11/26/06	CHI	10-10	14:46	7	6	98	1	0	17-13
11/13/05	at MIA	15-16	2:53	2	2	76	1	0	23-16
10/30/05	BUF	7-16	10:07	4	4	69	0	0	21-16
10/09/05	at ATL	28-28	3:52	2	2	17	0	0	31-28
09/25/05	at PIT	10-13	14:19	12	12	167	0	0	23-20
02/06/05	PHI**	14-14	15:00	4	2	33	0	0	24-21
10/03/04	at BUF	17-17	15:00	4	2	8	1	0	31-17
02/01/04	CAR**	29-29	1:08	5	4	47	0	0	32-29
01/10/04	TEN*	14-14	15:00	11	6	27	0	0	17-14
11/30/03	at IND	31-31	10:21	6	3	31	1	0	38-34
11/23/03	at HST	13-20	3:11	14	10	133	1	0	23-20 ot
11/03/03	at DEN	23-26	2:51	4	5	58	1	0	30-26
10/19/03	at MIA	13-13	15:00	10	7	147	1	0	19-13 ot
10/05/03	TEN	24-27	4:40	1	1	15	0	0	38-30
12/29/02	MIA	13-24	4:59	13	8	69	1	0	27-24 ot
11/10/02	at CHI	19-30	5:16	14	9	116	2	0	33-30
09/22/02	КС	38-38	0:00	5	4	46	0	0	41-38 ot
02/03/02	STL**	17-17	1:21	8	5	53	0	0	20-17
01/19/02	OAK*	3-13	15:00	27	20	138	0	0	16-13 ot
12/16/01	at BUF	6-9	5:57	13	9	116	0	0	12-9 ot
12/02/01	at NYJ	14-16	15:00	7	6	56	0	0	17-16
10/14/01	SD	16-26	8:48	18	13	130	1	0	29-26 ot
^-Statistics a	re from the time	e noted unti	il the end of t	he gan	ne * Divisi	onal Play	offs **	Supe	r Bowl



### WR RANDY MOSS NEWS & NOTES

#### MOSS: ALL-TIME LEADER IN RECEPTIONS PER TD

Over his 11-year NFL career, Randy Moss has averaged one touchdown for every 6.34 receptions, a total that is the best in NFL history among any receiver with at least 500 receptions. Moss has caught 143 touchdowns out of 906 career receptions. He is ahead of Lance Alworth, who played 11 seasons for San Diego and Dallas from 1962-72, caught 85 touchdowns out of



542 career receptions for an average of one score every 6.38 receptions.

### ALL-TIME NFL LEADERS / RECEPTIONS PER TOUCHDOWN

(Minimum 500 career receptions)							
Player	Team(s)	Years	Rec	TD	Rec/TD		
Randy Moss	MIN/OAK/NE	1998-2009	906	143	6.34		
Lance Alworth	SD/DAL	1962-1972	542	85	6.38		
Nat Moore	MIA	1974-1986	510	74	6.89		
Mark Clayton	MIA/GB	1983-1993	582	84	6.93		
Terrell Owens	SF/PHI/DAL/BUF	1996-2009	974	140	6.96		
Don Maynard	NYG/NYJ/STL	1958,60-73	633	88	7.19		

#### MOSS IS NFL'S PREMIER TD RECEIVER

Since entering the NFL in 1998, Randy Moss has caught 143 touchdown passes, more than any other player over that span. Since joining the Patriots via trade prior to the 2007 season, Moss has caught 42 touchdowns – also the best in the league over that span. In terms of overall touchdowns (rushing, receiving and returning), Moss has totaled 144 scores since entering the league in 1998 (143 via reception and one via punt return), a tally that ranks second only to LaDainian Tomlinson (147 touchdowns) over that span. Last season, Moss's 11 touchdown receptions led the AFC and tied for third in the NFL.

#### NFL TOUCHDOWN RECEPTION LEADERS SINCE MOSS JOINED THE PATRIOTS IN 2007

Player	Team(s)	Rec	Yds	TD
Randy Moss	NE	230	3,426	42
Larry Fitzgerald	ARZ	267	3,632	31
Terrell Owens	DAL/BUF	185	2,970	27
Greg Jennings	GB	176	2,881	24
Reggie Wayne	IND	262	3,623	24
Marques Colston	NO	189	2,649	22
Anquan Boldin	ARI	211	2,503	22

#### NFL TOUCHDOWN RECEPTION LEADERS SINCE MOSS ENTERED THE NFL IN 1998

Player	Team(s)	Rec	Yds	TD
Randy Moss	MIN/OAK/NE	906	14,126	143
Terrell Owens	SF/PHI/DAL/BUF	891	13,229	129
Marvin Harrison	IND	965	12,878	114
Tony Gonzalez	KC/ATL	935	11,155	79
Hines Ward	PIT	863	10,578	77
Torry Holt	STL/JAX	907	13,176	74

#### MOSS 6TH ON NFL'S ALL-TIME TD LIST

Moss is tied for fifth all-time in career touchdowns with 144, behind active RB LaDainian Tomlinson.

	NFL'S ALL-TIME TOUCHDOWN LEAD						
Rk	Player	Season	TD				
1	Jerry Rice	1985-2004(20)	208				
2	Emmitt Smith	1990-2004(15)	175				
3	LaDainian Tomlinson	2001-2009(9)	147				
4	Marcus Allen	1982-1997(16)	145				
5t	Terrell Owens	1996-2009(14)	144				
5t	Randy Moss	1998-2009(12)	144				
7	Marshall Faulk	1994-2005(12)	136				

#### MOSS HAS 10TH CAREER 10-CATCH GAME

Moss had 10 catches in the win vs. Atlanta (9/27), making it his  $10^{th}$  game with 10 or more catches. The 10-catch performance was Moss's second of 2009 – he tied a career high with 12 catches in the season-opener vs. Buffalo (9/14). Moss now has three 10-catch games with New England.

#### MOSS AMONG ALL-TIME LEADERS

Randy Moss is among the NFL's all-time leaders in two major receiving categories – career touchdown receptions and receiving yards per game. In his 10-plus seasons, Moss has caught 143 touchdown passes and is one of just three receivers in NFL history to break the 140-touchdown mark. Additionally, Moss has averaged 78.5 receiving yards per game during his career, a mark that first in NFL history.

#### NFL ALL-TIME LEADERS / RECEIVING TOUCHDOWNS

Player	Years	Team(s)	TDs	
Jerry Rice	1985-2004	SF/OAK/SEA	197	
Randy Moss	1998-2009	MIN/OAK/NE	143	
Terrell Owens	1996-2009	SF/PHI/DAL/BUF	141	
Cris Carter	1987-2002	PHI/MIN/MIA	130	
Marvin Harrison	1996-2008	IND	128	

#### NFL ALL-TIME LEADERS / RECEIVING YARDS PER GAME

(Minimum 100 Games Played)						
Player	Years	Team(s)	Gms	s Yds	Yd/G	
Randy Moss	1998-200	9MIN/OAK/NE	E 180	14,126	78.5	
Torry Holt	1999-2009	STL/JAX	168	13,176	78.4	
Marvin Harrison	1996-2008	IND	190	14,580	76.7	
Jerry Rice	1985-2004	SF/OAK/SEA	303	22,895	75.6	

#### NFL ALL-TIME LEADERS / 100-YARD RECEIVING GAMES

Player	Team(s)	Years	Gms
Jerry Rice	SF/OAK/SEA	1985-2004	76
Randy Moss	MIN/OAK/NE	1998-2009	64
Marvin Harrison	IND	1996-2008	59

#### NFL ALL-TIME LEADERS / GAMES WITH 2+ TD REC.

Player	Team(s)	Years	Gms	
Jerry Rice	SF/OAK/SEA	1985-2004	44	
Randy Moss	MIN/OAK/NE	1998-2009	34	
Terrell Owens	SF/PHI/DAL/BUF	1996-2009	30	
Marvin Harrison	IND	1996-2008	29	
MOSS ON PACE FOR 1,000 YARDS				

Randy Moss has recorded a 1,000-yard receiving season nine times in his 11-year career. Moss can join Jerry Rice (14) as the only players in NFL history with 10 seasons with 1,000 receiving yards in 2009. Moss currently has 925 receiving yards, which puts him on pace for 1,480 receiving yards. That would be a second to the New England record of 1,493 yards Moss had in 2007.

#### MOSS MOVING UP ALL-TIME LISTS

Moss has 63 receptions in 2009 and became just the 11<sup>th</sup> NFL player to reach 900 receptions. He is 11<sup>th</sup> on the NFL's All-Time Reception list with 906 career receptions. He is one of 23 players to have at least 800 receptions.

#### MOSS MOVING UP ALL-TIME LISTS

Randy Moss currently ranks sixth on the NFL's all-time receiving yards list with 14,126 receiving yards. He is one of 12 players in NFL history to total at least 13,000 receiving yards and one of just seven to reach 14,000 yards. Moss moved into the top 10 on the NFL's receiving yardage list on Dec. 14, 2008 at Oakland.

#### NFL ALL-TIME LEADERS / RECEIVING YARDS

Rk	Player	Team(s)	Years	Yards
1	Jerry Rice	SF/OAK/SEA	1985-2004	22,895
2	Isaac Bruce	STL/SF	1994-2009	15,208
3	Tim Brown	OAK/TB	1988-2004	14,934
4	Terrell Owens	SF/PHI/DAL/BUF	1996-2009	14,685
5	Marvin Harrison	IND	1996-2008	14,580
6	Randy Moss	MIN/OAK/NE	1998-2009	14,126
7	James Lofton	GB/OAK/BUF/STL/PHI	1978-1993	14,004
8	Cris Carter	PHI/MIN/MIA	1987-2002	13,899
9	Henry Ellard	LA(N)/WAS/NE	1983-1998	13,777
10	Andre Reed	BUF/WAS	1985-2000	13,198



### WR Wes Welker News & Notes

#### WELKER LEADS NFL IN RECEPTIONS SINCE 2007

Wes Welker leads the NFL with 302 receptions since the start of 2007. In 2007, he set a Patriots franchise record with 112 receptions, tying him for the NFL lead and setting a league record for most receptions in a player's first season with a new team. In 2008, he nearly replicated that feat, with his 111 receptions placing second in the NFL.



Welker joined the Patriots in a trade with the Miami Dolphins prior to the 2007 season, and since then is the NFL's leading receiver. He is the first player to reach 300 receptions in his first 40 games with a new team.

#### 2007-PRESENT NFL RECEPTION LEADERS

2007 TRESENT MIEREOET HON EERDERS					
Player	Team	Rec.	Yds	TD	
Wes Welker	NE	302	3,194	15	
Larry Fitzgerald	ARZ	267	3,632	31	
Reggie Wayne	IND	262	3,623	24	
T.J. Houshmandzadeh	CIN/SEA	258	2,665	19	
Brandon Marshall	DEN	258	3,218	19	
Tony Gonzalez	KC/ATL	247	2,813	20	
	ACINC 7 4	CATCH		NAE	

#### WELKER AVERAGING 7.6 CATCHES A GAME

Wes Welker is averaging 7.6 receptions per game since joining New England in 2007. His 7.6 average is the highest in the NFL during that time.

#### MOST RECEPTIONS PER GAME SINCE 2007 (Minimum - 20 games)

	(winning - 20 game	3)
Player	Team	Average
Wes Welker	New England Patriots	7.6
Andre Johnson	Houston Texans	6.7
Larry Fitzgerald	Arizona Cardinals	6.5
Anquan Boldin	Arizona Cardinals	6.4
Brandon Marshall	Denver Broncos	6.3
T.J. Houshmandzadeh	Seattle/Cincinnati	6.3

#### WELKER ON PACE FOR 138 CATCHES IN 2009

Welker leads the NFL with 79 receptions, despite missing two games due to injury. He is averaging 9.9 receptions in the eight games he has played. If he keeps that pace he will finish the season with a Patriots record of 138 catches, breaking the old mark of 112 he set in 2007. A total of 138 receptions would rank second in NFL history to Marvin Harrison's record of 143.

Welker has had six or more receptions in 22 of his last 24 regular-season games. He has 15 games with nine or more catches since joining the Patriots. His 15 games with nine or more catches are the most in Patriots history, topping Ben Coates' mark of 10.

#### MOST RECEPTIONS IN A SEASON

Player	Team	Year	Receptions	
Marvin Harrison	Indianapolis	2002	143	
Herman Edwards	Detroit	1995	123	

WELKER LEADS NFL IN YARDS AFTER CATCH Welker leads the NFL in yards after the catch since joining the Patriots in 2007.

MOST YARDS AFTER THE SINCE 2007				
Player	Team	Yards After the Catch		
Wes Welker	New England Patriots	1,773		
Brian Westbrook	Philadelphia Eagles	1,359		
Brandon Marshall	Denver Broncos	1,242		

WELKER SETS CAREER HIGHS AGAINST JETS Welker had 15 rec. for 192 yards against the Jets (11/22), setting the record for most catches in a non overtime game. Welker's stats top his previous best of 13 catches vs. Philadelphia (11/25/07) and 150 yards vs. Ten (10/18/09).

MOST RECEPTIONS IN A GAME IN PATRIOTS HISTORY						
Rec.	Player	Date	Opp	W/L	Score	
16	Troy Brown	09/22/02	vs. KC	W	41-38 (ot)	
15	Wes Welker	11/22/09	vs. NYJ	W	31-14	

#### WELKER HAS 3<sup>RD</sup> BEST RECEIVING TOTALS IN PATRIOTS HISTORY

Welker totaled 192 receiving yards against the Jets (11/22), the third-best single game receiving yard total in the 50-year history of the Patriots.

MC	OST RECEVING	YARDS IN	I A GAME	IN PA	ATS HISTORY
Yds.	Player	Date	Opp	W/L	Score
214	Terry Glenn	10/03/99	at CLE	W	19-7
193	Terry Glenn	12/06/98	at PIT	W	23-9
192	Wes Welker	11/22/09	vs. NYJ	W	31-14
W	FI KER GOES	OVER 10	REC EC	R FO	URTH TIMF

### IN 2009; EIGHTH TIME IN HIS CAREER

With the 15 catches against the Jets (11/22), Welker now has four games in 2009 with 10 or more catches and eight games in his career with 10 or more catches. The NFL record for most 10-plus reception games in a season is seven, set by Houston's Andre Johnson in 2008.

PATRIOTS	S MOST GAMES WITH 10-PLUS CATCHES
ayer	Number of 10-plus receptions games

Player	Nun	nber of 10-plus receptions games
Wes Welker	8	
Ben Coates	5	
Troy Brown	5	
WELKER S	ЕТ ТС	GO OVER 100 RECEPTIONS

With 79 receptions, Welker is on pace to go ver 100 receptions for third consultive season after finishing with 112 in 2007 and 111 in 2008. Welker can join Jerry Rice (3), Herman Moore (3) and Marvin Harrison (4) as the only players to catch 100 passes in three consecutive seasons.

#### WELKER PILES UP YARDS

Wes Welker led the Patriots with 1,165 receiving yards in 2008 and joined Randy Moss in recording the first back-to-back 1,000yard receiving seasons in Patriots history. Moss also had 1,000 receiving yards in 2007 and 2008. Welker's 1,165 yards in 2008 rank sixth on the Patriots' all-time single-season list. In 2007, Welker totaled 1,175 receiving yards – a performance that ranked fourth in team history. In the franchise's 50-year history, there have been 11 single-season performances of 1,000 receiving yards and Welker owns two of them.

PATRIOTS SINGLE-SEASON RECEIVING YARD LEADERS						
Player	Season	Yds	Rec.	TD		
Randy Moss	2007	1493	98	23		
Stanley Morgan	1986	1491	84	10		
Troy Brown	2001	1199	101	5		
Wes Welker	2007	1175	112	8		
Ben Coates	1994	1174	96	7		
Wes Welker	2008	1165	111	3		

#### WELKER'S ROUTE TO THE NFL

Despite being named the Oklahoma football player of the year by both the *USA Today* and the *Daily Oklahoman*, Wes Welker's only scholarship offer came from Texas Tech, and only after a player that committed to Texas Tech backed out.

"I was thinking I'd get a scholarship somewhere," Welker said. "When it didn't happen when it was supposed to I was pretty hurt by it."

Welker had an impressive collegiate career, accumulating 259 receptions and eight punts returned for touchdowns. He even won a national award as the best special teams player in the country. Despite those accolades, he was passed over in the 2004 NFL draft and signed with San Diego as a free agent. He made the team, then was cut after the first game. He signed with Miami soon after and was used just on special teams. He caught New England's eye with a 71-yard punt return on Monday Night Football in a game against the Patriots. He was acquired by the Patriots in a trade with Miami in 2007.

#### WELKER GOES OVER 100 YARDS

Welker has three 100-yard games in 2009 and 10 for his career. His career high for most 100-yd games in a season is four in 2007 and 2008.



### PATRIOTS NEWS & NOTES

#### **(EVIN FAULK IS HIGH ON THE CHARTS**

Kevin Faulk has fit in well as a member of the Patriots since joining the team in 1999. He is the Patriots all-time leader in all-purpose yards with 11,948. He ranks sixth in rushing (3,362), fourth in receptions (410), eighth in pass receiving yards (3,556), 21st in scoring (188), sixth in total punt return yards (932) and first in kickoff return yards (4,098). Faulk owns



the longest non-touchdown kickoff return in team history when he covered 95 yards on a return against the New York Jets (11/15/99).

#### PATRIOTS LEADERS / ALL-PURPOSE YARDS ALL-TIME DSE YARDS.

Player	Years	ALL-PURPO
Kevin Faulk	2001-09	11,948
Stanley Morgan	1977-89	11,468
Troy Brown	2001-07	11,053
Irving Fryar	1984-92	8,184
Stanley Morgan Troy Brown	1977-89 2001-07	11,468 11,053

He is one of just 13 NFL players this decade to total at least 2,000 rushing yards and at least 2,000 receiving yards, and is one of only six players to have at least 2,000 rushing yards and at least 3,000 receiving yards. Faulk has totaled 3,135 rushing yards and 3,458 receiving yards since 2000, joining an exclusive list of elite players who have achieved the feat. Faulk is one of just seven players who reached the milestone with just one team. In the 1990s, there were 13 players who achieved the 2,000/2,000 milestone; 22 players did it in the 1980s; nine players achieved the feat in the 1970s

#### **MOST PRODUCTIVE PATRIOT SINCE 2001**

Kevin Faulk has more total yards from scrimmage than any other Patriots player since 2001. Faulk has totaled 5,558 yards from scrimmage (2,565 rushing and 2,993 receiving). His overall total of 6,918 scrimmage yards ranks fourth in team history.

PATRIOTS LEADERS / YDS FROM SCRIMMAGE ALL-TIME							
Player	Years	Rush-Yd	RecYd	Yd/Scrim.			
Stanley Morgan	1977-1989	21-127	534-10352	10479			
Sam Cunningham	1973-1982	1385-5453	210-1905	7359			
Tony Collins	1981-1987	1191-4647	261-2356	7003			
Kevin Faulk	2001-09	816-3362	410-3556	6918			

#### FAULK: FRANCHISE RB RECEPTIONS LEADER

Kevin Faulk is the Patriots' all-time leader in receptions by a running back, totaling 410 career receptions. His receiving total ranks fourth on the Patriots' overall receptions list. He is the 26<sup>th</sup> running back in NFL history to reach 400 receptions.

#### RECEPTIONS BY PATRIOTS RUNNING BACKS

Play	yer Ye	ars	Rec.
Kev	in Faulk 19	99-2009	410
Ton	y Collins 19	81-87	261
Sam	Cunningham 19	73-79,1981-82	210
Larr	y Garron 19	60-68	185
	ACTIVE NFL RB REG	CEIVING LEADER	RS
<u>Rk</u>	Player	Years	Rec.Yards.
1	LaDanian Tomlinson(San Dieg	o) 2001-09	3,841
2	Brian Westbrook (Philadelphia	) 2002-09	3,765
3	Kevin Faulk (New Englar	nd) 1999-2009	3,556

#### Kevin Faulk (Ne **ELITE COMPANY**

The Patriots are the fourth team in NFL history to start a season with 25,000-yard passer (Tom Brady - 29,495), a 10,000-yard receiver (Randy Moss - 14,126) and a 10,000-yard rusher (Fred Taylor - 11,472).

Team	PLAYERS
Dallas (1998)	Aikman (26,016), E.Smith (11,234), Irvin (10,680)
Dallas (1999)	Aikman (28,346), E.Smith (12,566), Irvin (11,737)
StL (2004)	Chandler (28,021), Faulk (11,213), Bruce (10,461)

#### PATRIOTS ELECT FIVE SEASON CAPTAINS

The New England Patriots announced their 2009 captains prior to the start of the regular-season. Quarterback Tom Brady and WR Randy Moss will serve as offensive captains. Nose tackle Vince Wilfork and LB Jerod Mayo will serve as defensive captains. Wide receiver Sam Aiken will serve as special teams captain. The Patriots' 2009 captains were elected by their teammates.

On offense, Brady will serve as an offensive captain for the eighth straight season, having first been elected in 2002. Moss, in his third season with the Patriots after joining the team via trade in April 2007, will serve as a Patriots captain for the second straight season.

On defense, Wilfork is a captain for the second straight season, while Mayo will serve as a captain for the first time. He joined the Patriots as a first-round pick in 2008 and earned the AP Defensive Rookie of the Year award.

Aiken will serve as the Patriots' special teams captain for the first time. A special teams standout, Aiken has accumulated 71 special teams tackles during his six NFL seasons, entering the 2009 season.

#### ADALIUS THOMAS

Adalius Thomas has 52.0 career sacks and is one of six active linebackers with 50 or more sacks. (Joining Joey Porter, Junior Seau DeMarcus Ware, Mike Vrabel and Chike Okeafor).



Player	Years	Sacks
Joey Porter (Pitt/Mia)	1999-2009	87.5
DeMarcus Ware (Dallas)	2005-2009	60.5
Junior Seau (SD/MIA/NE)	1990-2009	56.5
Mike Vrabel (NE/KC)	1997-2009	56.0
Chike Okeafor (SF/SEA/ARI)	1999-2009	52.0
Adalius Thomas (Bal/NE)	2000-2009	52.0



PIERRE WOODS STAYS ON THE RIGHT PATH

On the field, linebacker Pierre Woods is respected for being one of the grittiest players on the Patriots. Woods emerged from an impoverished area of Cleveland and was steered away from a life of crime by the father of one his closest friends, Ted Ginn, Jr., now a Miami Dolphins wideout. Ted Ginn, Sr. explained to the Boston Herald that "it took a lot of conversations he didn't want to have to get him to understand. I had to be that protector for him. I had to be that flashlight so he could see that what I was telling him was true."

Woods credited Ginn, Sr. with having such a powerful impact on his life that when he won the Big Ten Championship at Michigan, he gave the ring to his father figure, Ginn, Sr. "As I grew as a young man, I learned to respect and love the man like a father," Woods said to the Boston Herald. As Woods celebrates his fourth season in Foxborough, he takes the opportunity to reflect, especially now as a father of three. "[My son] should never have to go through the things that I went through," he said. "But, I wouldn't want my kids to be blind to the fact that this is what happens in the inner cities in America."

#### LEADING IN BOTH SACKS AND INT

Shawn Springs (2004 with Washington) Adalius Thomas (2005 with Baltimore) and Junior Seau (1997 with San Diego) are three of just six players in NFL history to lead their team in both sacks and interceptions in a season.

1997 Junior Seau (San Diego) 2002 Joey Porter (Pittsburgh) 2004 Shawn Springs (Washington) 2005 Adalius Thomas (Baltimore) 2006 Jason Taylor (Miami) 2008 Dewayne White (Detroit)



## Patriots News & Notes

#### A JUNIOR ACHIEVEMENT: SEAU IS ON A WINNING STREAK

LB Junior Seau has won 24 consecutive regular-season games in which he appeared with New England, tying DT Maulty Moore of the Miami Dolphins (1972-73) for the longest personal winning streak since the merger. Seau's record stretches from two wins in November of 2006 (he finished the 2006 season on IR), 16 regular-season wins in 2007, the final



four games of 2008 and the wins over Tennessee and Tampa Bay in 2009. Seau had been tied at 23 with former Patriots RB Patrick Pass, who won 23 straight (2003-4). Seau was active but did not play vs. Miami (11/8), at Ind. (11/15) and vs. Jets (11/22).

#### FRED TAYLOR AMONG NFL'S BEST

Fred Taylor ranks 15<sup>th</sup> in NFL history for most rushing yards with career totals of 2,473 carries for 11,472 yards and 64 rushing touchdowns in 144 games. He trails only San Diego's LaDainian Tomlinson (12,218) among active running backs in rushing yards. Taylor ranks among the NFL's all-time best in several categories.



Rushing yards per game (79.7) $13^{th}$ Yards from scrimmage per game (96.2) $15^{th}$ Rushes of 10-plus yards (330) $5^{th}$ Rushes of 50-plus yards (13) $4^{th}$ Yards from scrimmage (13,850) $26^{th}$ Rushing touchdowns (64) $32^{nd}(t)$ 

#### TAYLOR REGISTERS 49th CAREER 100-YD GAME

Fred Taylor finished with 105 yards rushing on 21 carries in the win vs. Atlanta (9/27), recording his 49<sup>th</sup> 100-yard rushing game and his first as a Patriot. Taylor's 49 100-yard rushing games rank ninth in NFL history and second among active players.

#### MOST 100-YARD RUSHING GAMES/CAREER

1. Emmitt Smith	78	6. Jim Brown	58
2. Walter Payton	77	7. Edgerrin James	57
3. Barry Sanders	76	8. Curtis Martin	57
4. Eric Dickerson	64	9. Fred Taylor	49
5. Jerome Bettis	61	10. Franco Harris	47

#### TAYLOR'S AVERAGE IS HIGH

Fred Taylor ranks fifth in NFL history with a 4.6 yards per rush average among running backs with at least 10,000 yards. Below is the all-time list:

RK	PLAYER	AVG	RK	Player	AVG
1.	Jim Brown	5.2	4.	Tiki Barber	4.7
2.	Barry Sanders	5.0	5.	Fred Taylor	4.6
3	0 L Simpson	17			

3. O.J. Simpson 4.7

Among active NFL running backs, Taylor's 4.6-yard average trails only Minnesota's Adrian Peterson (5.1), Atlanta's Michael Turner (4.9) and San Francisco's Frank Gore (4.8).

#### EVEN STEPHEN

Since joining the Patriots as a fourthround draft choice in 2006, Stephen Gostkowski has connected on 85.1 percent of his regular-season field goal (97-for-114), achieving the best field goal percentage in Patriots history.



PATRIOTS ALL-TIME LEADERS / FIELD GOAL PCT. (Minimum 50 Attempts)

(				
Player	Years	FGM	FGA	Pct.
Stephen Gostkowski	2006-09	97	114	.851
Adam Vinatieri	1996-05	263	321	.819

#### **GOSTKOWSKI ON GOOD PACE**

Gostkowski is second in the NFL with 90 points and is on track for 144 points. Last season, he had an NFL-best 148 points. Gino Cappelletti is the only player in franchise history with two seasons of 140 points or more (147 in 1961 and 155 in 1964).

GOSTKOWSKI ON THE PATRIOTS ALL-TIME LIST								
Gostkowski is fourth	Gostkowski is fourth on the All-Time PAT list and fourth on the							
All-Time FG list.								
NEW ENGLAND PATR	IOTS ALL-1	ГІМЕ РАТ	AND FG LEADER	S				
ALL-TIME PAT LEADE	RS		ALL-TIME FG LE	ADERS				
Player	Years	PAT	Player	Years	FGS			
Adam Vinatieri	1996-05	367	Adam Vinatieri	1996-05	263			
Gino Cappelletti	1960-70	342	Gino Cappelletti	1960-70	176			
John Smith 1974-83 308 John Smith 1974-83 128								
Stephen Gostkowski 2006-09 180 S. Gostkowski 2006-09 97								
Tony Franklin	1984-87	167	Tony Franklin	1984-87	93			
MA	YOISA	YOUN	G LEADER					

Jerod Mayo learned knowledge and discipline are the keys to success while spending afternoons with his three brothers under the supervision of their grandfather, Walter Johnson, a retired Air Force veteran of 30 years. While Mayo's mother worked two jobs, Johnson taught the boys discipline, responsibility and the value of life. Those lessons helped Mayo develop a work ethic and demeanor that has earned him the nickname of "Old Soul" from his teammates.

His leadership skills and talent helped him become only the second Patriot to be named Defensive Rookie of the Year, earning that title in 2008. A professional off the field as well, Mayo was elected as one of the defensive captains in just his second season.

#### PATRIOTS FORCE TURNOVERS

The Patriots did not force a turnover against Miami (11/8), breaking a streak of 15 straight games with a turnover. That streak had been the longest streak in the NFL. The Patriots are +12 in 2009, which is second to Green Bay, who is +14. The Patriots are +82 since 1997. Below is a turnover table since the 1997 season.

Margin

#### NFL TURNOVER MARGIN SINCE 1997

Rank	Team	Turnover
1.	New England	+82
2.	Kansas City	+71
3.	Jacksonville	+56
4.	Tampa Bay	+49

#### WILFORK WEARS HEART ON SLEEVE AND NECK

Defensive tackle Vince Wilfork wears No. 75 over his bulky shoulder pads. Underneath hangs a gold chain locket for those who were number one in his heart: his parents. In 2002, parents Vince and Barbara Wilfork both passed away within five months of each other, leaving the then University of Miami star without his greatest support system. His perseverance in the face of despair led him to the NFL, while off the field he became closer with his now strongest supporter, his wife Bianca, who helped him through his losses. While he has many accomplishments on the football field and will always cherish his National Championship and Super Bowl rings, his constant reminder lies closest to his heart, a picture of his late parents at their high school prom.

"I carry them with me wherever I go," Wilfork said of his parents' keepsake. "They're with me. The only regret that I have in life is that my parents are not with me today to see where I am today. But I wouldn't be anywhere today without my wife."

### WELKER AND MOSS COMBINE FOR 142

Last Sunday, Wes Welker (79) and Randy Moss (63) combined for 20 catches in a 31-14 victory over the Jets, giving the pair 142 combined receptions through 10 games to surpass the hours-old record set earlier in the day by Reggie Wayne and Dallas Clark of the Colts with 141 combined receptions. The old record was set by Chicago with Johnny Morris and Mike Ditka and Detroit's Herman Moore and Brett Perriman at 136.



### PATRIOTS NEWS & NOTES

#### MATT LIGHT AND HIS FOUNDATION

The Light Foundation, a nonprofit founded in 2001 by Matt Light, held its signature fundraising event on, September 29 at Addieville East Farm in Mapleville, RI.

The Matt Light Celebrity Shoot-Out, now in its fifth year, offers participants the opportunity to match their shooting skills against Light, his teammates, and a host of local and national celebrities. Proceeds from the



one-of-a-kind event benefit the Light Foundation, a youth-based organization that strives to install honesty, accountability and responsibility in young people through unique outdoor learning experiences that include a character development football camp, a financial literacy program offered at area schools and academic scholarships. In the eight years since the organization was founded, it has raised over \$1.2 million to support these programs.

Light wanted a unique, high-profile charity event that would raise funds and exposure for his foundation, and his love of the outdoors naturally came into play

#### PATRIOTS WIN GAME NUMBER 400

The Patriots recorded the franchise's 400<sup>th</sup> all-time victory, including postseason games, with the 26-10 win over Atlanta (9/27). The 400 victories rank third among the eight original AFL teams, behind Denver and Oakland. The eight original AFL teams, including the Patriots, began play in 1960. The Patriots recorded their milestone 400<sup>th</sup> victory in their 50<sup>th</sup> season and in their  $777^{\text{th}}$  overall game. Since Robert Kraft purchased the team in 1994, the Patriots have 180 victories, more than any other NFL team during that span.

#### OVERALL VICTORY TOTAL OF ORIGINAL AFL TEAMS

OVERALL VICTORY	IUIAL	OF UR	IGINA		I FUINIS
Team		W	L	Т	Pct.
Oakland Raiders		433	349	11	.553
Denver Broncos		409	363	10	.529
New England Patriots		405	370	9	.522
Kansas City Chiefs		392	367	12	.516
San Diego Chargers		379	385	11	.496
Tennessee Titans		381	396	6	.490
Buffalo Bills		365	406	8	.474
New York Jets		343	418	8	.451
2009 IND	IVID	JAL R	ANKIN	GS	
PLAYER		RK		RK	
QB TOM BRADY					
Passing Yards (3,049)	2		2		
Touchdown Passes (20)	4t		2		
QB Rating (100.4)	5		2		
WR RANDY MOSS					
Receiving Yards (925)	2		2		
Receptions (63)	6t		4t		
Touchdown Receptions(8)	2t		1t		
WR WES WELKER					
Receiving Yards (854)	4		3		
Receptions (79)	1		1		
Punt Return Yards (195)	4		2		
K STEPHEN GOSTKOWS	SKI				
Field Goals Made (20)	2t		1t		
Total Points (90)	2		1		
Touchbacks (19)	1		1		
PATRIOTS HA	VE SL	ISTAIN	<b>NED SL</b>	JCCE	SS

New England is near the top regular-season victory total for any team in any NFL decade. San Francisco won 113 regular-season games during the 1990s. The Indianapolis Colts (111) and New England Patriots (110) are both within striking distance of the all-time win mark for a decade held by the 49ers of the 1990s.

#### **BRADY WAS THERE FOR "THE CATCH"**

In the 2003 AFC Divisional Playoff Game against Tennessee on January 10, 2004, QB Tom Brady threw for 201 yards and one touchdown, leading the Patriots to a narrow 17-14 victory en route to their second Super Bowl. That wasn't the first time Brady had seen a major playoff game come down to the wire on a game played on January 10. A native of the Bay area, Brady was at Candlestick Park for the 1981 NFC Championship game between the 49ers and Cowboys, as a 4-year-old fan, witnessing Dwight Clark's "The Catch" from Joe Montana. According to Gary Myers' book The Catch, Brady wept after the play. Said Brady, "Not because I was happy or excited, but because everybody stood up and I couldn't see!" While Brady has been recognized for his stellar credentials, he said Montana, "was and will always be the greatest quarterback ever to play."

#### LIKE FATHER LIKE SON

WR Matthew Slater spent his college days in Los Angeles at UCLA. The second-year promising young talent was born in 1985, when another Slater in The City of Angels was named to his second of seven Pro Bowls. Matthew's father, Jackie Slater, a Hall of Fame offensive tackle, spent his entire career with the Rams organization in LA. He was voted the NFC Offensive Lineman of the year four times-1983, 1986, 1987, and 1989. Matthew Slater, drafted in 2008, is one of six sons of Hall of Fame members to be drafted in NFL history.

#### HALL OF FAME FATHERS WITH SONS DRAFTED IN THE NFL

Jackie Slater (class of 2001) - son, Matthew Slater (NE) Howie Long (class of 2000) – son, Chris Long (STL) Bobby Bell (class of 1983) - son, Bobby Bell (NYJ) Tony Dorsett (class of 1994) – son, Anthony Dorsett (HOU) Bob Griese (class of 1990) - son, Brian Griese (DEN) Kellen Winslow (class of 1995) - son, Kellen Winslow (CLE)

#### **LIKE FATHER LIKE SON, PART 2**

CB Shawn Springs has always been a speedster. No doubt, the gift of fast feet was a hereditary gift from his father, Ron Springs, an 8-year NFL running back for the Dallas Cowboys and Tampa Bay Buccaneers. Ron, who tallied over 2,500 rushing and 2,200 receiving yards in his career, became ill in 1990 with Type 2 Diabetes. By 2004, Shawn was a respected NFL veteran, but he was willing to give up his career and offered to donate his kidney to his father, who needed a transplant. Ron declined, saying in a 2005 Washington Post article, "I think that was a tremendous gesture, and it just justifies the fact that he's a loving son. But I couldn't have let him do that, because I always prayed and wanted him to be a professional athlete, so I would not have shortened his career by no means necessary.

#### **GUYTON HAS THE WORK ETHIC**

Gary Guyton was not drafted into the NFL, but through a solid work ethic was able to make the 53-man roster and earn a starting job in his second year. Taking a peek into his work history shows his work ethic goes beyond the football field. At the end of the season last year, Guyton went back to Georgia Tech and worked as an



office assistant at the school's research institute.

"I was an office assistant, right there at the desk," said Guyton, who worked for a small wage at Georgia Tech Research Institute. "Just a regular office assistant. Tech is my school and I enjoyed it."

"He's smart, well prepared," Bill Belichick said. "He understands. He's got a real good understanding of football. Not just his role but where other people have to be. That's what you really want in a defensive signal-caller, someone that understands how it all works."

It's been a long road," Guyton said. "I have come far. I've achieved some things. But I don't look back, just forward."



### PATRIOTS NEWS & NOTES

#### BRANDON MCGOWAN IS A WELCOMED ADDITION

Brandon McGowan puts literally everything he has into making big tackles. Said McGowan, "I don't really care about my body and I'll expose my body to some messed-up positions to make a play." McGowan has fought his way back from three seasonending injuries in four years in Chicago. The University of Maine standout, who is one of three active players (Stephen Cooper, SD; Lofa Tatupu, SEA) to come out of the Football Championship Subdivision school, signed with the Patriots in May and forced a game-changing fumble off of Falcons' running back Michael Turner on September 27. He also recovered a fumble at Denver that helped position the Patriots for a field goal.

#### FREE AGENTS MAKE AN IMPACT

Sixteen players on the New England 53-man roster entered the NFL as rookie free agents. Two that came to the Patriots as rookie free agents are making an impact on the defense. Mike Wright came to New England as a rookie free agent in 2005. He registered his first career two-sack game, dropping Joe Flacco twice for total losses of 17 yards vs. Baltimore (10-4). He currently has a single-season career high with 4.0 sacks. Gary Guyton came to New England as a rookie free agent in 2007. He is leading the Patriots with 59 total tackles and is on pace to finish the season with 94 tackles.

Said Bill Belichick about players coming to the Patriots as a free agents, "I think Mike's similar to some of the other players that would fall into that category. Players like Gary Guyton and guys like that who weren't high picks that came in at a pretty early point — Pierre Woods, [Brian] Hoyer — came in and showed that they belonged, both physically and athletically from a football standpoint, recognizing things, reacting, kind of knowing what to do."

#### TOUGH AT HOME

The Patriots own an overall record of 57-12 (.826) at Gillette Stadium. Since their state-of-the-art facility opened at the beginning of the 2002 season, the Patriots own the NFL's best record at home. Now in their seventh season at Gillette Stadium, the Patriots have finished three seasons undefeated at home since the stadium opened (2003, 2004 and 2007) and own a perfect 7-0 playoff record at the venue.

#### BEST HOME RECORDS SINCE 2002

DESTIN	DEST HOME RECORDS SINCE 2002							
Team	W	L	Т	Pct.				
New Englar	nd 57	12	0	.826				
Indianapolis	53	14	0	.791				
Pittsburgh	48	18	1	.727				
Baltimore	44	20	0	.688				
Seattle	45	21	0	.682				
Denver	42	21	0	.667				
Philadelphia	45	23	0	.662				
San Diego	43	22	0	.662				
P QB HOME	RECORDS	SINC	E 19	70 MERGE				

Player	Team(s)	W	L	Т	Pct.					
Tom Brady	NE	60	10	0	.857					
Terry Bradshaw	PIT	75	14	0	.843					
John Elway	DEN	104	25	0	.806					
Steve Young	TB/SF	63	19	0	.768					
NOTE: Minimum 50 home star	NOTE: Minimum 50 home starts, regular season only. Includes all players who began their careers in									

NOTE: Minimum 50 home starts, regular season only. Includes the Post-Merger Era (1970-present).

то

#### TOP TELEVESION RATINGS

Historically, the Patriots have been at or near the top of the weekly television ratings. The most recent game against the NY Jets had a household rating of 34.73 with a 59 share. With over a million viewers, the game was the most watched TV event of the week.

PATRIOTS	2009 F	RATINGS	IN BOSTON	I TV MARKE	Т
Date	Орр.	Net.	Boston TV	HH Rat.	HH Share
09/14	Buff.	ESPN	WCVB	35.1*	54*
09/20	NY Jets	CBS	WBZ	24.6	59
09/27	Atl.	FOX	WFXT	26.82	55
10/04	Balt.	CBS	WBZ	28.15	62
10/11	Den.	CBS	WBZ	29.73	57
10/18	Ten	CBS	WBZ	34.4	58
10/25	ТВ	CBS	WBZ	25.3	59
11/08	MIA	CBS	WBZ	28.8	68
11/15	INDY	NBC	WHDH	34.4	55
11/22	NYJ	CBS	WBZ	34.73	59
			Avg.:	30.2	58.6

\*combined local rating/share of WCVB, ESPN and WMUR

#### NFL'S BEST ROAD WARRIORS THIS DECADE

Since the start of the 2000 season, the Patriots have the second best road record with a 50-26 record, behind Indianapolis' 53-24 record, despite a 1-3 road record in 2009.

GOOD ON THE F	ROAD
TEAM	RECORD
Indianapolis	53-24
New England	50-26
Philadelphia	49-27-1
NY Giants	44-33

#### STEPHEN NEAL TAKES A DIFFERENT ROUTE TO THE NFL

Guard Stephen Neal knows how to use his 6-4, 305-pound frame. He has used it to gain leverage and overpower defensive linemen since 2001. The three-time Super Bowl Champion arrived in Foxborough with two NCAA titles of his own, except the only padding he saw was on the matted floors.

A championship wrestler at Cal-State Bakersfield, he compiled a 151-10 record, winning titles his junior and senior year, including a title win over NCAA wrestling and UFC heavyweight champion Brock Lesnar. In 1999, Neal won the Dan Hodge Award, known as the Heisman Trophy of wrestling.

Neal is one of only two active NFL players that did not play football in college before turning pro. The other is San Diego Chargers tight end Antonio Gates, a basketball star at Kent State. Gates led the Golden Flashes to the Elite Eight in 2002, averaging 21 points in his senior season.

#### MERIWEATHER MAKES BIG PLAYS ON BIG STAGE

Safety Brandon Meriweather prides himself on preparing for every game and every situation – in any location.

At Wembley Stadium in London against Tampa Bay, Meriweather showed that not even a different time zone could throw off his timing, picking off the Buccaneers twice in the first six minutes of the game and returning one for a 39-yard touchdown. His two picks were enough to earn him AFC Defensive Player of the Week honors. To Head Coach Bill Belichick though, Meriweather has been contributing weekly, whether or not the statistics reflect his performance.

"Brandon's had a real good year for us," said Belichick. "From the beginning of training camp he's really been a leader for us back in the secondary, making calls, making adjustments, sometimes taking harder responsibilities with the safeties. He makes plays that don't show up on the stat sheet."

As for Meriweather, living up to an expectation of a repeat performance is a challenge he welcomes. "My level of expectation is already through the roof," Meriweather said. "I expect myself to be great every day. Not good here, good there, great here, great there - I expect to be great every day."



### PATRIOTS 50<sup>TH</sup> ANNIVERSARY

#### **50TH ANNIVERSARY**

The Patriots are celebrating their 50th anniversary season in 2009 through a series of acknowledgements and dedications.

The 50<sup>th</sup> season logo will appear throughout the 2009 season in Gillette Stadium, on Patriots.com, on items in the ProShop and in Patriots publications. For the Patriots and their fans, this season is one to celebrate a franchise that has grown from humble beginnings to become the winningest franchise in the NFL over the last 15 seasons.



ALL-TIME LISTS

Over the course of the year, the Patriots are unveiling a series of 20 "Top 10 All-Time" lists for fans to discuss and debate on Patriots All-Access and Patriots.com. Fans have the opportunity to vote for Top 10s in each of the 20 categories at Patriots.com. Fans can also rank the Top 50 Moments in Franchise History, and the Top 10 Moments, as chosen by the fans, will be unveiled over the course of the season.

#### ALL-TIME TEAM

In recognition of the 50<sup>th</sup> anniversary, the Patriots' Hall of Fame nominating committee has selected an All-Time Team recognizing the greatest players at each position to play for the Patriots over 50 years. The Patriots' All-Time Team was recognized in the Patriots' home-opener against Buffalo on Sept. 14.



#### ALL-TIME HEAD COACH AND HONORARY CAPTS.

Bill Belichick - Head Coach Gino Cappelletti - Honorary Offensive Captain Tedy Bruschi – Honorary Defensive Captain

#### ALL-TIME OFFENSE

Bruce Armstrong – T Matt Light - T John Hannah- G Logan Mankins - G Jon Morris -C Ben Coates - TE

Stanley Morgan - WR Troy Brown - WR Irving Fryar - WR Tom Brady - QB Jim Nance – RB Sam Cunningham- RB

#### ALL-TIME DEFENSE

Julius Adams - DE Richard Sevmour - DE Houston Antwine - DT Vince Wilfork - DT Andre Tippett - OLB Mike Vrabel - OLB

Steve Nelson - ILB Nick Buoniconti - ILB Mike Haynes - CB Ty Law - CB Fred Marion - S Rodney Harrison - S

#### ALL-TIME SPECIALISTS

Adam Vinatieri – PK Kevin Faulk - Returner Rich Camarillo - P Mosi Tatupu – SpT

#### AFL LEGACY GAMES

This season marks the 50<sup>th</sup> anniversary for the American Football League (AFL), of which the Patriots were an original member. The Boston Patriots, who hosted the AFL's first regular season game on Sept. 9, 1960 at Boston

the

University Field, were featured in the NFL's first "AFL Legacy Game" on the opening weekend of the 2009 season on Sept. 14, 2009, when the Patriots hosted the Buffalo Bills at Gillette Stadium on Monday Night Football. It



was first of four

"AFL Legacy Games" in which the Patriots will appear this season (at Den, vs. Ten and at Mia). The Patriots will wear red and white "throwback" uniforms in those games, replicating the uniforms worn by the 1963 team

that claimed the franchise's first division title and competed in the franchise's first league championship game. Patriots coaches will also wear apparel featuring the Pat Patriot logo.

#### GAMEDAY PROGRAM DESIGN

The original "Pat Patriot" was born in 1960 when newspaper cartoonist Phil Bissell was assigned to sketch a reaction upon the announcement that Boston's American Football League team would be called the Patriots. From his original "Pat" cartoon,

Bissell became forever linked with the franchise that wore a copy based off of his original figure on its helmets from 1961 to 1992. Bissell, a resident of Rockport, Mass., also contributed stylized "Pat Patriot" cartoons to the covers of over 50 Patriots game programs throughout the team's AFL seasons from 1960-69. In recognition of the Patriots 50th anniversary, Bissell has been commissioned to create the covers of this season's Patriots GameDay magazines in the same style of those early covers.



#### **50TH ANNIVERSARY AFL EXHIBIT**

The Hall at Patriot Place presented by Raytheon is a monument to 50 years of Patriots history. In recognition of both the Patriots' 50th anniversary and the 50th anniversary of the AFL, The Hall is featuring a special exhibit throughout the 2009 season of game-worn jerseys, helmets and other memorabilia from the AFL era. "The AFL Turns 50" is the most extensive collection of AFL memorabilia viewable anywhere. For more information visit the thehallatpatriotplace.com or call 508-698-4800.



### **2009 OFFENSIVE STATISTICS**

North W 12 - 1007         North W 25 - 70         North W										
09/20 L. 9-16         at. New York Jets         78.312 P. Taylor         45         201         4.5         29           00/40 V 27-20         Ballimore         68.756         Fouris         30         10.9         3.6         19           10/16 U 77-20         Ta Derver         76.011         Green-Bilis         20         9.4         5.2         3.1           11/15 V 72.00         Ta Derver         76.011         Green-Bilis         20         9.4         5.2         3.1           11/15 V 72.00         Ta Indianapolis         67.756         Galana         2         5.5         5.1           11/15 V 33-7         at make mark         64.756         Galana         2         5.5         5.1           11/15 V 34-35         at Indianapolis         67.746         Tate         1         11         11.0         11           11/20 A         at New Orleans         TEM         204         10.4         4.4         50           11/21 A         New Orleans         TEM         204         10.3         1.4         4.5           11/22 M 31-01         Make         69         202         8.7         38           11/20 C         Colina         Derventina         12	WON 7, LOST 3					* RUSHING	No	. Yds	Avg	Long
09/27         W 26-10         Atlanta         66,756         Faulk         39         19.2         4.9         29           10/11         1.7-20         GT         Tampa Ray         66,756         Marcin         20         90         4.5         29           10/18         W 55-7         Strampa Ray         66,756         Brady         20         43         2.2         9           11/28         W 55-7         Strampa Ray         66,756         Brady         2         1.1         8.5         1.1 <t< td=""><td>09/14 W 25-24</td><td>Buffalo</td><td></td><td></td><td>68,756</td><td>Maroney</td><td>116</td><td>455</td><td>3.9</td><td>45t</td></t<>	09/14 W 25-24	Buffalo			68,756	Maroney	116	455	3.9	45t
10/04 W 27-21       Baltimore       68,756 Morris       30       10/9       3.6       9         10/18 W 39-0       Tannessee       68,756       Brady       20       43       2.2       9         10/18 W 39-0       Tannessee       68,756       Brady       20       43       2.2       9         11/02 W 37-17       Hiani       68,756       Bohneris       2       1.7       1.0	09/20 L 9-16	at New Y	York Jets	3	78,312	F. Taylor	45	201	4.5	19
10/11 b 17-20 OT at Derver       76,011 Green-Filis       20       90       4.5       2.2       9         10/25 W 35-7       at Tampa Bay       84,254       Welker       2       1.7       8.5       1.1         11/15 L 34-35       at Indianapolis       67,756       Gradue       9       1.5       1.1	09/27 W 26-10	Atlanta			68,756	Faulk	39	192	4.9	29
10/18 W 90-0       Temmessee       68,755       Brady       20       43       2.2       9         11/08 W 37-17       Miami       68,755       Royer       9       15       1.7       20         11/18 U 47-17       Miami       68,755       Royer       9       15       1.7       2.5       5       5         11/18 U 47-17       Miami       68,755       Solalman       2       1.5       2.5       5       5         11/12 U 47       At Minitanzo       TOPEOPENTS       246       1.04       4.4       5.5         12/13       Caronina       Caronina       PERCENTENC       No. Na       No.	10/04 W 27-21	Baltimon	re		68,756	Morris	30	109	3.6	19
10/25 W 35-7       at Tampe Bay       84,254 Welker       2       17       8.5       11         11/05 W 37-7       Miani       68,755       Goldman       2       5       5.5       11         11/15 L 34-35       at Indianapolls       67,756       Fale       1       11       11.0       11       11.0       11       11.0       11       11.0       11       11.0       11.0       11.0       11.0       11.0       11.0       11.0       10       10.0 <td>10/11 L 17-20 OT</td> <td>at Denve</td> <td>er</td> <td></td> <td>76,011</td> <td>Green-Ellis</td> <td>20</td> <td>90</td> <td>4.5</td> <td>29</td>	10/11 L 17-20 OT	at Denve	er		76,011	Green-Ellis	20	90	4.5	29
11/08 W 27-17       Miami       68,755 Hoyer       9       1.5       1.7       20         11/15 L       34.7       68,755 Edelman       2       5       2.5       5         11/16 L       34.7       68,755 Edelman       2       5       2.5       5         12/13 Carolina       TEMES       246 1034 4.0       45.0       45.0       45.0       45.0         12/13 Carolina       Welker       79       85.4       10.8       45.0	10/18 W 59- 0	Tennesse	ee		68,756	Brady	20	43	2.2	9
11/15 L 34-35       at Indianapolis       67,767 Taie       1       0       1	10/25 W 35- 7	at Tampa	a Bay		84,254	Welker	2	17	8.5	11
11/22 M 31-14       New York Jets       68,755       Fallman       2       5       2.5       5         12/06       at New York Jets       Garolina       TERM       246       1094       4.4       50         12/13       Carolina       NetKERTS       246       1094       4.4       50         12/20       at Butfalo       No. Ved       Nog Least       84       60         12/20       at Butfalo       No. Ved       Nog Least       84       60         12/20       at Butfalo       Paulk       29       252       8.7       84         10/03       at Houston       Paulk       29       252       8.7       84         11/21       No       Mateon       10       13       14       35         12/20       12       12       15       Atton       12       13       14       36       14       37       14       36       14       37       14       36       15       6.4       17       37       36       16       6.4       17       310       11.5       5       15       16       16       17       17       16       16       16       17       16 <t< td=""><td>11/08 W 27-17</td><td>Miami</td><td></td><td></td><td>68,756</td><td>Hoyer</td><td>9</td><td>15</td><td>1.7</td><td>20</td></t<>	11/08 W 27-17	Miami			68,756	Hoyer	9	15	1.7	20
11/20       at New Orleans       TEM       284 1138 4.0 45 1         12/13       Carolina       OPPOMENTS       246 1094 4.4 50         12/13       Carolina       N.E.       925 246 1094 4.4 50         12/17       Jacksonville       No. 746 Avg Jong       79 468 292 147         11/20       at Houston       FREEKVIND       No. 746 Avg Jong       71 48 48 29         11/21       at Houston       20 172       Watson       20 37 15.4 36       38         11/21       Attaco       10 13 11.1 31       11.1 31	11/15 L 34-35	at India	anapolis		67,476	Tate	1	11	11.0	11
12/16       at Niami       OPPORENTS       246 1094 4, 4 5 00         12/20       at Butfalo       Welker       79 654 10.8 46       68         12/20       at Butfalo       Welker       79 654 10.8 46       68         12/20       at Houston       Paulk       29 252 8.7 38t       78         10/03       at Houston       Paulk       29 252 8.7 38t       78         11/2       TRST DOWNS       240 172       Watson       20 37 11.4 35         Passling       152 115       Baker       10 31 91 15.4 54t         Passling       152 115       Baker       10 31 91 15.4 54t         3rd Down Pct.       612 47 10       510 400       Frayber       7 10 51 15.5 5         3rd Down Pct.       50 0 40.0       F. raylor       2 17 8.5 13       300         3rd SUSSING       1138 1094       Meriweater       3 74 24.7 9t       73.5 13         Nort VARDS KUSHING       1138 1094       Meriweater       3 74 24.7 3t       74.5 13         Nary Per Game       113.8 1094       Meriweater       3 74 24.7 3t       73.5 14.5 35t         Nary Per Game       13.8 1094       Meriweater       3 13.8 26t       13.9 4 13.5 5t         Nary Per Game       13.8 1094       Meriweat	11/22 W 31-14	New York	k Jets		68,756	Edelman	2	5	2.5	5
12/16       at Niami       OPPORENTS       246 1094       4.4 50         12/20       at Buffalo       No. Ved. Xet Solution       No. Ved. Xet Solution       8         12/20       at Buffalo       Welker       79       854       10.8 48         12/20       at Bouston       Paulk       29       252       8.7.38t         01/03       at Houston       Paulk       29       252       8.7.38t         01/03       at Houston       Paulk       29       252       8.7.38t         01/03       at Houston       Paulk       29       252       8.7.38t         01/03       at Advantable       10       91       9.1       11.4       35         01/03       at Advantable       10       91       9.1       16.1       9.1       11.4       35         01/03       at Advantable       10       11.4       10.1       11.6       10.1       11.6       10.1       10.1       11.5       10.1       11.6       10.1       11.6       10.1       11.6       10.1       10.1       10.1       10.1       11.6       10.1       10.1       10.1       10.1       10.1       10.1       10.1       10.1       10.1	11/30	at New (	Orleans				284	1138	4.0	45t 3
12/20       at Buffalo       Welker       79       854       10.8       48         12/27       Jacksonville       Moss       63       925       14.7       71         01/03       at Houston       Faulk       29       522       14.7       71         01/03       at Houston       Faulk       29       522       8.8       29         TOTAL FIRST DOWNS       240       172       Watson       20       307       11.4       35         Passing       152       115       Baker       10       9.139       15.4       54         3rd Down       Made/Att       64/140       46/122       Marconey       8       51       6.4       17         4th Down: Made/Att       61/2       4/10       Stanback       3       22       17       8.5       13         POSKSIND AVG.       34/26       25/34       Green-Ellis       2       17       8.5       16         Part Fieldame       415.1       296.7       OPONENTS       177       2015       11.4       45.5         Avg. Per Game       302.3       187.3       Mose       1       17       17.0       17.0       17.0       17.0 <td< td=""><td></td><td>at Miami</td><td>i</td><td></td><td></td><td>OPPONENTS</td><td>246</td><td>1094</td><td>4.4</td><td>50</td></td<>		at Miami	i			OPPONENTS	246	1094	4.4	50
12/20       at Buffalo       Welker       79       854       10.8       48         12/27       Jacksonville       Moss       63       925       14.7       71         01/03       at Houston       Faulk       29       522       14.7       71         01/03       at Houston       Faulk       29       522       8.8       29         TOTAL FIRST DOWNS       240       172       Watson       20       307       11.4       35         Passing       152       115       Baker       10       9.139       15.4       54         3rd Down       Made/Att       64/140       46/122       Marconey       8       51       6.4       17         4th Down: Made/Att       61/2       4/10       Stanback       3       22       17       8.5       13         POSKSIND AVG.       34/26       25/34       Green-Ellis       2       17       8.5       16         Part Fieldame       415.1       296.7       OPONENTS       177       2015       11.4       45.5         Avg. Per Game       302.3       187.3       Mose       1       17       17.0       17.0       17.0       17.0 <td< td=""><td>12/13</td><td>Carolina</td><td>a</td><td></td><td></td><td>* RECEIVING</td><td>No</td><td>Yds</td><td>Ava</td><td>Long '</td></td<>	12/13	Carolina	a			* RECEIVING	No	Yds	Ava	Long '
12/27       Jacksonville       Moss       63       925       14.7       71         N.E.       Opp.       Edelman       26       225       8.7       38t         N.E.       Opp.       Edelman       26       225       8.7       38t         Passing       152       115       Baker       10       91       9.1       36t         Sid Down       Pet.       45.7       37.7       Galloway       7       67       9.6       19         Sid Down       Pet.       45.7       37.7       Galloway       7       67       9.6       19         Sid Down Pct.       45.7       37.7       Galloway       7       67       9.6       19         Opt Net Wade/Att       50       0.0       67       7.7       6110       11.5       5         Total Plays       702       51.8       60       7.7       310       11.5       5       60       11.4       5.7       7.7       310         Total Rubes       244       296.7       7       7.8       31       7.7       310       1.1       1.5       5       60       1.0       0.0       0.7       7.7       310 <t< td=""><td></td><td></td><td></td><td></td><td></td><td></td><td></td><td></td><td></td><td></td></t<>										
D1/03         at Houston         Faulk         29         252         8.8         29         734           TOTAL FIRST DOWNS         240         172         Matson         20         307         1.1         4.1           Rushing         67         46         Morris         1.2         1.37         1.4         35           Passing         152         1.1         Aiken         9         39         15.4         56           Jard Down: Made/Att         64/140         46/122         Marconey         8         51         6.4         17           Jth Down: Made/Att         64/12         Allon         7. Taylor         2         1.7         8.5         1.3           Possiston Ave.         50.0         40.0         F. Taylor         2         1.1         5.5         6           Nort, Met NABS         4161         296.7         Toylonent         5         6         1.4         4.5         7.3         9           Ave, Par Game         4161         296.7         Drotal Pasy         7.0         1.7         1.1         1.4         4.5         7.0         1.0         0.0         0         0         0         0         0         0										
N.E.         Opp.         Edelman         26         28         8.8         29           TOTAL FIRST DOWS         240         172         Wateon         20         307         15.4         36           Rushing         67         46         Morris         12         13         13         14.4         35           Passing         152         115         Baker         10         91         9.1         36           Jrd Down Made/Att         6/12         Maroney         8         51         6.4         17           Jrd Down Pct.         45.7         37.7         Galloway         7         67         9.6         19           4th Down Fct.         50.0         40.0         F. Taylor         2         11         5.5         6           Total Flays         702         580         F. Taylor         2         11         15.5         6           Total Flays         702         580         F. Taylor         2         0         0.0         0           Total Flays         702         580         13.8         1094         Mutler         1         17         17.0         17           Total Rushes         284										
TOTAL PERRY DOWNS         240         T.72         Watson         20         307         15.4         36           Penalty         12         115         Baker         10         91         9.1         36.4           Prenalty         21         11         Aiken         9         139         15.4         36           Jard Down         Made/Att         64/140         46/122         Maroney         8         51         6.4         17           Jard Down         Made/Att         64/12         Maroney         7         67         9.6         19           4th Down         Made/Att         64/12         Maroney         7         67         9.6         19           Total NET WARDS         Made         267         TEAM         27         301         11.4         5.5         60           Total Rushing         702         50         INTERCERTIS         No.         Yda         Avg. On 0.0         0	01/05			Opp						
Rushing       67       46       Morris       12       12       11.4       35         Penalty       21       11       Aiken       9       19       9.1       36         Srd Down       Add/Att       64/140       46/122       Maroney       8       51       6.4       17         3rd Down       Made/Att       61/2       Maroney       8       51       6.4       17         3rd Down       Made/Att       61/2       Maroney       7       67       9       61         4th Down       Made/Att       61/2       7.7       Galloway       7       67       9       61         052SESSION       Made/Att       61/2       2       7.3       9       11       5.5       6         0707AL       Preme       416.1       2967       TEAM       2.70       300       10.5       11.5       71.2         NGT       YARDS       Maroney       5.9       5.1       Sodden       5       6       12.0       2       0       0.0       0       0       0       0       0       0       0       0       0       0       0       0       0       0       13.13	TOTAL FIRST DOWNS				70					
Passing       15       11       Baker       10       91       9.1       3.6         Penalty       21       11       Aiken       9       139       15.4       5.5       5.1       5.6       6.1       5.6       6.1       5.6       6.1       5.6       7.7       7.7       7.0       7.7		,		1						
Penalty         21         11         Aiken         9         139         15.4         544         51         6.4         17           3rd Down Pct.         45.7         37.7         Galloway         7         67         9.6         19           4th Down Pct.         50.0         40.0         F. Taylor         2         17         8.5         13           058SESION AVG.         34:26         25:34         Green-Ellis         2         11         5.5         6           707AL NET YARDS         416.1         296.7         TEAM         270         2010         11.5         71:2           704.1         Plays         702         580         *INTERCEPTIONS         No. 400         5         60         12.0         53:           NST YARDS RUSHINO         1138         1094         Meriweather         3         74         2.0         0         0.0         0           Total Rushes         284         246         Wilhite         1         1         3         13         11.8         2.0         2           Avg. Per Game         302.3         187.3         Mose         1         0         0.0         0         0         0         <	-			1						
Brd Down: Made/Att       64/140       46/122       Maroney       8       51       6.4       17         Srd Down Pct.       45.7       37.7       Galloway       7       67       9.6       19         4th Down: Made/Att       6/12       4/10       Stanback       3       22       7.3       9         POSSESSION AVG.       34:26       25:34       Green-Ellis       2       17       8.5       15         POSSESSION AVG.       34:26       25:34       Green-Ellis       2       17       8.7       715       717       2016       11.4       45       717       717       101       11.7       51       1.4       45       717       2016       11.4       45       717       2016       11.4       45       74       24.7       39t         Arg. Per Game       1138       1094       Merimerather       3       74       24.7       39t         YET YARDS RISHNO       3123       187       Mong       1       1       7       0       0       0       0       0       0       0       0       0       0       0       0       0       0       0       0       0       0       0	-			1						
3rd Down Pct.       45.7       37.7       Galloway       7       67       9.6       19         4th Down Pct.       50.0       40.0       F. Taylor       2       17       8.5       13         00SSESSION AVG.       34:26       25:34       Green-Ellis       2       11       5.5       6         70TAL NET YARDS       416.1       296.7       TEAM       270       310       11.5       7.6         Avg. Per Game       113.8       109.4       Butler       177       2016       11.4       45.1         Avg. Per Game       113.8       109.4       Butler       1       17       17.0       17         Avg. Per Game       113.8       109.4       Butler       1       1       17       17.0       17         Not, Per Game       302.3       187.3       Chung       1       2       0				101						
4th Down: Made/Att       6/12       4/10       Stanback       3       22       7.3       9         PCDSESSION AVG.       34:26       25:34       Green-Ellis       2       17       8.5       13         POSSESSION AVG.       34:26       25:34       Green-Ellis       2       17       8.5       15         POSSESSION AVG.       34:26       25:34       Green-Ellis       2       17       8.5       15         Avg. Per Game       4161       2967       TERM       270       3010       11.4       45       17       2016       11.4       45       17       0.6       0 <td></td> <td>ALC 64</td> <td>, -</td> <td>46/1</td> <td></td> <td>-</td> <td></td> <td></td> <td></td> <td></td>		ALC 64	, -	46/1		-				
4th Down Pct.       50.0       40.0       F. Taylor       2       17       8.5       13         DOSSESSION AVG.       34:26       25:34       Green-Ellis       2       11       5.5       6         TOTAL NET YARDS       4161       296.7       TEAM       27.0       3101       11.5       5.7       11.4       45.7         Avg. Per Game       416.1       296.7       TEAM       27.0       8.5       Avg. Per Game       113.8       1094       Meriweather       3       74       24.7       35.1         Avg. Per Game       113.8       1094.4       Buller       2       0       0.0       0         Total Rushes       22.4       187.3       Moss       1       0       0.0       0         Scheed/Yards       3101       2016       OPPONENTS       6       83       1.8       26.1         Completion Pct.       6.6       15.0       Hanson       36       12.8       26.1       31.8       26.1         Completion Pct.       6.6       54/1.5       OPPONENTS       6       83       1.6       21.5       3.0       51.0       53.0       69       73.0       5.4       1.5       1.1       15.5 <td></td> <td></td> <td></td> <td></td> <td></td> <td>-</td> <td></td> <td></td> <td></td> <td></td>						-				
POSSESSION AVG.       34:26       25:34       Green_Ellis       2 11       5.5       6         DYGLN ENT YARDS       116.1       2967       TEAM       270       3101       11.5       71.4         Avg. Per Play       7.02       580       MITRECEPTIONS       NC. Vds       Avg. Long       Long       Long         Navg. Per Play       5.9       5.1       Bodden       5       60       12.0       53         VET YARDS RUSHING       1138       109.4       Butler       2       0       0.0       0         Total Rushes       284       246       Wilhite       1       1       7.0       1.7       1.8       53         Sacked/Yards Lost       14/78       18/143       TEEM       13       153       1.8       53         Gross Yards       3101       2016       OPCONENTS       6       43       1.4       3.9       4       13       55         PUNTING       No.       Ydda       XMG       Ydda       XMG		Att		4/						
TOTAL NET YARDS       161       2967       TEAM       270       2101       11.5       711.2         Avg. Per Game       416.1       2967       TEAM       207       107       2016       11.4       45         Ravg. Per Play       5.9       5.1       Bodden       5       6       12.0       53t         Ravg. Per Game       113.8       1094.4       Butler       2       0       0.0       0         Total Rushes       224.4       246       Wilhite       1       17       7.0       17         Varg. Per Game       302.3       187.3       Moss       1       0       0.0       0         Sacked/Yards Lost       14/78       18/143       TEAM       13       153       1.8       53t         Groes Yards       3101       216       OPPONENTS       6       83       1.9       413       55         Had Intercepted       6       1       TEAM       37       1428       38.6       3.9       413       55         PUNTS/NAVERAGE       37/38.6       54/41.5       OPPONENTS       54       2416       64         PENNING NAUL DST       11/4       197       53       24.2 <t< td=""><td></td><td></td><td></td><td></td><td></td><td>-</td><td></td><td></td><td></td><td></td></t<>						-				
Avg. Per Game       416.1       296.7       OPEONENTS       1.77 2016       11.4       45 1         Total Plays       702       580       FINTERCEPTIONS       No. Yds       Yds       702         Ver VARDS RUSHING       1138       1094       Meriweather       3       74       24.7       39t         Avg. Per Game       113.8       1094       Meriweather       3       74       24.7       39t         Total Rushes       284       246       Wilhite       1       1       7.0       0.0       0         Sacked/Yards Lost 14/78       18/143       TEAM       13       153       1.8       52t         Gross Yards       31601       2016       OPCONENTS       6       63       1.8       26t         Att./Completion Pct.       66.8       56.0       Hanson       36       1428       39.7       3.9       413       55         PUNTS/AVERAGE       37/33.6       54/35.4       PONTENTS       54       2424       41.5       35.4       216       64         PUNTS/AVERAGE       37/33.9       59       59       59       77.8       77.8       77.8       77.8       77.8       77.8       77.8       77.8		3								
Total Plays       702       580       ▶ INTERCEPTIONS       No. Yds       Avg. Long         Avg. Per Play       5.9       5.1       Bodden       5       60       12.0       53         Avg. Per Game       113.8       1094       Meriweather       3       74       24.7       39t         Avg. Per Game       113.8       1094       Buller       2       0       0.0       0         Total Rushes       284       246       Wilhite       1       1       2       0.0       0         Varg. Per Game       302.3       1873       Moss       1       0       0.0       0         Scacked/Yards Lost       14/78       18/143       TEAM       13       15.3       11.8       53         Completion Pct.       66.8       56.0       PUNTING       No. Yds Avg Vet TB In Lg       20         VBTS/AVERAGE       37/38.6       54/41.5       OPPONENTS       54       243.91.5       55.4       2.16.64         VBTS/AVERAGE       37/38.6       54/41.5       OPPONENTS       8.11.95       3.0.69       13.0.69       13.0.69       13.0.69       13.0.69       14.22       2.2.5.3       2.2.5       3.2.5       11.64       16.0.16	COTAL NET YARDS		4161	29	67	TEAM	270	3101	11.5	71t 2
Avg. Per Play       5.9       5.1       Bodden       5       60       12.0       53t         VET YARDS RUSHING       1138       1094       Meriweather       3       74       24.7       39t         Avg. Per Game       113.8       1094       Butler       2       0       0.0       0         Total Rushes       284       246       Wilhite       1       1       17       17.0       17         PET YARDS FASSING       302.3       187.3       Moss       1       0       0.0       0         Sacked/Yards Lost       14/78       18/143       TEAM       13       153       11.8       2.0       2       2.0       4       3         Gross Yards       3101       2016       OPPONENTS       6       83       13.8       26t         Had Intercepted       6       13       TEAM       37       1428       38.6       3.9       4       13       15       15       15       15       16       15       16       15       16       15       16       15       16       15       16       15       16       15       17       16       10       16       16       16       1	Avg. Per Game		416.1	2	96.7	OPPONENTS	177	2016	11.4	45 3
NET YARDS RUSHING       1138       1094       Meriweather       3       74       24.7       3°         Nog. Per Game       113.8       109.4       Butler       2       0       0       0         TOTAL Rushes       284       246       Wilhite       1       17       17.0       17         NET YARDS PASSING       302.3       187.3       Moss       1       0       0.0       0         Sacked/Yards Lost       14/78       18/143       TEAM       153       11.8       51         Completion Pct.       66.8       56.0       PUNTINO       No. Vda Avg Avg Met TB In Lg       6       33.9       413.55         Had Intercepted       6       13       TEAM       37.14.8       35.4       216.64         VETVITVINCAUG.       37/38.6       54/41.5       OPPONENTS       54       24.3       31.0       6         VENTS/VARDS       59/519       59/478       Welker       151       13.0       6       10.5       35         PUNTS/VARDS       33       20       Paulk       5       2       31       6.2       15         Passing       21       22       35       5       200       Maroney	Total Plays		702	5	80	* INTERCEPTIONS	No.	Yds	Avg	Long '
NET YARDS FUSHING       1138       1094       Meriweather       3       74       24.7       35         Nor, Per Game       113.8       109.4       Butler       2       0       0       0         NET YARDS PASSING       30.3       187.3       Moss       1       1       2       2       2         Avg. Per Game       302.3       187.3       Moss       1       0       0.0       0         Sacked/Yards Lost       14/78       18/143       TEAM       1       1       0       0.0       0         Completion Pct.       66.8       56.0       OPPONENTS       6       83       13.8       25t         Completion Pct.       66.8       56.0       Hanson       36       1428       39.7       33.9       4       13       55         Had Intercepted       6       13       TEAM       37.148.8       35.4       216       4         NET VINTING AVG.       37/38.6       54/35.4       PEINT TES/VARDS       10.15       51       10.5       51       10.5       51       10.5       35       10.5       35         FOURLES/BALL LOST       11/4       19/9       Edelman       10       0	Avg. Per Play		5.9		5.1	Bodden	5	60 1	2.0	53t
Avg. Per Game       113.8       109.4       Butler       2       0       0.0       0         VET YARDS PASSING       302.3       187.3       Chung       1       1       1       1       1       0       0       0         NET YARDS PASSING       302.3       187.3       Moss       1       0       0.0       0         Sacked/Yards Lost       14/78       18/143       TEAM       13       153       11.8       51         Gross Yards       3101       2016       OPPONENTS       6       83       13.8       26         Att. /Completions       66.8       56.0       Hanson       36       1428       38.6       31.9       413       55         UNTS/AVERAGE       37/38.6       54/41.5       OPPONENTS       54       243       41.5       5       10.6       6       10.5       35       10.5       35       10.5       33       20       Full       11.1       3       12.6       34       4.9       4.0       4.0       4.0       4.0       4.0       4.0       4.0       4.0       4.0       4.0       4.0       4.0       4.0       4.0       4.0       4.0       4.0       4.0       <		-	1138	10	94	Meriweather		74 2	4.7	39t
TO-LARUSHES       284       246       Wilhite       1										0
TET YARDS PASSING       3023       1873       Chung       1       2       2.0       2         Avg, Per Game       302.3       187.3       Moss       1       0       0.0       0         Sacked/Yards Lost       14/78       18/143       TEAM       13       153       11.8       53t         Gross Yards       3101       2016       OPPONENTS       6       83       13.8       26t         Att./Completions       104/270       316/177       FUMITING       No. Yds       Avg, Net TEI Lg         Completion Pct.       66.8       56.0       Hanson       36/428       30.7       33.9       4       13       55         PUNTS/AVERAGE       37/38.6       54/41.5       OPPONENTS       54       2243       41.5       35.4       216       64         PUNTIS/AVERAGE       37/38.6       54/41.5       OPPONENTS       54       2243       41.5       35.4       216       64       13       15       13.6       63       13.5       55       72       73       72       72       72       72       72       72       72       72       72       72       72       72       72       72       75       74 <td>5</td> <td></td> <td></td> <td></td> <td></td> <td></td> <td></td> <td></td> <td></td> <td></td>	5									
Avg. Per Game       302.3       187.3       Mose       1       0       0.0       0         Sacked/Yards Lost       14/78       18/143       TEAM       13       153       11.8       53t         Gross Yards       3101       2016       OPPONENTS       6       83       13.8       26t         Completion Pct.       66.8       56.0       Hanson       36       1428       38.6       33.9       41.3       55         Had Intercepted       6       13       TEAM       371428       38.6       33.9       41.3       55         PUNTS/AVERAGE       37/38.6       54/45.4       PUNT RETURNS       Ret PC       Yds       Avg Long         VIMSLS/SHALL LOST       11/4       19/9       Edelman       6       0.3       10.5       35         POUMENES/SHALL LOST       11/4       19/9       Edelman       2.0       11.6       2.0       15         Passing       20       14       OPPONENTS       10.13       94       9.4       16         SCORE BY PERIODS       1       02       02       02       02       02       2.2       3.2       2.3       1.6         SCORE BY PERIODS       1		1								
Sacked/Yards Lost       14/78       19/143       TEAM       13       153       11.8       53t         Gross Yards       3101       2016       OPPONENTS       6       83       13.8       26t         Att./Completions       404/270       316/177       * PUNTING       No. Yds       Xay       Net Bin Lg         Completion Pct.       66.8       56.0       Hanson       36       1428       39.7       33.9       4       13       55         Had Intercepted       6       13       TEAM       37       1428       38.6       33.9       4       13       55       15       50       50       50       54       21.6       64         NET PUNTING AVG.       37/33.9       54/35.4       * PUNT RETURNS       Ret FC       Yds						5				
Gross Yards       3101       2016       OPPONENTS       6       83       13.8       26t         Att./Completion Pct.       66.8       56.0       Hanson       36       1428       39.7       33.9       413       35         Had Intercepted       6       13       TEAM       37       1428       38.6       33.9       4       13       55         UNTS/AVERAGE       37/33.9       54/35.4       *       PUNT RETURNS       Ket PC       Yds       Avg Long 1       13       55         PENALTIES/YARDS       59/519       59/478       Welker       15       1       195       13.0       6       6       0       6       0       6       0       6       0       6       0       6       0       6       0       5       2       13       6       2       15       1       195       13.0       6       9       10       13       94       9.4       16       *       *       SCORE BY PERIODS       11       20       7       3       164       Faulk       6       144       24.0       32       1       55       0       200       Maroney       9       208       23.1       55	-	at 1								
Att./Completions       404/270       316/177       * PUNTING       No. Yds       Avg       Net       TB       In       Lg         Completion Pct.       66.8       56.0       Hanson       36       1428       39.7       33.9       4       13       55         Puntrecepted       6       13       TEAM       37       1428       38.6       33.9       4       13       55         PUNTRING AVG.       37/38.6       54/41.5       OPPONENTS       54       243       41.5       54.4       216       64         NET PUNTING AVG.       37/38.6       54/41.5       OPPONENTS       54       24243       41.5       52.4       216       64         PENALTES/NARDS       59/519       59/478       Welker       15       11       195       13.0       69         PUNELES/BALL       114       15/9       Edelman       6       0       63       10.2       23       15.2       31       64       14.0       24.0       32       32       32       32       32       52       31.5       32       53       50       29       16.5       34       10.30       24.2       44       40.0       22.5       32.5										
Completion Pct.       66.8       56.0       Hanson       36       1428       39.7       33.9       4       13       55         Had Intercepted       6       13       TEAM       37       1428       38.6       33.9       4       13       55         PUTNS/AVERAGE       37/38.6       54/41.5       PEDNENTES       54       243       41.5       54       21.6       64         NET PUNTING AVG.       37/33.9       54/35.4       *       PUNT RETURNS       Ret FC       Vis Avg Long.7       65       74.243       41.5       52       21.6       64         PENALTIES/VARDS       59/519       59/478       Welker       15       11       19.5       13.0       65         FUMBLES/BALL LOST       11/4       19/9       Edelman       6.0       63       10.5       35         TOUCHDOWNS       33       20       FAUK       OPPONENTS       10.13       94       9.4       16         Returns       2       37       45       164       Fauk       10       22.5       32.5       32         TEAM       71.125       39       55       0.290       Maroney       9       20.8       23.1       52<		1 4 0 4								
Had       Intercepted       6       13       TEAM       37 1428 38.6 33.9 4 13 55         PUNTS/AVERAGE       37/38.6 54/41.5       OPPONENTS       54 243 41.5 35.4 2 16 64         PUNTS FUNTING AVG.       37/38.9 54/41.5       OPPONENTS       Ret FC Yda Avg Long 1         PENALTIES/YARDS       59/519       59/478       Welker       15 11 195 13.0 69         PENALTIES/YARDS       59/519       59/478       Welker       15 11 195 13.0 69         PENALTIES/YARDS       33       20       Faulk       5 2 31 6.2 15         Rushing       11       3       TEAM       26 13 289 11.1 69         Passing       20       14       OPPONENTS       10 13 94 9.4 16         Returns       2       3       * KICKOFF RETURNS       No. Yds       Avg Long 1         * SCORING       TD-RU-PART K-PAT       FG 5 PT9       Tate       4 10 6 26.5 34         Maroney       6       0       0       0 30 00 20 24 0 90       Slater       3 8 2 27.3 31         Moss       8       0       8       0       0 24       OPPONENTS       11 2 2.6 2.5 34         Gostkowski       0       0       0 30 00 20 24 0 90       Slater       3 82 27.3 31         Maroney       6	=			310/1						
PUNTS/AVERAGE       37/38.6       54/41.5       OPPONENTS       54/2243       41.5       35.4       2       16       64         NET PUNTING AVG.       37/33.9       54/35.4       *       PUNT RETURNS       Ret FC Xds Avg Long X         PENALTIES/BALL LOST       11/4       19/9       Edelman       6       0       63       10.5       35         TOUCHDOWNS       33       20       Faulk       5       2       31       6.2       15         Rushing       11       3       TEAM       26       13       289       11.1       69         Returns       20       14       OPPONENTS       10       13       94       9.4       16         Returns       21       7       52       37       45       3       164       Faulk       6       144       24.0       32       4       40       32       4       44.0       32       5       32         * SCORE BY PERIODS       0       0       30/30       20/2/24       9       9       20.8       23.1       52       32         * SCORE BY PERIODS       0       0       0       30/30       20/2/24       9       73       31										
NET PUNTING AVG.       37/33.9       54/35.4       * PUNT RETURNS       Ret FC       Yds       Avg Long         PENALTIES/YARDS       59/519       59/478       Welker       15       11       195       13.0       69         PENALTIES/YARDS       33       20       Faulk       5       2       31       6.2       15         TOUCHDONNS       33       20       Faulk       5       2       31       6.2       15         Rushing       11       3       TEAM       26       13       289       11.1       69         Passing       20       14       OPPONENTS       10       13       94       9.4       16         Returns       2       3       * KICKOFF RETURNS       No. Yds       Avg Long       2         * SCORE BY PERIODS       01       02       03       04       07       16       16.0       16         Scorning       71       125       39       55       0       290       Maroney       6       16       144       24.0       32         Gostkowski       0       0       0       30/30       20/24       09       Slater       3       31       23.7				E 4 /						
PENALTIES/YARDS       59/519       59/478       Welker       15 11 195 13.0 69         FUMBLES/BALL LOST       11/4       19/9       Edelman       6 0 63 10.5 35         FUMBLES/BALL LOST       11/4       19/9       Edelman       6 0 63 10.5 35         Rushing       11       3       TEAM       2 13 6.2 15         Rushing       11       3       TEAM       26 13 289 11.1 69         Passing       20       14       OPPONENTS       No. Yda Avg Long Y         Passing       21 92 93 95 0 290 Maroney       9 208 23.1 52       02.5 32         TEAM       71 125 39 55 0 290 Maroney       9 208 23.1 52       05 0 200 Maroney       9 208 23.1 52         OPPONENTS       27 52 37 45 3 164 Faulk       6 144 24.0 32       4 106 26.5 34         Moss       8 0 8 0 0 0 0 30/30 20/24 0 90 Slater       3 82 27.3 31         Moss       8 0 8 0 0 0 0 36 TEAM       33 781 23.7 52         Watson       4 0 4 0 0 2 24 <b>FIELD GOALS</b> 1-19 20-29 30-39 40-49 50         Aiken       1 0 1 0 0 6 Gostkowski: (41N, 20G, 28G) (45G, 25G, 29G) (21G, Ead       1         Aiken       1 0 1 0 0 6 Gostkowski: (41N, 20G, 28G) (45G, 35G, 40N)       1         Bardy       1 1 0 0 0 6 Gostkowski: (41N, 20G, 28G) (26G, (1) (48N, 24G, 46G) (31G, 36G) (26G, 4										
FUMBLES/BALL LOST       11/4       19/9       Edelman       6       0       63       10.5       35         TOUCHDOWNS       33       20       Faulk       5       2       31       6.2       15         Rushing       11       3       TEAM       26       13       294       9.4       16         Returns       20       14       OPPONENTS       10       13       94       9.4       16         SCORE BY PERIODS       Q1       Q2       Q3       Q4       OPPONENTS       10       12       94       9.4       16         SCORE BY PERIODS       Q1       Q2       Q3       Q4       OPPONENTS       10       12       92       208       23.1       52         SCORING       TD-RU-PART       FAS       SPTE       Tate       4       10       26.5       34         Maroney       6       0       0       0       03/03       20/24       9       SIter       3       82       27.5       31         Moss       8       0       8       0       0       0       36       TEAM       31       16       16.0       16       16.0       16       16.										
TOUCHDOWNS       33       20       Faulk       5       2       31       6.2       15         Rushing       11       3       TEAM       26       13       289       11.1       69         Returns       2       3       #       KICKOFF RETURNS       No. Yds       Avg Long       5         * SCORE BY PERIODS       01       02       03       04       07       17       5       9       5       0       20       Maroney       9       208       23.1       52         OPPONENTS       27       52       37       45       3       164       Faulk       6       144       24.0       32         * SCORING       TD-Ru-Pa-Rt       K-FAT       FG S       PTS       Tate       4       106       26.5       34         Gostkowski       0       0       0       30/30       20/24       0       9       208       23.1       52         Watson       4       0       0       0       0       50       Connolly       1       16       16.0       16         Aiken       1       0       1       0       6       Gostkowski       0/0       7/7										
Rushing       11       3       TEAM       26       13       289       11.1       69         Passing       20       14       OPPONENTS       10       13       94       94.       16         Returns       2       3       * KCORF RETURNS       No. Yds       Avg Long       5         * SCORE BY PERIODS       Q1       Q2       Q3       Q4       OT <pts< th="">       Edelman       10       225       22.5       3.2         * SCORE BY PERIODS       Q1       Q2       Q3       Q4       OT<pts< th="">       Edelman       10       22.5       22.5       3.2         PDONENTS       27       52       37       45       3.164       Faulk       6       144       24.0       32         * SCORING       TD-Ru-Parkt       K-PAT       FG S       PTS       Tate       4       106       26.5       34         doss       8       0       0       0.30/30       20/24       0       0       Scornolly       1       16       16.0       16         darken       1       0       0       0       24       PERION       33       781       23.7       52         Matson       <th< td=""><td></td><td></td><td></td><td>19</td><td></td><td></td><td></td><td></td><td></td><td></td></th<></pts<></pts<>				19						
Passing       20       14       OPPONENTS       10 13       94       9.4       16         Returns       2       3       * KICKOFF RETURNS       No. Yds       Avg Long       2         * SCORE BY PERIODS       Q1       Q2       Q3       Q4       OT       PTS       Edelman       10       225       22.5       32         * SCORE BY PERIODS       Q1       Q2       Q3       Q4       OT       PTS       Edelman       10       225       22.5       32         * SCORING       TD-Ru-Pa-Rt       K-PAT       FG S       PTS       Tate       4       106       26.5       34         Gostkowski       0       0       30/3       20/24       0       S0       Connolly       1       16       16.0       16         Moss       8       0       0       0       20/24       0       S0       Connolly       1       16       16.0       16         Marson       4       0       4       0       20.7       31.1       23.7       52         Matson       4       0.4       0       0       24.2       44         Melker       4       0.4       0										
Returns       2       3       * KICKOFF RETURNS       No. Yds       Avg Long       2         * SCORE BY PERIODS       Q1       Q2       Q3       Q4       OT PTS       Edelman       10       225       22.5       32         TEAM       71       125       39       55       0       290       Maroney       9       208       23.1       52         OPPONENTS       27       72       37       45       3164       Faulk       6       144       24.0       32         * SCORING       TD-Ru-Pa-Rt       K-PAT       FG S       PTS       Tate       4       106       26.5       34         Moss       8       0       0       0.30/30       20/24       90       Slater       3       82       27.3       31         Moss       8       0       0       0       36       TEAM       33       781       23.7       52         Watson       4       0       0       0       24       FIELD GOALS       1-19       20-29       30-39       40-49       51         Aiken       1       0       1       0       6       Gostkowski:       0/0       7       10/11	-									
* SCORE BY PERIODS         Q1         Q2         Q3         Q4         OT PTS         Edelman         10         225         22.5         32           TEAM         71         125         39         55         0         290         Maroney         9         208         23.1         52           OPPONENTS         27         52         37         45         3         164         Faulk         6         144         24.0         32           Gostkowski         0         0         0         30/30         20/24         90         Slater         3         82         27.3         31           Moss         8         0         8         0         0         50         Connolly         1         16         16.0         16           Maroney         6         6         0         0         24         Oppoments         43         1039         24.2         44           Welker         4         0         4         0         0         6         Gostkowski         0/0         7/7         10/11         2/5         1/1           Aiken         1         0         1         0         6         Gostkowski	-									
TEAM       71       125       39       55       0       290       Maroney       9       208       23.1       52         DPPONENTS       27       52       37       45       3       164       Faulk       6       144       24.0       32         * SCORING       TD-Ru-Pa-Rt       K-PAT       FG S       PTS       Tate       4       106       26.5       34         Gostkowski       0       0       0       30/30       20/24       90       Slater       3       82       27.3       31         Moss       8       0       8       0       0       0       36       TEAM       33       781       23.7       52         Watson       4       0       4       0       0       24       PELD GOALS       1-19       20-29       30-39       40-49       51         Aiken       1       0       1       0       0       6       TELD GOALS       1-19       20-29       30-39       40-49       51         Baker       1       0       1       0       0       6       Gostkowski       (410, 200, 280) (530, 400) (310, 330, 10) (210, 730) (210, 740) (210, 740) (210, 77       10/11	Returns		2			* KICKOFF RETURNS				
OPPONENTS         27         52         37         45         3         164         Faulk         6         144         24.0         32           * SCORING         TD-Ru-Pa-Rt         K-PAT         FG S         PTS         Tate         4         106         26.5         34           Gostkowski         0         0         0         3/3/30         20/24         0         90         Slater         3         82         27.3         31           Gostkowski         0         0         0         3/3/30         20/24         90         Slater         3         82         27.3         31           Marson         4         0         4         0         0         24         OPPONENTS         43         1039         24.2         44           Welker         4         0         4         0         0         2         Opponents         1-19         20-29         30-39         40-49         50           Aiken         1         0         1         0         0         6         Gostkowski:         (410, 0         7         10/11         2/5         1/           Bader         1         0         0 <th< td=""><td>* SCORE BY PERIOD</td><td>os Q1</td><td>Q2 Q3</td><td>Q4</td><td>OT PTS</td><td>Edelman</td><td>10</td><td>225 2</td><td>2.5</td><td>32</td></th<>	* SCORE BY PERIOD	os Q1	Q2 Q3	Q4	OT PTS	Edelman	10	225 2	2.5	32
* SCORING       TD-Ru-Pa-Rt       K-PAT       FG       S PTS       Tate       4       106       26.5       34         Gostkowski       0       0       0       30/30       20/24       0       90       Slater       3       82       27.3       31         Moss       8       0       8       0       0       50       Connolly       1       16       16.0       16         Maroney       6       6       0       0       36       TEAM       33       781       23.7       52         Watson       4       0       4       0       0       24       OPPONENTS       43       1039       24.2       44         Welker       4       0       4       0       0       24       Stockski       0/0       7/7       10/11       2/5       1/         Aiken       1       0       1       0       6       Gostkowski:       (410, 206, 28G, 25G, 29G) (21G, 25G, 29G, 29G, 29G, 29G, 29G, 29G, 21G, 31G, 31G, 32G, 33G) (32G, 33G) (32G, 33G) (33G, 40N) (39N, 33G) () (30G, 24G, 39G, 12G, 36G) (26G, 40N)         Brady       1       0       0       6       38G, 24G, 30G) (33G, 24G, 39G) (26G) () (48N, 24G, 40G) (31G, 36G, 24G, 39G) (26G) () (48N, 24G, 40G) (31G, 36G) (26G,	TEAM	71	125 39	55	0 290	Maroney	9	208 2	3.1	52
Gostkowski       0       0       0       30/30       20/24       0       90       Slater       3       82       27.3       31         Moss       8       0       0       50       Connolly       1       16       16.0       16         Maroney       6       6       0       0       36       TEAM       33       781       23.7       52         Watson       4       0       4       0       0       24       OPPONENTS       43       1039       24.2       44         Welker       4       0       4       0       0       24       4       FIELD GOALS       1-19       20-29       30-39       40-49       50         Aiken       1       0       1       0       0       6       TEAM       0/0       7/7       10/11       2/5       1/         Baker       1       0       1       0       6       Gostkowski:       (41N,20G,28G)(45G,25G,29G)(21G,       Brady       1       1       0       0       6       38G,34G,40G)(31G,36G)(26G,40N)       S9N,33G)()(30G,         Brady       1       1       0       0       1       0       6       160PP	OPPONENTS	27	52 37	45	3 164	Faulk	6	144 2	4.0	32
Gostkowski       0       0       0       30/30       20/24       0       Slater       3       82       27.3       31         Moss       8       0       8       0       0       0       50       Connolly       1       16       16.0       16         Maroney       6       6       0       0       36       TEAM       33       781       23.7       52         Watson       4       0       4       0       0       24       PIELD GOALS       1-19       20-29       30-39       40-49       50         F. Taylor       2       2       0       0       0       24       PIELD GOALS       1-19       20-29       30-39       40-49       50         Aiken       1       0       1       0       0       6       TEAM       0/0       7/7       10/11       2/5       1/         Baker       1       0       1       0       0       6       OS       OS       0/0       3/2       2/2       3/2       1/2       3/2       2/2       3/2       1/2       3/2       2/2       3/2       1/2       3/2       2/2       1/2       1/2 <th< td=""><td>* SCORING TD</td><td>-Ru-Pa-I</td><td>Rt K-PAT</td><td>FO</td><td>S PTS</td><td>Tate</td><td>4</td><td>106 2</td><td>6.5</td><td>34</td></th<>	* SCORING TD	-Ru-Pa-I	Rt K-PAT	FO	S PTS	Tate	4	106 2	6.5	34
Moss       8       0       8       0       0       50       Connolly       1       16       16.0       16         Maroney       6       6       0       0       36       TEAM       33       781       23.7       52         Watson       4       0       4       0       0       0       24       PERD       33       781       23.7       52         Watson       4       0       4       0       0       0       24       PERD       GALS       1-19       20-29       30-39       40-49       56         F. Taylor       2       2       0       0       1       2 Gostkowski       0/0       7/7       10/11       2/5       1/3         Aiken       1       0       1       0       0       6       TEAM       0/0       3/7       10/11       2/5       1/3         Bader       1       0       1       0       0       6       Gostkowski       (410,286)       (456,256,296)       (210,306)       (300,336)       (300,336)       (300,336)       (300,336)       (300,336)       (300,336)       (300,336)       (300,366)       (300,100,336)       (300,100,336)							3			
Maroney       6       6       0       0       36       TEAM       33       781       23.7       52         Watson       4       0       4       0       0       24       OPPONENTS       43       1039       24.2       44         Welker       4       0       4       0       0       24       PPONENTS       43       1039       24.2       44         Welker       4       0       4       0       0       24       * FIED GOALS       1-19       20-29       30-39       40-49       50         Aiken       1       0       1       0       0       6       Costkowski       0/       0       7       10/11       2/       5       1/         Baker       1       0       1       0       0       6       Costkowski       (41N, 20G, 28G) (45G, 25G, 29G) (21G, 30G)         Brady       1       0       0       6       33G, 22G, 33G) (32G, 33G) (32G, 33G) (32G, 40N) (39N, 33G) () (30G, 26G, 40N)       29G       20/20       20/20       20/20 (21G, 40N)       20/20 (21G,				20/23						
Watson       4       0       4       0       0       24       OPPONENTS       43       1039       24.2       44         Welker       4       0       4       0       0       24       FIELD GOALS       1-19       20-29       30-39       40-49       56         F. Taylor       2       2       0       0       0       12       Gostkowski       0/0       7/7       10/11       2/5       1/3         Aiken       1       0       1       0       0       6       TEAM       0/0       7/7       10/11       2/5       1/3         Baker       1       0       1       0       0       6       OPPONENTS       0/0       3/7       10/11       2/5       1/3         Badden       1       0       0       1       0       6       OPPONENTS       0/0       3/7       10/11       2/5       1/3         Badden       1       0       1       0       0       6       OBSCKOS       0       3/3       2/2       2/3       1/3       1/3       1/3       1/3       1/3       1/3       1/3       1/3       1/3       1/3       1/3       1/3										
Welker       4       0       4       0       0       24       * FIELD GOALS       1-19       20-29       30-39       40-49       50         F. Taylor       2       2       0       0       12       Gostkowski       0/0       7/7       10/11       2/5       1/         Aiken       1       0       1       0       0       6       TEAM       0/0       7/7       10/11       2/5       1/         Baker       1       0       1       0       0       6       TEAM       0/0       7/7       10/11       2/5       1/         Baker       1       0       0       0       1       0       6       GPPONENTS       0/0       3/3       2/2       2/3       1/3         Badden       1       0       0       1       0       6       Gostkowski:       (41N, 20G, 28G) (45G, 25G, 29G) (21G, 200, 29G) (21G, 200, 22G, 33G) (32G, 33G) (32G, 33G) (32G, 33G) (25G, 40N) (39N, 33G) () (30G, 24G, 40G) (31G, 36G) (26G, 40N)       3/3       1/3       0       0       6       41G() () () (52G) () ()       40       40, 200, 20/30       20/24       20, 20, 20, 20, 20, 20, 20, 20, 20, 20,	-									
F. Taylor       2       2       0       0       12       Gostkowski       0/       0       7/       10/11       2/       5       1/         Aiken       1       0       1       0       0       6       TEAM       0/       0       7/       10/11       2/       5       1/         Baker       1       0       1       0       0       6       GPPONENTS       0/       0       3/       3       2/       2       3       1         Bodden       1       0       0       1       0       6       Gostkowski:       (41N, 20G, 28G) (45G, 25G, 29G) (21G, 33G, 24G, 34G) (31G, 36G) (26G, 40N)       (39R, 33G) (1) (30G, 36G) (26G) (1) (48N, 24G, 40G) (31G, 36G) (26G, 40N)       (48N, 24G, 40G) (31G, 36G) (26G, 40N)       (39R, 33G) (1) (30G, 36G) (26G) (1) (48N, 24G, 40G) (31G, 36G) (26G) (1) (48N, 24G, 40G) (31G, 36G) (26G) (1) (48N, 24G, 40G) (31G, 31G, 31G, 31G) (26G) (1) (48N, 24G, 40G) (31G, 31G, 31G, 31G, 26G) (26G) (1) (48N, 24G, 40G) (31G, 31G, 31G, 31G, 26G) (26G) (1) (48N, 24G, 40G) (1) (1) (52G) (1) (1)         Gradm       33       11       0       0       6       41G (1) (1) (1) (52G) (1) (1)         Gradm       33       11       0       0       16										
Aiken       1       0       1       0       0       6       TEAM       0/0       7/7       10/11       2/5       1/         Baker       1       0       1       0       6       OPPONENTS       0/0       3/3       2/2       2/3       1/         Bodden       1       0       0       1       0       6       OPPONENTS       0/0       3/3       2/2       2/3       1/         Bodden       1       0       0       1       0       6       Gostkowski:       (41N, 20G, 28G) (45G, 25G, 29G) (21G, 3/       3/3       2/2       2/3       1/         Bodden       1       0       0       0       6       33G, 22G, 33G) (53G, 40N) (39N, 33G) () (30G, 40G, 24G, 39G) (26G, 40N)         Faulk       1       0       1       0       0       6       41G) () () (52G) () ()         Aeriweather       1       0       0       1       0       6         Advaris       1       1       0       0       0       6         PEAM       33       11       20       20/30       20/24       290         DPPONENTS       20       3       14       3       20/20										
Baker       1       0       1       0       0       6       OPPONENTS       0/0       3/3       2/2       2/3       1/         Bodden       1       0       0       1       0       6       GopPonents       0/0       3/3       2/2       2/3       1/         Bodden       1       0       0       1       0       6       Gostkowski:       (41N, 20G, 28G) (45G, 25G, 29G) (21G, 6, 7)         Brady       1       1       0       0       6       33G, 22G, 33G) (32G, 33G) (53G, 40N) (39N, 33G) () (30G, 26G) (26G, 40N)         Faulk       1       0       1       0       6       38G, 34G, 40G) (31G, 36G) (26G, 40N)         Fours       1       1       0       0       6       41G) () () (52G) () ()         Meriweather       1       0       0       1       6         Morris       1       1       0       0       6         Year       3       11       20       2       30/30       20/24       290         DPPONENTS       20       3       14       3       20/20       8/9       9       164         2-Pt.       Conversions:       Moss, TEAM       1-3, OPPONENTS <td>-</td> <td></td> <td></td> <td></td> <td></td> <td></td> <td></td> <td></td> <td></td> <td></td>	-									
Bodden       1       0       0       1       0       6       Gostkowski: (41N,20G,28G)(45G,25G,29G)(21G, 33G,24G,33G)(32G,33G)(53G,40N)(39N,33G)()(30G, 6         Brady       1       1       0       0       6       33G,22G,33G)(32G,33G)(53G,40N)(39N,33G)()(30G, 6         Edelman       1       0       1       0       0       6       33G,22G,33G)(33G,36G,40N)(39N,33G)()(30G, 6         Faulk       1       0       1       0       6       OPPONENTS: (40G)(33G,24G,39G)(26G)()((48N,24G, 40G)(33G,24G,39G)(26G)()((48N,24G, 41G)()()(52G)()()         Meriweather       1       0       0       6       41G)()()(52G)()()         Meriweather       1       0       0       0       6         Morris       1       1       0       0       0       6         PDPONENTS       2       30/30       20/24       0       290       0         DPPONENTS       3       11       2       2       30/30       20/24       0         PDPONENTS       2       31       3       20/20       8/9       0       164         2-Pt.       Conversions:       Moss, TEAM       1-3, OPPONENTS       0       0       0         Stady       4/2, Maroney <td>Aiken 1</td> <td>. 0 1</td> <td>0</td> <td></td> <td>06</td> <td>TEAM</td> <td></td> <td></td> <td>11 2</td> <td>/ 5 1,</td>	Aiken 1	. 0 1	0		06	TEAM			11 2	/ 5 1,
Brady       1       1       0       0       6       33G,22G,33G)(32G,33G)(53G,40N)(39N,33G)()(30G, 32G,33G)(26G,40N)         Sdelman       1       0       1       0       0       6       38G,34G,40G)(31G,36G)(26G,40N)         Faulk       1       0       1       0       0       6       38G,34G,40G)(31G,36G)(26G,40N)         Faulk       1       0       1       0       6       OPPONENTS:       (40G)(33G,24G,39G)(26G)()(48N,24G,40C)         Hoyer       1       1       0       0       6       41G)()()(52G)()()         Heriweather       1       0       0       6       41G)()()(52G)()()         Morris       1       1       0       0       6         PDPONENTS       20       3       14       3       20/20       290         OPPONENTS       20       3       14       3       20/20       8/9       9       164         2-Pt.       Conversions:       Moss, TEAM <td< td=""><td>Baker 1</td><td>. 0 1</td><td>0</td><td></td><td>06</td><td>OPPONENTS</td><td>0/03/</td><td>32/</td><td>2 2</td><td>/ 3 1/</td></td<>	Baker 1	. 0 1	0		06	OPPONENTS	0/03/	32/	2 2	/ 3 1/
Barady       1       1       0       0       6       33G,22G,33G)(32G,33G)(53G,40N)(39N,33G)()(30G, 2delman       1       0       1       0       0       6       33G,22G,33G)(32G,33G)(53G,40N)(39N,33G)()(30G, 23G,40N)(39N,33G)()(30G, 33G,24G,39G)(26G,40N)         Faulk       1       0       1       0       6       OPPONENTS: (40G)(33G,24G,39G)(26G)()(48N,24G, 40G)(33G,24G,39G)(26G)()(48N,24G, 40G)(33G,24G,39G)(26G)()(48N,24G, 40G)(33G,24G,39G)(26G)()(48N,24G, 41G)()()(52G)()()         Hoyer       1       0       0       6       41G)()()(52G)()()         Morris       1       0       0       6       41G)()()(52G)()()         Morris       1       1       0       0       6         PEMM       33       11/2       2       30/30       20/24       290         OPPONENTS       20       3       14       3       20/20       8/9       164         2-Pt.       Conversions:       Moss, TEAM       1-3, OPPONENTS       0-0       0       5/0       1,	Bodden 1	. 0 0	1		06	Gostkowski: (41N,200	G,28G)(45G	G,25G,2	9G)(2	1G,
Faulk       1       0       1       0       0       6       OPPONENTS: (40G)(33G,24G,39G)(26G)()(48N,24G, 40G)(33G,24G,39G)(26G)()(48N,24G, 40G)(10,000)         Hoyer       1       1       0       0       6       41G)()()(52G)()()         Morris       1       1       0       0       6         Morris       1       1       0       0       6         TEAM       33       11       20       2 30/30       20/24       290         DPPONENTS       20       3       14       3 20/20       8/9       9       164         2-Pt.       Conversions:       Moss, TEAM       1-3, OPPONENTS       0-0       5       5         SACKS:       Banta-Cain 5, Wright 4, D.       Burgess 2, Chung 2, A.       Thomas 2, Mayo 1, Ninkovich 1, Warren 1, TEAM 18, OPPONENTS 14         FUM/LOST:       Brady       4/2, Maroney       2/2, Welker       2/0, Edelman 1/0, Faulk 1/0, Morris 1/0         *       PASSING       Att Cmp       Yds       Cmp% Yds/Att TD       TD% Int       Int       10.4         Brady       393       261       3049       66.4       7.76       20       5.1       6       1.5       71t       14/78       100.4         Hoyer </td <td>Brady 1</td> <td>. 1 0</td> <td>0</td> <td></td> <td>06</td> <td>33G,22G,33G)(32G,33G</td> <td>G)(53G,40N</td> <td>I)(39N,</td> <td>33G)(</td> <td>)(30G</td>	Brady 1	. 1 0	0		06	33G,22G,33G)(32G,33G	G)(53G,40N	I)(39N,	33G)(	)(30G
Faulk       1       0       1       0       0       6       OPPONENTS: (40G)(33G,24G,39G)(26G)()(48N,24G, 40G)         Hoyer       1       1       0       0       0       6       41G)()()(52G)()()         Meriweather       1       0       0       1       0       6         Morris       1       1       0       0       6       6         Morris       1       1       0       0       6         TEAM       33       11       20       2       30/30       20/24       290         DPPONENTS       20       3       14       3       20/20       8/9       0       164         2-Pt.       Conversions:       Moss, TEAM       1-3, OPPONENTS       0-0       S       S         SACKS:       Banta-Cain 5, Wright 4, D.       Burgess 2, Chung 2, A.       Thomas 2, Mayo 1, Ninkovich 1,         Narren 1, TEAM 18, OPPONENTS 14       FUM/LOST:       Brady       2/2, Welker       2/0, Edelman 1/0, Faulk 1/0, Morris 1/0         * PASSING       Att Cmp       Yds       Cmp% Yds/Att TD       TD% Int       Int % Long Sack/Lost Ratin         Brady       393       261       3049       66.4       7.76       20       <	Zdelman 1	. 0 1	0		0 6	38G,34G,40G)(31G,360	G)(26G,40N	1)		
Hoyer       1       1       0       0       6       41G)()()(52G)()()         Meriweather       1       0       0       1       0       6         Morris       1       1       0       0       6       6         FEAM       33       11       20       230/30       20/24       0       290         DPPONENTS       20       3       14       3       20/20       8/9       0       164         2-Pt. Conversions:       Moss, TEAM       1-3, OPPONENTS       0-0       0       6         SACKS:       Banta-Cain 5, Wright 4, D. Burgess 2, Chung 2, A. Thomas 2, Mayo 1, Ninkovich 1,         Warren 1, TEAM       18, OPPONENTS 14         TUM/LOST:       Brady 4/2, Maroney 2/2, Welker 2/0, Edelman 1/0, Faulk 1/0, Morris 1/0         * PASSING       Att Cmp Yds Cmp% Yds/Att TD       TD% Int Int% Long Sack/Lost Ratin         Brady       393       261       3049       66.4       7.76       20       5.1       6       1.5       71t       14/       78       100.4         Hoyer       11       9       52       81.8       4.73       0       0.0       0       0.6       404       270       3101       66.8       7.68 </td <td>Suc I man</td> <td></td> <td>0</td> <td></td> <td></td> <td></td> <td></td> <td></td> <td>)(48N</td> <td>,24G,</td>	Suc I man		0						)(48N	,24G,
Meriweather       1       0       1       0       6         Morris       1       1       0       0       6         Morris       1       1       0       0       6         FEAM       33       11       20       20/30       20/24       0       290         DPPONENTS       20       3       14       3       20/20       8/9       0       164         2-Pt.       Conversions:       Moss, TEAM       1-3, OPPONENTS       0-0       0       5         SACKS:       Banta-Cain 5, Wright 4, D. Burgess 2, Chung 2, A. Thomas 2, Mayo 1, Ninkovich 1,         Warren 1, TEAM       18, OPPONENTS 14       7       7         CUM/LOST:       Brady       4/2, Maroney 2/2, Welker 2/0, Edelman 1/0, Faulk 1/0, Morris 1/0         *       PASSING       Att Cmp Yds Cmp% Yds/Att TD       TD% Int Int% Long Sack/Lost Ratin         Brady       393       261       3049       66.4       7.76       20       5.1       6       1.5       71t       14/       78       100.4         Hoyer       11       9       52       81.8       4.73       0       0.0       0.0       16       0/0       86.4       768       20		. 0 1	0							
Morris       1       1       0       0       6         TEAM       33       11       20       230/30       20/24       0       290         DPPONENTS       20       3       14       3       20/20       8/9       0       164         2-Pt.       Conversions:       Moss,       TEAM       1-3,       OPPONENTS       0-0         SACKS:       Banta-Cain 5,       Wright 4,       D.       Burgess 2,       Chung 2,       A.       Thomas 2,       Mayo 1,       Ninkovich 1,         Warren 1,       TEAM       18,       OPPONENTS       14       7 <td>Faulk 1</td> <td></td> <td></td> <td></td> <td>0 6</td> <td>41G)()()(52G)()()</td> <td></td> <td></td> <td></td> <td></td>	Faulk 1				0 6	41G)()()(52G)()()				
TEAM       33       11       20       2       30/30       20/24       0       290         DPPONENTS       20       3       14       3       20/20       8/9       0       164         2-Pt. Conversions:       Moss, TEAM       1-3, OPPONENTS       0-0       SACKS:       Banta-Cain 5, Wright 4, D. Burgess 2, Chung 2, A. Thomas 2, Mayo 1, Ninkovich 1,         Warren 1, TEAM       18, OPPONENTS       14       500, Edelman       1/0, Faulk       1/0, Morris       1/0         * PASSING       Att Cmp       Yds       Cmp% Yds/Att       TD       TD% Int       Int       Long       Sack/Lost       Ratin         Brady       393       261       3049       66.4       7.76       20       5.1       6       1.5       71t       14/7       78       100.4         Hoyer       11       9       52       81.8       4.73       0       0.0       0       0       86.4         TEAM       404       270       3101       66.8       7.68       20       5.0       6       1.5       71t       14/78       100.1	Faulk 1 Hoyer 1	1 0	0			41G)()()(52G)()()				
DPPONENTS       20       3       14       3       20/20       8/9       0       164         2-pt. Conversions:       Moss, TEAM       1-3, OPPONENTS       0-0         SACKS:       Banta-Cain 5, Wright 4, D. Burgess 2, Chung 2, A. Thomas 2, Mayo 1, Ninkovich 1,         Warren 1, TEAM 18, OPPONENTS 14         FUM/LOST:       Brady 4/2, Maroney 2/2, Welker 2/0, Edelman 1/0, Faulk 1/0, Morris 1/0         * PASSING       Att Cmp       Yds Cmp% Yds/Att TD       TD% Int Int% Long Sack/Lost Ratin         Brady       393       261       3049       66.4       7.76       20       5.1       6       1.5       71t       14/       78       100.4         Hoyer       11       9       52       81.8       4.73       0       0.0       0.0       16       0/       0       86.4         TEAM       404       270       3101       66.8       7.68       20       5.0       6       1.5       71t       14/       78       100.1	Faulk 1 Hoyer 1 Meriweather 1	1 0 0 0	0 1		0 6	41G)()()(52G)()()				
2-Pt. Conversions: Moss, TEAM 1-3, OPPONENTS 0-0         SACKS:       Banta-Cain 5, Wright 4, D. Burgess 2, Chung 2, A. Thomas 2, Mayo 1, Ninkovich 1,         Warren 1, TEAM 18, OPPONENTS 14         FUM/LOST: Brady 4/2, Maroney 2/2, Welker 2/0, Edelman 1/0, Faulk 1/0, Morris 1/0         * PASSING       Att Cmp Yds Cmp% Yds/Att TD TD% Int Int% Long Sack/Lost Ratin         Brady       393 261 3049 66.4 7.76 20 5.1 6 1.5 71t 14/ 78 100.4         Hoyer       11 9 52 81.8 4.73 0 0.0 0 0.0 16 0/ 0 86.4         TEAM       404 270 3101 66.8 7.68 20 5.0 6 1.5 71t 14/ 78 100.1	Faulk 1 Hoyer 1 Meriweather 1 Morris 1	1 0 0 0 1 0	0 1 0	20/24	0 6 0 6	41G)()()(52G)()()				
SACKS:       Banta-Cain 5, Wright 4, D. Burgess 2, Chung 2, A. Thomas 2, Mayo 1, Ninkovich 1,         Warren 1, TEAM 18, OPPONENTS 14         FUM/LOST:       Brady 4/2, Maroney 2/2, Welker 2/0, Edelman 1/0, Faulk 1/0, Morris 1/0         * PASSING       Att Cmp Yds Cmp% Yds/Att TD       TD% Int Int% Long Sack/Lost Ratin         Brady       393 261 3049 66.4 7.76 20       5.1 6 1.5 71t 14/ 78 100.4         Hoyer       11 9 52 81.8 4.73 0       0.0 0 0.0 16 0/ 0 86.4         TEAM       404 270 3101 66.8 7.68 20       5.0 6 1.5 71t 14/ 78 100.1	Faulk 1 Hoyer 1 Meriweather 1 Morris 1 FEAM 33	1 0 0 0 1 0 3 11 20	0 1 0 2 30/30		0 6 0 6 0 290	41G)()()(52G)()()				
Warren       1, TEAM       18, OPPONENTS       14         FUM/LOST:       Brady       4/2, Maroney       2/2, Welker       2/0, Edelman       1/0, Faulk       1/0, Morris       1/0         * PASSING       Att Cmp       Yds       Cmp%       Yds/Att       TD       TD%       Int       Int%       Long       Sack/Lost       Ratin         Brady       393       261       3049       66.4       7.76       20       5.1       6       1.5       71t       14/       78       100.4         Hoyer       11       9       52       81.8       4.73       0       0.0       0       0       6.6.4         TEAM       404       270       3101       66.8       7.68       20       5.0       6       1.5       71t       14/       78       100.1	Faulk1Hoyer1Meriweather1Morris1IEAM33OPPONENTS20	$ \begin{array}{cccccccccccccccccccccccccccccccccccc$	0 1 0 2 30/30 3 20/20	8/9	0 6 0 6 0 290 0 164					
FUM/LOST:         Brady         4/2,         Maroney         2/2,         Welker         2/0,         Edelman         1/0,         Faulk         1/0,         Morris         1/0           *         PASSING         Att         Cmp         Yds         Cmp%         Yds/Att         TD         TD%         Int         Int%         Long         Sack/Lost         Ratin           Brady         393         261         3049         66.4         7.76         20         5.1         6         1.5         71t         14/         78         100.4           Hoyer         11         9         52         81.8         4.73         0         0.0         0.0         16         0/         0         86.4           TEAM         404         270         3101         66.8         7.68         20         5.0         6         1.5         71t         14/         78         100.1	Faulk     1       Hoyer     1       Meriweather     1       Morris     1       TEAM     33       DPPONENTS     20       2-Pt.     Conversions	1 0 0 0 1 0 3 11 20 3 14 s: Moss,	0 1 2 30/30 3 20/20 TEAM 1-3	8/9 3, OPF	0 6 0 6 0 290 0 164 PONENTS	0-0		372 - 3		1
* PASSING         Att Cmp         Yds         Cmp%         Yds/Att         TD         TD%         Int         Int%         Long         Sack/Lost         Ratin           Brady         393         261         3049         66.4         7.76         20         5.1         6         1.5         71t         14/         78         100.4           Hoyer         11         9         52         81.8         4.73         0         0.0         0.0         16         0/         0         86.4           TEAM         404         270         3101         66.8         7.68         20         5.0         6         1.5         71t         14/         78         100.1	Faulk     1       Hoyer     1       Meriweather     1       Morris     1       TEAM     33       OPPONENTS     20       2-Pt.     Conversions       SACKS:     Banta-Cair	1 0 0 0 1 0 3 11 20 0 3 14 s: Moss, n 5, Wrig	0 1 2 30/30 3 20/20 TEAM 1-3 ght 4, D	8/9 3, OPF	0 6 0 6 0 290 0 164 PONENTS	0-0	2, Mayo 1,	, Ninko	vich	1,
Brady         393         261         3049         66.4         7.76         20         5.1         6         1.5         71t         14/         78         100.4           Hoyer         11         9         52         81.8         4.73         0         0.0         0         16         0/         0         86.4           TEAM         404         270         3101         66.8         7.68         20         5.0         6         1.5         71t         14/         78         100.1	Faulk     1       Hoyer     1       Morris     1       TEAM     33       OPPONENTS     20       2-Pt.     Conversions       SACKS:     Banta-Cair       Warren     1, TEAM     18	1 0 0 0 1 0 3 11 20 3 14 5: Moss, 1 5, Wrig 3, OPPONE	0 1 2 30/30 3 20/20 TEAM 1-3 ght 4, D ENTS 14	8/ 9 3, OPP . Burg	0 6 0 290 0 164 PONENTS gess 2,	0-0 Chung 2, A. Thomas :				1,
Hoyer         11         9         52         81.8         4.73         0         0.0         0         16         0/         0         86.4           TEAM         404         270         3101         66.8         7.68         20         5.0         6         1.5         71t         14/         78         100.1	Faulk     1       Hoyer     1       Morris     1       TEAM     33       OPPONENTS     20       2-Pt.     Conversions       SACKS:     Banta-Cair       Warren 1, TEAM     18       FUM/LOST:     Brady 4	1 0 0 0 1 0 3 11 20 3 14 5: Moss, 1 5, Wrig 3, OPPONE	0 1 2 30/30 3 20/20 TEAM 1-3 ght 4, D ENTS 14 oney 2/2	8/ 9 3, OPF . Burg , Welk	0 6 0 6 0 290 0 164 PONENTS gess 2, ter 2/0	0-0 Chung 2, A. Thomas : Edelman 1/0, Faulk	1/0, Morr	is 1/0		
TEAM 404 270 3101 66.8 7.68 20 5.0 6 1.5 71t 14/ 78 100.1	Faulk     1       Hoyer     1       Morris     1       TEAM     33       OPPONENTS     20       2-Pt.     Conversions       SACKS:     Banta-Cair       Warren 1, TEAM     18       FUM/LOST:     Brady 4	1 0 0 0 1 0 3 11 20 3 14 5: Moss, 1 5, Wrig 3, OPPONE	0 1 0 2 30/30 3 20/20 TEAM 1-3 ght 4, D ENTS 14 pney 2/2 Att Cmp	8/ 9 3, OPF . Burg , Welk <b>p Yds</b>	0 6 0 6 0 290 0 164 PONENTS gess 2, ter 2/0 s Cmp%	0-0 Chung 2, A. Thomas : Edelman 1/0, Faulk Yds/Att TD TD% Int	1/0, Morr <mark>t Int% Lor</mark>	is 1/0 <mark>ng Sack</mark>		
	Faulk     1       Hoyer     1       Morris     1       TEAM     33       OPPONENTS     20       2-Pt.     Conversions       SACKS:     Banta-Cair       Warren 1, TEAM 18       FUM/LOST:     Brady 4       * PASSING	1 0 0 0 1 0 3 11 20 3 14 5: Moss, 1 5, Wrig 3, OPPONE	0 1 0 2 30/30 3 20/20 TEAM 1-3 ght 4, D ENTS 14 pney 2/2 Att Cmp	8/ 9 3, OPF . Burg , Welk <b>p Yds</b>	0 6 0 6 0 290 0 164 PONENTS gess 2, ter 2/0 s Cmp%	0-0 Chung 2, A. Thomas : Edelman 1/0, Faulk Yds/Att TD TD% Int 1 7.76 20 5.1 6	1/0, Morr <mark>t Int% Lor</mark>	is 1/0 <mark>ng Sack</mark>	/Lost	Rati
	Faulk     1       Hoyer     1       Meriweather     1       Morris     1       TEAM     33       OPPONENTS     20       2-Pt.     Conversions       SACKS:     Banta-Cair       Warren 1, TEAM 18       FUM/LOST:     Brady	1 0 0 0 1 0 3 11 20 3 14 5: Moss, 1 5, Wrig 3, OPPONE	0 1 0 2 30/30 3 20/20 TEAM 1-3 ght 4, D ENTS 14 DNEY 2/2 Att Cmp 393 26	8/9 3, OPF . Burg , Welk p Yds 51 304	0 6 0 6 0 290 0 164 PONENTS gess 2, cer 2/0 s Cmp% 9 66.	0-0 Chung 2, A. Thomas : Edelman 1/0, Faulk Yds/Att TD TD% Int 1 7.76 20 5.1 6	1/0, Morr <mark>t Int% Lor</mark> 1.5 71	ris 1/0 <mark>ng Sack</mark> .t 14/	<mark>/Lost</mark> 78	<b>Rati</b>
	Faulk 1 Hoyer 1 Meriweather 1 Morris 1 TEAM 33 OPPONENTS 20 2-Pt. Conversions SACKS: Banta-Cair Warren 1, TEAM 18 FUM/LOST: Brady 4 * PASSING Brady Hoyer	1 0 0 0 1 0 3 11 20 3 14 5: Moss, 1 5, Wrig 3, OPPONE	0 1 0 2 30/30 3 20/20 TEAM 1-3 ght 4, D ENTS 14 Dney 2/2 Att Cmp 393 26 11	8/9 3, OPF . Burg , Welk p Yds 51 304 9 5	0 6 0 6 0 290 0 164 PONENTS gess 2, cer 2/0 s Cmp% 19 66. 52 81.	0-0 Chung 2, A. Thomas : Edelman 1/0, Faulk Yds/Att TD TD% Int 1 7.76 20 5.1 6 3 4.73 0 0.0 0	1/0, Morr <mark>t Int% Lor</mark> 1.5 71 0.0 16	ris 1/0 <mark>ng Sack</mark> t 14/ 5 0/	<mark>/Lost</mark> 78 0	<b>Rati</b> 100.4 86.4



## **2009 DEFENSIVE STATISTICS**

Tackle Statistics based on Coaches Film Review

PLAYER	T	ACKLE	S		SACKS		IN	TERCE	PTIO	NS		FUM	BLES			SP	. TEAI	MS	
Name	TT	UT	Α	S/	Yds	QH	Int/	Yds	TD	PD	FF	FR/	Yds	TD	TT	UT	Α	FF	FR
Gary Guyton	59	34	25	0.0	0.0	5	0	0	0	3	0	0	0	0	0	0	0	0	0
Brandon Meriweather	54	30	24	0.0	0.0	0	3	74	1	6	1	0	0	0	5	3	2	0	0
Jerod Mayo	54	34	20	1.0	11.0	2	0	0	0	0	1	0	0	0	0	0	0	0	0
Brandon McGowan	52	38	14	0.0	0.0	3	0	0	0	4	3	1	0	0	9	7	2	0	1
Vince Wilfork	48	31	17	0.0	0.0	0	0	0	0	2	1	0	0	0	0	0	0	0	0
Ty Warren	42	27	15	1.0	9.0	4	0	0	0	0	0	0	0	0	0	0	0	0	0
Leigh Bodden	38	29	9	0.0	0.0	0	5	60	1	12	0	1	0	0	0	0	0	0	0
Tully Banta-Cain	34	26	8	5.0	36.0	8	0	0	0	1	1	0	0	0	0	0	0	0	0
Mike Wright	29	12	17	4.0	41.0	6	0	0	0	2	1	1	0	0	0	0	0	0	0
Shawn Springs	27	24	3	0.0	0.0	0	0	0	0	2	0	0	0	0	0	0	0	0	0
Adalius Thomas	24	15	9	2.0	21.0	5	0	0	0	2	0	0	0	0	0	0	0	0	0
Jarvis Green	23	13	10	0.0	0.0	2	0	0	0	0	0	0	0	0	0	0	0	0	0
Jonathan Wilhite	22	19	3	0.0	0.0	0	1	17	0	4	0	1	0	0	2	0	2	0	0
Pat Chung	20	15	5	2.0	13.0	2	1	2	0	1	0	0	0	0	8	3	5	0	0
Myron Pryor	18	9	9	0.0	0.0	2	0	0	0	0	1	0	0	0	0	0	0	0	0
Darius Butler	17	16	1	0.0	0.0	0	2	0	0	4	0	0	0	0	0	0	0	0	0
James Sanders	14	11	3	0.0	0.0	0	0	0	0	0	0	1	0	0	3	2	1	0	0
Derrick Burgess	13	7	6	2.0	9.0	3	0	0	0	0	1	1	0	0	0	0	0	0	0
Pierre Woods	12	7	5	0.0	0.0	0	0	0	0	0	0	0	0	0	12	10	2	0	0
Rob Ninkovich	6	3	3	1.0	3.0	2	0	0	0	1	0	0	0	0	4	4	0	0	0
Junior Seau	3	2	1	0.0	0.0	0	0	0	0	0	0	1	0	0	0	0	0	0	0
Terrence Wheatley	2	2	0	0.0	0.0	0	0	0	0	0	0	0	0	0	2	1	1	0	0
Bret Lockett	2	1	1	0.0	0.0	0	0	0	0	0	0	0	0	0	5	3	2	0	0
Ron Brace	2	1	1	0.0	0.0	0	0	0	0	0	0	0	0	0	0	0	0	0	0
Eric Alexander	0	0	0	0.0	0.0	0	0	0	0	0	0	0	0	0	9	4	5	1	0
Sam Aiken	0	0	0	0.0	0.0	0	0	0	0	0	0	0	0	0	7	4	3	1	0
Stephen Gostkowski	0	0	0	0.0	0.0	0	0	0	0	0	0	0	0	0	4	3	1	0	1
Jake Ingram	0	0	0	0.0	0.0	0	0	0	0	1	0	0	0	0	1	0	1	0	0
BenJarvus Green-Ellis	0	0	0	0.0	0.0	0	0	0	0	0	0	0	0	0	3	0	3	0	0
Matthew Slater	0	0	0	0.0	0.0	0	0	0	0	0	0	0	0	0	5	4	1	0	0
Kyle Arrington	0	0	0	0.0	0.0	0	0	0	0	0	0	0	0	0	5	5	0	0	0
Randy Moss	0	0	0	0.0	0.0	0	1	0	0	1	0	0	0	0	0	0	0	0	0
	615	406	209	18.0	143.0	44	13	153	2	46	10	7	0	0	84	53	31	2	1

FUMBLES	- LOST	Г (7-3)		
			Own	
	No.	Lost	Rec	<b>O.B</b> .
Tom Brady	4	2	0	0
Kevin Faulk	1	0	0	0
Leigh Bodden	0	0	1	0
Sammy Morris	1	0	0	0
Nick Kaczur	0	0	1	0
Wes Welker	2	0	1	0
Larence Maroney	2	2	0	0
Julian Edelman	1	0	1	0
Mark LeVoir	0	0	1	0
Benjamin Watson	0	0	1	0
Dan Koppen	0	0	1	0
	11	4	7	0

MISC. O	FFENSIVE	E STAT	S	
	Tkl	Ast	FF	FR
Randy Moss	1	0	0	0
Logan Mankins	1	0	0	0
Ben Watson	1	0	0	0
Dan Koppen	1	0	0	1
Wes Welker	1	0	0	0
	5	0	0	1

TT-Total Tackles UT-Unassisted Tackles A-Assisted Tackles S/YL-Sacks/Yards Lost QH-Quarterback Hits KEY

Int/Yds-Interceptions/Yards Returned PD-Passes Defensed FF-Forced Fumbles FR/Yds-Fumble Recoveries/Yards Returned

BLOCKED KICKS										
	ХР	FG	Р							
Totals										



## **PATRIOTS FOOTBALL NETWORK**

The Patriots Football Network (PFN) is the full portfolio of media offerings from the three-time Super Bowl Champion New England Patriots. PFN provides Patriots content produced both in-house and with media partners spanning print, television, radio and the Internet.

#### PATRIOTS ALL ACCESS

Emmy-Award winning Patriots All Access airs weekly throughout the season on WBZ, Channel 4 in Boston and regional affiliates. Patriots All Access features exclusive, behind-the-scenes access and in-depth weekly features on Patriots players and personnel. Hosted by WBZ's Steve Burton, the show features weekly sit-downs with Coach Bill Belichick, including the popular "Belestrator" segment where the coach breaks down upcoming opponents.



Saturdays at 7:00 p.m and Sundays at 10:00 a.m. on WBZ-TV Channel 4 in Boston Sundays at 10:00 a.m. on WNAC-TV in Providence; Saturdays at 12:05 a.m. on WMUR-TV in Manchester, N.H. Saturdays at 5:00 a.m. on WMTW-TV in Portland, Maine; Saturdays at 5:00 p.m. on WCTX-TV in Hartford, Conn. Saturdays at 7:00 p.m. on WFXQ-TV in Springfield, Mass.; Sundays at 11:00 a.m. on WVII-TV in Bangor, Maine

### TOTALLY PATRIOTS



Totally Patriots, a youth-oriented football show, airs each Sunday morning at 10 a.m. on WSBK, Channel 38 in Boston. Each week, Totally Patriots allows the next generation of Patriots fans unprecedented access to their favorite players, enabling them to ask questions in a relaxed, informal setting. The program also includes the opportunity to win college scholarships by writing weekly essays on the Patriots.

#### PATRIOTS TODAY AND PATRIOTS THIS WEEK

PATRIOTS TODAY: Available daily at Patriots.com and on Verizon Fios on Demand

PATRIOTS THIS WEEK: Saturdays at 10:00 p.m. on WSBK Channel 38 Patriots Today gives fans a daily, in-depth look at the club that is unmatched by any other outlet. The show is hosted by Kristina Akra with daily reports from Brian Lowe and twice-weekly analysis from PFW's Paul Perillo. This daily Webcast is dedicated exclusively to the Patriots and provides daily features, reports and commentary that will satisfy every fan's daily Patriots fix. Every Saturday night during the season on Channel 38, Kristina Akra will bring you Patriots This Week, providing a thorough recap of each week's developments.

#### PATRIOTS.COM

NEWS

Patriots.com features daily updates and exclusive content from the writers of Patriots Football Weekly, offering everything from breaking news to player features and the popular "Ask PFW" postinas.

#### VIDEO

The first professional sports team website to offer streaming video provides Patriots fans with a variety of exclusive video content. Visitors can choose their channel and watch exclusive video from news to cheerleaders. Patriots.com also features video of every Patriots press conference, including postgame press conferences and Coach Belichick's weekday media updates.

#### AUDIO

Patriots Web Radio programming is available exclusively on Patriots.com 24 hours a day, seven-days a week Monday. Kicking off the programming lineup is PFW In Progress, a dailly online program that features candid commentary from the writers of Patriots Football Weekly. Following PFW In Progress is Patriots Playbook, hosted by John Rooke, featuring items from around the NFL. Stay tuned for the debut of new shows during the 2009 season. Patriots.com also offers streaming audio of every Patriots press conference, as well as archives of Patriots.com Radio shows. Patriots.com provides podcasts of Patriots.com radio offerings as well as exclusive content.

#### PATRIOTS MONDAY ON WEEI

WEEI Sports Radio broadcasts Patriots Monday each week, offering fans unique insight and analysis from Coach Belichick and Tom Brady in addition to other Patriots players. WEEI will broadcast Patriots Monday live from Gillette Stadium each Monday, kicking off with Dennis & Callahan at 6:00 a.m.

#### PATRIOTS FRIDAY ON WEEL

WEEI Sports Radio broadcasts Patriots Friday each week, offering fans a look ahead at the weekend's game, match ups and rivalries. Various Patriots players will be featured on air. WEEI will broadcast Patriots Fridays each week throughout the season, kicking off with Dennis & Callahan at 6:00 a.m., followed by Dale & Holley at 10:00 a.m. and The Big Show with Glenn Ordway from 2:00 to 6:00 p.m.

#### 98.5 THE SPORTS HUB PATRIOTS **RADIO NETWORK**

A new era in Patriots Radio history begins this season, with the move of the game broadcasts to 98.5 FM, Boston's Sports Hub. The transition to Boston's new allsports radio station insures that Patriots fans will continue to hear every kick, block and tackle in stereo, and without static, in



WMXR Woodstock 93.9 FM

crystal-clear FM quality. Fans all over New England will be able to listen in to any of 36 stations on the Safety Insurance 98.5 The Sports Hub Patriots Radio Network, starting with Patriots Preview three hours before kickoff, and capped off with Patriots Postgame for three hours after the final gun.

#### FLAGSHIP STATION 98.5 FM Boston's Sports Hub

	70.5	I W DOSTON	3 Sports	TIUD
MASSACH	HUSETTS		NEW	HAMPSHIRE
WAQY	Springfield	102.1 FM	WTPL	Concord 107.7 FM
WBEC	Pittsfield	1420 AM	WSAK	Hampton 102.1 FM
WPKZ	Fitchburg	1280 AM	WLKZ	Laconia 104.9 FM
WNAW	N. Adams	1230 AM	WKNE	Keene 99.1 FM
WBSM	New Bedford	1420 AM	WSHK	Portsmouth 105.3 FM
WPVQ	Greenfield	95.3 FM	WSM	I Nashua 1590 AM
WSAR	Fall River	1480 AM	WPKC	N. Conway 103.7 FM
WSBS	Gt. Barringtor	n 860 AM	WGAN	1 Manchester 1250 AM
WWFX	Worcester	100.1 FM		
WXTK	Hyannis	95.1 FM		
			RHO	DE ISLAND
			WPRC	Providence 630 AM
MAINE			WEAN	Providence 99.7 FM
WEBB	Augusta	98.5 FM		
WWMJ	Bangor	95.7 FM		
WBLM	Portland	102.9 FM	VERN	IONT
WEGP	Presque Isle	1390 AM	WBTN	Bennington 1370 AM
			WORK	Barre 107.1 FM
CONNEC	TICUT		WKVT	Brattleboro 92.7 FM
WCCC	Hartford	106.9 FM	WEAV	Burlington 960 AM
WXLM	New London	104.7 FM	WIKE	Newport 1490 AM
WINY	Putnam	1350 AM	WEXP	Rutland 101.5 FM
WGCH	Greenwhich	1490 AM	WSTJ	St Johnsbury1340 AM



### PATRIOTS GAME NOTES

### OFFENSE

#### WR Wes Welker (TR-MIA, '07)

Sixth-year veteran leads the NFL with 302 receptions since the start of the 2007 season...Set career high with 192 yards receiving and 15 receptions vs. the Jets (11/22)... In 2004, Welker became the first player in NFL history to return a punt, return a kick, kick a field goal, kick an extra point and kickoff in the same game- against the Patriots.

#### Welker vs. New Orleans

	<u>G</u>	<u>Rec</u>	Yds	<u>Avg</u>	<u>LG</u>	<u>TD</u>	]			
	1	3	17	5.7	8	0				
Kick Retu	rns						•			
		<u>No</u>	<u>Yds</u>	<u>Avg</u>	<u>LG</u>	<u>TD</u>				
		4	67	16.8	23	0				
Punt Returns										
		<u>No</u>	<u>FC</u>	<u>Yds</u>	<u>Avg</u>	Lg	TD			
		1	2	11	11.0	11	0			

#### LT Matt Light (D2, '01)

One of four remaining players from the Patriots first Super Bowl win (Tom Brady, Kevin Faulk and Stephen Neal)...In 2007, Light started every game as part of a Patriots offensive line that allowed just 21 sacks, the fewest for the franchise in 30 years.

This is Light's 2<sup>nd</sup> game vs. New Orleans

#### LG Logan Mankins (D2, '05)

Fifth-year mainstay at guard earned Pro Bowl honors in 2007, becoming the only Patriots guard along with John Hannah to make the Pro Bowl since the 1970 AFL-NFL Merger.

This is Mankins' 2nd game vs. New Orleans

#### C Dan Koppen (D5, '03)

Koppen has started 97 of 98 games for the Patriots over seven seasons with the club...Earned first career Pro-Bowl selection in 2007, becoming the third center in Patriots history to garner All-Star status.

This is Koppen's 1<sup>st</sup> game vs. New Orleans

#### RG Stephen Neal (FA, '01)


One of the longest tenured Patriots, Neal was signed as a rookie free agent in 2001 and wears three Super Bowl rings for his efforts.

This is Neal's 2<sup>nd</sup> game vs. New Orleans

#### RT Nick Kaczur (D3, '05)

Kaczur, a native of Brantford, Ontario, has started 59 of 64 regular season contests and seven playoff games in his four-year career... Became first four-time All-Mid America Conference player in Toledo history.

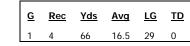
This is Kaczur's 2<sup>nd</sup> game vs. New Orleans



#### TE Benjamin Watson (D1, '04)

Holds the club record for longest touchdown reception (63 yards) in Patriots playoff history (1/7/06 vs. Jacksonville)...Recorded the third multi-touchdown game of his career when he snagged two touchdowns in the final 2:10 of a come-from-behind win vs. Buffalo (9/15/09)...Tied for third on the team with four trips to the end zone in 2009.

#### Watson vs. New Orleans



#### WR Randy Moss (TR-OAK, '07)

12-year veteran is second all-time in NFL history with 64 career 100-yard receiving games...Ranks second all-time with 143 touchdown grabs...Tied a career single-game best with 12 receptions vs. Buffalo (9/14)...Recorded his eighth game of three or more touchdown receptions vs. Tennessee (10/18).

#### Moss vs. New Orleans

<u>G</u>	<u>Rec</u>	<u>Yds</u>	<u>Avg</u>	<u>LG</u>	<u>TD</u>
5	20	377	18.9	68t	6

#### QB Tom Brady (D6, '00)

Brady enters this week's game with a career winning percentage of .775, the best record of any NFL quarterback in the Super Bowl Era with at least 100 starts...Has been named AFC Offensive Player of the Week twice already in 2009, including Week 6, when he threw a record five touchdown passes in one quarter...Also named AFC Offensive Player of the Month for October.



#### Brady vs. New Orleans

G	<u>Att</u>	<u>Com</u>	<u>Yds</u>	Pct.	<u>TD</u>	<u>INT</u>	<u>LG</u>
2	55	34	480	.618	7	0	60t

#### RB Laurence Maroney (D1, '06)

Rushed for a career high 156 yards against the Dolphins in 2007...Fourth-year veteran leads the team in rushing attempts (116), yards (455) and rushing touchdowns (6)...Scampered to his fifth career 100-yard rushing performance in a 59-0 victory over Tennessee in Week 6...Also took off for a 2009 team best 45-yard touchdown run against the Titans.

This is Maroney's 1<sup>st</sup> game vs. New Orleans

#### TE Chris Baker (FA, '09)

Eight-year veteran joined the Patriots in 2009 after seven seasons with the New York Jets...Played in his 100<sup>th</sup> career game in the season opener vs. Buffalo (9/14)...Hauled in his first touchdown as a Patriot vs. Atlanta (9/27).

This is Baker's 1<sup>st</sup> game vs. New Orleans



### PATRIOTS GAME NOTES

(9/20).

### DEFENSE

#### LE Ty Warren (D1, '03)

Seventh -year veteran is sixth on the team with 42 tackles...Racked up a season-high eight tackles and a sack Week 2 vs. the Jets (9/20).



#### Warren vs. New Orleans

G	<u>Tot</u>	<u>Sol</u>	<u>Ast</u>	<u>Sk/Yds</u>	Int/Yds	PD	<u>FF</u>	<u>FR</u>
1	3	2	1	0	0	0	0	0

#### NT Vince Wilfork (D1, '04)

Sixth-year veteran is fifth on the team with 48 tackles...Registered season high ten tackles Week 11 vs. NY Jets (11/22).

#### Wilfork vs. New Orleans

<u>G</u>	<u>Tot</u>	<u>Sol</u>	<u>Ast</u>	<u>Sk/Yds</u>	Int/Yds	<u>PD</u>	<u>FF</u>	<u>FR</u>
1	3	0	3	0	0	1	0	0

#### RE Jarvis Green (D4, '02)


Eighth-year veteran's 115 games played for the Patriots rank first among active New England defensive players ...Tallied a season-high seven tackles vs. the New York Jets (9/20).

#### Green vs. New Orleans

<u>G</u>	<u>Tot</u>	<u>Sol</u>	<u>Ast</u>	<u>Sk/Yds</u>	Int/Yds	<u>PD</u>	<u>FF</u>	<u>FR</u>
1	1	1	0	0	0	0	0	0

#### OLB Tully Banta-Cain (FA, '09)

Seventh-year veteran returned to the Patriots for a fifth season after a twoyear hiatus spent with the San Francisco 49ers...First on the team with five sacks...Leads the defense with eight quarterback hurries.



Banta-Cain vs. New Orleans

<u>G</u>	<u>Tot</u>	<u>Sol</u>	<u>Ast</u>	<u>Sk/Yds</u>	Int/Yds	<u>PD</u>	<u>FF</u>	<u>FR</u>
2	2	1	1	0	0	0	0	0

#### ILB Jerod Mayo (D1, '08)

Registered a 2009 team best 16 tackles vs. Miami (11/8)...In 2008, Mayo became the second Patriots player to win the Associated Press Defensive Rookie of the Year Award...Made a career-high 23 tackles against the Jets last season (11/13/08)...Led the 2008 Patriots with 139 tackles, 54 more than the next best on the team.

This is Mayo's 1<sup>st</sup> game vs. New Orleans

#### ILB Gary Guyton (FA, '08)

Was the only 2008 undrafted rookie to make the Patriots' opening day roster...Currently first on the team with 59 total tackles...Tallied a career-high 13 stops vs. the New York Jets

This is Guyton's 1<sup>st</sup> game vs. New Orleans

### OLB Adalius Thomas (FA, '07)

Tenth-year veteran is one of six active linebackers with 50 or more sacks...Thomas' 12.5 sacks since 2007 leads the team.



#### Thomas vs. New Orleans <u>Tot</u> <u>Ast</u> Sk/Yds Int/Yds PD FF G Sol 2 11 8 3 1.0/4.0 0 3 0

#### LCB Jonathan Wilhite (D4, '08)

Second-year player has accumulated 22 tackles and four passes defensed in 2009...Defensed two passes and recovered his first career fumble vs. Tennessee (10/18)...Intercepted his first pass of the season vs. Indianapolis (11/15).

This is Wilhite's 1st game vs. New Orleans

FR

0

#### RCB Leigh Bodden (FA, '09)

Seventh-year veteran leads the team with 12 passes defensed...Intercepted the first pass of the season for the Patriots vs. Baltimore (10/4)...Picked off a career-high three passes against the Jets (11/22) and returned one 53 yards for a TD.

#### Bodden vs. New Orleans

<u>G</u>	<u>Tot</u>	<u>Sol</u>	<u>Ast</u>	<u>Sk/Yds</u>	Int/Yds	<u>PD</u>	FF	<u>FR</u>
2	14	10	4	0	0	3	0	1

#### SS Brandon Meriweather (D1, '07)

Third-year veteran ranks second on the Patriots with 54 tackles...Earned the AFC's Defensive Player of the Week Award after intercepting two passes and returning one for his first career touchdown vs. Tampa Bay (10/25)...Tallied a career-high 12 tackles at Denver (10/11).

This is Meriweather's 1st game vs. New Orleans

#### FS Brandon McGowan (FA, '09)

Fifth-year veteran is fourth on the team in tackles (54)...Led the team in both defensive tackles (7) and special teams tackles (2) vs. Tennessee (10/18).

#### McGowan vs. New York Jets

<u>G</u>	<u>Tot</u>	<u>Sol</u>	<u>Ast</u>	<u>Sk/Yds</u>	Int/Yds	PD	FF	<u>FR</u>
	5	3	2	0	0	1	0	0



Patriots 59

Titans

## <u>One Historic Game: 10/18/2009</u>

The New England Patriots set team records for points in a game (59) and total net yards (619) in a 59-0 victory against the Tennessee Titans in snowy conditions at Gillette Stadium. The Patriots 59-point victory ties the largest margin of victory by

any team since the 1970 AFL-NFL merger, equaling the L.A. Rams' 59-point win over

Atlanta on Dec. 4, 1976 (59-0).

QB Tom Brady completed 29-of-34 pass attempts for 380 yards with six touchdown passes, wide receivers Wes Welker (10-150-2 ) both went over 100 yards receiving, and RB

TDs) and Randy Moss (8-129-3 TDs) both went over 100 yards receiving, and RB Laurence Maroney added 123 yards rushing on the ground.

Brady had 345 yards passing in the first half alone, and set an NFL record with five touchdown passes in the second quarter. For his contributions, Brady earned AFC Offensive Player of the Week honors for the second time on the young 2009 season. New England built a 45-0 halftime lead, the largest halftime lead in NFL history.

### What They Said:

QB Tom Brady

(On the Patriots' historic output)

"You know, some days out there when it's snowy like that, it's actually an advantage for the offense. Today was one of those days because we had good footing and it's

just fun to be a part of it. I was saying, when you see the weather forecast on Thursday, you're kind of [angry] and then once the day of the game comes around, everyone is excited because you're out there and you're like, 'This is football. This is how it should be.'"



(On why the Patriots seem to play so well in the snow)

"I know Coach [Belichick] does a really good job of coaching us up: what's good, what's bad, making sure we have good footing, the right cleats, things like that. And understanding that we need to be in the right type of plays and being able to come off breaks and things like that are going to be a little bit different under the conditions. We need to make sure that in the kicking game we're taking care of our responsibilities and things like that."

#### Head Coach Bill Belichick

(On the Patriots' level of execution)

"[It's] good players. The players were the ones out there playing today and they did a good job. They kept their feet. They handled the ball well. They handled it cleanly. We missed some tackles on defense, but we made some. We made some plays defensively, turning the ball over. Some of those were tough catches, good plays, but we got them. The credit goes to the players; they did a great job."

#### NFL RECORDS SET AGAINST TITANS

- Most touchdown passes in a quarter, 5 (Tom Brady in the second quarter)
- Largest halftime lead, 45 points (45-0)

#### TEAM RECORDS SET AGAINST TITANS

- Most points in a game (59)
- Most points in a half (45 in first half)
- Most total net yards in a game (619)
- Most passing net yards in a game (426, tie)
- Most touchdowns in a game (8, tie)
- Most passing yards in a half (Tom Brady, 345)
- Most passing touchdowns in a half (Tom Brady, 5 in first half)
- Most passing touchdowns in a game (Tom Brady, 6, tie)

#### 45-0 HALFTIME LEAD IS LARGEST EVER

New England's 45-0 halftime lead against the Titans was the largest halftime lead in NFL history. The previous largest halftime lead was 42 points, when Green Bay held a 42-7 halftime lead at Miami on Oct. 21, 2007.

#### PATRIOTS SET TEAM RECORD WITH 619 YARDS

The Patriots set a franchise record with 619 total net yards against Tennessee (10/18). The 619-yard performance was the fifth highest single-game total by an NFL team since the 1970 merger and was the ninth 600-yard game by an NFL team since 1970. The Patriots are the 6th team since 1990 to register 600 or more yards of total offense.

	PATRIOTS RECORDS / TOTAL NET YARDS IN GAME											
Date Opp. Total Net Yards Passing Rushing												
10/18/09	Tennessee	619	426	193								
09/09/79	N.Y. Jets	597	365	232								
11/23/08	at Miami	530	408	122								
10/29/78	N.Y. Jets	529	289	240								
12/18/65	Houston Oile	rs 526	336	190								
BRA	BRADY THROWS 6 TDs FOR 2ND TIME											

Tom Brady threw six touchdown passes in a single game for the second time in his career in the 59-0 win over Tennessee (10/18). Brady joins a list of just four other QBS who have thrown 6 tds in a game twice.

	U	ius		a	game	twice.
סר		TH	Л	c		ст

QB	TIMES	LAST	QB	TIMES	LAST
T.Brady	2	2009	Y.Tittle	2	1962
P.Manning	g 2	2004	G.Blanda	2	1962
C.Johnsor	1 2	1969			







The Hall at Patriot Place presented by Raytheon is the crown jewel of Patriot Place and the only sports and education experience of its kind. Through a dazzling array of interactive multimedia exhibits and artifacts never before viewable by the public, The Hall at Patriot Place presented by Raytheon showcases the tradition of the New England Patriots, explores the history of football in New England, and promotes math and science education for thousands of schoolchildren each year through its partnership with Raytheon.

The experience begins as visitors enter an elevator on the ground floor and hear a voice from Patriots history welcoming them to The Hall. The journey continues through 36,000



ney continues through 36,000 square feet and two stories until visitors reach one of The Hall's signature exhibits and its premier photo opportunity: the Patriots' three Lombardi trophies.

The Hall features interactive exhibits designed to educate and entertain. Visitors receive instruction from Patriots Head Coach Bill Belichick on how plays in the Patriots' playbook are designed. They also step inside a game-used replay booth and make the call

on an instant replay review with instruction from NFL Vice President of Officiating Mike Pereira. Fans of all ages test their vertical leap, reaction time and weight against NFL players.

The Hall's 19 high-definition touch screen kiosks allow visitors to interact with the exhibits in unique ways. Four and a half hours of exclusive video content is also displayed on 11 60-inch high-definition TV monitors, seven projection screens and the 48-foot-wide panoramic movie screen in the Raytheon Theater, where a 15-minute signature film plays every 20 minutes.

Each of the members of the Patriots Hall of Fame is immortalized on 30-foot high, six-foot wide video pylons utilizing the first Magink digital ink display in the United States. Fans can choose which Hall of Famer to highlight on one of four touch screen kiosks, causing the pylons **to** come alive with video and images of each player while additional information is displayed on the screen below.

To complement the audiovisual experiences, there are thousands of football artifacts on display at The Hall, ranging from the priceless (a football from the 1876 Harvard-Yale game) to the quirky (the infamous snow plow that cleared the way for a Patriots win over the Dolphins in 1982) to the sublime (Doug Flutie's 1984 Heisman Trophy).

In partnership with Raytheon Company, The Hall at Patriot Place presents an integrated math and science education program with lesson plans designed to combine elements of The Hall's exhibits in an engaging educational platform for visiting school groups. Additionally, all visitors can experience the "In the Numbers" exhibit, presented by Raytheon, which uses football to teach math and science in a fun and interactive way.

In 2009, The Hall received a Gold MUSE Award from the American Association of Museums and The Hall's signature film, "Patriots Way," won a CINE Golden Eagle Award. The Hall was also named to *Boston Globe* Magazine's Best of the New and was a *Yankee* Magazine Editor's Choice recommendation. For more information, please visit www.thehallatpatriotplace.com

#### TERRIFIC TUESDAY OFFER

If Patriots quarterback Tom Brady ties the NFL record for consecutive 300-yard passing games with his sixth against the New Orleans Saints, admission to The Hall on Tuesday, Dec. 1 will be \$5.

#### **BLACK FRIDAY AT THE HALL**

On November 27, The Hall will extend its hours, opening one hour early (9 a.m.) and staying open two hours late (7 p.m.).

Also, The Hall will offer FREE admission on Nov. 27 to anyone who donates a winter coat to Cradles to Crayons. One free admission per coat.



# 2009 NEW ENGLAND PATRIOTS ROSTER AS OF NOVEMBER 24, 2009

							AS OF NO	VEMBER 24, 2009			
	V				HABETICA					NUMERICAL ROST	
# 88	NAME Aiken, Sam	POS WR	НТ 6-2	WT 215	BORN 12/14/1980	YR 7	COLLEGE North Carolina	H.S. HOMETOWN Kenansville, N.C.	#	NAME Stephen Gostkowski	POS K
52	Alexander, Eric	LB	6-2	215	2/8/1982	5	Louisiana State	Port Arthur, Texas	6	Chris Hanson	P
27	Arrington, Kyle	CB	5-10	196	8/12/1986	1	Hofstra	Accokeek, Md.	8	Brian Hoyer	QB
86	Baker, Chris	TE	6-3	258	11/18/1979	8	Michigan State	St. Albans, N.Y.	11	Julian Edelman	WR
95	Banta-Cain, Tully	LB	6-2	250	8/28/1980	7	California	Sunnyvale, Calif.	12	Tom Brady	QB
23	Bodden, Leigh	CB	6-1	193	9/24/1981	7	Duquesne	Hyattsville, Md.	15	Isaiah Stanback	QB/W
92	Brace, Ron	DL	6-3	330	12/18/1986	R	Boston College	Worcester, Mass.	18	Matthew Slater	WR
12	Brady, Tom	QB	6-4	225	8/3/1977	10	Michigan	San Mateo, Calif.	21	Fred Taylor	RB
53 28	Burgess, Derrick Butler, Darius	LB CB	6-2 5-10	260 185	8/12/1978	9 R	Mississippi	Greenbelt, Md. Ft. Lauderdale, Fla.	22 23	Terrence Wheatley	CB CB
25	Chung, Pat	S	5-10	212	3/18/1986 8/19/1987	R	Connecticut Oregon	Rancho Cucamonga, Calif.	23	Leigh Bodden Jonathan Wilhite	CB
63	Connolly, Dan	OL	6-4	313	9/2/1982	4	Southeast Missouri St.	St. Louis, Mo.	25	Pat Chung	S
11	Edelman, Julian	WR	6-0	198	5/22/1986	R	Kent State	Redwood City, Calif.	27	Kyle Arrington	CB
33	Faulk, Kevin	RB	5-8	202	6/5/1976	11	Louisiana State	Carencro, La.	28	Darius Butler	CB
3	Gostkowski, Stephen	К	6-1	215	1/28/1984	4	Memphis	Madison, Miss.	29	Shawn Springs	CB
97	Green, Jarvis	DL	6-3	285	1/12/1979	8	Louisiana State	Donaldsonville, La.	30	Brandon McGowan	S
42	Green-Ellis, BenJarvus	RB	5-11	215	7/2/1985	2	Mississippi	New Orleans, La.	31	Brandon Meriweather	S
59	Guyton, Gary	LB	6-3	245	11/14/1985	2	Georgia Tech	Hinesville, Ga.	33	Kevin Faulk	RB
6	Hanson, Chris	Р	6-2	202	10/25/1976	11	Marshall	Sharpsburg, Ga.	34	Sammy Morris	RB
8	Hoyer, Brian	QB LS	6-2	215	10/13/1985	R	Michigan State	North Olmstead, Ohio	36 38	James Sanders	S DB
47	Ingram, Jake		6-3	235	10/23/1985	R	Hawaii	Mililani, Hawaii Prantford, Ontario		Bret Lockett	
77 67	Kaczur, Nick Koppen, Dan	T C	6-4 6-2	315 296	7/28/1979 9/12/1979	5 7	Toledo Boston College	Brantford, Ontario Whitehall, Pa.	39 42	Laurence Maroney BenJarvus Green-Ellis	RB RB
64	LeVoir, Mark	Т	6-2 6-7	296 310	9/12/19/9 7/29/1982	3	Notre Dame	Eden Prairie, Minn.	42	Jake Ingram	LS
72	Light, Matt	T	6-4	305	6/23/1982	3 9	Purdue	Greenville, Ohio	50	Rob Ninkovich	LB
38	Lockett, Bret	DB	6-1	211	10/7/1986	R	UCLA	Diamond Bar, Calif.	51	Jerod Mayo	LB
70	Mankins, Logan	G	6-4	310	3/10/1982	5	Fresno State	Catheys Valley, Calif.	52	Eric Alexander	LB
39	Maroney, Laurence	RB	5-11	220	2/5/1985	4	Minnesota	St. Louis, Mo.	53	Derrick Burgess	LB
51	Mayo, Jerod	LB	6-1	245	2/23/1986	2	Tennessee	Hampton, Va.	55	Junior Seau	LB
30	McGowan, Brandon	S	5-11	210	9/26/1983	5	Maine	Jersey City, N.J.	58	Pierre Woods	LB
31	Meriweather, Brandon	S	5-11	200	1/14/1984	3	Miami (Fla.)	Apopka, Fla.	59	Gary Guyton	LB
34	Morris, Sammy	RB	6-0	220	3/23/1977	10	Texas Tech	San Antonio, Texas	60	Rich Ohrnberger	OL
81	Moss, Randy	WR	6-4	210	2/13/1977	12	Marshall	Rand, W. Va.	61	Stephen Neal	G
61	Neal, Stephen	G	6-4	305	10/9/1976	8	Cal State-Bakersfield	San Diego, Calif.	63	Dan Connolly	OL
50	Ninkovich, Rob	LB	6-2	255	2/1/1984	4	Purdue	Blue Island, III.	64	Mark LeVoir	T
60	Ohrnberger, Rich	OL	6-2	300	2/14/1986	R	Penn State	East Meadow, N.Y.	67	Dan Koppen	C
91 26	Pryor, Myron	DL S	6-1	310	6/13/1986	R	Kentucky	Louisville, Ky.	70	Logan Mankins	G T
36 55	Sanders, James Seau, Junior	LB	5-10 6-3	210 248	11/11/1983 1/19/1969	5 20	Fresno State USC	Porterville, Calif. San Diego, Calif.	72 75	Matt Light Vince Wilfork	NT
18	Slater, Matthew	WR	6-0	200	9/9/1985	20	UCLA	Anaheim, Calif.	76	Sebastian Vollmer	OL
29	Springs, Shawn	CB	6-0	200	3/11/1975	13	Ohio State	Silver Spring, Md.	77	Nick Kaczur	T
15	Stanback, Isaiah	QB/WR	6-2	208	8/16/1984	3	Washington	Seattle, Wash.	81	Randy Moss	WR
21	Taylor, Fred	RB	6-1	228	1/27/1976	12	Florida	Belle Glade, Fla.	83	Wes Welker	WR
96	Thomas, Adalius	LB	6-2	270	8/18/1977	10	Southern Mississippi	Equality, Ala.	84	Benjamin Watson	TE
76	Vollmer, Sebastian	OL	6-8	315	7/10/1984	R	Houston	Kaarst, Germany	86	Chris Baker	TE
94	Warren, Ty	DL	6-5	300	2/6/1981	7	Texas A&M	Bryan, Texas	88	Sam Aiken	WR
84	Watson, Benjamin	TE	6-3	255	12/18/1980	6	Georgia	Rock Hill, S.C.	91	Myron Pryor	DL
83	Welker, Wes	WR	5-9	185	5/1/1981	6	Texas Tech	Oklahoma City, Okla.	92	Ron Brace	DL
22	Wheatley, Terrence	CB	5-9	185	5/5/1985	2	Colorado	Plano, Texas	94	Ty Warren	DL
75 24	Wilfork, Vince Wilhite, Jonathan	NT CB	6-2 5-11	325 185	11/4/1981 2/23/1984	6	Miami (Fla.) Auburn	Boynton Beach, Fla. Monroe, La.	95 96	Tully Banta-Cain Adalius Thomas	LB LB
24 58	Woods, Pierre	LB	5-11 6-5	255	2/23/1984 1/6/1982	4	Michigan	Cleveland, Ohio	96 97	Jarvis Green	DL
99	Wright, Mike	DL	6-4	295	3/1/1982	5	Cincinnati	Cincinnati, Ohio	99	Mike Wright	DL
,,	Wight, Mike		0 1	270	5/1/1/02	Ū	onicimitati		,,	Mille Wright	
PRAC	TICE SQUAD									PRACTICE SQUAR	כ
#	NAME	POS	HT	WT	BORN	YR	COLLEGE	H.S. HOMETOWN	#	NAME	PO
62	Adams, Titus	DL	6-4	305	1/28/1983	1	Nebraska	Omaha, Neb.	10	Terrence Nunn	WR
49	Davis, Bruce	LB	6-3	252	9/2/1985	2	UCLA	Houston, Texas	48	Thomas Williams	LB
65	Grady, Adrian	DL	6-1	290	11/21/1985	R	Louisville	Nicholls, Ga.	49	Bruce Davis	LB
80	Myers, Rob	TE	6-4	240	4/9/1986	R	Utah State	Houston, Texas	62	Titus Adams	DL
10	Nunn, Terrence	WR	6-0	195	7/25/1986	R	Nebraska	Houston, Texas	65	Adrian Grady	DL
90	Richard, Darryl	DL	6-4	295	6/17/1986	R	Georgia Tech	Destrehan, La.	69	Ryan Wendell	С
69 49	Wendell, Ryan	C	6-2	285	3/4/1986	1	Fresno State	Diamond Bar, Calif.	80	Rob Myers	TE
48	Williams, Thomas	LB	6-1	237	12/25/1984	2	USC	Vacaville, Calif.	90	Darryl Richard	DL
RESE	RVE/INJURED LIST								G	RESERVE/INJURED	LIST
#	NAME	POS	HT	WT	BORN	YR	COLLEGE	H.S. HOMETOWN	#	NAME	PO
66	Bussey, George	OL	6-3	305	10/24/1984	R	Louisville	Louisville, Ky.	# 19	Brandon Tate	WR
98	Crable, Shawn	LB	6-5	243	12/26/1984	2	Michigan	Massillon, Ohio	35	Taylor, Chris	RB
44	McKenzie, Tyrone	LB	6-2	240	12/11/1985	R	South Florida	Riverview, Fla.	44	McKenzie, Tyrone	LB
19	Tate, Brandon	WR	6-1	195	10/5/1987	R	North Carolina	Burlington, N.C.	66	Bussey, George	OL
35	Taylor, Chris	RB	6-0	224	11/7/1983	4	Indiana	Memphis, Tenn.	98	Crable, Shawn	LB
	TICE SQUAD/INJU									ACTICE SQUAD/IN.	
#	NAME	POS	HT	WT	BORN	YR	COLLEGE	H.S. HOMETOWN	#	NAME	PO
85	Agnone, Robbie	TE	6-6	260	10/21985	R	Delaware	Etters, Pa.	85	Robbie Agnone	TE
DFCF		<del>т</del>							~		1167
	RVE/MILITARY LIS		LIZ-	14/35-	DODA	¥9				ESERVE/MILITARY	
# 15	NAME Barnos Tyroo	POS	HT 6.0	WT	BORN	YR D		H.S. HOMETOWN	#		PO
15 44	Barnes, Tyree Kettani, Eric	WR RB	6-0 5-11	196 235	4/15/1986 3/26/1987	R R	Navy Navy	Hampton, Va. Kirtland, Ohio	15 15	Tyree Barnes Shun White	WR WR
15	White, Shun	WR	5-8	235 195	12/9/1985	R	Navy	Memphis, Tenn.	44	Eric Kettani	RB
	COACH: BILL BELICHI		0-0	175		IX.		momphilo, ronni			10
ASSIS		nsive Backs						e; Harold Nash, Assistant Strength a		ioning;	

Bill O'Brien, Quarterbacks; Scott O'Brien, Special Teams; Chad O'Shea, Receivers; Matt Patricia, Linebackers; Dean Pees, Defensive Coordinator; Dante Scarnecchia, Assistant Head Coach/Offensive Line; Shane Waldron, Tight Ends; Mike Woicik, Strength and Conditioning



## **2009 NUMERICAL ROSTER**

$\sim$				No	ovember 2	4, 2009		
#	NAME	POS	HT	WT	AGE	YR	COLLEGE	HOW ACQ.
3	Stephen Gostkowski	K	6-1	215	25	4	Memphis	D4b-06
6	Chris Hanson	Р	6-2	202	33	11	Marshall	FA(NO)-07
8	Brian Hoyer	QB	6-2	215	24	R	Michigan State	FA-09
11	Julian Edelman	WR QB	6-0 6-4	198 225	23	R 10	Kent State	D7a-09 D6b-00
12 15	Tom Brady Isaiah Stanback	QB/WR	6-4 6-2	225 208	32 25		Michigan Washington	FA-09
18	Matthew Slater	WR	6-0	208	23	3 2	Washington UCLA	D5-08
21	Fred Taylor	RB	6-1	200	33	12	Florida	FA(JAX)-09
22	Terrence Wheatley	CB	5-9	185	24	2	Colorado	D2-08
22	Leigh Bodden	CB	6-1	193	24	7	Duquesne	FA(DET)-09
24	Jonathan Wilhite	CB	5-11	185	25	2	Auburn	D4-08
25	Pat Chung	S	5-11	212	22	R	Oregon	D2a-09
27	Kyle Arrington	CB	5-10	196	23	1	Hofstra	FA-08
28	Darius Butler	СВ	5-10	185	23	R	Connecticut	D2c-09
29	Shawn Springs	СВ	6-0	204	34	13	Ohio State	FA(WAS)-09
30	Brandon McGowan	S	5-11	210	26	5	Maine	UFA(CHI)-09
31	Brandon Meriweather	S	5-11	200	25	3	Miami (Fla.)	D1-07
33	Kevin Faulk	RB	5-8	202	33	11	Louisiana State	D2-99
34	Sammy Morris	RB	6-0	220	32	10	Texas Tech	UFA (MIA)-07
36	James Sanders	S	5-10	210	26	5	Fresno State	D4-05
38	Bret Lockett	DB	6-1	211	22	R	UCLA	CW (CLE)-09
39	Laurence Maroney	RB	5-11	220	24	4	Minnesota	D1-06
42	BenJarvus Green-Ellis	RB	5-11	215	24	2	Mississippi	FA-08
47	Jake Ingram	LS	6-3	235	24	R	Hawaii	D6a-09
50	Rob Ninkovich	LB	6-2	255	25	4	Purdue	FA-09
51	Jerod Mayo	LB	6-1	245	23	2	Tennessee	D1-08
52	Eric Alexander	LB	6-2	240	27	5	Louisiana State	FA-04
53	Derrick Burgess	LB	6-2	260	31	9	Mississippi	TR(OAK)-09
55	Junior Seau	LB	6-3	248	40	20	USC	FA-09
58	Pierre Woods	LB	6-5	255	27	4	Michigan	FA-06
59	Gary Guyton	LB	6-3	245	24	2	Georgia Tech	FA-08
60	Rich Ohrnberger	OL	6-2	300	23	R	Penn State	D4-09
61	Stephen Neal	G	6-4	305	33	8	Cal State-Bakersfield	FA-01
63	Dan Connolly	OL	6-4	313	27	4	Southeast Missouri St.	FA(JAX)-08
64	Mark LeVoir	Т	6-7	310	27	3	Notre Dame	CW (STL)-08
67	Dan Koppen	С	6-2	296	30	7	Boston College	D5-03
70	Logan Mankins	G	6-4	310	27	5	Fresno State	D1-05
72	Matt Light	Т	6-4	305	31	9	Purdue	D2-01
75	Vince Wilfork	NT	6-2	325	28	6	Miami (Fla.)	D1a-04
76	Sebastian Vollmer	OL	6-8	315	25	R	Houston	D2d-09
77	Nick Kaczur	Т	6-4	315	30	5	Toledo	D3b-05
81	Randy Moss	WR	6-4	210	32	12	Marshall	TR (OAK)-07
83	Wes Welker	WR	5-9	185	28	6	Texas Tech	TR (MIA)-07
84	Benjamin Watson	TE	6-3	255	28	6	Georgia	D1b-04
86	Chris Baker	TE	6-3	258	30	8	Michigan State	FA(NYJ)-09
88	Sam Aiken	WR	6-2	215	28	7	North Carolina	UFA (BUF)-08
91	Myron Pryor	DL	6-1	310	23	R	Kentucky	D6b-09
92	Ron Brace	DL	6-3	330	22	R	Boston College	D2b-09
94	Ty Warren	DL	6-5	300	28	7	Texas A&M	D1-03
95	Tully Banta-Cain	LB	6-2	250	29	7	California	FA(SF)-09
96	Adalius Thomas	LB	6-2	270	32	10	Southern Mississippi	UFA(BAL)-07
97	Jarvis Green	DL	6-3	285	30	8	Louisiana State	D4b-02
99	Mike Wright	DL	6-4	295	27	5	Cincinnati	FA-05
	CTICE SQUAD							
#	NAME	POS	HT	WT	AGE	YR	COLLEGE	HOW ACQ.
10	Terrence Nunn	WR	6-0	195	23	R	Nebraska	FA-09
48	Thomas Williams	LB	6-1	237	24	2	USC	FA-09
49	Bruce Davis	LB	6-3	252	24	2	UCLA	D3-08
62	Titus Adams	DL	6-4	305	26	1	Nebraska	FA-08
65	Adrian Grady	DL	6-1	290	23	R	Louisville	FA-09
69	Ryan Wendell	С	6-2	285	23	1	Fresno State	FA-08
80	Rob Myers	TE	6-4	240	23	R	Utah State	FA-09
90	Darryl Richard	DL	6-4	295	23	R	Georgia Tech	D7b-09
סבפר								
	<b>RVE/INJURED LIST</b>							
		DOG	117	10/75	105	VB		
# 35	NAME Chris Taylor	POS RB	<b>HT</b> 5-8	<b>WT</b> 224	<b>AGE</b> 25	<b>YR</b> 4	COLLEGE Indiana	INJURY (IR date) shoulder (9/5/09)

#	NAME	POS	HT	WT	AGE	YR	COLLEGE	INJURY (IR date)
35	Chris Taylor	RB	5-8	224	25	4	Indiana	shoulder (9/5/09)
44	Tyrone McKenzie	LB	6-2	240	23	R	South Florida	knee (8/31/09)
66	George Bussey	OL	6-3	305	24	R	Louisville	knee (9/5/09)
19	Brandon Tate	WR	6-1	195	22	R	North Carolina	knee (11/14/09)
98	Shawn Crable	LB	6-5	243	24	2	Michigan	groin (9/5/09)

PRACTICE SQUAD/INJURED

#### POS WT COLLEGE INJURY (IR date) # NAME ΗT AGE YR 85 Robbie Agnone ΤE 6-6 260 23 Delaware Shoulder (11/3/09) R **RESERVE/MILITARY LIST** # NAME POS ΗT WΤ AGE YR COLLEGE DATE 15 Tyree Barnes WR 6-0 196 23 R Navy July, 23 Navy August, 17 15 Shun White WR 5-8 195 23 R July, 23 44 Eric Kettani RB 5-11 235 R Navy 22

# 2009 POSITIONAL ROSTER

-	A.				November 24			
					DEFENSE (			
#		POS	HT	WT	BORN	YR	COLLEGE	H.S. HOMETOWN
92	ISIVE LINE (6)	וח	6-3	220	12/10/1004	р	Boston College	Worcostor Mass
92 97	Brace, Ron Green, Jarvis	DL DL	6-3	330 285	12/18/1986 1/12/1979	R 8	Louisiana State	Worcester, Mass. Donaldsonville, La.
91	Pryor, Myron	DL	6-1	310	6/13/1986	R	Kentucky	Louisville, Ky.
94	Warren, Ty	DL	6-5	300	2/6/1981	7	Texas A&M	Bryan, Texas
75	Wilfork, Vince	NT	6-2	325	11/4/1981	6	Miami (Fla.)	Boynton Beach, Fla.
99	Wright, Mike	DL	6-4	295	3/1/1982	5	Cincinnati	Cincinnati, Ohio
LINEB	ACKER (9)							
52	Alexander, Eric	LB	6-2	240	2/8/1982	5	Louisiana State	Port Arthur, Texas
95	Banta-Cain, Tully	LB	6-2	250	8/28/1980	7	California	Sunnyvale, Calif.
53	Burgess, Derrick	LB	6-2	260	8/12/1978	9	Mississippi	Greenbelt, Md.
59	Guyton, Gary	LB	6-3	245	11/14/1985	2	Georgia Tech	Hinesville, Ga.
51	Mayo, Jerod	LB	6-1	245	2/23/1986	2	Tennessee	Hampton, Va.
50	Ninkovich, Rob	LB	6-2	255	2/1/1984	4	Purdue	Blue Island, III.
55	Seau, Junior	LB	6-3	248	1/19/1969	20	USC	San Diego, Calif.
96	Thomas, Adalius	LB	6-2	270	8/18/1977	10	Southern Mississippi	Equality, Ala.
58	Woods, Pierre	LB	6-5	255	1/6/1982	4	Michigan	Cleveland, Ohio
	ISIVE BACK (11)							
27	Arrington, Kyle	СВ	5-10	196	8/12/1986	1	Hofstra	Accokeek, Md.
23	Bodden, Leigh	CB	6-1	193	9/24/1981	7	Duquesne	Hyattsville, Md.
28	Butler, Darius	CB	5-10	185	3/18/1986	R	Connecticut	Ft. Lauderdale, Fla.
25	Chung, Pat	S	5-11	212	8/19/1987	R	Oregon	Rancho Cucamonga, Calif.
38	Lockett, Bret	DB	6-1	211	10/7/1986	R	UCLA	Diamond Bar, Calif.
30	McGowan, Brandon	S	5-11 5 11	210	9/26/1983	5	Maine Miami (Ela.)	Jersey City, N.J.
31	Meriweather, Brandon	S	5-11 5-10	200	1/14/1984	3 5	Miami (Fla.) Fresne State	Apopka, Fla. Portonvillo, Calif
36 20	Sanders, James	S CB	5-10 6-0	210 204	11/11/1983 3/11/1975	5 13	Fresno State	Porterville, Calif. Silver Spring, Md
29 22	Springs, Shawn Wheatley, Terrence	CB CB	6-0 5-9	204 185	3/11/1975 5/5/1985	13 2	Ohio State Colorado	Silver Spring, Md. Plano, Texas
22	Wheatley, Terrence Wilhite, Jonathan	CB CB	5-9 5-11	185 185	5/5/1985 2/23/1984	2	Colorado Auburn	Plano, Texas Monroe, La.
24	Willine, Jonathan	СВ	5-11	100	OFFENSE (		Aubum	Mollide, La.
#	NAME	POS	НТ	wт	BORN	YR	COLLEGE	H.S. HOMETOWN
	ISIVE LINE (9)	100			Donn		0011101	
63	Connolly, Dan	OL	6-4	313	9/2/1982	4	Southeast Missouri St.	St. Louis, Mo.
77	Kaczur, Nick	Т	6-4	315	7/28/1979	5	Toledo	Brantford, Ontario
67	Koppen, Dan	C	6-2	296	9/12/1979	7	Boston College	Whitehall, Pa.
64	LeVoir, Mark	Т	6-7	310	7/29/1982	3	Notre Dame	Eden Prairie, Minn.
72	Light, Matt	т	6-4	305	6/23/1978	9	Purdue	Greenville, Ohio
70	Mankins, Logan	G	6-4	310	3/10/1982	5	Fresno State	Catheys Valley, Calif.
61	Neal, Stephen	G	6-4	305	10/9/1976	8	Cal State-Bakersfield	San Diego, Calif.
60	Ohrnberger, Rich	OL	6-2	300	2/14/1986	R	Penn State	East Meadow, N.Y.
76	Vollmer, Sebastian	OL	6-8	315	7/10/1984	R	Houston	Kaarst, Germany
QUAR	TERBACK (2)							
12	Brady, Tom	QB	6-4	225	8/3/1977	10	Michigan	San Mateo, Calif.
8	Hoyer, Brian	QB	6-2	215	10/13/1985	R	Michigan State	North Olmstead, Ohio
WIDE	RECEIVER (6)							
88	Aiken, Sam	WR	6-2	215	12/14/1980	7	North Carolina	Kenansville, N.C.
11	Edelman, Julian	WR	6-0	198	5/22/1986	R	Kent State	Redwood City, Calif.
81	Moss, Randy	WR	6-4	210	2/13/1977	12	Marshall	Rand, W. Va.
18	Slater, Matthew	WR	6-0	200	9/9/1985	2	UCLA	Anaheim, Calif.
15	Stanback, Isaiah	QB/WR	6-2	208	8/16/1984	3	Washington	Seattle, Wash.
83	Welker, Wes	WR	5-9	185	5/1/1981	6	Texas Tech	Oklahoma City, Okla.
	ING BACK (5)				( )= (= = = -			
33	Faulk, Kevin	RB	5-8	202	6/5/1976	11	Louisiana State	Carencro, La.
42	Green-Ellis, BenJarvus	RB	5-11	215	7/2/1985	2	Mississippi	New Orleans, La.
39	Maroney, Laurence	RB	5-11	220	2/5/1985	4	Minnesota	St. Louis, Mo.
34	Morris, Sammy	RB	6-0	220	3/23/1977	10 12	Texas Tech	San Antonio, Texas Bollo Clado, Ela
21 <b>TIGHT</b>	Taylor, Fred • END (2)	RB	6-1	228	1/27/1976	12	Florida	Belle Glade, Fla.
		TE	60	250	11/10/1070	0	Michigan State	St Albans N.V
86 84	Baker, Chris Watson, Benjamin	TE TE	6-3 6-3	258 255	11/18/1979 12/18/1980	8 6	Michigan State Georgia	St. Albans, N.Y. Rock Hill, S.C.
04	watson, benjanin	i E	0-3	200	SPECIALIST		ucui yia	
#	NAME	POS	НТ	wт	BORN	YR	COLLEGE	H.S. HOMETOWN
	ALISTS (3)	100			Donn		0011101	
3	Gostkowski, Stephen	К	6-1	215	1/28/1984	4	Memphis	Madison, Miss.
6	Hanson, Chris	P	6-2	202	10/25/1976	11	Marshall	Sharpsburg, Ga.
47	Ingram, Jake	LS	6-3	235	10/23/1985	R	Hawaii	Mililani, Hawaii
					RESERVE/INJU			
# NAME POS HT WT BORN YR COLLEGE H.S. HOMETOWN								
	RESERVE/INJURY (4)							
66	Bussey, George	OL	6-3	305	10/24/1984	R	Louisville	Louisville, Ky.
98	Crable, Shawn	LB	6-5	243	12/26/1984	2	Michigan	Massillon, Ohio
53	McKenzie, Tyrone	LB	6-2	240	12/11/1985	R	South Florida	Riverview, Fla.
35	Taylor, Chris	RB	6-0	224	11/7/1983	4	Indiana	Memphis, Tenn.
				ŀ	RESERVE/MILIT	TARY (	3)	
#	NAME	POS	HT	WT	BORN	YR	COLLEGE	H.S. HOMETOWN
RESERVE/MILITARY (2)								
15	Barnes, Tyree	WR	6-0	196	4/15/1986	R	Navy	Hampton, Va.
44	Kettani, Eric	RB	5-11	235	3/26/1987	R	Navy	Kirtland, Ohio
15	White, Shun	WR	5-8	195	12/9/1985	R	Navy	Memphis, Tenn.



## **How The Patriots Were Built**

UPDATED: November 24, 2009

<u>YEAR</u> 1999	DRAFTEES (26) Kevin Faulk (2)	VETERAN FREE AGENTS (14)	WAIVERS (2) / <u>TRADES (3)</u>	ROOKIE AND FIRST-YEAR <u>FREE AGENTS (8)</u>
2000	Tom Brady (6b)			
2001	Matt Light (2)			Stephen Neal (fa)
2002	Jarvis Green (4b)			
2003	Ty Warren (1) Dan Koppen (5)			
2004	Vince Wilfork (1a) Benjamin Watson (1b)			Eric Alexander (fa)
2005	Logan Mankins (1) Nick Kaczur (3b) James Sanders (4)			Mike Wright (fa)
2006	Laurence Maroney (1) Stephen Gostkowski (4b)			Pierre Woods (fa)
2007	Brandon Meriweather (1)	Chris Hanson (fa)(NO) Sammy Morris (5)(MIA) Adalius Thomas (6)(BAL)	Randy Moss (1)(tr-OAK) Wes Welker (fa)(tr-MIA)	
2008	Jerod Mayo (1) Terrence Wheatley (2) Jonathan Wilhite (4) Matthew Slater (5)	Sam Aiken (4)(BUF) Dan Connolly (fa)(JAX)	Mark LeVoir (fa) (W-STL)	BenJarvus Green-Ellis (fa) Gary Guyton (fa)
2009	Pat Chung (2a) Ron Brace (2b) Darius Butler (2c) Sebastian Vollmer (2d) Rich Ohrnberger (4) Jake Ingram (6a) Myron Pryor (6b) Julian Edelman (7a)	Chris Baker (3)(NYJ) Tully Banta-Cain (7)(SF) Leigh Bodden (fa)(DET) Brandon McGowan (fa)(CHI) Rob Ninkovich (fa) Junior Seau (1) SD Shawn Springs (1)(WAS) Isaiah Stanback (4) (DAL) Fred Taylor (1)(JAX)	Derrick Burgess (3) (tr-OAK) Bret Lockett (fa) (W-CLE) RESERVE/INJURED (5) George Bussey Shawn Crable Tyrone McKenzie Brandon Tate Chris Taylor RESERVE/INLITARY (3)	Kyle Arrington (fa) Brian Hoyer (fa)
	NOTE: Team in parenthe (#) – indicates round draf (fa) – indicates non-drafte		Tyree Barnes (fa) Eric Kettani (fa) Shun White (fa)	



## **2009 TRANSACTIONS**

UPDATED: November 24, 2009

OFDATED. N	overnber 24, 2007				
JANUARY, 20 1/27/2009	09 Reese, Floyd	Hired as Senior Football Advisor		Lenon, Paris Perez, Aaron	Signed as Unrestricted Free Agent (DET) Released
FEBRUARY, 2	009		-, -,		
2/3/2009	Boyer, Josh	Named Defensive Backs Coach	JUNE, 2009	)	
2/3/2009	O'Brien, Bill	Named Quarterbacks Coach	6/1/2009	Malone, Tom	Re-signed
2/3/2009	O'Brien, Scott	Hired as Special Teams Coach		Pass, Patrick	Signed as a Veteran Free Agent (NYG)
2/5/2009	Cassel, Matt	Designated Franchise Player		Smith, Kenny	Released
2/12/2009	Ossenfort, Monti	Named National Scout		Craig, Angelo	Released
2/12/2009	Robinson, Jon	Named Director of College Scouting		Cuff, Omar	Released
2/12/2009	Waldron, Shane	Named Tight Ends Coach		McClinton, Marcus	Released
2/17/2009	Washington, Kelley	Released		Pass, Patrick	Released
2/17/2009	Yates, Billy	Released		Ohrnberger, Rich	Signed/Draft Choice
2/18/2009	Banta-Cain, Tully	Signed as Veteran Free Agent (SF)	6/16/2009	Appleby, Antonio	Released
2/18/2009	Listorti, Brad	Signed as First-Year Free Agent (NYJ)			
2/20/2009 2/25/2009	Yates, Billy Licht, Jason	Re-Signed Hired as Director of Pro Personnel	JULY, 2009	Putlor Darius	Signad/Draft Chaica
2/25/2009		Hired as Receivers Coach		Butler, Darius Richard, Darryl	Signed/Draft Choice Signed/Draft Choice
2/27/2009	Taylor, Fred	Signed as Veteran Free Agent (JAX)		Brace, Ron	Signed/Draft Choice
2/27/2009	Robertson, Darrell	Released		Vollmer, Sebastian	Signed/Draft Choice
2/28/2009	Cassel, Matt	Traded to Kansas City		Tate, Brandon	Signed/Draft Choice
2/28/2009		Traded to Kansas City		Bussey, George	Signed/Draft Choice
2/20/2005	vidbel, mike			Pryor, Myron	Signed/Draft Choice
MARCH, 2009	)			Edelman, Julian	Signed/Draft Choice
3/2/2009		Signed as Veteran Free Agent (NYJ)		Ortiz, Robert	Released
3/2/2009	Hochstein, Russ	Re-Signed		Barnes, Tyree	Placed on Reserve/Military
3/5/2009	Alexander, Eric	Re-Signed		Kettani, Eric	Placed on Reserve/Military
3/5/2009	Hanson, Chris	Re-Signed		Chung, Pat	Signed/Draft Choice
3/5/2009	Lewis, Greg	Acquired Via Trade (PHI)		Spann, Antwain	Released
3/5/2009	Sanders, James	Re-Signed		Jones, Herana-Daze	Signed
3/10/2009	Hodel, Nathan	Signed as Veteran Free Agent (ARZ)		Porter, Jermail	Released
3/11/2009	Bodden, Leigh	Signed as Veteran Free Agent (DET)		Ingram, Jake	Signed/Draft Choice
3/11/2009	Springs, Shawn	Signed as Veteran Free Agent (WAS)		Love, Jamar	Released
3/16/2009	Johnson, Al	Signed as Veteran Free Agent (MIA)	772572005	Love, Sundi	Released
3/16/2009	Britt, Wesley	Re-Signed	AUGUST, 2009	)	
3/16/2009	Ventrone, Ray	Re-Signed		Malone, Tom	Released
3/16/2009	Williams, Tank	Re-Signed		Love, Jamar	Signed
3/16/2009	Wright, Mike	Re-Signed		Ninkovich, Rob	Signed
3/19/2009	Galloway, Joey	Signed as Veteran Free Agent (TB)		Redd, Vince	Released
3/23/2009	Duckett, Damane	Signed as Veteran Free Agent (SF)		Walter, Andrew	Signed
-,,		<u>-</u>		Gutierrez, Matt	Released
APRIL, 2009				Burgess, Derrick	Acquired Via Trade (OAK)
4/21/2009	Woods, Pierre	Re-Signed		Johnson, Al	Released
4/23/2009	Smith, Kenny	Re-Signed		Taylor, Chris	Signed
4/25/2009	Chung, Patrick	Drafted		Smith, Le Kevin	Traded to Denver for undisclosed draft p
4/25/2009	Brace, Ron	Drafted		White, Shun	Placed on Reserve/Military
4/25/2009	Butler, Darius	Drafted	8/18/2009	Rogers, Roderick	Signed
4/25/2009	Vollmer, Sebastian	Drafted		Richardson, Mike	Released
4/26/2009	Tate, Brandon	Drafted	8/23/2009	DeVree, Tyson	Released
4/26/2009	McKenzie, Tyrone	Drafted	8/25/2009	Hochstein, Russ	Traded to Denver for undisclosed draft p
4/26/2009	Ohrnberger, Rich	Drafted	8/25/2009	McKenzie, Tyrone	Signed/Draft Choice
4/26/2009	Bussey, George	Drafted	8/25/2009	Williams, Tank	Released
4/26/2009	Ingram, Jake	Drafted	8/26/2009	Ortiz, Robert	Signed
4/26/2009	Pryor, Myron	Drafted	8/31/2009	Bruschi, Tedy	Announced his Retirement
4/26/2009	Edelman, Julian	Drafted		Hodel, Nathan	Released
4/26/2009	Richard, Darryl	Drafted	8/31/2009	O'Connell, Kevin	Released
4/26/2009	Hobbs, Ellis	Traded to Philadelphia		LeVoir, Mark	Placed on Reserve/P.U.P.
4/29/2009	Ruud, Bo	Released		McKenzie, Tyrone	Placed on Reserve/Injured (knee)
4/30/2009	Smith, Alex	Acquired Via Trade (TB)	8/31/2009	Tate, Brandon	Placed on Reserve/N.F.I.
4/30/2009	Appleby, Antonio	Signed as Rookie Free Agent			
4/30/2009	Hoyer, Brian	Signed as Rookie Free Agent	SEPTEMBER, 2		
4/30/2009	Love, Jamar	Signed as Rookie Free Agent		Ciurciu, Vinny	Released
4/30/2009	McClinton, Marcus	Signed as Rookie Free Agent		Ortiz, Robert	Released
4/30/2009	Porter, Jermail	Signed as Rookie Free Agent		Rogers, Roderick	Released
				Walter, Andrew	Released
MAY, 2009				Williams, Stephen	Released
5/4/2009	Ciurciu, Vinny	Signed as Veteran Free Agent (MIN)		Yates, Billy	Released
5/4/2009	Williams, Stephen	Signed as Veteran Free Agent (CAR)		Adams, Titus	Released
5/4/2009	Cuff, Omar	Signed as First-Year Free Agent (TB)		Britt, Wesley	Released
5/4/2009	Ortiz, Robert	Re-Signed as First-Year Free Agent		Bussey, George	Placed on Reserve/Injured (knee)
5/4/2009	Barnes, Tyree	Signed as Rookie Free Agent		Crable, Shawn	Placed on Reserve/Injured (groin)
5/4/2009	Kettani, Eric	Signed as Rookie Free Agent		Jones, Herana-Daze	Released
5/4/2009	Perez, Aaron	Signed as Rookie Free Agent		Lenon, Paris	Released
5/4/2009	White, Shun	Signed as Rookie Free Agent		Love, Jamar	Released
5/5/2009	McGowan, Brandon	Signed as Unrestricted Free Agent (CHI)		Nunn, Terrence	Released
5/5/2009	Malone, Tom	Released		O'Callaghan, Ryan	Released
	Nunn, Terrence	Signed as Rookie Free Agent	9/5/2009	Richard, Darryl	Released
5/11/2009			0/5/2000	Consider Aller	Deleased
5/26/2009	Duckett, Damane	Released		Smith, Alex	Released
				Smith, Alex Taylor, Chris	Released Placed on Reserve/Injured (shoulder)

K) ndisclosed draft pick ary disclosed draft pick ent ed (knee)



## 2009 TRANSACTIONS

#### SEPTEMBER, 2009

9/5/2009	Ventrone, Ray	Released
9/5/2009	Thomas, David	Traded to N.O. for an undisclosed draft pick
9/5/2009	Matthews, Michael	Acquired via trade (NY Giants)
9/6/2009	Seymour, Richard	Traded to Oak. for an undisclosed draft pick
9/6/2009	Simmons, Kendall	Signed
9/7/2009	Adams, Titus	Signed to the Practice Sqaud
9/7/2009	Brown, Patrick	Signed to the Practice Sqaud
9/7/2009	Grady, Adrian	Signed to the Practice Sqaud
9/7/2009	Terrence Nunn	Signed to the Practice Sqaud
9/7/2009	Darryl Richard	Signed to the Practice Sqaud
9/7/2009	Stanback, Isaiah	Signed to the Practice Sqaud
9/7/2009	Willingham, DeAngel	o Signed to the Practice Sqaud
9/7/2009	Lockett, Bret	Claimed off waivers from Cleveland
9/7/2009	Lewis, Greg	Released
9/8/2009	Agnone, Robbie	Signed to the Practice Sqaud
9/21/2009	Willingham, DeAngel	o Released from the Practice Squad
9/21/2009	Arrington, Kyle	Signed to the Practice Sqaud
9/22/2009	Burgess, Prescott	Acquired via trade (Baltimore)
9/22/2009	Wendell, Ryan	Released
9/24/2009	Wendell, Ryan	Signed to the Practice Sqaud
9/24/2009	Brown, Patrick	Released from the Practice Squad
9/28/2009	Sands, Terdell	Signed
9/28/2009	Burgess, Prescott	Released
9/30/2009	Burgess, Prescott	Signed to the Practice Sqaud
9/30/2009	Grady, Adrian	Released from the Practice Squad

#### OCTOBER, 2009

10/7/2009Davis, BruceSigned to the Practice Squad10/14/2009Seau, JuniorSigned10/14/2009Sands, TerdellReleased10/20/2009Galloway JoeyReleased10/20/2009Matthews, MichaelReleased10/25/2009LeVoir, MarkActivated to 53-man roster10/25/2009Tate, BrandonActivated to 53-man roster

#### NOVEMBER, 2009

11/3/2009 11/3/2009 11/6/2009 11/8/2009 11/10/2009 11/14/2009 11/14/2009	Myers, Rob Agnone, Robbie Simmons, Kendall Arrington, Kyle Williams, Thomas Tate, Brandon Stanback, Isaiah	Signed to the practice squad Placed on practice squad/injured (shoulder) Released Signed from the practice squad Signed to the practice squad Placed on Reserve/Injured (knee) Signed from the practice squad
11/17/2009	Grady, Adrian	Signed to the practice squad

		וואחררופו	או הרחדוו הו	илт
		UNUFFILI	AL DEPTH CH	1AK I
	Unofficial depth cha		media relations, Novembe	r 24, 2009
WR:	83 Wes Welker	88 Sam Aiken	18 Matthew Slater	
LT:	72 Matt Light	76 Sebastian Vollmer		
LG:	70 Logan Mankins	63 Dan Connolly		
C:	67 Dan Koppen	63 Dan Connolly		
RG:	61 Stephen Neal	60 Rich Ohrnberger		
RT:	77 Nick Kaczur	64 Mark LeVoir	76 Sebastian Vollmer	
TE	84 Benjamin Watson	86 Chris Baker		
WR:	81 Randy Moss	11 Julian Edelman	15 Isaiah Stanback	
QB:	12 Tom Brady	<u>8</u> Brian Hoyer	15 Isaiah Stanback	
RB:	39 Laurence Maroney	34 Sammy Morris	21 Fred Taylor	
RB:	33 Kevin Faulk	42 BenJarvus Green-E		
LE:	94 Ty Warren	91 Myron Pryor	ENSE	
NT:	75 Vince Wilfork	99 Mike Wright	92 Ron Brace	
RE:	97 Jarvis Green	91 Myron Pryor		
OLB	95 Tully Banta-Cain	58 Pierre Woods	50 Rob Ninkovich	
ILB:	51 Jerod Mayo	52 Eric Alexander		
ILB:	59 Gary Guyton	55 Junior Seau		
OLB	96 Adalius Thomas	53 Derrick Burgess		
LCB:	29 Shawn Springs	22 Terrence Wheatley	28 Darius Butler	
RCB	23 Leigh Bodden	24 Jonathan Wilhite	27 Kyle Arrington	
SS:	31 Brandon Meriweather	25 Pat Chung		
FS:	30 Brandon McGowan	36 James Sanders	<u>38 Bret Lockett</u> TEAMS	
K:	3 Stephen Gostkowski	6 Chris Hanson		
P:	6 Chris Hanson	3 Stephen Gostkowsk	ki	
H:	6 Chris Hanson	<u>8 Brian Hoyer</u>		
PR:	83 Wes Welker	33 Kevin Faulk	22 Terrence Wheatley	
KR:	18 Matthew Slater	39 Laurence Maroney	28 Darius Butler	
LS:	<u>47</u> Jake Ingram			
Leiah	Bodden	PRONUNCIA BOD-in	TION GUIDE Mark LeVoir	la-VORE
Steph	ien Gostkowski	gust-OW-ski	Jerod Mayo	je-ROD
Nick Kaczur KĂ-zur Adalius Thomas ah-DAY-lus Dan Koppen COPE-en				
Dann				