

### NEW ENGLAND PATRIOTS

GILLETTE STADIUM \* ONE PATRIOT PLACE \* FOXBOROUGH, MA 02035 \* 508.384.4203 Pax: 508.543.9053 \* www.patriots.com \* http://media.patriots.com

### **PATRIOTS RETURN HOME TO FACE PANTHERS**

#### MEDIA SCHEDULE WEDNESDAY, DECEMBER 9 10:50 -11:10 a.m. Bill Belichick Press Conference 11:10 -11:55 a.m. Open Locker Room 1:05 p.m. Practice Availability 2:20 p.m. Carolina Player Conf. Call John Fox Conf. Call 2:35 p.m. THURSDAY, DECEMBER 10 11:10 - 11:55 a.m. Open Locker Room Approx. 1:00 p.m. Practice Availability FRIDAY, DECEMBER 11 11:30 a.m. Practice Availability 1:15 - 2:00 p.m. **Open Locker Room** 2:00 - 2:15 p.m. **Bill Belichick Press Conference** 2009 PATRIOTS SCHEDULE **REGULAR SEASON (7-5)** Buffalo Mon., Sept. 14 w 25-24 Sun., Sept. 20 at N.Y. Jets 9-16 L Sun., Sept. 27 Atlanta w 26-10 Sun., Oct. 4 Baltimore w 27-21 Sun., Oct. 11 at Denver L ot 17-20 Sun., Oct. 18 Tennessee 59-0 w Sun., Oct. 25 # w 35-7 Tampa Bay Sun., Nov. 1 BYE WEEK Sun., Nov. 8 Miami w 27-17 34-35 Sun., Nov. 15 at Indianapolis L Sun., Nov. 22 N.Y. Jets w 31-14 Mon., Nov. 30 at New Orleans L 17-38 Sun., Dec. 6 at Miami L 21-22 Sun., Dec. 13 Carolina 1:00\* FOX\* Sun., Dec. 20 Buffalo 1:00\* CBS\* at 1:00\* CBS\* Sun., Dec. 27 Jacksonville Sun., Jan. 3 at Houston 1:00\* CBS\* #Wembley Stadium, London, England AFC STANDINGS AFC East W L T Pct. PA PF PATRIOTS 5 0 .583 328 224 Miami Dolphins 6 0 .500 278 296 6 New York Jets 6 0 .500 249 208 6 Buffalo Bills 8 0.333 199 261 AFC North w T Pct. PF PA Cincinnati Bengals 3 0 .750 254 187 9 Baltimore Ravens 6 6 0 .500 271 215 Pittsburgh Steelers 6 0.500 272 231 6 0

Cleveland Browns	1	11	0	.083	145	309
AFC South	w	L	т	Pct.	PF	PA
Indianapolis Colts	12	0	0	1.000	331	201
Jacksonville Jaguars	7	5	0	.583	225	273
Tennessee Titans	5	7	0	.417	246	316
Houston Texans	5	7	0	.417	277	266
AFC West	w	L	т	Pct.	PF	PA
San Diego Chargers	9	3	0	.727	312	219
Denver Broncos	8	4	0	.667	240	202
Oakland Raiders	4	8	0	.333	142	282
Kansas City Chiefs	3	9	0	.250	196	326

### NEW ENGLAND PATRIOTS (7-5) vs. CAROLINA PANTHERS (5-7)

Þ

Sunday, Dec. 13, 2009 \* Gillette Stadium (68,756) \* 1:00 p.m. EDT

The New England Patriots return to Gillette Stadium to face the Carolina Panthers for the first time since the 2005 season. Carolina will be making its first regular-season appearance at Gillette Stadium. The Panthers are the only team that has not played the Patriots in a regular-season game at Gillette Stadium. The Panthers visited the Patriots in a preseason matchup at Gillette Stadium in 2002.

Since the beginning of December 2003, the Patriots have compiled a 24-3 record in the 12<sup>th</sup> month, achieving the NFL's best December record over that period. The Patriots are 14-1 at Gillette Stadium in December.

### NFL'S TOP DECEMBER RECORDS SINCE 2003

Rk	Team	Record	Rk	Team	Record
1	New England Patriots	24-3	4	Philadelphia Eagles	19-8
2	San Diego Chargers	22-6	5T	Pittsburgh Steelers	18-9
3	Indianapolis Colts	20-7	5T	Carolina Panthers	18-9
BROADCAST INFORMATION					

<u>TELEVISION:</u> This week's game will be broadcast to a regional audience by FOX and can be seen in Boston on WFXT-TV Channel 25. Kenny Albert will handle play-by-play duties with **Daryl Johnston** providing color. Tony Siragusa will be the sideline reporter.

**<u>RADIO:</u>** 98.5 FM, The Sports Hub, is the flagship station for the **Patriots Radio Network**. A complete listing of the network's 36 stations can be found in this press release. Play-by-play broadcaster **Gil Santos** is in his 33rd season as the voice of the Patriots and will call the action along with Patriots Hall of Famer **Gino Cappelletti**. Santos and Cappelletti are celebrating their 26th season as a tandem.

### PATRIOTS MEDIA WEBSITE

The Patriots' media-only website, located at <u>http://media.patriots.com</u>, will be updated for registered users throughout the season with all the latest media information, schedules, rosters and press releases. The media site also serves as the team's primary credentialing system.

### STRONG IN THE SECOND HALF

Since 2001, New England has done a remarkable job of finishing the season strong, compiling a 72-20 (.783) record after Nov. 1, including playoff games.

PATRIOTS BEFORE AND AFTER NOV. 1, SINCE 2001					
Season	<u>Pre-11/1</u>	Post-11/1	<b>Totals</b>	December	
2001	3-4	11-1	14-5	4-0	
2002	3-4	6-3	9-7	2-2	
2003	6-2	11-0	17-2	4-0	
2004	6-1	11-1	17-2	3-1	
2005	4-3	7-4	11-7	4-0	
2006	6-1	8-4	14-5	4-1	
2007	8-0	10-1	18-1	5-0	
2008	5-2	6-3	11-5	4-0	
2009	5-2	2-3	7-5	0-1	
Totals	46-19 (.708)	72-20 (.783)	118-39 (.752	2) 30-5 (.857)	
NOTE	: Includes Regular	Season and Pla	nyoffs		
		MEDIA C	ONTACTS		
	PATRIOTS N	IEDIA RELATIO	ONS OFFICE:	508-384-4203	
Stacey Jam	esVice Presid	lent of Media Re	elations stace	yj@patriots.com	508-384-9105
Aaron Salki	n Asst. Dire	ctor of Media R	elations <u>aaro</u>	ns@patriots.com	508-326-6870

 Aaron Salkin
 Asst. Director of Media Relations..aarons@patriots.com
 508-326-6870

 Scott Barboza
 Media Relations Assistant
 scottb@patriots.com
 508-384-9195

 Christy Berkery
 Media Relations Assistant
 christyb@patriots.com
 508-549-0518

 Tara Bertrand
 Administrative Assistant
 tarab@patriots.com
 508-384-4311

 Jeff Cournoyer
 Dir. of Corporate Communications
 jeffco@patriots.com
 508-549-0492



### PATRIOTS VS. PANTHERS

### SERIES HISTORY

The Patriots and Panthers will meet for just the fourth time in the regular season and the first time since the 2005 season. While the overall series is tied at 2-2, Carolina leads the regular-season series with a 2-1 record. The 2005 meeting was the first since the two met in Super Bowl XXXVIII when New England scored a 32-29 victory.



The Patriots-Panthers Super Bowl is widely believed to be among the most entertaining Super Bowls ever played, as the Panthers took a fourth-quarter lead only to see the Patriots came up with a game-winning field goal to clinch the see-saw battle in the final seconds.

In the 2005 meeting, Carolina beat New England 27-17 in



Charlotte. After that loss, the Patriots won 17 regular-season games against NFC opponents until losing to the Saints two weeks ago.

The series dates back to 1995, when the Panthers claimed a 20-17 win at Foxboro Stadium in their inaugural season. The two teams have also played six times

in the preseason, with the Patriots holding a 4-2 lead in those games.

#### Regular Season – New England 1, Carolina 2

Date	Result	Score	H/A	Stadium
10/29/95	L	17-20	Н	Foxboro Stadium
01/06/02	W	38-6	Α	Ericsson Stadium
9/18/05	L	17-27	Α	Bank of America Stadium

### Postseason – New England 1, Carolina 0

PO	siseason	- New Er	ngiano i,	Carolina U
Date	Result	Score	H/A	Stadium
02/01/04*	W	32-29	N	Reliant Stadium
* = Super Bowl XXX	VIII in Houston,	Texas		
Overall Rec	ord (inclu	uding plag	yoffs)	
Record in Fo	xborough			0-1
Record in Ch	arlotte			1-1
Record in Ho	uston			1-0
Total Points	in the Serie	es	Patri	ots 104, Panthers 82
Patriots' Larg	jest Margir	n of Victory	/	32 points (01/06/02)
Patriots' Larg	jest Margir	n of Defeat	t	10 points (09/18/05)
Highest Com	bined Poin	t Total		61 points (02/01/04)
Lowest Com	pined Poin	t Total		37 points (10/29/95)
Games Decid	led by Sev	en or Few	er Points .	
Games Decid	led by 21 o	or More Po	ints	

Current Win Streak .....Carolina, one game

### PATRIOTS VS. NFC

The Patriots have been successful against NFC teams in recent seasons, compiling a 30-5 (.857) regular-season record against the conference since 2001. Including the postseason, the Patriots are 33-6 (.846) against the NFC with a 3-1 Super Bowl record since 2001.

The Patriots are 2-1 so far in 2009 against the NFC following a 26-10 win over Atlanta on Sept. 27 at Gillette Stadium, a 35-7 win vs. Tampa Bay on Oct. 25 in London, and a 38-17 loss at New Orleans on Nov. 30. The Patriots hold an all-time mark of 21-14 (including postseason) against the four teams that make up the NFC South.

### LAST MEETING: PANTHERS 27, PATRIOTS 17

Sept. To, 2005 🗛 barr		ienca s	lauluili	AII. 7.	5,520)
	1	2	3	4	Final
New England Patriots	7	0	10	0	— 17
Carolina Panthers	7	10	3	7	— 27

The Patriots dropped their first game of the 2005 campaign, falling to the Panthers in Charlotte, 27-17. The New England defense played solidly against the Panthers' passing attack, holding Carolina signal caller Jake Delhomme to just a 42.3 percent completion rate (11-26) and 154 yards with an interception. But Panthers running back Stephen Davis scored three touchdowns and Carolina forced two costly Patriots turnovers to provide the difference in the game.

The Patriots got on the board first, taking a 7-0 lead on a 1-yard touchdown pass from Tom Brady to Daniel Graham. The play was set up by a 71-yard catch-and-run play by Troy Brown, the longest Patriots reception in nearly two seasons. The New England lead was short-lived, however, as the Panthers offense came out firing on the ensuing drive. Delhomme completed back-to-back passes of 23 and 41 yards to set up the first of Davis' three 1-yard touchdown runs, tying the score at seven with 1:20 left in the first quarter.

In the second stanza, the Patriots appeared poised to counterpunch as Brady led a drive that reached the Panthers' 23-yard line. But following a 10-yard holding penalty, Brady was picked off by Panthers linebacker Will Witherspoon to end the scoring threat. Carolina took advantage, seizing the lead on the ensuing possession as a 51-yard field goal by John Kasay put the Panthers ahead, 10-7. With the momentum now on Carolina's side, the Panthers stopped the Patriots' next offensive possession, setting up a Patriots punt that was returned by Chris Gamble for a 76-yard gain that gave Carolina possession on the New England 13-yard line. Four plays later, Davis' second 1-yard scoring scamper gave the Panthers a 17-7 lead that they took into halftime.

Carolina got the ball to begin the second half and used another long Kasay field goal (52 yards) to take a 20-7 lead. The Patriots then set into motion a sequence of events that got them back into the game, as a 45-yard field goal by Adam Vinatieri made the score 20-10, and a 24-yard interception return for a touchdown by Mike Vrabel cut the gap to 20-17 with 6:08 left in the third quarter. New England stopped the Panthers' next offensive bid to get the ball back with a chance to tie or take the lead, but the Panthers' Mike Rucker sacked Brady and caused a fumble that was recovered by Julius Peppers at the Patriots' 12yard line. Five plays later, Davis plunged into the end zone for a third time to make the score 27-17 with 14 seconds elapsed in the final quarter.

Neither team could move the ball into its opponent's territory for much of the final quarter until the Patriots broke onto Carolina's side of the field with around three minutes to play, trailing by 10 points. New England made it as far as the Carolina 32-yard line, but a fumble by Benjamin Watson with 2:17 left in the game was recovered by the Panthers' Dan Morgan. Carolina was able to keep the ball and run out the clock to score the victory.

### THIS WEEK IN PATRIOTS HISTORY DECEMBER 10-16

**Dec. 12, 1982** — The Patriots defeated the Miami Dolphins, 3-0, in the "Snow Plow Game" at Schaefer Stadium. Prior to John Smith's 33-yard field goal – the only points of the game – stadium worker Mark Henderson used a John Deere tractor to brush off a clean kicking surface on the turf. The tractor is currently on display at the Hall at Patriots Place presented by Ratheon.

**Dec. 15, 1996** — The Patriots clinched the 1996 AFC East title, earning their first division championship since 1985. New England would go on to win their second AFC Championship.

**Dec. 12, 2004** — The Patriots clinched the 2004 AFC East title with a 35-28 win over the Cincinnati Bengals at Gillette Stadium.



# Patriots vs. Panthers

TALE OF THE TAPE					
2009 Regular Season	New England	Carolina			
Record	7-5	5-7			
Divisional Standings	1st	3rd			
Total Yards Gained	4,975	3,852			
Total Offense (Rank)	414.6 (2)	321.0(22)			
Rush Offense	113.0 (17)	151.9 (3)			
Pass Offense	301.6 (2)	169.1 (27)			
Points Per Game	27.3	17.9			
Total Yards Allowed	3,863	3,909			
Total Defense	321.9 (11)	325.8 (13)			
Rush Defense	107.9 (15)	133.3 (26)			
Pass Defense	214.0 (14)	192.4 (5)			
Points Allowed/Game	18.7	21.8			
Possession Avg.	33:45	27:24			
Sacks Allowed/Yards Lost	16/90	26/212			
Sacks Made/Yards	20/154	23/126			
Passing TD/Int (off.)	22/10	8/20			
Passing TD/Int (def.)	21/14	12/17			
Total Touchdowns Scored	38	23			
Penalties Against/Yards	65/601	66/508			
Punts/Avg.	45/40.4	53/44.8			
Field Goals Made/Att.	21/26	16/20			
Takeaway/Giveaway Ratio	+9	-6			
CON	INECTIONS				

Patriots FS Brandon McGowan and Panthers S Chris Harris, CB Dante Wesley and WR Muhsin Muhammad played together for the Chicago Bears in 2006.

- Panthers DE Tyler Brayton and Patriots WR Randy Moss and LB Derrick Burgess were teammates on the Oakland Raiders from 2005-06.
- Patriots LB Adalius Thomas and Panthers G Keydrick Vincent were teammates on the Baltimore Ravens from 2005-06.
- In 2004, Patriots WR Wes Welker, RB Sammy Morris, LB Junior Seau and Panthers QB A.J. Feeley were teammates on the Miami Dolphins.
- Feeley and Panthers DT Hollis Thomas also played on the Philadelphia Eagles with Patriots LB Derrick Burgess from 2001-02.
- Patriots LB Rob Ninkovich and Panthers LB Kelvin Smith played on the Miami Dolphins in 2007.
- Ninkovich was also teammates with Hollis Thomas on the New Orleans Saints in 2006 and 2008.
- Patriots SS Brandon Meriweather and Panthers LB Jon Beason were teammates at the University of Miami from 2003-06. Patriots NT Vince Wilfork was also on the team in 2003.
- Patriots rookie OL Rich Ohrnberger and Panthers LB Dan Connor were teammates at Penn State from 2004-07.
- Patriots OL Mark LeVoir and Panthers LS J.J. Jansen were teammates at Notre Dame in 2005.
- Patriots G Logan Mankins, S James Sanders and Panthers CB Richard Marshall played together for Fresno State from 2003-04.
- Patriots WR/special teamer Sam Aiken and Panthers DE Julius Peppers were teammates at North Carolina from 1999-2001.
- Patriots rookie S Patrick Chung was teammates at Oregon with Panthers RB Jonathan Stewart and Panthers TE Dante Rosario and T Geoff Schwartz from 2004-06.
- Patriots WR Sam Aiken and Panthers DE Hilee Taylor were teammates at North Carolina.
- Patriots LB Derrick Burgess and Panthers G Keydrick Vincent were teammates at Mississippi from 1997-2000.
- Patriots K Stephen Gostkowski and Panthers RB DeAngelo Williams played four years together at Memphis, 2001-05.

### CONNECTIONS (continued)

- Patriots DL Myron Pryor and Panthers OT Garry Williams were teammates at Kentucky from 2005-08.
- Patriots Special teams Coach Scott O'Brien served as Asst. Head Coach/Special Teams for the Panthers from 1999-2004.
- Panthers Offensive Coordinator Jeff Davidson was a member of the New England Patriots coaching staff from 1997-2004.
- Panthers Strength and Conditioning Coach Jerry Simmons was a member of the Patriots staff from 1988-90.

### PATRIOTS AGAINST FIRST TIME VISITORS

The Panthers will make their first regular-season appearance at Gillette Stadium, becoming the 31<sup>st</sup> different opponent to travel to the Patriots' state-of-the-art facility for a regular-season or playoff game. The Patriots are 26-4 against first-time visitors. The Patriots are 22-1 in the last 23 games, including a 10-game winnings steak.

### FIRST-TIME VISITORS TO GILLETTE STADIUM (26-4)

	(Regular-season and playof	ff games)	
Date	Opponent	W/L	Score
09/09/02	Pittsburgh Steelers	W	30-14
09/22/02	Kansas City Chiefs	W ot	41-38
10/13/02	Green Bay Packers	L	10-28
10/27/02	Denver Broncos	L	16-24
11/24/02	Minnesota Vikings	W	24-17
12/08/02	Buffalo Bills	W	27-17
12/22/02	New York Jets	L	17-30
12/29/02	Miami Dolphins	W ot	27-24
10/05/03	Tennessee Titans	W	38-30
10/12/03	New York Giants	W	17-6
10/26/03	Cleveland Browns	W	9-3
11/16/03	Dallas Cowboys	W	12-0
12/14/03	Jacksonville Jaguars	W	27-13
01/19/04*	Indianapolis Colts	W	24-14
10/17/04	Seattle Seahawks	W	30-20
11/28/04	Baltimore Ravens	W	24-3
12/12/04	Cincinnati Bengals	W	35-28
01/02/05	San Francisco 49ers	W	21-7
09/08/05	Oakland Raiders	W	30-20
10/02/05	San Diego Chargers	L	17-41
11/20/05	New Orleans Saints	W	24-17
12/17/05	Tampa Bay Buccaneers	W	28-0
11/26/06	Chicago Bears	W	17-13
12/03/06	Detroit Lions	W	28-21
12/17/06	Houston Texans	W	40-7
10/28/07	Washington Redskins	W	52-7
11/25/07	Philadelphia Eagles	W	31-28
10/26/08	St. Louis Rams	W	23-16
12/21/08	Arizona Cardinals	W	47-7
09/27/09	Atlanta Falcons	W	26-10
*-AFC Championship G	ame		

### **DID YOU KNOW?**

The New England Patriots and the Carolina Panthers are two of only three NFL teams that are not named after a specific city or state. The other team is the Tampa Bay Buccaneers.

### 2009 HONORS AND AWARDS

### <u>QB Tom Brady</u>

- AFC Offensive Player of the Week (Wk. 1 vs. Buffalo)
- AFC Offensive Player of the Week (Wk. 6 vs. Tennessee)
- AFC Offensive Player of the Month (October)
- S Brandon Meriweather
- AFC Defensive Player of the Week (Wk. 7 at Tampa Bay)
- ESPN, Sports Illustrated and Pro Football Weekly midseason All-Pro

### <u>K Stephen Gostkowski</u>

• AFC Special Teams Player of the Week (Wk. 9 vs. Miami)

### Sports Illustrated midseason All-Pro

- <u>CB Leigh Bodden</u>
- AFC Defensive Player of the Week (Wk. 11 vs. New York Jets)



# <u>AST WEEK: PATRIOTS-DOLPHINS</u>

### DOLPHINS 22, PATRIOTS 21

December 6, 2009 ★ Land Shark Stadium					
	1	2	3	4	Final
New England Patriots	7	7	7	0	21
Miami Dolphins	3	10	9	3	22

The Miami Dolphins overcame a 14-0 first half deficit and edged out a 22-21 victory over the visiting New England Patriots. For the third time on the road in 2009, the Patriots lost after leading in the fourth quarter when they failed to hold a 21-19 lead late in the game.

QB Tom Brady completed 19-of-29 pass attempts for 352 yards with two touchdowns and two interceptions. Brady threw touchdown passes of 58-yards to WR Randy Moss and 81 yards to WR Sam Aiken, and also had a 58 yard completion to WR Wes Welker. However, New England twice failed to score inside the Miami 10-yard line. The Patriots were stopped on downs from the Miami 6-yard line early in the second quarter, and then Brady was intercepted in the end zone from the Miami 4-yard line in the fourth quarter.

Leading 21-19, the Patriots had a first-and-goal from the Miami 4-yard line with 10 minutes left, but Brady was intercepted in the end zone by rookie CB Vontae Davis on a pass intended for Moss. New England did stop the Dolphins on their next two drives, but each time the Patriots went three-and-out.

Miami started their game-winning drive at their own 26-yard line with 3:44 left to play. Faced with a fourth-and-six situation from the New England 41-yard line, Miami QB Chad Henne connected with WR Greg Camarillo for 13 yards to the Patriots 28-yard line. That play set up PK Dan Carpenter's 41-yard field goal that gave the Dolphins a 22-21 lead with just under a minute left in regulation. The Dolphins sealed the victory when LB Channing Crowder intercepted Brady at the Patriots 40-yard line with 35 seconds to play.

New England jumped to a 7-0 lead when Brady hit Moss for a 58-yard touchdown on the first drive of the game. After stopping Miami, the Patriots engineered a 13-play, 80-yard drive that was capped by a 6-yard touchdown run by RB Kevin Faulk on the first play of the second quarter to extend their lead to 14-0. After Miami closed the gap to 14-7, the Patriots had a great opportunity to increase their lead late in the second quarter when a 58-yard pass from Brady to Welker got the Patriots deep into Miami territory. After being faced with a fourth-down from the 6-yard line, head coach Bill Belichick elected to go for the first down. RB Sammy Morris was stopped short, and Miami took over with 1:55 to play.

The Dolphins executed a perfect two-minute situation to move to the New England 11-yard line where they kicked a field goal as time expired in the first half to make it 14-10 at the break. The Patriots opened the third quarter with another big play. Brady hit on a deep pass to Aiken, who broke a tackle on his way to an 81-yard touchdown and a 21-10 New England lead. Miami responded on the its next two drives with a field goal and a touchdown drive to make it 21-19 heading into the final guarter of play.

### BRADY REACHES THE 30,000-YARD MILESTONE

OB Tom Brady became the 31<sup>st</sup> player in NFL history to reach 30,000 passing yards. He entered the Miami game needing 268 yards to reach the milestone and went over the 30,000 mark on an 81-yard touchdown pass to WR Sam Aiken in the third quarter. Brady now has 30,084 yards passing for his career.

### BRADY HAS 7<sup>TH</sup> 300-YARD GAME IN 2009

Brady had his seventh 300-yard game in 2009 after finishing with 352 against Miami. The seven 300-yard games are second to the team-record eight that Brady had in 2007. The NFL record for most 300-yard games in a single season is 10 by Rich Gannon (2002) and Drew Brees (2008).

### BRADY COMPLETES TWO 58-YARD PASSES AND AN 81-YARD TOUCHDOWN PASS

Brady completed a 58-yard touchdown to WR Randy Moss in the first quarter, a 58-yard pass to WR Wes Welker in the second quarter and an 81-yard touchdown pass to WR Sam Aiken in the third quarter. It is the first time in his career that he has completed three passes of 50 yards or more in the same game. He has five games with two 50-yard completions, including one earlier this season. Brady had a 63-yard touchdown pass to Moss and a 55-yard completion to Moss at Indianapolis (11/15/09).

### BRADY'S 81-YD TD PASS IS HIS THIRD OF 80 OR

**MORE YARDS AND THIRD LONGEST OF CAREER** Brady's 81-yard touchdown pass to Aiken is his third touchdown pass of 80 or more yards and the third longest of his career, behind his 91-yard touchdown pass to WR David Patten at Indianapolis (10/21/01) and an 82-yard touchdown pass to WR Troy Brown at Miami (10/19/03).

### MOSS REACHES 1,000 RECEIVING YARDS

WR Randy Moss reached 1,000 receiving yards to join Jerry Rice (14 seasons) as the only players in NFL history with 10 seasons with 1,000 yards. He entered the Miami game with 992 receiving yards and went over 1,000 yards on a 58-yard touchdown reception in the first quarter. Moss now has 1,058 receiving yards for the year.

### MOSS AND WELKER GO OVER 1,000 YARDS FOR THE THIRD-STRAIGHT SEASON

WR Wes Welker gained 167 yards receiving against Miami to go over 1,000 yards for the season with 1,053 receiving yards. Last season, Moss and Welker became the first Patriots players to have back-to-back 1,000 yard seasons and have now stretched that to three straight 1,000-yard seasons. Moss had a team-record 1,493 yards in 2007 and 1,008 in 2008. Welker had 1,175 yards in 2007 and 1,165 yards in 2008.

### MOSS GOES LONG

Moss took over sole possession of second place on the NFL's list for most 50-yard touchdowns from scrimmage (rushing or receiving) with 28 on his 58-yard touchdown reception in the first quarter. Jerry Rice, who scored 36 such touchdowns in his career is the all-time leader.

#### CAREER 50-YARD TOUCHDOWNS

Jerry Rice	36
Randy Moss	28
Lance Alworth	27
Terrell Owens	26

WELKER HAS 9<sup>TH</sup> 10-PLUS RECEPTIONS GAME AND 5<sup>TH</sup> OF THE 2009 SEASON

Welker finished with 10 receptions for 167 yards. Welker had his ninth 10-plus reception game of his career and his fifth of the 2009 season. The NFL record for most 10-plus reception games in a season is seven, set by Houston's Andre Johnson in 2008.

### WELKER GOES OVER 100 YARDS

Welker went over 100 yards for the fourth time in 2009 when he finished with 10 receptions for 167 yards. The four 100-yard games match the total he had in 2007 and 2008. It is his 12<sup>th</sup> 100-yard game of his career. Welker's 167 yards are second to the career-high 192 receiving yards he had vs. the New York Jets (11/22/09).

### AIKEN SCORES FIRST NFL TD ON AMERICAN SOIL

WR Sam Aiken scored on a career-high 81-yard touchdown pass from QB Tom Brady in the third quarter. It marked his second NFL touchdown and first on American soil. Aiken's other NFL touchdown came on a 54-yard reception from Brady in the Patriots win over Tampa Bay in a game that was played in London.



# INSIDE THE NUMBERS

### MILESTONES APPROACHING

The number of TD receptions Randy Moss needs to reach 10 for the season. That total will mark his 9<sup>th</sup> season with 10-plus TD receptions to tie the NFL record with Jerry Rice.

#### 2

The number of 10-plus reception games Wes Welker needs in 2009 to match the single-season NFL record of seven set by Houston's Andre Johnson in 2008. Welker has five 10-plus reception games so far this season.

### 3

The number of 300-yard passing games QB Tom Brady (7) needs this season to tie the NFL record for most 300-yard games in a single season. Rich Gannon (2002) and Drew Brees (2008) share the record with 10.

5

The number of receptions WR Wes Welker (95) needs to go over 100 receptions for the year. He will join Marvin Harrison (4), Jerry Rice (3) and Herman Moore (3) as the only players to catch 100 passes in three consecutive seasons.

### 12

The number of 100-yard receiving games WR Randy Moss (64) needs to tie WR Jerry Rice's NFL record of 76 100-yard receiving games.

#### STREAKING 8

The number of consecutive seasons in which the Patriots have won nine or more regular-season games. They are the only team in the NFL to have won at least nine games in each of the last eight seasons entering 2009.

### 9.5

The number of receptions per game that WR Wes Welker is averaging in 2009. He currently has 85 receptions despite missing two games due to injury. If he keeps that pace he will finish the season with a team record of 133 catches. The 133 would rank second in NFL history to Marvin Harrison's record of 143.

### 10

The number of consecutive regular-season games that Wes Welker has had six or more receptions. The NFL record for most consecutive games with six or more receptions is 16 by Marvin Harrison from 2002-03

### 10

The number consecutive games the Patriots have won against teams visiting Gillette Stadium for the first time. This week, the Patriots host the Carolina Panthers for the first time in a regularseason game at Gillette Stadium.

### 21

The number of consecutive home games the Patriots have won when Tom Brady starts, including the postseason.

### 167

The number of consecutive home games the Patriots have sold out. The streak includes every preseason, regular-season and playoff game since the 1994 regular-season opener.

### ACCOMPLISHMENTS

3

Wes Welker and Randy Moss became the first Patriots to have back-to-back 1,000-yard seasons last season and have now stretched that to three straight 1,000 yard seasons after going over 1,000-yards last week.

### 7

The number of NFL receivers who have reached 14,000 receiving yards. WR Randy Moss became the seventh player to reach the milestone and now has 14,126 receiving yards.

### ACCOMPLISHMENTS (continued)

The number of seasons that QB Tom Brady has passed for more than 3,000 yards to tie the team record with Drew Bledsoe.

The number of seasons that WR Randy Moss has reached 1,000yards receiving. He joins Jerry Rice (14 seasons) as the only players in NFL history to record 10 seasons with 1,000 receiving yards.

11

The number of NFL receivers who have reached 900 career receptions. Moss became the  $11^{th}$  player to reach the milestone and now has 909 career receptions.

#### 14

The number of times QB Tom Brady has earned AFC Offensive Player of the Week honors, after earning the award for his 378yard passing effort in the Patriots' come-from-behind 25-24 win on opening week vs. Buffalo and for a six-TD effort vs. Tennessee.

#### 30

The number of regular season 300-yard passing games by Tom Brady, a new team record. Brady's seven 300-yard games in 2009 moved him past QB Drew Bledsoe (26) for the team record.

### 31

The number of NFL players who have reached 30,000-yards passing yards after Tom Brady reached the milestone at Miami. Brady now has 30,084 passing yards.

### 64

The number of 100-yard receiving games by WR Randy Moss, which ranks second in NFL history to WR Jerry Rice's 76 100-yard receiving games.

### THE KRAFT ERA

The number of Super Bowl championships the Patriots have won since Robert Kraft purchased the team in 1994. That mark is the highest total in the NFL over that span. Only Denver (2; 1997 and 1998) and Pittsburgh (2; 2005 and 2008) have won multiple Super Bowl titles since 1994.

### 5

The number of conference championships the Patriots have won since Robert Kraft purchased the team in 1994. That mark is the highest total in the NFL over that span. Pittsburgh has won three conference titles since 1994.

#### 17

The number of playoff games the Patriots have won since Robert Kraft purchased the team in 1994. That mark is the highest total in the NFL over that span. Pittsburgh ranks second with 15 playoff wins over that span.

### 24

The number of playoff games the Patriots have appeared in since 1994. The mark is the highest in the NFL, ahead of the 23 games played by Pittsburgh.

### THE BELICHICK ERA

Bill Belichick is one of just 4 coaches to win three championships since the Super Bowl era began. Belichick joins three members of the Pro Football Hall of Fame in the exclusive club (Chuck Knoll 4, Joe Gibbs 3, and Bill Walsh 3). Belichick is the only coach to win three Super Bowls in the post-1993 salary cap era.

### 104-36

The Patriots' regular-season record since 2001 under Head Coach Bill Belichick. Under Belichick, the Patriots have won 74.3 percent of their regular-season games, recording the highest winning percentage of any major American professional sports team over that span.



# **ROBERT KRAFT NEWS & NOTES**

Carolina Panthers.....

Since Robert Kraft purchased the team in 1994, the Patriots have experienced one of the most dramatic turnarounds in the history of sports. In 15 seasons of ownership, Kraft has transformed one of the league's least successful clubs into what many observers view as a model NFL franchise. In the five



seasons immediately preceding his purchase (1989-93), the Patriots were a moribund team, winning just 19 of 80 games (.311 pct.) and recording the worst record in the NFL over that span. When he bought the franchise on Jan. 21, 1994, Kraft announced his intention to bring a championship to New England, a tall order considering the team's previous success rate. But under Kraft's leadership, the Patriots have won eight division titles, five conference crowns and three Super Bowl championships. The Patriots have made five Super Bowl appearances since Kraft purchased the team, a period during which no other NFL franchise has earned more than three berths.

	Pre-Kraft	1000 02	Kraft Era
	<u>1960-93</u>	<u>1989-93</u>	<u> 1994-09</u>
Overall Record	225-276-9	19-61	180-96
Winning Pct.	.450	.311	.652
Super Bowl Titles	0	0	3
Conference Titles	1	0	5
Division Titles	3	0	8
Playoff Seasons	5	0	10
Playoff Record	4-6		17-7
Home Playoff Games	1	0	11
Home Playoff Record	0-1		11-0

### A CHAMPIONSHIP TRADITION

The Patriots, the Los Angeles Lakers and the San Antonio Spurs are the only teams from the four major professional sports leagues to have won three titles since 2001.

### MULTIPLE LEAGUE CHAMPIONSHIPS SINCE 2001

Team	League	Titles
New England Patriots	NFL	3
Los Angeles Lakers	NBA	3
San Antonio Spurs		
Boston Red Sox		

CHAMPIONSHIP GAME/SER	IES APPEARAN	NCES SINCE 1994
Team	League	Appearances
New York Yankees	MLB	7
Los Angeles Lakers	NBA	6
Detroit Red Wings	NHL	6
New England Patriots	NFL	5
San Antonio Spurs	NBA	4
New Jersey Devils	NHL	4

### SELLOUT STREAK

In the early 1990s, the Patriots seemed destined for relocation until Robert Kraft's purchase of the team rejuvenated local interest. In 1991, the season ticket base was just 17,635, barely enough to support the club. Now, the season-ticket base stands at a capped total of 61,759 and more than 50,000 fans are on a waiting list. The Patriots have sold out 167 consecutive home games (dating back to the 1994 regular-season opener).

### SUCCESS STORY

Since Robert Kraft purchased the team in 1994, the Patriots have been one of the NFL's elite franchises. Over the first 15plus years of Kraft's ownership, the Patriots own the NFL's highest winning percentage and have won more Super Bowl titles, more conference championships and more playoff games than any other NFL team.

### SINCE ROBERT KRAFT PURCHASED THE TEAM IN 1994...

SINCE ROBERT KRAFT PUR	CHASED	THE T	EAM II	<u> 1994</u>
TOTAL VICTORIES SINC New England Patriots				
Pittsburgh Steelers				
Green Bay Packers				. 168
Indianapolis Colts				. 167
Denver Broncos				. 161
Philadelphia Eagles				. 152
WINNING PERCENTAGE SI	NCF 10	94 (Ind	rl Dost	(noseas
Team	W	L	T	Pct.
New England Patriots	180	96	0	.652
Pittsburgh Steelers	172	102	1	.628
Green Bay Packers	168	103	0	.620
Indianapolis Colts	167	104	Õ	.616
Denver Broncos	161	104	Õ	.608
Philadelphia Eagles	152	118	2	.561
Minnesota Vikings	148	117	0	.558
SUPER BOWL CHAMP			-	
New England Patriots				3
Pittsburgh Steelers				
Denver Broncos				2
9 Teams				1
CONFERENCE CHAMP	IONSH	IPS SI	NCF 19	94
New England Patriots				
Pittsburgh Steelers				
Denver Broncos				
Green Bay Packers				
St. Louis Rams				
16 Teams				
PLAYOFF VICTO				
New England Patriots				17
Pittsburgh Steelers	•••••			15
Green Bay Packers				
Philadelphia Eagles				
Indianapolis Colts				
•				/
PLAYOFF GAMES				24
New England Patriots Pittsburgh Steelers				
Green Bay Packers				
Philadelphia Eagles				
Indianapolis Colts				
Denver Broncos				
San Francisco 49ers				
				15
PLAYOFF SEAS Indianapolis Colts				11
New England Patriots				
Green Bay Packers				
Pittsburgh Steelers				
Philadelphia Eagles				
Dallas Cowboys				
PLAYOFF WINNING PL				
Team New England Patriots	17	7		708
Arizona Cardinals				666
Pittsburgh Steelers				
Baltimore Ravens				
	8			615

### **ANNUAL ACHIEVEMENTS**

The Patriots are the only team in the NFL to have recorded nine or more wins in each of the last eight seasons including 2008. The Patriots have won 10 or more games seven times in the last eight seasons and have won 11 or more games six times in the last eight seasons.

### MOST SEASONS OF 9+ WINS SINCE 2001

New England 8	Denver5
Indianapolis 7	Dallas5
Pittsburgh6	Tennessee4
Philadelphia 5	N.Y. Giants4
Seattle 5	Baltimore4
Green Bay5	



# **BILL BELICHICK NEWS & NOTES**

THE HEAD COACH

Overall Record: 160-95 (.627) Regular Season: 145-91 (.614) Postseason: 15-4 (.789) With Patriots overall: 123-50 (.711) Overall since 2001: 118-39 (.752) Super Bowl Titles: 5 (86, 90, 01, 03, 04) Conf. Titles: 7 (86, 90, 96, 01, 03, 04, 07) Division Titles: 13 (75, 78, 86, 89, 90, 96, 98, 01, 03, 04, 05, 06, 07)



Bill Belichick is the only head coach in NFL history to win three Super Bowl titles in a four-year span. He spent 20 years as an assistant coach in the NFL and this is his 15th season as a head coach. According to the Elias Sports Bureau, he is the only man in NFL history to serve 20 or more seasons as an assistant coach and at least 15 seasons as a head coach. Over a 100-game span from 2003-08, Belichick directed the team to an 82-18 record, marking the best 100-game span for any team in NFL history. In the 2007 season, Belichick led the Patriots to the fourth undefeated and untied regular season in the NFL's 88-year history and the first since the NFL established a 16-game schedule in 1978. He has led the Patriots to the Super Bowl four times in the last eight seasons and has produced six division championships in the last eight seasons, including five straight from 2003-07. Belichick's Patriots teams own the all-time NFL records for consecutive total victories (21 from 2003-04), consecutive regular-season victories (21 from 2006-08) and consecutive playoff victories (10 from 2001-05). Belichick owns the second-best postseason record in NFL history (15-4) and is the winningest NFL head coach since 2001 (118-39). From 2003-04, he directed the Patriots to back-to-back Super Bowl titles while posting consecutive 17-win campaigns. Belichick has spent more seasons in the league than any other current NFL head coach, and in that time has been a part of five Super Bowl championship teams. His overall record of 123-50 with the Patriots gives him the most victories and the best winning percentage of any head coach in franchise history.

### ELITE COMPANY

Bill Belichick is one of nine NFL head coaches to win three or more championships since the league began postseason play in 1933. With the Patriots' victory in Super Bowl XXXIX, Belichick joined an exclusive club in which each of the eight other members has been enshrined in the Pro Football Hall of Fame.

#### HEAD COACHES WITH THREE OR MORE NFL TITLES (Listed alphabetically)

(Listed alphabetically)	
Head Coach	Championship Team(s)
Bill Belichick	New England Patriots
Paul Brown	Cleveland Browns
Weeb Ewbank	Baltimore Colts, New York Jets
Joe Gibbs	Washington Redskins
George Halas	Chicago Bears
Curly Lambeau	Green Bay Packers
Vince Lombardi	Green Bay Packers
Chuck Noll	Pittsburgh Steelers
Bill Walsh	San Francisco 49ers

### BELICHICK'S PATRIOTS RENAISSANCE

Any successful project requires a sound plan and once head coach Bill Belichick implemented his design on the Patriots, his approach has given him the best record of any NFL head coach who has coached at least 40 games since 2001.

Coach	Team	w	L	Т	Pct.
Bill Belichick	NE	118	39	0	.752
Tony Dungy	TB/IND	101	41	0	.711
Wade Phillips	ATL/DAL	32	16	0	.667
Bill Cowher	PIT	70	35	1	.665
Mike Tomlin	PIT	31	17	0	.649
Andy Reid	PHI	97	56	1	.633
Mike Martz	STL	46	29	0	.613

### BELICHICK WINS 100<sup>th</sup> REGULAR-SEASON GAME WITH PATRIOTS

The Patriots' victory over Oakland on Dec. 14, 2008 was Bill Belichick's 100th regular-season victory as Patriots head coach. His 100th victory came in his 142nd regular-season game as head coach only three NFL coaches have won their 100<sup>th</sup> game with a team in fewer tries – Oakland's John Madden (136 games), Miami's Don Shula (137) and Cleveland's Paul Brown (138).

### AMONG THE GREATS

Coach Belichick has recorded 160 career wins and is one of 15 coaches in NFL history to win 160 or more games. Belichick owns a career winning percentage of .627, which is tied for fifth all-time, behind George Halas (.682), Don Shula (.666), Curly Lambeau (.630) and Joe Gibbs (.629).

### TOP WINNING PERCENTAGE AMONG HEAD COACHES WITH AT LEAST 150 WINS (INCL. POSTSEASON)

Head Coach	Team(s)	Years	w	L	Т	Pct.
George Halas	CHI	1920-29,33-41,46-55,58-67	324	151	31	.682
Don Shula	BAL/MIA	1963-95	347	173	6	.666
Curly Lambeau	GB/CHC/WAS	1921-53	229	134	22	.630
Joe Gibbs	WAS	1981-92,04-07	171	101	0	.629
		1991-95,00-09			0	.627
NOTE: Winning percentage calculated using current NFL rules, counting a tie as a half-win, half-loss.						
SUPER SUCCESS						

Bill Belichick is one of just four head coaches to win three Super Bowl championships. Belichick is the only coach to win three Super Bowls in the post-1993 salary cap era.

MOST SUPER BOWL VICTORIES				
Head Coach	Team	Titles	Seasons	
Chuck Noll	PIT	4	1974, 1975, 1978, 1979	
Bill Belichick	NE	3	2001, 2003, 2004	
Joe Gibbs	WAS	3	1982, 1987, 1991	
Bill Walsh	SF	3	1981, 1984, 1988	
NOTE: Sorted by most re	ecent championshi	p. Super Bowls hav	ve determined NFL champion since 1966.	

#### PLAYOFF SUCCESS

Coach Belichick has won 15 career playoff games, a total that is the fifth-highest by a head coach in NFL history.

### MOST PLAYOFF WINS BY AN NFL HEAD COACH

Coach	Team(s)	Wins	
Tom Landry	Dallas Cowboys	20	
Don Shula	Baltimore Colts, Miami Dolphins	19	
Joe Gibbs	Washington Redskins		
Chuck Noll	Pittsburgh Steelers	16	
Bill Belichick	Cleveland Browns, New England Pa	atriots 15	
POSTSEASON PROWESS			

Bill Belichick is the second winningest head coach in NFL playoff history, trailing only the legendary Vince Lombardi, whose name is emblazoned on the Super Bowl trophy.

### BEST POSTSEASON RECORDS IN NFL HISTORY

Head Coach	Team(s)	W	L	Pct.		
Vince Lombardi	GB/WAS	9	1	.900		
Bill Belichick CLE/NE 15				.789		
TOPS IN TEAM HISTORY						

Bill Belichick is the most successful head coach in Patriots history. He has recorded more wins (123) and a higher winning percentage (.711) than any of the 13 previous head coaches.

#### WINNINGEST HEAD COACHES IN PATRIOTS HISTORY


		Career	Overall	Playoff
Coach	Years	Winning Pct.	W-L-T	W-L
Bill Belichick	2000-09	.711	123-50-0	14-3
Raymond Berry	1984-89	.554	51-41-0	3-2
Pete Carroll	1997-99	.549	28-23-0	1-2
Ron Meyer	1982-84	.529	18-16-0	0-1



# **QB TOM BRADY NEWS & NOTES**

### RECORDING SUCCESS

Tom Brady has quarterbacked the Patriots to victories in 94 of his 123 career regularseason starts, compiling a .764 winning percentage and giving him the best record of any quarterback in the Super Bowl Era (since 1966). Including his 14-3 record in the playoffs, he is 108-32 (.771) as a starter.



### TOP WINNING PERCENTAGES IN SUPER BOWL ERA

(Since 1966, Minimum 50 Starts, Regular Season Only)						')
Player Team(s) Years W L T					Pct.	
Tom Brady	NE	2000-09	94	29	0	.764
Roger Staubach	DAL	1969-79	85	29	0	.746
Joe Montana	SF/KC	1979-94	117	47	0	.713

### ACTIVE QUARTERBACKS WINNING PERCENTAGE

Minimum 32 Starts (two full seasons) Regular Season Only

Willing of the seasons), Regular Season Only						
Quarterback	Team(s)	W	L	Т	Pct.	
Tom Brady	NE	94	29	0	.764	
Philip Rivers	SD	35	11	0	.761	
Ben Roethlisberger	PIT	45	21	0	.682	
Peyton Manning	IND	118	55	0	.682	

### ON PACE FOR 4,851 PASSING YDS AND 29 TDS

Tom Brady currently has 3,638 passing yards through 12 games, putting him on pace for a career-high 4,851 passing yards. He is now tied in team history with Drew Bledsoe with seven seasons of 3,000 or more yards. If Brady goes over 4,000 yards it would give him his third season with over 4,000 passing yards. Bledsoe and Brady are currently tied with two 4,000-yard seasons.

Brady has 22 touchdown passes through the first 12 games, putting him on pace for 29 touchdown passes. If he can get 30 touchdown passes it will mark his second season of 30 or more touchdowns. He set an NFL record with 50 touchdown passes in 2007. Brady has thrown for 25 or more touchdowns in a single season four times.

TOM BRADY'S RECORD AS A STARTER						
	Reg. Season	Playoffs	Total			
Overall:	94-29	14-3	108-32			
Home:			60-10			
Road:						
By Yardage Tota	al					
Less than 200:						
200-299:						
300 or more:						
Other Records						
On Artificial Turf:						
Temp. Below 40:.						
Thanksgiving or la	ater:34-8					
Leading at Halftim	ne:74-6					
Leading after 3 Q	rs:77-4					
Overtime:			7-1			
Final margin <7 p	ts:26-5					
Final margin <4 p	ts:16-7					
Passer rating >10	0.0:48-3					
*-Includes three Supe	r Bowls at neutral sit	es				

### WINNINGEST COACH/QB TANDEM

Bill Belichick and Tom Brady are 94-29 (.764) as a head coachstarting quarterback tandem, marking the best winning percentage of any coach-quarterback tandem since the 1970 AFL-NFL Merger. In the playoffs, the tandem is 14-3 (.824), for an overall record of 108-32 (.771).

### WINNINGEST COACH/QB TANDEMS SINCE 1970

(Regular Season Only)							
Quarterback/Head Coach	Team	W	L	Т	Pct.		
Tom Brady/Bill Belichick	NE	94	29	0	.764		
Ken Stabler/John Madden	OAK	60	19	1	.756		
Jim McMahon/Mike Ditka	CHI	46	15	0	.754		
Peyton Manning/Tony Dungy	IND	73	24	0	.753		

### **BRADY HAS SEVEN 300-YARD GAMES**

Brady has seven 300-yard games in 2009. He had a streak of five consecutive 300-yard games snapped at New Orleans. Brady set a team record with eight 300-yard games in 2007. The NFL record for most 300-yard games in a single-season is 10 by Rich Gannon (2002) and Drew Brees (2008).

BRADY IS PAIRIOTS ALL-TIME LEADING PASSER
Tom Brady passed Drew Bledsoe on an 11-yard completion to
Sam Aiken in the third quarter of the New Orleans (11/30) game
to become the Patriots all-time passing leader.

PATRI	OTS ALL-	TIME	LEADIN	NG PASSERS
Player	YEARS	ATT	COMP	YARDS
Tom Brady	2000-09	4,111	2,602	30,084
Drew Bledsoe	1993-01	4,518	2,544	29,657
Steve Grogan	1975-90	3,593	1,879	26,886
		~~ ~		

BRADY REACHES 30,000 YARD MILESTONE

Brady became the 31<sup>st</sup> player in NFL history to reach 30,000 passing yards with his performance at Miami (12/6).

#### BRADY HAS 3 TD PASSES OF 80 OR MORE YARDS Brady's 81-yard TD pass to WR Sam Aiken is his third pass of 80 or more words and the third langest of his earers, heliad his 01

or more yards and the third longest of his career, behind his 91yard TD pass to WR David Patten at Ind. (10/21/01) and an 82yard TD pass to WR Troy Brown at Miami (10/19/03).

### 200 TOUCHDOWNS

Brady became the 27th player in NFL history to reach 200 touchdowns with his 36-yard touchdown pass to TE Chris Baker in the fourth quarter of the Atlanta game (9/27). Brady reached the milestone in a short period of time. His 219 career NFL touchdowns are  $20^{th}$  on the NFL list.

NFL RECORD BOOK / FASTEST TO 200 TOUCHDOWN PASSES					
Games	Player	Team(s)	NFL Debut	200th TD	
89	Dan Marino	Miami	09/19/83	09/17/89	
106	Peyton Manning	Indianapolis	09/06/98	11/21/04	
107	Brett Favre	Atlanta/Green Bay	10/27/91	11/15/98	
116	Tom Brady	New England	11/23/00	09/27/09	
121	Johnny Unitas	Baltimore Colts	1956	1963	

### BRADY'S COMEBACKS

Tom Brady has engineered 29 career game-winning performances to lead his team to a victory from a fourth-quarter deficit or tie. He has accomplished the feat 23 times in the regular season and six times in the playoffs.

### TOM BRADY'S GAME-WINNING PERFORMANCES (29)

		Tim	ie Remai	ning	P	assing	j Sta	tisti	cs^
Date	Opp.	Score	in Reg.	Att	Cmp	Yds	TD	Int	Final
09/14/09	BUF	13-24	5:32	11	13	112	2	0	25-24
12/29/07	at NYG	23-28	15:00	12	8	130	1	0	38-35
12/03/07	at BAL	17-24	14:25	17	7	113	1	0	27-24
11/25/07	PHI	24-28	15:00	16	11	109	0	0	31-28
11/04/07	at IND	10-20	9:42	10	8	144	2	0	24-20
01/14/07	at SD*	13-21	8:35	14	9	122	1	1	24-21
12/03/06	DET	13-21	13:07	15	14	101	0	0	28-21
11/26/06	CHI	10-10	14:46	7	6	98	1	0	17-13
11/13/05	at MIA	15-16	2:53	2	2	76	1	0	23-16
10/30/05	BUF	7-16	10:07	4	4	69	0	0	21-16
10/09/05	at ATL	28-28	3:52	2	2	17	0	0	31-28
09/25/05	at PIT	10-13	14:19	12	12	167	0	0	23-20
02/06/05	PHI**	14-14	15:00	4	2	33	0	0	24-21
10/03/04	at BUF	17-17	15:00	4	2	8	1	0	31-17
02/01/04	CAR**	29-29	1:08	5	4	47	0	0	32-29
01/10/04	TEN*	14-14	15:00	11	6	27	0	0	17-14
11/30/03	at IND	31-31	10:21	6	3	31	1	0	38-34
11/23/03	at HST	13-20	3:11	14	10	133	1	0	23-20 ot
11/03/03	at DEN	23-26	2:51	4	5	58	1	0	30-26
10/19/03	at MIA	13-13	15:00	10	7	147	1	0	19-13 ot
10/05/03	TEN	24-27	4:40	1	1	15	0	0	38-30
12/29/02	MIA	13-24	4:59	13	8	69	1	0	27-24 ot
11/10/02	at CHI	19-30	5:16	14	9	116	2	0	33-30
09/22/02	KC	38-38	0:00	5	4	46	0	0	41-38 ot
02/03/02	STL**	17-17	1:21	8	5	53	0	0	20-17
01/19/02	OAK*	3-13	15:00	27	20	138	0	0	16-13 ot
12/16/01	at BUF	6-9	5:57	13	9	116	0	0	12-9 ot
12/02/01	at NYJ	14-16	15:00	7	6	56	0	0	17-16
10/14/01	SD	16-26	8:48	18	13	130	1	0	29-26 ot
^-Statistics a	re from the time	e noted unt	il the end of t	he gan	ne * Divis	ional Play	offs *	* Super	Bowl



# WR RANDY MOSS NEWS & NOTES

### MOSS: ALL-TIME LEADER IN RECEPTIONS PER TD

Over his 11-year NFL career, Randy Moss has averaged one touchdown for every 6.33 receptions, a total that is the best in NFL history among any receiver with at least 500 receptions. Moss has caught 144 touchdowns out of 911 career receptions. He is ahead of Lance Alworth, who played 11 seasons for San Diego and Dallas from 1962-72, caught 85 touchdowns out of



542 career receptions for an average of one score every 6.38 receptions.

### ALL-TIME NFL LEADERS / RECEPTIONS PER TOUCHDOWN

(Minimum 500 career receptions)							
<u>Player</u>	Team(s)	Years	Rec	TD	Rec/TD		
Randy Moss	MIN/OAK/NE	1998-2009	911	144	6.33		
Lance Alworth	SD/DAL	1962-1972	542	85	6.38		
Nat Moore	MIA	1974-1986	510	74	6.89		
Mark Clayton	MIA/GB	1983-1993	582	84	6.93		
Terrell Owens	SF/PHI/DAL/BUF	1996-2009	979	141	6.94		
Don Maynard	NYG/NYJ/STL	1958,60-73	633	88	7.19		

### MOSS IS NFL'S PREMIER TD RECEIVER

Since entering the NFL in 1998, Randy Moss has caught 144 touchdown passes, more than any other player over that span. Since joining the Patriots via trade prior to the 2007 season, Moss has caught 43 touchdowns – also the best in the league over that span. In terms of overall touchdowns (rushing, receiving and returning), Moss has totaled 145 scores since entering the league in 1998 (144 via reception and one via punt return), a tally that ranks second only to LaDainian Tomlinson (150 touchdowns) over that span. Last season, Moss's 11 touchdown receptions led the AFC and tied for third in the NFL.

### NFL TOUCHDOWN RECEPTION LEADERS SINCE MOSS JOINED THE PATRIOTS IN 2007

Player	Team(s)	Rec	Yds	TD
Randy Moss	NE	235	3,559	43
Larry Fitzgerald	ARZ	279	3,809	32
Terrell Owens	DAL/BUF	193	3,097	28
Reggie Wayne	IND	269	3,690	25
Anquan Boldin	ARI	223	2,654	24
Marques Colston	NO	195	2,816	24
Greg Jennings	GB	186	3,011	24

### NFL TOUCHDOWN RECEPTION LEADERS SINCE MOSS ENTERED THE NFL IN 1998

Player	Team(s)	Rec	Yds	TD
Randy Moss	MIN/OAK/NE	911	14,259	144
Terrell Owens	SF/PHI/DAL/BUF	899	13,356	130
Marvin Harrison	IND	965	12,878	114
Tony Gonzalez	KC/ATL	952	11,310	79
Hines Ward	PIT	872	10,702	78
Torry Holt	STL/JAX	913	13,250	74
	711			

### MOSS 6<sup>TH</sup> ON NFL'S ALL-TIME TD LIST

Moss is tied for fourth on the all-time in career touchdowns with 145, behind active RB LaDainian Tomlinson.

NFL'S ALL-TIME TOUCHDOWN LEADERS							
Rk	Player	Season	TD				
1	Jerry Rice	1985-2004(20)	208				
2	Emmitt Smith	1990-2004(15)	175				
3	LaDainian Tomlinsor	1*2001-2009(9)	150				
4T	Marcus Allen	1982-1997(16)	145				
4T	Terrell Owens*	1996-2009(14)	145				
4T	Randy Moss*	1998-2009(12)	145				
7	Marshall Faulk	1994-2005(12)	136 (*Active Players)				
	MOSS HAS 10 <sup>TH</sup> CADEED 10 CATCH CAME						

### MOSS HAS 10<sup>TH</sup> CAREER 10-CATCH GAME

Moss had 10 catches in the win vs. Atlanta (9/27), making it his  $10^{th}$  game with 10 or more catches. The 10-catch performance was Moss's second of 2009 – he tied a career high with 12 catches in the season-opener vs. Buffalo (9/14). Moss now has three 10-catch games with New England.

### MOSS AMONG ALL-TIME LEADERS

Randy Moss is among the NFL's all-time leaders in two major receiving categories – career touchdown receptions and receiving yards per game. In his 10-plus seasons, Moss has caught 144 touchdown passes and is one of just three receivers in NFL history to break the 140-touchdown mark. Additionally, Moss has averaged 78.5 receiving yards per game during his career, a mark that ranks first in NFL history.

### NFL ALL-TIME LEADERS / RECEIVING TOUCHDOWNS

Player	Years	Team(s)	TDs			
Jerry Rice	1985-2004	SF/OAK/SEA	197			
Randy Moss	1998-2009	MIN/OAK/NE	144			
Terrell Owens	1996-2009	SF/PHI/DAL/BUF	142			
Cris Carter	1987-2002	PHI/MIN/MIA	130			
Marvin Harrison	1996-2008	IND	128			

### NFL ALL-TIME LEADERS / RECEIVING YARDS PER GAME

(Minimum 100 Games Played)					
Player	Years	Team(s)	Gms	s Yds	Yd/G
Randy Moss	1998-200	9MIN/OAK/NI	E 182	14,259	78.3
Torry Holt	1999-2009	STL/JAX	170	13,250	77.9
Marvin Harrison	1996-2008	IND	190	14,580	76.7
Jerry Rice	1985-2004	SF/OAK/SEA	303	22,895	75.6

### NFL ALL-TIME LEADERS / 100-YARD RECEIVING GAMES

Player	Team(s)	Years	Gms
Jerry Rice	SF/OAK/SEA	1985-2004	76
Randy Moss	MIN/OAK/NE	1998-2009	64
Marvin Harrison	IND	1996-2008	59

### NFL ALL-TIME LEADERS / GAMES WITH 2+ TD REC.

Player	Team(s)	Years	Gms
Jerry Rice	SF/OAK/SEA	1985-2004	44
Randy Moss	MIN/OAK/NE	1998-2009	34
Terrell Owens	SF/PHI/DAL/BUF	1996-2009	30
Marvin Harrison	IND	1996-2008	29

### MOSS REACHES 1,000 YARDS FOR TENTH TIME

Randy Moss reach 1,000 receiving yards for the third straight season and the 10<sup>th</sup> time in his career at Miami and now has 1,058 receiving yards for the year. He joined Jerry Rice (14 seasons) as the only players in NFL history with 10 1,000 receiving seasons. Moss is on pace for 1,411 receiving yards. That would mark his fifth season over 1,400 receiving yards.

### MOSS MOVING UP ALL-TIME LISTS

Moss has 68 receptions in 2009 and became just the 11<sup>th</sup> NFL player to reach 900 receptions. He is 11<sup>th</sup> on the NFL's all-time reception list with 911 career receptions. He is one of 23 players to have at least 800 receptions.

### MOSS MOVING UP ALL-TIME LISTS

Randy Moss currently ranks sixth on the NFL's all-time receiving yards list with 14,259 receiving yards. He is one of 12 players in NFL history to total at least 13,000 receiving yards and one of just seven to reach 14,000 yards. Moss moved into the top 10 on the NFL's receiving yardage list on Dec. 14, 2008 at Oakland.

		IE LEADERS / RECEI	VING TARDS	
Rk	Player	Team(s)	Years	Yards
1	Jerry Rice	SF/OAK/SEA	1985-2004	22,895
2	Isaac Bruce	STL/SF	1994-2009	15,208
3	Tim Brown	OAK/TB	1988-2004	14,934
4	Terrell Owens	SF/PHI/DAL/BUF	1996-2009	14,812
5	Marvin Harrison	IND	1996-2008	14,580
6	Randy Moss	MIN/OAK/NE	1998-2009	14,259
7	James Lofton	GB/OAK/BUF/STL/PHI	1978-1993	14,004
8	Cris Carter	PHI/MIN/MIA	1987-2002	13,899
9	Henry Ellard	LA(N)/WAS/NE	1983-1998	13,777
10	Torry Holt	STL/JAX	1999-2009	13,250
	Ν	IOSS GOES LON	G	

Moss had a 55-yard reception and a 63-yd TD reception at Ind. (11/5). It was the fourth time in his career that he has had two or more 50-yard receptions in the same game. His best game was when he had three 50-yd touchdowns (51, 56 and 56) (11-26-98)



# WR WES WELKER NEWS & NOTES

### WELKER LEADS NFL IN RECEPTIONS SINCE 2007

Wes Welker leads the NFL with 318 receptions since the start of 2007. In 2007, he set a Patriots franchise record with 112 receptions, tying him for the NFL lead and setting a league record for most receptions in a player's first season with a new team. In 2008, he nearly replicated that feat, with his 111 receptions placing second in the NFL.



Welker joined the Patriots in a trade with the Miami Dolphins prior to the 2007 season and since then is the NFL's leading receiver. He is the first player to reach 300 receptions in his first 40 games with a new team.

### 2007-PRESENT NFL RECEPTION LEADERS

2007 TREDE			LADENS	
Player	Team	Rec.	Yds	TD
Wes Welker	NE	318	3,393	15
Larry Fitzgerald	ARZ	279	3,809	32
Brandon Marshall	DEN	271	3,398	20
Reggie Wayne	IND	269	3,690	25
T.J. Houshmandzadeh	CIN/SEA	265	2,716	19
Tony Gonzalez	KC/ATL	264	2,968	20
	ACINC 7 6	CATCH	S A CA	

#### WELKER AVERAGING 7.6 CATCHES A GAME Wes Welker is averaging 7.6 receptions per game since joining

New England in 2007. His 7.6 average is the highest in the NFL during that time.

#### MOST RECEPTIONS PER GAME SINCE 2007 (Minimum - 20 games)

	(winning - 20 game	:5)
Player	Team	Average
Wes Welker	New England Patriots	7.6
Andre Johnson	Houston Texans	6.6
Larry Fitzgerald	Arizona Cardinals	6.5
Anquan Boldin	Arizona Cardinals	6.4
Brandon Marshall	Denver Broncos	6.3
T.J. Houshmandzadeh	Seattle/Cincinnati	6.2

### WELKER ON PACE FOR 133 CATCHES IN 2009

Welker leads the NFL with 95 receptions, despite missing two games due to injury. He is averaging 9.5 receptions in the 10 games he has played. If he keeps that pace he will finish the season with a Patriots record of 133 catches, breaking the old mark of 112 he set in 2007. A total of 133 receptions would rank second in NFL history to Marvin Harrison's record of 143.

Welker has had six or more receptions in 24 of his last 26 regular-season games. He has 16 games with nine or more catches since joining the Patriots. His 16 games with nine or more catches are the most in Patriots history, topping Ben Coates' mark of 10.

### MOST RECEPTIONS IN A SEASON

Player	Team	Year	<b>Receptions</b>
Marvin Harrison	Indianapolis	2002	143
Herman Moore	Detroit	1995	123

WELKER LEADS NFL IN YARDS AFTER CATCH Welker leads the NFL in yards after the catch since joining the Patriots in 2007.

MOST YARDS AFTER THE SINCE 2007					
Player	Team	Yards After the Catch			
Wes Welker	New England Patriots	1,848			
Brian Westbrook	Philadelphia Eagles	1,359			
Maurice Jones-Dre	ew Jacksonville Jaguars	1,283			
		CALMET IETS			

### WELKER SETS CAREER HIGHS AGAINST JETS Welker had 15 rec. for 192 yards against the Jets (11/22), setting the record for most catches in a non overtime game. Welker's stats top his previous best of 13 catches vs. Philadelphia (11/25/07) and 150 yards vs. Ten (10/18/09).

MC	OST RECEPTIO	NŚ IN A GA	ÁME IN P	ATRIC	<b>DTS HISTORY</b>
Rec.	Player	Date	Opp	W/L	Score
16	Troy Brown	09/22/02	vs. KC	W	41-38 (ot)
15	Wes Welker	11/22/09	vs. NYJ	W	31-14

### WELKER HAS 3<sup>RD</sup> BEST RECEIVING TOTALS IN PATRIOTS HISTORY

Welker totaled 192 receiving yards against the Jets (11/22), the third-best single game receiving yard total in the 50-year history of the Patriots.

M	OST RECEVING	YARDS II	n a game	E IN P/	ATS HISTORY
Yds.	Player	Date	Opp	W/L	Score
214	Terry Glenn	10/03/99	at CLE	W	19-7
193	Terry Glenn	12/06/98	at PIT	W	23-9
192					31-14
V	VELKER GOES	SOVER 1	O REC. F	OR 5	<sup>TH</sup> TIME IN

# **2009; 9<sup>TH</sup> TIME IN HIS CAREER** Welker finished with 10 receptions for 167 yards at Miami (12/6). He now has five games in 2009 with 10 or more catches and nine games in his career with 10 or more catches. The NFL record for most 10-plus reception games in a season is seven, set by Houston's Andre Johnson in 2008

Set by mouston	2000.				
PATRIOTS	PATRIOTS MOST GAMES WITH 10-PLUS CATCHES				
Player	Number of 10-plus receptions game	es			
Wes Welker	9				
Ben Coates	5				
Troy Brown	5				

WELKER SET TO GO OVER 100 RECEPTIONS With 95 receptions, Welker is set to go over 100 receptions for the third consecutive season after finishing with 112 in 2007 and 111 in 2008. Welker can join Marvin Harrison (4), Jerry Rice (3), and Herman Moore (3) as the only players to catch 100 passes in three consecutive seasons.

### WELKER PILES UP YARDS

Wes Welker (1,175 in 2007 and 1,165 in 2008) joined Randy Moss to become the first Patriots players with back-to-back 1,000-yard receiving seasons and stretched that to three straight seasons after breaking the 1,000-yard mark last week at Miami. Welker's 1,165 yards in 2008 rank sixth on the Patriots' all-time single-season list. In 2007, Welker totaled 1,175 receiving yards – a performance that ranked fourth in team history. In the franchise's 50-year history, there have been 13 single-season performances of 1,000 receiving yards and Welker owns three of them.

### PATRIOTS SINGLE-SEASON RECEIVING YARD LEADERS

1 41013 310	IOLL-JLAJON					
Player	Season	Yds	Rec.	TD		
Randy Moss	2007	1493	98	23		
Stanley Morgan	1986	1491	84	10		
Troy Brown	2001	1199	101	5		
Wes Welker	2007	1175	112	8		
Ben Coates	1994	1174	96	7		
Wes Welker	2008	1165	111	3		

### WELKER'S ROUTE TO THE NFL

Despite being named the Oklahoma football player of the year by both the *USA Today* and the *Daily Oklahoman*, Wes Welker's only scholarship offer came from Texas Tech, and only after a player that committed to Texas Tech backed out.

"I was thinking I'd get a scholarship somewhere," Welker said. "When it didn't happen when it was supposed to I was pretty hurt by it."

Welker had an impressive collegiate career, accumulating 259 receptions and eight punts returned for touchdowns. He even won a national award as the best special teams player in the country. Despite those accolades, he was passed over in the 2004 NFL draft and signed with San Diego as a free agent. He made the team, then was cut after the first game. He signed with Miami soon after and was used just on special teams. He caught New England's eye with a 71-yard punt return on Monday Night Football in a game against the Patriots. He was acquired by the Patriots in a trade with Miami in 2007.

### WELKER GOES OVER 100 YARDS

Welker has four 100-yard games in 2009 and 12 for his career. His career high for most 100-yd games in a season is four in 2007, 2008 and 2009.



### **KEVIN FAULK IS HIGH ON THE CHARTS**

Kevin Faulk has filled various roles since joining the team in 1999. He is the Patriots all-time leader in all-purpose yards with 12,014. He ranks fifth in rushing (3,399), fourth in receptions (414), eighth in pass receiving yards (3,585), 21<sup>st</sup> in scoring (194), sixth in total punt return yards (932) and first in kickoff return yards (4,098). Faulk owns the longest



non-touchdown kickoff return in team history when he covered 95 yards on a return against the New York Jets (11/15/99).

PATRIOTS LEADERS / ALL-PURPOSE YARDS ALL-TIME

Player	Years	ALL-PURPOSE YARD	<u>S.</u>
Kevin Faulk	2001-09	12,014	
Stanley Morgan	1977-89	11,468	
Troy Brown	2001-07	11,053	
Irving Fryar	1984-92	8,184	
11. 1	C LOCK STOLENER	and a second state of a second state of a	

He is one of just six NFL players this decade to total 3,000 rushing yards and 3,000 receiving yards. (Tiki Barber, Brian Westbrook, Marshall Faulk, Michael Pittman and LaDanian Tomlinson.

### MOST PRODUCTIVE PATRIOT SINCE 2001

Faulk has more total yards from scrimmage than any other Patriots player since 2001. Faulk has totaled 5,624 yards from scrimmage (2,602 rushing and 3,022 receiving). His overall total of 6,984 scrimmage yards ranks fourth in team history.

### PATRIOTS LEADERS / YDS FROM SCRIMMAGE ALL-TIME

Player	Years	Rush-Yd	RecYd	Yd/Scrim.
Stanley Morgan	1977-1989	21-127	534-10352	10479
Sam Cunningham	1973-1982	1385-5453	210-1905	7359
Tony Collins	1981-1987	1191-4647	261-2356	7003
Kevin Faulk	2001-09	822-3399	414-3585	6984

### FAULK: FRANCHISE RB RECEPTIONS LEADER

Faulk is the Patriots' all-time leader in receptions by a running back, totaling 414 career receptions. His receiving total ranks fourth on the Patriots' overall receptions list. He is the  $26^{th}$  running back in NFL history to reach 400 receptions.

### RECEPTIONS BY PATRIOTS RUNNING BACKS

Play	yer Y	'ears	Rec.
Kev	vin Faulk 1	999-2009	414
Ton	y Collins 1	981-87	261
Sam	Cunningham 1	973-79,1981-82	210
Larr	y Garron 1	960-68	185
	ACTIVE NFL RB RI	ECEIVING LEADEI	RS
Rk	Player	Years	Rec.Yards.
1	LaDanian Tomlinson(San Die	ego) 2001-09	3,867
2	Brian Westbrook (Philadelph	ia) 2002-09	3,765
3	Kevin Faulk (New Engla	ind) 1999-2009	3,585

The Patriots are the fourth team in NFL history to start a season with 25,000-yard passer (Tom Brady – 30,084), a 10,000-yard receiver (Randy Moss – 14,259) and a 10,000-yard rusher (Fred Taylor – 11,472).

Team	PLAYERS
Dallas (1998)	Aikman (26,016), E.Smith (11,234), Irvin (10,680)
Dallas (1999)	Aikman (28,346), E.Smith (12,566), Irvin (11,737)
StL (2004)	Chandler (28,021), Faulk (11,213), Bruce (10,461)

### BRADY GOES DEEP

Brady completed two 58-yard passes and an 81-yard pass at Miami (12/6). It is the first time in his career that he has completed three passes of 50 or more yards in the same game. He has five games with two 50-yard completions, including one in 2009 He completed a 63-yard touchdown and a 55-yard pass to WR Randy Moss at Indianapolis (11/15/09).

### PATRIOTS ELECT FIVE SEASON CAPTAINS

The New England Patriots announced their 2009 captains prior to the start of the regular-season. Quarterback Tom Brady and WR Randy Moss will serve as offensive captains. Nose tackle Vince Wilfork and LB Jerod Mayo will serve as defensive captains. Wide receiver Sam Aiken will serve as special teams captain. The Patriots' 2009 captains were elected by their teammates.

On offense, Brady will serve as an offensive captain for the eighth straight season, having first been elected in 2002. Moss, in his third season with the Patriots after joining the team via trade in April 2007, will serve as a Patriots captain for the second straight season.

On defense, Wilfork is a captain for the second straight season, while Mayo will serve as a captain for the first time. He joined the Patriots as a first-round pick in 2008 and earned the AP Defensive Rookie of the Year award.

Aiken will serve as the Patriots' special teams captain for the first time. A special teams standout, Aiken has accumulated 71 special teams tackles during his six NFL seasons, entering the 2009 season.

### ADALIUS THOMAS

Adalius Thomas has 53.0 career sacks and is one of six active linebackers with 50 or more sacks. (Joining Joey Porter, Junior Seau DeMarcus Ware, Mike Vrabel and Chike Okeafor).



Player	Years	Sacks
Joey Porter (Pitt/Mia)	1999-2009	90.0
DeMarcus Ware (Dallas)	2005-2009	62.5
Junior Seau (SD/MIA/NE)	1990-2009	56.5
Mike Vrabel (NE/KC)	1997-2009	56.0
Adalius Thomas (Bal/NE)	2000-2009	53.0
Chike Okeafor (SF/SEA/ARI)	1999-2009	52.0



### PIERRE WOODS STAYS ON THE RIGHT PATH

On the field, linebacker Pierre Woods is respected for being one of the grittiest players on the Patriots. Woods emerged from an impoverished area of Cleveland and was steered away from a life of crime by the father of one his closest friends, Ted Ginn, Jr., now a Miami Dolphins wideout. Ted Ginn, Sr. explained to the *Boston Herald* that "it took a lot of conversations he didn't want to have to get him to understand. I had to be that protector for him. I had to be that flashlight so he could see that what I was telling him was true."

Woods credited Ginn, Sr. with having such a powerful impact on his life that when he won the Big Ten Championship at Michigan, he gave the ring to his father figure, Ginn, Sr. "As I grew as a young man, I learned to respect and love the man like a father," Woods said to the *Boston Herald*. As Woods celebrates his fourth season in Foxborough, he takes the opportunity to reflect, especially now as a father of three. "[My son] should never have to go through the things that I went through," he said. "But, I wouldn't want my kids to be blind to the fact that this is what happens in the inner cities in America."

### LEADING IN BOTH SACKS AND INT.

Shawn Springs (2004 with Washington) Adalius Thomas (2005 with Baltimore) and Junior Seau (1997 with San Diego) are three of just six players in NFL history to lead their team in both sacks and interceptions in a season.

1997 Junior Seau (San Diego)
2002 Joey Porter (Pittsburgh)
2004 Shawn Springs (Washington)
2005 Adalius Thomas (Baltimore)
2006 Jason Taylor (Miami)
2008 Dewayne White (Detroit)



### A JUNIOR ACHIEVEMENT: SEAU WINNING STREAK

LB Junior Seau ended a streak of 24 consecutive regular-season victories in games in which he appeared with the loss at Miami last Sunday. Seau's 24 wins are tied with DT Maulty Moore of the Miami Dolphins (1972-73) for the longest personal winning streak since the merger. Seau's record stretched from two wins in November of 2006 (he finished the 2006 season on IR),



16 regular-season wins in 2007, the final four games of 2008 and the wins over Tennessee and Tampa Bay in 2009. Seau was active but did not play vs. Miami (11/8), at Indianapolis (11/15) and vs. Jets (11/22) and was inactive at New Orleans (11/30).

### FRED TAYLOR AMONG NFL'S BEST

Fred Taylor ranks 15<sup>th</sup> in NFL history for most rushing yards with career totals of 2,473 carries for 11,472 yards and 64 rushing touchdowns in 144 games. He trails only San Diego's LaDainian Tomlinson (12,321) among active running backs in rushing yards. Taylor ranks among the NFL's all-time best in several categories.



Rushing yards per game (79.7) $13^{th}$ Yards from scrimmage per game (96.2) $15^{th}$ Rushes of 10-plus yards (330) $5^{th}$ Rushes of 50-plus yards (13) $4^{th}$ Yards from scrimmage (13,850) $26^{th}$ Rushing touchdowns (64) $32^{nd}(t)$ 

### TAYLOR REGISTERS 49th CAREER 100-YD GAME

Fred Taylor finished with 105 yards rushing on 21 carries in the win vs. Atlanta (9/27), recording his 49<sup>th</sup> 100-yard rushing game and his first as a Patriot. Taylor's 49 100-yard rushing games rank ninth in NFL history and second among active players.

### MOST 100-YARD RUSHING GAMES/CAREER

1. Emmitt Smith	78	6. Jim Brown	58
2. Walter Payton	77	7. Edgerrin James	57
3. Barry Sanders	76	8. Curtis Martin	57
4. Eric Dickerson	64	9. Fred Taylor	49
5. Jerome Bettis	61	10. Franco Harris	47

### TAYLOR'S AVERAGE IS HIGH

Fred Taylor ranks fifth in NFL history with a 4.6 yards per rush average among running backs with at least 10,000 yards. Below is the all-time list:

<u>RK</u>	PLAYER	AVG	RK	Player	AVG
1.	Jim Brown	5.2	4.	Tiki Barber	4.7
2.	Barry Sanders	5.0	5.	Fred Taylor	4.6
3.	O.J. Simpson	4.7			

Among active NFL running backs, Taylor's 4.6-yard average trails only Minnesota's Adrian Peterson (5.0), Atlanta's Michael Turner (4.9) and San Francisco's Frank Gore (4.7) and Jacksonville's Maurice Jones-Drew (4.7).

### **EVEN STEPHEN**

Since joining the Patriots as a fourthround draft choice in 2006, Stephen Gostkowski has connected on 84.5 percent of his regular-season field goal (98-for-116), achieving the best field goal percentage in Patriots history.



PATRIOTS ALL-TIME LEADERS / FIELD GOAL PCT. (Minimum 50 Attempts)

(				
Player	Years	FGM	FGA	Pct.
Stephen Gostkowski	2006-09	98	116	.845
Adam Vinatieri	1996-05	263	321	.819

### GOSTKOWSKI ON GOOD PACE

Gostkowski is fifth in the NFL with 98 points and is on track for 131 points. Last season, he had an NFL-best 148 points. Gino Cappelletti is the only player in franchise history with two seasons of 140 points or more (147 in 1961 and 155 in 1964).

GOSTKOWS	ki on p	ATRIC	TS ALL-TIM	E LIST			
Gostkowski is fourth	Gostkowski is fourth on the All-Time PAT list and fourth on the						
All-Time FG list.							
NEW ENGLAND PATR	IOTS ALL-1	ГІМЕ РАТ	AND FG LEADER	S			
ALL-TIME PAT LEADE	RS		ALL-TIME FG LE	ADERS			
Player	Years	PAT	Player	Years	FGS		
Adam Vinatieri	1996-05	367	Adam Vinatieri	1996-05	263		
Gino Cappelletti	1960-70	342	Gino Cappelletti	1960-70	176		
John Smith	1974-83	308	John Smith	1974-83	128		
Stephen Gostkowski	2006-09	191	S. Gostkowski	2006-09	98		
Tony Franklin	1984-87	167	Tony Franklin	1984-87	93		
MA	YO IS A	YOUN	G LEADER				

Jerod Mayo learned knowledge and discipline are the keys to success while spending afternoons with his three brothers under the supervision of their grandfather, Walter Johnson, a retired Air Force veteran of 30 years. While Mayo's mother worked two jobs, Johnson taught the boys discipline, responsibility and the value of life. Those lessons helped Mayo develop a work ethic and demeanor that has earned him the nickname of "Old Soul" from his teammates.

His leadership skills and talent helped him become only the second Patriot to be named Defensive Rookie of the Year, earning that title in 2008 to join Michael Haynes (1976). A professional off the field as well, Mayo was elected as one of the defensive captains in just his second season.

### PATRIOTS FORCE TURNOVERS

The Patriots did not force a turnover against Miami (11/8), breaking a streak of 15 straight games with a turnover. That streak had been the longest streak in the NFL. The Patriots are +9 in 2009, which is tied for fourth with Ind. and SD, behind GB (+18), NO (+15) and PHI (+12). The Patriots are +79 since 1997. Below is a turnover table since the 1997 season.

### NFL TURNOVER MARGIN SINCE 1997

<u>Rank</u>	<u>Team</u>	Turnover Margin
1.	New England	+79
2.	Kansas City	+69
3.	Jacksonville	+56
4.	Tampa Bay	+46
14/11		EADT ON OF FEVE

### WILFORK WEARS HEART ON SLEEVE AND NECK

Defensive tackle Vince Wilfork wears No. 75 over his bulky shoulder pads. Underneath hangs a gold chain locket for those who were number one in his heart: his parents. In 2002, parents Vince and Barbara Wilfork both passed away within five months of each other, leaving the then University of Miami star without his greatest support system. His perseverance in the face of despair led him to the NFL, while off the field he became closer with his now strongest supporter, his wife Bianca, who helped him through his losses. While he has many accomplishments on the football field and will always cherish his National Championship and Super Bowl rings, his constant reminder lies closest to his heart, a picture of his late parents at their high school prom.

"I carry them with me wherever I go," Wilfork said of his parents' keepsake. "They're with me. The only regret that I have in life is that my parents are not with me today to see where I am today. But I wouldn't be anywhere today without my wife."

### WELKER AND MOSS COMBINE FOR 142

Against the Jets (11/22), Wes Welker and Randy Moss combined for 20 catches in a 31-14 victory, giving the pair 142 combined receptions through 10 games to surpass the hours-old record set earlier in the day by Reggie Wayne and Dallas Clark of the Colts with 141 combined receptions. The old record was set by Chicago with Johnny Morris and Mike Ditka and Detroit's Herman Moore and Brett Perriman at 136.



### MATT LIGHT AND HIS FOUNDATION

The Light Foundation, a nonprofit founded in 2001 by Matt Light, held its signature fundraising event on, September 29 at Addieville East Farm in Mapleville, RI.

The Matt Light Celebrity Shoot-Out, now in its fifth year, offers participants the opportunity to match their shooting skills against Light, his teammates, and a host of local and national celebrities. Proceeds from the



one-of-a-kind event benefit the Light Foundation, a youth-based organization that strives to install honesty, accountability and responsibility in young people through unique outdoor learning experiences that include a character development football camp, a financial literacy program offered at area schools and academic scholarships. In the eight years since the organization was founded, it has raised over \$1.2 million to support these programs.

Light wanted a unique, high-profile charity event that would raise funds and exposure for his foundation, and his love of the outdoors naturally came into play.

### PATRIOTS WIN GAME NUMBER 400

The Patriots recorded the franchise's 400<sup>th</sup> all-time victory, including postseason games, with the 26-10 win over Atlanta (9/27). The 400 victories rank third among the eight original AFL teams, behind Denver and Oakland. The eight original AFL teams, including the Patriots, began play in 1960. The Patriots recorded their milestone 400<sup>th</sup> victory in their 50<sup>th</sup> season and in their 777<sup>th</sup> overall game. Since Robert Kraft purchased the team in 1994, the Patriots have 180 victories, more than any other NFL team during that span.

### OVERALL VICTORY TOTAL OF ORIGINAL AFL TEAMS

OVERALL VICTORY	IUTAL OF OR	IGINA		ILAIVIS
Team	W	L	Т	Pct.
Oakland Raiders	434	350	11	.553
Denver Broncos	411	363	10	.531
New England Patriots	405	372	9	.521
Kansas City Chiefs	392	369	12	.515
San Diego Chargers	381	385	11	.497
Tennessee Titans	382	397	6	.490
Buffalo Bills	366	407	8	.474
New York Jets	345	418	8	.453
2009 IND	IVIDUAL R	ANKIN	IGS	
PLAYER	NFL RK		: <u>RK</u>	
QB TOM BRADY				
Passing Yards (3,638)	2	2		
Touchdown Passes (22)	5t	5		
QB Rating (96.9)	9	6		
WR RANDY MOSS				
Receiving Yards (1,058)	1	1		
Receptions (68)	10	6		
Touchdown Receptions (9)	3t	1t		
WR WES WELKER				
Receiving Yards (1,053)	2	2		
Receptions (95)	1	1		
Punt Return Yards (13.9 avg.	) 2	1		
K STEPHEN GOSTKOW	SKI			
Field Goals Made (21)	4t	2t		
Total Points (98)	5	2		
Touchbacks (19)	5	1		
PATRIOTS HA	VE SUSTAI	NED SI	JCCE	SS

New England is near the top regular-season victory total for any team in any NFL decade. San Francisco won 113 regular-season games during the 1990s. The Indianapolis Colts (113) tied that mark with a win last week. New England Patriots (110) is within striking distance of the all-time win mark for a decade held by the 49ers of the 1990s and the Colts.

### **BRADY WAS THERE FOR "THE CATCH"**

In the 2003 AFC Divisional Playoff Game against Tennessee on January 10, 2004, QB Tom Brady threw for 201 yards and one touchdown, leading the Patriots to a narrow 17-14 victory en route to their second Super Bowl. That wasn't the first time Brady had seen a major playoff game come down to the wire on a game played on January 10. A native of the Bay area, Brady was at Candlestick Park for the 1981 NFC Championship game between the 49ers and Cowboys, as a 4-year-old fan, witnessing Dwight Clark's "The Catch" from Joe Montana. According to Gary Myers' book *The Catch*, Brady wept after the play. Said Brady, "Not because I was happy or excited, but because everybody stood up and I couldn't see!" While Brady has been recognized for his stellar credentials, he said Montana, "was and will always be the greatest quarterback ever to play."

### LIKE FATHER LIKE SON

WR Matthew Slater spent his college days in Los Angeles at UCLA. The second-year promising young talent was born in 1985, when another Slater in The City of Angels was named to his second of seven Pro Bowls. Matthew's father, Jackie Slater, a Hall of Fame offensive tackle, spent his entire career with the Rams organization in LA. He was voted the NFC Offensive Lineman of the year four times—1983, 1986, 1987, and 1989. Matthew Slater, drafted in 2008, is one of six sons of Hall of Fame members to be drafted in NFL history.

### HALL OF FAME FATHERS WITH SONS DRAFTED IN THE NFL

Jackie Slater (class of 2001) – son, Matthew Slater (NE) Howie Long (class of 2000) – son, Chris Long (STL) Bobby Bell (class of 1983) – son, Bobby Bell (NYJ) Tony Dorsett (class of 1994) – son, Anthony Dorsett (HOU) Bob Griese (class of 1990) – son, Brian Griese (DEN) Kellen Winslow (class of 1995) – son, Kellen Winslow (CLE)

### LIKE FATHER LIKE SON, PART 2

CB Shawn Springs has always been a speedster. No doubt, the gift of fast feet was a hereditary gift from his father, Ron Springs, an 8-year NFL running back for the Dallas Cowboys and Tampa Bay Buccaneers. Ron, who tallied over 2,500 rushing and 2,200 receiving yards in his career, became ill in 1990 with Type 2 Diabetes. By 2004, Shawn was a respected NFL veteran, but he was willing to give up his career and offered to donate his kidney to his father, who needed a transplant. Ron declined, saying in a 2005 *Washington Post* article, "I think that was a tremendous gesture, and it just justifies the fact that he's a loving son. But I couldn't have let him do that, because I always prayed and wanted him to be a professional athlete, so I would not have shortened his career by no means necessary."

### **GUYTON HAS THE WORK ETHIC**

Gary Guyton was not drafted into the NFL, but through a solid work ethic was able to make the 53-man roster and earn a starting job in his second year. Taking a peek into his work history shows his work ethic goes beyond the football field. At the end of the season last year, Guyton went back to Georgia Tech and worked as an office assistant at the school's research i



office assistant at the school's research institute.

"I was an office assistant, right there at the desk," said Guyton, who worked for a small wage at Georgia Tech Research Institute. "Just a regular office assistant. Tech is my school and I enjoyed it."

"He's smart, well prepared," Bill Belichick said. "He understands. He's got a real good understanding of football. Not just his role but where other people have to be. That's what you really want in a defensive signal-caller, someone that understands how it all works."

It's been a long road," Guyton said. "I have come far. I've achieved some things. But I don't look back, just forward."



### BRANDON MCGOWAN IS A WELCOMED ADDITION

Brandon McGowan puts literally everything he has into making big tackles. Said McGowan, "I don't really care about my body and I'll expose my body to some messed-up positions to make a play." McGowan has fought his way back from three seasonending injuries in four years in Chicago. The University of Maine standout, who is one of three active players (Stephen Cooper, SD; Lofa Tatupu, SEA) to come out of the Football Championship Subdivision school, signed with the Patriots in May and forced a game-changing fumble off of Falcons' running back Michael Turner on September 27. He also recovered a fumble at Denver that helped position the Patriots for a field goal.

### FREE AGENTS MAKE AN IMPACT

Sixteen players on the New England 53-man roster entered the NFL as rookie free agents. Two that came to the Patriots as rookie free agents are making an impact on the defense. Mike Wright came to New England as a rookie free agent in 2005. He registered his first career two-sack game, dropping Joe Flacco twice for total losses of 17 yards vs. Baltimore (10-4). He currently has a single-season career high with 4.0 sacks. Gary Guyton came to New England as a rookie free agent in 2007. He is tied for the team lead with 74 total tackles and is on pace to finish the season with 99 tackles. Said Bill Belichick about players coming to the Patriots as a free agents, "I think Mike's similar to some of the other players that would fall into that category. Players like Gary Guyton and guys like that who weren't high picks that came in at a pretty early point - Pierre Woods, [Brian] Hoyer - came in and showed that they belonged, both physically and athletically from a football standpoint, recognizing things, reacting, kind of knowing what to do."

### TOUGH AT HOME

The Patriots own an overall record of 57-12 (.826) at Gillette Stadium. Since their state-of-the-art facility opened at the beginning of the 2002 season, the Patriots own the NFL's best record at home. Now in their seventh season at Gillette Stadium, the Patriots have finished three seasons undefeated at home since the stadium opened (2003, 2004 and 2007) and own a perfect 7-0 playoff record at the venue.

BEST HOME RECORDS SINCE 2002							
Team		w	L	т	Pct.		
New En	gland	57	12	0	.826		
Indianap	olis	54	14	0	.794		
Pittsburg	h	48	19	1	.713		
Baltimore	è	45	20	0	.692		
Seattle		46	21	0	.687		
Denver		43	21	0	.672		
Philadelp	hia	46	23	0	.667		
San Dieg	0	44	22	0	.667		
top QB Hoi	ME REC	ORDS	SINC	E 197	'O MER	GER	
Player	Team	(s)	W	L	Т	Pct	
Tom Brady	NE		60	10	0	.85	
Terry Bradshaw	PIT		75	14	0	.843	
John Elway	DEN		104	25	0	.806	
Steve Young	TB/SF		63	19	0	.768	
<b>14 PLAYERS I</b>	N TOP	5 IN P	RO BO	OWL	BALLO	TTIN	

The New England Patriots have 14 players in the top five in Pro Bowl votes in their respective positions.

QB Tom Brady	
WR Randy Moss	(3 <sup>rd</sup> in AFC Voting – 410,452)
C Dan Koppen	
T Matt Light	
G Logan Mankins	(5 <sup>th</sup> in AFC Voting – 84,952)
SS Brandon Meriweather	(3 <sup>rd</sup> in AFC Voting – 58,322)
FB Sammy Morris	(3rd in AFC Voting – 63,598)
DT Vince Wilfork	
FS Brandon McGowan	(5 <sup>th</sup> in AFC Voting – 25,000)
ILB Jerod Mayo	(3rd in AFC Voting – 79,453)
KR Wes Welker	(4 <sup>th</sup> in AFC Voting – 58,645)
K Stephen Gostkowski	
P Chris Hanson	(5 <sup>th</sup> in AFC Voting – 42,233)
SPT Sam Aiken	

### TOP TELEVESION RATINGS

The Patriots game against the Saints, earned a 15.0 rating, representing an average of 14,872,000 households, making it **the second most-watched cable telecast of all time among both households and viewers**, as well as **ESPN's second-highest rating** in the network's 30-year history. The Patriots-Saints game finished just shy of ESPN's *Monday Night Football* telecast October 5 (GB at MIN), which set the all-time cable records with a 15.3 rating.

PATRIOT			S ĬN BOSTO	N TV MARK	ET
Date	Opp.	Net.	Boston TV	HH Rat.	HH Share
09/14	BUF	ESPN	WCVB	35.1*	54*
09/20	NYJ	CBS	WBZ	24.6	59
09/27	ATL	FOX	WFXT	26.82	55
10/04	BAL	CBS	WBZ	28.15	62
10/11	DEN	CBS	WBZ	29.73	57
10/18	TEN	CBS	WBZ	34.4	58
10/25	ТВ	CBS	WBZ	25.3	59
11/08	MIA	CBS	WBZ	28.8	68
11/15	INDY	NBC	WHDH	34.4	55
11/22	NYJ	CBS	WBZ	34.73	59
11/30	NO	ESPN	WCVB	35.0	52
12/6	MIA	CBS	WBZ	28.2	57
			Avg.:	30.4	57.9

### NFL'S BEST ROAD WARRIORS THIS DECADE

Since the start of the 2000 season, the Patriots have the third best road record with a 50-28 record, behind Ind.' 54-24 and Phila. 50-27-1 record, despite a 1-4 road record in 2009.

TEAM	RECORD
Indianapolis	54-24
Philadelphia	50-27-1
New England	50-28

### **STEPHEN NEAL TAKES A DIFFERENT ROUTE**

Guard Stephen Neal knows how to use his 6-4, 305-pound frame. He has used it to gain leverage and overpower defensive linemen since 2001. The three-time Super Bowl Champion arrived in Foxborough with two NCAA titles of his own, except the only padding he saw was on the matted floors.

A championship wrestler at Cal-State Bakersfield, he compiled a 151-10 record, winning titles his junior and senior year, including a title win over NCAA wrestling and UFC heavyweight champion Brock Lesnar. In 1999, Neal won the Dan Hodge Award, known as the Heisman Trophy of wrestling.

Neal is one of only two active NFL players that did not play football in college before turning pro. The other is San Diego Chargers tight end Antonio Gates, a basketball star at Kent State. Gates led the Golden Flashes to the Elite Eight in 2002, averaging 21 points in his senior season.

### MERIWEATHER MAKES BIG PLAYS ON BIG STAGE

Safety Brandon Meriweather prides himself on preparing for every game and every situation – in any location.

At Wembley Stadium in London against Tampa Bay, Meriweather showed that not even a different time zone could throw off his timing, picking off the Buccaneers twice in the first six minutes of the game and returning one for a 39-yard touchdown. His two picks were enough to earn him AFC Defensive Player of the Week honors. To Head Coach Bill Belichick though, Meriweather has been contributing weekly, whether or not the statistics reflect his performance.

"Brandon's had a real good year for us," said Belichick. "From the beginning of training camp he's really been a leader for us back in the secondary, making calls, making adjustments, sometimes taking harder responsibilities with the safeties. He makes plays that don't show up on the stat sheet."

As for Meriweather, living up to an expectation of a repeat performance is a challenge he welcomes. "My level of expectation is already through the roof," Meriweather said. "I expect myself to be great every day. Not good here, good there, great here, great there - I expect to be great every day."



# PATRIOTS 50<sup>th</sup> Anniversary

### **50TH ANNIVERSARY**

The Patriots are celebrating their 50th anniversary season in 2009 through a series of acknowledgements and dedications. The 50<sup>th</sup> season logo will appear throughout the 2009 season in

Gillette Stadium, on Patriots.com, on items in the ProShop and in Patriots publications. For the Patriots and their fans, this season is one to celebrate a franchise that has grown from humble beginnings to become the winningest franchise in the NFL over the last 15 seasons.



### ALL-TIME LISTS

Over the course of the year, the Patriots are unveiling a series of 20 "Top 10 All-Time" lists for fans to discuss and debate on Patriots All-Access and Patriots.com. Fans have the opportunity to vote for Top 10s in each of the 20 categories at Patriots.com. Fans can also rank the Top 50 Moments in Franchise History, and the Top 10 Moments, as chosen by the fans, will be unveiled over the course of the season.

### ALL-TIME TEAM

In recognition of the 50<sup>th</sup> anniversary, the Patriots' Hall of Fame nominating committee has selected an All-Time Team recognizing the greatest players at each position to play for the Patriots over 50 years. The Patriots' All-Time Team was recognized in the Patriots' home-opener against Buffalo on Sept. 14.



### ALL-TIME HEAD COACH AND HONORARY CAPTS.

Bill Belichick - Head Coach Gino Cappelletti - Honorary Offensive Captain Tedy Bruschi – Honorary Defensive Captain

### ALL-TIME OFFENSE

Bruce Armstrong – T Matt Light – T John Hannah- G Logan Mankins - G Jon Morris -C Ben Coates - TE

Stanley Morgan - WR Troy Brown - WR Irving Fryar – WR Tom Brady - QB Jim Nance – RB Sam Cunningham- RB

### ALL-TIME DEFENSE

Julius Adams - DE Richard Seymour - DE Houston Antwine - DT Vince Wilfork – DT Andre Tippett – OLB Mike Vrabel - OLB

Steve Nelson - ILB Nick Buoniconti - ILB Mike Haynes - CB Ty Law - CB Fred Marion - S Rodney Harrison - S

### ALL-TIME SPECIALISTS

Adam Vinatieri – PK Kevin Faulk – Returner

Rich Camarillo - P Mosi Tatupu - SpT

### AFL LEGACY GAMES

This season marks the 50<sup>th</sup> anniversary for the American Football League (AFL), of which the Patriots were an original member. The Boston Patriots, who hosted the AFL's first regular season game on Sept. 9, 1960 at Boston

the

University Field, were featured in the NFL's first "AFL Legacy Game" on the opening weekend of the 2009 season on Sept. 14, 2009, when the Patriots hosted the Buffalo Bills at Gillette Stadium on Monday Night Football. It



was first of four

"AFL Legacy Games" in which the Patriots will appear this season (at Den, vs. Ten and at Mia). The Patriots will wear red and white "throwback" uniforms in those games, replicating the uniforms worn by the 1963 team

that claimed the franchise's first division title and competed in the franchise's first league championship game. Patriots coaches will also wear apparel featuring the Pat Patriot logo.

### GAMEDAY PROGRAM DESIGN

The original "Pat Patriot" was born in 1960 when newspaper cartoonist Phil Bissell was assigned to sketch a reaction upon the announcement that Boston's American Football League team would be called the Patriots. From his original "Pat" cartoon,

Bissell became forever linked with the franchise that wore a copy based off of his original figure on its helmets from 1961 to 1992. Bissell, a resident of Rockport, Mass., contributed also stylized "Pat Patriot" cartoons to the covers of over 50 Patriots game programs throughout the



team's AFL seasons from 1960-69. In recognition of the Patriots 50th anniversary, Bissell has been commissioned to create the covers of this season's Patriots GameDay magazines in the same style of those early covers.

### **50TH ANNIVERSARY AFL EXHIBIT**

The Hall at Patriot Place presented by Raytheon is a monument to 50 years of Patriots history. In recognition of both the Patriots' 50th anniversary and the 50th anniversary of the AFL, The Hall is featuring a special exhibit throughout the 2009 season of game-worn jerseys, helmets and other memorabilia from the AFL era. "The AFL Turns 50" is the most extensive collection of AFL memorabilia viewable anywhere. For more information visit the thehallatpatriotplace.com or call 508-698-4800.

\*\*\* \*\*\* 50 SEASONS

# **2009 OFFENSIVE STATISTICS**

ION 7, LOST 5									
9/14 W 25-24			alo						,756
9/20 L 9-16			Iew '		κ	Jets	5		,312
9/27 W 26-10			inta						,756
0/04 W 27-21			imo						,756
0/11 L 17-20 (									,011
0/18 W 59- 0			less						,756
0/25 W 35- 7			'amp	аВ	ay				,254
1/08 W 27-17		iam							,756
1/15 L 34-35			ndi						,476
1/22 W 31-14			Yor						,756
1/30 L 17-38			lew		ea:	ns			,768
2/06 L 21-22			liam					/0	,102
2/13			lin						
2/20			Buff		_				
2/27			son		Ie				
1/03	at	tΗ	lous				_		
			Ν.		~ 1		Opp.	014	
OTAL FIRST DOV	NS				81			214	
Rushing					79			52	
Passing					77			150	
Penalty	J / 7 ·		-		25		<i>c</i> • •	12	
3rd Down: Mad		ĽΈ	1	2/1			60/		-
3rd Down Pct						.2	-	39	• 7
4th Down: Mac		ĽΈ		8/		0	1	/14	0
4th Down Pct					50	. U	20	50	. U
OSSESSION AVG				33: 49				:15 863	
OTAL NET YARDS Avg. Per Game					/5 14	6		863 321	a
Total Plays	-				26	.0		710	. 9
-				0		.0			4
Avg. Per Play ET YARDS RUSH	-			13		.0	1	295	.4
Avg. Per Game						0			0
Total Rushes	=				13 37	.0		107 299	. 9
ET YARDS PASS	INC			36				568	
Avg. Per Game						.6		214	0
Sacked/Yards		+		16/		.0	20/		. 0
Gross Yards	цорі	-		37				722	
Att./Complet:	iong		47	3/3			391/		
Completion Po						.0	/	57	3
Had Intercept					10			14	•••
UNTS/AVERAGE				45/		. 4	61	/42	. 0
ET PUNTING AVO	Ŧ.			45/				/35	
ENALTIES/YARDS				5/6			65/		
UMBLES/BALL LO			0	13				/10	
OUCHDOWNS	101				38		22	27	
Rushing					14			3	
Passing					22			21	
Returns					22			3	
	TODG		01	0		03	04		סידפ
			×+	2					
SCORE BY PER			85	12	5	52	55	0	308
SCORE BY PER EAM			85 30	13 8		53 53	55 55	0 3	328 224
SCORE BY PER: EAM PPONENTS		Ru-	30	8	3	53	55	3	328 224 <b>PTS</b>
SCORE BY PER EAM PPONENTS SCORING		<mark>Ru-</mark> 0		8 Rt	3 <mark>K-</mark>	53 <b>PAT</b>	55	3 <mark>G S</mark>	224 <b>PTS</b>
SCORE BY PER: EAM PPONENTS SCORING ostkowski	<b>TD-</b> 1	0	30 - <b>Pa-</b> 0	8 Rt 0	3 <mark>K-</mark>	53 <b>PAT</b>	55 <b>F</b>	3 <mark>G S</mark> 6 0	224 <b>PTS</b> 98
SCORE BY PER EAM PPONENTS SCORING ostkowski oss	<b>TD-</b> 1 0 9	0 0	30 - <b>Pa-</b> 0 9	8 Rt 0 0	3 <mark>K-</mark>	53 <b>PAT</b>	55 <b>F</b>	3 <mark>G S</mark> 6 0 0	224 <b>PTS</b> 98 56
SCORE BY PER: EAM PPONENTS SCORING ostkowski oss aroney	<b>TD-</b> 1 0 9 8	0 0 8	30 - <b>Pa-</b> 0 9 0	8 Rt 0 0 0	3 <mark>K-</mark>	53 <b>PAT</b>	55 <b>F</b>	3 G S 6 0 0 0	224 <b>PTS</b> 98 56 48
SCORE BY PER: EAM PPONENTS SCORING ostkowski oss aroney atson	<b>TD-</b> 1 0 9 8 4	0 0 8 0	30 Pa- 0 9 0 4	8 0 0 0 0	3 <mark>K-</mark>	53 <b>PAT</b>	55 <b>F</b>	3 G S 6 0 0 0 0	224 <b>PTS</b> 98 56 48 24
SCORE BY PER: EAM PPONENTS SCORING DOSTROWSKI DOSS aroney atson elker	<b>TD-</b> 0 9 8 4 4	0 0 8 0	30 • <b>Pa-</b> 0 9 0 4 4	8 0 0 0 0 0	3 <mark>K-</mark>	53 <b>PAT</b>	55 <b>F</b>	3 G S 6 0 0 0 0 0 0	224 <b>PTS</b> 98 56 48 24 24 24
SCORE BY PER: EAM PPONENTS SCORING Dostkowski Doss aroney atson elker iken	<b>TD-</b> 0 9 8 4 4 2	0 0 8 0 0	30 <b>Pa-</b> 0 9 0 4 4 2	8 0 0 0 0 0 0	3 <mark>K-</mark>	53 <b>PAT</b>	55 <b>F</b>	3 <b>G S</b> 6 0 0 0 0 0 0 0 0	224 <b>PTS</b> 98 56 48 24 24 12
SCORE BY PER: EAM PPONENTS SCORING ostkowski oss aroney atson elker iken aulk	<b>TD-</b> 0 9 8 4 4 2 2	0 0 8 0 0 0 1	30 •Pa- 0 9 0 4 4 2 1	8 0 0 0 0 0 0 0	3 <mark>K-</mark>	53 <b>PAT</b>	55 <b>F</b>	3 G S 0 0 0 0 0 0 0 0 0 0 0 0 0	224 <b>PTS</b> 98 56 48 24 24 12 12
SCORE BY PER: EAM PPONENTS SCORING ostkowski oss aroney atson elker iken aulk . Taylor	<b>TD-</b> 1 0 9 8 4 4 2 2 2	0 0 8 0 0 0 1 2	30 <b>Pa-</b> 0 9 0 4 4 2 1 0	8 0 0 0 0 0 0 0 0	3 <mark>K-</mark>	53 <b>PAT</b>	55 <b>F</b>	3 G S 0 0 0 0 0 0 0 0 0 0 0 0 0	224 <b>PTS</b> 98 56 48 24 12 12 12
SCORE BY PER: EAM PPONENTS SCORING ostkowski oss aroney atson elker iken iken aulk . Taylor aker	<b>TD-</b> 0 9 8 4 4 2 2 2 1	0 8 0 0 1 2 0	30 <b>Pa-</b> 9 0 4 4 2 1 0 1	8 Rt 0 0 0 0 0 0 0 0 0	3 <mark>K-</mark>	53 <b>PAT</b>	55 <b>F</b>	3 G S 0 0 0 0 0 0 0 0 0 0 0 0 0	224 <b>PTS</b> 98 56 48 24 24 12 12 12 6
SCORE BY PER: EAM PPONENTS SCRING oss aroney atson elker iken aulk . Taylor aker odden	<b>TD-</b> 0 9 8 4 4 2 2 2 1 1	0 8 0 0 1 2 0 0	30 <b>Pa-</b> 0 9 0 4 4 2 1 0 1 0	8 0 0 0 0 0 0 0 0 0 1	3 <mark>K-</mark>	53 <b>PAT</b>	55 <b>F</b>	3 G S 0 0 0 0 0 0 0 0 0 0 0 0 0	224 <b>PTS</b> 98 56 48 24 12 12 12 6 6
SCORE BY PER: EAM PPONENTS SCORING oostkowski oost atson elker iken aulk . Taylor aker odden rady	<b>TD-</b> 1 0 9 8 4 4 2 2 2 1 1 1	0 8 0 0 1 2 0 1	30 9 0 4 4 2 1 0 1 0 0	8 0 0 0 0 0 0 0 0 1 0	3 <mark>K-</mark>	53 <b>PAT</b>	55 <b>F</b>	3 G S 0 0 0 0 0 0 0 0 0 0 0 0 0	224 98 56 48 24 12 12 12 6 6 6
SCORE BY PER: EAM PPONENTS SCORING osstkowski ioss aroney atson 'elker iken aulk '. Taylor aker odden rady delman	<b>TD-</b> 1 0 9 8 4 4 2 2 2 1 1 1 1	0 8 0 0 1 2 0 0 1 0 1 0	30 9 0 4 4 2 1 0 1 0 1 0	8 Rt 0 0 0 0 0 0 0 0 0 1 0 0 0 0 0 0 0 0 0 0 0 0 0	3 <mark>K-</mark>	53 <b>PAT</b>	55 <b>F</b>	3 6 0 0 0 0 0 0 0 0 0 0 0 0 0 0	224 98 56 48 24 12 12 12 6 6 6 6
SCORE BY PER: EAM PPONENTS SOSTROWSKI Coss Caroney atson felker iken aulk . Taylor aker odden rady delman coyer	TD-1 0 9 8 4 4 2 2 2 1 1 1 1 1	0 8 0 0 1 2 0 0 1 0 1 0 1 0 1	30 9 0 4 4 2 1 0 1 0 1 0	8 Rt 0 0 0 0 0 0 0 0 1 0 0 0 0 0 0 0 0 0 0 0 0 0	3 <mark>K-</mark>	53 <b>PAT</b>	55 <b>F</b>	3 G S 6 0 0 0 0 0 0 0 0 0 0 0 0 0	224 <b>PTS</b> 98 56 48 24 12 12 12 6 6 6 6 6 6 6
SCORE BY PER: EAM PPONENTS ostkowski loss laroney atson elker iken aulk . Taylor aker odden rady delman oyer eriweather	TD-1 0 9 8 4 4 2 2 2 1 1 1 1 1 1	0 8 0 0 1 2 0 1 0 1 0 1 0 1 0	30 Pa- 0 9 0 4 4 2 1 0 1 0 0 1 0 0 0 0 0 0 0 0 0 0 0 0 0	8 Rt 0 0 0 0 0 0 0 0 1 0 0 1 0 0 1 0 0 1 0 0 1 0 0 0 0 0 0 0 0 0 0 0 0 0	3 <mark>K-</mark>	53 <b>PAT</b>	55 <b>F</b>	3 G S 0 0 0 0 0 0 0 0 0 0 0 0 0	224 <b>PTS</b> 98 56 48 24 12 12 12 6 6 6 6 6 6 6 6
SCORE BY PER: EAM PPONENTS SCORING oostkowski oost atson elker iken aulk . Taylor aker odden rady delman oyer leriweather orris	TD-1 0 9 8 4 2 2 2 1 1 1 1 1 1	0 8 0 0 1 2 0 1 0 1 0 1 0 1 0 1 0 1 0 1 0 1 0 1 0 0 1 0 0 0 0 0 0 0 0 0 0 0 0 0	30 Pa- 0 9 0 4 4 2 1 0 1 0 0 1 0 0 0 0 0 0 0 0 0 0 0 0 0	8 0 0 0 0 0 0 0 0 0 0 1 0 0 1 0 1 0 1 0	3 35	53 PAT /35	55 <b>F</b> 21/2	3 G S 6 0 0 0 0 0 0 0 0 0 0 0 0 0 0	224 <b>PTS</b> 98 56 48 24 12 12 12 6 6 6 6 6 6 6 6 6 6 6 6 6
SCORE BY PER: EAM PPONENTS SCORING ostkowski osskaroney atson elker iken aulk . Taylor aker odden rady delman oyer eriweather lorris EAM	TD-) 0 9 8 4 4 2 2 2 1 1 1 1 1 1 3 8 2	0 8 0 0 1 2 0 0 1 0 1 0 1 0 1	30 Pa- 0 9 0 4 4 2 1 0 1 0 0 0 1 0 0 22	8 Rt 0 0 0 0 0 0 0 0 0 1 0 0 1 0 2	3 35	53 PAT /35 /35	55 F 21/2 21/2	3 G S 6 0 0 0 0 0 0 0 0 0 0 0 0 0	2244 PTS 988 566 488 244 122 1224 122 122 122 66 66 66 66 66 66 63 228
SCORE BY PER: EAM PPONENTS SCORING ostkowski oss aroney atson elker iken aulk . Taylor aker odden rady delman oyer eriweather orris	TD-1 0 9 8 4 4 2 2 1 1 1 1 1 1 1 1 38 27	0 8 0 0 1 2 0 0 1 0 1 0 1 0 1 4 3	30 Pa- 9 0 4 4 2 1 0 1 0 0 1 0 0 1 0 0 22 21	8 Rt 0 0 0 0 0 0 0 0 0 1 0 0 1 0 2 3	3 35 26	53 PAT /35 /35 /25	55 <b>F</b> 21/2 21/2 21/2 12/1	3         3           G         S         0           0         0         0	2244 PTS 988 566 488 244 244 122 122 122 122 66 66 66 66 66 66 66 63 288 224

* RUSHING				. Yds		Long	
Maroney		1	.44	560	3.9	45t	8
Faulk			45	229	5.1	29	1
F. Taylor			45	201	4.5	19	2
Morris			44	167	3.8	19	1
Green-Ellis			22	92	4.2	29	0
Brady			21	45	2.1	9	1
Welker			4	31	7.8	11	0
Hoyer			9	15	1.7	20	1
Tate			1	11	11.0	11	0
Edelman			2	5	2.5	5	0
TEAM			37	1356	4.0	45t	14
OPPONENTS		Ż	299	1295	4.3	50	3
* RECEIVING				. Yds	Avg		TD
Welker			95	1053	11.1	58	4
Moss			68	1058	15.6	71t	9
Faulk			33	281	8.5	38t	1
Edelman			26	228	8.8	29	1
Watson			22	321	14.6	36	4
Aiken			17	310	18.2	81t	2
Morris			14	162	11.6	35	0
Maroney			12	82	6.8	17	0
Baker			11	97	8.8	36t	1
Galloway			7	67	9.6	19	0
Stanback			3	22	7.3	9	0
F. Taylor			2	17	8.5	13	0
Green-Ellis			2	11	5.5	6	0
TEAM			12	3709	11.9	81t	22
OPPONENTS			24	2722	12.2	75t	21
* INTERCEPTIONS		1	ю.	Yds	Avg	Long	TD
Bodden			5	60	12.0	53t	1
Meriweather			4	93	23.3	39t	1
Butler			2	0	0.0	0	0
Wilhite			1	17	17.0	17	0
Chung			1	2	2.0	2	0
Moss			1	0	0.0	0	0
TEAM		1	.4	172	12.3	53t	2
OPPONENTS		1	.0	131	13.1	38	1
* PUNTING	No	. Yds			Net TB	In Lo	jВ
Hanson	44				5.3 5		
TEAM	45	1816	5 4 (	0.4 3	5.3 5	14 50	51
TEAM OPPONENTS		1816 2564	5 40 42	0.4 3 2.0 3	5.3 5 5.5 2	14 50 17 64	51 40
TEAM OPPONENTS * PUNT RETURNS	45	1816 2564 Ret	5 4( 4) 5 <b>F</b> (	0.4 3 2.0 3 <mark>C Yd</mark>	5.3 5 5.5 2 <mark>s Avg</mark>	14 56 17 64 Long	5 1 4 0 <b>TD</b>
TEAM OPPONENTS * PUNT RETURNS Welker	45	1816 2564 <b>Ret</b>	5 40 42 5 <b>F(</b> 9 14	0.4 3 2.0 3 <mark>C Yd</mark> 4 26	5.3 5 5.5 2 <mark>s Avg</mark> 5 13.3	14 56 17 64 Long 9 69	5 1 4 0 <b>TD</b> 0
TEAM OPPONENTS * <b>PUNT RETURNS</b> Welker Edelman	45	1816 2564 <b>Ret</b>	5 40 42 5 <b>F</b> 9 14 5 (	0.4 3 2.0 3 <mark>C Yd</mark> 4 26 0 6	5.3 5 5.5 2 <mark>s Avg</mark> 5 13. 3 10.	14 56 17 64 <b>Long</b> 9 69 5 35	5 1 4 0 <b>TD</b> 0 0
TEAM OPPONENTS * PUNT RETURNS Welker Edelman Faulk	45	1816 2564 <b>Ret</b>	5 4( 42 5 <b>F</b> ( 5 ( 5 (	0.4 3 2.0 3 <mark>C Yd</mark> 4 26 0 6 2 3	5.3 5 5.5 2 <b>s Avg</b> 5 13.3 3 10.3	14 50 17 64 <b>Long</b> 9 69 5 35 2 15	5 1 4 0 <b>TD</b> 0 0 0
TEAM OPPONENTS * PUNT RETURNS Welker Edelman Faulk TEAM	45	1816 2564 <b>Ret</b> 19 6 5	<pre>6 4( 6 4) 6 4) 7 14 7 14 7 14 7 14 7 14 7 14 7 14 7 14</pre>	0.4 3 2.0 3 <b>C Yd</b> 4 26 0 6 2 3 5 35	5.3 5 5.5 2 <b>s Avg</b> 5 13.1 3 10.1 1 6.1 9 12.1	14 56 17 64 <b>Long</b> 9 69 5 35 2 15 0 69	5 1 4 0 <b>TD</b> 0 0 0 0 0
TEAM OPPONENTS * <b>PUNT RETURNS</b> Welker Edelman Faulk TEAM OPPONENTS	45	1816 2564 <b>Ret</b> 19 6 5 30	5 4( 42 5 F( 5 ( 5 ( 5 ( 14) 5 ( 14)	0.4       3         2.0       3 <b>C Yd</b> 4       26         5       35         4       12	5.3 5 5.5 2 <b>s Avg</b> 5 13.3 3 10.1 1 6.3 9 12.1 9 8.1	14 56 17 64 <b>Long</b> 9 69 5 35 2 15 0 69 6 16	5 1 1 0 <b>TD</b> 0 0 0 0 0
TEAM OPPONENTS * PUNT RETURNS Welker Edelman Faulk TEAM	45	1816 2564 <b>Ret</b> 19 6 5 30	5 4( 42 5 F( 5 ( 5 ( 5 ( 14) 5 ( 14)	0.4 3 2.0 3 <b>C Yd</b> 4 26 0 6 2 3 5 35 4 12 <b>Yds</b>	5.3 5 5.5 2 <b>s Avg</b> 5 13.1 3 10.1 1 6.1 9 12.1 9 8.1 <b>Avg</b>	14 56 17 64 <b>Long</b> 9 69 5 35 2 15 0 69 6 16	5 1 1 0 <b>TD</b> 0 0 0 0 0
TEAM OPPONENTS * <b>PUNT RETURNS</b> Welker Edelman Faulk TEAM OPPONENTS	45	1816 2564 <b>Ret</b> 19 6 5 30 15	5 4( 42 5 F( 5 ( 5 ( 5 ( 14) 5 ( 14)	0.4       3         2.0       3 <b>C Yd</b> 4       26         5       35         4       12	5.3 5 5.5 2 <b>s Avg</b> 5 13.3 3 10.1 1 6.3 9 12.1 9 8.1	14 56 17 64 <b>Long</b> 9 69 5 35 2 15 0 69 6 16	5 1 4 0 <b>TD</b> 0 0 0 0 <b>TD</b> <b>TD</b>
TEAM OPPONENTS * PUNT RETURNS Welker Edelman Faulk TEAM OPPONENTS * KICKOFF RETURNS	45	1816 2564 <b>Ret</b> 19 6 5 30 15	5 40 42 5 F0 5 14 5 14 5 14 10 5 14	0.4 3 2.0 3 <b>C Yd</b> 4 26 0 6 2 3 5 35 4 12 <b>Yds</b>	5.3 5 5.5 2 <b>s Avg</b> 5 13.1 3 10.1 1 6.1 9 12.1 9 8.1 <b>Avg</b>	14 56 17 64 <b>Long</b> 9 69 5 35 2 15 0 69 6 16 <b>Long</b>	5 1 1 0 <b>TD</b> 0 0 0 0 0
TEAM OPPONENTS * PUNT RETURNS Welker Edelman Faulk TEAM OPPONENTS * KICKOFF RETURNS Edelman Maroney	45	1816 2564 <b>Ret</b> 19 6 5 30 15	5 40 5 <b>F</b> 6 14 5 14 5 14 5 14 5 14 10 10 10 10 10 10 10 10 10 10	).4       3         2.0       3 <b>C</b> Yd         4       26         0       6         2       3         5       35         4       12         Yds       225	5.3 5 5.5 2 <b>s Avg</b> 5 13.3 3 10.4 1 6.5 9 12.6 9 8.6 <b>Avg</b> 22.5	14 56 17 64 <b>Long</b> 9 69 5 35 2 15 0 69 6 16 <b>Long</b> 32	5 1 1 0 <b>TD</b> 0 0 0 0 <b>TD</b> 0 0 0 0 0 0 0 0 0 0 0 0 0
TEAM OPPONENTS * PUNT RETURNS Welker Edelman Faulk TEAM OPPONENTS * KICKOFF RETURNS Edelman Maroney Slater	45	1816 2564 <b>Ret</b> 19 6 5 30 15	5 40 42 5 14 5 14 5 14 5 14 10 10 10 10 10 10 10 10 10 10	0.4 3 2.0 3 <b>C Yd</b> 4 26 0 6 2 3 5 35 4 12 <b>Yds</b> 225 208	5.3 5 5.5 2 <b>s Avg</b> 5 13.3 3 10.4 1 6.3 9 12.6 9 8.6 <b>Avg</b> 22.5 23.1	14 56 17 64 Long 9 69 5 35 2 15 0 69 6 16 Long 32 52	5 1 4 0 <b>TD</b> 0 0 0 <b>TD</b> 0 0 0 0 0 0 0 0 0 0 0 0 0
TEAM OPPONENTS * PUNT RETURNS Welker Edelman Faulk TEAM OPPONENTS * KICKOFF RETURNS Edelman	45	1816 2564 <b>Ret</b> 19 6 5 30 15	5 40 42 5 FC 6 14 5 14 5 14 10 10 8	0.4 3 2.0 3 <b>C Yd</b> 4 26 0 6 2 3 5 35 4 12 <b>Yds</b> 225 208 200	5.3 5 5.5 2 <b>s Avg</b> 5 13.3 3 10.3 1 6.3 9 12.9 9 8.9 <b>Avg</b> 22.5 23.1 25.0	14 56 17 64 Long 9 69 5 35 2 15 0 69 6 16 Long 32 52 31	5 1 4 0 TD 0 0 0 0 0 TD 0 0 0 0 0 0 0 0 0 0 0 0 0
TEAM OPPONENTS * DUNT RETURNS Welker Edelman Faulk TEAM OPPONENTS * KICKOFF RETURNS Edelman Maroney Slater Faulk	45	1816 2564 <b>Ret</b> 19 6 5 30 15	5 4( 42 5 ( 5 ( 5 ( 5 ( 6 ( 9 ) 14 5 ( 14 9 ) 10 9 8 6	0.4 3 2.0 3 <b>C Yd</b> 4 26 0 6 2 3 5 35 4 12 <b>Yds</b> 225 208 200 144	5.3 5 5.5 2 <b>s Avg</b> 5 13.3 3 10.1 1 6.3 9 12.1 9 8.1 <b>Avg</b> 22.5 23.1 25.0 24.0	14 56 17 64 Long 9 69 5 35 2 15 0 69 6 16 Long 32 52 31 32	5 1 4 0 7 7 0 0 0 0 0 7 0 0 0 0 0 0 0 0 0 0 0 0 0
TEAM OPPONENTS * PUNT RETURNS Welker Edelman Faulk TEAM OPPONENTS * KICKOFF RETURNS Edelman Maroney Slater Faulk Tate	45	1816 2564 <b>Ret</b> 19 6 5 30 15	5 4( 42 5 <b>F</b> ( 0 14 5 ( 5 2 6 14 9 8 6 4	0.4 3 2.0 3 2.0 3 2.0 4 4 26 0 6 2 3 5 35 4 12 <b>Yds</b> 225 208 200 144 106	5.3 5 5.5 2 <b>s Avg</b> 5 13.1 3 10.1 1 6.3 9 12.1 9 8.2 22.5 23.1 25.0 24.0 26.5	14 56 17 64 Long 9 69 5 35 2 15 0 69 6 16 Long 32 52 31 32 32 34	5 1 4 0 7D 0 0 0 0 0 0 0 0 0 0 0 0 0
TEAM OPPONENTS * PUNT RETURNS Welker Edelman Faulk TEAM OPPONENTS * KICKOFF RETURNS Edelman Maroney Slater Faulk Tate Butler Connolly	45	1816 2564 <b>Ret</b> 19 6 5 30 15	5 4( 42 5 F( 0 14 5 ( 5 2 14 5 14 10 9 8 6 4 2	0.4 3 2.0 3 <b>C Yd</b> 4 26 5 35 4 12 <b>Yds</b> 225 208 200 144 106 34	5.3 5 5.5 2 <b>s Avg</b> 5 13.3 3 10.3 9 12.4 9 8.4 <b>Avg</b> 22.5 23.1 25.0 24.0 26.5 17.0 16.0	14 56 17 64 <b>Long</b> 9 69 5 35 2 15 0 69 6 16 <b>Long</b> 32 52 31 32 34 20	5 1 4 0 <b>TD</b> 0 0 0 0 <b>TD</b> 0 0 0 0 0 0 0 0 0 0 0 0 0
TEAM OPPONENTS * PUNT RETURNS Welker Edelman Faulk TEAM OPPONENTS * KICKOFF RETURNS Edelman Maroney Slater Faulk Faulk Tate Butler	45	1816 2564 <b>Ret</b> 19 6 5 30 15	5 4( 42 5 <b>F</b> ( 9 14 5 ( 5 2 14 5 14 5 14 9 8 6 4 2 1	0.4 3 2.0 3 <b>C Yd</b> 4 26 5 35 4 12 <b>Yds</b> 225 208 200 144 106 34 16	5.3 5 5.5 2 <b>s Avg</b> 5 13.3 1 6.3 9 12.1 9 8.3 <b>Avg</b> 22.5 23.1 25.0 24.0 26.5 17.0	14 56 17 64 Long 9 69 5 35 2 15 0 69 6 16 Long 32 52 31 32 31 32 34 20 16	5 1 4 0 7 0 0 0 0 0 0 0 0 0 0 0 0 0
TEAM OPPONENTS * PUNT RETURNS Welker Edelman Faulk TEAM OPPONENTS * KICKOFF RETURNS Edelman Maroney Slater Faulk Tate Butler Connolly Welker	45	1816 2564 <b>Ret</b> 19 6 5 30 15	5 4( 4 42 5 7( 9 14 5 ( 5 14 5 ( 9 14 9 8 6 4 2 1 1 1 1 1 1 1 1 1 1 1 1 1 1	0.4 3 2.0 3 <b>C Yd</b> 4 26 0 6 2 3 5 35 4 12 <b>Yds</b> 225 208 200 144 106 34 16 27	5.3 5 5.5 2 <b>s Avg</b> 5 13.3 3 10.1 1 6.2 9 12.4 9 12.4 22.5 23.1 25.0 24.0 26.5 17.0 16.0 27.0	14 56 17 64 Long 9 69 5 35 2 15 0 69 6 16 Long 32 52 31 32 34 20 16 27	5 1 1 0 0 0 0 0 0 0 0 0 0 0 0 0 0
TEAM OPPONENTS * PUNT RETURNS Welker Edelman Faulk TEAM OPPONENTS * KICKOFF RETURNS Edelman Maroney Slater Faulk Tate Butler Connolly Welker TEAM	45 61	1816 2564 <b>Ret</b> 19 6 5 30 19 7	5 4( 42 5 7( 14 5 ( 5 1) 10 10 10 10 10 10 10 10 10 10	0.4 3 2.0 3 <b>C Yd</b> 4 26 0 6 2 3 5 35 4 12 <b>Yds</b> 225 208 200 144 106 34 27 960 1241	5.3 5 5.5 2 <b>s Avg</b> 5 13.3 3 10.1 9 12.1 9 8.1 22.5 23.1 25.0 24.0 26.5 17.0 16.0 27.0 23.4	14 56 17 64 <b>Long</b> 9 69 5 35 2 15 0 69 6 16 <b>Long</b> 32 52 31 32 34 20 16 27 52 51	5 1 <b>TD</b> 0 0 0 0 0 0 0 0 0 0 0 0 0
TEAM OPPONENTS * PUNT RETURNS Welker Edelman Faulk TEAM OPPONENTS * KICKOFF RETURNS Edelman Maroney Slater Faulk Tate Butler Connolly Welker TEAM OPPONENTS * FIELD GOALS	45 61	1816 25644 19 6 5 5 30 15 1 1 5 30 15 1 1 5 30 15 1 5 30 15 15 15 15 15 15 15 15 15 15 15 15 15	5 4( 42 5 14 5 ( 5 14 5 14 10 9 8 6 4 2 1 1 1 5 1 5 20 10 10 10 10 10 10 10 10 10 1	0.4 3 2.0 3 <b>C Yd</b> 4 26 5 35 4 12 <b>Yds</b> 225 208 200 144 106 34 106 34 27 960 1241 <b>-29 3</b>	5.3 5 5.5 2 <b>s Avg</b> 5 13.3 3 10.1 1 6.1 9 8.1 22.5 23.1 25.0 24.0 26.5 17.0 16.0 27.0 16.0 27.0 23.4 24.3 0-39 4	14 50 17 64 <b>Long</b> 9 69 5 35 2 15 0 69 6 16 <b>Long</b> 32 52 31 32 34 20 16 27 52 51 0 -49	5 1 TD 0 0 0 0 0 0 0 0 0 0 0 0 0
TEAM OPPONENTS * PUNT RETURNS Welker Edelman Faulk TEAM OPPONENTS * KICKOFF RETURNS Edelman Maroney Slater Faulk Tate Butler Connolly Welker TEAM OPPONENTS * FIELD GOALS Gostkowski	45 61	1816 25644 Ret 19 6 9 9 9 9 9 9 9 9 9 9 9 9 9 9 9 9 9	5 4( 42 5 ( 5 ( 5 ( 5 ( 6 ( 7 ) 14 5 ( 14 10 9 8 6 4 2 1 1 1 1 1 1 1 1 1 1 1 1 1	0.4 3 2.0 3 <b>C Yd</b> 4 26 0 6 2 3 5 35 4 12 <b>Yds</b> 225 208 200 144 106 34 16 2960 1241 <b>-29 3</b> / 7 1	5.3 5 5.5 2 <b>s</b> Avg 5 13 3 1 0 4 9 12.9 9 12.9 9 12.9 9 22.5 23.1 25.0 24.0 26.5 17.0 16.0 27.0 24.3 0-39 4 1/12	14 56 17 64 <b>Long</b> 9 69 5 35 2 15 0 69 6 16 <b>Long</b> 32 52 31 32 34 20 16 27 51 0 -49 2/ 5 2	5 1 TD 0 0 0 0 0 0 0 0 0 0 0 0 0
TEAM OPPONENTS * PUNT RETURNS Welker Edelman Faulk TEAM OPPONENTS * KICKOFF RETURNS Edelman Maroney Slater Faulk Tate Butler Connolly Welker TEAM OPPONENTS * FIELD GOALS Gostkowski TEAM	45 61	1816 25644 Ret 19 6 5 300 15 7 7 7 7 7 7 7 7 7 7 7 7 7 7 7 7 7 7	5 4( 42 5 ( 5 ( 5 ( 5 ( 14) 5 ( 5 ( 14) 5 ( 14) 5 ( 14) 5 (14) 5 (	0.4 3 2.0 3 <b>C Yd</b> 4 26 0 6 2 3 5 35 4 12 225 208 200 144 106 34 16 27 960 1241 16 27 960 1241 (7 1)	5.3 5 5.5 2 <b>s</b> Avg 5 13.3 10.6 9 12.9 9 12.9 9 12.9 9 22.5 23.1 25.0 24.0 26.5 17.0 26.5 17.0 26.5 17.0 27.0 23.4 24.3 0 -39 4 1/12 1 1/12 1	14 50 17 64 17 64 5 35 5 35 2 15 0 69 6 16 16 27 52 31 32 34 20 16 27 51 0 -49 2/ 5 2 2/ 5 2 31 32 34 20 27 52 31 32 34 20 27 52 53 53 53 52 52 52 52 52 52 52 52 52 52	5 1 TD 0 0 0 0 0 0 0 0 0 0 0 0 0
TEAM OPPONENTS * PUNT RETURNS Welker Edelman Faulk TEAM OPPONENTS * KICKOFF RETURNS Edelman Maroney Slater Faulk Tate Butler Connolly Welker TEAM OPPONENTS * FIELD GOALS Gostkowski TEAM OPPONENTS	45 61	1816 2564 Ret 19 6 5 5 30 19 7 8 6 5 5 30 19 7 19 7 7 7 7 7 7 7 7 7 7 7 7 7 7 7 7	5 4( 42 5 14 5 ( 5 14 5 ( 5 14 14 14 14 14 14 14 14 14 14	0.4 3 2.0 3 2 <b>Vd</b> 4 26 2 3 5 35 4 12 225 208 200 144 106 34 16 27 960 1241 -29 3 1/7 1 /7 1 /7 5	5.3 5 5.5 2 <b>s</b> Avg 5 13.3 1 0.1 9 12.9 9 8.4 22.5 23.1 25.0 24.0 26.5 17.0 16.0 27.0 23.4 24.3 0-39 4 1/12 3/4	14 50 17 64 100 69 5 35 2 15 2 15 2 15 2 15 2 5 3 5 3 5 3 2 3 4 2 0 1 6 2 7 5 2 5 1 3 2 3 4 2 0 5 2 5 2 5 2 5 2 5 2 5 2 5 2 5 2	5 1 TD 0 0 0 0 0 0 0 0 0 0 0 0 0
TEAM OPPONENTS * PUNT RETURNS Welker Edelman Faulk TEAM OPPONENTS * KICKOFF RETURNS Edelman Maroney Slater Faulk Tate Butler Connolly Welker TEAM OPPONENTS * FIELD GOALS Gostkowski TEAM OPPONENTS Gostkowski: (41N,2	45 61	1816 2564 Ret 6 5 30 15 7 30 15 7 7 7 7 7 7 7 7 7 7 7 7 7 7 7 7 7 7	5 4( 42 5 14 5 ( 5 14 5 ( 5 14 10 9 8 6 4 2 1 1 10 9 8 6 4 2 1 1 11 14 14 14 14 14 14 14 14 1	0.4 3 2.0 3 2 vd 4 26 2 3 5 35 5 35 208 200 144 106 27 208 200 144 166 27 960 1241 7 1 7 1 7 5 5,25G	5.3 5 5.5 2 <b>s Avg</b> 5 13.3 3 10.1 1 6.2 9 8.1 22.5 23.1 25.0 24.0 26.5 17.0 16.0 27.0 26.5 17.0 16.0 27.0 26.4 27.0 24.3 0-39 4 1/12 23.4 24.3 0-39 4 1/12 23.4 24.3 0-39 4 1/12 23.4 24.3 0-39 4 1/12 24.3 0-39 4 1/12 27.5 27.6 27.	14 56 17 64 17 64 17 64 69 69 5 35 2 15 0 69 6 16 10 32 52 31 32 52 31 32 52 31 32 52 31 32 52 31 32 52 31 32 52 31 32 52 34 20 16 27 5 23 34 20 16 27 5 23 34 20 16 27 5 23 34 20 16 27 5 23 34 20 16 27 5 23 34 20 16 27 5 23 34 20 16 27 5 23 24 27 5 23 24 27 5 25 25 25 25 25 25 25 25 25 2	5 1 1 0 1 0 0 0 0 0 0 0 0 0 0 0 0
TEAM OPPONENTS * PUNT RETURNS Welker Edelman Faulk TEAM OPPONENTS * KICKOFF RETURNS Edelman Maroney Slater Faulk Tate Butler Connolly Welker TEAM OPPONENTS * FIELD GOALS Gostkowski TEAM OPPONENTS Gostkowski: (41N,2 33G,22G,33G)(32G,3	45 61	1816 2564 19 6 6 5 30 19 7 30 19 7 30 19 7 30 19 7 30 7 5 7 7 7 7 7 7 7 7 7 7 7 7 7 7 7 7 7	4(1)       14(2)       14(2)       10       10       11       12       13       14       14       15       15       16       17       18       19       10       10       11       12       13       14       15       16       17       17       18       19       10       10       10       11       12       13       14       15       16       17       17       18       19       10 <td>0.4 3 2.0 3 2 vd 4 266 2 3 5 35 5 35 208 200 144 106 27 960 1241 -29 3 4 12 208 208 208 208 209 144 16 27 960 1241 (7 1 241 (7 1 (7 1) (7 1) (7 5) 3,255 (3 9) () (3 9) () () () () () () () () () () () () () (</td> <td>5.3 5 5.5 2 <b>s Avg</b> 5 13.3 3 10.4 9 8.4 22.5 23.1 25.0 24.0 26.5 17.0 26.5 17.0 24.3 0-39 4 1/12 24.3 0-39 4 1/12 1/12 3/4 (N,33G)</td> <td>14 56 17 64 17 64 5 35 5 35 2 15 0 69 6 16 1009 32 52 31 32 34 20 16 27 51 0 -49 2/ 5 5 3/ 4 5 2/ 5 2/ 5 2/ 5 2/ 5 2/ 5 3/ 2/ 5 3/ 2/ 5 2/ 5 3/ 2/ 5 3/ 2/ 5 3/ 3/ 3/ 3/ 3/ 3/ 3/ 3/ 3/ 3/</td> <td>5 1 7 0 7 0 0 0 0 0 0 0 0 0 0 0 0 0 0</td>	0.4 3 2.0 3 2 vd 4 266 2 3 5 35 5 35 208 200 144 106 27 960 1241 -29 3 4 12 208 208 208 208 209 144 16 27 960 1241 (7 1 241 (7 1 (7 1) (7 1) (7 5) 3,255 (3 9) () (3 9) () () () () () () () () () () () () () (	5.3 5 5.5 2 <b>s Avg</b> 5 13.3 3 10.4 9 8.4 22.5 23.1 25.0 24.0 26.5 17.0 26.5 17.0 24.3 0-39 4 1/12 24.3 0-39 4 1/12 1/12 3/4 (N,33G)	14 56 17 64 17 64 5 35 5 35 2 15 0 69 6 16 1009 32 52 31 32 34 20 16 27 51 0 -49 2/ 5 5 3/ 4 5 2/ 5 2/ 5 2/ 5 2/ 5 2/ 5 3/ 2/ 5 3/ 2/ 5 2/ 5 3/ 2/ 5 3/ 2/ 5 3/ 3/ 3/ 3/ 3/ 3/ 3/ 3/ 3/ 3/	5 1 7 0 7 0 0 0 0 0 0 0 0 0 0 0 0 0 0
TEAM OPPONENTS * PUNT RETURNS Welker Edelman Faulk TEAM OPPONENTS * KICKOFF RETURNS Edelman Maroney Slater Faulk Tate Butler Connolly Welker TEAM OPPONENTS * FIELD GOALS Gostkowski TEAM OPPONENTS Gostkowski: (41N,2 33G,22G,33G)(32G,3 38G,34G,40G)(31G,3)	45 61	1816 2564 <b>Ret</b> 19 6 6 7 7 8 7 8 7 7 7 7 7 7 7 7 7 7 7 7 7	4(1)       14(2)       14(2)       10       10       11       120       13       1401       4001	0.4 3 2.0 3 2 Vd 4 26 2 3 5 35 4 12 208 200 144 106 225 208 200 144 16 27 960 1241 -29 3 4 7 1 7 7 1 7 7 1 7 7 1 7 7 1 7 7 1 7 7 1 7 7 1 7 7 1 7 1 7	5.3 5 5.5 2 <b>s</b> Avg 5 13.3 3 10.1 1 6.3 9 12.9 9 12.9 9 12.9 9 12.9 9 12.9 9 12.9 9 12.9 9 12.9 9 12.9 9 12.9 1 6.3 24.0 25.0 24.0 26.5 17.0 24.0 26.5 17.0 27.0 24.3 0-39 4 1/12 3/4 (1/12) 3/4 (1/12) 3/4 (1/12)	14 50 17 64 17 64 5 35 5 35 2 15 0 69 6 16 16 27 52 31 32 34 20 16 27 51 0-49 2/ 5 2/ 5 3/ 4 21G, ()(300) ()	5 1 4 0 0 0 0 0 0 0 0 0 0 0 0 0 0
TEAM OPPONENTS * PUNT RETURNS Welker Edelman Faulk TEAM OPPONENTS * KICKOFF RETURNS Edelman Maroney Slater Faulk Tate Butler Connolly Welker TEAM OPPONENTS * FIELD GOALS Gostkowski TEAM OPPONENTS Gostkowski: (41N,2 33G,22G,33G)(32G,3	45 61 00G,; 3G) 6G) 3G;	1816 2564 <b>Ret</b> 30 5 5 30 15 1 1 1 2 30 15 1 1 2 30 15 1 2 30 15 1 2 30 15 15 15 15 15 15 15 15 15 15 15 15 15	5 4( 4 42 5 1( 5 1) 5 ( 5 1) 10 9 8 6 4 2 1 1 1 5 1 1 ( 9 8 6 4 2 0 1 ( 9 8 6 4 0 ( 9 8 6 4 0 ( 9 8 6 4 0 ( 9 8 6 4 0 ( 9 8 6 ( 9 8) 6	).4 3 2.0 3 2 20 3 2 <b>Ydd</b> 4 266 2 3 5 355 4 12 225 4 12 225 4 12 225 208 200 144 106 34 16 27 960 1241 -29 3 4 16 27 960 1241 (7 1 (7 7 1 (7 7 1) (7	5.3 5 5.5 2 <b>s</b> Avg 5 13.3 10.1 1 6.3 9 12.9 9 8.4 22.5 23.1 25.0 24.0 26.5 17.0 26.5 17.0 26.5 17.0 23.4 24.0 26.5 17.0 23.4 24.0 26.5 17.0 27.0 23.4 24.0 26.5 17.0 27.0 26.5 17.0 27.0 26.5 17.0 27.0 26.5 17.0 27.0 26.5 17.0 27.0 26.5 17.0 27.0 26.5 17.0 27.0 26.5 17.0 27.0 26.5 17.0 27.0 26.5 17.0 2	14 50 17 64 17 64 5 35 5 35 2 15 0 69 6 16 16 27 52 31 32 34 20 16 27 51 0-49 2/ 5 2/ 5 3/ 4 21G, ()(300) ()	5 1 4 0 0 0 0 0 0 0 0 0 0 0 0 0 0

SACKS: Banta-Cain 5.5, Wright 4, A. Thomas 3, D. Burgess 2, Chung 2, Mayo 1.5, Ninkovich 1, Warren 1, TEAM 20, OPPONENTS 16 FUM/LOST: Brady 4/2, Maroney 3/3, Welker 2/0, Edelman 1/0, Faulk 1/0, Morris 1/0, Moss 1/0

FUM/LOST: Brady 4/2,	Maroney 3,	/3, V	verker	5 2/0,	Edelmar	1 1/l	), Fai	лтк т	L/U, M	orris	3 I/U,	, Moss	3 1/U
* PASSING	Att (	Cmp	Yds	Cmp%	Yds/Att	TD	TD%	Int	Int%	Long	Sack	/Lost	Rating
Brady	458	301	3638	65.7	7.94	22	4.8	10	2.2	81t	15/	82	96.9
Hoyer	15	11	71	73.3	4.73	0	0.0	0	0.0	16	1/	8	82.9
TEAM	473	312	3709	66.0	7.84	22	4.7	10	2.1	81t	16/	90	96.4
OPPONENTS	391	224	2722	57.3	6.96	21	5.4	14	3.6	75t	20/	154	81.8



# **2009 DEFENSIVE STATISTICS**

Tackle Statistics based on Coaches Film Review

PLAYER	Т	ACKLE	S		SACKS		IN	TERCE	PTIO	NS		FUM	BLES			SP	. TEAN	MS	
Name	TT	UT	Α	S/	Yds	QH	Int/	Yds	TD	PD	FF	FR/	Yds	TD	TT	UT	Α	FF	FR
Gary Guyton	74	42	32	0.0	0.0	5	0	0	0	3	0	0	0	0	0	0	0	0	0
Jerod Mayo	74	50	24	1.5	14.5	3	0	0	0	0	1	0	0	0	0	0	0	0	0
Brandon Meriweather	63	36	27	0.0	0.0	0	4	93	1	7	1	0	0	0	5	3	2	0	0
Vince Wilfork	59	35	24	0.0	0.0	0	0	0	0	2	1	0	0	0	0	0	0	0	1
Brandon McGowan	58	41	17	0.0	0.0	3	0	0	0	5	3	1	0	0	11	9	2	0	0
Ty Warren	48	30	18	1.0	9.0	4	0	0	0	1	0	0	0	0	0	0	0	0	0
Leigh Bodden	44	35	9	0.0	0.0	0	5	60	1	14	0	1	0	0	0	0	0	0	0
Tully Banta-Cain	44	33	11	5.5	39.5	10	0	0	0	1	1	0	0	0	0	0	0	0	0
Mike Wright	34	16	18	4.0	41.0	6	0	0	0	2	1	1	0	0	0	0	0	0	0
Jarvis Green	32	20	12	0.0	0.0	2	0	0	0	0	0	0	0	0	0	0	0	0	0
Shawn Springs	27	24	3	0.0	0.0	0	0	0	0	2	0	0	0	0	0	0	0	0	0
Adalius Thomas	27	18	9	3.0	25.0	6	0	0	0	2	0	0	0	0	0	0	0	0	0
Jonathan Wilhite	27	22	5	0.0	0.0	0	1	17	0	4	0	1	0	0	3	1	2	0	0
Darius Butler	27	25	2	0.0	0.0	0	2	0	0	6	0	0	0	0	0	0	0	0	0
Pat Chung	24	18	6	2.0	13.0	2	1	2	0	1	0	0	0	0	9	4	5	0	0
Myron Pryor	20	11	9	0.0	0.0	2	0	0	0	0	1	0	0	0	0	0	0	0	0
Derrick Burgess	18	9	9	2.0	9.0	3	0	0	0	0	2	1	0	0	0	0	0	0	0
James Sanders	16	12	4	0.0	0.0	0	0	0	0	0	0	1	0	0	3	2	1	0	0
Pierre Woods	14	8	6	0.0	0.0	0	0	0	0	0	0	0	0	0	14	11	3	0	0
Rob Ninkovich	6	3	3	1.0	3.0	2	0	0	0	1	0	0	0	0	6	6	0	0	0
Junior Seau	5	4	1	0.0	0.0	0	0	0	0	0	0	1	0	0	0	0	0	0	0
Terrence Wheatley	2	2	0	0.0	0.0	0	0	0	0	0	0	0	0	0	3	1	2	0	0
Bret Lockett	2	1	1	0.0	0.0	0	0	0	0	0	0	0	0	0	5	3	2	0	0
Ron Brace	2	1	1	0.0	0.0	0	0	0	0	0	0	0	0	0	0	0	0	0	0
Eric Alexander	0	0	0	0.0	0.0	0	0	0	0	0	0	0	0	0	11	4	7	1	0
Sam Aiken	0	0	0	0.0	0.0	0	0	0	0	0	0	0	0	0	9	6	3	1	0
Stephen Gostkowski	0	0	0	0.0	0.0	0	0	0	0	0	0	0	0	0	4	3	1	0	1
Jake Ingram	0	0	0	0.0	0.0	0	0	0	0	0	0	0	0	0	2	1	1	0	0
BenJarvus Green-Ellis	0	0	0	0.0	0.0	0	0	0	0	0	0	0	0	0	3	0	3	0	0
Matthew Slater	0	0	0	0.0	0.0	0	0	0	0	0	0	0	0	0	6	5	1	0	0
Kyle Arrington	0	0	0	0.0	0.0	0	0	0	0	0	0	0	0	0	7	7	0	0	0
Randy Moss	0	0	0	0.0	0.0	0	1	0	0	1	0	0	0	0	0	0	0	0	0
	747	496	251	20.0	154.0	48	14	172	2	52	11	7	0	0	101	66	35	2	1

FUMBLES	s - Lost	(13-5)	)	
			Own	
	No.	Lost	Rec	<b>O.B</b> .
Tom Brady	4	2	0	0
Kevin Faulk	1	0	0	0
Leigh Bodden	0	0	1	0
Sammy Morris	1	0	0	0
Nick Kaczur	0	0	1	0
Wes Welker	2	0	1	0
Larence Maroney	3	3	0	0
Julian Edelman	1	0	1	0
Mark LeVoir	0	0	1	0
Benjamin Watson	0	0	1	0
Dan Koppen	0	0	1	0
Randy Moss	1	0	1	0
	13	5	8	0

MISC. OFF	ENSIVE	E STAT	S	
	Tkl	Ast	FF	FR
Randy Moss	1	0	0	1
Logan Mankins	1	0	0	0
Ben Watson	1	0	0	0
Dan Koppen	1	0	0	1
Kevin Faulk	1	0	0	0
Wes Welker	2	0	0	1
Laurence Maroney	1	0	1	0
	8	0	1	3

TT-Total Tackles UT-Unassisted Tackles A-Assisted Tackles S/YL-Sacks/Yards Lost QH-Quarterback Hits KEY

Int/Yds-Interceptions/Yards Returned PD-Passes Defensed FF-Forced Fumbles FR/Yds-Fumble Recoveries/Yards Returned

BLOCKED KICKS								
	ХР	FG	Р					
Totals								



# **PATRIOTS FOOTBALL NETWORK**

The Patriots Football Network (PFN) is the full portfolio of media offerings from the three-time Super Bowl Champion New England Patriots. PFN provides Patriots content produced both in-house and with media partners spanning print, television, radio and the Internet.

### PATRIOTS ALL ACCESS

Emmy-Award winning Patriots All Access airs weekly throughout the season on WBZ, Channel 4 in Boston and regional affiliates. Patriots All Access features exclusive, behind-the-scenes access and in-depth weekly features on Patriots players and personnel. Hosted by WBZ's Steve Burton, the show features weekly sit-downs with Coach Bill Belichick, including the popular "Belestrator" segment where the coach breaks down upcoming opponents.



Saturdays at 7:00 p.m and Sundays at 10:00 a.m. on WBZ-TV Channel 4 in Boston Sundays at 10:00 a.m. on WNAC-TV in Providence; Saturdays at 12:05 a.m. on WMUR-TV in Manchester, N.H. Saturdays at 5:00 a.m. on WMTW-TV in Portland, Maine; Saturdays at 5:00 p.m. on WCTX-TV in Hartford, Conn. Saturdays at 7:00 p.m. on WFXQ-TV in Springfield, Mass.; Sundays at 11:00 a.m. on WVII-TV in Bangor, Maine

### TOTALLY PATRIOTS



Totally Patriots, a youth-oriented football show, airs each Sunday morning at 10 a.m. on WSBK, Channel 38 in Boston. Each week, Totally Patriots allows the next generation of Patriots fans unprecedented access to their favorite players, enabling them to ask questions in a relaxed, informal setting. The program also includes the opportunity to win college scholarships by writing weekly essays on the Patriots.

### PATRIOTS TODAY AND PATRIOTS THIS WEEK

PATRIOTS TODAY: Available daily at Patriots.com and on Verizon Fios on Demand

PATRIOTS THIS WEEK: Saturdays at 10:00 p.m. on WSBK Channel 38 Patriots Today gives fans a daily, in-depth look at the club that is unmatched by any other outlet. The show is hosted by Kristina Akra with daily reports from Brian Lowe and twice-weekly analysis from PFW's Paul Perillo. This daily Webcast is dedicated exclusively to the Patriots and provides daily features, reports and commentary that will satisfy every fan's daily Patriots fix. Every Saturday night during the season on Channel 38, Kristina Akra will bring you Patriots This Week, providing a thorough recap of each week's developments.

### PATRIOTS.COM

NEWS

Patriots.com features daily updates and exclusive content from the writers of Patriots Football Weekly, offering everything from breaking news to player features and the popular "Ask PFW" postinas.

### VIDEO

The first professional sports team website to offer streaming video provides Patriots fans with a variety of exclusive video content. Visitors can choose their channel and watch exclusive video from news to cheerleaders. Patriots.com also features video of every Patriots press conference, including postgame press conferences and Coach Belichick's weekday media updates.

### AUDIO

Patriots Web Radio programming is available exclusively on Patriots.com 24 hours a day, seven-days a week Monday. Kicking off the programming lineup is PFW In Progress, a dailly online program that features candid commentary from the writers of Patriots Football Weekly. Following PFW In Progress is Patriots Playbook, hosted by John Rooke, featuring items from around the NFL. Stay tuned for the debut of new shows during the 2009 season. Patriots.com also offers streaming audio of every Patriots press conference, as well as archives of Patriots.com Radio shows. Patriots.com provides podcasts of Patriots.com radio offerings as well as exclusive content.

### PATRIOTS MONDAY ON WEEI

WEEI Sports Radio broadcasts Patriots Monday each week, offering fans unique insight and analysis from Coach Belichick and Tom Brady in addition to other Patriots players. WEEI will broadcast Patriots Monday live from Gillette Stadium each Monday, kicking off with Dennis & Callahan at 6:00 a.m.

### PATRIOTS FRIDAY ON WEEL

WEEI Sports Radio broadcasts Patriots Friday each week, offering fans a look ahead at the weekend's game, match ups and rivalries. Various Patriots players will be featured on air. WEEI will broadcast Patriots Fridays each week throughout the season, kicking off with Dennis & Callahan at 6:00 a.m., followed by Dale & Holley at 10:00 a.m. and The Big Show with Glenn Ordway from 2:00 to 6:00 p.m.

### 98.5 THE SPORTS HUB PATRIOTS **RADIO NETWORK**

A new era in Patriots Radio history begins this season, with the move of the game broadcasts to 98.5 FM, Boston's Sports Hub. The transition to Boston's new allsports radio station insures that Patriots fans will continue to hear every kick, block and tackle in stereo, and without static, in



WMXR Woodstock 93.9 F

crystal-clear FM quality. Fans all over New England will be able to listen in to any of 36 stations on the Safety Insurance 98.5 The Sports Hub Patriots Radio Network, starting with Patriots Preview three hours before kickoff, and capped off with Patriots Postgame for three hours after the final gun.

### FLAGSHIP STATION 98.5 FM Boston's Sports Hub

	70.5	I W DOSTON	3 Sports	TIUD
MASSACH	HUSETTS		NEW	HAMPSHIRE
WAQY	Springfield	102.1 FM	WTPL	Concord 107.7 FM
WBEC	Pittsfield	1420 AM	WSAK	Hampton 102.1 FM
WPKZ	Fitchburg	1280 AM	WLKZ	Laconia 104.9 FM
WNAW	N. Adams	1230 AM	WKNE	Keene 99.1 FM
WBSM	New Bedford	1420 AM	WSHK	Portsmouth 105.3 FM
WPVQ	Greenfield	95.3 FM	WSM	I Nashua 1590 AM
WSAR	Fall River	1480 AM	WPKC	N. Conway 103.7 FM
WSBS	Gt. Barringtor	n 860 AM	WGAN	1 Manchester 1250 AM
WWFX	Worcester	100.1 FM		
WXTK	Hyannis	95.1 FM		
			RHO	DE ISLAND
			WPRC	Providence 630 AM
MAINE			WEAN	Providence 99.7 FM
WEBB	Augusta	98.5 FM		
WWMJ	Bangor	95.7 FM		
WBLM	Portland	102.9 FM	VERN	IONT
WEGP	Presque Isle	1390 AM	WBTN	Bennington 1370 AM
			WORK	Barre 107.1 FM
CONNEC	TICUT		WKVT	Brattleboro 92.7 FM
WCCC	Hartford	106.9 FM	WEAV	Burlington 960 AM
WXLM	New London	104.7 FM	WIKE	Newport 1490 AM
WINY	Putnam	1350 AM	WEXP	Rutland 101.5 FM
WGCH	Greenwhich	1490 AM	WSTJ	St Johnsbury1340 AM



# PATRIOTS GAME NOTES

### **OFFENSE**

### WR Wes Welker (TR-MIA, '07)

Sixth-year veteran set career high with 192 yards receiving and 15 receptions vs. the Jets (11/22)... In 2004, Welker became the first player in NFL history to return a punt, return a kick, kick a field goal, kick an extra point and kickoff in the same game- against the Patriots.


### Welker vs. Carolina

	G	<u>Rec</u>	<u>Yds</u>	<u>Avg</u>	<u>LG</u>	<u>TD</u>							
	1	1	5	5.0	5	0							
Kick Returns													
		<u>No</u>	<u>Yds</u>	<u>Avg</u>	<u>LG</u>	<u>TD</u>							
		4	80	20.0	27	0							
Punt Retu	rns						1						
		No	<u>FC</u>	Yds	Avg	Lg	<u>TD</u>						
		1	2	4	4.0	4	0						

#### LT Matt Light (D2, '01)

One of four remaining players from the Patriots first Super Bowl win (Tom Brady, Kevin Faulk and Stephen Neal)...In 2007, Light started every game as part of a Patriots offensive line that allowed just 21 sacks, the fewest for the franchise in 30 vears.

*This is Light's 4<sup>th</sup> game vs. Carolina* 



### LG Logan Mankins (D2, '05)

Fifth-year mainstay at guard earned Pro Bowl honors in 2007, becoming the only Patriots guard along with John Hannah to make the Pro Bowl since the 1970 AFL-NFL Merger.

This is Mankins' 2<sup>nd</sup> game vs. Carolina

### C Dan Koppen (D5, '03)

Koppen has started 99 of 100 games for the Patriots over seven seasons with the club...Earned first career Pro-Bowl selection in 2007, becoming the third center in Patriots history to garner All-Star status.

This is Koppen's 2<sup>nd</sup> game vs. Carolina

### RG Stephen Neal (FA, '01)

One of the longest tenured Patriots, Neal was signed as a rookie free agent in 2001 and wears three Super Bowl rings for his efforts.

This is Neal's 2<sup>nd</sup> game vs. Carolina

### RT Nick Kaczur (D3, '05)

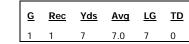
Kaczur, a native of Brantford, Ontario, has started 61 of 66 regular season contests and seven playoff games in his four-year career... Became first four-time All-Mid America Conference player in Toledo history.

This is Kaczur's 2<sup>nd</sup> game vs. Carolina

### TE Benjamin Watson (D1, '04)

Holds the club record for longest touchdown reception (63 yards) in Patriots playoff history (1/7/06 vs. Jacksonville)...Recorded the third multi-touchdown game of his career when he snagged two touchdowns in the final 2:10 of a come-from-behind win vs. Buffalo (9/15/09)...Tied for third on the team with four trips to the end zone in 2009.

### Watson vs. Carolina



### WR Randy Moss (TR-OAK, '07)

12-year veteran is second all-time in NFL history with 64 career 100-yard receiving games...Ranks second all-time with 145 touchdown grabs...Tied a career single-game best with 12 receptions vs. Buffalo (9/14)...Recorded his eighth game of three or more touchdown receptions vs. Tennessee (10/18).

### Moss vs. Carolina

<u>G</u>	<u>Rec</u>	<u>Yds</u>	<u>Avg</u>	<u>LG</u>	<u>TD</u>
3	10	150	15.0	36t	1

### OB Tom Brady (D6, '00)

Brady enters this week's game with a career winning percentage of .775, the best record of any NFL quarterback in the Super Bowl Era with at least 100 starts..Has been named AFC Offensive Player of the Week twice already in 2009,

including Week 6, when he threw a record five touchdown passes in one quarter...Also named AFC Offensive Player of the Month for October.



### Brady vs. Carolina

<u>G</u>	<u>Att</u>	<u>Com</u>	<u>Yds</u>	<u>Pct.</u>	<u>TD</u>	<u>INT</u>	<u>LG</u>
3	121	72	822	.595	5	4	71

#### RB Laurence Maroney (D1, '06)

Rushed for a career high 156 yards against the Dolphins in 2007...Fourth-year veteran leads the team in rushing attempts (144), yards (560) and rushing touchdowns (8)...Scampered to his fifth career 100-yard rushing performance in a 59-0 victory over Tennessee in Week 6...Also took off for a 2009 team best 45-yard touchdown run against the Titans.

### <u>TE Chris Baker (FA, '09)</u>

Eight-year veteran joined the Patriots in 2009 after seven seasons with the New York Jets...Played in his 100<sup>th</sup> career game in the season opener vs. Buffalo (9/14)...Hauled in his first touchdown as a Patriot vs. Atlanta (9/27).

This is Baker's 1<sup>st</sup> game vs. Carolina

This is Maroney's 1<sup>st</sup> game vs. Carolina



# PATRIOTS GAME NOTES

### DEFENSE

### LE Ty Warren (D1, '03)

Seventh -year veteran is sixth on the team with 48 tackles...Racked up a seasonhigh eight tackles and a sack Week 2 vs. the Jets (9/20).



### Warren vs. Carolina

G	Tot	<u>Sol</u>	<u>Ast</u>	<u>Sk/Yds</u>	Int/Yds	PD	<u>FF</u>	<u>FR</u>
2	3	1	2	0	0	1	0	0

### NT Vince Wilfork (D1, '04)

Sixth-year veteran is fourth on the team with 59 tackles...Registered season high ten tackles Week 11 vs. NY Jets (11/22).

### Wilfork vs. Carolina

<u>G</u>	<u>Tot</u>	<u>Sol</u>	<u>Ast</u>	<u>Sk/Yds</u>	Int/Yds	<u>PD</u>	<u>FF</u>	<u>FR</u>
1	3	0	3	0	0	1	0	0

### RE Jarvis Green (D4, '02)

Eighth-year veteran's 117 games played for the Patriots rank first among active New England defensive players ...Tallied a season-high seven tackles vs. the New York Jets (9/20).

#### Green vs. Carolina

		• • • • • • • •						
G	<u>Tot</u>	<u>Sol</u>	<u>Ast</u>	<u>Sk/Yds</u>	Int/Yds	<u>PD</u>	<u>FF</u>	<u>FR</u>
2	3	1	2	0	0	1	0	0

### OLB Tully Banta-Cain (FA, '09)

Seventh-year veteran returned to the Patriots for a fifth season after a two-year hiatus spent with the San Francisco 49ers...First on the team with five-and-a-half sacks...Leads the defense with ten quarterback hurries.

#### Banta-Cain vs. Carolina

G	Tot	Sol	Ast		Int/Yds	PD	FF	FR
1	9		3	1.0/5.0	0	0	0	0

### ILB Jerod Mayo (D1, '08)

Registered a 2009 team best 16 tackles vs. Miami (11/8)...In 2008, Mayo became the second Patriots player to win the Associated Press Defensive Rookie of the Year Award...Made a career-high 23 tackles against the Jets last season (11/13/08)...Led the 2008 Patriots with 139 tackles, 54 more than the next best on the team.

This is Mayo's 1<sup>st</sup> game vs. Carolina

### ILB Gary Guyton (FA, '08)

Was the only 2008 undrafted rookie to make the Patriots' opening day roster...Currently tied for first on the team with 74 total tackles...Tallied a careerhigh 13 stops vs. the New York Jets (9/20).

This is Guyton's 1<sup>st</sup> game vs. Caroina

### OLB Adalius Thomas (FA, '07)

Tenth-year veteran is one of six active linebackers with 50 or more sacks...Thomas' 13.5 sacks since 2007 leads the team.

Thomas vs. Carolina

<u>G</u>	<u>Tot</u>	<u>Sol</u>	<u>Ast</u>	<u>Sk/Yds</u>	Int/Yds	<u>PD</u>	<u>FF</u>	<u>FR</u>
2	14	9	5	1.5/13.5	0	0	0	0

### LCB Jonathan Wilhite (D4, '08)

Second-year player has accumulated 27 tackles and four passes defensed in 2009...Defensed two passes and recovered his first career fumble vs. Tennessee (10/18)...Intercepted his first pass of the season vs. Indianapolis (11/15).

This is Wilhite's 1<sup>st</sup> game vs. Carolina

### RCB Leigh Bodden (FA, '09)

Seventh-year veteran leads the team with 14 passes defensed...Intercepted the first pass of the season for the Patriots vs. Baltimore (10/4)...Picked off a career-high three passes against the Jets (11/22) and returned one 53 yards for a TD.

### Bodden vs. New Orleans

<u>G</u>	<u>Tot</u>	<u>Sol</u>	<u>Ast</u>	<u>Sk/Yds</u>	Int/Yds	<u>PD</u>	<u>FF</u>	<u>FR</u>
1	3	1	2	0	0	2	1	0

### SS Brandon Meriweather (D1, '07)

Third-year veteran ranks third on the Patriots with 63 tackles...Earned the AFC's Defensive Player of the Week Award after intercepting two passes and returning one for his first career touchdown vs. Tampa Bay (10/25)...Tallied a career-high 12 tackles at Denver (10/11).

This is Meriweather's 1<sup>st</sup> game vs. Carolina

### FS Brandon McGowan (FA, '09)

Fifth-year veteran is fifth on the team in tackles (58)...Led the team in both defensive tackles (7) and special teams tackles (2) vs. Tennessee (10/18).

### McGowan vs. Carolina

<u>G</u>	<u>Tot</u>	<u>Sol</u>	<u>Ast</u>	<u>Sk/Yds</u>	Int/Yds	<u>PD</u>	FF	<u>FR</u>
2	1	0	1	0	0	0	0	0



Patriots 59

Titans

# <u>One Historic Game: 10/18/2009</u>

The New England Patriots set team records for points in a game (59) and total net yards (619) in a 59-0 victory against the Tennessee Titans in snowy conditions at Gillette Stadium. The Patriots 59-point victory ties the largest margin of victory by

any team since the 1970 AFL-NFL merger, equaling the L.A. Rams' 59-point win over

Atlanta on Dec. 4, 1976 (59-0).

QB Tom Brady completed 29-of-34 pass attempts for 380 yards with six touchdown passes, wide receivers Wes Welker (10-150-2 ) both went over 100 yards receiving, and RB

TDs) and Randy Moss (8-129-3 TDs) both went over 100 yards receiving, and RB Laurence Maroney added 123 yards rushing on the ground.

Brady had 345 yards passing in the first half alone, and set an NFL record with five touchdown passes in the second quarter. For his contributions, Brady earned AFC Offensive Player of the Week honors for the second time on the young 2009 season. New England built a 45-0 halftime lead, the largest halftime lead in NFL history.

### What They Said:

QB Tom Brady

(On the Patriots' historic output)

"You know, some days out there when it's snowy like that, it's actually an advantage for the offense. Today was one of those days because we had good footing and it's

just fun to be a part of it. I was saying, when you see the weather forecast on Thursday, you're kind of [angry] and then once the day of the game comes around, everyone is excited because you're out there and you're like, 'This is football. This is how it should be.'"



(On why the Patriots seem to play so well in the snow)

"I know Coach [Belichick] does a really good job of coaching us up: what's good, what's bad, making sure we have good footing, the right cleats, things like that. And understanding that we need to be in the right type of plays and being able to come off breaks and things like that are going to be a little bit different under the conditions. We need to make sure that in the kicking game we're taking care of our responsibilities and things like that."

### Head Coach Bill Belichick

(On the Patriots' level of execution)

"[It's] good players. The players were the ones out there playing today and they did a good job. They kept their feet. They handled the ball well. They handled it cleanly. We missed some tackles on defense, but we made some. We made some plays defensively, turning the ball over. Some of those were tough catches, good plays, but we got them. The credit goes to the players; they did a great job."

### NFL RECORDS SET AGAINST TITANS

- Most touchdown passes in a quarter, 5 (Tom Brady in the second quarter)
- Largest halftime lead, 45 points (45-0)

### TEAM RECORDS SET AGAINST TITANS

- Most points in a game (59)
- Most points in a half (45 in first half)
- Most total net yards in a game (619)
- Most passing net yards in a game (426, tie)
- Most touchdowns in a game (8, tie)
- Most passing yards in a half (Tom Brady, 345)
- Most passing touchdowns in a half (Tom Brady, 5 in first half)
- Most passing touchdowns in a game (Tom Brady, 6, tie)

### 45-0 HALFTIME LEAD IS LARGEST EVER

New England's 45-0 halftime lead against the Titans was the largest halftime lead in NFL history. The previous largest halftime lead was 42 points, when Green Bay held a 42-7 halftime lead at Miami on Oct. 21, 2007.

### PATRIOTS SET TEAM RECORD WITH 619 YARDS

The Patriots set a franchise record with 619 total net yards against Tennessee (10/18). The 619-yard performance was the fifth highest single-game total by an NFL team since the 1970 merger and was the ninth 600-yard game by an NFL team since 1970. The Patriots are the 6th team since 1990 to register 600 or more yards of total offense.

	PATRIOTS RECORDS / TOTAL NET YARDS IN GAME									
Date Opp. Total Net Yards Passing Rusl										
10/18/09	Tennessee	619	426	193						
09/09/79	N.Y. Jets	597	365	232						
11/23/08	at Miami	530	408	122						
10/29/78	N.Y. Jets	529	289	240						
12/18/65	Houston Oile	rs 526	336	190						
BRADY THROWS 6 TDs FOR 2ND TIME										

Tom Brady threw six touchdown passes in a single game for the second time in his career in the 59-0 win over Tennessee (10/18). Brady joins a list of just four other QBS who have thrown 6 tds in a game twice.

	U	ius		a	game	twice.
סר		TH	Л	c		ст

QB	TIMES	LAST	QB	TIMES	LAST
T.Brady	2	2009	Y.Tittle	2	1962
P.Manning	g 2	2004	G.Blanda	2	1962
C.Johnsor	1 2	1969			







The Hall at Patriot Place presented by Raytheon is the crown jewel of Patriot Place and the only sports and education experience of its kind. Through a dazzling array of interactive multimedia exhibits and artifacts never before viewable by the public, The Hall at Patriot Place presented by Raytheon showcases the tradition of the New England Patriots, explores the history of football in New England, and promotes math and science education for thousands of schoolchildren each year through its partnership with Raytheon.

The experience begins as visitors enter an elevator on the ground floor and hear a voice from Patriots history welcoming them to The Hall. The journey continues through 36,000



ney continues through 36,000 square feet and two stories until visitors reach one of The Hall's signature exhibits and its premier photo opportunity: the Patriots' three Lombardi trophies.

The Hall features interactive exhibits designed to educate and entertain. Visitors receive instruction from Patriots Head Coach Bill Belichick on how plays in the Patriots' playbook are designed. They also step inside a game-used replay booth and make the call

on an instant replay review with instruction from NFL Vice President of Officiating Mike Pereira. Fans of all ages test their vertical leap, reaction time and weight against NFL players.

The Hall's 19 high-definition touch screen kiosks allow visitors to interact with the exhibits in unique ways. Four and a half hours of exclusive video content is also displayed on 11 60-inch high-definition TV monitors, seven projection screens and the 48-foot-wide panoramic movie screen in the Raytheon Theater, where a 15-minute signature film plays every 20 minutes.

Each of the members of the Patriots Hall of Fame is immortalized on 30-foot high, six-foot wide video pylons utilizing the first Magink digital ink display in the United States. Fans can choose which Hall of Famer to highlight on one of

# four touch screen kiosks, causing the pylons **to** come alive with video and images of each player while additional information is displayed on the screen below.

To complement the audiovisual experiences, there are thousands of football artifacts on display at The Hall, ranging from the priceless (a football from the 1876 Harvard-Yale game) to the quirky (the infamous snow plow that cleared the way for a Patriots win over the Dolphins in 1982) to the sublime (Doug Flutie's 1984 Heisman Trophy).

In partnership with Raytheon Company, The Hall at Patriot Place presents an integrated math and science education program with lesson plans designed to combine elements of The Hall's exhibits in an engaging educational platform for visiting school groups. Additionally, all visitors can experience the "In the Numbers" exhibit, presented by Raytheon, which uses football to teach math and science in a fun and interactive way.

In 2009, The Hall received a Gold MUSE Award from the American Association of Museums and The Hall's signature film, "Patriots Way," won a CINE Golden Eagle Award. The Hall was also named to *Boston Globe* Magazine's Best of the New and was a *Yankee* Magazine Editor's Choice recommendation. For more information, please visit www.thehallatpatriotplace.com

### THE CHAMPIONS WALL

The Champions Wall in the New England Football exhibit currently features six new jerseys from the winners of six MIAA EMass Super Bowls, which were held at Gillette Stadium on December 5. The jerseys are from Xavarian (D1), Gloucester (D1A), Reading (D11), Marshfield (D11A), Bishop Feehan (D11) and Austin Prep (D111A).

### WEEKLY PROGRAMS

GUIDED TOURS Tuesdays and Wednesdays at 2 p.m. KIDS ACTIVITIES Wednesdays at 11 a.m. INSIDE THE HALL WITH CURATOR BRENT HENSEL Thursdays at 2 p.m.



### **2009 New England Patriots Roster** AS OF DECEMBER 8, 2009

POS

Κ Ρ QB WR QB QB/W WR RB СВ

СВ CB S СВ СВ CB S

S RB RB S DB

RB RB LS LB LB LB LB LB ΙB LB OL G OL T С G T NT OL T WR WR ΤE ΤE WR DL DL DL LB LB DL DL

POS LB LB DL DL С TE DL

POS

WR

RB

LB

OL LB

Taylor, Chris

McKenzie, Tyrone

Bussey, George Crable, Shawn

35

44

66

98

-				ALP	HABETICA	l Ro		CEMBER 8, 2009		NUMERICAL ROST	ER
#	NAME	POS	HT	WT	BORN		COLLEGE	H.S. HOMETOWN	#	NAME	PO
88	Aiken, Sam	WR	6-2	215	12/14/1980	7	North Carolina	Kenansville, N.C.	3	Stephen Gostkowski	K
52	Alexander, Eric	LB	6-2	240	2/8/1982	5	Louisiana State	Port Arthur, Texas	6	Chris Hanson	Р
27	Arrington, Kyle	CB	5-10	196	8/12/1986	1	Hofstra	Accokeek, Md.	8	Brian Hoyer	QB
86	Baker, Chris	TE	6-3	258	11/18/1979	8	Michigan State	St. Albans, N.Y.	11	Julian Edelman	WF
95	Banta-Cain, Tully	LB	6-2	250	8/28/1980	7	California	Sunnyvale, Calif.	12	Tom Brady	QB
23	Bodden, Leigh	CB	6-1	193	9/24/1981	7	Duquesne	Hyattsville, Md.	15	Isaiah Stanback	QB/W
92	Brace, Ron	DL	6-3	330	12/18/1986	R	Boston College	Worcester, Mass.	18	Matthew Slater	WF
12	Brady, Tom	QB	6-4	225	8/3/1977	10	Michigan	San Mateo, Calif.	21	Fred Taylor	RB
53	Burgess, Derrick	LB	6-2	260	8/12/1978	9	Mississippi	Greenbelt, Md.	22	Terrence Wheatley	CB
28	Butler, Darius	CB	5-10	185	3/18/1986	R	Connecticut	Ft. Lauderdale, Fla.	23	Leigh Bodden	CB
25	Chung, Pat	S	5-11	212	8/19/1987	R	Oregon	Rancho Cucamonga, Calif.	24	Jonathan Wilhite	CB
63	Connolly, Dan	OL	6-4	313	9/2/1982	4	Southeast Missouri St.	St. Louis, Mo.	25	Pat Chung	S
11	Edelman, Julian	WR	6-0	198	5/22/1986	R	Kent State	Redwood City, Calif.	27	Kyle Arrington	CB
33	Faulk, Kevin	RB	5-8	202	6/5/1976	11	Louisiana State	Carencro, La.	28	Darius Butler	CB
3	Gostkowski, Stephen	К	6-1	215	1/28/1984	4	Memphis	Madison, Miss.	29	Shawn Springs	CB
97	Green, Jarvis	DL	6-3	285	1/12/1979	8	Louisiana State	Donaldsonville, La.	30	Brandon McGowan	S
42	Green-Ellis, BenJarvus	RB	5-11	215	7/2/1985	2	Mississippi	New Orleans, La.	31	Brandon Meriweather	S
59	Guyton, Gary	LB	6-3	245	11/14/1985	2	Georgia Tech	Hinesville, Ga.	33	Kevin Faulk	RB
6	Hanson, Chris	Р	6-2	202	10/25/1976	11	Marshall	Sharpsburg, Ga.	34	Sammy Morris	RB
8	Hoyer, Brian	QB	6-2	215	10/13/1985	R	Michigan State	North Olmstead, Ohio	36	James Sanders	S
47	Ingram, Jake	LS	6-3	235	10/23/1985	R	Hawaii	Mililani, Hawaii	38	Bret Lockett	DB
77	Kaczur, Nick	Т	6-4	315	7/28/1979	5	Toledo	Brantford, Ontario	39	Laurence Maroney	RB
67	Koppen, Dan	С	6-2	296	9/12/1979	7	Boston College	Whitehall, Pa.	42	BenJarvus Green-Ellis	RB
64	LeVoir, Mark	Т	6-7	310	7/29/1982	3	Notre Dame	Eden Prairie, Minn.	47	Jake Ingram	LS
72	Light, Matt	Т	6-4	305	6/23/1978	9	Purdue	Greenville, Ohio	50	Rob Ninkovich	LB
38	Lockett, Bret	DB	6-1	211	10/7/1986	R	UCLA	Diamond Bar, Calif.	51	Jerod Mayo	LB
70	Mankins, Logan	G	6-4	310	3/10/1982	5	Fresno State	Catheys Valley, Calif.	52	Eric Alexander	LB
39	Maroney, Laurence	RB	5-11	220	2/5/1985	4	Minnesota	St. Louis, Mo.	53	Derrick Burgess	LB
51	Mayo, Jerod	LB	6-1	245	2/23/1986	2	Tennessee	Hampton, Va.	55	Junior Seau	LB
30	McGowan, Brandon	S	5-11	210	9/26/1983	5	Maine	Jersey City, N.J.	58	Pierre Woods	LB
31	Meriweather, Brandon	S	5-11	200	1/14/1984	3	Miami (Fla.)	Apopka, Fla.	59	Gary Guyton	LB
34	Morris, Sammy	RB	6-0	220	3/23/1977	10	Texas Tech	San Antonio, Texas	60	Rich Ohrnberger	OL
81	Moss, Randy	WR	6-4	210	2/13/1977	12	Marshall	Rand, W. Va.	61	Stephen Neal	G
61	Neal, Stephen	G	6-4	305	10/9/1976	8	Cal State-Bakersfield	San Diego, Calif.	63	Dan Connolly	OL
50	Ninkovich, Rob	LB	6-2	255	2/1/1984	4	Purdue	Blue Island, III.	64	Mark LeVoir	Т
60	Ohrnberger, Rich	OL	6-2	300	2/14/1986	R	Penn State	East Meadow, N.Y.	67	Dan Koppen	С
91	Pryor, Myron	DL	6-1	310	6/13/1986	R	Kentucky	Louisville, Ky.	70	Logan Mankins	G
36	Sanders, James	S	5-10	210	11/11/1983	5	Fresno State	Porterville, Calif.	72	Matt Light	Т
55	Seau, Junior	LB	6-3	248	1/19/1969	20	USC	San Diego, Calif.	75	Vince Wilfork	NT
18	Slater, Matthew	WR	6-0	200	9/9/1985	2	UCLA	Anaheim, Calif.	76	Sebastian Vollmer	OL
29	Springs, Shawn	CB	6-0	204	3/11/1975	13	Ohio State	Silver Spring, Md.	77	Nick Kaczur	Т
15	Stanback, Isaiah	QB/WR	6-2	208	8/16/1984	3	Washington	Seattle, Wash.	81	Randy Moss	WF
21	Taylor, Fred	RB	6-1	228	1/27/1976	12	Florida	Belle Glade, Fla.	83	Wes Welker	WF
96	Thomas, Adalius	LB	6-2	270	8/18/1977	10	Southern Mississippi	Equality, Ala.	84	Benjamin Watson	TE
76	Vollmer, Sebastian	OL	6-8	315	7/10/1984	R	Houston	Kaarst, Germany	86	Chris Baker	TE
94	Warren, Ty	DL	6-5	300	2/6/1981	7	Texas A&M	Bryan, Texas	88	Sam Aiken	WF
84	Watson, Benjamin	TE	6-3	255	12/18/1980	6	Georgia	Rock Hill, S.C.	91	Myron Pryor	DL
83	Welker, Wes	WR	5-9	185	5/1/1981	6	Texas Tech	Oklahoma City, Okla.	92	Ron Brace	DL
22	Wheatley, Terrence	CB	5-9	185	5/5/1985	2	Colorado	Plano, Texas	94	Ty Warren	DL
75	Wilfork, Vince	NT	6-2	325	11/4/1981	6	Miami (Fla.)	Boynton Beach, Fla.	95	Tully Banta-Cain	LB
24	Wilhite, Jonathan	CB	5-11	185	2/23/1984	2	Auburn	Monroe, La.	96	Adalius Thomas	LB
58	Woods, Pierre	LB	6-5	255	1/6/1982	4	Michigan	Cleveland, Ohio	97	Jarvis Green	DL
99	Wright, Mike	DL	6-4	295	3/1/1982	5	Cincinnati	Cincinnati, Ohio	99	Mike Wright	DL
PRAC	CTICE SQUAD								_	PRACTICE SQUAR	D
#	NAME	POS	HT	WT	BORN	YR	COLLEGE	H.S. HOMETOWN	#	NAME	PO
62	Adams, Titus	DL	6-4	305	1/28/1983	1	Nebraska	Omaha, Neb.	48	Thomas Williams	LB
49	Davis, Bruce	LB	6-3	252	9/2/1985	2	UCLA	Houston, Texas	49	Bruce Davis	LB
65	Grady, Adrian	DL	6-1	290	11/21/1985	R	Louisville	Nicholls, Ga.	62	Titus Adams	DL
80	Myers, Rob	TE	6-4	240	4/9/1986	R	Utah State	Houston, Texas	65	Adrian Grady	DL
90	Richard, Darryl	DL	6-4	295	6/17/1986	R	Georgia Tech	Destrehan, La.	69	Ryan Wendell	С
69	Wendell, Ryan	С	6-2	285	3/4/1986	1	Fresno State	Diamond Bar, Calif.	80	Rob Myers	TE
48	Williams, Thomas	LB	6-1	237	12/25/1984	2	USC	Vacaville, Calif.	90	Darryl Richard	DL
									_		
7505											
	RVE/INJURED LIST						0011505				
# 66	NAME Bussey, George	POS OL	HT 6-3	WT 305	BORN 10/24/1984		COLLEGE Louisville	H.S. HOMETOWN Louisville, Ky.	# 19		PO: WF

#	NAME	POS	HT	WΤ	BORN	YR	COLLEGE	H.S. HOMETOWN
66	Bussey, George	OL	6-3	305	10/24/1984	R	Louisville	Louisville, Ky.
98	Crable, Shawn	LB	6-5	243	12/26/1984	2	Michigan	Massillon, Ohio
44	McKenzie, Tyrone	LB	6-2	240	12/11/1985	R	South Florida	Riverview, Fla.
19	Tate, Brandon	WR	6-1	195	10/5/1987	R	North Carolina	Burlington, N.C.
35	Taylor, Chris	RB	6-0	224	11/7/1983	4	Indiana	Memphis, Tenn.

#	NAME	POS	HT	WT	BORN	YR	COLLEGE	H.S. HOMETOWN	#	NAME	POS
85	Agnone, Robbie	TE	6-6	260	10/21985	R	Delaware	Etters, Pa.	85	Robbie Agnone	TE

RES	ERVE/MILITARY I	LIST							R	ESERVE/MILITA	RY LIST
#	NAME	POS	HT	WT	BORN	YR	COLLEGE	H.S. HOMETOWN	#	NAME	POS
15	Barnes, Tyree	WR	6-0	196	4/15/1986	R	Navy	Hampton, Va.	15	Tyree Barnes	WR
44	Kettani, Eric	RB	5-11	235	3/26/1987	R	Navy	Kirtland, Ohio	15	Shun White	WR
15	White, Shun	WR	5-8	195	12/9/1985	R	Navy	Memphis, Tenn.	44	Eric Kettani	RB

HEAD COACH: BILL BELICHICK

ASSISTANTS: Josh Boyer, Defensive Backs; Ivan Fears, Running Backs; Pepper Johnson, Defensive Line; Harold Nash, Assistant Strength and Conditioning; Bill O'Brien, Quarterbacks; Scott O'Brien, Special Teams; Chad O'Shea, Receivers; Matt Patricia, Linebackers; Dean Pees, Defensive Coordinator; Dante Scarnecchia, Assistant Head Coach/Offensive Line; Shane Waldron, Tight Ends; Mike Woicik, Strength and Conditioning



# **2009 NUMERICAL ROSTER**

	V			D	ecember 8	8, 2009		
#	NAME	POS	HT	WT	AGE	YR	COLLEGE	HOW ACQ.
3	Stephen Gostkowski	К	6-1	215	25	4	Memphis	D4b-06
6	Chris Hanson	Р	6-2	202	33	11	Marshall	FA(NO)-07
8	Brian Hoyer	QB	6-2	215	24	R	Michigan State	FA-09
11	Julian Edelman	WR	6-0	198	23	R	Kent State	D7a-09
12	Tom Brady	QB	6-4	225	32	10	Michigan	D6b-00
15	Isaiah Stanback	QB/WR	6-2	208	25	3	Washington	FA-09
18	Matthew Slater	WR	6-0	200	24	2	UCLA	D5-08
21	Fred Taylor	RB	6-1	228	33	12	Florida	FA(JAX)-09
22	Terrence Wheatley	CB	5-9	185	24	2	Colorado	D2-08
23	Leigh Bodden	CB	6-1	193	28	7	Duquesne	FA(DET)-09
24	Jonathan Wilhite	CB	5-11	185	25	2	Auburn	D4-08
25	Pat Chung	S	5-11	212	22	R	Oregon	D2a-09
27	Kyle Arrington	СВ	5-10	196	23	1	Hofstra	FA-08
28	Darius Butler	СВ	5-10	185	23	R	Connecticut	D2c-09
29	Shawn Springs	CB	6-0	204	34	13	Ohio State	FA(WAS)-09
30	Brandon McGowan	S	5-11	210	26	5	Maine	UFA(CHI)-09
31	Brandon Meriweather	S	5-11	200	25	3	Miami (Fla.)	D1-07
33	Kevin Faulk	RB	5-8	202	33	11	Louisiana State	D2-99
34	Sammy Morris	RB	6-0	220	32	10	Texas Tech	UFA (MIA)-07
36	James Sanders	S	5-10	210	26	5	Fresno State	D4-05
38	Bret Lockett	DB	6-1	211	22	R	UCLA	CW (CLE)-09
39	Laurence Maroney	RB	5-11	220	24	4	Minnesota	D1-06
42	BenJarvus Green-Ellis	RB	5-11	215	24	2	Mississippi	FA-08
47	Jake Ingram	LS	6-3	235	24	R	Hawaii	D6a-09
50	Rob Ninkovich	LB	6-2	255	25	4	Purdue	FA-09
51	Jerod Mayo	LB	6-1	245	23	2	Tennessee	D1-08
52	Eric Alexander	LB	6-2	240	27	5	Louisiana State	FA-04
53	Derrick Burgess	LB	6-2	260	31	9	Mississippi	TR(OAK)-09
55	Junior Seau	LB	6-3	248	40	20	USC	FA-09
58	Pierre Woods	LB	6-5	255	27	4	Michigan	FA-06
5 <b>9</b>	Gary Guyton	LB	6-3	245	24	2	Georgia Tech	FA-08
60	Rich Ohrnberger	OL	6-2	300	23	R	Penn State	D4-09
61	Stephen Neal	G	6-4	305	33	8	Cal State-Bakersfield	FA-01
53	Dan Connolly	OL	6-4	313	27	4	Southeast Missouri St.	FA(JAX)-08
64	Mark LeVoir	т	6-7	310	27	3	Notre Dame	CW (STL)-08
67	Dan Koppen	С	6-2	296	30	7	Boston College	D5-03
70	Logan Mankins	G	6-4	310	27	5	Fresno State	D1-05
72	Matt Light	Т	6-4	305	31	9	Purdue	D2-01
75	Vince Wilfork	NT	6-2	325	28	6	Miami (Fla.)	D1a-04
76	Sebastian Vollmer	OL	6-8	315	25	R	Houston	D2d-09
77	Nick Kaczur	Т	6-4	315	30	5	Toledo	D3b-05
81	Randy Moss	WR	6-4	210	32	12	Marshall	TR (OAK)-07
83	Wes Welker	WR	5-9	185	28	6	Texas Tech	TR (MIA)-07
34	Benjamin Watson	TE	6-3	255	28	6	Georgia	D1b-04
36	Chris Baker	TE	6-3	258	30	8	Michigan State	FA(NYJ)-09
38	Sam Aiken	WR	6-2	215	28	7	North Carolina	UFA (BUF)-08
<del>9</del> 1	Myron Pryor	DL	6-1	310	23	R	Kentucky	D6b-09
<del>9</del> 2	Ron Brace	DL	6-3	330	22	R	Boston College	D2b-09
94	Ty Warren	DL	6-5	300	28	7	Texas A&M	D1-03
95	Tully Banta-Cain	LB	6-2	250	29	7	California	FA(SF)-09
96	Adalius Thomas	LB	6-2	270	32	10	Southern Mississippi	UFA(BAL)-07
97	Jarvis Green	DL	6-3	285	30	8	Louisiana State	D4b-02
99	Mike Wright	DL	6-4	295	27	5	Cincinnati	FA-05
RAC	TICE SQUAD				<u> </u>			
#	NAME	POS	HT	WT	AGE	YR	COLLEGE	HOW ACQ.
48	Thomas Williams	LB	6-1	237	24	2	USC	FA-09
49	Bruce Davis	LB	6-3	252	24	2	UCLA	D3-08
52	Titus Adams	DL	6-4	305	26	1	Nebraska	FA-08
55	Adrian Grady	DL	6-1	290	23	R	Louisville	FA-09
59	Ryan Wendell	С	6-2	285	23	1	Fresno State	FA-08
30	Rob Myers	TE	6-4	240	23	R	Utah State	FA-09
90	Darryl Richard	DL	6-4	295	23	R	Georgia Tech	D7b-09
				_	_			
	RVE/INJURED LIST							
#	NAME	POS	HT	WT	AGE	YR	COLLEGE	INJURY (IR date)
35	Chris Taylor	RB	5-8	224	25	4	Indiana	shoulder (9/5/09)
44	Tyrone McKenzie	LB	6-2	240	23	R	South Florida	knee (8/31/09)
56	George Bussey	OL	6-3	305	24	R	Louisville	knee (9/5/09)
19	Brandon Tate	WR	6-1	195	22	R	North Carolina	knee (11/14/09)
98	Shawn Crable	LB	6-5	243	24	2	Michigan	groin (9/5/09)

98	Shawn Crable	LB	6-5	243	24	2	Michigan	groin (9/5/09)
PRAC	TICE SQUAD/INJ	URED						
#	NAME	POS	HT	WT	AGE	YR	COLLEGE	INJURY (IR date)
85	Robbie Agnone	TE	6-6	260	23	R	Delaware	Shoulder (11/3/09)
RESE	RVE/MILITARY LI	ST						

#	NAME	POS	HT	WT	AGE	YR	COLLEGE	DATE
15	Tyree Barnes	WR	6-0	196	23	R	Navy	July, 23
15	Shun White	WR	5-8	195	23	R	Navy	August, 17
44	Eric Kettani	RB	5-11	235	22	R	Navy	July, 23

# 2009 Positional Roster

					December 8,	2009		
					DEFENSE (	26)		
#	NAME	POS	HT	WT	BORN	YR	COLLEGE	H.S. HOMETOWN
DEFEN	SIVE LINE (6)							
92	Brace, Ron	DL	6-3	330	12/18/1986	R	Boston College	Worcester, Mass.
97	Green, Jarvis	DL	6-3	285	1/12/1979	8	Louisiana State	Donaldsonville, La.
91	Pryor, Myron	DL	6-1	310	6/13/1986	R	Kentucky	Louisville, Ky.
94	Warren, Ty	DL	6-5	300	2/6/1981	7	Texas A&M	Bryan, Texas
75	Wilfork, Vince	NT	6-2	325	11/4/1981	6	Miami (Fla.)	Boynton Beach, Fla.
99	Wright, Mike	DL	6-4	295	3/1/1982	5	Cincinnati	Cincinnati, Ohio
	ACKER (9)				0 10 14 00 0	_		5 · · · · · · · ·
52	Alexander, Eric	LB	6-2	240	2/8/1982	5	Louisiana State	Port Arthur, Texas
95 52	Banta-Cain, Tully	LB	6-2	250	8/28/1980	7	California	Sunnyvale, Calif.
53	Burgess, Derrick	LB	6-2	260 245	8/12/1978	9	Mississippi	Greenbelt, Md.
59	Guyton, Gary Mayo, Jerod	LB	6-3 6-1	245 245	11/14/1985	2 2	Georgia Tech Tennessee	Hinesville, Ga.
51 50	Ninkovich, Rob	LB LB	6-2	245 255	2/23/1986 2/1/1984	4	Purdue	Hampton, Va. Blue Island, III.
55	Seau, Junior	LB	6-3	235	1/19/1969	20	USC	San Diego, Calif.
96	Thomas, Adalius	LB	6-2	240	8/18/1977	10	Southern Mississippi	Equality, Ala.
58	Woods, Pierre	LB	6-5	255	1/6/1982	4	Michigan	Cleveland, Ohio
	SIVE BACK (11)	LD	0.5	200	1/0/1/02	-	Wiengan	
27	Arrington, Kyle	СВ	5-10	196	8/12/1986	1	Hofstra	Accokeek, Md.
23	Bodden, Leigh	CB	6-1	193	9/24/1981	7	Duquesne	Hyattsville, Md.
23	Butler, Darius	CB	5-10	195	3/18/1986	, R	Connecticut	Ft. Lauderdale, Fla.
25	Chung, Pat	S	5-10	212	8/19/1987	R	Oregon	Rancho Cucamonga, Calif.
38	Lockett, Bret	DB	6-1	212	10/7/1986	R	UCLA	Diamond Bar, Calif.
30	McGowan, Brandon	S	5-11	210	9/26/1983	5	Maine	Jersey City, N.J.
31	Meriweather, Brandon	S	5-11	200	1/14/1984	3	Miami (Fla.)	Apopka, Fla.
36	Sanders, James	S	5-10	210	11/11/1983	5	Fresno State	Porterville, Calif.
29	Springs, Shawn	CB	6-0	204	3/11/1975	13	Ohio State	Silver Spring, Md.
22	Wheatley, Terrence	CB	5-9	185	5/5/1985	2	Colorado	Plano, Texas
24	Wilhite, Jonathan	СВ	5-11	185	2/23/1984	2	Auburn	Monroe, La.
					OFFENSE (	24)		
#	NAME	POS	HT	WT	BORN	YR	COLLEGE	H.S. HOMETOWN
OFFEN	SIVE LINE (9)							
63	Connolly, Dan	OL	6-4	313	9/2/1982	4	Southeast Missouri St.	St. Louis, Mo.
77	Kaczur, Nick	Т	6-4	315	7/28/1979	5	Toledo	Brantford, Ontario
67	Koppen, Dan	С	6-2	296	9/12/1979	7	Boston College	Whitehall, Pa.
64	LeVoir, Mark	Т	6-7	310	7/29/1982	3	Notre Dame	Eden Prairie, Minn.
72	Light, Matt	Т	6-4	305	6/23/1978	9	Purdue	Greenville, Ohio
70	Mankins, Logan	G	6-4	310	3/10/1982	5	Fresno State	Catheys Valley, Calif.
61	Neal, Stephen	G	6-4	305	10/9/1976	8	Cal State-Bakersfield	San Diego, Calif.
60	Ohrnberger, Rich	OL	6-2	300	2/14/1986	R	Penn State	East Meadow, N.Y.
76	Vollmer, Sebastian	OL	6-8	315	7/10/1984	R	Houston	Kaarst, Germany
QUAR	TERBACK (2)							
12	Brady, Tom	QB	6-4	225	8/3/1977	10	Michigan	San Mateo, Calif.
8	Hoyer, Brian	QB	6-2	215	10/13/1985	R	Michigan State	North Olmstead, Ohio
	RECEIVER (6)							
88	Aiken, Sam	WR	6-2	215	12/14/1980	7	North Carolina	Kenansville, N.C.
11	Edelman, Julian	WR	6-0	198	5/22/1986	R	Kent State	Redwood City, Calif.
81	Moss, Randy	WR	6-4	210	2/13/1977	12	Marshall	Rand, W. Va.
18	Slater, Matthew	WR	6-0	200	9/9/1985	2	UCLA	Anaheim, Calif.
15	Stanback, Isaiah	QB/WR	6-2	208	8/16/1984	3	Washington	Seattle, Wash.
83	Welker, Wes	WR	5-9	185	5/1/1981	6	Texas Tech	Oklahoma City, Okla.
	ING BACK (5)	00	E C	000			Leuisian CL I	0
33	Faulk, Kevin	RB	5-8	202	6/5/1976	11	Louisiana State	Carencro, La.
42	Green-Ellis, BenJarvus	RB	5-11	215	7/2/1985	2	Mississippi	New Orleans, La.
39	Maroney, Laurence	RB	5-11	220	2/5/1985	4	Minnesota	St. Louis, Mo.
34 21	Morris, Sammy	RB	6-0 6-1	220 228	3/23/1977	10 12	Texas Tech Florida	San Antonio, Texas Bollo Clado, Ela
	Taylor, Fred END (2)	RB	0-1	ZZŎ	1/27/1976	12	i iuliud	Belle Glade, Fla.
	Baker, Chris	TE	6-3	258	11/18/1979	8	Michigan State	St. Albans, N.Y.
86 84	Watson, Benjamin	TE	6-3 6-3	258 255	12/18/19/9	8 6	Michigan State Georgia	St. Aidans, N.Y. Rock Hill, S.C.
04	watson, Denjalilli	ΤĽ	0-0	200	SPECIALIST			
#	NAME	POS	HT	WT	BORN	3 (3) YR	COLLEGE	H.S. HOMETOWN
	ALISTS (3)	105			DORN			
3	Gostkowski, Stephen	К	6-1	215	1/28/1984	4	Memphis	Madison, Miss.
6	Hanson, Chris	P	6-2	202	10/25/1976	11	Marshall	Sharpsburg, Ga.
47	Ingram, Jake	LS	6-3	235	10/23/1985	R	Hawaii	Mililani, Hawaii
ז ד /	ingram, suite	23	0.0		RESERVE/INJU			
#	NAME	POS	НТ	WT	BORN	YR YR	, COLLEGE	H.S. HOMETOWN
	VE/INJURY (4)				DONN			
66	Bussey, George	OL	6-3	305	10/24/1984	R	Louisville	Louisville, Ky.
98	Crable, Shawn	LB	6-5	243	12/26/1984	к 2	Michigan	Massillon, Ohio
53	McKenzie, Tyrone	LB	6-2	243	12/11/1985	R	South Florida	Riverview, Fla.
35	Taylor, Chris	RB	6-0	224	11/7/1983	4	Indiana	Memphis, Tenn.
	· ·				RESERVE/MILIT			
#	NAME	POS	HT	WT	BORN	YR	COLLEGE	H.S. HOMETOWN
	VE/MILITARY (2)							
15	Barnes, Tyree	WR	6-0	196	4/15/1986	R	Navy	Hampton, Va.
44	Kettani, Eric	RB	5-11	235	3/26/1987	R	Navy	Kirtland, Ohio
15	White, Shun	WR	5-8	195	12/9/1985	R	Navy	Memphis, Tenn.
	-						=	i



# How The Patriots Were Built

UPDATED: December 8, 2009

<u>YEAR</u> 1999	DRAFTEES (26) Kevin Faulk (2)	VETERAN FREE AGENTS (14)	WAIVERS (2) / TRADES (3)	ROOKIE AND FIRST-YEAR <u>FREE AGENTS (8)</u>
2000	Tom Brady (6b)			
2001	Matt Light (2)			Stephen Neal (fa)
2002	Jarvis Green (4b)			
2003	Ty Warren (1) Dan Koppen (5)			
2004	Vince Wilfork (1a) Benjamin Watson (1b)			Eric Alexander (fa)
2005	Logan Mankins (1) Nick Kaczur (3b) James Sanders (4)			Mike Wright (fa)
2006	Laurence Maroney (1) Stephen Gostkowski (4b)			Pierre Woods (fa)
2007	Brandon Meriweather (1)	Chris Hanson (fa)(NO) Sammy Morris (5)(MIA) Adalius Thomas (6)(BAL)	Randy Moss (1)(tr-OAK) Wes Welker (fa)(tr-MIA)	
2008	Jerod Mayo (1) Terrence Wheatley (2) Jonathan Wilhite (4) Matthew Slater (5)	Sam Aiken (4)(BUF) Dan Connolly (fa)(JAX)	Mark LeVoir (fa) (W-STL)	BenJarvus Green-Ellis (fa) Gary Guyton (fa)
2009	Pat Chung (2a)	Chris Baker (3)(NYJ)	Derrick Burgess (3) (tr-OAK)	Kyle Arrington (fa)
2007	Ron Brace (2b) Darius Butler (2c) Sebastian Vollmer (2d) Rich Ohrnberger (4) Jake Ingram (6a) Myron Pryor (6b) Julian Edelman (7a)	Tully Banta-Cain (7)(SF) Leigh Bodden (fa)(DET) Brandon McGowan (fa)(CHI) Rob Ninkovich (fa) Junior Seau (1) SD Shawn Springs (1)(WAS) Isaiah Stanback (4) (DAL) Fred Taylor (1)(JAX)	Bret Lockett (fa) (W-CLE) <u>RESERVE/INJURED (5)</u> George Bussey Shawn Crable Tyrone McKenzie Brandon Tate Chris Taylor	Brian Hoyer (fa)
	NOTE: Team in parenthe (#) – indicates round draft (fa) – indicates non-drafte		RESERVE/MILITARY (3) Tyree Barnes (fa) Eric Kettani (fa) Shun White (fa)	



# **2009 TRANSACTIONS**

UPDATED: December 8, 2009

OF DATED.	December 0, 2007				
<b>JANUARY</b> , 1 1/27/200	2009 19 Reese, Floyd	Hired as Senior Football Advisor		Lenon, Paris Perez, Aaron	Signed as Unrestricted I Released
FEBRUARY	, 2009		-,,		
2/3/200	19 Boyer, Josh	Named Defensive Backs Coach	JUNE, 2009	9	
2/3/200		Named Quarterbacks Coach		Malone, Tom	Re-signed
	9 O'Brien, Scott	Hired as Special Teams Coach		Pass, Patrick	Signed as a Veteran Fre
	9 Cassel, Matt	Designated Franchise Player		Smith, Kenny	Released
	9 Ossenfort, Monti	Named National Scout		Craig, Angelo	Released
	9 Robinson, Jon	Named Director of College Scouting		Cuff, Omar	Released
	9 Waldron, Shane	Named Tight Ends Coach		McClinton, Marcus	Released
	9 Washington, Kelley	Released Released		Pass, Patrick	Released
	9 Yates, Billy 9 Banta-Cain, Tully			Ohrnberger, Rich Appleby, Antonio	Signed/Draft Choice Released
	9 Listorti, Brad	Signed as Veteran Free Agent (SF) Signed as First-Year Free Agent (NYJ)	0/10/2009	Арреру, Аптолю	Released
	9 Yates, Billy	Re-Signed	JULY, 2009		
	9 Licht, Jason	Hired as Director of Pro Personnel		Butler, Darius	Signed/Draft Choice
	9 O'Shea, Chad	Hired as Receivers Coach		Richard, Darryl	Signed/Draft Choice
	9 Taylor, Fred	Signed as Veteran Free Agent (JAX)		Brace, Ron	Signed/Draft Choice
	9 Robertson, Darrell	Released		Vollmer, Sebastian	Signed/Draft Choice
2/28/200		Traded to Kansas City		Tate, Brandon	Signed/Draft Choice
2/28/200	9 Vrabel, Mike	Traded to Kansas City	7/23/2009	Bussey, George	Signed/Draft Choice
			7/23/2009	Pryor, Myron	Signed/Draft Choice
MARCH, 20	09		7/23/2009	Edelman, Julian	Signed/Draft Choice
3/2/200	9 Baker, Chris	Signed as Veteran Free Agent (NYJ)	7/23/2009	Ortiz, Robert	Released
3/2/200	19 Hochstein, Russ	Re-Signed	7/23/2009	Barnes, Tyree	Placed on Reserve/Milita
3/5/200	9 Alexander, Eric	Re-Signed		Kettani, Eric	Placed on Reserve/Milita
	19 Hanson, Chris	Re-Signed		Chung, Pat	Signed/Draft Choice
	9 Lewis, Greg	Acquired Via Trade (PHI)		Spann, Antwain	Released
3/5/200		Re-Signed		Jones, Herana-Daze	Signed
	9 Hodel, Nathan	Signed as Veteran Free Agent (ARZ)		Porter, Jermail	Released
	19 Bodden, Leigh	Signed as Veteran Free Agent (DET)		Ingram, Jake	Signed/Draft Choice
3/11/200	, ,,	Signed as Veteran Free Agent (WAS)	//29/2009	Love, Jamar	Released
	9 Johnson, Al	Signed as Veteran Free Agent (MIA)	AUCUST 2000	•	
	9 Britt, Wesley	Re-Signed	AUGUST, 2009		Released
	9 Ventrone, Ray Williams Tank	Re-Signed Re-Signed		Malone, Tom Love, Jamar	
	9 Williams, Tank 9 Wright, Mike	Re-Signed		Ninkovich, Rob	Signed Signed
3/10/200		Signed as Veteran Free Agent (TB)		Redd, Vince	Released
	9 Duckett, Damane	Signed as Veteran Free Agent (FB)		Walter, Andrew	Signed
5/25/200	buckett, building	Signed as veteral free Agent (Sr)		Gutierrez, Matt	Released
APRIL, 200	9			Burgess, Derrick	Acquired Via Trade (OA
	9 Woods, Pierre	Re-Signed		Johnson, Al	Released
	9 Smith, Kenny	Re-Signed		Taylor, Chris	Signed
	9 Chung, Patrick	Drafted		Smith, Le Kevin	Traded to Denver for ur
	9 Brace, Ron	Drafted		White, Shun	Placed on Reserve/Milita
	9 Butler, Darius	Drafted		Rogers, Roderick	Signed
	9 Vollmer, Sebastian	Drafted	8/19/2009	Richardson, Mike	Released
4/26/200	9 Tate, Brandon	Drafted	8/23/2009	DeVree, Tyson	Released
4/26/200	9 McKenzie, Tyrone	Drafted	8/25/2009	Hochstein, Russ	Traded to Denver for ur
	9 Ohrnberger, Rich	Drafted	8/25/2009	McKenzie, Tyrone	Signed/Draft Choice
	19 Bussey, George	Drafted		Williams, Tank	Released
	19 Ingram, Jake	Drafted		Ortiz, Robert	Signed
	9 Pryor, Myron	Drafted		Bruschi, Tedy	Announced his Retireme
	9 Edelman, Julian	Drafted		Hodel, Nathan	Released
4/26/200		Drafted		O'Connell, Kevin	Released
4/26/200	,	Traded to Philadelphia		LeVoir, Mark	Placed on Reserve/P.U.I
4/29/200		Released		McKenzie, Tyrone	Placed on Reserve/Inju
4/30/200		Acquired Via Trade (TB)	8/31/2009	Tate, Brandon	Placed on Reserve/N.F.
4/30/200		Signed as Rookie Free Agent		000	
4/30/200		Signed as Rookie Free Agent Signed as Rookie Free Agent	SEPTEMBER, 2	Ciurciu, Vinny	Poloscod
4/30/200					Released Released
4/30/200 4/30/200		Signed as Rookie Free Agent Signed as Rookie Free Agent		Ortiz, Robert Rogers, Roderick	Released
4/30/200	19 Puiter, Jerman	Signed as Rookie Free Agent		Walter, Andrew	Released
MAY, 2009				Williams, Stephen	Released
5/4/200		Signed as Veteran Free Agent (MIN)		Yates, Billy	Released
5/4/200		Signed as Veteran Free Agent (CAR)		Adams, Titus	Released
5/4/200		Signed as First-Year Free Agent (TB)		Britt, Wesley	Released
5/4/200		Re-Signed as First-Year Free Agent		Bussey, George	Placed on Reserve/Inju
5/4/200		Signed as Rookie Free Agent		Crable, Shawn	Placed on Reserve/Inju
5/4/200		Signed as Rookie Free Agent		Jones, Herana-Daze	Released
5/4/200		Signed as Rookie Free Agent		Lenon, Paris	Released
5/4/200		Signed as Rookie Free Agent		Love, Jamar	Released
5/5/200		Signed as Unrestricted Free Agent (CHI)		Nunn, Terrence	Released
5/5/200		Released		O'Callaghan, Ryan	Released
5/11/200		Signed as Rookie Free Agent		Richard, Darryl	Released
5/26/200		Released		Smith, Alex	Released
5/26/200		Released		Taylor, Chris	Placed on Reserve/Injur

- - - - • •

I Free Agent (DET)

ree Agent (NYG)

litary litary

DAK) undisclosed draft pick litary undisclosed draft pick ment U.P. jured (knee) F.I.

jured (knee) jured (groin) jured (shoulder)



# 2009 TRANSACTIONS

#### SEPTEMBER, 2009

9/5/2009	Ventrone, Ray	Released
9/5/2009	Thomas, David	Traded to N.O. for an undisclosed draft pick
9/5/2009	Matthews, Michael	Acquired via trade (NY Giants)
9/6/2009	Seymour, Richard	Traded to Oak. for an undisclosed draft pick
9/6/2009	Simmons, Kendall	Signed
9/7/2009	Adams, Titus	Signed to the Practice Sqaud
9/7/2009	Brown, Patrick	Signed to the Practice Sqaud
9/7/2009	Grady, Adrian	Signed to the Practice Sqaud
9/7/2009	Terrence Nunn	Signed to the Practice Sqaud
9/7/2009	Darryl Richard	Signed to the Practice Sqaud
9/7/2009	Stanback, Isaiah	Signed to the Practice Sqaud
9/7/2009	Willingham, DeAngel	o Signed to the Practice Sqaud
9/7/2009	Lockett, Bret	Claimed off waivers from Cleveland
9/7/2009	Lewis, Greg	Released
9/8/2009	Agnone, Robbie	Signed to the Practice Sqaud
9/21/2009	Willingham, DeAngel	o Released from the Practice Squad
9/21/2009	Arrington, Kyle	Signed to the Practice Sqaud
9/22/2009	Burgess, Prescott	Acquired via trade (Baltimore)
9/22/2009	Wendell, Ryan	Released
9/24/2009	Wendell, Ryan	Signed to the Practice Sqaud
9/24/2009	Brown, Patrick	Released from the Practice Squad
9/28/2009	Sands, Terdell	Signed
9/28/2009	Burgess, Prescott	Released
9/30/2009	Burgess, Prescott	Signed to the Practice Sqaud
9/30/2009	Grady, Adrian	Released from the Practice Squad

### OCTOBER, 2009

10/7/2009Davis, BruceSigned to the Practice Squad10/14/2009Seau, JuniorSigned10/14/2009Sands, TerdellReleased10/20/2009Galloway JoeyReleased10/20/2009Matthews, MichaelReleased10/25/2009LeVoir, MarkActivated to 53-man roster10/25/2009Tate, BrandonActivated to 53-man roster

#### NOVEMBER, 2009

11/3/2009 11/3/2009 11/6/2009 11/8/2009 11/10/2009 11/14/2009 11/14/2009	Myers, Rob Agnone, Robbie Simmons, Kendall Arrington, Kyle Williams, Thomas Tate, Brandon Stanback, Isaiah	Signed to the practice squad Placed on practice squad/injured (shoulder) Released Signed from the practice squad Signed to the practice squad Placed on Reserve/Injured (knee) Signed from the practice squad
11/17/2009	Grady, Adrian	Signed to the practice squad

		UNUTTILIA	AL DEPTH CH	IAKI
Unofficial depth chart compiled by Patriots media relations, December 8, 2009				
WR:	83 Wes Welker	OFFE 88 Sam Aiken	18 Matthew Slater	
LT:	72 Matt Light	76 Sebastian Vollmer		
LG:	70 Logan Mankins	63 Dan Connolly		
C:	67 Dan Koppen	63 Dan Connolly		
RG:	61 Stephen Neal	60 Rich Ohrnberger		
RT:	77 Nick Kaczur	64 Mark LeVoir	76 Sebastian Vollmer	
TE	84 Benjamin Watson	86 Chris Baker		
WR:	81 Randy Moss	<u>11</u> Julian Edelman	15 Isaiah Stanback	
QB:	12 Tom Brady	<u>8</u> Brian Hoyer	15 Isaiah Stanback	
RB:	39 Laurence Maroney	34 Sammy Morris	21 Fred Taylor	
RB:	33 Kevin Faulk	42 BenJarvus Green-El		
LE:	94 Ty Warren	91 Myron Pryor	ENSE	
NT:	75 Vince Wilfork	99 Mike Wright	92 Ron Brace	
RE:	97 Jarvis Green	<u>91 Myron Pryor</u>		
OLB	95 Tully Banta-Cain	58 Pierre Woods	50 Rob Ninkovich	
ILB:	51 Jerod Mayo	52 Eric Alexander		
ILB:	59 Gary Guyton	55 Junior Seau		
OLB	96 Adalius Thomas	53 Derrick Burgess		
LCB:	24 Jonathan Wilhite	22 Terrence Wheatley	28 Darius Butler	
	23 Leigh Bodden	29 Shawn Springs	27 Kyle Arrington	
SS:	31 Brandon Meriweather		, ,	
FS:	30 Brandon McGowan	36 James Sanders	38 Bret Lockett	
K:	3 Stephen Gostkowski	SPECIAI 6 Chris Hanson	_ TEAMS	
P:	6 Chris Hanson	3 Stephen Gostkowsk	(i	
H:	6 Chris Hanson	8 Brian Hoyer		
PR:	83 Wes Welker	33 Kevin Faulk	22 Terrence Wheatley	
KR:	18 Matthew Slater	39 Laurence Maroney	28 Darius Butler	
LS:	47 Jake Ingram			
PRONUNCIATION GUIDE           Leigh Bodden         BOD-in         Mark LeVoir         Ia-VORE				
Stephen Gostkowski Nick Kaczur		gust-OW-ski KĂ-zur COPE-en	Jerod Mayo Adalius Thomas	je-ROD ah-DAY-lus