## PHILADELPHIA EAGLES SEASON IN REVIEW

# 2016

0

### PHILADELPHIA EAGLES SEASON IN REVIEW

#### **2016 SEASON IN REVIEW**

- Carson Wentz set a team and all-time NFL rookie record with 379 completions, while posting franchise rookie records in pass attempts (607), passing yards (3,782), completion percentage (62.4%), passing TDs (16) and passer rating (79.3). Wentz, who became the first Eagles QB to start all 16 regular-season games since Donovan McNabb in 2008, also produced the 4th-most passing yards (3,782) in single-season team history and NFL rookie history.
- Darren Sproles became the first player in NFL history with 30+ receiving TDs (30), 20+ rushing TDs (22), 1+ kickoff return TD (2) and 1+ punt return TD (7). Sproles now leads all active players and ranks 8th all-time with 19,011 all-purpose yards.
- Zach Ertz led the Eagles in receptions (78), receiving yards (816) and receiving TDs (4). His 78 receptions were the 2nd-most ever by an Eagles TE (Keith Jackson, 81 in 1988) and ranked 5th among NFL TEs in 2016, trailing only Dennis Pitta (86), Travis Kelce (85), Kyle Rudolph (83) and Greg Olsen (80).
- Jason Peters earned his seventh Pro Bowl selection (2010-12, 2014-17) with the Eagles, tying Brian Dawkins and Reggie White for the 2nd-most Pro Bowls in franchise history, trailing only Chuck Bednarik (8).
- Brandon Graham was named a second-team All-Pro by the Associated Press and garnered Pro Bowl first-alternate honors after leading the NFL with 80 combined sacks, hurries and QB knockdowns (according to Stats LLC).
- Fletcher Cox was selected to his second career Pro Bowl (2016-17). Cox's 6.5 sacks were tied for the 5th-most among all NFL defensive tackles.
- Jordan Hicks led all NFL LBs with a career-high 5 INTs and became the first linebacker to record 11+ takeaways (7 INTs, 4 FRs) in his first 24 career games since **Jack Ham** (1971-72).
- Malcolm Jenkins became the fourth player in franchise history to produce multiple INT-TDs in a single season. Jenkins leads all active NFL safeties with 6 career INT-TDs and is the only Eagle to ever record an INT-TD in three consecutive seasons.
- Caleb Sturgis (35) passed David Akers in 2008 (33) for the most FGs in single-season team history. Sturgis finished the year converting a career-high 85.4% (35-of-41) of his FG attempts.

#### **2017 OPPONENTS**

Home	2016 Record	Last Home Meeting	Series
Arizona	7-8-1	12/20/15 (L, 17-40)	55-59-5
Chicago	3-13	12/22/13 (W, 54-11)	13-30-1
Dallas	13-3	1/1/17 (W, 27-13)	51-65
Denver	9-7	12/27/09 (W, 30-27)	7-5
N.Y. Giants	11-5	12/22/16 (W, 24-19)	82-86-2
Oakland	12-4	9/25/05 (W, 23-20)	6-6
San Francis	co 2-14	10/2/11 (L, 23-24)	12-19-1
Washington	8-7-1	12/11/16 (L, 22-27)	74-86-6
Away	<u>2016 Record</u>	Last Away Meeting	<u>Series</u>
Carolina	6-10	10/25/15 (L, 16-27)	6-4
Dallas	13-3	10/30/16 (L, 23-29 (OT))	51-65
Kansas City	12-4	10/2/05 (W, 37-31)	4-3
Los Angeles	4-12	9/11/11 (W, 31-13) <b>StL</b>	20-19-1
N.Y. Giants	11-5	11/6/16 (L, 23-28)	82-86-2
San Diego	5-11	11/15/09 (L, 23-31)	4-7
Seattle	10-5-1	11/20/16 (L, 15-26)	7-8
Washington	8-7-1	10/16/16 (L, 20-27)	74-86-6

#### **2016 SCHEDULE & RESULTS**

PRESEA	<u>50N</u>			
Thurs.	Aug. 11		TAMPA BAY	W, 17-9
Thurs.	Aug. 18	at	Pittsburgh	W, 17-0
Sat.	Aug. 27	at	Indianapolis	W, 33-23
Thurs.	Sept. 1		N.Y. JETS	W, 14-6
<u>REGULA</u>	<u>R SEASON</u>			
Sun.	Sept. 11		CLEVELAND	W, 29-10
Mon.	Sept. 19	at	Chicago	W, 29-14
Sun.	Sept. 25		PITTSBURGH	W, 34-3
Sun.	Oct. 9	at	Detroit	L, 23-24
Sun.	Oct. 16	at	Washington	L, 20-27
Sun.	Oct. 23		MINNESOTA	W, 21-10
Sun.	Oct. 30	at	Dallas	L, 23-29 (OT)
Sun.	Nov. 6	at	N.Y. Giants	L, 23-28
Sun.	Nov. 13		ATLANTA	W, 24-15
Sun.	Nov. 20	at	Seattle	L, 15-26
Mon.	Nov. 28		GREEN BAY	L, 13-27
Sun.	Dec.4	at	Cincinnati	L, 14-32
Sun.	Dec. 11		WASHINGTON	L, 22-27
Sun.	Dec. 18	at	Baltimore	L, 26-27
Thurs.	Dec. 22		N.Y. GIANTS	W, 24-19
Sun.	Jan. 1		DALLAS	W, 27-13

#### 2017 FREE AGENCY OUTLOOK

Below is a list of nine Eagles whose contracts are scheduled to expire at 4:00 p.m. ET on March 9, 2017:

- RB Kenjon Barner (RFA)
- DT Bennie Logan (UFA)
- DE Bryan Braman (UFA)
- TE Trey Burton (RFA)
- CB Nolan Carroll (UFA)
- LB Stephen Tulloch (UFA)
- S Jaylen Watkins (ERFA)
- C/G Stefen Wisniewski (UFA)
- LB Najee Goode (UFA)
  - **2017 EAGLES DRAFT INFORMATION**

The Eagles have eight picks in the 2017 NFL Draft, including a 1st-round selection that was acquired from Minnesota in exchange for QB Sam Bradford on Sept. 3, 2016. Philadelphia will have a coin toss with Indianapolis to determine who receives the 14th and 15th overall picks.

The Eagles will have their own selections in the 2nd, 3rd, 4th, 5th, 6th and 7th rounds. Philadelphia also owns a 4thround pick acquired from Cleveland in the trade for the 2016 No. 2-overall selection (QB Carson Wentz).

#### **2017 NFL CALENDAR**

Jan. 28: Senior Bowl (Mobile, AL)

Jan. 29: Pro Bowl (Orlando, FL)

Feb. 5: Super Bowl LI (Houston, TX)

Feb. 28-March 6: NFL Scouting Combine (Indianapolis, IN)

March 1: Deadline to Franchise or Transition Players at 4:00 p.m. ET

March 9: League year and free agency period begin at 4:00 p.m. ET

March 26-29: Annual League Meeting (Phoenix, AZ)

April 27-29: 2017 NFL Draft (Philadelphia, PA)

## **2016 REGULAR SEASON STATISTICS**

Reco						
Head	l Co	ach: I	D	oug Pede	rso	n
9/11	W	29-10	C	Cleveland		69,596
9/19	W	29-14	а	t Chicago		62,268
9/25	W	34-3	F	Pittsburgh	69,596	
10/9	L	23-24	а	t Detroit	58,047	
10/16	L	20-27	а	t Washington	78,934	
10/23	W	21-10	Ν	/innesota		69,596
10/30	L	23-29	а	t Dallas (OT)		93,103
11/06	L	23-28	a	t N.Y. Giants		80,309
11/13	W	24-15	-	Atlanta		69,596
11/20		15-26		t Seattle		69,190
11/28	L	13-27		Green Bay		69,596
	_					
12/4	L	14-32	-	t Cincinnati		55,456
12/11	L	22-27		Vashington		69,596
12/18	L	26-27	-	t Baltimore		71,223
12/22	W	24-19	٨	I.Y. Giants		69,596
1/1	W	27-13	D	)allas		69,596
TEAM S	TATS			EAGLES	<u>0</u>	<u>PP</u>
Total Fi	rst D	owns		333	3	00
Rushir	ng			114	39	
Passir	ng			192	1	77
Penalt	y			27	34	
		/ade/Att		85/224	/205	
3rd Do				37.9%	.0%	
		/lade/Att		13/27		/18
4th Do Possess				48.1% <b>32:16</b>		.4% <b>:44</b>
Total Ne		•		5398		-44 484
Avg. P				337.4		2.8
Total F				1080		78
Avg. P		зу		5.0	5	i.6
Net Yar	ds Ru	shing		1813	16	52
Avg. P	er Ga	me		113.3	10	13.3
Total F				438		91
Net Yar				3585		332
Avg. P				224.1		9.5
		ds Lost		33/213		/207
Gross		mpletion	c	3798 609/380		)39 /333
Compl			5	62.4%		.2%
Had In				14		16
Punts/A				63/45.8		46.3
Net Pun		-		40.7		1.1
Penaltie	es/Ya	rds		113/945	99/	/837
Fumble	s/Bal	l Lost		24/6	24	/10
Touchd				37		36
Rushir	<u> </u>			16		
Passir				16		25
Returr	าร			5		1

Score By Period	<u>Q1</u>	<u>Q2</u>	<u>Q3</u>	<u>Q4</u>	<u>0T</u>	Pts.
Team	56	119	94	98	0	367
Opponents	78	120	59	68	6	331

<u>Rushing</u>	<u>No.</u>	<u>Yds</u>	Avc	<u>. Lg.</u>	<u>TD</u>	<u>Scori</u>	ng
R.Mathews	155	661	4.3		8	C.Stu	
D.Sproles	94	438	4.7		2	R.Ma	
W.Smallwood	77	312	4.1		1	Z.Ert	
C.Wentz	46	150	3.3		2	D.Spi	role
K.Barner	27	129	4.8	19	2	J.Mat	tthe
B.Marshall	19	64	3.4	12	0	N.Ag	holo
T.Watson	9	28	3.1	8	1	C.We	ntz
N.Agholor	5	14	2.8	5	0	K.Ba	rnei
J.Huff	3	10	3.3	10	0	D.Gree	en-Be
B.Treggs	2	7	3.5	i 4	0	J.Huf	f
D.Jones	1	0	0.0		0	M.Je	nkir
Гeam	438	1813	4.1		16	W.Sm	
Opponents	391	1652	4.2	? 72t	10	T.Bur	rton
Receiving	<u>No.</u>	<u>Yds</u>	Avg	<u>. Lg.</u>	TD	L.Mc	
Z.Ertz	78	816	10.		4	T.Wa	tsor
J.Matthews	73	804	11.		3	Team	
D.Sproles	52	427	8.2		2	Орро	
T.Burton	37	327	8.8		1	2-Pt.	Coi
D.Green-Beckham	36	392	10.		2		
N.Agholor	36	365	10.		2		
B.Celek	14	155	11.		0	Sturg	
R.Mathews	13	115	8.8		1	49G)   (44W)	
J.Huff	13	72	5.5	i 14	1	41G) (	
P.Turner	9	126	14.	0 41	0	Opps	
W.Smallwood	6	55	9.2	. 18	0	49G)	() (3
K.Barner	5	42	8.4	15	0	33G, 2	26G,
B.Treggs	3	80	26.	7 58	0	Field	Go
3.Marshall	3	10	3.3	8 7	0	C.Stu	
C.Wentz	1	7	7.0		0	Team	
T.Watson	1	5	5.0		0	Орро	
leam 🛛	380	3798	10.		16		
Opponents	333	4039	12.	1 80t	25	<u>Punti</u>	
Interceptions	<u>No.</u>	<u>Yds</u>	<u>Av</u>	<u>1. Lg.</u>	<u>TD</u>	D.Jor	
J.Hicks	5	41	8.2		0	Team	
	0	98	32.		2	Орро	nen
M.Jenkins	3			7 5	0		
M.Jenkins R.McLeod	3	5	1.5		0	Punt	Rei
M.Jenkins R.McLeod L.McKelvin	3 2	29	14.	5 29t	1	Punt D.Sp	
M.Jenkins R.McLeod L.McKelvin N.Bradham	3 2 1	29 28	14. 28.	5 29t 0 28	1 0	D.Spi	role
M.Jenkins R.McLeod L.McKelvin N.Bradham T.Brooks	3 2 1 1	29 28 6	14. 28. 6.0	5 29t 0 28 0 6	1 0 0	D.Spi K.Ba	role rne
M.Jenkins R.McLeod L.McKelvin N.Bradham T.Brooks N.Carroll	3 2 1 1 1	29 28 6 0	14. 28. 6.0	5 29t 0 28 0 6 0 0	1 0 0 0	D.Spr K.Ba Team	role rnei <b>1</b>
M.Jenkins R.McLeod L.McKelvin N.Bradham T.Brooks N.Carroll	3 2 1 1 1 1 <b>16</b>	29 28 6 0 <b>207</b>	14. 28. 6.0 0.0 <b>12.</b>	5 29t 0 28 0 6 0 0 <b>9 64t</b>	1 0 0 0 <b>3</b>	D.Spi K.Ba	role rnei <b>1</b>
M.Jenkins R.McLeod L.McKelvin N.Bradham T.Brooks N.Carroll	3 2 1 1 1	29 28 6 0	14. 28. 6.0	5 29t 0 28 0 6 0 0 <b>9 64t</b>	1 0 0 0	D.Spr K.Ba Team	role rnei <b>1</b>
M.Jenkins R.McLeod L.McKelvin N.Bradham T.Brooks N.Carroll <b>Team</b>	3 2 1 1 1 <b>16</b> <b>14</b> raham 5 5, N. Br McLeod	29 28 6 0 207 126 5.5, C. Ba adham 2 1.0, S. N	14. 28. 6.0 12. 9.0 5acks arwin 5 2.0, D. 7 Means	5 29t 0 28 0 6 0 0 <b>9 64t</b> 0 47	1 0 0 3 0	D.Spr K.Ba Team Oppo B. Logan ks 1.0, M.	role rnei n
M.Jenkins R.McLeod L.McKelvin N.Bradham T.Brooks N.Carroll <b>Team</b> <b>Opponents</b> F. Cox 6.5, B. G. 2.5, M. Smith 2. Jenkins 1.0, R. Allen 0.5, <b>Team</b>	3 2 1 1 1 1 6 14 74 75, N. Br McLeod <b>: 34, Op</b>	29 28 6 0 207 126 <u>5</u> 5, C, Ba adham 2 1.0, S, N <b>ponents</b>	14. 28. 6.0 12. 9.0 5acks 5arwin 5 2.0, D. 7 Means 5: 33	5 29t 0 28 0 6 0 0 9 64t 0 47 5.0, V. Cu Vaeao 2. 1.0, Tean	1 0 0 3 0	B. Logan k: 1.0, M.	role rnei n
M.Jenkins R.McLeod L.McKelvin N.Bradham T.Brooks N.Carroll <b>Team</b> <b>Opponents</b> F. Cox 6.5, B. G 2.5, M. Smith 2. Jenkins 1.0, R.	3 2 1 1 1 1 6 14 74 75, N. Br McLeod <b>: 34, Op</b>	29 28 6 0 207 126 <u>5</u> 5, C, Ba adham 2 1.0, S, N <b>ponents</b>	14. 28. 6.0 12. 9.0 5acks 5arwin 5 2.0, D. 7 Means 5: 33	5 29t 0 28 0 6 0 0 9 64t 0 47 5.0, V. Cu Vaeao 2. 1.0, Tean	1 0 0 3 0	B. Logan k: 1.0, M.	role rnei n
M.Jenkins R.McLeod L.McKelvin N.Bradham T.Brooks N.Carroll <b>Team</b> <b>Opponents</b> F. Cox 6.5, B. G. 2.5, M. Smith 2. Jenkins 1.0, R. Allen 0.5, <b>Team</b>	3 2 1 1 1 <b>16</b> <b>14</b> 7 aham 5 5, N. Br McLeod <b>: 34, Op</b> 3, R. Ma <b>: 5</b> . Al Graham	29 28 6 0 207 126 5.5, C. Ba adham 2 1.0, S. N ponents <u>Fu</u> thews 2, len 1, N.	14. 28. 6.0 12. 9.0 5acks 5arwin 5 2.0, D. 7 Means 5: 33 100Les W. Sm Bradh	5 29t 0 28 0 6 0 0 9 64t 0 47 5.0, V. Cu Vaeao 2. 1.0, Tean 5. 5. 6.0 6.0 7. 7. 7. 7. 7. 7. 7. 7. 7. 7.	1 0 0 3 0 0 1 1, Total Brooks	B. Logan ks 1.0, M. i 10, B. <b>: 6</b>	role rne n ner
M.Jenkins R.McLeod L.McKelvin N.Bradham T.Brooks N.Carroll <b>Team</b> <b>Opponents</b> F. Cox 6.5, B. G. 2.5, M. Smith 2. Jenkins 1.0, R. Allen 0.5, <b>Team</b> <b>Lost:</b> C. Wentz <b>Opp. Recoverie</b> 1, F. Cox 1, B. G B. Logan 1, <b>Tota</b>	3 2 1 1 1 <b>16</b> <b>14</b> 7 aham 5 5, N. Br McLeod <b>: 34, Op</b> 3, R. Ma <b>: 5</b> . Al Graham	29 28 6 0 207 126 5.5, C. Ba adham 2 1.0, S. N ponents <u>Fu</u> thews 2, len 1, N.	14. 28. 0.( <b>12.</b> <b>9.(</b> <b>9.(</b> <b>9.(</b> <b>9.(</b> <b>9.(</b> <b>9.(</b> <b>9.(</b> <b>9.(</b> <b>9.(</b> <b>9.(</b> <b>9.(</b> <b>9.(</b> <b>9.(</b> <b>9.(</b> <b>9.(</b> <b>9.(</b> <b>9.(</b> <b>9.(</b> <b>9.(</b> <b>9.(</b> <b>9.(</b> <b>9.(</b> <b>9.(</b> <b>9.(</b> <b>9.(</b> <b>9.(</b> <b>9.(</b> <b>9.(</b> <b>9.(</b> <b>9.(</b> <b>9.(</b> <b>9.(</b> <b>9.(</b> <b>9.(</b> <b>9.(</b> <b>9.(</b> <b>9.(</b> <b>9.(</b> <b>9.(</b> <b>9.(</b> <b>9.(</b> <b>9.(</b> <b>9.(</b> <b>9.(</b> <b>9.(</b> <b>9.(</b> <b>9.(</b> <b>9.(</b> <b>9.(</b> <b>9.(</b> <b>9.(</b> <b>9.(</b> <b>9.(</b> <b>9.(</b> <b>9.(</b> <b>9.(</b> <b>9.(</b> <b>9.(</b> <b>9.(</b> <b>9.(</b> <b>9.(</b> <b>9.(</b> <b>9.(</b> <b>9.(</b> <b>9.(</b> <b>9.(</b> <b>9.(</b> <b>9.(</b> <b>9.(</b> <b>9.(</b> <b>9.(</b> <b>9.(</b> <b>9.(</b> <b>9.(</b> <b>9.(</b> <b>9.(</b> <b>9.(</b> <b>9.(</b> <b>9.(</b> <b>9.(</b> <b>9.(</b> <b>9.(</b> <b>9.(</b> <b>9.(</b> <b>9.(</b> <b>9.(</b> <b>9.(</b> <b>9.(</b> <b>9.(</b> <b>9.(</b> <b>9.(</b> <b>9.(</b> <b>9.(</b> <b>9.(</b> <b>9.(</b> <b>9.(</b> <b>9.(</b> <b>9.(</b> <b>9.(</b> <b>9.(</b> <b>9.(</b> <b>9.(</b> <b>9.(</b> <b>9.(</b> <b>9.(9.(</b> <b>9.(9.(</b> <b>9.(9.(9.(9.(9.(9.(9.(9.(</b>	5 29t 0 28 0 6 0 0 9 64t 0 47 5 5 6 6 6 6 7 8 8 9 6 9 6 1.0, V. Cu Vaeao 2. 1.0, Teat 1.0, Teat 1.	1 0 0 3 0 1 1, Total Brooks 5, 1, M. K	D.Spi           K.Ba           Team           Oppo           B. Logan           ks 1.0, M.           ; 1.0, B.           : 6           1, T. Burt           endricks	role rne n ner
M.Jenkins R.McLeod L.McKelvin N.Bradham T.Brooks N.Carroll <b>Team</b> <b>Opponents</b> F. Cox 6.5, B. G 2.5, M. Smith 2. Jenkins 1.0, R. Allen 0.5, <b>Team</b> <b>Lost:</b> C. Wentz <b>Opp. Recoverie</b> 1, F. Cox 1, B. G B. Logan 1, <b>Tot</b> <b>Passing</b> C.Wentz	3 2 1 1 1 <b>16</b> <b>14</b> <b>14</b> <b>14</b> <b>14</b> <b>14</b> <b>14</b> <b>14</b> <b>14</b>	29 28 6 0 207 126 5.5, C. Ba adham 2 1.0, S. N ponents Eu thews 2, len 1, N. 1, J. Hick C <u>mp.</u> 379	14. 28. 0.0 12. 9.0 5acks arwin 5 52.0, D. 1. 4eans 5: 33 1000 8radh Ks 1, M Yds. 3782	5 29t 0 28 0 6 0 0 9 64t 0 47 5.0, V. Cu Vaeao 2. 1.0, Tean 5. 1.0, Tean 5. . Jenkins 62.4%	1 0 0 3 0 1, Total Brooks 5, 1, M. K	D.Spi           K.Ba           Team           Oppo           B. Logan           ks 1.0, M.           t.10, B.           : 6           1, T. Burt           endricks           t.           10           16	role rnei n ner
M.Jenkins R.McLeod L.McKelvin N.Bradham T.Brooks N.Carroll <b>Team</b> <b>Opponents</b> F. Cox 6.5, B. Gi 2.5, M. Smith 2. Jenkins 1.0, R. Allen 0.5, <b>Team</b> Lost: C. Wentz 2 <b>Opp. Recoverie</b> 1, F. Cox 1, B. G B. Logan 1, <b>Tota</b> <b>Passing</b> C.Wentz C.Daniel	3 2 1 1 1 <b>16</b> <b>14</b> <b>14</b> <b>14</b> <b>14</b> <b>14</b> <b>14</b> <b>14</b> <b>14</b>	29 28 6 0 207 126 5.5, C. Ba adham 2 1.0, S. N ponents Eu thews 2, len 1, N. 1, J. Hick Cmp. 379 1	14. 28. 6.0. 9.0. 9.0. 9.0. 9.0. 9.0. 9.0. 9.0	5 29t 0 28 0 6 0 0 9 64t 0 47 5. . Jenkins Cmp.% 62.4% 100.0%	1 0 0 3 0 1 1, Total Brooks 5, 1, M, K Yds./At 6,2 16.0	D.Spi           K.Ba           Team           Oppo           B. Logan           ks 1.0, M.           s 1.0, B.           : 6           1, T. Burt           endricks           t.           16           0	role rnei oner on 1, <u>TD</u> 2.6 0.0
M.Jenkins R.McLeod L.McKelvin N.Bradham T.Brooks N.Carroll <b>Team</b> Opponents F. Cox 6.5, B. Gi 2.5, M. Smith 2. Jenkins 1.0, R. Allen 0.5, <b>Team</b> Lost: C. Wentz C. Wentz C.Daniel J.Huff	3 2 1 1 1 1 <b>16</b> <b>14</b> <b>14</b> <b>14</b> <b>14</b> <b>14</b> <b>14</b> <b>14</b> <b>15</b> <b>5</b> , N. Br McLeod <b>: 34, Op</b> <b>3</b> , R. Ma <b>25</b> : B. Al Graham <b>3</b> , R. Ma <b>25</b> : B. Al Graham <b>5</b> <b>1</b> <b>1</b> <b>1</b> <b>1</b> <b>1</b> <b>1</b> <b>1</b> <b>1</b> <b>1</b> <b>1</b>	29 28 6 0 207 126 5.5, C. Ba adham 2 1.0, S. N ponents thews 2, len 1, N. 1, J. Hick Cmp. 379 1 0	14. 28. 6.0. <b>12.</b> <b>9.0</b> <b>5acks</b> <b>arwin 5</b> <b>5.0</b> , D. '. <b>9.0</b> <b>4.1</b> <b>5.1</b> <b>1.1</b> <b>1.1</b> <b>1.1</b> <b>1.1</b> <b>1.1</b> <b>1.1</b> <b>1.1</b> <b>1.1</b> <b>1.1</b> <b>1.1</b> <b>1.1</b> <b>1.1</b> <b>1.1</b> <b>1.1</b> <b>1.1</b> <b>1.1</b> <b>1.1</b> <b>1.1</b> <b>1.1</b> <b>1.1</b> <b>1.1</b> <b>1.1</b> <b>1.1</b> <b>1.1</b> <b>1.1</b> <b>1.1</b> <b>1.1</b> <b>1.1</b> <b>1.1</b> <b>1.1</b> <b>1.1</b> <b>1.1</b> <b>1.1</b> <b>1.1</b> <b>1.1</b> <b>1.1</b> <b>1.1</b> <b>1.1</b> <b>1.1</b> <b>1.1</b> <b>1.1</b> <b>1.1</b> <b>1.1</b> <b>1.1</b> <b>1.1</b> <b>1.1</b> <b>1.1</b> <b>1.1</b> <b>1.1</b> <b>1.1</b> <b>1.1</b> <b>1.1</b> <b>1.1</b> <b>1.1</b> <b>1.1</b> <b>1.1</b> <b>1.1</b> <b>1.1</b> <b>1.1</b> <b>1.1</b> <b>1.1</b> <b>1.1</b> <b>1.1</b> <b>1.1</b> <b>1.1</b> <b>1.1</b> <b>1.1</b> <b>1.1</b> <b>1.1</b> <b>1.1</b> <b>1.1</b> <b>1.1</b> <b>1.1</b> <b>1.1</b> <b>1.1</b> <b>1.1</b> <b>1.1</b> <b>1.1</b> <b>1.1</b> <b>1.1</b> <b>1.1</b> <b>1.1</b> <b>1.1</b> <b>1.1</b> <b>1.1</b> <b>1.1</b> <b>1.1</b> <b>1.1</b> <b>1.1</b> <b>1.1</b> <b>1.1</b> <b>1.1</b> <b>1.1</b> <b>1.1</b> <b>1.1</b> <b>1.1</b> <b>1.1</b> <b>1.1</b> <b>1.1</b> <b>1.1</b> <b>1.1</b> <b>1.1</b> <b>1.1</b> <b>1.1</b> <b>1.1</b> <b>1.1</b> <b>1.1</b> <b>1.1</b> <b>1.1</b> <b>1.1</b> <b>1.1</b> <b>1.1</b> <b>1.1</b> <b>1.1</b> <b>1.1</b> <b>1.1</b> <b>1.1</b> <b>1.1</b> <b>1.1</b> <b>1.1</b> <b>1.1</b> <b>1.1</b> <b>1.1</b> <b>1.1</b> <b>1.1</b> <b>1.1</b> <b>1.1</b> <b>1.1</b> <b>1.1</b> <b>1.1</b> <b>1.1</b> <b>1.1</b> <b>1.1</b> <b>1.1</b> <b>1.1</b> <b>1.1</b> <b>1.1</b> <b>1.1</b> <b>1.1</b> <b>1.1</b> <b>1.1</b> <b>1.1</b> <b>1.1</b> <b>1.1</b> <b>1.1</b> <b>1.1</b> <b>1.1</b> <b>1.1</b> <b>1.1</b> <b>1.1</b> <b>1.1</b> <b>1.1</b> <b>1.1</b> <b>1.1</b> <b>1.1</b> <b>1.1</b> <b>1.1</b> <b>1.11.1</b>	5 29t 0 28 0 6 0 0 9 64t 0 47 5.0, V. Cu Vaeao 2. 1.0, Teat 5. anallwood am 1, R. Jenkins 62.4% 10.0% 0.0%	1 0 0 3 0 1 1, Total Brooks 5, 1, M. K Yds./At 6.2 16.0 0.0	D.Spi           K.Ba           Team           Oppo           B. Logan           ks 1.0, M.           s 1.0, M.           s 1.0, B.           : 6           1, T. Burt           endricks           t.           16           0           0	role rnei n ner n ner 1, 2.6 0.0 0.0
M.Jenkins R.McLeod L.McKelvin N.Bradham T.Brooks N.Carroll <b>Team</b> <b>Opponents</b> F. Cox 6.5, B. G 2.5, M. Smith 2. Jenkins 1.0, R. Allen 0.5, <b>Team</b> <b>Lost:</b> C. Wentz <b>Opp. Recoverie</b> 1, F. Cox 1, B. G B. Logan 1, <b>Tota</b> <b>Passing</b> C.Wentz	3 2 1 1 1 <b>16</b> <b>14</b> <b>14</b> <b>14</b> <b>14</b> <b>14</b> <b>14</b> <b>14</b> <b>14</b>	29 28 6 0 207 126 5.5, C. Ba adham 2 1.0, S. N ponents thews 2, ten 1, N. 1, J. Hick Cmp. 379 1 0 380	14. 28. 6.0. 9.0. 9.0. 9.0. 9.0. 9.0. 9.0. 9.0	5 29t 0 28 0 6 0 0 9 64t 0 47 5. . Jenkins Cmp.% 62.4% 100.0%	1 0 0 3 0 1 1, Total Brooks 5, 1, M, K Yds./At 6,2 16.0	D.Spi           K.Ba           Team           Oppo           B. Logan           ks 1.0, M.           s 1.0, B.           : 6           1, T. Burt           endricks           t.           16           0	role rnei oner on 1, <u>TD</u> 2.6 0.0

<u>Scoring</u>	<u>TD</u>	<u>Ru.</u>	<u>Rec.</u>	<u>Ret.</u>	<u>PAT</u>	FG	<u>2pt.</u>	<u>Saf.</u>	<u>Pts.</u>
C.Sturgis	0	0	0	0	30/31	35/41	0	0	135
R.Mathews	9	8	1	0			2	0	58
Z.Ertz	4	0	4	0			0	0	24
D.Sproles	4	2	2	0			0	0	24
J.Matthews	3	0	3	0			0	0	18
N.Agholor	2	0	2	0			1	0	14
C.Wentz	2	2	0	0			1	0	14
K.Barner	2	2	0	0			0	0	12
D.Green-Beckham	2	0	2	0			0	0	12
J.Huff	2	0	1	1			0	0	12
M.Jenkins	2	0	0	2			0	0	12
W.Smallwood	2	1	0	1			0	0	12
T.Burton	1	0	1	0			0	0	6
L.McKelvin	1	0	0	1			0	0	6
T.Watson	1	1	0	0			0	0	6
Team	37	16	16	5	30/31	35/41	4	1	367
Opponents	36	10	25	1	31/34	28/33	0	0	331
2-Pt. Conversi	ons:	Tear	n 4/6,	Орр	onents	: 0/1			

#### Field Goals (Game-by-Game)

**Sturgis:** (46WR, 22G, 38G) (25G, 29G, 53G) (29G, 38G) (50G, 33G, 49G) (38G, 28G) (35G, 21G) (30G, 55G, 34G) (34G, 40B, 26G, 38G) (44WR, 29G, 55SH, 25G, 48G) () (48G, 50G) (51RU) (45G, 36G, 41G) (45G, 34G, 27G, 29G) (41G) (22G, 49WL, 33G)

Opps: (35G) (31LU) (36B, 40G) (29G) (32G, 50G) (48G) (38G, 23G, 49G) () (38G, 43G, 53WR, 46G) (21G, 35G, 44WR) (33G, 32G) (32G, 33G, 26G, 38G) (38LU) (53G, 47G) (35G, 35G, 29G, 41G) (49G, 23G)

<u>Field Goals</u>	<u>1-19</u>	<u>20-29</u>	<u>30-39</u>	<u>40-49</u>	<u>50+</u>
C.Sturgis	0/0	12/12	12/12	7/11	4/6
Team	0/0	12/12	12/12	7/11	4/6
Opponents	0/0	6/6	12/15	8/9	2/3

Punting	<u>No.</u>	<u>Yds.</u>	<u>Avg.</u>	<u>Net</u>	<u>TB</u>	<u>In20</u>	<u>Lg.</u>	<u>Blk.</u>
D.Jones	63	2888	45.8	40.7	6	21	72	0
Team	63	2888	45.8	40.7	6	21	72	0
Opponents	62	2873	46.3	41.1	4	18	66	1

Punt Returns	<u>Ret.</u>	<u>FC</u>	<u>Yds.</u>	<u>Avg.</u>	<u>Lg.</u>	<u>TD</u>
D.Sproles	17	13	224	13.2	66	0
K.Barner	2	0	22	11.0	22	0
Team	19	13	246	12.9	66	0
Opponents	25	15	202	8.1	65t	1

	Kick Returns	<u>No.</u>	<u>Yds.</u>	<u>Avg.</u>	<u>Lg.</u>	<u>TD</u>
	K.Barner	9	277	30.8	61	0
	W.Smallwood	9	261	29.0	86t	1
	J.Huff	7	252	36.0	98t	1
	N.Agholor	5	92	18.4	27	0
	B.Marshall	2	36	18.0	23	0
	D.Sproles	1	19	19.0	19	0
	P.Turner	1	11	11.0	11	0
	Z.Ertz	1	8	8.0	8	0
	Team	35	956	27.3	98t	2
	Opponents	38	712	18.7	34	0
20/	1.1 1.1.0/		6			

Passing	<u>Att.</u>	<u>Cmp.</u>	<u>Yds.</u>	<u>Cmp.%</u>	Yds./Att.	<u>TD</u>	<u>TD%</u>	<u>Int.</u>	<u>Int.%</u>	Lg	<u>Sack</u>	<u>Lost</u>	<u>Rat.</u>
C.Wentz	607	379	3782	62.4%	6.2	16	2.6%	14	2.3%	73t	33	213	79.3
C.Daniel	1	1	16	100.0%	16.0	0	0.0%	0	0.0%	16	0	0	118.8
J.Huff	1	0	0	0.0%	0.0	0	0.0%	0	0.0%	0	0	0	39.6
Team	609	380	3798	62.4%	6.2	16	2.6%	14	2.3%	73t	33	213	79.2
Opponents	553	333	4039	60.2%	7.3	25	4.5%	16	2.9%	80t	34	207	85.7

## 2016 REG. SEASON DEFENSIVE STATS

	DEFENSIVE STATISTICS										
<u>Player</u>	<u>Total</u>	<u>Solo</u>	<u>Asst.</u>	<u>TFL</u>	<u>Sacks</u>	<u>Hur.</u>	<u>INT</u>	<u>KD</u>	<u>FF</u>	<u>FR</u>	
McLeod	117	78	39	3	1.0	1	3	10	1	0	
Jenkins	114	82	32	5	1.0	3	3	13	0	1	
Bradham	99	67	32	7	2.0	2	1	5	2	1	
Hicks	95	68	27	4	1.0	4	5	6	0	1	
Mills	67	55	12	0	0.0	0	0	10	0	0	
Graham	64	50	14	14	5.5	30	0	1	2	1	
Carroll	63	48	15	2	0.0	0	1	14	1	0	
McKelvin	53	43	10	0	0.0	0	2	20	0	0	
Cox	53	34	19	10	6.5	18	0	4	1	1	
Watkins	51	34	17	1	0.0	2	0	6	0	0	
Barwin	41	25	16	4	5.0	11	0	2	1	0	
Logan	33	20	13	5	2.5	9	0	0	2	1	
Allen	32	19	13	4	0.5	7	0	0	0	1	
Kendricks	29	24	5	2	0.0	3	0	1	0	1	
Curry	27	19	8	6	2.5	10	0	0	0	0	
Vaeao	19	11	8	1	2.0	3	0	0	1	0	
R. Brooks	18	11	7	0	0.0	0	0	2	0	1	
M. Smith	16	9	7	3	2.5	4	0	0	0	0	
Tulloch	9	6	3	0	0.0	0	0	0	0	0	
Means	4	3	1	0	1.0	0	0	0	1	0	
Grugier-Hill	1	1	0	0	0.0	0	0	0	0	0	
T. Brooks	0	0	0	0	0.0	0	1	1	0	0	
TEAM					1.0						
Totals	1005	707	298	71	34.0	107	16	95	12	9	
*Tackle totals al	ready	factor	in sack	(s and	TFLs						

INDIVIDUAL SI	NGLE-GAME BESTS						
TACKLES	17 by <b>McLeod</b> at Was. (10/16)						
TACKLES FOR LOSS	4 players tied with 2						
Det. (10/9), at Cin. (12/4) a	9); 2 by <b>Graham</b> at Chi. (9/19), at nd vs. Dal. (1/1); 2 by <b>Hicks</b> at t Det. (10/9) and at Bal. (12/18)						
SACKS	2.0 by <b>Cox</b> vs. Pit. (9/25)						
PASSES DEFENSED	6 by <b>McKelvin</b> at Dal. (10/30)						
INTERCEPTIONS	2 by <b>Hicks</b> vs. Dal. (1/1)						
	2 by <b>Jenkins</b> vs. NYG (12/22)						
FORCED FUMBLES 11 players tied with 1							
1 by <b>Barwin</b> vs. Min. (10/23); 1 by <b>Bradham</b> at Cin. (12/4)							
and at Bal. (12/18); 1 by <b>T. Brooks</b> at Dal. (10/30) and vs.							
NYG (12/22); 1 by <b>Burton</b> a	at Bal. (12/18); 1 by <b>Carroll</b> vs.						
Dal. (1/1); 1 by <b>Cox</b> vs. Pit.	(9/25); 1 by <b>Graham</b> vs. Cle.						
(9/11) and vs. Min. (10/23);	1 by <b>Logan</b> at Chi. (9/19) and at						
	s. Min. (10/23); 1 by <b>Means</b> vs.						
Min. (10/23); 1 by <b>Vaeao</b> at	Chi. (9/19)						
FUMBLE RECOVERIES	10 players tied with 1						
1 by <b>Allen</b> vs. Min. (10/23); 1	by <b>Bradham</b> at Det. (10/9); 1 by						
<b>R. Brooks</b> at Chi. (9/19); 1 b	y <b>Burton</b> vs. Min (10/23); 1 by <b>Cox</b>						
at Bal. (12/18); 1 by <b>Graham</b>	<b>n</b> vs. Pit. (9/29); 1 by <b>Hicks</b> at Chi.						
(9/19); 1 by <b>Jenkins</b> vs. Min.	. (10/23); 1 by <b>Kendricks</b> at Cin.						
(12/4); 1 by <b>Logan</b> at Cin. (12/4)							
SPECIAL TEAMS TACKLES 3 by Goode at NYG (11/6)							

3 by **Maragos** at Was. (10/16)

**SACKS (34)** Fletcher Cox 6.5 Brandon Graham 5.5 Connor Barwin 5.0 Vinny Curry 2.5 Bennie Logan 2.5 Marcus Smith 2.5 Nigel Bradham 2.0 Destiny Vaeao 2.0 Jordan Hicks 1.0 Malcolm Jenkins 1.0 Rodney McLeod 1.0 Steven Means 1.0 Team Sacks 1.0 Beau Allen 0.5

#### **FUMBLE RECOVERIES (9)**

Beau Allen	1
Nigel Bradham	1
Ron Brooks	1
Fletcher Cox	1
Brandon Graham	1
Jordan Hicks	1
Malcolm Jenkins	1
Mychal Kendricks	1
Bennie Logan	1

	_
INTERCEPTION	S (16)
Jordan Hicks	5
Malcolm Jenkins	3
Rodney McLeod	3
Leodis McKelvin	2
Nigel Bradham	1
Terrence Brooks	1
	1
Nolan Carroll	1
FORCED FUMBL	
	ES (12
FORCED FUMBL	ES (12
FORCED FUMBL Nigel Bradham Brandon Graham	ES (12
FORCED FUMBL Nigel Bradham Brandon Graham Bennie Logan	ES (12 2 2 2
FORCED FUMBL Nigel Bradham Brandon Graham Bennie Logan Connor Barwin	ES (12 2 2 2 1
FORCED FUMBL Nigel Bradham Brandon Graham Bennie Logan Connor Barwin Nolan Carroll	ES (12 2 2 2 1

Steven Means

Destiny Vaeao

Terrence Brooks

Trey Burton

Chris Maragos	13
Najee Goode	12
Mychal Kendricks	9
Trey Burton	7
Bryan Braman	6
Terrence Brooks	5
Kamu Grugier-Hill	5
Rodney McLeod	5
Marcus Smith	4
Jaylen Watkins	4
Nigel Bradham	3
Josh Huff	3
Malcolm Jenkins	3
Wendell Smallwood	3
C.J. Smith	2
Ron Brooks	1
Jon Dorenbos	1

SPECIAL TEAMS

SP	ECIA	L TE	AMS SNAP	S	
Braman	362	82%	Sproles	62	14%
Maragos	361	82%	Huff	61	14%
Goode	292	66%	Tobin	59	13%
Burton	274	62%	62% Bradham		13%
Watkins	230	52%	Logan	56	13%
Grugier-Hill	187	43%	Barwin	46	10%
M. Smith	179	41%	41% Barbre		10%
Celek	170	39%	39% Means		9%
T. Brooks	165	38%	McKelvin	37	8%
Sturgis	161	37%	Seumalo	36	8%
Jenkins	145	33%	Johnson	33	8%
Allen	142	32%	R. Brooks	33	8%
Jones	139	32%	32% Vaitai		7%
Ertz	137	31%	31% Lovato		5%
Smallwood	134	30%	Agholor	20	5%
Kendricks	121	28%	Marshall	18	4%
Dorenbos	111	25%	Andrews	12	3%
Barner	99	23%	Vaeao	12	3%
Carroll	97	22%	Grymes	9	2%
McLeod	84	19%	Turner	9	2%
Mills	80	18%	Kelce	8	2%
Graham	75	17%	Cox	5	1%
Wisniewski	74	17%	17% Watson		1%
C. Smith	72	16% Gordon		4	1%
Hicks	72	16%	Matthews	2	0%
Curry	68	15%	15% Treggs		0%
B. Brooks	66	15%			

#### \_\_\_\_\_

ST FUMBLE RECOVERIES (1)
Trey Burton 1

**ST FORCED FUMBLES (3)** 

1

2

1

## 2016 GAME-BY-GAME STATISTICS

	-	<del></del>									-									1	—		_							_				_					
		ţэЯ	0	0	0	0	2	-	0	0	0	0	0	0	-	0	-	0	2			ţэЯ	0		0	0	0	0	0	0	0		) C	0	0	0	0	-	
	TDs	sseq	2	-	2	2	0	-	-	0	0	2	0	1	-	0	-	2	16		TDs	sseq	0	0	0	3	2	-	2	4	<del>,</del> ,	~ ~	1 (	2	2	-	-	25	
		ysny	-	2	2	0	0	0	-	2	2	0	-	-	0	2	-	-	16			ysny	-	-	0	0	-	0	-	0	0			2	-	0	0	10	
	e	ЪЧ	2	2	2	-	-	2	2	2	2	0	0	0	-	3	0	2	22		e	ъ	-	0	-	1	1	0	2	0	<del>,</del> ,	2 6	1 m	0	0	4	-	19	
	Red Zone	αı	2	č	ŝ	2	0		2	2	7	2	-	2	-	2	0	2	27		Red Zone	αı		-	0	з	3	<del>, -</del>	7	-	0	- c	1 00		2	-	-	23	
	Rei	٥N	4	9	ß	3	-	ŝ	4	9	4	2	-	2	4	2	-	4	55		Re	٥N	2	с	2	4	5	4	Ð	<u> </u>	<del>,</del>	~~~~~~~~~~~~~~~~~~~~~~~~~~~~~~~~~~~~~~	0	-	3	5	2	51	
	ble	teol	0	0	0	-	0	2	-	0	-	0	0	0	-	0	0	0	9	1	ble	ţsoJ	0	2	-	-	0	ŝ	0	0	0	0 0	~ ~	0	-	0	0	10	
	Fumble	٥N	2	0	-	2	0	4	4	-	2	-	<del>.                                    </del>	0	с	č	0	0	24		Fumble	٥N	2	2	2	-	0	2	2	_	0		- ~	0	2	2	-	24	
			46	34	66	11	114	53	40	43	5	18	42	88	54	30	Ð	61	945			Yards	15	60	17	18	75	56	84	8	67	48 7 48	23	86	62	50	35	837	
	Penalty				10	`	13 1	2,	-		10	~		10 8					113 9		Penalty			č					_										
	-		2 7	6 5		0 14		3	7 5	7 4	· ·	0	5		5	0	~ ~	3 4			<b>–</b>	٥N	4 4	8	7 7	3 2	6 0	3			2		· · ·	3	8		0 5	1 99	
	6C	ţθΝ	39.	30.6	40.5	38.0	42.2	43.3	41.7	43.7	38.5	39.0	35.5	36.3	46.5	47.0	47.8	44.3	40.		٦	ţ∍N	38.4	37.8	49.7	44.3	40.0	45.3			40.5	44.0	42.0		38.8	48.3	39.0	41.1	
	Punting	б∨А	49.2	43.6	41.3	38.0	44.3	50.5	44.8	47.0	43.0	49.1	35.5	39.3	53.0	47.0	47.4	50.0	45.8		Punting	б∧∀	50.2	37.8	55.0	53.0	52.8	45.3	44.4	46.0	40.5	46.5 43.0	49.0	47.0	49.3	48.3	39.0	46.3	
	٩	٥N	9	ß	4	2	9	4	9	З	2	٢	2	3	2	2	ъ	4	63		4	٥N	2	4	с	3	4	4	D	-	4	<del>،</del> ٥		ŝ	4	33	5	62	
		TNI	0	0	0	-	0	2	0	2	0	2	-	3	-	~	-	0	14	1	-	TNI	-	-	-	0	-	<del></del>	-	5	<del>,</del>	0 0		-	-	б	2	16	
S		Pct	595	618	742	758	500	571	727	574	694	511	667	600	969	524	560	.628	624			Ь¢	462	724	545	760	529	585	475	611	545	594 760	742	667	533	.603	552	602	
STATS			· ·			•																					-				•				-				
		ძლიე	7 22	4 21	1 23	3 25	11	3 16	1 32	7 27	5 25	5 23	5 24	) 36	5 32	22	5 14	3 27	9 380			ძლიე	5 12	9 21	1 24	5 19	1 18	1 24	<b>v</b>		(— ·				) 16	38	9 16	3 333	
S	Passing	ĦΑ	37	34	31	33	22	28	44	47	36	45	36	60	46	42	25	43	8 609	224.1	Passing	ĦΑ	26	29	44	25	34	41	40	36	33	32				63	29	9 553	9.5
AM	Pas	ระงาอ	278	190	301	238	179	138	202	364	231	218	254	308	314	170	168	245	3,798	22	Pas	ระงาอ	190	235	257	180	263	224	287	257	267	28/	332	234	206	356	151	4,039	239.
		sbreY	œ	10	0	œ	34	0	œ	17	10	23	43	2	26	7	0	13	213			sbras	22	15	35	16	0	35	14	6	12	0 0		~	17	0	25	207	
벁		syses	2	2	0	č	2	0	3	2	2	2	4	1	4	-	0	2	33			syses	с	с	4	4	0	9	2		5	- 0		5	3	0	с	34	
ш		τ∍Ν	270	180	301	230	145	138	194	347	221	195	211	306	288	159	168	232	585			τ∍Ν	168	220	222	164	263	189	273	248	255	28/ 313	332	227	189	356	126	832	
BY-GAME	$\vdash$		6			5					12								1 3,		_	6												_			3	2 3,	
N I	bu	б∧∀	с.	3.1	4.2	5.	4.5	3.9	4.0	3.8	5.	4.4	4.5	2.8	3.7	4.5	3.9	3.8	3 4.1	3	bu	б∨А	5.7	3.6	2.9	3.0	7.0	3.4	5.	r,	3.7	5.1 2.6		4.7	6.3	4.6	З.	2 4.2	ŝ
Ŭ,	Rushing	sbreY	133	100	125	116	94	101	67	96	208	113	81	53	95	169	118	114	1,813	113.3	Rushing	sbreY	120	64	29	80	230	93	187	54	48	74L	80	107	151	114	69	1,652	103.3
	ľ	ĦΑ	34	32	30	21	21	26	24	25	38	26	18	19	26	38	30	30	438		2	ĦΑ	21	18	10	27	33	27	34	24	13	05 05	33 6	23	24	25	21	391	
	s	б∧∀	5.5	4.1	7.0	6.1	5.0	4.4	4.1	6.0	5.6	4.2	5.0	4.5	5.0	4.0	5.2	4.6	5.0		Yds	б∧∀	5.8	5.7	4.3	4.4	7.4	3.8	6.1	5.0	6.3	0.7 g	6.4	7.3	6.0	5.3	3.7	5.6	
ΜE	al Net Yds	CDIDI	403	280	426	346		239			429	308	292		383	328	286	346	5,398	4.	et Yc	CDIRI	288			244									340	470	195	5,484	œ
Ā	al N	sbreY	40	28	42	34	239	23	291	443	42	30	29	359	38	32	28	34		337.4	<b>Total Net</b>	sbreY	28	284	251	24	493	282	46	302	с С	439 387	412	334	34	47	15	5,4	342.8
G	Tot	Plays	73	68	61	57	48	54	71	74	76	73	58	80	76	81	55	75	1,080		1 <sub>0</sub>	syaJ	50	50	58	56	67	74	76	61	48	63	64	46	57	88	53	978	
	e		20	05	56	36	47	52	15	40	10	06	37	58	38	38	56	42	-		e		40	55	04	24	13	08	57	20	20	54 23	03	22	22	04	18	44	
	Time	ssoq	39:20	36:05	34:56	29:36	25:47	27:52	33:15	32:40	38:10	31:06	24:37	31:58	36:38	36:38	25:56	35:42	32:16		Time		20:40	23:55	25:04	30:24	34:13	32:08	33:57	27:20	21:50	28:54	28:02	23:22	23:22	34:04	24:18	27:44	
	Dn.	ĦΑ	-	3	0	0	0	-	0	4	-	3	-	5	3	3	-	-	27		4th Dn.	ĦΑ	2	-	2	2	0	3	2		<del>,</del>	0 -	- c	-	0	2	0	18	
	4th Dn.	vnoJ		с	0	0	0	-	0	<del>, -</del>	0	-	0	3	2	-	0	0	13		4th	vnoJ	0	0	0	2	0	<del></del>	2	0	0	o -	- c		0	-	0	8	
	Ę	Pct	.333	.200	.400	.455	.333	.364	.400	.200	.357	.375	.455	.471	.500	.444	.333	.429	.379		Ę	Ъ¢	.200	.400	.364	.333	.540	.474	.286	.308	.182	714	500	.286	.364	.455	.417	.400	
	3rd Down	₩A	15	15	10	11	12	1	15	15	14	16	11	17	18	18	12	14	224		3rd Down	ĦΑ	10	10	11	6	13	19				15			11		12	205	
	3rd	vnoj	2	č	4	2	4	4	9	3	5	9	2	8	6	8	4	9	85		3rd	vnoj	2	4	4	3	7	6	4	4	5	с 1	2. ~	5	4	~	5	82 2	
		uәд	2	2	4	0	2	-	с	-	<del>.                                    </del>	-	-	0	-	4	2	2	27		⊢	uәд	-	~	2	5	5	2		~ ·	<del>,</del> .	- ~		-	2		2	34	
	wns	ssed	14	12	1	12	5	6	12	14	12	13	12	17	18	10	7	14	192		wns	ssed	~	6	1	10	11	1	13	10	-	1 12	<u></u>	10	12	17	6	177	
	First Downs	ysny	~	7	10	6	5	ъ	9	9	12	9	7	5	5	13	9	œ	114 1		First Downs	ysny	9	9	2	9	10	Ð	~		ი ი	Ω Γ	. 4		4	7	4	89 1	
	Firs	letoT	23	21	25	18	12	15	21	21	25	20	20	22	24	27	15	24	333 1		ΞÏ	letoT	14	16	15	21	26	18		16		ן 18			18	24	15	300	
			<u> </u>																	l								•											
	SE		Cle	at Chi	Pit	at Det	at Was	Min	at Dal	at NYG	Atl	at Sea	GB	at Cin	Was	at Bal	NYG	Dal	Totals		SE		Cle	at Chi	Pit	at Det	at Was	Min	at Dal	at NYG	Atl	at Sea GR	at Cin	Was	at Bal	NYG	Dal	Totals	
	OFFENSE																				DEFENSE								~									Г	
	Р		9/11	9/19	9/25	10/9	10/16	10/23	10/30	11/6	11/13	11/20	11/28	12/4	12/11	12/18	12/22	1/1			В		9/11	9/19	9/25	10/9	10/16	10/23	10/30	11/6	11/13	11/20 11/28	12/4	12/11	12/18	12/22	1/1		
- 1		-	-				•				•				•				-			-	-			1													

## 2016 REGULAR SEASON STATISTICS

	RED ZONE										
<u>Team</u>	<u>Total</u>	<u>TD</u>	<u>FG</u>	<u>MFG</u>	<u>Dwn.</u>	<u>Fbl.</u>	<u>INT</u>	Clk.	Pnt.	<u>TD%</u>	<u>Score%</u>
EAGLES	55	27	22	0	3	1	1	1	256	49.1	89.1
Opponents	51	23	19	2	2	1	3	1	216	45.1	82.4
				GO,	AL-T	0-G	0				
<u>Team</u>	<u>Total</u>	<u>TD</u>	<u>FG</u>	<u>MFG</u>	<u>Dwn.</u>	<u>Fbl.</u>	<u>INT</u>	<u>Clk.</u>	Pnt.	<u>TD%</u>	<u>Score%</u>
EAGLES	28	21	5	0	1	0	1	0	163	75.0	92.9
Opponents	19	14	3	0	0	0	2	0	106	73.7	89.5

EAGL	ES W	EEKLY	'NFL		INGS	
	<u>0</u>	FFENSE	1	D	EFENS	<u>E</u>
Week	<u>Rush</u>	<u>Pass</u>	<u>Total</u>	<u>Rush</u>	Pass	<u>Total</u>
Week 1	8th	12th	7th	23rd	5th	5th
Week 2	10th	24th	21st	10th	5th	4th
Week 3	10th	17th	13th	2nd	8th	4th
Week 4	9th	18th	13th	3rd	6th	3rd
Week 5	10th	20th	12th	3rd	6th	2nd
Week 6	8th	26th	21st	18th	4th	6th
Week 7	17th	29th	28th	14th	5th	5th
Week 8	17th	29th	28th	20th	5th	8th
Week 9	17th	28th	26th	18th	6th	7th
Week 10	8th	26th	17th	13th	7th	6th
Week 11	T-6th	25th	19th	19th	9th	8th
Week 12	8th	27th	20th	17th	11th	8th
Week 13	10th	23rd	20th	16th	13th	11th
Week 14	15th	T-21st	18th	15th	13th	12th
Week 15	9th	24th	20th	17th	12th	12th
Week 16	10th	25th	21st	19th	18th	18th
Week 17	11th	24th	22nd	15th	13th	13th

MOST FI	RST DOW	NS FARM	JED

MOSTFIRST	JOWN	S EAR	NED
<u>Player</u>	<u>Rush</u>	<u>Rec.</u>	<u>Total</u>
Ryan Mathews	38	7	45
Zach Ertz	-	42	42
Darren Sproles	22	19	41
Jordan Matthews	-	38	38
D. Green-Beckham	-	25	25
Wendell Smallwood	20	1	21
Trey Burton	-	20	20
Nelson Agholor	-	15	15
Carson Wentz	15	-	15
Kenjon Barner	9	3	12
Brent Celek	-	8	8
Byron Marshall	5	1	6
Paul Turner	-	6	6
Josh Huff	1	4	5
Bryce Treggs	2	3	5
Terrell Watson	2	-	2

LONGEST DRIVES											
	EAGLES	<u>OPPONENTS</u>									
MOST PLAYS:	<b>17</b> at Bal. (12/18) 17-59-7:42 Field Goal	<b>17</b> vs. GB (11/28) 17-82-8:21 Field Goal									
MOST YARDS:	<b>89</b> vs. Dal. (1/1) 10-89-4:22 Touchdown	<b>93</b> at Cin. (12/4) 12-93-3:07 Touchdown									
MOST TIME:	<b>8:18</b> vs. Dal. (1/1) 14-79-8:18 Field Goal	<b>8:21</b> vs. GB (11/28) 17-82-8:21 Field Goal									
LONGES	r touchdow	<b>N DRIVES</b>									
LONGES	TOUCHDOW	N DRIVES									
LONGEST		OPPONENTS									
	EAGLES 15 at Cin. (12/4)	0PPONENTS 13 2x, vs. GB (11/28)									

REPLAY CHALLENGES									
	<u>Challenges</u>	No. Overturned							
EAGLES	11	7							
Opponents	1	1							

PENALTY BREAKDOWN									
Type of Penalty (Yards Lost)	<u>Phi.</u>	<u> Opp.</u>							
Total Penalties	113 (945)	99 (837)							
Offensive	59 (422)	43 (327)							
Defensive	44 (439)	41 (377)							
Special Teams	10 (84)	15 (133)							
First Downs Given Up by Penalty	34	27							

## 2016 THIRD-DOWN & DRIVE EFFICIENCY

					EAGLE	S THIRI	D-AND					
<u>Date</u>	Opponent	<u>1</u>	<u>2</u>	<u>3</u>	<u>4</u>	<u>5</u>	<u>6</u>	<u>7</u>	<u>8</u>	<u>9</u>	<u>10+</u>	<u>Total</u>
9/11	Cle	2-2	0-0	0-0	1-4	1-2	0-0	0-0	0-0	1-1	0-6	5-15
9/19	at Chi	0-0	0-0	0-1	0-2	1-1	0-1	1-2	0-0	1-2	0-6	3-15
9/25	Pit	0-0	0-0	0-0	0-2	0-0	0-0	1-1	1-2	0-1	2-4	4-10
10/9	at Det	0-0	2-3	0-0	1-1	0-2	1-1	0-0	1-2	0-0	0-2	5-11
10/16	at Was	0-0	1-1	0-0	1-2	0-0	0-1	0-0	0-0	1-3	1-5	4-12
10/23	Min	0-0	0-1	0-0	2-2	1-2	0-0	0-0	0-0	1-3	0-3	4-11
10/30	at Dal	1-2	0-1	1-1	2-3	0-0	1-2	0-0	0-1	1-1	0-4	6-15
11/6	at NYG	2-2	0-0	1-1	0-1	0-1	0-1	0-0	0-1	0-3	0-5	3-15
11/13	Atl	0-2	1-1	1-1	1-2	1-1	0-0	0-0	1-2	0-1	0-4	5-14
11/20	at Sea	2-3	0-2	1-1	1-1	1-1	0-1	1-1	0-0	0-1	0-5	6-16
11/28	GB	1-1	0-0	1-1	1-2	0-0	1-1	0-0	0-1	1-1	0-4	5-11
12/4	at Cin	1-2	0-0	0-2	2-2	0-1	0-0	1-2	2-2	1-3	1-3	8-17
12/11	Was	1-1	2-4	1-4	0-0	1-2	1-1	1-1	0-0	1-1	1-4	9-18
12/18	at Bal	1-2	1-1	3-4	1-1	0-0	1-2	0-1	1-2	0-1	0-4	8-18
12/22	NYG	1-1	1-1	0-2	0-0	1-2	0-1	0-1	0-2	0-0	1-2	4-12
1/1	Dal	1-1	0-0	2-3	1-3	0-1	0-0	0-1	0-0	0-2	2-3	6-14
Totals:		13-19	8-15	11-21	14-28	7-16	5-12	5-10	6-15	8-24	8-64	85-224
		68.4	53.3	52.4	50.0	43.8	41.7	50.0	40.0	33.3	12.5	37.9

				C	PPONE	NTS TH	IRD-ANI	D				
<u>Date</u>	Opponent	<u>1</u>	<u>2</u>	<u>3</u>	4	<u>5</u>	<u>6</u>	<u>7</u>	<u>8</u>	<u>9</u>	<u>10+</u>	<u>Total</u>
9/11	Cle	0-0	0-0	0-0	0-0	0-1	0-0	0-2	2-2	0-1	0-4	2-10
9/19	at Chi	3-4	0-1	0-0	0-0	1-2	0-1	0-0	0-1	0-0	0-1	4-10
9/25	Pit	0-0	1-1	0-0	1-2	0-1	2-2	0-1	0-0	0-0	0-4	4-11
10/9	at Det	0-0	0-0	0-0	2-2	0-1	0-0	0-1	0-0	0-0	1-5	3-9
10/16	at Was	1-1	0-2	0-0	0-0	2-2	0-0	2-2	1-2	1-1	0-3	7-13
10/23	Min	1-2	3-3	1-2	0-1	0-0	0-1	0-0	0-0	2-3	2-7	9-19
10/30	at Dal	1-2	0-0	0-0	0-0	2-5	0-0	0-0	0-1	1-2	0-4	4-14
11/6	at NYG	1-1	0-1	0-0	2-5	0-1	0-0	0-1	0-0	0-0	1-4	4-13
11/13	Atl	0-0	0-0	0-0	2-2	0-0	0-0	0-1	0-1	0-0	0-7	2-11
11/20	at Sea	0-0	0-0	1-2	0-1	1-2	0-1	0-0	0-0	0-0	3-9	5-15
11/28	GB	3-3	2-2	0-1	1-1	1-1	0-0	1-1	0-0	0-0	2-5	10-14
12/4	at Cin	0-0	1-2	0-0	0-1	1-2	0-0	1-1	1-1	1-3	2-4	7-14
12/11	Was	2-3	0-1	0-0	0-0	0-0	0-2	0-0	0-1	0-0	0-0	2-7
12/18	at Bal	0-0	0-0	0-0	1-1	1-1	1-2	0-1	1-1	0-0	0-5	4-11
12/22	NYG	1-1	2-2	2-3	1-2	0-3	2-3	1-1	0-1	0-3	1-3	10-22
1/1	Dal	1-1	1-2	0-0	0-0	0-2	1-1	0-1	0-0	1-1	1-4	5-12
Totals:		14-18	10-17	4-8	10-18	9-24	6-13	5-13	5-11	6-14	13-69	82-205
		77.8	58.8	50.0	55.6	37.5	46.2	38.5	45.5	42.9	18.8	40.0

## 2016 THIRD-DOWN & DRIVE EFFICIENCY

	EAGLES GAME-BY-GAME DRIVES														
							Dri	ves Ende	ed By	<u></u>			Points	Points	Drive
Date	Opponent	<u>Quarterback</u>	<u>Drives</u>	<u>TD</u>	<u>FG</u>	<u>MFG</u>	Punt	<u>Down</u>	<u>INT</u>	<u>FUM</u>	<u>Safety</u>	<u>Clock</u>	Yielded	Per Drive	<b>Efficiency</b>
9/11	Cle	Wentz	12	3	2	1	6	0	0	0	0	0	27	2.25	41.7
9/19	at Chi	Wentz	12	3	3	0	5	0	0	0	0	1	29	2.42	50.0
9/25	Pit	Wentz	10	4	2	0	4	0	0	0	0	0	34	3.40	60.0
10/9	at Det	Wentz	9	2	3	0	2	0	1	1	0	0	23	2.56	55.6
10/16	at Was	Wentz	9	0	2	0	6	0	0	0	0	1	6	0.67	22.2
10/23	Min	Wentz	12	1	2	0	4	0	2	2	0	1	13	1.08	25.0
10/30	at Dal	Wentz	12	2	3	0	6	0	0	1	0	0	23	1.92	41.7
11/6	at NYG	Wentz	15	2	3	1	3	3	2	0	0	1	23	1.53	33.3
11/13	Atl	Wentz	12	2	3	2	2	1	0	1	0	1	24	2.00	41.7
11/20	at Sea	Wentz	13	2	0	0	7	2	2	0	0	0	15	1.15	15.4
11/28	GB	Wentz	7	1	2	0	2	1	1	0	0	0	13	1.86	42.9
12/4	at Cin	Wentz	11	2	0	1	3	1	3	0	0	1	14	1.27	18.2
12/11	Was	Wentz	9	1	3	0	2	1	1	1	0	0	16	1.78	44.4
12/18	at Bal	Wentz	12	2	4	0	2	2	1	0	0	1	26	2.17	50.0
12/22	NYG	Wentz	11	2	1	0	5	0	1	0	0	2	17	1.55	27.3
		Wentz/Daniel	1	0	0	0	0	1	0	0	0	0	0	0.00	0.00
1/1	Dal	Wentz	11	3	2	1	4	1	0	0	0	0	27	2.45	45.5
Totals:		Wentz	177	32	35	6	63	12	14	6	0	9	330	1.86	37.9
		Wentz/Daniel	1	0	0	0	0	1	0	0	0	0	0	0.00	0.00
	TEAM			32	35	6	63	13	14	6	0	9	330	1.85	37.6

	OPPONENTS GAME-BY-GAME DRIVES														
							<u>Dri</u>	ves Ende	ed By	<u>.</u>			Points	Points	Drive
<u>Date</u>	<u>Opponent</u>	<u>Quarterback</u>	<u>Drives</u>	<u>TD</u>	<u>FG</u>	<u>MFG</u>	<u>Punt</u>	<u>Down</u>	<u>INT</u>	<u>FUM</u>	<u>Safety</u>	<u>Clock</u>	Yielded	Per Drive	Efficiency
9/11	Cle	Griffin III	13	1	1	0	5	2	1	0	1	2	10	0.77	15.4
9/19	at Chi	Cutler	9	1	0	1	4	0	1	1	0	1	7	0.77	11.1
		Hoyer	2	0	0	0	0	1	0	1	0	0	0	0.00	0.0
9/25	Pit	Roethlisberger	11	0	1	1	3	2	1	1	0	2	3	0.27	9.1
10/9	at Det	Stafford	9	3	1	0	3	0	0	1	0	1	24	2.67	44.4
10/16	at Was	Cousins	11	3	2	0	4	0	1	0	0	1	27	2.45	45.5
10/23	Min	Bradford	12	1	1	0	4	2	1	2	0	1	10	0.83	16.7
10/30	at Dal	Prescott	13	3	3	0	5	0	1	0	0	1	29	2.20	46.2
11/6	at NYG	Manning	15	4	0	0	7	1	2	0	0	1	28	1.87	26.7
11/13	Atl	Ryan	12	1	3	1	4	1	1	0	0	1	15	1.25	33.3
11/20	at Sea	Wilson	14	3	2	1	6	0	0	0	0	2	26	1.86	35.7
11/28	GB	Rodgers	8	3	2	0	1	0	0	0	0	2	27	3.38	62.5
12/4	at Cin	Dalton	11	3	4	0	1	0	0	2	0	1	32	2.90	63.6
12/11	Was	Cousins	11	4	0	1	3	0	1	0	0	2	27	2.45	36.4
12/18	at Bal	Flacco	12	3	2	0	4	0	1	1	0	1	27	2.25	41.7
12/22	NYG	Manning	12	1	4	0	3	1	3	0	0	0	19	1.58	41.7
1/1	Dal	Sanchez	9	0	1	0	4	0	2	0	0	2	3	0.33	11.1
		Prescott	2	0	1	0	1	0	0	0	0	0	3	1.50	50.0
		Romo	1	1	0	0	0	0	0	0	0	0	7	7.00	100.00
Totals:		TEAM	187	35	28	5	62	10	16	9	1	21	324	1.73	33.7

## 2016 TAKEAWAY BREAKDOWN

		ТАКЕА					
<u>Date</u>	<u>Opponent</u>	Turnover	<u>Starting</u> <u>L.O.S.</u>	Point of Turnover	Resulting L.O.S	<u>Quarter</u>	<u>Result (Points)</u>
9/11	Cle	R.McLeod INT (R.Griffin III)	PHI 28	PHI 16	PHI 21	2	Field Goal (3)
9/19	at Chi	J.Hicks FR (D.Vaeao FF of J.Cutler)	PHI 43	PHI 48	PHI 47	3	Punt (0)
		N.Bradham INT (J.Cutler)	CHI 24	CHI 30	CHI 2	3	Touchdown (6)
		R.Brooks FR (B.Logan FF of J.Langford)	CHI 47	CHI 47	CHI 46	4	Touchdown (7)
9/25	Pit	B.Graham FR (F.Cox FF of B.Roethlisberger)	PHI 46	PIT 47	PIT 41	3	Touchdown (7)
		R.McLeod INT (B.Roethlisberger)	50	End Zone	PHI 20 (TB)	4	Punt (0)
10/9	at Det	N.Bradham FR (M.Stafford fumble)	DET 12	DET 7	DET 16	3	Field Goal (3)
10/16	at Was	+M.Jenkins INT (K.Cousins)	PHI 38	PHI 36		2	Touchdown (7)
10/23	Min	*R.McLeod INT (S.Bradford)	PHI 6	End Zone	PHI 20 (TB)	1	Fumble (0)
		*M.Jenkins FR (C.Barwin FF of S.Bradford)	PHI 17	PHI 25	PHI 39	1	Interception (0
		B.Allen FR (R.McLeod FF of S.Bradford)	PHI 31	PHI 41	PHI 48	2	Field Goal (3)
		ST-T.Burton FR (M.Sherels fumble on PR)	PHI 9	50	MIN 49	4	Field Goal (3)
10/30	at Dal	*J.Hicks INT (D.Prescott)	PHI 7	End Zone	PHI 20 (TB)	2	Field Goal (3)
11/6	at NYG	N.Carroll INT (E.Manning)	PHI 45	PHI 40	PHI 40	4	Punt (0)
		J.Hicks INT (E.Manning)	NYG 29	NYG 37	PHI 34	4	Downs (0)
11/13	Atl	L.McKelvin INT (M.Ryan)	ATL 41	PHI 48	PHI 48	4	Clock (0)
11/20	at Sea	None					
11/28	GB	None					
12/4	at Cin	B. Logan FR (B.Logan FF of R.Burkhead)	CIN 47	PHI 44	PHI 41	4	Interception (0)
		M.Kendricks FR (N.Bradham FF of J.Fisher)	PHI 42	PHI 30	PHI 44	4	Interception (0)
12/11	Was	+L.McKelvin INT (K.Cousins)	WAS 20	WAS 29		4	Touchdown (6)
12/18	at Bal	F.Cox FR (N.Bradham FF of J.Flacco)	BAL 13	BAL 6	BAL 8	2	Touchdown (8)
		*J.Hicks INT (J.Flacco)	PHI 11	PHI 6	PHI 40	4	Field Goal (3)
12/22	NYG	+M.Jenkins INT (E.Manning)	NYG 27	NYG 34		1	Touchdown (7)
		M.Jenkins INT (E.Manning)	NYG 37	PHI 44	PHI 44	4	Field Goal (3)
		T.Brooks INT (E.Manning)	PHI 34	PHI 5	PHI 11	4	Clock (0)
1/1	Dal	J.Hicks INT (M.Sanchez)	DAL 48	DAL 37	DAL 35	2	Downs (0)
		J.Hicks INT (M.Sanchez)	DAL 49	PHI 49	DAL 49	2	Touchdown (7)
Fotals:	26 takeaway	s resulting in 76 points					

L.O.S. - Line of scrimmage, \* - Red zone play, + - Touchdown return, ST - Special teams play, (TB) - Touchback

## 2016 GIVEAWAY BREAKDOWN

		GIVEAW	/AYS				
<u>Date</u>	<u>Opponent</u>	Turnover	<u>Starting</u> <u>L.O.S.</u>	<u>Point of</u> <u>Turnover</u>	Resulting L.O.S	<u>Quarter</u>	<u>Result (Points)</u>
9/11	Cle	None					
9/19	at Chi	None					
9/25	Pit	None					
10/9	at Det	R.Mathews FUM (D.Slay FF, T.Walker FR)	PHI 45	PHI 41	PHI 45	4	Field Goal (3)
		C.Wentz INT (D.Slay)	PHI 25	DET 23	DET 34	4	Clock (0)
10/16	at Was	None					
10/23	Min	C.Wentz INT (A.Sendejo)	PHI 9	PHI 18	PHI 2	1	Interception (0)
		C.Wentz FUM (A.Barr FR)	PHI 39	PHI 34	PHI 17	1	Fumble (0)
		C.Wentz INT (X.Rhodes)	PHI 38	MIN 39	MIN 39	1	Punt (0)
		R.Mathews FUM (X.Rhodes FF, H.Smith FR)	MIN 47	MIN 46	MIN 44	4	Touchdown (7)
10/30	at Dal	W.Smallwood FUM (T.McClain FF, T.Crawford FR)	PHI 41	PHI 38	PHI 36	4	Field Goal (3)
11/6	at NYG	C.Wentz INT (L.Collins)	PHI 35	PHI 38	PHI 31	1	Touchdown (7)
		C.Wentz INT (A.Adams)	PHI 30	PHI 49	PHI 30	1	Touchdown (7)
11/13	Atl	C.Wentz FUM (V.Beasley FF, B.Poole FR)	ATL 43	50	ATL 48	2	Missed FG (0)
11/20	at Sea	C.Wentz INT (K.Chancellor)	50	SEA 35	SEA 40	2	Clock (0)
		C.Wentz INT (R.Sherman)	PHI 6	SEA 41	SEA 41	3	Touchdown (7)
11/28	GB	C.Wentz INT (H. Clinton-Dix)	GB 45	GB 16	GB 28	3	Field Goal (3)
12/4	at Cin	C.Wentz INT (V.Burfict)	CIN 23	CIN 20	CIN 27	3	Field Goal (3)
		C.Wentz INT (S.Williams)	CIN 46	CIN 13	CIN 14	4	Punt (0)
		C.Wentz INT (V.Burfict)	CIN 31	CIN 33	PHI 20	4	Field Goal (3)
12/11	Was	*C.Wentz INT (D.Everett)	WAS 3	End Zone	WAS 20 (TB)	1	Missed FG (0)
		*C.Wentz FUM (R.Kerrigan FF, T.Murphy FR)	WAS 14	WAS 22	WAS 34	4	Clock (0)
12/18	at Bal	C.Wentz INT (Z.Orr)	PHI 27	PHI 37	PHI 36	1	Touchdown (7)
12/22	NYG	C.Wentz INT (D.Rodgers-Cromartie)	PHI 24	NYG 38	NYG 38	2	Punt (0)
1/1	Dal	None					
Totals: 2	20 giveaway	s resulting in 50 points					
L.0.S	Line of scrin	nmage, * - Red zone play, + - Touchdown return, \$	<b>ST</b> - Specia	l teams play,	(TB) - Touch	back	

## 2016 PLAYS OF 20+ YARDS

### WEEK 1 - EAGLES vs. BROWNS (9/11)

EAGLES: 3 pass, 0 rush									
Description	<u>Run</u>	Pass							
Carson Wentz to Nelson Agholor		35T							
Carson Wentz to Jordan Matthews		28							
Carson Wentz to Jordan Matthews		22							
BROWNS: 2 pass, 2 rush									
Description	<u>Run</u>	Pass							
Robert Griffin III to Corey Coleman		58							
Robert Griffin III to Terrelle Pryor Sr.		44							
Robert Griffin III run	20								
Isaiah Crowell run	20								

#### WEEK 2 - EAGLES at BEARS (9/19)

EAGLES: 2 pass, 1 rush									
Description	<u>Run</u>	Pass							
Carson Wentz to Jordan Matthews		32							
Ryan Mathews run	30								
Carson Wentz to Jordan Matthews		22							
BEARS: 3 pass, 0 rush									
Description	<u>Run</u>	Pass							
Jay Cutler to Alshon Jeffery		49							
Jay Cutler to Eddie Royal		31							
Jay Cutler to Alshon Jeffery		22							

#### WEEK 3 - EAGLES vs. STEELERS (9/25)

EAGLES: 4 pass, 0 rush									
Description	<u>Run</u>	Pass							
Carson Wentz to Darren Sproles		73T							
Carson Wentz to Darren Sproles		40							
Carson Wentz to Brent Celek		24							
Carson Wentz to Brent Celek		22							
STEELERS: 4 pass, 0 rush									
Description	<u>Run</u>	Pass							
Ben Roethlisberger to Sammie Coates		41							
Ben Roethlisberger to Eli Rogers		32							
Ben Roethlisberger to Antonio Brown		20							
Ben Roethlisberger to Antonio Brown		20							

### WEEK 5 - EAGLES at LIONS (10/9)

EAGLES: 4 pass, 0 rush									
Description	<u>Run</u>	Pass							
Carson Wentz to Jordan Matthews		27							
Carson Wentz to Dorial Green-Beckham		26							
Carson Wentz to Zach Ertz		21							
Carson Wentz to Jordan Matthews		20							
LIONS: 2 pass, 0 rush									
Description	<u>Run</u>	Pass							
Matthew Stafford to Golden Tate		33							
Matthew Stafford to Anquan Boldin		20							

### WEEK 6 - EAGLES at REDSKINS (10/16)

EAGLES: 3 pass, 1 rush	EAGLES: 3 pass, 1 rush								
Description	<u>Run</u>	Pass							
Carson Wentz to Jordan Matthews		54							
Carson Wentz to Dorial Green-Beckham		23							
Ryan Mathews run	22								
Carson Wentz to Zach Ertz		22							
REDSKINS: 5 pass, 3 rush									
Description	<u>Run</u>	Pass							
Matt Jones run	57								
Robert Kelley run	45								
Kirk Cousins to Vernon Davis		37							
Kirk Cousins to DeSean Jackson		35							
Matt Jones run	22								
Kirk Cousins to Pierre Garcon		22							
Kirk Cousins to Jamison Crowder		21							
Kirk Cousins to Pierre Garcon		20							

### WEEK 7 - EAGLES vs. VIKINGS (10/23)

EAGLES: 1 pass, 1 rush		
Description	<u>Run</u>	Pass
Carson Wentz to Ryan Mathews		27
Ryan Mathews run	20	
VIKINGS: 3 pass, 1 rush		
Description	<u>Run</u>	Pass
Matt Asiata run	29	
Sam Bradford to Adam Thielen		27
Sam Bradford to Adam Thielen		25
Sam Bradford to Kyle Rudolph		22

#### WEEK 8 - EAGLES at COWBOYS (10/30)

EAGLES: 0 pass, 0 rush		
Description	<u>Run</u>	Pass
COWBOYS: 5 pass, 1 rush		
Description	<u>Run</u>	Pass
Dak Prescott to Dez Bryant		53
Chris Jones run	30	
Dak Prescott to Cole Beasley		24
Dak Prescott to Dez Bryant		23
Dak Prescott to Dez Bryant		22T
Dak Prescott to Ezekiel Elliott		20

## 2016 PLAYS OF 20+ YARDS

### WEEK 9 - EAGLES at GIANTS (11/6)

EAGLES: 7 pass, 0 rush		
Description	<u>Run</u>	Pass
Carson Wentz to Bryce Treggs		58
Carson Wentz to Jordan Matthews		33
Carson Wentz to Trey Burton		32
Carson Wentz to Zach Ertz		30
Carson Wentz to Jordan Matthews		25
Carson Wentz to Nelson Agholor		23
Carson Wentz to Zach Ertz		20
GIANTS: 5 pass, 0 rush		
Description	<u>Run</u>	Pass
Eli Manning to Victor Cruz		46
Eli Manning to Sterling Shepard		32T
Eli Manning to Roger Lewis		30T
Eli Manning to Sterling Shepard		30
Eli Manning to Odell Beckham Jr.		26T

### WEEK 10 - EAGLES vs. FALCONS (11/13)

EAGLES: 3 pass, 2 rush		
Description	<u>Run</u>	Pass
Ryan Mathews run	21	
Carson Wentz to Ryan Mathews		20
Carson Wentz to Jordan Matthews		20
Carson Wentz to Jordan Matthews		20
Ryan Mathews run	20	
FALCONS: 4 pass, 0 rush		
Description	<u>Run</u>	Pass
Matt Ryan to Taylor Gabriel		76T
Matt Ryan to Julio Jones		29
Matt Ryan to Julio Jones		28
Matt Ryan to Julio Jones		20

### WEEK 11 - EAGLES at SEAHAWKS (11/20)

EAGLES: 2 pass, 0 rush		
Description	<u>Run</u>	Pass
Carson Wentz to Jordan Matthews		26
Carson Wentz to Dorial Green-Beckham		21
SEAHAWKS: 5 pass, 1 rush		
Description	<u>Run</u>	Pass
C.J. Prosise run	72T	
Russell Wilson to Doug Baldwin		44
Russell Wilson to Jimmy Graham		35T
Russell Wilson to Doug Baldwin		34
Russell Wilson to Tyler Lockett		30
Russell Wilson to Thomas Rawls		20

### WEEK 12 - EAGLES vs. PACKERS (11/28)

EAGLES: 3 pass, 0 rush		
Description	<u>Run</u>	Pass
Carson Wentz to Dorial Green-Beckham		24
Carson Wentz to Dorial Green-Beckham		24
Carson Wentz to Jordan Matthews		20
PACKERS: 5 pass, 0 rush		
Description	<u>Run</u>	Pass
Description Aaron Rodgers to Davante Adams	<u>Run</u>	<u>Pass</u> 50
	<u>Run</u>	
Aaron Rodgers to Davante Adams	<u>Run</u>	50
Aaron Rodgers to Davante Adams Aaron Rodgers to Davante Adams	<u>Run</u>	50 23

#### WEEK 13 - EAGLES at BENGALS (12/4)

EAGLES: 2 pass, 0 rush		
Description	<u>Run</u>	Pass
Carson Wentz to Paul Turner		41
Carson Wentz to Zach Ertz		20
BENGALS: 6 pass, 1 rush		
Description	<u>Run</u>	Pass
Andy Dalton to Cody Core		50
Andy Dalton to Brandon LaFell		44
Andy Dalton to Tyler Boyd		36
Andy Dalton to Tyler Boyd		29
Andy Dalton to Brandon LaFell		23
Andy Dalton to Rex Burkhead		21
Jeremy Hill run	20	

### WEEK 14 - EAGLES vs. REDSKINS (12/11)

EAGLES: 1 pass, 1 rush		
Description	<u>Run</u>	Pass
Carson Wentz to Zach Ertz		29
Ryan Mathews run	21	
REDSKINS: 3 pass, 2 rush		
Description	<u>Run</u>	<u>Pass</u>
Kirk Cousins to DeSean Jackson		80T
Kirk Cousins to Jamison Crowder		33
Chris Thompson run	25T	
Robert Kelley run	22T	
Kirk Cousins to DeSean Jackson		21

### WEEK 15 - EAGLES at RAVENS (12/18)

EAGLES: 2 pass, 0 rush		
Description	<u>Run</u>	Pass
Carson Wentz to Zach Ertz		24
Carson Wentz to Zach Ertz		24
RAVENS: 2 pass, 2 rush		
Description	<u>Run</u>	Pass
Description Joe Flacco to Mike Wallace	<u>Run</u>	<b>Pass</b> 54
	<u>Run</u> 41	
Joe Flacco to Mike Wallace		

## 2016 PLAYS OF 20+ YARDS

### WEEK 16 - EAGLES vs. GIANTS (12/22)

EAGLES: 1 pass, 1 rush		
Description	<u>Run</u>	Pass
Carson Wentz to Nelson Agholor		40T
Darren Sproles run	25T	
GIANTS: 4 pass, 1 rush		
Description	<u>Run</u>	Pass
Eli Manning to Odell Beckham Jr.		33
Eli Manning to Odell Beckham Jr.		30
Eli Manning to Victor Cruz		29
Eli Manning to Odell Beckham Jr.		27
Paul Perkins run	20	

### WEEK 17 - EAGLES vs. COWBOYS (1/1)

EAGLES: 1 pass, 0 rush		
Description	<u>Run</u>	Pass
Carson Wentz to Zach Ertz		20T
COWBOYS: 1 pass, 1 rush		
Description	<u>Run</u>	Pass
Mark Sanchez to Cole Beasley		33
Darren McFadden run	24	

## THE LAST TIME ....

#### TEAM

Won in Overtime Eagles: 11/8/15 - at Dal., 33-27 Opponent:10/30/16 - at Dal., 23-29

Won by Scoring in Last Two Minutes of Regulation Eagles: 9/15/14 - at Ind., 30-27 (last score at 0:00) Opponent: 12/11/16- vs. Was., 22-27 (last score at 1:53)

#### Tied Game by Scoring in the Last Two Minutes

**Eagles:** 9/15/13 - loss vs. SD (tied game at 1:51) **Opponent:** 11/8/15 - win at Dal., 33-27 ot (tied game at 0:02)

#### Won in Prime Time

**Eagles:** 12/22/16 - vs. NYG, 24-19 **Opponent:** 11/28/16 - vs. GB, 13-27

Shutout Eagles: 10/12/14 - vs. NYG, 27-0 Opponent: 1/3/10 - at Dal., 0-24

#### Won by 20-or-more Points

**Eagles:** 9/25/16 - vs. Pit., 34-3 **Opponent:** 12/20/15 - vs. Ari., 17-40

#### Won After Trailing by 20-or-More Points

**Eagles:** 12/19/10 - at NYG, 38-31 (NYG ahead 31-10 in 4th quarter) **Opponent:** 10/2/11 - vs. SF, 23-24 (PHI ahead 23-3 in 3rd quarter)

#### Held a 28-or-More Point Lead

**Eagles:** 9/25/16 - win vs. Pit., 34-3 **Opponent:** 12/4/16 - loss at Cin., 14-32

#### Held a 21-or-More Point Lead

**Eagles:** 9/25/16 - win vs. Pit., 34-3 **Opponent:** 12/4/16 - loss at Cin., 14-32

#### Held a 17-or-More Point Lead

**Eagles:** 10/23/16 - win vs. Min., 21-10 **Opponent:** 12/4/16 - loss at Cin., 14-32

Scored 20-or-More Points in a Quarter Eagles: 9/25/16 - win vs. Pit., 34-3 (21, 3rd Q) Opponent: 11/22/15 - loss vs. TB, 45-17 (21, 2nd Q)

Scored 20-or-More Points in a Half Eagles: 12/22/16 - win vs. NYG, 24-19 (21, 1st half) Opponent: 12/18/16 - loss at Bal., 26-27 (20, 1st half)

Held Opponent without a Touchdown Eagles: 9/25/16 - win vs. Pit., 34-3 Opponent: 10/20/13 - loss vs. Dal., 17-3

Touchdowns Scored by Offense and Defense Eagles: 12/22/16 - win vs. NYG, 24-19 (2 offense, 1 defense) Opponent: 12/26/15 - loss vs. Was., 38-24 (4 offense, 1 defense)

Touchdowns by Offense, Defense and Special Teams Eagles: 12/6/15 - win at NE, 35-28 (2 offense, 1 defense, 2 ST) Opponent: 11/16/14 - loss at GB, 53-20 (4 offense, 2 defense, 1 ST)

#### TEAM - Cont.

**No Turnovers Eagles:** 1/1/17 - win vs. Dal., 27-13 **Opponent:** 11/28/16 - loss vs. GB, 13-27

#### Touchdown Scored on First Drive

**Eagles:** 12/22/16 - win vs. NYG, 24-19 **Opponent:** 12/18/16 - loss at Bal., 26-27

#### Successful Two-Point Conversion

**Eagles:** 12/18/16 - R.Mathews run at Bal. **Opponent:** 12/26/15 - J.Crowder pass from K.Cousins vs. Was.

#### Failed Two-Point Conversion Attempt

**Eagles:** 12/18/16 - Pass failed from C.Wentz to J.Matthews at Bal. **Opponent:** 12/11/16 - Pass failed from K.Cousins to J.Reed vs. Was.

#### TOTAL OFFENSE

**500-or-More Total Net Yards of Offense Eagles:** 10/11/15 - vs. NO (519; 186 rushing, 333 passing) **Opponent:** 1/3/16 - at NYG (502; 208 rushing, 294 passing)

#### 400-or-More Total Net Yards of Offense

**Eagles:** 11/13/16 - vs. Atl. (429; 208 rushing, 221 passing) **Opponent:** 12/22/16 - vs. NYG (470; 114 rushing, 356 passing)

#### RUSHING

**300-or More Net Yards Rushing by Team Eagles:** 9/3/00 - at Dal. (306) **Opponent:** 9/25/60 - vs. Cle. (329)

200-or-More Net Yards Rushing by Team

Eagles: 11/13/16 - vs. Atl. (208) Opponent: 10/16/16 - at Was. (230)

#### Individual 200-Yard Rushing Game

**Eagles:** 12/8/13 - LeSean McCoy (29-217-2TDs) vs. Det. **Opponent:** 11/22/15 - Doug Martin (27-235-0TDs) vs. TB

Individual 150-Yard Rushing Game

Eagles: 11/27/14 - LeSean McCoy (25-159-1TD) at Dal. Opponent: 1/3/16 - Rashad Jennings (27-170-1TD) at NYG

#### Individual 100-Yard Rushing Game

**Eagles:** 12/18/16 - Ryan Mathews (20-128-1TD) at Bal. **Opponent:** 10/16/16 - Matt Jones (16-135-1TD) at Was.

#### Two 100-Yard Rushers in the Same Game

**Eagles:** 12/22/13 - L.McCoy (18-133-2TDs) & B.Brown (9-115-1TD) vs. Det. **Opponent:** 10/30/05 - M.Anderson (21-126-1TD) and T.Bell (14-107-2TDs) at Den.

#### **Consecutive 100-Yard Rushing Games**

**Eagles:** 11/23/14-11/27/14 - L.McCoy [21-130-1TD] vs. Ten. & (25-159-1TD) at Dal. **Opponent:** 10/25/15-11/8/15 - J.Stewart (24-125-0TDs) at Car.; D.McFadden (27-117-0TDs) at Dal.



## THE LAST TIME ....

#### **RUSHING - Cont.**

#### Combined 200-Yards Rushing by Two Players

**Eagles:** 12/22/13 - 248 by L.McCoy (18-133-2TDs) & B.Brown (9-115-1TD) vs. Det. **Opponent:** 11/20/15 - 187 by D.Johnson (29-187-3TDs) & K.Williams (6-34-0TDs) vs. Ari.

#### Individual with 30-or-More Carries

**Eagles:** 9/9/13 - LeSean McCoy (31-184-1TD) at Was. **Opponent:** 12/14/14 - DeMarco Murray (31-81-2TD) vs. Dal.

Individual with 25-or-More Carries Eagles: 11/27/14 - LeSean McCoy (25-159-1TD) at Dal. Opponent: 1/3/16 - Rashad Jennings (27-170-1TD) at NYG

#### Rushing Play of 80-or-More Yards

**Eagles:** 10/1/00 - 85t by Brian Mitchell vs. Atl. **Opponent:** 11/22/15 - 84 by Doug Martin vs. TB

#### Rushing Play of 60-or-More Yards

**Eagles:** 10/25/15 - 63t by Ryan Mathews at Car. **Opponent:** 11/20/16 - 72t by C.J. Prosise at Sea.

#### Rushing Play of 40-or-More Yards

**Eagles:** 1/3/16 - 54t by DeMarco Murray at NYG **Opponent:** 12/18/16 - 41 by Terrance West at Bal.

#### Individual with Three-or-More Rushing Touchdowns Eagles: 12/18/11 - LeSean McCov (18-102-3TDs) vs. NYJ

**Opponent:** 12/20/15 - David Johnson (29-187-3TDs) vs. Ari.

#### Individual with Two-or-More Rushing Touchdowns Eagles: 11/13/16 - Ryan Mathews (19-109-2TDs) vs. Atl.

**Opponent:** 12/20/15 - David Johnson (29-187-3TDs) vs. Ari.

#### PASSING

**400 Net Yards Passing by Team Eagles:** 10/26/14 - at Ari. (411) **Opponent:** 12/28/14 - at NYG (429)

**300 Net Yards Passing by Team Eagles:** 12/4/16 - at Cin. (306) **Opponent:** 12/22/16 - vs. NYG (356)

Individual with 50-or-More Pass Attempts Eagles: 12/4/16 - Carson Wentz (60-36-308-3-1TD) at Cin. Opponent: 12/22/16 - Eli Manning (63-38-356-3-1TD) vs. NYG

Individual with 40-or-More Pass Attempts Eagles: 1/1/17 - Carson Wentz (43-27-245-0-2TDs) vs. Dal. Opponent: 12/22/16 - Eli Manning (63-38-356-3-1TD) vs. NYG

Individual with 30-or-More Pass Completions Eagles: 12/11/16 - Carson Wentz (46-32-314-1-1TD) vs. Was. Opponent: 12/22/16 - Eli Manning (63-38-356-3-1TD) vs. NYG

#### Individual with 25-or-More Pass Completions

**Eagles:** 1/1/17 - Carson Wentz (43-27-245-0-2TDs) vs. Dal. **Opponent:** 12/22/16 - Eli Manning (63-38-356-3-1TD) vs. NYG

#### PASSING - Cont.

Individual 300-Yard Passing Game Eagles: 12/11/16 - Carson Wentz (46-32-314-1-1TD) vs. Was. Opponent: 12/22/16 - Eli Manning (63-38-356-3-1TD) vs. NYG

#### **Consecutive 300-Yard Passing Games**

**Eagles:** 12/4/16 - 12/11/16 - Carson Wentz (60-36-308-3-1TD) at Cin. & (46-32-314-1-1TD) vs. Was. **Opponent:** 11/28/16 - 12/4/16 - Aaron Rodgers (39-30-313-0-2TDs) vs. GB & Andy Dalton (31-23-332-0-2TDs) at Cin.

#### Individual with Four-or-More Touchdown Passes

**Eagles:** 11/3/13 - Nick Foles (28-22-406-0-7TDs) at Oak. **Opponent:** 11/6/16 - Eli Manning (36-22-257-2-4TDs) at NYG

#### Individual with Three-or-More Touchdown Passes

**Eagles:** 10/4/15 - Sam Bradford (28-15-270-0-3TDs) at Was. **Opponent:** 11/6/16 - Eli Manning (36-22-257-2-4TDs) at NYG

#### No Sacks Allowed

**Eagles:** 12/22/16 - vs. NYG (25 attempts - Carson Wentz/Chase Daniel) **Opponent:** 12/22/16 - vs. NYG (63 attempts - Eli Manning)

#### RECEIVING

Individual with 10-or-more Receptions Eagles: 1/1/17 - Zach Ertz (13-139-2TDs) vs. Dal. Opponent: 12/22/16 - Odell Beckham Jr. (11-150) vs. NYG

Individual with 150-Yard Receiving Game Eagles: 1/3/16 - Zach Ertz (9-152) at NYG Opponent: 12/22/16 - Odell Beckham Jr. (11-150) vs. NYG

#### Individual with 100-Yard Receiving Game

**Eagles:** 1/1/17 - Zach Ertz (13-139-2TDs) vs. Dal. **Opponent:** 12/22/16 - Odell Beckham Jr. (11-150) vs. NYG

#### Two 100-Yard Receivers in the Same Game

**Eagles:** 12/26/15 - Zach Ertz (13-122) & Jordan Matthews (6-104-1TD) vs. Was. **Opponent:** 11/8/15 - Cole Beasley (9-112-2TDs) & Dez Bryant (5-104-1TD) at Dal.

#### **Consecutive 100-Yard Receiving Games**

**Eagles:** 12/26/15-1/3/16 - Zach Ertz (13-122) vs. Was. & (9-152) at NYG

**Opponent:** 11/13/16-11/28/16 - Julio Jones (10-135) vs. Atl., Doug Baldwin (4-104) at Sea., Davante Adams (5-113-2TDs)

#### Individual with Three-or-More TD Receptions

**Eagles:** 11/3/13 - Riley Cooper (5-139-3TDs) at Oak. **Opponent:** 11/26/15 - Calvin Johnson (8-93-3TDs) at Det.

#### Individual with Two-or-More TD Receptions

Eagles: 1/1/17 - Zach Ertz (13-139-2TDs) vs. Dal. Opponent: 11/28/16 - Davante Adams (5-113-2TDs) vs. GB

#### Pass Play of 80-or-More Yards

**Eagles:** 12/12/10 - 91t, Michael Vick to DeSean Jackson at Dal. **Opponent:** 12/11/16 - 80t, Kirk Cousins to DeSean Jackson vs. Was.

## THE LAST TIME ....

#### **RECEIVING - Cont.**

#### Pass Play of 60-or-More Yards

**Eagles:** 9/25/16 - 73t, Carson Wentz to Darren Sproles vs. Pit. **Opponent:** 12/11/16 - 80t, Kirk Cousins to DeSean Jackson vs. Was.

#### Pass Play of 40-or-More Yards

**Eagles:** 12/22/16 - 40t, Carson Wentz to Nelson Agholor vs. NYG **Opponent:** 12/18/16 - 54, Joe Flacco to Mike Wallace at Bal.

#### **NOTABLE OFFENSIVE COMBINATIONS**

Led Team in Rushing & Receiving Yds. in Same Game Eagles: 12/30/12 - LeSean McCoy (10-45 rush, 5-61 rec.) at NYG Opponent: 12/8/13 - Joique Bell (23-69-1TD rush, 4-58 rec.) vs. Det.

#### 100-Yard Rusher & Receiver in the Same Game

**Eagles:** 11/27/14 - LeSean McCoy (25-159-1TD rush) & Jeremy Maclin (8-108 rec.) at Dal. **Opponent:** 11/8/15 - Darren McFadden (27-117 rush) & Cole Beasley (9-112-2TDs rec.), Dez Bryant (5-104-1TD rec.) at Dal.

### 100-Yard Rusher, 100-Yard Receiver & 300-Yard Passer in the Same Game

**Eagles:** 9/23/07 - Brian Westbrook (14-110-2TDs rush & 5-111-1TD rec.), Kevin Curtis (11-221-3TDs rec.) & Donovan McNabb (26-21-381-0-4TDs) vs. Det. **Opponent:** 12/11/05 - Tiki Barber (32-124 rush), Jeremy Shockey

(10-107 rec.) & Eli Manning (44-28-312-3-1TD) vs. NYG

### Individual with at Least One Rushing and Receiving Touchdown in the Same Game

**Eagles:** 9/14/15 - DeMarco Murray (8-9-1TD rush, 4-11-1TD rec.) at Atl.

**Opponent:** 10/25/15 - Mike Tolbert (3-16-1TD rush, 1-2-1TD rec.) at Car.

### Individual with at Least One Rushing Touchdown and One Touchdown Pass in the Same Game

**Eagles:** 11/27/14 - Mark Sanchez (29-20-217-0-1TD pass, 7-28-1TD rush) at Dal.

**Opponent:** 10/30/16 - Dak Prescott (39-19-287-1-2TDs pass, 7-38-1TD rush) at Dal.

#### DEFENSE

#### Held Opponent Under 200 Yards Total Offense Eagles: 1/1/17 - vs. Dal. (195; 69 rushing, 126 passing) Opponent: 12/7/14 - vs. Sea. (139; 57 rushing, 82 passing)

Held Opponent Under 300 Yards Total Offense Eagles: 1/1/17 - vs. Dal. (195; 69 rushing, 126 passing) Opponent: 12/22/16 - vs. NYG (286; 118 rushing, 168 passing)

#### Held Opponent Under 50 Yards Rushing

Eagles: 11/13/16 - vs. Atl. (48) Opponent: 12/26/15 - vs. Was. (45)

#### Held Opponent Under 75 Yards Rushing

**Eagles:** 1/1/17 - vs. Dal. (69) **Opponent:** 12/4/16 - at Cin. (53)

#### DEFENSE - Cont.

Held Opponent Under 100 Yards Rushing Eagles: 1/1/17 - vs. Dal. (69) Opponent: 12/11/16 - vs. Was. (95)

#### Held Opponent Under 100 Net Yards Passing

**Eagles:** 12/13/12 - vs. Cin. (92) **Opponent:** 12/7/14 - vs. Sea. (82)

#### Held Opponent Under 150 Net Yards Passing

Eagles: 1/1/17 - vs. Dal. (126) Opponent: 10/23/16 - vs. Min. (138)

#### Interception Return for a Touchdown

**Eagles:** 12/22/16 - M.Jenkins, 34 yards (QB E.Manning) vs. NYG **Opponent:** 12/20/15 - D.Bucannon, 39 yards (QB S.Bradford) vs. Ari.

#### Individual with Three-or-More Interceptions

**Eagles:** 10/16/11 - K.Coleman (3) at Was. (QB R.Grossman) **Opponent:** 12/2/07 - L.Tatupu (3) vs. Sea. (QB A.J. Feeley)

#### Individual with Two-or-More Interceptions

**Eagles:** 1/1/17 - J.Hicks (2) vs. Dal. (QB M.Sanchez) **Opponent:** 12/4/16 - V.Burfict (2) at Cin. (QB C.Wentz)

#### Fumble Recovered for Touchdown

**Eagles:** 1/3/16 - W.Thurmond recovered E.Manning fumble forced by C.Barwin and returned it 83 yards for a touchdown at NYG **Opponent:** 12/26/15 - D.Hall recovered S.Bradford fumble and returned it 17 yards for a touchdown vs. Was.

#### Safety Scored

**Eagles:** 9/11/16 - R.Griffin III aborted snap. Cameron Erving credited with fumble on high snap, ball out of bounds in end zone **Opponent:** 11/23/08 - S.Rocca punt blocked by J.McClain out of bounds in end zone at Bal.

1/11/09 - Intentional grounding penalty enforced on D.McNabb in end zone (NFC-D) at NYG

#### Seven-or-More Sacks by Team

Eagles: 11/10/14 - vs. Car. (9) Opponent: 11/5/12 - at NO (7)

#### Six-or-More Sacks by Team

**Eagles:** 10/23/16 - vs. Min. (6) **Opponent:** 11/26/15 - at Det. (6)

#### Five-or-More Sacks by Team

Eagles: 10/11/15 - vs. NO (5) Opponent: 10/16/16 - at Was. (5)

#### Individual with Three-or More Sacks

**Eagles:** 10/11/15 - F.Cox (3.0 sacks of D.Brees) vs. NO **Opponent:** 12/26/15 - P.Smith (3.0 sacks of S.Bradford) vs. Was.

#### Individual with Two-or More Sacks

**Eagles:** 9/25/16 - F.Cox (2.0 sacks of B.Roethlisberger) vs. Pit. **Opponent:** 11/13/16 - V.Beasley (2.0 sacks of C.Wentz) vs. Atl.



## THE LAST TIME ...

#### SPECIAL TEAMS

Kickoff Return for a Touchdown Eagles: 10/23/16 - Josh Huff, 98 yards vs. Min. Opponent: 12/8/13 - Jeremy Ross, 98 yards vs. Det.

Kickoff Return for a Touchdown to Start a Game Eagles: 11/23/14 - Josh Huff, 107 yards vs. Ten. Opponent: 10/12/03 - Randal Williams, 37 yards at Dal.

#### Punt Return for a Touchdown

**Eagles:** 12/6/15 - Darren Sproles, 83 yards at NE **Opponent:** 9/19/16 - Eddie Royal, 65 yards at Chi.

#### Blocked Punt Recovered for Touchdown

**Eagles:** 12/6/15 - N.Goode returned R.Allen's blocked punt (blocked by C.Maragos) 24 yards at NE **Opponent:** 9/20/15 - K.Wilber returned D.Jones' blocked punt (blocked by D.McCray) 26 yards vs. Dal.

#### **Blocked Punt**

**Eagles:** 1/1/17 - S.Means blocked C.Jones' punt vs. Dal. **Opponent:** 11/15/15 - Z.Vigil blocked D.Jones' punt vs. Mia.

#### Blocked PAT

**Eagles:** 11/20/16 - B.Logan, PAT attempt by S.Hauschka at Sea. **Opponent:** 12/13/09 - F.Robbins, PAT attempt by D.Akers vs. NYG

#### Missed (not blocked) PAT

**Eagles:** 9/19/16 - Caleb Sturgis at Chi. **Opponent:** 12/4/16 - Mike Nugent at Cin.

#### Blocked Field Goal

**Eagles:** 9/25/16 - B.Logan, 36-yd attempt by C.Boswell vs. Pit. **Opponent:** 11/6/16 - J.Pierre-Paul, 40-yd attempt by C.Sturgis at NYG

#### SPECIAL TEAMS - Cont.

#### **Blocked Field Goal returned for a TD**

**Eagles:** 10/23/05 - Matt Ware, 65-yd. return after Quintin Mikell blocked a 40-yd. att. by Nate Kaeding vs. SD **Opponent:** 12/7/08 - Kevin Dockery, 71-yd. return after Justin Tuck blocked a 32-yd. att. by D.Akers at NYG

#### Individual with Five-or More Field Goals

**Eagles:** 11/23/14 - Cody Parkey (5-6) vs. Ten. **Opponent:** 10/27/13 - Josh Brown (5-5) vs. NYG

#### Individual with Four-or More Field Goals

**Eagles:** 12/18/16 - Caleb Sturgis (4-4) at Bal. **Opponent:** 12/22/16 - Robbie Gould (4-4) vs. NYG

#### Successful Onsides Kick

Eagles: 12/30/12 - A.Henery kick recovered by B.Hughes at NYG (1st Q) Opponent: 12/6/15 - S.Gostkowski kick recovered by R.Melvin at NE (4th Q)

#### Failed Onsides Kick Attempt

**Eagles:** 12/18/16 - C.Sturgis kick recovered by A.Levine at Bal. (4th Q) **Opponent:** 10/23/16 - B.Walsh kick out of bounds vs. Min. (4th Q)

#### Touchdown off of Fake Field Goal

**Eagles:** 12/24/1989 - C.Carter 22-yard pass from R.Ruzek vs. Pho. **Opponent:** 12/20/1998 - Holder E.Bjornson 7-yard run at Dal.

#### Touchdown off of Fake Punt

**Eagles:** 9/29/02 - B.Dawkins 57 yard pass from B.Mitchell vs. Hou. **Opponent:** N/A



## 17 WR | NELSON AGHOLOR

VITALS

Height: 6-0

Weight: 198

**College: USC** 

by Philadelphia

Date Of Birth: May 24, 1993

**NFL Experience: 2nd Year** 

HS: Berkeley Prep (Tampa, FL)

Draft Pick: D1-15 (20th overall)

Hometown: Tampa, FL

USC SINGLE-SEASON RANKINGS RECEPTIONS

1. Marqise Lee, 2012	.118
2. Robert Woods, 2011	.111
3. Nelson Agholor, 2014	.104
4. Keyshawn Johnson, 1995	.102
5. Mike Williams, 2003	95

### **THREE-STEP DROP**

If he could be any superhero: The Flash

First job: Cashier at PDQ

Pregame Ritual: Calls his mom on the phone to pray with her If he could play another sport, what position/team: PG, N.Y. Knicks Hobbies: Cooking. "My best meal is yellow rice, pork chops and plantains" Bucket list: Buy his parents a home in Nigeria. "They are from Nigeria and

I want to help them go back there"

Best player he has faced: "Patrick Peterson is a great competitor"

- Favorite throwback jerseys: Michael Jordan, H.S; Reggie Bush, USC; Charlie Ward, FSU
- Favorite books: Things Fall Apart by Chinua Achebe, Oh, the Places You'll Go by Dr. Seuss

Favorite quote: "The will to win is important, but the will to prepare is vital"

A first-round pick of the Eagles in the 2015 NFL Draft, Nelson Agholor has started 26 of his 28 career games. He finished his collegiate career at USC with 179 catches for 2,571 yards and 20 TDs in 40 games (30 starts). Also a weapon on special teams, Agholor set a school record with 4 punt return TDs.

#### 2016 HIGHLIGHTS

- Led the team with 47 receiving yards, including a 40-yard second-quarter TD that gave the Eagles their largest lead of the game vs. NYG (12/22)
- Totaled 4 receptions for 23 yards at Cin. (12/4), marking the fourth game in which he registered a career-high-tying 4 catches in 2016
- Posted 4 catches for 41 yards at NYG (11/6)
- Had 4 receptions for 42 yards at Chi. (9/19). Recorded 4 catches and 40-plus yards in back-toback games to open the season
- Caught a 35-yard TD pass from Carson Wentz in the third quarter of the Eagles' 29-10 opening day win against the Browns (9/11). Finished with 57 yards and one TD on 4 receptions

#### PERSONAL

- Attended Berkeley Prep High School in Tampa, Florida, earning All-America honors from many sources including *Super Prep* as a senior running back, wide receiver, cornerback and safety
- In his career, notched 4,732 rushing yards, 921 receiving yards, 12 interceptions and eight kickoff return touchdowns
- As a senior in 2011, accumulated 212 carries for 1,983 yards and 28 TDs and 10 receptions for 117 yards and two touchdowns. Also racked up 35 tackles and three interceptions on defense while returning eight punts for a 32.0-yard average
- As a junior in 2010, he had 1,440 yards on offense, three INTs on defense and 323 return yards
- As a sophomore in 2009, he made All-State as he ran for 970 yards with 15 TDs and had 14 receptions for 239 yards with three TDs on offense and 31 tackles and four interceptions on defense
- As a 2008 freshman, totaled 1,400 all-purpose yards and five interceptions
- Also played basketball at Berkeley, where he averaged 12.8 points, 4.8 rebounds, 4.3 assists and 2.3 steals as a senior
- Was a communication major at USC
- Born in Nigeria and moved to the United States when he was 5 years old
- Son of Felix and Caroline, is the fourth of five children. Felix played high-level soccer in Nigeria

#### 2015 HIGHLIGHTS

 Scored his first NFL touchdown on a 53-yard pass from QB Sam Bradford to give the Eagles a 14-7 second-quarter lead in a 23-20 win vs. Buf. (12/13). His 53-yarder was the longest TD reception by an Eagles rookie since Hank Baskett recorded touchdowns of 89 and 87 yards in 2006

	AGH	OLOR'	S CA	REER	STATI	STICS	;								
				RE	CEIVIN	G		OFF S	NAPS						
Year	Year Team GP/GS No Yds Avg Lg TD No Pct														
2015	Philadelphia	13/12	23	283	12.3	53t	1	671	58%						
2016	Philadelphia	15/14	36	365	10.1	40t	2	883	78%						
Totals	Totals 28/26 59 648 11.0 53t 3														
	ADDITIONAL CAREER STATISTICS														

**Kickoff Returns:** 5 for 92 yards (18.4 avg.) in 2016 **Fumbles/Lost:** (2/1) - 2015 (1/1); 2016 (1/0)

	CARE	4 4x, last: 12/4/16 at Cin. 64 10/4/15 at Was.					
Receptions	<b>s</b> 64 10/4/15 at Was.						
Yards	64	10/4/15 at Was.					
Long	53t	12/13/15 vs. Buf.					

#### 2015 HIGHLIGHTS - Cont.

- Snagged a one-handed, 45-yard reception from Bradford in the second quarter at Was. (10/4)
- Started the first game of his NFL career when the Eagles opened in a three-WR set at Atl. (9/14) and made his first NFL reception

#### **COLLEGE HIGHLIGHTS**

- Compiled 3,572 all-purpose yards and 24 TDs in his career and became just the 12th Trojan to notch 2,000 receiving yards
- Totaled 540 yards on 37 punt returns (14.6 average) and set a school record with four punt return touchdowns. Also recorded 24 kickoff returns for 443 yards (18.5 average)
- Finished eighth on the USC career receptions list (179) and seventh on the career punt return yardage chart (540), becoming the only Trojan to rank among USC's career Top-8 receivers and Top-7 punt returners
- Accumulated eight 100-yard receiving games in his career, including two 200-yard performances, which is tied for the most ever by a Trojan receiver
- Started all 13 games as a junior in 2014 and led the team with 104 receptions, 1,313 yards and 12 TDs (all career highs)
- Added 19 punt returns for 197 yards (10.4 average) and two TDs and nine kickoff returns for 147 yards
- Earned Associated Press third-team All-America and first-team All-Pac-12 honors while finishing as one of 10 semifinalists for the Biletnikoff Award for the nation's top wide receiver. Also won USC's Offensive Perimeter Player of the Year Award
- His 200-yard receiving games vs. Washington State and California in 2014 not only was the first time in a season that a Trojan has had a pair of 200-yard games, but was the first time that a USC receiver had consecutive 200-yard outings
- His 104 receptions in 2014 rank third on USC's all-time singleseason list and sixth in Pac-12
- As a sophomore in 2013, started all 14 games and racked up 56 receptions for 918 yards and six touchdowns. Also added 18 punt returns for 343 yards and two touchdowns, and 10 kickoff returns for 175 yards
- His 19.1 average on punt returns was a USC season record and ranked second nationally

#### 2016 GAME-BY-GAME STATISTICS

					RE	CEIVIN	G		SNA	PS
Date	Орр	W/L	GP/GS	No	Yds	Avg	Lg	TD	No	Pct
Sep 11	Cle	W	1/1	4	57	14.3	35t	1	67	87%
Sep 19	at Chi	W	1/1	4	42	10.5	18	0	56	78%
Sep 25	Pit	W	1/1	3	21	7.0	11	0	52	82%
Oct 9	at Det	L	1/1	2	27	13.5	18	0	48	79%
Oct 16	at Was	L	1/0	3	34	11.3	18	0	42	81%
Oct 23	Min	W	1/1	2	10	5.0	6	0	43	74%
Oct 30	at Dal	L	1/1	3	25	8.3	11	0	71	91%
Nov 6	at NYG	L	1/1	4	41	10.3	23	0	69	92%
Nov 13	Atl	W	1/1	2	7	3.5	4	0	72	91%
Nov 20	at Sea	L	1/1	0	0			0	70	88%
Nov 28	GB	L	0/0			IN	ACTIVE	Ξ		
Dec 4	at Cin	L	1/1	4	23	5.8	8	0	80	100%
Dec 11	Was	L	1/1	2	22	11.0	13	0	68	87%
Dec 18	at Bal	L	1/1	1	9	9.0	9	0	85	98%
Dec 22	NYG	W	1/1	2	47	23.5	40t	1	54	96%
Jan 1	Dal	W	1/1	0	0			0	6	8%
Totals			15/14	36	365	10.1	40t	2	883	78%

#### 2015 GAME-BY-GAME STATISTICS

RECEIVING **SNAPS** W/L GP/GS Avg Lg TD Date 0pp No Yds No Pct Sep 14 at Atl 1/1 1 5 5.0 5 0 59 80% L Sep 20 Dal L 1/1 3 31 10.3 12 0 47 76% Sep 27 at NYJ W 1/10 0 \_\_\_ ---0 68 93% 1/1 3 Oct 4 at Was L 64 21.3 45 0 54 96% Oct 11 NO W 1/1 1 5 5.0 5 0 34 40% 0/0 Oct 19 NYG W **INACTIVE (ANKLE)** Oct 25 at Car L 0/0 **INACTIVE (ANKLE)** Nov 8 at Dal W 0/0 **INACTIVE (ANKLE)** 1/0 3 10.7 Nov 15 Mia 32 21 0 53 55% L Nov 22 ТΒ L 1/1 3 11 3.7 7 0 54 76% 2 Nov 26 at Det L 1/115 7.5 12 0 39 66% at NE W 1/10 0 0 33 54% Dec 6 \_\_\_ \_ . W 1/1 3 1 Dec 13 Buf 62 20.7 53t 59 77% Dec 20 Ari L 1/1 0 0 ---0 57 89% 2 1/1 35 0 Dec 26 Was L 17.5 18 68 84% Jan 3 at NYG W 1/1 2 23 11.5 16 0 46 70% Totals 13/12 23 283 12.3 53t 1 671 58%

- Made the 2013 All-Pac-12 second team as a return specialist and was an honorable-mention selection as a wide receiver
- Won USC's Offensive Perimeter Player of the Year Award and John McKay Award for competitive spirit
- Served as a key backup wide receiver, returned kickoffs and played on special teams as a true freshman in 2012



## 94 DT | BEAU ALLEN

Height: 6-3

Weight: 327

### VITALS

Date Of Birth: November 14, 1991 Hometown: Minnetonka, MN HS: Minnetonka College: Wisconsin NFL Experience: 3rd Year Draft Pick: D7-14 (224th overall) by Philadelphia

### DID YOU KNOW?

In 2016, Allen became the first Eagle since 2008 (Dan Klecko) to play on both sides of the football in the same game. Allen played 17 snaps as a defensive tackle and four as a fullback vs. Cleveland on opening day (9/11)

> THREE-STEP DROP

In any other sport, what position would you play and what team: Enforcer/left winger for the Philadelphia Flyers First jersey owned: Brett Favre, Green Bay Packers Biggest Pet Peeve: When people with read receipts don't text you back Favorite meal: Mom's Porcupine Meatballs (meatballs with rice inside) Favorite book: Lonesome Dove by Larry McMurtry Favorite athlete to watch now: Legendary Angler Roland Martin

Three favorite throwback jerseys: Reggie White, Eagles; Reggie White,

Packers; one of the Hanson Brothers, Charlestown Chiefs (Slap Shot)

#### For how big he is, he has very, very good feet. He's quick; he's very strong. He has a lot of raw ability that you like to see in a defensive tackle.<sup>11</sup>

#### - Eagles Center Jason Kelce

A seventh-round pick of the Eagles from Wisconsin in 2014, Beau Allen contributed as a member of the defensive line rotation in all 32 games of his first two NFL seasons. Allen, who never missed a game in college, finished his Badger career with 94 tackles and eight sacks en route to becoming a two-time All-Big Ten honorable mention selection (2012-13).

#### BIRDSEED

- Claims his football career was most influenced by his position coach at Wisconsin, Charlie Partridge, now the head coach at Florida Atlantic. "I thought he was a great coach and I had a lot of respect for him and the way he went about his business. I think he taught us the right way"
- In the 2016 offseason, Beau starred in a commercial for Bob's Discount Furniture along with the company's co-founder Bob Kaufman (pictured below). The store now offers a recliner named after the defensive tackle called "The Allen"



#### PERSONAL

- Has a Vizsla dog named Penny (short for Penelope Anne Lumpkins, Jr. Allen III)
- Nicknamed "The Polar Bear" at Wisconsin, due to his size and northern heritage
- Son of Matt and Susie Allen. Matt is a senior vice president of sales for Elizabeth Arden and Susie is a registered nurse. Matt also was the varsity spirit squad captain at Wisconsin. His brother, Jack, works in finance in New York City, and his sister, Grace, will be attending University of Wisconsin this fall after winning the state basketball championship as a senior at Minnetonka High School
- Grandfather, Fred T. Westphal, was an All-American swimmer at Wisconsin (1956-59). Uncle, John Westphal, played football for the Badgers (1980-81)
- An all-state selection by the *Associated Press* as a senior at Minnetonka HS with a team-best 89 tack-les, seven sacks, three forced fumbles, two blocked field goals and one blocked punt
- Also played hockey, lacrosse and participated in track and field in high school. Was a member of the 2009 Minnesota state champion lacrosse team



A	LL	EN	'S	CA	RE	ER	S	ΤΑΤ	<b>'IS</b> '	TICS

				Т	ACKLES	5			PASS	DEFE	NSE		F	UMBL	ES	DEF SNAPS		
Year	Team	GP/GS	Total	Solo	Asst	TFL	Sacks	Int	Yards	Lg	TD	KD	FF	FR	Yards	Played	Pct	
2014	Philadelphia	16/0	15	8	7	0	0.5	0	0		0	0	0	0	0	195	17%	
2015	Philadelphia	16/2	31	19	12	1	0.0	0	0		0	1	0	0	0	343	28%	
2016	Philadelphia	16/3	32	19	13	4	0.5	0	0		0	0	0	1	0	412	40%	
Totals		48/5	78	46	32	5	1.0	0	0		0	1	0	1	0			

- Began playing football in 7th grade as a two-way lineman and tight end for the Minnetonka Skippers
- Was a four-time Outstanding Academic Achievement Award honoree for football
- Grew up a fan of the Green Bay Packers, Brett Favre, Mike Modano, Tiger Woods and Mike Alstott
- Hobbies include fishing, water sports, reading and playing video games
- His first job was at a pizza and pasta restaurant in Minnesota named Detello's. "It was a place right by my house. It's a mom-and-pop shop that we went to all the time growing up, so I worked there. Every time I go home, I go back there"
- Majored in management in college
- Twitter: @Beau\_Allen; Instagram: beau\_allen

#### 2016 HIGHLIGHTS

- Posted a half-sack of Joe Flacco at Bal. (12/18(
- Started in place of Bennie Logan vs. Min. (10/23) and recorded three tackles, two QB pressures, and his first career fumble recovery
- Played 17 snaps as a DT and four as a FB vs. Cle. (9/11) and served as a lead blocker on a 1-yd. TD run by Ryan Mathews

#### **NOSE FOR THE BALL AND A GUITAR**

Allen played bass guitar from 7th through 9th grade for a band called THE UNZiPPED. Recalled Allen, "We were the undisputed winners of our 8th grade talent show at Minnetonka Middle School. We played classic rock like Led Zeppelin and Van Halen."



**TRADITION ... ALL SEVEN LAYERS OF IT** 



Allen is really proud of his family tradition of having a seven-layer jello at every holiday meal. "I can't even describe how big a deal this is in our family. My mother makes it and we don't even wait for dessert to eat it. It's an appetizer."

		2	016 G/	AME	-BY-	GAM	E ST	ATIS	TIC	S			
Date	Орр	W/L	GP/GS	S	Α	TT	Sac	Hur	KD	FF	FR	Snaps	Pct
Sep 11	Cle	W	1/0	0	1	1	0.0	0	0	0	0	17	33%
Sep 19	at Chi	W	1/0	2	0	2	0.0	0	0	0	0	11	21%
Sep 25	Pit	W	1/0	0	0	0	0.0	0	0	0	0	17	28%
Oct 9	at Det	L	1/0	0	1	1	0.0	0	0	0	0	8	13%
Oct 16	at Was	L	1/0	2	1	3	0.0	0	0	0	0	43	58%
Oct 23	Min	W	1/1	2	1	3	0.0	3	0	0	1	51	67%
Oct 30	at Dal	L	1/1	1	0	1	0.0	0	0	0	0	54	69%
Nov 6	at NYG	L	1/1	3	2	5	0.0	0	0	0	0	49	77%
Nov 13	Atl	W	1/0	0	0	0	0.0	0	0	0	0	9	18%
Nov 20	at Sea	L	1/0	0	1	1	0.0	1	0	0	0	24	36%
Nov 28	GB	L	1/0	1	1	2	0.0	0	0	0	0	25	35%
Dec 4	at Cin	L	1/0	0	2	2	0.0	0	0	0	0	22	34%
Dec 11	Was	L	1/0	1	1	2	0.0	0	0	0	0	15	31%
Dec 18	at Bal	L	1/0	3	1	4	0.5	1	0	0	0	22	38%
Dec 22	NYG	W	1/0	2	1	3	0.0	2	0	0	0	29	33%
Jan 1	Dal	W	1/0	2	0	2	0.0	0	0	0	0	16	29%
Totals			16/3	19	13	32	0.5	7	0	0	1	412	40%

#### **2015 GAME-BY-GAME STATISTICS**

	Sep 14at AtlLSep 20DalLSep 27at NYJWOct 4at WasLOct 11NOW								110	-			
Date	Орр	W/L	GP/GS	S	Α	TT	Sac	Hur	KD	FF	FR	Snaps	Pct
Sep 14	at Atl	L	1/0	2	0	2	0.0	0	0	0	0	12	16%
Sep 20	Dal	L	1/0	0	2	2	0.0	0	0	0	0	19	22%
Sep 27	at NYJ	W	1/0	0	1	1	0.0	0	0	0	0	28	35%
Oct 4	at Was	L	1/0	3	3	6	0.0	0	1	0	0	54	64%
Oct 11	NO	W	1/0	1	0	1	0.0	0	0	0	0	21	30%
Oct 19	NYG	W	1/0	1	0	1	0.0	0	0	0	0	11	16%
Oct 25	at Car	L	1/0	0	0	0	0.0	0	0	0	0	15	25%
Nov 8	at Dal	W	1/0	1	1	2	0.0	0	0	0	0	9	12%
Nov 15	Mia	L	1/0	0	0	0	0.0	0	0	0	0	8	12%
Nov 22	TB	L	1/0	0	0	0	0.0	0	0	0	0	16	21%
Nov 26	at Det	L	1/0	1	1	2	0.0	0	0	0	0	21	29%
Dec 6	at NE	W	1/0	1	0	1	0.0	2	0	0	0	15	17%
Dec 13	Buf	W	1/0	1	0	1	0.0	0	0	0	0	18	24%
Dec 20	Ari	L	1/0	1	1	2	0.0	0	0	0	0	19	25%
Dec 26	Was	L	1/1	3	1	4	0.0	0	0	0	0	38	51%
Jan 3	at NYG	W	1/1	4	2	6	0.0	0	0	0	0	39	46%
Totals			16/2	19	12	31	0.0	2	1	0	0	343	28%

	CARE	ER HIGHS											
Tackles         6         (2x - 1/3/16 at NYG)													
Sacks	0.5	(11/2/14 at Hou.)											

## 68 G JOSH ANDREWS

#### Height: 6-2 Weight: 311

Date Of Birth: June 21, 1991 Hometown: Ontario, CA HS: Colony (Fontana, CA) College: Oregon State NFL Experience: 2nd Year Acquired: RFA (2014)

**THREE-STEP** 

DROP

In any other sport, what position would you play and what team: 1st baseman for the San Francisco Giants Three favorite throwback jerseys: Shaquille O'Neal, Magic; Michael Jordan, Bulls; Nick Van Exel, Lakers First job: Host at Denny's Biggest Pet Peeve: Dirty dishes Favorite movies: Life, Ironman 1-3, Friday Talent he'd most like to have: Play the piano

Favorite TV shows: Breaking Bad, Law & Order

Favorite Halloween costume as a kid: Jason the Red Power Ranger

A three-year starter at Oregon State, Josh Andrews spent his rookie season on the practice squad after being signed as a rookie free agent in 2014. Andrews started 25 consecutive games during his junior and senior campaigns. He earned first-team All-Mt. Baldy League accolades three times at Colony High School.

#### BIRDSEED

 Would be a parole officer if he were not playing football. Said Andrews, "My friend's father is a cop and my major in college [sociology] really enlightened me on all the different aspects of life. There are so many people that need direction and I would like to be that person to set them on the right path."

#### PERSONAL

- Enjoys playing video games in his spare time, specifically *Madden*, *NBA 2K*, *NCAA Football* and *Call of Duty*
- Favorite sports moment was winning the Hawai'i Bowl as a senior at Oregon State
- A big fan of RB Ricky Williams growing up, followed the Miami Dolphins and the San Francisco 49ers
- Lists former Oregon State teammate Stephen Paea as the best player he has ever lined up against
- A three-time first-team All-Mt. Baldy League selection at Colony High School, Andrews helped lead the school to a CIF-Central Division title as a senior, playing on both the offensive and defensive lines
- Also played basketball in high school
- Participated in the "Beavers Without Borders" trip to Ethiopia in the summer of 2012, where he helped build two houses for underprivileged families
- Son of Nate and Tanya Smith and has two siblings, Darrell and Devin
- His mother, Tanya, a respiratory therapist, has been the biggest influence on his life. "She was a single parent and had to do a lot of sacrificing for my brothers and I. She had to be both the mother and father in our household. I'm thankful for everything she has done for us."
- Twitter handle: @juiceman621
- His cousin, Daniel Drayton, played safety for Oregon State from 2004-07
- Graduated with a degree in sociology

#### **COLLEGE HIGHLIGHTS**

- Started 32 career games, including 30 in a row, for the Beavers
- As a senior in 2013, started all 13 games at left guard and was one of only two Oregon State o-linemen to start every game
- Started all 12 games at left guard as a junior in 2012

AN	DREWS' CAREER SER	VICE											
	Regular Season												
Year Team GP/GS													
2015	Philadelphia	13/0											
2016	Philadelphia	3/0											
Totals		16/0											

## 76 G/T | ALLEN BARBRE

VITALS

Weight: 310 Date Of Birth: June 22, 1984 Hometown: Granby, MO HS: East Newton (Granby, MO) College: Missouri Southern State NFL Experience: 9th Year Acquired: FA 2013 Draft Pick: D4-07 (119th overall) by Green Bay

Height: 6-4

### MISSOURI SOUTHERN IN THE NFL

Player (1st Year)Last TeamBrandon Williams, 2013RavensAllen Barbre, 2007EaglesRichard Jordan, 1997LionsJames Thrash, 1997RedskinsRod Smith, 1994BroncosMike Loyd, 1979StL CardinalsTerry Joyce, 1976StL Cardinals

### COLLEGE ACCOLADES

2006: AFCA 1st-team All-American AP 1st-team All-American *Football Gazette* 1st-team All-American 1st-team All-Conference 1st-team All-District/All-Region 2005: 1st-team All-Conference

### **THREE-STEP DROP**

Talent he'd most like to have: Ability to fly If he could play another sport what team/position: Professional hunter Player he models his game after: "I really look up to and appreciate the opportunity to play with Jason Peters." First jersey: Michael Jordan, Chicago Bulls First job: Hauling hay in the summer at a local farm Hobbies: Spending time with his family, working on old cars, hunting, shed hunting with his dog Remy and Morel mushroom hunting Favorite Philly restaurant: Del Friscos

Favorite TV shows: Gold Rush and Street Outlaws

in 2013 and emerged as a starter in his third season in Philadelphia, opening all 16 games at left guard in 2015. A former fourth-round draft pick of the Packers in 2007, Barbre was a four-year starter at Missouri Southern State. Barbre signed a three-year contract extension during the 2014 offseason. **2016 HIGHLIGHTS** • Started at RT vs. GB (11/28), at Cin. (12/4) and vs. Was. (12/11) in place of injured starter Halapoulivaati Vaitai • Returned to the starting lineup in Week 11 at Sea. (11/20) after missing the previous two contests due to a hamstring injury. Opened the game at LG and moved to RT late in the fourth guarter when starter Halapoulivaati Vaitai left with an injury Made a touchdown-saving tackle in the team's

 Made a touchdown-saving tackle in the team's Week 7 win vs. Min. (10/23). Following a firstquarter interception by Eagles QB Carson Wentz, tackled Vikings S Andrew Sendejo at the Philadelphia 2-yard line to keep Minnesota out of the end zone. Three plays later, Eagles S Rodney McLeod intercepted Vikings QB Sam Bradford in the end zone to keep Minnesota off the board

Allen Barbre (pronounced BAR-ber) joined the Eagles

#### INJURY REPORT

- Re-injured his hamstring in the first half vs. NYG (12/22), did not return to the game and was inactive for the season finale vs. Dal. (1/1)
- Inactive at Bal. (12/18) with a hamstring injury
- Injured his hamstring vs. Was. (12/11) and did not return to the game
- Was inactive at NYG (11/6) and vs. Atl. (11/13) due to a hamstring injury suffered at Dal. (10/30)
- Sustained a hamstring injury in the first quarter at Dal. (10/30) and did not return to the game

#### BIRDSEED

- In September 2016, Barbre was inducted into the Missouri Southern Athletics Hall of Fame. As a senior in 2006, he was named a consensus All-American, All-MIAA and All-Region first-team selection as a senior in 2006
- Became the highest drafted player ever from Missouri Southern when he was selected by the Packers in the 4th round of the 2007 Draft (119th overall)

	BARBRE	'S CA	REERS	SERVICE					
F	Regular Seaso	n		Playoffs					
Year	Team	GP/GS	Year	Team	GP/GS				
2007	Green Bay	7/0	2007	Green Bay	2/0				
2008	Green Bay	8/0	2013	Philadelphia	1/0				
2009	Green Bay	10/7	Totals		3/0				
2010	Seattle	3/0	<u>Starts b</u>	y position: 2009	<b>9:</b> 7 at				
	Miami	0/0	RT; <b>201</b> 4	4: 1 at RT ; <b>2015</b> :	16 at				
2011	Seattle	4/0	LG; <b>201</b>	<b>5</b> : 9 at LG, 3 at R <sup>-</sup>	Т				
2013	Philadelphia	15/0	First NF	<b>L game</b> : 9/23/0	7 vs. SD				
2014	Philadelphia	1/1	First NFL start: 9/13/09 vs. Ch						
2015	Philadelphia	16/16							
2016	Philadelphia	12/12							
Totals		76/36							

## **RB** KENJON BARNER

#### Height: 5-9 VITAL S Weight: 195

Date Of Birth: April 28, 1990 Hometown: Riverside, CA HS: Notre Dame (Riverside, CA) **College: Oregon NFL Experience: 3rd Year** Acquired: T-Car (2014) Draft Pick: D6-13 (182nd overall) by Carolina

A sixth-round selection of Carolina in the 2013 NFL Draft, Kenjon Barner (pronounced KEN-yon) was originally acquired via trade from the Panthers in August 2014. He emerged as the team's primary kick returner midway through the 2016 season and led the way in total yardage (277), return average (30.8) and tied for first in returns (9). A collegiate standout at the University of Oregon, Barner appeared in 49 games with 20 starts for the Ducks and finished his collegiate career ranked second in school history with 3,623 rushing yards and tied for second with 41 rushing touchdowns.

#### BIRDSEED

• As a senior in 2012, Barner only needed to take two electives during the fall semester to finish his degree in criminology and settled on studying yoga and ballet. Barner was interested in the effects that the two activities could have on his on-the-field performance and reaped immediate benefits of the added flexibility and balance from partaking in those classes. "I'm more in tune with the motion of my body, with the movement of it," Barner told The Oregonian in 2012. "You can definitely, definitely benefit from it."

#### 2016 HIGHLIGHTS

- Set career highs and led the team in kick return yardage (277), return average (30.8) and tied for first in returns (9)
- In his first-career opportunity as the primary kick returner, recorded three returns for 114 yards (38.0 avg.), including a 52-yard return in a win vs. Atl. (11/13)
- Scored on a 3-yard TD run in the third guarter at NYG (11/6)
- Matched his career high in rushing yards (42) and crossed the goal line for his first-career rushing touchdown in a convincing 34-3 home win vs. Pit. (9/25)
- Ran for a career-high 42 yards on four carries (10.5 avg.) in a season-opening win vs. Cle. (9/11)

#### **INJURY REPORT**

• Was placed on Injured Reserve with a hamstring injury on 12/20

#### 2015 HIGHLIGHTS

- Hauled in career highs of five catches for 21 yards in a season-finale victory at NYG (1/3)
- Carried a career-high nine times for 39 yards and added two receptions for seven yards in a win at NE (12/6)

#### 2013 HIGHLIGHTS (W/ CAROLINA)

• Appeared in eight games with the Panthers as a rookie, rushing six times for seven yards while adding two receptions for seven yards

#### 3. Onterrio Smith (2001) **CAREER RUSHING YARDS**

1. Kenjon Barner (2012)

2. LaMichael James (2011)

#### **Player**

Player

- 1. LaMichael James (2009-11)
- 2. Kenjon Barner (2009-12)
- 3. Derek Loville (1986-89)

#### **CAREER ALL-PURPOSE YARDS**

- **Player**

#### THREE-STEP DROP If he could play another sport, what team/position: PG, LA Lakers

Three favorite throwback jerseys: Allen Iverson, Sixers; Garrison Hearst, 49ers; Eric Dickerson, SMU

**Biggest pet peeve: Liars** 

- Hobbies: Bowling (once bowled 265), wakeboarding, water sports, camping and going to the beach
- Favorite teams/athletes growing up: Los Angeles Lakers, San Francisco 49ers, Kobe Bryant
- Favorite movies: Chasing Mavericks, Phantom of the Opera, Something Borrowed

Favorite meal: Eggs, bacon and syrup

Favorite cereal: Cap'N Crunch's Crunch Berries and Fruity Pebbles

Favorite musicians: Miguel (R&B), Cody Allen & Rascall Flatts (Country), Hoobastank and Nickelback (Alternative)

5,082 3,623 3,296 Yards 5,869

**Yards** 

321

288

285

Yards

5,848

5,345

OREGON

**OFFENSIVE RECORDS** 

SINGLE-GAME RUSHING YARDS

### 1. LaMichael James (2009-11)

- 2. Kenjon Barner (2009-12)
- 3. De'Anthony Thomas (2011-13)



## **RB** | KENJON BARNER

					B	ARN	ER'	S CA	REER	STA	TIST	ICS									
				RU	SHING	i			REC	EIVIN	G			OFF S	<b>SNAPS</b>		кіск	RETU	RNS		ST
Year	Team	GP/GS	Att	Yds	Avg	Lg	TD	No	Yds	Avg	Lg	TD	TYS	No	Pct	No	Yds	Avg	Lg	TD	Т
2013	Carolina	8/0	6	7	1.2	2	0	2	7	3.5	5	0	14	24	2%	2	17	8.5	17	0	0
2015	Philadelphia	10/0	28	124	4.4	19	0	9	22	2.4	12	0	146	79	7%	1	10	10.0	10	0	0
2016	Philadelphia	13/0	27	129	4.8	19	2	5	42	8.4	15	0	171	99	10%	9	277	30.8	61	0	0
Totals		31/0	61	260	4.3	19	2	16	71	4.4	15	0	331			12	304	25.3	61	0	0
								PL	AYOF	FS											
2013	Carolina	1/0	0	0			0	0	0			0	0	0	0%	1	16	16.0	16	0	0
Totals		1/0	0	0			0	0	0			0	0			1	16	16.0	16	0	0
		÷			ADD	ITIO	NAI	_ CA	REER	STAT	IST	ICS									
Punt Re	eturns: 2015 (1	-(-3)-(-3	3lg)), :	2016 (2	-22-22	lg)															

Fumbles/Lost: (2/1) - 2013 (1/0), 2015 (1/1)

						201	16 G/	AMI	E-BY	-GAM	IE ST/	ATIS	TIC	S							
					RU	SHING				REC	EIVIN	G			SN	APS		KICK	RETU	RNS	
Date	Орр	W/L	GP/GS	Att	Yds	Avg	Lg	TD	No	Yds	Avg	Lg	TD	TYS	No	Pct	No	Yds	Avg	Lg	TD
Sep 11	Cle	W	1/0	4	42	10.5	19	0	0	0	0.0	0	0	42	6	8%	0	0			0
Sep 19	at Chi	W	1/0	2	2	1.0	3	0	0	0	0.0	0	0	2	8	11%	0	0			0
Sep 25	Pit	W	1/0	8	42	5.3	14	1	0	0	0.0	0	0	42	12	18%	0	0			0
Oct 9	at Det	L	1/0	0	0	0.0	0	0	0	0	0.0	0	0	0	1	2%	0	0			0
Oct 16	at Was	L	1/0	2	6	3.0	6	0	0	0	0.0	0	0	6	8	15%	0	0			0
Oct 23	Min	W	1/0	0	0	0.0	0	0	0	0	0.0	0	0	0	3	5%	0	0			0
Oct 30	at Dal	L	1/0	3	9	3.0	4	0	1	5	5.0	5	0	14	6	8%	0	0			0
Nov 6	at NYG	L	1/0	1	3	3.0	3	1	0	0	0.0	0	0	3	3	4%	0	0			0
Nov 13	Atl	W	1/0	0	0	0.0	0	0	0	0	0.0	0	0	0	3	4%	3	114	38.0	52	0
Nov 20	at Sea	L	1/0	3	17	5.7	11	0	0	0	0.0	0	0	17	18	22%	0	0			0
Nov 28	GB	L	1/0	1	2	2.0	2	0	1	10	10.0	10	0	12	6	10%	3	49	16.3	21	0
Dec 4	at Cin	L	1/0	0	0	0.0	0	0	1	2	2.0	2	0	2	13	16%	2	88	44.0	61	0
Dec 11	Was	L	0/0									NAC	TIVE								
Dec 18	at Bal	L	1/0	3	6	2.0	2	0	2	25	12.5	15	0	31	12	14%	1	26	26.0	26	0
					PLAC	ED ON	ΙΙΝJ	JRE	) RES	ERVE (	HAMS	RING	G) ON	12/20	0/16						
Totals			13/0	27	129	4.8	19	2	5	42	8.4	15	0	171	99	10%	9	277	30.8	61	0

CA	REEF	RHIGHS
Rushes	9	(12/6/15 at NE)
Rushing Yards	42	(2x - 9/25/16 vs. Pit.)
Rushing Long	19	(2x - 9/11/16 vs. Cle.)
Rushing TDs	1	(2x - 11/6/16 at NYG)
Total Touches	11	(12/6/15 at NE)
Scrim. Yards	46	(12/6/15 at NE)
Kick Returns	3	(2x - 11/28/16 vs. GB)
Kick Return Yds	114	(11/13/16 vs. Atl.)
Kick Return Lg	61	(12/4/16 at Cin.)

#### **COLLEGE HIGHLIGHTS**

• Played in 49 games (20 starts) at Oregon and finished his career ranked second in school history with 3,623 rushing yards and tied for second with 41 rushing touchdowns. Also totaled 54 catches for 591 yards and seven touchdowns

- Averaged 22.5 yards on 61 kickoff returns for 1,371 yards and one touchdown and 10.1 yards on 26 punt returns for 263 yards and one touchdown
- Finished second in school history with 5,848 all-purpose yards and third with 300 points scored
- Recorded 13 career games with 100+ yards rushing with the Ducks
- Served as a team captain in both his junior and senior seasons
- As a senior in 2012, garnered first-team All-America honors and was a first-team All-Pac-12 Conference choice after compiling 1,767 rushing yards (the second most in school history) on 278 carries with a school-record-tying 21 rushing touchdowns
- Was named a finalist for the Walter Camp Player of the Year and Doak Walker Award, given to the nation's top running back
- Set a school record with 321 rushing yards against USC
- In 2011, finished second on the team with 939 rushing yards and 11 touchdowns

## **98 DE CONNOR BARWIN**

Height: 6-4

Weight: 264

### VITALS

Date Of Birth: October 15, 1986 Hometown: Detroit, MI HS: University of Detroit College: Cincinnati NFL Experience: 8th Year Acquired: FA (Hou) 2013 Draft Pick: D2-09 (46th overall) by Houston

### DISRUPTED Dropbacks

#### Since 2011

J. Watt, Hou.	121.0
V. Miller, Den.	84.5
J. Houston, KC	84.0
C. Barwin, Phi.	83.0
R. Sherman. Sea	81.0

Disrupted Dropback = Sacks + Passes Defended + INTs + Battled Balls Source: ESPN Stats and Info

### THREE-STEP DROP

If he could play another sport what team/position: Forward on USA Olympic basketball team Biggest pet peeve: Littering First jersey owned: Joe Dumars, Detroit Pistons Talent he'd most like to have: Be fluent in all languages First job: Paper boy at 8-years-old Favorite team/athlete growing up: Detroit Lions/Barry Sanders Best movie seen this past year: Gleason Funniest Eagle: By far, Troy the custodian at the NovaCare Complex

#### Pro Bowls: 2015

If you had one word best fit to depict Connor Barwin the football player and Barwin the man, that word would be versatile. On the field, he is best described by his coaches as the "jack of all trades," willing and able to rush the passer, set the edge on run plays or drop into pass coverage. Off the field, Barwin's foundation, Make The World Better (MTWB), exemplifies his upbringing as the son of a city manager and the civic pride he displays since growing up in Detroit, MI. A former tight end and basketball player at the University of Cincinnati, he was a 2nd-round pick of the Texans in 2009 and signed with Philadelphia as a free agent in 2013. He earned his first Pro Bowl bid in 2014 as well as a 2nd-team All-Pro berth.

#### **CAREER HIGHLIGHTS**

- Led NFC with career-high 14.5 sacks in 2014 en route to first Pro Bowl berth. Also earned 2nd-team All-Pro honors. His Pro Bowl selection was the first by an Eagles LB since 2005 (Jeremiah Trotter)
- Earned NFC Defensive Player of the Month honors in November 2014 with 6.5 sacks and 24 tackles
- Set Texans single-game record with four sacks at Jax. (11/27/11)
- Named AFC Defensive Player of the Month in November 2011 after recording 6.5 sacks in 3 games

#### BIRDSEED

- Barwin makes it no secret he fully integrates himself into the city he lives. "You get out of a city what you put into a city," he explained. "It's that simple. Why not take advantage of everything a city has to offer? It just makes sense to me ... My dad was a city manager, so I gained an appreciation for cities from him. He took me around different cities and pointed out all the differences and great places to go. I really got that from him and just try to embrace wherever I am."
- Serves as a spokesman and avid user of Southeastern Pennsylvania Transportation Authority (SEPTA).
   "I love public transportation and I love using it,"

said Barwin. "It's good for the city and it's great for the environment" ... When not taking public transportation, Barwin drives a Tesla, an electric-powered car, or rides his bicycle



- After being born completely deaf, Barwin underwent multiple surgeries until he was 12 years old to have his hearing restored
- Enjoys an interactive relationship as a spokesman for NRG Energy, a Fortune 500 power generation and retail electricity business. Bar-

win: "They are a very transformative company and I really like what they are doing to help our environment" ... In 2014 and 2015, he em-



barked on a multi-day trip to Haiti to help NRG install solar panels on top of an orphanage to give them reliable power ... on behalf of NRG, spoke about sports and sustainability at the 2016 SXSW conference in Austin, TX

## **98 DE | CONNOR BARWIN**

					BAR	WIN'S	CARE	ER S	TATIS	<b>TICS</b>							
				T	ACKLES	;			PASS	DEFE	NSE		F	UMBL	ES	DEF SI	NAPS
Year	Team	GP/GS	Total	Solo	Asst	TFL	Sacks	Int	Yards	Lg	TD	KD	FF	FR	Yards	Played	Pct
2009	Houston	16/0	18	13	5	NA	4.5	0	0		0	4	0	1	0	NA	NA
2010	Houston	1/0	0	0	0	NA	0.0	0	0		0	0	0	0	0	NA	NA
2011	Houston	16/16	47	34	13	NA	11.5	0	0		0	7	1	0	0	NA	NA
2012	Houston	16/16	65	39	26	NA	3.0	0	0		0	5	0	1	0	998	94%
2013	Philadelphia	16/16	82	51	31	9.0	5.0	1	-2	-2	0	10	1	1	0	1128	94%
2014	Philadelphia	16/16	83	52	31	17.5	14.5	0	0		0	6	2	0	0	1007	97%
2015	Philadelphia	16/16	79	47	32	8.0	7.0	0	0	0	0	8	1	0	0	1054	87%
2016	Philadelphia	16/16	41	25	16	4.0	5.0	0	0	0	0	2	1	0	0	713	70%
Totals		113/96	415	261	154	38.5	50.5	1	-2	-2	0	42	6	3	0		
							PLAY	OFFS									
2011	Houston	2/2	5	5	0	NA	0.0	0	0	0	0	0	0	0	0	NA	NA
2012	Houston	2/2	9	5	4	NA	0.0	0	0	0	0	1	0	0	0	116	100%
2013	Philadelphia	1/1	6	3	3	0.0	0.0	0	0	0	0	1	0	0	0	72	100%
Totals		5/5	20	13	7	0.0	0.0	0	0	0	0	2	0	0	0		
	•					CA	REER	HIGH	IS		t						
Tackles	<b>s:</b> 12 (2 times) l	.ast 12/7	/14 vs. S	ea.				Inter	ceptions	:1(11	/3/13 a	at Oak	.)				
Sacks:	4 (11/27/11 at .	Jax.)						Forced Fumbles: 1 (6 times) last 10/23/16 vs. Min.									



M	MULTI-SACK GAMES (7)										
Sacks	Date	Орр									
4.0	11/27/11	at Jacksonville (W)									
3.5	11/10/14	vs. Carolina (W)									
3.0	10/12/14	vs. N.Y. Giants (W)									
2.0	12/6/15	at New England (W)									
2.0	11/23/14	vs. Tennessee (W)									
2.0	10/5/14	vs. St. Louis (W)									
1.5	11/13/11	at Tampa Bay (W)									



	2016 GAME-BY-GAME STATISTICS															
Date	Орр	W/L	GP/GS	S	Α	TT	Sac	Hur	Int	Yds	Lg	KD	FF	FR	Snaps	Pct
Sep 11	Cle	W	1/1	2	0	2	1.0	1	0	0	0	0	0	0	36	69%
Sep 19	at Chi	W	1/1	0	0	0	0.0	1	0	0	0	0	0	0	41	79%
Sep 25	Pit	W	1/1	1	0	1	0.0	3	0	0	0	0	0	0	47	78%
Oct 9	at Det	L	1/1	2	3	5	0.0	1	0	0	0	0	0	0	52	85%
Oct 16	at Was	L	1/1	1	3	4	0.0	1	0	0	0	0	0	0	60	81%
Oct 23	Min	W	1/1	5	0	5	1.0	1	0	0	0	0	1	0	49	64%
Oct 30	at Dal	L	1/1	1	1	2	1.0	1	0	0	0	0	0	0	53	68%
Nov 6	at NYG	L	1/1	1	1	2	0.0	0	0	0	0	2	0	0	44	69%
Nov 13	Atl	W	1/1	2	0	2	1.0	0	0	0	0	0	0	0	39	78%
Nov 20	at Sea	L	1/1	2	1	3	0.0	0	0	0	0	0	0	0	44	66%
Nov 28	GB	L	1/1	0	2	2	0.0	0	0	0	0	0	0	0	49	69%
Dec 4	at Cin	L	1/1	2	1	3	0.0	0	0	0	0	0	0	0	42	66%
Dec 11	Was	L	1/1	0	1	1	0.0	1	0	0	0	0	0	0	25	52%
Dec 18	at Bal	L	1/1	1	0	1	0.0	0	0	0	0	0	0	0	33	57%
Dec 22	NYG	W	1/1	4	1	5	0.0	1	0	0	0	0	0	0	65	73%
Jan 1	Dal	W	1/1	1	2	3	1.0	0	0	0	0	0	0	0	34	61%
Totals			16/16	25	16	41	5.0	11	0	0	0	2	1	0	713	70%



#### **NFL PLAYER OF THE MONTH HONORS**

2014 NFC November Defensive POM	6.5 sacks and 24 tackles
2011 AFC November Defensive POM	6.5 sacks and 16 tackles

#### MTWBPROJECT.ORG

Barwin takes it to heart when he talks about his goal of making the world a better place. His foundation, MTWB, has hosted three concerts since 2014 that have raised over \$685,000 to revitalize neighborhood parks in the city of Philadelphia -- Ralph Brooks Park in South Philadelphia in 2014, Smith Playground in South Philadelphia in 2015, and Waterloo Play-ground in Northwest Philadelphia in 2016.

## 78 DE CONNOR BARWIN

#### 2016 HIGHLIGHTS

- Dropped Dak Prescott for a 10-yard loss at Dal. (10/30)
- His sack of Sam Bradford vs. Min (10/23) forced a fumble that was recovered by Malcolm Jenkins
- Sacked Robert Griffin III in the season opener vs. Cle (9/11)

#### PERSONAL

- Son of Tom Barwin and Margaret Bailey. Has three older brothers: Sean, Joe, and Patrick
- First-team all-state selection as a high school senior and also earned all-league, all-Catholic and all-district honors. Was the recipient of the team's offensive and defensive MVP awards as a senior
- All-league selection in basketball as a junior and an all-Catholic selection as a senior
- In 2014, was inducted into the University of Detroit Jesuit's inaugural Hall of Fame class
- Favorite quote: "Hard work and good times always go together, but hard work always comes first." Wade Phillips
- Barwin on twitter: **@ConnorBarwin98**
- On Instagram: ConnorBarwin98
- Boasts a tattoo of the Detroit skyline on his biceps. Barwin grew up in Detroit and attended University of Detroit Jesuit High School



#### 2015 HIGHLIGHTS

- Sacked and forced a fumble of Eli Manning at NYG (1/3) that was returned 83 yards for a TD by Walter Thurmond
- Posted two sacks of Tom Brady at NE (12/6) for his 7th multisack game of his career. Also had 4 other QB pressures
- Notched a sack in each of the two games vs. the Cowboys: Tony Romo vs. Dal (9/20) and Matt Cassell at Dal. (11/8)
- Sacked Ryan Fitzpatrick at NYJ (9/27)

#### 2014 HIGHLIGHTS

- His Pro Bowl selection was the first by an Eagles LB since 2005 (Jeremiah Trotter) ... also earned 2nd-team All Pro honors
- Led the Eagles, the NFC and ranked 4th in the NFL with a career-high 14.5 sacks -- most ever by an Eagle linebacker
- Earned NFC Defensive Player of the Month honors in November with 6.5 sacks and 24 tackles
- Equaled his career high in tackles with 12 vs. Sea. (12/7), including a sack of Russell Wilson
- Posted his fourth 2+ sack game of the year vs. Ten. (11/23) with 2 sacks of Zach Mettenberger
- Posted 3.5 sacks of Cam Newton vs. Car. (11/10), the 2nd best single-game total ever by an Eagles LB (Garry Cobb, 4 in 1986)
- Posted a sack of Ryan Fitzpatrick at Hou. (11/2) along with 2 pass break ups
- Notched 3 sacks of Eli Manning and forced a fumble vs. NYG (10/12)
- Posted 2 sacks of Austin Davis vs. StL (10/5)
- Had 5 tackles at SF (9/28), incl. 2 split sacks of Colin Kaepernick. Also had 2 QB hurries

#### A BEARCAT FOR ALL SEASONS



Barwin played both football and basketball at Cincinnati and lists playing in the Big East basketball tournament as his favorite sports moment. In all, he played in 39 games for the Bearcats hoops squad. While in college, he was a roommate of Jason Kelce and backed up TE Brent Celek for two seasons (2005-06) before moving to defensive end.

#### 2013 HIGHLIGHTS

- According to Pro Football Focus, led all NFL 3-4 OLBs with 7 batted passes
- Finished the year ranked 2nd on team in sacks (5), tackles for a loss (9), and 3rd in pass deflections (10)
- Recorded a career-high 82 tackles
- Batted down a pass from Kyle Orton on a 4th-and-1 play in the 4th quarter at Dal. (12/29)
- Posted a sack of QB Matt Cassel at Min. (12/15)
- Recovered a fumble of RB Joique Bell on the Eagles 20-yard line, thwarting a Lions drive vs. Det. (12/8)
- Collared a career-high 12 tackles vs. Was. (11/17) and made a game-changing play as he sacked and forced a fumble of Redskins QB Robert Griffin III as Washington was deep in Eagles territory. The ball was recovered by Fletcher Cox and led to a FG on the Eagles ensuing drive
- Snagged his first career interception as he picked off Raiders QB Terrelle Pryor in the 4th quarter at Oak. (11/3)
- Posted a sack of QB Mike Glennon at TB (10/13)
- Recorded a sack in back-to-back games, bringing down QB Alex Smith vs. KC (9/19) and QB Philip Rivers vs. SD (9/15)

#### 2012 HIGHLIGHTS (WITH HOUSTON)

- Finished his Houston career 4th in Texans history with 19 sacks, including 11.5 in 2011
- Sacked Colts QB Andrew Luck, collared five tackles and notched one pass defensed in a win vs. Ind. (12/16)
- Recorded six tackles, including a sack of Bills QB Ryan Fitzpatrick vs. Buf. (11/4)
- Registered his first sack of the season and his first safety when he brought down Ravens QB Joe Flacco in the end zone in the first quarter vs. Bal. (10/21)
- Made four tackles and recovered a fumble to clinch a victory at Den. (9/23)

## **53** LB NIGEL BRADHAM

Height: 6-2 Weight: 241

Weight: 241 Date Of Birth: September 4, 1989 Hometown: Crawfordville, FL

VITALS

HS: Wakulla (Crawfordville, FL) College: Florida State NFL Experience: 5th Year Acquired: FA (Buf) 2016 Draft Pick: D4a-12 (105th overall) by Buffalo

### FIRST SEASON WITH EAGLES

In 2016, Bradham ranked 3rd on the Eagles with 99 tackles and a career-high 7 TFL (led all Eagles LBs in both categories) while tying for the team-lead with 2 FFs.

### THREE-STEP DROP

First job growing up: Stocked frozen foods in the dairy department at Winn-Dixie. "I quit after three days. It was too cold, man!" NFL players he looked up to growing up: Derrick Brooks and Ray Lewis Why he chose to attend Florida State: Despite having offers from virtually every Division I program, FSU was Bradham's "dream

- school." Bradham grew up watching Seminoles football.
- "Welcome to the NFL" moment: Having to hit former NFL fullback Vonta Leach his rookie year. "I was sore after that one."

Unique offseason training methods: Boxing and yoga

- Three favorite throwback jerseys: Deion Sanders, Atlanta Falcons; Derrick Brooks, Tampa Bay Buccaneers; Dick Butkus, Chicago Bears
- If he could play another sport, what position/team: Either first or third base for the Miami Marlins

He's a physical kid and he's got good size. With the spread formations now, a lot of the linebackers are smaller than we would like. But he's got good size. He's got good straightline speed and is a great special teams player. I think he covers better than any starter I've ever seen on special teams.<sup>11</sup>

- Former Bills and Current 49ers Scout Darrell Moody

Nigel Bradham ranked 3rd on the team with 99 tackles and a career-high 7 TFL (led all Eagles LBs in both categories) while tying for the team-lead with 2 FFs in his debut season with the Eagles. Originally a 4th-round selection of the Bills in the 2014 NFL Draft, Bradham (pronounced BRAD-em) has played in 73 career games (54 starts) and has compiled 343 tackles, 20 TFL, 17 passes defensed, 5.5 sacks, 4 FFs and 2 INTs. A four-year letterman at Florida State, Bradham was the Seminoles' leading tackler in three consecutive seasons (2009-11) and earned All-ACC honorable mention honors as a senior in 2011.

#### 2016 HIGHLIGHTS

- Ranked 3rd on the Eagles with 99 tackles and a career-high 7 TFL (led all Eagles LBs in both categories) while tying for the team-lead with 2 FFs. Also started a career-high 16 games and played 97% (990) of the Eagles' defensive snaps
- Totaled a career-high 14 tackles (9 solo) in the 24-19 win vs. NYG (12/22)
- Combined for 4 tackles (3 solo), 1 sack, 1 TFL and 1 FF at Bal. (12/18)
- Posted 5 tackles (4 solo), including 1 TFL, and registered 1 FF at Cin. (12/4)
- Recorded a team-high-tying 11 tackles (7 solo) vs. GB (11/28), including 1 TFL
- Registered 7 tackles (5 solo), including 1 TFL, and 1 pass defensed at NYG (11/6)
- Produced 8 tackles (6 solo), 1 sack and 1 pass defensed in the 21-10 victory vs. Min. (10/23)
- Notched 9 tackles (2 solo) while adding 1 pass defensed at Was. (10/6)
- Totaled 6 tackles (5 solo), including 1 TFL, and 1 FR at Det. (10/9)
- In the Monday Night Football victory at Chi. (9/19), intercepted Bears QB Jay Cutler in the third quarter and returned it 28 yards to Chicago's 2-yard line to set up a Carson Wentz-to-Trey Burton passing TD
- In his debut game with the Eagles, produced five tackles (four solo) vs. Cle. (9/11)

#### BIRDSEED

• Entered the NFL with Eagles teammate CB Ron Brooks in 2012, when the pair of defenders were drafted by the Buffalo Bills in the fourth round. In the 2016 offseason, Bradham and Brooks signed contracts with the Eagles one day apart

## **3** LB NIGEL BRADHAM

	BRADHAM'S CAREER STATISTICS																	
				T	ACKLES	;			NSE		F	UMBL	ES	DEF SI	ST			
Year	Team	GP/GS	Total	Solo	Asst	TFL	Sacks	Int	Yards	Lg	TD	KD	FF	FR	Yards	Played	Pct	Т
2012	Buffalo	16/11	47	27	20	2.0	0.0	0			0	1	0	1	0	395	36%	10
2013	Buffalo	16/2	38	21	17	1.0	0.0	0			0	0	0	0		285	25%	13
2014	Buffalo	14/14	102	65	37	6.0	2.5	1	0	0	0	7	2	0	0	805	74%	1
2015	Buffalo	11/11	57	42	15	4.0	1.0	0			0	4	0	0		728	67%	1
2016	Philadelphia	16/16	99	67	32	7.0	2.0	1	28	28	0	5	2	1		990	97%	3
Totals		73/54	343	222	121	20.0	5.5	2	28	28	0	17	4	2	0			28

			2	016	GAM	E-BY	-GA	ME S	TA	ſIST	ICS					
Date	Орр	W/L	GP/GS	S	Α	TT	Sac	Hur	Int	Yds	Lg	KD	FF	FR	Snaps	Pct
Sep 11	Cle	W	1/1	4	1	5	0.0	0	0			0	0	0	51	100%
Sep 19	at Chi	W	1/1	1	0	1	0.0	0	1	28	28	1	0	0	50	96%
Sep 25	Pit	W	1/1	4	0	4	0.0	0	0			0	0	0	56	93%
Oct 9	at Det	L	1/1	5	1	6	0.0	0	0			0	0	1	48	79%
Oct 16	at Was	L	1/1	2	7	9	0.0	0	0			1	0	0	74	100%
Oct 23	Min	W	1/1	6	2	8	1.0	1	0			1	0	0	76	100%
Oct 30	at Dal	L	1/1	5	2	7	0.0	0	0			0	0	0	77	99%
Nov 6	at NYG	L	1/1	5	2	7	0.0	0	0			1	0	0	64	100%
Nov 13	Atl	W	1/1	3	1	4	0.0	0	0			1	0	0	47	94%
Nov 20	at Sea	L	1/1	6	1	7	0.0	0	0			0	0	0	66	99%
Nov 28	GB	L	1/1	7	4	11	0.0	0	0			0	0	0	71	100%
Dec 4	at Cin	L	1/1	4	1	5	0.0	0	0			0	1	0	61	95%
Dec 11	Was	L	1/1	2	1	3	0.0	0	0			0	0	0	47	98%
Dec 18	at Bal	L	1/1	3	1	4	1.0	1	0			0	1	0	57	98%
Dec 22	NYG	W	1/1	9	5	14	0.0	0	0			0	0	0	89	100%
Jan 1	Dal	W	1/1	1	3	4	0.0	0	0			0	0	0	56	100%
Totals			16/16	67	32	99	2.0	2	1	28	28	5	2	1	990	<b>97</b> %

C	AREE	R HIGHS
Tackles	14	12/22/16 vs. NYG
Sacks	1.5	9/28/14 at Hou.



#### PERSONAL

- Was a consensus five-star prospect and earned *Parade* All-American honors after finishing his career at Wakulla High School (Crawfordville, FL) with over 430 tackles and 20 sacks
- As a senior in 2007, earned first-team 3A All-State honors and was named the *Tallahassee Democrat* All-Big Bend Defensive Player of the Year after compiling 145 tackles, eight sacks and four interceptions. Was also a finalist for the 2008 U.S. Army Player of the Year Award and earned a spot in the U.S. Army All-American Bowl
- Graduated from Florida State in December 2011 with a degree in social science

#### 2015 HIGHLIGHTS (WITH BUFFALO)

- Started all 11 games that he played and totaled 57 tackles (42 solo), including four TFLs, one sack and four passes defensed
- His 57 tackles marked the fourth-highest total on the team before he sustained an ankle injury vs. KC (11/29) and missed the remainder of the season
- Tied a season high with eight tackles (seven solo), including two for a loss, and a pass defensed against NYG (10/4)
- Notched a team-high eight tackles (seven solo), one sack and two QB hits in a season-opening victory vs. Ind. (9/13)

#### 2014 HIGHLIGHTS (WITH BUFFALO)

- Had a career year while playing under current Eagles defensive coordinator Jim Schwartz. Started all 14 games in which he played and set career highs in tackles (102), tackles for loss (six), sacks (2.5), QB hits (six), passes defensed (seven) and forced fumbles (two). Also recorded the first INT of his career
- Notched 12 tackles (9 solo), the 2nd-highest single-game total of his career, and added a sack and PBU vs. Cle. (11/30).
- Tallied 11 total takedowns for the second time in three weeks, contributing 10 solo tackles, a pass defensed and a forced fumble in a win at NYJ (10/26).
- Recorded 11 tackles (seven solo) vs. NE (10/12)
- Posted a career-high 1.5 sacks at Hou. (9/28). Also snagged the first interception of his career when he picked off Texans QB Ryan Fitzpatrick on the first play of the second half
- Notched a season-high 13 tackles vs. SD (9/21)


#### 2013 HIGHLIGHTS (WITH BUFFALO)

- Played in all 16 games (two starts) and compiled 38 tackles (21 solo). Posted a career-high 13 special teams tackles
- Made his second start of the year in the season finale at NE (12/29) and recorded a season-high nine tackles

## **56 DE | BRYAN BRAMAN**

#### Height: 6-5 Weight: 241

Date Of Birth: May 4, 1987 Hometown: Spokane, WA HS: Shadle Park (Spokane, WA) College: West Texas A&M NFL Experience: 6th Year Acquired: FA (Hou) 2014 Draft Pick: Undrafted



### 2016 EAGLES SPECIAL TEAMS SNAP LEADERS

- 1. Bryan Braman ..... 362 (82%)
- 2. Chris Maragos ..... 361 (82%)
- 3. Najee Goode ...... 292 (66%)

### 2015 EAGLES Special teams Snap leaders

- 1. Bryan Braman..... 428 (86%)
- 2. Trey Burton ...... 420 (84%)
- 3. Chris Maragos..... 387 (77%)
- 4. Najee Goode...... 349 (70%)
- 5. E.J. Biggers ...... 302 (60%)

### THREE-STEP DROP

Hobbies: Spending time with his daughter, Blakely Talent he'd like to have: Ability to play the guitar and piano If he could play another sport what team/position: Decathlete, Team USA If he could be any superhero, he would be: Superman His most interesting man in the world: Stephen Hawking Best player he has faced: Jason Peters in practice Three items needed on deserted island: A knife, a pot and flint First jersey: Gary Payton, Seattle Supersonics Funniest Eagle: Jon Dorenbos Favorite athletes growing up: Brett Favre and Reggie White

#### <sup>11</sup>He's a war-daddy, man. When I think special teams, I think Bryan Braman. He's all out on every play.<sup>11</sup>

#### - Eagles Punter Donnie Jones

Bryan Braman originally signed with the Houston Texans as a rookie free agent in 2011 and has emerged as a proven force on special teams over the course of his career. Braman signed a two-year deal with the Eagles prior to the 2014 season and signed a one-year extension in the 2015 offseason. Braman has served as a "core four" special teams player with the Eagles, providing leadership on a unit that has accounted for 12 touchdowns from 2014-16.

#### **CAREER HIGHLIGHTS**

- Has 54 special teams tackles in 98 career games
- Was named a Pro Bowl alternate and to USA Today's All-Joe Team in 2012 after leading the Texans with 16 special teams tackles and notching a franchise-best two blocked punts
- Blocked a Pat McAfee punt in the second quarter vs. Ind. (12/16/12) and ran it back 8 yards for his first-career touchdown

#### 2016 HIGHLIGHTS

- Tallied his 50th career special teams tackle in a win vs. Min. (10/23) and helped block for WR Josh Huff as he returned a kickoff 98 yards for a touchdown. Huff's return touchdown marked the first time in franchise history that the Eagles returned kickoffs for touchdowns in back-to-back games
- Paved the way for Eagles RB Wendell Smallwood to return a kick for a touchdown at Was. (10/16)
- Recorded his first special teams tackle of the season in a Week 3 win vs. Pit. (9/25)

#### BIRDSEED

- Prior to landing his first NFL job as a rookie free agent with the Houston Texans in 2011, Braman thought his football career was over. "After I got kicked out of Idaho, I was making concrete railroad ties for a year, just back-breaking work. It was tough." Braman went to West Texas A&M in 2009 after a two-year stint at Long Beach City College. He originally went to Idaho, where he was a redshirt freshman in 2006. "The bottom line is I was just immature and got caught up in bad things. It was an eye-opening experience for me and really forced me to grow up. I think going through that ultimately made me a better person. I'm so much more appreciative of everything I have now."
- Claims to get his size from his late grandfather, Ivan Cecil Braman, a WWII veteran who was a whopping 7-foot-4 and 360 pounds
- Was heavily recruited out of Shadle Park (WA) H.S. as a standout track star. Competed in the 4x100 relay, high jump, long jump and javelin. Has considered training for the javelin following his football career and would love to have the chance to throw in the Olympics for Team USA

## **56 DE | BRYAN BRAMAN**

	BRAMAN'S CAREER STATISTICS																	
				T	ACKLES	;			PASS	DEFE	NSE		F	UMBL	ES	DEF SNAPS		ST
Year	Team	GP/GS	Total	Solo	Asst	TFL	Sacks	Int	Yards	Lg	TD	KD	FF	FR	Yards	Played	Pct	Т
2011	Houston	16/0	1	0	1	1.0	0.5	0	0		0	0	0	1	0	NA	NA	7
2012	Houston	14/0	6	4	2	0.0	0.0	0	0		0	0	0	0	0	61	6%	16
2013	Houston	16/0	0	0	0	0.0	0.0	0	0		0	0	0	0	0	17	2%	8
2014	Philadelphia	16/0	0	0	0	0.0	0.0	0	0		0	0	0	0	0	9	1%	8
2015	Philadelphia	16/0	1	1	0	1.0	1.0	0	0		0	0	0	0	0	15	1%	7
2016	Philadelphia	16/0	0	0	0	0.0	0.0	0	0		0	0	0	0	0	3	0%	6
Totals		94/0	8	5	3	2.0	1.5	0	0		0	0	0	1	0			52
							PLA	YOFF	S									
2011	Houston	2/0	0	0	0	0.0	0.0	0	0		0	0	0	0	0	NA	NA	1
2012	Houston	2/0	0	0	0	0.0	0.0	0	0		0	0	0	0	0	0	0%	1
Totals		4/0	0	0	0	0.0	0.0	0	0		0	0	0	0	0			2
					ADI	DITON	AL CA	REEF	R STAT	ISTIC	cs _							

Touchdowns: (1) - Blocked a Pat McAfee punt and returned it 8 yards vs. Ind. (12/16/12)

Blocked Punts: (3) - 2014 [at GB - 11/16 (Tim Masthay]]; 2012 [vs. GB - 10/14 (T. Masthay]], [vs. Ind. - 12/16 (Pat McAfee)]

Special Teams Fumble Recoveries: (1) - 2015 vs. Buf. (12/13)

	2016 GAME-BY-GAME STATISTICS												
Date	Орр	W/L	GP/GS	S	Α	TT	Sac	Hur	KD	FF	FR	Snaps	Pct
Sep 11	Cle	W	1/0	0	0	0	0.0	0	0	0	0	1	2%
Sep 19	at Chi	W	1/0	0	0	0	0.0	0	0	0	0	0	0%
Sep 25	Pit	W	1/0	0	0	0	0.0	0	0	0	0	0	0%
Oct 9	at Det	L	1/0	0	0	0	0.0	0	0	0	0	0	0%
Oct 16	at Was	L	1/0	0	0	0	0.0	0	0	0	0	0	0%
Oct 23	Min	W	1/0	0	0	0	0.0	0	0	0	0	0	0%
Oct 30	at Dal	L	1/0	0	0	0	0.0	0	0	0	0	0	0%
Nov 6	at NYG	L	1/0	0	0	0	0.0	0	0	0	0	0	0%
Nov 13	Atl	W	1/0	0	0	0	0.0	0	0	0	0	0	0%
Nov 20	at Sea	L	1/0	0	0	0	0.0	0	0	0	0	0	0%
Nov 28	GB	L	1/0	0	0	0	0.0	0	0	0	0	0	0%
Dec 4	at Cin	L	1/0	0	0	0	0.0	0	0	0	0	0	0%
Dec 11	Was	L	1/0	0	0	0	0.0	0	0	0	0	0	0%
Dec 18	at Bal	L	1/0	0	0	0	0.0	0	0	0	0	0	0%
Dec 22	NYG	W	1/0	0	0	0	0.0	0	0	0	0	0	0%
Jan 1	Dal	W	1/0	0	0	0	0.0	0	0	0	0	2	4%
Totals			16/0	0	0	0	0.0	0	0	0	0	3	0%

C		R HIGHS
Tackles	2	2x - 12/10/12 at NE
Sacks	1.0	10/11/15 vs. NO



#### **BIRDSEED - Cont.**

- While at Long Beach City College (2007-08), modeled for *Abercrombie & Fitch* and did casting calls in L.A.
- Is interested in pursuing a degree in business management following his playing career

#### PERSONAL

- Was a standout defensive end and track athlete at Shadle Park (WA) High School. Was a two-star recruit according to *Rivals.com*
- Began playing football in 7th grade for the Shaw Jaguars
- Has a daughter, Blakely
- Son of Tina Braman-Fields and Robert Dire. Has two sisters, Alyssa and Marissa

#### 2015 HIGHLIGHTS

- Played a team-high 428 snaps on special teams, contributing on 86 percent of special teams plays
- Recovered a muffed punt in the second quarter of a win vs. Buf. (12/13). Following the fumble recovery, QB Sam Bradford connected with WR Nelson Agholor for a 53-yard touchdown to give the Eagles a 14-7 lead. Also tied for the team lead in the contest with two special teams tackles
- Was part of a punt return unit that scored two touchdowns in a 35-28 win at NE (12/6), generating scores off of a blocked punt and a return. Also notched a hit on Patriots QB Tom Brady
- Led the team with three special teams tackles vs. Mia. (11/15)
- Recorded the first full-sack of his career when he dropped Saints QB Drew Brees for an 11-yard loss in a win vs. NO (10/11)

## 79 G BRANDON BROOKS

#### Height: 6-5 Weight: 335

Date Of Birth: August 19, 1989 Hometown: Milwaukee, WI HS: Riverside University (Milwaukee, WI) College: Miami (Ohio) NFL Experience: 5th Year Acquired: FA (Hou) 2016 Draft Pick: D3b-12 (76th overall) by Houston <sup>14</sup> Big, strong, athletic, road grater-type, nasty mentality and demeanor. He's a guy that can get out on the perimeter and run. He's smart. He has all the things that you look for in a guard... He's a leader and a guy that has a lot of games under his belt.<sup>11</sup>

#### - Eagles Head Coach Doug Pederson

Originally a third-round draft pick of the Houston Texans in 2012, Brandon Brooks signed a five-year contract with the Eagles as a free agent during the 2016 offseason. Brooks spent the first four years of his career with the Texans and appeared in 53 games with 45 starts -- 44 at RG and 1 at LG -- including playoffs. A four-year letterman at Miami University (Ohio), Brooks played in 45 games and made 41 starts for the RedHawks and was a three-time All-Mid Conference second-team selection.

#### BIRDSEED

- Brandon took up football at the age of 12 when he played tight end and middle linebacker for the RIverside Tigers. He cites his former neighbor, Jarrod Johnson, as the biggest influence on his football career. Johnson, a former offensive linemen himself, played with the San Diego Chargers, the Pittsburgh Steelers and the Sacramento Surge of the World League. The two still talk to this day
- An avid fan of Wisconsin sports, Brandon's favorite teams growing up were the Green Bay Packers, Milwaukee Brewers and Milwaukee Bucks. His favorite athletes as a kid were Ray Allen, Sam Cassell, Brett Favre, Ahman Green and Glenn Robinson. The first jersey he ever owned was a Ray Allen Bucks jersey. If he could play another professional sport, he would want to be a pitcher for the Brewers

#### **INJURY REPORT**

• Was inactive vs. GB (11/28) and vs. Was. (12/11) due to an illness

		BROOKS' CAREER SERVICE													
	F	Regular Seaso	n	Playoffs											
	Year	Team	GP/GS	Year	Team	GP/GS									
-	2012	Houston	6/0	2012	Houston	2/0									
	2013	Houston	15/15	2015	Houston	1/1									
	2014	Houston	15/15	Totals		3/1									
	2015	Houston	14/14	Starts by position: 2013: 15 at											
te	2016	Philadelphia	14/14	RG; <b>2014:</b> 15 at RG, <b>2015:</b> 13 at											
	Totals		64/58	RG, 1 at LG (1 at RG in playoffs),											

**2016:** 14 at RG <u>First NFL game</u>: 11/22/12 at Det. <u>First NFL start</u>: 9/9/13 at SD

### COLLEGE ACCOLADES

2011: 2nd-team All-MAC East-West Shrine Game 2010: 2nd-team All-MAC 2009: 2nd-team All-MAC 2008: RedHawks Freshman of the Year

### THREE-STEP DROP

#### First jersey: Ray Allen (Milwaukee Bucks)

If he could be any superhero: Deadpool, The Flash or Wolverine Player he models his game after: Larry Allen Best players he has faced: Geno Atkins and Ndamukong Suh First job: Worked on the grounds crew at Miami: Landscaped & poured concrete Hobbies: Golfing, reading, continuing his education Biggest pet peeve: When people talk during TV shows Favorite Halloween costume: The Black Ranger from *Power Rangers* Favorite three throwback jerseys: Reggie White (Eagles), Satchel Paige and George Gervin Favorite books: *Zero to One* by Peter Thiel, *Outliers* by Malcolm Gladwell

- and The Road to Character by David Brooks
- Favorite Philadelphia restaurant: Ralph's Italian Restaurant

## **33** CB RON BROOKS

VITALS

Height: 5-10 Weight: 190

Date Of Birth: October 16, 1988 Hometown: Irving, TX HS: MacArthur (Irving, TX) College: LSU NFL Experience: 5th Year Acquired: FA (Buf) 2016 Draft Pick: D4b-12 (124th overall) by Buffalo

### NOTABLE LSU SECONDARY TEAMMATES IN THE NFL

<u>Player</u>	<u>Team</u>
Morris Claiborne	Cowboys
Jalen Collins	Falcons
Tyrann Mathieu	Cardinals
Patrick Peterson	Cardinals
Eric Reid	49ers
Tharold Simon	Seahawks

### THREE-STEP Drop

If he could play another sport, what team/position: Outfield, NY Yankees Three favorite throwback jerseys: Jerry Rice, 49ers; Warren Moon, Oilers; Fred Taylor, Jaguars

- Left starstruck: While in attendance for Beyonce's June 2016 concert at Lincoln Financial Field
- Biggest pet peeve: Ignorance
- Nickname: Hollywood
- Pet: A blue nose pitbull named Jaxx
- Favorite meal: Tamales
- A unique favorite meal: Raw spaghetti
- Favorite movies: Paid In Full, Shottas
- Favorite TV show: Swamp People
- Favorite music: Hip-hop, R&B and Gospel

#### He has great speed and he's violent at the point of attack. He can play inside, can play outside...He's been a gunner and a jammer. He'll be one of your fastest guys down on kickoffs.<sup>11</sup> - LSU Head Coach Les Miles

A five-year veteran, Ron Brooks signed a three-year contract with the Eagles in the 2016 offseason after spending the first four years of his career with the Buffalo Bills. Originally a fourth-round pick of the Bills in the 2012 NFL Draft, Brooks appeared in 47 games with three starts for Buffalo, racking up 46 tackles and seven passes defensed. Also a key contributor on special teams, Brooks compiled 29 special teams tackles.

#### BIRDSEED

- During his tenure in Buffalo, served as the Bills' ambassador during Domestic Violence Awareness Month. Brooks has embraced this designation with great pride and plans on getting involved in similar advocacy efforts with the Eagles
- His father, Anthony Brooks, played college football at Texas A&M Commerce and spent the 1993 season on the active roster for the Chicago Bears
- Entered the NFL in 2012 with Eagles teammate LB Nigel Bradham when the pair of defenders were drafted by the Buffalo Bills in the fourth round. In the 2016 offseason, Brooks and Bradham signed contracts with the Eagles one day apart
- Was roommates with Eagles DT Bennie Logan at LSU

#### 2016 HIGHLIGHTS

• Scooped up his first-career fumble recovery in a road win at Chi. (9/19) after DT Bennie Logan stripped the ball loose from Bears RB Jeremy Langford in the fourth quarter. The forced turnover ignited a 6-play, 46-yard Eagles drive that resulted in a Ryan Mathews rushing TD

#### **INJURY REPORT**

• Was placed on Injured Reserve on 10/24 after rupturing his right quad tendon vs. Min. (10/23)

#### PERSONAL

- Claims that RB Steven Jackson is the best player he has ever lined up against. In fact, his "welcome to the NFL" moment took place late in his rookie season when he had back-to-back matchups with Jackson and RB Marshawn Lynch. "I've never seen guys as big as those two," said Brooks
- In college, worked a side job as an EKG technician at a local hospital
- In his spare time, enjoys being active, spending time with his family and playing Call of Duty on PS4
- Is a devoted family man who has created a tradition of going on annual vacations with his loved ones. They most recently embarked on a getaway to Montego Bay
- Grew up watching the likes of Jerry Rice, Emmitt Smith and Troy Aikman. Is currently a fan of LeBron James and Steph Curry

	BROOKS' CAREER STATISTICS																	
			TACKLES						PASS	NSE		FUMBLES			DEF SNAPS		ST	
Year	Team	GP/GS	Total	Solo	Asst	TFL	Sacks	Int	Yards	Lg	TD	KD	FF	FR	Yards	Played	Pct	Т
2012	Buffalo	9/2	13	12	1	0.0	0.0	0	0		0	4	0	0	0	161	27%	7
2013	Buffalo	11/0	4	3	1	0.0	0.0	0	0		0	0	0	0	0	42	5%	5
2014	Buffalo	14/1	24	22	2	2.0	0.0	0	0		0	1	0	0	0	145	15%	10
2015	Buffalo	13/0	5	5	0	1.0	0.0	0	0		0	2	0	0	0	52	6%	7
2016	Philadelphia	6/5	18	11	7	0.0	0.0	0	0		0	2	0	1	0	235	63%	1
Totals		53/8	64	53	11	3.0	0.0	0	0		0	9	0	1	0			30

#### 2016 GAME-BY-GAME STATISTICS

Date	Орр	W/L	GP/GS	S	Α	TT	Sac	Hur	Int	Yds	Lg	KD	FF	FR	Snaps	Pct
Sep 11	Cle	W	1/1	0	1	1	0.0	0	0	0		1	0	0	38	73%
Sep 19	at Chi	W	1/1	5	0	5	0.0	0	0	0		1	0	1	42	81%
Sep 25	Pit	W	1/1	0	4	4	0.0	0	0	0		0	0	0	58	97%
Oct 9	at Det	L	1/1	2	1	3	0.0	0	0	0		0	0	0	38	62%
Oct 16	at Was	L	1/0	4	0	4	0.0	0	0	0		0	0	0	52	70%
Oct 23	Min	W	1/1	0	1	1	0.0	0	0	0		0	0	0	7	9%
PLACED ON INJURED RESERVE (RUPTURED RIGHT QUAD) ON 10/24/16																
Totals			6/5	11	7	18	0.0	0	0	0		2	0	1	235	63%

#### **PERSONAL - Cont.**

- A dual-threat quarterback at MacArthur High School (TX), was named the District 7-5A MVP as a senior in 2006 after rushing for 1,264 yards and 19 touchdowns, while adding 882 yards and nine touchdowns through the air
- Was *Scout.com*'s No. 7-ranked wide receiver and earned a spot in the U.S. Army All-American Bowl following his senior season
- Compiled 43 receptions for 778 yards and 13 touchdowns as a junior wide receiver in 2006
- The son of Anthony and Lolette Brooks and the brother of Jazzmyn and Kaelyn. His mother is an insurance claims adjuster for MetLife
- Has a daughter, Rylan Kaelyn
- Majored in general studies at LSU

#### 2015 HIGHLIGHTS (WITH BUFFALO)

- Played in 13 games, seeing most of his game action on special teams. Tallied five tackles and two pass breakups on defense, while tying for third on the team with seven special teams tackles
- Notched a season-high five tackles and two passes defensed in a 16-6 win vs. Dal. (12/27)

#### 2014 HIGHLIGHTS (WITH BUFFALO)

- Played in 14 games with one start and compiled a career-high 24 tackles and one pass defensed. Also logged a career-high 10 tackles on special teams, marking the second-highest total on the team
- Started the final contest of the year at NE (12/28) and tied his career high with nine tackles in the Bills' 17-9 victory
- Logged seven tackles, marking the third-highest total of his career, at Oak. (12/21)

#### 2013 HIGHLIGHTS (WITH BUFFALO)

- Appeared in 11 games and recorded four tackles on defense and five tackles on special teams
- Recorded three tackles and a quarterback hit in the season opener vs. NE (9/8), but sustained a foot injury that sidelined him for the following five contests

#### 2012 HIGHLIGHTS (WITH BUFFALO)

- Began the season on Injured Reserve Designated for Return with a foot injury, but returned in early November and went on to play in nine games with two starts. Made 13 tackles and four passes defensed in his rookie campaign
- Made the first start of his NFL career vs. Jax. (12/2) and notched a career-high nine tackles and a career-high three passes defensed in the Bills' 34-18 victory over the Jaguars

#### COLLEGE HIGHLIGHTS

- Played in all 53 games for the LSU Tigers from 2008-11 and made three starts. Finished his collegiate career with 90 tack-les, including 12.5 for a loss, 5.5 sacks and three interceptions, all of which he returned for touchdowns. Also notched 10 pass breakups, five forced fumbles and four fumble recoveries
- As a senior in 2011, recorded 30 tackles, including 6.5 for a loss, and set career highs in sacks (3.5), pass breakups (six), interceptions (two) and fumble recoveries (three)
- Was named the SEC Defensive Player of the Week after returning an interception 46 yards for a touchdown and adding four tackles, one sack, a forced fumble and a fumble recovery in a 52-3 win at Ole Miss (11/19/11). The pick-six came on Ole Miss' third play of the game and gave LSU an early 7-0 lead
- Notched an interception return for a touchdown when he picked off a pass vs. Auburn (10/22/11) and returned it 28 yards for a score
- Played in all 13 games as a junior in 2010 and logged a career-high 33 tackles. Also notched two sacks, three pass breakups, a forced fumble and the first interception of his career

## **29 S TERRENCE BROOKS**

Pirente ?

Height: 5-11 VITALS Weight: 200 Date Of Birth: March 2, 1992 Hometown: Dunnellon, FL HS: Dunnellon College: Florida State NFL Experience: 3rd Year Acquired: W-Bal-16 Draft Pick: D3a-14 (79th overall) by Baltimore



CBSSports.com All-America First Team SI.com All-America Honorable Mention All-ACC First Team (Coaches) All-ACC Second Team (Media) Originally a third-round draft pick of the Baltimore Ravens in 2014, Terrence Brooks was claimed off waivers by the Eagles on Sept. 4, 2016. Brooks appeared in 23 games in his first two seasons with the Ravens and totaled 26 tackles and three passes defensed. Prior to entering the NFL, Brooks played four seasons for the Florida State Seminoles and totaled 127 tackles, 15 passes defensed and five INTs in 48 games. As a senior in 2013, Brooks was part of the No. 1 pass defense in the nation and helped the Seminoles win the BCS National Championship.

#### 2016 HIGHLIGHTS

- Tied for the team lead with two forced fumbles
- Recorded the first INT of his career when he picked off Giants QB Eli Manning on the very last play to clinch the win vs. NYG (12/22). Also dislodged the ball from Giants PR Dwayne Harris in the second quarter on special teams and led the unit with two special teams tackles
- Stripped the ball loose on the opening kickoff at Dal. (10/30), the first forced fumble of his career

#### **INJURY REPORT**

• Suffered a hamstring injury at NYG (11/6) and was rendered inactive at Sea. (11/20) and vs. Atl. (11/13)

#### 2015 HIGHLIGHTS (WITH BALTIMORE)

- Played in 12 games and totaled seven tackles (six solo) and one pass defensed
- Notched five tackles (all solo) vs. Cle. (10/11)
- Recorded his first two tackles of the season vs. Cin. (9/27)

#### 2014 HIGHLIGHTS (WITH BALTIMORE)

- Finished his rookie campaign with 19 tackles (16 solo), two passes defensed and a fumble recovery. Sustained a season-ending knee injury and was placed on Injured Reserve on 12/17
- Set a single-game career high with six tackles (five solo) vs. Atl. (10/19)
- Logged three tackles, a pass defensed and a fumble recovery at Ind. (10/5)
- Saw his first career action on defense vs. Car. (9/28) and recorded two solo tackles

#### COLLEGE HIGHLIGHTS

- Appeared in 48 contests (27 starts) at Florida State and finished his four-year career with 127 tackles (89 solo), 15 passes defensed, five INTs, three forced fumbles, one fumble recovery and a sack
- Made the transition from FS to SS as a senior in 2013 and helped lead the Seminoles to a BCS National Championship title. That season, the Florida State pass defense was ranked No. 1 in the nation after surrendering just 156.6 passing yards per game. Garnered first-team All-American honors from *CBSSports.com* after starting all 13 games and totaling 56 tackles and two INTs
- Started all 14 games at FS as a junior in 2012 and finished the season with 52 tackles (38 solo), two INTs and four passes defensed. Also added a forced fumble and a fumble recovery

# **29** S TERRENCE BROOKS

	BROOKS' CAREER STATISTICS																	
	TACKLES         PASS DEFENSE         FUMBLES         DEF SNAPS         S															ST		
Year	Team	GP/GS	Total	Solo	Asst	TFL	Sacks	Int	Yards	Lg	TD	KD	FF	FR	Yards	Played	Pct	Т
2014	Baltimore	11/0	19	16	3	NA	0.0	0	0		0	2	0	1	0	234	22%	0
2015	Baltimore	12/0	7	6	1	NA	0.0	0	0		0	1	0	0	0	65	6%	1
2016	Philadelphia	11/0	0	0	0	NA	0.0	1	6	6	0	1	0	0	0	3	0%	5
Totals	Totals 34/0 26 22 4 NA 0.0 1 6 6 0 4 0 1 0 6														6			
Spacial	Tooms Force		oc. (2)	2014 (2)												•		

Special Teams Forced Fumbles: (2) - 2016 (2)

			2	016 (	GAM	E-BY	-GA	MES	TA	<b>IIST</b>	ICS					
Date	Орр	W/L	GP/GS	S	Α	TT	Sac	Hur	Int	Yds	Lg	KD	FF	FR	Snaps	Pct
Sep 11	Cle	W	0/0						IN	ACTIV	/E					
Sep 19	at Chi	W	1/0	0	0	0	0.0	0	0	0		0	0	0	0	0%
Sep 25	Pit	W	1/0	0	0	0	0.0	0	0	0		0	0	0	0	0%
Oct 9	at Det	L	0/0						IN	ACTIV	/E					
Oct 16	at Was	L	1/0	0	0	0	0.0	0	0	0		0	0	0	0	0%
Oct 23	Min	W	0/0		INACTIVE											
Oct 30	at Dal	L	1/0	0	0 0 0 0.0 0 0 0 0 0 0 0 0%											
Nov 6	at NYG	L	1/0	0	0	0	0.0	0	0	0		0	0	0	0	0%
Nov 13	Atl	W	0/0					INAC	TIVE	(HAN	1STR	ING)				
Nov 20	at Sea	L	0/0					INAC	TIVE	(HAN	1STR	ING)				
Nov 28	GB	L	1/0	0	0	0	0.0	0	0	0		0	0	0	0	0%
Dec 4	at Cin	L	1/0	0	0	0	0.0	0	0	0		0	0	0	0	0%
Dec 11	Was	L	1/0	0	0	0	0.0	0	0	0		0	0	0	0	0%
Dec 18	at Bal	L	1/0	0	0	0	0.0	0	0	0		0	0	0	0	0%
Dec 22	NYG	W	1/0	0	0	0	0.0	0	1	6	6	1	0	0	3	3%
Jan 1	Dal	W	1/0	0	0	0	0.0	0	0	0	0	0	0	0	0	0%
Totals			11/0	0	0	0	0.0	0	1	6	6	1	0	0	3	0%

	CAR	EER HIGHS
Tackles	6	(10/19/14 vs. Atl.)
INTs	1	(12/22/16 vs. NYG)
PDs	1	(4x - 12/22/16 vs. NYG)

### PERSONAL

- Played CB and WR at Dunnellon (FL) High School and earned All-County first-team honors on defense
- Majored in sports administration at Florida State
- Has a son named Carter

### **INJURY HISTORY**

• Suffered a hamstring injury at NYG (11/6/16) and was rendered inactive at Sea. (11/20/16) and vs. Atl. (11/13/16)

#### TRANSACTIONS

- 2014 Drafted by BAL in 3rd round
- 12/17/14 Placed on Injured Reserve (knee)
- 9/3/16 Waived by BAL
- 9/4/16 Acquired off waivers by PHI

# 47 TE TREY BURTON

Height: 6-3

Weight: 235

# VITALS

Date Of Birth: October 29, 1991 Hometown: Venice, FL HS: Venice College: Florida NFL Experience: 3rd Year Acquired: RFA (2014) Draft Pick: Undrafted

# 2015 EAGLES SPECIAL TEAMS TACKLES

- 1. Trey Burton ..... 19
- 2. Chris Maragos ..... 16
- 3. Najee Goode ..... 12

# FLORIDA SINGLE-GAME RANKINGS

#### **RUSHING TDS**

#### **POINTS IN A GAME (NON KICKER)**

- 1. Trey Burton (vs. Kentucky, 9/25/10)....36
- 2. Tim Tebow (at S. Carolina, 11/10/07)...30
- 3t. Many others tied with ......24

# THREE-STEP DROP

Desired talent: Being in a church choir

Dinner guest: His grandfather, John McClintock, who passed away when he was in high school

Player he models his game after: James Casey

Best player he has lined up against: Jordan Hicks in practice

First jersey: Dan Marino, Miami Dolphins

What he'd be doing if not in football: Financial advisor

- Funniest Eagle: Jordan Matthews
- Favorite Philly restaurants: Mixto and Prime Stache
- Favorite musicians: Lindsey Seals, Lecrae and Andy Mineo
- Favorite book: Crazy Love by Francis Chan

"Trey brings you the rare combination of a special teams player: He brings you the speed, he has the agility, he plays with the aggressiveness and he has the athletic ability. That's what you want out of your special teams players."

- Former Eagles LB and Pro Bowl Special Teamer Ike Reese

A versatile threat in the collegiate ranks, Trey Burton originally signed with the Eagles as a rookie free agent during the 2014 offseason. Burton has been a key member of the Eagles special teams units over the past three seasons, recording a blocked punt, blocked punt return TD, forced fumble and fumble recovery. Also led the unit with 19 tackles in 2015.

### BIRDSEED

- Works out during the offseason with teammate Nelson Agholor and his brother, Clay Burton, at the Performance Compound in Tampa, FL
- Went on a mission trip to Africa in summer 2012 and lists future trips as an item on his bucket list
- Has a great appreciation for Philadelphia's history and enjoys exploring the city in his free time. "I was never exposed to anything like this when I was growing up," explains Burton
- Claims the biggest influences on his life were a trio of mentors: his late grandfather, John McClintock, and two of his high school coaches, John Peacock and Larry Shannon. Trey grew up without a father in his life and these three men helped fill that void. "They kept me going in the right direction," said Burton. "I didn't have a father growing up, so they were my father figures through high school. If I ever needed anything or need anything to this day, I can always go to them and ask for anything."
- Burton's athleticism runs in his bloodlines, as his grandfather, Lawrence Burton, was the seventh-overall selection in the 1975 NFL Draft and also sprinted for Team USA in the 1972 Summer Olympics in Munich. Lawrence split time with New Orleans and San Diego during a five-year NFL career, hauling in 44 catches for 804 yards and seven TDs. Additionally, he placed fourth for the United States in Munich in the 200-meter final
- Runs a summer football camp in his hometown of Venice, FL
- As the son of a single mother, Trey hopes to get involved in charities that focus on helping children who grow up without fathers

## 2016 HIGHLIGHTS

- Forced the first fumble of his career when he stripped the ball loose from Ravens KR Chris Moore on a kick return in the second quarter at Bal. (12/18)
- Made his first-career NFL start at Was. (10/16)
- Hauled in his first-career TD off a 2-yard pass from QB Carson Wentz in the third quarter at Chi. (9/19). Also totaled career highs with five receptions for 49 yards in the Monday night win

# 47 TE | TREY BURTON

	BURTON'S CAREER STATISTICS														
				RE	CEIVII	NG		OFF S	NAPS	ST					
Year	Team	GP/GS	No	Yds	Avg	Lg	TD	No	Pct	Т					
2014	Philadelphia	15/0	0	0			0	6	1%	7					
2015															
2016	2016 Philadelphia 15/4 37 327 8.8 32 1 331 29% 7														
Totals	Totals 46/4 40 381 9.5 43 1 33														
	ADDI	<b>FIONA</b>	L CA	REE	R ST	ATIS	STIC	S							
Blocked	<b>d Punt:</b> (1) - 20	14 (at SI	F - 9/	'28 [Ar	ndy Le	e])									
Special	Teams Forced	Fumble	es: (1	) - 20′	6 (1)										
Special	Teams Fumbl	e Recov	eries	:(1)-	2016	(1)									
Touchd	owns: (1) - 201	4 (27-yd	l bloc	ked p	unt re	t. at	NYG	- 12/2	8)						
Rushing	Rushing: (5-10-4Lg) - 2014 (5-10-4Lg)														
INJU	INJURY REPORT														
• Was	rendered ina	ctive wi	th a	calf i	njury	vs. (	Cle. (	9/11)							

## 2015 HIGHLIGHTS

- Finished the season with a team-high 19 special teams tackles, which is tied for the highest total by an Eagle in the regular season since 2009
- Notched two special teams tackles at NE (12/6) and was part of a unit that scored TDs on a blocked punt and an 83-yard return
- Notched the first two receptions of his career at Det. (11/26), including a 43-yarder in the first quarter that set up a 2-yard TD catch by TE Brent Celek
- Recorded a team-high two special teams tackles at Dal. (11/8), at Car. (10/25) and at Was. (10/4)
- Tied for the team lead with two special teams tackles at Det. (11/26), vs. NO (10/11) and at Atl. (9/14)

## 2014 HIGHLIGHTS

- Earned a spot on the PFWA All-Rookie team as a special teamer
- Had seven tackles on special teams on the season, including a game-high three vs. Was. (9/21)
- Returned a blocked punt 27 yards for the first touchdown of his career at NYG (12/28). The punt was blocked by James Casey
- Filled in at running back for an injured Darren Sproles vs. NYG (10/12) and rushed five times for 10 yards
- Blocked an Andy Lee punt in the end zone at SF (9/28) that was recovered for a touchdown by teammate Brad Smith. It was the first blocked punt for a TD by the Eagles since 1992

### PERSONAL

- He and his wife, Yesenia, have a daughter, Ariella, and a son, Jaxon
- Son of Cindy Burton and has two brothers, Clay Burton and Jake MacFarland. Clay also played collegiately at Florida and went to training camp with the Buffalo Bills in 2015
- Passed for 1,876 yards with 18 TDs and only one INT while adding 821 yards and 22 TDs on the ground for Venice (FL) High School in 2009. Earned FSWA 5A All-State First-Team honors
- Named to the 2008 FSWA 5A All-State first team and named Team MVP and All-Area first team as a junior. Completed 80 of 133 passes for 1,399 and 12 TDs along with 919 yards and 24 TDs on the ground
- Also played basketball and ran track in high school
- Began playing football at 5 years old for the Venice Vikings
- Graduated from Florida with a degree in family, youth and community science

#### 2016 GAME-BY-GAME STATISTICS

	-		-		RE	SNA	SNAPS							
Date	Орр	W/L	GP/GS	No	Yds	Avg	Lg	TD	No	Pct				
Sep 11	Cle	W	0/0			INACT	IVE (C	4LF)						
Sep 19	at Chi	W	1/0	5	49	9.8	14	1	31	43%				
Sep 25	Pit	W	1/0	2	19	9.5	16	0	33	51%				
Oct 9	at Det	L	1/0	1	5	5.0	5	0	11	18%				
Oct 16	at Was	L	1/1	1	7	7.0	7	0	9	17%				
Oct 23	Min	W	1/0	0	0	0.0	0	0	13	22%				
Oct 30	at Dal	L	1/0	1	6	6.0	6	0	12	15%				
Nov 6	at NYG	L	1/0	3	55	18.3	32	0	17	23%				
Nov 13	Atl	W	1/0	0	0	0.0	0	0	9	11%				
Nov 20	at Sea	L	1/1	1	14	14.0	14	0	7	9%				
Nov 28	GB	L	1/1	3	10	3.3	9	0	19	32%				
Dec 4	at Cin	L	1/0	5	53	10.6	15	0	53	66%				
Dec 11	Was	L	1/0	7	65	9.3	16	0	37	47%				
Dec 18	at Bal	L	1/1	2	2	1.0	1	0	22	25%				
Dec 22	NYG	W	1/0	1	3	3.0	3	0	16	29%				
Jan 1	Dal	W	1/0	5	39	7.8	12	0	42	55%				
Totals			15/4	37	327	8.8	32	1	331	<b>29</b> %				

	CAREI	ER HIGHS
Receptions	7	(12/11/16 vs. Was.)
Yards	65	(12/11/16 vs. Was.)
Long	43	(11/26/15 at Det.)
TDs	(9/19/16 at Chi.)	

## **COLLEGE HIGHLIGHTS**

- Appeared in 50 games (29 starts) during his collegiate tenure, finishing his career with 720 rushing yards and 16 touchdowns on 141 carries and 107 catches for 976 yards and four touchdowns
- As a senior captain in 2013, tallied 38 receptions for 445 yards and a touchdown as a full-time wide receiver
- Appeared in 12 games (four starts) as a junior, registering 190 yards and two TDs on 29 carries and 18 catches for 172 yards and a TD
- Joined Chris Rainey as the only Gators to score both a rushing and receiving TD in the same game as a sophomore in 2010. Finished the season with 19 catches for 149 yards and one TD, while adding 125 yards and three touchdowns on 37 carries
- Named to the 2010 SEC All-Freshman Team and was named SEC Freshman Player of the Week twice during the 2010 season. Also earned a place on the 2010 SEC Academic Honor Roll
- Saw action at quarterback, fullback, tight end, wide receiver and on kick coverage while starting 11 games as a freshman in 2010. Recorded a team-high 11 rushing touchdowns on 75 carries and also led the Gators with 12 total touchdowns
- Ranked third among Florida freshmen in school history with 12 total TDs and second with 11 rushing TDs, trailing only Emmitt Smith
- Scored six touchdowns (five rushing, one receiving) in a single game against Kentucky (9/25/10), despite only touching the ball 10 times. Was only the fourth player in SEC history to score 36 or more points in a single game

# 22 CB NOLAN CARROLL

VITALS

Weight: 205 Date Of Birth: January 18, 1987 Hometown: Green Cove Springs, FL HS: Clay (Green Cove Springs, FL) College: Maryland NFL Experience: 7th Year Acquired: FA (Mia) 2014 Draft Pick: D5a-10 (145th overall) by Miami

Height: 6-1

## 2016 EAGLES DEFENSIVE LEADERS PASSES DEFENSED

- 1. Leodis McKelvin ......20
- 2. Nolan Carroll .....14
- 3. Malcolm Jenkins ......13

# **THREE-STEP DROP**

Best player he's ever lined up against: WR Randy Moss Collects: Football cards Nicknames: "Nole" and "Bigs"

If he could play another sport, what team/position: Right forward, Real Madrid Three items desired on deserted island: 10 gallons of water, nice tent, food Favorite musician: Kevin Gates

Favorite personal sports moment: Breaking the high school record in the 4x100 relay and making it to the state tournament

- Favorite teams growing up: Miami Dolphins and Jacksonville Jaguars
- Favorite meal: Barbeque chicken

Favorite TV show: Dexter

Favorite movie: Big Trouble in Little China

A long and athletic corner, Nolan Carroll re-signed with the Eagles on a one-year deal during the 2016 offseason. Carroll registered career highs in tackles (54) and passes defensed (15) in 2015, but was placed on Injured Reserve on 11/27/15 after suffering a broken right ankle on Thanksgiving Day at Det. (11/26/15). In 2016, Carroll rebounded from his injury to start all 16 games for the first time in his career. A native of Green Cove Springs, FL, Carroll was a fouryear letterman and team captain at Maryland.

#### BIRDSEED

- Claims the biggest influence on his career is his high school coach Ron Riddle. Said Carroll: "He had me in gym class and pretty much convinced my mom to let me play football. I wasn't allowed to play until my sophomore year of high school. I owe so much to Coach Riddle"
- Was originally recruited to Maryland as a receiver. Said Carroll: "I liked receiver, but I've always considered myself a defensive guy. I've always had that mindset. I basically begged to play corner"
- One of Carroll's favorite hobbies is restoring old cars. His most prized possession is a 1972 Cutlass. "I bought it my rookie year and have been working on it ever since," said Carroll. "It's almost where I want it to be"

#### 2016 HIGHLIGHTS

- Started all 16 games for the first time in his career and set a career high with 63 tackles. Finished second on the defense with 14 passes defensed
- Tallied two solo tackles and his first forced fumble of the season in Week 17 vs. Dal. (1/1)
- Recorded a season-high nine tackles (all solo) in a 24-19 win vs. NYG (12/22), marking the secondhighest single-game total of his career. Also notched two passes defensed, including a key fourth-down breakup in Eagles' territory with less than two minutes remaining in regulation on a pass intended for Giants WR Sterling Shepard
- Notched his first interception of the season at NYG (11/6) when he wrestled a pass away from Giants WR Odell Beckham Jr. in the fourth quarter. Added four tackles and a pass breakup
- Logged three tackles and two passes defensed at Dal. (10/30)
- Compiled a then-season-high seven tackles (six solo) and led the defense with two passes defensed vs. Min. (10/23). Helped limit the Vikings to just 189 net passing yards
- Recorded four tackles (three solo) at Was. (10/16)
- Tied for the team lead with three passes defensed in a 34-3 win vs. Pit. (9/25)
- After his 2015 campaign was cut short due to a season-ending ankle injury, returned to the field and started at CB in the 2016 season opener vs. Cle. (9/11). Tallied two solo tackles and a team-high two passes defensed in the victory

### **INJURY REPORT**

• Sustained a concussion in the second quarter vs. Atl. (11/13) and did not return to the game

# CB | NOLAN CARROLL

	CARROLL'S CAREER STATISTICS																	
				T	ACKLES	;			PASS	DEFE	NSE		FU	JMBL	ES	DEF SI	NAPS	ST
Year	Team	GP/GS	Total	Solo	Asst	TFL	Sacks	Int	Yards	Lg	TD	KD	FF	FR	Yards	Played	Pct	Т
2010	Miami	13/1	1	1	0	0.0	0.0	1	1	1	0	2	0	0	0	NA	NA	3
2011	Miami	15/3	26	23	3	0.0	0.0	1	0	0	0	4	0	0	0	NA	NA	6
2012	012 Miami 14/10 47 41 6 2.0 1.0 0 0 0 5 1 0 0 641 57%															4		
2013	Miami	16/12	46	43	3	2.0	2.0	3	24	24	0	11	0	0	0	794	69%	1
2014	Philadelphia	16/1	26	24	2	0.0	0.0	0	0		0	5	0	0	0	369	32%	11
2015	Philadelphia	11/11	54	39	15	1.0	0.0	2	18	17t	1	15	0	0	0	757	62%	2
2016	016 Philadelphia 16/16 63 48 15 2.0 0.0 1 0 0 14 1 0 0 910 89% 0															0		
Totals	otals 101/54 263 219 44 7.0 3.0 8 43 24 1 56 2 0 0 27																	
					ADD	DITION	IAL CA	REE	R STAT	ISTI	CS							

Kickoff Returns: (29-700) - 2014 (2-45, long of 24); 2010 (27-655, long of 46)

Special Teams Fumble Recoveries: (1) - 2014 (1)

			2	016 (	GAM	E-BY	-GA	ME S	TAT	<b>FIST</b>	ICS					
Date	Орр	W/L	GP/GS	S	Α	TT	Sac	Hur	Int	Yds	Lg	KD	FF	FR	Snaps	Pct
Sep 11	Cle	W	1/1	2	0	2	0.0	0	0	0		2	0	0	51	98%
Sep 19	at Chi	W	1/1	2	1	3	0.0	0	0	0		0	0	0	51	98%
Sep 25	Pit	W	1/1	2	1	3	0.0	0	0	0		3	0	0	60	100%
Oct 9	at Det	L	1/1	3	0	3	0.0	0	0	0		0	0	0	61	100%
Oct 16	at Was	L	1/1	3	1	4	0.0	0	0	0		0	0	0	68	92%
Oct 23	Min	W	1/1	6	1	7	0.0	0	0	0		2	0	0	75	99%
Oct 30	at Dal	L	1/1	2	1	3	0.0	0	0	0		2	0	0	78	100%
Nov 6	at NYG	L	1/1	3	1	4	0.0	0	1	0	0	1	0	0	54	84%
Nov 13	Atl	W	1/1	1	1	2	0.0	0	0	0		0	0	0	23	46%
Nov 20	at Sea	L	1/1	6	0	6	0.0	0	0	0		2	0	0	54	81%
Nov 28	GB	L	1/1	1	3	4	0.0	0	0	0		0	0	0	67	94%
Dec 4	at Cin	L	1/1	2	1	3	0.0	0	0	0		0	0	0	51	80%
Dec 11	Was	L	1/1	4	2	6	0.0	0	0	0		0	0	0	47	98%
Dec 18	at Bal	L	1/1	0	2	2	0.0	0	0	0		0	0	0	48	83%
Dec 22	NYG	W	1/1	9	0	9	0.0	0	0	0		2	0	0	66	74%
Jan 1	Dal	W	1/1	2	0	2	0.0	0	0	0		0	1	0	56	100%
Totals			16/16	48	15	63	0.0	0	1	0	0	14	1	0	910	<b>89</b> %

C		ER HIGHS
Tackles	10	11/4/12 at Ind.
Sacks	1.0	3x - 12/22/13 at Buf.
INTs	1	8x - 11/6/16 at NYG
KDs	4	11/24/13 vs. Car.
FFs	1	2x - 1/1/17 vs. Dal.

тс	DUCHDO	WNS (1)
Touchdown	Date	Opponent
17-yd Int. ret.	10/19/15	vs. NYG (QB Eli Manning)



#### PERSONAL

- Has a son, Nolan III. Has a pet bulldog named Prime
- Son of Nolan and Jennifer Carroll. Has a younger brother, Necho, and a younger sister, Nyckie
- During the offseason, works out in Florida with other NFL stars, including Jets WR Brandon Mashall, Vikings QB Teddy Bridgewater, Bills TE Charles Clay, Bears WR Alshon Jeffrey and Buccaneers WR Mike Evans
- Attended Clay High School in Green Cove Springs, FL, where he was a three-year starter at wide receiver and helped his team to district titles in each of his last two seasons. Also lettered in soccer and track
- Prior to his 2015 interception return touchdown vs. NYG, last scored a touchdown as a receiver at Clay High School
- Graduated with a bachelor's degree in family science
- Twitter: **@CarrollCity**; Instagram: **@carrollcity**

#### 2015 HIGHLIGHTS

- Led the team in pass breakups (15) and ranked second in interceptions (two) before being placed on Injured Reserve (ankle) following Week 12. Despite the shortened season, set single-season career highs in tackles (54) and passes defensed
- Tallied three pass breakups vs. Mia. (11/15)
- Notched seven tackles and three passes defensed at Dal. (11/8)
- Recorded an interception in his second-straight contest, ripping the ball away from Panthers WR Ted Ginn Jr. in midair at Car. (10/25). Also added eight tackles, including a TFL
- Picked off Giants QB Eli Manning and returned the interception 17 yards for a touchdown in the first quarter vs. NYG (10/19). The touchdown was the Eagles first pick-six since CB Bradley Fletcher accomplished the feat on 11/10/14 vs. Car. and was Carroll's first TD since he was a WR in high school
- Broke up two passes and added five tackles in a win at NYJ (9/27)

# **87 TE BRENT CELEK**

Height: 6-4

Weight: 255

# VITALS

Date Of Birth: January 25, 1985 Hometown: Cincinnati, OH HS: LaSalle (Cincinnati, OH) College: Cincinnati NFL Experience: 10th Year Draft Pick: D5b-07 (162nd overall) by Philadelphia

# LONGEST CURRENT TENURED ATHLETES IN PHILADELPHIA

Jon Dorenbos (Eagles) Dec 2006 Brent Celek (Eagles) Sept 2007 Claude Giroux (Flyers) Feb 2008 Jason Peters (Eagles) Sept 2009

# EAGLES ALL-TIME LEADERS IN RECEPTIONS

1. Harold Carmichael	589
2. Pete Retzlaff	452
3. Brian Westbrook	426
4. Brent Celek	385
5. Pete Pihos	373
6. Keith Byars	371
7. Mike Quick	363
8. DeSean Jackson	356

# THREE-STEP DROP

Favorite businessperson: Elon Musk

Bucket list: Driving in a NASCAR race

First jerseys: Charles Woodson, Michigan and Jerome Bettis, Steelers If he could play another sport, what team/position: Center, Cleveland Cavaliers

First job: A janitor in his uncle's motorcycle shop

Favorite musician: Guordan Banks

Favorite TV show: Nature documentaries narrated by David Attenborough

## <sup>1</sup>I love players that sacrifice their personal statistics for the team and Celek leads the Eagles in that category.<sup>11</sup>

#### - ESPN analyst Jon Gruden

One of the toughest and most reliable players in team history, Brent Celek does it all from the tight end position. He is a big target in the passing game, a relentless blocker and an unquestioned leader on the squad. Despite not being invited to the NFL Scouting Combine, Celek went on to become a 5th round pick in 2007 and developed into one of the most productive Eagle tight ends ever. He has also ingrained himself within the Philadelphia community with his philanthropic work and business acumen. After inking a new deal in 2016, Celek is signed through 2018.

## **CAREER HIGHLIGHTS**

- Produced one of the most prolific seasons by an Eagles tight end in 2009, setting career highs in receptions (76), yards (971) and TDs (eight). These numbers were the second-highest single-season totals in team history in all three categories among tight ends. In addition, his yards and touchdown totals ranked fourth among all NFL tight ends
- Set a franchise playoff record with 10 catches, (83 yards and two TDs) in the NFC Championship game on 1/18/09 at Ari. His two TD receptions tied a team postseason record (Chad Lewis, Fred Barnett, Harold Carmichael)
- With 157 receiving yards vs. the Ravens on 9/16/12, Celek recorded the second-highest yardage output by a tight end in franchise history behind Pete Retzlaff's 204 yards vs. Was. on 11/14/65

### BIRDSEED

• Founded in 2010, Celek's Take Flight Foundation has a primary goal of providing seriously ill and physically challenged children throughout Greater Philadelphia with daily support and life-changing experiences. For more information, log on to **brentcelek.org** 



- Aimed to help fund the preservation of select National parks **REVISIT** by donating 25% of profits, Celek's REVISIT partners with local designers and artisans to offer a fine line of goods, accessories and jewelry at **revisitproducts.com**
- Located on the cobblestone block of Front and Chestnut in Philadelphia, Celek's restaurant, Prime Stache, offers an



extensive American bistro style menu and carefully selected craft beer and cocktails. **primestache.com** 

• In 2014, Celek became the first NFL player to ever be named to *Philadelphia Business Journal's* "40 under 40" for his success in his multiple business ventures

# **TE | BRENT CELEK**

	CELEK'S CAREER STATISTICS												
				RE	CEIVIN	G		OFF S	<b>NAPS</b>				
Year	Team	GP/GS	No	Yds	Avg	Lg	TD	No	Pct				
2007	Philadelphia	16/4	16	178	11.1	29	1	NA	NA				
2008	Philadelphia	16/7	27	318	11.8	44	1	NA	NA				
2009	Philadelphia	16/15	76	971	12.8	47t	8	NA	NA				
2010	Philadelphia	16/15	42	511	12.2	65t	4	NA	NA				
2011	Philadelphia	16/16	62	811	13.1	73	5	NA	NA				
2012	Philadelphia	15/14	57	684	12.0	34	1	862	76%				
2013	Philadelphia	16/15	32	502	15.7	42	6	845	77%				
2014	Philadelphia	16/15	32	340	10.6	37	1	815	69%				
2015	Philadelphia	16/13	27	398	14.7	60	3	603	52%				
2016	Philadelphia	16/8	14	155	11.1	24	0	439	39%				
Totals		159/122	385	4868	12.6	73	30						
			PLA	YOFFS	;								
2008	Philadelphia	3/3	19	151	7.9	31t	3	NA	NA				
2009	Philadelphia	1/1	3	59	19.7	26	0	NA	NA				
2010	Philadelphia	1/1	2	25	12.5	16	0	NA	NA				
2013	Philadelphia	1/1	2	16	8.0	24	0	41	71%				

	100-Y	ARD RECEIVING GAI	MES (8)	
Yds	Date	Opponent	Rec.	TDs
157	9/16/12	vs. Baltimore (W)	8	0
156	12/18/11	vs. N.Y. Jets (W)	5	1
134	11/15/15	vs. Miami (L)	4	0
131	11/2/08	at Seattle (W)	6	0
121	12/27/09	vs. Denver (W)	4	1
116	11/10/14	vs. Carolina (W)	5	0
104	9/27/09	vs. Kansas City (W)	8	1
104	9/20/09	vs. New Orleans (L)	8	0

### BIRDSEED - Cont.

- Admits getting snubbed for the combine in 2007 was a huge motivating factor for him. Said Celek: "It ticked me off, to be honest. I thought I would be drafted higher, but it just lit a fire under me that I will always carry."
- A friend of die-hard Eagles fan and CSNBC's Mad Money host Jim Cramer, the two met for the first time for dinner in 2009 and have regularly talked about football and finance ever since
- Acquired his desire to invest and research business ventures during his college classes at Cincinnati. "I would often get bored in class and sometimes just log onto the internet during class to research companies." ... Not much has changed today as Celek uses Flip Board to keep up with all the latest news and trends in business, style, entrepreneurship, architecture and design
- Brent's No. 1 fan is his grandfather, Ed, and vice versa. "We've been very close from when he was little on up," Ed said. Brent gave his grandfather the ball from his first touchdown catch in 2007. In fact, Prime Stache, contains a photo of Ed with a mustache on the menu

### 2016 GAME-BY-GAME STATISTICS

						JIAI				2010 CAME-BI-CAME STATISTICS													
					RE	CEIVIN	G		SNAPS														
Date	Орр	W/L	GP/GS	No	Yds	Avg	Lg	TD	No	Pct													
Sep 11	Cle	W	1/0	1	11	11.0	11	0	38	49%													
Sep 19	at Chi	W	1/1	0	0	0.0	0	0	53	74%													
Sep 25	Pit	W	1/1	3	61	20.3	24	0	45	69%													
Oct 9	at Det	L	1/0	0	0	0.0	0	0	23	38%													
Oct 16	at Was	L	1/1	0	0	0.0	0	0	13	25%													
Oct 23	Min	W	1/1	1	7	7.0	7	0	28	48%													
Oct 30	at Dal	L	1/0	0	0	0.0	0	0	23	29%													
Nov 6	at NYG	L	1/0	0	0	0.0	0	0	21	28%													
Nov 13	Atl	W	1/0	1	9	9.0	9	0	28	35%													
Nov 20	at Sea	L	1/0	1	19	19.0	19	0	19	24%													
Nov 28	GB	L	1/1	0	0	0.0	0	0	20	34%													
Dec 4	at Cin	L	1/1	0	0	0.0	0	0	19	24%													
Dec 11	Was	L	1/1	2	7	3.5	9	0	30	38%													
Dec 18	at Bal	L	1/0	1	5	5.0	5	0	26	30%													
Dec 22	NYG	W	1/0	3	27	9.0	16	0	30	54%													
Jan 1	Dal	W	1/1	1	9	9.0	9	0	23	30%													
Totals			16/8	14	155	11.1	24	0	439	<b>39</b> %													

CAREER HIGHS												
Receptions	10	(12/28/10 vs. Min.)										
	10	(1/18/09 at Ari., NFC-C)										
Yards	157	(9/16/12 vs. Bal.)										
Long	73	(12/18/11 vs. NYJ)										
TDs	2	(1/18/09 at Ari., NFC-C)										
	1	(30x - 11/26/15 at Det)										

#### PERSONAL

- He and his wife, Celeste, reside in Philadelphia
- His parents, Steve and Debbie, own three hair salons and spas in Cincinnati named Paragon Salon
- Has two younger brothers, Garrett, who is a tight end for the San Francisco 49ers, and Tyler. Also has two younger sisters, Stephanie and Mackenzie.
- Brent and Garrett are one of eight brother combinations to both play in the NFL joining Keith and Kerry Cash, Daniel and Darren Fells, Billy and David Griggs ,Rob and Dan Gronkowski, Darryl and Gary Lewis, Ed and Irv Smith, and John and Mike Tice
- Grew up a fan of the Cincinnati Bengals as his family owned 10 season tickets. His favorite Bengal of all time is Boomer Esiason. Also enjoyed watching Notre Dame football
- Tries to model his game after one of the all-time great running backs. "I grew up watching Jerome Bettis and loved the way he played. He was a beast, the first guy never took him down. When I have the ball in my hands, I try to be like him. That's my mindset."
- Began playing football in the 2nd grade as a fullback for Our Lady of Visitation in Cincinnati
- Hobbies include reading murder mysteries and books regarding the stock market, as well as playing tennis and basketball
- Twitter: @BrentCelek; Instagram: @brentcelek
- A two-time all-district and all-league selection at LaSalle HS. Also lettered in track and field (shotput and discus)

# **DT | FLETCHER COX**

Height: 6-4

Weight: 310

# VITALS

Date Of Birth: December 13, 1990 Hometown: Yazoo City, MS HS: Yazoo City College: Mississippi State NFL Experience: 5th Year Draft Pick: D1-12 (12th overall) by Philadelphia

## MOST SACKS INTERIOR DL EAGLES HISTORY

Andy Harmon	39.5
Ken Clarke	32.5
Corey Simon	32.0
Jerome Brown	29.5
Fletcher Cox	28.5
Darwin Walker	27.5

## 2016 NFL SACK LEADERS DEFENSIVE TACKLES

Geno Atkins, Cin	9.0
Aaron Donald, LA	8.0
Gerald McCoy, TB	7.0
Leonard Williams, NYJ	7.0
Fletcher Cox, Phi	6.5
Nick Fairley, NO	6.5
Malik Jackson, Jax	6.5

# THREE-STEP DROP

If he could play another sport, what position/team: First baseman for the NY Yankees Three favorite throwback jerseys: Michael Jordan, Bulls; Ronnie Lott, 49ers; Ken Griffey, Jr., Reds Best player ever lined up against: Tyron Smith First jersey owned: LaDanian Tomlinson, Chargers Favorite athlete growing up: Jeremiah Trotter Nickname: Bug Eye Favorite meal: Mom's baked beans, mac and cheese,

#### grilled chicken and pork chops

## Pro Bowls: 2016, 2017

He's a difficult match up one-on-one; he plays the run well and he plays the pass well. You know, there's a reason we gave him all that money and it's not because he fits a certain scheme or anything else. He's just a really good player.<sup>11</sup> - Eagles D-coordinator Jim Schwartz

A powerful and disruptive force, two-time Pro Bowl selection Fletcher Cox has established himself as one of the league's best defensive players after the Eagles traded up three spots in the 2012 draft to take him with the 12th overall selection. Cox was named to the Pro Bowl in 2015 and 2106 after being named 2nd team All-Pro in 2014. He inked a lucrative, six-year contract extension on June 16, 2016 that will keep him in Philadelphia through 2022.

### **CAREER HIGHLIGHTS**

- Earned back-to-back Pro Bowl berths following the 2015 and 2016 seasons
- Named second-team All-Pro by The Associated Press in 2014 and 2015
- Voted by his teammates as the team's Ed Block Courage award winner in 2015
- Was named to PFWA's all-rookie team in 2012
- His 5.5 sacks in 2012 tied for team lead and tied for fifth among rookies and all NFL defensive tackles

### BIRDSEED

- Claims the biggest influence on his life and career is his late older brother, Shaddrick, who passed away during the 2015 offseason. Said Cox, "He was my father figure. I always looked up to him, especially for decision making. He always taught me about doing the right things and being successful in life. I try to emulate him every day. He taught me my love for cars"
- Also credits his high school guidance counselor, Christie Cater, and his late high school position coach, Kyle Wallace, for his success. "Coach Wallace picked me up every day for summer workouts. He pushed me to my limits"
- Grew up in a small town of Yazoo, MS, which has a population of less than 30,000 people. "It was a big adjustment for me," said Cox, whose graduating class was just 100 people
- Owns two pitbulls named Debow and Nina

## 2016 HIGHLIGHTS

- Recorded a sack of Joe Flacco as well as a fumble recovery that led to a TD at Bal. (12/18)
- Posted 1.5 sacks of Kirk Cousins vs. Was. (12/11)
- Recorded a sack of Matthew Stafford at Det. (10/9)
- Named NFC Defensive Player of the Month in September with 3 sacks and a forced fumble in 3 games
- Sacked Ben Roethlisberger twice and forced him to fumble once (recovered by Brandon Graham) as part of an eight-tackle effort vs. Pit. (9/25)
- Had a sack on opening day for 4th time in his 5 NFL seasons with a sack of Robert Griffin vs. Cle. (9/11)



# **DT | FLETCHER COX**

	COX'S CAREER STATISTICS																
TACKLE								PASS DEFENSE				FUMBLES			DEF SNAPS		
Year	Team	GP/GS	Total	Solo	Asst	TFL	Sacks	Int	Yards	Lg	TD	KD	FF	FR	Yards	Played	Pct
2012	Philadelphia	15/9	65	46	19	7.0	5.5	0	0		0	2	0	0	0	509	49%
2013	Philadelphia	16/16	66	44	22	1.0	3.0	0	0		0	3	0	1	3	882	73%
2014	Philadelphia	16/16	70	59	11	7.0	4.0	0	0		0	0	1	3	21	921	80%
2015	Philadelphia	16/16	104	80	24	16.5	9.5	0	0		0	0	3	2	0	983	81%
2016	Philadelphia	16/16	53	34	19	10.0	6.5	0	0		0	4	1	1	0	773	76%
Totals		79/73	358	263	95	41.5	28.5	0	0		0	9	5	7	24		
							PLAY	)FFS									
2013	Philadelphia	1/1	3	3	0	0.0	0.0	0	0		0	0	0	0	0	61	85%
Totals		1/1	3	3	0	0.0	0.0	0	0		0	0	0	0	0		

~

CAREER HIGHS									
Tackles	13	12/7/14 vs. Sea							
Sacks	3	10/11/15 vs. NO							
Forced Fumbles	2	10/11/15 vs. NO							

		=,									
	٦	TOUCHDOWNS									
	17-yard fu	mble return vs. Jax (9/7/14)									
	MULTI-SACK GAMES (5)										
Sacks	Date	Орр									
3.0	10/11/15	vs. New Orleans (W)									
2.0	9/25/16	vs. Pittsburgh (W)									
2.0	12/26/15	vs. Washington (L)									
1.5	12/11/16	vs. Washington (L)									
1.5	12/13/12	vs. Cincinnati (L)									



#### PERSONAL

- Son of Melissa Cox, who works at a Nissan dealership. His older brother, Shaddrick, passed away during the 2015 offseason. Has two sisters, Fantasia and Nakeia
- Played at Yazoo City HS (MS) and recorded 104 total tackles, including 10 sacks, as a senior. Also had one interception and a fumble recovery
- As a junior, notched 103 total tackles, including 11 sacks, and recorded two INTs, one of which he returned for a touchdown
- Also played basketball and participated in track in the second leg of the 4x100 team
- Began playing football at Woolfolk Middle School as a defensive end and guard
- Twitter: @fcoxx\_91; Instagram: @fcoxx\_91

# 2016 GAME-BY-GAME STATISTICS

Date	Орр	W/L	GP/GS	S	Α	TT	Sac	Hur	KD	FF	FR	Snaps	Pct
Sep 11	Cle	W	1/1	4	0	4	1.0	2	0	0	0	38	73%
Sep 19	at Chi	W	1/1	2	0	2	0.0	1	0	0	0	42	81%
Sep 25	Pit	W	1/1	6	2	8	2.0	3	0	1	0	41	68%
Oct 9	at Det	L	1/1	2	0	2	1.0	1	0	0	0	53	87%
Oct 16	at Was	L	1/1	0	0	0	0.0	3	0	0	0	55	74%
Oct 23	Min	W	1/1	2	3	5	0.0	2	0	0	0	54	71%
Oct 30	at Dal	L	1/1	3	2	5	0.0	2	0	0	0	64	82%
Nov 6	at NYG	L	1/1	3	2	5	0.0	0	1	0	0	50	78%
Nov 13	Atl	W	1/1	0	1	1	0.0	3	0	0	0	41	82%
Nov 20	at Sea	L	1/1	2	2	4	0.0	1	1	0	0	45	67%
Nov 28	GB	L	1/1	0	2	2	0.0	0	0	0	0	57	80%
Dec 4	at Cin	L	1/1	2	1	3	0.0	0	1	0	0	47	73%
Dec 11	Was	L	1/1	3	1	4	1.5	1	0	0	0	34	71%
Dec 18	at Bal	L	1/1	1	1	2	1.0	1	0	0	1	46	79%
Dec 22	NYG	W	1/1	1	2	3	0.0	1	1	0	0	66	74%
Jan 1	Dal	W	1/1	3	0	3	0.0	0	0	0	0	40	71%
Totals			16/16	34	19	53	6.5	21	4	1	1	773	76%

#### THE MECHANIC



One of Fletcher's passions off the field is fixing up old cars. In fact, he believes he'd most likely work as a mechanic if he wasn't playing football. "I didn't have a much a choice. It runs in the family,"said Cox, who now has his own drag racing team using a 1991 Ford Mustang drag radial which is driven by Shawn Ayers. The team competes in professional events around the country.

NFL PLAYER OF THE	EWEEK/MONTH HONORS
NFC Defensive Player of the Week	10/11/15 vs. New Orleans
NFC Defensive Player of the Month	September 2016

# 75 DE VINNY CURRY

Height: 6-3 Weight: 279

VITALS

Date Of Birth: June 30, 1988 Hometown: Neptune, NJ HS: Neptune College: Marshall NFL Experience: 5th Year Draft Pick: D2b-12 (59th overall) by Philadelphia



<u>Sacks</u>
22.0
20.5
13.5
11.0
10.5
9.0

## THREE-STEP DROP

Collects: Jordans (over 600 pairs) Biggest pet peeve: Clutter If he could play another sport, what team/position: PG, New York Knicks Three favorite throwback jerseys: Jerome Brown, Eagles; Allen Iverson, Sixers; Michael Jordan, Bulls Favorite Halloween costume: The Ultimate Warrior Hobbies: Fashion, bowling, watching movies Person he'd like to have dinner with: His mom First jobs: Stocking milk in a grocery store at 16 and washing dishes at a nursing home at 17 Favorite movie: *Friday* Favorite TV show: *Martin* Favorite quote: "To be the man, you gotta beat the man!" - Ric Flair Favorite meal: Crab

FF

4

45

4

5

4

A lifelong fan of the Philadelphia Eagles, Vinny Curry has emerged as a pass-rushing threat in the Eagles defensive line rotation, signing a five-year contract in 2016 that will keep him in Philadelphia through 2020. In 2014, Curry provided quality production off the bench as he set career highs in sacks (nine) and forced fumbles (four). Selected in the second round in 2012, Curry was named the 2011 Conference USA Defensive Player of the Year as a senior after posting 11 sacks, seven forced fumbles and 22 tackles for a loss.

#### BIRDSEED

- Wears No. 75 in remembrance of the 75 lives that were lost in the 1970 Marshall plane crash. "I want to show appreciation for what Marshall meant to me and the great tradition I was part of."
- Grieving the loss of a loved one is a distressing time for anyone and following up a tragic loss with an appearance in an emotionally-charged football game can be overwhelming. As challenging as it was, Vinny Curry did just that. On October 14, 2011, Curry attended his mother's funeral. On October 15, the very next day, he joined his Marshall teammates and defeated conference rival Rice at home, 24-20. Curry had arguably the greatest game of his career as he posted nine tackles, 3.5 sacks and a forced fumble. His performance earned him the FWAA/ Bronko Nagurski National Defensive Player of the Week award
- Has only been left starstruck once in his life. At WrestleMania 32, Curry had the rare opportunity to meet his childhood wrestling idol, Ric Flair



#### **2016 HIGHLIGHTS**

- Sacked Cowboys QB Mark Sanchez for a six-yard loss in the third quarter vs. Dal. (1/1)
- Registered a half sack of Seahawks QB Russell Wilson in the third quarter at Sea. (11/20)
- Brought down Lions QB Matthew Stafford at Det. (10/9) to notch his first sack of the season

### PERSONAL

- Grew up as a huge fan of the Eagles. "It all started with Ricky Watters. I originally wanted to play running back and he was my favorite player. After that, I just loved rooting for them, I have pictures and jerseys all over my house. It was such a special moment for me to get drafted by the team I've rooted for all my life."
- A standout performer at Neptune (NJ) High School who garnered first-team All-State, All-Shore, All-County and All-Conference honors. Was named team MVP and team captain at Neptune
- His pregame ritual consists of watching YouTube clips of great players. "I used to watch Warren Sapp, Jevon Kearse, Hugh Douglas; all those guys."
- Began playing football as a running back when he was 8, but quickly switched to the defensive side of the ball. Says his favorite part about playing the game is the excitement of making a big play in front of the crowd

# **DE VINNY CURRY**

	CURRY'S CAREER STATISTICS																
				Т	ACKLES	5			PASS	DEFE	NSE		FUMBLES			DEF SNAPS	
Year	Team	GP/GS	Total	Solo	Asst	TFL	Sacks	Int	Yards	Lg	TD	KD	FF	FR	Yards	Played	Pct
2012	Philadelphia	6/0	9	7	2	1.0	0.0	0	0		0	0	0	0	0	88	8%
2013	Philadelphia	14/0	21	17	4	1.0	4.0	0	0		0	5	0	0	0	317	26%
2014	Philadelphia	16/0	16	12	4	2.0	9.0	0	0		0	0	4	1	0	371	32%
2015	Philadelphia	16/0	26	16	10	4.5	3.5	0	0		0	0	0	0	0	427	35%
2016	Philadelphia	16/0	27	19	8	6.0	2.5	0	0		0	0	0	0	0	435	43%
Totals		68/0	99	71	28	14.5	19.0	0	0		0	5	4	1	0		
							PLAY	OFFS									
2013	Philadelphia	1/0	3	1	2	0.0	0.0	0	0		0	0	0	0	0	14	19%
Totals		1/0	3	1	2	0.0	0.0	0	0		0	0	0	0	0		

#### **PERSONAL - Cont.**

75

- In 2013, he and three of his teammates conducted a sports equipment drive to benefit the Neptune Township Recreation sports leagues
- In college, Curry spent much of his time visiting cancer patients at hospitals, particularly kids at children's hospitals. In 2013, he took part in a walk on Marshall's campus that raised awareness for Autism
- Would like to trade places with Diddy for a day and thinks that 50 Cent would be the ideal candidate to play him in a movie
- His Twitter handle is **@MrGetFlee99**, based off of his nickname "FLEE" which stands for "Fly Like Each and Every Day"
- Has several tattoos and regards the body art as a "timeline" of his life
- Son of Vincent Curry and Linda Jackson. His mother passed away during his senior year in college after a battle with liver cancer. His Aunt Ginja has been his guardian ever since. "She has been so supportive of me through all the tough times, and has always been there for me," said Curry of his aunt
- Has five siblings Shawanda Johnson, Thomas Jackson, Amanda Johnson, Jillisa Curry and Renea Unverzaght
- Graduated with a degree in general studies

#### **RIGHT PLACE, RIGHT TIME**

Curry grew up as a diehard Eagles fan and just so happened to be drafted the day before one of his favorite players, Brian Dawkins, retired as an Eagle. "I know most people say that the draft is the best day of their life, but growing up an Eagles fan and being blessed with the opportunity to see Dawkins retire and give a speech here, this has to be the best day of my life."



	CAREER HIGHS										
Tackles	6	(11/28/16 vs. GB)									
Sacks	2.0	(2x - 11/26/15 at Det.)									

		2	2016 G	AME	-BY-	GAM	E ST	ATIS	STIC	S			
Date	Орр	W/L	GP/GS	S	Α	TT	Sac	Hur	KD	FF	FR	Snaps	Pct
Sep 11	Cle	W	1/0	0	0	0	0.0	1	0	0	0	24	46%
Sep 19	at Chi	W	1/0	2	0	2	0.0	0	0	0	0	24	46%
Sep 25	Pit	W	1/0	0	0	0	0.0	2	0	0	0	26	43%
Oct 9	at Det	L	1/0	2	2	4	1.0	2	0	0	0	16	26%
Oct 16	at Was	L	1/0	1	1	2	0.0	1	0	0	0	31	42%
Oct 23	Min	W	1/0	0	0	0	0.0	1	0	0	0	41	54%
Oct 30	at Dal	L	1/0	0	0	0	0.0	0	0	0	0	32	41%
Nov 6	at NYG	L	1/0	2	1	3	0.0	0	0	0	0	30	47%
Nov 13	Atl	W	1/0	1	0	1	0.0	0	0	0	0	26	52%
Nov 20	at Sea	L	1/0	1	1	2	0.5	1	0	0	0	26	39%
Nov 28	GB	L	1/0	4	2	6	0.0	1	0	0	0	31	44%
Dec 4	at Cin	L	1/0	0	1	1	0.0	0	0	0	0	26	41%
Dec 11	Was	L	1/0	1	0	1	0.0	0	0	0	0	15	31%
Dec 18	at Bal	L	1/0	2	0	2	0.0	0	0	0	0	28	48%
Dec 22	NYG	W	1/0	1	0	1	0.0	1	0	0	0	34	38%
Jan 1	Dal	W	1/0	2	0	2	1.0	0	0	0	0	25	45%
			16/0	19	8	27	2.5	10	0	0	0	435	43%

#### **STYLIN' AND PROFILIN'**

When Curry isn't on the field chasing the quarterback or stuffing the run, he can be found watching his favorite pastime - professional wrestling. In fact, two items on his bucket list include becoming a WWE wrestler and competing at WrestleMania. In college, Curry even dressed up as his favorite all-time wrestler, Ric Flair, during a press conference.



## **QB** CHASE DANIEL 10

#### Height: 6-0 VITALS Weight: 225

Date Of Birth: October 7, 1986 Hometown: Southlake, TX HS: Carroll Senior (Southlake, TX) College: Missouri NFL Experience: 8th Year Acquired: FA (KC) 2016 **Draft Pick: Undrafted** 

# **COLLEGE AWARD** FINALIST

2008: Davey O'Brien Award **Draddy Trophy** Manning Award Maxwell Award Unitas Golden Arm Award Wuerffel Trophy 2007: Davey O'Brien Award **Heisman Trophy Manning Award** Walter Camp Award

#### MISSOURI NO. 1 CAREER BANKINGS Category **Career Total** 13.485

**Total Offense Passing Yards Touchdown Passes** Completions **Completion Pct.** 

## MISSOURI SINGLE-SEASON **RECORDS** (2008) Total

4.335

39

385

72.9

Category Passing Yards TD Passes Completions **Completion Pct.**  "I see the leadership ability that he has on and off the football field. I see how well he interacts with the football players. I see what he's done, not only in practice, but in limited game situations...His confidence level is extremely high. It's hard to explain unless you've been around someone for three years like I have. You have that trust and confidence in that individual. That's the level of trust that I have in Chase Daniel and the confidence that I have in him."

#### -Eagles Head Coach Doug Pederson

An eight-year NFL veteran, Chase Daniel signed with the Philadelphia Eagles as a free agent in the 2016 offseason after spending the previous three seasons with the Kansas City Chiefs. In Kansas City, Daniel worked closely with then-Chiefs offensive coordinator and current Eagles head coach Doug Pederson. A three-year starter at the University of Missouri, Daniel ranks as the school's all-time leader in passing yards (12,515), completions (1,094) and touchdown passes (101) and was named a Heisman Trophy finalist as a junior in 2007.

## CAREER HIGHLIGHTS

• Spent his first four years in the NFL with the New Orleans Saints, where he backed up Pro Bowl QB Drew Brees and won a Super Bowl in 2009

#### 2016 HIGHLIGHTS

• Played in his first game as an Eagle in Week 16 vs. NYG (12/22) when starting QB Carson Wentz was placed in the concussion protocol in the third quarter. Completed his only pass attempt for 16 yards and helped the Eagles offense reach the red zone

#### BIRDSEED

• In 2014 and 2015, Daniel and his wife, Hillary, partnered with Make A Wish Missouri to host the Kansas City Night of Wishes at Arrowhead Stadium. The

2014 event raised more MAKE WISH, than \$140,000 and helped grant the wishes

of 29 children, while proceeds from the 2015 event helped grant wishes for roughly 40 local children battling life-threatening medical conditions

#### THREE OF A KIND



During his time in New Orleans, Daniel served as the Saints' primary holder on field goals and extra points. For two seasons, he teamed up with former Southlake (TX) High School teammates LS Justin Drescher and K Garrett Hartley, to form the Saints kicker-holder-long snapper trio.

# THREE-STEP DROP

First job: Mowing lawns. "My dad made me mow our neighbors' lawns in order to earn my allowance"

Hobbies: Going to the movies with his wife and golfing

12.515

101

1.094

68.0

If he could play another sport: Center fielder, KC Royals or Texas Rangers Former H.S. teammates in NFL: Saints LS Justin Drescher, K Garrett Hartley Favorite athletes growing up: Brett Favre and Steve Young

Favorite meal: Tex-Mex

Favorite movies: Billy Madison and Happy Gilmore

Favorite TV shows: Homeland and House of Cards

Favorite guote: "Fear not, for I am with you." Since high school, has worn a cross necklace with that Bible verse engraved on its back

# **10 QB | CHASE DANIEL**

					D/	ANIEĽ	S CA	REE	ER S	TAT	ISTICS								
						l	PASSI	NG						RI	JSHIN	G		OFF SI	NAPS
Year	Team	GP/GS	Att	Cmp	Pct	Yds	Y/A	TD	Int	Lg	Sk/Yd	Rat	Att	Yds	Avg	Lg	TD	No	Pct
2009	New Orleans	0/0	0	0		0		0	0		0/0		0	0			0	NA	NA
2010	New Orleans	13/0	3	2	66.7	16	5.3	0	0	9	1/10	79.9	2	16	8.0	16	0	NA	NA
2011	New Orleans	16/0	5	4	80.0	29	5.8	0	0	14	0/0	90.8	3	-3	-1.0	-1	0	NA	NA
2012	2         New Orleans         16/0         1         100.0         10         10.0         0         10         0/0         108.3         3         17         5.7         19         0													13	1%				
2013	3       Kansas City       5/1       38       25       65.8       248       6.5       1       1       48       2/11       81.9       14       52       3.7       29       0       100       9%																		
2014	4 Kansas City 3/1 28 16 57.1 157 5.6 0 0 30 4/17 73.1 4 15 3.8 9 0 67 7%																		
2015	Kansas City	2/0	2	2	100.0	4	2.0	0	0	6	0/0	79.2	2	-2	-1.0	-1	0	13	1%
2016	Philadelphia	1/0	1	1	100.0	16	16.0	0	0	16	0/0	118.8	0	0			0	6	1%
Totals	tals 56/2 78 51 65.4 480 6.2 1 1 48 7/38 81.1 28 95 3.4 29 0																		
							PL	AYC	FFS	;									
2009	New Orleans	0/0	0	0		0		0	0		0/0		0	0			0	NA	NA
2010	New Orleans	1/0	0	0		0		0	0		0/0		0	0			0	NA	NA
2011	New Orleans	2/0	0	0		0		0	0		0/0		0	0			0	NA	NA
2013	Kansas City	0/0	0	0		0		0	0		0/0		0	0			0	0	0%
2015	Kansas City	1/0	0	0		0		0	0		0/0		2	-2	-1.0	-1	0	5	3%
Totals	otals 4/0 0 0 0 0 0 0/0 2 -2 -1.0 -1 0																		
	·				ADD	DITION	IAL C	AR	EER	STA	TISTIC	S							
Fumble	<b>s/Lost:</b> (1/0) - 2	2010 (1/0	)																

**2016 GAME-BY-GAME STATISTICS** PASSING RUSHING SNAPS Att Cmp Pct Yds Y/A Date Opp W/L GP/GS TD Int Lg Sack/Yds Rat Att Yds Avg Lg TD No Pct Sep 11 Cle W 0/0 DID NOT PLAY DID NOT PLAY at Chi W 0/0 Sep 19 Pit 0/0 Sep 25 W DID NOT PLAY Oct 9 at Det L 0/0 DID NOT PLAY 0/0 DID NOT PLAY Oct 16 at Was L Oct 23 Min W 0/0 DID NOT PLAY Oct 30 0/0 DID NOT PLAY at Dal L Nov 6 at NYG 0/0 DID NOT PLAY L 0/0 Nov 13 Atl W DID NOT PLAY Nov 20 at Sea L 0/0 DID NOT PLAY Nov 28 GB 0/0 DID NOT PLAY L 0/0 DID NOT PLAY Dec 4 at Cin L Was 0/0 DID NOT PLAY Dec 11 L DID NOT PLAY Dec 18 at Bal L 0/0 Dec 22 NYG W 1/0 1 1 100.0 16 16.0 0 0 16 0/0 118.8 0 11% 0 ------0 6 Jan 1 Dal W 0/0 DID NOT PLAY 0/0 118.8 Totals 1/0 1 1 100.0 16 16.0 0 0 16 0 0 0 6 1% -----

# 46 LS JON DORENBOS

#### Height: 6-0 VITALS Weight: 250

Date Of Birth: July 21, 1980 Hometown: Garden Grove, CA HS: Pacifica (Garden Grove, CA) College: UTEP NFL Experience: 14th Year

Acquired: FA 2006

**Draft Pick: Undrafted** 

## EAGLES CAREER SERVICE consecutive games played

 1. Jon Dorenbos, 2006-15
 162

 Harold Carmichael, 1972-83
 162

 3. Randy Logan, 1973-83
 159

THREE-STEP DROP

Talent He Would Like to Have: Rock star

**Book:** Leaders Eat Last by Simon Sinek

Favorite TV Show: The Good Wife

**Favorite Philly Restaurant: El Vez** 

emotional counseling from Joe Helder

**Guilty pleasure: Chick flicks** 

Meal: Cheese lasagna

Favorite App: ForeFlight

Would Like to Have Dinner With: America's Guest, Ray Pennacchia

Something People Don't Know About You: Seeks physical, spiritual and

Prized Possession: A Ziploc bag full of Jason Kelce's beard hair

Bucket List: Cruise the Caribbean in his own 300' yacht

#### Pro Bowls: 2010, 2015

After battling a tremendous amount of adversity early in life, Jon Dorenbos (pronounced DORN-boss) has carved out a successful career as a two-time Pro Bowl longsnapper. Originally signed by Buffalo as a rookie free agent in 2003, Dorenbos snapped for the Bills and the Titans before signing with Philadelphia in the latter half of the 2006 season. Since then, he has gone on to tie the team record for most consecutive games played, while earning a contract extension that will keep him in Philadelphia through 2019. Dorenbos, who endured the murder of his mother by his father at a young age, took up magic to help ease his mind throughout the tough times. In the offseason, he regularly performs as a motivational speaker and comedy magician.

#### **CAREER HIGHLIGHTS**

- Despite never running a 40-yard dash and never being recruited to play college football, has carved out a 14-year NFL career, while earning Pro Bowl selections following the 2009 and 2014 seasons "On an individual level, it was the coolest thing that ever happened to me," said Dorenbos. "To get that level of respect [from the coaches who voted] is really what it's all about."
- Selected as the Eagles nominee for the Walter Payton Man of the Year Award in 2016
- Tied Harold Carmichael for the Eagles record with 162 consecutive games played

#### BIRDSEED

• Advanced to the Finals on NBC's America's Got Talent in 2016, where he dazzled judges Mel B, Simon Cowell, Heidi Klum and Howie Mandel with a number of enthralling magic performances.



- His love for magic was born while he spent 1992 in foster care after personal tragedy struck his family. He met an older teenager who could do tricks and he fell in love with magic. "It was a time for me to be by myself, a way for me to pass time. I was at peace and I enjoyed it. I loved the coordination, and being obsessed with the fundamentals of what I was doing."
- Hit up his website **JonDorenbos.com** for bookings
- During the 2014 offseason, became a licensed pilot with the simple reasoning of "wanting to be able to fly myself to my shows around the country." He pilots various Cirrus aircrafts

	DOR	ENBOS	5' CA	REER	SERVICE		
	Regular Sea	son			Playoffs		
Year	Team	GP/GS	STT	Year	Team	GP/GS	STT
2003	Buffalo	16/0	0	2006	Philadelphia	2/0	0
2004	Buffalo	13/0	0	2008	Philadelphia	3/0	0
2005	Tennessee	9/0	0	2009	Philadelphia	1/0	0
2006	Tennessee	1/0	0	2010	Philadelphia	1/0	1
	Philadelphia	5/0	2	2013	Philadelphia	1/0	1
2007	Philadelphia	16/0	6	Totals		8/0	2
2008	Philadelphia	16/0	5	First NF	L game: 9/7/03	vs. NE	
2009	Philadelphia	16/0	4				
2010	Philadelphia	16/0	4				
2011	Philadelphia	16/0	4				
2012	Philadelphia	16/0	4				
2013	Philadelphia	16/0	2				
2014	Philadelphia	16/0	2				
2015	Philadelphia	16/0	6				
2016	Philadelphia	13/0	1	]			
Totals		201/0	40				

#### PERSONAL

- Served as an executive producer for a 2014 documentary titled Different Town alongside one his best friends, Steve Carlson. The musical journey follows the making of an album that spans nine countries. Along the way, Carlson met his eventual wife. The documentary won several awards at film festivals
- In addition to his careers as an NFL longsnapper and magician, he recently became a calf model contracts still pending
- Has performed magic in front of many famous musicians and athletes including Magic Johnson, Joe Montana, Dan Marino, Jim Kelly, Garth Brooks, Lindsay Lohan, Rascal Flatts and Dierks Bentley. Dorenbos collects their autographs on playing cards which he hangs up in the game room of his California home. "Having the opportunity to meet the people I've met through something I love doing, it's just an indescribable feeling."
- In 2008, captured a Mid-Atlantic Emmy Award for hosting *Inside the Eagles*, which aired on CSN Philadelphia via the Eagles Television Network
- Starred at Pacifica (CA) HS where he also played basketball and baseball. Earned all-league honors in both football and baseball. "Playing baseball and football in high school was literally the time of my life. I've never had more fun."
- Named the team's Ed Block Courage Award recipient in 2008. The award honors those NFL players who exemplify commitment to the principles of sportsmanship and courage and is given by a vote of the team for effort as well as individual performance
- Is proud to work with several charities including Garth Brooks' "Teammates for Kids" and Brian Moorman's "Punt Foundation," which strive to help children with terminal illnesses
- In the offseason, performs as a corporate motivational speaker and performer for companies such as Jackson Financial, ING Financial, Pioneer and the National FFA Organization

#### WING BOWL MAGIC



From 2013-15, Dorenbos served as "Commissioner" of one of Philadelphia's most popular events, Wing Bowl, which airs on the Eagles flagship radio station - 94WIP. In 2014, his teammate Jason Kelce was a contestant in the annual event that sells out the Wells Fargo Center.

- Is good friends with members of the comedy group "Broken Lizard" who wrote and produced the movie *Super Troopers*. Also had a guest appearance in their 2006 movie *Beerfest*
- Went to the Country Music Awards as a guest of the band Rascal Flatts in 2006
- Taught himself how to play the guitar. "While I was in Tennessee, I took lessons every Tuesday, but that didn't last long. I like to teach myself everything. I would give anything in the world to be a rock star. Even to be up on stage for one song, that would be the ultimate feeling for me."
- A big baseball fan growing up, idolized Ken Griffey, Jr. and Jay Buhner while rooting for the Seattle Mariners
- Was friends with a guy in high school who played third base for the Little League World Champions from Long Beach, CA
- Earned his degree from UTEP in business, with an emphasis in economics, finance and marketing
- Took up agriculture in 2015, turning the guest room of his South Philly condo into a compost heap
- Spent the 2015 offseason in Budapest, mastering his thumb and index finger coordination, hoping to eliminate all wasted motion in his attempt to apply 17 keys to a US standard-issue keychain in less than nine seconds
- Favorite athletes: Synchronized swimmers
- Resides in Huntington Beach, CA, during the offseason
- Has a sister, Kristina, who works in the neurological department at Creighton University in Omaha, NE, and a brother, Randy
- Would like to trade places with: Eagles assistant strength coach Keith "Fifty Shades Of" Gray
- Was a Dean's list and honor roll student in high school
- Full name: Jonathan Paul Dorenbos
- Twitter handle: @JonDorenbos

#### 2014 HIGHLIGHTS

• Earned his second-career Pro Bowl selection after snapping for rookie K Cody Parkey, who set an NFL rookie record with 150 points scored. Parkey's 150 points were also an Eagles' franchise record

#### 2013 HIGHLIGHTS

• Named the special teams captain of USA Football's 2013 All-Fundamental team, which honors 26 NFL players who exhibit exemplary football techniques for youth players to emulate

#### **2011 HIGHLIGHTS**

• Ranked third on the team with 123 special teams production points

# 86 TE ZACHERTZ

# VITALS

Weight: 250 Date Of Birth: November 10, 1990 Hometown: Danville, CA HS: Monte Vista (Danville, CA) College: Stanford NFL Experience: 4th Year Draft Pick: D2-13 (35th overall) by Philadelphia

Height: 6-5

# MOST CATCHES IN A SINGLE GAME (EAGLES HISTORY)

15

13

13

13

- 1. Zach Ertz (at Was. 12/20/14)
- 2t. Brian Westbrook (vs. Dal. 11/4/07) 14 Don Loonev (at Was. 12/1/40) 14
- Don Looney (at Was. 12/1/40) 4t. Zach Ertz (vs. Dal. 1/1/17)
- Zach Ertz (vs. Was. 12/26/15)
  - Jeremy Maclin (at Atl. 9/18/11)

# 2016 NFL LEADERS

### **RECEPTIONS AMONG TIGHT ENDS**

1.	Dennis Pitta, Bal	86
2.	Travis Kelce, KC	85
3.	Kyle Rudolph, Min	83
4.	Greg Olsen, Car	80
5.	Zach Ertz, Phila	78
6.	Jason Witten. Dal	69

6. Jason Witten, Dal

## IN GREAT COMPANY MULTIPLE GAMES WITH 13+ CATCHES

AND 100+ YARDS BY A TE SINCE 1960 1. Jason Witten 4

ь.	Jasun Willen	4
2t.	Zach Ertz	3
	Kellen Winslow, Sr.	3
4.	Tony Gonzalez	2

<sup>14</sup>He was big and had a lot of athleticism. He thought he was a basketball player. After the first month, I told him, 'You have what the NFL is looking for. If you put in the time and effort you can play at the pro level.'<sup>11</sup>

#### -- Four-time Pro Bowl TE Brent Jones

Originally selected by the Eagles in the second round of the 2013 draft, Zach Ertz signed a five-year contract extension during the 2016 offseason that will keep him in Philadelphia through 2021. An athletic and intelligent target, Ertz developed into a reliable weapon in the Eagles offense as he led the team in all receiving categories in 2016

## **CAREER HIGHLIGHTS**

- Holds the franchise record with 15 receptions at Washington (12/20/14). In fact, owns three of the top six single-game reception totals in team history
- In addition, his 15-catch game was the 2nd most by a NFL tight end since 1950 (Jason Witten had 18 vs. NYG on 10/28/12)
- In 2016, his 78 catches were the 2nd most ever by an Eagles TE (Keith Jackson had 81 in 1988) and ranked 5th in NFL behind Dennis Pitta (86), Travis Kelce (85), Kyle Rudolph (83), and Greg Olsen (80)
- From November 1st through the end of the 2016 regular season, ranked 2nd in the NFL with 63 receptions behind only Packers WR Jordy Nelson (66)

## BIRDSEED

 He and his fiancée, Julie Johnston, a star defender on the US Women's National Soccer team, were engaged in 2016 at the Stanford baseball stadium, where they first met



- Played high school basketball with Phillies pitcher Mark Appel on a team that went 32-4 and lost in the NorCal finals. Ertz was a center and Appel was a small forward.
- Began playing football in the 7th grade for the T-Birds, a Pop Warner team in Danville. He played left tackle. "I hated it. I actually didn't play in the 8th grade. But my mom convinced me to play my freshman year of high school and the rest is history"
- Partners annually with Bringing Hope Home's Adopt-A-Family program during the holiday season and does all of a family's holiday shopping. He also hosts the family at a home game, where he hands out presents and gives a tour of the locker room

# THREE-STEP DROP

Talent he'd most like to have: The ability to read minds Bucket list: Skydiving Favorite musician: Jason Aldean

Favorite book: Lone Survivor

Favorite TV shows: Game of Thrones and Homeland

Favorite throwback jerseys: Randall Cunningham, Eagles;

Shaquille O'Neal, Magic; Nolan Ryan, Astros Biggest Pet Peeve: People talking about themselves Welcome to the NFL Moment: Seeing Michael Vick in a meeting

# **86 TE ZACHERTZ**

	EF	RTZ'S (	CARE	ER ST	ATIST	ICS						
				RE	CEIVIN	G		OFF S	NAPS			
Year	Team	GP/GS	No	Yds	Avg	Lg	TD	No	Pct			
2013	Philadelphia	16/3	36	469	13.0	38	4	450	41%			
2014	Philadelphia	16/5	58	702	12.1	35t	3	587	50%			
2015	Philadelphia	15/7	75	853	11.4	60	2	790	68%			
2016 Philadelphia 14/12 78 816 10.5 30 2 851 75									75%			
Totals		61/27	247	2840	11.5	60	13					
			PLA	YOFFS	;							
2013	Philadelphia	1/0	3	22	7.3	15	1	23	40%			
Totals	Totals 1/0 3 22 7.3 15 1											
		ADD	ITIO	NAL S	TATS			÷				
Forced	orced Fumbles: (1) - 2015 vs. TB (11/22)											

Fumbles/Lost: (2/2) - 2014 (1/1), 2015 (1/1)

	CAREER HIGHS										
Receptions	15	12/20/14 at Was.									
Yards	152	1/3/16 at NYG									
Long	60	1/3/16 at NYG									
TDs	2	(twice) last 1/1/17 vs. Dal.									

#### PERSONAL

- Son of Lisa and Douglas Ertz and is the oldest of four children. Lisa is an office manager and legal assistant, and Doug is a software salesman
- His father, Douglas, played football at Lehigh University from 1981-84 and his uncle, David, played baseball at the University of Vermont from 1970-72
- Has three younger brothers: Shane, Nic, and Jackson
- Has a Bernese Mountain dog named Apollo
- Graduated from Monte Vista High School in Danville, CA, where he was a first-team all-state selection as a senior after catching 56 passes for 756 yards and 14 touchdowns
- Garnered All-Northern California first-team honors from *Nor-CalPreps.com*, first-team All-Metro honors from the *San Francisco Chronicle*, All-East Bay honors from the *Contra Costa Times* and was a first-team All-East Bay Athletic League choice as a senior
- Named the 2008 *Cal-Hi Sports* North Coast Section Scholar Athlete of the Year
- Also lettered in basketball at Monte Vista
- Earned his degree in management science and engineering
- Website: ZachErtz86.com; Twitter: @ZERTZ\_86 Instagram: ZACHERTZ

### 2016 HIGHLIGHTS

- Finished as the team leader in catches (78), yards (816) and TDs (4). The 78 catches were the 2nd most ever by an Eagles TE (Keith Jackson had 81 in 1988) and ranked 5th in the NFL behind Dennis Pitta (86), Travis Kelce (85), Kyle Rudolph (83), and Greg Olsen (80)
- Grabbed 13 catches for 139 yards and tied a career high with 2 TD catches from Carson Wentz vs. Dal. (1/1)
- Posted a season-high 9 catches to go along with a TD catch from Wentz at Cin. (12/4)

#### 2016 GAME-BY-GAME STATISTICS

	2016 GAME-BT-GAME STATISTICS									
					RE	CEIVIN	G		SNA	PS
Date	Орр	W/L	GP/GS	No	Yds	Avg	Lg	TD	No	Pct
Sep 11	Cle	W	1/1	6	58	9.7	15	0	60	78%
Sep 19	at Chi	W			IN	ACTIV	E/RIB			
Sep 25	Pit	W			IN	ACTIV	E/RIB			
Oct 9	at Det	L	1/1	3	37	12.3	21	0	52	85%
Oct 16	at Was	L	1/1	1	22	22.0	22	0	46	88%
Oct 23	Min	W	1/1	1	14	14.0	14	0	48	83%
Oct 30	at Dal	L	1/1	4	19	4.8	11	0	63	81%
Nov 6	at NYG	L	1/1	8	97	12.1	30	0	62	83%
Nov 13	Atl	W	1/1	6	55	9.2	18	0	59	75%
Nov 20	at Sea	L	1/1	6	35	5.8	11	1	70	88%
Nov 28	GB	L	1/1	3	36	12.0	16	0	55	93%
Dec 4	at Cin	L	1/0	9	79	8.8	20	1	70	88%
Dec 11	Was	L	1/1	10	112	11.2	29	0	67	86%
Dec 18	at Bal	L	1/1	6	80	13.3	24	0	81	93%
Dec 22	NYG	W	1/1	2	33	16.5	19	0	48	86%
Jan 1	Dal	W	1/0	13	139	10.7	20t	2	70	92%
Totals			14/12	78	816	10.5	30	4	851	75%

#### **GREEN AND SILVER SLUGGER**



Ertz took his skills the baseball field as he captured the Eagles annual batting practice competition title at Citizens Bank Park in 2016. Ertz won a hotly-contested final round over fellow Eagles tight end Trey Burton. Other participants included 2015 champion Jon Dorenbos, head coach Doug Pederson, Bennie Logan, Chris Maragos, Donnie Jones, and Chase Daniel

#### **LEARNING FROM THE BEST**

During high school, Ertz was tutored by four-time Pro Bowl tight end Brent Jones. Jones helped coach the team and paid special attention to Ertz. "He was big and had a lot of athleticism," Jones said. "He thought he was a basketball player. After the first month, I told him, 'You have what the NFL is looking for. If you put in the time and effort you can play at the pro level." Jones saw Stanford as the best fit for his pupil and contacted then-Cardinal head coach Jim Harbaugh. Although Ertz suffered a broken wrist early in his junior season, Stanford arrived with a scholarship offer, which Ertz accepted.

### **INJURY REPORT**

• Suffered a displaced rib during season opener vs. Cle. (9/11/16) and missed the following two games

# **52** LB NAJEE GOODE

#### Height: 6-0 Weight: 244

# VITALS

Date Of Birth: June 4, 1989 Hometown: Cleveland, OH HS: Benedictine (Cleveland, OH) College: West Virginia NFL Experience: 5th Year Acquired: Waivers (TB) 2013 Draft Pick: D5-12 (140th overall) by Tampa Bay

## 2016 EAGLES SPECIAL TEAMS TACKLES

13

12

9

19

16

12

1. Chris Maragos 2. Najee Goode

3. Mychal Kendricks

## 2015 EAGLES Special teams Tackles

1.	Trey Burton
2.	Chris Maragos

3. Najee Goode

## THREE-STEP DROP

Hobbies: Drawing and working on cars Best player he has faced: Tom Brady Funniest Eagle: Lane Johnson

If he could play another sport, what position/team: Striker, Man. U Bucket list: H.A.L.O. jump -- a 30,000 ft. skydive with a small landing target First job: Worked at a cheese factory, packing and wrapping cheese Three items needed on deserted island: iPod, fishing pole, a pot Strangest food he likes to eat: Sardines with jalapenos and pineapple Pregame ritual: "I call my mom to say a prayer before every game" Welcome to the NFL moment: Recording a pick-6 as a rookie against Was. Favorite teams/athlete growing up: His father, John Goode Favorite athlete to watch right now: Usain Bolt Najee Goode provides the Eagles with quality depth at linebacker and is a standout on special teams. In 2015, Goode rebounded from a pectoral injury suffered the previous season and played 349 snaps on special teams (70 percent), finishing third on the team in special teams tackles (12). In 2016, Goode recorded 12 special teams tackles to finish second on the team.

### BIRDSEED

- Serves as an advisor for a new tech company called VeePiO which functions as the world's first realtime monetization platform for interactive social video. VeePiO allows content creators to make interactive videos that reveal pictures, comments, and the ability to purchase anything a viewer sees simply by touching or clicking the screen. For more information on the company visit: **Veep.io**
- Goode's football career almost ended before it began after he broke his femur as a freshman in high school. "I remember it to this day," said Goode. "It was on a screen play. The doctors told me I would never be able to play football again because the injury was right on my growth plate."After surgery and months of rehab, Goode beat the odds and returned to the field for the end of his sophomore season. "That year sitting out was very tough for me. I'm just so happy everything worked out."
- Runs a free football camp at home in Cleveland called the Goode 2 Great Football Skills Camp. He is also involved with The Cleveland Muny Football League, a development organization that focuses on teaching the game of football through teamwork, sportsmanship and fundamentals. Goode helps the league by providing youth football equipment, coaching kids at camps and teaching youth coaches the game. For more info, visit ClevelandMunyFootball.com

## 2016 HIGHLIGHTS

- Finished second on the team with 12 special teams tackles
- Notched a special teams tackle in four straight games: at Cin. (12/4), vs. Was. (12/11), at Bal. (12/18) and vs. NYG (12/22)
- Tallied three special teams tackles at NYG (11/6), tying the Eagles' single-game high for 2016
- Logged one ST tackle at Chi. (9/19), at Det. (10/9), vs. Atl. (11/13) and vs. GB (11/28)

## PERSONAL

- Attended Benedictine High School in Cleveland where he was a dual-threat quarterback in addition to playing linebacker
- Was named MVP of the Cuyahoga County East-West High School All-Star Charity game
- Also lettered in track and field, where he won the Division II state title in the discus with a school-record toss of 172'01"
- Son of Fatimah and John Goode
- Has a dog named Titan
- Earned his degree in industrial engineering
- His first child, daughter Lillianna, was born in June 2016
- Twitter: @All\_Goode53; Instagram: @all\_goode52

# LB NAJEE GOODE

	GOODE'S CAREER STATISTICS																	
				T	ACKLES	;			PASS	DEFEI	ISE		FU	JMBL	ES	DEF S	NAPS	ST
Year	Team	GP/GS	Total	Solo	Asst	TFL	Sacks	Int	Yards	Lg	TD	KD	FF	FR	Yards	Played	Pct	Т
2012	Tampa Bay	3/0	0	0	0	0.0	0.0	0	0		0	0	0	0	0	3	0%	0
2013	Philadelphia	14/1	18	11	7	0.0	1.0	0	0		0	2	0	1	2	190	16%	8
2014	Philadelphia	1/0	0	0	0	0.0	0.0	0	0		0	0	0	0	0	0	0%	0
2015	Philadelphia	14/0	5	5	0	0.0	0.0	0	0		0	1	0	0	0	37	3%	12
2016	Philadelphia	16/0	0	0	0	0.0	0.0	0	0		0	0	0	0	0	2	0%	12
Totals		48/1	23	16	7	0.0	1.0	0	0		0	3	0	1	2			32
							PLA	YOFF	S									
2013	Philadelphia	1/0	0	0	0	0.0	0.0	0	0	0	0	0	0	0	0	0	0%	0
Totals		1/0	0	0	0	0.0	0.0	0	0	0	0	0	0	0	0	0	0%	0

C	AREEI	R HIGHS
Tackles	6	(11/17/13 vs. Was.)

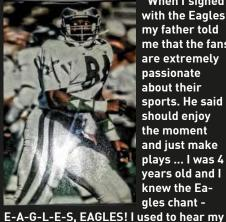
52

TOUCHDOWNS (2)									
Touchdown	Date	Opponent							
24-Yd Blocked Punt Return	12/6/15	at NE (P Ryan Allen blocked by Chris Maragos							
2-Yd Fumble Return	10/27/13	vs. NYG (LS Zak DeOssie)							

	2016 GAME-BY-GAME STATISTICS															
Date	Орр	W/L	GP/GS	S	Α	TT	Sac	Hur	Int	Yds	Lg	KD	FF	FR	Snaps	Pct
Sep 11	Cle	W	1/0	0	0	0	0.0	0	0	0		0	0	0	1	2%
Sep 19	at Chi	W	1/0	0	0	0	0.0	0	0	0		0	0	0	0	0%
Sep 25	Pit	W	1/0	0	0	0	0.0	0	0	0		0	0	0	1	2%
Oct 9	at Det	L	1/0	0	0	0	0.0	0	0	0		0	0	0	0	0%
Oct 16	at Was	L	1/0	0	0	0	0.0	0	0	0		0	0	0	0	0%
Oct 23	Min	W	1/0	0	0	0	0.0	0	0	0		0	0	0	0	0%
Oct 30	at Dal	L	1/0	0	0	0	0.0	0	0	0		0	0	0	0	0%
Nov 6	at NYG	L	1/0	0	0	0	0.0	0	0	0		0	0	0	0	0%
Nov 13	Atl	W	1/0	0	0	0	0.0	0	0	0		0	0	0	0	0%
Nov 20	at Sea	L	1/0	0	0	0	0.0	0	0	0		0	0	0	0	0%
Nov 28	GB	L	1/0	0	0	0	0.0	0	0	0		0	0	0	0	0%
Dec 4	at Cin	L	1/0	0	0	0	0.0	0	0	0		0	0	0	0	0%
Dec 11	Was	L	1/0	0	0	0	0.0	0	0	0		0	0	0	0	0%
Dec 18	at Bal	L	1/0	0	0	0	0.0	0	0	0		0	0	0	0	0%
Dec 22	NYG	W	1/0	0	0	0	0.0	0	0	0		0	0	0	0	0%
Jan 1	Dal	W	1/0	0	0	0	0.0	0	0	0		0	0	0	0	0%
Totals			16/0	0	0	0	0.0	0	0	0		0	0	0	2	0%

### **IT'S ALL GOODE**

Najee and his father, John Goode, are the first father-son duo to take snaps for the Eagles. John played in 14 games for the Eagles in 1985. Said Najee:



"When I signed with the Eagles my father told me that the fans are extremely passionate about their sports. He said I should enjoy the moment and just make plays ... I was 4 years old and I knew the Eagles chant -

dad do it all the time."

## 2015 HIGHLIGHTS

- Finished the season ranked third on the team with 12 special teams tackles despite signing to the 53-man roster in Week 3
- Tied for the team lead with two ST tackles vs. Ari. (12/20)
- Scored the second touchdown of his career when he scooped up a blocked punt (S Chris Maragos) and returned it for a score at NE (12/6). His touchdown tied the game at 14-14 just before halftime and helped propel the Birds to a 35-28 win over the previously 10-1 Patriots. Also led the team with three special teams tackles and helped block for Darren Sproles' 83-yard punt return for a TD in the third quarter
- Tied for the team lead with two ST tackles vs. NO (10/11)

## 2013 HIGHLIGHTS

• Recorded his first-career sack, taking down Redskins QB Robert Griffin III in his first-career start vs. Was. (11/17). Also notched

six tackles and two passes defensed in the contest

- Entered the game in the first quarter at GB (11/10) in place of an injured Mychal Kendricks and recorded five tackles
- Recovered a mishandled long snap at the Giants 2-yard line and ran it in for his first-career touchdown vs. NYG (10/27)

### **COLLEGE HIGHLIGHTS**

- Appeared in a Mountaineers-record 52 games (25 starts) and finished his career with 157 tackles, 22.5 tackles for loss, eight sacks, two interceptions, two forced fumbles and two fumble recoveries. Served as team captain as a junior and a senior
- Earned first-team All-Big East accolades following his senior season and led the team with 87 tackles and 15 tackles for loss, while finishing third on the team in sacks with five. Also recorded one forced fumble, one fumble recovery and two interceptions

# 69 T DILLON GORDON

## VITALS

Weight: 322 Date Of Birth: September 2, 1993 Hometown: River Ridge, LA HS: John Curtis (River Ridge, LA) College: LSU NFL Experience: Rookie Acquired: RFA (2016)

Height: 6-4

# DID YOU KNOW?

Coming out of high school, Dillon Gordon was named a *New Orleans Times-Picayune* Blue Chip recruit and was rated the No. 23 tight end prospect in the nation by *Rivals.com*.

#### **GORDON'S CAREER SERVICE**

Regular Season								
Year	Team	GP/GS						
2016	Philadelphia	1/0						
Totals 1/0								

# THREE-STEP DROP

Player he models his game after: Former LSU teammate and current Panthers G Trai Turner

If he could play any other sport: Baseball

First job: Working baseball camps in high school

Favorite baseball players growing up: Sammy Sosa, David Ortiz Three favorite throwback jerseys: Dan Marino, Miami Dolphins;

Allen Iverson, Philadelphia 76ers; Shaquille O'Neal, LA Lakers If he could have any talent: Play guitar (or any instrument) Most challenging aspect of his job: "On the offensive line, your

mindset has to change. People rely on you more" Best part of being an O-lineman: "It all starts with you up front. We get the play started" Dillon Gordon, a three-year starter at tight end for the LSU Tigers, signed with the Eagles as a rookie free agent during the 2016 offseason. Known for his blocking abilities, Gordon played in 42 career games (28 starts) during his four-year collegiate career and totaled seven catches for 96 yards (13.7 avg.).

### 2016 HIGHLIGHTS

 Made his NFL debut at Bal. (12/18), seeing action on both offense and special teams. Played his first offensive snap at the fullback position

### BIRDSEED

- Considers his college tight ends coach, Steve Ensminger, the person who has had the biggest impact on his career. "He taught me how to play nasty and to let my personality shine on the field."
- Nicknamed "Bull" by former LSU teammate and current Panthers G Trai Turner, based on the way he played on the field with the Tigers
- Began playing football at 3 years old against 5- and 6-year olds. Gordon, who started out as a quarterback and later transitioned to running back, tight end and eventually offensive line in the NFL, was always the youngest player on his team

#### PERSONAL

- Played high school football at John Curtis in River Ridge, LA, and helped lead the squad to a state title as a senior in 2011. Earned Class 2A first-team honors that season after playing a major role in the running game and grabbing seven receptions for 122 yards and two touchdowns. Also logged 12 tackles and three sacks on defense
- Was named a *New Orleans Times-Picayune* Blue Chip recruit and was rated the No. 23 tight end prospect in the nation by *Rivals.com*
- Son of Rita and Bernard Jarrow
- Is the cousin of former LSU and current Falcons DE Tyson Jackson, who was originally selected by the Kansas City Chiefs in the first round (No. 3 overall) of the 2009 NFL Draft. Also cousins with former Tigers FB Quinn Johnson, who played in the NFL for five seasons (2009-2013)
- Majored in sports administration

## **COLLEGE HIGHLIGHTS**

- Played in 42 games (28 starts) during his four-year career at LSU and served predominantly as a block-ing tight end in the Tigers offense
- Appeared in just three games during his final collegiate campaign in 2015 before his career was cut short due to an Achilles injury
- Started all 13 games at tight end as a junior in 2014 and helped LSU rush for 2,919 yards, marking the fifth-highest single-season rushing total in school history. As a part of that effort, helped clear the way for freshman RB Leonard Fournette to rush for 1,034 yards and 10 touchdowns

# **55 DE | BRANDON GRAHAM**



## 2016 EAGLES LEADERS

#### SACKS

1.	Fletcher Cox	6.5
2.	Brandon Graham	5.5
3.	Connor Barwin	5.0
	TACKLES FOR LOSS	
1	Brandon Graham	14

10

30

18

12

11

9

9

- 2. Fletcher Cox QB HURRIES
- 1. Brandon Graham
- 2. Fletcher Cox

## NFL REGULAR-SEASON FORCED FUMBLES SINCE 2014

- 1. Cameron Wake (Mia)
- 2. Jamie Collins (NE/Cle)
- 3t. Lavonte David (TB) 10
- Chandler Jones (Ari/NE) 10
- Robert Quinn (LA) 10 6t. Brandon Graham (Phi) 9
- 6t. Brandon Graham (Phi) Melvin Ingram (SD) Ryan Kerrigan (Was)

# THREE-STEP DROP

If he could play another sport what team/position: Pitcher, Detroit Tigers Bucket list: Drive a NASCAR car post-playing career First jersey: Dave Bing, Detroit Pistons First job: Working the grill at McDonalds Favorite Halloween costume: Batman, when he was 10 Favorite book: New Money: Staying Rich by Phillip Buchanon Favorite movie: Equalizer Favorite quote: "Those who stay, will be champions." - Bo Schembechler

#### He's always been a good rusher. He's compact; he's strong; he plays with great effort. He's a tough guy and he's one of our tempo setters up front and for our whole team.<sup>11</sup>

#### -Eagles Defensive Coordinator Jim Schwartz

Originally a first-round draft choice of the Eagles in 2010, Brandon Graham began his career as a defensive end, made the transition to outside linebacker in 2013 and returned to his original position in 2016. Graham excelled in his first season back at defensive end, as he was named second-team All-Pro by the Associated Press and was voted a first alternate to the Pro Bowl.

## **CAREER HIGHLIGHTS**

- Was named second-team All-Pro by the Associated Press in 2016 after starting a career high 16 games and leading the league with 80 combined sacks, hurries and QB knockdowns (according to Stats LLC). Set single-season career highs in tackles (64), TFLs (14) and QB hurries (30). Also earned first-team All-Pro honors from Pro Football Focus and was voted a first alternate to the 2017 Pro Bowl
- Has compiled 29.0 sacks in his career, which is the 17th-highest total in Eagles history
- His nine forced fumbles dating back to 2014 tie for the sixth most in the NFL over that span

### 2016 HIGHLIGHTS

- Started all 16 games for the first time in his career and led the Eagles defense in TFLs (14) and QB Hurries (30). Also tied for the team lead in forced fumbles (2) and ranked second in sacks (5.5)
- Registered two tackles for loss and a quarterback pressure in the season finale vs. Dal (1/1)
- Recorded six tackles and a half sack at Bal. (12/18)
- Compiled a season-high nine tackles (all solo), including two TFLs, at Cin. (12/4)
- Notched his fifth sack of the season when he dropped Falcons QB Matt Ryan for a 6-yard loss in the second quarter of a win vs. Atl. (11/13)
- Recorded six tackles (four solo), including one for a loss, five quarterback pressures and his first pass defensed of the season at Dal. (10/30)
- Was a disruptive force throughout the team's Week 7 win vs. Min. (10/23), recording three tackles, six QB hurries and a strip-sack of Vikings QB Sam Bradford
- Tallied a then-season-high six tackles (five solo), including two for a loss, at Det. (10/9)
- Registered a sack for the third-consecutive game when he took down Steelers QB Ben Roethlisberger in the fourth quarter of a 34-3 win vs. Pit. (9/25). With the sack of Roethlisberger, became the first Eagle to record a sack in each of the first three games of a season since Jason Babin, Trent Cole and Cullen Jenkins did so in 2011. Also recorded four tackles in the contest and recovered a Roethlisberger fumble late in the third quarter. Four plays after the turnover, the Eagles offense scored a touchdown to give Philadelphia a 34-3 lead

# **DE | BRANDON GRAHAM**

	GRAHAM'S CAREER STATISTICS																	
				T	ACKLES	;		PASS DEFENSE				FUMBLES			DEF SNAPS		ST	
Year	Team	GP/GS	Total	Solo	Asst	TFL	Sacks	Int	Yards	Lg	TD	KD	FF	FR	Yards	Played	Pct	Т
2010	Philadelphia	13/6	18	12	6	1.0	3.0	0	0		0	0	2	0	0	NA	NA	0
2011	Philadelphia	3/0	4	2	2	1.0	0.0	0	0		0	0	0	0	0	NA	NA	0
2012	Philadelphia	16/6	50	34	16	7.0	5.5	0	0		0	1	2	1	0	420	40%	0
2013	Philadelphia	16/0	21	14	7	2.0	3.0	0	0		0	0	1	0	0	323	27%	7
2014	Philadelphia	16/1	43	29	14	13.5	5.5	0	0		0	0	4	0	0	499	43%	8
2015	Philadelphia	16/10	63	44	19	12.5	6.5	0	0		0	1	3	0	0	858	71%	0
2016	Philadelphia	16/16	64	50	14	14.0	5.5	0	0		0	1	2	1	0	764	75%	0
Totals		96/39	263	185	78	51.0	29.0	0	0		0	3	14	2	0			15
	PLAYOFFS																	
2010	Philadelphia	0/0		INJURED RESERVE (ACL)														
2013	Philadelphia	1/0	2	1	1	0.0	1.0	0	0	0	0	0	0	0	0	22	31%	1
Totals		1/0	2	1	1	0.0	1.0	0	0	0	0	0	0	0	0			1

	2016 GAME-BY-GAME STATISTICS												
Date	Орр	W/L	GP/GS	S	Α	TT	Sac	Hur	KD	FF	FR	Snaps	Pct
Sep 11	Cle	W	1/1	2	1	3	1.0	2	0	1	0	36	69%
Sep 19	at Chi	W	1/1	4	0	4	1.0	1	0	0	0	37	71%
Sep 25	Pit	W	1/1	2	2	4	1.0	2	0	0	1	42	70%
Oct 9	at Det	L	1/1	5	1	6	0.0	1	0	0	0	53	87%
Oct 16	at Was	L	1/1	2	1	3	0.0	3	0	0	0	57	77%
Oct 23	Min	W	1/1	2	1	3	1.0	6	0	1	0	57	75%
Oct 30	at Dal	L	1/1	4	2	6	0.0	5	1	0	0	64	82%
Nov 6	at NYG	L	1/1	1	0	1	0.0	1	0	0	0	52	81%
Nov 13	Atl	W	1/1	3	0	3	1.0	1	0	0	0	38	76%
Nov 20	at Sea	L	1/1	1	1	2	0.0	1	0	0	0	48	72%
Nov 28	GB	L	1/1	5	1	6	0.0	1	0	0	0	54	76%
Dec 4	at Cin	L	1/1	9	0	9	0.0	1	0	0	0	49	77%
Dec 11	Was	L	1/1	2	0	2	0.0	0	0	0	0	33	79%
Dec 18	at Bal	L	1/1	3	3	6	0.5	1	0	0	0	43	74%
Dec 22	NYG	W	1/1	3	1	4	0.0	3	0	0	0	63	71%
Jan 1	Dal	W	1/1	2	0	2	0.0	1	0	0	0	38	68%
Totals			16/16	50	14	64	5.5	30	1	2	1	764	75%

### 2016 HIGHLIGHTS - Cont.

- Logged his second sack of the season when he took down Bears QB Jay Cutler at Chi. (9/19). Added four solo tackles, including two tackles for loss
- Recorded three tackles and a strip-sack of Browns QB Robert Griffin III in Week 1 vs. Cle. (9/11)

#### BIRDSEED

- Graham is currently nine credits shy of obtaining a degree in sport management and plans to finish following his football career. He has also taken an interest in sports broadcasting and would like to attend the NFL's Broadcast Boot Camp
- Names his mother, Tasha Graham, as being the most influential person in his life. A cancer survivor, Tasha was diagnosed with leukemia at a young age. She spent most of her life working at a Chrysler auto plant to support Brandon and his three sisters. Recalled Tasha, "The doctors told me I would never be able to have kids, so I cherish them because of that. When I was

CAREER HIGHS							
Tackles         10         12/13/12 vs. Cin.							
Sacks	2.5	12/13/12 vs. Cin.					
Forced Fumbles	2	11/8/15 at Dal.					

working at Chrysler, working hard, trying to make ends meet, it was for them and Brandon saw that."

- Organized a co-ed, high school football camp in Michigan called the Select 100 that takes 10 students (five boys and five girls) from each of Detroit's 20 public schools. The inaugural camp took place in summer 2015 and will help promote teamwork, confidence through sports and self esteem. At the suggestion of his wife, Carlyne, Graham decided that it was important to incorporate girls into the program, as the couple recognized the void for female football camps
- In the offseason, trains in Detroit with former Michigan LBs Larry Foote and LaMarr Woodley. Works out at a Detroit boxing facility, Barwis Methods, with trainer Mike Barwis

• Rod Oden, who was an assistant coach at Crocket while Graham was in high school, is now the head coach there and fondly reflects on Graham's work ethic and

the impact he has made on the program. "He was an absolute leader. The entire school would follow Brandon. He's a leader in demonstration. We say, 'Leadership is demonstrated, it's not announced.' He walks in a room and his presence commands respect. People see him put in the extra hours. They see him run the extra sprints, lift the extra weights, and they follow. Now we have kids who want to be the next Brandon. They're still following."

### PERSONAL

- Married Carlyne Williams during the 2014 offseason and resides in Philadelphia. The couple gave birth to their first child, daughter Emerson, in the winter of 2016. They also have a cocker spaniel named Midnight
- Parents are Tasha Graham and Derrick Walton. Has three younger sisters, Brittany, Mikayla and Brianna
- Began playing football at the age of seven as a linebacker, center and running back for the Detroit Giants

# **36 CB | DWAYNE GRATZ**

Height: 5-11 VITALS Weight: 199 Date Of Birth: March 8, 1990 Hometown: Piscataway, NJ HS: Piscataway College: Connecticut NFL Experience: 4th Year Acquired: FA (2016) Draft Pick: D3-13 (64th overall by Jacksonville)



Originally selected by the Jaguars in the 3rd round (64th overall) of the 2013 NFL Draft, Dwayne Gratz signed to the Eagles' active roster on Dec. 13, 2016, following stints with Jacksonville and Los Angeles. In 43 career NFL games (25 starts), Gratz has posted 119 tackles (90 solo), 13 passes defensed and 3 INTs, including a 55-yard TD vs. Houston on Dec. 28, 2014). The Piscataway, NJ, native was a four-year letterman at the University of Connecticut, where he totaled 189 tackles (141 solo), 30 passes defensed, 11 TFL, 8 INTs, 3 FFs and 3 FRs in 50 contests (39 starts).

#### 2016 HIGHLIGHTS (WITH JAX/LA/PHI)

• Recorded 5 solo tackles in 3 games with the Jaguars. Saw action on defense and special teams in 3 contests with the Rams

#### CAREER HIGHLIGHTS

- Has posted 119 tackles (90 solo), 13 passes defensed and 3 INTs, including a 55-yard TD vs. Houston on Dec. 28, 2014
- Returned an interception for a 55-yard TD at Hou. (12/28/14) with the Jaguars

#### 2015 HIGHLIGHTS (WITH JAX)

- Appeared in 12 games (4 starts), totaling 27 tackles (21 solo) and 1 pass defensed
- Produced 6 tackles (4 solo) vs. Buf. (10/25)
- Saw action at CB and on special teams at NYJ (11/8), notching his 100th career tackle
- Posted 5 tackles (4 solo) at Ten. (12/6)

#### 2014 HIGHLIGHTS (WITH JAX)

- Played in a career-high 15 games (13 starts) and registered a career-best 55 tackles (39 solo), 9 passes defensed, 1 INT and 1 TFL. Tied for 2nd on the club with 2 FFs
- Had a career-high 7 tackles (6 solo) vs. Ind. (9/21)
- Totaled 6 tackles (3 solo) and 1 pass defensed at Cin. (11/2)
- Posted his first career forced fumble at Ind. (11/23), while adding 3 tackles (2 solo)
- Forced a fumble of Giants TE Larry Donnell in the 4th quarter that was recovered by CB Aaron Colvin and returned for a TD vs. NYG (11/30)
- Registered a team-high 3 passes defensed, including an INT of Texans QB Case Keenum in the 1st quarter that was returned 55 yards for his first career TD at Hou. (12/28)

#### 2013 HIGHLIGHTS (WITH JAX)

- Saw action in 10 games (8 starts) as a rookie. Tied for the team lead with 2 INTs. Finished with 32 tackles (26 solo) and 3 passes defensed
- Made his NFL debut with a start at CB and finished with 3 solo tackles vs. KC (9/8)
- Started at CB and had a season-high 5 tackles at Ten. (11/10). Registered his first career INT, picking off Titans QB Jake Locker in the 2nd quarter and returning it 17 yards

# **36 CB | DWAYNE GRATZ**



	2016 (	GAM	E-BY-G	AME	STA	TIST	TICS '	W/J	AG	JAR	S, R	AMS	5 & I	EAG	LES	
Date	Орр	W/L	GP/GS	S	Α	TT	Sac	Hur	Int	Yds	Lg	KD	FF	FR	Snaps	Pct
Sep 11	GB	L	1/0	1	0	1	0.0	0	0			0	0	0	3	5%
Sep 18	at SD	L	1/0	2	0	2	0.0	0	0			0	0	0	39	57%
Sep 25	Bal	L	1/0	2	0	2	0.0	0	0			0	0	0	42	63%
Oct 2	Ind	W	0/0						IN	ACTI	٧E					
				W	AIVED	BY T	HE JA	GUAF	RS (10	)/10)						
	SIGNED TO THE RAMS 53-MAN ROSTER (10/11)															
10/16	at Det	L	1/0	0	0	0	0.0	0	0			0	0	0	2	3%
10/23	NYG	L	1/0	0	0	0	0.0	0	0			0	0	0	0	0%
11/6	Car	L	0/0						IN	ACTI	٧E					
11/13	at NYJ	W	0/0						IN	ACTI	٧E					
11/20	Mia	L	1/0	0	0	0	0.0	0	0			0	0	0	0	0%
				1	WAIVE	ED BY	THE F	RAMS	(11/:	22)						
			SIGN	IED TO	) THE	EAGL	ES 53	-MAN	N RO	STER	(12/	12)				
Dec 18	at Bal	L	0/0		INACTIVE											
Dec 22	NYG	W	0/0	INACTIVE												
Jan 1	Dal	W	0/0	INACTIVE												
Totals			6/0	5 0 5 0.0 0 0 0 0 0 86												

#### 2013 HIGHLIGHTS (WITH JAX) - Cont.

- Recorded his 2nd career INT with a pick of Browns QB Brandon Weeden in the 2nd quarter at Cle. (12/1). Added 3 solo tackles and a team-high 2 passes defensed
- Matched a season-high with 5 tackles (4 solo) vs. Hou. (12/5)

#### **COLLEGE HIGHLIGHTS**

- Was a four-year letterman at the University of Connecticut, where he appeared in 50 games (39 starts)
- Career totals include 189 tackles (141 solo), 30 passes defensed, 11 TFL, 8 INTs, 3 FFs and 3 FRs
- Ranked 23rd among active NCAA FBS players with 8 INTs
- Majored in sociology

#### PERSONAL

- Attended Piscataway (NJ) HS, where he served as the team captain his senior year and garnered All-State and All-Region honors. Played wide receiver and cornerback
- Named All-County in track after running a 7.5 in the 55meter hurdles

#### TRANSACTIONS

- 2013 Drafted by JAX in 3rd round ... signed 4-year contract
- 10/10/16 Waived by JAX
- 10/11/16 Acquired off waivers by LA
- 11/22/16 Waived by LA
- 12/12/16 Signed by PHI to the active roster

# 8 WR | DORIAL GREEN-BECKHAM

#### Height: 6-5 Weight: 237

Date Of Birth: April 12, 1993 Hometown: Springfield, MO HS: Hillcrest (Springfield, MO) College: Oklahoma

NFL Experience: 2nd Year Acquired: T-Ten-2016 Draft Pick: D2-15 (40th overall) by Tennessee

# 2015 WR LEADERS

(MIN. 32 CATCHES)

Y/R

20.1

18.9

17.8

17.5

17.5

17.2

### <u>Name</u>

- 1. Torrey Smith, SF
- 2. Kenny Britt, STL
- 3. James Jones, GB
- 4t. Allen Robinson, JAX
  - Sammy Watkins, BUF
- 6. Dorial Green-Beckham, TEN

#### Favorite food: Steak

## THREE-STEP DROP

Hobbies: Topgolf, Go Karts, spending time outdoors Players he models his game after: Calvin Johnson and Jerry Rice Best player he has faced: Jets CB Darrelle Revis If he could play another sport, what team/position: Guard, Miami Heat Bucket list: Go skydiving and go on a cruise Favorite throwback uniforms: Michael Jordan (Bulls), LeBron James

(Rookie Year, Cavaliers), Kobe Bryant (#8, Rookie Year, Lakers) Favorite Halloween costume growing up: Ninja Favorite teams/athletes: Chicago Bulls, Michael Jordan and LeBron James Favorite movie: Love and Basketball, Remember the Titans Favorite TV show: Power, Prison Break A tall, athletic receiver, Dorial Green-Beckham was acquired by the Eagles in a trade with the Titans on August 16, 2016. Selected by Tennessee in the second round (40th overall) of the 2015 NFL Draft, he tallied 32 catches for 549 receiving yards and four TDs in his rookie campaign. Tabbed as the country's No. 1 overall prospect at any position by *Rivals.com* coming out of high school, the Springfield, MO, native posted 87 receptions for 1,278 receiving yards and 17 TDs in two seasons at the University of Missouri.

### 2016 HIGHLIGHTS

- Tied a single-game career high with six receptions for a season-high 82 yards (13.7 avg.) vs. GB (11/28), while leading the offense in both categories
- Caught five passes at Sea. (11/20) and scored his second touchdown of the season when he snagged a 5-yard pass from QB Carson Wentz in the fourth quarter
- Recorded then-season highs in receptions (five) and passing yards (55) at Dal. (10/30)
- Hauled in a 5-yard touchdown reception from Wentz, the first of his Eagles career, in the third quarter of a Week 7 win vs. Min. (10/23)
- Started his second game of the season at Det. (10/9) and hauled in three catches for a 43 yards (14.3 avg.). In the third quarter, recorded a seasonlong, 26-yard reception on a key third-and-8 to move the Eagles offense to the Lions 3. Two plays later, WR Josh Huff caught a 1-yard touchdown to cut the Lions' lead to 17-21
- Caught three passes for 33 yards vs. Pit. (9/25)
- Made his first start for the Eagles in a win at Chi. (9/19) and caught two passes for 18 yards
- Recorded his first two catches as an Eagle for 14 yards in the season opener vs. Cle. (9/11)

### **INJURY REPORT**

• Sustained an abdomen injury in the fourth quarter at Cin. (12/4), did not return to the game and was inactive the following week vs. Was. (12/11)

### **CAREER HIGHLIGHTS**

- Ranked sixth in the NFL and first among rookies with a team-leading 17.2 yards per reception average in 2015 (min. 32 rec.). It was the fourthbest single-season mark in Titans history, trailing only WR Justin Gage (2008 - 19.1), WR Kenny Britt (2010 - 18.5) and WR Justin McCareins (2003 - 17.3)
- Led all NFL pass catchers in 2015 with a 93.8% rate of first downs on receptions (min. 32 rec.). Since 1991, only three other players have posted higher single-season percentages: Redskins WR Henry Ellard (1994 - 95.9%; 1996 - 94.2%), Chargers WR Malcom Floyd (2011 - 95.3%) and LA Raiders WR James Jett (1993 - 93.9%)
- His four receiving TDs in 2015 tied WR Justin Hunter (2013) and WR Tyrone Calico (2003) for the most by a Titans rookie in franchise history
- Posted more receptions (32), receiving yards (549) and TDs (four) than six of the seven wide receivers selected before him in the 2015 NFL Draft, trailing only Raiders WR Amari Cooper (72-1,070-6)



## GREEN-BECKHAM'S CAREER STATISTICS

				RE	OFF SNAPS					
Year	Team	GP/GS	No	Yds	Avg	Lg	TD	No	Pct	
2015	Tennessee	16/5	32	549	17.2	47t	4	580	56%	
2016	Philadelphia	15/7	36	392	10.9	26	2	642	57%	
Totals	otals 31/12 68 941 13.8 47t 6									
	ADDITIONAL CAREER STATISTICS									

Special Teams Tackles: (1) - 2015 (1)

	2016 GAME-BY-GAME STATISTICS									
					RE	SNAPS				
Date	Орр	W/L	GP/GS	No	Yds	Avg	Lg	TD	No	Pct
Sep 11	Cle	W	1/0	2	14	7.0	9	0	25	32%
Sep 19	at Chi	W	1/1	2	18	9.0	9	0	33	46%
Sep 25	Pit	W	1/0	3	33	11.0	19	0	32	49%
Oct 9	at Det	L	1/1	3	43	14.3	26	0	32	52%
Oct 16	at Was	L	1/0	1	23	23.0	23	0	42	81%
Oct 23	Min	W	1/0	2	8	4.0	5t	1	28	48%
Oct 30	at Dal	L	1/1	5	55	11.0	14	0	51	65%
Nov 6	at NYG	L	1/1	0	0			0	49	65%
Nov 13	Atl	W	1/0	0	0			0	44	56%
Nov 20	at Sea	L	1/0	5	54	10.8	21	1	64	80%
Nov 28	GB	L	1/0	6	82	13.7	24	0	48	81%
Dec 4	at Cin	L	1/1	4	29	7.3	12	0	50	63%
Dec 11	Was	L	0/0		INA	ACTIVE	(ABD	ОМЕ	N)	
Dec 18	at Bal	L	1/0	1	11	11.0	11	0	53	61%
Dec 22	NYG	W	1/1	1	7	7.0	7	0	27	48%
Jan 1	Dal	W	1/1	1	15	15.0	15	0	64	84%
Totals			15/7	36	392	10.9	26	2	642	<b>57</b> %

## 100-YARD RECEIVING GAMES (2)

Yds	Date	Opponent	Rec.	TDs	
119	12/6/15	vs. Jacksonville (W)	5	1	
113	12/20/15	at New England (L)	6	0	

	CAREER HIGHS								
Receptions	6	2x - 11/28/16 vs. GB							
Rec. Yards	119	12/6/15 vs. Jax.							
Rec. Long	47t	12/6/15 vs. Jax.							
Rec. TDs	1	6x - 11/20/16 at Sea.							



#### BIRDSEED

- After bouncing in-and-out of several foster homes early in life, Dorial and his brother, Darnell, were officially adopted by his high school coach, John Beckham, and his wife, Tracy, on Dec. 30, 2009
- A three-star recruit who signed a national letter of intent at Missouri, Darnell Green-Beckham - the brother of Dorial - was diagnosed and received treatment for acute lymphoblastic leukemia a few years back. While in high school, Darnell wore the number "10" and Dorial wore "5," but when Dorial moved on to the University of Missouri, he changed his number to "15" to show his brother, who is now in remission, that they were linked as one on the football field
- In the summer of 2016, Green-Beckham hosted Camp DGB at Hillcrest High School in his hometown of Springfield, MO. With the assistance of current Missouri State football players, Hillcrest H.S. football coaches and former Eagles and current New England Patriots TE Clay Harbor, Dorial helped provide instruction to 200 2nd-8th graders. He has plans to make Camp DGB an annual event

### 2015 HIGHLIGHTS (WITH TENNESSEE)

- Hauled in a 5-yard TD pass early in the fourth quarter at Ind. (1/3), while adding two catches for 21 yards
- Snared a career-high six receptions for a team-leading 113 receiving yards in a road contest at NE (12/20)
- In a road win at Jax. (12/6), led the team with 119 receiving yards - his first-career 100-yard receiving game - on five receptions. Punctuated a Titans victory with a 47-yard catch-and-run TD on the first play of the fourth quarter
- Registered two catches for 22 yards and a score vs. Ind. (9/27)
- Jumped up and snagged a catch in the end zone for his firstcareer TD reception at Cle. (9/20)
- Made his NFL debut in the season opener at TB (9/13)

### **COLLEGE HIGHLIGHTS**

- Spent two seasons at the University of Missouri, where he recorded 87 receptions for 1,278 yards and 17 TDs, before transferring to the University of Oklahoma for the 2014 season
- Spent the 2014 season practicing with the University of Oklahoma football team, but did not play due to NCAA transfer rules
- Was named a second-team All-SEC honoree by the *Associated Press* as a sophomore in 2013, after compiling 59 catches for 883 yards and 12 touchdowns in 14 starts for the University of Missouri
- Tabbed as a 2012 honorable mention freshman All-American by *College Football News* in a debut campaign that saw him post 28 catches for 395 yards and a team-high five receiving TDs
- Majored in general studies at Oklahoma

#### PERSONAL

- Was a two-time first-team USA Today All-American at Hillcrest (M0) High School and was ranked by *Rivals.com* as the No. 1 overall prospect in the nation at any position
- Named the 2011 National Player of the Year by *Sports Illustrated*, *Parade Magazine* and *USA Today* after setting national prep records with 6,353 receiving yards and 75 TDs
- As a senior, totaled 119 receptions for 2,233 receiving yards and 24 TDs, which helped him garner national All-American and Parade All-American honors

# 54 LB | KAMU GRUGIER-HILL

#### Height: 6-2 Weight: 220

Date Of Birth: May 16, 1994 Hometown: Honolulu, HI HS: Kamehameha (Honolulu, HI) College: Eastern Illinois NFL Experience: Rookie Acquired: W-NE-16 Draft Pick: D6a-16 (208th overall) by New England

# THREE-STEP DROP

Best player he has faced: Patriots TE Rob Gronkowski in practice Hobbies: Surfing and going to the beach If he could be any superhero he would be: The Incredible Hulk Biggest Pet Peeve: Making plans with someone who doesn't follow through Funniest Eagle: Lane Johnson Favorite team/athletes growing up: 49ers, Randy Moss and Brian Dawkins Favorite athletes now: Steph Curry, Lionel Messi Favorite movies: Horrible Bosses 1 and 2, Wedding Crashers Favorite TV show: Shark Tank

Favorite food: Hawaiian foods, especially Laulau [pig wrapped in luau leaf] First jersey owned: Randy Moss (Vikings) Kamu Grugier-Hill (pronounced KAH-moo GREW-jay HILL) was acquired by the Eagles off waivers from the New England Patriots on Sept. 4, 2016, following the 53-man roster cutdown. Originally a sixth-round draft choice of the Patriots in 2016, Grugier-Hill played in 49 games over his four-year career at Eastern Illinois and earned first-team Ohio Valley Conference accolades as a junior and senior. As a senior in 2015, he compiled 70 tackles (16.5 for a loss) and 6.5 sacks.

#### BIRDSEED

- Pre-game ritual consists of listening to country music until an hour and a half before kickoff and then listening to rap until warmups. Following warmups, he switches to EDM/house music until the team walks out of the tunnel for kickoff
- Became the 15th player in Eastern Illinois history to be selected in the NFL Draft and the first since QB Jimmy Garoppolo was picked by the New England Patriots in 2014. Also became just the third Panthers defender and the first Panthers LB to be drafted by an NFL club

### 2016 HIGHLIGHTS

- Notched a special teams tackle at Bal. (12/18) and vs. Dal. (1/1)
- Returned to action in Week 11 at Sea. (11/20) and notched his third special teams tackle of the season
- Tallied a special teams tackle at Was. (10/16)
- Recorded the first special teams tackle of his career in a win vs. Pit. (9/25)
- Made his first career tackle in the NFL when he dropped Browns RB Duke Johnson Jr. for a 6-yard loss on a fake punt vs. Cle. (9/11)

### **INJURY REPORT**

- Rendered inactive in Week 8 at Dal (10/30), Week 9 at NYG (11/6) and Week 10 vs. Atl. (11/13) due to a hamstring injury suffered vs. Min. (10/23)
- Sustained a hamstring injury in the second quarter vs. Min. (10/23) and did not return to the game

## **COLLEGE HIGHLIGHTS**

- Played in 49 games (27 starts) for the Eastern Illinois Panthers and finished his career with 236 tackles (136 solo), nine sacks, six interceptions, nine passes defensed, four forced fumbles and five fumble recoveries
- Made 10 starts as a senior in 2015 and was named first-team Ohio Valley Conference after compiling 70 tackles (50 solo) and a career-high 6.5 sacks. Also registered an interception and set a singleseason career-high with three fumble recoveries
- Appeared in 12 games (11 starts) as a junior in 2014 and garnered first-team OVC accolades after leading the team with a career-high 97 tackles (47 solo). Also notched 1.5 sacks, two FFs, two FRs recoveries and three INTs. Was named the OVC Defensive Player of the Week after he compiled 19 tackles in a win at Tennessee Tech (11/1/14)
- Saw action in all 14 games as a sophomore in 2013 and made five starts. Compiled 42 tackles (24 solo), the first sack of his career, an interception, three passes defensed and a forced fumble

# 54

# LB | KAMU GRUGIER-HILL



					GRUG	IER-H	ILL'S (	ARE	ER ST	ATIS'	TICS							
			PASS	DEFE	NSE		F	UMBL	ES	DEF S	NAPS	ST						
Year	Team	GP/GS	Total	Solo	Asst	TFL	Sacks	Int	Yards	Lg	TD	KD	FF	FR	Yards	Played	Pct	Т
2016	Philadelphia	12/0	1	1	0	0.0	0.0	0	0		0	0	0	0	0	1	0%	5
Totals		12/0	1	1	0	0.0	0.0	0	0		0	0	0	0	0			5

			2	016 (	GAM	E-BY	-GA	ME S	TA	<b>FIST</b>	ICS							
Date	Орр	W/L	GP/GS	S	Α	TT	Sac	Hur	Int	Yds	Lg	KD	FF	FR	Snaps	Pct		
Sep 11	Cle	W	1/0	1	0	1	0.0	0	0	0		0	0	0	1	2%		
Sep 19	at Chi	W	1/0	0	0	0	0.0	0	0	0		0	0	0	0	0%		
Sep 25	Pit	W	1/0	0	0	0	0.0	0	0	0		0	0	0	0	0%		
Oct 9	at Det	L	1/0	0	0	0	0.0	0	0	0		0	0	0	0	0%		
Oct 16	at Was	L	1/0	0	0	0	0.0	0	0	0		0	0	0	0	0%		
Oct 23	Min	W	1/0													0%		
Oct 30	at Dal	L	0/0	INACTIVE (HAMSTRING)														
Nov 6	at NYG	L	0/0	INACTIVE (HAMSTRING)														
Nov 13	Atl	W	0/0					INAC	TIVE	(HAN	1STR	ING)						
Nov 20	at Sea	L	1/0	0	0	0	0.0	0	0	0		0	0	0	0	0%		
Nov 28	GB	L	1/0	0	0	0	0.0	0	0	0		0	0	0	0	0%		
Dec 4	at Cin	L	1/0	0	0	0	0.0	0	0	0		0	0	0	0	0%		
Dec 11	Was	L	0/0						IN	ACTI	/E							
Dec 18	at Bal	L	1/0	0	0	0	0.0	0	0	0		0	0	0	0	0%		
Dec 22	NYG	W	1/0	0 0 0 0.0 0 0 0 0 0 0 0 0 0%														
Jan 1	Dal	W	1/0	0	0	0	0.0	0	0	0		0	0	0	0	0%		
Totals			12/0	1	0	1	0.0	0	0	0		0	0	0	1	0%		

### PERSONAL

- Played in all 12 games as a true freshman in 2012 and finished the year with 27 tackles (15 solo), an INT, four passes defensed and a forced fumble
- Son of Elina Grugier-Bell. Has three siblings: two older brothers and one older sister
- Earned his degree in kinesiology from Eastern Illinois
- Started playing football as a junior in high school. Began playing because one of his best friends suggested he try out for the team. Before he began playing football, he played soccer and volleyball. Started playing soccer at the age of 4
- Played safety and punter at Kamehameha High School in Honolulu, HI. Totaled 86 tackles and five sacks as a senior in 2011. Was named first-team All-Interscholastic League

### **INJURY HISTORY**

- Rendered inactive at Dal (10/30/16), at NYG (11/6/16) and vs. Atl. (11/13/16) due to a hamstring injury suffered vs. Min. (10/23/16)
- Sustained a hamstring injury in the second quarter vs. Min. (10/23/16) and did not return to the game

### TRANSACTIONS

2016	Drafted by NE in 6th round
9/3/16	Waived by NE

9/4/16 Acquired off waivers by PHI

# 77 DT | TAYLOR HART

Height: 6-6 VITALS Weight: 305 Date Of Birth: February 22, 1991 Hometown: Tualatin, OR HS: Tualatin College: Oregon NFL Experience: 3rd Year Draft Pick: D5a-14 (141st overall) by Philadelphia

# COLLEGE Accolades

2013: Second-team All-Pac-12 Joe Schaffeld Award winner 2012: Honorable Mention All-Pac-12 Joe Schaffeld Award winner 2011: Honorable Mention All-Pac-12

# THREE-STEP DROP

If not playing football, would be: Working in the lumber industry with his dad Hobbies: Fishing and hunting First jobs: Mowing lawns for a landscaping company

Best player he has ever lined up against: Jason Peters in practice If he could play another sport what team/position: Play on the PGA Tour Funniest Eagle: Beau Allen. "Just look at him" Actor that would play him in a movie: Tom Cruise Favorite quote: "Never forget where you came from and what you represent" Favorite movie: Remember the Titans Favorite meal: Street tacos A former standout at the University of Oregon, Taylor Hart was selected by the Eagles in the fifth round of the 2014 NFL Draft. A second-team All-Pac-12 Conference honoree as a senior, he finished the 2013 season with 64 tackles, six tackles for loss and three sacks. Hart was a first-team all-state selection at both offensive tackle and defensive end as a senior at Tualatin (OR) High School.

### 2016 HIGHLIGHTS (WITH SF/PHI)

• Appeared in one game with the 49ers, tallying two solo tackles vs. Ari. (10/6)

### **INJURY REPORT**

• Following his return to the Eagles, was rendered inactive in three consecutive games with an ankle injury (10/30 at Dal.; 11/6 at NYG; 11/13 vs. Atl.)

#### 2015 HIGHLIGHTS

- Started his first-career game and notched four tackles at NE (12/6)
- Notched a career-best five tackles at Car. (10/25)
- Appeared in his first professional game at Atl. (9/14), recording one tackle

#### COLLEGE HIGHLIGHTS

- Won the Joe Schaffeld Award, given to the team's top DL, in both his junior and senior campaigns
- Earned second-team All-Pac-12 accolades as a senior captain in 2013 after finishing fourth on the team with 64 tackles, six tackles for loss, three sacks and three forced fumbles
- Garnered honorable mention All-Pac-12 Conference acclaim as well as league academic honors as a junior in 2012, collaring 36 tackles, 11 tackles for loss and a team-best eight sacks
- Was one of two 14-game starters on the defensive line as a sophomore and earned All-Pac-12 honorable mention honors, recording 44 tackles, three tackles for loss and 2.5 sacks
- Appeared in 13 games as a redshirt freshman in 2010
- Redshirted as a true freshman in 2009

#### PERSONAL

- Was a first-team all-state selection at both offensive tackle and defensive end as a senior at Tualatin (OR) High School
- Began playing football in the 3rd grade
- Son of Doug and Kathy Hart and has one younger brother, Connor. Doug works in the lumber industry
- He and his wife, Lauren, have a dog named Zeke. Zeke is a Labrador-Border Collie mix
- Earned his degree from Oregon in sociology with a minor in business
- Twitter: **@TaylorHart66**

# 77 DT | TAYLOR HART

					HAR	T'S C	AREER	STA	FISTIC	S							
				т	ACKLES		PASS	DEFE	NSE		F	UMBL	ES	DEF SI	NAPS		
Year	Team	GP/GS	Total	otal Solo Asst TFL Sacks					Yards	Lg	TD	KD	FF	FR	Yards	Played	Pct
2014	Philadelphia	0/0	0	0	0	0.0	0.0	0	0		0	0	0	0	0	0	0%
2015	Philadelphia	14/1	30	18	12	0.0	0.0	0	0		0	0	0	0	0	327	27%
2016	San Francisco	1/0	2	2	0	0.0	0.0	0	0		0	0	0	0	0	20	4%
	Philadelphia	0/0	0	0	0	0.0	0.0	0	0		0	0	0	0	0		
	Totals	1/0	2	2	0	0.0	0.0	0	0		0	0	0	0	0	20	
Totals		15/1	32	20	12	0.0	0.0	0	0		0	0	0	0	0		

		2	016 G	AME	-BY-	GAM	E ST	ATIS	STIC	S						
Date	Орр	W/L	GP/GS	S	Α	TT	Sac	Hur	KD	FF	FR	Snaps	Pct			
Sep 12	LA	W	0/0					INAC	TIVE							
Sep 18	at Car	L	0/0					INAC	TIVE							
Sep 25	at Sea	L	0/0					INAC	TIVE							
Oct 2	Dal	L	0/0					INAC	TIVE							
Oct 6	Ari	L	1/0	2	0	2	0.0	0	0	0	0	20	31%			
Oct 16	at Buf	L	0/0	INACTIVE												
Oct 23	ТВ	L	0/0	INACTIVE												
WA	IVED BY	49ER	S ON 10/	/22; SIGNED TO EAGLES 53-MAN ROSTER ON 10/24												
Oct 30	at Dal	L	0/0				INAC	CTIVE	(AN)	(LE)						
Nov 6	at NYG	L	0/0				INAC	CTIVE	(AN)	(LE)						
Nov 13	Atl	W	0/0				INAC	CTIVE	(AN	(LE)						
Nov 20	at Sea	L	0/0					INAC	TIVE							
Nov 28	GB	L	0/0					INAC	TIVE							
Dec 4	at Cin	L	0/0					INAC	TIVE							
Dec 11	Was	L	0/0					INAC	TIVE							
Dec 18	at Bal	L	0/0	INACTIVE												
Dec 22	NYG	W	0/0	INACTIVE												
Jan 1	Dal	W	0/0	INACTIVE												
Totals			1/0	2	0	2	0.0	0	0	0	0	20	1%			

(	CAREE	ER HIGHS

 Tackles
 5
 (10/25/15 at Car.)

### **INJURY HISTORY**

• Was rendered inactive at NYJ (9/27/15) and at Was. (10/4/15) with a shoulder injury sustained vs. Dal. (9/20/15)

#### TRANSACTIONS

2014 Drafted by PHI in the 5th round...signed 4-year contract
9/4/16 Waived by PHI
9/5/16 Acquired off waivers by SF
10/22/16 Waived by SF
10/24/16 Acquired off waivers by PHI

## **LB** JORDAN HICKS 58

VITALS Weight: 236 Date Of Birth: June 27, 1992 Hometown: Cincinnati. OH HS: Lakota West (West Chester Township, OH) **College: Texas NFL Experience: 2nd Year** Draft Pick: D3-15 (84th overall) by Philadelphia

Height: 6-1

## MOST INTERCEPTIONS **NFL LINEBACKERS IN 2016**

- Rk. Player (Team)
- 1. Jordan Hicks (Phi.).....5
- 2. C.J. Mosley (Bal.) ...... 4
- Deion Jones (Atl.)...... 3 Zachary Orr (Bal.) ...... 3

# **CAREER TAKEAWAYS**

According to Elias Sports Bureau, Hicks is the first NFL LB to record 11+ takeaways (7 INTs, 4 FRs) in his first 24 career games since Hall of Famer Jack Ham (1971-72).

If he could play another sport, what team/position: Point guard, NY Knicks Three favorite throwback jerseys: Michael Jordan, Bulls; Michael Jordan, UNC; Ronaldinho, F.C. Barcelona

INTs

First job: Worked for a real estate company during high school, taking photos of foreclosed homes

- Talent he'd most like to have: To be multilingual
- **Biggest pet peeve: People chewing loudly**
- Favorite book: Quiet Strength by Tony Dungy
- Favorite TV show: The Fresh Prince of Bel-Air
- Favorite Movie: Cool Runnings

"Jordan, he's a guy who is kind of above his years. To me, it's not like he's a rookie ... He's a pretty smart guy. So it wasn't like he has some big learning curve to hurdle. He was ready to go from the start ... He came in calm. For me it was like playing with another veteran player because of how he approaches the game. He really, really impressed me a lot. Kid's gonna be a great player."

#### - Former Eagles LB DeMeco Ryans

Originally selected by the Eagles in the 3rd round (84th overall) of the 2015 NFL Draft. Jordan Hicks is one of the budding, young stars on Philadelphia's defense. After missing the final eight games of his rookie campaign in 2015 with a torn pectoral tendon, Hicks established himself with a breakout season in 2016, starting all 16 games and leading all NFL LBs with a career-high 5 INTs. According to Elias Sports Bureau, Hicks is the first NFL LB to record 11+ takeaways (7 INTs, 4 FRs) in his first 24 career games since Hall of Famer Jack Ham (1971-72).

### CAREER HIGHLIGHTS

- According to Elias Sports Bureau, is the first NFL LB to record 11+ takeaways (7 INTs, 4 FRs) in his first 24 career games since Hall of Famer Jack Ham (1971-72)
- Is one of only five LBs in NFL history with 7+ INTs in their first two seasons, joining Al Richardson (8, 1980-81), Jack Ham (9, 1971-72), Mike Stratton (9, 1962-63) and Archie Matsos (10, 1960-61)
- Is the first Eagles player to register 7+ INTs in their first two seasons since Eric Allen (9, 1988-89)
- Since entering the league in 2015, is tied with Thomas Davis for the most INTs (7) by an NFL LB
- In 2016, led all NFL LBs with a career-high 5 INTs, which is tied with Bill Bergey (5 in 1974) for the 4th-highest total by a non-defensive back in team history, trailing only William Thomas (7 in 1995), Chuck Weber (6 in 1960) and Hall of Famer Chuck Bednarik (6 in 1953)

#### 2016 HIGHLIGHTS

THREE-STEP

DROP

- Started all 16 games and played 95% (971) of the team's defensive snaps after missing the final eight games of his rookie campaign in 2015 with a torn pectoral tendon
- Tied for the 5th-most INTs (career-high 5) in the NFL, trailing only Casey Hayward (7), Quintin Demps (6), Marcus Peters (6) and Dominique Rodgers-Cromartie (6) (most among all NFL LBs)
- Tied with Bill Bergey (5 in 1974) for the 4thmost INTs (5) by a non-defensive back in Eagles history, trailing only William Thomas (7 in 1995), Chuck Weber (6 in 1960) and Hall of Famer Chuck Bednarik (6 in 1953)

# LB JORDAN HICKS

					ŀ	IICKS'	CARE	ER S	TATIS	<b>FICS</b>								
				Т	ACKLES	;			PASS	DEFEN	ISE		F	UMBL	ES	DEF SI	NAPS	ST
Year	Team	GP/GS	Total	Sacks	Int	Yards	Lg	TD	KD	FF	FR	Yards	Played	Pct	Т			
2015	Philadelphia	8/5	1.0	2	67	67t	1	0	1	3	11	453	75%	0				
2016	Philadelphia	16/16	95	68	27	4	1.0	5	41	34	0	7	0	1	0	971	95%	0
Totals		24/21	149	112	37	6	2.0	7	108	67t	1	7	1	4	11			0
	CAREER HIGHS																	
Tackles	<b>::</b> 14 (9/27/15 a	it NYJ)						Inter	ceptions	<b>:</b> 2 (1/′	1/17 vs	. Dal.	)					
Sacks:	1 (2 times) last	10/23/1	6 vs. Mir		Fumb	le Reco	veries	<b>:</b> 1 (4 t	imes)	last 9/	/19/16	at Chi.						
Touchd	owns: 1 (67-ya	rd interd	ception r	eturn at	Dallas d	on 11/8/	(15)											-

			2	016 (	GAM	E-BY	-GA	ME S	TAT	rist	ICS					
Date	Орр	W/L	GP/GS	S	Α	TT	Sac	Hur	Int	Yds	Lg	KD	FF	FR	Snaps	Pct
Sep 11	Cle	W	1/1	5	1	6	0.0	0	0			1	0	0	51	100%
Sep 19	at Chi	W	1/1	1	0	1	0.0	0	0			0	0	1	39	75%
Sep 25	Pit	W	1/1	2	1	3	0.0	1	0			2	0	0	49	82%
Oct 9	at Det	L	1/1	3	2	5	0.0	0	0			0	0	0	48	79%
Oct 16	at Was	L	1/1	6	2	8	0.0	0	0			0	0	0	74	100%
Oct 23	Min	W	1/1	6	6	12	1.0	0	0			1	0	0	76	100%
Oct 30	at Dal	L	1/1	7	3	10	0.0	1	1	0	0	0	0	0	78	100%
Nov 6	at NYG	L	1/1	5	2	7	0.0	0	1	3	3	1	0	0	64	100%
Nov 13	Atl	W	1/1	3	1	4	0.0	0	0			0	0	0	48	96%
Nov 20	at Sea	L	1/1	3	0	3	0.0	1	0			0	0	0	67	100%
Nov 28	GB	L	1/1	7	1	8	0.0	1	0			0	0	0	71	100%
Dec 4	at Cin	L	1/1	4	1	5	0.0	0	0			0	0	0	63	98%
Dec 11	Was	L	1/1	3	3	6	0.0	0	0			0	0	0	46	96%
Dec 18	at Bal	L	1/1	3	0	3	0.0	0	1	34	34	0	0	0	58	100%
Dec 22	NYG	W	1/1	5	3	8	0.0	0	0			0	0	0	83	93%
Jan 1	Dal	W	1/1	5	1	6	0.0	0	2	4	2	1	0	0	56	100%
Totals			16/16	68	27	95	1.0	4	5	41	34	7	0	1	971	<b>9</b> 5%

#### 2016 HIGHLIGHTS - Cont.

- Totaled 6 tackles (5 solo) and a career-high 2 INTs in the season finale victory vs. Dal. (1/1/17). Became the first Eagles LB to produce multiple INTs in a single game since William Thomas (2) on 9/22/96 at Atlanta
- Notched 8 tackles (5 solo) in the 24-19 win vs. NYG (12/22)
- Finished with 5 tackles (3 solo), 1 TFL and 1 INT at Bal. (12/18). Intercepted Ravens QB Joe Flacco in the 4th quarter and returned it 34 yards to set up an Eagles scoring drive
- Registered 8 tackles (7 solo) while adding 1 hurry vs. GB (11/28)
- Produced 7 tackles (6 solo), 1 INT and 1 pass defensed at NYG (11/6). Registered INTs in back-to-back games for the first time in his career
- Recorded his 1st INT of the season at Dal. (10/30), while adding 10 tackles (7 solo) and 1 hurry
- Posted a season-high 12 tackles (6 solo), including 1 TFL, along with 1 pass defensed in the 21-10 victory vs. Min. (10/23)
- Registered 8 tackles (6 solo), including 2 TFL, at Was. (10/16)
- Totaled 3 tackles (2 solo), 2 passes defensed and 1 QB hurry in the 34-3 win vs. Pit. (9/25)

- Notched the 4th fumble recovery of his NFL career following a sack-fumble by Destiny Vaeao in the *Monday Night Football* victory at Chi. (9/19)
- Logged 6 tackles (5 solo) and 1 pass defensed in the seasonopening victory vs. Cle. (9/11)

#### BIRDSEED

- Credits his high school defensive coordinator, Carlton Gray, a former NFL safety, with "helping lay the foundation of my game. He taught me the game. When anyone says that I'm a smart player, it's becuase of his help"
- Born in Colorado Springs, CO, and lived in Indiana (ages 1-6) and South Carolina (agest 6-11) before moving to Ohio. Also played for two head coaches and four different defensive coordinators at Texas
- Reflected Hicks, "Change does not scare me and I don't take anything for granted. I also think I'm able to see the positives of every different situation I'm in whether I'm prepared or not. It's enhanced my confidence and humility all at the same time:
- Is the son of Scott Hicks and Kelly Justice. Scott is a high school basketball coach in Indianapolis. Has an older sister, Taylor, and three younger brothers, Scotty, Cameron and Ethan

# 27 S MALCOLM JENKINS



Redskins; Michael Jordan, UNC

Favorite team/athlete growing up: Denver Broncos/Ray Lewis Pet peeve: Wasting time

Favorite movie: School Daze

## Pro Bowl: 2016

As a true student of the game, a dynamic playmaker from the safety position and a tireless philanthropist in the community, Malcolm Jenkins has emerged as a pillar in the Eagles locker room. Following a Pro Bowl season in 2015, Jenkins picked up right where he left off in 2016, as he became the only player in franchise history to string together three straight seasons with an INT-TD. He signed a three-year contract with the Eagles on the first day of free agency in 2014 and provided instant veteran leadership on the team's defensive unit. Originally a first-round draft pick (14th overall) of the Saints in 2009 out of Ohio State, Jenkins was a two-time defensive team captain during his time in New Orleans. The eight-year veteran launched the Malcolm Jenkins Foundation in 2010 in an effort to enhance the lives of children in under-served communities.

## CAREER HIGHLIGHTS

- Joined Lito Sheppard (2 in 2004), Eric Allen (4 in 1993), Seth Joyner (2 in 1992) and Bibbles Bawel (2 in 1955) as the only Eagles to produce multiple INT-TDs in a single season
- Intercepted Giants QB Eli Manning twice (1 for TD) vs. NYG (12/22/16), giving him his second-career multi-INT game. Became the first Eagles player with 2 INTs and 1 TD in a single game since Dimitri Patterson at Was. (11/15/10) and the first Eagles player to total 2+ INTs in a game since Kurt Coleman and Dominique Rodgers-Cromartie at Cle. (9/9/12). His performance earned him his fourth-career NFC Defensive Player of the Week award and his second with the Eagles
- After picking off Redskins QB Kirk Cousins at Was. (10/16/16) and returning it 64 yards for the TD, became the first player in Eagles history to record an INT-TD in three consecutive seasons
- Earned his first trip to the Pro Bowl in 2015 after registering career and team highs in tackles (120), passes defensed (15) and forced fumbles (3)
- Garnered his third NFC Defensive Player of the Week award after recording his 4th career INT-TD, second as an Eagle, when he returned a 99-yard interception to the end zone off of Patriots QB Tom Brady at NE (12/6/15). It tied for the third-longest in team history and was the longest since Lito Sheppard's 102-yarder vs. Dal. (10/8/06). He also became the fourth Eagle and the first safety in team history with a pick-six in back-to-back years (Sheldon Brown, Joe Lavender, Jim Nettles)
- Became the first Eagles safety since Brian Dawkins in 2004 to record an interception in three consecutive games after picking off Colin Kaepernick at SF (9/28/14) and returning it 53 yards for a score
- Voted a two-time defensive team captain by his New Orleans teammates in 2012 and 2013
- Named to the 2011 USA Football All-Fundamentals Team and earned the Saints Man of the Year award
- In 2010, named Associated Press 2nd-team All-Pro

# 27 S MALCOLM JENKINS

## **CAREER HIGHLIGHTS - Cont.**

- Became the first Saints defender since 2001 to earn NFC Defensive Player of the Week honors when he did so in Weeks 12 and 14 during the 2010 season
- Picked off Rams QB Sam Bradford twice in Saints territory, one of which he returned for a 96-yard touchdown in a win vs. StL (12/12/10)

#### BIRDSEED

- Credits many for helping him get to where he is today, but he singled out three people: his father, Lee Jenkins; his high school football and track coach, Larry Lester; and his college coach Jim Tressel. "My father's best advice was 'You don't know what you don't know,' meaning you constantly need to learn more. Larry Lester taught me how to prepare and how to train. We'd sometimes be the only two people on the field on a weekend, just trying to get myself better. And Coach Tressel taught me about integrity and how to be a pro before I even became a pro"
- After reading *The Zombie Survival Guide* by Max Brooks, Jenkins began collecting an array of different survival tools in what he describes as "a half-hearted attempt at doomsday prepping." Also names AMC's *The Walking Dead* as his favorite TV show
- In 2016, Jenkins participated in a NFL version of Celebrity Family Feud hosted by Steve Harvey, which aired on July 3. Jenkins and the rest of the NFC defense defeated the AFC offense and collected \$25,000 for Got Your 6 charity in the Fast Money round thanks to Jenkins' impressive 152-point effort



- Active in the New Orleans community, was recognized in 2013 with the John Wooten Professional Leadership Award for devoting his time and serving as a leader on and off the field
- In 2012, earned the Jesse Owens Influential Athlete Award by the Ohio State Alumni Association. This award acknowledges "an African-American alumnus and former student-athlete who exemplifies great character and talent, demonstrates exceptional professional success and continues to reflect the highest qualities of a consummate athlete and humanitarian"
- His wife, Morrisa, recently started a company called Meaux Moisture (**meauxmoisture.com**) which sells all-natural body care products. "I use her products on my beard," says Jenkins. "I give all the credit for my beard to my wife"

## 2016 HIGHLIGHTS

- Became the only player in Eagles history to register three consecutive seasons with an INT-TD
- Joined Lito Sheppard (2 in 2004), Eric Allen (4 in 1993), Seth Joyner (2 in 1992) and Bibbles Bawel (2 in 1955) as the only Eagles to produce multiple INT-TDs in a single season

#### **HUMBLE BEGINNINGS**

For a player who won a Super Bowl and played in a Pro Bowl, his career did not exactly begin in a blaze of glory. Jenkins was originally a nine-year old, back-up guard for the Piscataway Braves of his Pop Warner squad in New Jersey. Jenkins recalled that he played just seven plays per game that was mandatory for all players in that league. "All I remember is that I got my 7 plays in and from there it was a race to get the free hot dog."



STYLIN' IN THE SECONDARY

Jenkins has fully immersed himself in the world of fashion and, more specifically, the bow tie. At the suggestion from his wife, Morrisa, Jenkins launched his own company, Rock Avenue Bow Ties, which specializes in the design and creation of neck wear and pocket squares and encourages self expression in its customers. For more information on Rock Avenue, visit rockavenuebowties.com.



- Joined Chiefs S Eric Berry, Falcons LB Deion Jones and Broncos CB Bradley Roby as the only players in the NFL with 2 INT-TDs in 2016
- Finished second on the team in tackles (114), tied for second in INTs (3) and placed third in passes defensed (13)
- Notched his second-career multi-INT game after picking off Giants QB Eli Manning twice vs. NYG (12/22). His first INT of the day came early in the first quarter when he returned it 34 yards for the score. He became the first Eagles player with 2 INTs and 1 TD in a single game since Dimitri Patterson at Was. (11/15/10) and the first Eagles player to record 2+ INTs in a game since Kurt Coleman and Dominique Rodgers-Cromartie at Cle. (9/9/12). His performance earned him his fourth-career NFC Defensive Player of the Week award and his second with the Eagles
- Recovered a fumble in the first quarter vs. Min. (10/23) after DE Connor Barwin sacked Vikings QB Sam Bradford and stripped the ball loose in Eagles territory
- In his 100th career start, intercepted a pass from Redskins QB Kirk Cousins, which he returned 64 yards for a TD at Was. (10/16)
- Sacked Bears QB Jay Cutler for a 10-yard loss on the second play of the game in a 29-14 Monday night victory at Chi. (9/19)

# the MALCOLM JENKINS foundation

#### THEMALCOLMJENKINSFOUNDATION.ORG

Launched in 2010, the Malcolm Jenkins Foundation aims to provide resources, experiences and opportunities for the underserved youth. The organization's goal is to inspire and create positive change in the lives of children. Said Jenkins, "For as much as I have been given in life, I feel obligated to give children the guidance, experience and an opportunity. And then watch them take off." For more info, log onto **TheMalcolmJenkinsFoundation.org** 

# 27 S MALCOLM JENKINS

			2	016 (	GAM	E-BY	-GA	ME S	TA	rist	ICS					
Date	Орр	W/L	GP/GS	S	Α	TT	Sac	Hur	Int	Yds	Lg	KD	FF	FR	Snaps	Pct
Sep 11	Cle	W	1/1	2	2	4	0.0	0	0	0		1	0	0	51	98%
Sep 19	at Chi	W	1/1	3	1	4	1.0	0	0	0		1	0	0	52	100%
Sep 25	Pit	W	1/1	4	3	7	0.0	0	0	0		3	0	0	60	100%
Oct 9	at Det	L	1/1	3	4	7	0.0	0	0	0		0	0	0	61	100%
Oct 16	at Was	L	1/1	7	1	8	0.0	0	1	64	64t	1	0	0	74	100%
Oct 23	Min	W	1/1	6	1	7	0.0	2	0	0		1	0	1	76	100%
Oct 30	at Dal	L	1/1	9	1	10	0.0	0	0	0		0	0	0	78	100%
Nov 6	at NYG	L	1/1	3	3	6	0.0	0	0	0		1	0	0	64	100%
Nov 13	Atl	W	1/1	6	2	8	0.0	0	0	0		0	0	0	50	100%
Nov 20	at Sea	L	1/1	7	0	7	0.0	0	0	0		0	0	0	67	100%
Nov 28	GB	L	1/1	8	3	11	0.0	0	0	0		0	0	0	71	100%
Dec 4	at Cin	L	1/1	6	3	9	0.0	0	0	0		0	0	0	64	100%
Dec 11	Was	L	1/1	1	3	4	0.0	0	0	0		0	0	0	48	100%
Dec 18	at Bal	L	1/1	5	1	6	0.0	0	0	0		1	0	0	58	100%
Dec 22	NYG	W	1/1	7	3	10	0.0	0	2	34	34t	3	0	0	89	100%
Jan 1	Dal	W	1/1	5	1	6	0.0	1	0	0		1	0	0	56	100%
Totals			16/16	82	32	114	1.0	3	3	98	64t	13	0	1	1019	100%



(	CARE	ER HIGHS				
Tackles         13         (11/5/12 vs. Phi.)           INTs         2         (2x - 12/22/16 vs. NYC						
INTs	2	(2x - 12/22/16 vs. NYG)				
INT Long	99t	(12/6/15 at NE)				
Sacks	1.5	(10/13/13 at NE)				

	MULTI	-INT GAM	ES (2)									
INTs Date Opponent Quarterback												
2	12/22/16	vs. NYG (W)	Eli Manning									
2	12/12/10	vs. StL (W)	Sam Bradford									

					JE	NKINS	5' CARI	EER	STAT <mark>I</mark> S	TICS	;							
				Т	ACKLES	;			PASS	DEFE	NSE		F	UMBL	ES	DEF S	NAPS	ST
Year	Team	GP/GS	Total	Solo	Asst	TFL	Sacks	Int	Yards	Lg	TD	KD	FF	FR	Yards	Played	Pct	Т
2009	New Orleans	14/6	55	49	6	NA	0.0	1	14	14	0	4	0	0	0	NA	NA	9
2010	New Orleans	15/15	64	54	10	NA	1.0	2	105	96t	1	12	1	2	0	NA	NA	4
2011	New Orleans	15/15	77	63	14	NA	1.0	0	0		0	9	1	1	30	NA	NA	0
2012	New Orleans	13/13	94	65	29	NA	0.0	1	55	55t	1	7	0	0	0	873	77%	0
2013         New Orleans         14/14         68         44         24         NA         2.5         2         35         31         0         6         2         0         0														819	84%	1		
2014	Philadelphia	16/16	113	68	45	3.0	0.0	3	67	53t	1	14	0	1	0	1153	100%	4
2015	Philadelphia	16/16	120	92	28	13.0	0.0	2	99	99t	1	15	3	1	0	1214	100%	9
2016	Philadelphia	16/16	114	82	32	5.0	1.0	3	98	64t	2	13	0	1	0	1019	100%	3
Totals		119/111	705	517	188	21.0	5.5	14	473	99t	6	80	7	6	30			30
	PLAYOFFS																	
2009																0		
2010	New Orleans	0/0					l	NJUR	ED RES	ERVE	(HAMS	TRING	3)					
2011	New Orleans	2/2	13	12	1		1.0	0	0		0	1	0	0	0	NA	NA	0
2013	New Orleans	2/2	8	4	4		0.0	0	0		0	0	0	0	0	118	100%	0
Totals		6/4	26	21	5		1.0	0	0		0	2	0	0	0			0
					ADD	ITION	AL CA	REER	STAT	ISTIC	s							
Blocke	d Field Goals:	(1) - 2012	2 (vs. SF	- 11/25	[David A	kers])												
Specia	l Teams Forced	d Fumble	<b>s:</b> (3) - 2	014 (1),	2009 (2)													
Specia	l Teams Fumbl	e Recove	ries: (1)	- 2009 (	1)													
			,															

TOUCHDOWNS (7)						
Touchdown	Date	Opponent	Touchdown	Date	Opponent	
99-yd Int. ret.	12/6/15	at NE (QB T. Brady)	53-yd Int. ret.	9/28/14	at SF (QB C. Kaepernick)	
96-yd Int. ret.	12/12/10	vs. StL (QB S. Bradford)	34-yd Int. ret.	12/22/16	vs. NYG (QB E. Manning)	
64-yd Int. ret.	10/16/16	at Was. (QB K. Cousins)	30-yd Fum. ret.	12/26/11	vs. Atl. (WR J. Jones)	
55-yd Int. ret.	11/18/12	at Oak. (QB C. Palmer)				

NFL PLAYER OF THE WEEK HONORS					
NFC Defensive Player of the Week	12/22/16 vs. NYG				
NFC Defensive Player of the Week	12/6/15 at NE				
NFC Defensive Player of the Week	12/12/10 vs. StL				
NFC Defensive Player of the Week	11/25/10 at Dal.				

# 65 T LANE JOHNSON

VITALS

Weight: 317 Date Of Birth: May 8, 1990 Hometown: Groveton, TX HS: Groveton College: Oklahoma NFL Experience: 4th Year Draft Pick: D1-13 (4th overall) by Philadelphia

Height: 6-6

# **IN THE TRENCHES**

Best part of being an o-lineman: Being physical and the brotherhood that exists among the other lineman Worst part about being 6-6, 310: Not having the beach body you want Most underrated aspect of the position: Athleticism Best player he has lined up against: Dwight Freeney

# THREE-STEP DROP

Funniest Eagle: Allen Barbre Favorite movie: Forrest Gump First job: Grave digger in high school Favorite TV show: Impractical Jokers Biggest pet peeve: Drivers that take a long time to make a turn Hobbies: Hunting and fishing Favorite teams/athletes growing up: Green Bay Packers, Houston Rockets and Brett Favre Three favorite throwback jerseys: Hakeem Olajuwon, Rockets; Michael

Vick, Falcons; Bo Jackson, Raiders

If he could play another sport, what position/team: Small forward, Rockets

A physically gifted athlete who played collegiately as a quarterback, tight end and defensive lineman before transitioning to the offensive line in 2011 at Oklahoma, Lane Johnson was drafted by the Philadelphia Eagles with the No. 4-overall pick in the 2013 NFL Draft. During the 2016 offseason, Johnson signed a new six-year contract with the Eagles.

### 2015 HIGHLIGHTS

• Started all 16 games for the Eagles, opening 14 contests at RT and making his first two career starts at LT at Dal. (11/8) and vs. Mia. (11/15)

#### BIRDSEED

- Credits his mother, Ray Ann, for being where he is today. "She was a single mother and she raised me by herself. She didn't have a lot, but she made sure I was happy." Ray Ann has a degree in criminal justice and works as a social worker with deathrow inmates at a prison in Riverside, TX. Lane was proud to purchase his mother a new home in 2014
- Did not receive a single college football offer out of high school. "That left me with a bitter taste in my mouth and a chip on my shoulder. It motivated me then and still does to this day"
- His graduating class from Groveton (TX) High School consisted of a total of 35 students. In fact, Groveton's listed population in 2010 was just 1,057
- Leans on the advice of his father-in-law, John Goodman, who played defensive line for the Pittsburgh Steelers from 1981-85. "He's been a mentor to me. He's been in my shoes; been there, done that. He's taught me how to best work through adversity and the tough times"
- Before transfering to Oklahoma, played one year for head coach J.J. Eckert at Kilgore (TX) College. Eckert on Johnson's progression: "One day we were in a goal-line drill and we were short a tight end due to injuries and we have this big monster (Lane) sitting right next to us. We said, 'Could you go play tight end on this play? Just run through the C-gap and if you see someone, just hit 'em.' Well, he pancaked a linebacker and Division I college coaches were there and his stock went high basically just on one play in a goal-line drill."

### PERSONAL

- He and his wife, Chelsea, reside in Edmond, OK. They have a son, Jace; a daughter, Journey Layne; and a dog, Mox
- Played quarterback and safety at Groveton (TX) HS, where he was an all-region and honorable mention all-state selection. Groveton also produced former Oilers/Titans and Falcons RB Rodney Thomas
- Also lettered in track and field, as he placed fourth in the shot put at the state's track championships; in baseball, as a pitcher and first baseman; and in basketball
- Began playing football in the 7th grade as a quarterback for the Coldspring Trojans
- Majored in human relations
- Twitter: @Lanejohnson65

	JOHNSON'S CAREER SERVICE										
F	Regular Seaso	n	Playoffs								
Year	Team	GP/GS	Year Team GP/G								
2013	Philadelphia	16/16	2013 Philadelphia 1/1								
2014	Philadelphia	12/12	Totals 1/1								
2015	Philadelphia	16/16	Starts b	y position: 2013	<b>3:</b> 16 at RT;						
2016	Philadelphia	6/6		2 at RT; <b>2015:</b> 14	4 at RT, 2						
Totals		50/50	at LT; <b>2016:</b> 6 at RT								
First NFL name/start: 9/9/13 at											

HIRST NFL game/start: 9/9/13 at Was

#### 2014 HIGHLIGHTS

 Started 12 games at right tackle and helped pave the way for the NFL's third-leading rusher, LeSean McCoy, while giving up just one sack

#### 2013 HIGHLIGHTS

- Made his NFL debut at Was. (9/9) and became the first rookie offensive lineman to start at tackle on opening day for the Eagles since John Welbourn in 1999
- Was part of an offensive line that helped block for the NFL's leading rusher, LeSean McCoy, who finished with a franchisebest 1,607 yards
- Helped the Eagles set a then-team record with 442 points scored and 6,676 total net yards

#### **COLLEGE HIGHLIGHTS**

- As a senior in 2012, started 11 games at left tackle and garnered third-team All-America accolades from CBSSports.com and second-team All-Big 12 honors from the conference's coaches. Anchored a Sooner offense that ranked 12th in the nation with 497.9 yards per game and registered a team-best 123 knockdowns. Also led the Big 12 with 19 TD-resulting blocks
- Was a two-time Academic All-Big 12 first-team honoree
- Started 12 games at right tackle as a junior in 2011 as the Sooners ranked 10th in the nation in scoring (39.5 ppg), fifth in offense (512.3 ypg) and fifth in passing (349.4 ypg) while allowing the seventh-fewest sacks in the nation (11)
- Began his sophomore season of 2010 as a tight end before converting to a defensive lineman
- Redshirted in 2009 after transferring from Kilgore (TX) College
- Appeared in nine games as a reserve quarterback at Kilgore, completing 32 of 61 passes for 510 yards, three touchdowns and seven interceptions, while adding 24 yards and a touchdown on 17 carries

#### LIFE IN THE FAST LANE

Johnson did not start playing football until the 7th grade when he was a guarterback for his middle school squad in Coldspring, TX. He earned all-state honors as a QB in high school, but did not receive a scholarship offer. He began his college career at Kilgore (TX) College, where, at 202 pounds, he quarterbacked the Rangers in 2008 (pictured). After transferring to Oklahoma as a tight end in 2009, he redshirted for one year before playing tight end and defensive end in 2010. He finally settled in as a right offensive tackle in 2011 before moving to the left side in 2012



#### TRANSACTIONS

- 2013 Drafted by PHI in 1st round (4th overall) ... signed 4-year contract
  7/23/14 Suspended by NFL for 4 games
  9/29/14 Activated from reserve/suspended list
- 1/29/16 Signed 6-year contract through 2021
- 10/11/16 Suspended by NFL for 10 games
- 12/20/16 Activated from reserve/supsended list

# **P** | DONNIE JONES

Height: 6-2 Weight: 221 Date Of Birth: July 5, 1980 Hometown: Baton Rouge, LA HS: Baton Rouge Catholic College: LSU NFL Experience: 13th year Acquired: FA (Hou) 2013 Draft Pick: D7-04 (224th overall) by Seattle



# EAGLES PUNTING RECORDS

<b>GROSS AVERAGE</b> ·	
1. Donnie Jones	45.4
2. Joe Muha	43.0
3. Sav Rocca	42.9

### **NET AVERAGE - CAREER\***

1. Donnie Jones	40.5
2. Sav Rocca	37.6
3. Dirk Johnson	36.0

#### PUNTS INSIDE 20 - CAREER^

1. Donnie Jones	117
2. Jeff Feagles	106
3. Sav Rocca	102
4. Sean Landeta	96

#### **GROSS AVERAGE - SEASON**

1.	Joe	Mu	ha, 19	48	47.3
2.	Don	nie	Jones	, 2015	47.0
3.	Mat	Mc	Briar,	2012	46.6
-	_	-	-		

4. Donnie Jones, 2016 45.8

### **NET AVERAGE - SEASON**

1. Donnie Jones, 2015 41.6 2. Donnie Jones, 2016 40.7

- 3. Donnie Jones, 2013 40.5
- 4. Sav Rocca, 2010 39.0

\* Min. 100 punts

^ Became official stat in 1976

## **THREE-STEP DROP**

Actor that would play him in a movie: Will Ferrell in a comedy and Robert De Niro in a drama

- First job: Working in the Chicken Shack at Blue Bayou, a water park in Baton Rouge
- Career if not in football: Working at a brokerage firm
- Favorite movie: The Shawshank Redemption

Favorite TV show: Shows on HGTV and the *Real Housewives* series Favorite meal: Cajun Creole food, red beans and rice, fried catfish Favorite musician: Kenny Chesney, Eric Church

Favorite place to visit: Cabo San Lucas

A veteran of 13 NFL seasons, Donnie Jones signed with the Eagles in 2013 and quickly solidified himself as the top punter in franchise history in terms of both gross and net punting average. His consistent play earned him a contract extension that will keep him in Philadelphia through 2019. Jones was originally drafted by the Seattle Seahawks in the seventh round of the 2004 NFL Draft and went on to become a twotime All-Pro selection with St. Louis from 2008-09.

## **CAREER HIGHLIGHTS**

- Jones is the top punter in Eagles history in terms of gross average, net average, and punts inside the 20
- Has played in 192 consecutive games, which stands as the fourth-longest active streak in the NFL. The three players ahead of Jones in that category include Texans P Shane Lechler (238), Cowboys TE Jason Witten (219), and Giants QB Eli Manning (199)
- One of only seven players in NFL history to record a 50.0 gross avg. in a season, accomplishing the feat in 2008 with St. Louis
- Garnered second-team All-Pro honors in both 2008 and 2009 while with the Rams and was also selected to the 2008 *USA Today* All-Joe team
- Set Texans' team records with a gross average of 47.2 yards and a net of 40.5 yards during his lone season with Houston in 2012
- Holds Rams' franchise records in punts, gross avg. and net avg.

## 2016 HIGHLIGHTS

- His 45.8-yard gross average this season ranked as the fourth-best mark in team history and his 40.7-yard net average was second
- His 47.8-yard net average vs. NYG (12/22) was the fifth-highest single-game total in team history
- Landed two punts inside the 20-yard line at Dal. (10/30), moving past Jeff Feagles (106) and setting the Eagles record
- Booted a 72-yard punt vs. Cle (9/11), the second longest of his career. Also landed three punts inside the 20-yard line, moving into third on the team's all-time list in that category with 99

### BIRDSEED

- Enjoys golfing in his spare time and plays four to five times a week during the offseason. If he could have one talent, he would love to be able to play professionally. "I'd like to be a really good golfer and play on the PGA tour," said Jones. "I'm not bad. I have my good days and my bad, but I love it"
- Has had the opportunity to play two of the most prestigious golf courses in the world - Merion and Pine Valley. Says his ideal foursome to play a round with would be himself, Arnold Palmer, Jack Nicklaus and Tiger Woods
- Favorite part of playing football: "The relationships," said Jones. "The people you meet, the guys you play with. Football is such a great team sport and it's about everybody coming together and working towards a common goal of winning"



	JONES' CAREER STATISTICS													
Year	Team	GP	No	Yds	Avg	OppRet	et Yards TB		NetYds NetAvg		ln20 Lg		Blk	STT
2004	Seattle	6	26	988	38.0	11	79	2	869	32.2	6	51	1	1
2005	Miami	16	88	3,827	43.5	46	227	7	3,460	39.3	31	63	0	3
2006	Miami	16	85	3,640	42.8	49	367	10	3,073	35.7	28	64	1	1
2007	St. Louis	16	78	3,684	47.2	48	437	9	3,067	39.3	18	80	0	0
2008	St. Louis	16	82	4,100	50.0	57	590	7	3,370	41.1	20	68	0	2
2009	St. Louis	16	90	4,212	46.8	41	260	10	3,752	41.7	34	63	0	1
2010	St. Louis	16	94	4,276	45.5	45	435	4	3,761	40.0	32	63	0	1
2011	St. Louis	16	105	4,652	44.3	45	552	9	3,920	37.0	29	65	1	2
2012	Houston	16	88	4,150	47.2	48	483	5	3,567	40.5	28	66	0	2
2013	Philadelphia	16	82	3,681	44.9	28	223	5	3,358	40.5	33	70	1	1
2014	Philadelphia	16	76	3,331	43.8	29	238	7	2,953	38.9	34	68	0	0
2015	Philadelphia	16	86	4,038	47.0	42	215	8	3,663	41.6	29	60	2	0
2016	Philadelphia	16	63	2,888	45.8	25	202	6	2,566	40.7	21	72	0	0
Totals		198	1,043	47,467	45.5	514	4,308	89	41,379	39.7	343	80	6	14
						PLAY0	FFS							
2012	Houston	2	8	308	38.5	4	12	1	276	34.5	3	48	0	0
2013	Philadelphia	1	5	244	48.8	3	31	1	193	38.6	1	55	0	0
Totals		3	13	552	42.5	7	43	2	469	36.1	4	55	0	0

C/	AREER	HIGHS						
Punts	11	1/3/10 vs. SF						
Yards	551	1/3/10 vs. SF						
Long	80	10/21/07 at Sea.						
Inside 20	7	12/1/13 vs. Ari.						
Gross avg.	56.3	11/22/09 vs. Ari.						
Net avg.	52.3	12/14/14 vs. Dal.						

	2016 GAME-BY-GAME STATISTICS												
Date	Орр	W/L	No	Yds	Avg	Net	ТВ	In20	Lg	Blk			
Sep 11	Cle	W	6	295	49.2	39.2	3	3	72	0			
Sep 19	at Chi	W	5	218	43.6	30.6	0	1	55	0			
Sep 25	Pit	W	4	165	41.3	40.5	0	1	47	0			
Oct 9	at Det	L	2	76	38.0	38.0	0	0	42	0			
Oct 16	at Was	L	6	266	44.3	42.2	0	3	55	0			
Oct 23	Min	W	4	202	50.5	43.3	1	1	60	0			
Oct 30	at Dal	L	6	269	44.8	41.7	0	2	62	0			
Nov 6	at NYG	L	3	141	47.0	43.7	0	1	48	0			
Nov 13	Atl	W	2	86	43.0	38.5	0	0	43	0			
Nov 20	at Sea	L	7	344	49.1	39.0	2	0	60	0			
Nov 28	GB	L	2	71	35.5	35.5	0	2	37	0			
Dec 4	at Cin	L	3	118	39.3	36.3	0	2	48	0			
Dec 11	Was	L	2	106	53.0	46.5	0	1	54	0			
Dec 18	at Bal	L	2	94	47.0	47.0	0	1	51	0			
Dec 22	NYG	W	5	237	47.4	47.8	0	2	55	0			
Jan 1	Dal	W	4	200	50.0	44.3	0	1	53	0			
Totals			63	2,888	45.8	40.7	6	21	72	0			

#### **ADDITONAL CAREER STATS**

Passing	2008 (1-0-0)
Rushing	3-9; 2005 (1-0), 2006 (1-0), 2011 (1-9)
Fumbles	2006 (1)
Kickoffs	4-230; 2004 (1-54), 2005 (1-55), 2009 (1-63), 2012 (1-58)

#### PERSONAL

- Greatest love besides football: "Definitely my family," Jones said. "That's something that's very important to me, especially when you have kids. It's so important to be that positive influence for them. I love being able to spend time with them away from football, whether it's going to their games or on vacations with the whole family. It's great to be able to spend quality time with them and help create memories that our kids will have for forever"
- Nickname: Donnie Longball. Was given to him by teammate Connor Barwin
- He and his wife, Aubrie, have a son, Weston, a daughter, Addison, and also have one dog, a poodle named Rilie
- Earned all-state and all-district honors as a senior at Catholic High School in Baton Rouge, LA
- Averaged 43.4 yards per punt on a team that reached the Class 5A semifinals
- Also threw the javelin and participated in the high jump in high school
- Says the last time he scored a touchdown was in 1998
- Favorite restaurant in Philly: Nick's Roast Beef
- Favorite team growing up: LSU Tigers
- Son of Don and Amanda Jones and has a sister, Mandy
- Graduated from LSU with a degree in finance
- Resides in Baton Rouge during the offseason

# 62 C JASON KELCE

Height: 6-3

# VITALS

Weight: 295 Date Of Birth: November 5, 1987 Hometown: Cleveland, OH HS: Cleveland Heights College: Cincinnati NFL Experience: 6th Year Draft Pick: D6a-11 (191st overall) by Philadelphia Pro Bowls: 2015

## He's the conductor of the whole band. It's a pleasure to coach him. He does it all for us out there."

#### - Eagles Offensive Line Coach Jeff Stoutland

Jason Kelce arrived at the University of Cincinnati as a walk-on linebacker in 2006 and is now a Pro Bowl center with the Eagles. Between then and now, Kelce used an incredible amount of athleticism, diligent work ethic, and intelligence to make his present a reality. A 6th-round draft pick of the Eagles in 2012, Kelce made the most of his opportunity as a rookie and became an immediate starter. Following the 2013 season, he was rewarded with a seven-year contract extension through 2020.

#### **CAREER HIGHLIGHTS**

 Voted to the Pro Bowl for the first time in 2014, becoming the first Eagles center to gain such recognition since Jim Ringo was named to his 10th Pro Bowl following the 1967 campaign

#### 2016 HIGHLIGHTS

• Voted 2nd alternate to the Pro Bowl as he was the only Eagles offensive player to play in all 1,133 snaps

#### BIRDSEED

 Serves as a spokesman for Dietz & Watson, a deli foods manufacturer based in Philadelphia. Said Kelce, "It's been a lifelong dream to be



affiliated with the official meat provider of a National Football League team." Kelce also supports the company's military appreciation efforts

- His experience as a linebacker and running back in high school have helped him become the player he is today. "Playing linebacker definitely helped me as an offensive lineman. If you can get in the head of the players you are going up against, that's a huge advantage, like a quarterback who knows what the safeties are thinking."
- Also grew up playing a variety of different sports including hockey, lacrosse, soccer and baseball. "Playing all of those sports has helped me adapt to any circumstance that is thrown my way."
- In 2014, Kelce became the first professional athlete to compete in Wing Bowl, an annual chicken wing eating contest conducted by the Eagles flagship radio station, 94 WIP. He ate 65 wings in 14 minutes

	KELCE'S CAREER SERVICE											
F	Regular Seaso	n	Playoffs									
Year	Team	GP/GS	Year	GP/GS								
2011	Philadelphia	16/16	2013	1/1								
2012	Philadelphia	2/2	Totals		1/1							
2013	Philadelphia	16/16	First NF	L game and sta	<u>rt</u> :							
2014	Philadelphia	12/12	9/11/11	at StL								
2015	Philadelphia	16/16										
2016	Philadelphia	16/16										
Totals		78/78										

# IN THE TRENCHES

Favorite O-lineman: Lou Groza

Most underrated attribute of playing O-line: Intelligence

Most memorable block: "Snow Bowl vs. Detroit. The entire O-line pushed the Lions defense into the end zone on a QB sneak."

THREE-STEP

DROP

In any other sport, what position would you play and what team: Center for the Philadelphia Flyers

Three must-haves on a deserted island: Duct tape, lighter, fishing pole Three favorite throwbacks jerseys: Chuck Bednarik, Eagles; Jim Brown,

Browns; Wayne Gretzky, Oilers Pregame ritual: Listen to Christmas music and comb my beard Favorite movies: The Big Lebowski, The Last Gladiators

First job: Working at a youth ice hockey camp at 14 years old

First football team: Roxboro Rockets in the 7th grade. Played LB and FB



### PERSONAL

- Attended Cleveland Heights (OH) High School, performing as a linebacker and running back for head coach Mike Jones. Was a two-time All Lake Erie-Lake League selection
- Graduated from Cincinnati with a degree in marketing
- Comes from a football lineage, as his younger brother, Travis, was a teammate at Cincinnati (2008-10) as a tight end and was drafted by Kansas City in 2013. His uncle, Don Blalock, played defensive tackle for Purdue (1976-77) and his grandfather, Don Blalock, played football at Ohio University
- Son of Donna and Ed Kelce. Donna works in banking, while Ed is a sales rep in the steel business. Cites his dad as the biggest influence on his career. "He really pushed me to be the best I could be and was somebody that I've always looked up to."
- Favorite teams/players growing up: "I was a huge fan of all the Cleveland sports teams. I was also a fan of the star players like Michael Jordan, Wayne Gretzky and Jerome Bettis."
- Pundits have compared him to All-Pro Jeff Saturday. Kelce met with Saturday after his rookie season to pick his brain. "One of the things I learned from him is that it's not only a physical battle between you and the defensive linemen, but it's also a mental battle."
- Twitter: **@Jkelce**; Instagram: **@jkelce**

#### 2014 HIGHLIGHTS

- Voted to the Pro Bowl for the first time, becoming the first Eagles center to gain such recognition since Jim Ringo was named to his 10th Pro Bowl following the 1967 campaign
- Helped the Eagles generate 6,348 total yards of offense: the fifth-highest total in the NFL. Also paved the way for LeSean McCoy, who finished third in the NFL with 1,319 yards

#### 2013 HIGHLIGHTS

- Named the team's Ed Block Courage Award recipient in 2013. The award honors those NFL players who exemplify commitment to the principles of sportsmanship and courage and is given by a vote of the team for efforts as well as individual performance
- Garnerned USA Today's 2013 All-Joe team honors, which recognizes the NFL players whose work doesn't necessarily garner headlines, but is integral to the success of their team
- Part of an offensive line that helped block for the NFL's leading rusher, LeSean McCoy, who finished with a franchise-best 1,607 yards
- Helped Eagles set a team record with 6,676 total yards of offense and a then-team record 442 points

#### 2011 HIGHLIGHTS

- Was named to *Dallas Morning News* columnist Rick Gosselin's NFL All-Rookie team after starting all 16 games for an offense that set a team record in first downs (356) and a then-team record in total net yards (6,386)
- Along with Danny Watkins, became the first Eagles rookie linemen duo to start 10-or-more games in the same season
- Became the first Eagles rookie offensive lineman to start all 16 games since Doug Brzezineski did so in 1999 and the first rookie in team history to start every game at center. He is also just the 16th player in NFL history to start every game at center during a rookie campaign

#### **KELCE'S BROTHERLY LOVE**



Jason's brother, Travis (shown left on both photos above), is a tight end for the Kansas City Chiefs. The two were teammates at Cincinnati in 2008-10.

• Was part of an offensive line that received the Madden Protector Award at NYG (11/20) and vs. Dal. (10/30). This award is given each week of the regular season to the NFL's top performing offensive line and recognizes the fundamental role offensive linemen play in their teams' success

#### COLLEGE HIGHLIGHTS

- Kelce started his final 38 games at Cincinnati during a 47-game career 26 at left guard and 12 at center
- Started 12 games at center in 2010, and was an All-American honorable mention and All-Big East Conference first-team selection by *The NFL Draft Report*, adding second-team All-Big East honors from the league's coaches
- Helped an inexperienced unit lead the Big East in passing offense (260.7 yards per game), total offense (417.3 yards per game) and scoring offense (27.1 points per game), despite injuries at the quarterback position
- As a junior in 2009, earned All-Big East Conference secondteam honors while starting all 13 games at left guard
- In 2008, earned Sophomore All-American third-team and All-Big East Conference second-team honors from *The NFL Draft Report* in his first season as a starter. Lined up at left offensive guard for all 13 games and paved the way for an offense that averaged 370.6 yards per game
- In 2007, the former walk-on linebacker added over 40 pounds to his frame during the offseason, shifting to the offensive line, where he competed in nine games as a reserve at center and both offensive guard positions
- Joined the team as a walk-on in 2006, earning Scout Team Defensive Player of the Year honors while lining up as a 240pound linebacker

#### **INJURY HISTORY**

- Was inactive at SF (9/28/14), vs. StL (10/5/14), vs. NYG (10/12/14) and at Ari. (10/26/14) due to a sports hernia suffered vs. Was. (9/21/14)
- Placed on season-ending injured reserved after suffering a partially-torn ACL and a torn MCL during the third quarter vs. Bal. (9/16/12)

#### TRANSACTIONS

- 2011 Drafted by PHI in 6th round ... signed 4-year contract
- 9/18/12 Placed on Injured Reserve (knee)
- 2/27/14 Signed by PHI to a 7-year contract through 2020

# **95 LB MYCHAL KENDRICKS**

Hometown: Fresno, CA HS: Hoover (Fresno, CA) College: California NFL Experience: 5th year Draft Pick: D2a-12 (46th overall) by Philadelphia

Date Of Birth: September 28, 1990

VITALS

Height: 6-0

Weight: 240

# 4+ SACKS & 3+ INTs IN EAGLES HISTORY (SINCE 1982)

<u> Player (Season)</u>	<u>Sacks</u>	<u>INTs</u>
Seth Joyner (1992)	6.5	4
Seth Joyner (1991)	6.5	3
William Thomas (1996)	5.5	3
Mychal Kendricks (2013	) 4.0	3

# THREE-STEP DROP

First job: Worked the concession stands for several local semi-pro teams Funniest Eagle: Lane Johnson

If he could play another sport what team/position: Defender for Barcelona Best players he's ever lined up against: Aaron Rodgers and Drew Brees Three favorite throwback jerseys: Kobe Bryant (#8), Lakers; Ricky

Williams, Texas; Willie Mays, San Francisco Giants Can't live without: Oreo cookies Strangest thing he likes to eat: Eggo's with Kraft singles

### There's such a drive there with him. You either have it or you don't. He does, and the potential is unlimited for him.<sup>11</sup>

#### - Former Eagles Linebacker DeMeco Ryans

A second-round draft choice of the Eagles in 2012, Mychal Kendricks was inserted as a starter on the Eagles defense as a rookie. Since then, he has remained a contributor on the defensive unit, which ultimately led to a four-year extension in 2015 that will keep him in Philly through the 2019 season. Prior to entering the NFL, he was named the 2011 Pac-12 Defensive Player of the Year at Cal.

#### BIRDSEED

- Mychal's father, Marvin, was on the Eagles training camp roster in 1972 after playing college football at UCLA, where he led the Bruins in rushing twice in 1970 and 1971. Said Mychal: "He was so happy the day I got drafted here because the Eagles were his team. I remember being so excited, but he may have even been more excited. He followed them all the time when I was growing up. It was a dream come true for the both of us."
- Began playing football in the 8th grade for the Wawona Wildcats as a safety and fullback

## **CAREER HIGHLIGHTS**

- Is one of only three Eagles since 1982 to post at least four sacks and three interceptions in a single season, recording four sacks and three picks in 2013. Joined Williams Thomas (1996) and Seth Joyner (1991 and '92) as the only other Eagles to accomplish the feat
- In 2013, he and DeMeco Ryans became the first pair of linebackers in Eagles history to post 4+ sacks and 2+ interceptions in the same season
- Most underrated attribute of playing linebacker: "You need to be a little crazy. All good linebackers either have a few screws loose or a few screws wound too tight."



Mychal's younger brother, Eric, was a secondround draft pick of the Minnesota Vikings in 2015. They grew up playing football, basketball and soccer together and remain very close to this day. The brothers workout, snowboard and skateboard together whenever possible. Their 2015 stats were nearly identical:

Mychal (91 tackles and 3 sacks) Eric (92 tackles and 4 sacks)


### KENDRICKS' BROTHERLY LOVE

# **LB** MYCHAL KENDRICKS

	KENDRICKS' CAREER STATISTICS																	
	TACKLES         PASS DEFENSE         FUMBLES         DEF SNAPS													ST				
Year	Team	GP/GS	Total	Solo	Asst	TFL	Sacks	Int	Yards	Lg	TD	KD	FF	FR	Yards	Played	Pct	Т
2012	Philadelphia	15/14	88	70	18	8.0	1.0	0	0	0	0	11	0	0	0	927	88%	0
2013	Philadelphia	15/15	137	96	41	3.0	4.0	3	25	18	0	1	1	4	0	991	83%	0
2014	Philadelphia	12/11	108	77	31	4.0	4.0	0	0	0	0	2	3	0	0	761	66%	0
2015	Philadelphia	13/13	91	71	20	8.0	3.0	0	0	0	0	1	1	0	0	628	52%	3
2016	Philadelphia	15/8	29	24	5	2.0	0.0	0	0	0	0	1	0	1	0	273	27%	9
Totals		70/61	453	338	115	25.0	12.0	3	25	18	0	16	5	5	0			12
							PLA	YOFF	S									
2013	Philadelphia	1/1	10	10	0	1.0	0.0	0	0	0	0	0	0	0	0	72	100%	0
Totals		1/1	10	10	0	1.0	0.0	0	0	0	0	0	0	0	0			0

			2	016	GAM	E-BY	-GA	ME S	TAT	rist	ICS					
Date	Орр	W/L	GP/GS	S	Α	TT	Sac	Hur	Int	Yds	Lg	KD	FF	FR	Snaps	Pct
Sep 11	Cle	W	1/0	0	0	0	0.0	0	0	0		0	0	0	19	37%
Sep 19	at Chi	W	1/1	3	0	3	0.0	0	0	0		0	0	0	20	38%
Sep 25	Pit	W	1/1	1	0	1	0.0	0	0	0		0	0	0	9	15%
Oct 9	at Det	L	1/0	2	1	3	0.0	0	0	0		0	0	0	26	43%
Oct 16	at Was	L	1/1	3	0	3	0.0	0	0	0		0	0	0	22	30%
Oct 23	Min	W	1/0	2	0	2	0.0	2	0	0		0	0	0	24	32%
Oct 30	at Dal	L	1/0	3	0	3	0.0	0	0	0		0	0	0	19	24%
Nov 6	at NYG	L	1/0	1	0	1	0.0	0	0	0		0	0	0	3	5%
Nov 13	Atl	W	1/1	3	2	5	0.0	1	0	0		1	0	0	19	38%
Nov 20	at Sea	L	1/1	2	1	3	0.0	0	0	0		0	0	0	31	46%
Nov 28	GB	L	1/1	1	0	1	0.0	0	0	0		0	0	0	13	18%
Dec 4	at Cin	L	1/1	0	0	0	0.0	0	0	0		0	0	1	26	41%
Dec 11	Was	L	1/0	1	0	1	0.0	0	0	0		0	0	0	8	17%
Dec 18	at Bal	L	1/0	0	1	1	0.0	0	0	0		0	0	0	20	34%
Dec 22	NYG	W	1/1	2	0	2	0.0	0	0	0		0	0	0	14	16%
Jan 1	Dal	W	0/0					IN	IACT	IVE (0	QUAD	)				
Totals			15/8	24	5	29	0.0	3	0	0	0	1	0	1	273	27%

	CAR	EER HIGHS									
Tackles         17         10/27/13 vs. NYG											
Sacks	2.0	12/22/13 vs. Chi.									
INTs	1	3x - 12/29/13 at Dal.									



## PERSONAL

95

- A huge fan of former Broncos running back Terrell Davis growing up, Kendricks donned #30 in college in his honor
- Starred at Hoover HS in Fresno, CA, leading his club with 175 tackles and 4.0 sacks as a senior, while also registering a teambest 742 rushing yards on 103 carries and six touchdowns, as well as 1,035 all purpose yards
- Parents are Yvonne Thagon and Marvin Kendricks. Yvonne is a pharmacist technician and Marvin is a retired social worker. Also has a stepmother, Joanne, who is a medical sales rep for Merck
- His three brothers all played college football: Chad (graduated from Sacramento State), Terence (graduated from Fresno State) and Eric (graduated from UCLA). Eric currently plays for the Minnesota Vikings

## 2016 HIGHLIGHTS

Ranked third on the team with nine special teams tackles

• Recovered a fourth quarter fumble at Cin. (12/4), after LB Nigel Bradham stripped the ball loose from Bengals T Jake Fisher

### **INJURY REPORT**

• Was rendered inactive in Week 17 vs. Dal. (1/1) with a quad injury

#### **RENAISSANCE MAN**

While he was always known for his athletic talents on the field growing up, Kendricks' passion off the field is in the fine arts. Kendricks attended Bullard Talent, a private school that specializes in the fine arts from kindergarten through 8th grade. While there, Kendricks acted in plays such as Robin Hood, Aladdin and The Lion King. He also learned to dance in hip-hop, urban, tap and jazz styles. Said Kendricks: "I really have an appreciation for all kinds of art and going there really instilled that in me at a young age. I would go there during the day and then play sports for other schools. I remember you'd have to win a raffle to get your kids in, so my mom did that for me and I got lucky."

# **96 DT | BENNIE LOGAN**



# **THREE-STEP DROP**

In any other sport, what position would you play and what team:

Goaltender for the Los Angeles Kings

Three favorite throwback jerseys: Reggie White, Eagles; Joe Montana,

49ers; William Perry, Bears

Favorite Superhero: Joker

Favorite TV Show: Life Below Zero and The First 48

Nicknames: Mad Dog and Smoke

Favorite recent movie seen: 13 Hours: The Secret Soldiers of Benghazi

That Happened: Once mistaken for James Harden by a fan while

attending a 76ers-Rockets game

A third-round draft choice of the Eagles in 2013, Bennie Logan has been a dependable force and productive member of the Eagles defensive line from the nose tackle position. The Coushatta, LA, native helped anchor LSU's defensive line and wore the famed #18 jersey during his final season in Baton Rouge.

#### BIRDSEED

- Credits his grandmother, Ella Faye Bonner, and his cousin, Harry Gary, as the two biggest influences in his life. "My grandmother is my hero because when my mother passed away, she took me in and raised me from junior high to high school and even helped me through college," said Logan. "My cousin, Harry, pushed me to work hard and motivated me and stayed on me. He paid for me to go to LSU's camp and that's when I really came onto the scene. Without him helping me by paying for me to go to the camp and by pushing me to work hard, I wouldn't be in the place that I am."
- If Logan could trade places with one person for one day, he would like to experience what it is like to be homeless. "I come from a background that wasn't the best and it would be interesting to see how it is to live without a house and to have to look for food every day. It would make you more appreciative and would make you stop taking things for granted."
- Believes that if he wasn't playing football, he would be in the law enforcement field, either as an FBI agent or a U.S. Marshal. "Growing up as a little kid, I always wanted to be a firefighter or a police officer," Logan stated. "As I got older, I learned more about the expert fields of law enforcement. I started watching more shows about the U.S. Marshals and the FBI and saw all the things that they do. It made me want to travel all over the world and hunt for fugitives like they do."
- Named the "Game of the Century," a 2011 match-up between unbeaten LSU and Alabama as his favorite college game. It was the first time two undefeated SEC teams met as the #1 and #2 ranked teams in the country. LSU won a defensive struggle, 9-6

#### 2016 HIGHLIGHTS

- Forced and recovered a fumble by Rex Burkhead at Cin. (12/4)
- Blocked an extra point attempt by Steven Hauschka at Sea. (11/20)
- Posted a sack of Matthew Stafford to go along with two tackles for a loss at Det. (10/9)
- Recorded a sack of Ben Roethlisberger and blocked a 36-yard field goal attempt by Chris Boswell vs. Pit. (9/25)
- Forced a fumble of Bears RB Jeremy Langford that was recovered by fellow LSU alum Ron Brooks at Chi. (9/19). That turnover led to an Eagles TD in the 3rd quarter

#### PERSONAL

- Son of Bennie Frost and the late Sandra Logan. Has seven siblings: Lacey, Jeremy, Corey, Adrian, Jessica, Carl and Mark
- Has a Bully Pitbull named Zeus

# DT | BENNIE LOGAN

96

					LOG	AN'S	CAREE	ER ST	ATIST	ICS							
TACKLES PASS DEFENSE FUMBLES DEF S															NAPS		
Year	Team	GP/GS	Sacks	Int	Yards	Lg	TD	KD	FF	FR	Yards	Played	Pct				
2013	Philadelphia	16/8	43	25	18	5	2.0	0	0	0	0	1	0	1	0	476	40%
2014	Philadelphia	16/16	61	49	12	8	0.0	0	0	0	0	1	1	0	0	639	55%
2015	Philadelphia	14/14	67	53	14	9	1.0	0	0	0	0	0	0	0	0	587	52%
2016	Philadelphia	13/13	33	20	13	5	2.5	0	0	0	0	0	2	1	0	467	46%
Totals		59/51	204	147	57	27	5.5	0	0	0	0	2	3	2	0		
							PLAY	OFFS									
2013	Philadelphia	1/0	5	4	1	0.0	0.0	0	0	0	0	0	0	0	0	43	60%
Totals		0.0	0	0	0	0	0	0	0	0							
Blocked	d Field Goal: 1	vs. (9/25	5/16 vs. F	Pit.)				Block	ed Extr	a Poin	<b>t:</b> 2 (12	2/8/13	vs. De	et., 11/	20/16 at	t Sea.)	

		2	016 G	AME	-BY-	GAM	E ST	ATIS	STIC	S					
Date	Орр	W/L	GP/GS	S	Α	TT	Sac	Hur	KD	FF	FR	Snaps	Pct		
Sep 11	Cle	W	1/1	0	1	1	0.0	0	0	0	0	36	69%		
Sep 19	at Chi	W	1/1	1	0	1	0.0	0	0	1	0	31	60%		
Sep 25	Pit	W	1/1	2	1	3	1.0	3	0	0	0	29	48%		
Oct 9	at Det	L	1/1	3	0	3	1.0	2	0	0	0	46	75%		
Oct 16	at Was	L	1/1	2	0	2	0.0	1	0	0	0	17	23%		
Oct 23	Min	W		INACTIVE/GROIN											
Oct 30	at Dal	L		INACTIVE/GROIN											
Nov 6	at NYG	L		INACTIVE/GRUIN INACTIVE/GRUIN											
Nov 13	Atl	W	1/1	0	0	0	0.0	1	0	0	0	30	60%		
Nov 20	at Sea	L	1/1	1	2	3	0.0	1	0	0	0	43	64%		
Nov 28	GB	L	1/1	0	4	4	0.0	0	0	0	0	44	62%		
Dec 4	at Cin	L	1/1	1	1	2	0.0	0	0	1	1	37	58%		
Dec 11	Was	L	1/1	4	2	6	0.5	1	0	0	0	34	71%		
Dec 18	at Bal	L	1/1	4	1	5	0.0	0	0	0	0	37	64%		
Dec 22	NYG	W	1/1	1	0	1	0.0	0	0	0	0	49	55%		
Jan 1	Dal	W	1/1	1	1	2	0.0	0	0	0	0	34	61%		
Totals			13/13	20	13	33	2.5	9	0	2	1	467	46%		

- A four-year starter at Red River HS, earned District 3-2A Defensive MVP and 2A first-team honors as a senior after registering 116 tackles, 30 tackles for loss and 15 sacks. Also earned all-district honors at a right tackle on offense
- Selected as District 3-2A Defensive Co-MVP and received 1stteam all-state accolades after his junior season when he posted 93 tackles and 15 for loss
- Last scored a touchdown as a high school junior on a fumble recovery
- Also participated in track and field (discus, shot put and javelin) and basketball
- Began playing football in the 7th grade as a tight end and defensive end at Red River junior HS.
- Logan's hobbies include mud riding in the swamp, horseback riding, four-wheeling, hunting and playing basketball. "I'm a country boy. I just enjoy doing anything outside and being outdoors."
- Majored in general studies
- Twitter: **@da\_king\_son18**; Instagram: **da\_king\_son18**

	CARE	ER HIGHS
Tackles	8	(3x - 9/21/14 vs. Was.)
Sacks	1.0	(5x - 10/9/16 at Det.)



At LSU, it has become a tradition for a player who possesses a selfless attitude to don the prestigious No. 18 jersey. The tradition of the number, which has become synonymous with success both on and off the field, originated in 2003 when LSU QB Matt Mauck helped guide the school to its first national championship since 1958.



# 45 LS RICK LOVATO

#### Height: 6-2 VITALS Weight: 249

Date Of Birth: September 9, 1992 Hometown: Middletown, NJ HS: Middletown H.S. South College: Old Dominion NFL Experience: 1st Year Acquired: FA 2016 Draft Pick: Undrafted A four-year letterman at Old Dominion, Rick Lovato snapped in all 50 games during his four-year collegiate career. Lovato entered the NFL in 2015 as an undrafted free agent with the Chicago Bears and saw his first NFL game action as a member of the Green Bay Packers in Week 16 of the 2015 season. Lovato snapped in the Packers' final two regularseason contests and both of the club's playoff games. In 2016, he appeared in two contests with the Washington Redskins. Lovato signed with the Eagles on Dec. 12, 2016, following a season-ending injury to veteran long snapper Jon Dorenbos.

### 2016 HIGHLIGHTS

• Joined the Eagles and served as the team's long snapper for the final three games after previously serving as the long snapper for the Washington Redskins vs. GB (11/20) and at Dal. (11/24)

#### 2015 HIGHLIGHTS (WITH GREEN BAY)

• Snapped in the Packers' final two regular-season games at Ari. (12/27) and vs. Min. (1/3). Also played in both of Green Bay's postseason contests at Was. (1/10) and at Ari. (1/16)

#### PERSONAL

- Began long snapping as a freshman at Middletown South (NJ) High School. Also played center and defensive line
- Was named third-team all-Monmouth County and all-conference as a senior in 2010

#### **COLLEGE HIGHLIGHTS**

- Served as Old Dominion's long snapper in all 50 games during his four-year college career. Registered four career tackles on special teams
- Was named a *College Sports News* Fabulous 50 All-American and an FCS All-American as a sophomore in 2012

#### TRANSACTIONS

2015	Signed by CHI as a rookie free agent
8/31/15	Waived by CHI
12/22/15	Signed by GB
9/3/16	Waived by GB
11/19/16	Signed by WAS
11/29/16	Waived by WAS
12/12/16	Signed by PHI

	LOVAT	'0'S	CAF	REER S	ERVICE								
	Regular Seas	on			Playoffs								
Year	Team	GP	STT	Year	Team	GP	STT						
2015	Green Bay	2	0	2015	Green Bay	2	0						
2016	Washington	2	0	Totals		2	0						
	Philadelphia	3	0										
Totals	Totals 7 0 First NFL game: 12/27/16 at Ari.												

# 42 S CHRIS MARAGOS



# **VITALS**

Born: January 6, 1987 in Racine, WI HS: William Horlick (Racine, WI) College: Wisconsin NFL Experience: 7th Year Acquired: FA (Sea) 2014 Joined NFL: Rookie free agent by San Francisco in 2010

# SPECIAL TEAMS DEMON

SPECIAL TEAMS TACKLES 2016 Eagles leaders: Chris Maragos (13) Najee Goode (12) Mychal Kendricks (9)

2015 Eagles leaders: Trey Burton (19) Chris Maragos (16) Najee Goode (12) Malcolm Jenkins (9)

2014 Eagles leaders: Chris Maragos (14) James Casey (13) Nolan Carroll (11)

# CAREER IMPACT PLAYS

- Blocked punt at NE (12/6/15)\*
- Forced fumble at NYG (12/28/14)
- > Deflected punt vs. NYG (10/12/14)
- Returned blocked punt 10 yards for TD vs. Stl (10/5/14)
- > Recovered fumble at Car. (9/8/13)
- \* Returned by Najee Goode for a TD

# THREE-STEP DROP

In any other sport, what position would you play and what team:

Second baseman for the Milwaukee Brewers

**Biggest pet peeve: Sitting in traffic** 

Favorite TV show: Shark Tank

Three favorite throwback jerseys: Michael Jordan, Bulls; Julius

Erving, 76ers; Magic Johnson, Lakers

- Favorite Quote: From his father "Whatever your mind can conceive and believe, it can achieve"
- Favorite family tradition: Going to every Wisconsin home football game as a kid

## As much of an impact that he makes on the field, he makes just as much of one, if not more, off the field inside the meeting room with the guys. He does more teaching than I do with half of those guys. He just does it all for us."

#### - Eagles special teams coordinator Dave Fipp

One of the top special teams players in the league, Chris Maragos took a long and arduous road to even reach the NFL. He made it despite not receiving any offers to play football coming out of high school or any sort of ranking on Rivals. He walked on at both Western Michigan and Wisconsin as a receiver and received a scholarship offer for only his final season with the Badgers. He joined the 49ers as a rookie free agent in 2010 with a signing bonus of \$4,000 but became a special teams standout during a three-year tenure with Seattle from 2011-13, which included a Super Bowl championship. He joined the Eagles after signing a three-year contract in 2014 and was resigned to a three-year extension (thru 2019) in 2016

#### BIRDSEED

- Credits his father, Nick, for instilling the relentless work ethic he possesses. "We never stopped practicing when I was growing up," said Chris, who was coached by his father in little league football. "We'd play catch with the football for hours in our cul-desac and then he'd hit ground ball after ground ball to me on many hot summer days. He taught me all about work ethic, commitment and character"
- When asked who he tries to model his game after in the NFL, Maragos quickly responded with Matthew Slater and Earl Thomas. "Matthew plays the game with so much character, integrity and heart and Earl excels in the mental aspect of the game. He's always pressing the issue on and off the field"
- Played with E.J. Biggers and Louis Delmas while at Western Michigan
- Trains with former Badgers and current NFLers DeAndre Levy, Nick Hayden, J.J. Watt, and Kevin Zeitler at NX Level in Waukesha, WI in the offseason

### **CAREER HIGHLIGHTS**

• Has recorded 78 special teams tackles in 93 regular season games, including an Eagles-high 43 tackles from 2014-16

#### PERSONAL

- He and his wife, Serah, have two sons, Micah and Mason and reside in Philadelphia and Naples, FL
- Son of Nick and Cindy Maragos. Nick played safety at Northern Iowa
- Brother, Troy, served as Bucky Badger, the Wisconsin mascot. Troy is currently a pastor in Naples, FL.
- Earned many awards during his tenure at Wisconsin: UW Tom Wiesner Award (best Wisconsin-born student-athlete), UW 2009 male student-athlete of the year, and AFCA Good Works team

# 42 S CHRIS MARAGOS





Maragos used an unlikely source to get his shot at Wisconsin: Facebook. "I was a walk-on receiver at Western Michigan, but it was always a dream of mine to play at Wisconsin," said Maragos. "My brother was the mascot there and he knew some guys on the team. So, I decided to give it a shot."

Maragos looked up Wisconsin's starting WR Luke Swan on Facebook and sent him a message. "I told him my brother was Bucky Badger and wanted a shot to play at Wisconsin. He responded and got my film in front of the coaches. Next thing I knew they were asking me to walk on. It was amazing."

- As a three-year starter, two-time captain and team MVP at William Horlick (WI) HS, earned all-state, all-southeast conference, all-district and all-county accolades as a wide receiver. Also named Wisconsin's Gatorade player of the year in 2004
- Also competed in track and field where he finished third in the 100-meter dash and fifth in the 200-meter dash as a senior
- Was a 12-time all-conference recipient between football and track, and also earned letters in basketball and baseball
- Favorite teams growing up: Bulls, Packers, Wisconsin football, and Brewers
- Earned degree in life sciences and communication
- Twitter: @ChrisMaragos

### 2015 HIGHLIGHTS

- Blocked a punt by Ryan Allen at NE (12/6) that was returned for a TD by Najee Goode
- Made the first start of his career in a win at NYJ (9/27)

#### 2014 HIGHLIGHTS

- A force on the NFL's top-ranked special teams units, he led the team with 14 special teams tackles, while forcing a fumble, blocking a punt and scoring his first career TD after a blocked punt. He was voted as a 2nd alternate to the Pro Bowl
- Forced a fumble by Preston Parker on the kickoff team at NYG (12/28)
- Deflected a Steve Weatherford punt vs. NYG (10/12)
- Scooped up a Johnny Hekker punt (blocked by James Casey) and returned it 10 yards for his first career NFL touchdown vs. Stl (10/5). The TD was his first since a fake field goal run for a score as a member of the Wisconsin Badgers in 2009

### 2013 HIGHLIGHTS (WITH SEATTLE)

- Played in all 16 games as a reserve safety and special teams contributor, tallying nine special teams tackles
- Recovered a fumble on punt coverage at Car. (9/8)

## 2012 HIGHLIGHTS (WITH SEATTLE)

• Saw action in all 16 games and finished third on the team with nine special teams tackles

## 2011 HIGHLIGHTS (WITH SEATTLE)

• Recorded 11 special teams tackles in 11 games after signing to the active roster on 10/22

## 2010 HIGHLIGHTS (WITH SAN FRANCISCO)

• Registered five special teams tackles in three games

## COLLEGE HIGHLIGHTS

- In two seasons at Wisconsin, saw action in all 26 games (19 starts) and recorded 94 tackles, five interceptions, one sack and seven passes defensed
- As a senior team captain in 2009, was an All-Big Ten honorable mention and a Midseason All-Big Ten third-team selection. Led the team with four interceptions, and tied for second with six passes defensed, while notching a sack and 49 tackles
- Earned the University of Wisconsin's Tom Wiesner Award as a senior, which is given to the top Wisconsin-born athlete in the program
- Played in all 13 games (six starts) as a junior in 2008, totaling 45 tackles, one interception and a forced fumble
- Sat out the entire 2007 season after transferring from Western Michigan
- As a redshirt freshman at Western Michigan in 2006, competed in 13 games with six starts as a walk-on receiver

### **INJURY HISTORY**

• Suffered a quad injury at NYJ (9/27/15) and missed one game

#### TRANSACTIONS

2010	Signed by SF as a rookie free agent
9/3/10	Released by SF
9/5/10	Signed by SF to the practice squad
10/18/10	Signed by SF from practice squad to active roster
10/28/10	Released by SF
10/29/10	Signed by SF to the practice squad
11/30/10	Signed by SF from practice squad to active roster
9/3/11	Released by SF
9/22/11	Signed by SEA to the practice squad
10/22/11	Signed by SEA from practice squad to active roster
4/11/13	Signed by SEA to a 1-year contract
3/12/14	Signed by PHI to a 3-year contract
11/17/16	Signed by PHI to a 3-year contract extension

#### EARLY MENTORS

Maragos began his football career in 2nd grade for the Buffalo Bills of the Racine Youth Sports league in Wisconsin. He was coached by his father, Nick, as well as Bob Evans and Anthony D'Alie and credits them for helping him become the player he is today. Recalled Maragos, "They were so detailed oriented and were hard nosed coaches. I learned a lot about the game of football from them. Plus we never lost. Ever."



# 42 S CHRIS MARAGOS

	MARAGOS' CAREER STATISTICS																	
	ar Team GP/GS Total Solo Asst TFL Sacks Int Yards Lg TD KD FF FR Yards Played Pct T																	
Year	Team	GP/GS	Total	Solo	Asst	TFL	Sacks	Int	Yards	Lg	TD	KD	FF	FR	Yards	Played	Pct	Т
2010	San Fran.	3/0	0	0	0	0.0	0.0	0	0		0	0	0	0	0	NA	NA	5
2011	Seattle	11/0	1	1	0	0.0	0.0	0	0		0	0	0	0	0	NA	NA	11
2012	Seattle	16/0	3	2	1	NA	0.0	0	0		0	0	0	0	0	NA	NA	9
2013	Seattle	16/0	3	3	0	NA	0.0	0	0		0	0	0	0	0	NA	NA	10
2014	Philadelphia	16/0	0	0	0	0.0	0.0	0	0		0	0	0	0	0	15	1%	14
2015	Philadelphia	15/2	18	10	8	0.0	0.0	0	0		0	1	0	0	0	305	25%	16
2016	Philadelphia	16/0	0	0	0	0.0	0.0	0	0		0	0	0	0	0	1	0%	13
Totals		93/2	25	16	9	0.0	0.0	0	0		0	1	0	0	0			78
							PLA	YOFF	S									
2012	Seattle	2/0	0	0	0	0.0	0.0	0	0		0	0	0	0	0	NA	NA	1
2013	Seattle	3/0	0	0	0	0.0	0.0	0	0		0	0	0	0	0	NA	NA	2
Totals		5/0	0	0	0	0.0	0.0	0	0		0	0	0	0	0			3
	÷	·			ADD	DITION	IAL CA	REE	R STAT	ISTI	CS							
Special	Teams Forced	Fumble	es: (1) - 2	2014 (1)	at NYG	12/28]	Special	Team	s Fumbl	le Rec	overie	<b>s:</b> (1)	- 2013	(1) [at	t Car 9/8	3]		
Touchd	owns: (1) - rec	overed a	blocked	l punt vs	. St. Lou	iis and i	returned	l it 10	yards vs.	. StL 1	0/5/14	]						

	2016 GAME-BY-GAME STATISTICS															
Date	Орр	W/L	GP/GS	S	Α	TT	Sac	Hur	Int	Yds	Lg	KD	FF	FR	Snaps	Pct
Sep 11	Cle	W	1/0	0	0	0	0.0	0	0	0	0	0	0	0	1	2%
Sep 19	at Chi	W	1/0	0	0	0	0.0	0	0	0	0	0	0	0	0	0%
Sep 25	Pit	W	1/0	0	0	0	0.0	0	0	0	0	0	0	0	0	0%
Oct 9	at Det	L	1/0	0	0	0	0.0	0	0	0	0	0	0	0	0	0%
Oct 16	at Was	L	1/0	0	0	0	0.0	0	0	0	0	0	0	0	0	0%
Oct 23	Min	W	1/0	0	0	0	0.0	0	0	0	0	0	0	0	0	0%
Oct 30	at Dal	L	1/0	0	0	0	0.0	0	0	0	0	0	0	0	0	0%
Nov 6	at NYG	L	1/0	0	0	0	0.0	0	0	0	0	0	0	0	0	0%
Nov 13	Atl	W	1/0	0	0	0	0.0	0	0	0	0	0	0	0	0	0%
Nov 20	at Sea	L	1/0	0	0	0	0.0	0	0	0	0	0	0	0	0	0%
Nov 28	GB	L	1/0	0	0	0	0.0	0	0	0	0	0	0	0	0	0%
Dec 4	at Cin	L	1/0	0	0	0	0.0	0	0	0	0	0	0	0	0	0%
Dec 11	Was	L	1/0	0	0	0	0.0	0	0	0	0	0	0	0	0	0%
Dec 18	at Bal	L	1/0	0	0	0	0.0	0	0	0	0	0	0	0	0	0%
Dec 22	NYG	W	1/0	0	0	0	0.0	0	0	0	0	0	0	0	0	0%
Jan 1	Dal	W	1/0	0	0	0	0.0	0	0	0	0	0	0	0	0	0%
Totals			16/0	0	0	0	0.0	0	0	0	0	0	0	0	1	0%

# **39** RB BYRON MARSHALL



## **DID YOU KNOW?**

In 2014, Marshall became the first player in Pac-12 history to accumulate 1,000-plus rushing yards and 1,000-plus receiving yards in his career.

# THREE-STEP DROP

First job: "This one"

Best player he has faced: Cardinals S Deone Bucannon If he could play another sport, what position/team: PG, L.A. Lakers Bucket list: Wants to skydive and travel to Paris and Jamaica If he could be any superhero he would be: The Flash Favorite TV shows: *Game of Thrones, Sons of Anarchy* Favorite meal: His mom's fried chicken Favorite athletes to watch now: Adrian Peterson, Conor McGregor Favorite athlete/team growing up: Michael Jordan and the L.A. Lakers

Favorite Halloween costume: "My brother, my cousins and I were The Jackson 5 one year"

Favorite throwback jerseys: Michael Jordan, *Space Jam* Tune Squad; Bo Jackson; *Fresh Prince of Bel-Air*, H.S. Jersey

Favorite quote: "Think solutions, not problems"

Originally signed by the Eagles as an undrafted free agent in 2016, Byron Marshall was a standout running back and wide receiver at Oregon, amassing 3,170 scrimmage yards (1,877 rushing; 1,293 receiving) and 27 total TDs (19 rushing; eight receiving) in 42 career games. A three-year letterman with the Ducks, earned Pac-12 all-conference honors following both his sophomore (1,038 rushing yards in 2013) and junior (1,003 receiving yards in 2014) seasons. In 2014, Marshall became the first player in Pac-12 history to accumulate 1,000-plus rushing yards and 1,000-plus receiving yards in his career.

### BIRDSEED

 Byron is the youngest of three children, all of whom have had succesful athletic careers. Older brother Cameron was a running back at Arizona State and finished his four-year career ranked seventh in school history with 2,700 rushing yards. In 2011,



Cameron notched a singleseason Sun Devils' record with 18 rushing TDs. Cameron has since spent time with the Miami Dolphins, Winnipeg Blue Bombers and Seattle Seahawks. Byron's older sister, Dahlys, ran track at the University of Arizona where she was a sprinter and a hurdler for the Wildcats. It's no mystery

as to why the Marshall children have excelled in competitive athletics, as their father, Greg, has a

strong resume as a professional strength and conditioning coach. Greg, who served as an assistant strength coach for the San Francisco 49ers from 2007-2010, is the owner and head



coach of Marshall Sports Performance and Fitness

#### 2016 HIGHGLIGHTS

- Led the Eagles with career highs in rush attempts (10) and rushing yards (42) vs. Dal. (1/1/17)
- Rushed 9 times for 22 yards and caught 2 passes for 6 yards in his NFL debut at Bal. (12/18)

#### **COLLEGE HIGHLIGHTS**

- His career at Oregon was cut short due to injury after four games as a senior in 2015. Caught nine passes for 121 yards (13.4 avg.) and two TDs, while returning 14 kickoffs for 385 yards (27.5 avg.). Prior to the season, was named to the Biletnikoff Award (nation's best receiver) and Paul Hornung Award (nation's most versatile player) watch lists
- Received Pac-12 all-conference honorable mention after pacing the Ducks with a career-high 1,003 receiving yards on 74 receptions as a junior in 2014. Became just the 10th receiver in Oregon history to produce 1,000 yards in a single season

# **39 RB | BYRON MARSHALL**

			MAR	SHAL	ĽS C	ARE	ER	STAT	ISTIC	S					
				RUS	5HING				REC	EIVIN	G			OFF S	NAPS
Year	Team	GP/GS	Att	Yds	Avg	Lg	TD	No	Yds	Avg	Lg	TD	TYS	No	Pct
2016	Philadelphia	3/0	19	64	3.4	12	0	3	10	3.3	7	0	74	75	7%
Totals		3/0	19	64	3.4	12	0	3	10	3.3	7	0	74	75	<b>7</b> %
			ADD	ITION	AL C	ARE	ER S	STAT	ISTIC	S		· · · · ·			

Kickoff Returns: 2-36 (18.0 avg.)

	2016 GAME-BY-GAME STATISTICS															
	RUSHING RECEIVING SNAPS															APS
Date	Date Opp W/L GP/GS Att Yds Avg Lg TD No Yds Avg Lg TD TYS														No	Pct
			PROMO	DTED	TO THE	EAGL	ES A(	CTIVE	E ROS	STER OI	N 12/10	3/16				
Dec 18	at Bal	L	1/0	9	22	2.4	12	0	2	6	3.0	7	0	28	39	45%
Dec 22	NYG	W	1/0	0	0			0	0	0			0	0	1	2%
Jan 1	n 1 Dal W 1/0 10 42 4.2 12 0 1 4										4.0	4	0	46	35	46%
Totals			3/0	19	64	3.4	12	0	3	10	3.3	7	0	74	75	7%

### **COLLEGE HIGHLIGHTS - Cont.**

- Top receiving game of his junior campaign came against Ohio State in the BCS National Championship game, where he totaled a career-high 169 receiving yards on a career-high-tying eight receptions and one TD
- Earned honorable mention Pac-12 honors as a sophomore in 2013, leading the Ducks with career highs in rushing attempts (168), rushing yards (1,038) and rushing TDs (14), averaging 6.2 yards per carry. Rushed for more than 100 yards six times, including a career-high 192 yards and a career-high-tying three TDs in a 62-38 victory vs. Washington State (10/19/13). Produced scores in 7 of 12 games, including five multi-TD performances
- As a true freshman in 2012, rushed for 464 yards and four TDs in 11 outings

### PERSONAL

- Played running back at Valley Christian (CA) High School, where he was a four-year letterman
- Named to All-*Mercury News*' second-team after rushing for 914 yards and nine TDs as a senior
- Selected to the all-Central Coast first-team after carrying the ball 145 times for 1,360 yards and 20 TDs as a junior
- Was the Cal-Hi Sports State Sophomore of the Year. Named first-team Central Coast and West Coast Athletic League. Rushed for 1,035 yards and 17 TDs, while catching 11 passes for 331 yards and four receiving TDs
- Also lettered in track. Placed third at the National Indoor Championships at 60 meters and ranked first among sophomores in California with a time of 10.67 seconds in the 100 meters
- Began playing football when he was 6 years old. First played for the Coyote Creek Wildcats
- The son of Greg and Tammie Marshall. Has one older brother, Cameron, and one older sister, Dahlys
- Majored in journalism and communications at Oregon and plans to finish his degree in spring 2017
- Has helped coordinate Relay For Life events and has walked in the relays to help raise money for cancer research

### TRANSACTIONS

- 2016 Signed by PHI as a rookie free agent
- 9/3/16 Waived by PHI
- 9/4/16 Signed by PHI to the practice squad
- 12/13/16 Signed by PHI from practice squad to active roster



# 24 RB RYAN MATHEWS

### Height: 6-0 Weight: 220 Date Of Birth: October 10, 1987 Hometown: Bakersfield, CA HS: West (Bakersfield, CA) College: Fresno State NFL Experience: 7th Year Acquired: FA (SD) 2015 Draft Pick: D1-10 (12th overall) by San Diego

# 2015 NFL RUSHING AVERAGE LEADERS

1. Thomas Rawls (SEA)	5.65
2. Tyrod Taylor (BUF)	5.46
3. Russell Wilson (SEA)	5.37
4. Ryan Mathews (PHI)	5.08
5. Charles Sims (TB)	4.94

# CAREER ACCOLADES

2013 PFWA All-AFC Team Chargers Off. POY 2011 AFC Pro Bowl Chargers Off. POY

# THREE-STEP DROP

If he could play another sport what team/position: Forward for Real Madrid. "Just play me in Ronaldo's spot"

Favorite movie: Hook First job: Sweeping floors at a motorcycle shop so he could get a discount Favorite TV shows: The Walking Dead and Game of Thrones Hobbies: Wakeboarding, snowboarding & riding his Harley If he could be a superhero, he would be: The Incredible Hulk Favorite Halloween costume growing up: Dressing up like a rock star Three favorite throwback jerseys: LaDainian Tomlinson, Bo Jackson and Michael Jordan

## strong, he's fast, he's smart. Every now and then you'll see him smiling - he's smiling his butt off. He loves the game. He loves to work. It's a pleasure just being able to coach him.<sup>11</sup>

Pro Bowl: 2012

I love him like a brother. He's big, he's

#### - Eagles Running Backs Coach Duce Staley

Originally a first-round pick by the San Diego Chargers in 2010, Ryan Mathews signed a threeyear deal with the Eagles in 2015. In his first season in Philadelphia, Mathews finished fourth in the NFL in yards per carry (5.08) and followed that up with a career high eight rushing TDs in 2016. He played his first five seasons in San Diego, where he earned Pro Bowl honors following the 2011 season.

### BIRDSEED

 Collaborated with former Fresno State teammates Seyi Ajirotutu and Bobby



Lepori, as well as former Navy officers Drei Carnes and Kareem Smith in developing **BodyFly Fitness**, a light-weight personal exercise device designed to be carried to any desired workout location. Smith came up with the original concept as he felt he was limited with his workout regimen while on deployment. Website: **BodyFlyFitness.com** 

## CAREER HIGHLIGHTS

- In 2013, was an All-AFC pick by the Professional Football Writers of America and was named the Chargers' Offensive Player of Year after setting career highs in carries (285) and rushing yards (1,255)
- Earned Pro Bowl honors in 2011 when he rushed for 1,091 yards and six TDs on 222 carries (4.9 avg.) and set career highs with 50 catches for 455 yards (9.1 avg.). Was also named the Chargers' Offensive Player of the Year

## 2016 HIGHLIGHTS

- Ranked first in rushing yards (661) and carries (155), while also pacing the team with a career high eight rushing TDs
- Rushed for 128 yards and a score at Bal. (12/18), marking the third-highest total of his career and the second-most rushing yards by a player surrendered by the Ravens this season. His rushing TD in the second quarter gave him eight on the year, a single-season career high. Became one of only three NFL RBs to post five seasons with 6+ rushing TDs since 2010 (A. Pederson, M. Lynch, Mathews)
- Totaled his second-career game with 100-plus rushing yards and two-plus rushing TDs when he led the team with 109 yards (19 carries) and two TDs in a home win vs. Atl. (11/13). He became the fifth Eagles player since 1950 to record seven-plus rushing TDs in the first nine games of the season, joining LeSean McCoy (10 in 2011), Ricky Watters (eight in 1996), Wilbert Montgomery (seven in 1982) and Billy Ray Barnes (seven in 1958)

MATHEWS' CAREER STATISTICS

24

		Ç	
5	R		
		1/	

(3x - 10/9/16 at Det.)

(12/8/13 vs. NYG)

(12/29/13 vs. KC)

(1/2/11 at Den.)

				M/	ATHEN	NS'C	ARE	EK S	SIAI		5					
RUSHING RECEIVING OFF SNAPS																
Year	Team		GP/GS	Att	Yds	Avg	Lg	TD	No	Yds	Avg	Lg	TD	TYS	No	P
2010	San Die	ego	12/9	158	678	4.3	31t	7	22	145	6.6	17	0	823	NA	N
2011	San Die	ego	14/14	222	1091	4.9	39	6	50	455	9.1	42	0	1546	NA	N
2012	San Die	ego	12/9	184	707	3.8	31	1	39	252	252 6.5		0	959	403	39
2013	San Die	ego	16/14	285	1255	4.4	51	6	26	189	7.3	17	1	1444	471	42
2014	San Die	ego	6/6	74	330	4.5	32t	3	9	69	7.7	16	0	399	165	15
2015	Philade	elphia	13/6	106	539	5.1	63t	6	20	146	7.3	23t	1	685	247	21
2016	Philade	elphia	13/8	155	661	4.3	30	8	13	115	8.8	27	1	776	287	27
Totals			86/66	1184	5261	4.4	63t	37	179	1371	7.7	42	3	6632		·
PLAYOFFS																
2013	San Die	ego	2/2	18	78	4.3	16	0	2	12	6.0	9	0	90	23	21
Totals		2/2		18	78	4.3	16	0	2	12	6.0	9	0	90	23	21
ADDITIONAL CAREER STATISTICS																
ADDITIONAL CAREER STATISTICS           Fumbles/Lost: (21/13) - 2010 (5/3), 2011 (5/2), 2012 (2/2), 2013 (2/1), 2014 (1/0), 2015 (3/3), 2016 (3/2)																
<b>2-Point Conversions:</b> 2016 [2]																
				204					CTAT	LICTI						
				2010	5 GAM		-GA	ME	SIA							
Data	0	14/1	00/00	A		SHING		TD	N.,	1	EIVING			TVC	SNA	
Date	Орр	W/L	GP/GS	Att	Yds	Avg	Lg	TD	No	Yds	Avg	Lg	TD	TYS	No	Pct
Sep 11	Cle	W	1/1	22	77	3.5	7	1	0	0	0.0	0	0	77		48%
Sep 19	at Chi	W	1/0	9	32	3.6	30		1	3	3.0	3	0	35		29%
Sep 25	Pit	W	1/1	2	-5 42	-2.5 3.8	-2 10	0	0 5	0 33	0.0	0 18	0	-5 75		12%
Oct 9	at Det		1/1	11 9			22	0	с 0	33 0	6.6	18 0	1 0			41%
Oct 16 Oct 23	at Was Min	L	1/1 1/1	9	60 56	6.7 4.0	22	0	1	0 27	0.0 27.0	27	0	60 83		21%
Oct 23		L	-	4	10	4.0 2.5	20	1	1	27		27	0	11		45%
Nov 6	at Dal at NYG	L	1/0 1/0	4	10	2.5	/ 8	1	1	0	1.0 0.0	0	0	15		10% 11%
			-			3.0 5.7		2								
Nov 13	Atl	W	1/1 1/0	19 7	109 31		21 18	2	2	30 0	15.0 0.0	20 0	0 0	139 31		33%
Nov 20	at Sea			/	31	4.4	σı	-	-	-		U	U	31	14	18%
Nov 28	GB	L	0/0	INACTIVE (KNEE) INACTIVE (KNEE)												
Dec 4	at Cin	L	0/0	4 -	10	10	0.1		- r		· ·			10	201	F00/
Dec 11	Was	L	1/0	15	60	4.0	21	0	0	0	0.0	0	0	60		50%
Dec 18	at Bal	L	1/1	20	128	6.4	19	1	1	5	5.0	5	0	133	36	41%

#### **CAREER HIGHS** (2x - 12/12/13 at Den.) 29 Rushes (12/29/13 vs. KC) Yards 144 Long 63t (10/25/15 at Car.) TDs 3 (1/2/11 at Den.) 7 (9/18/11 at NE) Receptions Yards 73 (9/11/11 vs. Min.) (10/2/11 vs. Mia.) Long 42

	· ·											
MULTI-TOUCHDOWN GAMES (5)												
Date	Opponent	Rush	Rec.	Total								
1/2/11	at Den. (W)	3	0	3								
11/13/16	vs. Atl. (W)	2	0	2								
9/19/16	at Chi. (W)	2	0	2								
12/18/11	vs. Bal. (W)	2	0	2								
9/25/11	vs. KC (W)	2	0	2								

1

32

155

3

TDs

**Total Touches** 

Scrim. Yards

Scrim. TDs

	100-YARD I	RUSHING GAM	ES (15)	)
Yds	Date	Opponent	Atts	TDs
144	12/29/13	vs. KC (W)	24	0
137	11/27/11	vs. Den. (L)	22	0
128	12/18/16	at Bal. (L)	20	1
127	12/12/13	at Den. (W)	29	1
127	11/17/13	at Mia. (L)	19	0
125	10/9/11	at Den. (W)	24	0
120	1/2/11	at Den. (W)	26	3
114	12/11/11	vs. Buf. (W)	20	0
112	12/5/11	at Jax. (W)	13	1
110	10/20/13	at Jax. (W)	21	1
109	11/13/16	vs. Atl. (W)	19	2
108	9/27/15	at NYJ (W)	25	0
105	11/23/14	vs. StL (W)	12	1
103	12/8/13	vs. NYG (W)	29	1
102	10/14/13	vs. Ind. (W)	22	0

## 2016 HIGHLIGHTS - Cont.

1/1

13/8

W

NYG

Dec 22

Totals

• Tallied his fifth rushing TD in eight games after running the ball in from the 8-yard line in the second quarter at NYG (11/6)

46

661

2.6

4.3 30 8 13

17 0

PLACED ON INJURED RESERVE (NECK) (12/27)

18

155

- Registered his fourth rushing score of the season when he crossed the goal line from 1-yard out in the second quarter at Dal. (10/30)
- Scored on a 1-yard TD reception in the first quarter at Det. (10/9), the third of his career
- Recorded his fourth multi-TD rushing game of his career when he scored twice from the red zone in a 29-14 victory at Chi. (9/19) on Monday night. He has reached the end zone four times in as many games dating back to the 2015 season
- Punched in his first rushing TD of the season from the 1-yard line to cap a 29-10 season-opening victory vs. Cle. (9/11). Led the team with 77 rushing yards on 22 carries

## **INJURY REPORT**

776 287 27%

62 28 50%

8.8

16 16.0

115

1

16 0

27

1

- Placed on Injured Reserve on 12/27 after suffering a neck injury vs. NYG (12/22)
- Suffered a right knee MCL sprain in the second guarter at Sea. (11/20) and did not return. Was inactive vs. GB (11/28) and at Cin. (12/4)

# 81 WR | JORDAN MATTHEWS

# Height: 6-3

Weight: 212 Date Of Birth: July 16, 1992 Hometown: Madison, AL

HS: Madison Academy College: Vanderbilt NFL Experience: 3rd Year Draft Pick: D2-14 (42nd overall) by Philadelphia

VITALS

# 65+ RECEPTIONS & 800+ YARDS

Only five players in NFL history have recorded 65+ receptions and 800+ receiving yards in each of their first three seasons:

### Jordan Matthews (2014-16)

Odell Beckham Jr. (2014-16) Mike Evans (2014-16) A.J. Green (2011-13) Randy Moss (1998-2000)

# THREE-STEP DROP

Funniest Eagle: Lane Johnson

ELUNES

- If he could be a superhero, he would be: Spider-Man
- Talent he'd most like to have: The ability to play piano
- Best player he has faced: "Myself. I am constantly competing against myself."
- First jersey owned: Jerry Rice, San Francisco 49ers
- Favorite three throwback jerseys: Allen Iverson, 76ers; Cris Carter, Eagles; Jerry Rice, 49ers

If he could play another sport what team/position: SF, Philadelphia 76ers Favorite athletes growing up: Jerry Rice and Ray Allen Favorite TV show: *NFL Top 100* Favorite movie: *Gladiator, Remember the Titans* 

Favorite book: A Man Thinketh by James Allen

Favorite meal: Salmon burger w/ coleslaw, jalapenos, ketchup, mustard

Jordan Matthews was selected by the Philadelphia Eagles in the 2nd round (42nd overall) of the 2014 NFL Draft. Matthews is one of just five players in NFL history to record 65+ receptions and 800+ receiving yards in each of their first three seasons. He also ranks 1st in receptions (225), 3rd in receiving yards (2,673) and tied for 4th in receiving TDs (19) among all-time Eagles in their first three seasons. The Southeastern Conference's all-time leader in receptions (262) and receiving yards (3,759), Matthews earned All-America honors and first-team All-SEC recognition in both his junior and senior campaigns at Vanderbilt.

## CAREER HIGHLIGHTS

- Is one of only five players in NFL history to record 65+ receptions and 800+ receiving yards in each of their first three seasons, joining Odell Beckham Jr. (2014-16), Mike Evans (2014-16), A.J. Green (2011-13) and Randy Moss (1998-2000)
- Since 2007, only six NFL players have caught at least 225 passes in their first three seasons: Odell Beckham Jr. (288, 2014-16), Jarvis Landry (288, 2014-16), A.J. Green (260, 2011-13), DeAndre Hopkins (239, 2013-15), Mike Evans (238, 2014-16) and Matthews (225, 2014-16)
- Among all-time Eagles in their first three NFL seasons, ranks 1st in receptions (225); 3rd in receiving yards (2,673), behind DeSean Jackson (3,124, 2008-10) and Fred Barnett (2,752, 1990-92); and tied for 4th in receiving TDs (19), trailing only Mike Quick (23, 1982-84), Tommy McDonald (22, 1957-59) and Pete Pihos (22, 1947-49)

### 2016 HIGHLIGHTS

- Finished 2nd on the team in receptions (73), receiving yards (804) and receiving TDs (3)
- Registered 79 yards on 8 receptions vs. Was. (12/11), marking his eighth game of the season with at least 65 yards (fourth 75+ yard performance)
- Totaled a team-high 59 yards on 5 receptions at Sea. (11/20), capping a stretch of four consecutive games with 5+ catches and 50+ yards
- Led the Eagles with 73 yards on 6 receptions (12.2) in the 24-15 victory vs. Atl. (11/13)
- Ranked 2nd on the team with 88 yards on 6 receptions at NYG (11/6), including a 33-yard catch in the second quarter
- Caught a career-high 11 passes for 65 yards and 1 TD at Dal. (10/30). Became just the 2nd player in NFL history to post 9+ receptions in back-toback games against the Cowboys, joining former Eagles running back Brian Westbrook in 2007
- Posted a team-high 75 yards on 3 catches at Was. (10/16). Produced a season-long 54-yard reception in the fourth quarter
- Led the Eagles with 65 yards on 4 catches (16.3 avg.) at Det. (10/9), including a 27-yard reception under the two-minute warning in the second quarter
- Totaled 19 yards on two catches, including a 12yard TD, in the 34-3 win vs. Pit. (9/25)
- Registered team highs in receptions (6) and receiving yards (71) in the victory at Chi. (9/19)

# 81 WR JORDAN MATTHEWS

MATTHEWS' CAREER STATISTICS													
			RE	CEIVIN	G		OFF S	NAPS					
Team	GP/GS	No	Yds	Avg	Lg	TD	No	Pct					
Philadelphia	16/10	67	872	13.0	44t	8	764	65%					
Philadelphia	16/12	85	997	11.7	78t	8	920	79%					
Philadelphia	14/13	73	804	11.0	54	3	844	74%					
	46/35	225	2673	11.9	78t	19							
	<b>Team</b> Philadelphia Philadelphia	TeamGP/GSPhiladelphia16/10Philadelphia16/12Philadelphia14/13	Feam         GP/GS         No           Philadelphia         16/10         677           Philadelphia         16/12         855           Philadelphia         14/13         733	Image: Constant with the system of	Team         GP/GS         No         Yds         Avg           Philadelphia         16/10         67         872         13.0           Philadelphia         16/12         85         997         11.7           Philadelphia         14/13         73         804         11.0	Feam         GP/GS         No         Yds         Avg         Lg           Philadelphia         16/10         67         872         13.0         44t           Philadelphia         16/12         85         997         11.7         78t           Philadelphia         14/13         73         804         11.0         54t	Team         GP/GS         No         Yds         Avg         Lg         TD           Philadelphia         16/10         67         872         13.0         444         8           Philadelphia         16/12         85         997         11.7         78t         8           Philadelphia         14/13         73         804         11.0         54         3	Team         GP/GS         No         Yds         Avg         Lg         TD         No           Philadelphia         16/10         67         872         13.0         44t         8         764           Philadelphia         16/12         85         997         11.7         78t         8         920           Philadelphia         14/13         73         804         11.0         554         344					

ADDITIONAL CAREER STATISTICS

Fumbles/Lost: (3/1) - 2015 (2/1), 2016 (1/0)

	100-Y	ARD RECEIVING GAI	MES (8)	
Yds	Date	Opponent	Rec.	TDs
159	12/20/15	vs. Arizona (L)	8	1
138	11/10/14	vs. Carolina (W)	7	2
133	11/8/15	at Dallas (W)	9	1
114	9/11/16	vs. Cleveland (W)	7	1
107	11/16/14	at Green Bay (L)	5	1
105	12/28/14	at New York Giants (W)	8	1
104	12/26/15	vs. Washington (L)	6	1
102	9/14/15	at Atlanta (L)	10	0

MULI	MULTI-TOUCHDOWN GAMES (3)											
Date	Date Opponent											
1/3/16	at New York Giants (W)	2										
11/10/14	vs. Carolina (W)	2										
9/21/14	vs. Washington (W)	2										

#### 2016 HIGHLIGHTS - Cont.

• Caught seven passes for 114 yards and 1 TD in the season opener vs. Cle. (9/11), marking his eighth career 100-yard performance and his 4th-highest single-game total. Became the first Eagle since at least 1960 to post 100+ receiving yards in consecutive season openers (102 yards at Atlanta in 2015)

#### **INJURY REPORT**

- Was rendered inactive with an ankle injury at Cin. (12/4/16), amarking the first ever game he missed in both his collegiate and professional career
- Was also rendered inactive with an ankle injury in the season finale vs. Dal. (1/1/17)

#### BIRDSEED

- Matthews is a cousin of Hall of Fame wide receiver Jerry Rice, the NFL's all-time leader in receptions (1,549), receiving yardage (22,895) and touchdown receptions (197).
- The Vanderbilt product fondly remembers his pre-draft conversation with the Hall of Famer. "The conversation that sticks out most with me was the one that we had before the whole draft process," said Matthews. "[Rice] told me that every checkpoint that you go to, go into it like you're the best one there. Not to use a cliché, but own the moment. Really feel that there's no one there that can mess with me"

	20	016 0	AME-I	BY-C	BAME	STAT	ISTIC	CS		
					RE	CEIVIN	G		SNA	PS
Date	Орр	W/L	GP/GS	No	Yds	Avg	Lg	TD	No	Pct
Sep 11	Cle	W	1/1	7	114	16.3	28	1	71	92%
Sep 19	at Chi	W	1/1	6	71	11.8	32	0	71	99%
Sep 25	Pit	W	1/1	2	19	9.5	12t	1	55	85%
Oct 9	at Det	L	1/1	4	65	16.3	27	0	57	93%
Oct 16	at Was	L	1/0	3	75	25.0	54	0	47	90%
Oct 23	Min	W	1/1	3	10	3.3	10	0	45	78%
Oct 30	at Dal	L	1/1	11	65	5.9	13	1	70	90%
Nov 6	at NYG	L	1/1	6	88	14.7	33	0	65	87%
Nov 13	Atl	W	1/1	6	73	12.2	20	0	75	95%
Nov 20	at Sea	L	1/1	5	59	11.8	26	0	73	91%
Nov 28	GB	L	1/1	4	47	11.8	20	0	24	41%
Dec 4	at Cin	L	0/0			NACTI	VE (AN	IKLE	)	
Dec 11	Was	L	1/1	8	79	9.9	16	0	76	97%
Dec 18	at Bal	L	1/1	6	27	4.5	8	0	76	87%
Dec 22	NYG	W	1/1	2	12	6.0	7	0	39	70%

#### 2015 GAME-BY-GAME STATISTICS

73

**INACTIVE (ANKLE)** 

54

3 844

74%

804 11.0

W

Dal

Jan 1

Totals

0/0

14/13

					RE	CEIVIN	G		SNA	PS
Date	Орр	W/L	GP/GS	No	Yds	Avg	Lg	TD	No	Pct
Sep 14	at Atl	L	1/1	10	102	10.2	25	0	63	85%
Sep 20	Dal	L	1/1	6	80	13.3	32	1	50	81%
Sep 27	at NYJ	W	1/1	6	49	8.2	17	0	62	85%
Oct 4	at Was	L	1/0	3	50	16.7	30	0	49	88%
Oct 11	NO	W	1/1	5	44	8.8	18	0	59	70%
Oct 19	NYG	W	1/0	6	59	9.8	19	0	62	79%
Oct 25	at Car	L	1/0	3	14	4.7	7	0	58	70%
Nov 8	at Dal	W	1/0	9	133	14.8	41t	1	60	82%
Nov 15	Mia	L	1/1	3	21	7.0	9	0	57	59%
Nov 22	ТВ	L	1/1	4	13	3.3	5	0	71	100%
Nov 26	at Det	L	1/1	3	60	20.0	24t	1	46	78%
Dec 6	at NE	W	1/1	3	36	12.0	20	1	46	75%
Dec 13	Buf	W	1/1	3	19	6.3	8	0	63	82%
Dec 20	Ari	L	1/1	8	159	19.9	78t	1	53	83%
Dec 26	Was	L	1/1	6	104	17.3	43	1	72	89%
Jan 3	at NYG	W	1/1	7	54	7.7	25	2	49	74%
Totals			16/12		997	11.7	78t	8	920	<b>79</b> %

	CAREI	ER HIGHS
Receptions	11	(10/30/16 at Dal.)
Rec. Yards	159	(12/20/15 vs. Ari.)
Rec. Long	78t	(12/20/15 vs. Ari.)
Rec. TDs	2	(3x - 1/3/16 at NYG)

# 21 CB | LEODIS McKELVIN

#### Height: 5-10 Weight: 185

# VITALS

Date Of Birth: September 1, 1985 Hometown: Waycross, GA HS: Ware County (Waycross, GA) College: Troy NFL Experience: 9th Year Acquired: FA 2016 Draft Pick: D1-08 (11th overall) by Buffalo The way he practices; the way he thinks the game; he's smart. He brings an edge to that position. Brings an aggression to that position. The availability of a guy like Leodis with his experience really intrigued not only [defensive coordinator Jim Schwartz], but myself, to go ahead and get another veteran guy in here with a group that's fairly young. So, it was a win-win for us to go get a guy of his caliber at corner.<sup>11</sup>

#### - Philadelphia Eagles Head Coach Doug Pederson

Leodis McKelvin posted a career-high-tying 20 passes defensed while registering multiple INTs (2) for a third consecutive season in his first year with the Eagles in 2016. Originally selected by the Buffalo Bills with the 11th-overall pick in the 2008 NFL Draft, the nine-year veteran signed a two-year deal with Philadelphia in the 2016 offseason. McKelvin was a defensive standout and dangerous returner at Troy University, setting a school record with 3,909 career all-purpose yards and tying the NCAA Division I-A career record with 8 kickoff return TDs.

#### CAREER HIGHLIGHTS

- Set a Buffalo Bills franchise record with 1,468 kickoff return yards as a rookie in 2008. Also tallied the second-most career kickoff return yards in Bills history (2,471)
- Returned three kickoffs for 185 yards vs. Cle. (11/17/08), tallying the highest single-game kickoff return average in Buffalo annals (61.67 avg.)
- Was named the NFL Defensive Rookie of the Month in November 2008
- Earned AFC Special Teams Player of the Week honors following a Week 11 performance vs. Mia. (11/15/12) in which he returned a punt 79 yards for a score and also brought back three kickoffs for 75 yards (25.0 avg.) in Buffalo's 19-14 victory

### 2016 HIGHLIGHTS

- Led the Eagles with a career-high-tying 20 passes defensed while registering multiple INTs for a third consecutive season
- Recorded 7 tackles (6 solo) and 3 passes defensed in the 24-19 win vs. NYG (12/22)
- Finished with 4 passes defensed, 1 INT and 2 tackles vs. Was. (12/11). Helped the Eagles pull within 2 points, 21-19, in the fourth quarter when he intercepted Redskins QB Kirk Cousins for a 29-yard TD, marking his first pick-6 since his rookie season with Buffalo on 11/23/08 at KC (64 yards)
- Produced a season-high 10 tackles at Cin. (12/4)
- Sealed the 24-15 victory for the Eagles with a fourth-quarter INT vs. Atl. (11/13). Finished the game with 3 passes defensed

# WITH EAGLES In 2016, McKelvin led the

FIRST SEASON

Eagles with a career-hightying 20 passes defensed while registering multiple INTs for a third consecutive season.

THREE-STEP DROP

Player he models his game after: Champ Bailey Best player he's lined up against: Calvin Johnson

- If he could own three throwback jerseys: No. 12 jersey Michael Jordan wore for one night with the Chicago Bulls in 1990 (Jordan's No. 23 jersey was believed to be stolen before the game); Randall
- Cunningham, Philadelphia Eagles; Barry Sanders, Oklahoma State What he'd be doing if not in football: Would want to be a member of the

Professional Bowling Association (PBA)

Nickname: His mother called him "Ant" when he was growing up because he was always so small

# CB | LEODIS McKELVIN

									M	lcKI	ELV	IN'S	S CAI	REE	R ST	ATIS	STICS	5											
				т	ACK	LES		1	PASS DEFENSE				FU	FUMBLES		DEF S	SNAPS	ST		PU	NT RI	ETURI	<b>NS</b>		KICK RETURNS				
Year	Team	GP/GS	Т	S	Α	TFL	Sacks	Int	Yds	Lg	TD	KD	FF	FR	Yds	No	Pct	Т	No	FC	Yds	Avg	Lg	TD	No	Yds	Avg	Lg	TD
2008	Buffalo	16/6	29	23	6	NA	0.0	2	64	64t	1	6	1	1	0	NA	NA	2	2	0	26	13.0	14	0	52	1468	28.2	98t	1
2009	Buffalo	3/3	11	8	3	0.0	0.0	0	0		0	1	0	0	0	NA	NA	0	0	0	0			0	5	121	24.2	33	0
2010	Buffalo	16/14	58	49	9	1.0	0.0	2	10	10	0	11	1	0	0	NA	NA	4	6	3	24	4.0	25	0	14	265	18.9	49	0
2011	Buffalo	16/6	35	27	8	0.0	0.0	1	21	21	0	8	0	1	0	NA	NA	4	8	11	156	19.5	80t	1	2	43	21.5	22	0
2012	Buffalo	13/4	20	19	1	0.0	0.0	1	9	9	0	3	0	0	0	347	32%	1	23	14	431	18.7	88t	2	18	510	28.3	59	0
2013	Buffalo	15/13	71	59	12	1.0	0.0	1	0	0	0	20	1	0	0	928	81%	1	32	13	180	5.6	21	0	0	0			0
2014	Buffalo	10/9	48	45	3	0.0	0.0	4	10	9	0	8	1	0	0	534	49%	0	21	8	183	8.7	24	0	4	64	16.0	30	0
2015	Buffalo	9/5	32	25	7	1.0	0.0	2	0	0	0	7	0	0	0	388	36%	0	7	4	21	3.0	12	0	0	0			0
2016	Phila.	13/12	53	43	10	0.0	0.0	2	29	29	1	20	0	0		587	58%	0	0	0	0		0	0	0	0			0
Totals		111/72	357	298	59	3.0	0.0	15	143	64t	2	84	4	2	0			12	99	53	1021	10.3	88t	3	95	2471	26.0	98t	1
										וחח	TIA		CA	DEE	D C1		STIC	-											

## ADDITIONAL CAREER STATISTICS

Special Teams Fumbles/Lost: (17/5) - 2008 (1/0), 2009 (2/1), 2010 (3/1), 2011 (1/0), 2013 (7/1), 2014 (1/1), 2015 (2/1)

Special Teams Fumble Recoveries: (1) - 1 in 2011

2016 GAME-BY-GAME STATISTICS																
Date	Орр	W/L	GP/GS	S	Α	TT	Sac	Hur	Int	Yds	Lg	KD	FF	FR	Snaps	Pct
Sep 11	Cle	W	1/1	3	0	3	0.0	0	0			0	0	0	36	71%
Sep 19	at Chi	W	0/0		INACTIVE (HAMSTRING)											
Sep 25	Pit	W	0/0		INACTIVE (HAMSTRING)											
Oct 9	at Det	L	1/1	0	0	0	0.0	0	0			1	0	0	34	56%
Oct 16	at Was	L	0/0					INAC	TIVE	(HAN	1STR	ING)				
Oct 23	Min	W	1/1	4	2	6	0.0	0	0			1	0	0	44	58%
Oct 30	at Dal	L	1/1	7	1	8	0.0	0	0			6	0	0	73	94%
Nov 6	at NYG	L	1/1	1	0	1	0.0	0	0			0	0	0	38	59%
Nov 13	Atl	W	1/0	0	1	1	0.0	0	1	0	0	3	0	0	27	54%
Nov 20	at Sea	L	1/1	2	0	2	0.0	0	0			1	0	0	41	61%
Nov 28	GB	L	1/1	5	1	6	0.0	0	0			0	0	0	24	34%
Dec 4	at Cin	L	1/1	8	2	10	0.0	0	0			0	0	0	55	86%
Dec 11	Was	L	1/1	2	0	2	0.0	0	1	29	29	4	0	0	47	98%
Dec 18	at Bal	L	1/1	3	1	4	0.0	0	0			0	0	0	34	59%
Dec 22	NYG	W	1/1	6	1	7	0.0	0	0			3	0	0	83	93%
Jan 1	Dal	W	1/1	2	1	3	0.0	0	0			1	0	0	51	91%
Totals			13/12	43	10	53	0	0	2	29	29	20	0	0	587	58%

TOUCHDOWNS (6)											
Touchdown	Date	Opponent (Result)									
98-yd Kick Ret.	11/17/08	vs. Cleveland (L)									
88-yd Punt Ret.	9/16/12	vs. Kansas City (W)									
80-yd Punt Ret.	12/24/11	vs. Denver (W)									
79-yd Punt Ret.	11/15/12	vs. Miami (W)									
64-yd INT Ret.	11/23/08	at Kansas City (W)									
29-yd INT Ret.	12/11/16	vs. Washington (L)									

	MULTI-INT GAMES (2)												
INTs	Date	Opponent	Quarterback										
2	10/19/14	vs. Min. (W)	Teddy Bridgewater										
2	11/23/08	at KC (W)	Tyler Thigpen										

C	CAREER HIGHS										
Tackles	13	9/7/14 at Chi.									
INTs	2	2x - 10/9/14 vs. Min.									
INT Long	64t	11/23/08 at KC									
PD	6	10/30/16 at Dal.									

### 2016 HIGHLIGHTS - Cont.

- Totaled a single-game career-high 6 passes defensed along with 8 tackles (7 solo) at Dal. (10/30). His 6 passes defensed were the most by an Eagle since at least 2001
- Recorded a 6 tackles (4 solo) and 1 pass defensed in the 21-10 victory vs. Min. (10/23)
- Notched his 1st pass defensed as an Eagle at Det. (10/9), after missing the previous two games with a hamstring injury
- Posted 3 solo tackles in his debut with the Eagles vs. Cle. (9/11)

### **INJURY REPORT**

• Was rendered inactive at Was. (10/16) with a hamstring injury. Also missed back-to-back games at Chi. (9/19) and vs. Pit. (9/25) with the same injury

### PERSONAL

- Played corner at Ware County H.S. in Waycross, GA, where he was honored by the *Atlanta Journal-Constitution* and Georgia Sportswriters Association as a first-team AAAA All-State player
- As a senior in 2003, was named the area Defensive Player of the Year and earned a spot on the *Georgia Times Union* Super 11 team after recording 51 tackles, six interceptions, six pass breakups and three fumble recoveries. That season, led Ware to a 9-2 record, a regional title and a second-round AAAA playoff appearance
- Participated in the Georgia Athletic Coaches Association North-South All-Star Game
- Recorded 60 tackles and six interceptions as a junior in 2002, while adding eight receptions for over 300 yards on offense

# 23 S RODNEY McLEOD



# 2016 EAGLES DEFENSIVE LEADERS INTERCEPTIONS

- 2. Malcolm Jenkins ..... 114

# SINGLE-GAME CAREER-HIGH TACKLES

1.	10/16/16 at Was 17 (12 solo)
2.	12/17/15 vs. TB 15 (10 solo)
3.	10/9/16 at Det 13 (9 solo)

# THREE-STEP DROP

Best player he has faced: Aaron Rodgers	• [
Player he models his game after: Earl Thomas	(
Hobbies: Puzzles and video games	• 1
Bucket list: Ride in a helicopter, skydive and travel to Paris	a • L
If he could be an superhero he would be: Batman	g
H.S. teammates in NFL: Browns DL Cam Johnson, Lions CB Johnson Bademosi	a
Funniest Eagle: Leodis McKelvin	v
Favorite teams/athletes growing up: Lakers, Kobe Bryant, Deion Sanders	e
Favorite athletes now: Steph Curry, LeBron James	t
Favorite movies: Any Given Sunday, The Dark Knight, Friday	v
Favorite TV shows: Power, Quantico, The Walking Dead	f
Favorite musicians: Drake, Fabolous, Future	r • 9
Favorite three throwback jerseys: Walter Payton, Jerry Rice, Deion Sanders	• 2
avor te till ee till omback jerseys. Watter Fayton, Serry Rice, Delon Sanders	

## <sup>14</sup> He plays with a lot of energy and flies around. He's one of those safeties that I think Philadelphia will like. He has that attitude; he's not afraid to stick his nose in the fan.<sup>11</sup>

#### - Eagles Pro Bowl Safety Malcolm Jenkins

Originally an undrafted free agent signee of the St. Louis Rams in 2012, Rodney McLeod (pronounced mick-CLOUD) signed a five-year contract with the Philadelphia Eagles in the 2016 offseason. After seeing most of his action on special teams as a rookie in 2012, McLeod won a starting job with the Rams at the beginning of the 2013 season and has started all 64 games since. In his first season with the Eagles, McLeod led the team with a career-high 117 tackles and was voted a second alternate to the 2017 Pro Bowl.

#### BIRDSEED

- Was named the Eagles' 2016 Governor of Good for attending the most community service events throughout the year
- Hosts an annual football camp at his high school alma mater, DeMatha Catholic, in Hyattsville, MD. The free camp focuses on improving football fundamentals for kids between the ages of 9-14. The camp features motivational speakers who guide campers through a variety of topics including perseverance, dedication to academics and healthy living
- During his time in St. Louis, became heavily involved with the Shriners Hospital for Children and hosted an annual event called Halloween Huddle. During the event, McLeod spent time with hospital patients



playing arcade games and riding go-karts

#### 2016 HIGHLIGHTS

- In his first season with the Eagles, led the team with a career-high 117 tackles and registered career highs in interceptions (3) and passes defensed (10)
- Led the defense with seven tackles (six solo) at Bal. (12/18)
- Notched seven tackles (five solo), including one for a loss, at Dal. (10/30)
- Logged double-digit tackles for the third straight game (11) in a Week 7 win vs. Min. (10/23). Made a game-changing interception in the first quarter when he picked off Vikings QB Sam Bradford in the end zone to counter an Eagles turnover which gave Minnesota the ball at the Philadelphia 2. Put an end to another Vikings' possession later in the first half when he recorded a strip-sack of Bradford -- the first sack of his career -- and teammate Beau Allen recovered the loose ball at the Philadelphia 38
- Set a new single-game career high with 17 tackles (12 solo) at Was. (10/16). The 17 tackles were the most by an Eagle in a single-game in 2016

# S RODNEY McLEOD

	McLEOD'S CAREER STATISTICS																	
			TACKLES						PASS	DEFEN	ISE		FU	JMBL	ES	DEF SNAPS		ST
Year	Team	GP/GS	Total	Solo	Asst	TFL	Sacks	Int	Yards	Lg	TD	KD	FF	FR	Yards	Played	Pct	Т
2012	St. Louis	16/0	0	0	0	NA	0.0	0	0		0	0	0	0	0	4	0%	16
2013	St. Louis	16/16	87	68	19	NA	0.0	2	2	2	0	6	2	2	7	1060	100%	3
2014	St. Louis	16/16	96	64	32	NA	0.0	2	1	1	0	5	2	2	9	1025	100%	1
2015	St. Louis	16/16	106	73	33	NA	0.0	1	4	4	0	5	3	1	20	1153	100%	0
2016	Philadelphia	16/16	117	78	39	3.0	1.0	3	5	5	0	10	1	0	0	1014	99%	5
Totals 80/64 406 283 123 3.0 1.0 8 12 5 0 26 8 5 36													25					
	ADDITIONAL STATISTICS																	

Special Teams Forced Fumbles: (1) - 1 in 2013 [at Hou. 10/13]

Receptions: (1-21) - 1-21 in 2012

	2016 GAME-BY-GAME STATISTICS															
Date	Орр	W/L	GP/GS	S	Α	TT	Sac	Hur	Int	Yds	Lg	KD	FF	FR	Snaps	Pct
Sep 11	Cle	W	1/1	3	0	3	0.0	0	1	5	5	0	0	0	50	96%
Sep 19	at Chi	W	1/1	4	0	4	0.0	0	0	0		0	0	0	50	96%
Sep 25	Pit	W	1/1	6	1	7	0.0	0	1	0	0	2	0	0	60	100%
Oct 9	at Det	L	1/1	9	4	13	0.0	0	0	0		0	0	0	61	100%
Oct 16	at Was	L	1/1	12	5	17	0.0	0	0	0		1	0	0	73	99%
Oct 23	Min	W	1/1	5	6	11	1.0	0	1	0	0	1	1	0	75	99%
Oct 30	at Dal	L	1/1	5	2	7	0.0	0	0	0		0	0	0	78	100%
Nov 6	at NYG	L	1/1	2	1	3	0.0	0	0	0		2	0	0	64	100%
Nov 13	Atl	W	1/1	3	3	6	0.0	0	0	0		1	0	0	50	100%
Nov 20	at Sea	L	1/1	3	4	7	0.0	1	0	0		2	0	0	67	100%
Nov 28	GB	L	1/1	4	5	9	0.0	0	0	0		0	0	0	71	100%
Dec 4	at Cin	L	1/1	6	3	9	0.0	0	0	0		0	0	0	64	100%
Dec 11	Was	L	1/1	5	2	7	0.0	0	0	0		0	0	0	48	100%
Dec 18	at Bal	L	1/1	6	1	7	0.0	0	0	0		0	0	0	58	100%
Dec 22	NYG	W	1/1	2	1	3	0.0	0	0	0		0	0	0	89	100%
Jan 1	Dal	W	1/1	3	1	4	0.0	0	0	0		1	0	0	56	100%
Totals			16/16	78	39	117	1.0	1	3	5	5	10	1	0	1014	<b>99</b> %

C	AREI	ER HIGHS
Tackles	17	10/16/16 at Was.
INTs	1	8x - 10/23/16 vs. Min.
KDs	2	5x - 11/20/16 at Sea.

TOUCHDOWNS (1)										
Touchdown	Touchdown Date Opponent (Result)									
20-yd Fum. Ret. 10/25/15 vs. Cleveland (W)										



## 2016 HIGHLIGHTS - Cont.

- Compiled a team-high 13 tackles (nine solo), marking the second-highest single-game total of his career, at Det. (10/9).
- Tallied seven tackles (six solo) and his second interception of the season in a 34-3 win vs. Pit. (9/25). Picked off Steelers QB Ben Roethlisberger when he wrestled a deep end zone pass away from WR Darrius Heyward-Bey
- Recorded an interception of Browns QB Robert Griffin III in his Eagles debut vs. Cle. (9/11). Picked off Griffin at the Eagles 16yard line to hault a potential scoring drive. Also added three solo tackles, including one for a loss

### PERSONAL

- Played defensive back, wide receiver and kick returner in high school at DeMatha Catholic in Hyattsville, MD, for coach Bill McGregor
- Earned second-team all-state and first-team all-conference honors as a senior defensive back in 2007 after intercepting three passes. Also hauled in 24 receptions for 521 yards (21.7 avg.) and eight TDs while returning three kicks for scores
- As a junior in 2006, helped lead DeMatha to its fourth straight conference title, intercepting two passes and earning second-

team all-conference recognition. On offense, snagged 20 passes for 400 yards (20.0 avg.) and seven touchdowns

- Was also a member of the school's 400-meter relay team
- Graduated from UVA with a degree in sociology
- The son of Kimberly Holloman and Rodney McLeod. Has five younger siblings
- Has an English Bulldog named Caesar
- Says that his 'Welcome to the NFL' moment occured as a rookie against the Arizona Cardinals. "We ran gunner motion when I was on punt coverage and their safety, Rashad Johnson, started into the box, peeled back and perfectly timed a hit on me. He squared me up good, but I didn't fall down. I remember thinking, 'This is a grown man's league.'
- For more information on McLeod, visit his personal website: www.rodneymcleod23.com
- Twitter: @Rodney\_McLeod4; Instagram: @rodmcleod4

# **DE STEVEN MEANS**

### Height: 6-3 VITALS Weight: 263

Date Of Birth: September 16, 1990 Hometown: Buffalo, NY HS: Grover Cleveland (Buffalo, NY) **College: Buffalo** NFL Experience: 2nd Year Acquired: PS-Hou-15 Draft Pick: D5-13 (147th overall) by Tampa Bay

Originally a fifth-round draft choice of the Tampa Bay Buccaneers in 2013, Steven Means was signed by the Eagles off of the Texans practice squad following Week 13 of the 2015 season. Means appeared in 11 games over his first two seasons with Tampa Bay, recording five tackles, in addition to contributing on special teams. A native of Buffalo, NY, Means was a four-year letterman at the University at Buffalo, where he finished his career ranked fourth in school history with 18.5 sacks.

## BIRDSEED

 According to Means, the best player he has ever lined up against is current teammate and Eagles LT Jason Peters. In fact, Peters was part of his "welcome to the NFL" moment. As a rookie for the Buccaneers in 2013, Means' performance in a Week 4 matchup against the Cardinals led to increased snaps the following game. It just so happened that the next contest would be against the Eagles and o-line anchor, Peters. Said Means, "I just remember this one play where Jason literally lifted me up in the air and slammed me to the ground. It didn't stop there. He rested his hands on my chest and made sure that my back remained on the grass until the play was over. I was in total shock at the time and just kept thinking that you have to come ready to play on every single down at this level."

### **2016 HIGHLIGHTS**

- Blocked his first-career punt with under two minutes remaining vs. Dal. (1/1). It was recovered by the Eagles inside the 10-yard line and led to a rushing TD three plays later
- Logged his first-career sack and forced fumble in a win vs. Min. (10/24)

### PERSONAL

24.0

19.0

18.5

- Most memorable college moment took place in a game against Miami (OH) when he found out that an NFL rep was in attendance to scout him. It was the first time that he realized his NFL dream could come to fruition
- Enjoyed watching some of the game's elite pass rushers including Bruce Smith, Michael Strahan and Lawrence Taylor. Growing up, was a huge fan of his hometown team the Buffalo Bills and QB Doug Flutie
- Currently follows the careers of JJ Watt, Pernell McPhee, Elvis Dumervil, Cliff Avril and college teammate Kahlil Mack
- If he could be one superhero, it would be The Incredible Hulk
- Favorite musical artists include Lil Wayne, T-Pain and Meek Mill
- Was an active member in the Tampa Bay community during his two years as a Buccaneer, participating in several team initiatives, including visiting patients at St. Joseph's Children's Hospital and All Children's Hospital, working with local YMCAs and visiting local servicemen and servicewomen at MacDill Air Force Base

# **UNIVERSITY AT** BUFFALO **CAREER SACK** LEADERBOARD

- 1. Khalil Mack (2010-13) 28.5 24.0
- 2t. Rich Dadabo (1989-92)
- Vince Canosa (1992-95)
- 4. Trevor Scott (2004-07)
- 5. Steven Means (2009-12)

THREE-STEP NRNP

Three favorite throwback jerseys: Michael Jordan, Bulls; Barry Sanders, Lions; Lawrence Taylor, NY Giants

**Biggest pet peeve: Liars** 

First job: Burger flipper at McDonald's

Favorite Halloween costume: Dressed up as a cheerleader in college Bucket list: Establish an enterprise that creates jobs for his family Nickname: Reese

Person that has left him starstruck: Getting a head nod from Marshawn

Lynch during pregame warmups as a rookie with Tampa Bay Three items needs on deserted island: Water, matches and The Bible Favorite movie: God's Not Dead

Favorite TV shows: The Walking Dead, The Wire

Favorite meal: Cereal - Frosted Flakes and Cinnamon Toast Crunch

					ME	ANS' (	CAREE	R ST	ATISTI	CS								
			TACKLES						PASS DEFENSE					FUMBLES			DEF SNAPS	
Year	Team	GP/GS	Total	Solo	Asst	TFL	Sacks	Int	Yards	Lg	TD	KD	FF	FR	Yards	Played	Pct	
2013	Tampa Bay	10/0	5	3	2	0	0.0	0	0	0	0	0	0	0	0	77	12%	
2014	Tampa Bay	1/0	1	1	0	0	0.0	0	0	0	0	0	0	0	0	4	6%	
2014	Baltimore	0/0	0	0	0	0	0.0	0	0	0	0	0	0	0	0			
	2014 Totals	1/0	1	1	0	0	0.0	0	0	0	0	0	0	0	0	4	6%	
2015	Philadelphia	0/0	0	0	0	0	0.0	0	0	0	0	0	0	0	0	0	0%	
2016	Philadelphia	8/0	4	3	1	0	1.0	0	0	0	0	0	1	0	0	36	4%	
Totals		19/0	10	7	3	0	1.0	0	0	0	0	0	1	0	0			
							PLAYO	OFFS										
2014	Baltimore	0/0	0	0	0	0	0	0	0	0	0	0	0	0	0	0	0%	
Totals		0/0	0	0	0	0	0	0	0	0	0	0	0	0	0	0	0%	
Blocked	<b>d Punt:</b> (1) - 20	16 (vs. C	)al 1/1	/17 [Chr	is Jones	5])												

	2016 GAME-BY-GAME STATISTICS													
Date	Орр	W/L	GP/GS	S	Α	TT	Sac	Hur	KD	FF	FR	Snaps	Pct	
Sep 11	Cle	W	1/0	0	0	0	0.0	0	0	0	0	0	0%	
Sep 19	at Chi	W	1/0	0	0	0	0.0	0	0	0	0	7	13%	
Sep 25	Pit	W	1/0	1	0	1	0.0	0	0	0	0	6	10%	
Oct 9	at Det	L	0/0		INACTIVE									
Oct 16	at Was	L	0/0		INACTIVE									
Oct 23	Min	W	1/0	1	1 0 1 1.0 0 0 1 0 5 7%									
Oct 30	at Dal	L	1/0	0	0	0	0.0	0	0	0	0	2	3%	
Nov 6	at NYG	L	1/0	0	0	0	0.0	0	0	0	0	0	0%	
Nov 13	Atl	W	0/0					INAC	TIVE					
Nov 20	at Sea	L	0/0					INAC	TIVE					
Nov 28	GB	L	0/0					INAC	TIVE					
Dec 4	at Cin	L	0/0					INAC	TIVE					
Dec 11	Was	L	1/0	1	1	2	0.0	0	0	0	0	11	23%	
Dec 18	at Bal	L	0/0					INAC	TIVE					
Dec 22	NYG	W	0/0		INACTIVE									
Jan 1	Dal	W	1/0	0	0	0	0.0	0	0	0	0	5	9%	
Totals			8/0	3	1	4	1.0	0	0	1	0	36	4%	

	CAREI	ER HIGHS
Tackles	2	(2x - 12/11/16 vs. Was.)
Sacks	1.0	(10/23/16 vs. Min.)

### **PERSONAL - Cont.**

- A two-time All-Western New York selection at Grover Cleveland High School, notched 108 tackles, 20 sacks, five forced fumbles and one interception as a senior in 2007, leading his team to an appearance in the Western New York Harvard Cup
- Son of Steven, Sr. and Gwen Means. Has two younger brothers, Brandon and Cameron
- Earned his degree in sociology

#### COLLEGE HIGHLIGHTS

- Appeared in 48 games (42 starts) at Buffalo, posting 185 tackles, 29.5 tackles for loss, 18.5 sacks, three forced fumbles, three fumble recoveries and two interceptions, while also blocking five kicks
- Finished his career ranked fourth in Buffalo annals in sacks with 18.5 and tied for 10th in tackles for loss with 29.5
- As a senior in 2012, earned All-MAC second-team honors after posting career highs in tackles (77), tackles for loss (11) and sacks (6.5)

- Notched 33 tackles and 2.5 sacks as a junior in 2011. Also returned an interception for a touchdown
- Collared 50 tackles, a team-leading 4.5 sacks and two forced fumbles as a redshirt sophomore in 2010
- Led the Bulls in sacks (five) as a redshirt freshman in 2009, earning first-team All-Freshman honors from *Phil Steele*
- Redshirted in 2008

#### TRANSACTIONS

2013	Drafted by TB in 5th round signed 4-year contract
9/9/14	Waived by TB
10/7/14	Signed by BAL to the practice squad
12/23/14	Signed by BAL to the active roster
3/9/15	Re-signed by BAL
9/2/15	Waived by BAL
10/21/15	Signed by HOU to the practice squad
12/8/15	Signed by PHI from the HOU practice squad

# **31** CB JALEN MILLS

FAULES

#### Height: 6-0 VITALS Weight: 196

Date Of Birth: April 6, 1994 Hometown: DeSoto, TX HS: DeSoto College: LSU NFL Experience: Rookie Draft Pick: D7a-16 (233rd overall) by Philadelphia

## 2016 EAGLES DEFENSIVE LEADERS PASSES DEFENSED

- 1. Leodis McKelvin ......20
- 2 Nolan Carroll .....14
- 4t. Jalen Mills.....10

#### TACKLES

- 1. Rodney McLeod ......117
- 2. Malcolm Jenkins ...... 114
- 3. Nigel Bradham ......99
- 4. Jordan Hicks ......95
- 5. Jalen Mills.....67

# THREE-STEP DROP

Favorite meal: Shrimp and rice

First jersey: Allen Iverson black Philadelphia 76ers Biggest pet peeve: When people tap you in order to get your attention Players he models his game after: Cardinals S Tyrann Mathieu First job: Sold a local newspaper door-to-door when he was 14 Former high school teammates: Chicago Bears DB Demontre Hurst Bucket list: Go on a safari, scuba dive with sharks, travel to Australia, Dubai, Paris

Desired talent: Be a genius. "I would want to be the next Albert Einstein" Favorite athletes growing up: Allen Iverson, Tracy McGrady, Roy Jones Jr. Favorite athletes to watch now: Lebron James, Derrick Rose, Usain Bolt and Serena Williams

Favorite book: The One Year Uncommon Life Daily Challenge by Tony Dungy Favorite movies: Belly, Finding Nemo, Paid in Full, Scarface Favorite music: Future, Kodak Black, Lil Uzi Vert, Young Thug \*\* One thing he showed up with and nobody had to coach him on was confidence and the ability to bounce back. He's got really thick skin. He's a perfectionist when it comes to his technique and wanting to compete." -Eagles Pro Bowl Safety Malcolm Jenkins

An experienced defensive back who was a four-year starter at LSU, Jalen Mills was selected by the Eagles in the seventh round of the 2016 NFL Draft. The 2015 first-team All-America honoree finished his Tigers career with 216 tackles, eight tackles for loss, six interceptions and four sacks in 46 games (45 starts).

## BIRDSEED

- Roomed with Tampa Bay Buccaneers LB Kwon Alexander all throughout college and considers him one of his closest friends to this day. Helped Alexander with his football camp in Anniston, AL, during the 2016 offseason
- Volunteered with the Big Buddy Program while in college at LSU. As a part of the program, went to local elementary schools, gave kids a tour of the LSU athletic facility and took them to a water park
- Uses yoga as a training tool for football. "You have to balance the highs and lows and be able to control different parts of your body when you are in certain situations. It translates to game situations"
- A big soccer fan to this day, Mills played left midfield and left forward in high school. Attended the COPA America Centenario games at Lincoln Financial Field in the 2016 offseason and says if he could play any other sport he would be a forward for the U.S. national team. His favorite soccer players are Cristiano Ronaldo and Lionel Messi

## 2016 HIGHLIGHTS

- In his rookie season, tied for fourth on the Eagles defense with 10 passes defensed and finished fifth on the team in total tackles (67)
- Registered a career-high nine tackles (six solo) in a win vs. NYG (12/22)
- Notched five solo tackles and a career-high two passes defensed vs. GB (11/28)
- Started his second career game vs. Atl. (11/13) and finished second on the defense with seven tackles
- Logged four solo tackles and a pass defensed in a win vs. Min. (10/23). Helped limit the Vikings to just 189 net passing yards
- Made the first start of his career at Was. (10/16) and recorded seven tackles (five solo) and a pass defensed
- Tied for the team lead with a then-career-high eight tackles (seven solo) in a 34-3 win vs. Pit. (9/25)
- Received increased playing time on defense at Chi. (9/19) with CB Leodis McKelvin inactive. Led the defense with six tackles (all solo) and logged a pass defensed
- Played in the first game of his NFL career vs. Cle. (9/11) and recorded two tackles and a pass defensed

# 31

# **CB** | JALEN MILLS

						MILLS	CARE	ER S	TATIS'	<b>FICS</b>								
				Т	ACKLES	;			PASS	DEFE	NSE		F	UMBL	ES	DEF S	NAPS	ST
Year	Team	GP/GS	Total	Solo	Asst	TFL	Sacks	Int	Yards	Lg	TD	KD	FF	FR	Yards	Played	Pct	Т
2016	Philadelphia	16/2	67	55	12	0	0.0	0	0		0	10	0	0	0	661	65%	0
Totals		16/2	67	55	12	0	0.0	0	0		0	10	0	0	0			0

			2	016 (	GAM	E-BY	-GA	ME S	TA	ſIST	ICS					
Date	Орр	W/L	GP/GS	S	Α	TT	Sac	Hur	Int	Yds	Lg	KD	FF	FR	Snaps	Pct
Sep 11	Cle	W	1/0	2	0	2	0.0	0	0	0		1	0	0	12	23%
Sep 19	at Chi	W	1/0	6	0	6	0.0	0	0	0		1	0	0	43	83%
Sep 25	Pit	W	1/0	7	1	8	0.0	0	0	0		0	0	0	53	88%
Oct 9	at Det	L	1/0	4	0	4	0.0	0	0	0		1	0	0	24	39%
Oct 16	at Was	L	1/1	5	2	7	0.0	0	0	0		1	0	0	73	99%
Oct 23	Min	W	1/0	4	0	4	0.0	0	0	0		1	0	0	27	36%
Oct 30	at Dal	L	1/0	3	1	4	0.0	0	0	0		1	0	0	47	60%
Nov 6	at NYG	L	1/0	1	1	2	0.0	0	0	0		0	0	0	36	56%
Nov 13	Atl	W	1/1	6	1	7	0.0	0	0	0		1	0	0	50	100%
Nov 20	at Sea	L	1/0	0	1	1	0.0	0	0	0		0	0	0	40	60%
Nov 28	GB	L	1/0	5	0	5	0.0	0	0	0		2	0	0	49	69%
Dec 4	at Cin	L	1/0	2	2	4	0.0	0	0	0		0	0	0	23	36%
Dec 11	Was	L	1/0	1	0	1	0.0	0	0	0		0	0	0	40	83%
Dec 18	at Bal	L	1/0	3	0	3	0.0	0	0	0		0	0	0	34	59%
Dec 22	NYG	W	1/0	6	3	9	0.0	0	0	0		0	0	0	66	74%
Jan 1	Dal	W	1/0	0	0	0	0.0	0	0	0		0	0	0	44	79%
Totals			16/2	55	12	67	0.0	0	0	0		9	0	0	661	65%

C	ARE	ER HIGHS						
Tackles	9	12/22/16 vs. NYG						
<b>KDs</b> 2 11/28/16 vs. GB								

#### PERSONAL

- Spent one season at DeSoto (TX) High School and helped lead his team to a 10-2 record as a senior, after transferring from Lancaster High School
- Began playing football when he was 12 as a defensive end for the Oak Cliff Titans. Moved to WR and QB before switching to the secondary as a junior in high school
- Mother is Kisa Mills. Has an older brother, Jaquan
- Has one dog: a Morkie named Baby
- Majored in sports administration at LSU. Has one semester left and plans on completing his degree following his rookie year
- Twitter: @Mills\_Island; Instagram: @thereal\_jmills

#### **COLLEGE HIGHLIGHTS**

- Played in seven games as a senior in 2015 after breaking his ankle in the preseason. Was a first-team All-America selection by *CBS Sports* after finishing the season with 30 tackles, one sack and three pass breakups
- Started 12 games at safety and one at nickelback as a junior in 2014, and tallied 62 tackles, three tackles for loss, one interception and five pass breakups
- Picked up 67 tackles, three sacks and three interceptions over his 13 starts as a sophomore in 2013. His interception total tied for the team lead
- Earned 2012 Freshman first-team All-America honors after starting all 13 games at CB and finishing fourth on the team with 57 total tackles, while adding two interceptions and five pass breakups

#### TRANSACTIONS

2016 Drafted by PHI in 7th round ... signed 4-year contract

# 71 T JASON PETERS

# VITALS

Date Of Birth: January 22, 1982 Hometown: Queen City, TX HS: Queen City College: Arkansas NFL Experience: 13th Year Acquired: Trade-Buffalo (2009) Draft Pick: Undrafted

Height: 6-4

Weight: 328

# PRO BOWLS BY EAGLES TACKLES

3

3

3

7

7

7

6

Jason Peters Bob Brown Frank Kilroy Tra Thomas

# MOST PRO BOWLS EAGLES HISTORY

Chuck Bednarik
Jason Peters
Reggie White
Brian Dawkins
Donovan McNabb
Pete Pihos

## THREE-STEP DROP

First jersey owned: Shaquille O'Neal, Orlando Magic Funniest Eagles: Donnie Jones and Jon Dorenbos First job: Working the grill at Wendy's in Atlanta, TX. "After practice, I would ride three miles on my bike to work and made \$140/week" If he could play another sport, what postion/team: Pitcher, N.Y. Yankees Best player ever lined up against: Dwight Freeney. "He'll change the whole game around if you can't block him"

Talent he'd like to have: To be an engineer for Microsoft and invent something as impactful as the Internet

Pro Bowls: 2008, 2009, 2010, 2011, 2012, 2014, 2015, 2016, 2017

## To get a big guy playing tackle that can pass protect like he does and work his way down the field, God didn't create many people like him.<sup>11</sup>

#### - NBC Sunday Night Football analyst Cris Collinsworth

In 2000, he was a redshirt defensive lineman in college, laboring on Arkansas' scout team. In 2004, he was a rookie free agent tight end just looking for playing time in Buffalo. Now, he is a nine-time Pro Bowl and six-time All-Pro offensive tackle who is building his resume for a spot in the Pro Football Hall of Fame. In between is the remarkable story of Jason Peters, who is regarded by many experts as the best left tackle in the game, and who has anchored the Eagles offensive line since being acquired in a trade from Buffalo in 2009. Peters was rewarded with a five-year contract following the 2013 season that will keep the tackle in Philadelphia through 2018.

## **CAREER HIGHLIGHTS**

- With his 9th Pro Bowl selection and 7th as an Eagle in 2016, Peters has garnered the second-most Pro Bowl nods in team history behind Chuck Bednarik (eight)
- Earned Pro Bowl honors in five consecutive seasons (2007-11) and All-Pro honors following the 2007, '08, '10, '11, '13 and '14 campaigns
- Joined Frank "Bucko" Kilroy (1953-55) as the only two offensive linemen in franchise history to earn a Pro Bowl berth in three consecutive years
- Since Peters' first Pro Bowl selection in 2007, only Cleveland's Joe Thomas (nine) has been selected to as many Pro Bowls as a tackle
- Has two career touchdowns: Blocked a punt and recovered it in the end zone (12/19/04 at Cin.) and caught J.P. Losman's first career TD pass (9/11/05 vs. Hou.)

	PETER	S' CAR	EER S	ERVICE					
F	Regular Seaso	n		Playoffs					
Year	Team	GP/GS	Year	Team	GP/GS				
2004	Buffalo	5/1	2009	Philadelphia	1/1				
2005	Buffalo	16/10	2010	Philadelphia	1/1				
2006	Buffalo	16/16	2013	Philadelphia	1/1				
2007	Buffalo	15/15	Totals		3/3				
2008	Buffalo	13/13	<u>Starts b</u>	y position: 2004	<b>4:</b> 1 at TE,				
2009	Philadelphia	15/15		at TE, 9 at RT, <b>2</b>					
2010	Philadelphia	13/13	, i	LT, <b>2007:</b> 15 at , <b>2009:</b> 15 at LT	'				
2011	Philadelphia	14/14		), <b>2010:</b> 13 at LT					
2012	Philadelphia	0/0		ffs), <b>2011:</b> 14 at					
2013	Philadelphia	16/16		(1 at LT in playo					
2014	Philadelphia	16/16		0 <b>14:</b> 16 at LT; <b>2015:</b> 14 at LT, 0 <b>16:</b> 16 at LT					
2015	Philadelphia	14/14		• • • • • • • • • • • • • • • • • • •	04 at NE				
2016	Philadelphia	16/16							
Totals		169/159	<u>1    31     </u>	<u> </u>	,4 at ∪iil.				

# 71 T JASON PETERS



Peters started a collection of Jordans in 2006 and now has a collection of over 2,500 that he neatly displays in one closet in his home. His personal favorites are the "black and red 13's"

#### BIRDSEED

- Originally signed with the Buffalo Bills in 2004 as a rookie free agent tight end with a signing bonus of \$5,000. Peters went undrafted despite an impressive workout at the NFL Scouting Combine, including a 4.8 time in the 40-yard dash. Credits the draft-day snub with giving him extra motivation
- Credits former Bills coach Mike Mularkey for his career-changing switch from tight end to tackle in 2005. "Offensive line was one of our weak points and I remember wanting to get on the field any way I could. Coach Mularkey told me about it and Mouse (O-line coach Jim McNally) and I got to work."
- Was once taken out of a baseball game as a 9-year old after the umpire and opposing coach were convinced he was too old to play. "I struck out 9 batters in the first three innings. My mother had to go home and get my birth certificate before I was allowed back in the game. After I did, I hit a home run."

#### PERSONAL

- Single and resides in South Jersey and in Atlanta, TX. Has a son, Jayshaun, who plays football, baseball, and basketball. "He's 12 years old and he made the all-star team in all three sports," said his proud father
- Mother Teledeo (pronounced Toledo) Simington and stepfather lvory Simington. Has two sisters, lvy and Chrissy
- Jason is quick to name his mother as the hero in his life, "My mom means everything to me. I definitely wouldn't be where I am today without her. She worked multiple jobs so she could provide for us. In the last year or so she lost over 100 pounds before undergoing two knee replacement surgeries. Now she's doing so much better. She continues to be such a big inspiration to me"
- Attended Queen City (TX) High School, earning All-District and All-Area honors as a defensive end. Also lettered in basketball, averaging 18.4 points per game to garner All-District and All-Area honors
- Owns anywhere from 10-15 cars and loves taking the time to get dirty under the hood to fix them up. His prized possession, though, is a PS Freightliner. "I use it to tow my camper and my other cars. I taught myself how to drive it."
- Lists dominoes, fishing, camping in Texas and DJing as hobbies. Also took up golf a few offseasons ago
- Favorite teams/athletes growing up: Buffalo Bills, Texas Rangers and Bruce Smith
- Began playing football as a 10-year-old offensive and defensive lineman for the Queen City Bulldogs

#### CUSTOM WHEELS



Peters owns a business in Shreveport, LA, named Greedy Boy Customs. "We do custom car work or on really anything with wheels," said Peters. "We've actually done work on a few golf carts." ... Thanks to his grandfather, Dallas Wiggins, buying and restoring cars has been a passion in Jason's life. "He used to take all these old cars and fix them up. When I was little, I was always hanging around watching him and my uncle, and I got hooked."

- An avid fisherman, Peters' most memorable catch was a 14pound bass from a boat on a lake in Arkansas. "Me and about eight of my teammates would fish all the time in college. As soon as we got done with practice, we would go."
- Majored in vocational education
- Full name: Jason Raynard Peters

#### 2014 HIGHLIGHTS

- Named second-team All-Pro by The Associated Press
- Garnered All-NFC honors from the Pro Football Writers of America
- Earned his seventh trip to the Pro Bowl and is the first offensive tackle in team history to earn five-plus Pro Bowl selections. Since earning his first bid in 2007, the only offensive tackle with more Pro Bowl selections is Cleveland's Joe Thomas (eight)
- Named to the USA Football All-Fundamentals team, an annual team comprised of 26 NFL players who exhibit exemplary football techniques for young players to emulate
- Helped the Eagles generate 6,348 total yards of offense: the fifth-most in the NFL. Also paved the way for LeSean McCoy, who ranked third in the NFL with 1,319 rushing yards

#### 2013 HIGHLIGHTS

- Earned first-team All-Pro honors for the second time and garnered his sixth Pro Bowl selection after starting all 16 games
- Was part of an offensive line that helped block for the NFL's leading rusher, LeSean McCoy, who finished with a franchise-best 1,607 rushing yards
- Helped the Eagles set a team record with 442 points scored (broken in 2014) and 6,676 total net yards

#### 2011 HIGHLIGHTS

- Earned first-team All-Pro honors for the first time in his career. Also earned his fifth straight Pro Bowl selection after starting 14 games at left tackle
- Tabbed as a Pro Football Weekly/PFWA All-NFL performer
- Was part of an offensive line that received the Madden Protector Award at NYG (11/20) and vs. Dal. (10/30). This award is given each week of the regular season to the NFL's top performing offensive line and recognizes the fundamental role offensive linemen play in their teams' success

# 73 G ISAAC SEUMALO

Height: 6-4 VITALS Weight: 303 Date Of Birth: October 29, 1993 Hometown: Corvallis, OR HS: Corvallis College: Oregon State NFL Experience: Rookie Draft Pick: D3-16 (79th overall) by Philadelphia

# DID YOU KNOW?

Isaac's father, Joe Seumalo, was teammates with Eagles Head Coach Doug Pederson when the two played for the Rhein Fire of NFL Europe in 1995.

# **COLLEGE ACCOLADES**

2015: All-Pac-12 Honorable Mention Pac-12 All-Academic First Team 2013: All-Pac-12 Second Team Pac-12 All-Academic First Team Capital One Academic All-District 2012: All-Pac-12 Honorable Mention Phil Steele Freshman All-America

## SEUMALO'S CAREER SERVICE

	Regular Season												
Year	Team	GP/GS											
2016 Philadelphia 9/4													
Totals 9/4													
<u>Starts b</u>	<b>y position</b> : <b>2016:</b> 2 at RG	6, 1 at LG, 1											
at RT													
First NFL game: 11/6/16 at NYG													
First NF	First NFL start: 11/28/16 vs. GB												

# THREE-STEP DROP

Family ties: Is the son of Joe Seumalo, who played college football at Hawaii and is now the D-line coach at Arizona State. Joe played professionaly in NFL Europe and the CFL
Players he models his game after: Falcons C Alex Mack, G Andy Levitre Favorite moment as a sports fan: Hawaii's run to the 2008 Sugar Bowl
If he could play another sport: Ping pong

First job growing up: Would get up at 3 a.m. to deliver newspapers in the neighborhood

Favorite meal: Any Hawaiian dish

Favorite TV show: Big fan of *It's Always Sunny in Philadelphia*. "If I could meet those guys, that'd be crazy."

He's a guy who can play all five positions...He's incredibly smart, the son of a coach, and someone we had targeted all along...The tape separated him for us. When you watch the tape, [he has the] ability to play at the point of attack and to play in space. [He's an] intelligent guy.<sup>11</sup>

#### -Eagles Executive V.P. of Football Operations Howie Roseman

A versatile offensive lineman out of Oregon State, Isaac Seumalo was drafted by the Eagles in the third round of the 2016 NFL Draft. Seumalo (pronounced Say-u-mah-low), made 37 starts for the Beavers during his career, opening 23 contests at C, nine at RG, three at LT and two at RT. A standout at Corvallis (OR) HS, Seumalo was rated as the No. 2 offensive lineman in the nation by *SuperPrep*.

## BIRDSEED

- Numerous members of the Seumalo family have ties to Oregon State athletics. Isaac's brother, Andrew, is currently a grad assistant for the Beavers and played defensive tackle for OSU from 2009-2012. Isaac and Andrew teamed up for one season when Isaac was a freshman and Andrew was a senior. The lone daughter in the family, Isaac's sister Jessi plays volleyball for the Beavers. The family tree ties to OSU start with Isaac's father, Joe, who coached football at OSU and is currently the defensive line coach at Arizona State
- A former d-lineman at Hawai'i, Joe Seumalo enjoyed a pro career for the Calgary Stampeders, Ottawa Roughriders and the Edmonton Eskimos of the CFL, and the Rhein Fire of NFL Europe


## 2016 HIGHLIGHTS

- Made his first-career start vs. GB (11/28)
- Saw action in his first-career NFL game at NYG (11/6)

## **COLLEGE HIGHLIGHTS**

- Made 37 career starts at Oregon State, opening contests at every position on the offensive line except for left guard
- Sat out the 2014 season while recovering from a foot injury, but returned to the field as a redshirt junior in 2015 and went on to start all 12 games for the Beavers (nine at RG, three at LT). Prior to the season, was named to the Outland Trophy and Rotary Lombardi Award watch lists and finished the year with All-Pac-12 Honorable Mention and Pac-12 All-Academic First team honors
- Started 10 games at center and two games at RT as a sophomore in 2013, earning Pac-12 All-Conference Second Team honors, while also being named to the Capital One Academic All-District team and the Pac-12 All-Academic First Team
- In 2012, became the first freshman starting center for Oregon State since Roger Levasa in 1978. Was just one of two true freshmen in the country to start their team's season opener at center. Earned All-Pac-12 honorable mention and was named Freshman All-America by *Phil Steele* and *CBSSports.com*

# **28** RB | WENDELL SMALLWOOD



 1. Steve Slaton (2006)
 1,744

 2. Avon Cobourne (2002)
 1,710

 3. Amos Zereoue (1997)
 1,589

 4. Wendell Smallwood (2015)
 1,519

# **THREE-STEP DROP**

In any other sport, what position would you play and what team:

Shooting guard for the Philadelphia 76ers

Player he tries to model his game after: Marshall Faulk

Pre-game ritual: Make myself throw up. "I don't like anything in me"

Three favorite throwback jerseys: Brian Westbrook, Eagles; Michael Vick,

Falcons; Michael Jordan, North Carolina

Biggest Pet Peeve: The sound of a chalkboard

Favorite TV show: Martin

First Job: Counselor at the YMCA

Favorite quote: "Do you not know that in a race all the runners run, but

only one gets the prize? Run in such a way as to get the prize"

- Corinthians 9:24

Here is a guy I think can be explosive; has shown some explosiveness. I really like the fact how he catches the football out of the backfield. I think that is something that is just a gift that he has. He's a natural; a natural pass catcher.

#### -Eagles head coach Doug Pederson

A native of nearby Wilmington, DE, and a fan of the Eagles during his childhood, Wendell Smallwood joined his hometown team after being selected in the 5th round of the 2016 draft from West Virginia. In 2015, Smallwood was named WVU's offensive player of the year and earned All-Big 12 second-team honors after setting career highs with 1,519 yards and 12 touchdowns on 238 carries (6.4 avg.).

#### BIRDSEED

- Grew up a fan of the Eagles in nearby Wilmington. One of his favorite games he attended was the Eagles-Packers playoff game on January 11, 2004 when he witnessed the Eagles' 4th and 26 conversion that led to a comeback win in overtime
- His favorite Eagle all-time was Duce Staley, who now serves as his position coach. "I was star-struck at the combine after meeting him. I even asked for a picture with him"

#### 2016 HIGHLIGHTS

- Made his first career NFL start vs. GB (11/28). Rushed for 37 yards on 9 attempts (4.1), while adding 10 yards on 1 reception
- Led the Eagles in rush attempts (13) and rushing yards (48) at Sea. (11/20), while adding career highs in receptions (4) and receiving yards (31)
- Contributed to the Eagles' 208-yard rushing attack with a 70-yard performance on 13 carries (5.4 avg.) in the 24-15 victory vs. Atlanta (11/13)
- Carried the ball twice for 25 yards (12.5 avg.), including a game-long and career-best 19-yard rush in the first quarter at NYG (11/6). Also posted 2 kickoff returns for 50 yards (25.0 avg.)
- Registered an 86-yard kickoff return TD at Was. (10/16). Was the Eagles' first kickoff return TD since Josh Huff on 11/23/14 vs. Ten. (107 yards). In 2016, Smallwood and Huff (98-yard kickoff return TD vs. Min. on 10/23) became the first duo in Eagles history and the fifth in the NFL since the 1970 merger to produce kickoff return TDs in consecutive weeks
- Led the team with 17 carries for 79 yards (4.6 avg.), including a 1-yard TD, the first of his NFL career. His 79 yards were the most by an Eagles rookie since Bryce Brown on 12/2/12 at Dal. (169 yards)
- Combined for 16 yards on two carries and returned a kickoff for a career-high 30 yards in the *Monday Night Football* victory at Chi. (9/19)
- Appeared in his first NFL game in the season debut vs. Cle. (9/11). Returned a kickoff for a team-high 23 yards and had one carry on offense

# 28 RB | WENDELL SMALLWOOD

					SM/	ALL\	N00	D'S	CARE	ER S1	ITATI	STI	CS							
				RU	SHING	;			REC	EIVIN	G			OFF S	NAPS		KICK	RETUR	RNS	
Year	Team	GP/GS	Att	Yds	Avg	Lg	TD	No	Yds	Avg	Lg	TD	TYS	No	Pct	No	Yds	Avg	Lg	TD
2016	Philadelphia	13/3	77	312	4.1	19	1	6	55	9.2	18	0	367	164	16%	9	261	29.0	86t	1
Totals		13/3	77	312	4.1	19	1	6	55	9.2	18	0	367	164	16%	9	261	29.0	86t	1
					AD	DIT	ION	AL C	AREE	R ST/	ATIS	TIC	S						·	

Fumbles/Lost: 1/1 Special Teams Tackles: 2

						20	16 G.	AME	-BY	-GAM	IE ST/	ATIS	TICS	5							
					RI	JSHIN	G			RE	CEIVIN	G			SN	APS		кіск	RETU	RNS	
Date	Орр	W/L	GP/GS	Att	Yds	Avg	Lg	TD	No	Yds	Avg	Lg	TD	TYS	No	Pct	No	Yds	Avg	Lg	TD
Sep 11	Cle	W	1/0	1	1	1.0	1	0	0	0			0	1	2	3%	1	23	23.0	23	0
Sep 19	at Chi	W	1/0	2	16	8.0	11	0	0	0			0	16	5	7%	1	30	30.0	30	0
Sep 25	Pit	W	1/0	17	79	4.6	14	1	0	0			0	79	24	37%	0	0			0
Oct 9	at Det	L	1/0	0	0			0	0	0			0	0	1	2%	0	0			0
Oct 16	at Was	L	1/0	4	6	1.5	7	0	1	14	14.0	14	0	20	10	19%	1	86	86.0	86t	1
Oct 23	Min	W	1/0	4	13	3.3	4	0	0	0			0	13	5	9%	0	0			0
Oct 30	at Dal	L	1/0	1	-5	-5.0	-5	0	0	0			0	-5	1	1%	0	0			0
Nov 6	at NYG	L	1/0	2	25	12.5	19	0	0	0			0	25	4	5%	2	50	25.0	26	0
Nov 13	Atl	W	1/0	13	70	5.4	19	0	0	0			0	70	19	24%	2	32	16.0	17	0
Nov 20	at Sea	L	1/0	13	48	3.7	18	0	4	31	7.8	18	0	79	38	48%	0	0			0
Nov 28	GB	L	1/1	9	37	4.1	9	0	1	10	10.0	10	0	47	22	37%	0	0			0
Dec 4	at Cin	L	1/1	8	19	2.4	9	0	0	0			0	19	24	30%	1	13	13.0	13	0
Dec 11	Was	L	1/1	3	3	1.0	5	0	0	0			0	3	9	12%	1	27	27.0	27	0
					P	LACED	) ON I	NJUF	RED F	ESER	/E (KN	EE) 0	N 12/	12/16						1	
Totals			13/3	77	312	4.1	19	1	6	55	9.2	18	0	367	164	16%	9	261	29.0	86t	1

### **INJURY REPORT**

• Was placed on Injured Reserve after sustaining a knee injury vs. Was. (12/11)

### **COLLEGE HIGHLIGHTS**

- Appeared in 38 games with 22 starts for the West Virginia Mountaineers and finished his three-year college career with 425 carries for 2,462 yards (5.8) and 12 touchdowns. Despite playing just three seasons, finished his career ranked ninth all time on the school's rushing list
- Compiled 68 career receptions for 618 yards (9.1 avg.), finishing fifth all-time among running backs in school history in both receptions and yards
- Enjoyed a breakout year as a junior in 2015 and was named West Virginia's offensive player of the year after leading the Big 12 in rushing yards with the fourth-highest single-season rushing total in school history (1,519). Was also named second-team All-Big 12 by the Associated Press
- Played in 13 games with nine starts as a sophomore in 2014 and finished the season with 722 yards and two scores on 148 carries (4.9 avg.). His 31 receptions tied for the fifth-most in a single season by a running back in West Virginia annals
- As a freshman in 2013, played in 12 games and rushed 39 times for 221 yards (5.7 avg.) and one score. As a kick returner, racked up 541 yards on 30 returns (18.3 avg.)

#### PERSONAL

- Son of Nichelle Barber and Wendell Smallwood. He has a pit bull named Prince
- Played his first three high school seasons at Red Lion Christian Academy in Bear, DE, before finishing high school at Eastern Christian Academy in Elkton, MD
- Began playing football as a fullback and guard for the Claymont (DE) Falcons as a 7-year old
- Names fishing as his primary hobby
- Grew up a fan of all the Philadelphia pro teams as well as Floyd Mayweather
- Majored in criminology at West Virginia with a minor in communications
- Twitter: @WSmallwood28

### TRANSACTIONS

2016Drafted by PHI in 5th round ... signed 4-year contract12/12/16Placed on Injured Reserve (knee)

# **37** CB C.J. SMITH

# VITALS

Height: 5-11 Weight: 189 Date Of Birth: May 10, 1993 Hometown: Burnsville, MN HS: Burnsville College: North Dakota State NFL Experience: Rookie Acquired: RFA (2016)



If he could play another sport, what team/position: SG, Timberwolves Three favorite throwback jerseys: Randy Moss, Vikings; Tom Brady, Patriots; Lionel Messi, Argentina Biggest pet peeve: People who tap their feet Hobbies: Video games (*Call of Duty*), going out on the lake, movies Bucket list: Attending the World Cup First job: Employee at McDonald's If he could be any superhero, he would be: The Flash Favorite meal: Seafood, especially shrimp Favorite athletes/teams: Marshall Faulk, LeBron James, Minnesota Vikings Favorite TV show: *Game of Thrones* Favorite musical artist: J. Cole

Favorite Halloween costume from his childhood: The red Power Ranger

After originally signing with the Eagles as a rookie free agent following the 2016 NFL Draft and joining the team's practice squad following the final roster cutdown, C.J. Smith was signed to the Eagles 53-man roster on October 13, 2016. Smith led the Missouri Valley Football Conference (MVFC) in pass breakups in back-to-back seasons (2013-14), finishing his career ranked fourth in FCS history with 57 passes defensed. The senior team captain played in 58 games (44 starts) for the Bison and recorded 139 tackles and eight interceptions.

#### BIRDSEED

• While his parents played an influential role in

his life growing up, C.J. had another mentor along the way who helped him develop as a football player. Chris Rogers, an undrafted rookie from Howard University who signed with the Vikings in 1999, met C.J. in middle school and they have kept in touch ever since



### 2016 HIGHLIGHTS

- Recorded a special teams tackle vs. Was. (12/11)
- Logged his first career tackle on special teams at Cin. (12/4)
- Appeared in his first NFL game at Dal. (10/30), playing on special teams in the fourth quarter

## **COLLEGE HIGHLIGHTS**

- A three-year starter for North Dakota State, rounded out his career ranked second in school annals and fourth in FCS history with 57 passes defensed. Tallied career numbers of 139 tackles and eight interceptions in 58 total games (44 starts)
- A senior team captain in 2015, earned All-MVFC first-team honors after leading the conference and ranking eighth in the FCS with 1.54 passes defended per game. His 20 passes defended (16 pass breakups, four interceptions) ranked fourth in NDSU single-season school history. Started all 13 games and totaled 38 tackles and one sack
- Started 15 games as a junior in 2014, ranking first in the conference with 18 pass breakups, while contributing a career-best 47 tackles
- Earned All-MVFC honorable mention accolades in 2013, as he led the conference with 15 pass breakups and compiled 42 tackles and three INTs
- As a redshirt freshman in 2012, contributed on special teams and racked up 12 tackles on defense

#### PERSONAL

- Started out playing soccer and did not begin playing football until the fifth grade
- Always wanted to have the ability to draw
- A three-year starter at Burnsville (MN) HS, was recognized as the South Suburban Conference Offensive POY. Also picked up all-conference honors after rushing for 1,700 yards and adding 16 TDs
- Was also a member of the basketball team



# CB C.J. SMITH



- Earned his degree from NDSU in sports management with a minor in business administration
- Hopes to pursue a graduate degree in education
- Son of Charles Smith and Jackie McQuerry. Has two sisters, Jasmine and Chasity

#### TRANSACTIONS

2016 Signed by PHI as a rookie free agent
9/4/16 Waived by PHI
9/5/16 Signed by PHI to the practice squad
10/13/16 Signed by PHI to 53-man roster

					S	MITH	S CARI	EER S	STATIS	TICS								
				Т	ACKLES	5			PASS	DEFE	NSE		F	UMBL	ES	DEF S	NAPS	ST
Year	Team	GP/GS	Total	Solo	Asst	TFL	Sacks	Int	Yards	Lg	TD	KD	FF	FR	Yards	Played	Pct	Т
2016	Philadelphia	10/0	0	0	0	0	0.0	0			0	0	0	0	0	1	0%	2
Totals		10/0	0	0	0	0	0.0	0			0	0	0	0	0			2

			2	016 (	GAM	E-BY	-GA	ME S	TAT	<b>IIST</b>	ICS					
Date	Орр	W/L	GP/GS	S	Α	TT	Sac	Hur	Int	Yds	Lg	KD	FF	FR	Snaps	Pct
	SIGN	IED TC	EAGLE	S 53-N	MAN F	OSTE	R FR	)M TH	IE PI	RACT	ICE S	QUA	D (10	/13/	16)	
Oct 16	at Was	L	0/0						IN	ACTI	/E					
Oct 23	Min	W	0/0						IN	ACTI	/E					
Oct 30	at Dal	L	1/0	0	0	0	0.0	0	0	0		0	0	0	0	0%
Nov 6	at NYG	L	1/0	0	0	0	0.0	0	0	0		0	0	0	0	0%
Nov 13	Atl	W	1/0	0	0	0	0.0	0	0	0		0	0	0	1	0%
Nov 20	at Sea	L	1/0	0	0	0	0.0	0	0	0		0	0	0	0	0%
Nov 28	GB	L	1/0	0	0	0	0.0	0	0	0		0	0	0	0	0%
Dec 4	at Cin	L	1/0	0	0	0	0.0	0	0	0		0	0	0	0	0%
Dec 11	Was	L	1/0	0	0	0	0.0	0	0	0		0	0	0	0	0%
Dec 18	at Bal	L	1/0	0	0	0	0.0	0	0	0		0	0	0	0	0%
Dec 22	NYG	W	1/0	0	0	0	0.0	0	0	0		0	0	0	0	0%
Jan 1	Dal	W	1/0	0	0	0	0.0	0	0	0		0	0	0	0	0%
Totals			10/0	0	0	0	0.0	0	0	0		0	0	0	1	0%



# **90 DE | MARCUS SMITH**

#### Height: 6-3 Weight: 251

Date Of Birth: March 31, 1992 Hometown: Columbus, GA HS: Hardaway (Columbus, GA) College: Louisville NFL Experience: 3rd Year Draft Pick: D1-14 (26th overall) by Philadelphia

# LOUISVILLE Rankings

SINGLE-SEASON SACKS									
Elvis Dumervil (2005)	20.5								
Joe Johnson (1993)	17								

- 2. Joe Johnson (1993) 3. Dewavne White (2001)
- 4. Marcus Smith (2013)

1.

#### CAREER SACKS

- 5. Mike Flores (1987-90)
- 6. Joe Johnson (1991-93)
- 7. Marcus Smith (2010-13)

# HONORS AND AWARDS

1st-team All-American 2013 AAC Def. POY 2013 1st-team All-AAC 2013

> THREE-STEP DROP

If he could play another sport, what team/position: SG, Atlanta Hawks Three favorite throwback jerseys: Michael Vick, red Falcons jersey;

Michael Jordan, red Bulls #45 jersey; Michael Jordan, Wizards Biggest pet peeve: Being ignored

Left starstruck: After meeting Jay-Z at the 2014 Made In America Festival Three items needed on deserted island: Bible, food and water If he could be any superhero, he would be: The Flash Nicknames: Duce, Big Marcus and Money Marc

A unique favorite meal: An egg and bacon breakfast sandwich with mayonnaise

Favorite movie: Bad Boys II

Favorite TV shows: Fresh Prince of Bel Air and Martin Favorite musical artists: LeCrae, J. Cole, Jay-Z, Kanye West Favorite Philly restaurants: Prime Stache and Marathon Favorite hometown restaurants: J.R. Crickets and Zaxby's He's an outstanding person with great character and an unbelievable young man, and that's why I feel like he's only going to get better and better, because he's going to be willing to learn, and he's one of those guys who will put the time in.<sup>11</sup>

#### - Former Louisville Head Coach Charlie Strong

The Eagles first-round draft choice in 2014, Marcus Smith transformed himself from a dual-threat high school quarterback to the AAC Defensive Player of the Year as a senior linebacker at Louisville. A native of Columbus, GA, the long-armed and athletic Smith garnered USA Today second-team All-America honors in 2013 after amassing 14.5 sacks. Originally recruited to Louisville as a quarterback, Smith made the switch to the defensive side of the ball as a freshman and went on to finish seventh in school history with 24 career sacks.

### BIRDSEED

15

27

25

24

14.5

- Volunteers his time to the M2 Foundation, a charity organization that supports the sustainable transformation of individuals and the community through the advocacy of mindful-living. Smith specifically focuses his efforts on single mothers, as his sister is a single mom of three children. Follows in the footsteps of former NFL RB Warrick Dunn who also assists single-parent families through his Warrick Dunn Charities organization
- While attending a T.I. performance in Atlanta, Smith ran into a casting director who initiatied an unprompted conversation about movie auditions. After getting some information on the process, Smith inquired about a role in the 2016 film, *Barbershop 3*. Smith auditioned for the part and ultimately landed it, but later declined the offer so that he could stay in Philly for the weeks leading up to OTAs. Would like to pursue another movie role at some point given his positive experience during the audition period

### 2016 HIGHLIGHTS

- Registered a takedown of Cowboys QB Mark Sanchez in a win vs. Dal. (1/1)
- Split a sack with DE Vinny Curry on Seahawks QB Russell Wilson at Sea. (11/20)
- Brought down Cowboys QB Dak Prescott for his first sack of the season at Dal. (10/30)

#### **INJURY REPORT**

• Injured his left shoulder vs. GB (11/28) and did not return

### PERSONAL

- Has spent some of his offseasons working out with Aaron Donald, Colin Kaepernick, Martellus Bennett and Bud Dupree
- Favorite personal sports moment was when he threw a game-winning, 65-yard TD at the buzzer on a trick play against Jones County High School



# DE | MARCUS SMITH

	SMITH'S CAREER STATISTICS																	
			TACKLES					PASS DEFENSE					FUMBLES			DEF SNAPS		ST
Year	Team	GP/GS	Total	Solo	Asst	TFL	Sacks	Int	Yards	Lg	TD	KD	FF	FR	Yards	Played	Pct	Т
2014	Philadelphia	8/0	1	0	1	0.0	0.0	0	0	0	0	0	0	0	0	68	6%	0
2015	Philadelphia	13/0	7	2	5	1.5	1.5	0	0	0	0	0	0	0	0	126	10%	3
2016	Philadelphia	16/0	16	9	7	3.0	2.5	0	0	0	0	0	0	0	0	218	21%	4
Totals		37/0	24	11	13	4.5	4.0	0	0	0	0	0	0	0	0			7

2016 GAME-BY-GAME STATISTICS													
Date	Орр	W/L	GP/GS	S	Α	TT	Sac	Hur	KD	FF	FR	Snaps	Pct
Sep 11	Cle	W	1/0	0	0	0	0.0	0	0	0	0	6	12%
Sep 19	at Chi	W	1/0	0	0	0	0.0	0	0	0	0	12	23%
Sep 25	Pit	W	1/0	0	1	1	0.0	0	0	0	0	13	22%
Oct 9	at Det	L	1/0	1	0	1	0.0	0	0	0	0	8	13%
Oct 16	at Was	L	1/0	0	0	0	0.0	1	0	0	0	11	15%
Oct 23	Min	W	1/0	2	0	2	0.0	0	0	0	0	18	24%
Oct 30	at Dal	L	1/0	2	0	2	1.0	0	0	0	0	15	19%
Nov 6	at NYG	L	1/0	0	0	0	0.0	0	0	0	0	10	16%
Nov 13	Atl	W	1/0	0	0	0	0.0	0	0	0	0	9	18%
Nov 20	at Sea	L	1/0	1	1	2	0.5	0	0	0	0	21	31%
Nov 28	GB	L	1/0	0	1	1	0.0	1	0	0	0	11	15%
Dec 4	at Cin	L	1/0	1	1	2	0.0	1	0	0	0	18	28%
Dec 11	Was	L	1/0	0	0	0	0.0	1	0	0	0	12	25%
Dec 18	at Bal	L	1/0	0	0	0	0.0	0	0	0	0	15	26%
Dec 22	NYG	W	1/0	0	3	3	0.0	0	0	0	0	26	29%
Jan 1	Dal	W	1/0	2	0	2	1.0	0	0	0	0	13	23%
Totals			16/0	9	7	16	2.5	4	0	0	0	218	21%

#### **PERSONAL - Cont.**

90

- Fondly looks back on a number of Philadelphia sports memories while growing up in Columbus, GA. The two that he particularly remembers are the Sixers NBA Finals run in 2000-01 and the Eagles Super Bowl XXXIX appearance
- Chose to attend Louisville because of then-head coach Charlie Strong. After leaving his post at Florida in 2009 as the program's defensive coordinator, Strong made it a point to recruit Smith after accepting the head coaching position at Louisville
- Claims that O-linemen Trent Williams and Jonathan Cooper have been the best players he has lined up against
- Follows some of the game's top pass rushers, including Connor Barwin, Von Miller, Kahlil Mack, DeMarcus Ware, Clay Matthews, Bruce Irvin, Michael Bennett and Cliff Avril. Grew up watching the likes of Michael Jordan, Michael Vick and Vince Young
- As a standout basketball player, was on the same AAU team as Steelers LB Jarvis Jones. In fact, all five starters on the squad went on to play football for Divison-I schools
- Played quarterback at Hardaway (GA) High School where he was selected to the 2009 AAA All-Region second team as a quarterback, throwing for more than 1,800 yards and 14 touchdowns. Added 227 yards and four touchdowns on the ground
- Son of Marcus Smith, Sr. and Elba Wilson. Marcus works in the maintenence department at Kodak and Elba works in customer

THE RIGHT SWITCH



Since he was five years old, Marcus Smith played one position - quarterback. "I was a dual threat growing up," said Marcus. "I never played anything else." Shortly after going to Louisville, the coaches approached him about switching over to defense. In just the fourth year of his life playing defense, Marcus erupted his senior season as he racked up 14.5 sacks en route to being named the AAC Defensive Player of the Year. "I've always been a team guy, do whatever the team needs me to do. It was the best decision I ever made."

service for both Kudzu and The Game. His mother was a student-athlete at Walter State College, who played point guard for the school's basketball team

- Has an older sister, Jasmine
- Earned his degree in communications
- Follow Marcus on Twitter: **@MoneyMarcc91**

# **43 RB DARREN SPROLES**

Height: 5-6 Weight: 190 Date Of Birth: June 20, 1983 Hometown: Olathe, KS HS: Olathe North College: Kansas State NFL Experience: 12th Year Acquired: T-NO-2014 Draft Pick: D4-05 (130th overall) by San Diego



## RECEIVING STATS SINCE 2007

Receiving Touchdowns: 30 (1st among NFL RBs) Receiving Yards: 4,573 (1st among NFL RBs) Receptions: 522 (1st among NFL RBs)

## NFL CAREER ALL-PURPOSE YARDAGE LEADERS

5.	Tim Brown (1988-2004)	19,682
6.	Marshall Faulk (1994-2005)	19,190
7.	Steve Smith Sr. (2001-16)	19,180
8.	Darren Sproles (2005-present)	19.011

## WEEKLY NFL ACCOLADES

NFC Special Teams POW (9/27/15 at NYJ) NFC Special Teams POW (11/10/14 vs. Car.) NFC Special Teams POW (9/28/14 at SF) NFC Offensive POW (9/15/14 at Ind.) AFC Special Teams POW (11/11/07 vs. Ind.)

## **THREE-STEP DROP**

If he could play another sport, what team/position: PG, Chicago Bulls Three favorite throwback jerseys: LaDainian Tomlinson, Chargers; Steve Atwater, Broncos; Marshall Faulk, Rams Left starstruck: Meeting Michael Jordan at NBA All-Star Weekend in Houston Biggest pet peeve: Liars Talent he'd most like to have: Ability to play drums Actor that would play him in a movie: Omar Epps

If he could be any superhero, he would be: Batman First job: Working on the assembly line at Culligan Water

Hobby: Golfing Favorite team growing up: Kansas City Chiefs Favorite meal: Grandma's fried chicken Favorite TV show: *The Wire* 

#### Pro Bowl: 2015, 2016

One of the most versatile weapons in the NFL, the Philadelphia Eagles acquired Darren Sproles in a trade with the New Orleans Saints and signed him to a two-year extension during the 2014 offseason. In July 2016, Sproles signed his second Eagles contract: a one-year extension that will keep him in Philadelphia through 2017. The multi-dimensional threat at running back, receiver and returner is the only player in NFL history with 30+ receiving TDs (30), 20+ rushing TDs (22), 1+ kickoff return TD (2) and 1+ punt return TD (7). Originally selected by the San Diego Chargers in the 4th round of the 2005 NFL Draft, Sproles also leads all active players and ranks 8th all-time with 19,011 all-purpose yards.

#### **CAREER HIGHLIGHTS**

- Is the only player in NFL history with 30+ receiving TDs (30), 20+ rushing TDs (22), 1+ kickoff return TD (2) and 1+ punt return TD (7). Only eight players in NFL history have produced 30+ receiving TDs and 20+ rushing TDs: Sproles (2005-present), Brian Westbrook (2001-10), Marshall Faulk (1994-2005), Keith Byars (1986-98), James Brooks (1981-92), John David Crow (1958-68), Lenny Moore (1956-67) and Frank Gifford (1952-64)
- Is one of just two players in NFL history with 500+ receptions, 500+ rush attempts and 500+ kickoff and punt returns, joining Eric Metcalf (541 receptions, 630 rush attempts, 631 kickoff and punt returns from 1989-2002)
- Leads all active NFL players and ranks 8th all-time with 19,011 all-purpose yards, trailing only Jerry Rice (23,546, 1985-2004), Brian Mitchell (23,330, 1990-2003), Walter Payton (21,803, 1975-1987), Emmitt Smith (21,564, 1990-2004), Tim Brown (19,682, 1988-2004), Marshall Faulk (19,190, 1994-2005) and Steve Smith Sr. (19,180, 2001-16)
- Is one of only seven players in NFL history with 1,000+ all-purpose yards in 11+ straight seasons, joining Emmitt Smith (13, 1990-2002), Frank Gore (11, 2006-16), Marshall Faulk (11, 1994-2004), Brian Mitchell (11, 1993-2003), Tim Brown (11, 1992-2002) and Jerry Rice (11, 1986-96)
- Ranks 7th in NFL history with 11,132 combined kick and punt return yards, trailing only Brian Mitchell (19,013, 1990-2003), Allen Rossum (15,003, 1998-2009), Josh Cribbs (13,488, 2005-14), Mel Gray (13,003, 1986-97), Glyn Milburn (12,772, 1993-2001) and Dante Hall (12,397, 2000-2008)
- Boasts 9 career return TDs (7 punts, 2 kickoffs), which is tied for the 6th-most in NFL history, behind Devin Hester (19, 2006-present), Brian Mitchell (13, 1990-2003), Dante Hall (12, 2000-08), Eric Metcalf (12, 1989-2002) and Josh Cribbs (11, 2005-14). His 7 punt return TDs are tied for 7th in NFL history, trailing only Hester (14), Metcalf (10), Mitchell (9), Jack Christiansen (8, 1951-58), Desmond Howard (8, 1992-2002) and Rick Upchurch (8, 1975-83)
- Is tied with DeSean Jackson (2008-13) for the most punt return TDs (4) in Eagles history. Is the only player in franchise history to register multiple seasons with at least 2 punt return TDs

# **RB | DARREN SPROLES**

#### **CAREER HIGHLIGHTS - Cont.**

43

- Is one of just four players in NFL history to record a rushing TD and punt return TD in the same game multiple times, joining Gale Sayers (Dec. 3, 1967; Dec. 12, 1965), Curly Oden (1926) and Ockie Anderson (1921)
- Since 2007, leads all NFL RBs in receptions (522), receiving yards (4,573) and receiving TDs (30)
- Is tied with Brian Westbrook (2002-10) and James Brooks (1981-92) for the 10th-most receiving TDs (30) by a running back in NFL history, trailing only Lenny Moore (48, 1956-67), Joe Morrison (47, 1959-72), Billy Cannon (47, 1960-70), Frank Gifford (43, 1952-64), Blood McNally (37, 1925-38), Marshall Faulk (36, 1994-2005), John David Crow (35, 1958-68), Ray Mathews (34, 1951-60) and Keith Byars (31, 1986-98)
- Has registered 300+ receiving yards in nine consecutive seasons (2008-16), the longest streak by an NFL RB since Tiki Barber (1998-2006)
- Earned second-team Associated Press All-Pro honors and was selected to his first career Pro Bowl in 2014 after leading the NFL in punt reutrn average (13.0) and punt return yards (506) and tying for the most punt return TDs (2). Garnered his second consecutive Pro Bowl honor in 2015 after ranking 1st in the NFL in punt return yards (446) and punt return TDs (tied, 2)
- Set an NFL postseason record with 15 catches for 118 yards in a NFC Divisional game at SF with New Orleans (1/14/12)

#### 2016 HIGHLIGHTS

- Led the Eagles in all-purpose yards (1,108) and scrimmage yards (865), while also leading all team running backs in receptions (52), receiving yards (427), receiving TDs (2) and rushing average (4.7, min. 50 attempts)
- Ranked 3rd in the NFL in punt return average (13.2) among players with at least 15 punt returns, trailing only Tyreek Hill (15.2) and Marcus Sherels (13.9)

	100-YARD RECEIVING GAMES (7)											
Yds	Date	Opponent	Rec	TD								
152	9/15/14	at Indianapolis (W)	7	0								
128	9/25/16	vs. Pittsburgh (W)	6	1								
128	9/16/12	at Carolina (L)	13	0								
124	9/20/09	vs. Baltimore (L)	7	1								
118	1/14/12	at SF - NFC Div. (L)	15	1								
114	9/30/13	vs. Miami (W)	7	1								
104	12/23/12	at Dallas (W)	7	0								

	100-YARD RUSHING GAMES (3)											
Yds	Date	Орр	Rushes	TD								
122	12/16/07	vs. Detroit (W)	25	2								
115	12/28/08	vs. Denver (W)	14	1								
105	1/3/09	vs. Ind AFC WC (W)	22	2								

	CAREE	R HIGHS						
Rushes	25	12/16/07 vs. Det.						
Rushing Yds	122	12/16/07 vs. Det.						
Rushing Long	49t	9/7/14 vs. Jax.						
Rushing TDs	2	2x - 1/7/12 vs. Det NFC WC						
Receptions	15	1/14/12 at SF - NFC Div.						
Receiving Yds	152	9/15/14 at Ind.						
Receiving Long	81t	9/20/09 vs. Bal.						
Receiving TDs	2	12/4/08 vs. Oak.						
Punt Returns	7	11/15/15 vs. Mia.						
Punt Return Yds	115	12/6/15 at NE						
Punt Return Lg	89t	9/27/15 at NYJ						
Kick Returns	8	10/26/08 at NO						
Kick Return Yds	201	10/26/08 at NO						
Kick Return Lg	103t	9/14/08 at Den.						

	RETURN TOUCHDOWNS (9)										
Yds	Date	Opponent									
103 (KR)	9/14/08	at Denver (L)									
89 (KR)	11/11/07	vs. Indianapolis (W)									
89 (PR)	9/27/15	at New York Jets (W)									
83 (PR)	12/6/15	at New England (W)									
82 (PR)	9/28/14	at San Francisco (L)									
77 (PR)	10/19/09	vs. Denver (L)									
72 (PR)	9/8/11	at Green Bay (L)									
65 (PR)	11/10/14	vs. Carolina (W)									
45 (PR)	11/11/07	vs. Indianapolis (W)									

	MULTI-TOUCHDOW	N GAM	ES (1	4)	
Date	Opponent	Rush	Rec.	Return	Total
12/25/09	at Tennessee (W)	2	1	0	3
9/27/15	at New York Jets (W)	1	0	1	2
11/10/14	vs. Carolina (W)	1	0	1	2
11/10/13	vs. Dallas (W)	1	1	0	2
9/30/13	vs. Miami (W)	1	1	0	2
12/9/12	at New York Giants (L)	1	1	0	2
1/7/12	vs. Detroit - NFC WC (W)	2	0	0	2
10/23/11	vs. Indianapolis (W)	1	1	0	2
1/3/09	vs. Ind AFC WC (W)	2	0	0	2
12/28/08	vs. Denver (W)	1	1	0	2
12/4/08	vs. Oakland (W)	0	2	0	2
9/14/08	at Denver (L)	0	1	1	2
12/16/07	vs. Detroit (W)	2	0	0	2
11/11/07	vs. Indianapolis (W)	0	0	2	2

# 43 RB DARREN SPROLES

								SPI	ROLES	5' CAI	REE	R S1	ATIS	TIC	S											
				RU	SHING	i			RECEIVING					OFF SNAPS			PU	NT RI	ETUR	NS			KICK F	RETU	RNS	
Year	Team	GP/GS	Att	Yds	Avg	Lg	TD	No	Yds	Avg	Lg	TD	TYS	No	Pct	No	FC	Yds	Avg	Lg	TD	No	Yds	Avg	Lg	TD
2005	San Diego	15/0	8	50	6.3	21	0	3	10	3.3	6	0	60	NA	NA	18	5	108	6.0	23	0	63	1528	24.3	58	0
2006	San Diego	0/0									I	NJUF	RED RE	SER	VE (AN	KLE)										
2007	San Diego	15/0	37	164	4.4	34	2	10	31	3.1	14	0	195	NA	NA	24	2	229	9.5	45t	1	37	1008	27.2	89t	1
2008	San Diego	16/0	61	330	5.4	37	1	29	342	11.8	66t	5	672	NA	NA	22	12	249	11.3	43	0	53	1376	26.0	103t	1
2009	San Diego	16/2	93	343	3.7	21	3	45	497	11.0	81t	4	840	NA	NA	26	12	183	7.0	77t	1	54	1300	24.1	66	0
2010	San Diego	16/3	50	267	5.3	34	0	59	520	8.8	57t	2	787	NA	NA	24	11	166	6.9	16	0	51	1257	24.6	45	0
2011	New Orleans	16/4	87	603	6.9	36	2	86	710	8.3	39	7	1313	NA	NA	29	19	294	10.1	72t	1	40	1089	27.2	92	0
2012	New Orleans	13/6	48	244	5.1	47	1	75	667	8.9	44	7	911	444	40%	23	14	183	8.0	37	0	18	483	26.8	48	0
2013	New Orleans	15/4	53	220	4.2	38	2	71	604	8.5	48	2	824	357	32%	29	21	194	6.7	28	0	12	225	21.3	32	0
2014	Philadelphia	15/0	57	329	5.8	49t	6	40	387	9.7	57	0	716	337	29%	39	16	506	13.0	82t	2	1	15	15.0	15	0
2015	Philadelphia	16/4	83	317	3.8	27	3	55	388	7.1	35t	1	705	394	34%	38	18	446	11.7	89t	2	1	20	20.0	20	0
2016	Philadelphia	15/5	94	438	4.7	25t	2	52	427	8.2	73t	2	865	511	45%	17	13	224	13.2	66	0	1	19	19.0	19	0
Totals		168/28	671	3305	4.9	49t	22	525	4583	8.7	81t	30	7888			289	143	2782	9.6	89t	7	331	8350	25.2	103t	2
							Ĩ			PLA	YOF	FS														
2006	San Diego	0/0										NJUF	RED RE	SER	/E (AN	KLE)										
2007	San Diego	3/0	4	35	8.8	26	0	3	61	20.3	56t	1	96	NA	NA	5	2	28	5.6	13	0	10	223	22.3	30	0
2008	San Diego	2/1	33	120	3.6	22t	2	10	136	13.6	62t	1	256	NA	NA	5	0	76	15.2	28	0	9	270	30.0	63	0
2009	San Diego	1/0	3	33	11.0	22	0	3	30	10.0	19	0	63	NA	NA	2	1	3	1.5	3	0	2	44	22.0	27	0
2011	New Orleans	2/2	13	54	4.2	17t	2	19	152	8.0	44t	1	206	NA	NA	5	2	33	6.6	13	0	4	92	23.0	28	0
2013	New Orleans	2/0	7	31	4.4	13	0	9	63	7.0	14	0	94	62	42%	3	2	31	10.3	14	0	6	141	23.5	39	0
Totals		10/3	60	273	4.6	26	4	44	442	10.0	62t	3	715			20	7	171	8.6	28	0	31	770	24.8	63	0
	·							ADD	ITION	AL C/	ARE	ER S	TAT	STI	cs											

Fumbles/Lost: (20/11) - 2005 (3/2), 2007 (1/0), 2008 (3/2), 2009 (3/1), 2010 (3/3), 2013 (2/2), 2014 (2/1), 2015 (2/0), 2016 (1/0)

	2016 GAME-BY-GAME STATISTICS																										
					RU	SHING				REC	EIVIN	3			SN	APS		PU	NT R	ETURN	IS		I	кіск	RETU	RNS	
Date	Орр	W/L	GP/GS	Att	Yds	Avg	Lg	TD	No	Yds	Avg	Lg	TD	TYS	No	Pct	No	FC	Yds	Avg	Lg	TD	No	Yds	Avg	Lg	TD
Sep 11	Cle	W	1/1	5	12	2.4	6	0	2	24	12.0	15	0	36	38	49%	4	1	59	14.8	40	0	1	19	19.0	19	0
Sep 19	at Chi	W	1/1	12	40	3.3	14	0	2	8	4.0	6	0	48	41	57%	0	3				0	0				0
Sep 25	Pit	W	1/0	2	-1	-0.5	0	0	6	128	21.3	73t	1	127	24	48%	2	0	16	8.0	14	0	0				0
Oct 9	at Det	L	1/0	5	45	9.0	15	0	4	23	5.8	11	0	68	34	56%	1	0	6	6.0	6	0	0				0
Oct 16	at Was	L	1/0	4	20	5.0	11	0	1	4	4.0	4	0	24	23	44%	3	0	31	10.3	14	0	0				0
Oct 23	Min	W	1/0	3	26	8.7	17	0	2	23	11.5	19	0	49	26	45%	0	1				0	0				0
Oct 30	at Dal	L	1/0	15	86	5.7	19	0	5	17	3.4	12	0	103	63	81%	2	1	9	4.5	9	0	0				0
Nov 6	at NYG	L	1/1	13	57	4.4	17	0	3	14	4.7	6	0	71	60	80%	2	1	76	38.0	66	0	0				0
Nov 13	Atl	W	1/0	2	19	9.5	11	0	8	57	7.1	12	0	76	31	39%	0	3				0	0				0
Nov 20	at Sea	L	1/1	2	15	7.5	8	0	1	6	6.0	6	0	21	10	13%	1	1	15	15.0	15	0	0				0
Nov 28	GB	L	1/0	3	6	2.0	3	0	5	48	9.6	17	0	54	31	53%	0	0				0	0				0
Dec 4	at Cin	L	1/0	7	14	2.0	5	1	6	35	5.8	8	0	49	44	55%	1	0	7	7.0	7	0	0				0
Dec 11	Was	L	1/0	5	27	5.4	8	0	2	13	6.5	9	1	40	30	38%	1	0	5	5.0	5	0	0				0
Dec 18	at Bal	L	0/0									I	NAC	TIVE (0	CONC	USSIC	)N)										
Dec 22	NYG	W	1/0	7	40	5.7	25t	1	2	23	11.5	17	0	63	27	48%	0	1				0	0				0
Jan 1	Dal	W	1/1	9	32	3.6	11	0	3	4	1.3	11	0	36	29	38%	0	1				0	0				0
Totals			15/5	94	438	4.7	25t	2	52	427	8.2	73t	2	865	511	45%	17	13	224	13.2	66	0	1	19	19.0	19	0

## **K** | CALEB STURGIS 6

FGs

38

35

35

34

Height: 5-9 VITALS Weight: 192 Date Of Birth: August 9, 1989 Hometown: St. Augustine, FL **HS: St. Augustine College: Florida NFL Experience: 4th Year** Acquired: FA-15 Draft Pick: D5-13 (166th overall) by Miami

## **2016 NFL LEADERS MOST FIELD GOALS**

Play	er
1. Ju	ıstin Tucker
2. Ca	aleb Sturgis
Ni	ick Novak
2	others

## MOST FGs, SEASON EAGLES HISTORY

<u>Player</u>	<u>FGs</u>
1. Caleb Sturgis (2016)	35
2. David Akers (2008)	33
3. Cody Parkey (2014)	32
2 others	32

## LONGEST FIELD GOALS IN EAGLES HISTORY

- 1. Tony Franklin (11/12/79 at Dal.)
- 2. David Akers (9/14/03 vs. NE)
- 3 Caleb Sturgis (10/30/16 at Dal.)

## THREE-STEP DROP

Favorite meal: Burrito bowl Favorite TV show: Vikings

If he could play another sport, what position/team: Center mid, Barcelona

59

57

55

Bucket list: Watching the US Men's National Team win a World Cup, and

attending a World Cup match

Pet peeve: Slow golfers

First jobs: Helped a family friend build remote control helicopters for \$10 an hour when he was 16

Favorite team growing up: Jacksonville Jaguars

Favorite TV show: Vikings

**Favorite book: Bible** 

Favorite part about Philly: Great food; enjoys being able to walk everywhere

Favorite restaurants in Philly: Saloon. El Camino

Originally a fifth-round draft choice of the Miami Dolphins in 2013, Caleb Sturgis was signed by the Eagles following Week 3 of the 2015 regular season and has developed into one of the top kickers in the NFL while setting the Eagles record for most field goals in a season with 35. A four-year letterman at the University of Florida, Sturgis was a two-time finalist for the coveted Lou Groza Award (2011, '12).

#### **2016 HIGHLIGHTS**

- Set an Eagles record with 35 field goals this season, which also tied for the second-highest total in the NFL. His 135 points ranked fourth in the NFL and were the fifth-highest total ever by an Eagle
- Made four 50-plus yard field goals this season, tying Cody Parkey (four in 2014) for the team record in that category
- Connected on 18 consecutive field goal attempts which is a career high the second-longest streak in team history
- Despite heavy winds, tied a career high after making all four attempts at Bal. (12/18)
- Made both of his field goal attempts vs. GB (11/28), including his fourth 50-yarder of the season and a 48 yarder
- Went 3-3 at Dal. (10/30), including a career-long 55-yarder that ranks as the third-longest in Eagles history
- Nailed all three of his field goal attempts at Det. (10/9), including his 10th-career 50-plus yarder, and his fourth as an Eagle
- Connected on all three of his attempts, including a 53-yarder at Chi. (9/19), tying for the second-longest field goal of his career and the fifth-longest in team history

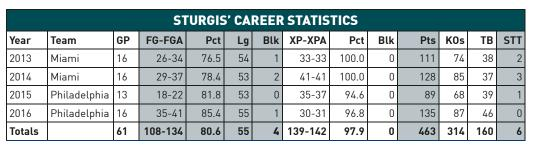
#### BIRDSEED

- Grew up in a family with six children (two girls, four boys), who were all homeschooled by his mom, Karen. His dad, Smiley, is a pastor at Good News Church in St. Augustine
- Caleb's brother, Nathan, is a professional soccer player who currently plays for the Seattle Sounders
- Growing up in St. Augustine, FL, Sturgis was a big fan of the Jacksonville Jaguars as a kid and even went to their training camp practices when he was eight years old. His first jerseys were Mark Brunell and Natrone Means
- Always seems to enjoy his most successful games in his home state of Florida. As a sophomore in high school, he hit a 49-yarder in Sun Life Stadium. He later hit a career-long 56 yarder as a sophomore at Florida against Georgia at EverBank Field. Two of his 50-plus yarders in the NFL have come in the state of Florida as well

#### PERSONAL

- Sturgis met his wife, Kimberly, at the University of Florida, where she was a cheerleader. She is currently a fitness instructor in Gainesville, FL
- Attended St. Augustine (FL) High School where he earned first-team Class 3A All-State honors as a senior placekicker

# **K | CALEB STURGIS**



	CAREER HIGHS											
FGs	4	3x - 12/18/16 at Bal.										
FG Atts.	4	11x - 12/18/16 at Bal.										
Long	55	10/30/16 at Dal.										
Long Att.	57	10/6/13 vs. Bal.										
PATs	5	4x - 1/3/16 at NYG										
Points	15	2x - 10/11/15 vs N0										

6

STURGIS' CAREER REGULAR SEASON FG SPLITS											
	FG-FGA	Pct	Lg								
vs. NFC	55-66	83.3	55								
vs. AFC	53-68	77.9	54								
Home	58-71	81.7	51								
Away	50-63	79.4	55								
Turf	26-34	76.5	55								
Grass	82-100	82.0	53								
Indoors	13-14	92.9	55								
Outdoors	95-120	79.2	54								
September	22-24	91.7	54								
October	30-39	76.9	55								
November	27-34	79.4	53								
December	27-34	79.4	53								
When Tied	19-25	76.0	55								

			201	6 GAI	ME-B	Y-GA	ME ST/	ATIST	ICS		
Date	Орр	W/L	FG-FGA	Pct	Lg	Blk	XP-XPA	Pct	Blk	Pts	Kick By Kick
Sep 11	Cle	W	2-3	66.7	38	0	3-3	100.0	0	9	46N, 22, 38
Sep 19	at Chi	W	3-3	100.0	53	0	2-3	66.7	0	11	25, 29, 53
Sep 25	Pit	W	2-2	100.0	38	0	4-4	100.0	0	10	29, 38
Oct 9	at Det	L	3-3	100.0	50	0	2-2	100.0	0	11	50, 33, 49
Oct 16	at Was	L	2-2	100.0	38	0	2-2	100.0	0	8	38, 28
Oct 23	Min	W	2-2	100.0	35	0	1-1	100.0	0	7	35, 21
Oct 30	at Dal	L	3-3	100.0	55	0	2-2	100.0	0	11	30, 55, 34
Nov 6	at NYG	L	3-4	75.0	38	1	2-2	100.0	0	11	34, 40B, 26, 38
Nov 13	Atl	W	3-5	60.0	48	0	1-1	100.0	0	10	44N, 29, 55N, 25, 48
Nov 20	at Sea	L	0-0	0.0	0	0	1-1	100.0	0	1	
Nov 28	GB	L	2-2	100.0	50	0	1-1	100.0	0	7	48, 50
Dec 4	at Cin	L	0-1	0.0	0	0	2-2	100.0	0	2	51N
Dec 11	Was	L	3-3	100.0	45	0	1-1	100.0	0	10	45, 36, 41
Dec 18	at Bal	L	4-4	100.0	45	0	0-0	0.0	0	12	45, 34, 27, 29
Dec 22	NYG	W	1-1	100.0	41	0	3-3	100.0	0	6	41
Jan 1	Dal	W	2-3	66.7	33	0	3-3	100.0	0	9	22, 49N, 33
Totals			35-41	85.4	55	1	30-31	96.8	0	135	

#### **PERSONAL** (Continued)

- Did not start playing football until his sophomore year in high school when his high school coach approached him about it. He went on to hit a 49-yard field goal that year in Sun Life Stadium, which is when he realized he had a potential future as a kicker
- Also competed as a forward on St.Augustine's soccer team and for the Julington Creek club
- Says the biggest influence on his career has been his older brother, Nathan. "It's been great to be able to learn from somebody who is also playing a professional sport"
- Enjoys golf and other leisure sports. "Whether it's golf or cornhole, I'm very competitive"
- During the offseason, Sturgis spends some of his free time helping his dad, who is a pastor at Good News Church and works to start other churches around the country

#### 2015 HIGHLIGHTS

- Recorded his 11th-career game with three or more field goals after making all three of his attempts vs. Buf. (12/13)
- Booted two field goals in a win at Dal. (11/8), including a 53-yarder which tied the second-longest kick of his career. He became just the second Eagle ever with a 50-plus yard field goal in back-to-back games and the first since Tom Dempsey in 1971. His go-ahead 53-yarder late in the fourth quarter tied for the fifth-longest in team history
- Converted 3-of-4 field goals at Car. (10/25), including a 52-yarder which marked his seventh 50-plus-yard field goal of his career and tied for the eighth longest kick in team history
- Connected on all four of his field goal attempts vs. NO (10/11) to tie a career high. Became the 12th Eagles kicker to have four field goals in a game, but just the second to do so by his second game with the team (Paul McFadden in 1984)



# 64 G/T | MATT TOBIN

Height: 6-6

VITALS

Weight: 290 Date Of Birth: June 5, 1990 Hometown: Dyersville, IA HS: Beckman Catholic (Dyersville, IA) College: Iowa NFL Experience: 4th Year Acquired: RFA (2013)

# **CAREER TIMELINE**

2008: Walked on at Iowa 2010: Saw first action as sophomore 2011: Made first collegiate start 2012: Honorable Mention All-Big Ten 2013: Signed with Philadelphia Eagles 2014: Made first NFL start

## THREE-STEP DROP

Trade places with for a day: Wild Bill Hickok, a folk hero from the American Old West Hobbies: Hunting and fishing If not playing football, he would be: A farmer First job: Cleaning out livestock trailers Bucket list: Travel to Alaska Funniest Eagle: "Big Al" Barbre Favorite Philadelphia resturant: Fogo de Chao Favorite meal: Steak Favorite movie: Shooter Favorite TV show: Fast and Loud Favorite music: Country music, especially Gary Allan and Justin Moore Favorite quote: "I want to be remembered as the guy who gave his all whenever he was on the field." - Walter Payton

#### <sup>14</sup>The thing that stood out about Matt most during the early years was he was a tough, competitive guy. He worked really hard. He had some work to do, but he was a tough competitive guy. He showed that all the time at practice.<sup>11</sup> - Iowa Head Coach Kirk Ferentz

A three-year letterman at Iowa, Matt Tobin signed with the Eagles as a rookie free agent during the 2013 offseason and has provided quality depth on the offensive line since joing the team. Tobin started the final 22 games of his Iowa career, seeing time at both left tackle and left guard. He earned honorable mention All-Big 10 accolades as a senior in 2012 and was named the recipient of the Brett Greenwood Award following the season, which is given annually to the best walk-on student-athlete.

#### BIRDSEED

- As a walk-on at lowa, it was Tobin's responsibility to pay for his own college tuition. To do so, he had to take advantage of his free time and that's exactly what he did. "I was a concrete construction worker during the summer and worked 35 hours a week," said Tobin. "I got burnt out, but it helped pay the bills which was the most important thing."
- Cuts firewood with his father every offseason and sells it on *Craigslist*. "During my first offseason, the weather was especially cold," says Tobin. "I think I made more than \$2,000 that year."
- Recently purchased 120 acres of land near his hometown in Worthington, IA. Half of the land is tillable ground and the other half is timber. During the 2015 offseason, he planted corn as his first crop on the land. Although he is the new owner, Tobin has been hunting on the property since he was 8 years old. "I used to chop wood for the woman that owned the property and in exchange she let me hunt on it."
- Was an honorary chair member in 2015 for the Leukemia and Lymphoma Society in Iowa City, IA
- Each year, participates in the celebrity hunting and trap shooting charity event "Aiming for the Cure." The event benefits children and families undergoing cancer treatment at the University of Iowa Children's Hospital in Iowa City, IA

#### **INJURY REPORT**

• Suffered an MCL sprain vs. Was. (12/11) and was placed on Injured Reserve the next day (12/12)

	TOBIN	'S CAR	EER SI	ERVICE						
	Regular Seaso	on	Playoffs							
Year	Team	GP/GS	Year	Team	GP/GS					
2013	Philadelphia	1/0	2013	Philadelphia	1/0					
2014	Philadelphia	13/7	Totals		1/0					
2015	Philadelphia	16/13	Starts by position: 2014: 5 at LG,							
2016	Philadelphia	12/1	2 at RG,	2015: 13 at RG;	2016:					
Totals		42/21	1 at TE							
First NF	•L game: 12/29/	13 at Dal.								
First NF	<b>L start</b> : 9/28/14	at SF								

# **16 WR | BRYCE TREGGS**

VITALS

Weight: 185 Date Of Birth: April 30, 1994 Hometown: Bellflower, CA HS: St. John Bosco (Bellflower, CA) College: California NFL Experience: Rookie Acquired: W-SF-16

Height: 6-0

## CALIFORNIA CAREER RECEIVING LEADERS

#### RECEPTIONS

- 1. Keenan Allen (2010-12) ......205
- 2. Geoff McArthur (2000-04)......202

#### **RECEIVING YARDS**

- 1. Geoff McArthur (2000-04)......3,188
- 2. Bobby Shaw (1994-97) ......2,731
- 3. Keenan Allen (2010-12)......2,570

Bryce Treggs joined the Eagles after being acquired off waivers from the San Francisco 49ers on Sept. 4, 2016, following the 53-man roster cutdown. Treggs originally signed with the 49ers as a rookie free agent following the 2016 NFL Draft. Treggs played collegiately at California where he finished his career ranked third in school history with 195 career receptions and fourth with 2,506 receiving yards.

#### 2016 HIGHLIGHTS

• Registered 69 yards on 2 receptions in his NFL debut at NYG (11/6), including a 58-yard catch in the second quarter, which was the longest play of the game. Treggs' 69 receiving yards were the most by an Eagles player in his first career game since DeSean Jackson on 9/7/08 vs. StL (106 yards). Additionally, his 58-yard reception was the longest ever by an Eagles player in his NFL debut

#### BIRDSEED

• Treggs' father, Brian, was inducted into the Cal Athletic Hall of Fame in 2015. A four-year wideout for the Golden Bears, Brian hauled in 167 career receptions for 2,335 yards and 15 touchdowns. Bryce surpassed his father's reception and receiving yardage totals during his senior campaign and scored his 15th-career touchdown in his final collegiate contest, the Armed Forces Bowl at Air Force (12/29/15), to tie Brian's 15 career receiving touchdowns. Following his college career, Brian went on to play one season in the NFL for the Seattle Seahawks (1992). During his high school years at St. John Bosco, Bryce was coached by his father, who served as the team's receivers coach

#### **INJURY REPORT**

• Was rendered inactive in the season opener vs. Cle. (9/11) with a knee injury

#### PERSONAL

- Was a first-team All-American selection by *Prepstar* and *SuperPrep* as a senior in 2011 at St. John Bosco in Bellflower, CA. Registered 70 catches for 1,377 yards and 11 TDs. Also ran track and was clocked at 10.8 in the 100 meters and 22.2 in the 200 meters
- Named first-team Division 1 All-State as a junior in 2010 after catching 56 passes for 1,010 yards and 12 touchdowns
- Graduated from California with a bachelor's degree in legal studies
- The son of Brian Treggs and Keisha Blanks

#### **COLLEGE HIGHLIGHTS**

- Played in 45 games (33 starts) in his four seasons at California and finished his career ranked third and fourth in school history, respectively, with 195 receptions and 2,506 receiving yards
- Appeared in all 13 games (six starts) as a senior in 2015 and earned Honorable Mention All-Pac-12 honors from the league's coaches after hauling in 45 catches for 956 yards and seven TDs. The 956 receiving yards marked the eighth-highest single-season total in Cal history



#### **COLLEGE HIGHLIGHTS - Cont.**

- Played in 12 games (10 starts) as a junior in 2014 and finished second on the team in receptions (52) and touchdown catches (six), while finishing fourth in receiving yards (583)
- Garnered a spot on the Biletnikoff Award Watch List as a sophmore in 2013 and was named Honorable Mention All-Pac-12 after leading the Golden Bears with 77 receptions for 751 yards and a touchdown. His 77 catches marked the fourth-highest single-season total in school history. Also earned Honorable Mention Pac-12 All-Academic honors
- Contributed immediately as a true freshman in 2012, playing in nine games (eight starts) and snagging 21 receptions for 216 yards and a score

#### TRANSACTIONS

2016	Signed by SF as a rookie free agent
9/3/16	Waived by SF
9/4/16	Signed by PHI to the active roster

#### TREGGS' CAREER STATISTICS

				RE	OFF SNAPS				
Year	Team	GP/GS	No	Yds	Avg	Lg	TD	No	Pct
2016	Philadelphia	9/1	3	80	26.7	58	0	126	11%
Totals		9/1	3	80	26.7	58	0	126	11%

## 2016 GAME-BY-GAME STATISTICS

				RECEIVING SNAPS								
Date	Орр	W/L	GP/GS	No	Yds	Avg	Lg	TD	No	Pct		
Sep 11	Cle	W	0/0			INACT	IVE (KI	NEE)				
Sep 19	at Chi	W	0/0			IN	ACTIVE	Ξ				
Sep 25	Pit	W	0/0			IN	ACTIVE	Ξ				
Oct 9	at Det	L	0/0			IN	ACTIVE	Ξ				
Oct 16	at Was	L	0/0			IN	ACTIVE	Ξ				
Oct 23	Min	W	0/0			IN	ACTIVE	Ξ				
Oct 30	at Dal	L	0/0			IN	ACTIVE	Ξ				
Nov 6	at NYG	L	1/0	2 69 34.5 58 0 15						20%		
Nov 13	Atl	W	1/1	0	0			0	15	19%		
Nov 20	at Sea	L	1/0	0	0			0	9	11%		
Nov 28	GB	L	1/0	1	11	11.0	11	0	44	75%		
Dec 4	at Cin	L	1/0	0	0			0	2	3%		
Dec 11	Was	L	1/0	0	0			0	3	4%		
Dec 18	at Bal	L	1/0	0	0			0	2	2%		
Dec 22	NYG	W	1/0	0	0			0	1	2%		
Jan 1	Dal	W	1/0	0	0 0 0 35 4							
Totals			9/1	3	80	26.7	58	0	126	11%		

# **50** LB | STEPHEN TULLOCH

PAULAN

Height: 5-11 Weight: 245 Date Of Birth: January 1, 1985 Hometown: Miami, FL HS: Miami Killian (Miami, FL) College: N.C. State NFL Experience: 11th Year Acquired: FA 2016 Draft Pick: D4b-06 (116th overall) by Tennessee

## TEAM'S LEADING TACKLER

2009 - Tennessee Titans	132
2010 - Tennessee Titans	169
2011 - Detroit Lions	111
2012 - Detroit Lions	112
2013 - Detroit Lions	135
2015 - Detroit Lions	107

# THREE-STEP DROP

If he could play another sport what team/position: Shooting guard for the Miami Heat Biggest pet peeve: A person with no ambition First jersey owned: Ray Lewis, Ravens Favorite TV show: *Breaking Bad* First job: At a jet ski rental company in Key Biscayne, FL Favorite meal: Oxtail Favorite cereal: Cinnamon Toast Crunch

Three favorite throwback jerseys: Mike Singletary, Bears;

Walter Payton, Bears; Reggie White, Eagles Nickname: Tully Stephen Tulloch signed a one-year contract with the Eagles on August 23, 2016, after spending the previous five seasons with the Detroit Lions. Tulloch was originally drafted by Tennessee in the fourth round in 2006 and has played under Eagles defensive coordinator Jim Schwartz both in Tennessee and Detroit. The 11-year veteran has played in every game of his NFL career with the exception of his 2014 season, which was cut short due to a knee injury.

#### **CAREER HIGHLIGHTS**


- Finished as Detroit's leading tackler in four of his five seasons with the club (2011-13, 2015), recording at least 100 tackles in each of those campaigns
- Led the Titans defense in tackles in 2009 and 2010. His career-high 169 tackles in 2010 is still the highest total for the Titans since Keith Bulluck recorded 171 in 2004

#### BIRDSEED

- Inspired by his mother, Mercedes, a single mother who raised Stephen and his seven older brothers and sisters while working as a nurse. "She always found ways to help others despite all that she was going through. That carried with me as I began my NFL career." As a result, he began the The Stephen Tulloch Foundation in 2009. The foundation helps underprivileged youth with opportunities to be successful and works to provide them with the same opportunities as other children. His goal is to supply youth with the essentials to build self-esteem, establish their goals, and help unlock their potential. For more info: Tulloch55.com
- His support of cancer initiatives through his foundation is inspired in part by his high school teammate, John Jerret, who passed away from cancer when Tulluch was just 18. "It really woke me up and I knew from that moment on that I wanted to pay it forward in honor of him."
- Attended N.C. State with four of his high school teammates three of which who went on to be drafted in the NFL (he, Andre Maddox, Pat Thomas)
- Grew up admiring many undersized linebackers such as Mike Singletary, London Fletcher, Zach Thomas and Dexter Coakley. "I would watch highlights and would Google them every week to see how they played"
- Began playing football at the age of 5 for the Kendall Hammocks Warriors as a running back

#### THE LITTLE LINEBACKER

Tulloch launched a children's book that he wrote with Maria Dismondy in 2015. "Growing up I was always told I was too small or too slow to make it to the next level of football and I thought that sharing my story through a children's book would be a great way to inspire young children"



# LB STEPHEN TULLOCH

					TU	LLOCH	I'S CAI	REER	STAT	TULLOCH'S CAREER STATISTICS														
				Т	ACKLES	;			PASS	DEFE	NSE		F	UMBL	ES	DEF S	NAPS	ST						
Year	Team	GP/GS	Total	Solo	Asst	TFL	Sacks	Int	Yards	Lg	TD	KD	FF	FR	Yards	Played	Pct	Т						
2006	Tennessee	16/3	37	23	14	2	0.5	1	0	0	0	2	0	0	0	NA	NA	17						
2007	Tennessee	16/1	36	28	8	1	0.0	0	0		0	0	0	0	0	NA	NA	11						
2008	Tennessee	16/12	98	62	36	4	1.0	0	0		0	2	0	2	0	NA	NA	8						
2009	Tennessee	16/13	132	95	37	7	2.0	0	0		0	1	0	1	0	NA	NA	1						
2010	Tennessee	16/16	169	121	48	NA	1.0	1	18	18	0	7	0	1	0	NA	NA	0						
2011	Detroit	16/16	111	84	27	NA	3.0	2	9	9	0	5	0	3	0	NA	NA	0						
2012	Detroit	16/16	112	74	38	NA	0.5	0	0		0	6	1	2	0	1023	99%	0						
2013	Detroit	16/16	135	93	42	NA	3.5	1	0	0	0	3	0	0	0	1028	100%	0						
2014	Detroit	3/3	20	15	5	NA	2.0	0	0		0	0	0	0	0	138	13%	0						
2015	Detroit	16/16	107	74	33	NA	1.0	0	0		0	1	1	2	0	723	69%	0						
2016	Philadelphia	12/1	9	6	3	0	0.0	0	0		0	0	0	0	0	69	7%	0						
Totals		159/113	966	675	291		14.5	5	27	18	0	27	2	11	0			37						
							PLA	YOFF	S															
2007	Tennessee	1/1	9	7	2	2	0.0	0	0	0	0	0	0	0	0	NA	NA	0						
2008	Tennessee	1/1	3	0	3	NA	0.0	0	0	0	0	0	0	0	0	NA	NA	0						
2011	Detroit	1/1	15	8	7	NA	0.0	0	0	0	0	2	1	0	0	NA	NA	0						
Totals		3/3	25	14	11		0.0	0	0	0	0	2	1	0	0			0						

	2016 GAME-BY-GAME STATISTICS															
Date	Орр	W/L	GP/GS	S	Α	TT	Sac	Hur	Int	Yds	Lg	KD	FF	FR	Snaps	Pct
Sep 11	Cle	W	1/0	0	0	0	0.0	0	0	0	0	0	0	0	1	2%
Sep 19	at Chi	W	1/0	3	0	3	0.0	0	0	0	0	0	0	0	12	23%
Sep 25	Pit	W	1/0	1	1	2	0.0	0	0	0	0	0	0	0	11	18%
Oct 9	at Det	L	1/0	0	0	0	0.0	0	0	0	0	0	0	0	15	25%
Oct 16	at Was	L	1/0	0	0	0	0.0	0	0	0	0	0	0	0	1	1%
Oct 23	Min	W	1/0	1	1	2	0.0	0	0	0	0	0	0	0	5	7%
Oct 30	at Dal	L	1/0	0	0	0	0.0	0	0	0	0	0	0	0	3	4%
Nov 6	at NYG	L	0/0	0	0	0	0.0	0	0	0	0	0	0	0	0	0%
Nov 13	Atl	W	0/0	0	0	0	0.0	0	0	0	0	0	0	0	0	0%
Nov 20	at Sea	L	0/0	0	0	0	0.0	0	0	0	0	0	0	0	0	0%
Nov 28	GB	L	1/0	0	0	0	0.0	0	0	0	0	0	0	0	1	1%
Dec 4	at Cin	L	1/0	0	0	0	0.0	0	0	0	0	0	0	0	1	2%
Dec 11	Was	L	1/0	0	1	1	0.0	0	0	0	0	0	0	0	3	6%
Dec 18	at Bal	L	0/0	0	0	0	0.0	0	0	0	0	0	0	0	0	0%
Dec 22	NYG	W	1/0	0	0	0	0.0	0	0	0	0	0	0	0	6	7%
Jan 1	Dal	W	1/1	1	0	1	0.0	0	0	0	0	0	0	0	10	18%
Totals			12/1	6	3	9	0.0	0	0	0	0	0	0	0	69	<b>7</b> %

C	CAREER HIGHS											
Tackles	17	12/5/10 vs. Jax.										
Sacks	1.0	12x - 9/21/14 vs. GB										
INTs	1	5x - 9/8/13 vs. Min.										
Passes Def.	2	3x - 9/16/12 at SF										



#### PERSONAL

50

- Single and resides in Miami with his two boxers, Nash and Mia
- His parents, Neville and Mercedes, are natives of Jamaica
- Surprised his mother, Mercedes, with a brand new Mercedes for Christmas in 2010. The video can be found on YouTube
- His older brother, David, played defensive tackle at Florida State under Chuck Amato, who recruited Stephen to NC State
- Grew up a fan of the Miami Dolphins, Heat and Marlins
- Named Lions' Robert Porcher Man of the Year for his community service work in 2012, 2013 and 2014

- In 2012, earned the Good Guy Award by the Detroit media
- Most memorable college football game came in his last game, as he was named the MVP of the Meineke Car Care Bowl with 15 tackles, 2 sacks, 3 TFLs and 1 FR
- Hobbies: traveling, jet skiing, scuba diving and food
- Bikram yoga, spin classes, fascia stretching and chiropractic care are just a few of the ways he takes care of his body
- On Twitter: **Gstephentulloch** ... On Instagram: **stephentulloch**

# **19 WR | PAUL TURNER**

Height: 5-10 VITALS Weight: 193 Date Of Birth: May 10, 1993 Hometown: West Monroe, LA HS: West Monroe College: Louisiana Tech NFL Experience: Rookie Acquired: RFA (2016)

# LA TECH 2015 RECEIVING LEADERS

RECEPTIONS	
1. Trent Taylor	99
2. Paul Turner	45
3. Carlos Henderson	36
<b>RECEIVING YARDS</b>	
1. Trent Taylor	1,282
2. Carlos Henderson	774
3. Paul Turner	657

# THREE-STEP DROP

Hobbies: Read and play basketball First jersey: Chicago Bulls Michael Jordan

Biggest pet peeve: "People who constantly make excuses and don't take ownership. You can control what you want to control" Strangest thing he likes to eat: Plain kale and spinach Desired talent: Ability to play piano or violin. "I will make sure my kids

have the opportunity to play plano or violin. I will make sure my kids

Best players he has faced: Morris Claiborne & Tyrann Mathieu in practice First job: Worked cash register at concession stand at youth sports complex Bucket list: Visit Australia, Hawaii, Paris. Go skydiving

Favorite throwback jerseys: Barry Sanders (Lions), Michael Vick (Falcons) Favorite book: The Bible

Favorite movies: Batman trilogy, Friday After Next, Lord of the Rings series Favorite TV shows: The Big Bang Theory, Game of Thrones

Favorite quote: "With man nothing is possible, but with God all things are possible." - Matthew 19:26

After spending the 2016 offseason with the Eagles and then Weeks 1-11 of the regular season on the team's practice squad, Paul Turner was promoted to the active roster on 11/21/16. The rookie free agent originally enrolled at LSU as a true freshman in 2011 before transferring to Louisiana Tech for his final two seasons of college football. Turner went on to play in 21 games (19 starts) for the Bulldogs, where he totaled 1,171 yards on 87 catches and seven touchdowns.

#### BIRDSEED

- In high school, was teammates with Patriots LB Barkevious Mingo, Broncos C Dillon Day and Giants CB Michael Hunter. Turner and Hunter were in the same class and remain good friends to this day
- Received sage advice from former Eagles Jason Avant and Brian Dawkins while wandering the halls of the NovaCare Complex. Turner asked the pair if they had any advice for a rookie trying to make it in the NFL. "They told me that in football it will be hard to not conform. They said that I just need to continue to be myself, follow God's plan and be what he wants me to be. I don't know if they realized how much it helped me, but it definitely did"
- Enjoys studying players like Antonio Brown, Steve Smith Sr. and Stedman Bailey. "I like to watch guys that have a similar build and body type as I do"
- During his time at Louisiana Tech, spoke to high school kids through the Fellowship for Christian Athletes

#### 2016 HIGHLIGHTS

- In his first-career start, led the team with 80 receiving yards on six receptions (13.3 avg.) at Cin. (12/4). Hauled in a 41-yard catch in the third quarter for his first-career reception
- Saw action in his first-career NFL game vs. GB (11/28)

#### **COLLEGE HIGHLIGHTS**

- In his final two collegiate seasons (2014 and 2015), appeared in 21 games with 19 starts for the LA Tech Bulldogs and compiled 87 catches for 1,171 yards (13.5 avg.) and seven touchdowns. Played in nine games for the LSU Tigers as a sophomore in 2012, but did not record any statistics
- Played in nine games as a senior in 2015, finishing second on the Bulldogs offense with a career-high 45 catches. Logged the third-most receiving yards on the team (657) and added three touchdowns. Also returned two punts for 65 yards and a score
- After transferring to Lousiana Tech as a junior in 2014, posted 42 receptions for 514 yards (12.2 avg.) and four touchdowns
- Sat out the 2013 season due to NCAA transfer rule
- Played in nine games for LSU as a redshirt freshman in 2012 after taking a redshirt year as a true freshman in 2011

# **19 WR | PAUL TURNER**



#### PERSONAL

- Served as a dual-threat quarterback at West Monroe (LA) High School and led the Rebels to a 5A State Championship as a junior in 2009
- Was voted the Louisiana Sports Writers Association 5A Most Outstanding Offensive Player as a senior in 2010 after passing for 1,245 yards and 14 touchdowns, while also rushing for 974 yards and 14 scores. Was a member of the *New Orleans Times Picayune's* Blue-Chip List and was selected to the *Baton Rouge Advocate's* Second Dozen
- The son of Carl and Paula Turner. Has an older brother, Carl Jr., and a younger sister, Amber. Carl Jr. also played wide receiver at Louisiana Tech
- Named to the Commissioner's Honor Roll at LA Tech as a senior in 2015 where he majored in sustainable supply chain management. Wants to go back to school to earn an MBA with a concentration in supply chain management (SCM). Eventually wants to work in SCM purchasing and transportation fields. In his free time, enjoys reading books on SCM and recently read *The Goal* by Eliyahu Goldratt

#### TRANSACTIONS

2016	Signed by PHI as a rookie free agent
9/4/16	Waived by PHI
9/5/16	Signed by PHI to the practice squad
11/21/16	Signed by PHI to the active roster

	TUR	NER'S	5 CAR	EER S	TATIS	TICS				
RECEIVING										
Year	Team	GP/GS	No	Yds	Avg	Lg	TD	No	Pct	
2016	Philadelphia	4/2	9	126	14.0	41	0	154	14%	
Totals		4/2	9	126	14.0	41	0			

	20	016 G	AME-	BY-0	GAME	STAT	ISTI	CS					
					RECEIVING SNAP								
Date Opp W/L GP/GS				No	Yds	Avg	Lg	TD	No	Pct			
F	PROMOTED TO THE EAGLES ACTIVE ROSTER ON 11/21/16												
Nov 28	GB	L	1/0	0	0 0 0.0 0 0 23 39%								
Dec 4	at Cin	L	1/1	6	80	13.3	41	0	41	51%			
Dec 11	Was	L	1/0	1	16	16.0	16	0	31	40%			
Dec 18	at Bal	L	0/0			INA	ACTIVE	-					
Dec 22	NYG	W	0/0			INA	ACTIVE	-					
Jan 1	Dal	W	1/1	2	30	15.0	19	0	59	78%			
Totals			4/2	9	126	14.0	41	0	154	14%			

# **97** DT DESTINY VAEAO

Height: 6-4

# **VITALS**

Weight: 299 Date Of Birth: January 15, 1994 Hometown: Pago Pago, American Samoa HS: Tafuna (American Samoa) College: Washington State NFL Experience: Rookie Acquired: RFA (2016)

# THREE-STEP DROP

In any other sport, what position would you play and what team:

Forward for the Manu Somoa rugby squad

- Favorite Family Tradition: Tonai (A big, traditional family dinner on Sundays in Somoa)
- Favorite Meal: Taro and Palusami
- Favorite Movie: Lord of the Rings
- If he could be a superhero: Superman

**Favorite Hobby: Swimming** 

Favorite quote: "When you have confidence, you can have a lot of fun. And when you have fun, you can do amazing things" - Joe Namath A native of American Somoa who never set foot in the United States until he enrolled at Washington State in 2012, Destiny Vaeao (VIE-ow) was signed by the Eagles as an undrafted free agent in 2016. At Washington State, he combined for 84 tackles, including 19 for a loss, seven sacks, two forced fumbles and two fumble recoveries in 44 career games.

#### BIRDSEED

- Was a high school teammate of Lene Maiava, who was signed as a rookie free agent by the Seahawks from the University of Arizona in 2016
- An accomplished high school tight end, he was recruited mostly at that position by colleges. He opted to play at Washington State so he could play on the defensive line
- His favorite football memory was beating Stanford guard Joshua Garnett (2016 first round pick of the 49ers) for a sack and forced fumble of Kevin Hogan

#### **COLLEGE HIGHLIGHTS**

- Named to the All-Pac-12 Second Team after registering 41 tackles (20 solo), 12 TFLs, 4.5 sacks, one forced fumble, one fumble recovery and one blocked kick in 13 starts as a senior in 2015. Ranked tied for 10th in the Pac-12 in tackles for loss
- Started all 10 games he appeared in as a junior in 2014, posting 14 tackles (nine solo), 3.5 sacks, two sacks and one fumble recovery
- Appeared in 11 games (10 starts) as a sophomore in 2013, producing 24 tackles (16 solo) and 3.5 TFL
- Totaled five tackles (two solo) as a true freshman in 2012, making two starts in his 10 appearances

#### PERSONAL

- Son of Naomi Vaeao and the late Tepatasi Vaeao and has three brothers and one sister. His older sister also attended Washington State
- Reached the Island Championship game with Tafuna High School in each of his last two seasons, winning the title his junior year. As a senior, produced 500 receiving yards and eight TDs as a TE
- Selected to play in the International Bowl all-star game for high school seniors from Samoa and Canada against seniors from other states. Participated in the 2011 Samoa Bowl, 2012 IFAF World Game and 2012 IFAF Soma vs. Australia game
- Also played soccer, rugby and volleyball at Tafuna
- Earned a degree in criminal justice from Washington State in May, 2015

#### 2016 HIGHLIGHTS

- Sacked Eli Manning and notched four tackles at NYG (11/6)
- Notched his first career sack and forced fumble as he chased down Jay Cutler at Chi. (9/19). The fumble was recovered by Jordan Hicks

# 97 DT | DESTINY VAEAO



	VAEAO'S CAREER STATISTICS																
			PASS	DEFE	TD         KD         FF         FR         Yards           0         0         1         0         0			DEF SNAPS									
Year	Team	GP/GS	Total	Solo	Asst	TFL	Sacks	Int	Yards	Lg	TD	KD	FF	FR	Yards	Played	Pct
2016	Philadelphia	16/0	19	11	8	1	2.0	0	0		0	0	1	0	0	268	26%
Totals		16/0	19	11	8	1	2.0	0	0		0	0	1	0	0		



		2	016 G	AME	-BY-	GAM	E ST	ATIS	STIC	S			
Date	Орр	W/L	GP/GS	S	A	TT	Sac	Hur	KD	FF	FR	Snaps	Pct
Sep 11	Cle	W	1/0	0	0	0	0.0	0	0	0	0	12	23%
Sep 19	at Chi	W	1/0	1	0	1	1.0	1	0	1	0	7	13%
Sep 25	Pit	W	1/0	1	0	1	0.0	2	0	0	0	19	32%
Oct 9	at Det	L	1/0	0	0	0	0.0	0	0	0	0	8	13%
Oct 16	at Was	L	1/0	1	0	1	0.0	0	0	0	0	28	38%
Oct 23	Min	W	1/0	1	1	2	0.0	0	0	0	0	30	39%
Oct 30	at Dal	L	1/0	0	0	0	0.0	0	0	0	0	28	36%
Nov 6	at NYG	L	1/0	4	0	4	1.0	0	0	0	0	21	33%
Nov 13	Atl	W	1/0	0	1	1	0.0	0	0	0	0	8	16%
Nov 20	at Sea	L	1/0	0	2	2	0.0	0	0	0	0	16	24%
Nov 28	GB	L	1/0	0	0	0	0.0	0	0	0	0	14	20%
Dec 4	at Cin	L	1/0	1	1	2	0.0	0	0	0	0	16	25%
Dec 11	Was	L	1/0	0	1	1	0.0	0	0	0	0	13	27%
Dec 18	at Bal	L	1/0	0	0	0	0.0	0	0	0	0	9	16%
Dec 22	NYG	W	1/0	0	1	1	0.0	0	0	0	0	22	25%
Jan 1	Dal	W	1/0	2	1	3	0.0	0	0	0	0	17	30%
Totals			16/0	11	8	19	2.0	3	0	1	0	268	26%

### T | HALAPOULIVAATI VAITAI 72

Height: 6-6 VITALS Weight: 315 Date Of Birth: June 16, 1993 Hometown: Haltom. TX **HS: Haltom College: TCU NFL Experience: Rookie** Draft Pick: D5b-16 (164th overall) by Philadelphia

# COLLEGE ACCOLADES

2015: All-Big 12 Second Team 2014: All-Big 12 Second Team

#### VAITAI'S CAREER SERVICE

	Regular Season									
Year	Team	GP/GS								
2016	Philadelphia	7/6								
Totals		7/6								
<u>Starts b</u>	<b>y position</b> : <b>2016:</b> 6 at RT									
First NF	L game: 10/16/16 at Wa	s.								
First NFL start: 10/16/16 at Was.										

## THREE-STEP DROP

**Best player he has faced: DeForest Buckner** If he could play another sport, what position/team: WWE wrestler If he could be any superhero he would be: Batman Family traditions: "We eat a lot of traditional Polynesian foods. Roasted pig is a staple. Spinach is a main ingredient in every dish" Strangest thing he likes to eat: Octopus Favorite athlete growing up: Yao Ming

Favorite athletes to watch now: Jason Peters

Favorite meal: Hamburger and french fries

Favorite movies: Enjoys action, comedies and thrillers

Favorite TV shows: The Fresh Prince of Bel-Air, Friends

Favorite music: All music, but really enjoys country and island reggae

Favorite quote: "I don't have to do this, I get to do this"

Big V' has tremendous size and length. He's got all the tools. He's a guy that when you talk to our coaching staff, they would take him anywhere in the draft because of the rare tools that he possesses. He's got all the tools in his body to be a good player."

-Eagles Executive V.P. of Football Operations Howie Roseman

A versatile offensive lineman who has experience playing both tackle positions, Halapoulivaati Vaitai (pronounced hal-lah-poo-lee-VAH-tee VIE-tie) was selected by the Eagles in the fifth round (164th overall) of the 2016 NFL Draft. A two-time All-Big 12 honoree, Vaitai was a key anchor on the Horned Frogs' offensive line in 2015 that helped pave the way for both a 1,000-yard rusher and receiver in the same season for just the second time in school history.

#### 2016 HIGHLIGHTS

 Started and played in his first-career NFL game, lining up at RT in a Week 6 divisional matchup at Was. (10/16)

#### **INJURY REPORT**

• Was rendered inactive vs. GB (11/28), at Cin. (12/4), vs. Was. (12/11), at Bal. (12/18) and vs. NYG (12/22) after suffering a knee injury in a Week 11 matchup at Sea. (11/20)

#### BIRDSEED

- In fall 2015, interned with Youth Advocate Programs, Inc., an agency that provides direct service to vulnerable and high-need youth and families. As a part of his internship, 'Big V' was paired with a sixth grader who suffered from severe ADHD. "My job was to mentor him and take him out after school. It was a very eye-opening experience. The hardest part of the job is having to shut down your feelings and emotions. You get exposed to serious and dire living conditions, but our only job is to be a big brother to the kids. We can't try to fix everything"
- Learned to play the guitar at a young age when his cousin taught him three chords. He plays by ear and does not read music. "Polynesians are very musically talented and they always play by ear. I also know how to play the ukulele, but prefer the guitar because it's bigger"

#### **BAND OF BROTHERS**

Halapoulivaati is the oldest of three Vaitai brothers. Twins Kevin and Will are just 11 months younger than 'Big V' and the three played on the offensive line together at Haltom (TX) HS. After playing TE as a freshman, 'Big V' moved to RT as



moved to RT sophomore and immediatelv starting and sta final two yea Haltom, moved to moved to LG

# **26 S JAYLEN WATKINS**

#### Height: 5-11 VITALS Weight: 194 Date Of Birth: November 27, 1991 Hometown: Cape Coral, FL HS: Cape Coral College: Florida NFL Experience: 2nd Year Draft Pick: D4-14 (101st overall) by Philadelphia

# EAGLES WITH BROTHERS IN NFL

Jaylen and Sammy Watkins (BUF) Brent and Garrett Celek (SF) Jason and Travis Kelce (KC) Mychal and Eric Kendricks (MIN)

## 2016: WATKINS' CAREER YEAR

TACKLES 5	1
PASSES DEFENSED	6
ST TACKLES	4
GAMES PLAYED 1	6
GAMES STARTED	4
DEFENSIVE SNAPS 38	8

## THREE-STEP DROP

If he could play another sport, what position/team: Outfielder,Miami Marlins Three favorite throwback jerseys: Donovan McNabb, Eagles; Deion Sanders, Falcons: Charles Woodson. Michigan

What he'd be doing if not playing football: Going to graduate school Best player he has lined up against: Odell Beckham, Jr. If he could be one superhero, he would be: Thor First job: Working at the Boys & Girls Club as a sophomore in high school

Favorite athlete growing up: Donovan McNabb

Favorite movie: Warrior

**Biggest pet peeve: People chewing loudly** 

Originally selected by the Eagles in the fourth round of the 2014 NFL Draft, Jaylen Watkins was a fouryear letterman at the University of Florida. During his collegiate tenure, Watkins appeared in 48 games with 28 starts, recording 133 tackles, three interceptions and 21 passes defensed. In 2016, Watkins saw a significant amount of action on defense and set career highs with 51 tackles and six passes defensed.

#### BIRDSEED

- Watkins' younger brother, Sammy, was a firstround draft pick of the Buffalo Bills in the 2014 draft after a stellar career as a receiver at Clemson. Prior to their college games, the two brothers would send each other words of encouragement. Sammy will never leave his room to head to the stadium until he texts Jaylen, "Play today like it's your last game." Jaylen responds with a phrase Sammy had become accustomed to in his three-year collegiate career, "Play hard and be safe."
- Lee County, FL (which houses Cape Coral and Fort Myers) has turned out a plethora of NFL talent, including Deion Sanders, Jevon Kearse and the Watkins brothers. "It was crazy for our hometown when Sammy and I got selected. We've had a lot of guys get drafted recently, but obviously not two brothers. Fort Myers isn't the biggest town, but it's put together a nice little bit of history on the football field. We had a few other guys selected [in 2015] with Tre Boston going to Carolina and Aaron Lynch heading to San Francisco."
- Considers himself a film junkie and tries to learn as much as he can from game footage. "I just like to watch film. Any kind of film, whether it's watching another team or receivers, other DBs. In college, I used to watch a lot of NFL DBs and try to gain as much knowledge as I could from them. When you watch all of the NFL corners, they're all so different. I like things that all of them do, so I just try to take little things from them and mold them all together. I don't want to model myself after just one guy."

#### 2016 HIGHLIGHTS

- Played in all 16 games and finished with career highs in tackles (51) and passes defensed (six)
- Recorded seven tackles (six solo) and a pass defensed at Cin. (12/4)
- Logged nine tackles (six solo) vs. GB (11/28), marking the second-highest total of his career
- Started his second consecutive game at NYG (11/6) and played 61 out of 64 defensive snaps. Set career highs with 10 tackles (seven solo) and three passes defensed to lead the defense in both categories
- Made the first start of his career when the Eagles opened in a nickel defense at Dal. (10/30)
- Saw extended defensive action in a Week 7 win vs. Min. (10/23) and logged a then-career-high seven tackles (five solo). Added a pass defensed and a quarterback pressure in a defensive effort that held the Vikings to just 189 net passing yards
- Tied for the team lead with two special teams tackles at Det. (10/9)
- Recorded his first pass defensed of the season in Week 3 vs. Pit. (9/25)

# **26** S JAYLEN WATKINS

Date

Sep 11

Sep 19

Sep 25

Oct 9

Oct 16

Oct 23

Oct 30

Nov 6

Nov 13

Nov 20

Nov 28

Dec 4

Dec 11

Dec 18

Dec 22

Jan 1

Totals

	WATKINS' CAREER STATISTICS																	
TACKLES							PASS							DEF SI	ST			
Year	Team	GP/GS	Total	Solo	Asst	TFL	Sacks	Int	Yards	Lg	TD	KD	FF	FR	Yards	Played	Pct	Т
2014	Philadelphia	4/0	3	3	0	0	0.0	0			0	1	0	0	0	30	3%	1
2015	Philadelphia	4/0	3	2	1	0	0.0	0			0	3	0	0	0	83	7%	3
2016	Philadelphia	16/4	51	34	17	1	0.0	0			0	6	0	0	0	388	38%	4
Totals		24/4	57	39	18	1	0.0	0			0	10	0	0	0			8

GP/GS

1/0

1/0

1/0

1/0

1/0

1/0

1/1

1/1

1/0

1/0

1/0

1/0

1/1

1/1

1/0

1/0

16/4

S

0 0 0 0.0

0 0

0

0

0

5

1 0 1 0.0

7 3 10

0 1

4 0 4 0.0

6 3 9 0.0

6 1 7 0.0

0 1 1 0.0

2 3 5 0.0

3 2 5

0

34 17 51

0 0 0.0

W/L

W

W

W

W

L

L

W

L

L

L

W

W

Opp

Cle

Pit

at Chi

at Det L

at Was L

Min

at Dal

at NYG

at Sea L

at Cin

Was

at Bal L

NYG

Dal

Atl

GΒ

**2016 GAME-BY-GAME STATISTICS** 

Sac Hur

0 0 0

0 0 0

0 0 0

1

1 0 0

0 0 0

0 0 0

0

0 0 0

0 0 0

0 0 0

0 0 0

0 0 0 -- 0 0 0

0 0 0

0 0 0 -

2 0 0

0 0

0.0

0.0

0 0 --

0 0

Int Yds

KD FF

0 0 0

0 0 0

1

0 0 0

0

1 0 0

0 0 0

3 0 0

0

0 0 0

0 0

1 0 0

0 0

0 0 0

0 0 0

6

0

0 0

0

0

0

0

0

0

0

Lg

\_..

\_ .

---

\_ \_

\_ \_

---

---

\_ \_

---

---

FR Snaps

1

0

3

11

1

46

15

61

33

36

58

39

2

38

37

7

388

Pct

2%

0%

5%

18%

1%

61%

19%

95%

66%

54%

82%

61%

4%

66%

42%

13%

38%

TT

0 0.0

1 0.0

1 0.0

Δ

0 0 0.0

1

0 0 0.0

2 7 0.0

C	CAREER HIGHS										
Tackles	10	11/6/16 at NYG									
PDs	3	11/6/16 at NYG									

#### **INJURY REPORT**

• Sustained a concussion in the third quarter vs. NYG (12/22) and did not return to the game

#### PERSONAL

- Earned his degree from Florida in family, youth and community science
- Attended Cape Coral (FL) High School, where he played quarterback, wide receiver and defensive back. As a senior in 2009, passed for 1,230 yards and 13 touchdowns and rushed for 928 yards with 10 touchdowns, while also racking up 29 receptions for 461 yards and five touchdowns
- In addition to starring on the football field, he also ran track at Cape Coral and advanced to the Class-4A Track Championships in the 4x100 relay
- Began playing football as a 5-year old for the Ft. Myers Firecats. He played wide receiver
- Son of Brandy Green and Samuel Watkins III. Brandy is a second-grade teacher and Samuel is a truck driver
- His brother, Sammy, plays for the Buffalo Bills. His cousin, Jeremy Ware, was selected by the Oakland Raiders in the seventh round of the 2010 NFL Draft
- Hobbies include reading, fishing and bowling
- Has a girlfriend, Gerraka Lewis. The two met when Jaylen was playing Pop Warner football and they both attended Cape Coral High School and the University of Florida
- Twitter: **Gjwat14**

#### 2015 HIGHLIGHTS

• Recorded a single-game, career-high two passes defensed along with one tackle over a career-high 49 defensive snaps vs. Ari. (12/20)

#### 2014 HIGHLIGHTS

 Made his defensive debut in the season finale at NYG (12/28), recording three tackles and one pass defensed in the win

#### **COLLEGE HIGHLIGHTS**

- Started 28 of 48 games at Florida (20 at cornerback, two at slot corner and his final six appearances at free safety)
- Recorded 133 tackles (four for a loss) and three interceptions, one of which he returned for a touchdown, during his collegiate tenure. Also finished his career ranked 11th in school history with 21 pass deflections

• Played both right cornerback and safety as a senior in 2013, re-
cording a career-high 52 tackles, two tackles for loss and seven
passes defensed. Was also the recipient of the Gators' Gene
Elleson Community Service Award

- Started 11 games at left cornerback as a junior in 2012, notching 39 tackles, one tackle for loss, three interceptions and 11 passes deflected. Also scored a touchdown on a 26-yard interception return
- Appeared in all 13 games as a sophomore in 2011, starting six contests at left cornerback and two at slot corner, and registered 34 tackles and five pass deflections

#### CAPE CORAL HALL OF FAMER

Before moving on to play at the University of Florida, Jaylen Watkins was a standout quaterback and wide receiver at Cape Coral (FL) High School. A 2010 graduate, Watkins returned to Cape Coral H.S. during the Eagles' 2016 bye week and was inducted into the school's Hall of Fame. During the game, Watkins had his No. 7 jersey retired and helped out on the Seahawks' sideline, as his alma mater defeated Ida Baker 46-36.



# **35 RB TERRELL WATSON**



# VITALS

Date Of Birth: August 22, 1993 Hometown: Los Angeles, CA HS: Oxnard (Oxnard, CA) College: Azusa Pacific NFL Experience: 1st Year Acquired: FA 2016

DID YOU KNOW?

During his senior season at Azusa Pacific in 2014, Watson led Division II with 2,153 yards and 29 TDs on 319 carries, while adding 180 yards on 19 receptions in 11 games played. Terrell Watson was promoted to the Eagles' 53-man roster on 12/30/16 after spending more than a week on the team's practice squad. Prior to joining the Eagles, Watson spent time on the Bengals, Browns and Broncos practice squads from 2015-16. The first-year player was a standout RB at Azusa Pacific, where he led Division II as a senior in 2014 with 2,153 yards and 29 TDs on 319 carries, while adding 180 yards on 19 receptions in 11 games played.

#### BIRDSEED

- Worked as campus security while he was in college. Interested in becoming a police and SWAT officer following his football career
- Enjoys photography in his spare time
- Volunteers at football camps and enjoys visiting schools and talking to students

#### 2016 HIGHLIGHTS

• Made his NFL debut in the season finale vs. Dal. (1/1/17). Rushed 9 times for 28 yards, including a 1-yard TD. Also posted 1 catch for 5 yards

#### **COLLEGE HIGHLIGHTS**

- Played in 33 career games at Azusa Pacific, amassing 4,845 yards and 61 TDs on 794 carries and 449 yards and 1 TD on 44 receptions
- As a senior in 2014, led Division II with 2,153 yards and 29 TDs on 319 carries. Added 180 yards on 19 receptions in his 11 games played
- Appeared in 12 games as a junior, recording 1,812 yards and 23 TDs on 301 carries and 142 yards on 14 receptions
- Saw action in 10 games as a sophomore, rushing 174 times for 880 yards and 9 TDs and catching 11 passes for 127 yards and 1 TD

#### PERSONAL

- Attended Oxnard HS, where he totaled 2,905 rushing yards and 37 rushing TDs, along with 21 catches for 206 yards and 1 TD
- Also ran track in high school

#### TRANSACTIONS

2015	Signed by CIN as a rookie free agent
9/5/15	Waived by CIN
9/6/15	Signed by CIN to the practice squad
1/21/16	Signed by CLE
9/4/16	Waived by CLE
9/5/16	Signed by CLE to the practice squad
10/25/16	Released by CLE
11/2/16	Signed by DEN to the practice squad
12/13/16	Released by DEN
12/20/16	Signed by PHI to the practice squad
12/30/16	Signed by PHI to the 53-man roster

-	5	
	76	1

	WATSON'S CAREER STATISTICS														
				RUS	SHING RECEIVING							OFF SNAPS			
Year	Team	GP/GS	Att	Yds	Avg	Lg	TD	No	Yds	Avg	Lg	TD	TYS	No	Pct
2016	Philadelphia	1/0	9	28	3.1	8	1	1	5	5.0	5	0	33	12	1%
Totals		1/0	9	28	3.1	8	1	1	5	5.0	5	0	33	12	1%

	2016 GAME-BY-GAME STATISTICS															
	RUSHING RECEIVING SNAPS														APS	
Date	Орр	W/L	GP/GS	Att	Yds	Avg	Lg	TD	No	Yds	Avg	Lg	TD	TYS	No	Pct
			PROMO	DTED	TO THE	EAGL	ES AG	CTIVE	EROS	STER ON	N 12/22	7/16				
Jan 1	Dal	W	1/0	9	28	3.1	8	1	1	5	5.0	5	0	33	12	16%
Totals			1/0	9	28	3.1	8	1	1	5	5.0	5	0	33	12	1%

# 11 QB CARSON WENTZ

#### VITALS

Weight: 237 Date Of Birth: December 30, 1992 Hometown: Bismarck, ND HS: Bismarck Century College: North Dakota State NFL Experience: Rookie Draft Pick: D1-16 (2nd overall) by Philadelphia

#### COMPLETIONS (EAGLES HISTORY)

<u>Rk.</u>	Player	(Year)

Height: 6-5

- 1. Carson Wentz (2016)......379

(ALL-TIME NFL ROOKIES)

- Rk. Player (Year)
- 1. Carson Wentz (2016)......379
- 2. Sam Bradford (2010)......354
- 3. Derek Carr (2014)......348

#### PASSING YARDS (EAGLES HISTORY)

- Rk. Player (Year)
- 1. Donovan McNabb (2008)..... 3,916
- 2. Donovan McNabb (2004)..... 3,875
- 3. R. Cunningham (1988)...... 3,808
- 4. Carson Wentz (2016)......3,782

#### (ALL-TIME NFL ROOKIES)

Rk. Player (Year)

- 1. Andrew Luck (2012) ...... 4,374
- 2. Cam Newton (2011)...... 4,051
- 3. Jameis Winston (2015)...... 4,042
- 4. Carson Wentz (2016) ...... 3,782

## THREE-STEP DROP

Hobbies: Hunting, going to lakes, relaxing with friends and spending time with his dog, Henley (golden retriever)
 Bucket list: Hunting in Alaska, traveling to Europe
 First job: Umpired youth baseball games

- If he could play another sport, what position: Baseball, either as a closing pitcher or third baseman
- If he could do anything other than football: High school teacher while coaching football and baseball, or athletic director
- Three favorite throwback jerseys: Walter Payton, Chicago Bears; Brett Favre, Minnesota Vikings (favorite team growing up);

Roger Maris, New York Yankees (North Dakota native)

Favorite TV show: Friday Night Lights

- Favorite movie: The Dark Knight Rises
- Favorite music: Country (Jason Aldean)
- Favorite meal: Steak and potatoes

When you talk about Carson, you're talking about a blue-collar quarterback. This guy has incredible work ethic. He's got incredible passion. He fits into this city, into the personality of this city, and you see that when he plays."

#### - Eagles Executive V.P. of Football Operations Howie Roseman

Originally selected by the Philadelphia Eagles with the second overall pick in the 2016 NFL Draft, Carson Wentz established a franchise and all-time rookie standard with 379 completions in his debut season. The Bismarck native also set Eagles rookie records in pass attempts (607), passing yards (3,782), completion percentage (62.4%), passing TDs (16) and passer rating (79.3). A two-year captain at North Dakota State, Wentz led the Bison to back-to-back NCAA Division I FCS national championships in 2014 and 2015, while compiling an impressive 20-3 overall record (.870 winning percentage) as a starter.

#### **CAREER HIGHLIGHTS**

- Set a team and all-time rookie record with 379 completions in 2016. Also posted Eagles rookie records in pass attempts (607), passing yards (3,782), completion percentage (62.4%), passing TDs (16) and passer rating (79.3)
- Produced the 4th-most passing yards (3,782) in single-season team history in 2016, trailing only Donovan McNabb in 2008 (3,916) and 2004 (3,875) and Randall Cunningham in 1988 (3,808). His 3,782 passing yards were the 4th-highest total by a rookie in NFL history, behind Andrew Luck in 2012 (4,374), Cam Newton in 2011 (4,051) and Jameis Winston in 2015 (4,042)
- Finished with a 62.4% (379-of-607) completion percentage in 2016, the 3rd-highest mark by a rookie in NFL history, trailing only Dak Prescott in 2016 (67.8%) and Teddy Bridgewater in 2014 (64.4%) (min. 300 attempts)
- Became the fourth rookie in NFL history to throw for 3,500+ yards while completing at least 60.0% of their passes in 2016, joining Dak Prescott in 2016 (3,667; 67.8%), Cam Newton in 2011 (4,051; 60.0%) and Sam Bradford in 2010 (3,512; 60.0%)
- Attempted 134 consecutive passes without an interception from 9/11-10/9/16, marking the 3rd-longest streak to begin a career in NFL history, trailing only Dak Prescott (176, 9/11-10/16/16) and Tom Brady (162, 11/23/00-10/28/01)
- Was named NFL Offensive Rookie of the Month for September 2016 after leading the Eagles to an unbeaten 3-0 record while completing 66-of-102 (64.7%) passes for 769 yards (256.3 ypg), 5 TDs, 0 INTs and a 103.8 passer rating. Became the first player in franchise history to earn the award
- Became the only rookie QB to start and win his team's first three regular-season games without throwing an INT since the 1970 NFL merger. Was just the second rookie QB to start the season 3-0 in that span (Mark Sanchez with NYJ in 2009)



# 11 QB | CARSON WENTZ

					W	ENTZ	'S CA	RE	ER S	STAT	ISTICS	5							
			PASSING RUSHING OFF SNAPS																
Year	Team	GP/GS	Att	Cmp	Pct	Yds	Y/A	TD	Int	Lg	Sk/Yd	Rat	Att	Yds	Avg	Lg	TD	No	Pct
2016	Philadelphia	16/16	607	379	62.4	3782	6.2	16	14	73t	33/213	79.3	46	150	3.3	17	2	1127	99%
Totals		16/16	607	379	62.4	3782	6.2	16	14	73t	33/213	79.3	46	150	3.3	17	2	1127	<b>99</b> %
	ADDITIONAL CAREER STATISTICS																		

**Fumbles/Lost:** 14/3 **Receptions:** 1 for 7 yards on 12/4/16 at Cin.

						2	016 (	GAME	E-BY	-GAM	IE ST	ATISTI	CS							
								PAS	SING						R	USHIN	IG		SNAPS	
Date	Орр	W/L	GP/GS	Att	Cmp	Pct	Yds	Y/A	TD	Int	Lg	Sk/Yd	Rat	Att	Yds	Avg	Lg	TD	No	Pct
Sep 11	Cle	W	1/1	37	22	59.5	278	7.5	2	0	35t	2/8	101.0	2	1	0.5	1	0	77	100%
Sep 19	at Chi	W	1/1	34	21	61.8	190	5.6	1	0	32	2/10	86.6	6	10	1.7	7	0	72	100%
Sep 25	Pit	W	1/1	31	23	74.2	301	9.7	2	0	73t	0/0	125.9	1	10	10.0	10	0	65	100%
Oct 9	at Det	L	1/1	33	25	75.8	238	7.2	2	1	27	3/8	102.8	2	14	7.0	10	0	61	100%
Oct 16	at Was	L	1/1	22	11	50.0	179	8.1	0	0	54	5/34	77.7	2	2	1.0	3	0	52	100%
Oct 23	Min	W	1/1	28	16	57.1	138	4.9	1	2	27	0/0	52.4	5	6	1.2	6	0	58	100%
Oct 30	at Dal	L	1/1	43	32	74.4	202	4.7	1	0	14	3/8	91.4	1	-3	-3.0	-3	0	78	100%
Nov 6	at NYG	L	1/1	47	27	57.4	364	7.7	0	2	58	2/17	64.5	4	-4	-1.0	3	0	75	100%
Nov 13	Atl	W	1/1	36	25	69.4	231	6.4	0	0	20	2/10	86.7	4	10	2.5	13	0	79	100%
Nov 20	at Sea	L	1/1	45	23	51.1	218	4.8	2	2	26	2/23	61.2	1	2	2.0	2	0	80	100%
Nov 28	GB	L	1/1	36	24	66.7	254	7.1	0	1	24	4/43	75.5	4	33	8.3	17	1	59	100%
Dec 4	at Cin	L	1/1	60	36	60.0	308	5.1	1	3	41	1/2	58.2	3	16	5.3	10	0	80	100%
Dec 11	Was	L	1/1	46	32	69.6	314	6.8	1	1	29	4/26	86.7	2	5	2.5	3	0	78	100%
Dec 18	at Bal	L	1/1	42	22	52.4	170	4.1	0	1	24	1/11	52.7	4	8	2.0	5	1	87	100%
Dec 22	NYG	W	1/1	24	13	54.2	152	6.3	1	1	40t	0/0	70.1	4	27	6.8	11	0	50	89%
Jan 1	Dal	W	1/1	43	27	62.8	245	5.7	2	0	20t	2/13	93.7	1	13	13.0	13	0	76	100%
Totals			16/16	607	379	62.4	3782	6.2	16	14	73t	33/213	79.3	46	150	3.3	17	2	1127	<b>99</b> %



C A R E E R A C C O L A D E S NFL Rookie of the Week (10/9 at Det., L, 23-24) • 25-of-33 (75.8%), 238 yards, 2 TDs, 1 INT, 102.8 rating

NFL Rookie of the Month (September, 3-0) • 66-of-102 (64.7%), 769 yards, 5 TDs, 0 INTs, 103.8 rating

NFC Offensive Player of the Week *and* NFL Rookie of the Week (9/25 vs. Pit., W, 34-3)

• 23-of-31 (74.2%), 301 yards, 2 TDs, 0 INTs, 125.9 rating

NFL Rookie of the Week (9/11 vs. Cle., W, 29-10) • 22-of-37 (59.5%), 278 yards, 2 TDs, 0 INTs, 101.0 rating

#### **CAREER HIGHLIGHTS - Cont.**

- Garnered NFC Offensive Player of the Week honors after going 23-of-31 (72.4%) for 301 yards, 2 TDs and a 125.9 passer rating in the 34-3 win vs. Pit. (9/25/16). Became the first Eagles rookie to receive the award since Charlie Garner in 1994 (111 rushing yards, 2 TDs at SF on 10/2/94). Is the only Eagles rookie QB to be named NFC Offensive Player of the Week
- In 2016, became the first Eagle to win multiple Rookie of the Week accolades (three) since Hank Baskett in 2006 (two)
- Was the first Eagles rookie QB to *start* in a season opener (W, 29-10 vs. Cle. on 9/11/16) since Davey O'Brien in 1939 and the first to *play* on opening day since Randall Cunningham in 1985
- Selected by the Eagles with the No. 2-overall pick in the 2016 NFL Draft, becoming the franchise's highest-drafted player since Donovan McNabb in 1999 (also 2nd overall)
- Only five quarterbacks have been chosen by Philadelphia in the first round: Wentz, Donovan McNabb (1999), John Reaves (1972), Frank Tripucka (1949) and Davey O'Brien (1939)
- Since 1971, only seven non-FBS QBs have been first-round draft choices: Wentz (North Dakota State, 2nd, 2016), Joe Flacco (Delaware, 18th, 2008), Steve McNair (Alcorn State, 3rd, 1995), Ken O'Brien (UC Davis, 24th, 1983), Phil Simms (Morehead State, 7th, 1979), Doug Williams (Grambling State, 17th, 1978) and Dan Pastorini (Santa Clara, 3rd, 1971)

# 11 QB | CARSON WENTZ

#### 2016 HIGHLIGHTS

- Set a team and all-time rookie record with 379 completions. Also posted Eagles rookie records in pass attempts (607), passing yards (3,782), completion percentage (62.4%), passing TDs (16) and passer rating (79.3)
- Became the first Eagles QB to start all 16 regular-season games since Donovan McNabb in 2008. Since 1978, only three QBs have started every contest in a season for the Eagles: Wentz (2016), McNabb (2000-01, 2003, 2008), Randall Cunningham (1988-90) and Ron Jaworski (1978-81, 1983)
- Produced the 4th-most passing yards (3,782) in single-season team history, trailing only Donovan McNabb in 2008 (3,916) and 2004 (3,875) and Randall Cunningham in 1988 (3,808). His 3,782 passing yards were the 4th-highest total by a rookie in NFL history, behind Andrew Luck in 2012 (4,374), Cam Newton in 2011 (4,051) and Jameis Winston in 2015 (4,042)
- Registered four 300+ yard games in 2016, the most ever by an Eagles rookie and tied for the 4th-most by any QB in singleseason team history, behind Sam Bradford in 2015 (five), Sonny Jurgensen in 1961 (5) and Donovan McNabb in 2004 (5)
- Finished with a 62.4% (379-of-607) completion percentage, the 3rd-highest mark by a rookie in NFL history, trailing only Dak Prescott in 2016 (67.8%) and Teddy Bridgewater in 2014 (64.4%) (min. 300 attempts)
- Posted 245 yards, 2 TDs and 0 INTs on 27-of-43 (62.8%) passing en route to a 27-13 victory in the season finale vs. Dal. (1/1). Combined to complete 59-of-86 (68.6%) passes for 447 yards, 3 TDs, 0 INTs and a 92.5 passer rating in his first two career games against the Cowboys
- Produced 314 yards, 1 TD and 1 INT while completing 69.6% (32-of-46) of his passes for an 86.7 rating vs. Was. (12/12). Became the first rookie in NFL history with 30+ completions and 300+ passing yards in consecutive games
- Completed 24-of-36 (66.7%) passes for 254 yards vs. GB (11/28). Finished with a career-high 33 rushing yards on 4 attempts (8.3 avg.), including a career-long 17-yard scramble
- Engineered the first fourth-quarter comeback of his NFL career in the 24-15 victory vs. Atl. (11/13), completing 25-of-36 (69.4%) passes for 231 yards and 12 first downs
- Registered career highs in pass attempts (47) and passing yards (364) at NYG (11/6). His 364 passing yards were the 2nd-most ever recorded by an Eagles rookie (Nick Foles 381 yards at TB on 12/9/12)
- Finished 32-of-43 (74.4%) for 202 yards, 1 TD, 0 INTs and a 91.4 passer rating at Dal. (10/31). Tied Nick Foles (twice in 2012) for the Eagles' single-game rookie completion record
- According to *ESPN Stats & Info*, became the fourth rookie starting QB since the 1970 NFL merger to beat a team that was 5-0 or better (W, 21-10 vs. Min. on 10/23), joining Mark Sanchez (2009), Ben Roethlisberger (2004) and Phil Simms (1979)
- Earned NFL Rookie of the Week honors after producing career highs in both completions (25) and completion percentage (75.8%) on 33 attempts and finishing with 238 yards and a 102.8 passer rating at Det. (10/9)
- Was named NFL Offensive Rookie of the Month for September after completing 66-of-102 (64.7%) passes for 769 yards (256.3 ypg), 5 TDs, 0 INTs and a 103.8 passer rating and helping guide the Eagles to an undefeated 3-0 record. Is the only player in franchise history to earn the award

#### MULTI-TOUCHDOWN GAMES (5)

	MOETT TOCOTIDOWN CAMES (5)				
Date	Date Opponent				
1/1/17	vs. Dallas Cowboys (W, 27-13)	2			
11/20/16	11/20/16 at Seattle Seahawks (L, 15-26)				
10/9/16	at Detroit Lions (L, 23-24)	2			
9/25/16	vs. Pittsburgh Steelers (W, 34-3)	2			
9/11/16	vs. Cleveland Browns (W, 29-10)	2			

	300+ YARD GAMES (4)	
Date	Opponent	Yards
11/6/16	at New York Giants (L, 23-28)	364
12/11/16	vs. Washington Redskins (L, 22-27)	314
12/4/16	at Cincinnati Bengals (L, 14-32)	308
9/25/16	vs. Pittsburgh Steelers (W, 34-3)	301

	100+ RATING GAMES (3)	
Date	Opponent	Rating
9/25/16	vs. Pittsburgh Steelers (W, 34-3)	125.9
10/9/16	at Detroit Lions (L, 23-24)	102.8
9/11/16	vs. Cleveland Browns (W, 29-10)	101.0

	CAREER	HIGHS
Pass Attempts	60	12/4/16 at Cin.
Completions	36	12/4/16 at Cin.
Passing Yards	364	11/6/16 vs. NYG
Yards/Attempt	9.7	9/25/16 vs. Pit.
Passing Long	73t	9/25/16 vs. Pit.
Passing TDs	2	4x, last: 11/20/16 at Sea.
Completion %	75.8	10/9/16 at Det.
Passer Rating	125.9	9/25/16 vs. Pit.
Rush Attempts	6	9/19/16 at Chi.
Rushing Yards	33	11/28/16 vs. GB
Rushing Long	17	11/28/16 vs. GB
Rushing TDs	1	2x, last: 12/18/16 at Bal.

- Garnered NFC Offensive Player of the Week and NFL Rookie of the Week honors for Week 3 after going 23-of-31 (72.4%) for 301 yards, 2 TDs and a 125.9 passer rating in the 34-3 win vs. Pit. (9/25). Became the first Eagles rookie to be named NFC Offensive Player of the Week since Charlie Garner in 1994 (111 rushing yards, 2 TDs in 40-8 victory at SF on 10/2/94). Is the only Eagles rookie QB to be named NFC Offensive Player of the Week. Became the first Eagles player to win multiple NFL Rookie of the Week accolades since Hank Baskett in 2006
- With his 301-yard performance against the Steelers, joined Nick Foles (twice, 2012) as the only rookie QBs in franchise history to post 300+ passing yards in a single game. His 125.9 passer rating vs. Pit. was the highest single-game mark ever recorded by an Eagles rookie (min. 20 attempts)



# 61 C/G STEFEN WISNIEWSKI

#### Height: 6-3 Weight: 205

Weight: 305 Date Of Birth: March 22, 1989 Hometown: Pittsburgh, PA HS: Central Catholic (Pittsburgh, PA) College: Penn State NFL Experience: 6th Year Acquired: FA (Jax) 2016 Draft Pick: D2-11 (48th overall) by Oakland

VITALS

Originally a 2nd-round draft pick of the Oakland Raiders in 2011, Stefen Wisniewski (pronounced STEF-in wiz-NEW-skee) signed with the Eagles as a free agent during the 2016 offseason after spending the 2015 season with the Jacksonville Jaguars. A versatile lineman out of Penn State, Wisniewski has started all 83 of his 93 games in the NFL, opening 21 contests at LG and 62 games at C.

#### 2016 HIGHLIGHTS

• Made his first start with the Eagles at NYG (11/6), playing LG. Marked the first time he started at LG since 2011 with the Raiders

#### BIRDSEED

- His father, Leo Wisniewski, was selected by the Baltimore Colts with the 1st pick in the 2nd round of the 1982 NFL Draft (28th overall) and played NT in the league for three seasons (1982-1984). Leo played in 36 games for the Colts and compiled 14.5 sacks, including a career-high 7 in 1984, the first year the Colts played in Indianapolis. Like Stefen, Leo played collegiately at Penn State where he earned three letters for the Nittany Lions and served as a team captain as a senior in 1981
- The NFL ties do not stop with Stefen's father, as his uncle, Steve Wisniewski, was an eight-time Pro Bowler and two-time first-team all-pro as a guard for the Raiders from 1989-1991. Seven years after his older brother Leo was selected with the 1st pick of the 2nd round, Steve also became the 1st pick of the 2nd round (29th overall) when he was selected by the Dallas Cowboys in the 1989 NFL Draft. Cowboys rookie head coach Jimmy Johnson immediately traded Steve to the Raiders in exchange for 2nd-round, 3rd-round and 5th-round selections, one of which (2nd round, 39th overall) he used to select current FOX analyst and former FB Daryl Johnston. Like brother Leo and nephew Stefen, Steve played collegiately at Penn State

#### WISNIEWSKI'S CAREER SERVICE

	Regular Season					
Year	Team	GP/GS				
2011	Oakland	16/16				
2012	Oakland	15/15				
2013	Oakland	14/14				
2014	Oakland	16/16				
2015	Jacksonville	16/16				
2016	Philadelphia	16/6				
Totals		93/83				
Starts b	y position: 2011: 15 at LG, 1 at (	С;				
<b>2012:</b> 15	5 at C; <b>2013:</b> 14 at C; <b>2014:</b> 16 at	С;				
<b>2015:</b> 16	at C; <b>2016:</b> 6 at LG					
First NFL game: 9/12/11 at Den.						
First NFL start: 9/12/11 at Den.						

# DID YOU KNOW?

After signing with the Eagles in the 2016 offseason, Wisniewski returns to his home state of Pennsylvania, where he spent the majority of his early football career. A native of Pittsburgh, PA, he was a two-time 1st-team all-state selection at Central Catholic (PA) High School. Wisniewski went on to play collegiately at Penn State, where he earned four letters for the Nittany Lions and was named first-team All-American as a senior in 2010.

## THREE-STEP DROP

Biggest influence on his life/career: His father, Leo, who also played at Penn State and was selected by the Baltimore Colts in 1982 NFL Draft Favorite all-time offensive lineman: His uncle, Steve, who was an eighttime Pro Bowler and two-time All-Pro selection at guard with the Los Angeles/Oakland Raiders from 1989-2001

Best player he's lined up against: Chiefs NT Dontari Poe

Best part of being an offensive lineman: "It's the strongest community – genuinely a unit. There's a real camaraderie on the O-line"

Most challenging aspect of the offensive line: "It's an unnatural position. When you pass block, you're moving backward trying to stop someone coming at you at full force. It takes a lot of training to overcome that"

Position he'd play other than offensive line: Defensive end

**PHILADELPHIA 29, CLEVELAND 10** SUNDAY, SEPTEMBER 11, 2016 - LINCOLN FINANCIAL FIELD

The Philadelphia Eagles began a new chapter in their storied history on Sunday, September 11, 2016, with **Eagles Head Coach** 



**Doug Pederson** taking over the sidelines for his first regularseason game and rookie **QB Carson Wentz** stepping into the spotlight as the team's starter under center.

It didn't take long for Wentz to win over the home crowd at Lincoln Financial Field, as the rookie quarterback jumped out of the gates and led a nine-play, 75yard touchdown drive on the team's opening possession of the 2016 season. During the march, Wentz completed 4-of-5 passes for 57 yards and capped the drive with a

perfectly lofted, 19-yard pass to **WR Jordan Matthews** in the left corner of the end zone for the first touchdown of his career.

The Eagles new-look, 4-3 defense stifled **Browns QB Robert Griffin III** and the Cleveland offense for the remainder of the first quarter. After the Birds forced three-straight three-and-outs, Eagles **K Caleb Sturgis** connected on a 22-yard field goal to put Philadelphia up 10-0.

The Browns managed to get their offense in gear on its first possession of the second quarter, as Griffin hit **WR Terrelle Pryor Sr.** for a 44-yard gain to move Cleveland inside the Eagles 10. A pass interference penalty in the end zone on Eagles **S Malcolm Jenkins** allowed Browns **RB Isaiah Crowell** to punch the ball in from the 2-yard line and cut the Eagles' lead to 10-7.

Despite giving up a score, the Eagles defense responded on Cleveland's next possession as **S Rodney McLeod**, who was signed as a free agent in

the 2016 offseason, picked off Griffin and returned the ball to Wentz and the Eagles offense with just under four minutes remaining in the half.

Following the pick, Sturgis connected on a 38-yard field goal to give the Eagles a 13-7 lead.




Cleveland added a field goal on their first drive of the second half, but an errant snap out of the end zone on their next possession resulted in an Eagles safety and made the score 15-10 Philly.

Wentz took advantage of the momentum generated from the safety and threw a 35-yard touchdown to **WR Nelson Agholor** on the Eagles' next drive.

The defense closed out the win by keeping Cleveland off the board for the remainder of the game and <u>Eagles **RB Ryan Mathews**</u>

EAGLES INDIVIDUAL STATISTICS
<b>RUSHING:</b> R. Mathews 22-77-1TD, K. Barner 4-42, D. Sproles 5-12, C. Wentz 2-1, W. Smallwood 1-1
RECEIVING: J. Matthews 7-114-1TD, Z. Ertz 6-58, N. Agholor 4-57- 1TD, D. Sproles 2-24, D. Green-Beckham 2-14, B. Celek 1-11
<b>PASSING:</b> C. Wentz 22-37-278-2TDs-0
INTERCEPTIONS: R. McLeod 1-5
SACKS: C. Barwin 1.0, F. Cox 1.0, B. Graham 1.0
FIELD GOALS: C. Sturgis (46WR, 22G, 38G)



SCORING RECAP											
	1st 2nd 3rd 4th Pts										
Cleveland	0	7	3	0	10						
Philadelphia	7	6	9	7	29						
Phi - J. Matthews, 19	bass fro	m Wentz	z (Sturgi	s) (9-75,	5:10)						
<b>Phi -</b> C. Sturgis, 22 FG (5-31, 2:14)											
Cle - I. Crowell, 2 run	(Murray	) (7-75, 3	3:19)								
Phi - C. Sturgis, 38 FG	(11-60,	3:16)									
<b>Cle -</b> P. Murray, 35 FG	(5-58, 1	:03)									
<b>Phi -</b> C. Erving fumble out of bounds in end zone for a Safety											
Phi - N. Agholor, 35 pass from Wentz (Sturgis) (9-73, 4:32)											
Phi - R. Mathews, 1 ru	n (Sturg	is) (5-15	5, 2:24)		<b>Phi -</b> R. Mathews, 1 run (Sturgis) (5-15, 2:24)						

٦	EAM STATISTICS							
CLEVELAND PHILADELPHIA								
First Downs	14	23						
Net Yards Gained	288	403						
Rushes/Yards	21/120	34/133						
Net Yards Passing	168	270						
Att/Comp/INT	26/12/1	37/22/0						
Sacked/Yards Lost	3/22	2/8						
Punts/Average	5/50.2	6/49.2						
Fumbles/Lost	2/0	2/0						
Penalties/Yards	5/15	7/46						
Time of Possession	20:40	39:20						
3rd-Down Efficiency	2/10	5/15						
Turnover Ratio	-1	+1						

<u>punctuated the victory with a 1-yard touchdown at the end of the</u> <u>fourth quarter</u> to bring the final score to 29-10.

**Notes:** Wentz's 278 passing yards were the most by an Eagles rookie QB in his first career start since at least 1960...Pederson became the first Eagles head coach to win his first home game with the team since Dick Vermeil on 9/19/76 vs. N.Y. Giants at Veterans Stadium (W, 20-7).

Weather: Partly Cloudy, 85 Wind: WNW 14 mph Surface: Grass Time: 2:59

BROWNS INDIVIDUAL STATISTICS
RUSHING: I. Crowell 12-62-1TD, R. Griffin 5-37, D. Johnson 3-22, A. Hawkins 11
<b>RECEIVING:</b> T. Pryor 3-68, D. Johnson 3-28, C. Coleman 2-69, I. Crowell 2-16, M. Johnson 2-9
PASSING: R. Griffin 12-26-190-0TDs-1
INTERCEPTIONS: None
SACKS: C. Kirksey 1.0, C. Nassib 1.0
FIELD GOALS: P. Murray (35G)



## PHILADELPHIA 29, CHICAGO 14 MONDAY, SEPTEMBER 19, 2016 - SOLDIER FIELD

The Eagles kicked off their 2016 road schedule when they traveled to Chicago to face the Bears on *Monday Night Football*.



Philadelphia's defense set the tone early when Eagles **S Malcolm Jenkins** sacked Bears QB Jay Cutler on the second play from scrimmage, setting up a third-and-20 and an eventual fourth-down punt. Appearing in the second

game of his career, rookie **QB Carson Wentz** came out of the gates strong on the Birds' first possession, completing 8-of-9 attempts to set up a 25-yard field goal by **K Caleb Sturgis**.

On Chicago's next drive, Cutler completed passes of 31 yards (**WR Eddie Royal**) and 22 yards (**WR Alshon Jeffery**) to

move the Bears into the red zone, but the Birds defensed tightened up and forced a field goal attempt which Chicago **K Connor Barth** clanked off the left upright.

Despite the missed field goal, the Bears were able to take a 7-3 lead on their next possession, as **RB Jeremy Langford** capped a six-play, 65-yard drive with a 1-yard touchdown.

Langford's touchdown proved to be the last offensive score for the home team, as the Eagles defense put a stranglehold on the Bears offense for the remainder of the game.

Following Chicago's touchdown, Sturgis hit two field goals to close out the first half (29 and 53 yards), propelling the visitors to a 9-7 halftime lead.

After the teams traded numerous possessions to start the second half, Philadelphia broke the game wide open at the end of the third quarter. Taking over at his own 32, Wentz completed

a 22-yard pass to **WR Jordan Matthews** to spark an eightplay, 68-yard drive, which was punctuated by a <u>3-yard rushing</u> touchdown by **RB Ryan Mathews**.

Moments after Mathews' touchdown gave Philly a 16-7 lead, the Eagles offense received



another scoring opportunity courtesy of Eagles LB Nigel Bradham.

On Chicago's next play from scrimmage, Bradham picked off a Cutler pass and returned the interception to the Bears 2-yard line. Wentz immediately hit **TE Trey Burton** for a touchdown and although Sturgis missed the ensuing extra point, the Eagles found themselves with a comfortable 22-7 advantage.

The Bears fumbled on their next possession, setting up the Eagles' third touchdown of the night: a 1-yard run by Mathews.

#### EAGLES INDIVIDUAL STATISTICS

RUSHING: D. Sproles 12-40, R. Mathews 9-32-2TDs, W. Smallwood 2-16, C. Wentz 6-10, K. Barner 2-2, J. Huff 1-0

**RECEIVING:** J. Matthews 6-71, T. Burton 5-49-1TD, N. Agholor 4-42, D. Green-Beckham 2-18, D. Sproles 2-8, R. Mathews 1-3, J. Huff 1--1

**PASSING:** C. Wentz 21-34-190-1TD-0

INTERCEPTIONS: N. Bradham 1-28

SACKS: B. Graham 1.0, M. Jenkins 1.0, D. Vaeao 1.0

FIELD GOALS: C. Sturgis (25G, 29G, 53G)



SCORING RECAP						
	1st 2nd 3rd 4th Pts					
Philadelphia	3	6	13	7	29	
Chicago	0	7	0	7	14	
Phi - C. Sturgis, 25 FG	(13-47,	7:26)				
<b>Chi -</b> J. Langford, 1 run (Barth) (6-65, 3:44)						
Phi - C. Sturgis, 29 FG (11-77, 5:11)						
Phi - C. Sturgis, 53 FG (8-38, 1:35)						
<b>Phi -</b> R. Mathews, 3 run (Sturgis) (8-68, 4:31)						
Phi - T. Burton, 2 pass from Wentz (kick failed, hlu) (1-2, 0:04)						
<b>Phi -</b> R. Mathews, 1 run (Sturgis) (6-46, 3:05)						
Chi - E. Royal, 65 punt return (Barth)						

TEAM STATISTICS				
	PHILADELPHIA	CHICAGO		
First Downs	21	16		
Net Yards Gained	280	284		
Rushes/Yards	32/100	18/64		
Net Yards Passing	180	220		
Att/Comp/INT	34/21/0	29/21/1		
Sacked/Yards Lost	2/10	3/15		
Punts/Average	5/43.6	4/37.8		
Fumbles/Lost	0/0	2/2		
Penalties/Yards	5/34	7/60		
Time of Possession	36:05	23:55		
3rd-Down Efficiency	3/15	4/10		
Turnover Ratio	+3	-3		

Chicago managed to score its second touchdown of the night on a 65-yard punt return by Royal, but the Eagles' lead proved to be too much for the home team.

**Notes:** Doug Pederson became the first Eagles head coach in the Super Bowl Era to win his first two games with the team. The last Philadelphia head coach to accomplish the feat was Nick Skorich in 1961.

Weather: Mostly Cloudy, 84 Wind: SW 5 mph Surface: Grass Time: 3:02

BEARS INDIVIDUAL STATISTICS
<b>RUSHING:</b> J. Langford 11-28-1TD, J. Howard 3-22, K. White 1-9, K. Carey 2-3, P. Lasike 1-2
<b>RECEIVING:</b> A. Jeffery 5-96, E. Royal 4-52, K. White 4-36, Z. Miller 4-33, J. Howard 2-9, J. Langford 1-6, K. Carey 1-3
PASSING: J. Cutler 12-17-157-0TDs-0, B. Hoyer 9-12-78-0TDs-0
INTERCEPTIONS: None
SACKS: S. Acho 1.0, W. Young 1.0
FIELD GOALS: C. Barth (31LU)

## **PHILADELPHIA 34, PITTSBURGH 3** SUNDAY, SEPTEMBER 25, 2016 - LINCOLN FINANCIAL FIELD

Following a *Monday Night Football* road win in Week 2 at Chicago, the Eagles returned to Lincoln Financial Field to face the



Pittsburgh Steelers in Week 3. Despite the quick turnaround that comes from playing on a Monday night, the Birds got off to a fast start against their Western Pennsylvania counterparts.

Steelers **QB Ben Roethlisberger** led Pittsburgh into the red zone on the game's opening possession; however, the Eagles were able to keep Pittsburgh off the board when **DT Bennie Logan** burst through the Steelers line to block a 36-yard field goal attempt by **K Chris Boswell**.

Following the block, Eagles QB Carson Wentz hit TE Brent Celek for 22 yards and RB Darren Sproles for 40 yards on back-to-back plays to move the Eagles inside the Pittsburgh 15-yard line and set up a 29-yard field goal by K Caleb Sturgis.

The Eagles defense forced a quick punt on the Steelers' ensuing possession to return the ball to the Philadelphia offense and help set up the Birds' longest touchdown drive of the season.

Taking over at his own 18, Wentz directed a 12-play, 82-yard drive and gave Philadelphia a 10-0 lead when he <u>connected with</u> **WR Jordan Matthews** for a 12-yard touchdown.

Both teams traded field goals to close out the second quarter, with Boswell connecting from 40 yards and Sturgis hitting his second kick of the contest (38 yards) to make the score 13-3 at halftime.

The Eagles received the ball to start the second half and needed just three plays to add to their lead. Facing a thirdand-8 on his own 27. Wentz stepped up in the pocket, scrambled to his right and lofted a perfect pass down the right sideline to Sproles. The



veteran running back adjusted his route, hauled in the pass and weaved his way to the end zone for a 73-yard score.

Sproles' touchdown gave the home team a 20-3 lead and allowed the Birds' defense to help close out the game.

Down by 17 points, Pittsburgh elected to go for it on fourthand-5 from the Philadelphia 33 and Eagles **S Malcolm Jenkins** broke up a pass intended for Steelers **WR Antonio Brown**. The stop led to yet another Eagles' scoring drive, as rookie <u>RB Wendell</u> <u>Smallwood scored the first touchdown of his career to give the</u> <u>Eagles a 27-3 lead</u>.

#### EAGLES INDIVIDUAL STATISTICS RUSHING: W. Smallwood 17-79-1TD, K. Barner 8-42-1TD, C. Wentz 1-10, D. Sproles 2--1, R. Mathews 2--5 RECEIVING: D. Sproles 6-128-1TD, J. Huff 4-20, B. Celek 3-61,

D. Green-Beckham 3-33, N. Agholor 3-21, T. Burton 2-19, J. Matthews 2-19-1TD

**PASSING:** C. Wentz 23-31-301-2TDs-0

INTERCEPTIONS: R. McLeod 1-0

**SACKS:** F. Cox 2.0, B. Graham 1.0, B. Logan 1.0

FIELD GOALS: C. Sturgis (29G, 38G)



SCORING RECAP						
1st 2nd 3rd 4th Pts						
Pittsburgh	0	3	0	0	3	
Philadelphia	3	10	21	0	34	
Phi - C. Sturgis, 29 FG (7-63, 3:20)						
Phi - J. Matthews, 12 pass from Wentz (Sturgis) (12-82, 6:06)						
Pit - C. Boswell, 40 FG (8-61, 4:24)						
<b>Phi -</b> C. Sturgis, 38 FG (10-58, 5:15)						
Phi - D. Sproles, 73 pass from Wentz (Sturgis) (3-75, 2:06)						
<b>Phi -</b> W. Smallwood, 1 run (Sturgis) (7-67, 4:58)						
<b>Phi -</b> K. Barner, 8 run (Sturgis) (3-41, 1:24)						

TEAM STATISTICS				
	PITTSBURGH	PHILADELPHIA		
First Downs	15	25		
Net Yards Gained	251	426		
Rushes/Yards	10/29	30/125		
Net Yards Passing	222	301		
Att/Comp/INT	44/24/1	31/23/0		
Sacked/Yards Lost	4/35	0/0		
Punts/Average	3/55.0	4/41.3		
Fumbles/Lost	2/1	1/0		
Penalties/Yards	7/77	10/99		
Time of Possession	25:04	34:56		
3rd-Down Efficiency	4/11	4/10		
Turnover Ratio	-2	+2		

The Birds' defense continued its dominating performance on Pittsburgh's next drive, as <u>DT Fletcher Cox recorded his second</u> sack of Roethlisberger and forced a fumble that was picked up by <u>DE Brandon Graham</u> and returned to the Steelers 41.

The Eagles offense capitalized on the turnover when **RB** Kenjon Barner scored his first career touchdown on an 8-yard run to make the final score 34-3.

The win improved the Eagles' record to 3-0 heading into the bye week.

Weather: Sunny, 73 Wind: NNE 7 mph Surface: Grass Time: 2:56

STEELERS INDIVIDUAL STATISTICS
<b>RUSHING:</b> D. Williams 8-21, B. Roethlisberger 1-7, D. Richardson 1-1
<b>RECEIVING:</b> A. Brown 12-140, D. Williams 4-23, S. Coates 3-50, E. Rogers 2-32, J. James 2-10, M. Wheaton 1-2
PASSING: B. Roethlisberger 24-44-257-0TDs-1
INTERCEPTIONS: None
SACKS: None
FIELD GOALS: C. Boswell (36B, 40G)

# PHILADELPHIA 23, DETROIT 24

SUNDAY, OCTOBER 9, 2016 - FORD FIELD

The Birds got off to a slow start in their first game back from

the bye, as Lions **QB Matthew Stafford** guided the home team down the field on the game's opening possession and gave Detroit a 7-0 lead when he connected with **RB Theo Riddick** on a 1-yard touchdown pass.

After a quick stop by the Lions defense, Stafford went back to work and engineered a nine-play, 80-yard drive, which was capped yet again by a receiving touchdown from Riddick (17 yards).

With Philadelphia in need of a spark to stop the Lions' offensive surge, Eagles

rookie **QB Carson Wentz** put together a nine-play, 75-yard drive that featured five Philadelphia first downs and five plays of 10-plus yards. The Birds cut their deficit to 14-7 when **RB Ryan Mathews** caught a 1-yard touchdown from Wentz.

Despite the brief swing in momentum, the Lions offense continued to roll on its next possession, as Stafford drove the home team deep into Eagles territory once again and **WR Marvin Jones** gave Detroit a 21-7 lead on a 1-yard touchdown catch with 3:08 left in the first half.

Eagles **K Caleb Sturgis** hit a 50-yard field goal as time expired in the half to make the score 21-10 at the break.



The Eagles jumped out to a fast start in the third quarter, as Wentz hit WR Nelson Agholor for 18 yards, Mathews for 17 yards and WR Dorial Green-Beckham for 26 yards to move the Eagles down to the Lions 3. Two plays later, Wentz found WR

Josh Huff over the middle for a 1-yard touchdown to make the score 21-17.

The Eagles defense returned to its dominant form in the second half and on Detroit's first drive of the half, <u>Eagles LB Nigel</u> <u>Bradham scooped up a Stafford fumble at the Lions 16</u> and Sturgis hit another field goal to make the score 21-20.

After the Birds forced Detroit to punt on back-to-back possessions, Sturgis finished a fourth-quarter drive with a 49yard field goal to give the Eagles a 23-21 lead with less than seven minutes remaining in regulation.

The Philly defense forced another three-and-out on Detroit's next possession, but the Birds offense was unable to seal the game when Mathews fumbled on third-and-2 and the Lions

EAGLES INDIVIDUAL STATISTICS
<b>RUSHING:</b> D. Sproles 5-45, R. Mathews 11-42, C. Wentz 2-14, J. Huff 2-10, N. Agholor 1-5
<b>RECEIVING:</b> R. Mathews 5-33-1TD, J. Matthews 4-65, D. Sproles 4-23, D. Green-Beckham 3-43, Z. Ertz 3-37, J. Huff 3-5-1TD, N. Agholor 2-27, T. Burton 1-5
<b>PASSING:</b> C. Wentz 25-33-238-2TDs-1
INTERCEPTIONS: None
SACKS: F. Cox 1.0, V. Curry 1.0, B. Logan 1.0, TEAM 1.0
FIELD GOALS: C. Sturgis (50G, 33G, 49G)





SCORING RECAP						
1st 2nd 3rd 4th Pts						
Philadelphia	0	10	10	3	23	
Detroit	14	7	0	3	24	
Det - T. Riddick, 1 pas	s from S	Stafford	(Prater)	(11-75,	5:23)	
Det - T. Riddick, 17 pass from Stafford (Prater) (9-80, 5:09)						
Phi - R. Mathews, 1 pass from Wentz (Sturgis) (9-75, 5:32)						
Det - M. Jones, 1 pass from Stafford (Prater) (12-75, 7:13)						
<b>Phi -</b> C. Sturgis, 50 FG (11-43, 3:08)						
Phi - J. Huff, 1 pass from Wentz (Sturgis) (9-75, 5:42)						
<b>Phi -</b> C. Sturgis, 33 FG (4-2, 1:00)						
<b>Phi -</b> C. Sturgis, 49 FG (11-49, 5:21)						
<b>Det -</b> M. Prater, 29 FG (7-34, 1:06)						

TEAM STATISTICS				
	PHILADELPHIA	DETROIT		
First Downs	18	21		
Net Yards Gained	346	244		
Rushes/Yards	21/116	27/80		
Net Yards Passing	230	164		
Att/Comp/INT	33/25/1	25/19/0		
Sacked/Yards Lost	3/8	4/16		
Punts/Average	2/38.0	3/53.0		
Fumbles/Lost	2/1	1/1		
Penalties/Yards	14/111	2/18		
Time of Possession	29:36	30:24		
3rd-Down Efficiency	5/11	3/9		
Turnover Ratio	-1	+1		

recovered the loose ball at the Eagles 45. A few plays later, Lions **K Matt Prater** hit a 29-yard field goal to give Detroit a 24-23 lead with 1:28 left in the game.

The Eagles attempted to put together a game-winning drive, but Wentz was intercepted by Lions **CB Darius Slay** on the drive's opening play.

Weather: Indoors Wind: None Surface: Field Turf	<b>Time:</b> 3:04
---	-------------------

LIONS INDIVIDUAL STATISTICS
RUSHING: T. Riddick 11-49, M. Stafford 6-16, Z. Zenner 7-9, G. Tate 3-6
<b>RECEIVING:</b> T. Riddick 6-33-2TDs, A. Boldin 4-48, M. Jones 4-37-1TD, G. Tate 3-39, Z. Zenner 2-23
PASSING: M. Stafford 19-25-180-3TDs-0
INTERCEPTIONS: D. Slay 1-11
SACKS: A. Bryant 1.0, A. Robinson 1.0, D. Taylor 1.0
FIELD GOALS: M. Prater (29G)

PHILADELPHIA 20, WASHINGTON 27

SUNDAY, OCTOBER 16, 2016 - FEDEXFIELD



Following their first loss of the season at Detroit,

Philadelphia opened its 2016 NFC East slate with a Week 6 road contest at Wasington.

For the second straight week, the Eagles fell behind 14-0 and were forced to dig themselves out of an early hole.

The scoring began when Redskins QB Kirk Cousins directed touchdown drives on back-to-back possessions to end the first quarter and start the second quarter. Cousins capped both of those drives with touchdown passes, first to WR Jamison Crowder and then to TE Vernon Davis.



Once again faced with the task of playing from behind, the Birds received two second-quarter scores from their defense and special teams to put them back in the game.

Following Davis' touchdown, which gave Washington its 14-0 lead, Eagles rookie RB Wendell Smallwood took the ensuing kickoff to the house for an 86-yard touchdown.

Feeding off the energy provided by the special teams unit, the Eagles defense provided another spark on the Redskins' next possession. On first-and-10 from the Philadelphia 38, Cousins targeted Davis over the middle, but Eagles S Malcolm Jenkins

undercut the route, picked off Cousins and dashed down the sideline for a 64yard touchdown.

With the game knotted at 14-14, Washington restored its lead just before halftime when **RB Matt Jones** plunged into the end zone from 1 yard out to give

the Redskins a 21-14 advantage.

Washington reached the red zone on the opening drive of the second half, but was forced to settle for a 32-yard field goal by K Dustin Hopkins.

With the Eagles trailing 24-14 entering the fourth quarter, Eagles **QB Carson Wentz** moved Philadelphia into scoring position when he connected with WR Jordan Matthews on a 54-yard pass. Three plays later, K Caleb Sturgis hit a 38-yard field goal to cut Washington's lead to 24-17.

Both teams traded field goals on their next possessions, with Sturgis connecting on a 28-yard kick to make it a one-score game with just over five minutes remaining in regulation.

The Birds defense immediately forced a three-and-out and returned the ball to its offense with four minutes left in the contest.

RUSHING: R. K. Barner 2-

**RECEIVING:** J 1-23, Z. Ertz 1

PASSING: C.

INTERCEPTIC

SACKS: None

**FIELD GOALS** 



SCORING RECAP						
1st 2nd 3rd 4th Pts						
Philadelphia	0	14	0	6	20	
Washington	7	14	3	3	27	
Was - J. Crowder, 16 p	ass fror	n Cousiı	ns (Hopk	(3-1	71, 1:31)	
Was - V. Davis, 13 pass from Cousins (Hopkins) (9-90, 5:51)						
Phi - W. Smallwood, 86 kickoff return (Sturgis)						
Phi - M. Jenkins, 64 interception return (Sturgis)						
<b>Was -</b> M. Jones, 1 run (Hopkins) (13-75, 3:49)						
<b>Was -</b> D. Hopkins, 32 FG (12-65, 6:20)						
Phi - C. Sturgis, 38 FG (9-70, 3:50)						
<b>Was -</b> D. Hopkins, 50 FG (7-58, 3:13)						
Phi - C. Sturgis, 28 FG (8-69, 4:23)						

TEAM STATISTICS					
PHILADELPHIA WASHINGTON					
First Downs	12	26			
Net Yards Gained	239	493			
Rushes/Yards	21/94	33/230			
Net Yards Passing	145	263			
Att/Comp/INT	22/11/0	34/18/1			
Sacked/Yards Lost	5/34	0/0			
Punts/Average	6/44.3	4/52.8			
Fumbles/Lost	0/0	0/0			
Penalties/Yards	13/114	9/75			
Time of Possession	25:47	34:13			
3rd-Down Efficiency	4/12	7/13			
Turnover Ratio	+1	-1			

Taking over at his own 30, Wentz drove the Eagles as far as the Redskins 42-yard line, but back-to-back sacks on second and third down forced the Eagles to punt the ball away.

From there, Washington's offense was able to gain one final first down and run out the clock to secure a 27-20 victory.

Weather: Sunny, 69 Wind: SSW 13 mph Surface: Grass **Time:** 3:09

EAGLES INDIVIDUAL STATISTICS	REDSKINS INDIVIDUAL STATISTICS
. Mathews 9-60, D. Sproles 4-20, W. Smallwood 4-6, -6, C. Wentz 2-2	<b>RUSHING:</b> M. Jones 16-135-1TD, R. Kelley 5-59, C. Thompson 9-37, K. Cousins 2-8, J. Crowder 19
J. Matthews 3-75, N. Agholor 3-34, D. Green-Beckham 1-22, W. Smallwood 1-14, T. Burton 1-7, D. Sproles 1-4	<b>RECEIVING:</b> P. Garcon 6-77, D. Jackson 4-55, J. Crowder 3-52- 1TD, C. Thompson 3-29, V. Davis 2-50
. Wentz 11-22-179-0TDs-0	PASSING: K. Cousins 18-34-263-2TDs-1
IONS: M. Jenkins 1-64-1TD	INTERCEPTIONS: None
e	SACKS: R. Kerrigan 2.5, R. Jean Francois 1.0, W. Blackmon 0.5,
<b>S:</b> C. Sturgis (38G, 28G)	T. Murphy 0.5, P. Smith 0.5
	FIELD GOALS: D. Hopkins (32G, 50G)

Jenkins

PHILADELPHIA 21, MINNESOTA 10 SUNDAY, OCTOBER 23, 2016 - LINCOLN FINANCIAL FIELD

After nearly a month since their last home game, the Eagles returned to Lincoln Financial Field to host the 5-0 Minnesota



Vikings in Week 7. In need of a victory following back-to-back road losses, the Eagles were faced with a tough task, but proved up to the challenge.

The first quarter got off to an unorthodox start, as the two teams combined for five turnovers: three by the home team and two by the visitors.

Backed up inside his own 10, Eagles **QB Carson Wentz** was intercepted by Vikings **S Andrew Sendejo**, and while it initially appeared that Sendejo was headed for the end zone, Eagles **LG Allen** down at the 2 word line

Barbre brought the Vikings safety down at the 2-yard line. Although it may have been overlooked at the time, Barbre's

touchdown-saving tackle proved to be a significant play for the Birds, as <u>Eagles</u> **S Rodney McLeod** picked off Vikings **QB Sam Bradford** three plays later to keep Minnesota off the board.

The two teams exchanged fumble recoveries on their next possesions and Wentz threw his second interception of the day to close out the quarter.

Minnesota got the scoring started in the second quarter when **K Blair Walsh** connected on a 48-yard field goal to give the Vikings a 3-0 lead. However, the Vikings' lead was short lived, as <u>Eagles WR Josh Huff</u> returned the ensuing kickoff 98 yards for a touchdown and Wentz ran the ball in for a 2-point conversion to give the Eagles a 8-3 advantage.

Later in the second quarter, Bradford committed his third

turnover of the game when McLeod sacked the former Eagles quarterback and forced a fumble that was recovered by teammate DT Beau Allen.

Following the fumble recovery, Eagles **K Caleb Sturgis** hit a 35 yard field goal to extend



Philadelphia's lead to 11-3 at the half.

The Eagles defense continued to apply pressure to Bradford and the Minnesota offense in the second half, as **LBs Jordan Hicks** and **Nigel Bradham** notched sacks on back-to-back plays of the Vikings' opening possesion to forced a punt.

Following the punt, Wentz and the offense put together their first touchdown drive of the game: a nine-play, 77-yard drive that

#### EAGLES INDIVIDUAL STATISTICS

4-13, C. Wentz 5-6
RUSHING: R. Mathews 14-56, D. Sproles 3-26, W. Smallwood

**RECEIVING:** J. Huff 4-39, J. Matthews 3-10, D. Sproles 2-23, N. Agholor 2-10, D. Green-Beckham 2-8-1TD, R. Mathews 1-27, Z. Ertz 1-14, B. Celek 1-7

PASSING: C. Wentz 16-28-138-1TD-2

INTERCEPTIONS: R. McLeod 1-0

SACKS: C. Barwin 1.0, N. Bradham 1.0, B. Graham 1.0, J. Hicks 1.0, R. McLeod 1.0, S. Means 1.0

FIELD GOALS: C. Sturgis (35G, 21G)



SCORING RECAP					
1st 2nd 3rd 4th Pts					
0	3	0	7	10	
0	11	7	3	21	
Min - B. Walsh, 48 FG (12-50, 4:57)					
Phi - J. Huff, 98 kickoff return (C. Wentz run)					
Phi - C. Sturgis, 35 FG (10-35, 2:35)					
Phi - D. Green-Beckham, 5 pass from Wentz (Sturgis) (9-77, 5:51)					
<b>Phi -</b> C. Sturgis, 21 FG (9-47, 5:32)					
Min - C. Patterson, 14 pass from Bradford (Walsh) (11-56, 3:56)					
	<b>1st</b> 0 (12-50, 4 f return (10-35, m, 5 pass (9-47, 5	1st         2nd           0         3           0         11           (12-50, 4:57)         3           if return (C. Wen         3           0         11           (10-35, 2:35)         3           m, 5 pass from We         3           (9-47, 5:32)         3	1st         2nd         3rd           0         3         0           0         11         7           (12-50, 4:57)	1st         2nd         3rd         4th           0         3         0         7           0         11         7         3           (12-50, 4:57)	

TEAM STATISTICS					
MINNESOTA PHILADELPHIA					
First Downs	18	15			
Net Yards Gained	282	239			
Rushes/Yards	27/93	26/101			
Net Yards Passing	189	138			
Att/Comp/INT	41/24/1	28/16/2			
Sacked/Yards Lost	6/35	0/0			
Punts/Average	4/45.3	4/50.5			
Fumbles/Lost	5/3	4/2			
Penalties/Yards	7/56	7/53			
Time of Possession	32:08	27:52			
<b>3rd-Down Efficiency</b>	9/19	4/11			
Turnover Ratio	Even	Even			

was capped <u>WR Dorial Green-Beckham's first touchdown grab as</u> an Eagle.

In full control of the contest with an 18-3 lead, the Birds' defense stifled Minnesota on its next two possessions, stoning the Vikings on fourth-and-1 from the Eagles 6 and fourth-and-three on the Vikings 47.

Sturgis added a fourth-quarter field goal and Bradford threw his first touchdown pass of the game with 37 seconds remaining to bring the final score to 21-10.

Weather: Clear, 62 Wind: W 20 mph Surface: Grass Time: 3:09

#### VIKINGS INDIVIDUAL STATISTICS

**RUSHING:** M. Asiata 12-55, J. McKinnon 11-43, Z. Line 2-2, S. Bradford 1--1, R. Hillman 1--6

**RECEIVING:** C. Patterson 7-67-1TD, M. Asiata 6-25, K. Rudolph 5-55, A. Thielen 2-52, S. Diggs 2-18, J. McKinnon 1-5, R. Hillman 1-2

PASSING: S. Bradford 24-41-224-1TD-1

INTERCEPTIONS: A. Sendejo 1-16, X. Rhodes 1-0

SACKS: None

FIELD GOALS: B. Walsh (48G)



# PHILADELPHIA 23, DALLAS 29

SUNDAY, OCTOBER 30, 2016 - AT&T STADIUM

For the second time in th to take on an NFC East foe, as they traveled to Dallas for a Week 8 Sunday Night Football matchup.

Philadelphia opened the scoring on its first possession when **K Caleb Sturgis** connected on a 30-yard kick to give the Eagles a 3-0 lead.

The Cowboys responded immediately, as Dallas rookie **QB Dak Prescott** found **WR Dez Bryant** for a 53-yard gain to the Philadelphia 22 and three plays later rushed into the end zone for a 7-yard touchdown to put the home team up 7-3.

Following an Eagles' three-and-out, the Cowboys extended their lead to 10-3 on a 38-yard field goal by **K Dan Bailey**.

Matthews

Although the Birds were forced to punt once again on their next possession, P Donnie Jones flipped the field position by pinning Dallas at the 5-yard line. The Eagles got the ball back three plays later and took advantage of the short field, as the offense scored <u>it's first touchdown of the day to tie the game at 10-10</u>.

Following the Eagles' score, Dallas quickly moved the ball down the field and reached the Philadelphia 7 with less than minutes two remaining in the half. It appeared that the Cowboys were primed to take a lead heading into



intermission, but **LB Jordan Hicks** stepped in front of a Prescott pass in the end zone for the Eagles' first turnover of the game.

Taking over at his own 20 following the turnover, Wentz led the offense into field goal position and Sturgis hit a career-long 55-yarder as time expired in the half to give Philadelphia a 13-10 advantage.

The Birds added to their lead in the second quarter, when QB **Carson Wentz** capped a 12-play, 69-yard drive with a <u>5-yard</u> touchdown pass to **WR Jordan Matthews** to make the score 20-10.

Bailey hit a field goal to close out the third-quarter scoring and the two clubs traded field goals at the start of the fourth to make the score 23-16.

With just over three minutes remaining in regulation, Prescott hit Bryant for a touchdown to tie the game at 23-23 and ultimately force overtime.

Dallas won the overtime coin toss and sealed the game on the only possesion of the extra frame when Prescott connected with **TE Jason Witten** for the game winning score.

# Witten for the game winning score.EAGLES INDIVIDUAL STATISTICSRUSHING: D. Sproles 15-86, R. Mathews 4-10-1TD, K. Barner3-9, C. Wentz 1--3, W. Smallwood 1--5RECEIVING: J. Matthews 11-65-1TD, D. Green-Beckham 5-55, D.Sproles 5-17, Z. Ertz 4-19, N. Agholor 3-25, J. Huff 1-9, T. Burton1-6, K. Barner 1-5, R. Mathews 1-1PASSING: C. Wentz 32-43-202-1TD-0, J. Huff 0-1-0-0TDs-0INTERCEPTIONS: J. Hicks 1-0SACKS: C. Barwin 1.0, M. Smith 1.0FIELD GOALS: C. Sturgis (30G, 55G, 34G)



SCORING RECAP							
1st 2nd 3rd 4th OT Pts							
Philadelphia         3         10         7         3         0         23							
Dallas	7	3	3	10	6	29	
Phi - C. Sturgis, 3	30 FG (1	)-50, 5:1	1)				
Dal - D. Prescott	, 7 run (l	3ailey) (!	5-75, 1:5	i8)			
Dal - D. Bailey, 3	8 FG (8-	52, 3:20)					
<b>Phi -</b> R. Mathews, 1 run (Sturgis) (9-45, 5:05)							
<b>Phi -</b> C. Sturgis, 55 FG (8-43, 1:26)							
Phi - J. Matthews, 5 pass from Wentz (Sturgis) (12-69, 4:10)							
Dal - D. Bailey, 23 FG (12-70, 5:24)							
<b>Phi -</b> C. Sturgis, 34 FG (6-29, 1:47)							
<b>Dal -</b> D. Bailey, 49 FG (4-5, 1:24)							
Dal - D. Bryant, 22 pass from Prescott (Bailey) (11-90, 3:22)							
Dal - J. Witten, 5 pass from Prescott (12-75, 7:12)							

TEAM STATISTICS				
	PHILADELPHIA	DALLAS		
First Downs	21	26		
Net Yards Gained	291	460		
Rushes/Yards	24/97	34/187		
Net Yards Passing	194	273		
Att/Comp/INT	44/32/0	40/19/1		
Sacked/Yards Lost	3/8	2/14		
Punts/Average	6/44.8	5/44.4		
Fumbles/Lost	4/1	2/0		
Penalties/Yards	5/40	11/84		
Time of Possession	33:15	33:57		
3rd-Down Efficiency	6/15	4/14		
Turnover Ratio	Even	Even		

Weather: Clear skies, 84 Wind: S 5 mph Surface: Artificial Time: 3:29

#### **COWBOYS INDIVIDUAL STATISTICS**

**RUSHING:** E. Elliott 22-96, D. Prescott 7-38-1TD, C. Jones 1-30, L. Whitehead 1-17, A. Morris 3-6

**RECEIVING:** D. Bryant 4-113-1TD, C. Beasley 4-53, E. Elliott 4-52, T. Williams 2-25, J. Witten 2-16-1TD, B. Butler 1-19, G. Swaim 1-8, K. Smith 1-1

PASSING: D. Prescott 19-39-287-2TDs-1, C. Beasley 0-1-0-0TDs-0 INTERCEPTIONS: None

**SACKS:** T. Crawford 1.5, O. Scandrick 1.0, C. Thornton 0.5 **FIELD GOALS:** D. Bailey (386, 236, 496)

#### For the second time in three weeks, the Eagles hit the road e on an NFC East foe, as



# PHILADELPHIA 23, N.Y. GIANTS 28

SUNDAY, NOVEMBER 6, 2016 - METLIFE STADIUM

6

After an overtime loss to the Cowboys at Dallas in Week 8,

the Eagles closed out their NFC East road schedule with a trip to MetLife Stadium in Week 9 to take on the New York Giants.

The Birds got off to a sluggish start, as **QB Carson Went**z threw back-to-back interceptions on Philadelphia's first two possessions, giving Giants **QB Eli Manning** and the New York offense a pair of short fields.

Manning took advantage of the early turnovers, completing touchdown passes to **WRs Odell Beckham Jr.** and **Roger Lewis** to give New

York a 14-0 lead with 9:43 remaining in the first quarter.

Wentz and the offense settled in following the early miscues and quickly moved the ball into New York territory thanks to a 32yard pass to **TE Trey Burton** and 11-yard receptions by Burton and rookie **WR Bryce Treggs**.

Ertz

After the drive stalled inside the 20, **K Caleb Sturgis** hit a 34-yard field goal to get the Birds on the board and make the score 14-3.

The Eagles continued to chip away at the deficit early in the second quarter when Wentz hit Treggs on a 58-yard bomb and **RB** Ryan Mathews ran around left end for an 8-yard touchdown two plays later to make the game 14-10.



However, the Giants responded with a touchdown drive of their own, as Manning led New York on a six-play, 86-yard drive and extended the home team's lead to 21-10 on Beckham's second touchdown reception of the afternoon.

The Eagles continued to fight back after the half and cut New York's lead to 21-17 when **RB Kenjon Barner** notched a 3-yard rushing touchdown on the first drive of the third quarter.

Just as they had done in the first half, the Giants immediately responded to Philadelphia's touchdown with a score of their own. Manning led a 10-play, 75-yard drive and logged his fourth touchdown pass of the game when he found **WR Sterling Shepard** for a 32-yard score.

Down 28-17, Wentz led the offense into field goal position and Sturgis connected on a 26 yarder to make it a one possession game early in the fourth quarter.

Later in the quarter, Sturgis connected on his third field goal of the day to bring the score to 28-23.

	•
EAGLES INDIVIDUAL STATISTICS	
<b>RUSHING:</b> D. Sproles 13-57, W. Smallwood 2-25, R. Mathews 5-15-1TD, K. Barner 1-3-1TD, C. Wentz 44	
<b>RECEIVING:</b> Z. Ertz 8-97, J. Matthews 6-88, N. Agholor 4-41, T. Burton 3-55, D. Sproles 3-14, B. Treggs 2-69, R. Mathews 1-0	
PASSING: C. Wentz 27-47-364-0TDs-2	F
INTERCEPTIONS: J. Hicks 1-3, N. Carroll 1-0	<b> </b>
SACKS: D. Vaeao 1.0	5
FIELD GOALS: C. Sturgis (34G, 40B, 26G, 38G)	- F



	1st	2nd	3rd	4th	Pts
iladalahia	2	7	7	1	20

Philadelphia	3	7	7	6	23
N.Y. Giants	14	7	7	0	28
<b>NYG -</b> 0. Beckham, 26	pass fr	om Man	ning (Go	uld) (2-3	31, 0:50)
NYG - R. Lewis, 30 pas	ss from	Manning	(Gould)	(3-30, 1	:12)
Phi - C. Sturgis, 34 FG	(10-59,	3:52)			
<b>Phi -</b> R. Mathews, 8 run (Sturgis) (3-70, 1:33)					
NYG - O. Beckham, 1 pass from Manning (Gould) (6-86, 2:43)					5, 2:43)
<b>Phi -</b> K. Barner, 3 run (Sturgis) (6-70, 2:43)					
NYG - S. Shepard, 32 pass from Manning (Gould) (10-75, 4:36)				75, 4:36)	
Phi - C. Sturgis, 26 FG	<b>Phi -</b> C. Sturgis, 26 FG (14-80, 7:26)				
<b>Phi -</b> C. Sturgis, 38 FG (8-26, 3:12)					

TEAM STATISTICS					
PHILADELPHIA N.Y. GIANTS					
First Downs	21	16			
Net Yards Gained	443	302			
Rushes/Yards	25/96	24/54			
Net Yards Passing	347	248			
Att/Comp/INT	47/27/2	36/22/2			
Sacked/Yards Lost	2/17	1/9			
Punts/Average	3/47.0	7/46.0			
Fumbles/Lost	1/0	1/0			
Penalties/Yards	4/43	5/30			
Time of Possession	32:40	27:20			
3rd-Down Efficiency	3/15	4/13			
Turnover Ratio	Even	Even			

With the game hanging in the balance and New York backed up inside its own 30, **LB Jordan Hicks** intercepted Manning on third-and-4 with less than two minutes remaining.

However, the Birds were unable to reach the end zone following four incompletions and the Giants kneeled out the clock.

Weather: Partly Cloudy, 56 Wind: W 9 mph Surface: Turf Time: 3:17

GIANTS INDIVIDUAL STATISTICS
RUSHING: P. Perkins 11-32, R. Jennings 11-26, E. Manning 24
<b>RECEIVING:</b> 0. Beckham 4-46-2TDs, W. Tye 4-33, S. Shepard 3-50-1TD, J. Adams 3-24, P. Perkins 3-15, R. Jennings 3-13, V. Cruz 1-46, R. Lewis 1-30-1TD
PASSING: E. Manning 22-36-257-4TDs-2
INTERCEPTIONS: A. Adams 1-19, L. Collins 1-7
SACKS: L. Collins 1.0, O. Vernon 1.0
FIELD GOALS: None

## PHILADELPHIA 24, ATLANTA 15 SUNDAY, NOVEMBER 13, 2016 - LINCOLN FINANCIAL FIELD

Following back-to-back road games, the Eagles returned home to Lincoln Financial Field in Week 10 to host the Atlanta



Falcons. In need of a win following two close division losses to Dallas and New York, the Eagles looked to improve on their perfect 3-0 record at home, but faced a tall task, as Atlanta entered the contest with a 6-3 record and the No. 1 scoring offense in the NFL.

The Birds set the tone early, as the defense forced a Falcons punt on the first possession of the game.

Eagles **QB** Carson Wentz and the Philadelphia offense then went to work, with Wentz completing his first four passes of the game

to get the Birds to the Falcons 28-yard line. **RB Ryan Mathews** did the rest of the heavy lifting from there, as the back took fivestraight handoffs and <u>found paydirt on a 4-yard touchdown run to</u> <u>give Philadelphia a 7-0 lead</u>.

The Eagles defense continued its stout play throughout the remainder of the first half, stifling Atlanta's run game and keeping **QB Matt Ryan** and the passing offense in check. Although Atlanta pressed into Philadelphia territory twice during the second quarter, they were forced to settle for a pair of **K Matt Bryant** field goals that made the score 7-6 at halftime.

Philadelphia started the second half in similar fashion to the way it started the first, as Wentz and a heavy dose of running backs -- Mathews, **Darren Sproles** and **Wendell Smallwood** -- quickly moved the Birds into the red zone. Although the drive stalled at the 11, **K Caleb Sturgis** converted a 29-yard field goal to give Philadelphia a 10-6 advantage.

The Falcons responded with a field goal drive of their own to make the score 10-9 and Sturgis hit another kick on Philly's next possession to make it a 13-9 game at the start of the fourth quarter.

However, two plays after Stugis' second



field goal of the game, Atlanta took its first lead when Ryan hit **WR Taylor Gabriel** for a 76-yard touchdown. Bryant missed the extra point, bringing the score to 15-13 with just over 13 minutes remaining in the game.

Sturgis missed a 55-yard field goal on the ensuing drive, but the Eagles defense forced a three-and-out to return the ball to the offense and set the stage for the first fourth-quarter comeback of Wentz's career.

Wentz started the drive with an 18-yard completion to TE

EAGLES INDIVIDUAL STATISTICS
RUSHING: R. Mathews 19-109-2TDS, W. Smallwood 13-70, D. Sproles 2-19, C. Wentz 4-10
<b>RECEIVING:</b> D. Sproles 8-57, J. Matthews 6-73, Z. Ertz 6-55, R. Mathews 2-30, N. Agholor 2-7, B. Celek 1-9
<b>PASSING:</b> C. Wentz 25-36-231-0TDs-0
INTERCEPTIONS: L. McKelvin 1-0
SACKS: C. Barwin 1.0, B. Graham 1.0
FIELD GOALS: C. Sturgis (44WR, 29G, 55SH, 25G, 48G)



SCORING RECAP					
	1st	2nd	3rd	4th	Pts
Atlanta	0	6	3	6	15
Philadelphia	7	0	3	14	24
Phi - R. Mathews, 4 ru	n (Sturg	jis) (12-8	31, 7:14)		
Atl - M. Bryant, 38 FG	(6-46, 3	:04)			
<b>Atl -</b> M. Bryant, 43 FG (9-50, 4:36)					
<b>Phi -</b> C. Sturgis, 29 FG (14-70, 6:44)					
<b>Atl -</b> M. Bryant, 46 FG (8-47, 3:30)					
Phi - C. Sturgis, 25 FG (10-59, 5:56)					
Atl - T. Gabriel, 76 pass from Ryan (kick failed, hlu) (2-75, 0:35)					
<b>Phi -</b> R. Mathews, 5 run (R. Mathews run) (8-76, 3:36)					
Phi - C. Sturgis, 48 FG (4-8, 0:22)					

TEAM STATISTICS				
	ATLANTA	PHILADELPHIA		
First Downs	11	15		
Net Yards Gained	303	239		
Rushes/Yards	13/48	26/101		
Net Yards Passing	255	138		
Att/Comp/INT	33/18/1	28/16/2		
Sacked/Yards Lost	2/12	0/0		
Punts/Average	4/40.5	4/50.5		
Fumbles/Lost	0/0	4/2		
Penalties/Yards	8/67	7/53		
Time of Possession	21:50	27:52		
<b>3rd-Down Efficiency</b>	2/11	4/11		
Turnover Ratio	Even	Even		

**Zach Ertz** and then quickly drove the offense down to the Falcons 5-yard line to set up <u>Mathews' second rushing TD of the game</u>.

The score and a two-point conversion gave the Eagles a 21-15 lead and Sturgis added a late field goal to put the game away at 24-15.

Weather: Sunny, 58 Wind: WSW 10 mph Surface: Grass Time: 3:05

FALCONS INDIVIDUAL STATISTICS				
RUSHING: D. Freeman 12-49, T. Ward 11				
<b>RECEIVING:</b> J. Jones 10-135, D. Freeman 3-32, M. Sanu 2-14, T. Gabriel 1-76-1TD, A. Hooper 1-8, A. Robinson 1-2				
<b>PASSING:</b> M. Ryan 18-33-267-1TD-1				
INTERCEPTIONS: None				
SACKS: V. Beasley 2.0				
FIELD GOALS: M. Bryant (38G, 43G, 53WR, 46G)				

# PHILADELPHIA 15, SEATTLE 26

SUNDAY, NOVEMBER 20, 2016 - CENTURYLINK FIELD

For the first time since 2011, the Eagles made a crosscountry trek to face the Seahawks in Seattle in Week 12.

A notoriously difficult place to play, CenturyLink Field provided a tall task for Eagles rookie **QB Carson Wentz** and the visiting Eagles.

The home team struck first, as Seahawks **RB C.J. Prosise** ripped off a 72-yard touchdown run on Seattle's second possession of the game. However, Eagles **DT Bennie Logan** <u>blocked the</u>

ensuing extra point to make the score 6-0.

After the teams traded possessions, Wentz and the Philadelphia offense put together an impressive drive that spanned a season-long 7:35. Philadelphia registered five first downs



on the 13-play march and took a 7-6 lead when **TE Zach Ertz** hauled in a 4-yard pass from Wentz and stretched the ball over the goa line for a touchdown.

Seattle responded with a touchdown drive of its own, as **QB Russell Wilson** and **RB Thomas Rawls** led the Seahawks offense down the field and Wilson connected with **TE Jimmy Graham** for a 35-yard touchdown on third-and-11.

This time around, **K Steven Hauschka**'s extra point split the upright to give the Seahawks a 13-7 lead.

The Birds appeared to retake the lead on their next possession when Ertz caught a perfectly designed screen pass from Wentz and dashed 57 yards down the right sideline for a score; however, an illegal formation penalty negated the scoring play and the momentum shifted from that point on.

Seattle tacked on a Hauschka field goal on its next drive to take a 16-7 lead into halftime and added to their advantage midway through the third quarter when **WR Doug Baldwin** lofted a perfect pass to Russell Wilson on a trick play for a 15-yard touchdown.

A 35-yard field goal by Hauschka made it 26-7 Seattle early in the fourth quarter and put Philadelphia in a hole the proved too deep to surmount.

Wentz and the offense managed to put together a touchdown drive midway through the fourth quarter, as **WR Dorial Green-Beckham** <u>hauled in a 5-yard touchdown catch</u> and **WR Nelson Agholor** snagged a two-point conversion to bring the score to 26-15 with under four minutes remaining in regulation.

After a failed onside kick attempt, the Eagles defense forced a three-and-out; however, the Birds were unable to muster a comeback and Seattle kneeled out the clock on the game's final three plays, sending the Eagles back to Philadelphia with a 5-5 record.



SCORING RECAP					
1st 2nd 3rd 4th Pts					
Philadelphia	0	7	0	8	15
Seattle	6	10	7	3	26
<b>Sea -</b> C. Prosise, 72 run (kick blocked) (2-80, 0:48)					
Phi - Z. Ertz, 4 pass from Wentz (Sturgis) (13-68, 7:35)					
Sea - J. Graham, 35 pass from Wilson (Hauschka) (10-92, 5:53)					
<b>Sea -</b> S. Hauschka, 21 FG (6-74, 1:45)					
Sea - R. Wilson, 15 pass from Baldwin (Hauschka) (6-59, 2:16)					
<b>Sea -</b> S. Hauschka, 35 FG (8-24, 2:42)					
Phi - D. Green-Beckham, 5 pass from Wentz (Wentz-Agholor pass) (10-66, 3:33)					

TEAM STATISTICS				
	PHILADELPHIA	SEATTLE		
First Downs	20	18		
Net Yards Gained	308	439		
Rushes/Yards	26/113	30/152		
Net Yards Passing	195	287		
Att/Comp/INT	45/23/2	32/19/0		
Sacked/Yards Lost	2/23	1/0		
Punts/Average	7/49.1	6/46.5		
Fumbles/Lost	1/0	1/0		
Penalties/Yards	8/48	7/48		
Time of Possession	31:06	28:54		
<b>3rd-Down Efficiency</b>	6/16	5/15		
Turnover Ratio	-2	+2		

Weather: Rain, 54	Wind: SSE 5 mph	Surface: FieldTurf	<b>Time:</b> 3:16
-------------------	-----------------	--------------------	-------------------

	, , , , , , , , , , , , , , , , , , , ,			
UAL STATISTICS	SEAHAWKS INDIVIDUAL STATISTICS			
R. Mathews 7-31, K. Barner 1-2	<b>RUSHING:</b> C. Prosise 4-76-1TD, T. Rawls 14-57, R. Wilson 8-19, T. Pope 2-3, W. Tukuafu 1-2, T. Boykin 15			
Aatthews 5-59, D. Green-Beck- 1, B. Celek 1-19, T. Burton 1-14,	<b>RECEIVING:</b> D. Baldwin 4-104, J. Graham 3-46-1TD, T. Rawls 3-31, T. Lockett 2-39, J. Kearse 2-29, C. Prosise 2-5, R. Wilson 1-15-1TD, L. Willson 1-12, P. Richardson 1-6			
TDs-2	PASSING: R. Wilson 18-31-272-1TD-0, D. Baldwin 1-1-15-1TD-0			
	INTERCEPTIONS: K. Chancellor 1-5, R. Sherman 1-0			
5	SACKS: C. Avril 1.0, B. Wagner 1.0			
	FIELD GOALS: S. Hauschka (21G, 35G, 44WR)			



**RUSHING:** W. Smallwood 13-48, R. Mathews 7-31, K. Barner 3-17, D. Sproles 2-15, C. Wentz 1-2

**RECEIVING:** Z. Ertz 6-35-1TD, J. Matthews 5-59, D. Green-Beckham 5-54-1TD, W. Smallwood 4-31, B. Celek 1-19, T. Burton 1-14, D. Sproles 1-6

PASSING: C. Wentz 23-45-218-2TDs-2

INTERCEPTIONS: None

**SACKS:** V. Curry 0.5, M. Smith 0.5

FIELD GOALS: None

## PHILADELPHIA 13, GREEN BAY 27 MONDAY, NOVEMBER 28, 2016 - LINCOLN FINANCIAL FIELD

Although the Eagles had already played two primetime contests on the road in 2016, Lincoln Financial Field hosted its



first night game of the season in Week 12 when the Eagles faced off against the Green Bay Packers.

The Birds entered the game looking to build on their perfect 4-0 home record, while the Packers were in search of their first win since Week 7.

The Packers offense got off to a fast start, as **QB Aaron Rodgers** engineered a 10-play, 75-yard drive on the game's opening possession, and gave the visitors a 7-0 lead when he hit **WR Davante Adams** for a 12-yard touchdown.

However, Philadelphia responded immediately with a touchdown drive of its own. Taking over at his own 19, Eagles **QB Carson Wentz** moved the offense down the field with ease, as the Birds never faced a third-down situation and <u>evened the score at 7-7 when Wentz scrambed for a</u> <u>1-yard touchdown</u>. **WR Dorial Green-Beckham** played a major role on the drive, as the second-year wideout caught four passes for 53 yards to set up the score.

The Green Bay offense went back to work on their next possession, putting together another long scoring drive which once again ended with a Rodgers-Adams touchdown connection.

The Eagles were able to add three points before halftime when **K Caleb Sturgis** connected on a 48-yard field goal with less than 30 seconds remaining in the quarter to cut the Packers' lead to 14-10 at the break.

Philadelphia got off to a rough start in the third quarter when Wentz sailed a pass over the middle and Packers **S Haha Clinton**-

Wentz

**Dix** hauled in the errant throw for an interception.

On the very next play, Rodgers lofted a perfect pass down the right sideline to Adams for a 50yard gain, setting up a 33-yard field goal by **K Mason Crosby**.



Sturgis hit his second field

goal of the game when he connected from 50 yards out on the Eagles' next drive, pulling the Birds to within 17-13.

However, the Packers offense answered the bell once again, and took a 24-13 lead early in the fourth quarter on a 1-yard touchdown plunge by **FB Aaron Ripkowski**.

The Packers' two-score lead proved too great to overcome and Crosby added another field goal to bring the final tally to 27-13.

EAGLES INDIVIDUAL STATISTICS			
<b>RUSHING:</b> W. Smallwood 9-37, C. Wentz 4-33-1TD, D. Sproles 3-6, B. Treggs 1-3, K. Barner 1-2			
<b>RECEIVING:</b> D. Green-Beckham 6-82, D. Sproles 5-48, J. Mat- thews 4-47, Z. Ertz 3-36, T. Burton 3-10, B. Treggs 1-11, K. Barner 1-10, W. Smallwood 1-10			
PASSING: C. Wentz 24-36-254-0TDs-1			
INTERCEPTIONS: None			
SACKS: None			
FIELD GOALS: C. Sturgis (48G, 50G)			



SCORING RECAP					
1st 2nd 3rd 4th Pt					
Green Bay	7	7	3	10	27
Philadelphia	7	3	3	0	13
GB - D. Adams, 12 pas	s from F	Rodgers	(Crosby	) (10-75	, 5:09)
<b>Phi -</b> C. Wentz, 1 run (Sturgis) (11-81, 6:11)					
GB - D. Adams, 20 pass from Rodgers (Crosby) (9-75, 3:47)					
<b>Phi -</b> C. Sturgis, 48 FG (13-69, 3:03)					
<b>GB -</b> M. Crosby, 33 FG (5-57, 2:32)					
<b>Phi -</b> C. Sturgis, 50 FG (11-43, 3:27)					
<b>GB -</b> A. Ripkowski, 1 run (Crosby) (13-75, 6:28)					
<b>GB -</b> M. Crosby, 32 FG (17-78, 8:21)					

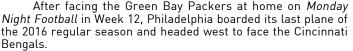
TEAM STATISTICS				
	GREEN BAY	PHILADELPHIA		
First Downs	26	20		
Net Yards Gained	387	292		
Rushes/Yards	28/74	18/81		
Net Yards Passing	313	211		
Att/Comp/INT	39/30/0	36/24/1		
Sacked/Yards Lost	0/0	4/43		
Punts/Average	1/43.0	2/35.5		
Fumbles/Lost	1/0	1/0		
Penalties/Yards	7/51	7/42		
Time of Possession	35:23	24:37		
3rd-Down Efficiency	10/14	5/11		
Turnover Ratio	+1	-1		

Weather: Cloudy, 47 Wind: SSE 7 mph Surface: Grass Time: 2:58

wediller: Gloudy, 47	WIIIU: SSE / IIIpli	Surface: 01ass Time: 2:00		
PACKE	RS INDIVIDUAL	STATISTICS		
<b>RUSHING:</b> J. Starks 17-41, A. Rodgers 6-26, C. Michael 1-4, T. Montgomery 1-2, A. Ripkowski 3-1-1TD				
<b>RECEIVING:</b> J. Nelson 8-91, R. Cobb 6-41, D. Adams 5-113-2TDs, J. Starks 5-27, A. Ripkowski 2-15, T. Montgomery 2-12, J. Cook 1-7, J. Janis 1-7				
PASSING: A. Rodgers 30-39-313-2TDs-0				
INTERCEPTIONS: H.	Clinton-Dix 1-12			
SACKS: M. Daniels 1 1.0	1.0, C. Matthews 1	.0, J. Peppers 1.0, N. Perry		
FIELD GOALS: M. Cr	osby (33G, 32G)			

# PHILADELPHIA 14, CINCINNATI 32

SUNDAY, DECEMBER 4, 2016 - PAUL BROWN STADIUM



Philadelphia showed the effects of playing on a short week, as the Birds got off to a sluggish start and fell behind 10-0 in the first quarter.

The Bengals jumped out to the 10-0 lead thanks to a 32-

yard field goal by K Mike Nugent and a 2-yard touchdown plunge from RB Jeremy Hill.

Following the Hill score, the Eagles offense sustained its first long drive of the game, as the unit converted three third-down situations to move



as far as the Bengals' 32. Despite the Birds' success moving the chains, the drive stalled on third-and-9 from the 32 and **K Caleb Sturgis** clanked a field goal attempt off the right upright from 51 yards out. Cincinnati took over at its own 41 following the missed field goal, and Nugent quickly added his second field goal of the contest to give the home team a 13-0 lead.

The Eagles once again crossed midfield on their next possession, but a third-down, false start penalty forced the offense into a third-and-long situation and the team was unable to convert.

Taking over at his own 7-yard line following the Eagles' punt, Bengals **QB Andy Dalton** executed an efficient drive that saw the Cincinnati offense march 93 yards in 3:07 and take a 19-0 lead when Dalton hit **TE Tyler Eifert** for a 13-yard score.

The Bengals offense put together another scoring drive to start the third quarter and added to their lead when **WR Brandon** 



**LaFell** hauled in an 8-yard strike from Dalton on thirdand-5.

Rookie **WR Paul Turner** sparked the Birds on Philadelphia's next possession, as he caught a short pass on a drag route from QB Carson Wentz and dashed down the right sideline for a 41-yard gain. Despite the big gain, Wentz was picked off four plays later by Bengals LB Vontaze Burfict.

A 61-yard kickoff return by **RB Kenjon Barner** late in the third quarter and a 20yard pass from Wentz to **TE** 

Zach Ertz helped the Eagles crack the red zone for the first time in the contest, and the Birds finally got on the board when Ertz

EAGLES INDIVIDUAL STATISTICS
<b>RUSHING:</b> W. Smallwood 8-19, C. Wentz 3-16, D. Sproles 7-14- 1TD, N. Agholor 1-4
<b>RECEIVING:</b> Z. Ertz 9-79-1TD, P. Turner 6-80, D. Sproles 6-35, T. Burton 5-53, D. Green-Beckham 4-29, N. Agholor 4-23, C. Wentz 1-7, K. Barner 1-2
<b>PASSING:</b> C. Wentz 36-60-308-1TD-3

**INTERCEPTIONS:** None



FIELD GOALS: Caleb Sturgis (51RU)



SCORING RECAP					
	1st	2nd	3rd	4th	Pts
Philadelphia	0	0	7	7	14
Cincinnati	10	9	10	3	32
<b>Cin -</b> M. Nugent, 32 FG (8-39, 3:43)					
Cin - J. Hill, 2 pass from Dalton (Nugent) (8-81, 4:12)					
<b>Cin -</b> M. Nugent, 33 FG (7-44, 2:46)					
<b>Cin -</b> T. Eifert, 13 pass from Dalton (kick failed) (12-93, 3:07)					
<b>Cin -</b> B. LaFell, 8 pass from Dalton (Nugent) (8-77, 3:39)					
<b>Cin -</b> M. Nugent, 26 FG (10-78, 4:53)					
Phi - Z. Ertz, 13 pass from Wentz (Sturgis) (6-38, 1:37)					
<b>Phi -</b> D. Sproles, 2 run (Sturgis) (15-61, 6:04)					
<b>Cin -</b> M. Nugent, 38 FG (4-0, 1:02)					
TEAM STATISTICS					

IEAM STATISTICS					
	PHILADELPHIA	CINCINNATI			
First Downs	22	21			
Net Yards Gained	359	412			
Rushes/Yards	19/53	33/80			
Net Yards Passing	306	332			
Att/Comp/INT	60/36/3	31/23/0			
Sacked/Yards Lost	1/2	0/0			
Punts/Average	3/39.3	1/49.0			
Fumbles/Lost	0/0	2/2			
Penalties/Yards	10/88	3/23			
Time of Possession	31:58	28:02			
3rd-Down Efficiency	8/17	7/14			
Turnover Ratio	-1	+1			

hauled in a 13-yard touchdown pass from Wentz on fourth-and-5. Philadelphia put together its second touchdown drive of the contest midway through the fourth quarter, bringing the score to 29-14 when **RB Darren Sproles** scored from 2 yards out.

Nugent booted his fourth field goal of the game late in the fourth quarter to bring the final score to 32-14.

Weather: Cloudy, 42 Wind: SE 10 mph Surface: Turf Time: 3:16

BENGALS INDIVIDUAL STATISTICS	
RUSHING: R. Burkhead 8-38, J. Hill 23-33-1TD, A. Dalton 2-9	
<b>RECEIVING:</b> B. LaFell 5-95-1TD, T. Boyd 4-66, R. Burkhead 4-2 C. Core 2-58, T. Eifert 2-25-1TD, J. Wright 2-20, J. Hill 2-12, A. Erickson 1-16, J. Fisher 1-12	
<b>PASSING:</b> A. Dalton 23-31-332-2TDs-0	
INTERCEPTIONS: V. Burfict 2-54, S. Williams 1-1	
SACKS: C. Dunlap 0.5, D. Williams 0.5	
FIELD GOALS: M. Nugent (32G, 33G, 26G, 38G)	



## **PHILADELPHIA 22, WASHINGTON 27** SUNDAY, DECEMBER 11, 2016 - LINCOLN FINANCIAL FIELD



The Eagles kicked off the final quarter of the 2016 season with a Week 14 contest at home against the division rival Washington Redskins.

**QB** Carson Wentz and the Eagles offense opened the scoring on the first drive of the game, as Philadelphia marched down the field in 10 plays and **K Caleb Sturgis** hit a 45-yard field goal to give the Birds a 3-0 lead.

After the Eagles defense forced a three-and-out and a Washington punt, Wentz took over at his own 20 and moved the Eagles deep into Washington territory, thanks in part to a 44-yard pass interference penalty. The Birds moved all the way down to the Washington 3-yard line, but came up empty when Wentz was intercepted in the end zone by Redskins **S Deshazor Everett**.

Sturgis added his second field goal of the game on Philadelphia's next possession to give the Eagles a 6-0 lead.

Washington took its first lead of the game at 7-6 on the ensuing drive when Redskins **RB Robert Kelley** ran off left tackle for a 22-yard touchdown.

With less than five minutes remaining in the first half, Wentz engineered the Eagles' first touchdown drive of the game. Starting at their own 23, the offense marched 77 yards on 12 plays and took a 13-7 lead when **RB Darren Sproles** <u>hauled in a 4-yard touchdown</u> <u>pass from Wentz with 28 seconds remaining on the clock</u>.

Washington regained the lead early in the third quarter when **WR DeSean Jackson** tracked down a deep ball from **QB Kirk Cousins** and raced into the end zone for an 80-yard score.

Although the Eagles reached field goal range on their next drive, a wrist injury to **LS Jon Dorenbos** proved costly, as backup long snapper **Brent Celek** snapped the ball into the turf and **P Donnie Jones** was unable to get the ball placed.

At the end of the third quarter, Washington tacked on its second touchdown of the half, taking a 21-13 lead on a 15-yard catch by **WR Pierre Garcon**.

Although Philadelphia went three-and-out on its next drive, **CB Leodis McKelvin** <u>flipped the game when he picked off Cousins</u> <u>early in the fourth quarter and returned the interception 29 yards</u> <u>for a score</u>.

Trailing 21-19 following a missed two-point attempt, the Eagles defense quickly stopped the Redskins and returned the ball to the offense.

A 14-yard pass from Wentz to **TE Zach Ertz** on third-and-7 kept the Eagles next drive alive, and a 2-yard QB sneak by Wentz on fourth-and-1 from the Washington 34 helped move the Eagles into field goal range. After the drive stalled at the Redskins 24, the Birds were forced to attempt a 41-yard field goal. Having already lost Dorenbos, Philadelphia's field goal unit faced even longer odds when Celek, too, was lost to an injury; however, third-string long snapper **Trey Burton** and Jones were able to execute the snap and hold, and Sturgis banged the kick home to give Philadelphia a 22-21 lead.

Washington responded with a touchdown drive, as Cousins marched the offense down the field and took back the lead on a 25-yard touchdown run by **RB Chris Thompson**. A failed two-point try brought the score to 27-22 with less than two minutes remaining.

With just one timeout remaining, Wentz quickly moved the Eagles offense into the red zone, completing four passes of 10plus yards, <u>including a 13-yarder to Ertz on third-and-10 from the</u> <u>Washington 27</u>. However, the Eagles luck ran out when Redskins **LB Ryan Kerrigan** stripped Wentz in the backfield and Washington recovered the loose ball to end the game.

EAGLES INDIVIDUAL STATISTICS
<b>RUSHING:</b> R. Mathews 15-60, D. Sproles 5-27, C. Wentz 2-5, W. Smallwood 3-3, D. Jones 1-0
<b>RECEIVING:</b> Z. Ertz 10-112, J. Matthews 8-79, T. Burton 7-65, N. Agholor 2-22, D. Sproles 2-13-1TD, B. Celek 2-7, P. Turner 1-16
<b>PASSING:</b> C. Wentz 32-46-314-1TD-1
INTERCEPTIONS: L. McKelvin 1-29-1TD
SACKS: F. Cox 1.5, B. Logan 0.5

FIELD GOALS: C. Sturgis (45G, 36G, 41G)



SCORING RECAP					
	1st	2nd	3rd	4th	Pts
Washington	0	7	14	6	27
Philadelphia	3	10	0	9	22
Phi - C. Sturgis, 45 FG (10-46, 5:14)					
Phi - C. Sturgis, 36 FG (10-53, 5:36)					
<b>Was -</b> R. Kelley, 22 run (Hopkins) (10-69, 6:18)					
Phi - D. Sproles, 4 pass from Wentz (Sturgis) (12-77, 3:43)					
Was - D. Jackson, 80 pass from Cousins (Hopkins) (2-81, 0:43)					
Was - P. Garcon, 15 pass from Cousins (Hopkins) (6-54, 3:14)					
Phi - L. McKelvin, 29 interception return (pass failed)					
<b>Phi -</b> C. Sturgis, 41 FG (11-37, 6:28)					
<b>Was -</b> C. Thompson, 25 run (pass failed) (8-77, 3:06)					

TEAM STATISTICS					
	WASHINGTON PHILADELPHI				
First Downs	16	24			
Net Yards Gained	334	383			
Rushes/Yards	23/107	26/95			
Net Yards Passing	227	288			
Att/Comp/INT	21/14/1	46/32/1			
Sacked/Yards Lost	2/7	4/26			
Punts/Average	3/47.0	2/53.0			
Fumbles/Lost	0/0	3/1			
Penalties/Yards	5/86	5/54			
Time of Possession	23:22	36:38			
3rd-Down Efficiency	2/7	9/18			
Turnover Ratio	+1	-1			

Weather: Cloudy, 35	Wind: S 3 mph	Surface: Grass	Time: 3:10			
REDSKINS INDIVIDUAL STATISTICS						
RUSHING: R. Kelley 1 ins 4-6	6-63-1TD, C. Th	ompson 3-38-11	D, K. Cous-			
<b>RECEIVING:</b> P. Garcon 5-59-1TD, D. Jackson 3-102-1TD, J.Crowder 2-37, R. Kelley 2-25, J. Reed 1-10, V. Davis 1-1						
PASSING: K. Cousins 14-21-234-2TDs-1						
INTERCEPTIONS: D. I	Everett 1-0					
SACKS: B. Breeland 0.5, C. Jenkins 0.5	1.0, M. Foster 1.0	), R. Kerrigan 1.	.0, C. Baker			
FIELD GOALS: D. Hop	okins (38LU)					

# PHILADELPHIA 26, BALTIMORE 27

SUNDAY, DECEMBER 18, 2016 - M&T BANK STADIUM

The Eagles closed out their 2016 road schedule with a Week 15 contest at Baltimore's M&T Bank Stadium and got off to a rough start in the inclement weather conditions.

**QB Carson Wentz** was intercepted by Ravens **ILB Zachary Orr** on the game's third play from scrimmage, and Baltimore took took a 7-0 lead just five plays later when Ravens **QB Joe Flacco** hit **WR Kamar Aiken** for a 5-yard touchdown.

The teams traded field goals to close out the first quarter, bringing the score to 10-3.

The Eagles defense provided a spark at the start of the second quarter

second quarter when LB Nigel Bradham stripsacked Flacco at the Baltimore 6-yard line and DT Fletcher Cox recovered the fumble at the Ravens' 8.

<u>RB Ryan</u> <u>Mathews plowed</u> across the goaline following the turnover and punched in a 2-point conversion to give

the Eagles an 11-10 lead.

Tucker connected on his second field goal of the contest on the Ravens' next drive to help Baltimore retake the lead at 13-11, but Sturgis matched the kick with less than two minutes remaining in the half to put the Eagles back in front at 14-13.

Taking over at his own 35 following the field goal, Flacco marched the Ravens 65 yards on eight plays and connected on a 34-yard touchdown pass to **WR Steve Smith** with nine seconds left on the clock to give the Ravens a 20-14 lead at halftime.

Sturgis hit his third field goal of the game early in the fourth quarter to pull the Eagles to within three points at 17-20.

The Ravens responded with a touchdown drive, as **RB** Kenneth Dixon ripped off a 16-yard TD run to give Baltimore a 27-17 lead.



Philadelphia turned the ball over on downs on the its next drive, but the Eagles regained possession when **LB Jordan Hicks** <u>intercepted Flacco</u> <u>at the Eagles 6-yard</u> <u>line and returned the</u> <u>pick 34 yards</u>. Sturgis connected on a 29yard field goal with 2:26 remaining to make it a one-score game.

The Eagles defense forced a three-and-out on Baltimore's next possession and Wentz quickly guided the Birds down the field and into the red zone. With just 12 seconds remaining in the game, Wentz scrambled to his left and dove across the goaline for a 4-yard touchdown to make the score 26-27. Head Coach **Doug Pederson** elected to go for two and the win rather than play for overtime, but Wentz's pass fell incomplete and Baltimore escaped with the win.

**RUSHING:** R. Mathews 20-128-1TD, B. Marshall 9-22, C. Wentz 4-8-1TD, K. Barner 3-6, B. Treggs 1-4, N. Agholor 1-1

RECEIVING: Z. Ertz 6-80, J. Matthews 6-27, K. Barner 2-25, B. Marshall 2-6, T. Burton 2-2, D. Green-Beckham 1-11, N. Agholor 1-9, B. Celek 1-5, R. Mathews 1-5

PASSING: C. Wentz 22-42-170-0TDs-1

**INTERCEPTIONS:** J. Hicks 1-34

SACKS: N. Bradham 1.0, F. Cox 1.0, B. Allen 0.5, B. Graham 0.5

FIELD GOALS: Caleb Sturgis (45G, 34G, 27G, 29G)



SCORING RECAP											
1st 2nd 3rd 4th Pts											
Philadelphia	3	11	0	12	26						
Baltimore	10	10	0	7	27						
<b>Bal -</b> K. Aiken, 5 pass	from Fla	acco (Tu	cker) (5-	-36, 1:54	.]						
<b>Phi -</b> C. Sturgis, 45 FG	(6-16,2	:47)									
<b>Bal -</b> J. Tucker, 53 FG	(7-53, 2	:47)									
<b>Phi -</b> R. Mathews, 4 ru	n (R. Ma	thews r	un) (1-8	, 0:06)							
<b>Bal -</b> J. Tucker, 47 FG	(10-47,	5:17)									
<b>Phi -</b> C. Sturgis, 34 FG	(17-59,	7:42)									
Bal - S. Smith, 34 pass	s from F	lacco (T	ucker) (8	8-65, 1:3	80)						
Phi - C. Sturgis, 27 FG	(13-79,	6:59)									
Bal - K. Dixon, 16 run	(Tucker)	(8-69, 3	3:42)								
<b>Phi -</b> C. Sturgis, 29 FG	(11-49,	3:50)									
<b>Phi -</b> C. Wentz, 4 run (	pass fail	.ed) (9-5	9, 1:35)								

TEAM STATISTICS									
	PHILADELPHIA	BALTIMORE							
First Downs	27	18							
Net Yards Gained	328	340							
Rushes/Yards	38/169	24/151							
Net Yards Passing	159	189							
Att/Comp/INT	42/22/1	30/16/1							
Sacked/Yards Lost	1/11	3/17							
Punts/Average	2/47.0	4/49.3							
Fumbles/Lost	3/0	2/1							
Penalties/Yards	3/30	7/62							
Time of Possession	36:38	23:22							
<b>3rd-Down Efficiency</b>	8/18	4/11							
Turnover Ratio	+1	-1							

Weather: Cloudy, 62	Wind: SSW 9 mph	Surface: Grass	<b>Time:</b> 3:09						
RAVE	NS INDIVIDUAL S	STATISTICS							
RUSHING: T. West 1 1TD, J. Flacco 11	<b>RUSHING:</b> T. West 13-77, M. Campanaro 1-39, K. Dixon 9-36- 1TD, J. Flacco 11								
	<b>RECEIVING:</b> T. West 4-45, K. Juszczyk 3-15, M. Wallace 2-60, S. Smith 2-40-1TD, K. Aiken 2-19-1TD, D. Pitta 2-16, D. Waller 1-11								
PASSING: J. Flacco 16-30-206-2TDs-1									
INTERCEPTIONS: Z. Orr 1-1									
SACKS: E. Dumervil 1.0									
FIELD GOALS: J. Tu	cker (53G, 47G)								





### PHILADELPHIA 24, N.Y. GIANTS 19 THURSDAY, DECEMBER 22, 2016 - LINCOLN FINANCIAL FIELD

The Eagles hosted the New York Giants at Lincoln Financial Field on *Thursday Night Football* in Week 16, marking Philadelphia's final primetime contest of the 2016 season.

Philadelphia got off to a hot start, as the defense forced a three-and-out on the opening possession of the game and the offense marched right down the field on its first drive.

**RB Ryan Mathews** ran off right tackle for a 17-yard gain on the Birds' first play from scrimmage and on the next play, **QB Carson Wentz** completed a 16-yard pass to **TE Brent Celek** to move the Eagles into Giants' territory. Three straight carries by Mathews moved the ball to the New York 34 and two plays later, **RB Darren Sproles** broke off a 25-yard touchdown run to give the Eagles a 7-0 lead.

In the first matchup between the two division rivals back in Week 9, New York jumped out to a 14-0, first-quarter lead; this time around, the Eagles built a 14-0 lead of their own.

Three plays after Sproles' touchdown run, Eagles **S Malcolm Jenkins** intercepted Giants **QB Eli Manning** and <u>returned the pick</u> <u>34 yards for a score</u>. The return was Jenkins' second pick-six of the season and his fourth as an Eagle, marking the second-highest total in franchise history.

Late in the first quarter, New York's offense moved into the red zone, but the Eagles defense held strong at the 17 and forced the Giants to settle for a 35-yard field goal by **K Robbie Gould**. Midway through the second quarter, New York once again reached the Philadelphia 17; however, the Philadelphia defense again held strong and forced another 35-yard kick by Gould that made the score 14-6.

On Philadelphia's next drive, a series of short gains and a 15-yard unnecessary roughness penalty quickly moved the Birds across midfield. Following the penalty, Wentz dropped back on first down and connected with **WR Nelson Agholor** on a deep ball for a 40-yard touchdown to extend the Eagles' lead to 21-6.

New York answered with a touchdown drive of its own and made the score 21-13 when Manning hit **WR Sterling Shepard** on a seam route for a 13-yard score with less than a minute remaining in the first half.

After Philadelphia went three-and-out to start the third quarter, the Giants put together another march deep into Eagles' territory. This time around, New York made it as far as the 11, but the Eagles defense stiffened once again in the red zone and forced another Gould field goal to make the score 21-16.

Early in the fourth quarter, <u>Jenkins registered his second</u> <u>interception of Manning</u> and Eagles **K Caleb Sturgis** converted the turnover into a 41-yard field goal to bring the score to 24-16.

Gould added another red zone field goal with just over five minutes remaining in regulation to cut the Eagles' lead to 24-19 and the Giants got the ball back with four minutes left on the clock after the Eagles failed to register a first down.

Although New York moved the ball into Eagles' territory, CB **Nolan Carroll** <u>knocked down a fourth-down pass intended for</u> <u>Shepard to end the Giants' drive</u>.

The Giants received one last opportunity to put together a game-winning drive when they took over at their own 15 with 1:31 remaining. Six Manning completions quickly moved the Giants to the Birds' 34, but on third-and-10 with 14 seconds left, <u>Eagles S</u> Terrence Brooks jumped in front of a pass intended for TE Will Tye and sealed the game with his first career interception.

### **EAGLES INDIVIDUAL STATISTICS**

RUSHING: R. Mathews 18-46, D. Sproles 7-40-1TD, C. Wentz 4-27, N. Agholor 1-5

**RECEIVING:** B. Celek 3-27, N. Agholor 2-47-1TD, Z. Ertz 2-33, D. Sproles 2-23, J. Matthews 2-12, R. Mathews 1-16, D. Green-Beckham 1-7, T. Burton 1-3

PASSING: C. Wentz 13-24-152-1TD-1, C. Daniel 1-1-16-0TDs-0

INTERCEPTIONS: M. Jenkins 2-34-1TD, T. Brooks 1-6

SACKS: None

FIELD GOALS: C. Sturgis (41G)



SCORING RECAP										
1st 2nd 3rd 4th Pt										
N.Y. Giants	3	10	3	3	19					
Philadelphia	14	7	0	3	24					
<b>Phi -</b> D. Sproles, 25 ru	n (Sturg	is) (7-78	3, 4:13)							
Phi - M. Jenkins, 34 in	tercepti	on retur	n (Sturg	is)						
<b>NYG -</b> R. Gould, 35 FG	(12-80,	5:48)								
<b>NYG -</b> R. Gould, 35 FG	(9-39, 4	:00)								
<b>Phi -</b> N. Agholor, 40 pa	ass from	Wentz	[Sturgis]	) (5-75, 2	2:29)					
<b>NYG -</b> S. Shepard, 13 p	bass froi	m Mann	ing (Gou	ld) (12-8	34, 4:26)					
<b>NYG -</b> R. Gould, 29 FG	(10-56,	4:08)								
Phi - C. Sturgis, 41 FG	(7-33, 3	:10)								
<b>NYG -</b> R. Gould, 41 FG	(10-52,	3:30)								

TEAM STATISTICS										
	N.Y. GIANTS	PHILADELPHIA								
First Downs	24	15								
Net Yards Gained	470	286								
Rushes/Yards	25/114	30/118								
Net Yards Passing	356	168								
Att/Comp/INT	63/38/3	25/14/1								
Sacked/Yards Lost	0/0	0/0								
Punts/Average	3/48.3	5/47.4								
Fumbles/Lost	2/0	0/0								
Penalties/Yards	5/50	1/5								
Time of Possession	34:04	25:56								
3rd-Down Efficiency	10/22	4/12								
Turnover Ratio	-2	+2								

Weather: Partly cloudy, 40 Wind: WNW 10 mph Surface: Grass Time: 3:04

### **GIANTS INDIVIDUAL STATISTICS**

RUSHING: P. Perkins 15-68, R. Jennings 9-44, S. Shepard 1-2

**RECEIVING:** 0. Beckham 11-150, V. Cruz 8-84, S. Shepard 7-61-1TD, W. Tye 5-23, R. Jennings 4-7, B. Rainey 1-13, J. Adams 1-9, P. Perkins 1-9

PASSING: E. Manning 38-63-356-1TD-3

INTERCEPTIONS: D. Rodgers-Cromartie 1-0

SACKS: None

FIELD GOALS: R. Gould (35G, 35G, 29G, 41G)



### PHILADELPHIA 27, DALLAS 13 SUNDAY, JANUARY 1, 2017 - LINCOLN FINANCIAL FIELD

The Philadelphia Eagles closed out the 2016 season on New Years Day at home against the Dallas Cowboys.

Dallas received the opening kickoff, but netted just 9 yards on their first possession and were forced to punt.

Taking over at the Eagles 18, **QB Carson Wentz** engineered a 14-play, 79-yard drive and moved the Birds down to the Dallas 3; however, the Eagles were unable to find the end zone and settled for a 22-yard field goal by **K Caleb Sturgis**.

On his final drive of the game, Cowboys rookie **QB Dak Prescott** led a field goal drive of his own on Dallas' next possession to tie the game at 3-3.

After a punt by Philadelphia, Cowboys **QB Tony Romo** relieved Prescott at quarterback, taking the field for the first



time in the 2016 regular season. Romo, who missed the majority of the season due to a back injury suffered in the preseason, completed 3-of-4 attempts and put Dallas ahead 10-3 when he hit **WR Terrance Williams** for a 3-yard touchdown. Romo's season debut was short lived, as former Eagles **QB Mark Sanchez** received the remainder of Dallas' snaps following the Williams touchdown catch.

The Philadelphia offense went three-and-out following Dallas' touchdown,

but Eagles **LB Jordan Hicks** <u>returned the ball to the offense after</u> he made an athletic interception of Sanchez at the Cowboys 37.

Despite the strong field position, the Birds offense could not move the chains and turned the ball over on downs following a failed fourth-down attempt.

The two teams traded punts and then Hicks struck again when he dove in front of Cowboys **TE Gavin Escobar** to snag his second interception of the game.

This time around, the Eagles offense took advantage of the turnover. Wentz executed a perfect two-minute drive and evened the score at 10-10 when he found **TE Zach Ertz** in the end zone for a 6-yard score.

After Cowboys **K Dan Bailey** hit a 23-yard field goal to start the second-half scoring, Wentz drove the offense 89 yards, while completing 8-of-10 passes, and put the Birds in front 17-13 on a 20-yard touchdown pass to Ertz.

Philadelphia controlled the game from that point on. Sturgis added a 33-yard field goal in the fourth quarter and the defense continued to clamp down, forcing three straight Dallas punts.

The Birds received a major contribution from the special teams unit as well, when **DE Steven Means** blocked a **Chris Jones** punt late in the fourth quarter and **LB Najee Goode** recovered the loose ball at the Dallas 7-yard line.

Following the block, rookie **RB Terrell Watson**, who was signed off the Eagles practice squad just two days prior to the game, carried three straight times and <u>plowed into the end zone</u> for a 1-yard, game-sealing touchdown.

### **EAGLES INDIVIDUAL STATISTICS**

**RUSHING:** B. Marshall 10-42, D. Sproles 9-32, T. Watson 9-28-1TD, C. Wentz 1-13, N. Agholor 1--1

**RECEIVING:** Z. Ertz 13-139-2TDs, T. Burton 5-39, D. Sproles 3-4, P. Turner 2-30, D. Green-Beckham 1-15, B. Celek 1-9, T. Watson 1-5, B. Marshall 1-4

PASSING: C. Wentz 27-43-245-2TDs-0

INTERCEPTIONS: J. Hicks 2-4

**SACKS:** C. Barwin 1.0, V. Curry 1.0, M. Smith 1.0

FIELD GOALS: C. Sturgis (22G, 49WL, 33G)



SCORING RECAP										
1st 2nd 3rd 4th										
Dallas	0	10	3	0	13					
Philadelphia	3	7	7	10	27					
Phi - C. Sturgis, 22 FG	(14-79,	8:18)								
Dal - D. Bailey, 49 FG (9-44, 4:06)										
Dal - T. Williams, 3 pa	ss from	Romo (B	Bailey) (a	6-81, 2:4	.9]					
Phi - Z. Ertz, 6 pass fr	om Wen	tz (Sturg	gis) (9-49	7, 1:50)						
Dal - D. Bailey, 23 FG	[7-66, 3:	21)								
Phi - Z. Ertz, 20 pass f	rom We	ntz (Stur	-gis) (10	-89, 4:22	2)					
Phi - C. Sturgis, 33 FG	(14-75,	7:51)								
Phi - T. Watson, 1 run	(Sturgis	) (3-7, 0	:16)							

٦	TEAM STATISTICS										
	DALLAS	PHILADELPHIA									
First Downs	15	24									
Net Yards Gained	195	346									
Rushes/Yards	21/69	30/114									
Net Yards Passing	126	232									
Att/Comp/INT	29/16/2	43/27/0									
Sacked/Yards Lost	3/25	2/13									
Punts/Average	5/39.0	4/50.0									
Fumbles/Lost	1/0	0/0									
Penalties/Yards	5/35	4/61									
Time of Possession	24:18	35:42									
3rd-Down Efficiency	5/12	6/14									
Turnover Ratio	-2	+2									

Weather: Sunny, 50 Wind: WNW 10 mph Surface: Grass Time: 3:03

### **COWBOYS INDIVIDUAL STATISTICS**

**RUSHING:** D. McFadden 7-28, L. Dunbar 3-20, A. Morris 8-12, D. Prescott 1-9, M. Sanchez 2-0

**RECEIVING:** C. Beasley 3-49, T. Williams 3-33-1TD, L. Dunbar 3-19, D. McFadden 2-19, J. Witten 1-10, L. Whitehead 1-8, G. Escobar 1-7, B. Butler 1-3, A. Morris 1-3

**PASSING:** M. Sanchez 9-17-85-0TDs-2, D. Prescott 4-8-37-0TDs-0, T. Romo 3-4-29-1TD-0

### INTERCEPTIONS: None

SACKS: J. Crawford 1.0, R. Gregory 1.0

# 2016 UNOFFICIAL DEPTH CHART

### Compiled by the Eagles public relations staff

OFFEI	NSE			
WR	17 Nelson Agholor	16 Bryce Treggs		
LT	71 Jason Peters	69 Dillon Gordon		
LG	76 Allen Barbre	73 Isaac Seumalo		
С	62 Jason Kelce	61 Stefen Wisniewski	68 Josh Andrews	
RG	79 Brandon Brooks	61 Stefen Wisniewski		
RT	65 Lane Johnson	72 Halapoulivaati Vaitai		
TE	86 Zach Ertz	87 Brent Celek	47 Trey Burton	
WR	81 Jordan Matthews	19 Paul Turner		
WR	18 Dorial Green-Beckham			
RB	43 Darren Sproles	39 Byron Marshall	35 Terrell Watson	
QB	11 Carson Wentz	10 Chase Daniel		
DEFE	NSE			
DE	55 Brandon Graham	75 Vinny Curry	56 Bryan Braman	
DT	91 Fletcher Cox	97 Destiny Vaeao	77 Taylor Hart	
DT	96 Bennie Logan	94 Beau Allen		
DE	98 Connor Barwin	90 Marcus Smith	51 Steven Means	
OLB	53 Nigel Bradham	52 Najee Goode		
MLB	58 Jordan Hicks	50 Stephen Tulloch		
OLB	95 Mychal Kendricks	54 Kamu Grugier-Hill		
CB	21 Leodis McKelvin	31 Jalen Mills	36 Dwayne Gratz	
CB	22 Nolan Carroll	37 C.J. Smith		
S	23 Rodney McLeod	42 Chris Maragos		
S	27 Malcolm Jenkins	26 Jaylen Watkins	29 Terrence Brooks	
SPECI	AL TEAMS			
Ρ	8 Donnie Jones			
Κ	6 Caleb Sturgis			
Н	8 Donnie Jones	10 Chase Daniel		
PR	43 Darren Sproles	17 Nelson Agholor		
KOR	17 Nelson Agholor	39 Byron Marshall	19 Paul Turner	
LS	45 Rick Lovato	87 Brent Celek	47 Trey Burton	

PRONUN	CIATION GUIDE	PRACTICE SQUAD					
Nelson Agholor	AGG-uh-lore	NO	NAME	POS	HT	WT	COLLEGE
Allen Barbre	BAR-ber	2	Aaron Murray	QB	6-1	207	Georgia
Kenjon Barner	ken-YON	14	David Watford	WR	6-2	212	Hampton
Jon Dorenbos	DORN-boss	38	Aaron Grymes	СВ	5-11	185	Idaho
Najee Goode	NAH-jee GOOD	48	48 Don Cherry I	LB	6-2	240	Villanova
Dorial Green-Beckham	dore-ee-ELL	74	Aaron Neary	С	6-4	301	Eastern Washington
Kamu Grugier-Hill	KAH-moo GREW-jay HILL	78	Darrell Greene	G	6-3	321	San Diego State
Jason Kelce	KELL-see	82	Anthony Denham	TE	6-4	235	Utah
Chris Maragos	MARE-uh-gose	84	Marcus Johnson	WR	6-1	204	Texas
Isaac Seumalo	say-uh-MAH-low		Aziz Shittu	DT	6-2	288	Stanford
Wendell Smallwood	when-DELL	93	AZIZ SHITTU	וע	0-2	200	Stanioru
Destiny Vaeao	VIE-ow						
Halapoulivaati Vaitai	hal-lah-P00-lee-VAH-tee VIE-tie						
Stefen Wisniewski	STEFF-in wiz-NEW-ski						

# **ALPHABETICAL ROSTER**

	NAME	POS		WT				COLLEGE	HOMETOWN	HOW ACQ
17	Agholor, Nelson	WR	6-0	198	5/24/93	23	2	USC	Tampa, FL	D1-15
	Allen, Beau	DT	6-3	327	11/14/91	25	3	Wisconsin	Minnetonka, MN	D7-14
68	Andrews, Josh	C/G	6-2	311	6/21/91	25	2	Oregon State	Ontario, CA	FA-14
76	Barbre, Allen	G/T	6-4	310	6/22/84	32	9	Missouri Southern State		FA-13
98	Barwin, Connor	DE	6-4	264	10/15/86	30	8	Cincinnati	Detroit, MI	FA-Hou-13
53	Bradham, Nigel	LB	6-2	241	9/04/89	27	5	Florida State	Crawfordville, FL	FA-Buf-16
56	Braman, Bryan	DE	6-5	241	5/04/87	29	6	West Texas A&M	Spokane, WA	FA-Hou-14
79	Brooks, Brandon	G	6-5	335	8/19/89	27	5	Miami (OH)	Milwaukee, WI	FA-Hou-16
29	Brooks, Terrence	S	5-11	200	3/02/92	24	3	Florida State	Dunnellon, FL	W-Bal-16
47	Burton, Trey	TE CB	6-3 6-1	235 205	10/29/91	25	3	Florida	Venice, FL	FA-14 FA-Mia-14
22	Carroll, Nolan Calak, Brant		6-4	205 255	1/18/87	29 31	7 10	Maryland Cincinnati	Green Cove Springs, FL	D5b-07
87 91	Celek, Brent Cox, Fletcher	TE DT	0-4 6-4	255 310	1/25/85 12/13/90	26	5	Mississippi State	Cincinnati, OH Yazoo City, MS	D3D-07 D1-12
	Curry, Vinny	DE	6-3	279	6/30/88	28	5	Marshall	Neptune, NJ	D1-12 D2b-12
10	Daniel, Chase	QB	6-0	225	10/07/86	30	8	Missouri	Southlake, TX	FA-KC-16
86	Ertz, Zach	TE	6-5	250	11/10/90	26	4	Stanford	Danville, CA	D2-13
52		LB	6-0	244	6/04/89	27	5	West Virginia	Cleveland, OH	W-TB-13
69	Gordon, Dillon	T	6-4	322	9/02/93	23	R	LSU	River Ridge, LA	FA-16
55	Graham, Brandon	DE	6-2	265	4/03/88	28	7	Michigan	Detroit, MI	D1-10
	Gratz, Dwayne	CB	5-11	199	3/08/90	26	4	Connecticut	Piscataway, NJ	FA-16
18	Green-Beckham, Dorial		6-5	237	4/12/93	23	2	Oklahoma	Springfield, MO	T-Ten-16
54		LB	6-2	220	5/16/94	22	R	Eastern Illinois	Honolulu, HI	W-NE-16
77	Hart, Taylor	DT	6-6	305	2/22/91	25	3	Oregon	Tualatin, OR	W-SF-16
58	Hicks, Jordan	LB	6-1	236	6/27/92	24	2	Texas	Cincinnati, OH	D3-15
27	Jenkins, Malcolm	S	6-0	204	12/20/87	29	8	Ohio State	Piscataway, NJ	FA-N0-14
65	Johnson, Lane	T	6-6	317	5/08/90	26	4	Oklahoma	Groveton, TX	D1-13
8	Jones, Donnie	P	6-2	221	7/05/80		13	LSU	Baton Rouge, LA	FA-Hou-13
62	Kelce, Jason	С	6-3	295	11/05/87	29	6	Cincinnati	Cleveland, OH	D6a-11
95	Kendricks, Mychal	LB	6-0	240	9/28/90	26	5	California	Fresno, CA	D2a-12
96	Logan, Bennie	DT	6-2	315	12/28/89	27	4	LSU	Coushatta, LA	D3-13
45	Lovato, Rick	LS	6-2	249	9/09/92	24	1	Old Dominion	Middletown, NJ	FA-16
42	Maragos, Chris	S	5-10	200	1/06/87	30	7	Wisconsin	Racine, WI	FA-Sea-14
39	Marshall, Byron	RB	5-9	201	2/13/94	22	R	Oregon	San Jose, CA	FA-16
81	Matthews, Jordan	WR	6-3	212	7/16/92	24	3	Vanderbilt	Madison, AL	D2-14
21	McKelvin, Leodis	СВ	5-10	185	9/01/85	31	9	Troy	Waycross, GA	FA-16
23	McLeod, Rodney	S	5-10	195	6/23/90	26	5	Virginia	Hyattsville, MD	FA-LA-16
51	Means, Steven	DE	6-3	263	9/16/90	26	2	Buffalo	Buffalo, NY	PS-Hou-15
31	Mills, Jalen	СВ	6-0	191	4/06/94	22	R	LSU	DeSoto, TX	D7a-16
71	Peters, Jason	T	6-4	328	1/22/82			Arkansas	Queen City, TX	T-Buf-09
	Seumalo, Isaac	G/T	6-4	303	10/29/93	23		Oregon State	Corvallis, OR	D3-16
	Smith, C.J.	CB	5-11	189	5/10/93	23	R	North Dakota State	Burnsville, MN	FA-16
	Smith, Marcus	DE	6-3 5 (	251	3/31/92	24	3	Louisville Konson State	Columbus, GA	D1-14
43	Sproles, Darren	RB	5-6	190 102	6/20/83		4	Kansas State	Olathe, KS	T-NO-14
6	Sturgis, Caleb	K WR	5-9 6-0	192 185	8/09/89 4/30/94	27 22		Florida California	St. Augustine, FL Bellflower, CA	FA-15 W-SF-16
	Treggs, Bryce Tulloch, Stephen	LB	5-11	245	1/01/85	32		North Carolina State	Miami, FL	FA-16
	Turner, Paul	WR	5-11 5-10	245 193	5/10/93		R	Louisiana Tech		FA-16
	Vaeao, Destiny	DT	5-10 6-4	299	1/15/94	23 22	R	Washington State	West Monroe, LA Pago Pago, AS	FA-16
	Vaitai, Halapoulivaati	Т	6-6	320	6/16/93	22	R	TCU	Haltom, TX	D5b-16
	Watkins, Jaylen	S	5-11	194	11/27/91	25	2	Florida	Cape Coral, FL	D4-14
	Watson, Terrell	RB	6-1	240	8/22/93	23	1	Azusa Pacific	Oxnard, CA	FA-16
	Wentz, Carson	QB	6-5	237	12/30/92	24	R	North Dakota State	Bismarck, ND	D1-16
	Wisniewski, Stefen	C/G	6-3	305	3/22/89	27	6	Penn State	Pittsburgh, PA	FA-Jax-16
	,								5,	
INJU	JRED RESERVE									
	Barner, Kenjon	RB	5-9	195	4/28/90	26	3	Oregon	Riverside, CA	T-Car-14
33		СВ	5-10	190	10/16/88	28	5	LSU	Irving, TX	FA-Buf-16
	, Dorenbos, Jon	LS	6-0	250	7/21/80			Texas-El Paso	Garden Grove, CA	FA-06
	Mathews, Ryan	RB	6-0	220	10/10/87	29	7	Fresno St.	Bakersfield, CA	FA-SD-15
57		DE	6-6	239	10/17/93	23	R	Florida	Winston-Salem, NC	D7b-16
28	,	RB	5-10	208	1/20/94	22	R	West Virginia	Elkton, MD	D5a-16
	Tobin, Matt	G/T	6-6	290	6/05/90	26	4	lowa	Dyersville, IA	FA-13
59	Walker, Joe	LB	6-2	236	12/11/92	24	R	Oregon	Palos Verdes, CA	D7c-16

# NUMERICAL ROSTER

NO		DOC		WT	DOD						
	NAME Calob Sturgic	POS K	HT 5-9	WT 192	8/09/89	AGE 27	ЕХР 4	COLLEGE Florida	HOMETOWN	HOW ACQ FA-15	<b>'16 GP/S/IA</b> 16/0
6 8	Caleb Sturgis Donnie Jones	P	5-7 6-2	221	7/05/80	36	-	LSU	St. Augustine, FL Baton Rouge, LA	FA-15 FA-Hou-13	16/0
10	Chase Daniel	QB	6-0	225	10/07/86	30	8	Missouri	Southlake, TX	FA-HOU-13	1/0
11	Carson Wentz	QB	6-5	237	12/30/92	24	R	North Dakota State	Bismarck, ND	D1-16	16/16
16	Bryce Treggs	WR	6-0	185	4/30/94	22	R	California	Bellflower, CA	W-SF-16	9/1/7
17	Nelson Agholor	WR	6-0	198	5/24/93	23	2	USC	Tampa, FL	D1-15	15/14/1
18	Dorial Green-Beckham		6-5	237	4/12/93	23	2	Oklahoma	Springfield, MO	T-Ten-16	15/7/1
19	Paul Turner	WR	5-10		5/10/93	23	R	Louisiana Tech	West Monroe, LA	FA-16	4/2/2
21	Leodis McKelvin	СВ	5-10		9/01/85	31	9	Troy	Waycross, GA	FA-16	13/12/3
22	Nolan Carroll	СВ	6-1	205	1/18/87	29	7	Maryland	Green Cove Springs, FL		16/16
23	Rodney McLeod	S	5-10	195	6/23/90	26	5	Virginia	Hyattsville, MD	FA-LA-16	16/16
26	Jaylen Watkins	S	5-11	194	11/27/91	25	2	Florida	Cape Coral, FL	D4-14	16/4
27	Malcolm Jenkins	S	6-0	204	12/20/87	29	8	Ohio State	Piscataway, NJ	FA-N0-14	16/16
29	Terrence Brooks	S	5-11	200	3/02/92	24	3	Florida State	Dunnellon, FL	W-Bal-16	11/0/5
31	Jalen Mills	СВ	6-0	191	4/06/94	22	R	LSU	DeSoto, TX	D7a-16	16/2
35	Terrell Watson	RB	6-1	240	8/22/93	23	1	Azusa Pacific	Oxnard, CA	FA-16	1/0
36	Dwayne Gratz	СВ	5-11	199	3/08/90	26	4	Connecticut	Piscataway, NJ	FA-16	6/0/3
37	C.J. Smith	СВ		189	5/10/93	23	R	North Dakota State	Burnsville, MN	FA-16	10/0/2
39	Byron Marshall	RB	5-9	201	2/13/94	22	R	Oregon	San Jose, CA	FA-16	3/0
42	Chris Maragos	S	5-10		1/06/87	30	7	Wisconsin	Racine, WI	FA-Sea-14	16/0
43	Darren Sproles	RB	5-6	190	6/20/83	33	12	Kansas State	Olathe, KS	T-NO-14	15/6/1
45	Rick Lovato	LS	6-2	249	9/09/92	24	1	Old Dominion	Middletown, NJ	FA-16	5/0
47	Trey Burton	TE	6-3	235	10/29/91	25	3	Florida	Venice, FL	FA-14	15/4/1
50	Stephen Tulloch	LB	5-11	245	1/01/85	32			Miami, FL	FA-16	12/1
51	Steven Means	DE	6-3	263	9/16/90	26	2	Buffalo	Buffalo, NY	PS-Hou-15	8/0/8
52	Najee Goode	LB	6-0	244	6/04/89	27	5	West Virginia	Cleveland, OH	W-TB-13	16/0
53	Nigel Bradham	LB	6-2	241	9/04/89	27	5	Florida State	Crawfordville, FL	FA-Buf-16	16/16
54	Kamu Grugier-Hill	LB	6-2	220	5/16/94	22	R	Eastern Illinois	Honolulu, HI	W-NE-16	12/0/4
55	Brandon Graham	DE DE	6-2 6-5	265 241	4/03/88	28	7	Michigan West Texas A&M	Detroit, MI	D1-10	16/16
56 58	Bryan Braman Jordan Hicks	LB	6-5	236	5/04/87 6/27/92	29 24	6 2	Texas	Spokane, WA	FA-Hou-14 D3-15	16/0 16/16
61	Stefen Wisniewski	C/G	6-3	305	3/22/89	24 27	6	Penn State	Cincinnati, OH Pittsburgh, PA	FA-Jax-16	16/6
62	Jason Kelce	C/0	6-3	295	3/22/87 11/05/87	27	6	Cincinnati	• •	D6a-11	16/16
62 65	Lane Johnson	т	6-5 6-6	317	5/08/90	27	6 4	Oklahoma	Cleveland, OH	D0a-11 D1-13	6/6
68	Josh Andrews	C/G	6-0 6-2	317	6/21/91	20 25	2	Oregon State	Groveton, TX Ontario, CA	FA-14	3/0/13
69	Dillon Gordon	T	6-4	322	9/02/93	23	R	LSU	River Ridge, LA	FA-14 FA-16	1/0/15
71	Jason Peters	Ť	6-4	328	1/22/82	34		Arkansas	Queen City, TX	T-Buf-09	16/16
72	Halapoulivaati Vaitai	Ť	6-6	320	6/16/93	23	R	TCU	Haltom, TX	D5b-16	7/6/9
73	Isaac Seumalo	G/T	6-4	303	10/29/93	23	R	Oregon State	Corvallis, OR	D3-16	9/4/7
	Vinny Curry	DE	6-3	279	6/30/88	28			Neptune, NJ	D2b-12	16/0
	Allen Barbre	G/T	6-4	310	6/22/84		9	Missouri Southern St.		FA-13	12/12/4
77	Taylor Hart	DT	6-6	305	2/22/91	25		Oregon	Tualatin, OR	W-SF-16	1/0/15
79	Brandon Brooks	G	6-5	335	8/19/89	27	5	Miami (OH)	Milwaukee, WI	FA-Hou-16	14/14/2
81	Jordan Matthews	WR	6-3	212	7/16/92	24	3	Vanderbilt	Madison, AL	D2-14	14/13/2
	Zach Ertz	TE	6-5	250	11/10/90	26	4	Stanford	Danville, CA	D2-13	14/12/2
87	Brent Celek	TE	6-4	255	1/25/85	31		Cincinnati	Cincinnati, OH	D5b-07	16/8
90		DE	6-3	251	3/31/92	24	3	Louisville	Columbus, GA	D1-14	16/0
91	Fletcher Cox	DT	6-4	310	12/13/90	26	5	Mississippi State	Yazoo City, MS	D1-12	16/16
94	Beau Allen	DT	6-3	327	11/14/91	25	3	Wisconsin	Minnetonka, MN	D7-14	16/3
95	Mychal Kendricks	LB	6-0	240	9/28/90	26	5	California	Fresno, CA	D2a-12	15/8/1
96	Bennie Logan	DT	6-2	315	12/28/89	27	4	LSU	Coushatta, LA	D3-13	13/13/3
97	Destiny Vaeao	DT	6-4	299	1/15/94	22	R	Washington State	Pago Pago, AS	FA-16	16/0
98	Connor Barwin	DE	6-4	264	10/15/86	30	8	Cincinnati	Detroit, MI	FA-Hou-13	16/16
	JRED RESERVE										
	Ryan Mathews	RB	6-0	220	10/10/87	29	7	Fresno State	Bakersfield, CA	FA-SD-15	13/8/2
	Wendell Smallwood	RB	5-10		1/20/94	22	R	West Virginia	Elkton, MD	D5a-16	13/3
	Ron Brooks	СВ	5-10		10/16/88	28	5	LSU	Irving, TX	FA-Buf-16	6/5
	Kenjon Barner	RB		195	4/28/90	26	3	Oregon	Riverside, CA	T-Car-14	13/0/1
	Jon Dorenbos	LS	6-0	250	7/21/80	36		Texas-El Paso	Garden Grove, CA	FA-06	13/0
57		DE	6-6	239	10/17/93	23	R	Florida	Winston-Salem, NC	D7b-16	
59	Joe Walker	LB	6-2	236	12/11/92	24	R	Oregon	Palos Verdes, CA	D7c-16	
64	Matt Tobin	G/T	6-6	290	6/05/90	26	4	lowa	Dyersville, IA	FA-13	12/1/1

# **POSITIONAL ROSTER**

	NO	NAME	POS	HT	WT	DOR	AGE_	EXP	COLLEGE	HOMETOWN	HOW ACQ
	10	Chase Daniel	QB	6-0	225	10/07/86	30	8	Missouri	Southlake, TX	FA-KC-16
QB	11	Carson Wentz	QB	6-5	237	12/30/92	24	R	North Dakota State	Bismarck, ND	D1-16
	24		RB	6-0	220	10/10/87	29	7	Fresno St.	Bakersfield, CA	FA-SD-15
		-		5-10	208	1/20/94	22	R	West Virginia	Elkton, MD	D5a-16
m	34	Kenjon Barner (IR)	RB	5-9	195	4/28/90	26	3	Oregon	Riverside, CA	T-Car-14
RB	35	Terrell Watson	RB	6-1	240	8/22/93	23	1	Azusa Pacific	Oxnard, CA	FA-16
	39	Byron Marshall	RB	5-9	201	2/13/94	22	R	Oregon	San Jose, CA	FA-16
	43	Darren Sproles	RB	5-6	190	6/20/83	33	12	Kansas State	Olathe, KS	T-NO-14
	16	Bryce Treggs	WR	6-0	185	4/30/94	22	R	California	Bellflower, CA	W-SF-16
~	17	Nelson Agholor	WR	6-0	198	5/24/93	23	2	USC	Tampa, FL	D1-15
WR	18	Dorial Green-Beckham		6-5	237	4/12/93	23	2	Oklahoma	Springfield, MO	T-Ten-16
	19	Paul Turner	WR	5-10	193	5/10/93	23	R	Louisiana Tech	West Monroe, LA	FA-16
	81	Jordan Matthews	WR	6-3	212	7/16/92	24	3	Vanderbilt	Madison, AL	D2-14
		Trey Burton	TE	6-3	235	10/29/91	25	3	Florida	Venice, FL	FA-14
H	86		TE	6-5	250	11/10/90	26	4	Stanford	Danville, CA	D2-13
	87	Brent Celek	TE	6-4	255	1/25/85	31		Cincinnati Dona Chata	Cincinnati, OH	D5b-07
	61	Stefen Wisniewski	C/G	6-3 6-3	305	3/22/89	27	6	Penn State	Pittsburgh, PA	FA-Jax-16
ш		Jason Kelce Matt Tobin (IR)	C c/T	6-3 6-6	295	11/05/87	29 26	6 4	Cincinnati Iowa	Cleveland, OH	D6a-11
Z	64 65	Lane Johnson	G/T T	6-6 6-6	290 317	6/05/90 5/08/90	26	4	lowa Oklahoma	Dyersville, IA Groveton, TX	FA-13 D1-13
ш		Josh Andrews	C/G	6-0 6-2	317	6/21/91	20 25	2	Oregon State	Ontario, CA	FA-14
OFFENSIVE LINE	69	Dillon Gordon	G	0-2 6-4	322	9/02/93	25 23	R	LSU	River Ridge, LA	FA-14 FA-16
NS	71	Jason Peters	т	6-4	328	1/22/82	34	13	Arkansas	Queen City, TX	T-Buf-09
μ	72	Halapoulivaati Vaitai	τ.	6-6	320	6/16/93	23	R	TCU	Haltom, TX	D5b-16
Ē	73	•	G	6-4	303	10/29/93	23	R	Oregon State	Corvallis, OR	D3-16
		Allen Barbre	G/T	6-4	310	6/22/84	32	9	Missouri Southern State		FA-13
	79	Brandon Brooks	G	6-5	335	8/19/89	27	5	Miami (OH)	Milwaukee, WI	FA-Hou-16
	51	Steven Means	DE	6-3	263	9/16/90	26	2	Buffalo	Buffalo, NY	PS-Hou-15
	55	Brandon Graham	DE	6-2	265	4/03/88	28	7	Michigan	Detroit, MI	D1-10
ш	56	Bryan Braman	DE	6-5	241	5/04/87	29	6	West Texas A&M	Spokane, WA	FA-Hou-14
Z	57	Alex McCalister (IR)	DE	6-6	239	10/17/93	23	R	Florida	Winston-Salem, NC	D7b-16
	75	Vinny Curry	DE	6-3	279	6/30/88	28	5	Marshall	Neptune, NJ	D2b-12
Σ	77	,	DT	6-6	305	2/22/91	25	3	Oregon	Tualatin, OR	W-SF-16
NS		Marcus Smith	DE	6-3	251	3/31/92	24	3	Louisville	Columbus, GA	D1-14
H		Fletcher Cox	DT	6-4	310	12/13/90	26	5	Mississippi State	Yazoo City, MS	D1-12
DEFENSIVE LINE		Beau Allen	DT	6-3	327	11/14/91	25	3	Wisconsin	Minnetonka, MN	D7-14
		Bennie Logan	DT	6-2	315	12/28/89	27	4	LSU Washington Clate	Coushatta, LA	D3-13
	97	Destiny Vaeao	DT	6-4 6-4	299	1/15/94	22	R	Washington State	Pago Pago, AS	FA-16
		Connor Barwin Stephen Tulloch	DE LB		264 245	10/15/86 1/01/85	30	8	Cincinnati North Carolina State	Detroit, MI Miami, FL	FA-Hou-13 FA-16
	50	-	LB	6-0	245	6/04/89	27	5	West Virginia	Cleveland, OH	W-TB-13
	53	Nigel Bradham	LB	6-2	244	9/04/89	27	5	Florida State	Crawfordville, FL	FA-Buf-16
LB	54	Kamu Grugier-Hill	LB	6-2	220	5/16/94	22	R	Eastern Illinois	Honolulu, HI	W-NE-16
	58	Jordan Hicks	LB	6-1	236	6/27/92	24	2	Texas	Cincinnati, OH	D3-15
		Joe Walker (IR)	LB	6-2	236	12/11/92	24	R	Oregon	Palos Verdes, CA	D7c-16
	95		LB	6-0	240	9/28/90	26	5	California	Fresno, CA	D2a-12
	21	Leodis McKelvin	СВ	5-10		9/01/85	31	9	Troy	Waycross, GA	FA-16
	22		СВ	6-1	205	1/18/87	29	7	Maryland	Green Cove Springs, FL	FA-Mia-14
	23	Rodney McLeod	S	5-10		6/23/90	26	5	Virginia	Hyattsville, MD	FA-LA-16
DEF. BACKS		Jaylen Watkins	S		194	11/27/91	25	2	Florida	Cape Coral, FL	D4-14
AC		Malcolm Jenkins	S	6-0	204	12/20/87	29	8	Ohio State	Piscataway, NJ	FA-NO-14
8	29		S		200	3/02/92	24	3	Florida State	Dunnellon, FL	W-Bal-16
E.	31	Jalen Mills	CB	6-0	191	4/06/94	22		LSU	DeSoto, TX	D7a-16
DI			CB	5-10		10/16/88	28	5	LSU	Irving, TX	FA-Buf-16
	36		CB		199	3/08/90	26	4	Connecticut	Piscataway, NJ	FA-16
		C.J. Smith	CB	5-11	189	5/10/93	23	R	North Dakota State	Burnsville, MN	FA-16
		Chris Maragos	S		200	1/06/87	30	7	Wisconsin	Racine, WI	FA-Sea-14
	6	Caleb Sturgis	K	5-9	192	8/09/89	27	4	Florida	St. Augustine, FL	FA-15
ST	8	Donnie Jones Bisk Levate	P	6-2	221	7/05/80	36	13	LSU Old Dominion	Baton Rouge, LA	FA-Hou-13
	45 46	Rick Lovato Jon Dorenbos (IR)	LS LS	6-2 6-0	249 250	9/09/92 7/21/80	24 36	1	Old Dominion Texas-El Paso	Middletown, NJ Garden Grove, CA	FA-16 FA-06
	40	Soli Dol elibos (IK)	23	0-0	230	//21/00	30	14	IGAG5-ELF 030	Carden Grove, CA	1 A-00

# **ROSTER BREAKDOWN**

	HOW THEY WERE ACQUIRE	ED		BY DRAFT ROU	JND		BY EXPERIEN	ICE A	ND G	AMES	5
2006	Jon Dorenbos (IR)	FA	1st	Leodis McKelvin	Buf	2008	Player	Exp	GP	GS	w/Phi
2007	Brent Celek	D5b		Malcolm Jenkins	NO	2009	Jon Dorenbos (IR)	14	201	0	162/0
2009	Jason Peters	T-Buf		Ryan Mathews (IR)	SD	2010	Donnie Jones	13	198	0	64/0
2010	Brandon Graham	D1		Brandon Graham	Phi	2010	Darren Sproles	12	177	28	46/9
2011	Jason Kelce	D6a		Fletcher Cox	Phi	2012	Jason Peters	13	169	159	104/104
2012	Fletcher Cox	D1		Lane Johnson	Phi	2013	Brent Celek	10	159	123	
	Mychal Kendricks	D2a		Marcus Smith	Phi	2014	Stephen Tulloch	11	159	113	12/1
	Vinny Curry	D2b		Nelson Agholor	Phi	2015	Malcolm Jenkins	8	119	111	48/48
2013	Allen Barbre	FA		Carson Wentz	Phi	2016	Connor Barwin	8	113	96	64/64
	Connor Barwin	FA-Hou	2nd	Connor Barwin	Hou	2009	Leodis McKelvin	9	111	72	13/12
	Donnie Jones	FA-Hou		Stefen Wisniewski	Oak	2011	Nolan Carroll	7	101	54	43/28
	Lane Johnson	D1		Mychal Kendricks	Phi	2012	Brandon Graham	7	96	39	
	Zach Ertz	D2		Vinny Curry	Phi	2012	Bryan Braman	6	94	0	48/0
	Bennie Logan	D3		Zach Ertz	Phi	2013	Stefen Wisniewski	6	93	83	16/6
	Matt Tobin (IR)	RFA		Jordan Matthews	Phi	2014	Chris Maragos	7	93	2	47/2
2014	Najee Goode	W-TB FA-NO	کسط	D. Green-Beckham Brandon Brooks	Ten	2015 2012	Ryan Mathews (IR)	7	86	66	26/14
2014	Malcolm Jenkins Chris Maragos	FA-NO FA-Sea	Jru	Bennie Logan	Hou Phi	2012	Rodney McLeod Fletcher Cox	5 5	80 79	64	16/16
	Bryan Braman	FA-Sea FA-Hou		Dwayne Gratz	Jax	2013	Jason Kelce	5 6	79	73 78	
	Darren Sproles	T-NO		Terrence Brooks	Bal	2013	Allen Barbre	6 9	78 76	78 36	44/29
	Nolan Carroll	FA-Mia		Jordan Hicks	Phi	2014	Nigel Bradham	9 5	78	30 54	44/29
	Marcus Smith	D1		Isaac Seumalo	Phi	2015	Mychal Kendricks	5	70	54 61	10/10
	Jordan Matthews	D2	4th	Darren Sproles	SD	2005	Vinny Curry	5	68	0	
	Jaylen Watkins	D4		Stephen Tulloch	Ten	2006	Brandon Brooks	5	64	58	14/14
	Beau Allen	D7		Allen Barbre	GB	2007	Zach Ertz	4	61	27	14/14
	Josh Andrews	RFA		Nigel Bradham	Buf	2012	Caleb Sturgis	4	61	0	29/0
	Trey Burton	RFA		Ron Brooks (IR)	Buf	2012	Bennie Logan	4	59	51	2770
	Kenjon Barner (IR)	T-Car		Jaylen Watkins	Phi	2014	Chase Daniel	8	56	2	1/0
2015	Ryan Mathews (IR)	FA-SD	5th	Brent Celek	Phi	2007	Ron Brooks (IR)	5	53	8	6/5
	Nelson Agholor	D1		Nolan Carroll	Mia	2010	Lane Johnson	4	50	50	
	Jordan Hicks	D3		Najee Goode	ТВ	2012	Beau Allen	3	48	5	
	Caleb Sturgis	FA		Steven Means	ТВ	2013	Najee Goode	5	48	1	45/1
	Steven Means	PS-Hou		Caleb Sturgis	Mia	2013	Jordan Matthews	3	46	35	
2016	Leodis McKelvin	FA		Taylor Hart	Phi	2014	Trey Burton	3	46	4	
	Brandon Brooks	FA-Hou		Wendell Smallwood (IR)		2016	Dwayne Gratz	4	43	25	0/0
	Rodney McLeod	FA-LA		•		2016	Matt Tobin (IR)	4	42	21	
	Ron Brooks (IR)	FA-Buf	6th	Jason Kelce	Phi	2011	Marcus Smith	3	37	0	
	Chase Daniel	FA-KC		Kenjon Barner (IR)	Car	2013	Terrence Brooks	3	34	0	11/0
	Nigel Bradham	FA-Buf		Kamu Grugier-Hill	NE	2016	D. Green-Beckham	2	31	11	15/6
	Stefen Wisniewski		7th	Donnie Jones	Sea	2004	Kenjon Barner (IR)	3	31	0	23/0
	Carson Wentz	D1		Beau Allen	Phi	2014	Nelson Agholor	2	28	26	
	Isaac Seumalo Wendell Smallwood (IR)	D3		Jalen Mills Alex McCalister (IR)	Phi	2016	Jordan Hicks	2	24	21	
	Halapoulivaati Vaitai	D5a		•••••	Phi Phi	2016	Jaylen Watkins	2	24	4	0/0
	Jalen Mills	D5b D7a	FA	Joe Walker (IR) Jon Dorenbos (IR)	Buf	2016 2003	Steven Means	2	19	0	8/0
	Alex McCalister (IR)	D7a D7b	ГА	Jason Peters	Buf	2003	Carson Wentz Jalen Mills	R R	16 16	16	
	Joe Walker (IR)	D75		Chase Daniel	Was	2004	Josh Andrews	2	16	2 0	
	Dillon Gordon	RFA		Chris Maragos	SF	2010	Destiny Vaeao	R	16	0	
	Destiny Vaeao	RFA		Bryan Braman	Hou	2010	Taylor Hart	3	15	1	14/1
	C.J. Smith	RFA		Rodney McLeod	Stl	2012	Wendell Smallwood (IR)	R	13	3	14/1
	Dorial Green-Beckham	T-Ten		Matt Tobin (IR)	Phi	2013	Kamu Grugier-Hill	R	12	0	
	Stephen Tulloch	FA		Josh Andrews	Phi	2014	C.J. Smith	R	10	0	
	Terrence Brooks	W-Bal		Trey Burton	Phi	2014	Isaac Seumalo	R	.0	4	
	Kamu Grugier-Hill	W-NE		Rick Lovato	Chi	2015	Bryce Treggs	R	9	1	
	Bryce Treggs	W-SF		Terrell Watson	Cin	2015	Halapoulivaati Vaitai	R	7	6	
	Taylor Hart	W-SF		Paul Turner	Phi	2016	Rick Lovato	1	7	Ō	3/0
	Paul Turner	FA		Dillon Gordon	Phi	2016	Paul Turner	R	4	2	
	Dwayne Gratz	FA		C.J. Smith	Phi	2016	Byron Marshall	R	3	0	
	Rick Lovato	FA		Destiny Vaeao	Phi	2016	Dillon Gordon	R	1	0	
	Byron Marshall	RFA		Byron Marshall	Phi	2016	Terrell Watson	1	1	0	
	Terrell Watson	FA		Bryce Treggs	SF	2016	Alex McCalister (IR)	R	0	0	
							Joe Walker (IR)	R	0	0	

# **HOMETOWN BREAKDOWN**



CALIFORNIA (10)	
Josh Andrews Kenjon Barner (IR) Jon Dorenbos (IR) Zach Ertz Mychal Kendricks Byron Marshall Ryan Mathews (IR) Bryce Treggs Joe Walker (IR) Terrell Watson	Ontario Riverside Garden Grove Danville Fresno San Jose Bakersfield Bellflower Palos Verdes Oxnard
FLORIDA (8)	
Nelson Agholor Nigel Bradham Terrence Brooks Trey Burton Nolan Carroll Caleb Sturgis Stephen Tulloch Jaylen Watkins	Tampa Crawfordville Dunnellon Venice Green Cove Springs St. Augustine Miami Cape Coral
TEXAS (6)	
Ron Brooks (IR) Chase Daniel Lane Johnson Jalen Mills Jason Peters Halapoulivaati Vaitai	Irving Southlake Groveton DeSoto Queen City Haltom
LOUISIANA (4)	
Dillon Gordon Donnie Jones Bennie Logan	River Ridge Baton Rouge Coushatta

West Monroe

Paul Turner

OHIO (4) Brent Celek Najee Goode Jordan Hicks Jason Kelce

Cincinnati Cleveland Cincinnati Cleveland

> Neptune Piscataway

> Piscataway

Middletown

Waycross

Columbus

Detroit

Detroit

Minnetonka

Burnsville

### **NEW JERSEY (4)**

Vinny Curry Dwayne Gratz Malcolm Jenkins Rick Lovato

GEORGIA (2) Leodis McKelvin Marcus Smith

MARYLAND (2)

Rodney McLeod Hvattsville Wendell Smallwood (IR)Elkton

### MICHIGAN (2)

Connor Barwin Brandon Graham

MINNESOTA (2) Beau Allen

C.J. Smith

MISSOURI (2) Allen Barbre Granby Dorial Green-Beckham Springfield

OREGON (2) Taylor Hart Isaac Seumalo

Tualatin Corvallis

WISCONSIN (2)	
Brandon Brooks	Milwaukee
Chris Maragos	Racine
<b>OTHER STATES (1</b>	each)
Jordan Matthews	Madison, AL
Kamu Grugier-Hill	Honolulu, HI
Matt Tobin (IR)	Dyersville, IA
Darren Sproles	Olathe, KS
Fletcher Cox	Yazoo City, MS
Alex McCalister (IR)	Winston Salem, NC
Carson Wentz	Bismarck, ND
Steven Means	Buffalo, NY
Stefen Wisniewski	Pittsburgh, PA
Bryan Braman	Spokane, WA
OTHER TERRITOR	IES
Destiny Vaeao	Pago Pago, American
	Samoa

# **CONTRACT STATUS**

	NAME	2016	2017	2018	2019	2020	2021	2022	CONTRACT DETAILS
QB	Chase Daniel				UFA				Signed 3-year contract as UFA in 2016
a	Carson Wentz					<b>5Y OPT</b>			Signed 4-year rookie contract in 2016
	Kenjon Barner (IR)		RFA						Signed 2-year reserve/future contract in 2015
	Byron Marshall				ERFA				Signed 3-year contract in 2016
RB	Ryan Mathews (IR)			UFA					Signed 3-year contract as UFA in 2015
_	Wendell Smallwood (IR)					UFA			Signed 4-year rookie contract in 2016
	Darren Sproles			UFA					Signed 1-year contract extension in 2016
	Terrell Watson				ERFA				Signed 3-year contract in 2016
	Nelson Agholor				5Y OPT				Signed 4-year rookie contract in 2015
	Dorial Green-Beckham				UFA				Signed 4-year rookie contract with TEN in 2015
NR NR	Jordan Matthews			UFA					Signed 4-year rookie contract in 2014
	Bryce Treggs				RFA				Signed 3-year contract as rookie FA w/SF in 2016
	Paul Turner			ERFA					Signed 2-year contract in 2016
	Trey Burton		RFA						Signed 3-year contract as rookie FA in 2014
Ë	Brent Celek				UFA				Signed 3-year contract in 2016
	Zach Ertz							UFA	Signed 5-year contract extension in 2016
	Josh Andrews			RFA					Signed 3-year reserve/future contract in 2015
	Allen Barbre			UFA					Signed 3-year contract extension in 2014
ш	Brandon Brooks						UFA		Signed 5-year contract as UFA in 2016
LINE	Dillon Gordon				RFA				Signed 3-year contract as rookie FA in 2016
	Lane Johnson							UFA	Signed 6-year contract in 2016
	Jason Kelce						UFA		Signed 6-year contract extension in 2014
Ž	Jason Peters				UFA				Signed 4-year contract extension in 2014
OFFENSIVE	Isaac Seumalo					UFA			Signed 4-year rookie contract in 2016
Ч	Matt Tobin (IR)			UFA					Signed 2-year contract in 2016
	Halapoulivaati Vaitai					UFA			Signed 4-year rookie contract in 2016
	Stefen Wisniewski		UFA						Signed 1-year contract as UFA in 2016
	Beau Allen			UFA					Signed 4-year rookie contract in 2014
	Conner Barwin				UFA				Signed 6-year contract as UFA in 2013
	Bryan Braman		UFA						Signed 1-year contract extension in 2015
Ï	Fletcher Cox								Signed 6-year contract extension in 2016
DEFENSIVE LINE	Vinny Curry						UFA		Signed 5-year contract in 2016
×	Brandon Graham				UFA				Signed 4-year contract in 2015
IS	Taylor Hart			UFA					Signed 4-year rookie contract in 2014
EN I	Bennie Logan		UFA						Signed 4-year rookie contract in 2013
<b>H</b>	Steven Means			UFA					Signed 3-year contract in 2015
	Alex McCalister (IR)					UFA			Signed 4-year rookie contract in 2016
	Marcus Smith			<b>5Y OPT</b>					Signed 4-year rookie contract in 2014
	Destiny Vaeao				RFA				Signed 3-year contract as rookie FA in 2016
	Nigel Bradham			UFA					Signed 2-year contract as UFA in 2016
	Najee Goode		UFA						Signed 1-year contract in 2016
	Kamu Grugier-Hill					UFA			Signed 4-year rookie contract with NE in 2016
Bs	Jordan Hicks				UFA				Signed 4-year rookie contract in 2015
	Mychal Kendricks					UFA			Signed 4-year contract extension in 2015
	Stephen Tulloch		UFA						Signed 1-year contract in 2016
	Joe Walker (IR)					UFA			Signed 4-year rookie contract in 2016
	Ron Brooks (IR)				UFA				Signed 3-year contract as UFA in 2016
	Terrence Brooks			UFA					Signed 4-year rookie contract with Bal in 2014
KS	Nolan Carroll		UFA						Signed 1-year contract in 2016
AC	Dwayne Gratz			UFA					Signed 2-year contract in 2016
DEFENSIVE BACKS	Malcolm Jenkins						UFA		Signed 5-year contract in 2016
N E	Chris Maragos					UFA			Signed 3-year contract extension in 2016
ISI	Leodis McKelvin			UFA					Signed 2-year contract in 2016
Ē	Rodney McLeod						UFA		Signed 5-year contract as UFA in 2016
E	Jalen Mills					UFA			Signed 4-year rookie contract in 2016
	C.J. Smith			ERFA					Signed 2-year contract in 2016
	Jaylen Watkins		ERFA						Signed 2-year contract in 2015
	Jon Dorenbos (IR)					UFA			Signed 3-year contract extension in 2016
	Donnie Jones					UFA			Signed 3-year contract extension in 2016
ST	Rick Lovato				ERFA				Signed 3-year contract in 2016
	Caleb Sturgis			UFA					Signed 1-year contract extension in 2016
									5

# **2016 PERSONNEL MOVES**

- January 4 Re-signed the following players to reserve/future contracts: T Brett Boyko, G Malcolm Bunche, LB Brandon Hepburn, WR Freddie Martino, RB Kevin Monangai, NT Travis Raciti and LB Deontae Skinner
- January 14 Re-signed TE Chris Pantale to a reserve/future contract
- January 18 Named Doug Pederson as head coach
- January 20 Agreed to terms with the following 15 assistant coaches: Jim Schwartz (defensive coordinator), Frank Reich (offensive coordinator), Dave Fipp (special teams), Eugene Chung (assistant offensive line/tight ends/run game), Phillip Daniels (defensive quality control/assistant defensive line), Ken Flajole (linebackers), Matthew Harper (assistant special teams), Tim Hauck (safeties), Greg Lewis (wide receivers), Justin Peelle (tight ends), Duce Staley (running backs), Jeff Stoutland (offensive line), Press Taylor (offensive quality control/assistant quarterbacks), Cory Undlin (defensive backs), Dino Vasso (defensive quality control/assistant secondary)
- January 21 Agreed to terms with John DeFilippo (quarterbacks coach) ... Signed RB Ross Scheuerman to a reserve/future contract
- January 25 Signed TE Zach Ertz to a five-year contract extension through 2021
- January 26 Agreed to terms with TE Brent Celek on a threeyear contract through 2018
- January 27 Agreed to terms with Chris Wilson (defensive line coach) and Joe D'Orazio (offensive quality control/assistant wide receivers)
- January 29 Agreed to terms with T Lane Johnson on a six-year contract through 2021
- February 2 Agreed to terms with DE Vinny Curry on a five-year contract through 2020
- February 8 Released WR Riley Cooper
- February 10 Re-signed LB Najee Goode to a one-year contract
- February 18 Signed QB McLeod Bethel-Thompson, CB Aaron Grymes, WR Seantavius Jones and WR Xavier Rush
- February 22 Agreed to terms with S Malcolm Jenkins on a five-year contract through 2020
- February 24 Released LB DeMeco Ryans
- March 1 Agreed to terms with QB Sam Bradford on a two-year contract through 2017
- March 4 Tendered one-year contract to G/T Matt Tobin ... RFA C David Molk retired from the NFL
- March 8 Signed CB Leodis McKelvin to a two-year contract
- March 9 Acquired a 2016 1st-round pick (8th overall) from Miami in exchange for LB Kiko Alonso, CB Byron Maxwell and a 2016 1st-round pick (13th overall) ... Acquired a 4th-round pick in 2016 from Tennessee in exchange for RB DeMarco Murray and a 4th-round pick in 2016 ... Agreed to terms with G Brandon Brooks on a five-year contract ... Agreed to terms with S Rodney McLeod on a five-year contract ... Agreed to terms with CB Ron Brooks on a three-year contract
- March 10 Signed QB Chase Daniel to a three-year contract through 2018 ... Agreed to terms with LB Nigel Bradham on a two-year contract
- March 11 Agreed to terms on a trade with Denver to send QB Mark Sanchez to the Broncos for a conditional pick in 2017 ... Released DL Brandon Bair

- March 15 Agreed to terms with CB Nolan Carroll on a oneyear contract
- March 16 Agreed to terms with WR Chris Givens on a one-year contract
- March 23 Agreed to terms with WR Rueben Randle on a oneyear contract
- April 1 Signed FB Ryan Mueller to a two-year contract ... Waived G/T Tanner Hawkinson
- April 4 Signed G/T Matt Tobin to a one-year contract ... Signed C/G Stefen Wisniewski to a one-year contract ... Released WR Seantavius Jones (non-football injury)
- April 18 Signed P Ryan Quigley to a one-year contract
- April 20 Acquired 1st-round draft pick (2nd overall) in 2016 and a 4th-round pick in 2017 from Cleveland for a 1st-round draft pick (8th overall), a 3rd-round pick (77th overall) and a 4th-round pick (100th overall) in 2016, a 1st-round pick in 2017 and a 2nd-round pick in 2018
- April 22 Signed WR T.J. Graham to a one-year contract
- April 26 Signed DT Mike Martin to a one-year contract
- April 28 Selected QB Carson Wentz (North Dakota State) in the 1st round (2nd overall)
- April 29 Selected G Isaac Seumalo (Oregon State) in the 3rd round (79th overall)
- April 30 Selected RB Wendell Smallwood (West Virginia) in the 5th round (153rd overall) ... Selected T Halapoulivaati Vaitai (TCU) in the 5th round (164th overall) ... Traded a 6th-round draft pick (188th overall) to Minnesota for a 6th-round pick (196th overall) and a 7th-round pick (240th overall) ... Selected S Blake Countess (Auburn) in the 6th round (196th overall) ... Selected CB Jalen Mills (LSU) in the 7th round (233rd overall) ... Selected DE Alex McCalister (Florida) in the 7th round (240th overall) ... Selected LB Joe Walker (Oregon) in the 7th round (251st overall)
- May 2 Released S Jerome Couplin and WR Freddie Martino
- May 3 Released LB Brandon Hepburn, FB Ryan Mueller and RB Ross Scheuerman
- May 4 Agreed to terms on a four-year contract with the following five draft picks: RB Wendell Smallwood (D5a), S Blake Countess (D6), CB Jalen Mills (D7a), DE Alex McCalister (D7b) and LB Joe Walker (D7c)
- May 5 Released RB Kevin Monangai and DT Travis Raciti ... Agreed to terms with the following 16 rookie free agents: LS John DePalma (West Virginia), LB Quentin Gause (Rutgers), G Dillon Gordon (LSU), G Darrell Greene (San Diego State), C Bruce Johnson (Maine), WR Marcus Johnson (Texas), WR Cayleb Jones (Arizona), RB Byron Marshall (Oregon), RB Cedric O'Neal (Valdosta State), WR Hunter Sharp (Utah State), DT Aziz Shittu (Stanford), CB C.J. Smith (North Dakota State), LB Myke Tavarres (Incarnate Word), WR Paul Turner (Louisiana Tech), DT Destiny Vaeao (Washington State) and DT Connor Wujciak (Boston College)
- May 6 Agreed to terms on a four-year contract with the following two draft picks: G Isaac Seumalo (D3) and T Halapoulivaati Vaitai (D5b)

# **2016 PERSONNEL MOVES**

- May 11 Named Joe Douglas as vice president of player personnel, Andy Weidl as assistant director of player personnel, Alec Halaby as vice president, football operations and strategy, Tom Donahoe as senior football advisor, Anthony Patch as senior director of college scouting, Trey Brown as director of college scouting, Mike Bradway as assistant director of college scouting and Rick Mueller as player personnel executive
- May 12 Agreed to terms on a four-year contract with QB Carson Wentz (D1)
- May 17 Agreed to terms with TE M.J. McFarland and LB Ty Powell ... Released OL Brett Boyko and QB McLeod Bethel-Thompson
- May 23 Agreed to terms with DT Derrick Lott ... Released P Ryan Quigley
- June 9 Placed LB Ty Powell on the reserve/retired list
- June 16 Signed DT Fletcher Cox to a six-year contract extension through 2022
- July 14 Waived DT Derrick Lott
- July 22 Released WR Jonathan Krause
- July 24 Signed QB McLeod Bethel-Thompson, LB Don Cherry and S Nick Perry
- July 27 Released LB Travis Long ... Signed WR David Watford ... Placed RB Ryan Mathews on the Active/Non-Football Injury List
- July 29 Signed RB Darren Sproles to a 1-year contract extension
- August 4 DT Connor Wujciak was waived/injured
- August 5 Signed WR Deon Long
- August 14 Released WR Deon Long and OL Malcolm Bunche
- August 16 Acquired WR Dorial Green-Beckham from the Tennessee Titans in exchange for OL Dennis Kelly
- August 21 Released WR T.J. Graham, C Bruce Johnson, RB Cedric O'Neal, and WR Xavier Rush
- August 22 Released LB Deontae Skinner
- August 23 Signed LB Stephen Tulloch to a one-year contract
- August 24 Waived WR Hunter Sharp with an injury settlement
- August 28 Released LS John DePalma, CB Randall Evans, OL Andrew Gardner, WR Chris Givens, DT Mike Martin, S Nick Perry, WR Rueben Randle, and CB Denzel Rice ... Placed LB Joe Walker and DE Alex McCalister on Injured Reserve
- August 29 Signed RB Cedric O'Neal ... CB Aaron Grymes was waived/injured
- August 30 Signed DE Jake Metz ... Claimed DT Bruce Gaston off waivers from San Diego
- September 3 Traded QB Sam Bradford to Minnesota for a 1st round draft choice in 2017 and a 4th round draft choice in 2018
   ... Released QB McLeod Bethel-Thompson, LB Don Cherry, S Blake Countess, DT Bruce Gaston, LB Quentin Gause, LB Najee Goode, G Darrell Greene, WR Marcus Johnson, C Barrett Jones, WR Cayleb Jones, RB Byron Marshall, TE M.J. McFarland, DE Jake Metz, RB Cedric O'Neal, TE Chris Pantale, K Cody Parkey, S Ed Reynolds, CB JaCorey Shepherd, DT Aziz Shittu, LB Myke Tavarres, WR David Watford
- September 4 Claimed three players off waivers: S Terrence Brooks (Baltimore), LB Kamu Grugier-Hill (New England), and WR Bryce Treggs (San Francisco) ... Released DT Taylor Hart, CB C.J. Smith, and WR Paul Turner ... Signed G Darrell Greene, WR Marcus Johnson, RB Byron Marshall, DT Aziz Shittu, and WR David Watford to the practice squad

- September 5 Signed FB Andrew Bonnet, LB Don Cherry, LB Quentin Gause, and C Aaron Neary to the practice squad ... Signed CB C.J. Smith and WR Paul Turner to the practice squad and released LB Quentin Gause from the practice squad
- September 7 Signed K Caleb Sturgis to a one-year contract extension through 2017 ... Traded CB Eric Rowe to New England for a 4th round draft choice in 2018
- September 10 Signed LB Najee Goode to a one-year contract
- September 13 Signed QB Aaron Murray to the practice squad and released WR Marcus Johnson from the practice squad
- September 21 Signed CB JaCorey Shepherd to the practice squad and released G Darrell Greene from the practice squad
- September 27 Signed G Darrell Greene to the practice squad and released CB JaCorey Shepherd from the practice squad
- October 3 Signed CB JaCorey Shepherd to the practice squad and released G Darrell Greene from the practice squad
- October 7 Signed G Darrell Greene and G Matt Rotheram to the practice squad. Released LB Don Cherry and CB JaCorey Shepherd from the practice squad
- October 11 Signed LB Don Cherry and CB Duke Thomas to the practice squad. Released FB Andrew Bonnet and G Darrell Greene from the practice squad ... NFL suspended T Lane Johnson for 10 games for violating the NFL policy on performance enhancing substances
- October 13 Signed CB C.J. Smith from the practice squad to the 53-man roster ... Signed TE Anthony Denham to the practice squad
- October 14 Signed G Darrell Greene to the practice squad ... Released LB Don Cherry from the practice squad
- October 18 Signed LB Don Cherry to the practice squad ... Released G Darrell Greene from the practice squad
- October 21 Signed G Darrell Greene to the practice squad ... Released CB Duke Thomas from the practice squad
- October 24 Claimed DT Taylor Hart off waivers from San Francisco ... Placed CB Ron Brooks (quad) on Injured Reserve ... Signed CB Aaron Grymes to the practice squad ... Released G Matt Rotheram from the practice squad
- November 3 Released WR Josh Huff
- November 11 Signed CB Aaron Grymes from the practice squad to the 53-man roster
- November 14 Signed TE Marcel Jensen to the practice squad
- November 17 Agreed to terms with S Chris Maragos on a threeyear contract extension through 2019
- November 18 Signed LS Jon Dorenbos and P Donnie Jones each to a three-year contract extension through 2019
- November 21 Signed WR Paul Turner from the practice squad to the 53-man roster. Released CB Aaron Grymes
- November 23 Signed CB Aaron Grymes to the practice squad
- December 2 Signed WR Marcus Johnson to the practice squad and released TE Anthony Denham from the practice squad
- December 13 Signed CB Dwayne Gratz and LS Rick Lovato and signed RB Byron Marshall from the practice squad to the 53-man roster ... Placed LS Jon Dorenbos (wrist), RB Wendell Smallwood (knee) and OL Matt Tobin (knee) on Injured Reserve ... Signed TE Anthony Denham to the practice squad

# **2016 PERSONNEL MOVES**

- December 20 Reinstated T Lane Johnson to the active roster ... Placed RB Kenjon Barner on the Injured Reserve list ... Signed RB Terrell Watson to the practice squad ... Released TE Marcel Jensen from the practice squad
- December 27 Placed RB Ryan Mathews on the Injured Reserve list
- **December 30** Signed RB **Terrell Watson** from the practice squad to the active roster



# **2016 PARTICIPATION CHART**

GAME	1	2	3	4	5	6	7	8	9	10	11	12	13	14	15	16				
DATE	<b>S11</b>	<b>S19</b>	S25	09	016	023	030	N6	N13	N20	N28	<b>D</b> 4	D11	D18	D22	J1				
OPPONENT	CLE	CHI	PIT	DET	WAS	MIN	DAL	NYG	ATL	SEA	GB	CIN	WAS	BAL	NYG	DAL	GP	GS	A	DNP
Agholor, Nelson	WR	WR	WR	WR	Р	WR	WR	WR	WR	WR	IA	WR	WR	WR	WR	WR	15	14	1	0
Allen, Beau	Ρ	Ρ	Ρ	Ρ	Ρ	DT	DT	DT	Ρ	Ρ	Ρ	Ρ	Ρ	Ρ	Ρ	Ρ	16	3	0	0
Andrews, Josh	IA	IA	IA	IA	IA	IA	IA	IA	IA	IA	Р	IA	Р	Р	IA	IA	3	0	13	0
Barbre, Allen	LG	LG	LG	LG	LG	LG	LG	IA	IA	LG	RT	RT	RT	IA	LG	IA	12	12	4	0
Barner, Kenjon	P	Р	P	P DE	P DE	P DE	P DE	P DE	P DE	P DE	P DE	P DE	IA DE	P DE	IR DE	IR DE	13 16	0	1	0
Barwin, Connor Bonnet, Andrew	DE PS	DE PS	DE PS	PS	X	X	X	X	X	X	X	X	X	X	X	X	10	16 0	0 0	0
Bradham, Nigel	OLB	OLB	OLB	OLB	OLB	OLB	OLB	OLB	OLB	OLB	OLB	OLB	OLB	OLB	OLB	OLB	16	16	0	0
Braman, Bryan	P	P	P	P	P	P	P	P	P	P	P	P	P	P	P	P	16	0	0	0
Brooks, Brandon	RG	RG	RG	RG	RG	RG	RG	RG	RG	RG	IA	RG	IA	RG	RG	RG	14	14	2	0
, Brooks, Ron	СВ	СВ	СВ	СВ	Р	СВ	IR	IR	IR	IR	IR	IR	IR	IR	IR	IR	6	5	0	0
Brooks, Terrence	IA	Ρ	Ρ	IA	Ρ	IA	Ρ	Ρ	IA	IA	Ρ	Ρ	Ρ	Ρ	Ρ	Ρ	11	0	5	0
Burton, Trey	IA	Ρ	Ρ	Ρ	ΤE	Ρ	Ρ	Ρ	Ρ	TE	ΤE	Ρ	Ρ	TE	Ρ	Ρ	15	4	1	0
Carroll, Nolan	СВ	СВ	СВ	СВ	СВ	СВ	СВ	СВ	СВ	СВ	СВ	СВ	СВ	СВ	СВ	СВ	16	16	0	0
Celek, Brent	Р	TE	TE	Р	TE	TE	Р	Р	Р	Р	TE	TE	TE	Р	Ρ	TE	16	8	0	0
Cherry, Don	PS	PS	PS	Х	Х	PS	PS	PS	PS	PS	PS	PS	PS	PS	PS	PS	0	0	0	0
Cox, Fletcher	DT P	DT	DT	DT P	DT	DT	DT P	DT P	DT	DT	DT	DT	DT	DT P	DT P	DT	16	16	0	0
Curry, Vinny	DNP	P DNP	P DNP	DNP	P DNP	P DNP	DNP	DNP	P DNP	P DNP	P DNP	P DNP	P DNP	DNP	P	P DNP	16 1	0 0	0 0	0 15
Daniel, Chase Denham, Anthony	Х	X	X	X	PS	PS	PS	PS	PS	PS	PS	X	X	PS	PS	PS	0	0	0	0
Dorenbos, Jon	P	P	P	P	P	P	P	P	P	P	P	P	P	IR	IR	IR	13	0	0	0
Ertz. Zach	TE	IA	IA	TE	TE	ŤE	TE	TE	TE	ŤE	TE	P	TE	TE	TE	P	14	12	2	Ő
Goode, Najee	Ρ	Ρ	Ρ	Р	Ρ	Р	Р	Р	Ρ	Р	Ρ	P	Ρ	Р	Ρ	P	16	0	0	0
Gordon, Dillon	IA	IA	IA	IA	IA	IA	IA	IA	IA	IA	IA	IA	IA	Ρ	IA	IA	1	0	15	0
Graham, Brandon	DE	DE	DE	DE	DE	DE	DE	DE	DE	DE	DE	DE	DE	DE	DE	DE	16	16	0	0
Gratz, Dwayne	Х	Х	Х	Х	Х	Х	Х	Х	Х	Х	Х	Х	Х	IA	IA	IA	0	0	3	0
Green-Beckham, D.	Ρ	WR	Ρ	WR	Р	Ρ	WR	WR	Р	Ρ	Ρ	WR	IA	Р	WR	WR	15	7	1	0
Greene, Darrell	PS	PS	X	PS	PS	PS	PS	PS	PS	PS	PS	PS	PS	PS	PS	PS	0	0	0	0
Grugier-Hill, Kamu	P	P	P	P	P	P	IA	IA	IA	P	P	P	IA	P	P	P	12	0	4	0
Grymes, Aaron	X	X	X	X	X X	X X	PS	PS	P	IA	PS	PS	PS	PS	PS	PS	1	0	1 10	0
Hart, Taylor Hicks, Jordan	X MLB	X MLB	X MLB	X MLB	MLB	MLB	IA MLB	IA MLB	IA MLB	IA MLB	IA MLB	IA MLB	IA MLB	IA MLB	IA MLB	IA MLB	0 16	0 16	0	0
Huff, Josh	WR	P	Р	P	WR	Р	Р	Х	Х	Х	Х	Х	Х	Х	Х	Х	7	2	0	0
Jenkins, Malcolm	S	S	S	S	S	S	S	S	S	S	S	S	S	S	S	S	16	16	0	Ő
Jensen, Marcel	X	X	X	X	X	X	X	X	X	PS	PS	PS	PS	PS	PS	PS	0	0	0	0
Johnson, Lane	RT	RT	RT	RT	SUS	SUS	SUS	SUS	SUS	SUS	SUS	SUS	SUS	SUS	RT	RT	6	6	0	0
Johnson, Marcus	PS	Х	Х	Х	Х	Х	Х	Х	Х	Х	Х	PS	PS	PS	PS	PS	0	0	0	0
Jones, Donnie	Ρ	Ρ	Ρ	Ρ	Ρ	Ρ	Ρ	Р	Ρ	Ρ	Ρ	Ρ	Ρ	Ρ	Ρ	Ρ	16	0	0	0
Kelce, Jason	С	С	С	С	С	С	С	С	С	С	С	С	С	С	С	С	16	16	0	0
Kendricks, Mychal	Р	OLB	OLB	Ρ	OLB	Р	Р	Р	OLB	OLB	OLB		Р	Р	OLB	IA	15	8	1	0
Logan, Bennie	DT	DT	DT	DT	DT	IA	IA	IA	DT	DT	DT	DT	DT	DT	DT	DT	13	13	3	0
Lovato, Rick	Х	X P	X P	X P	X P	X P	X P	X P	X P	X P	Х	Х	X P	P P	P P	P P	3	0	0 0	0 0
Maragos, Chris Marshall, Byron	P PS	PS	PS	PS	PS	PS	PS	PS	PS	PS	P PS	P PS	PS	P	P	P	16 3	0 0	0	0
Mathews, Ryan	RB	P	RB	RB	RB	RB	P	P	RB	P	F S	IA	P	RB	RB	IR	13	8	2	0
Matthews, Jordan	WR	WR	WR	WR	P	WR	WR	WR	WR	WR	WR	IA	WR	WR	WR	IA	14	13	2	0
McCalister, Alex	IR	IR	IR	IR	IR	IR	IR	IR	IR	IR	IR	IR	IR	IR	IR	IR	0	0	0	Ő
McKelvin, Leodis	CB	IA	IA	CB	IA	CB	CB	СВ	Р	CB	CB	CB	СВ	CB	СВ	CB	13	12	3	0
McLeod, Rodney	S	S	S	S	S	S	S	S	S	S	S	S	S	S	S	S	16	16	0	0
Means, Steven	Ρ	Ρ	Ρ	IA	IA	Ρ	Ρ	Р	IA	IA	IA	IA	Р	IA	IA	Ρ	8	0	8	0
Mills, Jalen	Ρ	Ρ	Ρ	Ρ	СВ	Ρ	Ρ	Ρ	СВ	Ρ	Ρ	Ρ	Ρ	Ρ	Ρ	Ρ	16	2	0	0
Murray, Aaron	Х	PS	PS	PS	PS	PS	PS	PS	PS	PS	PS	PS	PS	PS	PS	PS	0	0	0	0
Neary, Aaron	PS	PS	PS	PS	PS	PS	PS	PS	PS	PS	PS	PS	PS	PS	PS	PS	0	0	0	0
Peters, Jason	LT	LT	LT	LT	LT	LT	LT	LT	LT	LT	LT	LT	LT	LT	LT	LT	16	16	0	0
Rotheram, Matt	X	X	X	PS	PS	PS	X	X	X	Х	X	X	X	Х	X	X	0	0	0	0
Seumalo, Isaac	IA V	IA X		IA V	IA V	IA V	IA V	P	P	P	RG	P	RG	RT	P	LG	9	4 0	7 0	0
Shepherd, JaCorey Shittu, Aziz	X PS	X PS	PS PS	X PS	X PS	X PS	X PS	X PS	X PS	X PS	X PS	X PS	X PS	X PS	X PS	X PS	0 0	U 0	U 0	0
Smallwood, Wendell	PS	PS	PS	PS	PS	PS	PS	PS	PS	PS	RB	RB	RB	IR	IR	PS IR	13	3	0	0
Smith, CJ	PS	PS	PS	PS	IA	IA	P	P	P	P	Р	Р	Р	P	P	P	10	0	2	0
, •••																			-	

# **2016 PARTICIPATION CHART & STARTERS**

GAME	1	2	3	4	5	6	7	8	9	10	11	12	13	14	15	16				
DATE	<b>S11</b>	<b>S19</b>	S25	09	016	023	030	N6	N13	<b>N20</b>	N28	<b>D4</b>	D11	<b>D18</b>	<b>D22</b>	J1				
OPPONENT	CLE	CHI	PIT	DET	WAS	MIN	DAL	NYG	ATL	SEA	GB	CIN	WAS	BAL	NYG	DAL	GP	GS	A	DNP
Smith, Marcus	Ρ	Р	Ρ	Р	Р	Р	Ρ	Р	Ρ	Р	Ρ	Ρ	Ρ	Р	Р	Р	16	0	0	0
Sproles, Darren	Ρ	RB	Ρ	Ρ	Ρ	Ρ	RB	RB	Ρ	RB	Ρ	Ρ	Ρ	IA	Ρ	RB	15	5	1	0
Sturgis, Caleb	Ρ	Ρ	Ρ	Ρ	Ρ	Ρ	Ρ	Ρ	Ρ	Ρ	Ρ	Ρ	Ρ	Ρ	Ρ	Ρ	16	0	0	0
Tobin, Matt	Ρ	Ρ	TE	Ρ	Ρ	Ρ	Ρ	Ρ	Ρ	IA	Ρ	Ρ	Ρ	IR	IR	IR	12	1	1	0
Thomas, Duke	Х	Х	Х	Х	PS	Х	Х	Х	Х	Х	Х	Х	Х	Х	Х	Х	0	0	0	0
Treggs, Bryce	IA	IA	IA	IA	IA	IA	IA	Ρ	WR	Р	Ρ	Ρ	Ρ	Р	Ρ	Ρ	9	1	7	0
Tulloch, Stephen	Ρ	Ρ	Ρ	Ρ	Р	Р	Ρ	DNP	DNP	DNP	Ρ	Ρ	Ρ	DNP	Ρ	LB	12	1	0	4
Turner, Paul	PS	PS	PS	PS	PS	PS	PS	PS	PS	PS	Ρ	WR	Ρ	IA	IA	WR	4	2	2	0
Vaeao, Destiny	Ρ	Ρ	Ρ	Ρ	Р	Р	Ρ	Ρ	Ρ	Р	Ρ	Ρ	Ρ	Ρ	Ρ	Ρ	16	0	0	0
Vaitai, Halapoulivaati	IA	IA	IA	IA	RT	RT	RT	RT	RT	RT	IA	IA	IA	IA	IA	Ρ	7	6	9	0
Walker, Joe	IR	IR	IR	IR	IR	IR	IR	IR	IR	IR	IR	IR	IR	IR	IR	IR	0	0	0	0
Watford, David	PS	PS	PS	PS	PS	PS	PS	PS	PS	PS	PS	PS	PS	PS	PS	PS	0	0	0	0
Watkins, Jaylen	Ρ	Ρ	Ρ	Ρ	Ρ	Ρ	S	S	Ρ	Ρ	Ρ	Ρ	S	S	Ρ	Р	16	4	0	0
Watson, Terrell	Х	Х	Х	Х	Х	Х	Х	Х	Х	Х	Х	Х	Х	Х	PS	Ρ	1	0	0	0
Wentz, Carson	QB	QB	QB	QB	QB	QB	QB	QB	QB	QB	QB	QB	QB	QB	QB	QB	16	16	0	0
Wisniewski, Stefen	Ρ	Ρ	Ρ	Ρ	Ρ	Ρ	Ρ	LG	LG	Ρ	LG	LG	LG	LG	Ρ	Р	16	6	0	0

						OFFENS	E					
OPP	WR	LT	LG	C	RG	RT	TE	WR	WR	QB	RB	OTHER
CLE	Agholor	Peters	Barbre	Kelce	<b>B.Brooks</b>	Johnson	Ertz	Matthews	Huff	Wentz	Mathews	
at Chi	Agholor	Peters	Barbre	Kelce	<b>B.Brooks</b>	Johnson	Celek	Matthews	DGB	Wentz	Sproles	
PIT	Agholor	Peters	Barbre	Kelce	<b>B.Brooks</b>	Johnson	Celek	Matthews		Wentz	Mathews	Tobin (TE)
at Det	Agholor	Peters	Barbre	Kelce	<b>B.Brooks</b>	Johnson	Ertz	Matthews	DGB	Wentz	Mathews	
at Was	Huff	Peters	Barbre	Kelce	<b>B.Brooks</b>	Vaitai	Ertz	Celek (TE)	Burton (TE)	Wentz	Mathews	
MIN	Agholor	Peters	Barbre	Kelce	<b>B.Brooks</b>	Vaitai	Ertz	Matthews	Celek (TE)	Wentz	Mathews	
at Dal	Agholor	Peters	Barbre	Kelce	<b>B.Brooks</b>	Vaitai	Ertz	Matthews	DGB	Wentz	Sproles	
at NYG	Agholor	Peters	Wisniewski	Kelce	<b>B.Brooks</b>	Vaitai	Ertz	Matthews	DGB	Wentz	Sproles	
ATL	Agholor	Peters	Wisniewski	Kelce	<b>B.Brooks</b>	Vaitai	Ertz	Matthews	Treggs	Wentz	Mathews	
at Sea	Agholor	Peters	Barbre	Kelce	<b>B.Brooks</b>	Vaitai	Ertz	Matthews	Burton (TE)	Wentz	Sproles	
GB		Peters	Wisniewski	Kelce	Seumalo	Barbre	Ertz	Matthews	Burton (TE)	Wentz	Smallwood	Celek (TE)
at Cin	Agholor	Peters	Wisniewski	Kelce	<b>B.Brooks</b>	Barbre	Celek	Turner	DGB	Wentz	Smallwood	
WAS	Agholor	Peters	Wisniewski	Kelce	Seumalo	Barbre	Ertz	Matthews		Wentz	Smallwood	Celek (TE)
at Bal	Agholor	Peters	Wisniewski	Kelce	<b>B.Brooks</b>	Seumalo	Ertz	Matthews		Wentz	Mathews	Burton (TE)
NYG	Agholor	Peters	Barbre	Kelce	<b>B.Brooks</b>	Johnson	Ertz	Matthews	DGB	Wentz	Mathews	
DAL	Agholor	Peters	Seumalo	Kelce	<b>B.Brooks</b>	Johnson	Celek	Turner	DGB	Wentz	Sproles	

DEFENSE DE **OLB** ILB OLB OPP DT СВ OTHER DE DT CB S S CLE Graham Cox Logan Barwin **Bradham Hicks McKelvin Carroll** Jenkins McLeod **R.Brooks (CB)** at Chi **Bradham Hicks** McLeod Graham Cox Logan Barwin Kendricks R.Brooks Carroll **Jenkins** PIT Graham Cox Logan Barwin **Bradham Hicks** Kendricks R.Brooks Carroll **Jenkins** McLeod at Det **Bradham Hicks** McKelvin Carroll Jenkins McLeod Graham Cox Logan Barwin **R.Brooks (CB)** --at Was Cox Logan **Bradham Hicks Kendricks Mills** Carroll Jenkins McLeod Graham Barwin MIN Jenkins Allen McKelvin Carroll McLeod **R.Brooks (CB)** Graham Barwin **Bradham Hicks** Cox --at Dal Allen **Bradham Hicks** McKelvin Carroll Jenkins McLeod Watkins (S) Graham Cox Barwin --at NYG McKelvin Carroll Watkins (S) Graham Cox Allen Barwin **Bradham Hicks** \_\_\_\_ Jenkins McLeod ATL Graham Cox Logan Barwin **Bradham Hicks Kendricks Mills** Carroll Jenkins McLeod at Sea Graham Cox Logan Barwin **Bradham Hicks** Kendricks McKelvin Carroll Jenkins McLeod GB Graham Logan Barwin **Bradham Hicks** Kendricks McKelvin Carroll Jenkins McLeod Cox at Cin Graham **Bradham Hicks** Kendricks McKelvin Carroll Jenkins McLeod Cox Logan Barwin WAS Graham Cox Logan Barwin **Bradham Hicks** McKelvin Carroll Jenkins McLeod Watkins (S) --at Bal Graham Logan **Bradham Hicks** McKelvin Carroll Jenkins McLeod Watkins (S) Cox Barwin NYG **Bradham Hicks** Kendricks McKelvin Carroll McLeod Graham Barwin Jenkins Cox Logan DAL Graham **Bradham Hicks** Tulloch McKelvin Carroll Jenkins McLeod Cox Logan Barwin

# 2016 SNAP COUNTS

	OFFENSE	CLE	CHI	PIT	DET	WAS	MIN	DAL	NYG	ATL	SEA	GB	CIN	WAS	BAL	NYG	DAL	SNAPS	РСТ
	TOTAL PLAYS	77	72	65	61	52	58	78	75	79	80	59	80	78	87	56	76	1133	
<b>BB</b>	Carson Wentz	77	72	65	61	52	58	78	75	79	80	59	80	78	87	50	76	1127	<b>99</b> %
a	Chase Daniel	0	0	0	0	0	0	0	0	0	0	0	0	0	0	6	0	6	1%
	Darren Sproles	38	41	24	34	23	26	63	60	31	10	31	44	30	IA	27	29	511	45%
	Ryan Mathews	37	21	8	25	11	26	8	8	26	14	IA	IA	39	36	28	IR	287	25%
RB	Wendell Smallwood	2	5	24	1	10	5	1	4	19	38	22	24	9	IR	IR	IR	164	14%
2	Kenjon Barner	6	8	12	1	8	3	6	3	3	18	6	13	IA	12	IR	IR	99	<b>9</b> %
	Byron Marshall	PS	39	1	35	75	7%												
	Terrell Watson	Х	Х	Х	Х	Х	Х	Х	Х	Х	Х	Х	Х	Х	Х	PS	12	12	1%
	Nelson Agholor	67	56	52	48	42	43	71	69	72	70	IA	80	68	85	54	6	883	<b>78</b> %
	Jordan Matthews	71	71	55	57	47	45	70	65	75	73	24	IA	76	76	39	IA	844	74%
<u>e</u>	D. Green-Beckham	25	33	32	32	42	28	51	49	44	64	48	50	IA	53	27	64	642	<b>57%</b>
≥	Paul Turner	PS	23	41	31	IA	IA	59	154	14%									
	Josh Huff	28	14	26	18	9	20	19	Х	X	X	Х	Х	X	Х	Х	Х	134	12%
	Bryce Treggs	IA	15	15	9	44	2	3	2	1	35	126	11%						
	Zach Ertz	60	IA	IA	52	46	48	63	62	59	70	55	70	67	81	48	70	851	75%
Ë	Brent Celek	38	53	45	23	13	28	23	21	28	19	20	19	30	26	30	23	439	<b>39</b> %
	Trey Burton	IA	31	33	11	9	13	12	17	9	7	19	53	37	22	16	42	331	<b>29</b> %
	Jason Kelce	77	72	65	61	52	58	78	75	79	80	59	80	78	87	56	76	1133	100%
	Jason Peters	77	72	65	61	52	43	78	73	79	66	59	80	78	87	55	75	1100	<b>97</b> %
	Brandon Brooks	77	72	65	61	52	53	78	75	79	80	IA	80	IA	87	56	76	991	<b>87</b> %
	Allen Barbre	77	71	65	61	52	58	9	IA	IA	80	59	80	47	IA	13	IA	672	<b>59</b> %
LINE	Stefen Wisniewski	0	12	1	0	0	5	69	75	79	19	59	80	78	87	43	0	607	54%
	Halapoulivaati Vaitai	IA	IA	IA	IA	52	58	78	75	79	75	IA	IA	IA	IA	IA	6	423	37%
4	Lane Johnson	77	72	65	61	SUS	56	76	407	36%									
U	Isaac Seumalo	IA	1	13	8	59	4	78	87	9	76	335	30%						
	Matt Tobin	9	16	12	3	0	20	3	3	1	IA	2	0	31	IR	IR	IR	100	<b>9</b> %
	Dillon Gordon	IA	2	IA	IA	2	0%												
	Josh Andrews	IA	0	IA	0	1	IA	IA	1	0%									

	DEFENSE	CLE	CHI	PIT	DET	WAS	MIN	DAL	NYG	ATL	SEA	GB	CIN	WAS	BAL	NYG	DAL	SNAPS	РСТ
	TOTAL PLAYS	52	52	60	61	74	76	78	64	50	67	71	64	48	58	89	56	1020	
	Fletcher Cox	38	42	41	53	55	54	64	50	41	45	57	47	34	46	66	40	773	<b>76</b> %
	Brandon Graham	36	37	42	53	57	57	64	52	38	48	54	49	33	43	63	38	764	75%
	Connor Barwin	36	41	47	52	60	49	53	44	39	44	49	42	25	33	65	34	713	<b>70%</b>
	Bennie Logan	36	31	29	46	17	IA	IA	IA	30	43	44	37	34	37	49	34	467	<b>46</b> %
-LINE	Vinny Curry	24	24	26	16	31	41	32	30	26	26	31	26	15	28	34	25	435	43%
5	Beau Allen	17	11	17	8	43	51	54	49	9	24	25	22	15	22	29	16	412	40%
-	Destiny Vaeao	12	7	19	8	28	30	28	21	8	16	14	16	13	9	22	17	268	<b>26</b> %
	Marcus Smith	6	12	13	8	11	18	15	10	9	21	11	18	12	15	26	13	218	21%
	Steven Means	0	7	6	IA	IA	5	2	0	IA	IA	IA	IA	11	IA	IA	5	36	4%
	Bryan Braman	1	0	0	0	0	0	0	0	0	0	0	0	0	0	0	2	3	0%
	Taylor Hart	Х	Х	Х	Х	Х	Х	IA	IA	IA	IA	IA	IA	IA	IA	IA	IA	0	0%
	Nigel Bradham	51	50	56	48	74	76	77	64	47	66	71	61	47	57	89	56	990	<b>97</b> %
	Jordan Hicks	51	39	49	48	74	76	78	64	48	67	71	63	46	58	83	56	971	<b>95</b> %
B	Mychal Kendricks	19	20	9	26	22	24	19	3	19	31	13	26	8	20	14	IA	273	27%
	Stephen Tulloch	1	12	11	15	1	5	3	0	0	0	1	1	3	0	6	10	69	7%
	Najee Goode	1	0	1	0	0	0	0	0	0	0	0	0	0	0	0	0	2	0%
	Kamu Grugier-Hill	1	0	0	0	0	0	IA	IA	IA	0	0	0	IA	0	0	0	1	0%
	Malcolm Jenkins	51	52	60	61	74	76	78	64	50	67	71	64	48	58	89	56	1019	100%
	Rodney McLeod	50	50	60	61	73	75	78	64	50	67	71	64	48	58	89	56	1014	<b>99</b> %
	Nolan Carroll	51	51	60	61	68	75	78	54	23	54	67	51	47	48	66	56	910	<b>89</b> %
S	Jalen Mills	12	43	53	24	73	27	47	36	50	40	49	23	40	34	66	44	661	65%
CKS	Leodis McKelvin	36	IA	IA	34	IA	44	73	38	27	41	24	55	47	34	83	51	587	<b>58%</b>
BA	Jaylen Watkins	1	0	3	11	1	46	15	61	33	36	58	39	2	38	37	7	388	38%
_	Ron Brooks	38	42	58	38	52	7	IR	IR	IR	IR	IR	IR	IR	IR	IR	IR	235	23%
11 H	Terrence Brooks	IA	0	0	IA	0	IA	0	0	IA	IA	0	0	0	0	3	0	3	0%
DE	Chris Maragos	1	0	0	0	0	0	0	0	0	0	0	0	0	0	0	0	1	0%
	C.J. Smith	PS	PS	PS	PS	IA	IA	0	0	1	0	0	0	0	0	0	0	1	0%
	Aaron Grymes	Х	Х	Х	Х	Х	Х	Х	Х	0	IA	PS	PS	PS	PS	PS	PS	0	0%
	Dwayne Gratz	Х	Х	Х	Х	Х	Х	Х	Х	Х	Х	Х	Х	Х	IA	IA	IA	0	0%

# ALL-TIME REGULAR SEASON SERVICE

### MOST SEASONS PLAYED

	<u>Name</u>	<u>Seasons</u>
1.	Chuck Bednarik (1949-1962)	14
2.	Brian Dawkins (1996-2008)	13
	Harold Carmichael (1971-1983)	13
	Frank (Bucko) Kilroy (1943-1955)	13
	Vic Sears (1941-1953)	13
6.	David Akers (1999-2010)	12
	Jerry Sisemore (1973-1984)	12
	Bobby Walston (1951-1962)	12

### MOST CONSECUTIVE GAMES PLAYED

	<u>Name</u>	<u>Games</u>
1.	Jon Dorenbos (2006-2016)	162
	Harold Carmichael (1972-1983)	162
3.	Randy Logan (1973-1983)	159
4.	Bobby Walston (1951-1962)	148
5.	Jon Runyan (2000-2008)	144
6.	Ken Clarke (1977-1987)	139
7.	Herman Edwards (1977-1985)	135
8.	Frank LeMaster (1974-1982)	129
9.	Sheldon Brown (2002-2009)	128
10.	Jerry Sisemore (1974-1982)	127

### MOST REGULAR SEASON GAMES PLAYED

	UST RECOLAR S	LAJUI	VANLU		
	<u>Name</u>	Pos	<u>Years</u>	<u>Seasons</u>	<u>GP</u>
1.	David Akers	K	1999-2010	12	188
2.	Brian Dawkins	FS	1996-2008	13	183
3.	Harold Carmichael	WR	1971-1983	13	180
4.	Chuck Bednarik	C/LB	1949-1962	14	169
5.	Tra Thomas	Т	1998-2008	11	166
6.	Jon Dorenbos	LS	2006-2016	11	162
7.	Brent Celek	TE	2007-2016	10	159
	Randy Logan	S	1973-1983	11	159
9.	Guy Morriss	С	1973-1983	11	158
10	. Jerry Sisemore	Т	1973-1984	12	156
11	. Trent Cole	DE/LB	2005-2014	10	155
12	. Donovan McNabb	QB	1999-2009	11	148
	Ken Clarke	DT	1978-1987	10	148
	Bobby Walston	K/WR	1951-1962	12	148
15	. Jon Runyan	Т	2000-2008	9	144
16	. Ron Jaworski	QB	1977-1986	10	142
17	. William Thomas	LB	1991-1999	9	140
18	. Andre Waters	SS	1984-1993	10	137
	Wes Hopkins	FS	1983-1993	10	137
20	. Herman Edwards	DB	1977-1985	9	135

### **MOST GAMES PLAYED BY POSITION**

PIOST CAPIES I LATED DI I OSTITON							
Qu	arterbacks	Pos	<u>Years</u>	<u>Seasons</u>	GP		
1.	Donovan McNabb	QB	1999-2009	11	148		
2.	Ron Jaworski	QB	1977-1986	10	142		
3.	Randall Cunningham	QB	1985-1995	11	122		
4.	Norm Snead	QB	1964-1970	7	85		
5.	Sonny Jurgensen	QB	1957-1963	7	83		
<u>Of</u>	<u>fensive Linemen</u>	Pos	<u>Years</u>	<u>Seasons</u>	<u>GP</u>		
<u>Of</u> 1.	<mark>fensive Linemen</mark> Chuck Bednarik	<u>Pos</u> C/LB	<u>Years</u> 1949-1962	<u>Seasons</u> 14	<u>GР</u> 169		
1.							
1.	Chuck Bednarik	C/LB	1949-1962	14	169		
1. 2.	Chuck Bednarik Tra Thomas	C/LB T	1949-1962 1998-2008	14 11	169 166		
1. 2. 3.	Chuck Bednarik Tra Thomas Guy Morriss Jerry Sisemore	C/LB T C	1949-1962 1998-2008 1973-1983	14 11 11	169 166 158		

WRs/TEs1. Harold Carmichael2. Brent Celek3. Bobby Walston4. Pete Retzlaff5. Charles Smith	Pos	<u>Years</u>	Seasons	<u>GP</u>
	WR	1971-1983	13	180
	TE	<b>2007-2016</b>	10	<b>159</b>
	K/WR	1951-1962	12	148
	E	1956-1966	11	132
	WR	1974-1981	8	118
Running Backs1. Tom Woodeshick2. Brian Westbrook3. Keith Byars4. Wilbert Montgomery5. Duce Staley	Pos B RB RB RB RB	Years 1963-1971 2002-2009 1986-1992 1977-1984 1997-2003	<u>Seasons</u> 9 8 7 8 7 7	<u>GP</u> 111 107 105 100 98
Defensive Linemen1. Trent Cole2. Ken Clarke3. Vic Sears4. Hollis Thomas5. Clyde Simmons	Pos	<u>Years</u>	<u>Seasons</u>	<u>GP</u>
	DE/LB	2005-2014	10	155
	DT	1978-1987	10	148
	DT	1941-1953	12	131
	DT	1996-2005	10	126
	DE	1986-1993	8	124
Linebackers	Pos	<u>Years</u>	<u>Seasons</u>	<u>GP</u>
1. Chuck Bednarik	C/LB	1949-1962	14	169
2. William Thomas	LB	1991-1999	9	140
3. John Bunting	LB	1972-1982	11	132
4. Frank LeMaster	LB	1974-1982	9	129
5. Seth Joyner	LB	1986-1993	8	120
<ol> <li>Secondary</li> <li>Brian Dawkins</li> <li>Randy Logan</li> <li>Andre Waters Wes Hopkins</li> <li>Herman Edwards</li> <li>Nate Ramsey</li> <li>Sheldon Brown</li> <li>Quintin Mikell</li> <li>Bobby Taylor</li> <li>Troy Vincent Brenard Wilson</li> </ol>	Pos FS SS FS DB DB CB S CB CB S	Years 1996-2008 1973-1983 1984-1993 1983-1993 1977-1985 1963-1972 2002-2009 2003-2010 1995-2003 1996-2003 1979-1986	<u>Seasons</u> 13 11 10 10 9 10 8 8 8 9 8 8 8 8 8 8 8 8 8	<b>GP</b> 183 159 137 137 135 134 128 123 119 118 118
Kickers1. David Akers2. Bobby Walston3. Sam Baker4. Tony Franklin5. Paul McFadden	Pos	<u>Years</u>	<u>Seasons</u>	<u>GP</u>
	K	1999-2010	12	188
	K/WR	1951-1962	12	148
	K	1964-1969	6	82
	K	1979-1983	5	73
	K	1984-1987	4	60
Punters1. Max Runager2. Sean Landeta3. Donnie JonesSav RoccaJeff Feagles		<u>Years</u> 979-83, 1989 999-02, 2005 <b>2013-2016</b> 2007-2010 1990-1993	<u>Seasons</u> 6 5 <b>4</b> 4 4	<u>GP</u> 72 65 64 64

# ALL-TIME REGULAR SEASON SCORING

### ALL-TIME LEADING SCORERS

	<u>Player</u>	Years	<u>Games</u>	TDs	<u>XPM</u>	<u>XPA</u>	<b>FGM</b>	FGA	<u>2pt</u>	Pts
1.	David Akers	1999-2010 (12)	188	0	441	447	294	357	0	1323
2.	Bobby Walston (WR/K)	1951-1962 (12)	148	46	365	383	80	157	0	881
3.	Sam Baker	1964-1969 (6)	82	0	205	213	90	153	0	475
4.	Harold Carmichael (WR)	1971-1983 (13)	180	79	0	0	0	0	0	474
5.	Steve Van Buren (B)	1944-1951 (8)	83	77	2	2	0	0	0	464
6.	Tony Franklin	1979-1983 (5)	73	0	172	182	80	128	0	412
7.	Brian Westbrook (RB)	2002-2009 (8)	107	68	0	0	0	0	1	410
8.	Tommy McDonald (FL)	1957-1963 (7)	88	67	0	0	0	0	0	402
9.	Paul McFadden	1984-1987 (4)	60	0	117	119	91	124	0	390
10.	Roger Ruzek	1989-1993 (5)	58	0	139	151	81	108	0	382
11.	Pete Pihos (E)	1947-1955 (9)	107	63	0	0	0	0	0	378
12.	Timmy Brown (B)	1960-1967 (8)	96	62	0	0	0	0	0	372
13.	Mike Quick (WR)	1982-1990 (9)	101	61	0	0	0	0	0	366
14.	Wilbert Montgomery (RB)	1977-1984 (8)	100	58	0	0	0	0	0	348
15.	Alex Henery	2011-2013 (3)	48	0	116	117	74	86	0	338
16.	LeSean McCoy (RB)	2009-2014 (6)	90	54	0	0	0	0	1	326
17.	Tom Dempsey	1971-1974 (4)	47	0	84	90	66	108	0	282
	Pete Retzlaff (E)	1956-1966 (11)	132	47	0	0	0	0	0	282
19.	Cliff Patton	1946-1950 (5)	52	0	160	166	28	61	0	244
20.	DeSean Jackson (WR)	2008-2013 (6)	87	39	0	0	0	0	0	234

### **MOST POINTS, SEASON**

	<u>Player</u>	Year	<u>TDs</u>	<u>XPM</u>	<u>XPA</u>	FGM	FGA	<u>2pt</u>	<u>Pts</u>
1.	Cody Parkey	2014	0	54	54	32	36	0	150
2.	David Akers	2008	0	45	45	33	(40)	0	144
3.	David Akers	2010	0	47	47	32	38	0	143
4.	David Akers	2009	0	43	45	32	37)	0	139
5.	Caleb Sturgis	2016	0	30	31	35	41	0	135
6.	David Akers	2002	0	43	43	30	34	0	133
7.	David Akers	2004	0	41	42	27	32	0	122
8.	David Akers	2000	0	34	36	29	33	0	121
9.	LeSean McCoy (RB)	2011	20	) (	0	0	0	0	120
10.	Alex Henery	2011	0	46	46	24	27	0	118

Led NFL Led Conference

### LONGEST FIELD GOALS

<b>PLAYER</b>	GAME	<u>LG</u>
1. Tony Franklin	11/12/79 at Cowboys	59
2. David Akers	9/14/03 vs. Patriots	57
3. Caleb Sturgis	10/30/16 at Cowboys	55
4. Cody Parkey	10/26/14 at Cardinals	54
Tom Dempsey	12/12/71 vs. StL Cardinals	54
6. Caleb Sturgis	9/19/16 at Bears	53
Caleb Sturgis	11/8/15 at Cowboys	53
David Akers	9/30/07 at Giants	53
David Akers	10/24/99 at Dolphins	53
Roger Ruzek	12/9/90 at Dolphins	53

ALL-TIME SCURING
TDs by rushing1,014
TDs by reception1,568
TDs by INT return 99
TDs by kickoff return 29
TDs by punt return 32
TDs by fumble return 75
TDs by blocked punt 11
FGs made 1,278

### MOST TOUCHDOWNS, Career

	PLATER	IDS
1.	Harold Carmichael (WR)	79
2.	Steve Van Buren (B)	
3.	Brian Westbrook (RB)	68
4.	Tommy McDonald (FL)	
5.	Pete Pihos (E)	
6.	Timmy Brown (B)	62
7.	Mike Quick (WR)	61
8.	Wilbert Montgomery (RB).	58
9.	LeSean McCoy (RB)	54
10.	Pete Retzlaff (E)	47
MO	ST FGs MADE, Careei	•
	<u>PLAYER</u>	FGM

## 

### MOST FGAs, Career

	<u>PLAYER</u> <u>FG</u>	<u> </u>
1.	David Akers	57
2.	Bobby Walston (WR/K) 15	57
3.	Sam Baker15	53
4.	Tony Franklin12	
5.	Paul McFadden	24
6.	Roger Ruzek10	)8
	Tom Dempsey10	)8
8.	Alex Henery 8	36
9.	Caleb Sturgis	53
10.	Cliff Patton	

### MOST PATs MADE, Career

<u>PLAYER</u>	<u>XPM</u>
David Akers	441
Bobby Walston (WR/K)	365
Sam Baker	205
Tony Franklin	172
Roger Ruzek	139
	PLAYER David Akers Bobby Walston (WR/K) Sam Baker Tony Franklin. Cliff Patton Roger Ruzek Paul McFadden Alex Henery Roy Zimmerman Tom Dempsey

### MOST PATs ATT., Career

	PLAYER	<u>XPA</u>
1.	David Akers	
2.	Bobby Walston (WR/K)	383
3.	Sam Baker	213
4.	Tony Franklin	182
5.	Cliff Patton	
6.	Roger Ruzek	151
7.	Paul McFadden	119
8.	Alex Henery	117
9	Roy Zimmerman	98
10.		90

# **ALL-TIME REGULAR SEASON SCORING**



### **MOST POINTS, Game** PLAYER

- 1. Bobby Walston (WR/K)
- 2. Brian Westbrook (RB) Irving Fryar (WR) Wilbert Montgomery (RB) Wilbert Montgomery (RB) Ben Hawkins (FL) Tommy McDonald (FL) Clarence Peaks (B)

GAME	<u>PTS</u>
10/17/1954 at Redskins	25
11/27/2008 vs. Cardinals	24
10/20/1996 vs. Dolphins	24
10/7/1979 vs. Redskins	24
9/10/1978 at Redskins	24
9/28/1969 vs. Steelers	24
10/4/1959 vs. Giants	24
11/16/1958 vs. Chi. Cardinals	24

### **MOST TOUCHDOWNS, Game** DIAVED

	PLAYER	GAME	<u>TDS</u>
1.	Brian Westbrook (RB)	11/27/2008 vs. Cardinals	4
	Irving Fryar (WR)	10/20/1996 vs. Dolphins	4
	Wilbert Montgomery (RB)	10/7/1979 vs. Redskins	4
	Wilbert Montgomery (RB)	9/10/1978 at Redskins	4
	Ben Hawkins (FL)	9/28/1969 vs. Steelers	4
	Tommy McDonald (FL)	10/4/1959 vs. Giants	4
	Clarence Peaks (B)	11/16/1958 vs. Chi. Cardinals	4

### MOST FIELD GOALS MADE, Game

	<u>PLAYER</u>	<u>GAME</u>	FGM
1.	Tom Dempsey	11/12/1972 at Houston Oilers	6
2.	Cody Parkey	11/23/2014 vs. Titans	5
	Alex Henery	10/6/2013 at Giants	5
	David Akers	11/18/2001 at Cowboys	5
	Gary Anderson	12/22/1996 vs. Ari. Cardinals	5
	Gary Anderson	10/1/1995 at Saints	5

### MOST FIELD GOALS ATTEMPTED, Game

	<u>PLAYER</u>	GAME	FGA
1.	Tom Dempsey	11/12/1972 at Houston Oilers	7
	Sam Baker	12/5/1965 vs. Cowboys	7
3.	Cody Parkey	11/23/2014 vs. Titans	6
	David Akers	10/3/2004 at Bears	6
	Tom Dempsey	10/7/1973 at Bills	6

### MOST CONSECUTIVE FIELD GOALS MADE

	PLAYER (YEARS) FGs
1.	Alex Henery (2012)
2.	Caleb Sturgis (2016) 18
3.	Cody Parkey (2014) 17
	Alex Henery (2011-12) (16 in 2011, 1 in 2012)
	David Akers (2009)
	David Akers (2001)
7.	David Akers (2008)
	David Akers (2004)
9.	David Akers (2003)
	David Akers (1999-2000) (1 in 1999, 12 in 2000)

### **MOST TOUCHDOWNS, Season**

### PLAYER (YEAR) TDS 1. LeSean McCoy (2011) ..... 20 2. Steve Van Buren (1945) ..... 18 3. Brian Westbrook (2008) ..... 14 Terrell Owens (2004) ..... 14 Wilbert Montgomery (1979) ..... 14 Steve Van Buren (1947) ..... 14

### **MOST FGs MADE, Season** PLAYER (YEAR)

1.	Caleb Sturgis (2016)
	David Akers (2008)
3.	Cody Parkey (2014)
	David Akers (2010)
	David Akers (2009) 32

FGM

XPA

**XPM** 

### MOST FGA, Season

	PLAYER (YEAR) FGA
1.	Caleb Sturgis (2016)
2.	David Akers (2008) 40
	Tom Dempsey (1973) 40
4.	David Akers (2010)
5.	David Akers (2009) 37
	Paul McFadden (1984) 37

### **MOST PATs ATTEMPTED, Season** PLAYER (YEAR)

1.	Cody Parkey (2014)
2.	Cliff Patton (1948)

### **MOST PATs MADE. Season** PLAYER (YEAR)

1.	Cody Parkey (2014) 54
2.	Cliff Patton (1948) 50
3.	David Akers (2006) 48
	Tony Franklin (1980)
5.	David Akers (2010)

### MOST CONSECUTIVE GAMES WITH A TD

	PLAYER (YEAR)	<u>GAMES</u>
1.	LeSean McCoy (2011)	9
2.	Steve Van Buren (1947)	8

### **MOST CONSECUTIVE PATs MADE**

	<u>PLAYER (YEARS)</u>	<u>XPM</u>
1.	David Akers (2004-2009)	. 173
2.	David Akers (2001-04)	. 153
~		~ /

# ALL-TIME REGULAR SEASON PASSING

### ALL-TIME LEADING PASSERS

										QB	INT
<u>Player</u>	Years	<u>Gm</u>	<u>Att</u>	<u>Cmp</u>	Pct	<u>Yds</u>	<u>TD</u>	<u>INT</u>	Lg	<u>Rat</u>	Pct
1. Donovan McNabb	1999-2009 (11)	148	4,746	2,801	59.0	32,873	216	100	91t	86.5	2.1
2. Ron Jaworski	1977-86 (10)	142	3,918	2,088	53.3	26,963	175	151	99t	74.0	3.9
3. Randall Cunningham	1985-95 (11)	122	3,362	1,874	55.7	22,877	150	105	95t	78.7	3.1
4. Norm Snead	1964-70 (7)	85	2,236	1,154	51.6	15,672	111	124	87t	67.7	5.5
5. Tommy Thompson	1941-50 (8)	88	1,396	723	51.8	10,240	90	100	75t	67.4	7.2
6. Michael Vick	2009-13 (5)	54	1,300	773	59.5	9,984	57	33	91t	87.7	2.5
7. Sonny Jurgensen	1957-63 (7)	83	1,107	602	54.4	9,639	76	73	84	79.1	6.6
8. Bobby Thomason	1952-57 (6)	68	1,113	556	50.0	8,124	57	80	67t	61.2	7.2
9. Norm Van Brocklin	1958-60 (3)	36	998	542	54.3	7,497	55	51	91t	75.7	5.1
10. Roman Gabriel	1973-77 (5)	53	1,185	661	55.8	7,221	47	37	80t	74.2	3.1
11. Nick Foles	2012-14 (3)	28	893	550	61.6	6,753	46	17	68t	94.2	1.9
12. Adrian Burk	1951-56 (6)	70	960	457	47.6	6,203	55	77	84t	54.4	8.0
13. Rodney Peete	1995-98 (4)	30	756	434	57.4	4,945	17	27	62	69.8	3.6
14. Ty Detmer	1996-97 (2)	21	645	372	57.7	4,478	22	19	57	78.2	2.9
15. King Hill	1961-68 (8)	71	635	325	51.2	4,308	29	51	92t	54.8	8.0
16. Carson Wentz	2016 (1)	16	607	379	62.4	3,782	16	14	73t	79.3	2.3
17. Sam Bradford	2015 (1)	14	532	346	65.0	3,725	19	14	78t	86.4	2.6
18. Roy Zimmerman	1943-46 (4)	41	435	190	43.7	3,219	30	43	75t	52.7	9.9
19. Mark Sanchez	2014-15 (2)	13	400	257	64.3	3,034	18	15	72	86.6	3.8
20. Pete Liske	1971-72 (2)	28	407	214	52.6	2,930	14	22	69t	64.8	5.4

### **MOST TD PASSES, Career**

	PLAYER	<u>TDs</u>
1.	Donovan McNabb	. 216
2.	Ron Jaworski	. 175
3.	Randall Cunningham	. 150
4.	Norm Snead	. 111
5.	Tommy Thompson	90
6.	Sonny Jurgensen	76
7.	Michael Vick	57
	Bobby Thomason	57
9.	Norm Van Brocklin	55
	Adrian Burk	55

### MOST ATTEMPTS, Career

	PLAYER ATTS	
1.	Donovan McNabb4,746	
2.	Ron Jaworski	
3.	Randall Cunningham3,362	
4.	Norm Snead	
5.	Tommy Thompson 1,396	
6.	Michael Vick1,300	
7.	Roman Gabriel	
8.	Bobby Thomason1,113	
9.	Sonny Jurgensen 1,107	
10.	Norm Van Brocklin 998	

# MOST COMPLETIONS, CareerPLAYERCOMPs1.Donovan McNabb2,8012.Ron Jaworski2,0883.Randall Cunningham1,8744.Norm Snead1,1545.Michael Vick7736.Tommy Thompson7237.Roman Gabriel6618.Sonny Jurgensen6029.Bobby Thomason55610.Nick Foles550

### BEST COMP. PCT., Career

	<u>PLAYER</u>	<u>COMP%</u>
1.	Sam Bradford	65.0
2.	Carson Wentz	62.4
3.	Nick Foles	61.6
4.	Michael Vick	59.5
5.	Donovan McNabb	59.0
6.	Ty Detmer	57.7
7.	Rodney Peete	57.4
8.	Roman Gabriel	55.8
9.	Randall Cunningham	55.7
10.	Sonny Jurgensen	54.4
	(min. 500 attempts	;]

### **BEST QB RATING, Career**

	PLAYER	<u>QB RATING</u>
1.	Nick Foles	94.2
2.	Michael Vick	
3.	Donovan McNabb	86.5
4.	Sam Bradford	86.4
5.	Carson Wentz	
6.	Sonny Jurgensen	
7.	Randall Cunningham	78.7
8.	Ty Detmer	78.2
9.	Norm Van Brocklin	75.7
10.	Roman Gabriel	74.2
	(min. 500 attem	ipts)

INT

### MOST INTs, Career

	PLAYER	<u>INTs</u>
1.	Ron Jaworski	. 151
2.	Norm Snead	. 124
3.	Randall Cunningham	. 105
4.	Donovan McNabb	. 100
	Tommy Thompson	. 100
6.	Bobby Thomason	80
7.	Adrian Burk	77
8.	Sonny Jurgensen	73
9.	King Hill	51
	Norm Van Brocklin	51

# ALL-TIME REGULAR SEASON PASSING

### **MOST PASSING YARDS, SEASON**

	50, 0EA0	on							QB	INT
<u>Player</u>	<u>Year</u>	<u>Att</u>	<u>Cmp</u>	Pct	Yds	<u>TD</u>	<u>INT</u>	Lg	<u>Rat</u>	<u>Pct</u>
1. Donovan McNabb	2008	571	345	60.4	3,916	23	11	90t	86.4	1.9
2. Donovan McNabb	2004	469	300	64.0	3,875	31	8	80	104.7	1.7
3. Randall Cunningham	1988	560	301	53.8	3,808	24	16	80t	77.6	2.9
4. Carson Wentz (rookie)	2016	607	379	62.4	3,782	16	14	73t	79.3	2.3
5. Sam Bradford	2015	532	346	65.0	3,725	19	14	78t	86.4	2.6
6. Sonny Jurgensen	1961	416	235	56.5	3,723	32	24	69	88.1	5.8
7. Donovan McNabb	2009	443	267	60.3	3,553	22	10	60t	92.9	2.3
8. Ron Jaworski	1980	451	257	57.0	3,529	27	12	56t	91.0	2.7
9. Randall Cunningham	1990	465	271	58.3	3,466	30	13	95t	91.6	2.8
10. Ron Jaworski	1985	484	255	52.7	3,450	17	20	99t	70.2	4.1
	(									

(Led NFL)

Led Conference

### **MOST ATTEMPTS, Season**

1. Carson Wentz (2016)       60         2. Donovan McNabb (2008)       57         3. Donovan McNabb (2000)       56         4. Randall Cunningham (1988)       56         5. Sam Bradford (2015)       53         Randall Cunningham (1989)       53         MOST COMPLETIONS, Season	71 59 50 32 32 <b>P</b> 79 46 45 30
<ol> <li>Donovan McNabb (2000)</li></ol>	59 50 32 32 32 <b>P</b> 79 46 45 30
<ol> <li>Randall Cunningham (1988)</li></ol>	50 32 32 <b>P</b> 79 46 45 30
5. Sam Bradford (2015)	82 82 <b>P</b> 79 46 45 80
Randall Cunningham (1989)	82 <b>P</b> 79 46 45 30
	<b>P</b> 79 46 45 30
MOST COMPLETIONS, Season	<b>79</b> 46 45 30
	<b>79</b> 46 45 30
PLAYER (YEAR) COM	<b>79</b> 46 45 30
1. Carson Wentz (2016)	46 45 30
2. Sam Bradford (2015)	45 30
3. Donovan McNabb (2008)	30
4. Donovan McNabb (2000)	
5. Randall Cunningham (1988)	)1
MOST TO DASSES Second	
MOST TD PASSES, Season	-
1. Sonny Jurgensen (1961)	
2. Donovan McNabb (2004)	
3. Randall Cunningham (1990)	
4. Norm Snead (1967)	
5. Nick Foles (2013)	
Ron Jaworski (1980)	.7
BEST COMPLETION PERCENTAGE, Season	
PLAYER (YEAR) COMP	2/2
1. Sam Bradford (2015)	
2. Mark Sanchez (2014)	
3. Nick Foles (2013)	
4. Donovan McNabb (2004)	
5. Michael Vick (2010)	
(min. 250 attempts)	3

### BEST QB RATING, Season

# PLAYER (YEAR) OB RATING 1. Nick Foles (2013) 119.2 2. Donovan McNabb (2004) 104.7 3. Michael Vick (2010) 100.2 4. Donovan McNabb (2006) 95.5 5. Donovan McNabb (2009) 92.9 (min. 250 attempts)

FE	EWEST INTERCEPTIONS, Season							
	PLAYER (YEAR)	Ν	<u>IS</u>					
1.	Nick Foles (2013, 317)		2					
2.	Nick Foles (2012, 265)		5					
	Bubby Brister (1993, 309)		5					
4.	Michael Vick (2010, 372)		6					
	Donovan McNabb (2002, 361)		6					
	Donovan McNabb (2006, 316)		6					
	(min. 250 attempts)							

### LOWEST INT PERCENTAGE, Season

	PLAYER (YEAR) PCT
1.	Nick Foles (2013, 2-317)
2.	Donovan McNabb (2007, 7-473) 1.5
3.	Michael Vick (2010, 6-372)
4.	Bubby Brister (1993, 5-309)
5.	Donovan McNabb (2002, 6-361) 1.7
	(min. 250 attempts)

### MOST INTERCEPTIONS, Season PLAYER (YEAR)

1.	Sonny Jurgensen (1962)	26
2.	Norm Snead (1967)	24
	Sonny Jurgenson (1961)	24
4.	Norm Snead (1969)	23
	Adrian Burk (1951)	23

<u>INTs</u>

# **ALL-TIME REGULAR SEASON PASSING**



### MOST YARDS, Game

Host HARbs, ounie						
<u>PLAYER</u>	GAME	<u>YARDS</u>				
Donovan McNabb	12/5/2004 vs. Packers	464				
Donovan McNabb	11/15/2009 at Chargers	450				
Randall Cunningham	9/17/1989 vs. at Redskins	447				
Bobby Thomason	11/8/1953 vs. Giants	437				
Sonny Jurgensen	10/29/1961 at Redskins	436				
Nick Foles	12/15/2013 at Vikings	428				
Michael Vick	9/15/2013 vs. Chargers	428				
Sonny Jurgensen	12/16/1962 at StL Cardina	ls 419				
Michael Vick	10/2/2011 vs. 49ers	416				
Nick Foles	10/26/2014 at Cardinals	411				
	PLAYER Donovan McNabb Donovan McNabb Randall Cunningham Bobby Thomason Sonny Jurgensen Nick Foles Michael Vick Sonny Jurgensen Michael Vick	PLAYERGAMEDonovan McNabb12/5/2004 vs. PackersDonovan McNabb11/15/2009 at ChargersRandall Cunningham9/17/1989 vs. at RedskinsBobby Thomason11/8/1953 vs. GiantsSonny Jurgensen10/29/1961 at RedskinsNick Foles12/15/2013 at VikingsMichael Vick9/15/2013 vs. ChargersSonny Jurgensen12/16/1962 at StL CardinaMichael Vick10/2/2011 vs. 49ers				

### MOST TD PASSES, Game

IND	MOST TD PASSES, Game					
	<u>PLAYER</u>	GAME	TDs			
1.	Nick Foles	11/3/2013 at Raiders	*7			
	Adrian Burk	10/17/1954 at Redskins	*7			
3.	Donovan McNabb	9/18/2005 vs. 49ers	5			
	Donovan McNabb	12/5/2004 vs. Packers	5			
	Randall Cunningham	9/17/1989 vs. at Redskins	5			
	Norm Snead	9/28/1969 vs. Steelers	5			
	Sonny Jurgensen	12/16/1962 at StL Cardinals	5			
	Sonny Jurgensen	11/26/1961 vs. Cowboys	5			
	Adrian Burk	11/28/1954 vs. Redskins	5			
* NF	L Record					

### NFL Record

### MOST ATTEMPTS, Game

	Host All Elli 15, ounie						
	<u>PLAYER</u>	GAME	ATT				
1.	Nick Foles	10/26/2014 at Cardinals	62				
	Randall Cunningham	10/2/1989 at Bears	62				
3.	Carson Wentz	12/4/2016 at Bengals	60				
	Davey O'Brien	12/1/1940 at Redskins	60				
5.	Donovan McNabb	11/16/2008 at Bengals	58				
MO	MOST COMPLETIONS, Game						

### COMP **PLAYER** GAME 1. Sam Bradford 12/26/2015 vs Redskins 37 37 Mark Sanchez 12/20/2014 at Redskins 3. Carson Wentz 12/4/2016 at Bengals 36 Sam Bradford 9/14/2015 at Falcons 36 Nick Foles 10/26/2014 at Cardinals 36

### **BEST COMPLETION PERCENTAGE, Game**

	<b>PLAYER</b>	GAME	COMP-ATT	PCT
1.	Nick Foles	12/22/2013 vs. Bears	21-25	84.0
2.	Rodney Peete	9/15/1996 vs. Lions	25-30	83.3
3.	Jeff Garcia	11/26/2006 at Colts	19-23	82.6
4.	Donovan McNabb	9/23/2007 vs. Lions	21-26	80.8
5.	Donovan McNabb	11/16/2003 vs. Giants	24-30	80.0
	Donovan McNabb	11/17/2002 vs. Cardinals	20-25	80.0

### **MOST INTERCEPTIONS, Game**

	<u>PLAYER</u>	GAME	INTs
1.	Pete Liske	9/26/1971 vs. Cowboys	6
	Bobby Thomason	10/21/1956 vs. Chi. Cardinals	6

LONGEST PASSING PLAYS	MOST CONSECUTIVE COMPLETIONS
PLAYER (GAME) YARDS	PLAYER GAME(S) COMP
1. Ron Jaworski to Mike Quick (11/10/1985 vs. Falcons) 99t*	1. Donovan McNabb last 10, 11/28/2004 at NYG 24
2. Randall Cunningham to Fred Barnett (12/2/1990 at Bills)95t	& first 14, 12/5/2004 vs. Packers
3. Randall Cunningham to Herschel Walker (9/4/1994 at Giants) 93	2. Donovan McNabb 9/23/2007 vs. Lions 18
4. King Hill to Ben Hawkins (9/22/1968 vs. Giants)92t	3. Donovan McNabb 9/21/2008 vs. Steelers **15
5. Michael Vick to DeSean Jackson (12/12/2010 at Cowboys) 91t	4. Donovan McNabb 10/23/2005 vs. Chargers 14
Donovan McNabb to Terrell Owens (10/30/2005 at Broncos)91t	5. Donovan McNabb 11/2/2008 at Seahawks 13
Norm Van Brocklin to T. McDonald (10/5/1958 vs. Giants)91t	last 12, 11/16/2003 vs. Giants 13
8. Donovan McNabb to Hank Baskett (9/7/2008 vs. Rams)90t	& first 1, 11/23/2003 vs. Saints
Ron Jaworski to Mike Quick (10/28/1984 vs. StL Cardinals) 90t	Bobby Hoying 11/16/1997 at Ravens 13
10. A.J. Feeley to Hank Baskett (12/31/2006 vs. Falcons)	*Most consecutive pass completions to start a game

# ALL-TIME REGULAR SEASON RUSHING

### ALL-TIME LEADING RUSHERS

	PLAYER	<b>YEARS</b>	<u>GM</u>	ATT	<b>YARDS</b>	AVG	LG	TDs
1.	LeSean McCoy	2009-2014 (6)	90	1,461	6,792	4.6	66t	44
2.	Wilbert Montgomery	1977-1984 (8)	100	1,465	6,538	4.5	90t	45
3.	Brian Westbrook	2002-2009 (8)	107	1,308	5,995	4.6	71t	37
4.	Steve Van Buren	1944-1951 (8)	83	1,320	5,860	4.4	70t	69
5.	Duce Staley	1997-2003 (7)	98	1,200	4,807	4.0	64t	22
6.	Randall Cunningham (QB)	1985-1995 (11)	122	677	4,482	6.6	52t	32
7.	Ricky Watters	1995-1997 (3)	48	975	3,794	3.9	57	31
8.	Timmy Brown	1960-1967 (8)	96	850	3,703	4.4	61t	29
9.	Tom Woodeshick	1963-1971 (9)	111	831	3,563	4.3	57t	21
10.	Donovan McNabb (QB)	1999-2009 (11)	148	573	3,249	5.7	54	28
11.	Tom Sullivan	1972-1977 (6)	80	871	3,135	3.6	37	17
12.	Clarence Peaks	1957-1963 (7)	83	786	2,927	3.7	57	19
13.	Keith Byars	1986-1992 (7)	105	750	2,672	3.6	52	17
14.	Billy Barnes	1957-1961 (5)	60	689	2,391	3.5	70t	20
15.	Herschel Walker	1992-1994 (3)	48	554	2,344	4.2	91t	14
16.	Anthony Toney (FB)	1986-1990 (5)	67	639	2,294	3.6	44	14
17.	Charlie Garner	1994-1998 (5)	66	495	2,261	4.6	55t	17
18.	Correll Buckhalter	2001-2008 (8)	74	476	2,155	4.5	64t	18
19.	Heath Sherman	1989-1993 (5)	76	537	2,130	4.0	37	10
20.	Michael Vick	2009-2013 (5)	54	298	1,998	6.7	61	15

### **MOST RUSHING YARDS, SEASON**

PLAYER	YEAR	ATT	<u>YARDS</u>	<u>AVG</u>	LG	<u>TDs</u>
1. LeSean McCoy	2013	(314)	1,607	5.1	57t	9
2. Wilbert Montgomery	1979	338	1,512	4.5	62t	9
3. Ricky Watters	1996	353	1,411	4.0	56t	13
4. Wilbert Montgomery	1981	286	1,402	4.9	41	8
5. Brian Westbrook	2007	278	1,333	4.8	36	7
6. LeSean McCoy	2014	312	1,319	4.2	53	5
7. LeSean McCoy	2011	273	1,309	4.8	60	(17)
8. Duce Staley	1999	325	1,273	3.9	29	4
Ricky Watters	1995	337	1,273	3.8	57	11
10. Wilbert Montgomery	1978	259	1,220	4.7	47	9
11. Brian Westbrook	2006	240	1,217	5.1	71t	7
12. Steve Van Buren	1949	(263)	(1,146)	4.4	41	(11)
13. Ricky Watters	1997	285	1,110	3.9	28	7
14. LeSean McCoy	2010	207	1,080	5.2	62	7
15. Herschel Walker	1992	267	1,070	4.0	38	8
16. Duce Staley	1998	258	1,065	4.1	64t	5
17. Duce Staley	2002	269	1,029	3.8	57	5
18. Earnest Jackson	1985	282	1,028	3.6	59	5
19. Steve Van Buren	1947	(217)	1,008	4.6	45	13

Led NFL

Led Conference

### **MOST ATTEMPTS, Career**

	PLAYER A1	Т
1.	Wilbert Montgomery 1,40	65
2.	LeSean McCoy 1,40	51
3.	Steve Van Buren1,32	20
4.	Brian Westbrook	30
5.	Duce Staley1,20	)0
6.	Ricky Watters 92	75
7.	Tom Sullivan 82	71
8.	Timmy Brown 85	50
9.	Tom Woodeshick 83	31
10.	Clarence Peaks	36

### MOST TOUCHDOWNS, Career

	<u>PLAYER</u> <u>T</u>	<u>Ds</u>
1.	Steve Van Buren	69
2.	Wilbert Montgomery	45
3.	LeSean McCoy	44
4.	Brian Westbrook	37
5.	Randall Cunningham (QB)	32
6.	Ricky Watters.	31
7.	Timmy Brown	29
8.	Donovan McNabb (QB)	
9.	Duce Staley	22
10.	Tom Woodeshick	21

### **BEST RUSHING AVG, Career**

	PLAYER AVG
1.	Randall Cunningham (QB)6.62
2.	Donovan McNabb (QB)5.67
3.	LeSean McCoy4.65
4.	Brian Westbrook 4.58
5.	Charlie Garner4.57
6.	Correll Buckhalter4.53
7.	Wilbert Montgomery 4.46
8.	Steve Van Buren4.44
9.	Timmy Brown
10.	Tom Woodeshick 4.29
	(min. 400 attempts)

### LONGEST RUSHING PLAYS

	PLAYER (GAME) YARD	5
1.	Herschel Walker (11/27/94 at Falcons)91	t
2.	Wilbert Montgomery (12/19/82 vs. Oilers)90	t
3.	Brian Mitchell (10/1/00 vs. Falcons)85	t
4.	Swede Hanson (9/16/34 at Packers)81	t
5.	Leroy Harris (11/25/79 at Packers) 8	C
6.	Bosh Pritchard (10/23/49 vs. Redskins)77	t
7.	Herman Hunter (11/24/85 at Cowboys) 74	t
8.	Wilbert Montgomery (9/14/80 at Vikings)72	t
9.	Brian Westbrook (9/24/06 at 49ers)71	t
	John Brewer (10/4/52 vs. Giants)71	t

# **ALL-TIME REGULAR SEASON RUSHING**



### MOST YARDS, Game DI AVED

I.	PLAYER	GAME	YARDS				
1.	LeSean McCoy	12/8/2013 vs. Lions	217				
2.	Steve Van Buren	11/27/1949 vs. Steelers	205				
3.	Duce Staley	9/3/2000 at Cowboys	201				
4	Wilbert Montgomery	11/4/1979 vs. Browns	197				
5.	Steve Van Buren	12/18/1949 at Rams	196				
6.	Wilbert Montgomery	1/11/1981 vs. Cowboys	194				
7.	Swede Hanson	11/6/1934 vs. Cin. Reds	190				
8.	Timmy Brown	11/7/1965 at Browns	186				
9.	LeSean McCoy	10/30/2011 vs. Cowboys	185				
1	). LeSean McCoy	9/9/2013 at Redskins	184				
м	OST ATTEMPTS, Game						
	PLAYER	<u>GAME</u>	ATT				
1.	Heath Sherman	10/6/1991 at Buccaneers	35				
	Heath Sherman	11/12/1990 vs. Redskins	35				
	Steve Van Buren	11/20/1949 vs. NY Bulldogs	35				
4	Earnest Jackson	11/17/1985 at StL Cardinals	34				
5.	Brian Westbrook	12/7/2008 at Giants	33				
	Ricky Watters	12/10/1995 vs. Cowboys	33				
	Steve Van Buren	10/3/1949 at Lions	33				
Μ	MOST TOUCHDOWNS, Game						
		OANE	TD				

### **PLAYER**

1.	LeSean McCoy
	LeSean McCoy
	Charlie Garner
	Wilbert Montgomery
	Wilbert Montgomery
	Wilbert Montgomery
	Tom Sullivan
	Clarence Peaks
	Steve Van Buren
	Steve Van Buren
	Steve Van Buren

### TDs GAME 12/18/2011 vs. Jets 9/19/2010 at Lions 10/8/1995 vs. Redskins 12/19/1982 vs. Houston Oilers 10/7/1979 vs. Redskins 9/10/1978 at Redskins 10/13/1974 vs. Giants 11/16/1958 vs. Chi. Cardinals 10/17/1948 at Redskins 12/14/1947 vs. Packers 12/9/1945 vs. Boston Yanks

3

3

3

3

3

3

3

3

3

3

3

### **MOST ATTEMPTS, Season**

	PLAYER (YEAR) ATT	
1.	Ricky Watters (1996)	
2.	Wilbert Montgomery (1979)	
3.	Ricky Watters (1995)	
4.	Duce Staley (1999) 325	
5.	LeSean McCoy (2013) 314	

### **MOST TOUCHDOWNS, Season** PLAYER (YEAR)

- TDs 1. LeSean McCoy (2011) ..... 17 2. Steve Van Buren (1945) ..... 15 3. Ricky Watters (1996)..... 13 Steve Van Buren (1947) ..... 13
- 5. (three times) last by Ricky Watters (1995) ..... 11

### **CONSECUTIVE GAMES WITH RUSHING TD** TDs PLAYER (YEAR)

1. Steve Van Buren (1947) ..... 8 3. Steve Van Buren (1948) ..... 5 5. (many times) last by Michael Vick (2010) ..... 4

### MOST 100-YARD GAMES, Season PLAYER (YEAR)

	PLAYER (YEAR) GAMES
1.	Wilbert Montgomery (1981) 8
2.	LeSean McCoy (2013) 7
	Wilbert Montgomery (1979)
4.	LeSean McCoy (2011)
	Brian Westbrook (2007) 6
	Brian Westbrook (2006) 6
	Ricky Watters (1996)
	Wilbert Montgomery (1978) 6
	(regular season only)

### **CONSECUTIVE 100-YARD RUSHING GAMES** PLAYER (YEAR) GAMES

1.	Steve Van Buren (1948)	4
2.	Brian Westbrook (2006)	3
	Wilbert Montgomery (1981)	3
	Wilbert Montgomery (1979)	3
	Wilbert Montgomery (1978)	3

# ALL-TIME REGULAR SEASON RECEIVING

ALL-TIME LEADING RECEIVERS									
ALL-IIME PLAYER	LEADING RE	YEARS	GM		YARDS	AVG	LG	TDs	
1. Harold Car	michaol	1971-1983 (13)	180	589	8,978	15.2	<u>20</u> 85t	79	1
2. Pete Retzla		1956-1966 (11)	132	452	7,412	16.4	84	47	2
									3
3. Brian West		2002-2009 (8)	107	426	3,790	8.9	62	29	4
4. Brent Cele		2007-2016 (10)	159	385	4,868	12.6	73	30	5
5. Pete Pihos	(E)	1947-1955 (9)	107	373	5,619	15.1	66t	61	6
6. Keith Byars	s (RB)	1986-1992 (7)	105	371	3,532	9.5	60	13	7
7. Mike Quick		1982-1990 (9)	101	363	6,464	17.8	99t	61	8
8. DeSean Jac	ckson	2008-2013 (6)	87	356	6,117	17.2	91t	32	9
9. Jeremy Ma	clin	2009-2014 (6)	75	343	4,771	13.9	83t	36	1
10. Bobby Wals	ston (WR/K)	1951-1962 (12)	148	311	5,363	17.2	75t	46	1
11. Fred Barne	ett	1990-1995 (6)	81	308	4,634	15.0	95t	28	1
12. LeSean Mc	Coy (RB)	2009-2014 (6)	90	300	2,282	7.6	70	10	1
13. Jason Avan	t	2006-2013 (8)	116	297	3,646	12.3	58	12	1
14. Calvin Willi	ams	1990-1996 (7)	93	295	3,840	13.0	80t	34	1
15. Tommy Mc	Donald (FL)	1957-1963 (7)	88	287	5,499	19.2	91t	66	1
16. Duce Stale	y (RB)	1997-2003 (7)	98	275	2,498	9.1	52t	10	1
17. Wilbert Mo	ntgomery (RB)	1977-1984 (8)	100	266	2,447	9.2	53t	12	2
18. Ben Hawki	ns (FL)	1966-1973 (8)	102	261	4,764	18.3	92t	32	
19. John Spagr	nola (TE)	1979-1987 (8)	111	256	2,833	11.1	57	14	N
20. Zach Ertz (	TE)	2013-2016 (4)	61	247	2,840	11.5	60	13	
									1

### MOST RECEIVING YARDS, Career

PIC	ST RECEITING TARDS,	Juicci
	PLAYER	<b>YARDS</b>
1.	Harold Carmichael	8,978
2.	Pete Retzlaff (E)	7,412
3.	Mike Quick	6,464
4.	DeSean Jackson	6,117
5.	Pete Pihos (E)	5,619
6.	Tommy McDonald (FL)	5,499
7.	Bobby Walston (WR/K)	5,363
8.	Brent Celek	4,868
9.	Jeremy Maclin	4,771
10.	Ben Hawkins (FL)	4,764
11.	Fred Barnett	4,634
12.	Calvin Williams	3,840
13.	Brian Westbrook	3,790
14.	Jason Avant	3,646
15.	Keith Byars	3,532
16.	Harold Jackson	3,493
17.	Charlie Smith	3,349
18.	Timmy Brown	3,346
19.	Irving Fryar	3,067
20.	Jack Ferrante	2,884
мс		roor

### MOST TOUCHDOWNS, Career

	PLAYER	IDS
1.	Harold Carmichael	79
2.	Tommy McDonald (FL)	66
3.	Mike Quick	61
	Pete Pihos (E)	61
5.	Pete Retzlaff (E)	
6.	Bobby Walston (WR/K)	
7.	Jeremy Maclin	36
8.	Calvin Williams	34
9.	DeSean Jackson	
	Ben Hawkins (FL)	32

### PLAYER (YEAR) YARDS 1. Mike Quick (1983) ..... 1,409 2. DeSean Jackson (2013) ..... 1,332 3. Jeremy Maclin (2014) ..... 1,318 4. Irving Fryar (1997)..... 1,316 5. Ben Hawkins (1967) ..... 1,265 6. Mike Quick (1985) ..... 1,247 7. Terrell Owens (2004) ..... 1,200 8. Irving Fryar (1996)..... 1,195 9. Pete Retzlaff (1965)..... 1,190 10. DeSean Jackson (2009) ..... 1,156 11. Tommy McDonald (1962) ..... 1,146 12. Tommy McDonald (1961) ..... 1,144 13. Fred Barnett (1994)..... 1,127 14. Harold Carmichael (1973) ..... 1.116 Harold Jackson (1969) ..... 1,116

 16. Kevin Curtis (2007)
 1,110

 17. Fred Barnett (1992)
 1,083

 18. Harold Carmichael (1978)
 1,072

 19. DeSean Jackson (2010)
 1,056

 20. Mike Quick (1984)
 1,052

 21. Pete Pihos (1953)
 1,049

 22. Harold Jackson (1972)
 1,048

 23. Harold Carmichael (1981)
 1,028

**MOST RECEIVING YARDS, Season** 

### MOST RECEPTIONS, SEASON PLAYER YEAR REC

	PLAYER	<u>YEAR</u>	<u>REC</u>	YDS	AVG	LG	<u>TDs</u>
1.	Brian Westbrook (RB)	2007	90	771	8.6	57t	5
2.	Irving Fryar	1996	88	1,195	13.6	42	11
3.	Irving Fryar	1997	86	1,316	15.3	72t	6
4.	Jordan Matthews	2015	85	997	11.7	78t	8
	Jeremy Maclin	2014	85	1,318	15.5	72	10
6.	DeSean Jackson	2013	82	1,332	16.2	61t	9
7.	Keith Byars (RB)	1990	81	819	10.1	54	3
	Keith Jackson (TE)	1988	81	869	10.7	41	6
9.	Zach Ertz (TE)	2016	78	816	10.5	30	4
	LeSean McCoy (RB)	2010	78	592	7.6	40	2
	Fred Barnett	1994	78	1,127	14.4	54	5

Led NFL

Led Conference

# ALL-TIME REGULAR SEASON RECEIVING

### **TOP SINGLE-GAME RECEIVING PERFORMANCES**

### MOST YARDS, Game

	PLAYER	<u>GAME</u>	YARDS
1.	Tommy McDonald (FL)	12/10/1961 vs. Giants	237
2.	Kevin Curtis (WR)	9/23/2007 vs. Lions	221
3.	DeSean Jackson (WR)	12/12/2010 at Cowboys	210
4.	Pete Retzlaff (E)	11/14/1965 vs. Redskins	204
5.	Bud Grant (E)	12/7/1952 vs. Dallas Texans	203
6.	Timmy Brown (B)	12/16/1962 at StL Cardinals	199
7.	Ben Hawkins (FL)	10/22/1967 at StL Cardinals	197
8.	DeSean Jackson (WR)	12/15/2013 at Vikings	195
9.	Harold Jackson (WR)	10/11/1970 at Giants	194
10.	DeSean Jackson (WR)	9/15/2013 vs. Chargers	193
	Fred Barnett (WR)	9/13/1992 at Pho. Cardinals	193
MO	ST RECEPTIONS, Game		
	<u>PLAYER</u>	<u>GAME</u>	REC
1.	Zach Ertz (TE)	12/20/2014 at Redskins	15
2.	Brian Westbrook (RB)	11/4/2007 vs. Cowboys	14
	Don Looney (E)	12/1/1940 at Redskins	14
4.	Zach Ertz (TE)	1/1/17 vs. Cowboys	13
	Zach Ertz (TE)	12/26/2015 vs. Redskins	13

		· · · · · · · · · · · · · · · · · · ·
	Zach Ertz (TE)	12/26/2015 vs. Redskins
	Jeremy Maclin (WR)	9/18/2011 at Falcons
7.	Jeremy Maclin (WR)	10/26/2014 at Cardinals
	LeSean McCoy (RB)	10/3/2010 vs. Redskins
	Brian Westbrook (RB)	11/19/2006 vs. Titans
	Keith Byars (RB)	9/30/1990 vs. Colts
	Keith Jackson (TE)	11/19/1989 vs. Vikings
	Keith Jackson (TE)	9/17/1989 at Redkins
	John Spagnola (TE)	10/6/1985 at Saints
	Harold Carmichael (WR)	10/14/1973 at StL. Cardinals

### **MOST TOUCHDOWNS, Game**

	PLAYER	<u>GAME</u>	<u>TDS</u>
1.	Irving Fryar	10/20/1996 vs. Dolphins	4
	Ben Hawkins (FL)	9/28/1969 vs. Steelers	4
3.	(23 times) last by Riley Co	oper on 11/3/2013 at Raiders	3

MOST TOUCHDOWNS Season

OST TOUCHDOWNS, Season
PLAYER (YEAR) TDs
Terrell Owens (2004)
Mike Quick (1983) 13
Tommy McDonald (1961)
Tommy McDonald (1960)
(seven times) last by Irving Fryar (1996)11
ONSECUTIVE GAMES WITH REC. TD
PLAYER (YEAR) GAMES
Mike Quick (1985)
Pete Pihos (1947-48)6
(five times) last by DeSean Jackson (2009) 5
OST 100-YD RECEIVING GAMES, Season
PLAYER (YEAR) GAMES
Terrell Owens (2004)7
Irving Fryar (1997)6
Mike Quick (1983) 6
(nine times) last by DeSean Jackson (2013)5
DNSECUTIVE 100-YD RECEIVING GAMES
DNSECUTIVE 100-YD RECEIVING GAMES PLAYER (YEAR) GAMES
DNSECUTIVE 100-YD RECEIVING GAMES PLAYER (YEAR) GAMES Terrell Owens (2004)
DNSECUTIVE 100-YD RECEIVING GAMES PLAYER (YEAR) GAMES

4. (seven times) last by Irving Fryar (1996).....3

# ALL-TIME REGULAR SEASON SCRIMMAGE YARDS

AL	ALL-TIME LEADERS IN TOTAL YARDS FROM SCRIMMAGE								
	<u>PLAYER</u>	<b>YEARS</b>	<u>GM</u>	TOUCHES	<u>YARDS</u>	AVG	<u>YDS/G</u>	<u>TDs</u>	
1.	Brian Westbrook (RB)	2002-2009 (8)	107	1,734	9,785	5.6	91.4	66	
2.	LeSean McCoy (RB)	2009-2014 (6)	90	1,761	9,074	5.2	100.8	54	
3.	Harold Carmichael (WR)	1971-1983 (13)	180	598	9,042	15.1	50.2	79	
4.	Wilbert Montgomery (RB)	1977-1984 (8)	100	1,731	8,985	5.2	89.9	57	
5.	Pete Retzlaff (E)	1956-1966 (11)	132	458	7,408	16.2	56.1	47	
6.	Duce Staley (RB)	1997-2003 (7)	98	1,475	7,305	5.0	74.5	32	
7.	Timmy Brown (RB)	1960-1967 (8)	96	1,081	7,049	6.5	73.4	55	
8.	DeSean Jackson (WR)	2008-2013 (6)	87	413	6,490	15.7	74.6	35	
9.	Mike Quick (WR)	1982-1990 (9)	101	364	6,459	17.7	64.0	61	
10.	Steve Van Buren (B)	1944-1951 (8)	83	1,365	6,383	4.7	76.9	72	
11.	Keith Byars (RB)	1986-1992 (7)	105	1,121	6,204	5.5	59.1	30	
12.	Pete Pihos (E)	1947-1955 (9)	107	382	5,615	14.7	52.5	61	
13.	Tommy McDonald (FL)	1957-1963 (7)	88	304	5,521	18.2	62.7	66	
14.	Bobby Walston (WR/K)	1951-1962 (12)	148	315	5,375	17.1	36.3	46	
15.	Ricky Watters (RB)	1995-1997 (3)	48	1,136	5,112	4.5	106.5	32	
16.	Brent Celek (TE)	2007-2016 (10)	159	385	4,868	12.6	30.6	30	
17.	Jeremy Maclin (WR)	2009-2014 (6)	75	349	4,801	13.8	64.0	36	
18.	Ben Hawkins (FL)	1966-1973 (8)	102	271	4,772	17.6	46.8	32	
19.	Tom Woodeshick (B)	1963-1971 (9)	111	956	4,736	5.0	42.7	27	
20.	Fred Barnett (WR)	1990-1995 (6)	81	312	4,632	14.8	57.2	28	

### MOST TOTAL YARDS FROM SCRIMMAGE, SEASON

	PLAYER	<u>YEAR</u>	TOUCHES	<u>YARDS</u>	AVG	<u>YDS/GM</u> <u>T</u>	Ds
1.	LeSean McCoy	2013	366	2,146	5.9	134.1	11
2.	Brian Westbrook	2007	368	2,104	5.7	140.3	12
3.	Wilbert Montgomery	1979	379	2,006	5.3	125.4	14
4.	Wilbert Montgomery	1981	335	1,923	5.7	128.2	10
5.	Brian Westbrook	2006	317	1,916	6.0	127.7	11
6.	Ricky Watters	1996	404	1,855	4.6	115.9	13
7.	Ricky Watters	1995	399	1,707	4.3	106.7	12
8.	LeSean McCoy	2010	285	1,672	5.9	111.5	9
9.	LeSean McCoy	2011	321	1,624	5.1	108.3	20
10.	Duce Staley	2002	320	1,570	4.9	98.1	8

### **MOST TOUCHES, Career**

	<u>PLAYER</u>	TOUCHES
1.	LeSean McCoy	1,761
2.	Brian Westbrook	1,734
3.	Wilbert Montgomery	1,731
4.	Duce Staley	1,475
5.	Steve Van Buren	1,365
6.	Ricky Watters	1,136
7.	Keith Byars	1,121
8.	Timmy Brown	1,081
9.	Tom Sullivan	1,032
10.	Clarence Peaks	961

### **BEST YARDS/TOUCH, Career**

	<u>PLAYER</u> <u>AVG</u>
1.	Timmy Brown 6.52
2.	Brian Westbrook 5.64
3.	Keith Byars 5.53
4.	Wilbert Montgomery 5.19
5.	LeSean McCoy5.15
6.	Tom Woodeshick 4.95
7.	Duce Staley 4.95
8.	Clarence Peaks 4.77
9.	Steve Van Buren 4.68
10.	Billy Barnes 4.53
	(min. 750 touches)

### **MOST TOUCHES, Season**

	•	
	PLAYER (YEAR)	TOUCHES
1.	Ricky Watters (1996)	404
2.	Ricky Watters (1995)	399
3.	Wilbert Montgomery (1979	7]379
4.	Brian Westbrook (2007) .	368
5.	LeSean McCoy (2013)	
	Duce Staley (1999)	366
рг		Concon
DE	ST YARDS/TOUCH,	Season
	<u>PLAYER (YEAR)</u>	<u>AVG</u>
1.	Timmy Brown (1965)	7.42
2.	Timmy Brown (1962)	7.38
3.	Herschel Walker (1994) .	6.31
4.	Steve Van Buren (1945)	6.24
5.	Brian Westbrook (2003)	6.14

6. Keith Byars (1991).....6.07 (min. 150 touches)

### **TOP SINGLE-GAME SCRIMMAGE YARD TOTALS**

MOST YARDS, Game				
	<u>PLAYER</u>	GAME		
1.	Duce Staley	9/3/2000 at		
2.	Timmy Brown	12/16/1962		

- 3. Wilbert Montgomery Tommy McDonald
- 5. Duce Staley

GAME	<b>YARDS</b>
9/3/2000 at Cowboys	262
12/16/1962 at Cardinals	249
11/4/1979 vs. Browns	237
12/10/1961 vs. Giants	237
11/11/2001 vs. Vikings	231

### **MOST TOUCHES, Game**

5		PLAYER	GA
2	1.	Brian Westbrook	12/
9		Ricky Watters	12/
7		Heath Sherman	11/
7	4.	Heath Sherman	10/
1	5.	Ricky Watters	10/

231 5. Ricky Watters

### ME TOUCHES 7/2008 at Giants 20

Z/ // 2000 at Giants	37
2/10/1995 vs. Cowboys	39
1/12/1990 vs. Redskins	39
0/6/1991 at Buccaneers	37
0/8/1995 vs. Redskins (ot)	36

# **ALL-TIME REGULAR SEASON INTERCEPTIONS**

Al	ALL-TIME INTERCEPTION LEADERS							
	<u>PLAYER</u>	<u>YEARS</u>	<u>INTs</u>	<b>YARDS</b>	AVG	<u>LG</u>	<u>TDs</u>	
1.	Brian Dawkins	1996-2008 (13)	34	515	15.1	67t	2	
	Eric Allen	1988-94 (7)	34	482	14.2	94t	5	
	Bill Bradley	1969-76 (8)	34	536	15.8	56t	1	
4.	Herman Edwards	1977-85 (9)	33	98	3.0	25	1	
5.	Wes Hopkins	1983-93 (10)	30	241	8.0	33	1	
6.	Don Burroughs	1960-64 (5)	29	351	12.1	46	0	
7.	Troy Vincent	1996-2003 (8)	28	341	12.2	90t	1	
8.	Joe Scarpati	1964-69 (6)	24	402	16.8	67t	3	
	Ernie Steele	1942-48 (6)	24	404	16.8	62	0	
10.	Asante Samuel	2008-11 (4)	23	304	13.2	50t	2	
	Roynell Young	1980-88 (9)	23	106	4.6	33	0	
	Randy Logan	1973-83 (11)	23	293	12.7	45	0	

### **MOST INTERCEPTIONS, SEASON**

HOST INTERCET HORS, SEASON							
<u>TDs</u>	LG	AVG	YARDS	<u>INTs</u>	YEAR	<u>PLAYER</u>	
0	51	22.5	248	11	1971	Bill Bradley	1.
0	37	13.0	117	9	2009	Asante Samuel	2.
0	21	8.1	73	9	1972	Bill Bradley	
0	46	13.8	124	9	1960	Don Burroughs	
2	42t	18.7	168	9	1955	Ed "Bibbles" Bawel	
0	18	4.8	38	8	1989	Eric Allen	6.
0	38	14.5	116	8	1988	Terry Hoage	
0	32	22.8	182	8	1966	Joe Scarpati	
0	32	11.1	89	8	1954	Bob Hudson	
0	22	5.1	41	8	1953	Tom Brookshier	
0	35	15.1	121	8	1952	Ed "Bibbles" Bawel	
0	32	8.4	67	8	1950	Joe Sutton	
	18 38 32 32 22 35	4.8 14.5 22.8 11.1 5.1 15.1	38 116 182 89 41 121	8 8 8 8 8 8	1989 1988 1966 1954 1953 1952	Ed "Bibbles" Bawel Eric Allen Terry Hoage Joe Scarpati Bob Hudson Tom Brookshier Ed "Bibbles" Bawel	6.

### **TOP SINGLE-GAME INT PERFORMANCES**

### **MOST INTERCEPTIONS, Game**

	<u>PLAYER</u>	GAME	INTS
1.	Russ Craft	9/24/1950 at Chi. Cardinals	*4
2.	Kurt Coleman	10/16/2011 at Redskins	3
	Joe Scarpati	10/23/1966 at Giants	3
	Jim Nettles	12/12/1965 at Steelers	3
	Nate Ramsey	11/28/1965 at StL Cardinals	3
	Don Burroughs	12/3/1961 at Steelers	3
	Chuck Weber	9/30/1960 at Cowboys	3
	Joe Sutton	9/24/1950 at Chi. Cardinals	3
	Gil Steinke	11/10/1946 at Giants	3
	Roy Zimmerman	12/9/1945 vs. Boston Yanks	3
	Roy Zimmerman * NFL record	12/10/1944 vs. Cleveland Rams	5 3

### **MOST INTERCEPTION RETURN YARDS, Game** PLAYER GAME

1.	Frank LeMaster	12/21/1975 at Redskins	114
2.	Lito Sheppard	10/8/2006 vs. Cowboys	102
3.	Lito Sheppard	11/15/2004 at Cowboys	101
4.	Malcolm Jenkins	12/6/2015 at Patriots	99
	Jerry Norton	10/5/1957 vs. Giants	99

### **MOST INTERCEPTIONS RETURNED FOR TD, Game**

	<b>PLAYER</b>	GAME	TDS
1.	Eric Allen	12/26/1993 vs. Saints	2

**MOST INT RETURN YDS, Career** PLAYER YARDS **MOST INTs RETURNED FOR TD, Career** PLAYER TDs 

### MOST INT RETURN YDS. Season

	PLAYER (INTs, YEAR)	<b>YARDS</b>
1.	Bill Bradley (11, 1971)	248
2.	Eric Allen (6, 1993)	201
3.	Joe Scarpati (8, 1966)	182
4.	Lito Sheppard (5, 2004)	172
5.	Ed "Bibbles" Bawel (9, 1955)	168

### MOST INTs RETURNED FOR TD, Season PLAYER (YEAR) TDs 1. Eric Allen (1993) .....\*4 Lito Sheppard (2004).....2 Seth Joyner (1992) .....2 Ed Bawel (1955).....2

### MOST INTS BY A NON-DB, Season PLAYER (YEAR)

	<u></u>
1.	William Thomas, LB (1995)
2.	Chuck Weber, LB (1960)6
	Chuck Bednarik, LB (1953)6
4.	Jordan Hicks, LB (2016)5
	Bill Bergey, LB (1974)5

INTs

### LONGEST INTERCEPTION RETURNS **PL**

**YDS** 

\* NFL record

	PLAYER (GAME) YARD	S
1.	James Willis intercepted pass 4 yds. deep in the end zone and	
	returned it 14 yds. before lateralling to Troy Vincent, who ran	
	90 yds. (11/3/1996 at Cowboys - QB Troy Aikman) 104	4t
2.	Lito Sheppard (10/8/2006 vs. Cowboys - QB Drew Bledsoe) 102	2t
3.	Lito Sheppard (11/15/2004 at Cowboys - QB V. Testaverde) 10	l t
4.	Malcolm Jenkins (12/6/2015 at Patriots - QB Tom Brady) 99	7t
	Jerry Norton (10/5/1957 vs. Giants - QB Charlie Conerly,	
	deflected off goal post)	7t
6.	Eric Allen (10/3/1993 at Jets - QB Boomer Esiason)	4t
	Irv Cross (10/25/1964 at Steelers - QB Terry Nofsinger)94	4t
8.	Jack Hinkle (10/9/1943 vs. Giants - QB Tuffy Leemans)9	1

# **ALL-TIME REGULAR SEASON SACKS**



### ALL-TIME LEADERS IN SACKS

	PLAYER	YEARS	SACKS
1.	Reggie White (DE)	1985-92	124.0
2.	Trent Cole (DE/LB)	2005-14	85.5
3.	Clyde Simmons (DE)	1986-93	76.0
4.	Hugh Douglas (DE)	1998-2002, 2004 .	54.5
5.	Greg Brown (DE)	1982-86	50.5
6.	Andy Harmon (DT)	1991-97	39.5
7.	Seth Joyner (LB)	1986-93	37.0
8.	Wiliam Fuller (DE)	1994-96	35.5
9.	Dennis Harrison (DE)	1978-84	34.0
10.	William Thomas (LB)	1991-99	33.0
11.	Ken Clarke (DT)		
12.	Corey Simon (DT)		32.0
13.	Connor Barwin (LB)	2013-16	31.5
	Juqua Parker (DE)		31.5
	Mike Mamula (DE)	1995-2000	31.5
16.	Jerome Brown (DT)	1987-91	29.5
17.	Brandon Graham (DE/LB)	2010-16	29.0
18.	Fletcher Cox (DT)	20012-16	28.5
19.	Darwin Walker (DT)		27.5
20.	Jason Babin (DE)	2009, 2011-12	26.0

Note: includes only figures since 1982, when sacks first became an official NFL statistic

### **MOST SACKS, SEASON**

	PLAYER	YEAR	SACKS
1.	Reggie White (DE)	.1987	21.0
2.	Clyde Simmons (DE)	.1992	19.0
3.	Jason Babin (DE)	.2011	18.0
	Reggie White (DE)	.1988	18.0
	Reggie White (DE)	.1986	18.0
6.	Greg Brown (DE)	.1984	16.0
7.	Clyde Simmons (DE)	.1989	15.5
8.	Hugh Douglas (DE)	.2000	15.0
	Reggie White (DE)	.1991	15.0
10.	Connor Barwin (LB)	. 2014	14.5

### **MOST SACKS, GAME**

	PLAYER	GAME	<b>SACKS</b>
1.	Hugh Douglas (DE)	.10/18/1998 at Chargers	s4.5
	Clyde Simmons (DE)	.9/15/1991 at Cowboys	4.5
3.	Reggie White (DE)	.9/25/1988 at Vikings	4.0
	Reggie White (DE)	.11/30/1986 at LA Raide	ers4.0
	Reggie White (DE)	.11/2/1986 at StL Cardin	nals .4.0
	Garry Cobb (LB)	.10/5/1986 at Falcons .	4.0
	Greg Brown (DE)	.12/16/1984 at Falcons	4.0

### MOST CONSECUTIVE GAMES WITH A SACK

	PLATER	YEAR	GAMES
1.	Reggie White (last	4 games in 1986 and fir	rst 4 in '87) 8
	Reggie White (last	7 games in 1987 and fir	rst in '88)8
3.	William Fuller		7
	Dennis Harrison		7
5	Clyde Simmons	1992	6

### LONGEST FUMBLE RETURN FOR A TD GAME

	<u>PLAYER</u>	<u>GAME</u>	<b>YARDS</b>
1.	Mike Patterson	9/24/2006 at 49ers	98t
2.	Joselio Hanson	12/28/2008 vs. Cowboys	96t
	Joe Lavender	9/23/1974 vs. Cowboys	96t
4.	Joe Carter	9/25/1938 vs. NY Giants	92t
5.	Bob Pylman	9/25/1938 vs. NY Giants	88t
6.	Will Wynn	12/1/1974 vs. Packers	87t
7.	Walter Thurmond	1/3/2016 at Giants	83t
8.	Sheldon Brown	10/9/2005 at Cowboys	80t
9.	Chris Clemons	12/28/2008 vs. Cowboys	73t
10.	. Reggie White	9/13/1987 at Redskins	70t

### **MOST FUMBLE RETURNS FOR TD, CAREER**

	<u>PLAYER</u>	YEARS	<u>TDs</u>
1.	Seth Joyner	1986-93	3
2.	Juqua Parker	2005-11	2
	Sheldon Brown	2002-09	2
	Kevin Curtis	2007-09	2
	William Thomas	1991-97	2
	Reggie White	1985-92	2
	Clyde Simmons	1986-90	2
	Greg Brown	1981-84	2
	Will Wynn	1973-76	2

### MOST BLOCKED PUNTS RETURNED FOR TD

### <u>TDs</u> **PLAYER** 1. (11 times) last Najee Goode (12/6/15 at Patriots) (24 yards) 1

### MOST BLOCKED FGs RETURNED FOR TD PLAYER

1. (2 times) last Matt Ware (10/23/05 vs. Chargers) (65 yards) 1

### LONGEST RETURN AFTER MISSED FIELD GOAL YARDS GAME

- PLAYER 80t 1. Al Nelson
  - 2. Al Nelson
  - 3. Timmy Brown
- 9/26/1971 vs. Cowboys 12/11/1966 vs. Browns 100t 9/16/1962 vs. StL Cardinals
- TDs

101t

99

# **ALL-TIME REGULAR SEASON PUNTING**

### ALL-TIME LEADING PUNTERS, GROSS AVERAGE (min. 100 punts) MOST PUNTS, Career

	<u>Player</u>	<u>Years</u>	Punts	<u>Yards</u>	<u>Gross</u>	Net	<u>In20</u>	<u>Lg</u>	<u>Blk</u>	
1.	Donnie Jones	2013-2016 (4)	307	13,938	45.40	40.5	117	72	3	
2.	Joe Muha	1946-1950(5)	179	7,688	42.95	NA	NA	82	2	
3.	Sav Rocca	2007-2010 (4)	299	12,817	42.87	37.6	102	65	1	
4.	Sean Landeta	1999-2002, 2005 (5)	376	16,092	42.80	35.9	96	64	1	
5.	King Hill	1961-1968(8)	254	10,765	42.38	NA	NA	80	0	

### **BEST GROSS PUNTING AVERAGE, SEASON (min. 40 punts)**

	<u>Name</u>	<u>Year</u>	Punts	<u>Yards</u>	<u>Gross</u>	Net	<u>In20</u>	<u>Lg</u>	<u>Blk</u>
1.	Joe Muha	1948	57	2,694	(47.26)	NA	NA	82	0
2.	Donnie Jones	2015	86	4,038	46.95	41.6	29	64	2
3.	Mat McBriar	2012	55	2,560	46.55	36.5	13	66	1
4.	Donnie Jones	2016	63	2,888	45.84	40.7	21	72	0
5.	Donnie Jones	2013	82	3,681	44.89	40.5	33	70	1

### ALL-TIME LEADING PUNTERS, NET AVERAGE (min. 100 punts)

	<u>Player</u>	Years	Punts	<u>Yards</u>	Gross	<u>Net</u>	<u>In20</u>	Lg	Blk
1.	Donnie Jones	2013-2016 (4)	307	13,938	45.40	40.5	117	72	3
2.	Sav Rocca	2007-2010 (4)	299	12,817	42.87	37.6	102	65	1
3.	Dirk Johnson	2003-2006(4)	268	11,180	41.72	36.0	79	62	0
4.	Sean Landeta	1999-2002, 2005 (5)	376	16,092	42.80	35.9	96	64	1
5.	Jeff Feagles	1990-1993(3)	324	13,448	41.51	35.4	106	77	3

### **BEST NET PUNTING AVERAGE, SEASON (min. 40 punts)**

	<u>Name</u>	Year	<u>Punts</u>	<u>Yards</u>	<u>Gross</u>	<u>Net</u>	<u>In20</u>	<u>Lg</u>	Blk
1.	Donnie Jones	2015	86	4,038	47.0	41.6	29	64	2
2.	Donnie Jones	2016	63	2,888	45.8	40.7	21	72	0
3.	Donnie Jones	2013	82	3,681	44.9	40.5	33	70	1
4.	Sav Rocca	2010	73	3,195	43.8	39.0	28	63	0
5.	Donnie Jones	2014	76	3,331	43.8	38.9	34)	68	0
							-		

Note: net average became an official stat in 1976

(Led NFL)

Led Conference

### **TOP SINGLE-GAME PUNTING PERFORMANCES**

L	ONGEST PUNT				BEST GROSS PUNTING AVERAGE, Game (min. 4 punts)				
	<u>PLAYER</u>	GAME	YARDS		<b>PLAYER</b>	<u>GAME</u>	AVG.		
1	. Randall Cunningham	12/3/1989 at Giants	91	1.	Mat McBriar	10/14/2012 vs. Lions	56.6		
2	. Joe Muha	10/10/1948 vs. Giants	82	2.	Chas Henry	9/9/2012 at Browns	55.0		
3	. Randall Cunningham	10/16/1994 at Cowboys	80	3.	Donnie Jones	10/19/2015 vs. Giants	54.3		
	King Hill	11/11/1962 vs. Packers	80	4.	Donnie Jones	9/15/2014 at Colts	53.8		
5	i. Jeff Feagles	9/15/1991 at Cowboys	77	5.	Len Barnum	9/13/1942 at Steelers	53.5		
					Len Barnum	9/20/1942 at Cleveland Ram	ns 53.5		
	10ST PUNTS, Game								
	<u>PLAYER</u>	GAME	<u>PUNTS</u>	BE	ST NET PUNTING A	/ERAGE, Game (min. 4 punts, since	1976)		
1	. John Teltschik	12/6/1987 at NY Giants	15		<u>PLAYER</u>	GAME	AVG.		
2	. Adrian Burk	12/12/1954 vs. Giants	12	1.	Donnie Jones	11/17/2013 vs. Redskins	50.7		
	Adrian Burk	11/2/1952 at Packers	12	2.	Donnie Jones	10/19/2015 vs. Giants	49.0		
	Len Barnum	10/4/1942 vs. Redskins	12		Sean Landeta	9/23/2001 at Seahawks	49.0		
	Emmett Mortell	10/10/1937 at Redskins	12	4.	Jeff Feagles	10/5/1992 vs. Cowboys	48.8		
				5.	Donnie Jones	12/22/2016 vs. Giants	47.8		

1. 2. 3. 4. 5.

TAL A						
	PLAYER	<b>PUNTS</b>				
1.	Adrian Burk	393				
2.	Sean Landeta	376				
3.	Tom Hutton	349				
4.	John Teltschik	345				
5.	Max Runager	332				

### MOST PUNTS INSIDE 20, Career

	PLAYER IN20
1.	Donnie Jones117
2.	Jeff Feagles106
	Sav Rocca
4.	Sean Landeta96
5.	Dirk Johnson
Ir	side-the-20 became official stat in 1976

### MOST PUNTS, Season

PLAYER (YEAR)	<b>PUNTS</b>
John Teltschik (1986)	108
Sean Landeta (1999)	107
Tom Hutton (1998)	104
John Teltschik (1988)	98
Sean Landeta (2001)	97

### MOST PUNTS INSIDE 20, Season

	PLATER (TEAR) INZU
1.	Donnie Jones (2014)
2.	Donnie Jones (2013)
3.	Jeff Feagles (1993)
4.	Donnie Jones (2015)
	Jeff Feagles (1991)
In	side-the-20 became official stat in 1976

# ALL-TIME REGULAR SEASON PUNT RETURNS

### ALL-TIME LEADING PUNT RETURNERS (min. 20 returns)

	<u>Player</u>	Years	<u>PR</u>	FC	<u>Yds</u>	Avg	Lg	<u>TDs</u>
1.	Ernie Steele	1942-48 (6)	44	NA	737	16.75	80t	1
2.	Steve Van Buren	1944-51 (8)	34	NA	473	13.91	55t	2
3.	Pat McHugh	1947-51 (5)	31	NA	402	12.97	69t	1
4.	Brian Westbrook	2002-09 (8)	39	21	498	12.77	84t	2
5.	Darren Sproles	2014-16 (3)	94	47	1,176	12.51	89t	4
6.	Brian Mitchell	2000-02 (3)	117	66	1,369	11.70	76t	2
7.	Frank Reagan	1949-51 (3)	27	NA	304	11.26	42	1
8.	Bosh Pritchard	1942, 1947-51 (6)	91	NA	975	10.71	55t	1
9.	Vai Sikahema	1992-93 (2)	73	30	778	10.66	87t	1
10.	Larry Marshall	1974-77 (4)	104	16	1,086	10.44	48	0
11.	Damaris Johnson	2012-13 (2)	38	35	391	10.29	98t	1

### BEST PUNT RETURN AVERAGE, SEASON (min. 15 returns)

	<u>Player</u>	<u>Year</u>	PR	FC	Yds	<u>Avg</u>	Lg	TDs
1.	Steve Van Buren	1944	15	NA	230	(15.33)	55	$\bigcirc$
2.	Brian Westbook	2003	20	16	306	15.30	84t	2
3.	DeSean Jackson	2009	29	15	441	(15.21)	(85t)	2
4.	Alvin Haymond	1968	15	6	201	13.40	54t	1
5.	Darren Sproles	2016	17	13	224	13.18	66	0
6.	Darren Sproles	2014	39	16	506	12.97	82t	2
7.	Reno Mahe	2005	21	9	269	(12.81)	44	0
8.	Frank Reagan	1949	21	NA	266	12.67	42	1
9.	Kelvin Martin	1995	17	10	214	12.59	38	0
10.	Vai Sikahema	1992	40	10	503	12.58	87t	1
11.	Brian Mitchell	2002	46	11	567	12.32	76t	1
	Led NFD Led Conference							

### **TOP SINGLE-GAME PUNT RETURN PERFORMANCES**

### MOST PUNT RETURN YARDS, Game

1.10	MOST FORT REFORM TARDS, build					
	<u>PLAYER</u>	GAME	YARDS			
1.	Alvin Haymond	10/6/1968 at Redskins	140			
2.	Darren Sproles	12/6/2015 at Patriots	115			
3.	Vai Sikahema	11/22/1992 at NY Giants	111			
4.	Reno Mahe	12/5/2005 vs. Seahawks	108			
5.	DeSean Jackson	9/13/2009 at Panthers	106			
	Ernie Steele	10/25/1942 at Bears	106			
МС	ST PUNT RETURNS	5, Game				
	<u>PLAYER</u>	GAME	<u>PR</u>			
1.	Larry Marshall	9/18/1977 vs Buccaneers	9			
2.	DeSean Jackson	9/7/2008 vs. Rams	8			
	Evan Cooper	10/26/1986 vs. Chargers	8			
	Vai Sikahema	12/13/1992 at Seahawks	8			
5.	(7 times) last by Re	eno Mahe 12/5/2005 vs. Seahawk	is 7			
BEST PUNT RETURN AVERAGE, Game (min. 3 punt returns) PLAYER GAME AVG						

	<u>PLAYER</u>	<u>GAME</u>	AVG.
1.	Brian Mitchell	11/25/2002 at 49ers	33.0
2.	Darren Sproles	9/27/2015 at NY Jets	29.7
3.	Darren Sproles	9/18/2014 at 49ers	28.7
4.	Darren Sproles	11/10/2014 vs. Panthers	28.3
	Clyde Scott	10/30/1949 at Steelers	28.3

### **MOST PUNT RETURNS, Career**

	PLAYER	<b>RETURNS</b>
1.	Wally Henry	148
2.	DeSean Jackson	131
3.	Brian Mitchell	117
	John Sciarra	117
5.	Bill Bradley	111

### MOST PUNT RETURN YARDS, Career

	<u>PLAYER</u>	<u>YARDS</u>
1.	Brian Mitchell	1,369
2.	DeSean Jackson	1,294
3.	Wally Henry	1,231

- 4. Darren Sproles......1,176
- 5. Larry Marshall ..... 1,086

### **MOST PUNT RETURN TDs, Career**

	<u>PLAYER</u>	<u>TDS</u>
1.	Darren Sproles	4
	DeSean Jackson	4
3.	Brian Westbrook	2
	Brian Mitchell	2
	Steve Van Buren	2

### MOST PUNT RETURNS, Season

	PLAYER (YEAR)	<b>RETURNS</b>
1.	Wally Henry (1981)	54
2.	Rod Harris (1991)	53
3.	DeSean Jackson (2008)	50
4.	Brian Mitchell (2002)	
	Larry Marshall (1977)	

### MOST PUNT RETURN YARDS, Season PLAYER (YEAR) YARDS

1.	Brian Mitchell (2002)	
2.	Darren Sproles (2014)506	
3.	Vai Sikahema (1992)	
,		

### 5. Dilan Mitchett (2001) .....407

### MOST PUNT RETURN TDs, Season

	<u>PLAYER (YEAR)</u>	<u>TDS</u>
1.	Darren Sproles (2015)	2
	Darren Sproles (2014)	2
	DeSean Jackson (2009)	2
	Brian Westbrook (2003)	2

### LONGEST PUNT RETURNS

PLAYER (GAME)	YARDS
1. Damaris Johnson (12/2/2012 at Cowboys)	98t
2. Darren Sproles (9/27/2015 at Jets)	89t
3. Vai Sikahema (11/22/1992 at Giants)	87t
4. DeSean Jackson (9/13/2009 at Panthers)	85t
5. Brian Westbrook (10/19/2003 at Giants)	84t
6. Darren Sproles (12/6/2015 at Patriots	83t
7. Darren Sproles (9/28/2014 at 49ers)	82t
8. Brian Westbrook (12/21/2003 vs. 49ers)	81t
Tommy McDonald (10/4/1959 vs. Giants)	81t
10. Ernie Steele (10/25/1942 at Bears) (late	ral) 80t

# **ALL-TIME REGULAR SEASON KICKOFF RETURNS**

### ALL-TIME LEADING KICKOFF RETURNERS (min. 25 returns)

	<u>Player</u>	<u>Years</u>	<u>KOR</u>	<u>Yds</u>	<u>Avg</u>	Lg	<u>TDs</u>	
1.	Josh Huff	2014-16 (3)	42	1,165	27.74	107t	2	
2.	Steve Van Buren	1944-51 (8)	76	2,030	26.71	98t	3	
3.	Irv Cross	1961-69 (6)	28	745	26.61	74	0	
4.	Timmy Brown	1960-67 (8)	169	4,483	26.53	105t	5	
5.	Al Nelson	1965-73 (9)	101	2,625	25.99	78	0	
6.	Wilbert Montgomery	1977-84 (8)	32	814	25.44	99t	1	
7.	Quintin Demps	2008-09 (2)	58	1,469	25.33	100t	1	
8.	Brian Mitchell	2000-02 (3)	131	3,311	25.27	94t	2	
9.	Allen Rossum	1998-99 (2)	98	2,427	24.77	89t	1	
10	. Billy Walik	1970-72 (3)	67	1,640	24.48	82	0	
11	. Alvin Haymond	1968 (1)	28	677	24.18	98t	1	

### BEST KICKOFF RETURN AVERAGE, SEASON (min. 1.25 ret/gm)

	<u>Player</u>	<u>Years</u>	KOR	Yds	Avg	Lg	TDs
1.	Al Nelson	1972	25	728	29.12	78	0
2.	Steve Van Buren	1945	13	373	28.69	(98t)	(1)
3.	Timmy Brown	1963	33	945	28.64	100t	1
4.	Timmy Brown	1966	20	562	28.10	93t	2
5.	Timmy Brown	1961	(29)	(811)	27.97	(105t)	1
6.	Timmy Brown	1962	30	831	27.70	99t	(1)
7.	Hershel Walker	1994	21	581	27.67	94t	1
8.	Don Stevens	1952	16	433	27.06	51	0
9.	Brian Mitchell	2002	43	1,162	27.02	57	0
10.	Wilbert Montgomery	1977	23	619	26.91	99t	1

Led NFL

Led Conference

### **TOP SINGLE-GAME KICKOFF RETURN PERFORMANCES**

. . . . . . .

8

8

7

### MOST KICKOFF RETURN YARDS, Game

	<u>PLAYER</u>	<u>GAME</u>	<u>YARDS</u>		
1.	Derrick Witherspoon	11/24/1996 at Ari. Cardinals	253		
2.	Timmy Brown	11/6/1966 vs. Cowboys	247		
3.	Allen Rossum	11/14/1999 vs. Redskins	222		
4.	Quintin Demps	11/9/2008 vs. Giants	220		
5.	Duce Staley	11/30/1997 vs. Bengals	195		
MOST KICKOFF RETURNS, Game					
	<b>PLAYER</b>	GAME	KOR		
1.	Quintin Demps	11/9/2008 vs. Giants	8		

1.	Quintin Demps	11/7/2000 VS. Oldrits
	Allen Rossum	11/21/1999 vs. Colts
	Derrick Witherspoon	11/24/1996 at Ari. Cardinals

4. (5 times) last by Ellis Hobbs 9/20/2009 vs. Saints

### BEST KICKOFF RETURN AVERAGE, Game (min. 3 kickoff returns) PLAYER GAME AVG

AVG
59.0
51.0
49.4
48.0
44.4

### MOST KICKOFF RETURNS FOR A TD, Game

	<u>PLAYER</u>	GAME	<u>TDs</u>
1.	Timmy Brown * NFL Record	11/6/1966, 93 & 90 yards vs. Cowboys	2*

### MOST KICKOFF RETURNS, Career

	<u>PLAYER</u>	<u>RETURNS</u>
1.	Timmy Brown	169
2.	Brian Mitchell	131
3.	Al Nelson	101
4.	Allen Rossum	
5.	Larry Marshall	

### MOST KICKOFF RETURN YARDS, Career

	FLATER		IARDS
1.	Timmy Brown	 	4.483

- 3. Al Nelson ..... 2,625

### MOST KICKOFF RETURN TDs, Career

	PLAYER IDS	
1.	Timmy Brown5	
2.	Derrick Witherspoon3	
	Steve Van Buren	
4.	Josh Huff	
	Brian Mitchell	

### MOST KICKOFF RETURNS, Season <u>PLAYER (YEAR)</u> RETURNS

۱.	Allen Rossum (1999)	54
2.	Derrick Witherspoon (1996)	53
3.	Quintin Demps (2008)	52
	Herman Hunter (1985)	48

### MOST KICKOFF RETURN YARDS, Season PLAYER (YEAR) YARDS

### 

1. Derrick Witherspoon (1996).....2

YARDS

### LONGEST KICKOFF RETURNS PLAYER (GAME)

- Guintin Demps (11/23/2008 at Ravens) . . . . . . . 102t
   Quintin Demps (11/23/2008 at Ravens) . . . . . . 100t
   Timmy Brown (9/22/1963 vs. StL. Cardinals) . . . . . 100t
   Dave Smukler (11/13/1938 at Brooklyn Dodgers) . . 100t

# **STARTING QB RECORDS / NFL RECORDS**



### STARTING QUARTERBACK RECORDS

SIA	RTING QUARTERBACK RECORDS	
<u>Year</u>	<u>Quarterbacks (Record as a starter)</u>	
1956	Bobby Thomason (3-5-1), Adrian Burk (0-3)	20
1957	Thomason (2-5), Sonny Jurgensen (2-3)	20
1958	Norm Van Brocklin (2-9-1)	20
1959	Van Brocklin (7-5)	20
1960	Van Brocklin (10-2)	20
1961	Jurgensen (10-4)	20
1962	Jurgensen (3-9-1), King Hill (0-1)	20
1963	Jurgensen (2-6-1), Hill (0-4-1)	20
1964	Norm Snead (4-6), Hill (1-1), Jack Concannon (1-1)	20
1965	Snead (4-5), Hill (1-4)	20
1966	Snead (5-5), Hill (2-0), Concannon (2-0)	20
1967	Snead (6-7-1)	20
1968	Snead (2-9), Hill (0-2), John Huarte (0-1)	20
1969	Snead (4-8-1), George Mira (0-1)	20
1970	Snead (3-9-1), Rick Arrington (0-1)	20
1971	Pete Liske (5-5), Arrington (1-2-1)	20
1972	John Reaves (0-7), Liske (2-4-1)	
1973	Roman Gabriel (5-8-1)	
1974	Gabriel (4-7), Mike Boryla (3-0)	N
1975	Gabriel (2-7), Boryla (2-3)	Μ
1976	Boryla (3-7), Gabriel (1-3)	7
1977	Ron Jaworski (5-9)	
1978	Jaworski (9-7)	
1979	Jaworski (11-5)	
1980		
1981	Jaworski (10-6)	Lo
1982		99
1983	Jaworski (5-11)	
1984	Jaworski (5-7-1), Joe Pisarcik (1-2)	
1985	Jaworski (6-6), Randall Cunningham (1-3)	Μ
1986	Jaworski (3-6), Cunningham (1-3-1), Matt Cavanaugh (1-1)	4
1987	Cunningham (7-5), Scott Tinsley (0-3)	
1988	Cunningham (10-6)	
1989	Cunningham (11-5)	M
1990 1991	Cunningham (10-6)	4
1771	Jim McMahon (8-3), Cunningham (1-0), Jeff Kemp (1-1), Brad Goebel (0-2)	м
1992	Cunningham (10-5), McMahon (1-0)	2
1993	Bubby Brister (4-4), Cunningham (4-0), Ken O'Brien (0-4)	2
1994	Cunningham (7-7), Brister (0-2)	
1995	Rodney Peete (9-3), Cunningham (1-3)	
1996	Ty Detmer (7-4), Peete (3-2)	
1997	T. Detmer (2-5), Bobby Hoying (2-3-1), Peete (2-1)	
1998	Hoying (1-6), Koy Detmer (1-4), Peete (1-3)	Μ
1000	$\sum_{i=1}^{n} \sum_{j=1}^{n} \sum_{i=1}^{n} \sum_{j=1}^{n} \sum_{i$	8

- 1999 Doug Pederson (2-7), Donovan McNabb (2-4), K.Detmer (1-0)
- 2000 McNabb (11-5)

- 001 McNabb (11-5)
- 002 McNabb (7-3), A.J. Feeley (4-1), K.Detmer (1-0)
- 003 McNabb (12-4)
- 004 McNabb (13-2), K.Detmer (0-1)
- 005 McNabb (4-5), Mike McMahon (2-5)
- 006 McNabb (5-5), Jeff Garcia (5-1)
- 007 McNabb (8-6), Feeley (0-2)
- 008 McNabb (9-6-1)
- 009 McNabb (10-4), Kevin Kolb (1-1)
- 010 Vick (8-3), Kolb (2-3)
- 011 Vick (7-6), Vince Young (1-2)
- 012 Vick (3-7), Nick Foles (1-5)
- 013 Vick (2-4), Foles (8-2)
- 014 Foles (6-2), Mark Sanchez (4-4)
- 015 Sam Bradford (7-7), Sanchez (0-2)
- 016 Carson Wentz (7-9)

### NFL RECORDS HELD BY AN EAGLE

### lost Touchdown Passes, Game

Nick Foles (11/3/2013 at Raiders) and Adrian Burk (10/17/1954 at Redskins); tied with Sid Luckman, Bears (1943); George Blanda, Hou. Oilers (1961); Y.A. Tittle, Giants (1962); Joe Kapp, Vikings (1969); Peyton Manning, Broncos (2013) and Drew Brees, Saints (2015)

### ongest Touchdown Pass

9 Ron Jaworski to Mike Quick, (11/10/1985 vs. Falcons) (OT); tied with many others

### lost Interception Returns for TDs, Season

Eric Allen, 1993; tied with Jim Kearney, Chiefs (1972) and Ken Houston, Oilers (1971)

### lost Interceptions, Game

Russ Craft (9/24/1950 at Cardinals); tied with 17 others

### lost Kickoff Return TDs, Game

Timmy Brown (11/6/1966 vs. Cowboys), 93 and 90 yards; tied with Travis Williams, Packers (1967); Ron Brown, LA Rams (1985); Tyrone Hughes, Saints (1994); Chad Morton, Jets (2002); Devin Hester, Bears (2006); Andre Davis, Texans (2007); and Josh Cribbs, Browns (2009)

### lost 50-Plus-Yard Touchdowns, Season

DeSean Jackson (2009); tied with Elroy "Crazy Legs" Hirsch, 8 LA Rams (1951) and Devin Hester, Bears (2007)

# **ALL-TIME REGULAR SEASON ROOKIE RECORDS**

atts.)

60.1

58.4

### PASSING

### MOST ATTEMPTS, Season 1. Carson Wentz, 2016 2. Nick Foles, 2012 3. John Reaves, 1972

- 4. Donovan McNabb, 1999 5. Davey O'Brien, 1939 6. Mike Boryla, 1974
- 7. Foster Watkins, 1940
- 8. Randall Cunningham, 1985 9. Rick Arrington, 1970 Red Kirkman, 1933

### MOST COMPLETIONS Season

INU	ST COMPLETIONS, Season	
1.	Carson Wentz, 2016	379
2.	Nick Foles, 2012	161
3.	John Reaves, 1972	108
4.	Donovan McNabb, 1999	106
5.	Davey O'Brien, 1939	99
6.	Mike Boryla, 1974	60
7.	Rick Arrington, 1970	37
8.	Randall Cunningham, 1985	34
9.	Sonny Jurgensen, 1957	33
10.	Matt Barkley, 2013	30
	Brad Goebel, 1991	30
мо	ST YARDS, Season	
1.	Carson Wentz, 2016	3,782
2.	Nick Foles, 2012	1,699
3.	John Reaves, 1972	1,508
0.	Davey O'Brien, 1939	1,324
5.	Donovan McNabb, 1999	948
6.	Mike Boryla, 1974	580
7.	Foster Watkins, 1940	565
8.	, Randall Cunningham, 1985	548
9.	Sonny Jurgensen, 1957	470
10.	Red Kirkman, 1933	354
	ST TD PASSES, Season	
1.	Carson Wentz, 2016	16
2.	Donovan McNabb, 1999	8
3.	John Reaves, 1972	7
4.	Nick Foles, 2012	6
	Davey O'Brien, 1939	6
6.	Boryla, 1974; Jurgensen, 1957	5
BF	ST COMP. PCT., SEASON (min. 5	75 atts ]
1.	Carson Wentz, 2016	62.4
2.	Nick Foles, 2012	60.8
3.	Mike Boryla, 1974	58.8
4.	Davey O'Brien, 1939	49.3
5.	Donovan McNabb, 1999	49.1
RF	ST QB RATING, SEASON (min. 7	5 atte 1
1.		<b>79.3</b>
2.	Nick Foles, 2012	79.1
3.	Mike Boryla, 1974	78.9

4.

Donovan McNabb, 1999

5. John Reaves, 1972

ĺ		
	RUSHING	
	MOST ATTEMPTS, Season	
	1. Po James (FB), 1972	182
	2. Keith Byars (FB), 1986	177
	3. Lee Bouggess (FB), 1970	159
	4. LeSean McCoy, 2009	155
	5. Billy Barnes, 1957	143
	6. James Joseph, 1991	135
	7. Correll Buckhalter, 2001	100
	8. Clarence Peaks, 1957	127
	9. Mike Hogan, 1976	123
	10. Leroy Keys, 1969	121
	MOST YARDS, Season	
	1. LeSean McCoy, 2009	637
	2. Correll Buckhalter, 2001	586
	3. Keith Byars (FB) 1986	577
	4. Po James (FB), 1972	565
	5. Bryce Brown, 2012	564
	6. Mike Hogan (FB), 1976	561
	7. Billy Barnes, 1957	529
	8. Clarence Peaks, 1957	495
	9. Steve Van Buren, 1944	444
	10. James Joseph, 1991	440
		440
	MOST TOUCHDOWNS, Season	-
	1. Steve Van Buren, 1944	5
	Don Johnson, 1953	5
	3. Bryce Brown, 2012	4
	LeSean McCoy, 2009	4
	Ken Keller, 1956	4
	Mel Bleeker, 1944	4
	Jim Castiglia (FB), 1941	4
	8. Ryan Moats, 2005	3
	Charlie Garner, 1994	3
	Vaughn Hebron, 1993	3
	Many others	3
	RECEIVING	
	MOST RECEPTIONS, Season	
	1. Keith Jackson (TE), 1988	81
ļ	2. Jordan Matthews, 2014	<b>67</b>
ļ	3. DeSean Jackson, 2008	62
ļ	4. Don Looney (E), 1940	58
ļ	5. Jeremy Maclin, 2009	56
ļ	6. Charle Young (TE), 1973	55
ļ	7. Lee Bouggess (RB), 1970	50
	<ol> <li>Lee Bouggess (RB), 1970</li> <li>Reggie Brown, 2005</li> </ol>	43
	7. Lee Bouggess (RB), 1970	43 41

### Junior Tautalasati (RBJ, 1986 11. LeSean McCoy (RB), 2009

MOST YARDS, Season	
1. DeSean Jackson, 2008	912
2. Jordan Matthews, 2014	872
3. Keith Jackson (TE), 1988	869
4. Charle Young (TEJ, 1973	854
5. Jeremy Maclin, 2009	773
6. Fred Barnett, 1990	721
7. Don Looney (E), 1940	707
8. Calvin Williams, 1990	602
9. Reggie Brown, 2005	571
10. Victor Bailey, 1993	545
MOST TOUCHDOWNS, Season	
1. Calvin Williams, 1990	9
2. Jordan Matthews, 2014	8
Fred Barnett, 1990	8
Bobby Walston (E), 1951	8
5. Pete Pihos (E), 1947	7
6. Keith Jackson (TE), 1988	6
Charle Young (TE), 1973	6
8. Hal Giancanelli (B), 1953	5
9. Zach Ertz (TE), 2013	4
Jeremy Maclin (WR), 2009	4
Many others	4
TOTAL OFFENSE	
MOST SCRIMMAGE YARDS, Seaso	on
1. DeSean Jackson (WR), 2008	1,008
2. LeSean McCoy (RB), 2009	945
3. Charle Young (TE), 1973	878
4. Jordan Matthews (WR), 2014	872
5. Keith Jackson (TE), 1988	869
6. Lee Bouggess (RB), 1970	802
7. Jeremy Maclin (WR), 2009	766
8. Billy Barnes (RB), 1957	741
9. Fred Barnett (WR), 1990	734
10. Po James (FB), 1972	721
MOST TOUCHDOWNS, Season	
1. Calvin Williams (WR), 1990	9
2. Jordan Matthews (WR), 2014	8
Fred Barnett (WR), 1990	8
Bobby Walston (E), 1951	8

- Pete Pihos (E), 1947 Mel Bleeker (RB), 1944 7. Charle Young (TE), 1973 Don Johnson (RB), 1953 Steve Van Buren (RB), 1944 10. Keith Jackson (TE), 1988
- Hal Giancanelli (B), 1953

# ALL-TIME REGULAR SEASON ROOKIE RECORDS



	ACKS (since 1982)		BEST PUNT RETUR
MC	ST SACKS, Season		1. Pat McHugh, 194
1.	Corey Simon (DT), 2000	9.5	2. Steve Van Buren
2.	Derrick Burgess (DE), 2001	6.0	3. Damaris Johnso
3.	Fletcher Cox (DT), 2012	5.5	4. Dexter Wynn, 20
	Mike Mamula (DE), 1995	5.5	5. Don Stevens, 19
5.	Trent Cole (DE), 2005	5.0	6. Jorrick Calvin, 2
6.	Jerome Brown (DT), 1987	4.0	7. Ken Keller, 1956
7.	Mike Patterson (DT), 2005	3.5	8. Bosh Pritchard,
8.	Brandon Graham (DE), 2010	3.0	9. DeSean Jackson
9.	Destiny Vaeao (DT), 2016	2.0	10. Allen Rossum, 1
	Bennie Logan (DT), 2013, 4 others	5 2.0	11. Art Powell, 1959
IN	TERCEPTIONS (since 194		minimum 10 re
	DST INTERCEPTIONS, Season		KICKOFF RETU
<b>м</b> с 1.	Tom Brookshier (DB), 1953	8	MOST KICKOFF RET
•••	Bibbles Bawel (B), 1952	8	1. Quintin Demps, 2
3.	Herman Edwards (DB), 1977	6	2. Herman Hunter,
4.	Eric Allen (DB), 1988	5	3. Duce Staley, 199
Ŧ.	Randy Logan (S), 1973	5	4. Brandon Boykin,
	Jerry Norton (DB), 1954	5	5. Allen Rossum, 1
	Steve Van Buren (B), 1944	5	6. J.R. Reed, 2004
8.	Roynell Young (CB), 1980	4	7. Jorrick Calvin, 2
0.	Brenard Wilson (S), 1979	4	8. Billy Walik, 1970
10	Nate Allen (S), 2010, others with	3	9. Dion Lewis, 2011
		5	10. Ted Dean, 1960
Pl	JNT RETURNS		Al Nelson, 1965
	ST PUNT RETURNS, Season		MOST KICKOFF RET
1.	DeSean Jackson, 2008	50	1. Quintin Demps, 2
2.	Evan Cooper, 1984	40	2. Duce Staley, 199
3.	Bibbles Bawel, 1952	34	3. Allen Rossum, 1
4.	Bill Bradley, 1969	28	4. Herman Hunter,
5.	Damaris Johnson, 2012	26	5. Brandon Boykin,
	Tommy McDonald, 1957	26	6. Billy Walik, 1970
7.	Allen Rossum, 1998	22	7. J.R. Reed, 2004
8.	Jerry Norton, 1954	21	8. Jorrick Calvin, 2
9.	Bobby Morse, 1987	20	9. Al Nelson, 1965
	Billy Walik, 1970	20	10. Dion Lewis, 2011

### **MOST PUNT RETURN YARDS, Season** 1. DeSean Jackson, 2008

1.	DeSean Jackson, 2008
2.	Damaris Johnson, 2012
3.	Bibbles Bawel, 1952
4.	Evan Cooper, 1984
5.	Steve Van Buren, 1944
6.	Dexter Wynn, 2004
7.	Allen Rossum, 1998
8.	Ernie Steele, 1942
9.	Bill Bradley, 1969
10.	Don Stevens, 1952

### NAVERAGE, Season

1. 2. 3. 4. 5.	Pat McHugh, 1947, 10 returns Steve Van Buren, 1944, 15 Damaris Johnson, 2012, 22 Dexter Wynn, 2004, 18 Don Stevens, 1952, 16	15.69 15.33 11.19 10.78 10.75
6.	Jorrick Calvin, 2010, 12	10.42
7.		9.73
8.	, ,	9.73
9.		8.80
	Allen Rossum, 1998, 22	8.50
11.	Art Powell, 1959, 15	8.27
	minimum 10 returns, since 19	941
KI	CKOFF RETURNS	
мс	ST KICKOFF RETURNS, Season	1
1.	Quintin Demps, 2008	52
2.	Herman Hunter, 1985	48
3.		47
4.		45
5.	Allen Rossum, 1998	44
6.	,	33
	Jorrick Calvin, 2010	32
8.	Billy Walik, 1970	32
9.	Dion Lewis, 2011	31
10.	Ted Dean, 1960	26
	Al Nelson, 1965	26
МС	ST KICKOFF RETURN YARDS, S	Season
1.	Quintin Demps, 2008	1,314
2.	Duce Staley, 1997	1,139
3.	Allen Rossum, 1998	1,080
4.	Herman Hunter, 1985	1,047
5.	Brandon Boykin, 2012	1,037
6.	Billy Walik, 1970	805
7.	J.R. Reed, 2004	761

### BEST KICKOFF RETURN AVG, Season

1.	Josh Huff, 2014, 14 returns	29.64
2.	Tommy McDonald, 1957, 11	27.64
3.	Israel Lang, 1964, 13	27.08
4.	Art Powell, 1959, 14	27.07
5.	Don Stevens, 1952, 16	27.06
6.	Wilbert Montgomery, 1977, 23	26.91
7.	Al Nelson, 1965, 26	26.27
8.	Quintin Demps, 2008, 52	25.27
9.	Billy Walik, 1970, 32	25.16
10.	Allen Rossum, 1998, 44	24.55
	minimum 10 returns, since 19	41

MOST FIELD GOALS MADE, Seaso	n
1. Cody Parkey, 2014	32
2. Paul McFadden, 1984	30
3. Alex Henery, 2011	24
4. Tony Franklin, 1979	23
5. Mark Moseley, 1970	14
MOST FIELD GOAL ATTEMPTS, Se	eason
1. Paul McFadden, 1984	37
2. Cody Parkey, 2014	36
3. Tony Franklin, 1979	31
4. Alex Henery, 2011	27
5. Mark Moseley, 1970	25
BEST FIELD GOAL PERCENTAGE,	Season
1. Cody Parkey, 2014, 32-36	88.9
Alex Henery, 2011, 24-27	88.9
3. Paul McFadden, 1984, 30-37	81.1
4. Tony Franklin, 1979, 23-31	74.2
5. Mark Moseley, 1970, 14-25	56.0
MOST KICKING POINTS, Season	
1. Cody Parkey, 2014	150
2. Alex Henery, 2011	118
3. Paul McFadden, 1984	116
4. Tony Franklin, 1979	105
5. Mark Moseley, 1970	67
PUNTING	
MOST PUNTS, Season	
1. John Teltschik, 1986	108
2. Tom Hutton, 1995	85
3. Merritt Kersey, 1974	82
4. Max Runager, 1979	74
Bill Bradley, 1969	74
MOST PUNTING YARDS, Season	
1. John Teltschik, 1986	4,493
2. Tom Hutton, 1995	
2. Tom Hutton, 1995 3. Sav Rocca, 2007	3,682
, , , , , , , , , , , , , , , , , , ,	3,066
4. Merritt Kersey, 1974	2,959
5. Bill Bradley, 1969	2,942
BEST GROSS PUNTING AVERAGE,	Season
1. Tom Hutton, 1995, 85	43.32
2. Chas Henry, 2011, 66	42.88
3. Sav Rocca, 2007, 73	42.00
4. John Teltschik, 1986, 108	41.60
5. Bill Bradley, 1969, 74	39.76

# SUPERLATIVE PERFORMANCES BY ROOKIES

10	100-YARD RUSHING PERFORMANCES, ROOKIES				
	PLAYER (GAME) DATE YDS (ATT-LG-TD				
1.	Bryce Brown vs. Panthers (L)	11/26/2012	178 (19-65t-2)		
2.	Bryce Brown at Cowboys (L)	12/2/2012	169 (24-39-2)		
3.	Correll Buckhalter vs. Cardinals (L)	10/7/2001	134 (21-37-0)		
4.	Steve Van Buren at Bk. Tigers (W)	11/5/1944	129 (12-70t-2)		
5.	Keith Byars vs. StL. Cardinals (T) OT	12/7/1986	127 (24-32-0)		
6.	Charlie Garner vs. Redskins (W)	10/9/1994	122 (28-12-0)		
7.	Don Johnson at Giants (L)	11/29/1953	121 (13-63t-1)		
8.	Ryan Moats vs. Giants (L) OT	12/11/2005	114 (11-40t-2)		
9.	Charlie Garner at 49ers (W)	10/2/1994	111 (16-28t-2)		
10.	Toy Ledbetter at Bal. Colts (W)	10/15/1950	107 (23-14-1)		
11.	Mike Hogan vs. Seahawks (W)	12/12/1976	104 (19-18-0)		
	Bosh Pritchard at Bk. Dodgers (W)	11/15/1942	104 (14-26-0)		
13.	Wilbert Montgomery vs. Jets (W)	12/18/1977	103 (22-27-2)		
14.	Mike Hogan vs. Redskins (L) OT	9/27/1976	100 (22-32-0)		
	Don Johnson vs. Bal.Colts (W)	11/15/1953	100 (11-66t-2)		

### **100-YARD RECEIVING PERFORMANCES. ROOKIES**

	PLAYER (GAME)		(REC, TD)
1.	Don Looney at Redskins (L)		180 (14, 0)
2.	Hank Baskett vs. Falcons (W)	12/31/2006	177 (7, 1)
3.	Jeremy Maclin at Cowboys (L)	1/9/2010 - NFC-WC	146 (7,1)
4.	Jeremy Maclin vs. Buccaneers (W)	10/11/2009	142 (6,2)
	Keith Jackson at Bears (L)	12/31/1988 - NFC-D	142 (7,0)
6.	Jordan Matthews vs. Panthers (W)	11/10/2014	138 (7, 2)
7.	Don Looney at Cle. Rams (L)	9/22/1940	129 (8, 2)
8.	Clyde Scott at Redskins (W)	11/13/1949	127 (4,1)
9.	Herman Hunter vs. LA Rams (W)	10/13/1985	120 (6,1)
	Fred Meyer at Redskins (L)	11/1/1942	119 (4, 0)
	Bobby Walston at Giants (L)	10/21/1951	118 (6, 2)
	Don Looney at Packers (L)	9/15/1940	115 (8, 1)
	Fred Barnett vs. Vikings (W)	10/15/1990	114 (4, 1)
	Charle Young (TE) at Cowboys (L)	11/18/1973	113 (4, 1)
15.	Hank Baskett vs. Cowboys (W)	10/8/2006	112 (3, 1)
	Fred Barnett at Bills (L)	12/2/1990	112 (2, 1)
	Charle Young (TE) at 49ers (L)	12/2/1973	112 (6, 1)
	DeSean Jackson at Cowboys (L)	9/15/2008	110 (6, 0)
19.	Fred Barnett vs. Packers (W)	12/16/1990	108 (5, 0)
	Charle Young (TE) vs. Patriots (W)	11/4/1973	108 (8, 2)
	Pete Pihos vs. Packers (W)	12/14/1947	108 (4, 1)
	Jordan Matthews at Packers (L)	11/16/2014	107 (5, 1)
	DeSean Jackson vs. Rams (W)	9/7/2008	106 (6, 0)
	Jordan Matthews at Giants (W)	12/28/2014	105 (8, 1)
25.	Charle Young (TE) at Redskins (L)	12/16/1973	104 (5, 1)

### LONGEST RUSHING TDs, ROOKIES PLAYER (GAME) 1. Herman Hunter (11/24/1985 at Cowboys)......74t

2.	John Brewer (10/4/1952 vs. Giants)	71t
3.	Steve Van Buren (11/5/1944 at Brooklyn Tigers)	70t
	John Kusko (11/22/1936 vs. Bears)	70t
5.	LeSean McCoy (11/1/2009 vs. Giants)	56t
	Don Johnson (11/15/1953 vs. Baltimore Colts)	66t
7.	Bryce Brown (12/26/2012 vs. Panthers)	65t
8.	Don Johnson (11/29/1953 at Giants)	53t
9.	Ryan Moats (12/18/2005 at Rams)5	59t
10.	Ken Keller (10/14/1956 at Steelers)	51t

YARDS

### LONGEST KICKOFF RETURNS, ROOKIES

	PLAYER	DATE	<b>YARDS</b>
1.	Josh Huff vs. Titans (W)	11/23/2014	107t
2.	Quintin Demps at Ravens (L)	11/23/2008	100t
3.	Wilbert Montgomery vs. Giants (W)	12/11/1977	99t
4.	Steve Van Buren vs. Giants (T)	11/12/1944	97t
	Bosh Pritchard at Redskins (L)	11/1/1942	97t
6.	Art Powell vs. Giants (W)	10/4/1959	95
7.	Andre Waters vs. Redskins (W)	11/18/1984	89t
8.	Wendell Smallwood at Redskins (L)	10/16/2016	86t
9.	Billy Walik at Packers (L)	10/25/1970	82
10.	Jim Castiglia vs. Redskins (L)	10/19/1941	72
10			

### LONGEST PUNT RETURNS, ROOKIES

	<u>PLAYER</u>	DATE	<u>YARDS</u>
1.	Damaris Johnson at Cowboys (L)	12/2/2012	98t
2.	Clyde Scott at Steelers (W)	10/30/1949	70t
3.	Pat McHugh at Boston Yanks (L)	11/23/1947	69t
4.	DeSean Jackson vs. Redskins (L)	10/5/2008	68t
5.	Bob Shann vs. Lions (L)	12/19/1965	63t
6.	Ernie Steele at NY Giants (L)	10/11/1942	62
7.	DeSean Jackson vs. Rams (W)	9/7/2008	60
8.	Art Powell vs. Steelers (W)	10/11/1959	58t
9.	Don Stevens vs. Redskins (W)	11/9/1952	56t
10.	Steve Van Buren vs. Boston Yanks (W	10/22/1944	55t

TOP	PASSING	PERFORMANCES,	ROOKIES
DI			V

### YARDS PLAYER (GAME) 8. Carson Wentz (9/11/2016 vs. Browns) - first start ..... 278 PLAYER (GAME) COMPLETIONS PLAYER (GAME) TOUCHDOWNS

YARDS

### LONGEST RECEIVING TDs, ROOKIES PLAYER (GAME)

1. Fred Barnett (12/2/1990 at Bills)95t
2. Hank Baskett (12/31/2006 vs. Falcons)
3. Hank Baskett (10/8/2006 vs. Cowboys)
4. Kenny Jackson (10/21/1984 vs. NY Giants)83t
5. Charle Young (11/18/1973 at Cowboys)
6. Mel Bleeker (10/22/1944 vs. Boston Yanks)75t
7. Glen Young (11/6/1983 vs. Cowboys)
8. Clyde Scott (11/13/1949 at Redskins)



# ALL-TIME 300-YARD PASSING PERFORMANCES

<u>Date</u>	<u>Player/Opponent/Result</u>	<u>Att-Cmp-Yd-TD-INT</u>	2/6/05	<u>Donovan McNabb vs. Patriots (L)</u>	51-30-357-3-3
12/11/16	Carson Wentz* vs. Redskins (L)	46-32-314-1-1	12/5/04	Donovan McNabb vs. Packers (W)	43-32-464-5-0
12/4/16	Carson Wentz* at Bengals (L)	60-36-308-1-3	11/15/04	Donovan McNabb at Cowboys (W)	27-15-345-4-0
11/6/16	Carson Wentz* at Giants (L)	47-27-364-0-2	10/24/04	Donovan McNabb at Browns (W) OT	43-28-376-4-1
9/25/16	Carson Wentz* vs. Steelers (W)	31-23-301-2-0	9/26/04	Donovan McNabb at Lions (W)	42-29-356-2-0
1/3/16	Sam Bradford at Giants (W)	38-30-320-2-1	9/12/04	Donovan McNabb vs. Giants (W)	36-26-330-4-0
12/26/15	Sam Bradford vs. Redskins (L)	56-37-380-1-0	11/16/03	Donovan McNabb vs. Giants (W)	30-24-314-2-0
12/20/15	Sam Bradford vs. Cardinals (L)	41-28-361-2-2	11/2/03	Donovan McNabb at Falcons (W)	33-21-312-1-0
	Sam Bradford vs. Saints (W)	45-32-333-2-2	9/9/01	Donovan McNabb vs. Rams (L)	48-32-312-2-1
9/14/15	Sam Bradford at Falcons (L)	52-36-336-1-2	12/10/00	Donovan McNabb at Browns (W)	36-23-390-4-0
12/20/14	Mark Sanchez at Redskins (L)	50-37-374-2-1	10/1/00	Donovan McNabb vs. Falcons (W)	44-30-311-2-1
11/23/14	Mark Sanchez vs. Titans (W)	43-30-307-1-2	11/30/97	Bobby Hoying vs. Bengals (W)	42-26-313-4-1
11/16/14	Mark Sanchez at Packers (L)	44-26-346-2-2	11/24/96	Ty Detmer at Cardinals (L)	38-21-322-0-1
11/10/14	Mark Sanchez vs. Panthers (W)	37-20-332-2-0	11/10/96	Ty Detmer vs. Bills (L)	44-26-315-2-1
10/26/14	Nick Foles at Cardinals (L)	62-36-411-2-2	10/27/96	Ty Detmer vs. Panthers (W)	38-23-342-1-1
9/21/14	Nick Foles vs. Redskins (W)	41-27-325-3-0	12/24/94	Bubby Brister at Bengals (L)	37-26-325-1-0
9/15/14	Nick Foles at Colts (W)	37-21-331-1-1	12/4/94	R. Cunningham vs. Cowboys (L)	46-29-327-2-1
9/7/14	Nick Foles vs. Jaguars (W)	45-27-322-2-1	10/24/94		24-13-310-2-1
12/15/13	Nick Foles at Vikings (L)	48-30-428-3-1	9/12/94	R. Cunningham vs. Bears (W)	36-24-311-3-0
11/3/13	Nick Foles at Raiders (W)	28-22-406-7-0	9/4/94	R. Cunningham at Giants (L)	39-20-344-2-0
9/15/13	Michael Vick vs. Chargers (L)	36-23-428-2-0	1/3/94	Bubby Brister at 49ers (W) OT	43-26-350-3-1
12/23/12	Nick Foles* vs. Redskins (L)	48-32-345-1-1	9/19/93	R. Cunningham vs. Redskins (W)	39-25-360-3-2
12/9/12	Nick Foles* at Buccaneers (W)	51-32-381-2-0	12/13/92	R. Cunningham at Seahawks (W) OT	44-27-365-0-1
10/14/12	Michael Vick vs. Lions (L)	46-28-311-2-2	11/10/91	Jim McMahon at Browns (W)	43-26-341-3-1
9/16/12	Michael Vick vs. Ravens (W)	32-23-371-1-2	12/18/89	R. Cunningham at Saints (L)	39-19-306-2-2
9/9/12	Michael Vick at Browns (W)	56-29-317-2-4	10/2/89	R. Cunningham at Bears (L)	62-32-401-1-4
1/1/12 11/27/11	Michael Vick vs. Redskins (W)	39-24-335-3-1	9/17/89 12/31/88	R. Cunningham at Redskins (W)	46-34-447-5-1
10/9/11	Vince Young vs. Patriots (L) Michael Vick at Bills (L)	48-26-400-1-1	12/31/88	R. Cunningham at Bears (L)	54-27-407-0-3
10/9/11	Michael Vick vs. 49ers (L)	40-26-315-2-4	10/10/88	R. Cunningham vs. Rams (W) R. Cunningham vs. Giants (W)	39-22-323-3-0
12/2/10	Michael Vick vs. 47ers (L) Michael Vick vs. Texans (W)	46-30-416-2-1 33-22-302-2-1	11/29/87	R. Cunningham at Patriots (W) OT	41-31-369-3-0 31-18-314-2-1
11/28/10	Michael Vick at Bears (L)	44-29-333-2-1	10/11/87	Scott Tinsley at Cowboys (L)	34-24-338-3-0
11/15/10	Michael Vick at Redskins (W)	28-20-333-4-0	12/15/85	Ron Jaworski at Chargers (L)	48-29-334-1-3
10/17/10	Kevin Kolb vs. Falcons (W)	29-23-326-3-1	12/1/85	Ron Jaworski vs. Vikings (L)	42-23-320-2-1
12/27/09	Donovan McNabb vs. Broncos (W)		11/3/85	Ron Jaworski at 49ers (L)	48-24-394-1-3
12/20/09	Donovan McNabb vs. 49ers (W)	36-21-306-1-2	10/20/85	Ron Jaworski vs. Cowboys (W)	35-22-380-1-0
11/15/09	Donovan McNabb at Chargers (L)	55-35-450-2-1	12/16/84	Joe Pisarcik at Falcons (L)	46-24-334-1-0
9/27/09	Kevin Kolb vs. Chiefs (W)	34-24-327-2-0	10/28/84	Ron Jaworski vs. Cardinals (L)	38-22-340-2-3
9/20/09	Kevin Kolb vs. Saints (L)	51-31-391-2-3	11/27/83	Ron Jaworski at Redskins (L)	36-19-333-3-1
1/18/09	Donovan McNabb at Cardinals (L)	47-28-375-3-1	9/11/83	Ron Jaworski vs. Redskins (L)	37-24-326-1-2
1/4/09	Donovan McNabb at Vikings (W)	34-23-300-1-1	9/19/82	Ron Jaworski at Browns (W)	41-25-334-2-1
11/16/08	Donovan NcNabb at Bengals (T) O		9/12/82	Ron Jaworski vs. Redskins (L) OT	38-27-371-2-0
11/2/08	Donovan McNabb at Seahawks (W		10/18/81	Ron Jaworski at Vikings (L)	44-29-330-2-2
9/7/08	Donovan McNabb vs. Rams (W)	33-21-361-3-0	12/21/80	Ron Jaworski at Cowboys (L)	30-18-331-1-0
12/30/07	Donovan McNabb vs. Bills (W)	41-29-345-1-1	11/9/80	Ron Jaworski at Saints (W)	32-21-323-3-0
11/25/07	A.J. Feeley at Patriots (L)	42-27-345-3-3	12/16/73	Roman Gabriel at Redskins (L)	39-22-302-1-1
10/28/07	Donovan McNabb at Vikings (W)	36-23-333-1-0	12/2/73	Roman Gabriel at 49ers (L)	55-28-322-2-1
9/23/07	Donovan McNabb vs. Lions (W)	26-21-381-4-0	10/14/73	Roman Gabriel at Cardinals (W)	45-29-379-3-0
12/31/06	A.J. Feeley vs. Falcons (W)	33-22-321-3-0	9/19/71	Pete Liske at Bengals (L)	40-20-301-2-3
12/4/06	Jeff Garcia vs. Panthers (W)	39-21-312-3-0	9/28/69	Norm Snead vs. Steelers (W)	30-22-335-5-1
10/22/06	Donovan McNabb at Buccaneers (		11/19/67	Norm Snead vs. Saints (W)	27-19-309-4-2
10/8/06	Donovan McNabb vs. Cowboys (W		10/22/67	Norm Snead at Cardinals (L)	32-16-321-2-2
9/17/06	Donovan McNabb vs. Giants (L) 01		9/17/67	Norm Snead vs. Redskins (W)	27-18-301-2-0
9/10/06	Donovan McNabb at Texans (W)	35-24-314-3-1	12/5/65	Norm Snead vs. Cowboys (L)	43-20-320-0-1
11/6/05	Donovan McNabb at Redskins (L)	35-22-304-1-1	11/14/65	Norm Snead vs. Redskins (W)	28-21-311-0-1
10/2/05	Donovan McNabb at Chiefs (W)	48-33-369-3-1	11/7/65	Norm Snead at Browns (L)	36-18-362-3-2
9/25/05	Donovan McNabb vs. Raiders (W)	52-30-365-2-1	10/17/65	King Hill at Giants (L)	41-23-321-3-4
9/18/05	Donovan McNabb vs. 49ers (W)	29-23-342-5-0	12/13/64	Norm Snead at Cardinals (L)	31-15-301-3-2

\* - denotes rookie

# ALL-TIME 300-YARD PASSING PERFORMANCES

Date	Player/Opponent/Result	Att-Cmp-Yd-TD-INT
10/1/61	Sonny Jurgensen vs. Cardinals (L)	36-24-399-3-2
11/16/58	Norm Van Brocklin vs. Cardinals(W	/) 29-19-318-2-1
10/1/55	Bobby Thomason vs. Redskins (L)	37-25-349-4-0
11/28/54	Adrian Burk vs. Redskins (W)	28-17-345-5-1
12/13/53	Bobby Thomason vs. Browns (W)	35-23-331-3-0
11/15/53	Bobby Thomason vs. Colts (W)	37-18-329-3-5
11/8/53	Bobby Thomason vs. Giants (W)	44-22-437-4-1
12/1/40	Davey O'Brien at Redskins (L)	60-33-316-1-0

\* - denotes rookie <u>Underline</u> - denotes playoff game

M	OST 300-YARD PASSING GAMES, Career
1.	Donovan McNabb
2.	Randall Cunningham
3.	Ron Jaworski
4	Michael Vick
	Sonny Jurgensen
	*includes playoff games
	nictudes playon games
	OST 300-YARD PASSING GAMES, Season
1.	Sam Bradford (2015) 5
	Donovan McNabb (2004)
	Sonny Jurgensen (1961) 5
4.	Carson Wentz (2016) - rookie
	Mark Sanchez (2014) 4
	Nick Foles (2014) 4
	Donovan McNabb (2006 and 2005)
	Randall Cunningham (1994)4
	Ron Jaworski (1985)
	*regular season only
	5
C	NSECUTIVE 300-YARD PASSING GAMES
1	
1.	Mark Sanchez (2014)
	Nick Foles (2014)
	Michael Vick (2011-12)
	Donovan McNabb (2005)
M	OST 400-YARD PASSING GAMES, Career
1.	Nick Foles
	Michael Vick
	Randall Cunningham 3
	Sonny Jurgensen
5.	Donovan McNabb 2
	*includes playoff games
	······································
	OST 400-YARD PASSING GAMES, Season
1.	Nick Foles (2013)
	Randall Cunningham (1989)
	Sonny Jurgensen (1961)
	*regular season only

## 100-100-300 PERFORMANCES IN SAME GAME ards)

<u>Date</u>	<u> 100-yd. Rusher (yards)</u>
9/23/07 vs. Det.	Brian Westbrook (110)
10/22/06 at TB	Brian Westbrook (101)
10/1/00 vs. Atl.	Brian Mitchell (105)
12/13/92 at Sea.	Herschel Walker (111)
11/29/87 at NE	Anthony Toney (123)
11/7/65 at Cle.	Timmy Brown (186)
11/25/62 vs. Dal.	Timmy Brown (107)
11/15/53 vs. Bal.	Don Johnson (100)

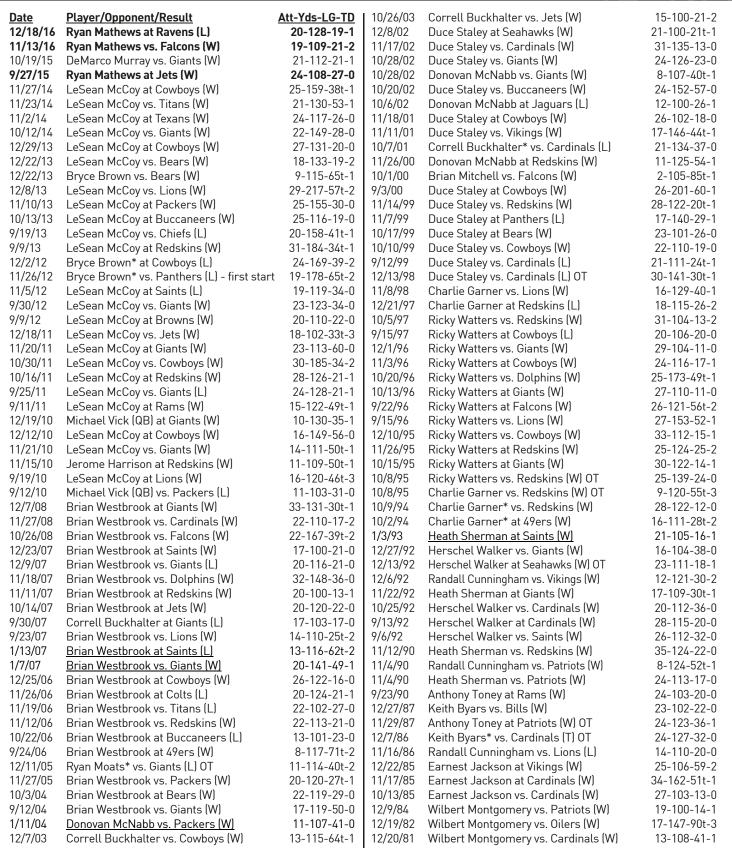
# 100-yd. Receiver (yards)

Kevin Curtis (221), Brian Westbrook (111)	
Brian Westbrook (113)	
Torrance Small (122)	
Fred Barnett (161)	
Mike Quick (121)	
Pete Retzlaff (151)	
Pete Retzlaff (113), Tommy McDonald (108	3)
Pete Pihos (118), Bobby Walston (110)	

## 300-yd. Passer (yards)

Donovan McNabb (381) Donovan McNabb (302) Donovan McNabb (311) Randall Cunningham (365) Randall Cunningham (314) Norm Snead (362) Sonny Jurgensen (342) Bobby Thomason (329)

# **ALL-TIME 100-YARD RUSHING PERFORMANCES**



\* - denotes rookie

# ALL-TIME 100-YARD RUSHING PERFORMANCES

Date	Player/Opponent/Result	Att-Yds-LG-TD	11/27/49 Steve Van Buren vs. Steelers (W) 27-205-41-0
10/25/81	Wilbert Montgomery vs. Buccaneers (W)	22-119-12-1	11/20/49 Steve Van Buren vs. NY Bulldogs (W) 35-174-38-2
9/17/81	Wilbert Montgomery at Bills (W)	27-125-15-0	10/30/49 Steve Van Buren at Steelers (W) 17-103-31-2
9/13/81	Wilbert Montgomery vs. Patriots (W)	18-137-41-0	10/23/49 Bosh Pritchard vs. Redskins (W) 11-128-77-1
1/11/81	Wilbert Montgomery vs. Cowboys (W)	26-194-55-1	10/3/49 Steve Van Buren at Lions (W) 33-135-12-2
9/14/80	Wilbert Montgomery at Vikings (W)	20-169-72t-2	11/21/48 Steve Van Buren vs. Redskins (W) 29-171-21-1
12/2/79	Wilbert Montgomery vs. Lions (W)	22-108-20-1	11/14/48 Steve Van Buren vs. Boston Yanks (W) 16-137-28-0
11/25/79	Leroy Harris at Packers (W)	9-137-80-0	11/7/48 Steve Van Buren at Giants (W) 25-143-20-2
11/18/79	Wilbert Montgomery vs. Cardinals (W)	26-118-52-0	10/31/48         Steve Van Buren at Steelers (W)         22-109-21-1           11/0/1/7         Steve Van Buren at Dadeking (W)         17, 129, 27, 2
11/12/79 11/4/79	Wilbert Montgomery at Cowboys (W)	25-127-37t-1	11/2/47         Steve Van Buren at Redskins (W)         17-138-37-2           10/19/47         Steve Van Buren at Steelers (L)         21-133-45-0
10/14/79	Wilbert Montgomery vs. Browns (L) Wilbert Montgomery at Cardinals (W)	30-197-62t-1 25-117-13-1	10/5/47 Steve Van Buren vs. Giants (W) 16-105-28-0
10/7/79	Wilbert Montgomery vs. Redskins (W)	22-127-24-3	11/24/46 Steve Van Buren vs. Redskins (L) 25-130-58-0
9/23/79	Wilbert Montgomery at Giants (W)	29-126-12-0	12/9/45 Steve Van Buren vs. Boston Yanks (W) 22-100-29-3
12/17/78	Wilbert Montgomery vs. Giants (W)	25-130-47-2	12/2/45 Steve Van Buren at Giants (L) 19-100-32-2
12/17/78	Mike Hogan vs. Giants (W)	22-100-18-0	11/18/45 Steve Van Buren vs. Steelers (W) 19-107-24-2
12/3/78	Wilbert Montgomery at Vikings (L)	24-115-36-1	1/11/45 Steve Van Buren vs. Giants (W) 19-129-28-2
10/15/78	Wilbert Montgomery vs. Redskins (W)	25-125-24-1	11/5/44 Steve Van Buren* at Tigers (W) 12-129-70-2
10/1/78	Wilbert Montgomery at Colts (W)	25-144-14-1	11/28/43 Jack Hinkle at Redskins (W) 26-117-14-1
9/24/78	Wilbert Montgomery vs. Dolphins (W)	25-111-12-0	11/21/43 Jack Hinkle vs. Lions (W) 13-132-56-1
9/17/78	Wilbert Montgomery at Saints (W)	18-104-19-0	11/15/42 Bosh Pritchard* at Dodgers (W) 14-104-26-0
12/18/77	Wilbert Montgomery* vs. Jets (W)	22-103-27-2	9/13/36 Swede Hanson vs. Giants (W) 15-107-NA-0
10/9/77	Herb Lusk at Giants (W)	17-117-70-2	11/11/34 Swede Hanson vs. Dodgers (L) 17-118-NA-0
12/12/76	Tom Sullivan vs. Seahawks (W)	23-121-26-2	11/6/34 Swede Hanson vs. Reds (W) 18-190-NA-2
12/12/76	Mike Hogan* vs. Seahawks (W)	19-104-18-0	9/16/34 Swede Hanson at Packers (L) 13-116-NA-1
9/27/76	Mike Hogan* vs. Redskins (L) OT	22-100-32-0	
11/25/73	Tom Sullivan vs. Giants (W)	32-156-27-1	* - denotes rookie
10/7/73	Tom Sullivan at Bills (L)	26-155-30-0	<u>Underline</u> - denotes playoff game
10/7/73	Norm Bulaich at Bills (L)	13-104-20-0	
9/23/73	Tom Sullivan at Giants (T)	18-100-14-1	
12/21/69	Cyril Pinder at 49ers (L)	25-128-29-1	
12/7/69	Tom Woodeshick vs. Redskins (L)	20-102-21-0	MOST 100-YARD RUSHING GAMES, Career
11/16/69	Tom Woodeshick vs. Rams (L)	25-130-21-1	1. Wilbert Montgomery
12/8/68	Tom Woodeshick vs. Saints (W)	18-122-30-1	2. LeSean McCoy
9/22/68	Tom Woodeshick vs. Giants (L)	15-129-54-1	3. Brian Westbrook
10/29/67	Tom Woodeshick vs. Cowboys (W)	20-101-26-1	4. Steve Van Buren 19
10/8/67	Tom Woodeshick at Falcons (W)	20-129-41-1	5. Duce Staley 13
12/18/66	Tom Woodeshick at Redskins (W)	27-105-21-2	*includes playoff games
12/4/66	Jack Concannon vs. Steelers (W)	15-129-29-1	
10/23/66	Timmy Brown at Giants (W)	21-100-24-0	MOST 200-YARD RUSHING GAMES, Career
9/18/66	Izzy Lang vs. Falcons (W)	16-114-39-1	1t. LeSean McCoy, Duce Staley and Steve Van Buren 1
11/28/65	Timmy Brown at Cardinals (W)	18-180-43-1	The Descar Messay, Date Statey and Steve van Daren
11/7/65	Timmy Brown at Browns (L)	16-186-54-1	MOST 100 VADD DUCHING CAMES, Sonson
11/22/64	Earl Gros vs. Cardinals (L)	21-103-22-0	MOST 100-YARD RUSHING GAMES, Season
11/15/64	Earl Gros at Cowboys (W)	16-118-47-0	1. Wilbert Montgomery (1981)
10/18/64 10/11/64	Ollie Matson at Giants (W) Timmy Brown at Redskins (L)	19-100-54-2	2. LeSean McCoy (2013)
10/11/84	Timmy Brown vs. Steelers (W)	14-101-36-2 16-116-33-0	4. LeSean McCoy (2011)
10/4/64	Earl Gros vs. Steelers (W)	19-129-47-0	4. Lesean McCoy (2011)
11/25/62	Timmy Brown vs. Cowboys (W)	17-107-22-2	Brian Westbrook (2006)
10/23/60	Clarence Peaks at Browns (W)	13-102-57-0	Ricky Watters (1996)
11/1/59	Bill Barnes vs. Redskins (W)	13-163-61-1	Wilbert Montgomery (1978)
10/25/59	Bill Barnes at Cardinals (W)	23-111-22-2	*regular season only
11/29/53	Don Johnson* at Giants (L)	13-121-63-1	
11/15/53	Don Johnson* vs. Colts (W)	11-100-66-2	
12/2/51	Frank Ziegler at Redskins (W)	20-136-28-0	
11/19/50	Frank Ziegler vs. Cardinals (L)	18-113-52-0	
11/12/50	Steve Van Buren at Redskins (W)	23-108-23-1	
10/15/50	Toy Ledbetter* at Colts (W)	23-107-14-1	
10/7/50	Frank Ziegler vs. Rams (W)	17-106-38-1	
12/18/49	<u>Steve Van Buren at Rams (W)</u>	31-196-49-0	
-	<u></u>		

Date	Player/Opponent/Result	Yds (Rec, TD)	11/15/09	Jason Avant at Chargers (L)	156 (8, 0)
1/1/17	Zach Ertz (TE) vs. Cowboys (W)	139 (13, 2)	10/11/09	Jeremy Maclin* vs. Buccaneers (W)	142 (6, 2)
	Zach Ertz (TE) vs. Redskins (L)	112 (10, 0)	9/27/09	DeSean Jackson vs. Chiefs (W)	149 (6, 1)
9/25/16	Darren Sproles (RB) vs. Steelers (W)	128 (6, 1)	9/27/09	Brent Celek (TE) vs. Chiefs (W)	104 (8, 1)
9/11/16	Jordan Matthews vs. Browns (W)	114 (7, 1)	9/20/09	Brent Celek (TE) vs. Saints (L)	104 (8, 0)
1/3/16	Zach Ertz (TE) at Giants (W)	152 (9, 0)	9/20/09	DeSean Jackson vs. Saints (L)	101 (4, 1)
12/26/15	Zach Ertz (TE) vs. Redskins (L)	122 (13, 0)	1/18/09	<u>Kevin Curtis at Cardinals (L)</u>	122 (4, 0)
12/26/15	Jordan Matthews vs. Redskins (L)	104 (6, 1)	12/15/08	Jason Avant vs. Browns (W)	101 (5, 0)
12/20/15	Jordan Matthews vs. Cardinals (L)	159 (8, 1)	11/2/08	Brent Celek (TE) at Seahawks (W)	131 (6, 0)
11/15/15	Brent Celek (TE) vs. Dolphins (L)	134 (4, 0)	9/15/08	DeSean Jackson* at Cowboys (L)	110 (6, 0)
11/8/15	Jordan Matthews at Cowboys (W)	133 (9, 1)	9/7/08	Hank Baskett vs. Rams (W)	102 (2, 1)
9/14/15	Jordan Matthews at Falcons (L)	102 (10, 0)	9/7/08	DeSean Jackson* vs. Rams (W) - first start	106 (6, 0)
12/28/14	Jordan Matthews* at Giants (W)	105 (8, 1)	9/7/08	Greg Lewis vs. Rams (W)	104 (5, 0)
	Zach Ertz (TE) at Redskins (L)	115 (15, 0)	12/2/07	Kevin Curtis vs. Seahawks (L)	111 (6, 1)
11/27/14	Jeremy Maclin at Cowboys (W)	108 (8, 0)	10/28/07	Reggie Brown at Vikings (W)	105 (8, 0)
	Jordan Matthews* at Packers (L)	107 (5, 1)	10/14/07	Kevin Curtis at Jets (W)	121 (5, 1)
	Jordan Matthews* vs. Panthers (W)	138 (7, 2)	9/23/07	Kevin Curtis vs. Lions (W)	221 (11, 3)
	Brent Celek (TE) vs. Panthers (W)	116 (5, 0)	9/23/07	Brian Westbrook (RB) vs. Lions (W)	111 (5, 1)
11/2/14	Jeremy Maclin at Texans (W)	158 (6, 2)		Westbrook also 14-110-2TDs rushing	
10/26/14	Jeremy Maclin at Cardinals (L)	187 (12, 2)	1/13/07	Donté Stallworth at Saints (L)	100 (3, 1)
9/21/14	Jeremy Maclin vs. Redskins (W)	154 (8, 1)	12/31/06	Hank Baskett* vs. Falcons (W)	177 (7, 1)
9/15/14	Darren Sproles (RB) at Colts (W)	152 (7, 0)	12/4/06	Donté Stallworth vs. Panthers (W)	111 (4, 1)
12/15/13	DeSean Jackson at Vikings (L)	195 (10, 1)	11/12/06	Donté Stalllworth vs. Redskins (W)	139 (6, 1)
11/10/13	Riley Cooper at Packers (W)	102 (3, 2)	10/22/06	Brian Westbrook (RB) at Bucs (L)	113 (7, 1)
11/3/13	DeSean Jackson at Raiders (W)	150 (5, 1)	10/15/07	Westbrook also 13-101-0TDs rushing	101 (7 1)
11/3/13	Riley Cooper at Raiders (W)	139 (5, 3)	10/15/06	Reggie Brown at Saints (W)	121 (6, 1)
10/13/13	Riley Cooper at Buccaneers (W)	120 (4, 1)	10/8/06	Hank Baskett* vs. Cowboys (W)	112 (3, 1)
10/6/13	DeSean Jackson at Giants (W)	132 (7, 1)	9/24/06	Reggie Brown at 49ers (W)	106 (5, 0)
9/15/13	DeSean Jackson vs. Chargers (L)	193 (9, 1)	9/17/06	L.J. Smith (TE) vs. Giants (L) OT	111 (7, 0) 171 (7, 1)
9/15/13	LeSean McCoy (RB) vs. Chargers (L)	114 (5, 0) 107 (7, 1)	9/10/06	Donté Stallworth at Texans (W)	141 (6, 1) 157 (2, 1)
9/9/13 12/23/12	DeSean Jackson at Redskins (W)	104 (7, 1)	10/30/05 10/2/05	Terrell Owens at Broncos (L) Terrell Owens at Chiefs (W)	154 (3, 1) 171 (11, 1)
12/23/12	Jeremy Maclin vs. Redskins (L) Jason Avant at Buccaneers (W)	116 (8, 1) 133 (7, 0)	9/25/05	Brian Westbrook (RB) vs. Raiders (W)	140 (6, 1)
12/9/12	Jeremy Maclin at Buccaneers (W)	104 (9, 1)	9/18/05	L.J. Smith (TE) vs. 49ers (W)	140 (8, 1)
11/5/12	DeSean Jackson at Saints (L)	100 (3, 1)	9/18/05	Terrell Owens vs. 49ers (W)	143 (5, 2)
10/14/12	Jeremy Maclin vs. Lions (L)	130 (6, 1)	9/12/05	Terrell Owens at Falcons (L)	112 (7, 0)
9/16/12	Brent Celek (TE) vs. Ravens (W)	157 (8, 0)	2/6/05	Terrell Owens vs. Patriots (L)	122 (9, 0)
9/16/12	DeSean Jackson vs. Ravens (W)	114 (7, 0)	12/5/04	Terrell Owens vs. Packers (W)	161 (8, 1)
1/1/12	Jeremy Maclin vs. Redskins (W)	105 (8, 0)	12/5/04	Brian Westbrook (RB) vs. Packers (W)	156 (11, 3)
12/18/11	-	156 (5, 1)	11/21/04	Todd Pinkston vs. Redskins (W)	106 (5, 0)
11/27/11	Jason Avant vs. Patriots (L)	110 (8, 1)	11/15/04		134 (6, 3)
10/16/11	Jeremy Maclin at Redskins (W)	101 (5, 0)	10/31/04	Terrell Owens vs. Ravens (W)	101 (8, 1)
10/9/11	Jason Avant at Bills (L)	139 (9, 0)	10/24/04	Terrell Owens at Browns (W) OT	109 (4, 2)
10/2/11	DeSean Jackson vs. 49ers (L)	171 (6, 0)	10/24/04	Todd Pinkston at Browns (W) OT	100 (6, 0)
9/18/11	Jeremy Maclin at Falcons (L)	171 (13, 2)	10/17/04	Terrell Owens vs. Panthers (W)	123 (4, 0)
9/11/11	DeSean Jackson at Rams (W)	102 (6, 1)	10/3/04	Terrell Owens at Bears (W)	110 (8, 1)
12/12/10	DeSean Jackson at Cowboys (W)	210 (4, 1)	9/26/04	Terrell Owens at Lions (W)	107 (6, 1)
11/21/10	Jeremy Maclin vs. Giants (W)	120 (9, 0)	12/21/03	Todd Pinkston vs. 49ers (L) OT	121 (5, 1)
11/7/10	DeSean Jackson vs. Colts (W)	109 (7, 1)	9/22/02	Antonio Freeman vs. Cowboys (W)	118 (6, 1)
10/17/10	Jeremy Maclin vs. Falcons (W)	159 (7, 2)	9/16/02	James Thrash at Redskins (W)	107 (6, 1)
10/3/10	LeSean McCoy (RB) vs. Redskins (L)	110 (12, 0)	12/30/01	James Thrash vs. Giants (W)	143 (7, 1)
9/26/10	DeSean Jackson at Jaguars (W)	153 (5, 1)	12/22/01	Duce Staley (RB) at 49ers (L)	103 (9, 0)
9/19/10	DeSean Jackson at Lions (W)	135 (4, 1)	9/23/01	James Thrash at Seahawks (W)	165 (10, 2)
1/9/10	<u>Jeremy Maclin* at Cowboys (L)</u>	146 (7, 1)	12/10/00	Chad Lewis (TE) at Browns (W)	100 (5, 0)
12/27/09		121 (4, 1)	10/1/00	Torrance Small vs. Falcons (W)	122 (4, 1)
12/20/09	DeSean Jackson vs. 49ers (W)	140 (6, 1)	10/31/99	Torrance Small vs. Giants (L) OT	119 (4, 1)
12/13/09	DeSean Jackson at Giants (W)	178 (6, 1)	11/30/97	Irving Fryar vs. Bengals (W)	122 (7, 0)
11/22/09	DeSean Jackson at Bears (W)	107 (8, 1)	11/23/97	Irving Fryar vs. Steelers (W)	116 (7, 1)

\* - denotes rookie

<b>.</b>					
<u>Date</u>	Player/Opponent/Result	Yds (Rec, TD)	9/2/84	Mike Quick at Giants (L)	147 (8, 1) 102 (5, 0)
12/30/95 12/17/95	<u>Fred Barnett vs. Lions (W)</u> Calvin Williams vs. Cardinals (W)	109 (8, 1) 105 (7, 1)	12/18/83 11/27/83	Harold Carmichael at Cardinals (L) Melvin Hoover at Redskins (L)	102 (5, 0) 128 (4,0)
12/17/95	Fred Barnett vs. Broncos (W)	105 (7, 0)	11/27/83	Mike Quick at Redskins (L)	104 (5, 2)
12/24/94	Calvin Williams at Bengals (L)	122 (6, 0)	11/6/83	Mike Quick vs. Cowboys (L)	120 (7, 1)
11/6/94	Fred Barnett vs. Cardinals (W)	173 (11, 2)	10/2/83	Mike Quick at Falcons (W)	122 (4, 1)
10/24/94	Fred Barnett vs. Oilers (W)	187 (5, 1)	9/25/83	Mike Quick vs. Cardinals (L)	133 (6, 0)
10/2/94	Calvin Williams at 49ers (W)	122 (9, 0)	9/18/83	Mike Quick at Broncos (W)	152 (6, 1)
9/12/94	Fred Barnett vs. Bears (W)	102 (8, 0)	9/11/83	Mike Quick vs. Redskins (L)	106 (4, 1)
1/3/94	James Joseph (RB) at 49ers (W) OT	109 (6, 0)	9/11/83	Harold Carmichael vs. Redskins (L)	108 (9, 0)
12/19/93	Calvin Williams at Colts (W)	105 (6, 1)	11/28/82	Harold Carmichael at Redskins (L)	109 (6, 1)
12/12/93	Herschel Walker (RB) vs. Bills (L)	109 (11, 0)	9/19/82	Harold Carmichael at Browns (W)	100 (6, 0)
11/28/93	Herschel Walker (RB) at Redskins (W)	103 (10, 0)	11/8/81	Harold Carmichael at Cardinals (W)	103 (5, 2)
9/19/93	Calvin Williams vs. Redskins (W)	181 (8, 3)	11/1/81	Harold Carmichael vs. Cowboys (L)	151 (5, 1)
1/3/93	<u>Fred Barnett at Saints (W)</u>	102 (4, 2)	10/18/81	Harold Carmichael at Vikings (L)	109 (8, 1)
12/13/92	Fred Barnett at Seahawks (W) OT	161 (9, 0)	10/18/81	Wilbert Montgomery (RB) at Vikings (L)	143 (10, 1)
9/20/92	Fred Barnett vs. Broncos (W)	102 (5, 1)	12/14/80	Charles Smith vs. Cardinals (W)	134 (7, 0)
9/20/92	Calvin Williams vs. Broncos (W)	108 (5, 2)	11/9/80	Charles Smith at Saints (W)	137 (9, 0)
9/13/92	Fred Barnett at Cardinals (W)	193 (8, 2)	11/2/80	Charles Smith at Seahawks (W)	109 (5, 1)
11/17/91	Fred Barnett vs. Bengals (W)	108 (6, 0)	9/28/80	Harold Carmichael at Cardinals (L)	108 (5, 0)
11/10/91	Fred Barnett at Browns (W)	146 (8, 1)	9/7/80	Harold Carmiachel vs. Broncos (W)	135 (3, 1)
9/22/91	Roy Green vs. Steelers (W)	114 (6, 0)	12/23/79	<u>Harold Carmichael vs. Bears (W)</u>	111 (6, 2)
9/15/91	Fred Barnett at Cowboys (W)	111 (7, 1)	9/10/79	Harold Carmichael vs. Falcons (L)	127 (9, 0)
9/1/91	Keith Byars (RB) at Packers (W)	111 (8, 1)	12/24/78	<u> Charlie Smith at Falcons (L)</u>	108 (7,0)
1/5/91	<u>Keith Jackson (TE) vs. Redskins (L)</u>	116 (5, 0)	12/3/78	Harold Carmichael at Vikings (L)	115 (4, 2)
12/16/90	Fred Barnett* vs. Packers (W)	108 (5, 0)	11/19/78	Harold Carmichael at Giants (W)	105 (5, 0)
12/2/90	Fred Barnett* at Bills (L)	112 (2, 1)	10/29/78	Harold Carmichael vs. Cardinals (L)	126 (7, 1)
11/25/90	Keith Byars (RB) vs. Giants (W)	128 (8, 0)	10/22/78	Keith Krepfle (TE) at Cowboys (L)	100 (4, 1)
10/15/90	Fred Barnett* vs. Vikings (W)	114 (4, 1)	10/30/77	Harold Carmichael at Redskins (L)	116 (4, 1)
9/30/90	Keith Byars (RB) vs. Colts (L)	133 (12, 0)	11/9/75	Charles Smith vs. Cardinals (L)	102 (7, 0)
12/18/89	Keith Byars (RB) at Saints (L)	109 (6, 0)	12/8/74	Charle Young (TE) at Giants (W)	103 (9, 1)
10/2/89	Cris Carter at Bears (L)	113 (8, 0)	11/17/74	Charle Young (TE) vs. Cardinals (L)	101 (7, 0)
9/17/89	Keith Byars (RB) at Redskins (W)	130 (8, 0)	12/16/73	Harold Carmichael at Redskins (L)	111 (4, 0)
9/17/89	Keith Jackson (TE) at Redskins (W)	126 (12, 3)	12/16/73	Charle Young* (TE) at Redskins (L)	104 (5, 1)
9/10/89	Mike Quick vs. Seahawks (W)	140 (6, 1)	12/9/73	Harold Carmichael vs. Jets (W)	146 (5, 1)
12/31/88	Keith Byars (RB) at Bears (L)	103 (9, 0)	12/2/73	Charle Young* (TE) at 49ers (L)	112 (6, 1)
12/31/88	<u>Keith Jackson* (TE) at Bears (L)</u> Cris Carter vs. Giants (W)	142 (7, 0)	11/18/73	Charle Young* (TE) at Cowboys (L)	113 (4, 1)
10/10/88 9/18/88		162 (5, 1)	11/11/73 11/4/73	Harold Carmichael vs. Falcons (L)	105 (6, 1)
12/20/87	Mike Quick at Redskins (L)	105 (4, 1)	10/14/73	Charle Young* (TE) vs. Patriots (W)	108 (8, 2) 187 (12, 2)
12/20/87	Mike Quick at Jets (W) Mike Quick at Patriots (W) OT	148 (6, 2) 121 (5, 2)	9/30/73	Harold Carmichael at Cardinals (W) Norm Bulaich vs. Redskins (L)	107 (12, 2)
10/18/87	Otis Grant at Packers (L) OT	135 (7, 0)	9/23/73	Harold Carmichael at Giants (T)	103 (5, 1)
10/11/87	Kevin Bowman at Cowboys (L)	123 (5, 1)	12/17/72	Harold Carmichael at Cardinals (L)	100 (5, 1)
12/7/86	Mike Quick vs. Cardinals (T) OT	127 (5, 0)	11/26/72	Harold Jackson at Giants (L)	152 (5, 1)
11/30/86	Mike Quick at Raiders (W) OT	145 (8, 3)	10/2/72	Harold Jackson vs. Giants (L)	138 (9, 0)
9/21/86	Kenny Jackson vs. Broncos (L)	127 (5, 1)	9/24/72	Harold Jackson vs. Browns (L)	131 (7, 1)
12/1/85	Mike Quick vs. Vikings (L)	127 (8, 1)	9/17/72	Harold Jackson at Cowboys (L)	161 (9, 0)
11/10/85	Mike Quick vs. Falcons (W)	145 (3, 1)	12/19/71	Harold Jackson at Giants (W)	145 (7, 1)
11/3/85	Mike Quick at 49ers (L)	146 (6, 1)	12/12/71	Harold Jackson vs. Cardinals (W)	109 (4, 1)
10/27/85	Mike Quick vs. Bills (W)	117 (8, 1)	11/28/71	Ben Hawkins vs. Redskins (L)	126 (7, 0)
10/20/85	Kenny Jackson vs. Cowboys (W)	134 (6, 1)	11/21/71	Harold Jackson at Cardinals (W)	117 (8, 1)
10/13/85	Herman Hunter* (RB) vs. Cardinals (W)	120 (6, 1)	9/19/71	Ben Hawkins at Bengals (L)	118 (7, 2)
10/6/85	John Spagnola (TE) at Saints (L)	124 (12, 2)	11/1/70	Ben Hawkins at Cowboys (L)	105 (2, 1)
12/16/84	Mike Quick at Falcons (L)	135 (7, 1)	10/11/70	Harold Jackson at Giants (L)	194 (7, 2)
12/2/84	John Spagnola (TE) vs. Cowboys (L)	114 (11, 0)	12/7/69	Ben Hawkins vs. Redskins (L)	112 (4, 0)
11/25/84	Mike Quick at Cardinals (L)	107 (8, 1)	11/30/69	Gary Ballman at Saints (L)	119 (4, 1)
11/4/84	Mike Quick at Lions (T) OT	110 (5, 1)	11/23/69	Harold Jackson at Cardinals (W)	127 (8, 0)
10/28/84	Mike Quick vs. Cardinals (L)	170 (6, 1)	11/9/69	Harold Jackson at Redskins (T)	112 (8, 0)
			1		-

\* - denotes rookie

Data			10/1//1	Taman MaDagaldun Candinala (L)	107 (11 0)
<u>Date</u>	Player/Opponent/Result	<u>Yds (Rec, TD)</u>	10/1/61	Tommy McDonald vs. Cardinals (L)	187 (11, 0)
10/26/69 10/19/69	Harold Jackson vs. Saints (W)	105 (6, 0)	10/1/61	Bobby Walston vs. Cardinals (L)	127 (2, 0)
	Harold Jackson at Coults (L)	107 (3, 1)	12/18/60	Tommy McDonald at Redskins (W)	116 (2, 2)
10/13/69 10/5/69	Harold Jackson at Colts (L) Gary Ballman vs. Cowboys (L)	138 (8, 1) 108 (5, 0)	12/18/60 12/18/60	Timmy Brown (RB) at Redskins (W) Pete Retzlaff at Redskins (W)	128 (5, 1) 110 (5, 1)
9/28/69	Ben Hawkins vs. Steelers (W)	145 (7, 4)	12/10/00	Timmy Brown (RB) at Steelers (L)	112 (3, 1)
11/10/68	Fred Hill (TE) vs. Redskins (L)	114 (9, 0)	12/4/60	Pete Retzlaff at Cardinals (W)	
10/27/68	Ben Hawkins at Steelers (L)	108 (7, 0)	12/4/80	Bobby Walston at Giants (W)	123 (5, 1) 119 (6, 0)
10/2//88	Ben Hawkins at Redskins (L)	105 (6, 1)	11/6/60	Tommy McDonald vs. Steelers (W)	141 (8, 3)
9/29/68	Ben Hawkins vs. Cowboys (L)	103 (6, 0)	10/9/60	Pete Retzlaff vs. Cardinals (W)	132 (7, 2)
12/3/67	Ben Hawkins vs. cowboys (E) Ben Hawkins at Redskins (T)	151 (5, 2)	12/6/59	Tommy McDonald at Redskins (W)	153 (9, 3)
10/22/67	Ben Hawkins at Cardinals (L)	197 (6, 1)	11/15/59	Pete Retzlaff vs. Cardinals (W)	137 (5, 1)
10/22/07	Ben Hawkins vs. 49ers (L)	150 (6, 1)	10/25/59	Tommy McDonald at Cardinals (W)	122 (3, 2)
10/1/67	Ben Hawkins vs. Steelers (W)	187 (8, 2)	10/2/59	Tommy McDonald vs. Giants (W)	133 (6, 3)
9/17/67	Gary Ballman vs. Redskins (W)	105 (4, 2)	12/14/58	Tommy McDonald at Redskins (L)	148 (4, 0)
9/17/67	Ben Hawkins vs. Redskins (W)	100 (5, 0)	11/16/58	Bill Barnes (RB) vs. Cardinals (W)	109 (7, 0)
9/25/66	Pete Retzlaff (TE) vs. Giants (W)	120 (5, 1)	10/26/58	Pete Retzlaff at Packers (L)	121 (6, 0)
12/5/65	Ray Poage vs. Cowboys (L)	142 (5, 1)	10/14/56	Bobby Walston at Steelers (W)	108 (4, 1)
12/5/65	Pete Retzlaff (TE) vs. Cowboys (L)	118 (6, 0)	9/30/56	Bobby Walston at Rams (L)	115 (5, 0)
11/28/65	Pete Retzlaff (TE) at Cardinals (W)	148 (9, 3)	12/11/55	Pete Pihos at Bears (L)	114 (11, 0)
11/14/65	Pete Retzlaff (TE) vs. Redskins (W)	204 (7, 0)	12/4/55	Pete Pihos vs. Cardinals (W)	127 (10, 1)
11/7/65	Pete Retzlaff (TE) at Browns (L)	151 (7, 3)	11/27/55	Pete Pihos vs. Rams (L)	103 (6, 1)
10/17/65	Pete Retzlaff (TE) at Giants (L)	133 (6, 1)	11/13/55	Bill Stribling vs. Browns (W)	123 (6, 2)
9/26/65	Timmy Brown (RB) vs. Giants (L)	106 (8, 0)	11/6/55	Pete Pihos at Redskins (L)	119 (8, 1)
9/19/65	Timmy Brown (RB) vs. Cardinals (W)	129 (7, 1)	12/12/54	Pete Pihos vs. Giants (W)	119 (8, 1)
12/13/64	Pete Retzlaff (TE) at Cardinals (L)	106 (6, 1)	11/28/54	Jerry Williams (RB) vs. Redskins (W)	163 (6, 1)
11/29/64	Pete Retzlaff (TE) at Browns (L)	100 (5, 1)	11/7/54	Dom Moselle (RB) vs. Cardinals (W)	100 (7, 1)
11/8/64	Pete Retzlaff (TE) at Rams (L)	105 (6, 0)	10/23/54	Pete Pihos at Steelers (L)	111 (7, 1)
10/25/64	Bill Mack at Steelers (W)	104 (3, 1)	10/17/54	Pete Pihos at Redskins (W)	132 (9, 3)
10/4/64	Timmy Brown (RB) vs. Steelers (W)	110 (2, 2)	10/3/54	Jerry Williams (RB) at Cardinals (W)	166 (5, 1)
	Brown also 16-116-0TDs rushing		10/3/54	Bobby Walston at Cardinals (W)	110 (5, 3)
9/20/64	Pete Retzlaff (TE) vs. 49ers (L)	121 (8, 1)	11/21/53	Pete Pihos vs. Cardinals (W)	113 (7, 0)
9/13/64	Pete Retzlaff (TE) vs. Giants (W)	139 (6, 1)	11/15/53	Pete Pihos vs. Colts (W)	118 (7, 1)
10/13/63	Tommy McDonald at Redskins (W)	139 (8, 2)	11/15/53	Bobby Walston vs. Colts (W)	110 (7, 0)
10/6/63	Pete Retzlaff (TE) vs. Cowboys (W)	107 (4, 0)	11/8/53	Bobby Walston vs. Giants (W)	176 (8, 2)
9/15/63	Tommy McDonald vs. Steelers (T)	179 (7, 2)	11/8/53	Pete Pihos vs. Giants (W)	145 (7, 2)
12/16/62	Tommy McDonald at Cardinals (L)	162 (4, 3)	10/25/53	Pete Pihos at Cardinals (W)	156 (8, 1)
12/16/62	Timmy Brown (RB) at Cardinals (L)	199 (5, 2)	10/10/53	Bobby Walston at Browns (L)	110 (4, 0)
12/9/62	Pete Retzlaff (TE) vs. Steelers (L)	122 (7, 2)	12/7/52	Bud Grant vs. Dallas Texans (W)	203 (11, 2)
12/2/62	Pete Retzlaff (TE) at Redskins (W)	135 (8, 1)	11/30/52	Bud Grant at Cardinals (L)	186 (8, 1)
11/25/62	Tommy McDonald vs. Cowboys (W)	108 (3, 1)	11/23/52	Bobby Walston at Browns (W)	121 (4, 1)
	Pete Retzlaff (TE) vs. Cowboys (W)	113 (4, 0)	10/12/52	Bud Grant vs. Steelers (W)	111 (5, 1)
10/28/62	, <u>.</u>	174 (5, 1)	9/28/52	Bud Grant at Steelers (W)	135 (4, 1)
10/21/62	Howard Cassady vs. Redskins (L)	133 (8, 2)	10/21/51	Bobby Walston* at Giants (L)	118 (6, 2)
10/14/62	Tommy McDonald at Cowboys (L)	131 (7, 0)	10/22/50	Jack Ferrante at Steelers (W)	118 (5, 0)
9/30/62	Tommy McDonald vs. Browns (W)	140 (6, 1)	10/15/50	Jack Ferrante at Colts (W)	103 (6, 0)
9/23/62	Timmy Brown (RB) vs. Giants (L)	160 (9, 1)	10/7/50	Jack Ferrante vs. Rams (W)	101 (4, 2)
9/16/62	Pete Retzlaff (TE) vs. Cardinals (L)	126 (4, 0)	11/13/49	Clyde Scott* (RB) at Redskins (W)	127 (4, 1)
12/17/61	Pete Retzlaff at Lions (W)	105 (9, 1)	12/12/48	Jack Ferrante vs. Lions (W)	184 (7, 3)
12/10/61	Tommy McDonald vs. Giants (L)	237 (7, 2)	11/28/48	Pete Pihos vs. Steelers (W)	112 (7, 1)
11/26/61	Tommy McDonald vs. Cowboys (W)	131 (5, 3)	11/7/48	Pete Pihos at Giants (W)	128 (5, 2)
11/5/61	Tommy McDonald vs. Bears (W)	109 (6, 1)	12/14/47	Pete Pihos* vs. Packers (W)	108 (4, 1)
10/29/61	Tommy McDonald at Redskins (W)	141 (7, 1)	11/11/45	Jack Ferrante vs. Giants (W)	135 (5, 2)
10/29/61	Pete Retzlaff at Redskins (W)	125 (7, 2)	10/28/45	Jack Ferrante vs. Browns (W)	101 (5,1)

\* - denotes rookie

<u>Date</u>	Player/Opponent/Result	<u>Yds (Rec, TD)</u>
12/5/43	Tony Bova vs. Packers (L)	106 (3, 2)
11/1/42	Fred Meyer* at Redskins (L)	119 (4, 0)
12/1/40	Don Looney* at Redskins (L)	180 (14, 0)
10/26/40	Lester McDonald vs. Brook. Dodg. (L)	102 (6, 0)
9/22/40	Don Looney* at Rams (L)	129 (8, 2)
9/15/40	Don Looney* at Packers (L)	115 (8, 1)
11/19/39	Herschel Ramsey at Bears (L)	131 (8, 1)
9/11/38	Joe Carter vs. Redskins (L)	116 (6, 2)
11/14/37	Joe Carter at Packers (L)	139 (6, 1)

\* - denotes rookie

<u>Underline</u> - denotes playoff game

M	OST 100-YARD RECEIVING GAMES, Career
1.	Pete Retzlaff
2.	Harold Carmichael
	Mike Quick
4.	DeSean Jackson
5. 6.	Tommy McDonald
6. 7.	Fred Barnett         15           Jeremy Maclin         14
1.	Pete Pihos
9.	Ben Hawkins
	Harold Jackson
	*includes playoff games
	OST 150-YARD RECEIVING GAMES, Career
1.	DeSean Jackson
2.	Jeremy Maclin
4.	Tommy McDonald5Ben Hawkins4
4.	Fred Barnett
M	OST 200-YARD RECEIVING GAMES, Career
<b>M</b> ( 1.	DST 200-YARD RECEIVING GAMES, Career
	DeSean Jackson
	DeSean Jackson1Kevin Curtis1Pete Retzlaff1
	DeSean Jackson1Kevin Curtis1Pete Retzlaff1Tommy McDonald1
	DeSean Jackson1Kevin Curtis1Pete Retzlaff1
1.	DeSean Jackson1Kevin Curtis1Pete Retzlaff1Tommy McDonald1Bud Grant1
1.	DeSean Jackson         1           Kevin Curtis         1           Pete Retzlaff         1           Tommy McDonald         1           Bud Grant         1           OST 100-YARD RECEIVING GAMES, Season
1. <b>M</b> (	DeSean Jackson
1. <b>M</b> ( 1.	DeSean Jackson       1         Kevin Curtis       1         Pete Retzlaff       1         Tommy McDonald       1         Bud Grant       1 <b>OST 100-YARD RECEIVING GAMES, Season</b> Terrell Owens (2004)       7         Irving Fryar (1997)       6
1. <b>M</b> ( 1.	DeSean Jackson
1. M( 1. 2.	DeSean Jackson       1         Kevin Curtis       1         Pete Retzlaff       1         Tommy McDonald       1         Bud Grant       1 <b>OST 100-YARD RECEIVING GAMES, Season</b> Terrell Owens (2004)       7         Irving Fryar (1997)       6         Mike Quick (1983)       6
1. 1. 2. 4.	DeSean Jackson       1         Kevin Curtis       1         Pete Retzlaff       1         Tommy McDonald       1         Bud Grant       1 <b>OST 100-YARD RECEIVING GAMES, Season</b> Terrell Owens (2004)       7         Irving Fryar (1997)       6         Mike Quick (1983)       6         (nine times) last by DeSean Jackson (2013)       5         *regular season only
1. 1. 2. 4.	DeSean Jackson       1         Kevin Curtis       1         Pete Retzlaff       1         Tommy McDonald       1         Bud Grant       1 <b>OST 100-YARD RECEIVING GAMES, Season</b> Terrell Owens (2004)       7         Irving Fryar (1997)       6         Mike Quick (1983)       6         (nine times) last by DeSean Jackson (2013)       5         *regular season only
1. 1. 2. 4.	DeSean Jackson       1         Kevin Curtis       1         Pete Retzlaff       1         Tommy McDonald       1         Bud Grant       1         OST 100-YARD RECEIVING GAMES, Season         Terrell Owens (2004)       7         Irving Fryar (1997)       6         Mike Quick (1983)       6         (nine times) last by DeSean Jackson (2013)       5         *regular season only       5
1. 1. 2. 4.	DeSean Jackson       1         Kevin Curtis       1         Pete Retzlaff       1         Tommy McDonald       1         Bud Grant       1 <b>OST 100-YARD RECEIVING GAMES, Season</b> Terrell Owens (2004)       7         Irving Fryar (1997)       6         Mike Quick (1983)       6         (nine times) last by DeSean Jackson (2013)       5         *regular season only <b>ONSECUTIVE 100-YD RECEIVING GAMES PLAYER (YEAR) GAMES</b> Terrell Owens (2004)       5
1. 1. 2. 4.	DeSean Jackson       1         Kevin Curtis       1         Pete Retzlaff       1         Tommy McDonald       1         Bud Grant       1         OST 100-YARD RECEIVING GAMES, Season         Terrell Owens (2004)       7         Irving Fryar (1997)       6         Mike Quick (1983)       6         (nine times) last by DeSean Jackson (2013)       5         *regular season only       5

4. (seven times) last by Irving Fryar (1996).....3

# ALL-TIME MULTI-SACK PERFORMANCES

Date	<u> Player/Opponent/Result</u>	Sacks	11/19/06	Trent Cole vs. Titans (L)	1.5
	Fletcher Cox vs. Redskins (L)	1.5	10/8/06	Darwin Walker vs. Cowboys (W)	3.0
9/25/16	Fletcher Cox vs. Steelers (W)	2.0	10/8/06	Darren Howard vs. Cowboys (W)	2.0
12/26/15	Fletcher Cox vs. Redskins (L)	2.0	9/17/06	Jevon Kearse vs. Giants (L)	2.5
12/6/15	Brandon Graham at Patriots (W)	2.0	9/17/06	Trent Cole vs. Giants (L)	2.0
12/6/15		2.0	9/17/06	Mike Patterson vs. Giants (L)	1.5
	Vinny Curry at Lions (L)	2.0	9/10/06	Trent Cole at Texans (W)	2.0
	Brandon Graham at Cobwoys (W)	2.0	11/20/05	Jevon Kearse at Giants (L)	2.5
	Fletcher Cox vs. Saints (W)	3.0	11/20/05	Trent Cole* at Giants (L)	2.0
	Connor Barwin vs. Titans (W)	2.0	11/14/05	Trent Cole* vs. Cowboys (L)	2.0
	Trent Cole vs. Titans (W)	2.0	9/12/05	Brian Dawkins at Falcons (L)	1.5
	Brandon Graham vs. Panthers (W) Connor Barwin vs. Panthers (W)	1.5 3.5	9/12/05 1/23/05	Darwin Walker at Falcons (L) <u>Derrick Burgess vs. Falcons (W)</u>	1.5 2.0
	Vinny Curry vs. Giants (W)	2.0	12/5/04	Corey Simon vs. Packers (W)	2.0
	Connor Barwin vs. Giants (W)	3.0	12/5/04	Darwin Walker vs. Packers (W)	2.0
	Connor Barwin vs. Rams (W)	2.0	11/28/04	Corey Simon at Giants (W)	2.0
	Trent Cole vs. Bears (W)	3.0	11/7/04	Sam Rayburn at Steelers (L)	2.0
	Mychal Kendricks vs. Bears (W)	2.0	10/31/04	Jevon Kearse vs. Ravens (W)	2.0
	Brandon Graham vs. Cardinals (W)	2.0	9/26/04	Jevon Kearse at Lions (W)	3.0
	Trent Cole vs. Cardinals (W)	2.0	11/16/03	Darwin Walker vs. Giants (W)	1.5
11/17/13	Trent Cole vs. Redskins (W)	2.0	12/21/02	N.D. Kalu at Cowboys (W)	2.0
12/13/12	Brandon Graham vs. Bengals (L)	2.5	12/8/02	Brandon Whiting at Seahawks (W)	2.0
12/13/12	Fletcher Cox* vs. Bengals (L)	1.5	12/1/02	N.D. Kalu vs. Rams (W)	3.0
	Brandon Graham at Cowboys (L)	1.5	12/1/02	Hugh Douglas vs. Rams (W)	2.0
9/23/12	Jason Babin at Cardinals (L)	1.5	11/3/02	Hugh Douglas at Bears (W)	2.0
	Jason Babin vs. Jets (W)	3.0	10/20/02		2.0
	Jason Babin at Dolphins (W)	3.0	12/9/01	Derrick Burgess at Chargers (W)	2.0
	Trent Cole at Dolphins (W)	3.0	11/29/01	Corey Simon at Chiefs (W)	2.0
12/1/11	Jason Babin at Seahawks (L)	2.0	11/25/01	Corey Simon vs. Redskins (L)	2.0
10/30/11	Jason Babin vs. Cowboys (W)	2.0	11/18/01	Troy Vincent at Cowboys (W)	1.5
10/2/11	Jason Babin vs. 49ers (L)	3.0	11/11/01	Hugh Douglas vs. Vikings (W)	2.5
9/18/11 9/11/11	Cullen Jenkins at Falcons (L) Jason Babin at Rams (W)	2.0 2.0	11/4/01 9/23/01	Hugh Douglas vs. Cardinals (W)	2.0 2.0
	Trent Cole at Bears (L)	2.0	12/31/00	Brandon Whiting at Seahawks (W) <u>Hugh Douglas vs. Buccaneers (W)</u>	2.0
	Trent Cole vs. Falcons (W)	2.0	11/19/00	Brian Dawkins vs. Cardinals (W)	2.0
9/26/10	Trent Cole at Jaguars (W)	2.0	11/19/00	Jeremiah Trotter vs. Cardinals (W)	2.0
9/26/10	Trevor Laws at Jaguars (W)	2.0	11/19/00		1.5
9/12/10	Juqua Parker vs. Packers (L)	2.0	11/5/00	Brandon Whiting vs. Cowboys (W)	1.5
	Trent Cole vs. 49ers (W)	2.0	10/22/00	Hugh Douglas vs. Bears (W)	1.5
12/13/09		2.0	10/8/00	Hugh Douglas vs. Redskins (L)	2.0
10/26/09	Trent Cole at Redskins (W)	2.0	9/24/00	Corey Simon at Saints (W)	2.0
9/13/09	Darren Howard at Panthers (W)	2.0	9/17/00	Hugh Douglas at Packers (L)	2.5
12/28/08	Chris Clemons vs. Cowboys (W)	2.0	9/3/00	Hugh Douglas at Cowboys (W)	2.0
11/16/08	Trent Cole at Bengals (T)	2.0	1/2/00	Tyrone Williams vs. Rams (W)	2.0
11/16/08	Darren Howard at Bengals (T)	2.0	12/19/99	Mike Mamula vs. Patriots (W)	3.0
11/2/08	Darren Howard at Seahawks (W)	1.5	10/31/99	Greg Jefferson vs. Giants (L)	1.5
9/21/08	Juqua Parker vs. Steelers (W)	2.5	11/22/98	Bill Johnson at Giants (L)	1.5
9/21/08	Darren Howard vs. Steelers (W)	2.0	11/15/98	Hugh Douglas at Redskins (L)	1.5
9/21/08	Omar Gaither vs. Steelers (W)	1.5	11/8/98	Hugh Douglas vs. Lions (W)	2.5
12/9/07	Trent Cole vs. Giants (L)	2.0	10/18/98	Hugh Douglas at Chargers (L)	4.5
10/28/07	Trent Cole at Vikings (W)	2.0	10/11/98	Hollis Thomas vs. Redskins (W)	2.0 1 5
9/23/07 9/23/07	Trent Cole vs. Lions (W) Brodrick Bunkley vs. Lions (W)	3.5	10/11/98	Hugh Douglas vs. Redskins (W) Al Wallace vs. Redskins (W)	1.5 1.5
9/23/07 9/23/07	Juqua Parker vs. Lions (W)	2.0 2.0	10/11/98 12/14/97	Greg Jefferson at Falcons (L)	1.5 2.0
9/23/07 9/9/07	Trent Cole at Packers (L)	2.0 1.5	12/14/97	Hollis Thomas at Cardinals (L)	2.0
1/13/07	Darwin Walker at Saints (L)	2.0	10/26/97	Rhett Hall vs. Cowboys (W)	3.5
12/31/06	Matt McCoy vs. Falcons (W)	2.0	10/26/97	William Thomas vs. Cowboys (W)	2.0
12/31/06	Juqua Parker vs. Falcons (W)	2.0	9/15/97	Bobby Taylor at Cowboys (L)	2.0
, ., .,		2.5	Ι .,,	, - <u>,</u> ,,-,-,-,-,-,-,-,-,-,-,-,-,-,-,-,	2.0

\* - denotes rookie

# ALL-TIME MULTI-SACK PERFORMANCES

Data	Player/Oppaget/Pacult	Sacks	10/15/00	lossie Small va Vikinga (W)	2.0
<u>Date</u> 9/1/96	<u>Player/Opponent/Result</u> Mike Mamula at Redskins (W)	<u>Sacks</u> 2.0	10/15/90 9/30/90	Jessie Small vs. Vikings (W) Reggie White vs. Colts (L)	2.0
12/17/95		2.0	9/16/90	Mike Pitts vs. Phoenix Cardinals (L)	2.0
12/10/95		1.5	9/16/90	Reggie White vs. Phoenix Cardinals (L)	2.0
12/3/95	William Fuller at Seahawks (L)	2.0	12/18/89	Jerome Brown at Saints (L)	2.0
12/3/95	Kevin Johnson at Seahawks (L)	2.0	10/29/89	Clyde Simmons at Broncos (W)	3.5
12/3/93		3.0	10/29/89	,	3.5 1.5
	Andy Harmon vs. Giants (W)	2.0	10/22/89	Seth Joyner vs. LA Raiders (W)	2.0
	William Fuller vs. Rams (W)	2.0	10/15/89	Jerome Brown at Phoenix Cardinals (W)	2.0
			10/13/87		
10/29/95 10/15/95	Andy Harmon vs. Rams (W) Andy Harmon at Giants (W)	2.0 2.0	9/24/89	Reggie White vs. Giants (W)	2.0 2.5
				Reggie White vs. 49ers (L) Mike Pitts vs. 49ers (L)	
10/15/95	Kevin Johnson at Giants (W)	2.0	9/24/89		2.0
10/8/95 10/1/95	Andy Harmon vs. Redskins (W)	3.0 2.0	9/24/89 9/17/89	Clyde Simmons vs. 49ers (L)	2.0
	Mike Mamula at Saints (W)			Jerome Brown at Redskins (W)	2.0
12/18/94		2.0	9/10/89	Clyde Simmons vs. Seahawks (W)	2.0
12/4/94	William Fuller at Cowboys (L)	1.5	12/18/88	Reggie White at Cowboys (W)	2.0
11/6/94	Andy Harmon vs. Cardinals (W)	2.0	12/10/88	Reggie White at Phoenix Cardinals (W)	2.0
10/24/94		2.0	11/27/88	Clyde Simmons vs. Phoenix Cardinals (W)	2.5
9/18/94	Bill Romanowski vs. Packers (W)	1.5	11/6/88	Reggie White vs. LA Rams (W)	2.0
9/12/94	William Fuller vs. Bears (W)	2.0	10/30/88	Reggie White vs. Falcons (L)	2.0
1/3/94	Andy Harmon vs. 49ers (W)	3.0	10/10/88	Reggie White vs. Giants (W)	2.5
12/26/93		2.0	10/2/88	Clyde Simmons vs. Oilers (W)	2.0
12/6/93	Andy Harmon at Cowboys (L)	2.5	9/25/88	Reggie White at Vikings (L)	4.0
11/28/93		2.0	12/27/87		2.0
10/31/93		2.0	12/20/87	55	2.0
9/19/93	Clyde Simmons vs. Redskins (W)	2.0	12/6/87	Reggie White at Giants (L)	2.0
12/27/92		1.5	11/29/87		2.0
12/13/92		2.0	11/29/87		2.0
12/13/92		2.0	11/22/87		2.0
12/6/92	Andy Harmon vs. Vikings (W)	2.5	11/15/87	Reggie White vs. Giants (L)	3.0
11/29/92		2.0	11/1/87	Jerome Brown at St. Louis Rams (W)	2.0
11/22/92		3.5	11/1/87	Reggie White at St. Louis Rams (W)	2.0
11/22/92		3.0	10/25/87	Reggie White vs. Cowboys (W)	2.5
11/8/92	Clyde Simmons vs. LA Raiders (W)	1.5	10/18/87		2.5
11/8/92	Reggie White vs. LA Raiders (W)	1.5	10/18/87		1.5
10/11/92	Clyde Simmons at Chiefs (L)	2.0	9/20/87	Clyde Simmons vs. Saints (W)	1.5
10/5/92	Reggie White vs. Cowboys (W)	2.0	9/20/87	Reggie White vs. Saints (W)	1.5
9/20/92	Clyde Simmons vs. Broncos (W)	1.5	12/14/86		3.0
9/13/92	Clyde Simmons at Phoenix Cardinals (W)	3.0	12/7/86	Reggie White vs. St. Louis Rams (T)	2.0
12/22/91	Reggie White vs. Redskins (W)	2.0	11/30/86	Reggie White at LA Raiders (W)	4.0
12/8/91	Clyde Simmons at Giants (W)	2.0	11/23/86	Ken Clarke at Seahawks (L)	2.0
12/2/91	Seth Joyner at Oilers (W)	2.0	11/9/86	Greg Brown vs. Giants (L)	2.0
11/17/91	Clyde Simmons vs. Bengals (W)	2.0	11/2/86	Reggie White at St. Louis Rams (L)	4.0
11/17/91	Reggie White vs. Bengals (W)	2.0	10/5/86	Garry Cobb at Falcons (W)	4.0
11/4/91	Clyde Simmons vs. Giants (W)	1.5	9/7/86	Ken Clarke at Redskins (L)	2.0
11/4/91	Reggie White vs. Giants (W)	1.5	12/22/85	Garry Cobb at Vikings (W)	2.0
10/6/91	Wes Hopkins at Buccaneers (L)	2.0	12/22/85	Reggie White at Vikings (W)	2.0
9/22/91	Clyde Simmons vs. Steelers (W)	2.0	12/22/85	Reggie Wilkes at Vikings (W)	2.0
9/15/91	Clyde Simmons at Cowboys (W)	4.5	12/8/85	Ray Ellis vs. Redskins (L)	2.0
9/15/91	Jerome Brown at Cowboys (W)	2.5	11/17/85	Reggie White at St. Louis Rams (W)	3.0
9/15/91	Mike Golic at Cowboys (W)	2.0	11/10/85	Ken Clarke vs. Falcons (W)	2.0
9/1/91	Reggie White at Packers (W)	3.0	11/10/85	Reggie White vs. Falcons (W)	2.0
12/29/90	Seth Joyner at Phoenix Cardinals (W)	2.0	10/13/85	Greg Brown vs. St. Louis Rams (W)	3.0 1.5
12/16/90	Clyde Simmons vs. Packers (W)	1.5 1 5	10/6/85	Greg Brown at Saints (L)	1.5
12/16/90	Reggie White vs. Packers (W)	1.5	10/6/85	Ken Clarke at Saints (L)	1.5
11/18/90	Clyde Simmons at Falcons (W)	2.0	9/29/85	Reggie White vs. Giants (L)	2.5
11/12/90	Reggie White vs. Redskins (W)	2.0	9/29/85	Ken Clarke vs. Giants (L)	1.5
11/4/90	Seth Joyner vs. Patriots (W)	2.0	12/16/84	Greg Brown at Falcons (L)	4.0

\* - denotes rookie

# ALL-TIME MULTI-SACK PERFORMANCES

Date	Player/Opponent/Result	Sacks
12/16/84	Ken Clarke at Falcons (L)	2.0
12/16/84	Byron Darby at Falcons (L)	2.0
12/9/84	Byron Darby vs. Patriots (W)	1.5
12/9/84	Dennis Harrison vs. Patriots (W)	1.5
12/2/84	Greg Brown vs. Cowboys (L)	1.5
11/25/84	Dennis Harrison at St. Louis Rams (L)	1.5
11/4/84	Ken Clarke at Lions (T)	3.0
10/21/84	Dennis Harrison vs. Giants (W)	2.0
10/21/84	Greg Brown vs. Giants (W)	1.5
10/14/84	Ken Clarke vs. Colts (W)	2.0
10/14/84	Dennis Harrison vs. Colts (W)	2.0
9/30/84	Greg Brown at Redskins (L)	2.0
12/18/83	Greg Brown at St. Louis Rams (L)	2.5
11/20/83	Greg Brown vs. Giants (L)	2.0
11/13/83	Dennis Harrison at Bears (L)	3.0
10/9/83	Dennis Harrison at Giants (W)	2.0
10/2/83	Dennis Harrison at Falcons (W)	3.0
9/25/83	Carl Hairston at St. Louis Rams (L)	2.0
9/25/83	Joel Williams at St. Louis Rams (L)	1.5
12/26/82	Greg Brown at Cowboys (W)	2.0
12/26/82	Dennis Harrison at Cowboys (W)	1.5
12/19/82	Carl Hairston vs. Oilers (W)	2.0
12/11/82	Dennis Harrison at Giants (L)	2.0
12/5/82	Dennis Harrison vs. St. Louis Rams (L)	2.0
11/28/82	Dennis Harrison at Redskins (L)	2.0

\* - denotes rookie

<u>Underline</u> - denotes playoff game

## MOST MULTI-SACK GAMES, Career

1.	Reggie White
2.	Clyde Simmons
3.	Trent Cole
4.	Hugh Douglas 13
5.	Dennis Harrison 11
	*includes plavoff games

# MOST MULTI-SACK GAMES, Season

1	Reggie White (1987)
2.	Clyde Simmons (1992) 7
3.	Jason Babin (2011)
	Reggie White (1988) 6
5.	Hugh Douglas (2000) 5
	Clyde Simmons (1991) 5
	*regular season only

# MOST 3-SACK GAMES, Career

1.	Reggie White
2.	Clyde Simmons 4
3.	Trent Cole
	Jason Babin
5.	<b>Connor Barwin</b> , four other players tied with 2
	*includes playoffs

# **MOST 3-SACK GAMES, Season**

1.	Jason Babin (2011)
	Reggie White (1986)
3.	Connor Barwin (2014) 2
	Dennis Harrison (1983) 2
	Clyde Simmons (1992) 2
	*regular season only

# MOST CONSECUTIVE MULTI-SACK GAMES

1.	Reggie White (1987) 4
2.	Jason Babin (2011) 3
	William Fuller (1995) 3
	Andy Harmon (1995) 3
	Dennis Harrison (1982)
	Reggie White (1986) 3

# **MULTI-INTERCEPTION PERFORMANCES SINCE 1960**

Date	Player/Opponent/Result	<u>INTs</u>	12/12/71 Leroy Keyes vs. St. Louis Rams (W)
1/1/17	Jordan Hicks (LB) vs. Cowboys (W)	2	11/21/71 Bill Bradley at St. Louis Rams (W)
12/22/16	• •	2	11/7/71 Bill Bradley at Redskins (T)
9/9/12	Dominique Rodgers-Cromartie at Browns (W)	2	10/31/71 Bill Bradley vs. Broncos (W)
9/9/12	Kurt Coleman at Browns (W)	2	9/26/71 Bill Bradley vs. Cowboys (L)
10/16/11		3	11/8/70 Adrian Young vs. Dolphins (W)
11/21/10	Asante Samuel vs. Giants (W)	2	12/21/69 Joe Scarpati at 49ers (L)
11/15/10		2	10/13/69 Nate Ramsey at Baltimore Colts (L)
11/7/10	Asante Samuel vs. Colts (W)	2	11/17/68 Al Nelson at Giants (L)
11/29/09		2	10/29/67 Ron Medved vs. Cowboys (W)
10/11/09	Asante Samuel vs. Buccaneers (W)	2	10/23/66 Joe Scarpati at Giants (W)
9/13/09	Sheldon Brown at Panthers (W)	2	9/18/66 Joe Scarpati vs. Falcons (W)
10/8/06	Lito Sheppard vs. Cowboys (W)	2	12/12/65 Jim Nettles at Steelers (W)
10/2/05	Sheldon Brown at Chiefs (W)	2	12/12/65 Joe Scarpati at Steelers (W)
10/17/04	Lito Sheppard vs. Panthers (W)	2	11/28/65 Nate Ramsey at St. Louis Rams (W)
12/8/02	Bobby Taylor at Seahawks (W)	2	11/28/65 Al Nelson at St. Louis Rams (W)
1/12/02	Damon Moore vs. Buccaneers (W)	2	12/13/64 Nate Ramsey at St. Louis Rams (L)
12/16/01		2	12/1/63 Dave Lloyd at Steelers (T)
9/24/00	Troy Vincent at Saints (W)	2	10/13/63 Don Burroughs at Redskins (W)
	Troy Vincent vs. Patriots (W)	2	12/9/62 Ben Scotti vs. Steelers (L)
12/14/96		2	10/6/62 Don Burroughs at Steelers (L)
9/22/96	William Thomas at Falcons (W)	2	12/3/61 Don Burroughs at Steelers (W)
	William Thomas vs. Cardinals (W)	2	12/3/61 Chuck Bednarik at Steelers (W)
	William Thomas at Giants (W)	2	11/27/60 Don Burroughs vs. Giants (W)
	Eric Allen vs. Saints (W)	2	10/16/60 Gene Johnson vs. Lions (W)
	Mark McMillian at Giants (L)	2	10/9/60 Don Burroughs vs. St. Louis Rams (W)
1/3/93	<u>Eric Allen at Saints (W)</u>	2	9/30/60 Chuck Weber at Cowboys (W)
11/8/92	Eric Allen vs. LA Raiders (W)	2	
11/17/91		2	* - denotes rookie
9/15/91	Rich Miano at Cowboys (W)	2	<u>Underline</u> - denotes playoff game
12/23/90		2	
12/18/88	Wes Hopkins at Cowboys (W)	2	MOST MULTI-INT GAMES, Career
11/20/88	Terry Hoage at Giants (W)	2	1. Bill Bradley
9/4/88	Terry Hoage at Buccaneers (W)	2	2. Don Burroughs
9/20/87	Elbert Foules vs. Saints (W)	2	Herman Edwards
12/21/86	, .	2	4. Asante Samuel, Eric Allen
9/14/86	Andre Waters at Bears (L)	2	Wes Hopkins, Joe Scarpati
	Wes Hopkins vs. Cowboys (W)	2	*includes playoff games
12/2/84	Wes Hopkins vs. Cowboys (L)	2	includes playon games
	Roynell Young vs. Oilers (W)	2	
	Herman Edwards vs. St. Louis Rams (W)	2	MOST MULTI-INT GAMES, Season
9/17/81	Brenard Wilson at Bills (W)	2	1. Bill Bradley (1971)
1/3/81	<u>Herman Edwards vs. Vikings (W)</u>	2	2. eight times, last by Asante Samuel (2010) 2
1/3/81	Roynell Young vs. Vikings (W)	2	*regular season only
9/22/80	Herman Edwards vs. Giants (W)	2	
11/4/79	Herman Edwards vs. Browns (L)	2	MOST 3-INT GAMES, Career
10/14/79	Randy Logan at St. Louis Rams (W)	2	1. Kurt Coleman
12/17/78	Herman Edwards vs. Giants (W)	2	Don Burroughs
9/17/78	Deac Sanders at Saints (W)	2	Jim Nettles
12/4/77	Randy Logan at Cowboys (L)	2	Nate Ramsey 1
11/6/77	Deac Sanders vs. Saints (W)	2	Joe Scarpati 1
10/9/77	Deac Sanders at Giants (W)	2	Chuck Weber 1
12/21/75	Frank LeMaster at Redskins (W)	2	*includes playoffs
12/21/75	Artimus Parker at Redskins (W)	2	
11/30/75	Bill Bergey vs. 49ers (W)	2	CONSECUTIVE MULTI-INT GAMES
10/5/75	Bill Bradley vs. Redskins (W)	2	1. Bill Bradley (1971) 2
11/5/72	Bill Bradley vs. St. Louis Rams (T)	2	
10/8/72	Bill Bradley at Redskins (L)	2	

# ALL-TIME INTERCEPTION RETURNS FOR TDS

<u>Date</u>	<u>Player/Opponent/Result</u>	<u>Yards</u>	12/21/75	Joe Lavender at Redskins (W)	36
	Malcolm Jenkins vs. Giants (W)	34	9/29/74	Joe Lavender vs. Baltimore Colts (W)	37
	Leodis McKelvin vs. Redskins (L)	29	12/9/73	John Outlaw vs. Jets (W)	45
	Malcolm Jenkins at Redskins (L)	64	12/19/71	Al Nelson at Giants (W)	19
12/6/15 11/8/15	Malcolm Jenkins at Patriots (W)	99 67	10/19/69 10/13/69	Bill Bradley* at Cowboys (L) Nate Ramsey at Baltimore Colts (L)	56 26
	Jordan Hicks* at Cowboys (W) Nolan Carroll vs. Giants (W)	17	9/21/69	Joe Scarpati vs. Browns (L)	34
11/10/14		34	12/10/67	Joe Scarpati at Cowboys (L)	67
9/28/14	Malcolm Jenkins at 49ers (L)	53	10/8/67	Don Hultz at Falcons (W)	16
12/22/13		54	11/20/66	Jim Nettles at 49ers (W)	34
11/13/11		20	12/12/65	Jim Nettles* at Steelers (W)	56
11/15/10	Dimitri Patterson at Redskins (W)	40	12/12/65	George Tarasovic at Steelers (W)	40
12/6/09	Sheldon Brown at Falcons (W)	83	12/12/65	Maxie Baughan at Steelers (W)	33
10/26/09	•	9	12/6/64	Joe Scarpati* vs. Cowboys (W)	24
1/4/09	Asante Samuel at Vikings (W)	44	10/25/64		94
12/15/08 10/12/08		50 55	11/10/63 10/13/57		87 65
	Juqua Parker at 49ers (W) Trent Cole at Giants (W)	19	10/13/57	Jimmy Harris* at Browns (L) Jerry Norton vs. Giants (L)	99
12/10/06	Michael Lewis at Redskins (W)	84	10/14/56		28
11/12/06	Sheldon Brown vs. Redskins (W)	70	11/13/55	Bibbles Bawel vs. Browns (W)	40
10/8/06	Lito Sheppard vs. Cowboys (W)	102	10/15/55		42
10/2/05	Sheldon Brown at Chiefs (W)	40	12/12/54		69
11/15/04	Lito Sheppard at Cowboys (W)	101	11/15/53	Chuck Bednarik vs. Baltimore Colts (W)	26
10/17/04	Lito Sheppard vs. Panthers (W)	64	12/14/52	Mike Jarmoluk at Redskins (L)	45
10/5/03	ND Kalu vs. Redskins (W)	15	12/7/52	Vic Sears vs. Dallas Texans (W)	9
1/11/03	Bobby Taylor vs. Falcons (W)	39	11/2/52	Russ Craft at Packers (L)	32
12/21/02		80	10/29/50	Joe Muha vs. Redskins (W)	19
12/1/02 1/12/02	Bobby Taylor vs Rams (W)	23 59	10/22/50 9/24/50	Norm Willey* at Steelers (W)	41
1/12/02	<u>Damon Moore vs. Buccaneers (W)</u> Jeremiah Trotter at Cowboys (W)	59	9/24/50 12/4/49	Frank Reagan at Chicago Cardinals (W) Joe Muha at Giants (W)	46 (lateral) 28
11/18/01	William Hampton at Cowboys (W)	33	11/20/49	Pat McHugh vs. NY Bulldogs (W)	20
11/19/00	Mike Caldwell vs. Cardinals (W)	26	11/10/46	Gil Steinke at Giants (L)	52
9/3/00	Jeremiah Trotter at Cowboys (W)	27	12/3/44	Vic Lindskog* vs. Brooklyn Tigers (W)	65
1/2/00	Mike Mamula vs. Rams (W)	41	11/26/44		35
1/2/00	Al Harris vs. Rams (W)	17	11/19/44	Jack Hinkle at Redskins (W)	50
11/21/99	Brandon Whiting vs. Colts (L)	22	11/7/43	Larry Cabrelli vs. Redskins (T)	24
10/24/99	Brian Dawkins at Dolphins (L)	67	10/31/43	Ben Kish vs. Chicago Cardinals (W)	86
10/3/99	Bobby Taylor at Giants (L)	18	9/16/38	Jay Arnold at Pittsburgh Pirates (W)	22
12/7/97 11/3/96	Brian Dawkins vs. Giants (L)	64 00 (lataral)	10/10/37	Maurice Harper* at Redskins (W) Swede Hanson vs. Cincinnati Reds (W)	20 N/A
12/30/95	Troy Vincent at Cowboys (W) William Thomas vs. Lions (W)	90 (lateral) 30	11/6/34 11/26/33	Lee Woodruff vs. Cincinnati Reds (W)	55
12/30/95	Barry Wilburn vs. Lions (W)	24	11/20/00		00
9/10/95	William Thomas at Cardinals (W)	37	* - denote	es rookie	
12/24/94	Mike Zordich at Bengals (L)	18	Underline	<u>e</u> - denotes playoff game	
10/30/94	Greg Jackson at Redskins (W)	55			
12/26/93	Eric Allen vs. Saints (W)	33	MOC	TINT TDe Career (includes play	
12/26/93	Eric Allen vs. Saints (W)	25		T INT-TDs, Career (includes play	
10/3/93 9/19/93	Eric Allen at Jets (W) Eric Allen vs. Redskins (W)	94 29		ic Allen	
1/3/93	Eric Allen at Saints (W)	18		neldon Brown, Asante Samuel, Lito Sheppa	
12/6/92	Seth Joyner vs. Vikings (W)	24		ylor, Joe Scarpati	
11/22/92		43		, I	
12/22/91	Otis Smith vs. Washington (W)	74	MOS	T INT-TDs, Season (regular seaso	on only)
12/23/90	Eric Allen vs. Cowboys (W)	35	1. Er	ric Allen (1993)	4
11/25/90	Byron Evans vs. Giants (W)	23		alcolm Jenkins (2016), Lito Sheppard (2004	
11/12/90	William Frizzell vs. Redskins (W)	30		yner (1992), Bibbles Bawel (1955)	
12/3/89	Clyde Simmons at Giants (W)	60			
9/10/89	Eric Everett vs. Seahawks (W)	30	MOS	T INT-TDs, Game	
10/27/85	•	24	1. Er	ric Allen (12/26/93 vs. N0)	2
9/29/85 12/19/82	Herman Edwards vs. Giants (L) Richard Blackmore vs. Oilers (W)	3 20			
	Frank LeMaster vs. Giants (W)	20	CON	SECUTIVE GAMES WITH AN INT-T	D
10/15/78	John Sanders vs. Washington (W)	19		ric Allen (1993)	
	Frank LeMaster at Redskins (W)	89			
			1		

# ALL-TIME FUMBLE RECOVERIES FOR TDS

Date	Player/Opponent/Result	Yards	10/4/59 Chuck Weber vs. Giants (W)	0
1/3/16	Walter Thurmond at Giants (W)	83		0
10/5/14	Cedric Thornton vs. Rams (W)	0		0
9/7/14	Fletcher Cox vs. Jaguars (W)	17	12/7/52 Ebert Van Buren vs. Dallas Texans (W)	0
10/27/13	Najee Goode vs. Giants (L)	2	11/16/52 Pete Pihos vs. Chicago Cardinals (W) 11	2
12/18/11	Juqua Parker vs. Jets (W)	47	11/9/52 Mike Jarmoluk vs. Redskins (W) 1	6
11/7/11	Brian Rolle vs. Bears (L)	22	11/4/51 Gerry Cowhig at Steelers (W) 2	
9/11/11	Juqua Parker at Rams (W)	56		2
10/10/10	Quintin Mikell at 49ers (W)	52	11/6/49 Russ Craft vs. LA Rams (W) 2	1
12/13/09	Sheldon Brown at Giants (W)	60	10/31/48 Bosh Pritchard at Steelers (W) 18	8
9/13/09	Victor Abiamiri at Panthers (W)	2		2
12/28/08	Joselio Hanson vs. Cowboys (W)	96		0
12/28/08		73		0
9/15/08	Chris Gocong at Cowboys (L)	0		2
12/30/07	Kevin Curtis vs. Bills (W)	0	11/1/42 Rupert Pate at Redskins (L) 55	
12/23/07	Kevin Curtis at Saints (W)	0	9/20/42 Vic Sears at Cleveland Rams (L) 2	
9/24/06	Mike Patterson at 49ers (W)	98	9/15/40 Don Looney* at Packers (L) 4/	
10/9/05	Sheldon Brown at Cowboys (L)	80	10/15/39 Theodore Schmitt at Giants (L) 63	
1/16/05	<u>Freddie Mitchell vs. Vikings (W)</u>	0	9/25/38 Bob Pylman* vs. Giants (W) 8	
12/15/02		44	9/25/38 Joe Carter vs. Giants (W) 9/	
12/9/01	Brian Dawkins vs. Chargers (W)	49	9/16/38 Jay Arnold at Pittsburgh Pirates (W) 11	
9/30/01	Damon Moore vs. Cowboys (W)	10	10/31/37Joe Pilconis at Pittsburgh Pirates (L)23	2
9/15/97	William Thomas at Cowboys (L)	37		
12/22/96		4	* - denotes rookie	
10/13/96		23	<u>Underline</u> - denotes playoff game	
9/30/96	Rhett Hall vs. Cowboys (L)	32		
12/24/95	Jerome Henderson at Bears (L)	0	MOST FR-TDs, Career	
10/29/95	Kevin Johnson vs. St. Louis Rams (W)	37	1. Seth Joyner	
10/15/95		58	2. 8 players, last by Juqua Parker	
9/24/95	Greg Jackson at Raiders (L)	45	*includes playoff games	
1/3/94	Byron Evans at 49ers (W)	30	MOST FR-TDs, Season	
9/13/92	Reggie White at Phoenix Cardinals (W)	37	1. Kevin Curtis (2007) 2	
11/24/91	Seth Joyner at Phoenix Cardinals (W)	34	Seth Joyner (1991) 2	
11/24/91	Clyde Simmons at Phoenix Cardinals (W)	0	Juqua Parker (2011)	
10/6/91 11/12/90	Seth Joyner at Buccaneers (L)	0 18	*regular season only	
12/3/89	Clyde Simmons vs. Redskins (W) Andre Waters at Giants (W)	3	<b>CONSECUTIVE GAMES WITH A FR-TD</b>	
11/20/88	Cris Carter at Giants (W)	0	1. Kevin Curtis (2007) 2	
9/20/87	Seth Joyner vs. Saints (W)	18		
9/13/87	Reggie White at Redskins (L)	70		
12/15/85	Dave Little at Chargers (L)	70 0		
12/26/82	Greg Brown at Cowboys (W)	0		
10/11/81	Frank LeMaster at Saints (W)	47		
9/27/81	Greg Brown* vs. Redskins (W)	47 7		
11/16/80	Jerry Robinson at Redskins (W)	, 59		
11/19/78	Herman Edwards at Giants (W)	26		
12/1/74	Will Wynn vs. Packers (W)	87		
10/6/74	Bill Dunstan at Chargers (W)	46		
9/23/74	Joe Lavender vs. Cowboys (W)	96		
11/4/73	Will Wynn* vs. Patriots (W)	24		
11/21/71	Steve Smith at St. Louis Cardinals (W)	5		
11/21/71	Ben Hawkins at St. Louis Cardinals (W)	5		
11/15/70		21		
12/18/66		60		
10/10/65		62		
11/22/64		0		
11/27/60	J.D. Smith vs. Giants (W)	0		
11/20/60	Jimmy Carr at Giants (W)	38		
12/13/59	Don Owens vs. Browns (L)	3		
11/22/59	Jerry Huth vs. LA Rams (W)	0		
			'	

# ALL-TIME KICK RETURNS FOR TDS

PUNT RETURNS FOR TOUCHDOWNS			KICKOFF RETURNS FOR TOUCHDOWNS			
<u>Date</u>	te <u>Player/Opponent/Result</u> <u>Yards</u> <u>Date</u>			<u> Player/Opponent/Result</u>	<u>Yards</u>	
12/2/12	Damaris Johnson* at Cowboys (L)	98	11/23/14	Josh Huff* vs. Titans (W)	107	
9/27/15	Darren Sproles at Jets (W)	89	9/17/61	Timmy Brown vs. Browns (W)	105	
11/22/92	Vai Sikahema at Giants (W)	87	10/7/50	Russ Craft vs. LA Rams (W)	103	
9/13/09	DeSean Jackson at Panthers (W)	85	9/21/14	Chris Polk vs. Redskins (W)	102	
10/19/03	Brian Westbrook at Giants (W)	84	11/13/38	Dave Smukler at Brooklyn Dodgers (L)	100	
12/6/15	Darren Sproles at Patriots (W)	83	11/23/08	Quintin Demps* at Ravens (L)	100	
9/28/14	Darren Sproles at 49ers (L)	82	9/22/63	Timmy Brown vs. Cardinals (L)	100	
12/21/03	Brian Westbrook vs. 49ers (L)	81	12/2/62	Timmy Brown at Redskins (W)	99	
10/4/59	Tommy McDonald vs. Giants (W)	81	12/11/77	Wilbert Montgomery* vs. Giants (W)	99	
10/25/42	Ernie Steele* at Bears (L)	80 (lateral)	10/23/16	Josh Huff vs. Vikings (W)	98	
12/21/47	<u>Bosh Pritchard at Steelers (W)</u>	79	9/22/68	Alvin Haymond vs. Giants (L)	98	
11/25/02	Brian Mitchell at 49ers (W)	76	12/2/45	Steve Van Buren at Giants (L)	98	
11/30/86	Greg Garrity at LA Raiders (W)	76	11/1/42	Bosh Pritchard* at Redskins (L)	97	
12/13/09	DeSean Jackson at Giants (W)	72	9/22/96	Derrick Witherspoon at Falcons (W)	97	
9/24/00	Brian Mitchell at Saints (W)	72	11/12/44	Steve Van Buren* vs. Giants (T)	97	
10/30/49	Clyde Scott* at Steelers (W)	70	9/24/55	Jerry Norton vs. Giants (W)	96	
11/23/47	Pat McHugh* at Boston Yanks (L)	69	11/24/96	Derrick Witherspoon at Cardinals (L)	95	
10/5/08	DeSean Jackson* vs. Redskins (L)	68	9/28/47	Steve Van Buren vs. Redskins (W)	95	
11/6/66	Aaron Martin vs. Cowboys (W)	67	11/4/01	Brian Mitchell at Cardinals (W)	94	
12/3/61	Timmy Brown at Steelers (W)	66	12/24/94	Herschel Walker at Bengals (L)	94	
11/10/14	Darren Sproles vs. Panthers (W)	65	11/6/66	Timmy Brown vs. Cowboys (W)	93	
12/19/10	DeSean Jackson at Giants (W)	65	12/2/79	Billy Campfield vs. Lions (W)	92	
12/19/65	Bob Shann* vs. Lions (L)	63	11/6/66	Timmy Brown vs. Cowboys (W)	90	
10/11/59	Art Powell* vs. Steelers (W)	58	11/14/99	Allen Rossum vs. Redskins (W)	89	
9/3/78	Wally Henry vs. LA Rams (L)	57	11/18/84	Andre Waters* vs. Redskins (W)	89	
11/9/52	Don Stevens* vs. Redskins (W)	56	10/1/00	Brian Mitchell vs. Falcons (W)	89	
10/31/48	Bosh Pritchard at Steelers (W)	55	10/16/16	Wendell Smallwood* at Redskins (L)	86	
10/22/44	Steve Van Buren* vs. Boston Yanks (W)	55	12/17/95	Derrick Witherspoon vs. Cardinals (W)	86	
10/6/68	Alvin Haymond at Redskins (L)	54	11/2/97	Willie Clark at Cardinals (L)	39	
10/26/52	Bibbles Bawel* at Giants (W)	52				
12/8/46	Steve Van Buren at Boston Yanks (W)	50	* - denote	es rookie		
12/4/49	Frank Reagan at Giants (W)	41				
11/2/47	Pete Pihos* at Redskins (W)	26				
10/18/36	Stumpy Thomason at Boston Redskins (L)	15				
¥ I .						
* - denote			1			
Underline	<u>e</u> - denotes playoff game					

# **BLOCKED PUNT RETURNS FOR TOUCHDOWNS**

Date	Player/Opponent/Result	<u>Yards</u>
12/6/15	Najee Goode at Patriots (W)	24
12/28/14	Trey Burton* at Giants (W)	27
10/5/14	Chris Maragos vs. Rams (W)	10
9/28/14	Brad Smith at 49ers (L)	0
11/22/92	Ken Rose at Giants (W)	3
9/2/84	Rich Kraynak at Giants (L)	8
10/31/71	Bill Hobbs vs. Broncos (W)	0
12/20/70	Mike Dirks vs. Steelers (W)	0
11/12/67	Jim Nettles at LA Rams (L)	0
12/18/49	<u>Leo Skladany* at LA Rams (W)</u>	2
11/3/46	Augie Lio vs. Giants (W)	0

\* - denotes rookie

<u>Underline</u> - denotes playoff game

# MISSED FIELD GOAL RETURNS FOR TOUCHDOWNS

<u>Date</u>	<u>Player/Opponent/Result</u>	<u>Yards</u>
9/26/71	Al Nelson vs. Cowboys (L)	101
12/11/66	Al Nelson vs. Browns (W)	100
9/16/62	Timmy Brown vs. St. Louis Cardinals (L)	99

# **BLOCKED FIELD GOAL RETURNS FOR TOUCHDOWNS**

Date	<u>Player/Opponent/Result</u>	<u>Yards</u>
10/23/05	Matt Ware vs. Chargers (W)	65
11/20/88	Clyde Simmons at Giants (W)	15

# **BEST PERFORMANCES VS. EAGLES**



# SCORING

### Most Touchdowns Scored

- 5 James Stewart, Jaguars (10/12/97 at Jax.) (all rushing)
- 4 Joseph Addai, Colts (11/26/06 at Ind.); Larry Brown, Redskins (12/16/73 at Was.); Ron Johnson, Giants (10/2/72 at Phi.); MacArthur Lane, Cardinals (10/18/70 at Phi.); John David Crow, Cardinals (12/16/62 at StL); Jim Taylor, Packers (11/11/62 at Phi.); Jim Brown, Browns (11/19/61 at Cle.)

## **Most Field Goals**

5 (7 times) last by Josh Brown, Giants (10/27/13 at Phi., 5 att) and Al Del Greco, Titans (12/3/00 at Phi., 5 att)

### Longest Field Goal

- 62 Matt Bryant, Buccaneers (10/22/06 at TB)
- 56 Justin Tucker, Ravens (9/16/12 at Phi.)
- 56 Mason Crosby, Packers (9/12/10 at Phi.)
- 56 Morten Andersen, Saints (12/26/93 at Phi.)
- 55 (2 times) last by Martin Gramatica (12/23/07 at NO)

# RUSHING

### Most Rushing Attempts

43 Butch Woolfolk, Giants (11/20/83 at Phi.)

### Most Yards Rushing

- 237 Emmitt Smith, Cowboys (10/31/93 at Phi.) 30 att.
- 237 Jim Brown, Browns (11/19/61 at Cle.) 34 att.
- 235 Doug Martin, Buccaneers (11/22/15 vs. TB) 27 att.
- 223 Jim Brown, Browns (11/3/63 at Phi.) 28 att.
- 221 Gerald Riggs, Redskins (9/17/89 at Was.) 29 att.

### Most Touchdowns Rushing

5 James Stewart, Jaguars (10/12/97 at Jax.)
4 Joseph Addai, Colts (11/26/06 at Ind.); Jim Taylor, Packers (11/11/62 at Phi.); Jim Brown, Browns (11/19/61 at Cle.)

### Longest Run From Scrimmage

- 87t John Henry Johnson, Steelers (12/11/60 at Pit.)
- 85t Reggie Brooks, Redskins (9/19/93 at Phi.)
- 84t Herschel Walker, Cowboys (12/14/86 at Dal.)
- 84 Doug Martin, Buccaneers (11/22/15 vs. TB)

# PASSING

### Most Passes Attempted

- 63 Eli Manning, Giants (12/22/16 at Phi.)
- 58 Ryan Fitzpatrick, Jets (9/27/15 at NYJ)
- 56 Tom Brady, Patriots (12/6/15 at NE)
- 56 Fran Tarkenton, Vikings (12/3/78 at Min.)
- 54 (2 times) last by Tom Brady, Patriots (11/25/07 at NE)

### Most Passes Completed

- 38 Eli Manning, Giants (12/22/16 at Phi.)
- 37 Daunte Culpepper, Vikings (9/20/04 at Phi.)
- 36 Philip Rivers, Chargers (9/15/13 at Phi.)
- 35 Ryan Fitzpatrick, Jets (9/27/15 at NYJ)
- 34 (2 times) last by Tom Brady, Patriots (11/25/07 at NE)

### Most Yards Gained Passing

- 446 Jon Kitna, Lions (9/23/07 at Phi.)
- 429 Eli Manning, Giants (9/28/14 at NYG)
- 428 Joe Montana, 49ers (9/24/89 at Phi.)
- 427 Kirk Cousins, Redskins (9/21/14 at Phi.)
- 419 Philip Rivers, Chargers (9/15/13 at Phi.)

### Most Touchdown Passes

5 Matthew Stafford, Lions (11/26/15 at Det.); Jameis Winston, Buccaneers (11/22/15 vs. TB); Eli Manning, Giants (12/30/12 at NYG); Joe Montana, 49ers (9/24/89 at Phi.); Craig Morton, Cowboys (10/19/69 at Dal.); Don Meredith, Cowboys (10/9/66 at Dal.); Don Meredith, Cowboys (9/29/68 at Phi.); Sonny Jurgensen, Redskins (10/11/64 at Was.); Sammy Baugh, Redskins (9/28/47 at Phi.); Frank Filchock, Redskins (10/8/44 at Phi.)

#### Longest Pass Play

- 96 Bill Kilmer to Walter Roberts, Saints (11/19/67 at Phi.)
- 93t Neil Lomax to Ernie Jones, Cardinals (12/10/88 at Pho.)
- 91t Jon Kitna to Roy Williams, Lions (9/23/07 at Phi.)
- 90t Seneca Wallace to Koren Robinson (11/2/08 at Sea.)
- 90t Virgil Carter to Speedy Thomas, Bengals (9/19/71 at Cin.)

# RECEIVING

- Most Passes Caught 13 Wes Welker, Patriots (11/25/07 at NE)
  - 13 Terrell Owens, 49ers (11/25/02 at SF)
  - 12 (7 times) last by Antonio Brown (9/25/16 vs. Pit.)

#### **Most Yards Gained Receiving**

- 225 Kenny Britt, Titans (10/24/10 at Ten.) 7 rec.
- 213 Tony Hill, Cowboys (11/12/79 at Dal.) 7 rec.
- 212 Hugh Taylor, Redskins (9/28/47 at Phi.) 8 rec.
- 204 Roy Williams, Lions (9/23/07 at Phi.) 9 rec.
- 193 Jessie Hester, Raiders (11/30/86 at LA) 4 rec.
- Most Touchdown Passes Caught 3 (17 times) last by Calvin Johnson, Lions (11/26/15 at Det.)

# INTERCEPTIONS

### Most Interceptions

- 3 (14 times) last by Lofa Tatupu, Seahawks (12/2/07 at Phi.) Longest Interception Return
- 107t Ed Reed, Ravens (11/23/08 at Bal.)
- 100t Mike Gaechter, Cowboys (10/14/62 at Dal.)
- 99t Patrick Robinson, Saints (11/5/12 at NO)
- 98 Brandon McDonald (12/15/08 vs. Cle.)
- 97t Darren Sharper, Saints (9/20/09 at Phi.)

## **MISCELLANEOUS**

### Most Punts

- 14 Sammy Baugh, Redskins (11/5/39 at Was.)
- Longest Punt
  - 85 Sammy Baugh, Redskins (12/1/40 at Was.)
  - 80 Parker Hall, Cleveland Rams (12/3/39 at Phi.)

## Longest Kickoff Return

- 105t Trindon Holliday, Broncos (9/29/13 at Den.)
- 104t Buddy Young, Colts (11/15/53 at Phi.)
- 103t George Hoey, Cardinals (11/21/71 at StL)
- 102t Larry Jones, Redskins (11/24/74 at Was.)
- 101t Wallace Francis, Bills (10/7/73 at Buf.)
- 101t Amos March, Cowboys (10/14/62 at Dal.)

### Longest Punt Return

- 90t Adam Jones, Titans (11/19/06 at Phi.)
- 90t Jacquez Green, Redskins (9/16/02 at Was.)
- 88t Andre Coleman, Chargers (9/17/95 at Phi.)
- 88t George Grosvenor, Cardinals (11/8/36 at Chi.)
- 87t Ted Ginn Jr., Dolphins (11/18/07 at Phi.)
- 86t Johnny Roland, Cardinals (10/2/66 at Phi.)

#### Longest Fumble Return

- 93t James Sanders, Cardinals (9/23/12 at Arz.)
- 74t Bull Karcis, Giants (10/16/38 at NYG)
- 69t DeMarcus Ware, Cowboys (10/8/06 at Phi.)

65t Willie Teal, Vikings (12/1/85 at Phi.)

Longest Return With Intercepted Lateral

64 Ray Edwards, Falcons (9/18/11 at Atl.)

93t Dick Poillon, Redskins (11/21/48 at Phi.)

# SINGLE-SEASON TEAM RECORDS

SCORING **Most Points Scored** 474 (2014, 16 games) 442 (2013, 16 games) 439 (2010, 16 games) 429 (2009, 16 games) 416 (2008, 16 games) Fewest Scored 51 (1936, 12 games) 60 (1935, 11 games) 77 (1933, 9 games) Most Allowed 444 (2012, 16 games) 430 (2015, 16 games) 409 (1967, 14 games) 400 (2014, 16 games) 393 (1973, 14 games) Fewest Allowed 85 (1934, 11 games) 131 (1944, 10 games) 133 (1945, 10 games) TOUCHDOWNS Most Scored 54 (2014, 16 games) 53 (2013, 16 games) 50 (1948, 12 games) 49 (3x - 2010, 16 games) Fewest Scored 6 (1936, 12 games) Most Allowed 52 (2012, 16 games) 52 (1967, 14 games) 50 (2015, 16 games) 48 (2014, 16 games) Fewest Allowed 10 (1934, 11 games) 17 (1950, 12 games) 17 (1949, 12 games) 18 (1945, 10 games) Most by Rushing 25 (1949, 12 games) 25 (1945, 10 games) 23 (2003, 16 games) Most by Passing 34 (1990, 16 games) 34 (1961, 14 games) 33 (1954, 12 games) 32 (2013, 16 games) 32 (2004, 16 games) KICKING Most Field Goals Made 35 (2016, 16 games) 33 (2008, 16 games) 32 (2014, 16 games) 32 (2010, 16 games) 32 (2009, 16 games) Most PATs Made 54 (2014, 16 games) 50 (1948, 12 games) 48 (2006, 16 games) 48 (1980, 16 games) 47 (2x - 2010, 16 games)

RUSHING Most Attempts 632 (1949, 12 games) 587 (1978, 16 games) 581 (1950, 12 games) **Most Yards Gained** 2,607 (1949, 12 games) 2,566 (2013, 16 games) 2,556 (1990, 16 games) 2,509 (1981, 16 games) 2,456 (1978, 16 games) PASSING Most Attempts 623 (2015, 16 games) 621 (2014, 16 games) 620 (2005, 16 games) 618 (2012, 16 games) 609 (2016, 16 games) **Most Completions** 405 (2015, 16 games) 384 (2014, 16 games) 380 (2016, 16 games) 367 (2012, 16 games) 362 (2008, 16 games) Most Yards Gained (Gross) 4,581 (2014, 16 games) 4,406 (2013, 16 games) 4,380 (2009, 16 games) 4,341 (2015, 16 games) 4,309 (2006, 16 games) TOTAL NET YARDS Most Gained 6,676 (2013, 16 games) 6,386 (2011, 16 games) 6,348 (2014, 16 games) 6,230 (2010, 16 games) 6,103 (2006, 16 games) **FIRST DOWNS** Most First Downs 356 (2014, 16 games) 356 (2011, 16 games) 355 (2013, 16 games) 339 (2015, 16 games) 333 (2016, 16 games) Most by Rushing 157 (1981, 16 games) 143 (1978, 16 games) 143 (1949, 12 games) 142 (1950, 12 games) 138 (1992, 16 games) Most by Passing 218 (2014, 16 games) 204 (2008, 16 games) 203 (1997, 16 games) 197 (2013, 16 games) 197 (2011, 16 games) Most by Penalty 41 (2003, 16 games) 36 (2015, 16 games) 34 (1988, 16 games) 32 (1998, 16 games) 31 (2012, 16 games)

#### **FUMBLES** Most Opponents' Fumbles Recovered 27 (1987, 15 games) 26 (1989, 16 games) 25 (1971, 14 games) 22 (1991, 16 games) 22 (2002, 16 games) 22 (1954, 12 games) **INTERCEPTIONS** Most Thrown 36 (1936, 12 games) 34 (1933, 9 games) 31 (1963, 14 games) 31 (1962, 14 games) 31 (1953, 12 games) Most Intercepted 33 (1944, 10 games) 32 (1988, 16 games) 31 (1950, 12 games) 30 (1960, 12 games) 30 (1989, 16 games) PENALTIES **Most Penalties** 138 (1994, 16 games) 134 (2005, 16 games) 129 (2010, 16 games) 124 (2004, 16 games) 120 (1990, 16 games) Most Yards Penalized 1,130 (2005, 16 games) 1,107 (1994, 16 games) 1,101 (2010, 16 games) 995 (2014, 16 games) 983 (2006, 16 games) **QUARTERBACK SACKS** Most Sacks Made 62 (1989, 16 games) 60 (1984, 16 games) 57 (1987, 15 games) 56 (2002, 16 games) 55 (1992, 16 games) 55 (1991, 16 games) Most Sacks Allowed 104 (1986, 16 games) 72 (1987, 15 games) 64 (1997, 16 games) 64 (1992, 16 games) 60 (1984, 16 games) Fewest Sacks Allowed 22 (1981, 16 games) 23 (2008, 16 games) 23 (1970, 14 games) 26 (1971, 14 games) 26 (1968, 14 games)

Best Season, win percentage 1949 Won 11, Lost 1 (.917) Best Season, win total 2004 13 wins, 3 losses Worst Season 1936 Won 1, Lost 11 (.083) Longest Winning Streak 9 (10/19/03 - 12/15/03) 9 (9/30/60 - 12/4/60) Longest Winning Streak at Home 13 (12/14/47 - 12/11/49) Longest Losing Streak at Home 10 (10/14/12 - 10/27/13) Longest Winning Streak on Road 9 (10/19/03 - 10/24/04) 9 (11/12/00 - 12/16/01) Longest Losing Streak on Road 12 (12/14/97 - 10/3/99) 12 (10/15/39 - 12/1/40) Longest Losing Streak 14 (9/20/36 - 9/21/37) Most Consecutive Wins - Start of Season 7 in 2004 Most Consecutive Wins - End of Season 8 in 1949 (Reg. Season) Most Consecutive Losses - Start of Season 11 in 1968 Most Consecutive Losses - End of Season 11 in 1936 **Total Shutouts by Eagles** 36 last vs. NYG, 10/12/14 Most Shutouts in a Season 4 in 1934 and 1948 **Most Consecutive Games Scored** Points 120 (11/18/62 - 10/3/71) Most Consecutive Games Scored Touchdown 92 (10/2/77 - 10/16/83) Largest Comeback Victory 28-24 vs. Chicago Cardinals at Metropolitan Stadium, October 25, 1959 (came back from 24-0 deficit in 3rd atr.) 28-24 vs. Washington Redskins at Griffith Stadium, October 27, 1946 (came back from 24-0 deficit at halftimel Largest Comeback vs. Eagles 28-23 vs. Minnesota Vikings at Veterans Stadium, December 1, 1985 (came back from 23-0 deficit in 4th qtr.)



SCORING	Most Allowed in 1st Half
Most Scored	42 at Cowboys, 10/19/1969
64 vs. Cincinnati Reds, 11/6/34	38 at Giants, 11/26/1972
59 at Washington Redskins, 11/15/10	35 (six times) last at Giants, 12/30/2012
-	Most Scored Both Teams 1st Half
56 vs. Detroit Lions, 9/23/07	63 vs. Lions, 9/23/2007, (E-42, D-21)
56 at Chicago Cardinals, 10/25/53	59 at Redskins, 11/15/2010, (E-45, R-14)
56 vs. Los Angeles Rams, 10/7/50	59 at St. Louis Cardinals, 12/16/1962, (E-28, C-31)
Most Allowed	57 at St. Louis Cardinals, 12/10/1/02, (E-20, C-31) 57 at St. Louis Cardinals, 12/13/1964, (E-27, C-30)
62 at Giants, 11/26/72	54 at Cowboys, 9/15/2008, (E-30, D-24)
56 at Cowboys, 10/9/66	Most Scored in 3rd Quarter
56 at Giants, 10/15/33	21 vs. Steelers, 9/25/16
Most, Both Teams	
87 Eagles 59, Redskins 28, (at Was.) 11/15/10	21 at Raiders, 11/3/13
87 Eagles 45, Redskins 42, (at Phil.) 9/28/47	21 at Falcons, 9/18/11
86 Eagles, 44, Bengals 42, (at Phil.) 11/30/97	21 vs. Redskins, 11/12/1990
Fewest, Both Teams	21 vs. Patriots, 11/4/1973
0 Eagles 0, Brooklyn Dodgers 0, (at Phil.), 10/1/39	21 at Redskins, 12/3/1967
Most, Both Teams — One Quarter	21 vs. Chi. Cardinals (at Minneapolis), 10/25/1959
47 Eagles 20, Cardinals 27, (at StL), 12/13/64	21 vs. NY Giants, 10/4/1959
Most Scored in 1st Quarter	21 vs. Redskins, 11/28/1954
28 at Redskins, 11/15/2010	21 vs. NY Bulldogs, 11/20/1949
27 at Steelers, 12/12/1965	Most Allowed in 3rd Quarter
26 vs. Cincinnati Reds, 11/6/1934	28 vs. Redskins, 10/1/1955
24 at Falcons, 10/8/1967	23 at Giants, 10/21/1951
Most Allowed in 1st Quarter	Most Scored Both Teams 3rd Quarter
28 at Broncos, 10/4/1998	42 vs. Redskins, 10/1/1955, (E-14, R-28)
28 at Cowboys, 10/19/1969	35 at Redskins, 12/3/1967, (E-21, R-14)
24 at Bills, 12/2/1990	34 at Redskins, 11/1/1942, (E-14, R-20)
21 (eight times) last at Broncos, 9/29/13	Most Scored in 4th Quarter
Most Scored Both Teams in 1st Quarter	28 at NY Giants, 12/19/2010
35 at Saints, 12/23/2007, (E-21, NO-14)	28 vs. Lions, 12/8/2013
35 at Cowboys, 10/19/1969, (E-7, C-28)	26 at Saints, 1/3/1993
28 (four times) last at Redskins, 11/15/2010 (E-28, R-0)	24 vs. Baltimore Colts, 11/15/1953
Most Scored in 2nd Quarter	23 at 49ers, 10/12/2008
31 vs. Lions, 12/30/1995	Most Allowed in 4th Quarter
28 vs. Panthers, 9/13/09	28 vs. 49ers, 9/24/1989
28 vs. Packers, 12/5/2004	28 vs. Vikings, 12/1/1985
	28 vs. Chicago Cardinals, 12/7/1947
28 at Cowboys, 11/15/2004	28 vs. Bears, 11/30/1941
28 vs. Saints, 11/19/1967	Most Scored Both Teams 4th Quarter
Most Allowed in 2nd Quarter	42 vs. Chicago Cardinals, 12/7/1947, (E-14, C-28)
28 vs. Bears, 10/4/1987	38 vs. 49ers, 9/24/1989, (E-10, S-28)
28 vs. St. Louis Cardinals, 10/18/1970	
28 vs. Packers, 11/11/1962	37 at Arizona Cardinals, 11/24/1996, (E-17, A-20)
28 at Bears, 10/17/1943	35 (four times) last at Giants, 12/19/2010 (E-28, G-7)
Most Total Both Teams in 2nd Quarter	Most Scored in 2nd Half
47 at St. Louis Cardinals, 12/13/1964, (E-20, C-27)	35 at NY Giants, 12/19/2010
42 at Cowboys, 11/15/2004, (E-28, D-14)	35 at St. Louis Cardinals, 11/8/1981
42 at Redskins, 11/27/1983, (E-21, W-21)	34 vs. Jaguars, 9/7/2014
38 at St.Louis Cardinals, 12/16/1962, (E-21, C-17)	34 vs. Lions, 12/8/2013
Most Scored in 1st Half	32 (three times) last vs. Falcons, 10/1/2000
45 at Redskins, 11/15/2010	Most Allowed in 2nd Half
42 vs. Lions, 9/23/2007	49 vs. Bears, 11/30/1941
38 vs. Lions, 12/30/1995	42 vs. Chicago Cardinals, 12/7/1947
35 (three times) last vs. Packers 12/5/2004	34 at Oakland Raiders, 10/17/1971

35 (three times) last vs. Packers, 12/5/2004

- 31 (seven times) last at Broncos 9/29/13
- 34 at Oakland Raiders, 10/17/1971



# Most Scored Both Teams 2nd Half

- 56 vs. Chicago Cardinals, 12/7/1947, (E-14, C-42)
- 52 at Vikings, 12/15/2013, (E-21, V-31)
- 52 vs. Redskins, 10/1/1955, (E-21, R-31)
- 50 vs. Lions, 12/30/1995, (E-20, D-30)
- 49 vs. Bears, 11/30/1941, (E-0, B-49) 49 vs. Redskins, 9/28/47, (E-21, R-28)

### Most Decisive Victory

64 Eagles 64, Cincinnati Reds 0, 11/6/34 45 (three times) last vs. Boston Yanks (E-45, Y-0), 11/14/48 Most Decisive Loss

# 56 Giants 56, Eagles 0, 10/15/33

52 Giants 62, Eagles 10, 11/26/72

# TOUCHDOWNS

### Most Scored

- 10 vs. Cincinnati Reds, 11/6/34
- 8 at Redskins, 11/15/10
- 8 vs. Lions, 9/23/07
- 8 at Cardinals, 10/25/53
- 8 vs. Rams, 10/7/50

### Most Allowed

8 (three times) last at Giants, 11/26/72

### Most Scored by Rushing

- 5 at Cowboys, 10/22/61
- 5 vs. Redskins, 10/23/49
- 5 at Redskins, 10/17/48
- 5 vs. Boston Yanks, 12/9/45

### Most Allowed by Rushing

6 Packers, 11/11/62

#### Most by Passing

- 7 at Raiders, 11/3/13
- 7 at Redskins, 10/17/54
- Most Allowed by Passing
  - 5 (12 times) last at Lions, 11/26/15

# KICKING

### Most Field Goals Made

- 6 at Oilers, 11/12/72
- 5 (five times) last vs. Titans, 11/23/14

### Most Field Goals Allowed

5 (seven times) last vs. Giants, 10/27/13

# **TOTAL YARDS**

### **Most Yards Gained**

592 at Redskins, 11/15/10 (332 passing, 260 rushing) 583 vs. 49ers, 9/18/05 (443 passing, 140 rushing) 582 at Browns, 11/7/65 (352 passing, 230 rushing) 575 vs. Redskins, 11/21/48 (199 passing, 376 rushing) 574 vs. Colts, 11/15/81 (339 passing, 235 rushing) **Fewest Yards Gained** 23 at Lions, 9/20/35 54 vs. Packers, 11/11/62 Most Yards Allowed 652 at Cowboys, 10/9/66 (440 passing, 212 rushing)

### **Fewest Yards Allowed**

29 vs. Brooklyn Dodgers, 12/3/44

# FIRST DOWNS

### Most, Total

34 vs. Saints 10/11/15 34 vs. Colts, 11/15/81 33 vs. Vikings, 11/11/01 32 vs. Cardinals, 11/27/08; at Redskins, 9/17/89; at Chicago Cardinals, 10/25/53; and at Redskins, 12/2/51 Most Allowed. Total 37 vs. Packers, 11/11/62 Fewest Allowed, Total 1 at NY Bulldogs, 9/22/49; vs. Brooklyn Dodgers, 10/1/39; at Browns, 12/3/50 2 vs. Brooklyn Dodgers, 11/11/34 Most by Rushing 25 at Redskins, 12/2/51 Most Allowed by Rushing 21 vs. Packers, 11/11/62 and vs. Browns, 12/13/59 Fewest Allowed by Rushing 0 (7 times) last vs. Cardinals, 11/27/08 Most by Passing 24 at Redskins, 9/17/89 22 at Redskins, 12/20/14 22 at Chargers, 11/15/09 22 at Chiefs, 10/2/05 Most Allowed by Passing 22 vs. Chargers, 9/15/13 22 at Cardinals. 12/13/64 21 (3 times) last vs. Rams, 10/5/14 Fewest Allowed by Passing 0 (8 times) last at Browns, 12/3/50 Most by Penalty 8 at Bears, 11/3/02 8 vs. Lions, 12/2/79 Most Allowed by Penalty 6 (seven times) last at Cowboys, 11/8/15 RUSHING Most Attempts 64 at Redskins, 12/2/51 64 at Baltimore Colts, 10/15/50 64 vs. Los Angeles Rams, 11/6/49 64 at Redskins, 11/28/43 Most Attempts Allowed 67 at Lions, 9/20/35 **Most Yards Gained** 

#### 376 vs. Redskins, 11/21/48 **Fewest Yards Gained**

# -36 at Bears, 11/19/39

-23 vs. Lions, 11/17/40

### Most Yards Allowed

- 370 at Lions, 9/20/35
- **Fewest Yards Allowed**
- -33 vs. Brooklyn Dodgers, 10/2/43
- -26 at Boston Yanks, 12/8/46
- 10 vs. Boston Yanks, 10/22/44
- 13 vs. Brooklyn Tigers, 12/3/44
- 14 vs. Redskins, 9/28/47



PASSINGMost Attempts42 at Cardinals, 10/26/1452 at Cardinals, 10/26/1454 at Bears, 11/2/0860 at Bengals, 12/1/1660 at Redskins, 12/1/100Fewest Attempts31 vs. Steelers, 12/1/1661 at Kettis, 12/2/1663 at Alexes, 11/2/50063 at Alexes, 11/2/50164 at Alexes, 11/2/50165 at Wildings, 12/2/78Fewest Attempts Atlowed65 at Wildings, 12/2/7870 ws. Redskins, 12/2/1671 ws. Redskins, 12/2/1672 ws. Redskins, 12/2/1673 at Redskins, 12/2/1774 redskins, 12/2/1775 at Attrings, 12/3/78Fewest Cardinals of Larchi, 11/1/1/2476 wss. Completions77 ws. Redskins, 12/2/1678 at Lexis, 11/2/5/0179 at Redskins, 12/2/1679 ws. Redskins, 12/2/1671 ws. Redskins, 12/2/1671 ws. Redskins, 12/2/1672 ws. Redskins, 12/2/1673 ws. Redskins, 12/2/1674 ws. Redskins, 12/2/1675 ws. Redskins, 12/2/1676 wss. Completions76 wss. Completions77 ws. Redskins, 12/2/1678 ws. Giants, 12/2/2/1679 ws. Redskins, 12/2/2/1679 ws. Redskins, 12/2/2/1679 ws. Redskins, 12/2/2/1670 ws. Giants, 12/2/2/1671 ws. Giants, 12/2/2/1672 ws. Redskins, 11/2/3073 ws. Redskins, 11/2/3074 medskins, 11/2/3074 medskins, 11/2/3075 setters, 11/2/50076 ws. Completions Allowed76 ws. Giants, 11/2/30		
Most Attempts         0         <	PASSING	I Fewest Penalties by Opponent
if 2 at Cardinals, 11/2/10         62 at Bears, 11/2/10         60 at Bengals, 12/2/16         61 ws Trans, 11/19/06         60 at Redshim, 12/1/10         60 at Redshim, 12/1/10         61 ws Trans, 11/19/06         61 ws Trans, 11/19/06         61 ws Teadshim, 12/2/16         62 ws Gatters, 12/2/16         63 at Advers, 11/2/10         64 at Advers, 11/2/10         70 ws Redshim, 12/2/16         64 at Advers, 11/2/10         70 at Rows, 12/2/15         71 at Redshim, 12/2/16         71 at Redshim, 12/2/16         72 ws. Redshim, 12/2/16         73 at Redshim, 12/2/16         74 at Advers, 12/2/16         75 at Attrons, 12/2/20, at Cardinals, 11/8/36         75 at Redshim, 12/2/20/14         75 exest Candinals, 10/2/14         76 evest Candinals, 10/2/14         76 evest Candinals, 10/2/16         77 us, Gathim, 11/2/2/20         78 at Redshim, 12/2/2/16         79 us, Chernatic Advers, 11/2/2/02         79 us, Chernatic Advers		
62       at Bears, 10/2/09         61       vs. Tins, 11/19/06         60       at Beargals, 12/2/16         60       at Beargals, 12/2/16         7       vs. Teaters, 12/1/46         Most Attempts       Most Attempts         31 vs. Streaters, 12/1/46       Most Yards Opponent Penalized         Most Attempts       Most Yards Opponent Penalized         32 vs. Factors, 12/2/16       Tan Washins, 12/2/17         53 at Jets, 12/2/16       Stat Jets, 12/2/16         54 at Penalized, 22/4/; at Cardinals, 11/8/36       Texess Attempts         70 vs. Redskins, 12/2/16       Stat Beals, 12/4/16         54 at Perces, 12/2/16       Stat Station, 12/2/2/16         77 vs. Redskins, 12/2/2/16       Stat Station, 12/2/2/16         78 vs. Redskins, 12/2/2/16       Stat Jets, 17/4/16         79 vs. Redskins, 12/2/2/16       Stat Jets, 17/4/16         70 vs. Redskins, 11/2/30       Stat Jets, 12/2/2/16         79 vs. Redskins, 12/2/2/16       Stat Jets, 12/2/2/16         70 vs. Redskins, 11/2/3/0       Stat Jets, 12/2/2/16         70 vs. Redskins, 11/2/3/0       Stat Jets, 11/2/3/0         84 vs. Giants, 11/2/3/0       Stat Jets, 11/2/3/0         9 vs. Giants, 11/2/3/0       Stat Jets, 11/2/3/0         9 vs. Giants, 11/2/3/0       Sta	•	-
a vs. Trans. 11/19/06         60 at Bengals, 12/4/16         60 at Reskins, 12/1/40         Fewest Attempts         3 vs. Steelers, 12/1/46         Most Attempts Allowed         63 vs Glants, 12/2/16         54 at Vs. Explore         55 at Vkins, 12/2/16         54 at Vkins, 12/2/16         55 at Vkins, 12/2/16         56 at Vkins, 12/2/16         57 at Patriots, 12/2/16         56 at Vkins, 12/2/16         57 at Patriots, 12/2/16         58 at Jets, 9/2/15         57 at Redskins, 12/2/16         58 at Jets, 9/2/16         59 at Kins, 12/2/16         50 at Kins, 12/2/16         50 at Redskins, 12/2/16         51 at Redskins, 12/2/16         52 at Vkings, 9/2/16         53 at Jets, 9/2/1715         54 at Vkings, 9/2/16         55 at Jkings, 9/2/16         56 at Vkings, 9/2/16         56 at Attempts Islawed         57 at Atriots, 11/2/2016         58 vs. Glans, 12/2/2/16         59 vs. Glans, 12/2/2/16         50 at Completions Allowed         51 st Jets, 9/2/15         52 ta Jets, 9/2/15         53 ta Cardinals, 11/2/2/16         54 tat Completions Allowed (gross)		191 at Seahawks, 12/13/92
60       at Benglis, 12//1/6         60       at Benglis, 12//1/6         7       at Benglis, 12//1/6         83       us, Steelers, 12/12/6         84       at Atempts Allowed         83       us, Steelers, 12/12/6         84       at Atempts Allowed         85       at Atempts Allowed         85       at Atempts Allowed         86       at Atempts Allowed         87       at Atempts Allowed         97       at Atempts Allowed         97       at Atempts Allowed         97       at Atempts Allowed         97       at Benglis, 12/2/16         97       at Benglis, 12/2/16         97       at Benglis, 12/2/16         97       at Benglis, 12/2/16         98       vs, Giantals, 10/2/14         Fewest Completions       10         91       at Benglis, 12/2/2/16         97       vs, Redshins, 12/2/2/16         98       vs, Giants, 12/2/2/16         94       vs, Giants, 11/2/2/6 <t< th=""><th></th><th></th></t<>		
60         at Redskins, 121/1/40           7         Fewest Attempts           3         vs. Steelers, 12/1/46           Most Attempts Allowed         7           63         at Agers, 11/25/02           53         at Jets, 97/27/15           54         at Viss, 12/3/20           55         at Viss, 12/3/16           7         at Patriots, 12/4/15           7         at Redskins, 12/26/15           7         at Redskins, 12/26/15           7         at Redskins, 12/26/15           7         at Rodskins, 12/26/15           7         at Redskins, 12/26/15           7         vs. Redskins, 12/26/15           7         at Redskins, 12/26/16           8         at Redskins, 12/26/16           9         vs. Redskins, 12/26/16           36         at Redskins, 10/16/36           6         at Redskins, 10/16/36           9         at Completions Allowed           9         at Completions Allowed           9         at Redskins, 10/		Fewest Yards Penalized
Most Yards Opponent Penalized3 vs. Steelers, 12/1/46Most Attempts Allowed63 vs Giants, 12/22/1663 at 49ers, 11/25/0258 at Jets, 9/27/1559 at Jets, 9/27/1556 at Vikings, 12/3/78Fewest Attempts Allowed0 at Brown, 12/3/501 at NP buldogs, 9/22/49; at Cardinals, 11/8/36Most Completions37 vs. Redskins, 12/26/1536 at All Engles, 12/26/1537 at Redskins, 12/26/1538 at Cardinals, 12/26/1536 at Factors, 9/14/1536 at Factors, 9/14/1537 at Redskins, 12/26/1638 vs. Giants, 12/22/1639 vs. Redskins, 12/26/1739 vs. Redskins, 12/26/1730 vs. Redskins, 12/26/1731 engles 1, Encolupted32 vs. Redskins, 12/26/1634 at Cardinals, 11/8/3635 at Lets, 9/27/1536 at Cardinals, 11/25/0737 vs. Ny Bultdogs, 9/22/4934 (two times) last 2 Hartiots, 11/25/077676767636 at Agers, 11/25/0236 at Jenge Cardinals, 11/8/3646 vs. Siants, 11/8/3647 at Cowboys, 10/7/6647 at Cowboys, 10/7/6647 at Cowboys, 10/7/6648 vs. Siants, 11/8/3649 vs. Sins, 9/28/079 vs. Sins, 11/8/3641 ws. Sins, 11/8/3642 vs. Sins, 11/8/3643 vs. Sins, 11/8/3644 vs. Sins, 11/8/36 <t< th=""><th>-</th><th>0 many times; last vs. Cowboys, 12/28/08</th></t<>	-	0 many times; last vs. Cowboys, 12/28/08
3 vs. Steelers, 12/21/16         Most Attempts Allowed         63 vs. Giants, 12/22/16         7 vs. Reskins, 12/22/16         7 vs. Reskins, 12/22/16         7 vs. Reskins, 12/22/16         7 vs. Reskins, 12/22/16         8 at Jets, 12/22/16         9 at Brown, 12/3/50         1 at NY Buildogs, 9/22/49; at Cardinals, 11/8/36         Most Completions         7 vs. Reskins, 12/22/16         3 at Aers, 11/20/14         7 at Redskins, 12/20/15         7 at Redskins, 12/20/16         8 at Falcons, 9/14/15         8 at Falcons, 9/14/15         9 at Browns, 12/3/50         9 at Redskins, 10/18/36         9 at Redskins, 10/18/36         9 at Redskins, 10/18/36         9 at Redskins, 11/25/07         7 exvest Completions Allowed         9 at Browns, 12/3/50         9 at Boston Redskins, 11/25/07         7 exvest Yards Ponalized, Both Teams         9 at Advers, 11/25/02         3 at Jets, 9/17/15/3         4 Ivo times) last at Patricts, 11/25/07         7 exvest Yards Ponalized, Both Teams         9 at Boston Redskins, 10/18/36         9 at Boston Redskins, 11/8/36         9 at Scalaet S, Pittsburgh Streaders 0 (at Phiil.), 11/17/36         9 at Bo		
Most Attempts Allowed         Fewest Yards Opponent Penalized           3 vs Giants, 12/22/16         0 many times; 1at at Jets, 10/1/407           63 at 49ers, 11/25/02         12 many times; 1at at Jets, 10/1/407           98 at Jets, 9/27/15         5           57 at Partist, 12/22/16         12 many times; 12 at Phil.1, 12/18/05           56 at Vikings, 12/37/80         28 Eagles 19, Louston Oilers 12 lat Phil.1, 12/18/05           7 ws. Redskins, 12/26/15         28 Eagles 11, Brooklyn Dodgers 0 lat Phil.1, 11/10/35           7 ws. Redskins, 12/26/15         1 Eagles 1, Prooklyn Dodgers 0 lat Phil.1, 11/17/34           Most Completions         272 Eagles 17, Shains 101 lat Phil.1, 11/17/34           9 at Redskins, 10/26/14         5 Eagles 5, Pitsburgh Stelers 0 lat Phil.1, 10/2/65           36 at Actionals, 10/26/14         5 Eagles 5, Drooklyn Dodgers 0 lat Phil.1, 10/1/39           9 at Redskins, 10/26/14         5 Eagles 5, Drooklyn Dodgers 0 lat Phil.1, 10/1/35           9 at Redskins, 10/26/14         5 Eagles 5, Drooklyn Dodgers 0 lat Phil.1, 10/1/35           9 at Redskins, 10/26/14         5 Eagles 5, Drooklyn Dodgers 0 lat Phil.1, 10/1/35           9 at Redskins, 10/28/04         5 Eagles 5, Drooklyn Dodgers 0 lat Phil.1, 10/1/35           9 at Redskins, 10/28/04         5 Eagles 5, Drooklyn Dodgers 0 lat Phil.1, 10/1/35           9 at Redskins, 10/28/04         vs. Stelers, 10/28/04		
<ul> <li>63 ws Giants, 12/22/16</li> <li>64 ws Giants, 12/22/16</li> <li>75 at Patriots, 12/3/50</li> <li>76 at Sease Stattempts Allowed</li> <li>76 at Sease Stattempts Allowed (gross)</li> <li>77 at Redskins, 12/22/16</li> <li>78 at Actional Redskins, 11/8/36</li> <li>79 at Redskins, 12/22/16</li> <li>70 at Browns, 12/3/50</li> <li>71 at NY Bulldogs, 12/22/16</li> <li>71 at Redskins, 12/22/16</li> <li>72 Eagles 17, Chicago Cardinals 105 lat Chil, 11/10/35</li> <li>72 Eagles 17, Chicago Cardinals 105 lat Chil, 11/10/35</li> <li>73 at Redskins, 12/22/16</li> <li>74 Redskins, 12/22/16</li> <li>75 at Vikings, 9/22/16</li> <li>75 at Vikings, 9/22/16</li> <li>76 at Scales 17, 12/5007</li> <li>76 at Scales 17, 12/507</li> <li>76 at Completions</li> <li>9 at Brookyn Dodgers 0 lat Phill, 11/1/34</li> <li>70 at Redskins, 11/8/36</li> <li>71 at Brookyn Dodgers 0 lat Phill, 11/1/34</li> <li>72 Eagles 5, Pittsburgh Steelers 0 lat Phill, 11/1/34</li> <li>75 Eagles 5, Brooklyn Dodgers 0 lat Phill, 11/1/34</li> <li>76 at Redskins, 11/8/36</li> <li>9 vs. Nikings, 9/22/16</li> <li>9 vs. Nikings, 9/22/16</li> <li>9 at Brookyn Dodgers 0 lat Phill, 11/1/34</li> <li>76 at Boston Wanks, 12/28/16</li> <li>76 at Boston Wanks, 11/8/36</li> <li>76 at Boston Wanks, 11/8/36</li> <li>76 at Boston Wanks, 11/8/36</li> <li>76 at Boston Redskins, 10/18/36</li> <li>77 at Boston Redskins, 10/18/36</li> <li>78 vs. Nikings, 9/22/49</li> <li>9 at Baston Redskins, 10/18/36</li> <li>79 vs. Okinatl Reds, 11/6/34</li> <li>70 at Boston Redskins, 10/18/36</li> <li>70 at Boston Redskins, 10/18/36</li> <li>71 at Boston Redskins, 10/18/36</li> <li>70 at Brows 11/39/36, and vs. Cincinnati Reds, 11/6/34</li> <li>71 at Boston Redskins, 10/18/36</li> <li>71 at Boston Redskins, 10</li></ul>		Fewest Yards Opponent Penalized
63 at 49ers, 11/25/02Most Penalties, Both Teams58 at Jets, 9/27/1557 at Patriats, 12/6/1556 at Vikings, 12/37/81 Eagles 1, Strokkyn Dodgers 0 (at Phil.), 10/1/390 at Browns, 12/37/81 Eagles 1, Brookkyn Dodgers 0 (at Phil.), 11/1/340 at Browns, 12/26/152 Eagles 1, Brookkyn Dodgers 0 (at Phil.), 11/1/3537 vs. Redskins, 12/26/152 Eagles 1, Brookkyn Dodgers 0 (at Phil.), 11/1/3437 vs. Redskins, 12/26/152 Eagles 1, Brookkyn Dodgers 0 (at Phil.), 11/1/3437 vs. Redskins, 12/26/152 Eagles 5, Pirtsburgh Steleros 0 (at Phil.), 11/1/3436 at Factons, 97/4/152 Eagles 5, Pirtsburgh Steleros 0 (at Phil.), 11/10/3536 at Cardinals, 10/26/145 Eagles 5, Pirtsburgh Steleros 0 (at Phil.), 11/10/350 at Redskins, 10/18/365 Eagles 5, Drooklyn Dodgers 0 (at Phil.), 11/10/350 at Redskins, 10/18/365 Eagles 5, Brooklyn Dodgers 0 (at Phil.), 11/1/1/34Fumest Completions Allowed0 at Browns, 12/27/156 at Redskins, 11/6/340 at Strokyn Dodgers 1/12/366 at Redskins, 11/6/340 vs. Cincinnati Reds, 11/6/346 at Redskins, 11/6/340 vs. Cincinnati Reds, 11/6/346 at Seaters (at Phil.), 12/2/61464 vs. Lines, 9/23/077 vs. Cowboys, 9/26/717 vs. Cowboys, 10/97/67 at Boston Redskins, 10/18/360 at Browns, 12/3750, at NY Bulldogs, 9/22/49, at Cardinals10/27/5610 at Browns, 12/3750, at NY Bulldogs, 9/22/49, at Cardinals10/27/5611/8/36, and vs. Cincinnati Reds, 11/6/349 at Steelers, 12/17/3511/8/36, and vs. Cincinnati Reds, 11/6/349 at Steelers, 12/17/	•	0 many times; last at Jets, 10/14/07
58       at Jets, 9/27/15         57       at Jets, 9/27/15         56       at Vikings, 12/3/78         Fewest Attempts Allowed       at Studies         0       at Brookyn Dodgers 0 (at Phil.), 10//28         7       at Patientians         77       at NY Bulldogs, 9/22/49; at Cardinals, 11/8/36         78       vs. Redskins, 12/26/14         78       vs. Redskins, 12/26/14         78       vs. Redskins, 12/26/14         79       vs. Redskins, 12/26/14         76       extract Strings, 10/26/14         77       fewest Completions         78       extract Strings, 10/27/16         78       extract Strings, 10/27/36         79       vs. Vikings, 9/220/49         70       extract Strings, 10/27/36         71       extract Strings, 10/27/36         72 <th></th> <th>Most Penalties, Both Teams</th>		Most Penalties, Both Teams
57       at Patricts, 12/8/15         56       at Vikings, 12/3/78         Fewest Attempts Attowed       at Statistics, 2014/16         0       at Browns, 12/3/50         1       Tay Buildogs, 9/22/49; at Cardinals, 11/8/36         Most Completions       7 vs. Redskins, 12/26/15         36       at Bengals, 12/4/16         36       at Bengals, 12/4/16         36       at Bengals, 12/4/16         36       at Bengals, 12/26/14         Fewest Completions       5         7       vs. Redskins, 12/20/14         9       at Redskins, 12/26/14         7       vs. Redskins, 12/26/14         7       s. Redskins, 12/26/14         7       s. Redskins, 12/26/14         7       s. Redskins, 12/26/14         7       s. Redskins, 12/26/14         8       vs. Giants, 12/22/16         37       vs. Redskins, 12/27/15         38       vs. Giants, 12/27/15         34       thwo times last at Patricits, 11/25/07         Fewest Completions Allowed       at Redskins, 11/6/55         6       at Beckers, 12/7/36         0       vs. Cincinnati Reds, 11/6/34         Most Committed by Oppopent       6 Giants [at NY], 117/76		31 Eagles 19, Houston Oilers 12 (at Phil.), 10/2/88
56       at Vikings, 12/3/78         Fewest Attempts Allowed       1         0       at Browns, 12/3/50         1       at NY Buildogs, 9/22/49; at Cardinals, 11/8/36         Most Completions       1         37       vs. Redskins, 12/26/15         36       at Bengals, 12/4/16         36       at Bengals, 12/4/16         36       at Falcons, 9/14/15         37       vs. Redskins, 10/26/14         Fewest Completions       5         0       at Redskins, 10/26/14         Fewest Vards Panalized, Both Teams       5         38       vs. Giants, 12/26/16         37       vs. Kings, 9/20/04         38       vs. Giants, 11/25/02         39       at Advers, 11/25/02         30       at Redskins, 11/6/36         0       at Redskins, 11/6/36         0       at Browns, 12/370         Fewest Yards Gained Igross)       0         0       at Browns, 12/3707         Fewest Yards Allowed Igross)       0         0       at Browns, 12/3707         Fewest Yards Allowed Igross)       0         0       at Browns, 12/3707         Fewest Yards Allowed Igross)       0         0 <th></th> <th>28 Eagles 13, St. Louis Rams 15 (at StL), 12/18/05</th>		28 Eagles 13, St. Louis Rams 15 (at StL), 12/18/05
Fewest Attempts Allowed1Eagles 1, Brooklyn Dodgers 0 (at Phil.), 11/1/390at Browns, 12/3/5011at Brokins, 12/26/152237vs. Redskins, 12/26/152236at Bengals, 12/4/1636at Gradinals, 10/26/147vs. Giants, 10/26/147Fewest Campletions0at Redskins, 10/26/147Fewest Campletions0at Redskins, 10/18/368vs. Giants, 12/22/1636at Jesrey, 11/25/0235at Jesrey, 11/25/0236at Jesrey, 11/25/0237vs. Kings, 9/20/040at Browns, 12/3/500at Browns, 12/3/500at Browns, 12/3/500at Browns, 12/3/500at Browns, 12/3/500at Browns, 12/3/500at Browns, 11/8/360at Browns, 11/8/360at Browns, 11/8/360at Browns, 12/3/500at Stoch Redskins, 11/8/360at Browns, 12/3/500at Stoch Redskins, 11/8/360at Browns, 12/3/500at Brows, 12/3/500at Brows, 12/3/500at Brows, 12/3/500at Steelers, 12/2/6511/8/36, and vs. Cincinnati Reds, 11/6/34 <th></th> <th>Fewest Penalties, Both Teams</th>		Fewest Penalties, Both Teams
<ul> <li>a at Browns, 12/3/50</li> <li>a t NY Bulldogs, 9/22/49; at Cardinals, 11/8/36</li> <li>Most Completions</li> <li>a t Redskins, 12/26/15</li> <li>a t Redskins, 12/26/14</li> <li>a t Redskins, 12/26/14</li> <li>a t Redskins, 12/26/14</li> <li>a t Redskins, 12/26/14</li> <li>b at Redskins, 12/26/14</li> <li>c at Redskins, 12/26/14</li> <li>a t Redskins, 12/26/14</li> <li>b at Redskins, 12/26/14</li> <li>c at Redskins, 12/26/14</li> <li>c at Redskins, 12/26/14</li> <li>c at Redskins, 12/26/14</li> <li>d at Redskins, 12/22/16</li> <li>d at Candinals, 11/25/07</li> <li>Fewest Completions Allowed</li> <li>d at After and the dets, 11/25/07</li> <li>Fewest Completions Allowed</li> <li>d at After and the dets, 11/25/07</li> <li>Fewest Completions Allowed</li> <li>d at After and the dets, 11/25/07</li> <li>Fewest Completions, 11/3/36</li> <li>d at Redskins, 11/6/34</li> <li>d at Redskins, 11/8/33</li> <li>d at Seland (gross)</li> <li>d at Browns, 12/3/50, at NY Bulldogs, 9/22/49, at Cardinals, 11/2/35</li> <li>d at Browns, 12/3/50, at NY Bulldogs, 9/22/49, at Cardinals, 11/2/35</li> <li>d at Browns, 12/3/50, at NY Bulldogs, 9/22/49, at Cardinals, 11/2/35</li> <li>d at Browns, 12/3/50, at NY Bulldogs, 9/22/49, at Cardinals, 11/2/26</li> <li>d at Browns, 12/3/50, at NY Bulldogs, 9/22/49, at Cardinals, 11/2/35</li> <li>d at Browns, 12/3/50, at NY Bulldogs, 9/22/49, at Cardinals, 11/2/26</li> <li>d at Senter Marking, 11/6/34</li> <li>f at Senter Marking, 11/2/26</li> <li>f at Senter Marking, 12/2/26</li> <li>f a</li></ul>	-	
1 at NY Bulldogs, 9/22/49; at Cardinals, 11/8/36         Most Completions         37 vs. Redskins, 12/26/15         37 vs. Redskins, 12/26/14         38 vs. Giants, 10/26/14         Fewest Completions Allowed         38 vs. Giants, 10/18/36         Most Completions Allowed         39 vs. Kings, 9/20/04         30 at Redskins, 12/22/16         31 at Redskins, 10/18/36         Most Completions Allowed         38 vs. Giants, 12/22/16         39 vs. Kings, 9/20/04         30 at Browns, 12/3/50/2         40 at Browns, 12/3/50/2         9 vs. Nings, 9/20/04         10 vs. Brooklyn Dodgers 0 [at Phil.], 11/11/34         Fumest Completions Allowed         10 vs. Brooklyn Dodgers 0 [at Phil.], 11/11/34         Fumest Completions Allowed         10 vs. Brooklyn Dodgers 0 [at Phil.], 11/11/34         Fumest Completions Allowed         10 vs. Brooklyn Dodgers 0 [at Phil.], 11/11/34         Fumest Completions Allowed         10 vs. Brooklyn Dodgers 0 [at Phil.], 11/11/34         Fumest Completions Allowed         10 vs. Brooklyn Dodgers 0 [at Phil.], 11/11/34         Fumest Completions Allowed         10 vs. Brooklyn Dodgers 0 [at Phil.], 11/11/34         Fumest Committed 10 (opop)         10 vs. Brookl	•	
Most CompletionsMost Yards Penalized, Both Teams37 vs. Redskins, 12/26/15222 Eagles 171, Saints 101 lat Phil.J, 11/23/0336 at Factors, 9/14/15262 Eagles 157, Chicago Cardinals 105(at Chi.J, 11/30/5236 at Factors, 9/14/15262 Eagles 157, Chicago Cardinals 105(at Chi.J, 11/30/5236 at Factors, 9/14/15255 Eagles 5, Pritsburgh Steelers 0 (at Phil.J, 10/1/3937 vs. Vikings, 9/20/045 Eagles 5, Brooklyn Dodgers 0 (at Phil.J, 11/10/3538 vs. Giants, 12/27/165 Eagles 5, Brooklyn Dodgers 0 (at Phil.J, 11/10/3539 at Jets, 9/27/155 Eagles 5, Brooklyn Dodgers 0 (at Phil.J, 11/10/3539 at Jets, 9/27/156 at Redskins, 10/9/4340 at Browns, 12/3/500 at Redskins, 11/6/350 at Brooklyn Dodgers, 11/29/366 at Redskins, 110/9/430 at Chicago Cardinals, 11/8/367 us. Vikings, 9/22/490 at Chicago Cardinals, 11/8/366 at Redskins, 110/9/430 at Stooklyn Dodgers, 11/29/366 at Redskins, 110/7340 vs. Drooklyn Dodgers, 11/29/367 us. Steelers, 10/7/340 at Brooklyn Dodgers, 11/29/368 Packers (at Phil.J, 11/20/490 at Brooklyn Dodgers, 11/29/366 isints (at NY), 11/7/680 at Brooklyn Dodgers, 11/29/366 NY Buildogs (at Phil.J, 12/29/02464 vs. Lions, 9/23/077 us. Cowboys, 10/7/34Fewest Yards Allowed Igross)7 vs. Cowboys, 10/7/350 at Boston Redskins, 10/18/367 vs. Cowboys, 10/21/56Most Loters11/8/36, and vs. Cincinnati Reds, 11/6/34PENALTIES9 at Steelers, 12/12/65Most Penalties11/8/36, and vs. Cincinnati Reds, 11/6/34 <th></th> <th></th>		
37 vs. Redskins, 12/26/15         37 at Redskins, 12/20/14         36 at Bengals, 12/20/14         36 at Falcons, 9/14/15         36 at Falcons, 9/14/15         36 at at Falcons, 9/14/15         37 at Redskins, 10/26/14         Fewest Completions         10 at Redskins, 10/26/14         Fewest Completions Allowed         38 vs. Giants, 12/22/16         39 vs. Vikings, 9/20/04         36 at Jerrowns, 12/35/02         35 at Jets, 9/27/15         36 at Genowns, 12/35/02         37 vs. Vikings, 9/20/04         38 vs. Giants, 112/25/02         39 at Chicago Cardinals, 11/25/07         Fewest Completions Allowed         0 vs. Brooklyn Dodgers, 11/25/07         Fewest Completions Allowed         0 vs. Brooklyn Dodgers, 11/29/36         0 vs. Cincinnati Reds, 11/6/34         Most Vards Gained Igross]         0 at Browns, 12/3/50         0 at Browns, 12/3/50,0         1 dwo trans, 10/18/36         Most Committed by Opponent         6 aints (lat NN), 11/17/68         6 vs. Lions, 9/23/07<	-	
SolutionSo		
<ul> <li>S at a Consylval 1/1/10</li> <li>S Eagles 5, Pittsburgh Steelers 0 (at Phil.), 10/24/65</li> <li>S Eagles 5, Brooklyn Dodgers 0 (at Phil.), 10/1/39</li> <li>S Eagles 5, Pittsburgh Steelers 0 (at Phil.), 10/1/39</li> <li>S Eagles 5, Pittsburgh Steelers 0 (at Phil.), 10/1/39</li> <li>S Eagles 5, Pittsburgh Steelers 0 (at Phil.), 10/1/39</li> <li>S Eagles 5, Pittsburgh Steelers 0 (at Phil.), 10/1/39</li> <li>S Eagles 5, Pittsburgh Steelers 0 (at Phil.), 10/1/39</li> <li>S Eagles 5, Pittsburgh Steelers 0 (at Phil.), 10/1/39</li> <li>S Eagles 5, Pittsburgh Steelers 0 (at Phil.), 10/1/39</li> <li>S Eagles 5, Pittsburgh Steelers 0 (at Phil.), 10/1/39</li> <li>S Eagles 5, Pittsburgh Steelers 0 (at Phil.), 10/1/39</li> <li>S Eagles 5, Pittsburgh Steelers 0 (at Phil.), 11/1/035</li> <li>S Eagles 5, Pittsburgh Steelers 0 (at Phil.), 10/1/39</li> <li>S Eagles 5, Pittsburgh Steelers 0 (at Phil.), 11/1/39</li> <li>S Eagles 5, Pittsburgh Steelers 0 (at Phil.), 10/1/39</li> <li>S Eagles 5, Pittsburgh Steelers 0 (at Phil.), 10/1/39</li> <li>S Eagles 5, Pittsburgh Steelers 0 (at Phil.), 10/1/39</li> <li>S Eagles 5, Pittsburgh Steelers 0 (at Phil.), 10/1/39</li> <li>S Eagles 5, Pittsburgh Steelers 0 (at Phil.), 11/1/035</li> <li>S Eagles 5, Pittsburgh Steelers 0 (at Phil.), 11/1/39</li> <li>S Eagles 5, Pittsburgh Steelers 0 (at Phil.), 11/1/34</li> <li>FUMBLES</li> <li>Most Committed 10 vs. Giants, 11/6/34</li> <li>Most Yards Gained (gross)</li> <li>0 at Browns, 12/3/50, at NY Bulldogs, 9/22/49, at Cardinals, 11/8/36, and vs. Cincinnati Reds, 11/6/34</li> <li>PENALTIES</li> <li>Most Penalties</li> <li>19 vs. Oilers, 10/2/88</li> <li>14 vs. Oilers, 10/2/88</li> <li>15 esphawks, 12/13/92</li> <li>16 at Seahawks, 12/13/92</li> <li>16 at Seahawks, 12/13/92</li> <li>17 at Beats (10)</li> <li>18 Eagles 5, Pittsburgh Steelers, 12/12/65</li> <li>19 vs. Oilers, 10/2/88</li> <li>19 vs. Oilers, 10/2/89</li> <li>19 vs. Oilers, 10/2/89</li> <li>19 vs. Oilers, 10/2/89</li> <li>19 vs. Oilers, 10/2/89</li> <li>19 vs. Oilers, 10/2/89<th>37 at Redskins, 12/20/14</th><td>262 Eagles 157, Chicago Cardinals 105 (at Chi.), 11/30/52</td></li></ul>	37 at Redskins, 12/20/14	262 Eagles 157, Chicago Cardinals 105 (at Chi.), 11/30/52
36 at Falcons, 9/14/15         36 at Cardinals, 10/26/14         Fewest Completions         0 at Redskins, 10/18/36         Most Completions Allowed         37 vs. Vikings, 9/20/04         36 at 4 sers, 11/25/02         37 vs. Vikings, 9/20/04         36 at 4 sers, 11/25/02         37 vs. Vikings, 9/20/04         38 vs. Giants, 12/22/16         39 vs. Vikings, 9/20/04         36 at 4 sers, 11/25/02         36 at 6 sers, 10/71/4         Most Completions Allowed         0 at Browns, 12/3/50         0 at Browns, 12/3/50         0 vs. Sicnininati Reds, 11/2/36         0 vs. Cincinnati Reds, 11/2/36         0 vs. Scients, 11/8/53         466 vs. Giants, 10/18/36         Most Cards Gained (gross)         0 at Boston Redskins, 10/18/36         Most Yards Gained (gross)         0 at Boston Redskins, 10/18/36         Most Tarck Gained (gross)         0 at Boston Redskins, 10/18/36         Most Tarck Gained (gross)         0 at Boston Redskins, 10/18/36         Most Tarck Allowed (gross)         0 at Boston Redskins, 11/6/34 <td< td=""><th>36 at Bengals, 12/4/16</th><td></td></td<>	36 at Bengals, 12/4/16	
Fewest Completions0 at Redskins, 10/18/36Most Completions Allowed38 vs. Giants, 12/22/1637 vs. Vikings, 9/20/0436 at 49ers, 11/25/0235 at Jets, 9/27/1534 (two times) last at Patriots, 11/25/07Fewest Completions Allowed0 at Browns, 12/3/500 vs. Sinoklyn Dudgers, 11/29/360 vs. NY Bulldogs, 9/22/490 at Chicago Cardinals, 11/8/360 vs. Snooklyn Dudgers, 11/29/360 vs. Snooklyn Dudgers, 11/29/360 vs. Sinoklyn Dudgers, 11/29/360 vs. Southyn Dudgers, 11/29/360 vs. Southyn Dudgers, 11/29/360 at Boston Redskins, 10/18/36Most Yards Gained (gross)0 at Boston Redskins, 10/18/36Most Yards Allowed (gross)0 at Browns, 12/3/50, at NY Bulldogs, 9/22/49, at Cardinals, 11/8/36, and vs. Cincinnati Reds, 11/6/34PENALTIESMost Penalties19 vs. Oilers, 10/2/8816 at Seahawks, 12/13/9216 at Seahawks, 12/13/9217 vs. Citers, 10/12/4718 vs. Oilers, 10/12/4019 vs. Oilers, 10/2/8816 at Seahawks, 12/13/9216 at Seahawks, 12/13/9217 st Bears, 10/12/47		
0 at Redskins, 10/18/36Most Completions Allowed38 vs. Giants, 12/22/1637 vs. Vikings, 9/20/0436 at 49ers, 11/25/0235 at Jets, 9/27/1536 at 49ers, 11/25/0237 vs. Vikings, 9/20/0438 at 49ers, 11/25/0239 at the synthesis at at Patriots, 11/25/07Fewest Completions Allowed0 at Browns, 12/3/500 vs. NY Bulldogs, 9/22/490 at Chicago Cardinals, 11/8/360 vs. Brooklyn Dodgers, 11/29/360 vs. Stooklyn Dodgers, 11/29/360 vs. Cincinnati Reds, 11/6/34Most Yards Gained (gross)0 at Boston Redskins, 10/18/36Most Yards Allowed (gross)0 at Browns, 12/3/50, at NY Bulldogs, 9/22/49, at Cardinals, 11/8/36, and vs. Cincinnati Reds, 11/6/34PENALTIESMost Penalties19 vs. Oilers, 10/2/8816 at Seahawks, 12/13/9219 vs. Oilers, 10/200	36 at Cardinals, 10/26/14	
Most Completions Allowed38 vs. Giants, 12/22/1637 vs. Vikings, 9/20/0436 at 49ers, 11/25/0235 at Jets, 9/27/1534 (two times) last at Patriots, 11/25/07Fewest Completions Allowed0 at Browns, 12/3/500 vs. Brooklyn Dodgers, 11/29/360 vs. Brooklyn Dodgers, 11/29/360 vs. Cincinnati Reds, 11/6/34Most Yards Gained (gross)0 at Boston Redskins, 10/18/36Most Yards Gained (gross)0 at Boston Redskins, 10/18/36Most Yards Allowed (gross)0 at Browns, 12/3/50, at NY Bultdogs, 9/22/49, at Cardinals, 11/8/36, and vs. Cincinnati Reds, 11/6/34Pewaet Yards Allowed (gross)0 at Browns, 12/3/50, at NY Bultdogs, 9/22/49, at Cardinals, 11/8/36, and vs. Cincinnati Reds, 11/6/34PenALTIESMost Penalties19 vs. Oilers, 10/2/8816 at Seahawks, 12/13/2016 at Seahawks, 12/13/2017 at Beahawks, 12/13/2018 vs. Cardinals, 12/21/75TOTAL TURNOVERSMost Committed9 at Bears, 10/12/47	Fewest Completions	
<ul> <li>38 vs. Ĝiants, 12/22/16</li> <li>37 vs. Vikings, 9/20/04</li> <li>36 at 49ers, 11/25/02</li> <li>35 at Jets, 9/27/15</li> <li>34 (two times) last at Patriots, 11/25/07</li> <li>Fewest Completions Allowed</li> <li>0 at Browns, 12/3/50</li> <li>0 vs. Cincinnati Reds, 11/8/36</li> <li>0 vs. Cincinnati Reds, 11/8/36</li> <li>0 vs. Ciants, 11/8/53</li> <li>6 dat Boston Redskins, 10/18/36</li> <li>Most Yards Allowed (gross)</li> <li>0 at Browns, 12/3/50, at NY Bulldogs, 9/22/49, at Cardinals, 11/8/36, and vs. Cincinnati Reds, 11/6/34</li> <li>PENALTIES</li> <li>Most Penalties</li> <li>19 vs. Oilers, 10/2/88</li> <li>16 at Seahawks, 12/13/20</li> <li>Most Committed</li> <li>10 vs. Giants, 10/18/26</li> <li>Most Committed y Opponent</li> <li>8 Packers (at PNI), 12/174</li> <li>7 (six times) last by Opponent</li> <li>6 Giants (at NY), 12/28/02</li> <li>Most Fumbles Lost by Opponent</li> <li>6 Giants (at NY), 11/17/68</li> <li>6 Nat Committed y Opponent</li> <li>8 Fackers (at PNI), 12/17/4</li> <li>9 (st Committed (gross)</li> <li>18 vs. Cincinnati Reds, 11/6/34</li> <li>9 at Steelers, 12/12/65</li> <li>9 vs. Oilers, 10/2/88</li> <li>19 vs. Oilers, 10/209</li> <li>10 at Beakwas, 12/13/22</li> <li>10 at Beakwas, 12/13/22</li> <li>11/8/36, and vs. Cincinnati Reds, 11/6/34</li> <li>9 at Steelers, 12/12/65</li> <li>9 at Cardinals, 9/24/50</li> <li>9 at Cardinals, 12/21/75</li> <li>TOTAL TURNOVERS</li> <li>Most Committed</li> <li>9 at Bears, 10/12/47</li> </ul>	0 at Redskins, 10/18/36	5 Eagles 5, Brooklyn Dodgers 0 (at Phil.), 11/11/34
<ul> <li>38 vs. Giants, 12/22/16</li> <li>37 vs. Vikings, 9/20/04</li> <li>36 at 49ers, 11/25/02</li> <li>35 at Jets, 9/27/15</li> <li>34 (two times) last at Patriots, 11/25/07</li> <li>Fewest Completions Allowed</li> <li>0 at Browns, 12/3/50</li> <li>0 at Chicago Cardinals, 11/8/36</li> <li>0 vs. Brooklyn Dodgers, 11/29/36</li> <li>0 vs. Giants (at NY), 12/28/02</li> <li>Most Committed by Opponent</li> <li>8 Packers, 10/7/34</li> <li>Most Committed by Opponent</li> <li>8 Packers, 12/5/04</li> <li>Fewest Yards Gained (gross)</li> <li>0 at Boston Redskins, 10/18/36</li> <li>Most Yards Allowed (gross)</li> <li>0 at Boston Redskins, 10/18/36</li> <li>Most Yards Allowed (gross)</li> <li>0 at Boston, 12/3/50, at NY Bulldogs, 9/22/49, at Cardinals, 11/8/36, and vs. Cincinnati Reds, 11/6/34</li> <li>Most Penalties</li> <li>19 vs. Oilers, 10/2/88</li> <li>16 at Seahawks, 12/13/20</li> <li>Most Committed</li> <li>9 vs. Oilers, 10/2/88</li> <li>16 at Seahawks, 12/13/20</li> <li>Most Committed</li> <li>9 vs. Oilers, 10/20</li> <li>Most Committed</li> <li>9 at Seahawks, 12/13/20</li> <li>Most Committed</li> <li>9 at Seahawks, 12/13/20</li> <li>16 at Seahawks, 12/13/20</li> <li>17 at Barts, 10/12/47</li> </ul>	Most Completions Allowed	FUMBLES
<ul> <li>37 vs. Vikings, 7/20/04</li> <li>36 at 49ers, 11/25/02</li> <li>36 at 49ers, 11/25/02</li> <li>37 at Jets, 9/27/15</li> <li>34 (two times) last at Patriots, 11/25/07</li> <li>Fewest Completions Allowed</li> <li>0 at Browns, 12/3/50</li> <li>0 at Browns, 12/3/50</li> <li>0 vs. NY Bulldogs, 9/22/49</li> <li>0 at Chicago Cardinals, 11/8/36</li> <li>0 vs. Cincinnati Reds, 11/6/34</li> <li>Most Yards Gained (gross)</li> <li>0 at Boston Redskins, 10/18/36</li> <li>Most Yards Allowed (gross)</li> <li>0 at Browns, 12/3/50, at NY Bulldogs, 9/22/49, at Cardinals, 11/8/36, and vs. Cincinnati Reds, 11/6/34</li> <li>PENALTIES</li> <li>Most Penalties</li> <li>19 vs. Oilers, 10/2/88</li> <li>16 at Seahawks, 12/13/92</li> <li>16 vs. Giants, 10/9/43</li> <li>Most Committed by Opponent</li> <li>6 at Redskins, 11/6/55</li> <li>6 at Boston Yanks, 12/13/50, at NY Bulldogs, 9/22/49, at Cardinals, 11/8/36</li> <li>Most Penalties</li> <li>19 vs. Oilers, 10/2/88</li> <li>16 at Seahawks, 12/13/92</li> <li>16 vs. Giants, 10/12/47</li> </ul>	38 vs. Giants, 12/22/16	
Job at Areas, 11/2/0235 at Jets, 9/27/1534 (two times) last at Patriots, 11/25/07Fewest Completions Allowed0 at Browns, 12/3/500 vs. NY Bulldogs, 9/22/490 at Chicago Cardinals, 11/8/360 vs. Strooklyn Dodgers, 11/29/360 vs. Strooklyn Dodgers, 11/29/360 vs. Cincinnati Reds, 11/6/34Most Yards Gained (gross)486 vs. Giants, 11/8/530 at Boston Redskins, 10/18/36Most Yards Allowed (gross)0 at Browns, 12/3/50, at NY Bulldogs, 9/22/49, at Cardinals, 11/8/36, and vs. Cincinnati Reds, 11/6/34PENALTIESMost Committed19 vs. Oilers, 10/2/8816 at Seahawks, 12/13/9216 at Seahawks, 12/13/9217 at Bears, 10/12/47	37 vs. Vikings, 9/20/04	
<ul> <li>3 at Jets, 9/27/15</li> <li>34 [two times] last at Patriots, 11/25/07</li> <li>Fewest Completions Allowed</li> <li>0 at Browns, 12/3/50</li> <li>0 at Browns, 12/3/50</li> <li>0 at Browns, 12/3/50</li> <li>0 at Brooklyn Dodgers, 11/29/36</li> <li>0 vs. Sichichait Reds, 11/6/34</li> <li>Most Yards Gained (gross)</li> <li>0 at Boston Redskins, 10/18/36</li> <li>11/8/36, and vs. Cincinnati Reds, 11/6/34</li> <li>PENALTIES</li> <li>Most Penalties</li> <li>19 vs. Oilers, 10/2/88</li> <li>16 at Seahawks, 12/13/92</li> <li>17 vs. Oilers, 10/2/88</li> <li>16 at Seahawks, 12/13/92</li> <li>17 at Bears, 10/12/47</li> </ul>	36 at 49ers, 11/25/02	
6       at Boston Yanks, 12/8/46         6       at Boston Yanks, 12/8/46         0       at Browns, 12/3/50         0       at Browns, 11/8/36         Most Yards Gained (gross)       6         0       at Boston Redskins, 10/18/36         Most Yards Allowed (gross)       0         0       at Boston Redskins, 10/18/36         Most Yards Allowed (gross)       0         0       at Borowns, 12/3/50, at NY Bulldogs, 9/22/49, at Cardinals, 11/8/36, and vs. Cincinnati Reds, 11/6/34         PENALTIES       Most Penalties         19       vs. Oilers, 10/2/88         16       at Seahawks, 12/13/92         19       vs. Oilers, 10/2/88         16       at Seahawks, 12/13/92         17       vs. Counce to 10/2000	35 at Jets, 9/27/15	
<ul> <li>a toring to a transmission of the sense of the s</li></ul>		
<ul> <li>Most Browns, 12/3/30</li> <li>Vis. NY Bulldogs, 9/22/49</li> <li>At Chicago Cardinals, 11/8/36</li> <li>Vis. Brooklyn Dodgers, 11/29/36</li> <li>Vis. Cincinnati Reds, 11/6/34</li> <li>Most Yards Gained (gross)</li> <li>A64 vs. Packers, 12/5/04</li> <li>Fewest Yards Gained (gross)</li> <li>O at Boston Redskins, 10/18/36</li> <li>Most Yards Allowed (gross)</li> <li>O at Boston Redskins, 10/18/36</li> <li>Most Yards Allowed (gross)</li> <li>O at Browns, 12/3/50, at NY Bulldogs, 9/22/49, at Cardinals, 11/8/36, and vs. Cincinnati Reds, 11/6/34</li> <li>PENALTIES</li> <li>Most Penalties</li> <li>Yis. Oilers, 10/2/88</li> <li>A t Seahawks, 12/13/92</li> <li>Most Committed</li> <li>Yis. Oilers, 10/2/88</li> <li>A t Seahawks, 12/13/92</li> <li>Most Committed</li> <li>Yis. Oilers, 10/2/88</li> <li>A t Seahawks, 12/13/92</li> <li>A t Seahawks, 12/13/92</li></ul>		
<ul> <li>8 Packers [at Phil.], 12/1/74</li> <li>9 at Chicago Cardinals, 11/8/36</li> <li>0 vs. Brooklyn Dodgers, 11/29/36</li> <li>0 vs. Cincinnati Reds, 11/6/34</li> <li>Most Yards Gained (gross)</li> <li>486 vs. Giants, 11/8/53</li> <li>486 vs. Giants, 11/8/53</li> <li>486 vs. Giants, 11/8/53</li> <li>486 vs. Giants, 11/8/53</li> <li>6 Giants (at NY), 11/17/68</li> <li>6 Giants (at NY), 11/17/68</li> <li>6 NY Bulldogs (at Phil.), 11/20/49</li> <li>5 (six times) last by Oilers (at Hou.), 12/2/91</li> <li>INTERCEPTIONS</li> <li>Most Thrown</li> <li>7 vs. Cowboys, 10/9/66</li> <li>446 vs. Lions, 9/23/07</li> <li>Fewest Yards Allowed (gross)</li> <li>0 at Browns, 12/3/50, at NY Bulldogs, 9/22/49, at Cardinals, 11/8/36, and vs. Cincinnati Reds, 11/6/34</li> <li>PENALTIES</li> <li>Most Penalties</li> <li>19 vs. Oilers, 10/2/88</li> <li>16 at Seahawks, 12/13/92</li> <li>17 at Boston Red Skins, 10/12/47</li> </ul>		
<ul> <li>7 (six times) last by Giants (at NY), 12/28/02</li> <li>9 vs. Gincinati Reds, 11/6/34</li> <li>Most Yards Gained (gross)</li> <li>486 vs. Giants, 11/8/53</li> <li>464 vs. Packers, 12/5/04</li> <li>Fewest Yards Gained (gross)</li> <li>0 at Boston Redskins, 10/18/36</li> <li>Most Yards Allowed (gross)</li> <li>0 at Browns, 12/3/50, at NY Bulldogs, 9/22/49, at Cardinals, 11/8/36, and vs. Cincinnati Reds, 11/6/34</li> <li>PENALTIES</li> <li>Most Penalties</li> <li>19 vs. Oilers, 10/2/88</li> <li>16 at Seahawks, 12/13/92</li> <li>17 at Boston Redskins, 10/12/47</li> </ul>		
<ul> <li>Nost Vis. Brokkyn Dokygers, 11/27/36</li> <li>Vis. Cincinnati Reds, 11/6/34</li> <li>Most Yards Gained (gross)</li> <li>A64 vs. Packers, 12/5/04</li> <li>Fewest Yards Gained (gross)</li> <li>O at Boston Redskins, 10/18/36</li> <li>Most Yards Allowed (gross)</li> <li>O at Borows, 12/3/50, at NY Bulldogs, 9/22/49, at Cardinals, 11/8/36, and vs. Cincinnati Reds, 11/6/34</li> <li>PENALTIES</li> <li>Most Penalties</li> <li>19 vs. Oilers, 10/2/88</li> <li>16 at Seahawks, 12/13/92</li> <li>A to Giants (12/13/92</li> <li>A to Seahawks, 12/13/92</li> <li></li></ul>		
<ul> <li>6 Giants (at NY), 11/17/68</li> <li>6 Giants (at NY), 11/17/68</li> <li>6 Giants (at NY), 11/17/68</li> <li>6 NY Bulldogs (at Phil.), 11/20/49</li> <li>5 (six times) last by Oilers (at Hou.), 12/2/91</li> </ul> Fewest Yards Gained (gross) <ul> <li>0 at Boston Redskins, 10/18/36</li> </ul> Most Yards Allowed (gross) <ul> <li>0 at Browns, 12/3/50, at NY Bulldogs, 9/22/49, at Cardinals, 11/8/36, and vs. Cincinnati Reds, 11/6/34 <ul> <li>PENALTIES</li> <li>Most Penalties</li> <li>19 vs. Oilers, 10/2/88</li> <li>16 at Seahawks, 12/13/92</li> <li>16 at Seahawks, 12/13/92</li> </ul></li></ul>		
<ul> <li>486 vs. Giants, 11/8/53</li> <li>464 vs. Packers, 12/5/04</li> <li>Fewest Yards Gained (gross)</li> <li>0 at Boston Redskins, 10/18/36</li> <li>Most Yards Allowed (gross)</li> <li>447 at Cowboys, 10/9/66</li> <li>446 vs. Lions, 9/23/07</li> <li>Fewest Yards Allowed (gross)</li> <li>0 at Browns, 12/3/50, at NY Bulldogs, 9/22/49, at Cardinals, 11/8/36, and vs. Cincinnati Reds, 11/6/34</li> <li>PENALTIES</li> <li>Most Penalties</li> <li>19 vs. Oilers, 10/2/88</li> <li>16 at Seahawks, 12/13/92</li> <li>16 at Seahawks, 12/13/92</li> <li>16 at Seahawks, 12/13/92</li> <li>at Boston Redskins, 10/12/47</li> <li>6 NY Bulldogs (at Phil.), 11/20/49</li> <li>5 (six times) last by Oilers (at Hou.), 12/2/91</li> <li>INTERCEPTIONS</li> <li>Most Thrown</li> <li>7 vs. Cowboys, 9/26/71</li> <li>7 at Boston Redskins, 11/3/35</li> <li>6 (six times) last vs. Cardinals, 10/21/56</li> <li>Most Intercepted</li> <li>9 at Steelers, 12/12/65</li> <li>8 at Cardinals, 9/24/50</li> <li>7 at Redskins, 12/21/75</li> <li>TOTAL TURNOVERS</li> <li>Most Committed</li> <li>9 at Bears, 10/12/47</li> </ul>		
<ul> <li>466 vs. Grainis, 1176/33</li> <li>464 vs. Packers, 12/5/04</li> <li>Fewest Yards Gained (gross)</li> <li>0 at Boston Redskins, 10/18/36</li> <li>Most Yards Allowed (gross)</li> <li>447 at Cowboys, 10/9/66</li> <li>446 vs. Lions, 9/23/07</li> <li>Fewest Yards Allowed (gross)</li> <li>0 at Browns, 12/3/50, at NY Bulldogs, 9/22/49, at Cardinals, 11/8/36, and vs. Cincinnati Reds, 11/6/34</li> <li>PENALTIES</li> <li>Most Penalties</li> <li>19 vs. Oilers, 10/2/88</li> <li>16 at Seahawks, 12/13/92</li> <li>16 at Seahawks, 12/13/92</li> <li>16 at Seahawks, 12/13/92</li> <li>17 at Giaste 10/2/00</li> <li>5 (six times) last by Oilers (at Hou.), 12/2/91</li> <li>INTERCEPTIONS</li> <li>Most Thrown</li> <li>7 vs. Cowboys, 9/26/71</li> <li>7 at Boston Redskins, 11/3/35</li> <li>6 (six times) last vs. Cardinals, 10/21/56</li> <li>Most Intercepted</li> <li>9 at Steelers, 12/12/65</li> <li>8 at Cardinals, 9/24/50</li> <li>7 at Redskins, 12/21/75</li> <li>TOTAL TURNOVERS</li> <li>Most Committed</li> <li>9 at Bears, 10/12/47</li> </ul>		
<ul> <li>Fewest Yards Gained (gross)</li> <li>0 at Boston Redskins, 10/18/36</li> <li>Most Yards Allowed (gross)</li> <li>447 at Cowboys, 10/9/66</li> <li>446 vs. Lions, 9/23/07</li> <li>Fewest Yards Allowed (gross)</li> <li>0 at Browns, 12/3/50, at NY Bulldogs, 9/22/49, at Cardinals, 11/8/36, and vs. Cincinnati Reds, 11/6/34</li> <li>PENALTIES</li> <li>Most Penalties</li> <li>19 vs. Oilers, 10/2/88</li> <li>16 at Seahawks, 12/13/92</li> <li>16 at Seahawks, 12/13/92</li> <li>16 at Seahawks, 12/13/92</li> <li>17 at Circle at 12/0/90</li> </ul>		
<ul> <li>0 at Boston Redskins, 10/18/36</li> <li>Most Yards Allowed (gross)</li> <li>447 at Cowboys, 10/9/66</li> <li>446 vs. Lions, 9/23/07</li> <li>Fewest Yards Allowed (gross)</li> <li>0 at Browns, 12/3/50, at NY Bulldogs, 9/22/49, at Cardinals, 11/8/36, and vs. Cincinnati Reds, 11/6/34</li> <li>PENALTIES</li> <li>Most Penalties</li> <li>19 vs. Oilers, 10/2/88</li> <li>16 at Seahawks, 12/13/92</li> <li>17 at Boston Redskins, 11/3/35</li> <li>6 (six times) last vs. Cardinals, 10/21/56</li> <li>Most Intercepted</li> <li>9 at Steelers, 12/12/65</li> <li>8 at Cardinals, 9/24/50</li> <li>7 at Redskins, 12/21/75</li> <li>TOTAL TURNOVERS</li> <li>Most Committed</li> <li>9 at Bears, 10/12/47</li> </ul>		
Most Yards Allowed (gross)7 vs. Cowboys, 9/26/71447 at Cowboys, 10/9/667 vs. Cowboys, 9/26/71446 vs. Lions, 9/23/077 at Boston Redskins, 11/3/35Fewest Yards Allowed (gross)6 (six times) last vs. Cardinals, 10/21/560 at Browns, 12/3/50, at NY Bulldogs, 9/22/49, at Cardinals, 11/8/36, and vs. Cincinnati Reds, 11/6/349 at Steelers, 12/12/65PENALTIESMost Penalties19 vs. Oilers, 10/2/88TOTAL TURNOVERS16 at Seahawks, 12/13/92Most Committed16 at Seahawks, 12/13/929 at Bears, 10/12/47		INTERCEPTIONS
<ul> <li>447 at Cowboys, 10/9/66</li> <li>446 vs. Lions, 9/23/07</li> <li>Fewest Yards Allowed (gross)         <ul> <li>0 at Browns, 12/3/50, at NY Bulldogs, 9/22/49, at Cardinals, 11/8/36, and vs. Cincinnati Reds, 11/6/34</li> </ul> </li> <li>PENALTIES     <ul> <li>Most Penalties</li> <li>19 vs. Oilers, 10/2/88</li> <li>16 at Seahawks, 12/13/92</li> <li>16 at Seahawks, 12/13/92</li> <li>16 at Seahawks, 12/13/92</li> </ul> </li> <li>At Committed 9 at Bears, 10/12/47</li> <li>At Boston Redskins, 11/3/35</li> <li>(at Committed 9 at Bears, 10/12/47</li> </ul>		Most Thrown
<ul> <li>446 vs. Lions, 9/23/07</li> <li>Fewest Yards Allowed (gross) <ul> <li>at Browns, 12/3/50, at NY Bulldogs, 9/22/49, at Cardinals, 11/8/36, and vs. Cincinnati Reds, 11/6/34</li> <li>PENALTIES</li> <li>Most Penalties <ul> <li>vs. Oilers, 10/2/88</li> <li>at Seahawks, 12/13/92</li> <li>t Giarts 12/2/00</li> </ul> </li> <li>At Boston Redskins, 17/3/33</li> <li>(six times) last vs. Cardinals, 10/21/56</li> <li>Most Intercepted</li> <li>at Steelers, 12/12/65</li> <li>at Cardinals, 9/24/50</li> <li>TOTAL TURNOVERS</li> </ul> </li> <li>Most Committed</li> <li>at Bears, 10/12/47</li> </ul>		7 vs. Cowboys, 9/26/71
Fewest Yards Allowed (gross)         0       at Browns, 12/3/50, at NY Bulldogs, 9/22/49, at Cardinals, 11/8/36, and vs. Cincinnati Reds, 11/6/34         Most Intercepted         9       at Steelers, 12/12/65         8       at Cardinals, 9/24/50         7       at Redskins, 12/21/75         Most Penalties       TOTAL TURNOVERS         16       at Seahawks, 12/13/92		7 at Boston Redskins, 11/3/35
0 at Browns, 12/3/50, at NY Bulldogs, 9/22/49, at Cardinals, 11/8/36, and vs. Cincinnati Reds, 11/6/34       9 at Steelers, 12/12/65         PENALTIES       9 at Steelers, 12/12/65         Most Penalties       7 at Redskins, 12/21/75         16 at Seahawks, 12/13/92       Most Committed         16 at Seahawks, 12/13/92       9 at Bears, 10/12/47		6 (six times) last vs. Cardinals, 10/21/56
11/8/36, and vs. Cincinnati Reds, 11/6/34       7 at Steelers, 12/12/63         PENALTIES       8 at Cardinals, 9/24/50         Most Penalties       7 at Redskins, 12/21/75         19 vs. Oilers, 10/2/88       16 at Seahawks, 12/13/92         16 at Seahawks, 12/13/92       9 at Bears, 10/12/47		
PENALTIES         Most Penalties         19 vs. Oilers, 10/2/88         16 at Seahawks, 12/13/92         16 at Seahawks, 12/13/92         16 at Seahawks, 12/13/92         16 at Seahawks, 12/13/92         17 vs. Oilers, 10/2/88         18 vs. Oilers, 10/2/88         19 vs. Oilers, 10/2/88         10 at Seahawks, 12/13/92         11 vs. Oilers, 12/21/09		
Most Penalties       TOTAL TURNOVERS         19 vs. Oilers, 10/2/88       Most Committed         16 at Seahawks, 12/13/92       9 at Bears, 10/12/47	i 1/0/30, anu vs. Cincinnati Reus, 11/0/34	
19 vs. Oilers, 10/2/88       Most Committed         16 at Seahawks, 12/13/92       9 at Bears, 10/12/47	PENALTIES	7 at Redskins, 12/21/75
19       vs. Oilers, 10/2/88         16       at Seahawks, 12/13/92         14       at Cianta, 12/2/09         14       at Cianta, 12/2/09	Most Penalties	TOTAL TURNOVERS
16 at Seahawks, 12/13/92 9 at Bears, 10/12/47	19 vs. Oilers, 10/2/88	
	16 at Seahawks, 12/13/92	
Most Forced by Defense	16 at Giants, 12/3/89	Most Forced by Defense

L

12 at Steelers, 12/12/65 (9 INTs, 3 fumble rec.)

12 at Cardinals, 9/24/50 (8 INTs, 4 fumble rec.)

- Fewest Penalties
- 0 many times; last vs. Cowboys, 12/28/08

## Most Penalties by Opponent

22 vs. Bears, 11/26/44



# PUNTS

## Most Punts

- 15 at Giants, 12/6/87
- 12 vs. Giants, 12/12/54. at Packers, 11/2/52. vs. Redskins, 10/4/42
- Fewest Punts
  - 0 (four times) last vs. Colts, 11/15/81

# PUNT RETURNS

#### Most Punt Returns 12 at Browns, 12/3/50 Most Punt Returns by Opponent 9 (five times) last at Cardinals, 12/24/05 Most Yards Punt Returns 148 at Boston Yanks, 12/8/46 Most Yards Punt Returns Allowed 147 vs. Cardinals, 10/2/66

# KICKOFF RETURNS

## Most Kickoff Returns

- 9 at Giants, 11/26/72
- 9 at Giants, 11/10/46
- Most Kickoff Returns Allowed
- 9 (six times) last vs. Cardinals, 11/27/08

#### Most Yards Kickoff Returns 261 vs. Cowboys, 11/6/66

- 261 vs. Cowboys, 11/6/66 253 at Cardinals, 11/24/96
- 253 at Cardinals, 11/24/9
- 235 vs. Cardinals, 9/19/65
- **Most Yards Kickoff Returns by Opponent** 256 at Browns, 11/7/65

# SACKS

# Most Sacks Recorded

- 11 at Cowboys, 9/15/91
- 10 vs. Lions, 9/23/07
- 9 vs. Panthers, 11/10/149 at Dolphins, 12/11/11
- 9 vs. Steelers, 9/21/08
- 9 at Falcons, 12/16/84

# Most Sacks Allowed

- 12 at Giants, 9/30/07
- 11 vs. Bears, 10/4/87
- 11 at Raiders, 11/30/86
- 11 vs. Lions, 11/16/86
- 11 at Cardinals, 12/18/83

# ALL-TIME TEAM HIGHS AND LOWS



	EAGLES HIGHS		<b>CATEGORY</b>		EAGLES LOWS			
64	vs. Cin.	11/6/34	POINTS	0	last at Dal.	1/3/10		
10	vs. Cin.	11/6/34	TOUCHDOWNS	0	last vs. Dal.	10/20/13		
5	(4x) last at Dal.	10/22/61	RUSHING TDS	0	last vs. Was.	12/11/16		
7	(2x) last at Oak.	11/3/13	PASSING TDS	0	last at Bal.	12/18/16		
7	(2x) last at Hou.	11/12/72	FIELD GOALS ATTEMPTED	0	last at Sea.	11/20/16		
6	at Hou.	11/12/72	FIELD GOALS MADE	0	last at Cin.	12/4/16		
34	(2x ) last vs. NO	10/11/15	TOTAL FIRST DOWNS	2	(5x) last vs. Was	10/24/37		
25	at Was.	12/2/51	RUSHING FIRST DOWNS	0	(7x) last at Dal.	10/9/05		
24	at Was.	9/17/89	PASSING FIRST DOWNS	0	(2x) last vs. NYG	10/5/57		
592	at Was.	11/15/10	TOTAL NET YARDS	23	at Det.	9/20/35		
64	(3x) last at Was.	12/2/51	RUSHING ATTEMPTS	9	(4x) last at Dal.	10/9/05		
376	vs. Was.	11/21/48	NET YARDS RUSHING	-36	at Chi.	11/19/39		
460	vs. NYG	11/8/53	NET YARDS PASSING	-13	vs. NYG	12/11/77		
12	at NYG	9/30/07	QB SACKS ALLOWED	0	last vs. NYG	12/22/16		
486	vs. NYG	11/8/53	GROSS YARDS PASSING	0	at Boston Redskins	10/18/36		
62	(2x) last at Ari.	10/26/14	PASS ATTEMPTS	3	vs. Pit.	12/1/46		
37	last vs. Was.	12/26/15	PASS COMPLETIONS	0	at Bos.	10/18/36		
7	(2x) last vs. Dal.	9/26/71	INTERCEPTIONS THROWN	0	last vs. Dal.	1/1/17		
9	at Chi.	10/12/47	TOTAL TURNOVERS	0	last vs. Dal.	1/1/17		
10	vs. NYG	10/9/43	FUMBLES BY	0	last vs. Dal.	1/1/17		
6	(3x) last at Was.	11/6/55	FUMBLES LOST	0	last vs. Dal.	1/1/17		
15	at NYG	12/6/87	PUNTS	0	last vs. Bal.	11/15/81		
60.0	(2x) last at Min.	10/28/62	PUNTING AVERAGE	0.0	last vs. Bal.	11/15/81		
19	vs. Hou.	10/2/88	PENALTIES	0	(16x) last vs. Dal.	12/28/08		
191	at Sea.	12/13/92	YARDS PENALIZED	0	(16x) last vs. Dal.	12/28/08		
	OPPONENTS HIGHS		CATEGORY		ΟΡΡΟΝΕΝΤς Ι ΟΨς			
62	OPPONENTS HIGHS	11/26/72	CATEGORY POINTS	N	OPPONENTS LOWS	10/12/14		
62	at NYG	11/26/72	POINTS	0	last vs. NYG	10/12/14		
8	at NYG (3x) last at NYG	11/26/72	POINTS TOUCHDOWNS	0	last vs. NYG last vs. Pit.	9/25/16		
8 6	at NYG (3x) last at NYG vs. GB	11/26/72 11/11/62	POINTS TOUCHDOWNS RUSHING TDS	-	last vs. NYG last vs. Pit. last vs. Dal.	9/25/16 1/1/17		
8	at NYG (3x) last at NYG	11/26/72 11/11/62 11/26/15	POINTS TOUCHDOWNS RUSHING TDS PASSING TDS	0	last vs. NYG last vs. Pit. last vs. Dal. last vs. Pit.	9/25/16 1/1/17 9/25/16		
8 6 5 7	at NYG (3x) last at NYG vs. GB (12x) last last at Det. at NO	11/26/72 11/11/62 11/26/15 11/30/69	POINTS TOUCHDOWNS RUSHING TDS PASSING TDS FIELD GOALS ATTEMPTED	0 0 0	last vs. NYG last vs. Pit. last vs. Dal. last vs. Pit. last at NYG	9/25/16 1/1/17 9/25/16 11/6/16		
8 6 5 7 5	at NYG (3x) last at NYG vs. GB (12x) last last at Det. at NO (7x) last vs. NYG	11/26/72 11/11/62 11/26/15 11/30/69 10/27/13	POINTS TOUCHDOWNS RUSHING TDS PASSING TDS FIELD GOALS ATTEMPTED FIELD GOALS MADE	0 0 0 0	last vs. NYG last vs. Pit. last vs. Dal. last vs. Pit.	9/25/16 1/1/17 9/25/16 11/6/16 12/11/16		
8 6 5 7 5 37	at NYG (3x) last at NYG vs. GB (12x) last last at Det. at NO (7x) last vs. NYG vs. GB	11/26/72 11/11/62 11/26/15 11/30/69 10/27/13 11/11/62	POINTS TOUCHDOWNS RUSHING TDS PASSING TDS FIELD GOALS ATTEMPTED FIELD GOALS MADE TOTAL FIRST DOWNS	0 0 0 0 0	last vs. NYG last vs. Pit. last vs. Dal. last vs. Pit. last at NYG last vs. Was.	9/25/16 1/1/17 9/25/16 11/6/16 12/11/16 12/3/50		
8 5 7 5 37 21	at NYG (3x) last at NYG vs. GB (12x) last last at Det. at NO (7x) last vs. NYG	11/26/72 11/11/62 11/26/15 11/30/69 10/27/13 11/11/62 11/11/62	POINTS TOUCHDOWNS RUSHING TDS PASSING TDS FIELD GOALS ATTEMPTED FIELD GOALS MADE	0 0 0 0 0 1	last vs. NYG last vs. Pit. last vs. Dal. last vs. Pit. last at NYG last vs. Was. [3x] last at Cle [6x] last vs. Arz.	9/25/16 1/1/17 9/25/16 11/6/16 12/11/16		
8 6 5 7 5 37	at NYG (3x) last at NYG vs. GB (12x) last last at Det. at NO (7x) last vs. NYG vs. GB (2x) last vs. GB	11/26/72 11/11/62 11/26/15 11/30/69 10/27/13 11/11/62 11/11/62 12/13/64	POINTS TOUCHDOWNS RUSHING TDS PASSING TDS FIELD GOALS ATTEMPTED FIELD GOALS MADE TOTAL FIRST DOWNS RUSHING FIRST DOWNS	0 0 0 0 0 1 0	last vs. NYG last vs. Pit. last vs. Dal. last vs. Pit. last at NYG last vs. Was. (3x) last at Cle (6x) last vs. Arz. (8x) last at Cle.	9/25/16 1/1/17 9/25/16 11/6/16 12/11/16 12/3/50 11/27/08 12/3/50		
8 5 7 5 37 21 22	at NYG (3x) last at NYG vs. GB (12x) last last at Det. at NO (7x) last vs. NYG vs. GB (2x) last vs. GB at StL	11/26/72 11/11/62 11/26/15 11/30/69 10/27/13 11/11/62 11/11/62	POINTS TOUCHDOWNS RUSHING TDS PASSING TDS FIELD GOALS ATTEMPTED FIELD GOALS MADE TOTAL FIRST DOWNS RUSHING FIRST DOWNS PASSING FIRST DOWNS	0 0 0 0 0 1 0 0	last vs. NYG last vs. Pit. last vs. Dal. last vs. Pit. last at NYG last vs. Was. [3x] last at Cle [6x] last vs. Arz.	9/25/16 1/1/17 9/25/16 11/6/16 12/11/16 12/3/50 11/27/08 12/3/50 12/3/44		
8 5 7 5 37 21 22 652	at NYG (3x) last at NYG vs. GB (12x) last last at Det. at NO (7x) last vs. NYG vs. GB (2x) last vs. GB at StL at Dal.	11/26/72 11/11/62 11/26/15 11/30/69 10/27/13 11/11/62 11/11/62 12/13/64 10/9/66	POINTS TOUCHDOWNS RUSHING TDS PASSING TDS FIELD GOALS ATTEMPTED FIELD GOALS MADE TOTAL FIRST DOWNS RUSHING FIRST DOWNS PASSING FIRST DOWNS TOTAL NET YARDS	0 0 0 0 1 0 0 29	last vs. NYG last vs. Pit. last vs. Dal. last vs. Pit. last at NYG last vs. Was. (3x) last at Cle (6x) last vs. Arz. (8x) last at Cle. vs. Brooklyn	9/25/16 1/1/17 9/25/16 11/6/16 12/11/16 12/3/50 11/27/08 12/3/50		
8 5 7 5 37 21 22 652 67	at NYG [3x] last at NYG vs. GB [12x] last last at Det. at NO [7x] last vs. NYG vs. GB [2x] last vs. GB at StL at Dal. at Det.	11/26/72 11/11/62 11/26/15 11/30/69 10/27/13 11/11/62 11/11/62 12/13/64 10/9/66 9/20/35	POINTS TOUCHDOWNS RUSHING TDS PASSING TDS FIELD GOALS ATTEMPTED FIELD GOALS MADE TOTAL FIRST DOWNS RUSHING FIRST DOWNS PASSING FIRST DOWNS TOTAL NET YARDS RUSHING ATTEMPTS	0 0 0 1 0 29 10	last vs. NYG last vs. Pit. last vs. Dal. last vs. Pit. last at NYG last vs. Was. (3x) last at Cle (6x) last vs. Arz. (8x) last at Cle. vs. Brooklyn (2x) last vs. Arz.	9/25/16 1/1/17 9/25/16 11/6/16 12/11/16 12/3/50 11/27/08 12/3/50 12/3/44 11/27/08		
8 5 7 37 21 22 652 67 370	at NYG [3x] last at NYG vs. GB [12x] last last at Det. at NO [7x] last vs. NYG vs. GB [2x] last vs. GB at StL at Dal. at Det. at Det.	11/26/72 11/11/62 11/26/15 11/30/69 10/27/13 11/11/62 11/11/62 12/13/64 10/9/66 9/20/35 9/20/35	POINTS TOUCHDOWNS RUSHING TDS PASSING TDS FIELD GOALS ATTEMPTED FIELD GOALS MADE TOTAL FIRST DOWNS RUSHING FIRST DOWNS PASSING FIRST DOWNS TOTAL NET YARDS RUSHING ATTEMPTS NET YARDS RUSHING	0 0 0 1 0 29 10	last vs. NYG last vs. Pit. last vs. Dal. last vs. Pit. last at NYG last vs. Was. (3x) last at Cle (6x) last vs. Arz. (8x) last at Cle. vs. Brooklyn [2x] last vs. Arz. vs. Brooklyn	9/25/16 1/1/17 9/25/16 12/11/16 12/3/50 11/27/08 12/3/50 12/3/44 11/27/08 10/2/43		
8 5 7 5 37 21 22 652 67 370 440	at NYG [3x] last at NYG vs. GB [12x] last last at Det. at NO [7x] last vs. NYG vs. GB [2x] last vs. GB at StL at Dal. at Det. at Det. at Dal.	11/26/72 11/11/62 11/26/15 11/30/69 10/27/13 11/11/62 11/11/62 12/13/64 10/9/66 9/20/35 9/20/35 10/9/66	POINTS TOUCHDOWNS RUSHING TDS PASSING TDS FIELD GOALS ATTEMPTED FIELD GOALS MADE TOTAL FIRST DOWNS RUSHING FIRST DOWNS PASSING FIRST DOWNS TOTAL NET YARDS RUSHING ATTEMPTS NET YARDS RUSHING NET YARDS PASSING	0 0 0 1 0 29 10 -33	last vs. NYG last vs. Pit. last vs. Dal. last vs. Pit. last at NYG last vs. Was. (3x) last at Cle (6x) last vs. Arz. (8x) last at Cle. vs. Brooklyn [2x] last vs. Arz. vs. Brooklyn NA	9/25/16 1/1/17 9/25/16 12/11/16 12/3/50 11/27/08 12/3/50 12/3/44 11/27/08 10/2/43 12/22/16 12/3/50		
8 5 7 5 37 21 22 652 67 370 440 11	at NYG [3x] last at NYG vs. GB [12x] last last at Det. at NO [7x] last vs. NYG vs. GB [2x] last vs. GB at StL at Dal. at Det. at Det. at Dal. at Dal. at Dal.	11/26/72 11/11/62 11/26/15 11/30/69 10/27/13 11/11/62 11/11/62 12/13/64 10/9/66 9/20/35 9/20/35 10/9/66 9/15/91	POINTS TOUCHDOWNS RUSHING TDS PASSING TDS FIELD GOALS ATTEMPTED FIELD GOALS MADE TOTAL FIRST DOWNS RUSHING FIRST DOWNS PASSING FIRST DOWNS TOTAL NET YARDS RUSHING ATTEMPTS NET YARDS RUSHING NET YARDS PASSING QB SACKS ALLOWED	0 0 0 1 0 29 10 -33	last vs. NYG last vs. Pit. last vs. Dal. last vs. Pit. last at NYG last vs. Was. (3x) last at Cle (6x) last vs. Arz. (8x) last at Cle. vs. Brooklyn [2x] last vs. Arz. vs. Brooklyn MA last vs. NYG	9/25/16 1/1/17 9/25/16 12/1/16 12/1/16 12/3/50 11/27/08 12/3/50 12/3/44 11/27/08 10/2/43		
8 5 7 5 37 21 22 652 67 370 440 11 447	at NYG [3x] last at NYG vs. GB [12x] last last at Det. at NO [7x] last vs. NYG vs. GB [2x] last vs. GB at StL at Dal. at Det. at Det. at Dal. at Dal. at Dal. at Dal. at Dal.	11/26/72 11/11/62 11/26/15 11/30/69 10/27/13 11/11/62 11/11/62 12/13/64 10/9/66 9/20/35 9/20/35 10/9/66 9/15/91 10/9/66	POINTS TOUCHDOWNS RUSHING TDS PASSING TDS FIELD GOALS ATTEMPTED FIELD GOALS MADE TOTAL FIRST DOWNS RUSHING FIRST DOWNS PASSING FIRST DOWNS TOTAL NET YARDS RUSHING ATTEMPTS NET YARDS RUSHING NET YARDS RUSHING OB SACKS ALLOWED GROSS YARDS PASSING	0 0 0 1 0 29 10 -33 0 0	last vs. NYG last vs. Pit. last vs. Dal. last vs. Pit. last at NYG last vs. Was. (3x) last at Cle (6x) last vs. Arz. (8x) last at Cle. vs. Brooklyn [2x] last vs. Arz. vs. Brooklyn MA last vs. NYG (4x) last at Cle.	9/25/16 1/1/17 9/25/16 12/11/16 12/3/50 11/27/08 12/3/50 12/3/44 11/27/08 10/2/43 12/22/16 12/3/50		
8 5 7 21 22 652 67 370 440 11 447 63	at NYG [3x] last at NYG vs. GB [12x] last last at Det. at NO (7x) last vs. NYG vs. GB [2x] last vs. GB at StL at Dal. at Det. at Det. at Det. at Dal. at Dal. at SF vs. Min. at Pit.	11/26/72 11/11/62 11/26/15 11/30/69 10/27/13 11/11/62 11/11/62 12/13/64 10/9/66 9/20/35 9/20/35 10/9/66 9/15/91 10/9/66 11/25/02	POINTS TOUCHDOWNS RUSHING TDS PASSING TDS FIELD GOALS ATTEMPTED FIELD GOALS MADE TOTAL FIRST DOWNS RUSHING FIRST DOWNS PASSING FIRST DOWNS TOTAL NET YARDS RUSHING ATTEMPTS NET YARDS RUSHING NET YARDS RUSHING NET YARDS PASSING QB SACKS ALLOWED GROSS YARDS PASSING PASS ATTEMPTS	0 0 0 1 0 29 10 -33 0 0 0	last vs. NYG last vs. Pit. last vs. Dal. last vs. Pit. last at NYG last vs. Was. (3x) last at Cle (6x) last vs. Arz. (8x) last at Cle. vs. Brooklyn (2x) last vs. Arz. vs. Brooklyn NA last vs. NYG (4x) last at Cle. at Cle.	9/25/16 1/1/17 9/25/16 12/11/16 12/3/50 11/27/08 12/3/50 12/3/44 11/27/08 10/2/43 12/22/16 12/3/50 12/3/50		
8 5 37 21 22 652 67 370 440 11 447 63 37	at NYG [3x] last at NYG vs. GB [12x] last last at Det. at NO (7x) last vs. NYG vs. GB [2x] last vs. GB at StL at Dal. at Det. at Det. at Dal. at Dal. at Dal. at SF vs. Min. at Pit. [2x] last at Pit.	11/26/72 11/11/62 11/26/15 11/30/69 10/27/13 11/11/62 12/13/64 10/9/66 9/20/35 9/20/35 10/9/66 9/15/91 10/9/66 11/25/02 9/20/04 12/12/65 12/12/65	POINTS TOUCHDOWNS RUSHING TDS PASSING TDS FIELD GOALS ATTEMPTED FIELD GOALS MADE TOTAL FIRST DOWNS RUSHING FIRST DOWNS PASSING FIRST DOWNS TOTAL NET YARDS RUSHING ATTEMPTS NET YARDS RUSHING NET YARDS RUSHING NET YARDS PASSING QB SACKS ALLOWED GROSS YARDS PASSING PASS ATTEMPTS PASS COMPLETIONS	0 0 0 1 0 29 10 -33 0 0 0 0	last vs. NYG last vs. Pit. last vs. Dal. last vs. Pit. last at NYG last vs. Was. (3x) last at Cle (6x) last vs. Arz. (8x) last at Cle. vs. Brooklyn (2x) last vs. Arz. vs. Brooklyn NA last vs. NYG [4x] last at Cle. at Cle. (5x) last at Cle.	9/25/16 1/1/17 9/25/16 12/11/16 12/3/50 11/27/08 12/3/50 12/3/44 11/27/08 10/2/43 12/22/16 12/3/50 12/3/50 12/3/50		
8 5 7 21 22 652 67 370 440 11 447 63 37 9	at NYG [3x] last at NYG vs. GB [12x] last last at Det. at NO [7x] last vs. NYG vs. GB [2x] last vs. GB at StL at Dal. at Dal. at Det. at Dal. at Dal. at Dal. at Dal. at SF vs. Min. at Pit. [2x] last at Pit. vs. GB	11/26/72 11/11/62 11/26/15 11/30/69 10/27/13 11/11/62 12/13/64 10/9/66 9/20/35 9/20/35 10/9/66 9/15/91 10/9/66 11/25/02 9/20/04 12/12/65 12/12/65 12/1/74	POINTS TOUCHDOWNS RUSHING TDS PASSING TDS FIELD GOALS ATTEMPTED FIELD GOALS MADE TOTAL FIRST DOWNS RUSHING FIRST DOWNS PASSING FIRST DOWNS TOTAL NET YARDS RUSHING ATTEMPTS NET YARDS RUSHING NET YARDS RUSHING OB SACKS ALLOWED GROSS YARDS PASSING PASS ATTEMPTS PASS COMPLETIONS INTERCEPTIONS THROWN TOTAL TURNOVERS FUMBLES BY	0 0 0 1 0 29 10 -33 0 0 0 0 0 0	last vs. NYG last vs. Pit. last vs. Dal. last vs. Pit. last at NYG last vs. Was. (3x) last at Cle (6x) last vs. Arz. (8x) last at Cle. vs. Brooklyn (2x) last vs. Arz. vs. Brooklyn NA last vs. NYG [4x] last at Cle. at Cle. (5x) last at Cle. last at Cin. last vs. GB last vs. Was.	9/25/16 1/1/17 9/25/16 11/6/16 12/11/16 12/3/50 11/27/08 12/3/50 12/3/50 12/2/43 12/22/16 12/3/50 12/3/50 12/3/50 12/3/50 12/4/16 11/28/16 12/11/16		
8 5 7 21 22 652 67 370 440 11 447 63 37 9 12 8 6	at NYG [3x] last at NYG vs. GB [12x] last last at Det. at NO [7x] last vs. NYG vs. GB [2x] last vs. GB at StL at Dal. at Det. at Det. at Det. at Dal. at Dal. at SF vs. Min. at Pit. [2x] last at Pit. vs. GB [2x] last at NYG	11/26/72 11/11/62 11/26/15 11/30/69 10/27/13 11/11/62 12/13/64 10/9/66 9/20/35 9/20/35 10/9/66 11/25/02 9/20/04 12/12/65 12/12/65 12/174 11/17/68	POINTS TOUCHDOWNS RUSHING TDS PASSING TDS FIELD GOALS ATTEMPTED FIELD GOALS MADE TOTAL FIRST DOWNS RUSHING FIRST DOWNS PASSING FIRST DOWNS TOTAL NET YARDS RUSHING ATTEMPTS NET YARDS RUSHING NET YARDS RUSHING OB SACKS ALLOWED GROSS YARDS PASSING QB SACKS ALLOWED GROSS YARDS PASSING PASS ATTEMPTS PASS COMPLETIONS INTERCEPTIONS THROWN TOTAL TURNOVERS FUMBLES BY FUMBLES LOST	0 0 0 1 0 29 10 -33 0 0 0 0 0 0 0	last vs. NYG last vs. Pit. last vs. Dal. last vs. Pit. last at NYG last vs. Was. (3x) last at Cle (6x) last vs. Arz. (8x) last at Cle. vs. Brooklyn (2x) last vs. Arz. vs. Brooklyn NA last vs. NYG (4x) last at Cle. at Cle. (5x) last at Cle. last at Cin. last vs. GB last vs. Was. last vs. Dal.	9/25/16 1/1/17 9/25/16 11/6/16 12/11/16 12/3/50 11/27/08 12/3/50 12/3/50 12/2/43 12/22/16 12/3/50 12/3/50 12/3/50 12/3/50 12/4/16 11/28/16 12/11/16 1/1/17		
8 5 7 21 22 652 67 370 440 11 447 63 37 9 12 8 6 15	at NYG [3x] last at NYG vs. GB [12x] last last at Det. at NO [7x] last vs. NYG vs. GB [2x] last vs. GB at StL at Dal. at Det. at Det. at Dal. at Dal. at Dal. at SF vs. Min. at SF vs. Min. at Pit. [2x] last at Pit. vs. GB [2x] last at NYG at Was.	11/26/72 11/11/62 11/26/15 11/30/69 10/27/13 11/11/62 12/13/64 10/9/66 9/20/35 9/20/35 10/9/66 11/25/02 9/20/04 12/12/65 12/12/65 12/12/65 12/1/74 11/17/68 11/5/39	POINTS TOUCHDOWNS RUSHING TDS PASSING TDS FIELD GOALS ATTEMPTED FIELD GOALS MADE TOTAL FIRST DOWNS RUSHING FIRST DOWNS PASSING FIRST DOWNS TOTAL NET YARDS RUSHING ATTEMPTS NET YARDS RUSHING NET YARDS RUSHING OB SACKS ALLOWED GROSS YARDS PASSING QB SACKS ALLOWED GROSS YARDS PASSING PASS ATTEMPTS PASS COMPLETIONS INTERCEPTIONS THROWN TOTAL TURNOVERS FUMBLES BY FUMBLES LOST PUNTS	0 0 0 1 0 29 10 -33 0 0 0 0 0 0 0 0 0 0 0 0	last vs. NYG last vs. Pit. last vs. Dal. last vs. Pit. last at NYG last vs. Was. (3x) last at Cle (6x) last vs. Arz. (8x) last at Cle. vs. Brooklyn (2x) last vs. Arz. vs. Brooklyn NA last vs. NYG (4x) last at Cle. at Cle. (5x) last at Cle. last at Cin. last vs. GB last vs. Was. last vs. Dal. last at Pit.	9/25/16 1/1/17 9/25/16 11/6/16 12/11/16 12/3/50 11/27/08 12/3/50 12/3/50 12/2/43 12/22/16 12/3/50 12/3/50 12/3/50 12/3/50 12/4/16 11/28/16 12/11/16		
8 6 5 7 21 22 652 67 370 440 11 447 63 37 9 12 8 6 15 69.0	at NYG [3x] last at NYG vs. GB [12x] last last at Det. at NO [7x] last vs. NYG vs. GB [2x] last vs. GB at StL at Dal. at Det. at Det. at Det. at Dal. at Dal. at Dal. at SF vs. Min. at SF vs. Min. at Pit. [2x] last at Pit. vs. GB [2x] last at NYG at Was. at Was.	11/26/72 11/11/62 11/30/69 10/27/13 11/11/62 12/13/64 10/9/66 9/20/35 9/20/35 10/9/66 9/15/91 10/9/66 11/25/02 9/20/04 12/12/65 12/12/65 12/1/74 11/17/68 11/5/39 12/27/03	POINTS TOUCHDOWNS RUSHING TDS PASSING TDS FIELD GOALS ATTEMPTED FIELD GOALS MADE TOTAL FIRST DOWNS RUSHING FIRST DOWNS PASSING FIRST DOWNS TOTAL NET YARDS RUSHING ATTEMPTS NET YARDS RUSHING NET YARDS RUSHING OB SACKS ALLOWED GROSS YARDS PASSING PASS ATTEMPTS PASS COMPLETIONS INTERCEPTIONS THROWN TOTAL TURNOVERS FUMBLES BY FUMBLES LOST PUNTIS PUNTING AVERAGE	0 0 0 1 0 29 10 -33 0 0 0 0 0 0 0 0 0 0 0 0 0 0 0 0	last vs. NYG last vs. Pit. last vs. Dal. last vs. Pit. last at NYG last vs. Was. (3x) last at Cle (6x) last vs. Arz. (8x) last at Cle. vs. Brooklyn (2x) last vs. Arz. vs. Brooklyn NA last vs. NYG (4x) last at Cle. at Cle. (5x) last at Cle. last at Cin. last vs. GB last vs. Was. last vs. Dal. last at Pit. NA	9/25/16 1/1/17 9/25/16 12/11/16 12/3/50 11/27/08 12/3/50 12/3/50 12/3/50 12/3/50 12/3/50 12/3/50 12/3/50 12/4/16 11/28/16 12/11/16 1/1/17 11/7/04		
8 5 7 21 22 652 67 370 440 11 447 63 37 9 12 8 6 15	at NYG [3x] last at NYG vs. GB [12x] last last at Det. at NO [7x] last vs. NYG vs. GB [2x] last vs. GB at StL at Dal. at Det. at Det. at Dal. at Dal. at Dal. at SF vs. Min. at SF vs. Min. at Pit. [2x] last at Pit. vs. GB [2x] last at NYG at Was.	11/26/72 11/11/62 11/26/15 11/30/69 10/27/13 11/11/62 12/13/64 10/9/66 9/20/35 9/20/35 10/9/66 11/25/02 9/20/04 12/12/65 12/12/65 12/12/65 12/1/74 11/17/68 11/5/39	POINTS TOUCHDOWNS RUSHING TDS PASSING TDS FIELD GOALS ATTEMPTED FIELD GOALS MADE TOTAL FIRST DOWNS RUSHING FIRST DOWNS PASSING FIRST DOWNS TOTAL NET YARDS RUSHING ATTEMPTS NET YARDS RUSHING NET YARDS RUSHING OB SACKS ALLOWED GROSS YARDS PASSING QB SACKS ALLOWED GROSS YARDS PASSING PASS ATTEMPTS PASS COMPLETIONS INTERCEPTIONS THROWN TOTAL TURNOVERS FUMBLES BY FUMBLES LOST PUNTS	0 0 0 1 0 29 10 -33 0 0 0 0 0 0 0 0 0 0 0 0 0 0 0 0 0	last vs. NYG last vs. Pit. last vs. Dal. last vs. Pit. last at NYG last vs. Was. (3x) last at Cle (6x) last vs. Arz. (8x) last at Cle. vs. Brooklyn (2x) last vs. Arz. vs. Brooklyn NA last vs. NYG (4x) last at Cle. at Cle. (5x) last at Cle. last at Cin. last vs. GB last vs. Was. last vs. Dal. last at Pit.	9/25/16 1/1/17 9/25/16 11/6/16 12/11/16 12/3/50 11/27/08 12/3/50 12/3/50 12/2/43 12/22/16 12/3/50 12/3/50 12/3/50 12/3/50 12/4/16 11/28/16 12/11/16 1/1/17		

# 2016 NFL STANDINGS & SCHEDULE

2016 NFL STANDINGS AND SCHEDULE	TAND	INGS	AN	D SC	HEDU	щ															
NFC EAST	>		TDiv	iv Conf	f Wk1	Wk 2	Wk 3	Wk 4	Wk 5	Wk 6	Wk 7	Wk 8	Wk 9	Wk 10	Wk 11	Wk 12	Wk 13	Wk 14	Wk 15	Wk 16	Wk 17
d <b>Dallas</b>	13	ი ო	0 3-3			at Was		at SF	CIN		(BYE)	-	at Cle	_	BAL	WAS		at NYG	ЦВ	DET	at Phi
p NY Giants	11	5	0 4-2	-2 8-4	at Dal	NO	_	at Min	at GB	BAL	at LA	(BYE)	IHd	CIN	CHI	at Cle	_	DAL	DET	at Phi	at Was
e Washington	8					DAL	at NYG	CLE	_		<u>ب</u>		(BYE)		GB	at Dal	at Arz	at Phi	CAR	at Chi	NYG
e Philadelphia	4	6	0 2-4		CLE	at Chi	PIT	(BYE)	at Det	at Was	NW	at Dal a	at NYG	ATL	at Sea	GB	at Cin	WAS	at Bal	NYG	DAL
NFC NORTH	8	_	T Div	iv Con	•																
d <b>Green Bay</b>	10	9	0 5-1		at Jax	at Min	DET	(BYE)	NYG	DAL	CHI	at Atl	QN	_	at Was	at Phi	ПОН	SEA	at Chi	NIM	at Det
p Detroit	6	7	0 3-3		i at Ind	TEN	at GB	at Chi	IH	۲	WAS	at Hou	at Min	(BYE)	XAL	MIN	at NO	CHI	at NYG	at Dal	GB
e Minnesota	80				at Ten	GB	at Car	NYG	NOH	(BYE)	at Phi	at Chi		at Was	ARZ	at Det	DAL	at Jax	DNI	at GB	CHI
e Chicago	е	13 (	0 2-4	-4 3-9	at Hou	PHI	at Dal	DET	at Ind	JAX	at GB	MIN	(BYE)	at TB ;	at NYG	TEN	SF	at Det	GB	WAS	at Min
<b>NFC SOUTH</b>	8	_	T Div	iv Cont																	
d <b>Atlanta</b>	11	2	0 5-1	-1 9-3	TB	at Oak	at NO	CAR	at Den	at Sea	SD	GB	at TB	at Phi	(BYE)	ARZ	KC	at LA	SF	at Car	NO
e Tampa Bay	6	7	0 4-2	-2 7-5	i at Atl	at Arz	P	DEN	at Car	(BYE)	at SF	OAK	ATL	CHI	at KC	SEA	at SD	Q	at Dal	at NO	CAR
e New Orleans	7	6	0 2-	2-4 6-6	OAK	at NYG	ATL	at SD	(BYE)	CAR	at KC	SEA	at SF	DEN	at Car	۲	DET	at TB	at Arz	TB	at Atl
e <b>Carolina</b>	9	10	0 1-5	-5 5-7	/ at Den	SF	MIN	at Atl	ΠB	at NO	(BYE)	ARZ	at LA	Хc	NO	at Oak	at Sea	SD	at Was	ATL	at TB
<b>NFC WEST</b>	3	_	T Div	iv Con																	
d Seattle	10	2	1 3-2	3-2-1 6-5-1	1 MIA	at LA	SF	at NYJ	(BYE)	ATL	at Arz-t	at NO	BUF	at NE	IHd	at TB	CAR	at GB	P	ARZ	at SF
e <b>Arizona</b>	7	8	1 4-1-1	I-1 6-5-1	R	TB	at Buf	P	at SF	Γλ	SEA-t	at Car	(BYE)	SF	at Min	at Atl	WAS	at Mia	Q	at Sea	at LA
e Los Angeles	4	12 (	0 2-	2-4 3-9	at SF	SEA	at TB	at Arz	BUF	at Det	NYG	(BYE)	CAR	at NYJ	MIA	at NO	at NE	ATL	at Sea	SF	ARZ
e San Francisco	2	14 (	0 2-4	-4 2-10	Z	at Car	at Sea	DAL	ARZ	at Buf	TΒ	(BYE)	oN	at Arz	NE	at Mia	at Chi	ΓλΝ	at Atl	at LA	SEA
AFC FAST	3	_	T Div	iv Conf	f Wk 1	Wk 2	Wk 3	Wk A	Wk 5	Wk 6	Wk 7	Wk 8	WI 9	Wk 10	Wk 11	Wk 12	Wk 13	Wk 16	Wk 15	Wk 16	Wk 17
	;	c				VIV				NIC	-			V L C	1010		ν.			I VI	- 4 Mile
a New England 5 Miami	₫ €			-				ра С С	at Cle									DAL AD7	at Den		at Mia NF
	2 6		+ -																		
e burrato e NY lets	- u	- F	-			ot Ruf	at KC		at LA et Dit				at Sea		at CIN (RVF)					MIA at NF	
	> >											_		S							5
d <b>Pittsburgh</b>	11	ى م	0 5-1	-1 9-3	at Was	CIN	at Phi	Х С	ΓλΝ	at Mia	Ψ	(BYE)	at Bal	DAL	at Cle	at Ind	NYG	at Buf	at Cin	BAL	CLE
e Baltimore	ω	8	0 4-2			at Cle	at Jax	OAK	WAS				PIT		at Dal	CIN	MIA	at NE	IHd	at Pit	at Cin
e Cincinnati	9	6	1 3-3	-3 5-7	at NYJ	at Pit	DEN	MIA	at Dal	at NE	CLE	WAS-t	(BYE)	at NYG	BUF	at Bal	IHI	at Cle	PIT	at Hou	BAL
e Cleveland	1	15 (	9-0 0	-6 1-11	1 at Phi	BAL	at Mia	at Was	NE	at Ten	at Cin	ΓλN	DAL	at Bal	PIT	NYG	(BYE)	CIN	at Buf	SD	at Pit
AFC SOUTH	8	_	T Div	iv Con	-																
d Houston	6	7	0 5-1	-1 7-5	CHI	ХС	at NE	TEN	at Min	QN	at Den		(BYE)	at Jax	at Oak	SD	at GB	at Ind	XAL	CIN	at Ten
e <b>Tennessee</b>	6	7				at Det	OAK	at Hou	at Mia	CLE	QN		at SD	GB	at Ind	· _	(BYE)	DEN	at KC	at Jax	НОИ
e <b>Indianapolis</b>	8				-	at Den	SD	at Jax		at Hou	at Ten	Υ Υ	at GB	(BYE)	TEN	PIT	at NYJ		at Min	at Oak	JAX
e Jacksonville	ო	13	0 2-4	-4 2-10	GB	at SD	BAL	QN	(BYE)	at Chi	OAK	at Ten	at KC	ПОН	at Det	at Buf	DEN	NIM	at Hou	TEN	at Ind
AFC WEST	3	_	T Div	iv Con																	
d Kansas City	12	4				at Hou	ΓλΝ	at Pit	-	at Oak	Q	at Ind		at Car		at Den	at Atl	OAK	TEN	DEN	at SD
p Oakland	12	4		-3 9-3		ATL	at Ten	at Bal	SD			~	_	(BYE)	<b>NOH</b>	CAR	BUF	at KC	at SD	QN	at Den
e <b>Denver</b>	6					QN	at Cin	at TB	ATL	at SD		_		at NO		х Х	at Jax	at Ten	ЧN	at KC	OAK
e San Diego	Q	1	0 1-5	-5 4-8	at KC	<b>XAL</b>	at Ind	Q	at Oak	DEN	at Atl	at Den	TEN	MIA	(BYE)	at Hou	TB	at Car	OAK	at Cle	Х С

highlighted opponent - win III d - clinched division title III p - clinched playoff berth III e - eliminated from playoff contention

OFFENSE	_							
	Oak.	Hou.	Det.	Sea.	Miami	Pitt.	NY-G	G.B.
GAMES (Won-Lost)	12-4	9-7	9-7	10-5-1	10-6	11-5	11-5	10-6
FIRST DOWNS	334 98	305 102	329 76	313 85	278 90	336 97	289 73	349 91
Rushing Passing	198	173	217	203	167	210	190	222
Penalty	38	30	36	205	21	210	26	36
YDS GAINED (tot)	5973	5035	5421	5715	5324	5962	5291	5900
Avg per Game	373.3	314.7	338.8	357.2	332.8	372.6	330.7	368.8
RUSHING (net)	1922	1859	1310	1591	1824	1760	1412	1701
Avg per Game	120.1	116.2	81.9	99.4	114.0	110.0	88.3	106.3
Rushes	434	456	350	403	405	409	398	374
Yards per Rush	4.4	4.1	3.7	3.9	4.5	4.3	3.5	4.5
PASSING (net)	4051	3176	4111	4124 257.8	3500	4202	3879	4199
Avg per Game Passes Att.	253.2 596	198.5 583	256.9 594	257.8 567	218.8 477	262.6 596	242.4 598	262.4 620
Completed	379	347	388	368	316	381	377	403
Pct Completed	63.6	59.5	65.3	64.9	66.2	63.9	63.0	65.0
Yards Gained	4137	3418	4327	4422	3716	4377	4027	4445
Sacked	18	32	37	42	30	21	22	35
Yards Lost	86	242	216	298	216	175	148	246
Had intercepted	7	16	10	12	15	15	16	8
Yards Opp Ret	84	165	117	153	104	220	169	85
Opp TDs on Int	0	0	1	0	1	0	1	0
PUNTS Avg Yards	81 48.6	72 47.5	62 48.5	72 43.4	90 44.3	69 44.9	93 46.2	56 43.2
PUNT RETURNS	48.0	39	20	30	36	22	40.2	26
Avg Return	9.3	10.9	12.3	8.3	9.1	8.4	6.1	9.0
Returned for TD	0	1	2	0	1	0.1	0.1	0
KICKOFF RETURNS	26	30	35	35	35	28	31	32
Avg Return	20.5	18.6	22.7	23.1	25.1	21.5	23.8	19.7
Returned for TD	0	0	0	0	1	0	0	0
PENALTIES	147	87	100	117	125	113	88	100
Yards Penalized	1251	868	861	970	1141	1068	857	827
FUMBLES BY	17	20	9	22	26	16	22	21
Fumbles Lost Opp Fumbles	7 27	8 15	5 12	6 19	8 24	3 21	11 21	9 13
Opp Fum Lost	14	6	4	8	24	10	8	8
POSS. TIME (avg)		31:20	29:54	29:36	28:23	30:22	28:19	31:14
TOUCHDOWNS	47	25	36	37	45	47	36	51
Rushing	17	8	9	13	14	13	6	11
Passing	29	15	24	23	27	33	26	40
Returns	1	2	2	-	4			
			3	1	4	1	4	0
EXTRA-PT KICKS	37/39	22/25	31/33	29/35	41/42	37/37	31/35	44/47
2-PT CONVERSIONS	37/39 5/7	22/25 0/0	31/33 1/2	29/35 1/2	41/42 1/2	37/37 3/9	31/35 0/1	44/47 2/4
2-PT CONVERSIONS FIELD GOALS/FGA	37/39 5/7 29/35	22/25 0/0 35/41	31/33 1/2 31/36	29/35 1/2 33/37	41/42 1/2 16/21	37/37 3/9 24/28	31/35 0/1 21/22	44/47 2/4 26/30
2-PT CONVERSIONS	37/39 5/7	22/25 0/0	31/33 1/2	29/35 1/2	41/42 1/2	37/37 3/9	31/35 0/1	44/47 2/4
2-PT CONVERSIONS FIELD GOALS/FGA	37/39 5/7 29/35	22/25 0/0 35/41	31/33 1/2 31/36	29/35 1/2 33/37	41/42 1/2 16/21	37/37 3/9 24/28	31/35 0/1 21/22	44/47 2/4 26/30
2-PT CONVERSIONS FIELD GOALS/FGA POINTS SCORED	37/39 5/7 29/35 416	22/25 0/0 35/41 279	31/33 1/2 31/36 346	29/35 1/2 33/37 354	41/42 1/2 16/21 363	37/37 3/9 24/28 399 Pitt.	31/35 0/1 21/22 310	44/47 2/4 26/30 432
2-PT CONVERSIONS FIELD GOALS/FGA POINTS SCORED DEFENSE POINTS ALLOWED OPP FIRST DOWNS	37/39 5/7 29/35 416 <b>Oak.</b> 385 318	22/25 0/0 35/41 279 <b>Hou.</b> 328 272	31/33 1/2 31/36 346 <b>Det.</b> 358 333	29/35 1/2 33/37 354 <b>Sea.</b> 292 307	41/42 1/2 16/21 363 <b>Miami</b> 380 349	37/37 3/9 24/28 399 <b>Pitt.</b> 327 313	31/35 0/1 21/22 310 <b>NY-G</b> 284 298	44/47 2/4 26/30 432 G.B. 388 329
2-PT CONVERSIONS FIELD GOALS/FGA POINTS SCORED DEFENSE POINTS ALLOWED OPP FIRST DOWNS Rushing	37/39 5/7 29/35 416 <b>Oak.</b> 385 318 94	22/25 0/0 35/41 279 Hou. 328 272 87	31/33 1/2 31/36 346 <b>Det.</b> 358 333 99	29/35 1/2 33/37 354 <b>Sea.</b> 292 307 94	41/42 1/2 16/21 363 <b>Miami</b> 380 349 109	37/37 3/9 24/28 399 <b>Pitt.</b> 327 313 95	31/35 0/1 21/22 310 <b>NY-G</b> 284 298 82	44/47 2/4 26/30 432 G.B. 388 329 80
2-PT CONVERSIONS FIELD GOALS/FGA POINTS SCORED DEFENSE POINTS ALLOWED OPP FIRST DOWNS Rushing Passing	37/39 5/7 29/35 416 <b>Oak.</b> 385 318 94 188	22/25 0/0 35/41 279 Hou. 328 272 87 157	31/33 1/2 31/36 346 <b>Det.</b> 358 333 99 206	29/35 1/2 33/37 354 <b>Sea.</b> 292 307 94 180	41/42 1/2 16/21 363 <b>Miami</b> 380 349 109 199	37/37 3/9 24/28 399 <b>Pitt.</b> 327 313 95 184	31/35 0/1 21/22 310 <b>NY-G</b> 284 298 82 191	44/47 2/4 26/30 432 <b>G.B.</b> 388 329 80 227
2-PT CONVERSIONS FIELD GOALS/FGA POINTS SCORED DEFENSE POINTS ALLOWED OPP FIRST DOWNS Rushing Passing Penalty	37/39 5/7 29/35 416 <b>Oak.</b> 385 318 94 188 36	22/25 0/0 35/41 279 Hou. 328 272 87 157 28	31/33 1/2 31/36 346 <b>Det.</b> 358 333 99 206 28	29/35 1/2 33/37 354 <b>Sea.</b> 292 307 94 180 33	41/42 1/2 16/21 363 <b>Miami</b> 380 349 109 199 41	37/37 3/9 24/28 399 <b>Pitt.</b> 327 313 95 184 34	31/35 0/1 21/22 310 <b>NY-G</b> 284 298 82 191 25	44/47 2/4 26/30 432 <b>G.B.</b> 388 329 80 227 22
2-PT CONVERSIONS FIELD GOALS/FGA POINTS SCORED DEFENSE POINTS ALLOWED OPP FIRST DOWNS Rushing Passing Penalty OPP YARDS GAINED	37/39 5/7 29/35 416 <b>Oak.</b> 385 318 94 188 36 6001	22/25 0/0 35/41 279 <b>Hou.</b> 328 272 87 157 28 4821	31/33 1/2 31/36 346 <b>Det.</b> 358 333 99 206 28 5676	29/35 1/2 33/37 354 <b>Sea.</b> 292 307 94 180 33 5099	41/42 1/2 16/21 363 <b>Miami</b> 380 349 109 199 41 6122	37/37 3/9 24/28 399 <b>Pitt.</b> 327 313 95 184 34 5482	31/35 0/1 21/22 310 <b>NY-G</b> 284 298 82 191 25 5435	44/47 2/4 26/30 432 <b>G.B.</b> 388 329 80 227 22 5823
2-PT CONVERSIONS FIELD GOALS/FGA POINTS SCORED DEFENSE POINTS ALLOWED OPP FIRST DOWNS Rushing Passing Penalty OPP YARDS GAINED Avg per Game	37/39 5/7 29/35 416 <b>Oak.</b> 385 318 94 188 36 6001 375.1	22/25 0/0 35/41 279 <b>HOU.</b> 328 272 87 157 28 4821 301.3	31/33 1/2 31/36 346 <b>Det.</b> 358 333 99 206 28 5676 354.8	29/35 1/2 33/37 354 <b>Sea.</b> 292 307 94 180 33 5099 318.7	41/42 1/2 16/21 363 <b>Miami</b> 380 349 109 199 41 6122 382.6	37/37 3/9 24/28 399 <b>Pitt.</b> 327 313 95 184 34 5482 342.6	31/35 0/1 21/22 310 <b>NY-G</b> 284 298 82 191 25 5435 339.7	44/47 2/4 26/30 432 <b>G.B.</b> 388 329 80 227 22 5823 363.9
2-PT CONVERSIONS FIELD GOALS/FGA POINTS SCORED DEFENSE POINTS ALLOWED OPP FIRST DOWNS Rushing Passing Penalty OPP YARDS GAINED	37/39 5/7 29/35 416 <b>Oak.</b> 385 318 94 188 36 6001	22/25 0/0 35/41 279 <b>Hou.</b> 328 272 87 157 28 4821	31/33 1/2 31/36 346 <b>Det.</b> 358 333 99 206 28 5676	29/35 1/2 33/37 354 <b>Sea.</b> 292 307 94 180 33 5099	41/42 1/2 16/21 363 <b>Miami</b> 380 349 109 199 41 6122	37/37 3/9 24/28 399 <b>Pitt.</b> 327 313 95 184 34 5482	31/35 0/1 21/22 310 <b>NY-G</b> 284 298 82 191 25 5435	44/47 2/4 26/30 432 <b>G.B.</b> 388 329 80 227 22 5823
2-PT CONVERSIONS FIELD GOALS/FGA POINTS SCORED DEFENSE POINTS ALLOWED OPP FIRST DOWNS Rushing Passing Penalty OPP YARDS GAINED Avg per Game OPP RUSHING(net)	37/39 5/7 29/35 416 <b>Oak.</b> 385 318 94 188 36 6001 375.1 1881	22/25 0/0 35/41 279 <b>Hou.</b> 328 272 87 157 28 4821 301.3 1595	31/33 1/2 31/36 346 <b>Det.</b> 358 333 99 206 28 5676 354.8 1701	29/35 1/2 33/37 354 <b>Sea.</b> 292 307 94 180 33 5099 318.7 1487	41/42 1/2 16/21 363 <b>Miami</b> 380 349 109 199 41 6122 382.6 2247	37/37 3/9 24/28 399 <b>Pitt.</b> 327 313 95 184 34 5482 342.6 1600	31/35 0/1 21/22 310 <b>NY-G</b> 284 298 82 191 25 5435 339.7 1417	44/47 2/4 26/30 432 <b>G.B.</b> 388 329 80 227 22 5823 363.9 1515
2-PT CONVERSIONS FIELD GOALS/FGA POINTS SCORED DEFENSE POINTS ALLOWED OPP FIRST DOWNS Rushing Passing Penalty OPP YARDS GAINED Avg per Game OPP RUSHING(net) Avg per Game	37/39 5/7 29/35 416 <b>Oak.</b> 385 318 94 188 36 6001 375.1 1881 117.6	22/25 0/0 35/41 279 Hou. 328 272 87 157 28 4821 301.3 1595 99.7 397 4.0	31/33 1/2 31/36 346 <b>Det.</b> 358 333 99 206 28 5676 354.8 1701 106.3	29/35 1/2 33/37 354 <b>Sea.</b> 292 307 94 180 33 5099 318.7 1487 92.9	41/42 1/2 16/21 363 <b>Miami</b> 380 349 109 199 41 6122 382.6 2247 140.4	37/37 3/9 24/28 399 <b>Pitt.</b> 327 313 95 184 34 5482 342.6 1600 100.0 369 4.3	31/35 0/1 21/22 310 <b>NY-G</b> 284 298 82 191 25 5435 339.7 1417 88.6	44/47 2/4 26/30 432 <b>G.B.</b> 388 329 80 227 22 5823 363.9 1515 94.7
2-PT CONVERSIONS FIELD GOALS/FGA POINTS SCORED DEFENSE POINTS ALLOWED OPP FIRST DOWNS Rushing Passing Penalty OPP YARDS GAINED Avg per Game OPP RUSHING(net) Avg per Game Rushes Yards per Rush OPP PASSING(net)	37/39 5/7 29/35 416 <b>Oak.</b> 385 318 94 188 36 6001 375.1 1881 117.6 421 4.5 4120	22/25 0/0 35/41 279 Hou. 328 272 87 157 28 4821 301.3 1595 99.7 397 4.0 3226	31/33 1/2 31/36 346 <b>Det.</b> 358 333 99 206 28 5676 354.8 1701 106.3 389 4.4 3975	29/35 1/2 33/37 354 <b>Sea.</b> 292 307 94 180 33 5099 318.7 1487 92.9 441 3.4 3612	41/42 1/2 16/21 363 <b>Miami</b> 380 349 109 199 41 6122 382.6 2247 140.4 464 464 4.8 3875	37/37 3/9 24/28 399 <b>Pitt.</b> 327 313 95 184 34 5482 342.6 1600 100.0 369 4.3 3882	31/35 0/1 21/22 310 <b>NY-G</b> 284 298 82 191 25 5435 339.7 1417 88.6 397 3.6 4018	44/47 2/4 26/30 432 <b>G.B.</b> 388 329 80 227 22 5823 363.9 1515 94.7 376 4.0 4308
2-PT CONVERSIONS FIELD GOALS/FGA POINTS SCORED DEFENSE POINTS ALLOWED OPP FIRST DOWNS Rushing Passing Penalty OPP YARDS GAINED Avg per Game OPP RUSHING(net) Avg per Game Yards per Rush OPP PASSING(net) Avg per Game	37/39 5/7 29/35 416 <b>Oak.</b> 385 318 94 188 36 6001 375.1 1881 117.6 421 4.5 4120 257.5	22/25 0/0 35/41 279 Hou. 328 272 87 157 28 4821 301.3 1595 99.7 397 4.0 3226 201.6	31/33 1/2 31/36 346 <b>Det.</b> 358 333 99 206 28 5676 354.8 1701 106.3 389 4.4 3975 248.4	29/35 1/2 33/37 354 <b>Sea.</b> 292 307 94 180 33 5099 318.7 1487 92.9 441 3.4 3612 225.8	41/42 1/2 16/21 363 <b>Miami</b> 380 349 109 199 41 6122 382.6 2247 140.4 464 4.8 3875 242.2	37/37 3/9 24/28 399 <b>Pitt.</b> 327 313 95 184 34 5482 342.6 1600 100.0 369 4.3 3882 242.6	31/35 0/1 21/22 310 <b>NY-G</b> 284 298 82 191 25 5435 339.7 1417 88.6 397 3.6 4018 251.1	44/47 2/4 26/30 432 <b>G.B.</b> 388 329 80 227 22 5823 363.9 1515 94.7 376 4.0 4308 269.3
2-PT CONVERSIONS FIELD GOALS/FGA POINTS SCORED DEFENSE POINTS ALLOWED OPP FIRST DOWNS Rushing Passing Penalty OPP YARDS GAINED Avg per Game OPP RUSHING(net) Avg per Game Rushes Yards per Rush OPP FASSING(net) Avg per Game Passes Att.	37/39 5/7 29/35 416 <b>Oak.</b> 385 318 94 188 36 6001 375.1 1881 117.6 421 4.5 4120 257.5 541	22/25 0/0 35/41 279 Hou. 328 272 87 157 28 4821 301.3 1595 99.7 397 4.0 3226 201.6 522	31/33 1/2 31/36 346 <b>Det.</b> 358 333 99 206 28 5676 354.8 1701 106.3 389 4.4 3975 248.4 549	29/35 1/2 33/37 354 <b>Sea.</b> 292 307 94 180 33 5099 318.7 1487 92.9 441 3.4 3612 225.8 537	41/42 1/2 16/21 363 <b>Miami</b> 380 349 109 199 41 6122 382.6 2247 140.4 464 4.8 3875 242.2 591	37/37 3/9 24/28 399 <b>Pitt.</b> 327 313 95 184 342 5482 342.6 1600 100.0 369 4.3 3882 242.6 590	31/35 0/1 21/22 310 <b>NY-G</b> 284 298 82 191 25 5435 339.7 1417 88.6 397 3.6 4018 251.1 630	44/47 2/4 26/30 432 <b>G.B.</b> 388 329 80 227 22 5823 363.9 1515 94.7 376 4.0 4308 269.3 571
2-PT CONVERSIONS FIELD GOALS/FGA POINTS SCORED DEFENSE POINTS ALLOWED OPP FIRST DOWNS Rushing Penalty OPP YARDS GAINED Avg per Game OPP RUSHING(net) Avg per Game Rushes Yards per Rush OPP PASSING(net) Avg per Game Passes Att. Completed	37/39 5/7 29/35 416 <b>Oak.</b> 385 318 94 188 36 6001 375.1 1881 117.6 421 4.5 4120 257.5 541 328	22/25 0/0 35/41 279 Hou. 328 272 87 157 28 4821 301.3 1595 99.7 397 4.0 3226 201.6 522 319	31/33 1/2 31/36 346 <b>Det.</b> 358 333 99 206 28 5676 354.8 1701 106.3 389 4.4 3975 248.4 549 399	29/35 1/2 33/37 354 <b>Sea.</b> 292 307 94 180 33 5099 318.7 1487 92.9 441 3.4 3612 225.8 537 331	41/42 1/2 16/21 363 <b>Miami</b> 380 349 109 199 41 6122 382.6 2247 140.4 464 4.8 3875 242.2 591 368	37/37 3/9 24/28 399 <b>Pitt.</b> 327 313 95 184 34 5482 342.6 1600 100.0 369 4.3 3882 242.6 590 381	31/35 0/1 21/22 310 <b>NY-G</b> 284 298 82 191 25 5435 339.7 1417 88.6 397 3.6 4018 251.1 630 369	44/47 2/4 26/30 432 <b>G.B.</b> 388 329 80 227 22 5823 363.9 1515 94.7 376 4.0 4308 269.3 571 370
2-PT CONVERSIONS FIELD GOALS/FGA POINTS SCORED DEFENSE POINTS ALLOWED OPP FIRST DOWNS Rushing Penalty OPP YARDS GAINED Avg per Game OPP RUSHING(net) Avg per Game Rushes Yards per Rush OPP PASSING(net) Avg per Game Passes Att. Completed Pct Completed	37/39 5/7 29/35 416 <b>Oak.</b> 385 318 94 188 36 6001 375.1 1881 117.6 421 4.5 4120 257.5 541 328 60.6	22/25 0/0 35/41 279 Hou. 328 272 87 157 28 4821 301.3 1595 99.7 397 4.0 3226 201.6 522 319 61.1	31/33 1/2 31/36 346 <b>Det.</b> 358 333 99 206 28 5676 354.8 1701 106.3 389 4.4 3975 248.4 549 399 72.7	29/35 1/2 33/37 354 <b>Sea.</b> 292 307 94 180 33 5099 318.7 1487 92.9 441 3.4 3612 225.8 537 331 61.6	41/42 1/2 16/21 363 <b>Miami</b> 380 349 109 199 41 6122 382.6 2247 140.4 464 4.8 3875 242.2 591 368 62.3	37/37 3/9 24/28 399 <b>Pitt.</b> 327 313 95 184 34 5482 342.6 1600 100.0 369 4.3 3882 242.6 590 381 64.6	31/35 0/1 21/22 310 <b>NY-G</b> 284 298 82 191 25 5435 339.7 1417 88.6 397 3.6 4018 251.1 630 369 58.6	44/47 2/4 26/30 432 <b>G.B.</b> 388 329 80 227 22 5823 363.9 1515 94.7 376 4.0 4308 269.3 571 370 64.8
2-PT CONVERSIONS FIELD GOALS/FGA POINTS SCORED DEFENSE POINTS ALLOWED OPP FIRST DOWNS Rushing Passing Penalty OPP YARDS GAINED Avg per Game OPP RUSHING(net) Avg per Game Rushes Yards per Rush OPP PASSING(net) Avg per Game Passes Att. Completed Pct Completed Sacked	37/39 5/7 29/35 416 <b>Oak.</b> 385 318 94 188 36 6001 375.1 1881 117.6 421 4.5 4120 257.5 541 328 60.6 25	22/25 0/0 35/41 279 Hou. 328 272 87 157 28 4821 301.3 1595 99.7 397 4.0 3226 201.6 522 319 61.1 31	31/33 1/2 31/36 346 <b>Det.</b> 358 333 99 206 28 5676 354.8 1701 106.3 389 4.4 3975 248.4 549 399 72.7 26	29/35 1/2 33/37 354 <b>Sea.</b> 292 307 94 180 33 5099 318.7 1487 92.9 441 3.4 3612 225.8 537 331 61.6 42	41/42 1/2 16/21 363 <b>Miami</b> 380 349 109 199 41 6122 382.6 2247 140.4 464 4.8 3875 242.2 591 368 62.3 33	37/37 3/9 24/28 399 <b>Pitt.</b> 327 313 95 184 34 5482 342.6 1600 100.0 369 4.3 3882 242.6 590 381 64.6 38	31/35 0/1 21/22 310 <b>NY-G</b> 284 298 82 191 25 5435 339.7 1417 88.6 397 3.6 4018 251.1 630 369 58.6 35	44/47 2/4 26/30 432 <b>G.B.</b> 388 329 80 227 22 5823 363.9 1515 94.7 376 4.0 4308 269.3 571 370 64.8 40
2-PT CONVERSIONS FIELD GOALS/FGA POINTS SCORED DEFENSE POINTS ALLOWED OPP FIRST DOWNS Rushing Penalty OPP YARDS GAINED Avg per Game OPP RUSHING(net) Avg per Game Rushes Yards per Rush OPP PASSING(net) Avg per Game Passes Att. Completed Pct Completed	37/39 5/7 29/35 416 <b>Oak.</b> 385 318 94 188 36 6001 375.1 1881 117.6 421 4.5 4120 257.5 541 328 60.6	22/25 0/0 35/41 279 Hou. 328 272 87 157 28 4821 301.3 1595 99.7 397 4.0 3226 201.6 522 319 61.1	31/33 1/2 31/36 346 <b>Det.</b> 358 333 99 206 28 5676 354.8 1701 106.3 389 4.4 3975 248.4 549 399 72.7	29/35 1/2 33/37 354 <b>Sea.</b> 292 307 94 180 33 5099 318.7 1487 92.9 441 3.4 3612 225.8 537 331 61.6	41/42 1/2 16/21 363 <b>Miami</b> 380 349 109 199 41 6122 382.6 2247 140.4 464 4.8 3875 242.2 591 368 62.3	37/37 3/9 24/28 399 <b>Pitt.</b> 327 313 95 184 34 5482 342.6 1600 100.0 369 4.3 3882 242.6 590 381 64.6	31/35 0/1 21/22 310 <b>NY-G</b> 284 298 82 191 25 5435 339.7 1417 88.6 397 3.6 4018 251.1 630 369 58.6	44/47 2/4 26/30 432 <b>G.B.</b> 388 329 80 227 22 5823 363.9 1515 94.7 376 4.0 4308 269.3 571 370 64.8
2-PT CONVERSIONS FIELD GOALS/FGA POINTS SCORED DEFENSE POINTS ALLOWED OPP FIRST DOWNS Rushing Passing Penalty OPP YARDS GAINED Avg per Game OPP RUSHING(net) Avg per Game Rushes Yards per Rush OPP PASSING(net) Avg per Game Passes Att. Completed Pct Completed Sacked Yards Lost	37/39 5/7 29/35 416 <b>Oak.</b> 385 318 94 188 36 6001 375.1 1881 117.6 421 4.5 4120 257.5 541 328 60.6 25 147	22/25 0/0 35/41 279 Hou. 328 272 87 157 28 4821 301.3 1595 99.7 397 4.0 3226 201.6 522 319 61.1 31 198	31/33 1/2 31/36 346 <b>Det.</b> 358 333 99 206 28 5676 354.8 1701 106.3 389 4.4 3975 248.4 549 399 72.7 26 161	$\begin{array}{c} 29/35\\ 1/2\\ 33/37\\ 354\\ \end{array}$	41/42 1/2 16/21 363 <b>Miami</b> 380 349 109 199 41 6122 382.6 2247 140.4 464 4.8 3875 242.2 591 368 62.3 33 226	37/37 3/9 24/28 399 <b>Pitt.</b> 327 313 95 184 34 5482 342.6 1600 100.0 369 4.3 3882 242.6 590 381 64.6 38 259	31/35 0/1 21/22 310 <b>NY-G</b> 284 298 82 191 25 5435 339.7 1417 88.6 397 3.6 4018 251.1 630 369 58.6 35 242	44/47 2/4 26/30 432 <b>G.B.</b> 388 329 80 227 22 5823 363.9 1515 94.7 376 4.0 4308 269.3 571 370 64.8 40 295
2-PT CONVERSIONS FIELD GOALS/FGA POINTS SCORED DEFENSE POINTS ALLOWED OPP FIRST DOWNS Rushing Passing Penalty OPP YARDS GAINED Avg per Game OPP RUSHING(net) Avg per Game Rushes Yards per Rush OPP PASSING(net) Avg per Game Passes Att. Completed Pct Completed Sacked Yards Lost INTERCEPTED BY Yards Returned Returned for TD	37/39 5/7 29/35 416 <b>Oak.</b> 385 318 94 188 36 6001 375.1 1881 117.6 421 4.5 4120 257.5 541 328 60.6 25 147 16 147 1	22/25 0/0 35/41 279 Hou. 328 272 87 157 28 4821 301.3 1595 99.7 397 4.0 3226 201.6 522 319 61.1 31 198 11 132 1	31/33 1/2 31/36 346 <b>Det.</b> 358 333 99 206 28 5676 354.8 1701 106.3 389 4.4 3975 248.4 549 399 72.7 26 161 10 96 1	29/35 1/2 33/37 354 <b>Sea.</b> 292 307 94 180 33 5099 318.7 1487 92.9 441 3612 225.8 537 331 61.6 42 2272 11 72 0	41/42 1/2 16/21 363 <b>Miami</b> 380 349 109 199 41 6122 382.6 2247 140.4 464 4.8 3875 242.2 591 368 62.3 33 226 16 186 1	37/37 3/9 24/28 399 <b>Pitt.</b> 327 313 95 184 34 5482 342.6 1600 100.0 369 4.3 3882 242.6 590 381 64.6 38 259 13 133 0	31/35 0/1 21/22 310 <b>NY-G</b> 284 298 82 191 25 5435 339.7 1417 88.6 397 3.6 4018 251.1 630 369 58.6 35 242 17 174 1	44/47 2/4 26/30 432 <b>G.B.</b> 388 329 80 227 22 5823 363.9 1515 94.7 376 4.0 4308 269.3 571 370 64.8 40 295 17 209 0
2-PT CONVERSIONS FIELD GOALS/FGA POINTS SCORED DEFENSE POINTS ALLOWED OPP FIRST DOWNS Rushing Passing Penalty OPP YARDS GAINED Avg per Game OPP RUSHING(net) Avg per Game Rushes Yards per Rush OPP PASSING(net) Avg per Game Passes Att. Completed Pct Completed Sacked Yards Lost INTERCEPTED BY Yards Returned Returned for TD OPP PUNT RETURNS	37/39 5/7 29/35 416 <b>Oak.</b> 385 318 94 188 36 6001 375.1 1881 117.6 421 4.5 4120 257.5 541 328 60.6 25 147 16 147 16	22/25 0/0 35/41 279 Hou. 328 272 87 157 28 4821 301.3 1595 99.7 397 4.0 3226 201.6 522 319 61.1 31 198 11 132 1 48	31/33 1/2 31/36 346 <b>Det.</b> 358 333 99 206 28 5676 354.8 1701 106.3 389 4.4 3975 248.4 549 399 72.7 26 161 10 96 1 35	29/35 1/2 33/37 354 <b>Sea.</b> 292 307 94 180 33 5099 318.7 1487 92.9 441 3.4 3612 225.8 537 331 61.6 42 272 11 72 0 28	41/42 1/2 16/21 363 <b>Miami</b> 380 349 109 199 41 6122 382.6 2247 140.4 464 48 3875 242.2 591 368 62.3 33 226 16 186 1 37	37/37 3/9 24/28 399 <b>Pitt.</b> 327 313 95 184 34 5482 342.6 1600 100.0 369 4.3 3882 242.6 590 381 64.6 38 259 13 133 0 28	31/35 0/1 21/22 310 <b>NY-G</b> 284 298 82 191 25 5435 339.7 1417 88.6 397 3.6 4018 251.1 630 369 58.6 35 242 17 174 174 1 37	44/47 2/4 26/30 432 <b>G.B.</b> 388 329 80 227 22 5823 363.9 1515 94.7 376 4.0 4308 269.3 571 370 64.8 40 295 17 209 0 16
2-PT CONVERSIONS FIELD GOALS/FGA POINTS SCORED DEFENSE POINTS ALLOWED OPP FIRST DOWNS Rushing Passing Penalty OPP YARDS GAINED Avg per Game OPP RUSHING(net) Avg per Game Rushes Yards per Rush OPP PASSING(net) Avg per Game Passes Att. Completed Pct Completed Sacked Yards Lost INTERCEPTED BY Yards Returned Returned for TD OPP PUNT RETURNS Avg return	37/39 5/7 29/35 416 <b>Oak.</b> 385 318 94 188 36 6001 375.1 1881 117.6 421 4.5 4120 257.5 541 328 60.6 25 147 16 147 1 33 12.3	22/25 0/0 35/41 279 Hou. 328 272 87 157 28 4821 301.3 1595 99.7 397 4.0 3226 201.6 522 319 61.1 31 198 11 132 1 48 9.9	31/33 1/2 31/36 346 <b>Det.</b> 358 333 99 206 28 5676 354.8 1701 106.3 389 4.4 3975 248.4 549 399 72.7 26 161 10 96 1 35 6.0	29/35 1/2 33/37 354 <b>Sea.</b> 292 307 94 180 33 5099 318.7 1487 92.9 441 3.4 3612 225.8 537 331 61.6 42 272 11 72 0 28 8.4	41/42 1/2 16/21 363 <b>Miami</b> 380 349 109 199 41 6122 382.6 2247 140.4 464 4.8 3875 242.2 591 368 62.3 33 226 16 186 1 37 8.1	37/37 3/9 24/28 399 <b>Pitt.</b> 327 313 95 184 342 5482 342.6 1600 100.0 369 4.3 3882 242.6 590 381 64.6 38 259 13 133 0 28 9.6	31/35 0/1 21/22 310 <b>NY-G</b> 284 298 82 191 25 5435 339.7 1417 88.6 397 3.6 4018 251.1 630 369 58.6 35 242 17 174 1 37 8.9	44/47 2/4 26/30 432 <b>G.B.</b> 388 329 80 227 22 5823 363.9 1515 94.7 376 4.0 4308 269.3 571 370 64.8 40 295 17 209 0 16 9.4
2-PT CONVERSIONS FIELD GOALS/FGA POINTS SCORED DEFENSE POINTS ALLOWED OPP FIRST DOWNS Rushing Passing Penalty OPP YARDS GAINED Avg per Game OPP RUSHING(net) Avg per Game Rushes Yards per Rush OPP PASSING(net) Avg per Game Passes Att. Completed Pct Completed Sacked Yards Lost INTERCEPTED BY Yards Returned Returned for TD OPP PUNT RETURNS Avg return OPP KICKOFF RET	37/39 5/7 29/35 416 <b>Oak.</b> 385 318 94 188 36 6001 375.1 1881 117.6 421 4.5 4120 257.5 541 328 60.6 25 147 16 147 1 33 12.3 45	22/25 0/0 35/41 279 Hou. 328 272 87 157 28 4821 301.3 1595 99.7 397 4.0 3226 201.6 522 319 61.1 31 198 11 132 1 48 9.9 48	31/33 1/2 31/36 346 <b>Det.</b> 358 333 99 206 28 5676 354.8 1701 106.3 389 4.4 3975 248.4 549 399 72.7 26 161 10 96 1 35 6.0 23	29/35 1/2 33/37 354 <b>Sea.</b> 292 307 94 180 33 5099 318.7 1487 92.9 441 3.4 3612 225.8 537 331 61.6 42 272 11 72 0 28 8.4 32	41/42 1/2 16/21 363 <b>Miami</b> 380 349 109 199 41 6122 382.6 2247 140.4 464 4.8 3875 242.2 591 368 62.3 33 226 16 186 16 186 1 37 8.1 31	37/37 3/9 24/28 399 <b>Pitt.</b> 327 313 95 184 34 5482 342.6 1600 100.0 369 4.3 3882 242.6 590 381 64.6 38 259 13 133 0 28 9.6 29	31/35 0/1 21/22 310 <b>NY-G</b> 284 298 82 191 25 5435 339.7 1417 88.6 397 3.6 4018 251.1 630 369 58.6 35 242 17 174 1 37 8.9 32	44/47 2/4 26/30 432 <b>G.B.</b> 388 329 80 227 22 5823 363.9 1515 94.7 376 4.0 4308 269.3 571 370 64.8 40 295 17 209 0 16 9.4 41
2-PT CONVERSIONS FIELD GOALS/FGA POINTS SCORED DEFENSE POINTS ALLOWED OPP FIRST DOWNS Rushing Passing Penalty OPP YARDS GAINED Avg per Game OPP RUSHING(net) Avg per Game Rushes Yards per Rush OPP PASSING(net) Avg per Game Passes Att. Completed Pct Completed Sacked Yards Lost INTERCEPTED BY Yards Returned Returned for TD OPP PUNT RETURNS Avg return	37/39 5/7 29/35 416 <b>Oak.</b> 385 318 94 188 36 6001 375.1 1881 117.6 421 4.5 4120 257.5 541 328 60.6 25 147 16 147 16 147 133 12.3 45 19.9	22/25 0/0 35/41 279 Hou. 328 272 87 157 28 4821 301.3 1595 99.7 397 4.0 3226 201.6 522 319 61.1 31 198 11 132 1 48 9.9 48 23.6	31/33 1/2 31/36 346 <b>Det.</b> 358 333 99 206 28 5676 354.8 1701 106.3 389 4.4 3975 248.4 549 399 72.7 26 161 10 96 11 35 6.0 23 21.5	29/35 1/2 33/37 354 <b>Sea.</b> 292 307 94 180 33 5099 318.7 1487 92.9 441 3.4 3612 225.8 537 331 61.6 42 272 11 72 0 28 8.4 32 20.4	41/42 1/2 16/21 363 <b>Miami</b> 380 349 109 199 41 6122 382.6 2247 140.4 464 4.8 3875 242.2 591 368 62.3 33 226 16 186 186 186 137 8.1 31 20.4	37/37 3/9 24/28 399 <b>Pitt.</b> 327 313 95 184 34 5482 342.6 1600 100.0 369 4.3 3882 242.6 590 381 64.6 38 259 13 133 0 28 9.6 29 24.7	31/35 0/1 21/22 310 <b>NY-G</b> 284 298 82 191 25 5435 339.7 1417 88.6 397 3.6 4018 251.1 630 369 58.6 35 242 17 174 1 37 8.9 32 22.8	44/47 2/4 26/30 432 <b>G.B.</b> 388 329 80 227 22 5823 363.9 1515 94.7 376 4.0 4308 269.3 571 370 64.8 40 295 17 209 0 16 9.4 41 26.3
2-PT CONVERSIONS FIELD GOALS/FGA POINTS SCORED DEFENSE POINTS ALLOWED OPP FIRST DOWNS Rushing Passing Penalty OPP YARDS GAINED Avg per Game OPP RUSHING(net) Avg per Game Rushes Yards per Rush OPP PASSING(net) Avg per Game Passes Att. Completed Pct Completed Sacked Yards Lost INTERCEPTED BY Yards Returned Returned for TD OPP PUNT RETURNS Avg return OPP KICKOFF RET Avg return	37/39 5/7 29/35 416 <b>Oak.</b> 385 318 94 188 36 6001 375.1 1881 117.6 421 4.5 4120 257.5 541 328 60.6 25 147 16 147 19.9 46	22/25 0/0 35/41 279 Hou. 328 272 87 157 28 4821 301.3 1595 99.7 397 4.0 3226 201.6 522 319 61.1 31 198 11 132 1 48 9.9 48 23.6 36	31/33 1/2 31/36 346 <b>Det.</b> 358 333 99 206 28 5676 354.8 1701 106.3 389 4.4 3975 248.4 549 399 72.7 26 161 10 96 11 35 6.0 23 21.5 42	29/35 1/2 33/37 354 <b>Sea.</b> 292 307 94 180 33 5099 318.7 1487 92.9 441 3.4 3612 225.8 537 331 61.6 42 272 11 72 0 28 8.4 32 20.4 33	41/42 1/2 16/21 363 <b>Miami</b> 380 349 109 199 41 6122 382.6 2247 140.4 464 4.8 3875 242.2 591 368 62.3 33 226 16 186 16 186 137 8.1 37 8.1 31 20.4 43	37/37 3/9 24/28 399 <b>Pitt.</b> 327 313 95 184 34 5482 342.6 1600 100.0 369 4.3 3882 242.6 590 381 64.6 388 259 13 133 0 28 9.6 29 24.7 36	31/35 0/1 21/22 310 <b>NY-G</b> 284 298 82 191 25 5435 339.7 1417 88.6 397 3.6 4018 251.1 630 369 58.6 35 242 17 174 1 37 8.9 32 22.8 26	44/47 2/4 26/30 432 <b>G.B.</b> 388 329 80 227 22 5823 363.9 1515 94.7 376 4.0 4308 269.3 571 370 64.8 40 295 17 209 0 16 9.4 41 26.3 45
2-PT CONVERSIONS FIELD GOALS/FGA POINTS SCORED DEFENSE POINTS ALLOWED OPP FIRST DOWNS Rushing Passing Penalty OPP YARDS GAINED Avg per Game OPP RUSHING(net) Avg per Game Rushes Yards per Rush OPP PASSING(net) Avg per Game Passes Att. Completed Pct Completed Sacked Yards Lost INTERCEPTED BY Yards Returned Returned for TD OPP PUNT RETURNS Avg return	37/39 5/7 29/35 416 <b>Oak.</b> 385 318 94 188 36 6001 375.1 1881 117.6 421 4.5 4120 257.5 541 328 60.6 25 147 16 147 16 147 133 12.3 45 19.9	22/25 0/0 35/41 279 Hou. 328 272 87 157 28 4821 301.3 1595 99.7 397 4.0 3226 201.6 522 319 61.1 31 198 11 132 1 48 9.9 48 23.6	31/33 1/2 31/36 346 <b>Det.</b> 358 333 99 206 28 5676 354.8 1701 106.3 389 4.4 3975 248.4 549 399 72.7 26 161 10 96 11 35 6.0 23 21.5	29/35 1/2 33/37 354 <b>Sea.</b> 292 307 94 180 33 5099 318.7 1487 92.9 441 3.4 3612 225.8 537 331 61.6 42 272 11 72 0 28 8.4 32 20.4	41/42 1/2 16/21 363 <b>Miami</b> 380 349 109 199 41 6122 382.6 2247 140.4 464 4.8 3875 242.2 591 368 62.3 33 226 16 186 186 186 137 8.1 31 20.4	37/37 3/9 24/28 399 <b>Pitt.</b> 327 313 95 184 34 5482 342.6 1600 100.0 369 4.3 3882 242.6 590 381 64.6 38 259 13 133 0 28 9.6 29 24.7	31/35 0/1 21/22 310 <b>NY-G</b> 284 298 82 191 25 5435 339.7 1417 88.6 397 3.6 4018 251.1 630 369 58.6 35 242 17 174 1 37 8.9 32 22.8	44/47 2/4 26/30 432 <b>G.B.</b> 388 329 80 227 22 5823 363.9 1515 94.7 376 4.0 4308 269.3 571 370 64.8 40 295 17 209 0 16 9.4 41 26.3
2-PT CONVERSIONS FIELD GOALS/FGA POINTS SCORED DEFENSE POINTS ALLOWED OPP FIRST DOWNS Rushing Passing Penalty OPP YARDS GAINED Avg per Game OPP RUSHING(net) Avg per Game Rushes Yards per Rush OPP PASSING(net) Avg per Game Passes Att. Completed Pct Completed Sacked Yards Lost INTERCEPTED BY Yards Returned Returned for TD OPP FUNT RETURNS Avg return OPP KICKOFF RET Avg return OPP TOUCHDOWNS Rushing	37/39 5/7 29/35 416 <b>Oak.</b> 385 318 94 188 36 6001 375.1 1881 117.6 421 4.5 4120 257.5 541 328 60.6 25 147 16 147 16 147 1 33 12.3 45 9.9 9 46 18	22/25 0/0 35/41 279 Hou. 328 272 87 157 28 4821 301.3 1595 99.7 397 4.0 3226 201.6 522 319 61.1 31 198 11 132 1 48 9.9 48 23.6 36 13	31/33 1/2 31/36 346 <b>Det.</b> 358 333 99 206 28 5676 354.8 1701 106.3 389 4.4 3975 248.4 549 399 72.7 26 161 10 96 1 35 6.0 23 35 42 8	29/35 1/2 33/37 354 <b>Sea.</b> 292 307 94 180 33 5099 318.7 1487 92.9 441 3.4 3612 225.8 537 331 61.6 42 272 11 72 0 28 8.4 32 20.4 33 16	41/42 1/2 16/21 363 <b>Miami</b> 380 349 109 199 41 6122 382.6 2247 140.4 464 4.8 3875 242.2 591 368 62.3 33 226 16 186 1 37 8.1 31 20.4 43 12	37/37 3/9 24/28 399 <b>Pitt.</b> 327 313 95 184 34 5482 342.6 1600 100.0 369 4.3 3882 242.6 590 381 64.6 388 259 13 133 0 28 9.6 29 24.7 36 15	31/35 0/1 21/22 310 <b>NY-G</b> 284 298 82 191 25 5435 339.7 1417 88.6 397 3.6 4018 251.1 630 369 58.6 35 242 17 174 174 1 37 8.9 32 28 6 10	44/47 2/4 26/30 432 <b>G.B.</b> 388 329 80 227 22 5823 363.9 1515 94.7 376 4.0 4308 269.3 571 370 64.8 40 295 17 209 0 16 9.4 41 26.3 45 11

000000				- 	5-1-	D 6.6	a.	<b>a</b> ]
<b>OFFENSE</b> GAMES (Won-Lost)	<b>Atl.</b> 11-5	<b>N.E.</b> 14-2	к.с. 12-4	<b>Dal.</b> 13-3	<b>Balt.</b> 8-8	<b>Buff.</b> 7-9	<b>Cin.</b> 6-9-1	<b>Clev.</b> 1-15
FIRST DOWNS	379	351	305	358	316	328	341	296
Rushing	108	109	86	142	79	146	100	83
Passing	239	203	197	191	205	155	204	181
Penalty	32	39	22	25	32	27	37	32
YDS GAINED (tot)	6653	6180	5488	6027	5563	5666	5711	4976
Avg per Game	415.8	386.3	343.0	376.7	347.7	354.1	356.9	311.0
RUSHING (net)	1928	1872	1748	2396	1463	2630 164.4	1769	1712
Avg per Game Rushes	120.5 421	117.0 482	109.3 412	149.8 499	91.4 367	164.4 492	110.6 446	107.0 350
Yards per Rush	4.6	3.9	4.2	4.8	4.0	5.3	4.0	4.9
PASSING (net)	4725	4308	3740	3631	4100	3036	3942	3264
Avg per Game	295.3	269.3	233.8	226.9	256.3	189.8	246.4	204.0
Passes Att.	537	550	546	483	679	474	563	567
Completed	374	368	365	325	439	286	364	338
Pct Completed	69.6	66.9	66.8	67.3	64.7	60.3	64.7 4206	59.6
Yards Gained Sacked	4960 37	4456 24	3914 32	3799 28	4343 33	3250 46	4206 41	3693 66
Yards Lost	235	148	174	168	243	214	264	429
Had intercepted	7	2	8	6	16	7	8	14
Yards Opp Ret	57	16	237	33	169	87	92	76
Opp TDs on Int	2	0	1	0	0	0	0	0
PUNTS	48	72	76	59	80	75	78	83
Avg Yards	46.7	44.7	45.1	45.1	45.8	42.4	46.3	45.3
PUNT RETURNS	24	45	40	28	32	28 11.2	38 6.5	30
Avg Return Returned for TD	11.4 0	6.9 0	14.8 2	7.1 0	7.7 0	11.2	6.5 0	6.7 0
KICKOFF RETURNS	23	29	40	24	28	39	39	34
Avg Return	21.0	18.7	23.6	20.5	22.7	21.3	25.7	18.6
Returned for TD	0	0	1	0	0	0	0	0
PENALTIES	104	93	109	105	125	112	88	95
Yards Penalized	847	819	848	879	1111	960	726	736
FUMBLES BY	8	27	18	22	19	15	20	26
Fumbles Lost Opp Fumbles	4 21	9 26	9 27	9 28	7 26	5 23	9 12	11 12
Opp Fum Lost	10	10	15	11	10	6	3	3
POSS. TIME (avg)		31:13	29:59	31:41	30:46	29:22	29:52	27:44
TOUCHDOWNS	63	51	42	49	32	49	35	29
Rushing	20	19	15	24	10	29	17	13
Passing	38	32	19	25	20	17	18	15
Returns	5	0	8	0	2	3	0	1
EXTRA-PT KICKS 2-PT CONVERSIONS	56/57 2/6	46/49 1/2	36/39 2/2	46/46 0/2	27/27 4/5	40/45 4/4	29/35 0/0	23/25 2/4
FIELD GOALS/FGA	34/37	27/32	31/35	27/32	38/39	19/25	28/35	2/4
POINTS SCORED	540	441	389	421	343	399	325	264
DEFENSE	Atl.	N.E.	K.C.	Dal.	Balt.	Buff.	Cin.	Clev.
POINTS ALLOWED	406	250	311	306	321	378	315	452
OPP FIRST DOWNS Rushing	358 95	294 81	342 102	330 79	294 74	338 122	327 95	364 121
Passing	232	190	209	226	190	183	196	220
Penalty	31	23	31	25	30	33	36	23
OPP YARDS GAINED	5939	5223	5896	5503	5154	5712	5612	6279
Avg per Game	371.2	326.4	368.5	343.9	322.1	357.0	350.8	392.4
OPP RUSHING(net)	1672	1417	1938	1336	1430	2130	1812	2283
Avg per Game	104.5	88.6	121.1	83.5	89.4	133.1	113.3	142.7
Rushes Yards per Rush	370 4.5	368 3.9	437 4.4	340 3.9	384 3.7	468 4.6	412 4.4	498 4.6
OPP PASSING(net)		3806	3958	4167	3724	3582	3800	3996
Avg per Game	266.7		247.4	260.4	232.8	223.9	237.5	249.8
Passes Att.	655	596	598	633	578	511	593	543
Completed	422	368	350	425	369	306	374	347
Pct Completed	64.4	61.7	58.5	67.1	63.8	59.9	63.1	63.9
Sacked	34	34	28	36	31	39	33	26
Yards Lost INTERCEPTED BY	228 12	227 13	162 18	209 9	223 18	253 12	185 17	177 10
Yards Returned	279	107	271	75	178	207	138	146
Returned for TD	3	0	4	0	0	1	0	1
OPP PUNT RETURNS	23	27	30	22	33	39	38	45
Avg return	9.6	5.0	5.2	8.7	11.4	6.7	9.7	8.4
OPP KICKOFF RET	40	40	35	33	27	46	40	24
Avg return	22.6	19.3	24.1	22.6	20.7	21.7	22.3	21.3
OPP TOUCHDOWNS Rushing	48 15	27 6	34 10	34 9	39 10	41 21	34 12	56 18
Passing	31	21	23	25	28	19	22	36
Returns	2	0	1	0	1	0	0	2

	_	_ 1	_	-		_	<u>.</u> .	~
<b>OFFENSE</b> GAMES (Won-Lost)	<b>Denv.</b> 9-7	<b>Ind.</b> 8-8	<b>Jax</b> 3-13	<b>NY-J</b> 5-11	<b>s.d.</b> 5-11	<b>Tenn.</b> 9-7	<b>Ariz.</b> 7-8-1	<b>Car.</b> 6-10
FIRST DOWNS	290	351	321	291	340	322	368	318
Rushing	76	93	75	97	90	115	97	99
Passing	181	220	207	166	214	175	229	194
Penalty	33	38	39	28	36	32	42	25
YDS GAINED (tot)	5169 323.1	5830 364.4	5359 334.9	5268 329.3	5708 356.8	5728 358.0	5868 366.8	5499 343.7
Avg per Game RUSHING (net)	1484	1628	1631	1802	1510	2187	1732	1814
Avg per Game	92.8	101.8	101.9	112.6	94.4	136.7	108.3	113.4
Rushes	410	409	392	418	398	476	399	453
Yards per Rush	3.6	4.0	4.2	4.3	3.8	4.6	4.3	4.0
PASSING (net) Avg per Game	3685 230.3	4202 262.6	3728 233.0	3466 216.6	4198 262.4	3541 221.3	4136 258.5	3685 230.3
Passes Att.	570	584	626	550	580	504	646	563
Completed	339	370	369	311	349	307	383	306
Pct Completed	59.5	63.4	58.9	56.5	60.2	60.9	59.3	54.4
Yards Gained Sacked	3914 40	4491 44	3925 34	3645 35	4386 36	3720 28	4425 41	3962 36
Yards Lost	229	289	197	179	188	28 179	289	277
Had intercepted	11	15	16	25	21	11	17	19
Yards Opp Ret	158	165	308	198	382	203	226	218
Opp TDs on Int	1	1	3	1	3	3	1	4
PUNTS Avg Yards	89 45.7	56 48.4	77 46.6	76 42.6	59 46.3	77 44.2	80 40.9	76 45.8
PUNT RETURNS	37	22	40.0	42.0 27	32	30	38	29
Avg Return	8.5	8.3	5.5	5.5	6.6	7.9	6.1	7.0
Returned for TD	0	0	0	0	0	0	0	0
KICKOFF RETURNS	21	32	37	43	28	33	25	37
Avg Return Returned for TD	22.9 0	25.1 1	23.8 1	21.9 0	18.1 0	19.1 0	21.8 0	22.4 0
PENALTIES	119	102	129	93	107	110	104	98
Yards Penalized	985	883	1178	837	780	1012	889	850
FUMBLES BY	24	16	23	24	22	17	27	13
Fumbles Lost	14	7	13	9	14	7	11	10
Opp Fumbles Opp Fum Lost	23 13	18 9	18 6	22 6	18 10	12 6	30 14	20 10
POSS. TIME (avg)		30:39	29:09	30:29	30:12	30:32	30:25	30:50
TOUCHDOWNS	35	47	34	28	48	46	51	40
Rushing	11	13	8	10	10	16	20	16
Passing Returns	20 4	32 2	24 2	16 1	33 5	29 1	28 3	21 3
EXTRA-PT KICKS	32/33	44/44	29/32	24/26	5 42/46	39/41	3 43/47	31/34
2-PT CONVERSIONS	1/2	2/3	2/2	1/1	0/2	0/5	1/4	3/6
FIELD GOALS/FGA	29/34	27/31	27/34	27/31	26/32	22/24	21/28	30/38
POINTS SCORED	333	411	318	275	410	381	418	369
DEFENSE	Denv.	Ind.	Jax	NY-J	s.D.	Tenn.	Ariz.	Car.
POINTS ALLOWED	297	392	400	409	423	378	362	402
OPP FIRST DOWNS	306	353	305	318	330	324	293	329
Rushing	101	93	93	86	98	70	90	90
Passing Penalty	169 36	225 35	174 38	203 29	204 28	227 27	175 28	223 16
OPP YARDS GAINED	5057	6126	5147	5479	5554	5720	4883	5756
Avg per Game	316.1	382.9	321.7	342.4	347.1	357.5	305.2	359.8
OPP RUSHING(net)	2085	1926	1703	1581	1567	1413	1518	1465
Avg per Game	130.3	120.4	106.4 446	98.8 428	97.9 410	88.3 356	94.9	91.6
Rushes Yards per Rush	482 4.3	409 4.7	446 3.8	428 3.7	410 3.8	356 4.0	424 3.6	376 3.9
OPP PASSING(net)	2972	4200	3444	3898	3987	4307	3365	4291
Avg per Game	185.8	262.5	215.3	243.6	249.2	269.2	210.3	268.2
Passes Att.	552	582	551	545	580	635	547	612
Completed Pct Completed	306 55.4	378 64.9	345 62.6	347 63.7	364 62.8	388 61.1	344 62.9	409 66.8
Sacked	42	33	33	27	35	40	48	47
Yards Lost	228	211	183	179	230	278	374	270
INTERCEPTED BY	14	8	7	8	18	12	14	17
Yards Returned	367	100	104	141	292	68	263	204
Returned for TD OPP PUNT RETURNS	3 40	0 17	1 31	0 35	3 33	0 36	2 33	1 40
Avg return	40 6.8	8.2	12.5	9.1	8.5	9.6	9.4	9.6
OPP KICKOFF RET	26	39	13	29	21	21	29	23
Avg return	20.2	21.2	21.0	22.9	24.0	22.0	23.1	18.1
OPP TOUCHDOWNS Rushing	30 15	42 12	41 17	47 11	46 20	43 10	41 16	43 11
Passing	13	27	20	30	20	25	21	27
Returns	2	3	4	6	5	8	4	5

OFFENSE	Chi.	L.A.	Minn.	N.O.	Phil.	S.F.	T.B.	Wash.
GAMES (Won-Lost)	3-13	4-12	8-8	7-9	7-9	2-14	9-7	8-7-1
FIRST DOWNS	324	245	303	395	333	287	340	345
Rushing	93	68	66	105	114	116	80	89
Passing	212	151	209	265	192	152	220	226
Penalty	19	26	28	25	27	19	40	30
YDS GAINED (tot)	5704	4203	5041	6816	5398	4930	5542	6454
Avg per Game	356.5	262.7	315.1	426.0	337.4	308.1	346.4	403.4
RUSHING (net)	1735	1252	1205	1742	1813	2019	1616	1696
Avg per Game	108.4	78.3	75.3	108.9	113.3	126.2	101.0	106.0
Rushes	380	375	380	404	438	458	453	379
Yards per Rush	4.6	3.3	3.2	4.3	4.1	4.4	3.6	4.5
PASSING (net)	3969	2951	3836	5074	3585	2911	3926	4758
Avg per Game	248.1	184.4	239.8	317.1	224.1	181.9	245.4	297.4
Passes Att.	559	536	588	674	609	491	578	607
Completed	347	312	500 414	472	380	287	355	407
-	62.1	58.2	70.4	70.0	62.4	∠o7 58.5	61.4	67.1
Pct Completed					3798			
Yards Gained Sacked	4139	3313 49	4119	5258		3166	4165 35	4948
	28		38	27	33	47		23
Yards Lost	170	362	283	184	213	255	239	190
Had intercepted	19	20	5	15	14	10	18	12
Yards Opp Ret	258	349	35	240	126	134	253	201
Opp TDs on Int	1	5	0	2	0	0	1	2
PUNTS	68	98	74	57	63	100	70	49
Avg Yards	44.0	47.8	42.6	48.3	45.8	44.0	45.9	45.1
PUNT RETURNS	27	49	34	23	19	23	29	29
Avg Return	8.0	7.5	10.4	9.6	12.9	9.4	9.2	11.9
Returned for TD	1	0	2	0	0	0	0	1
KICKOFF RETURNS	42	47	33	28	35	38	21	27
Avg Return	21.4	23.9	27.3	16.5	27.3	19.7	14.6	21.1
Returned for TD	0	0	1	0	2	0	0	0
PENALTIES	110	126	103	107	113	99	109	110
Yards Penalized	967	1091	882	969	945	831	926	909
FUMBLES BY	26	24	20	17	24	29	19	19
Fumbles Lost	12	9	11	9	б	15	9	9
Opp Fumbles	13	19	23	17	24	25	21	22
Opp Fum Lost	3	8	13	12	10	10	12	8
POSS. TIME (avg)	28:07	29:21	30:24	30:57	32:16	26:45	30:32	29:38
TOUCHDOWNS	32	24	36	55	37	36	41	43
Rushing	10	9	9	17	16	15	8	17
Passing	19	14	20	38	16	21	29	25
		14				21	29	25
Returns	3	1	20	0	5	21	29 4	25 1
			7					
EXTRA-PT KICKS	3 31/32	1 23/23	7 26/33	0 49/50	5 30/31	0 33/34	4 32/34	1 36/39
EXTRA-PT KICKS 2-PT CONVERSIONS	3 31/32 0/0	1 23/23 0/1	7 26/33 1/3	0 49/50 2/5	5 30/31 4/6	0 33/34 2/2	4 32/34 4/7	1 36/39 0/4
EXTRA-PT KICKS 2-PT CONVERSIONS FIELD GOALS/FGA	3 31/32 0/0 18/23	1 23/23 0/1 19/22	7 26/33 1/3 27/31	0 49/50 2/5 28/34	5 30/31 4/6 35/41	0 33/34 2/2 18/21	4 32/34 4/7 22/31	1 36/39 0/4 34/42
EXTRA-PT KICKS 2-PT CONVERSIONS	3 31/32 0/0	1 23/23 0/1	7 26/33 1/3	0 49/50 2/5	5 30/31 4/6	0 33/34 2/2	4 32/34 4/7	1 36/39 0/4
EXTRA-PT KICKS 2-PT CONVERSIONS FIELD GOALS/FGA	3 31/32 0/0 18/23	1 23/23 0/1 19/22	7 26/33 1/3 27/31	0 49/50 2/5 28/34	5 30/31 4/6 35/41	0 33/34 2/2 18/21	4 32/34 4/7 22/31	1 36/39 0/4 34/42
EXTRA-PT KICKS 2-PT CONVERSIONS FIELD GOALS/FGA POINTS SCORED DEFENSE	3 31/32 0/0 18/23 279 Chi.	1 23/23 0/1 19/22 224 <b>L.A.</b>	7 26/33 1/3 27/31 327 Minn.	0 49/50 2/5 28/34 469 <b>N.O.</b>	5 30/31 4/6 35/41 367 Phil.	0 33/34 2/2 18/21 309 <b>S.F.</b>	4 32/34 4/7 22/31 354 <b>T.B.</b>	1 36/39 0/4 34/42 396 Wash.
EXTRA-PT KICKS 2-PT CONVERSIONS FIELD GOALS/FGA POINTS SCORED DEFENSE POINTS ALLOWED	3 31/32 0/0 18/23 279 Chi. 399	1 23/23 0/1 19/22 224 <b>L.A.</b> 394	7 26/33 1/3 27/31 327 Minn. 307	0 49/50 2/5 28/34 469 <b>N.O.</b> 454	5 30/31 4/6 35/41 367 Phil. 331	0 33/34 2/2 18/21 309 <b>S.F.</b> 480	4 32/34 4/7 22/31 354 <b>T.B.</b> 369	1 36/39 0/4 34/42 396 <b>Wash.</b> 383
EXTRA-PT KICKS 2-PT CONVERSIONS FIELD GOALS/FGA POINTS SCORED DEFENSE POINTS ALLOWED OPP FIRST DOWNS	3 31/32 0/0 18/23 279 <b>Chi.</b> 399 322	1 23/23 0/1 19/22 224 <b>L.A.</b> 394 325	7 26/33 1/3 27/31 327 <b>Minn.</b> 307 304	0 49/50 2/5 28/34 469 <b>N.O.</b> 454 353	5 30/31 4/6 35/41 367 <b>Phil.</b> 331 300	0 33/34 2/2 18/21 309 <b>S.F.</b> 480 358	4 32/34 4/7 22/31 354 <b>T.B.</b> 369 326	1 36/39 0/4 34/42 396 <b>Wash.</b> 383 368
EXTRA-PT KICKS 2-PT CONVERSIONS FIELD GOALS/FGA POINTS SCORED DEFENSE POINTS ALLOWED OPP FIRST DOWNS Rushing	3 31/32 0/0 18/23 279 <b>Chi.</b> 399 322 99	1 23/23 0/1 19/22 224 <b>L.A.</b> 394 325 91	7 26/33 1/3 27/31 327 <b>Minn.</b> 307 304 87	0 49/50 2/5 28/34 469 <b>N.O.</b> 454 353 91	5 30/31 4/6 35/41 367 <b>Phil.</b> 331 300 89	0 33/34 2/2 18/21 309 <b>S.F.</b> 480 358 140	4 32/34 4/7 22/31 354 <b>T.B.</b> 369 326 102	1 36/39 0/4 34/42 396 <b>Wash.</b> 383 368 109
EXTRA-PT KICKS 2-PT CONVERSIONS FIELD GOALS/FGA POINTS SCORED DEFENSE POINTS ALLOWED OPP FIRST DOWNS Rushing Passing	3 31/32 0/0 18/23 279 <b>Chi.</b> 399 322 99 188	1 23/23 0/1 19/22 224 <b>L.A.</b> 394 325 91 194	7 26/33 1/3 27/31 327 <b>Minn.</b> 307 304 87 186	0 49/50 2/5 28/34 469 <b>N.O.</b> 454 353 91 230	5 30/31 4/6 35/41 367 <b>Phil.</b> 331 300 89 177	0 33/34 2/2 18/21 309 <b>S.F.</b> 480 358 140 187	4 32/34 4/7 22/31 354 <b>T.B.</b> 369 326 102 203	1 36/39 0/4 34/42 396 <b>Wash.</b> 383 368 109 225
EXTRA-PT KICKS 2-PT CONVERSIONS FIELD GOALS/FGA POINTS SCORED DEFENSE POINTS ALLOWED OPP FIRST DOWNS Rushing Passing Penalty	3 31/32 0/0 18/23 279 <b>Chi.</b> 399 322 99 188 35	1 23/23 0/1 19/22 224 <b>L.A.</b> 394 325 91 194 40	7 26/33 1/3 27/31 327 <b>Minn.</b> 307 304 87 186 31	0 49/50 2/5 28/34 469 <b>N.O.</b> 454 353 91 230 32	5 30/31 4/6 35/41 367 <b>Phil.</b> 331 300 89 177 34	0 33/34 2/2 18/21 309 <b>5.F.</b> 480 358 140 187 31	4 32/34 4/7 22/31 354 <b>T.B.</b> 369 326 102 203 21	1 36/39 0/4 34/42 396 <b>Wash.</b> 383 368 109 225 34
EXTRA-PT KICKS 2-PT CONVERSIONS FIELD GOALS/FGA POINTS SCORED DEFENSE POINTS ALLOWED OPP FIRST DOWNS Rushing Passing Penalty OPP YARDS GAINED	3 31/32 0/0 18/23 279 <b>Chi.</b> 399 322 99 188 35 5548	1 23/23 0/1 19/22 224 <b>L.A.</b> 394 325 91 194 40 5392	7 26/33 1/3 27/31 327 <b>Minn.</b> 307 304 87 186 31 5038	0 49/50 2/5 28/34 469 <b>N.O.</b> 454 353 91 230 32 6006	5 30/31 4/6 35/41 367 <b>Phil.</b> 331 300 89 177 34 5484	0 33/34 2/2 18/21 309 <b>S.F.</b> 480 358 140 187 31 6502	4 32/34 4/7 22/31 354 <b>T.B.</b> 369 326 102 203 21 5887	1 36/39 0/4 34/42 396 <b>Wash.</b> 383 368 109 225 34 6046
EXTRA-PT KICKS 2-PT CONVERSIONS FIELD GOALS/FGA POINTS SCORED DEFENSE POINTS ALLOWED OPP FIRST DOWNS Rushing Passing Penalty OPP YARDS GAINED Avg per Game	3 31/32 0/0 18/23 279 <b>Chi.</b> 399 322 99 188 35 5548 346.8	1 23/23 0/1 19/22 224 <b>L.A.</b> 394 325 91 194 40 5392 337.0	7 26/33 1/3 27/31 327 <b>Minn.</b> 307 304 87 186 31 5038 314.9	0 49/50 2/5 28/34 469 <b>N.O.</b> 454 353 91 230 32 6006 375.4	5 30/31 4/6 35/41 367 Phil. 331 300 89 177 34 5484 342.8	0 33/34 2/2 18/21 309 <b>5.F.</b> 480 358 140 187 31 6502 406.4	4 32/34 4/7 22/31 354 <b>T.B.</b> 369 326 102 203 21 5887 367.9	1 36/39 0/4 34/42 396 <b>Wash.</b> 383 368 109 225 34 6046 377.9
EXTRA-PT KICKS 2-PT CONVERSIONS FIELD GOALS/FGA POINTS SCORED DEFENSE POINTS ALLOWED OPP FIRST DOWNS Rushing Passing Penalty OPP YARDS GAINED Avg per Game OPP RUSHING(net)	3 31/32 0/0 18/23 279 <b>Chi.</b> 399 322 99 188 35 5548 346.8 1950	1 23/23 0/1 19/22 224 <b>L.A.</b> 394 325 91 194 40 5392 337.0 1660	7 26/33 1/3 27/31 327 <b>Minn.</b> 307 304 87 186 31 5038 314.9 1711	0 49/50 2/5 28/34 469 <b>N.O.</b> 454 353 91 230 32 6006 375.4 1626	5 30/31 4/6 35/41 367 Phil. 331 300 89 177 34 5484 342.8 1652	0 33/34 2/2 18/21 309 <b>5.F.</b> 480 358 140 187 31 6502 406.4 2654	4 32/34 4/7 22/31 354 <b>T.B.</b> 369 326 102 203 21 5887 367.9 1875	1 36/39 0/4 34/42 396 <b>Wash.</b> 383 368 109 225 34 6046 377.9 1916
EXTRA-PT KICKS 2-PT CONVERSIONS FIELD GOALS/FGA POINTS SCORED DEFENSE POINTS ALLOWED OPP FIRST DOWNS Rushing Passing Penalty OPP YARDS GAINED Avg per Game OPP RUSHING(net) Avg per Game	3 31/32 0/0 18/23 279 <b>Chi.</b> 399 322 99 188 35 5548 346.8 1950 121.9	1 23/23 0/1 19/22 224 <b>L.A.</b> 394 325 91 194 40 5392 337.0 1660 103.8	7 26/33 1/3 27/31 327 <b>Minn.</b> 307 304 87 186 31 5038 314.9 1711 106.9	0 49/50 2/5 28/34 469 <b>N.C.</b> 454 353 91 230 32 6006 375.4 1626 101.6	5 30/31 4/6 35/41 367 Phil. 331 300 89 177 34 5484 342.8 1652 103.3	0 33/34 2/2 18/21 309 <b>5.F.</b> 480 358 140 187 31 6502 406.4 2654 165.9	4 32/34 4/7 22/31 354 <b>T.B.</b> 369 326 102 203 21 5887 367.9 1875 117.2	1 36/39 0/4 34/42 396 <b>Wash.</b> 383 368 109 225 34 6046 377.9 1916 119.8
EXTRA-PT KICKS 2-PT CONVERSIONS FIELD GOALS/FGA POINTS SCORED DEFENSE POINTS ALLOWED OPP FIRST DOWNS Rushing Passing Penalty OPP YARDS GAINED Avg per Game OPP RUSHING(net) Avg per Game Rushes	3 31/32 0/0 18/23 279 <b>Chi.</b> 399 322 99 188 35 5548 346.8 1950 121.9 445	1 23/23 0/1 19/22 224 <b>L.A.</b> 394 325 91 194 40 5392 337.0 1660 103.8 424	7 26/33 1/3 27/31 327 <b>Minn.</b> 307 304 87 186 31 5038 314.9 1711 106.9 404	0 49/50 2/5 28/34 469 <b>N.O.</b> 454 353 91 230 32 6006 375.4 1626 101.6 396	5 30/31 4/6 35/41 367 <b>Phil.</b> 331 300 89 177 34 5484 342.8 1652 103.3 391	0 33/34 2/2 18/21 309 <b>S.F.</b> 480 358 140 187 31 6502 406.4 2654 165.9 548	4 32/34 4/7 22/31 354 <b>T.B.</b> 369 326 102 203 21 5887 367.9 1875 117.2 427	1 36/39 0/4 34/42 396 <b>Wash.</b> 383 368 109 225 34 6046 377.9 1916 119.8 423
EXTRA-PT KICKS 2-PT CONVERSIONS FIELD GOALS/FGA POINTS SCORED DEFENSE POINTS ALLOWED OPP FIRST DOWNS Rushing Passing Penalty OPP YARDS GAINED Avg per Game OPP RUSHING(net) Avg per Game Rushes Yards per Rush	3 31/32 0/0 18/23 279 <b>Chi.</b> 399 322 99 188 35 5548 346.8 1950 121.9 445 4.4	1 23/23 0/1 19/22 224 <b>L.A.</b> 394 325 91 194 40 5392 337.0 1660 103.8 424 3.9	7 26/33 1/3 27/31 327 <b>Minn.</b> 307 304 87 186 31 5038 314.9 1711 106.9 404 4.2	0 49/50 2/5 28/34 469 <b>N.O.</b> 454 353 91 230 32 6006 375.4 1626 101.6 396 4.1	5 30/31 4/6 35/41 367 <b>Phil.</b> 331 300 89 177 34 5484 342.8 1652 103.3 391 4.2	0 33/34 2/2 18/21 309 <b>S.F.</b> 480 358 140 187 31 6502 406.4 2654 2654 2659 548 4.8	4 32/34 4/7 22/31 354 <b>T.B.</b> 369 326 102 203 21 5887 367.9 1875 117.2 427 4.4	1 36/39 0/4 34/42 396 <b>Wash.</b> 383 368 109 225 34 6046 377.9 1916 119.8 423 4.5
EXTRA-PT KICKS 2-PT CONVERSIONS FIELD GOALS/FGA POINTS SCORED DEFENSE POINTS ALLOWED OPP FIRST DOWNS Rushing Passing Penalty OPP YARDS GAINED Avg per Game OPP RUSHING(net) Avg per Game Rushes Yards per Rush OPP PASSING(net)	3 31/32 0/0 18/23 279 <b>Chi.</b> 399 322 99 188 35 5548 346.8 1950 121.9 445 4.4 3598	$1 \\ 23/23 \\ 0/1 \\ 19/22 \\ 224 \\ \textbf{L.A.} \\ 394 \\ 325 \\ 91 \\ 194 \\ 40 \\ 5392 \\ 337.0 \\ 1660 \\ 103.8 \\ 424 \\ 3.9 \\ 3732 \\ \end{array}$	7 26/33 1/3 27/31 327 <b>Minn.</b> 307 304 87 186 31 5038 314.9 1711 106.9 404 4.2 3327	0 49/50 2/5 28/34 469 <b>N.O.</b> 454 353 91 230 32 6006 375.4 1626 101.6 396 4.1 4380	5 30/31 4/6 35/41 367 <b>Phil.</b> 331 300 89 177 34 5484 342.8 1652 103.3 391 4.2 3832	0 33/34 2/2 18/21 309 <b>S.F.</b> 480 358 140 187 31 6502 406.4 2654 165.9 548 4.8 3848	4 32/34 4/7 22/31 354 <b>T.B.</b> 369 326 102 203 21 5887 367.9 1875 117.2 427 4.4	1 36/39 0/4 34/42 396 <b>Wash.</b> 383 368 109 225 34 6046 377.9 1916 119.8 423 4.5 4130
EXTRA-PT KICKS 2-PT CONVERSIONS FIELD GOALS/FGA POINTS SCORED DEFENSE POINTS ALLOWED OPP FIRST DOWNS Rushing Passing Penalty OPP YARDS GAINED Avg per Game OPP RUSHING(net) Avg per Game Rushes Yards per Rush OPP PASSING(net) Avg per Game	$\begin{array}{c} 3\\ 31/32\\ 0/0\\ 18/23\\ 279\\ \hline \textbf{Chi.}\\ 399\\ 322\\ 99\\ 188\\ 35\\ 5548\\ 346.8\\ 1950\\ 121.9\\ 445\\ 4.4\\ 3598\\ 224.9\\ \end{array}$	$1 \\ 23/23 \\ 0/1 \\ 19/22 \\ 224 \\ \textbf{L.A.} \\ 394 \\ 325 \\ 91 \\ 194 \\ 40 \\ 5392 \\ 337.0 \\ 1660 \\ 103.8 \\ 424 \\ 3.9 \\ 3732 \\ 233.3 \\ \end{array}$	7 26/33 1/3 27/31 327 <b>Minn.</b> 307 304 87 186 31 5038 314.9 1711 106.9 404 4.2 3327 207.9	0 49/50 2/5 28/34 469 <b>N.O.</b> 454 353 91 230 32 6006 375.4 1626 101.6 396 4.1 4380 273.8	5 30/31 4/6 35/41 367 <b>Phil.</b> 331 300 89 177 34 5484 342.8 1652 103.3 391 4.2 3832 239.5	0 33/34 2/2 18/21 309 <b>5.F.</b> 480 358 140 187 31 6502 406.4 2654 165.9 548 4.8 3848 240.5	4 32/34 4/7 22/31 354 <b>T.B.</b> 369 326 102 203 21 5887 367.9 1875 117.2 427 4.4 4012 250.8	1 36/39 0/4 34/42 396 <b>Wash.</b> 383 368 109 225 34 6046 377.9 1916 119.8 423 4.5 4130 258.1
EXTRA-PT KICKS 2-PT CONVERSIONS FIELD GOALS/FGA POINTS SCORED DEFENSE POINTS ALLOWED OPP FIRST DOWNS Rushing Passing Penalty OPP YARDS GAINED Avg per Game OPP RUSHING(net) Avg per Game Rushes Yards per Rush OPP PASSING(net) Avg per Game Passes Att.	$\begin{array}{c} 3\\ 31/32\\ 0/0\\ 18/23\\ 279\\ \hline \textbf{Chi.}\\ 399\\ 322\\ 99\\ 188\\ 35\\ 5548\\ 346.8\\ 1950\\ 121.9\\ 445\\ 4.4\\ 3598\\ 224.9\\ 530\\ \end{array}$	$1 \\ 23/23 \\ 0/1 \\ 19/22 \\ 224 \\ \textbf{L.A.} \\ 394 \\ 325 \\ 91 \\ 194 \\ 40 \\ 5392 \\ 337.0 \\ 1660 \\ 103.8 \\ 424 \\ 3.9 \\ 3732 \\ 233.3 \\ 582 \\ \end{array}$	7 26/33 1/3 27/31 327 <b>Minn.</b> 307 304 87 186 31 5038 314.9 1711 106.9 404 4.2 3327 207.9 548	0 49/50 2/5 28/34 469 <b>N.O.</b> 454 353 91 230 32 6006 375.4 1626 101.6 396 4.1 4380 273.8 582	5 30/31 4/6 35/41 367 <b>Phil.</b> 331 300 89 177 34 5484 342.8 1652 103.3 391 4.2 3832 239.5 553	0 33/34 2/2 18/21 309 <b>5.F.</b> 480 358 140 187 31 6502 406.4 2654 165.9 548 4.8 3848 240.5 521	4 32/34 4/7 22/31 354 <b>T.B.</b> 369 326 102 203 21 5887 367.9 1875 117.2 427 4.4 4012 250.8 548	1 36/39 0/4 34/42 396 <b>Wash.</b> 383 368 109 225 34 6046 377.9 1916 119.8 423 4.5 4130 258.1 589
EXTRA-PT KICKS 2-PT CONVERSIONS FIELD GOALS/FGA POINTS SCORED DEFENSE POINTS ALLOWED OPP FIRST DOWNS Rushing Passing Penalty OPP YARDS GAINED Avg per Game OPP RUSHING(net) Avg per Game Rushes Yards per Rush OPP PASSING(net) Avg per Game Passes Att. Completed	3 31/32 0/0 18/23 279 <b>Chi.</b> 399 322 99 188 35 5548 346.8 1950 121.9 445 4.4 3598 224.9 530 342	$\begin{array}{c} 1\\ 23/23\\ 0/1\\ 19/22\\ 224\\ \\ \textbf{L.A.}\\ 394\\ 325\\ 91\\ 194\\ 40\\ 5392\\ 337.0\\ 1660\\ 103.8\\ 424\\ 3.9\\ 3732\\ 233.3\\ 582\\ 378\\ \end{array}$	7 26/33 1/3 27/31 327 <b>Minn.</b> 307 304 87 186 31 5038 314.9 1711 106.9 404 4.2 3327 207.9 548 332	0 49/50 2/5 28/34 469 <b>N.O.</b> 454 353 91 230 32 6006 375.4 1626 101.6 396 4.1 4380 273.8 582 378	5 30/31 4/6 35/41 367 <b>Phil.</b> 331 300 89 177 34 5484 342.8 1652 103.3 391 4.2 3832 239.5 553 333	0 33/34 2/2 18/21 309 <b>S.F.</b> 480 358 140 187 31 6502 406.4 2654 165.9 548 4.8 3848 240.5 521 322	4 32/34 4/7 22/31 354 <b>T.B.</b> 369 326 102 203 21 5887 367.9 1875 117.2 4.27 4.4 4012 250.8 548 347	1 36/39 0/4 34/42 396 <b>Wash.</b> 383 368 109 225 34 6046 377.9 1916 119.8 423 4.5 4130 258.1 589 387
EXTRA-PT KICKS 2-PT CONVERSIONS FIELD GOALS/FGA POINTS SCORED DEFENSE POINTS ALLOWED OPP FIRST DOWNS Rushing Penalty OPP YARDS GAINED Avg per Game OPP RUSHING(net) Avg per Game Rushes Yards per Rush OPP PASSING(net) Avg per Game Passes Att. Completed Pct Completed	3 31/32 0/0 18/23 279 <b>Chi.</b> 399 322 99 188 35 5548 346.8 1950 121.9 445 4.4 3598 224.9 530 342 64.5	$\begin{array}{c} 1\\ 23/23\\ 0/1\\ 19/22\\ 224\\ \\ \textbf{L.A.}\\ 394\\ 325\\ 91\\ 194\\ 40\\ 5392\\ 337.0\\ 1660\\ 103.8\\ 424\\ 3.9\\ 3732\\ 233.3\\ 582\\ 378\\ 64.9\\ \end{array}$	7 26/33 1/3 27/31 327 <b>Minn.</b> 307 304 87 186 31 5038 314.9 1711 106.9 404 4.2 3327 207.9 548 332 60.6	$\begin{array}{c} 0\\ 49/50\\ 2/5\\ 28/34\\ 469\\ \textbf{N.O.}\\ 454\\ 353\\ 91\\ 230\\ 32\\ 6006\\ 375.4\\ 1626\\ 101.6\\ 396\\ 4.1\\ 4380\\ 273.8\\ 582\\ 378\\ 64.9\\ \end{array}$	5 30/31 4/6 35/41 367 Phil. 331 300 89 177 34 5484 342.8 1652 103.3 391 4.2 3832 239.5 553 333 60.2	0 33/34 2/2 18/21 309 <b>S.F.</b> 480 358 140 187 31 6502 406.4 2654 165.9 548 4.8 3848 240.5 521 322 61.8	4 32/34 4/7 22/31 354 <b>T.B.</b> 369 326 102 203 21 5887 367.9 1875 117.2 4.27 4.4 4012 250.8 548 347 63.3	1 36/39 0/4 34/42 396 <b>Wash.</b> 383 368 109 225 34 6046 377.9 1916 119.8 423 4.5 4130 258.1 589 387 65.7
EXTRA-PT KICKS 2-PT CONVERSIONS FIELD GOALS/FGA POINTS SCORED DEFENSE POINTS ALLOWED OPP FIRST DOWNS Rushing Passing Penalty OPP YARDS GAINED Avg per Game OPP RUSHING(net) Avg per Game Rushes Yards per Rush OPP PASSING(net) Avg per Game Passes Att. Completed Pct Completed Sacked	3 31/32 0/0 18/23 279 <b>Chi.</b> 399 322 99 188 35 5548 346.8 1950 121.9 445 4.4 3598 224.9 530 342 64.5 37	$\begin{array}{c} 1\\ 23/23\\ 0/1\\ 19/22\\ 224\\ \\ \textbf{L.A.}\\ 394\\ 325\\ 91\\ 194\\ 40\\ 5392\\ 337.0\\ 1660\\ 103.8\\ 424\\ 3.9\\ 3732\\ 233.3\\ 582\\ 378\\ 64.9\\ 31\\ \end{array}$	$\begin{array}{c} 7\\ 26/33\\ 1/3\\ 27/31\\ 327\\ \textbf{Minn.}\\ 307\\ 304\\ 87\\ 186\\ 31\\ 5038\\ 314.9\\ 1711\\ 106.9\\ 404\\ 4.2\\ 3327\\ 207.9\\ 548\\ 332\\ 60.6\\ 41\\ \end{array}$	0 49/50 2/5 28/34 469 <b>N.O.</b> 454 353 91 230 32 6006 375.4 1626 101.6 396 4.1 4380 273.8 582 378 64.9 30	5 30/31 4/6 35/41 367 Phil. 331 300 89 177 34 5484 342.8 1652 103.3 391 4.2 3832 239.5 553 333 60.2 34	0 33/34 2/2 18/21 309 <b>5.F.</b> 480 358 140 187 31 6502 406.4 2654 165.9 548 4.8 3848 240.5 521 322 61.8 33	4 32/34 4/7 22/31 354 <b>T.B.</b> 369 326 102 203 21 5887 367.9 1875 117.2 427 4.4 4012 250.8 548 347 63.3 38	1 36/39 0/4 34/42 396 <b>Wash.</b> 383 368 109 225 34 6046 377.9 1916 119.8 423 4.5 4130 258.1 589 387 65.7 38
EXTRA-PT KICKS 2-PT CONVERSIONS FIELD GOALS/FGA POINTS SCORED DEFENSE POINTS ALLOWED OPP FIRST DOWNS Rushing Passing Penalty OPP YARDS GAINED Avg per Game OPP RUSHING(net) Avg per Game Rushes Yards per Rush OPP PASSING(net) Avg per Game Passes Att. Completed Pct Completed Sacked Yards Lost	$\begin{array}{c} 3\\ 31/32\\ 0/0\\ 18/23\\ 279\\ \hline \textbf{Chi.}\\ 399\\ 322\\ 99\\ 188\\ 35\\ 5548\\ 346.8\\ 1950\\ 121.9\\ 445\\ 4.4\\ 3598\\ 224.9\\ 530\\ 342\\ 64.5\\ 37\\ 230\\ \end{array}$	$\begin{array}{c} 1\\ 23/23\\ 0/1\\ 19/22\\ 224\\ \\ \textbf{L.A.}\\ 394\\ 325\\ 91\\ 194\\ 40\\ 5392\\ 337.0\\ 1660\\ 103.8\\ 424\\ 3.9\\ 3732\\ 233.3\\ 582\\ 378\\ 64.9\\ 31\\ 196\end{array}$	7 26/33 1/3 27/31 327 <b>Minn.</b> 307 304 87 186 31 5038 314.9 1711 106.9 404 4.2 3327 207.9 548 332 60.6 41 310	$\begin{array}{c} 0\\ 49/50\\ 2/5\\ 28/34\\ 469\\ \textbf{N.O.}\\ 454\\ 353\\ 91\\ 230\\ 32\\ 6006\\ 375.4\\ 1626\\ 101.6\\ 396\\ 4.1\\ 4380\\ 273.8\\ 582\\ 378\\ 64.9\\ 30\\ 213\\ \end{array}$	5 30/31 4/6 35/41 367 <b>Phil.</b> 331 300 89 177 34 5484 342.8 1652 103.3 391 4.2 3832 239.5 553 333 60.2 34 207	0 33/34 2/2 18/21 309 <b>S.F.</b> 480 358 140 187 31 6502 406.4 2654 165.9 548 4.8 3848 240.5 521 322 61.8 33 165	$\begin{array}{c} 4\\ 32/34\\ 4/7\\ 22/31\\ 354\\ \hline \textbf{T.B.}\\ 369\\ 326\\ 102\\ 203\\ 21\\ 5887\\ 367.9\\ 1875\\ 117.2\\ 427\\ 4.4\\ 4012\\ 250.8\\ 548\\ 347\\ 63.3\\ 38\\ 234\\ \end{array}$	1 36/39 0/4 34/42 396 <b>Wash.</b> 383 368 109 225 34 6046 377.9 1916 119.8 423 4.5 4130 258.1 589 387 65.7 38
EXTRA-PT KICKS 2-PT CONVERSIONS FIELD GOALS/FGA POINTS SCORED DEFENSE POINTS ALLOWED OPP FIRST DOWNS Rushing Passing Penalty OPP YARDS GAINED Avg per Game OPP RUSHING(net) Avg per Game Rushes Yards per Rush OPP PASSING(net) Avg per Game Passes Att. Completed Pct Completed Sacked Yards Lost INTERCEPTED BY	$\begin{array}{c} 3\\ 31/32\\ 0/0\\ 18/23\\ 279\\ \hline \textbf{Chi.}\\ 399\\ 322\\ 99\\ 188\\ 35\\ 5548\\ 346.8\\ 1950\\ 121.9\\ 445\\ 4.4\\ 3598\\ 224.9\\ 530\\ 342\\ 64.5\\ 37\\ 230\\ 8\end{array}$	$\begin{array}{c} 1\\ 23/23\\ 0/1\\ 19/22\\ 224\\ \\ \textbf{L.A.}\\ 394\\ 325\\ 91\\ 194\\ 40\\ 5392\\ 337.0\\ 1660\\ 103.8\\ 424\\ 3.9\\ 3732\\ 233.3\\ 582\\ 378\\ 64.9\\ 31\\ 196\\ 10\\ \end{array}$	7 26/33 1/3 27/31 327 <b>Minn.</b> 307 304 87 186 31 5038 314.9 1711 106.9 404 4.2 3327 207.9 548 332 60.6 41 310 14	$\begin{array}{c} 0\\ 49/50\\ 2/5\\ 28/34\\ 469\\ \textbf{N.O.}\\ 454\\ 353\\ 91\\ 230\\ 32\\ 6006\\ 375.4\\ 1626\\ 101.6\\ 396\\ 4.1\\ 4380\\ 273.8\\ 582\\ 378\\ 64.9\\ 30\\ 213\\ 9\end{array}$	5 30/31 4/6 35/41 367 <b>Phil.</b> 331 300 89 177 34 5484 342.8 1652 103.3 391 4.2 3832 239.5 553 333 60.2 34 207 16	0 33/34 2/2 18/21 309 <b>S.F.</b> 480 358 140 187 31 6502 406.4 2654 165.9 548 4.8 3848 240.5 521 322 61.8 33 165 10	4 32/34 4/7 22/31 354 <b>T.B.</b> 369 326 102 203 21 5887 367.9 1875 117.2 427 4.4 4012 250.8 548 347 63.3 38 234 17	1 36/39 0/4 34/42 396 <b>Wash.</b> 383 368 109 225 34 6046 377.9 1916 119.8 423 4.5 4130 258.1 589 387 65.7 38 253 13
EXTRA-PT KICKS 2-PT CONVERSIONS FIELD GOALS/FGA POINTS SCORED DEFENSE POINTS ALLOWED OPP FIRST DOWNS Rushing Passing Penalty OPP YARDS GAINED Avg per Game OPP RUSHING(net) Avg per Game Rushes Yards per Rush OPP PASSING(net) Avg per Game Passes Att. Completed Pct Completed Sacked Yards Lost INTERCEPTED BY Yards Returned	$\begin{array}{c} 3\\ 31/32\\ 0/0\\ 18/23\\ 279\\ \hline \textbf{Chi.}\\ 399\\ 322\\ 99\\ 188\\ 35\\ 5548\\ 346.8\\ 1950\\ 121.9\\ 445\\ 4.4\\ 3598\\ 224.9\\ 530\\ 342\\ 64.5\\ 37\\ 230\\ 8\\ 73\\ \end{array}$	$\begin{array}{c} 1\\ 23/23\\ 0/1\\ 19/22\\ 224\\ \\ \textbf{L.A.}\\ 394\\ 325\\ 91\\ 194\\ 40\\ 5392\\ 337.0\\ 1660\\ 103.8\\ 424\\ 3.9\\ 3732\\ 233.3\\ 582\\ 378\\ 64.9\\ 31\\ 196\\ 10\\ 71\\ \end{array}$	$\begin{array}{c} 7\\ 26/33\\ 1/3\\ 27/31\\ 327\\ \hline \textbf{Minn.}\\ 307\\ 304\\ 87\\ 186\\ 31\\ 5038\\ 314.9\\ 1711\\ 106.9\\ 404\\ 4.2\\ 3327\\ 207.9\\ 548\\ 332\\ 60.6\\ 41\\ 310\\ 14\\ 253\\ \end{array}$	0 49/50 2/5 28/34 469 <b>N.O.</b> 454 353 91 230 32 6006 375.4 1626 101.6 396 4.1 4380 273.8 582 378 64.9 30 213 9 109	5 30/31 4/6 35/41 367 <b>Phil.</b> 331 300 89 177 34 5484 342.8 1652 103.3 391 4.2 3832 239.5 553 333 60.2 34 207 16 207	0 33/34 2/2 18/21 309 <b>S.F.</b> 480 358 140 187 31 6502 406.4 2654 165.9 548 4.8 3848 240.5 521 322 61.8 33 165 10 96	4 32/34 4/7 22/31 354 <b>T.B.</b> 369 326 102 203 21 5887 367.9 1875 117.2 427 4.4 4012 250.8 548 347 63.3 38 234 17 234	1 36/39 0/4 34/42 396 <b>Wash.</b> 383 368 109 225 34 6046 377.9 1916 119.8 423 4.5 4130 258.1 589 387 65.7 38 253 13 186
EXTRA-PT KICKS 2-PT CONVERSIONS FIELD GOALS/FGA POINTS SCORED DEFENSE POINTS ALLOWED OPP FIRST DOWNS Rushing Passing Penalty OPP YARDS GAINED Avg per Game OPP RUSHING(net) Avg per Game Rushes Yards per Rush OPP PASSING(net) Avg per Game Passes Att. Completed Passes Att. Completed Sacked Yards Lost INTERCEPTED BY Yards Returned Returned for TD	3 31/32 0/0 18/23 279 <b>Chi.</b> 399 322 99 188 35548 346.8 1950 121.9 445 4.4 3598 224.9 530 342 64.5 37 230 8 73 1	$\begin{array}{c} 1\\ 23/23\\ 0/1\\ 19/22\\ 224\\ \\ \textbf{L.A.}\\ 394\\ 325\\ 91\\ 194\\ 40\\ 5392\\ 337.0\\ 1660\\ 103.8\\ 424\\ 3.9\\ 3732\\ 233.3\\ 582\\ 378\\ 64.9\\ 31\\ 196\\ 10\\ 71\\ 0\\ \end{array}$	$\begin{array}{c} 7\\ 26/33\\ 1/3\\ 27/31\\ 327\\ \hline \textbf{Minn.}\\ 307\\ 304\\ 87\\ 186\\ 31\\ 5038\\ 314.9\\ 1711\\ 106.9\\ 404\\ 4.2\\ 3327\\ 207.9\\ 548\\ 332\\ 60.6\\ 41\\ 310\\ 14\\ 253\\ 2\\ \end{array}$	$\begin{array}{c} 0\\ 49/50\\ 2/5\\ 28/34\\ 469\\ \textbf{N.O.}\\ 454\\ 353\\ 91\\ 230\\ 32\\ 6006\\ 375.4\\ 1626\\ 101.6\\ 396\\ 4.1\\ 4380\\ 273.8\\ 582\\ 378\\ 64.9\\ 30\\ 213\\ 9\\ 109\\ 0\\ \end{array}$	5 30/31 4/6 35/41 367 <b>Phil.</b> 331 300 89 177 34 5484 342.8 1652 103.3 391 4.2 3832 239.5 553 333 60.2 34 207 16 207 3	0 33/34 2/2 18/21 309 <b>5.F.</b> 480 358 140 187 31 6502 406.4 2654 165.9 548 4.8 3848 240.5 521 322 61.8 33 165 10 96 0	4 32/34 4/7 22/31 354 <b>T.B.</b> 369 326 102 203 21 5887 367.9 1875 117.2 427 4.4 4012 250.8 548 347 63.3 38 234 17 234 4	1 36/39 0/4 34/42 396 <b>Wash.</b> 383 368 109 225 34 6046 377.9 1916 119.8 423 4.5 4130 258.1 589 387 65.7 38 253 13 186 0
EXTRA-PT KICKS 2-PT CONVERSIONS FIELD GOALS/FGA POINTS SCORED DEFENSE POINTS ALLOWED OPP FIRST DOWNS Rushing Passing Penalty OPP YARDS GAINED Avg per Game OPP RUSHING(net) Avg per Game Rushes Yards per Rush OPP PASSING(net) Avg per Game Passes Att. Completed Pct Completed Sacked Yards Lost INTERCEPTED BY Yards Returned Returned for TD OPP PUNT RETURNS	3 31/32 0/0 18/23 279 <b>Chi.</b> 399 322 99 188 35548 346.8 1950 121.9 4.45 4.4 3598 224.9 530 342 64.5 37 230 8 73 1 22	$\begin{array}{c} 1\\ 23/23\\ 0/1\\ 19/22\\ 224\\ \\ \textbf{L.A.}\\ 394\\ 325\\ 91\\ 194\\ 40\\ 5392\\ 337.0\\ 1660\\ 103.8\\ 424\\ 3.9\\ 3732\\ 233.3\\ 582\\ 378\\ 64.9\\ 31\\ 196\\ 10\\ 71\\ 0\\ 35\\ \end{array}$	$\begin{array}{c} 7\\ 26/33\\ 1/3\\ 27/31\\ 327\\ \\ \textbf{Minn.}\\ 307\\ 304\\ 87\\ 186\\ 31\\ 5038\\ 314.9\\ 1711\\ 106.9\\ 404\\ 4.2\\ 3327\\ 207.9\\ 548\\ 332\\ 60.6\\ 41\\ 310\\ 14\\ 253\\ 2\\ 26\\ \end{array}$	0 49/50 2/5 28/34 469 <b>N.O.</b> 454 353 91 230 32 6006 375.4 1626 101.6 396 4.1 4380 273.8 582 378 64.9 30 213 9 109 0 29	5 30/31 4/6 35/41 367 <b>Phil.</b> 331 300 89 177 34 5484 342.8 1652 103.3 391 4.2 3832 239.5 553 333 60.2 34 207 16 207 3 25	0 33/34 2/2 18/21 309 <b>5.F.</b> 480 358 140 187 31 6502 406.4 2654 165.9 548 4.8 3848 240.5 521 322 61.8 33 165 10 96 0 40	4 32/34 4/7 22/31 354 <b>T.B.</b> 369 326 102 203 21 5887 367.9 1875 117.2 427 4.4 4012 250.8 548 347 63.3 38 234 17 234 4 24	1 36/39 0/4 34/42 396 <b>Wash.</b> 383 368 109 225 34 6046 377.9 1916 119.8 423 4.5 4130 258.1 589 387 65.7 38 253 13 186 0 27
EXTRA-PT KICKS 2-PT CONVERSIONS FIELD GOALS/FGA POINTS SCORED DEFENSE POINTS ALLOWED OPP FIRST DOWNS Rushing Passing Penalty OPP YARDS GAINED Avg per Game OPP RUSHING(net) Avg per Game Rushes Yards per Rush OPP PASSING(net) Avg per Game Passes Att. Completed Pct Completed Sacked Yards Lost INTERCEPTED BY Yards Returned Returned for TD OPP PUNT RETURNS Avg return	3 31/32 0/0 18/23 279 Chi. 399 322 99 188 35 5548 346.8 1950 121.9 445 4.4 3598 224.9 530 342 64.5 37 230 8 73 1 22 12.8	$\begin{array}{c} 1\\ 23/23\\ 0/1\\ 19/22\\ 224\\ \\ \textbf{L.A.}\\ 394\\ 325\\ 91\\ 194\\ 40\\ 5392\\ 337.0\\ 1660\\ 103.8\\ 424\\ 3.9\\ 3732\\ 233.3\\ 582\\ 378\\ 64.9\\ 31\\ 196\\ 10\\ 71\\ 0\\ 35\\ 4.3\\ \end{array}$	$\begin{array}{c} 7\\ 26/33\\ 1/3\\ 27/31\\ 327\\ \textbf{Minn.}\\ 307\\ 304\\ 87\\ 186\\ 31\\ 5038\\ 314.9\\ 1711\\ 106.9\\ 404\\ 4.2\\ 3327\\ 207.9\\ 548\\ 332\\ 60.6\\ 41\\ 310\\ 14\\ 253\\ 2\\ 26\\ 8.0\\ \end{array}$	0 49/50 2/5 28/34 469 <b>N.O.</b> 454 353 91 230 32 6006 375.4 1626 101.6 396 4.1 4380 273.8 582 378 64.9 30 213 9 109 0 29 8.2	5 30/31 4/6 35/41 367 <b>Phil.</b> 331 300 89 177 34 5484 342.8 1652 103.3 391 4.2 3832 239.5 553 333 60.2 34 207 16 207 3 25 8.1	0 33/34 2/2 18/21 309 <b>5.F.</b> 480 358 140 187 31 6502 406.4 2654 165.9 548 4.8 3848 240.5 521 322 61.8 33 165 10 96 0 40 8.6	4 32/34 4/7 22/31 354 <b>T.B.</b> 369 326 102 203 21 5887 367.9 1875 117.2 427 4.4 4012 250.8 548 347 63.3 38 234 17 234 4 24 5.3	1 36/39 0/4 34/42 396 <b>Wash.</b> 383 368 109 225 34 6046 377.9 1916 119.8 423 4.5 4130 258.1 589 387 65.7 38 253 13 186 0 27 8.2
EXTRA-PT KICKS 2-PT CONVERSIONS FIELD GOALS/FGA POINTS SCORED DEFENSE POINTS ALLOWED OPP FIRST DOWNS Rushing Passing Penalty OPP YARDS GAINED Avg per Game OPP RUSHING(net) Avg per Game Rushes Yards per Rush OPP PASSING(net) Avg per Game Passes Att. Completed Pct Completed Sacked Yards Lost INTERCEPTED BY Yards Returned Returned for TD OPP PUNT RETURNS Avg return OPP KICKOFF RET	3 31/32 0/0 18/23 279 Chi. 399 322 99 188 35 5548 346.8 1950 121.9 445 4.4 3598 224.9 530 342 64.5 37 230 8 73 1 22 12.8 36	$\begin{array}{c} 1\\ 23/23\\ 0/1\\ 19/22\\ 224\\ \\ \textbf{L.A.}\\ 394\\ 325\\ 91\\ 194\\ 40\\ 5392\\ 337.0\\ 1660\\ 103.8\\ 424\\ 3.9\\ 3732\\ 233.3\\ 582\\ 378\\ 64.9\\ 31\\ 196\\ 10\\ 71\\ 0\\ 35\\ 4.3\\ 22\\ \end{array}$	7 26/33 1/3 27/31 327 <b>Minn.</b> 307 304 87 186 311 5038 314.9 1711 106.9 404 4.2 3327 207.9 548 332 60.6 41 310 14 253 2 26 8.0 38	$\begin{array}{c} 0\\ 49/50\\ 2/5\\ 28/34\\ 469\\ \textbf{N.O.}\\ 454\\ 353\\ 91\\ 230\\ 32\\ 6006\\ 375.4\\ 1626\\ 101.6\\ 396\\ 4.1\\ 4380\\ 273.8\\ 582\\ 378\\ 64.9\\ 30\\ 213\\ 9\\ 109\\ 0\\ 29\\ 8.2\\ 40\\ \end{array}$	5 30/31 4/6 35/41 367 Phil. 331 300 89 177 34 5484 342.8 1652 103.3 391 4.2 3832 239.5 553 333 60.2 34 207 16 207 3 25 8.1 38	0 33/34 2/2 18/21 309 <b>S.F.</b> 480 358 140 187 31 6502 406.4 2654 165.9 548 4.8 3848 240.5 521 322 61.8 33 165 10 96 0 40 8.6 44	$\begin{array}{c} 4\\ 32/34\\ 4/7\\ 22/31\\ 354\\ \hline {\bf r.B.}\\ 369\\ 326\\ 102\\ 203\\ 21\\ 5887\\ 367.9\\ 1875\\ 117.2\\ 427\\ 4.4\\ 4012\\ 250.8\\ 548\\ 347\\ 63.3\\ 38\\ 234\\ 17\\ 234\\ 4\\ 24\\ 5.3\\ 25\\ \end{array}$	1 36/39 0/4 34/42 396 <b>Wash.</b> 383 368 109 225 34 6046 377.9 1916 119.8 423 4.5 4130 258.1 589 387 65.7 38 253 13 186 0 27 8.2 25
EXTRA-PT KICKS 2-PT CONVERSIONS FIELD GOALS/FGA POINTS SCORED DEFENSE POINTS ALLOWED OPP FIRST DOWNS Rushing Passing Penalty OPP YARDS GAINED Avg per Game OPP RUSHING(net) Avg per Game Rushes Yards per Rush OPP PASSING(net) Avg per Game Passes Att. Completed Pct Completed Sacked Yards Lost INTERCEPTED BY Yards Returned Returned for TD OPP PUNT RETURNS Avg return	3 31/32 0/0 18/23 279 Chi. 399 322 99 188 35 5548 346.8 1950 121.9 445 4.4 3598 224.9 530 342 64.5 37 230 8 73 1 22 12.8 36 21.6	$\begin{array}{c} 1\\ 23/23\\ 0/1\\ 19/22\\ 224\\ \\ \textbf{L.A.}\\ 394\\ 325\\ 91\\ 194\\ 40\\ 5392\\ 337.0\\ 1660\\ 103.8\\ 424\\ 3.9\\ 3732\\ 233.3\\ 582\\ 3732\\ 233.3\\ 582\\ 378\\ 64.9\\ 31\\ 196\\ 10\\ 71\\ 0\\ 35\\ 4.3\\ 22\\ 19.5\\ \end{array}$	7 26/33 1/3 27/31 327 <b>Minn.</b> 307 304 87 186 31 5038 314.9 1711 106.9 404 4.2 3327 207.9 548 332 60.6 41 310 14 253 2 26 8.0 38 25.8	$\begin{array}{c} 0\\ 49/50\\ 2/5\\ 28/34\\ 469\\ \textbf{N.O.}\\ 454\\ 353\\ 91\\ 230\\ 32\\ 6006\\ 375.4\\ 1626\\ 101.6\\ 396\\ 4.1\\ 4380\\ 273.8\\ 582\\ 378\\ 64.9\\ 30\\ 213\\ 9\\ 109\\ 0\\ 29\\ 8.2\\ 40\\ 22.5\\ \end{array}$	5 30/31 4/6 35/41 367 <b>Phil.</b> 331 300 89 177 34 5484 342.8 1652 103.3 391 4.2 3832 239.5 553 333 60.2 34 207 16 207 3 25 8.1 38 18.7	0 33/34 2/2 18/21 309 <b>S.F.</b> 480 358 140 187 31 6502 406.4 2654 165.9 548 4.8 3848 240.5 521 322 61.8 33 165 10 96 0 40 8.6 44 19.8	4 32/34 4/7 22/31 354 <b>T.B.</b> 369 326 102 203 21 5887 367.9 1875 117.2 427 4.4 4012 250.8 548 347 63.3 38 234 17 234 4 24 5.3 25 23.3	1 36/39 0/4 34/42 396 <b>Wash.</b> 383 368 109 225 34 6046 377.9 1916 119.8 423 4.5 4130 258.1 589 387 65.7 38 253 13 186 0 27 8.2 25 21.4
EXTRA-PT KICKS 2-PT CONVERSIONS FIELD GOALS/FGA POINTS SCORED DEFENSE POINTS ALLOWED OPP FIRST DOWNS Rushing Passing Penalty OPP YARDS GAINED Avg per Game OPP RUSHING(net) Avg per Game Rushes Yards per Rush OPP PASSING(net) Avg per Game Passes Att. Completed Pct Completed Sacked Yards Lost INTERCEPTED BY Yards Returned Returned for TD OPP PUNT RETURNS Avg return OPP KICKOFF RET Avg return	3 31/32 0/0 18/23 279 <b>Chi.</b> 399 322 99 188 35 5548 346.8 1950 121.9 445 4.4 3598 224.9 5300 342 64.5 37 230 8 73 1 22 12.8 36 21.6 43	$\begin{array}{c} 1\\ 23/23\\ 0/1\\ 19/22\\ 224\\ \\ \textbf{L.A.}\\ 394\\ 325\\ 91\\ 194\\ 40\\ 5392\\ 337.0\\ 1660\\ 103.8\\ 424\\ 3.9\\ 3732\\ 233.3\\ 582\\ 378\\ 64.9\\ 31\\ 196\\ 10\\ 71\\ 0\\ 35\\ 4.3\\ 22\\ 19.5\\ 50\\ \end{array}$	7 26/33 1/3 27/31 327 <b>Minn.</b> 307 304 87 186 31 5038 314.9 1711 106.9 404 4.2 3327 207.9 548 332 60.6 41 310 14 253 2 26 8.0 38 32 38 32 26 8.0 38 32 38 32 38 32 32 32 32 38 32 32 32 32 32 38 32 32 32 32 38 32 32 32 32 32 32 32 32 33 32 33 32 33 32 33 32 33 32 33 32 33 32 33 33 32 33 32 33 33 32 33 32 33 32 33 32 33 32 33 32 33 32 33 33 33 33 33 32 33 33 32 33	$\begin{array}{c} 0\\ 49/50\\ 2/5\\ 28/34\\ 469\\ \textbf{N.O.}\\ 454\\ 353\\ 91\\ 230\\ 32\\ 6006\\ 375.4\\ 1626\\ 101.6\\ 396\\ 4.1\\ 4380\\ 273.8\\ 582\\ 378\\ 64.9\\ 300\\ 213\\ 9\\ 109\\ 0\\ 29\\ 8.2\\ 40\\ 22.5\\ 51\\ \end{array}$	5 30/31 4/6 35/41 367 <b>Phil.</b> 331 300 89 177 34 5484 342.8 1652 103.3 391 4.2 3832 239.5 553 333 60.2 34 207 16 207 16 207 3 25 8.1 38 25 8.1 38 25 36	0 33/34 2/2 18/21 309 <b>S.F.</b> 480 358 140 187 31 6502 406.4 2654 165.9 548 4.8 3848 240.5 521 322 61.8 33 165 10 96 0 40 8.6 44 419.8 56	$\begin{array}{c} 4\\ 32/34\\ 4/7\\ 22/31\\ 354\\ \hline \textbf{T.B.}\\ 369\\ 326\\ 102\\ 203\\ 21\\ 5887\\ 367.9\\ 1875\\ 117.2\\ 427\\ 4.4\\ 4012\\ 250.8\\ 548\\ 347\\ 63.3\\ 38\\ 234\\ 17\\ 234\\ 4\\ 24\\ 5.3\\ 25\\ 23.3\\ 41\\ \end{array}$	1 36/39 0/4 34/42 396 <b>Wash.</b> 383 368 109 225 34 6046 377.9 1916 119.8 423 4.5 4130 258.1 589 387 65.7 38 253 13 186 0 27 8.2 25 21.4
EXTRA-PT KICKS 2-PT CONVERSIONS FIELD GOALS/FGA POINTS SCORED DEFENSE POINTS ALLOWED OPP FIRST DOWNS Rushing Passing Penalty OPP YARDS GAINED Avg per Game OPP RUSHING(net) Avg per Game Rushes Yards per Rush OPP PASSING(net) Avg per Game Passes Att. Completed Pat Completed Sacked Yards Lost INTERCEPTED BY Yards Returned Returned for TD OPP FUNT RETURNS Avg return OPP KICKOFF RET Avg return OPP TOUCHDOWNS Rushing	3 31/32 0/0 18/23 279 <b>Chi.</b> 399 322 99 188 35548 346.8 1950 121.9 445 4.4 3598 224.9 530 342 64.5 37 230 8 73 1 22 12.8 36 21.6 43 18	$\begin{array}{c} 1\\ 23/23\\ 0/1\\ 19/22\\ 224\\ \\ \textbf{L.A.}\\ 394\\ 325\\ 91\\ 194\\ 40\\ 5392\\ 337.0\\ 1660\\ 103.8\\ 424\\ 3.9\\ 3732\\ 233.3\\ 582\\ 378\\ 64.9\\ 31\\ 196\\ 10\\ 71\\ 0\\ 35\\ 4.3\\ 22\\ 19.5\\ 50\\ 12\\ \end{array}$	7 26/33 1/3 27/31 327 <b>Minn.</b> 307 304 87 186 31 5038 314.9 1711 106.9 404 4.2 3327 207.9 548 332 60.6 41 310 14 253 2 26 8.0 38 25.8 32 9	$\begin{array}{c} 0\\ 49/50\\ 2/5\\ 28/34\\ 469\\ \textbf{N.O.}\\ 454\\ 353\\ 91\\ 230\\ 32\\ 6006\\ 375.4\\ 1626\\ 101.6\\ 396\\ 4.1\\ 4380\\ 273.8\\ 582\\ 378\\ 64.9\\ 30\\ 213\\ 9\\ 109\\ 0\\ 29\\ 8.2\\ 40\\ 22.5\\ 51\\ 19\\ \end{array}$	5 30/31 4/6 35/41 367 <b>Phil.</b> 331 300 89 177 34 5484 342.8 1652 103.3 391 4.2 3832 239.5 553 333 60.2 34 207 16 207 3 25 8.1 38 25 8.1 38 18.7 36 10	0 33/34 2/2 18/21 309 <b>S.F.</b> 480 358 140 187 31 6502 406.4 2654 165.9 548 4.8 3848 240.5 521 322 61.8 33 165 10 96 0 40 8.6 44 19.8 55	$\begin{array}{c} 4\\ 32/34\\ 4/7\\ 22/31\\ 354\\ \hline {\bf r.B.}\\ 369\\ 326\\ 102\\ 203\\ 21\\ 5887\\ 367.9\\ 1875\\ 117.2\\ 427\\ 4.4\\ 4012\\ 250.8\\ 548\\ 347\\ 63.3\\ 38\\ 234\\ 17\\ 234\\ 4\\ 24\\ 5.3\\ 25\\ 23.3\\ 41\\ 15\\ \end{array}$	1 36/39 0/4 34/42 396 <b>Wash</b> . 383 368 109 225 34 6046 377.9 1916 119.8 423 4.5 4130 258.1 589 387 65.7 38 253 13 186 0 27 8.2 25 21.4 45 19
EXTRA-PT KICKS 2-PT CONVERSIONS FIELD GOALS/FGA POINTS SCORED DEFENSE POINTS ALLOWED OPP FIRST DOWNS Rushing Passing Penalty OPP YARDS GAINED Avg per Game OPP RUSHING(net) Avg per Game Rushes Yards per Rush OPP PASSING(net) Avg per Game Passes Att. Completed Passes Att. Completed Passes Att. Completed Sacked Yards Lost INTERCEPTED BY Yards Returned Returned for TD OPP FUNT RETURNS Avg return OPP KICKOFF RET Avg return OPP TOUCHDOWNS Rushing Passing	$\begin{array}{c} 3\\ 31/32\\ 0/0\\ 18/23\\ 279\\ \hline {\bf Chi.}\\ 399\\ 322\\ 99\\ 188\\ 35\\ 5548\\ 346.8\\ 1950\\ 121.9\\ 445\\ 4.4\\ 3598\\ 224.9\\ 530\\ 342\\ 64.5\\ 37\\ 230\\ 8\\ 73\\ 1\\ 22\\ 12.8\\ 36\\ 21.6\\ 43\\ 18\\ 22\\ \end{array}$	$\begin{array}{c} 1\\ 23/23\\ 0/1\\ 19/22\\ 224\\ \\ \textbf{L.A.}\\ 394\\ 325\\ 91\\ 194\\ 40\\ 5392\\ 337.0\\ 1660\\ 103.8\\ 424\\ 3.9\\ 3732\\ 233.3\\ 582\\ 378\\ 64.9\\ 31\\ 196\\ 10\\ 71\\ 0\\ 35\\ 4.3\\ 22\\ 19.5\\ 50\\ 12\\ 32\\ \end{array}$	7 26/33 1/3 27/31 327 <b>Minn.</b> 307 304 87 186 31 5038 314.9 1711 106.9 404 4.2 3327 207.9 548 332 60.6 41 310 14 253 2 26 8.0 38 25.8 32 9 22	$\begin{array}{c} 0\\ 49/50\\ 2/5\\ 28/34\\ 469\\ \textbf{N.O.}\\ 454\\ 353\\ 91\\ 230\\ 32\\ 6006\\ 375.4\\ 1626\\ 101.6\\ 396\\ 4.1\\ 4380\\ 273.8\\ 582\\ 378\\ 64.9\\ 300\\ 213\\ 9\\ 109\\ 0\\ 29\\ 8.2\\ 40\\ 22.5\\ 51\\ 19\\ 27\\ \end{array}$	5 30/31 4/6 35/41 367 <b>Phil.</b> 331 300 89 177 34 5484 342.8 1652 103.3 391 4.2 3832 239.5 553 333 60.2 34 207 16 207 3 4 25 8.1 38 18.7 36	0 33/34 2/2 18/21 309 <b>S.F.</b> 480 358 140 187 31 6502 406.4 2654 165.9 548 4.8 3848 240.5 521 322 61.8 33 165 10 96 0 40 8.6 44 19.8 55 30	$\begin{array}{c} 4\\ 32/34\\ 4/7\\ 22/31\\ 354\\ \hline {\bf r.B.}\\ 369\\ 326\\ 102\\ 203\\ 21\\ 5887\\ 367.9\\ 1875\\ 117.2\\ 427\\ 4.4\\ 4012\\ 250.8\\ 548\\ 347\\ 63.3\\ 38\\ 234\\ 17\\ 234\\ 4\\ 24\\ 5.3\\ 25\\ 23.3\\ 41\\ 15\\ 24\\ \end{array}$	1 36/39 0/4 34/42 396 <b>Wash</b> . 383 368 109 225 34 6046 377.9 1916 119.8 423 4.5 4130 258.1 589 387 65.7 38 253 13 186 0 27 8.2 25 21.4 45 19 22
EXTRA-PT KICKS 2-PT CONVERSIONS FIELD GOALS/FGA POINTS SCORED DEFENSE POINTS ALLOWED OPP FIRST DOWNS Rushing Passing Penalty OPP YARDS GAINED Avg per Game OPP RUSHING(net) Avg per Game Rushes Yards per Rush OPP PASSING(net) Avg per Game Passes Att. Completed Pat Completed Sacked Yards Lost INTERCEPTED BY Yards Returned Returned for TD OPP FUNT RETURNS Avg return OPP KICKOFF RET Avg return OPP TOUCHDOWNS Rushing	3 31/32 0/0 18/23 279 <b>Chi.</b> 399 322 99 188 35548 346.8 1950 121.9 445 4.4 3598 224.9 530 342 64.5 37 230 8 73 1 22 12.8 36 21.6 43 18	$\begin{array}{c} 1\\ 23/23\\ 0/1\\ 19/22\\ 224\\ \\ \textbf{L.A.}\\ 394\\ 325\\ 91\\ 194\\ 40\\ 5392\\ 337.0\\ 1660\\ 103.8\\ 424\\ 3.9\\ 3732\\ 233.3\\ 582\\ 378\\ 64.9\\ 31\\ 196\\ 10\\ 71\\ 0\\ 35\\ 4.3\\ 22\\ 19.5\\ 50\\ 12\\ \end{array}$	7 26/33 1/3 27/31 327 <b>Minn.</b> 307 304 87 186 31 5038 314.9 1711 106.9 404 4.2 3327 207.9 548 332 60.6 41 310 14 253 2 26 8.0 38 25.8 32 9	$\begin{array}{c} 0\\ 49/50\\ 2/5\\ 28/34\\ 469\\ \textbf{N.O.}\\ 454\\ 353\\ 91\\ 230\\ 32\\ 6006\\ 375.4\\ 1626\\ 101.6\\ 396\\ 4.1\\ 4380\\ 273.8\\ 582\\ 378\\ 64.9\\ 30\\ 213\\ 9\\ 109\\ 0\\ 29\\ 8.2\\ 40\\ 22.5\\ 51\\ 19\\ \end{array}$	5 30/31 4/6 35/41 367 <b>Phil.</b> 331 300 89 177 34 5484 342.8 1652 103.3 391 4.2 3832 239.5 553 333 60.2 34 207 16 207 3 25 8.1 38 25 8.1 38 18.7 36 10	0 33/34 2/2 18/21 309 <b>S.F.</b> 480 358 140 187 31 6502 406.4 2654 165.9 548 4.8 3848 240.5 521 322 61.8 33 165 10 96 0 40 8.6 44 19.8 55	$\begin{array}{c} 4\\ 32/34\\ 4/7\\ 22/31\\ 354\\ \hline {\bf r.B.}\\ 369\\ 326\\ 102\\ 203\\ 21\\ 5887\\ 367.9\\ 1875\\ 117.2\\ 427\\ 4.4\\ 4012\\ 250.8\\ 548\\ 347\\ 63.3\\ 38\\ 234\\ 17\\ 234\\ 4\\ 24\\ 5.3\\ 25\\ 23.3\\ 41\\ 15\\ \end{array}$	1 36/39 0/4 34/42 396 <b>Wash</b> . 383 368 109 225 34 6046 377.9 1916 119.8 423 4.5 4130 258.1 589 387 65.7 38 253 13 186 0 27 8.2 25 21.4 45 19

OFFENSE	NFL/Avg
GAMES (Won-Lost) FIRST DOWNS	324.4
Rushing	94.9
Passing	199.0
Penalty YDS GAINED (tot)	30.4 5606.3
Avg per Game	350.4
RUSHING (net)	1742.6
Avg per Game	108.9
Rushes Varda par Buch	416.3 4.2
Yards per Rush PASSING (net)	4.2 3863.7
Avg per Game	241.5
Passes Att.	571.7
Completed Pct Completed	360.2 63.0
Yards Gained	4089.5
Sacked	34.9
Yards Lost	225.8
Had intercepted	13.0
Yards Opp Ret Opp TDs on Int	166.2 1.1
PUNTS	73.0
Avg Yards	45.3
PUNT RETURNS	31.6
Avg Return Returned for TD	8.6 0.3
KICKOFF RETURNS	32.3
Avg Return	21.9
Returned for TD	0.2
PENALTIES Yards Penalized	107.7 928.2
FUMBLES BY	20.4
Fumbles Lost	8.9
Opp Fumbles	20.4
Opp Fum Lost POSS. TIME (avg)	8.9
TOUCHDOWNS	40.8
Rushing	13.8
Passing	24.6
Returns	2.4
EXTRA POINTS(tot) Kicks Made/2Pt	94% 49%
FIELD GOALS/FGA	27/32
POINTS SCORED	364.4
DEFENSE	NFL/Avg
POINTS ALLOWED	364.4
OPP FIRST DOWNS	324.4
Rushing	94.9
Passing	199.0
Penalty OPP YARDS GAINED	30.4 5606.3
Avg per Game	350.4
OPP RUSHING(net)	1742.6
Avg per Game	108.9
Rushes Yards per Rush	416.3 4.2
OPP PASSING(net)	3863.7
Avg per Game	241.5
Passes Att.	571.7
Completed Pct Completed	360.2 63.0
Sacked	34.9
Yards Lost	225.8
INTERCEPTED BY	13.0
Yards Returned Returned for TD	166.2 1.1
OPP PUNT RETURNS	31.6
Avg return	8.6
OPP KICKOFF RET	32.3
Avg return OPP TOUCHDOWNS	21.9 40.8
Rushing	40.8
Passing	24.6
Returns	2.4

WEEK I	/ / 11			JAY, JA	ANUAR	<u>κ</u> Ι, Ι
			1 RANI		_	
Nat			Dall	Leagu		
-		ense	<b>D</b>		fense	
	rotal			Total		
Ariz.	9	18	9	2	9	4
Atl.	2	5	3	25 7	17	28
Balt.	17	28 *1	12		5	9
Buff.	16	-	30	19	29	6
Car. Chi.	19	10 17	21T 14	21	6 27	29 7
	15			15		
Cin. Cleve.	13 30	13 19	15 28	17 31	21 31	11 21
Dallas	30 5	19 2	∠8 23	31 14	31 *1	21 26
Denver	5 27	27 27	23 21T	14 4	28	20 *1
Denver Det.	27	30	11	4 18	20 18	19
G.B.	8	20	7	22	10 8	31
G.В. Hou.	。 29	20 8	29	22 *1	。 12	2
Ind.	10	23	29 5T	30	25	27
Jax	23	22	20	6	19	5
K.C.	20	15	19	24	26	18
L.A.	32	31	31	9	16	10
Miami	24	9	26	29	30	15
Minn.	28	32	18	3	20	3
N.E.	4	7	4	8	<u>2</u> 0 Зт	12
N.O.	*1	16	*1	27	14	32
Giants	25	29	17	10	3т	23
Jets	26	12	27	11	11	17
Oak.	6	6	13	26	23	24
Phil.	22	11	24	13	15	13
Pitt.	7	14	5т	12	13	16
S.D.	14	26	8	16	10	20
S.F.	31	4	32	32	32	14
Sea.	12	25	10	5	7	8
т.в.	18	24	16	23	22	22
Tenn.	11	3	25	20	2	30
Wash.	3	21	2	28	24	25
т	= Tie	ed for	pos:	ition		
*	= Lea	ague I	Leader	r		

#### NFL / TEAM/OFFENSE RANK

Tm	(A)	(B)	(C)	(D)	(E)	(F)	(G)	(H)	(I)	(J)	(K)	(L)	(M)	(N)	(0)	(P)	$( \circ )$
BAL	• •	(в) 24	28	(D) 21	(E) 12	(r) 26	(G) 18	(д) 7	(1)	(J) 24	(K) 24t	(L) 21	(M) 12	(N) 14	18	(P) 21	(Q) 1
BUF	16	15	1	1	30	25	9	, 31	16	13	11	6	19	31	30	10t	30
CIN		18	13	23	15	14	7	26	9	15	3	28	3	9	21	24	24
CLE	30	27	19	23	28	31	, 19	32	26	26	4	26	28	17	14	31	28
DEN		26	27	28	20 21t	22	11	25	28	31	12	15	11	16	9	22	17
HOU		20 31	8	20 19	29	30	25	11	20 23t	22	28	15 7	29	6	9 16	22 28t	15t
IND	10	14	23	22	5t	11	22	28	25t	22	20t	, 18	4	3	3	200	7t
JAC	23	25	22	17	20	27	21	10	19	29	23	32	8	8	22	25	25
KC	20	16	15	16	19	16	8	15	23t	18t	5	1	9	19	12	13	6
MIA		7	9	8	26	6	27	19	31	25	32	13	5	23	17	17	29
NE	4	6	7	25	4	3	1	6	5t	4	7	25	27	22	7	3	18t
NYJ	26	20	12	14	27	24	32	21	27	27	, 24t	31	15	30	, 31	30	100 7t
OAK	20 6	10	6	10	13	13	3	1	13	17	19	11	22	1	8	7	20
PIT	7	8	14	15	5t	8	20	2	12	12	10	16	17	21	15	, 10t	13t
SD	, 14	13	26	26	8	7	30	17	10t	9	14t	27	30	10	19	9	22
TEN	11	11	3	4	25	12	15	12	18	3	29t	20	26	24	28	14	4
ARI	9	19	18	12	9	23	23	20	3	14	14t	30	16	32	32	6	31
ATL	2	1	5	5	3	1	6	24	2	11	9	5	21	7	6	1	3
CAR	-	21	10	20	21t	20	28	22	20	23	8	24	14	15	27	15	26
CHI	15	5	17	6	14	10	29	8	17	21	31	19	18	25	29	28t	27
DAL	5	4	2	3	23	5	4	14	4	10	1	23	23	18	13	5	18t
DET	21	17	30	27	11	15	10	18	15	8	6	3	13	2	2	20	12
GB	8	9	20	7	7	17	5	13	7	2	26	14	24	28	24	4	10
LA	32	32	31	31	31	32	31	29	32	32	27	22	6	5	1	32	11
MIN	28	28	32	32	18	21	2	23	25	18t	20t		1	29	25	23	 7t
NO	1	3	16	13	1	4	16	5	1	1	2	9	31	4	5	2	21
NYG	25	23	29	30	17	19	24	3	29	28	18	29	7	11	10	26	2
PHI	22	29	11	18	24	28	17	9	14	20	17	2	2	13	11	16	15t
SF	31	30	4	11	32	29	13	30	30	30	13	10	25	26	20	27	13t
SEA	12	12	25	24	10	9	14	27	22	16	29t	17	10	27	23	18t	5
TB	18	22	24	29	16	18	26	16	10t	6	20t	12	32	12	4	18t	32
WAS	3	2	21	9	2	2	12	4	8	5	14t	4	20	20	26	12	23

- (A) Total Yards per Game
- (B) Yards per Play
- (C) Rushing Yards per Game
- (D) Rushing Yards per Attempt(E) Passing Net Yards per Game
- (F) Passing Net Yards per Play
- (G) Passing, Percent Had Intercepted
- (H) Sacks per Pass Play
- (I) First Downs per Game
- (J) Third Down Efficiency
- (K) Fourth Down Efficiency
- (L) Punt Return Average
- (M) Kickoff Return Average
- (N) Gross Punting Average
- (0) Net Punting Average
- (P) Points per Game
- (Q) Field Goal Percentage

#### NFL / OPPONENT/DEFENSE RANK

Tm	(A)	(B)	(C)	(D)	(E)	(F)	(G)	(H)	(I)	(J)	(K)	(L)	(M)	(N)	(0)	(P)	(0)	(R)	(S)
BAL	7	8	5	5	9	10	1	2.4	3t.	2	25t	29	10	13	16	9	4	13	8
BUF	19	22	29	28	6	21	15	4	24	19t	5	6	17	4	2	16t	31	14	20
CIN	17	11	21	23	11	8	8	22	18	17	15	27	19	14	19	8	21t	19	15
CLE	31	26	31	29	21	29	23	29	31	30	30	14	13	29	26	30	1t	32	31
DEN	4	1	28	18	1	1	14	5	9	5	7t	7	7	32	31	4	24	9t	14
HOU	1	б	12	13	2	4	19	17	1	11	3	28	27	21	14	11	19	26	10
IND	30	31	25	30	27	25	31	20	27t	25	7t	12	12	30	27	22	16t	16	26
JAC	б	3	19	6	5	5	32	16	8	8	13	31	11	22	30	25	29	27	11
KC	24	17	26	24	18	16	4	31	25	27	16t	3	29	11	1	7	10	4	28
MIA	29	23	30	31	15	13	10	21	26	4	20t	10	8	1	3	18	5	24	29
NE	8	10	3t	8	12	6	18	18	3t	7	10	2	3	16	21	1	3	1	2
NYJ	11	14	11	4	17	24	29	28	12t	19t	1	20	24	9	28	28	21t	29	23
OAK	26	32	23	25	24	32	6	32	12t	16	4	30	6	20	9	20	13t	11	19
PIT	12	16	13	19	16	11	17	11	11	23	18	24	30	5	7	10	11	5	7
SD	16	12	10	7	20	19	2	15	21t	18	25t	16	28	25	23	29	20	22	13
TEN	20	18	2	12	30	18	22	13	15	б	19	26	18	26	18	16t	12	20	17
ARI	2	2	9	3	4	3	12	1	2	13	14	21	25	15	25	14	26	7	1
ATL	25	21	17	26	28	12	24	26	29t	26	29	25	22	31	29	27	18	2	4
CAR	21	19	б	9	29	20	9	3	19t	10	27	23	1	28	32	26	8	25	25
CHI	15	15	27	21	7	17	28	8	14	22	28	32	16	17	22	24	32	28	12
DAL	14	13	1	11	26	14	30	19	21t	15	23	18	21	6	10	5	7	3	6
DET	18	27	18	20	19	27	25	30	23	31	7t	5	15	8	4	13	13t	21	24
GB	22	28	8	14	31	30	5	7	19t	24	24	22	32	2	6	21	30	8	16
LA	9	9	16	10	10	9	26	25	16	9	32	1	4	12	12	23	25	30	30
MIN	3	5	20	17	3	2	13	б	7	14	2	8	31	18	13	б	23	15	18
NO	27	30	14	15	32	31	27	27	27t	28	11	11	20	27	17	31	28	17	3
NYG	10	7	3t	2	23	7	11	23	5	3	16t	19	23	23	24	2	16t	12	22
PHI	13	20	15	16	13	22	7	14	6	19t	12	9	2	24	20	12	15	9t	21
SF	32	29	32	32	14	28	21	12	29t	29	22	17	5	7	11	32	27	31	32
SEA	5	4	7	1	8	15	20	2	10	12	6	15	9	3	5	3	1t	6	5
TB	23	25	22	22	22	26	3	9	17	1	31	4	26	10	15	15	6	23	27
WAS	28	24	24	27	25	23	16	10	32	32	20t	13	14	19	8	19	9	18	9

- (A) Total Yards per Game
- (B) Yards per Play
- (C) Rushing Yards per Game
- (D) Rushing Yards per Attempt(E) Passing Net Yards per Game
- (F) Passing Net Yards per Play
- (G) Passing, Percent Had Intercepted
- (H) Sacks per Pass Play
- (I) First Downs per Game
- (J) Third Down Efficiency
- (K) Fourth Down Efficiency
- (L) Punt Return Average
- (M) Kickoff Return Average
- (N) Gross Punting Average
- (0) Net Punting Average
- (P) Points per Game
- (Q) Field Goal Percentage
- (R) Points per Game Differential
- (S) Net Yards per Game Differential

#### NFL / TOTAL OFFENSE

Rank	Team	Total	Rushing	Passing	Total	Rushing	Passing
1)	New Orleans	6816	1742	5074	426.0	108.9	317.1
2)	Atlanta	6653	1928	4725	415.8	120.5	295.3
3)	Washington	6454	1696	4758	403.4	106.0	297.4
4)	New England	6180	1872	4308	386.3	117.0	269.3
5)	Dallas	6027	2396	3631	376.7	149.8	226.9
6)	Oakland	5973	1922	4051	373.3	120.1	253.2
7)	Pittsburgh	5962	1760	4202	372.6	110.0	262.6
8)	Green Bay	5900	1701	4199	368.8	106.3	262.4
9)	Arizona	5868	1732	4136	366.8	108.3	258.5
10)	Indianapolis	5830	1628	4202	364.4	101.8	262.6
11)	Tennessee	5728	2187	3541	358.0	136.7	221.3
12)	Seattle	5715	1591	4124	357.2	99.4	257.8
13)	Cincinnati	5711	1769	3942	356.9	110.6	246.4
14)	San Diego	5708	1510	4198	356.8	94.4	262.4
15)	Chicago	5704	1735	3969	356.5	108.4	248.1
16)	Buffalo	5666	2630	3036	354.1	164.4	189.8
17)	Baltimore	5563	1463	4100	347.7	91.4	256.3
18)	Tampa Bay	5542	1616	3926	346.4	101.0	245.4
19)	Carolina	5499	1814	3685	343.7	113.4	230.3
20)	Kansas City	5488	1748	3740	343.0	109.3	233.8
21)	Detroit	5421	1310	4111	338.8	81.9	256.9
22)	Philadelphia	5398	1813	3585	337.4	113.3	224.1
23)	Jacksonville	5359	1631	3728	334.9	101.9	233.0
24)	Miami	5324	1824	3500	332.8	114.0	218.8
25)	New York Giants	5291	1412	3879	330.7	88.3	242.4
26)	New York Jets	5268	1802	3466	329.3	112.6	216.6
27)	Denver	5169	1484	3685	323.1	92.8	230.3
28)	Minnesota	5041	1205	3836	315.1	75.3	239.8
29)	Houston	5035	1859	3176	314.7	116.2	198.5
30)	Cleveland	4976	1712	3264	311.0	107.0	204.0
31)	San Francisco	4930	2019	2911	308.1	126.2	181.9
32)	Los Angeles	4203	1252	2951	262.7	78.3	184.4
NFL ,	/ TOTAL DEFENSE						
Dank	Team	Total	Rushing	Dagaing	Total	Rushing	Dagaing
1)	Houston	4821	1595	3226	301.3	99.7	201.6
2)	Arizona	4883	1595	3365	301.3	99.7	201.0
3)	Minnesota	5038	1711	3305	314.9	106.9	210.3
4)	Denver	5057	2085	2972	316.1	130.3	185.8
5)	Seattle	5099	1487	3612	318.7	92.9	225.8
6)	Jacksonville	5147	1703	3444	321.7	106.4	215.3
7)	Baltimore	5154	1430	3724	322.1	89.4	232.8
8)	New England	5223	1430	3806	326.4	88.6	232.8
9)	Los Angeles	5392	1660	3732	337.0	103.8	237.9
) 10)	New York Giants	5435	1417	4018	339.7	88.6	255.5
11)	New York Jets	5479	1581	3898	342.4	98.8	243.6
12)	Pittsburgh	5482	1600	3882	342.6	100.0	242.6
13)	Philadelphia	5484	1652	3832	342.8	103.3	239.5
14)	Dallas	5503	1336	4167	343.9	83.5	260.4
15)	Chicago	5548	1950	3598	346.8	121.9	224.9
16)	San Diego	5554	1567	3987	347.1	97.9	249.2
17)	Ginainnati	5551	1010	2000	250.0	112.2	212.2

,	Darrab	5505	1000	1107	515.2	05.5	200.1
15)	Chicago	5548	1950	3598	346.8	121.9	224.9
16)	San Diego	5554	1567	3987	347.1	97.9	249.2
17)	Cincinnati	5612	1812	3800	350.8	113.3	237.5
18)	Detroit	5676	1701	3975	354.8	106.3	248.4
19)	Buffalo	5712	2130	3582	357.0	133.1	223.9
20)	Tennessee	5720	1413	4307	357.5	88.3	269.2
21)	Carolina	5756	1465	4291	359.8	91.6	268.2
22)	Green Bay	5823	1515	4308	363.9	94.7	269.3
23)	Tampa Bay	5887	1875	4012	367.9	117.2	250.8
24)	Kansas City	5896	1938	3958	368.5	121.1	247.4
25)	Atlanta	5939	1672	4267	371.2	104.5	266.7
26)	Oakland	6001	1881	4120	375.1	117.6	257.5
27)	New Orleans	6006	1626	4380	375.4	101.6	273.8
28)	Washington	6046	1916	4130	377.9	119.8	258.1
29)	Miami	6122	2247	3875	382.6	140.4	242.2
30)	Indianapolis	6126	1926	4200	382.9	120.4	262.5
31)	Cleveland	6279	2283	3996	392.4	142.7	249.8
32)	San Francisco	6502	2654	3848	406.4	165.9	240.5

NFL / TAKE-AWAY	NFL / TAKE-AWAYS, GIVE-AWAYS										
	TA	KE-AV	VAYS	GI	IVE-A	AWAYS	Net				
Rank Team	Int	Fum 1	<b>Fotal</b>	$\mathtt{Int}$	Fum	Total	I	Diff			
lt) Kansas Cit	y 18	15	33	8	9	17	=	+16			
lt) Oakland	16	14	30	7	7	14	=	+16			
3) New Englan	d 13	10	23	2	9	11	=	+12			
4t) Atlanta	12	10	22	7	4	11	=	+11			
4t) Minnesota	14		27	5	11	16	=	+11			
6) Green Bay	17		25	8	9	17	=	+8			
7t) Buffalo	12		18	7	5	12	=	+б			
7t) Philadelph			26	14	6	20	=	+6			
9t) Baltimore	18		28	16	7	23	=	+5			
9t) Pittsburgh			23	15	3	18	=	+5			
9t) Dallas	9		20	6	9	15	=	+5			
12) Cincinnati	17		20	8	9	17	=	+3			
13t) Denver	14		27	11	14	25	=	+2			
13t) Miami	16		25	15	8	23	=	+2			
13t) Tampa Bay	17		29	18	9	27	=	+2			
16) Seattle	11		19	12	6	18	=	+1			
17t) Tennessee	12	6	18	11	7	18	=	0			
17t) Arizona	14		28	17	11	28	=	0			
17t) Washington	13		21	12	9	21	=	0			
20) Detroit	10		14	10	5	15	=	-1			
21t) Carolina	17		27	19	10	29	=	-2			
21t) New York G			25	16	11	27	=	-2			
23) New Orlean			21	15	9	24	=	-3			
24t) Indianapol			17	15	7	22	=	-5			
24t) San Franci			20	10	15	25	=	-5			
26t) Houston	11		17	16	8	24	=	-7			
26t) San Diego	18		28	21	14	35	=	-7			
28) Los Angele			18	20	9	29		-11			
29) Cleveland	10		13	14	11	25		-12			
30) Jacksonvil	le 7	6	13	16	13	29	=	-16			
31t) New York J	ets 8		14	25	9	34	=	-20			
31t) Chicago	8		11	19	12	31	=	-20			
Totals	415	285	700	415	285	700	=	0			

#### NFL / TEAM/OFFENSE INSIDE THE 20

Rank	Team	Poss	Pts	TD	TD%	FG	Score	Score%
1)	Tennessee	50	279	36	72.0	11	47	94.0
2)	San Francisco	44	241	30	68.2	10	40	90.9
3)	Dallas	57	312	38	66.7	16	54	94.7
4)	New Orleans	68	365	45	66.2	17	62	91.2
5)	Indianapolis	53	277	35	66.0	10	45	84.9
6t)	Arizona	54	279	35	64.8	12	47	87.0
6t)	Buffalo	54	285	35	64.8	13	48	88.9
8)	New England	60	312	38	63.3	16	54	90.0
9)	Atlanta	63	327	39	61.9	19	58	92.1
10)	Green Bay	66	338	40	60.6	20	60	90.9
11)	Jacksonville	40	195	24	60.0	9	33	82.5
12t)	Carolina	49	240	29	59.2	13	42	85.7
12t)	Pittsburgh	49	235	29	59.2	12	41	83.7
14)	Oakland	56	278	32	57.1	18	50	89.3
15)	Miami	47	222	26	55.3	14	40	85.1
16)	Cleveland	44	205	24	54.5	13	37	84.1
17)	Detroit	48	232	26	54.2	17	43	89.6
18)	Cincinnati	54	257	29	53.7	20	49	90.7
19)	New York Giants	43	200	23	53.5	14	37	86.0
20)	Baltimore	46	209	24	52.2	13	37	80.4
21)	Tampa Bay	54	252	28	51.9	19	47	87.0
22)	San Diego	62	285	32	51.6	22	54	87.1
23)	Chicago	49	216	25	51.0	14	39	79.6
24)	Philadelphia	55	256	27	49.1	22	49	89.1
25)	Los Angeles	34	151	16	47.1	13	29	85.3
26)	Denver	47	209	22	46.8	19	41	87.2
27)	Seattle	56	248	26	46.4	24	50	89.3
28)	Minnesota	50	206	23	46.0	17	40	80.0
29)	Washington	61	264	28	45.9	24	52	85.2
30)	Kansas City	55	235	25	45.5	21	46	83.6
31)	Houston	44	191	18	40.9	22	40	90.9
32)	New York Jets	54	197	19	35.2	22	41	75.9

#### NFL / OPPONENTS/DEFENSE INSIDE THE 20

Rank	Team	Poss	Pts	TD	TD%	FG	Score	Score%
1)	New York Giants	43	172	17	39.5	18	35	81.4
2)	Carolina	55	245	24	43.6	26	50	90.9
3)	Philadelphia	51	216	23	45.1	19	42	82.4
4)	Pittsburgh	57	238	26	45.6	19	45	78.9
5)	Kansas City	53	227	26	49.1	16	42	79.2
6)	Indianapolis	50	228	25	50.0	20	45	90.0
7)	Cincinnati	49	221	25	51.0	17	42	85.7
8t)	Houston	44	213	23	52.3	17	40	90.9
8t)	New England	44	198	23	52.3	13	36	81.8
10)	Denver	42	207	22	52.4	18	40	95.2
11)	Chicago	59	279	31	52.5	22	53	89.8
12)	Buffalo	57	267	30	52.6	19	49	86.0
13)	Tennessee	55	251	29	52.7	17	46	83.6
14)	Dallas	54	253	29	53.7	19	48	88.9
15t)	Jacksonville	55	265	30	54.5	19	49	89.1
15t)	Minnesota	44	212	24	54.5	15	39	88.6
15t)	San Diego	66	315	36	54.5	21	57	86.4
18)	Baltimore	47	221	26	55.3	14	40	85.1
19)	Arizona	45	212	25	55.6	13	38	84.4
20)	Seattle	46	214	26	56.5	10	36	78.3
21t)	Miami	51	240	29	56.9	12	41	80.4
21t)	New York Jets	51	250	29	56.9	16	45	88.2
23)	New Orleans	56	275	32	57.1	17	49	87.5
24)	Oakland	57	277	33	57.9	16	49	86.0
25)	Tampa Bay	50	250	29	58.0	16	45	90.0
26)	Washington	54	264	32	59.3	14	46	85.2
27)	San Francisco	66	347	41	62.1	21	62	93.9
28)	Green Bay	45	236	28	62.2	15	43	95.6
29)	Cleveland	60	321	40	66.7	14	54	90.0
30)	Detroit	53	283	36	67.9	11	47	88.7
31)	Los Angeles	52	289	37	71.2	11	48	92.3
32)	Atlanta	55	312	40	72.7	11	51	92.7

NFL / OFFENSE/TEAMS: FIRST DOWNS, THIRD DOWNS, FOURTH DOWNS

		FIRST DOWNS			TH	IRD DO	WNS	FOU	FOURTH DOWNS		
Rank	Team	Total	Rush	Pass	Pen	Made	Att	Pct	Made	Att	Pct
1)	New Orleans	395	105	265	25	107	220	48.6	13	15	86.7
2)	Atlanta	379	108	239	32	75	178	42.1	8	14	57.1
3)	Arizona	368	97	229	42	87	214	40.7	5	10	50.0
4)	Dallas	358	142	191	25	80	189	42.3	8	9	88.9
5t)	Indianapolis	351	93	220	38	87	202	43.1	8	18	44.4
5t)	New England	351	109	203	39	104	227	45.8	8	12	66.7
7)	Green Bay	349	91	222	36	98	210	46.7	7	17	41.2
8)	Washington	345	89	226	30	90	199	45.2	7	14	50.0
9)	Cincinnati	341	100	204	37	82	210	39.0	7	9	77.8
10t)	San Diego	340	90	214	36	85	200	42.5	6	12	50.0
10t)	Tampa Bay	340	80	220	40	94	214	43.9	4	9	44.4
12)	Pittsburgh	336	97	210	29	83	202	41.1	9	16	56.3
13)	Oakland	334	98	198	38	83	218	38.1	6	13	46.2
14)	Philadelphia	333	114	192	27	85	224	37.9	13	27	48.1
15)	Detroit	329	76	217	36	83	195	42.6	7	10	70.0
16)	Buffalo	328	146	155	27	86	210	41.0	8	15	53.3
17)	Chicago	324	93	212	19	70	185	37.8	4	14	28.6
18)	Tennessee	322	115	175	32	100	217	46.1	4	11	36.4
19)	Jacksonville	321	75	207	39	78	221	35.3	7	16	43.8
20)	Carolina	318	99	194	25	83	223	37.2	11	17	64.7
21)	Baltimore	316	79	205	32	86	233	36.9	8	19	42.1
22)	Seattle	313	85	203	25	79	207	38.2	4	11	36.4
23t)	Houston	305	102	173	30	87	233	37.3	9	23	39.1
23t)	Kansas City	305	86	197	22	81	213	38.0	10	14	71.4
25)	Minnesota	303	66	209	28	81	213	38.0	8	18	44.4
26)	Cleveland	296	83	181	32	77	212	36.3	13	18	72.2
27)	New York Jets	291	97	166	28	76	210	36.2	8	19	42.1
28)	Denver	290	76	181	33	75	219	34.2	9	17	52.9
29)	New York Giants	289	73	190	26	78	219	35.6	9	19	47.4
30)	San Francisco	287	116	152	19	78	222	35.1	10	19	52.6
31)	Miami	278	90	167	21	69	188	36.7	0	4	0.0
32)	Los Angeles	245	68	151	26	67	213	31.5	8	20	40.0
	Totals	10380	3038	6368	974	2674	6740	39.7	246	479	51.4

NFL / DEFENSE/OPPONENTS: FIRST DOWNS, THIRD DOWNS, FOURTH DOWNS

		FIRST DOWNS			TH	IRD DO	WNS	FOU	FOURTH DOWNS		
Rank	Team	Total	Rush	Pass	Pen	Made	Att	Pct	Made	Att	Pct
1)	Houston	272	87	157	28	82	213	38.5	3	13	23.1
2)	Arizona	293	90	175	28	85	219	38.8	7	15	46.7
3t)	Baltimore	294	74	190	30	75	214	35.0	11	16	68.8
3t)	New England	294	81	190	23	76	206	36.9	7	18	38.9
5)	New York Giants	298	82	191	25	84	238	35.3	7	14	50.0
6)	Philadelphia	300	89	177	34	82	205	40.0	8	18	44.4
7)	Minnesota	304	87	186	31	80	206	38.8	3	14	21.4
8)	Jacksonville	305	93	174	38	83	224	37.1	6	13	46.2
9)	Denver	306	101	169	36	86	236	36.4	6	16	37.5
10)	Seattle	307	94	180	33	82	212	38.7	б	20	30.0
11)	Pittsburgh	313	95	184	34	88	214	41.1	11	21	52.4
12t)	New York Jets	318	86	203	29	84	210	40.0	2	10	20.0
12t)	Oakland	318	94	188	36	78	198	39.4	4	15	26.7
14)	Chicago	322	99	188	35	85	210	40.5	10	14	71.4
15)	Tennessee	324	70	227	27	77	210	36.7	12	22	54.5
16)	Los Angeles	325	91	194	40	82	220	37.3	12	14	85.7
17)	Tampa Bay	326	102	203	21	67	195	34.4	8	10	80.0
18)	Cincinnati	327	95	196	36	86	217	39.6	9	19	47.4
19t)	Carolina	329	90	223	16	80	211	37.9	9	13	69.2
19t)	Green Bay	329	80	227	22	82	199	41.2	12	18	66.7
21t)	San Diego	330	98	204	28	83	208	39.9	11	16	68.8
21t)	Dallas	330	79	226	25	77	197	39.1	9	14	64.3
23)	Detroit	333	99	206	28	90	198	45.5	3	8	37.5
24)	Buffalo	338	122	183	33	82	205	40.0	4	14	28.6
25)	Kansas City	342	102	209	31	96	222	43.2	10	20	50.0
26)	Miami	349	109	199	41	77	213	36.2	9	16	56.3
27t)	Indianapolis	353	93	225	35	80	193	41.5	3	8	37.5
27t)	New Orleans	353	91	230	32	84	194	43.3	4	10	40.0
29t)	Atlanta	358	95	232	31	89	213	41.8	18	25	72.0
29t)	San Francisco	358	140	187	31	102	226	45.1	4	7	57.1
31)	Cleveland	364	121	220	23	93	206	45.1	9	12	75.0
32)	Washington	368	109	225	34	97	208	46.6	9	16	56.3
	Totals	10380	3038	6368	974	2674	6740	39.7	246	479	51.4

#### NFL / FIRST-DOWN PLAYS BY TEAMS

Rank	Team	Yds/Play	Plays	Yards
1)	Atlanta	7.58	487	3690
2)	Chicago	6.70	458	3070
3)	New Orleans	6.40	507	3245
4)	Arizona	5.86	500	2928
5)	Washington	5.83	465	2711
6)	New England	5.73	471	2700
7)	Miami	5.73	414	2372
8)	Seattle	5.73	454	2601
9)	Kansas City	5.71	438	2500
10)	Buffalo	5.63	449	2530
11t)	Dallas	5.63	471	2653
11t)	Carolina	5.63	471	2653
13)	Indianapolis	5.55	473	2626
14)	Green Bay	5.52	461	2546
15)	San Francisco	5.51	433	2385
16)	Oakland	5.50	466	2565
17)	San Diego	5.49	464	2546
18)	Tennessee	5.32	447	2380
19)	Philadelphia	5.32	475	2528
20)	Baltimore	5.31	467	2478
21)	Minnesota	5.15	436	2246
22)	Jacksonville	5.15	463	2384
23)	Detroit	5.08	440	2236
24)	Pittsburgh	5.07	461	2336
25)	New York Jets	5.03	435	2186
26)	Cleveland	4.95	438	2167
27)	Denver	4.89	441	2155
28)	Cincinnati	4.89	464	2267
29)	New York Giants	4.84	440	2129
30)	Tampa Bay	4.77	475	2264
31)	Houston	4.54	461	2095
32)	Los Angeles	4.50	408	1838
	TOTAL	5.47	14633	80010

#### NFL / FIRST-DOWN PLAYS BY OPPONENTS

Rank	Team	Yds/Play	Plays	Yards
1)	Jacksonville	4.70	444	2085
2)	Arizona	4.91	444	2178
3)	Baltimore	4.99	434	2167
4)	Denver	5.01	460	2304
5)	Pittsburgh	5.05	440	2222
6)	Los Angeles	5.06	455	2302
7)	Houston	5.09	411	2091
8)	New England	5.10	436	2224
9)	Kansas City	5.12	473	2420
10)	Seattle	5.16	452	2332
11)	Chicago	5.17	443	2290
12)	Dallas	5.18	453	2345
13)	Philadelphia	5.23	437	2287
14)	Cincinnati	5.28	456	2407
15)	Atlanta	5.34	474	2529
16)	San Diego	5.42	466	2526
17)	Cleveland	5.43	479	2603
18)	New York Jets	5.45	449	2446
19)	Tennessee	5.46	455	2484
20)	Miami	5.46	491	2683
21)	Minnesota	5.54	448	2483
22)	Buffalo	5.56	464	2581
23)	Washington	5.71	483	2757
24)	New York Giants	5.72	459	2626
25)	Carolina	5.85	476	2786
26)	San Francisco	5.91	494	2920
27)	Indianapolis	5.96	477	2841
28)	Green Bay	6.07	451	2738
29)	Tampa Bay	6.17	464	2864
30)	Detroit	6.19	443	2740
31)	Oakland	6.21	452	2808
32)	New Orleans	6.26	470	2941
	TOTAL	5.47	14633	80010

#### NFL / KICKOFFS (Receiving Team)

Rank	Team	TotKO	AdjKO	тв	TB%	EZ	EZ%	ов	120	Avg.Start
1)	Philadelphia	80	78	43	55.1	59	73.8	1	11	27.2
2)	Minnesota	72	68	37	54.4	57	79.2	0	7	26.9
3)	Cincinnati	76	74	35	47.3	52	68.4	1	10	26.4
4)	Indianapolis	91	88	57	64.8	71	78.0	1	6	26.3
5)	Seattle	68	66	29	43.9	43	63.2	2	8	26.1
6)	Jacksonville	93	92	55	59.8	69	74.2	1	9	25.9
7)	New England	66	61	36	59.0	44	66.7	0	5	25.9
8)	Miami	84	82	47	57.3	68	81.0	0	14	25.3
9)	New York Giants	74	74	42	56.8	59	79.7	1	8	25.3
10)	Dallas	75	69	45	65.2	51	68.0	2	2	25.1
11)	Carolina	91	88	53	60.2	69	75.8	0	13	25.0
12)	Kansas City	74	70	30	42.9	51	68.9	2	14	24.9
13)	Baltimore	71	67	39	58.2	54	76.1	2	10	24.9
14)	Arizona	84	83	57	68.7	65	77.4	0	13	24.7
15)	Green Bay	88	83	50	60.2	57	64.8	1	11	24.6
16)	Chicago	92	89	49	55.1	63	68.5	0	15	24.6
17)	Buffalo	84	83	44	53.0	62	73.8	0	10	24.6
- /	Oakland	84	83	55	66.3	65	77.4	3	8	24.6
19)	Los Angeles	80	79	33	41.8	62	77.5	0	14	24.6
20)	Washington	83	81	53	65.4	62	74.7	1	9	24.5
21)	Tennessee	86	78	45	57.7	50	58.1	3	8	24.5
22)	San Francisco	99	96	61	63.5	76	76.8	0	12	24.4
23)	Denver	74	72	52	72.2	65	87.8	0	9	24.4
24)	Atlanta	84	77	54	70.1	63	75.0	0	8	24.4
25)	New York Jets	87	84	41	48.8	59	67.8	1	12	24.2
26)	Houston	77	71	44	62.0	56	72.7	1	11	24.2
27)	Pittsburgh	78	76	48	63.2	61	78.2	1	10	24.1
28)	Detroit	78	78	42	53.8	64	82.1	1	11	24.1
29)	New Orleans	99	97	68	70.1	77	77.8	2	14	23.7
30)	San Diego	93	88	61	69.3	72	77.4	1	12	23.4
31)	Tampa Bay	81	80	59	73.8	68	84.0	0	10	23.4
32)	Cleveland	86	86	52	60.5	61	70.9	0	15	23.2
	Totals	2632	25411	516	59.71	955	76.9	28	329	24.8

Note: Average opponent drive start DOES NOT include onside kicks or kickoffs at the end of a half unless either kickoff is returned for a touchdown. All other kickoffs (returned kickoffs, fair catches, touchback and kickoffs out of bounds) are included. Kickoffs resulting in the kicking team retaining possession are not included.

ADJ KO: Adjusted kickoffs are used to compute the Avg. Team Drive Start. 120: The number of drives that start inside (not including) the 20 yd line.

#### NFL / KICKOFFS (Kicking Team)

Rank	Team	TotKO	AdjKO	тв	TB%	EZ	EZ%	ов	120	Avg.Start
1)	Philadelphia	87	83	46	55.4	61	70.1	0	17	22.7
2)	Los Angeles	59	58	36	62.1	48	81.4	0	8	23.4
3)	New England	93	91	52	57.1	67	72.0	1	15	23.5
4)	Oakland	88	87	43	49.4	58	65.9	0	16	23.6
5)	Carolina	87	85	63	74.1	71	81.6	0	10	23.7
6)	Indianapolis	89	88	49	55.7	67	75.3	0	13	23.9
7)	Chicago	65	62	26	41.9	48	73.8	0	13	24.0
8)	Dallas	91	89	57	64.0	77	84.6	0	10	24.1
9)	Cincinnati	77	75	36	48.0	54	70.1	0	17	24.1
10)	Tampa Bay	81	78	52	66.7	69	85.2	1	10	24.4
11)	Miami	74	74	43	58.1	55	74.3	0	8	24.4
12)	Atlanta	112	111	72	64.9	88	78.6	0	16	24.5
13)	New Orleans	93	89	49	55.1	69	74.2	1	12	24.6
14)	Detroit	80	74	53	71.6	63	78.8	1	9	24.6
15)	Seattle	87	84	54	64.3	66	75.9	0	8	24.8
16)	Cleveland	66	63	38	60.3	47	71.2	2	7	24.9
17)	Washington	92	90	65	72.2	75	81.5	1	12	25.0
18)	Baltimore	81	79	52	65.8	60	74.1	1	б	25.1
19)	Arizona	83	80	52	65.0	69	83.1	1	9	25.1
20)	Tennessee	83	80	58	72.5	67	80.7	2	7	25.2
21)	Denver	81	76	51	67.1	57	70.4	1	11	25.2
22)	New York Jets	70	68	39	57.4	55	78.6	0	10	25.3
23)	San Diego	92	90	67	74.4	77	83.7	2	5	25.4
24)	Jacksonville	77	71	60	84.5	64	83.1	2	2	25.5
25)	San Francisco	72	68	24	35.3	35	48.6	2	14	25.6
26)	Minnesota	79	76	38	50.0	56	70.9	1	9	25.6
27)	Kansas City	86	82	48	58.5	61	70.9	1	8	25.7
28)	Houston	76	72	23	31.9	40	52.6	1	9	25.8
29)	Pittsburgh	86	82	52	63.4	67	77.9	3	9	26.0
30)	New York Giants	72	69	37	53.6	47	65.3	2	б	26.1
31)	Buffalo	84	80	35	43.8	54	64.3	1	13	26.1
32)	Green Bay	89	87	46	52.9	63	70.8	1	10	26.6
	Totals	2632	25411	516	59.71	955	76.9	28	329	24.8

Note: Average team drive start DOES NOT include onside kicks or kickoffs at the end of a half unless either kickoff is returned for a touchdown. All other kickoffs (returned kickoffs, fair catches, touchback and kickoffs out of bounds) are included. Kickoffs resulting in the kicking team retaining possession are not included.

ADJ KO: Adjusted kickoffs are used to compute the Avg. Team Drive Start. 120: The number of drives that start inside (not including) the 20 yd line. NFL / SINGLE-GAME HIGHS / PLAYERS

Most Points-- 18, Gordon, S.D. at Atl., 10/23 (OT), (3 td, 0 fg, 0 xp, 0 2pt) Most Points-- 18, Hill, K.C. at Denv., 11/27 (OT), (3 td, 0 fg, 0 xp, 0 2pt) Most Points -- 18, (19 times in Non-Overtime Games) Passing Yards-- 513, Carr, Oak. at T.B., 10/30 (OT), (40-59, 513, 4 td, 0 int) Passing Yards-- 503, Ryan, Atl. vs. Car., 10/2, (28-37, 503, 4 td, 1 int) Longest Pass-- 98, Brees, N.O. vs. Oak., 9/11, (to Cooks, Brandin, td) Passing Touchdowns-- 5, Roethlisberger, Pitt. vs. K.C., 10/2, (22-27, 300, 5 td, 0 int) Rushing Yards -- 236, Bell, Pitt. at Buff., 12/11, (38-236, 3 td) Rushing Attempts-- 38, Bell, Pitt. at Buff., 12/11, (38-236, 3 td) Longest Rush-- 85, Crowell, Clev. vs. Balt., 9/18, td Receptions -- 14, Brown, Pitt. vs. Dal., 11/13, (14-154, 1 td) Receiving Yards-- 300, J. Jones, Atl. vs. Car., 10/2, (12-300, 1 td) Kickoff Return Yards-- 166, Erickson, Cin. vs. Pitt., 12/18, (5-166, 0 td) Kickoff Returns -- 6, (5 times in Non-Overtime Games) Longest Kickoff Return -- 104, Patterson, Minn. vs. Ariz., 11/20, td Punt Return Yards-- 100, Roberts, Det. at Chi., 10/2, (2-100, 0 fc, 1 td) Punt Return Yards -- 100, Sherels, Minn. vs. Hou., 10/9, (4-100, 1 fc, 1 td) Punt Returns-- 7, Austin, L.A. vs. Atl., 12/11, (7-74, 0 fc, 0 td) Longest Punt Return-- 95, Hill, K.C. at S.D., 1/1, td Interceptions -- 2, (30 times in Non-Overtime Games) Longest Interception Return-- 100, Rhodes, Minn. vs. Ariz., 11/20, td Sacks-- 3.5, Beasley, Atl. at Denv., 10/9 Sacks-- 3.5, Ford, K.C. at Ind., 10/30 Scrimmage Yards-- 300, J. Jones, Atl. vs. Car., 10/2, (Rush 0-0, Rec 12-300) Longest Punt -- 78, Nortman, Jax vs. Ind., 10/2 Longest Punt -- 78, Hekker, L.A. at NY-J, 11/13 Punts-- 11, Dixon, Denv. at Jax , 12/4, (11-506, 46.0) Field Goals Made -- 6, Boswell, Pitt. at Cin., 12/18, (6-6, 49 lg) Longest Field Goal -- 60, Catanzaro, Ariz. at Buff., 9/25

#### 300-Yard Passing Games

513, Carr, OAK at TB 10/30 (ot) (40-59, 4 TD) 503, Ryan, ATL vs. CAR 10/02 (28-37, 4 TD) 465, Brees, NO vs. CAR 10/16 (34-49, 4 TD) 458, Cousins, WAS at CIN 10/30 (ot) (38-56, 2 TD) 449, Cousins, WAS at DAL 11/24 (41-53, 3 TD) 423, Brees, NO vs. OAK 09/11 (28-42, 4 TD) 408, Roethlisberger, PIT vs. DAL 11/13 (37-46, 3 TD) 406, Brady, NE vs. BAL 12/12 (25-38, 3 TD) 406, Brady, NE at CLE 10/09 (28-40, 3 TD) 405, Winston, TB vs. LA 09/25 (36-58, 3 TD) 403, Manning, NYG vs. BAL 10/16 (32-46, 3 TD) 398, Kaepernick, SF vs. NO 11/06 (24-39, 2 TD) 397, Hoyer, CHI at IND 10/09 (33-43, 2 TD) 396, Ryan, ATL at OAK 09/18 (26-34, 3 TD) 389, Brees, NO at ARI 12/18 (37-48, 4 TD) 387, Tannehill, MIA at NE 09/18 (32-45, 2 TD) 385, Luck, IND vs. DET 09/11 (31-47, 4 TD) 385, Stafford, DET at GB 09/25 (28-41, 3 TD) 382, Bradford, MIN at GB 12/24 (34-50, 3 TD) 381, Flacco, BAL vs. MIA 12/04 (36-47, 4 TD) 380, Roethlisberger, PIT vs. NYJ 10/09 (34-47, 4 TD) 376, Brady, NE vs. CIN 10/16 (29-35, 3 TD) 376, Brees, NO vs. ATL 09/26 (36-54, 3 TD) 376, Palmer, ARI vs. SF 11/13 (30-49, 1 TD) 375, Cousins, WAS vs. GB 11/20 (21-30, 3 TD) 374, Fitzpatrick, NYJ at BUF 09/15 (24-34, 1 TD) 371, A. Rodgers, GB at TEN 11/13 (31-51, 2 TD) 371, Rivers, SD at ATL 10/23 (ot) (27-44, 1 TD) 368, Siemian, DEN vs. KC 11/27 (ot) (20-34, 3 TD) 368, Manning, NYG vs. NO 09/18 (32-41, 0 TD) 367, Brees, NO at KC 10/23 (37-48, 3 TD) 366, Dalton, CIN at PIT 09/18 (31-54, 1 TD) 366, Dalton, CIN at NYJ 09/11 (23-30, 1 TD) 364, Wentz, PHI at NYG 11/06 (27-47, 0 TD) 364, Cousins, WAS vs. DAL 09/18 (28-46, 1 TD) 363, A. Smith, KC vs. SD 09/11 (ot) (34-48, 2 TD) 363, Palmer, ARI at CAR 10/30 (35-46, 3 TD) 362, Barkley, CHI vs. GB 12/18 (30-43, 2 TD) 359, Rivers, SD at OAK 10/09 (21-30, 4 TD) 356, Manning, NYG at PHI 12/22 (38-63, 1 TD) 353, Luck, IND at TEN 10/23 (27-39, 3 TD) 353, Newton, CAR vs. SF 09/18 (24-40, 4 TD) 351, A. Rodgers, GB at WAS 11/20 (26-41, 3 TD) 350, Brees, NO at ATL 01/01 (29-50, 2 TD) 350, Manning, NYG vs. WAS 09/25 (25-38, 1 TD) 350, Wilson, SEA vs. ARI 12/24 (29-45, 4 TD) 348, Wilson, SEA at NE 11/13 (25-37, 3 TD) 347, A. Rodgers, GB vs. MIN 12/24 (28-38, 4 TD) 347, Stafford, DET vs. GB 01/01 (26-41, 2 TD) 344, Ryan, ATL at TB 11/03 (25-34, 4 TD) 342, Palmer, ARI vs. SEA 10/23 (ot) (29-49, 0 TD) 341, Stafford, DET at NO 12/04 (30-42, 2 TD) 341, McCown, CLE vs. NYJ 10/30 (25-49, 2 TD) 340, Stafford, DET at IND 09/11 (51-57, 5 - - ) 337, Bortles, JAX at TEN 10/27 (33-54, 3 TD) 335, Ryan, ATL at SEA 10/16 (27-42, 3 TD)

334, Ryan, ATL vs. TB 09/11 (27-39, 2 TD) 334, Siemian, DEN at TEN 12/11 (35-51, 1 TD) 332, Dalton, CIN vs. PHI 12/04 (23-31, 2 TD) 331, Winston, TB at KC 11/20 (24-39, 1 TD) 331, Ryan, ATL vs. NO 01/01 (27-36, 4 TD) 331, Luck, IND vs. SD 09/25 (24-37, 1 TD) 329, Taylor, BUF vs. MIA 12/24 (ot) (26-39, 3 TD) 329, Cousins, WAS vs. PIT 09/12 (30-43, 0 TD) 329, Bortles, JAX at SD 09/18 (31-50, 2 TD) 326, A. Rodgers, GB vs. CHI 10/20 (39-56, 3 TD) 326, Rivers, SD vs. MIA 11/13 (23-44, 3 TD) 326, Brees, NO vs. DET 12/04 (31-44, 0 TD) 326, Rivers, SD at IND 09/25 (26-39, 0 TD) 325, Bortles, JAX vs. TEN 12/24 (26-38, 1 TD) 324, Flacco, BAL at NE 12/12 (37-52, 2 TD) 323, Brees, NO at SF 11/06 (28-39, 3 TD) 323, Barkley, CHI vs. WAS 12/24 (24-40, 2 TD) 322, McCown, CLE vs. NYG 11/27 (25-43, 1 TD) 322, Luck, IND vs. CHI 10/09 (28-39, 2 TD) 322, Rivers, SD at CLE 12/24 (23-46, 2 TD) 322, Newton, CAR at NO 10/16 (27-47, 2 TD) 321, Rivers, SD vs. NO 10/02 (28-43, 2 TD) 321, Luck, IND vs. JAX 01/01 (24-40, 2 TD) 321, Keenum, LA at DET 10/16 (27-32, 3 TD) 320, Bortles, JAX vs. GB 09/11 (24-39, 1 TD) 319, Prescott, DAL at PIT 11/13 (22-32, 2 TD) 319, Tannehill, MIA vs. CLE 09/25 (ot) (25-39, 3 TD) 319, Carr, OAK at NO 09/11 (24-38, 1 TD) 318, Palmer, ARI vs. NO 12/18 (28-40, 2 TD) 317, Hoyer, CHI at DAL 09/25 (30-49, 2 TD) 317, Carr, OAK vs. SD 10/09 (25-40, 2 TD) 316, Brady, NE vs. SEA 11/13 (23-32, 0 TD) 316, Barkley, CHI vs. TEN 11/27 (28-54, 3 TD) 315, Cousins, WAS vs. CAR 12/19 (32-47, 0 TD) 315, Carr, OAK vs. CAR 11/27 (26-38, 2 TD) 315, Brady, NE at BUF 10/30 (22-33, 4 TD) 314, Wentz, PHI vs. WAS 12/11 (32-46, 1 TD) 313, A. Rodgers, GB at PHI 11/28 (30-39, 2 TD) 313, Mariota, TEN at SD 11/06 (27-43, 3 TD) 312, Winston, TB vs. CHI 11/13 (23-33, 2 TD) 312, Siemian, DEN at CIN 09/25 (23-35, 4 TD) 310, Brees, NO vs. LA 11/27 (28-36, 4 TD) 309, Wilson, SEA at NYJ 10/02 (23-32, 3 TD) 308, Dalton, CIN vs. CLE 10/23 (19-28, 2 TD) 308, Wentz, PHI at CIN 12/04 (36-60, 1 TD) 307, Bradford, MIN at WAS 11/13 (31-40, 2 TD) 307, Flacco, BAL at NYG 10/16 (26-48, 0 TD) 304, Palmer, ARI vs. TB 09/18 (17-30, 3 TD) 303, Brees, NO vs. DEN 11/13 (21-29, 3 TD) 302, Hoyer, CHI vs. JAX 10/16 (30-49, 0 TD) 302, Hoyer, CHI vs. DET 10/02 (28-36, 2 TD) 302, Flacco, BAL at CLE 09/18 (25-45, 2 TD) 301, Bortles, JAX at IND 01/01 (25-39, 1 TD) 301, Wentz, PHI vs. PIT 09/25 (23-31, 2 TD) 301, Cousins, WAS at DET 10/23 (30-39, 1 TD) 301, Prescott, DAL vs. BAL 11/20 (27-36, 3 TD) 300, A. Rodgers, GB at DET 01/01 (27-39, 4 TD) 300, Newton, CAR at WAS 12/19 (21-37, 2 TD) 300, Palmer, ARI vs. WAS 12/04 (30-46, 3 TD) 300, Roethlisberger, PIT at WAS 09/12 (27-37, 3 TD) 300, Roethlisberger, PIT vs. KC 10/02 (22-27, 5 TD)

WEEK 17 / THROUGH SUNDAY, JANUARY 1, 2017 100-Yard Receiving Games 300, J. Jones, ATL vs. CAR 10/02 (12 rec., 1 TD) 222, Beckham, NYG vs. BAL 10/16 (8 rec., 2 TD) 205, M. Jones, DET at GB 09/25 (6 rec., 2 TD) 202, Thielen, MIN at GB 12/24 (12 rec., 2 TD) 186, Cooks, NO at ARI 12/18 (7 rec., 2 TD) 182, Diggs, MIN vs. GB 09/18 (9 rec., 1 TD) 181, Olsen, CAR vs. TB 10/10 (9 rec., 0 TD) 180, Green, CIN at NYJ 09/11 (12 rec., 1 TD) 174, J. Jones, ATL vs. SD 10/23 (ot) (9 rec., 0 TD) 174, Hilton, IND vs. SD 09/25 (8 rec., 1 TD) 173, Cooks, NO vs. CAR 10/16 (7 rec., 1 TD) 173, Green, CIN vs. MIA 09/29 (10 rec., 1 TD) 173, Cooper, OAK at TB 10/30 (ot) (12 rec., 1 TD) 172, Snead, NO vs. OAK 09/11 (9 rec., 1 TD) 171, Baldwin, SEA vs. ARI 12/24 (13 rec., 1 TD) 171, Hilton, IND vs. CHI 10/09 (10 rec., 1 TD) 169, Green, CIN vs. CLE 10/23 (8 rec., 1 TD) 165, Tate, DET vs. LA 10/16 (8 rec., 1 TD) 164, Baldwin, SEA vs. SF 09/25 (8 rec., 1 TD) 164, Diggs, MIN at WAS 11/13 (13 rec., 0 TD) 162, Sanders, DEN vs. KC 11/27 (ot) (7 rec., 1 TD) 162, Woods, BUF at SEA 11/07 (10 rec., 0 TD) 162, R. Gronkowski, NE vs. CIN 10/16 (7 rec., 1 TD) 160, Kelce, KC vs. DEN 12/25 (11 rec., 1 TD) 156, Adams, GB at TEN 11/13 (6 rec., 0 TD) 156, Thomas, NO at ATL 01/01 (10 rec., 1 TD) 154, Nelson, GB vs. MIN 12/24 (9 rec., 2 TD) 154, Brown, PIT vs. DAL 11/13 (14 rec., 1 TD) 154, Watkins, BUF vs. MIA 12/24 (ot) (7 rec., 1 TD) 151, Edelman, NE at MIA 01/01 (8 rec., 1 TD) 150, Evans, TB vs. ATL 11/03 (11 rec., 2 TD) 150, Beckham, NYG at PHI 12/22 (11 rec., 0 TD) 147, A. Robinson, JAX vs. TEN 12/24 (9 rec., 0 TD) 146, Hilton, IND at NYJ 12/05 (9 rec., 0 TD) 145, Tate, DET at NO 12/04 (8 rec., 1 TD) 144, Jo. Brown, ARI vs. LA 10/02 (10 rec., 0 TD) 144, Pryor, CLE at MIA 09/25 (ot) (8 rec., 0 TD) 143, Cooks, NO vs. OAK 09/11 (6 rec., 2 TD) 140, Ty. Williams, SD at ATL 10/23 (ot) (7 rec., 0 TD) 140, Kelce, KC at ATL 12/04 (8 rec., 0 TD) 140, Brown, PIT at PHI 09/25 (12 rec., 0 TD) 139, Ertz, PHI vs. DAL 01/01 (13 rec., 2 TD) 139, Coates, PIT vs. NYJ 10/09 (6 rec., 2 TD) 139, J. Jones, ATL at SEA 10/16 (7 rec., 1 TD) 138, Cooper, OAK vs. SD 10/09 (6 rec., 1 TD) 137, Cooper, OAK at NO 09/11 (6 rec., 0 TD) 136, Britt, LA at DET 10/16 (7 rec., 2 TD) 135, Landry, MIA at NE 09/18 (10 rec., 0 TD) 135, J. Jones, ATL at PHI 11/13 (10 rec., 0 TD) 135, Meredith, CHI vs. WAS 12/24 (9 rec., 1 TD) 134, Witten, DAL at CLE 11/06 (8 rec., 1 TD) 133, Hilton, IND at TEN 10/23 (7 rec., 1 TD) 133, Wright, TEN vs. CLE 10/16 (8 rec., 1 TD) 132, Fitzgerald, ARI vs. SF 11/13 (12 rec., 0 TD) 132, Evans, TB vs. LA 09/25 (10 rec., 1 TD) 132, Coleman, ATL at DEN 10/09 (4 rec., 1 TD) 132, Adams, GB vs. CHI 10/20 (13 rec., 2 TD) 132, Nelson, ARI at SEA 12/24 (3 rec., 1 TD) 131, Pryor, CLE vs. NYG 11/27 (6 rec., 0 TD) 130, LaFell, CIN at HOU 12/24 (6 rec., 1 TD) 130, Lockett, SEA vs. LA 12/15 (7 rec., 1 TD 130, Meredith, CHI at IND 10/09 (9 rec., 1 TD) 130, Thomas, NO at KC 10/23 (10 rec., 0 TD) 129, Hogan, NE vs. BAL 12/12 (5 rec., 1 TD) 129, Cooper, OAK vs. KC 10/16 (10 rec., 0 TD) 120 Ware, KC vs. SD 09/11 (ot) (7 rec., 0 TD 128, Sproles, PHI vs. HIT 09/25 (6 rec., 1 TD) 127, Thielen, MIN vs. HOU 10/09 (7 rec., 1 TD) 126, Brown, PIT at WAS 09/12 (8 rec., 2 TD) 126, Decker, NYJ at BUF 09/15 (6 rec., 1 TD) 126, Nelson, GB at TEN 11/13 (12 rec., 1 TD) 126, Thomas, DEN at TEN 12/11 (10 rec., 0 TD) 125, M. Wilson, CHI vs. TEN 11/27 (8 rec., 1 TD) 125, Ty. Williams, SD vs. MIA 11/13 (5 rec., 1 TD) 124, Nelson, GB at CHI 12/18 (7 rec., 0 TD) 124, Walker, TEN vs. GB 11/13 (9 rec., 1 TD) 124, Wallace, BAL vs. PIT 11/06 (4 rec., 1 TD) 123, Hopkins, HOU at TEN 01/01 (7 rec., 0 TD) 122, Tate, DET at NYG 12/18 (8 rec., 0 TD) 122, Olsen, CAR vs. SF 09/18 (5 rec., 1 TD) 122, Matthews, TEN at IND 11/20 (9 rec., 0 TD) 121, Beckham, NYG vs. WAS 09/25 (7 rec., 0 TD) 121, Green, CIN vs. WAS 10/30 (ot) (9 rec., 0 TD) 120, Inman, SD vs. NO 10/02 (7 rec., 1 TD) 120, Wallace, BAL at NYJ 10/23 (10 rec., 0 TD) 120, Landry, MIA vs. CLE 09/25 (ot) (7 rec., 1 TD) 119, Inman, SD at HOU 11/27 (6 rec., 1 TD) 118, Nelson, GB vs. HOU 12/04 (8 rec., 1 TD) 118, M. Jones, DET vs. TEN 09/18 (8 rec., 0 TD) 118, D. Jackson, WAS at DAL 11/24 (4 rec., 1 TD) 117, Rudolph, MIN vs. CHI 01/01 (11 rec., 1 TD) 117, Sanders, DEN at CIN 09/25 (9 rec., 2 TD)

117, Ty. Williams, SD at OAK 10/09 (5 rec., 1 TD) 117, Shepard, NYG vs. NO 09/18 (8 rec., 0 TD) 117, Benjamin, SD at OAK 10/09 (7 rec., 0 TD) 116, Garcon, WAS vs. GB 11/20 (6 rec., 1 TD) 116, Bryant, DAL at PIT 11/13 (6 rec., 1 TD) 115, Hilton, IND vs. HOU 12/11 (9 rec., 1 TD) 115, Ginn, CAR at OAK 11/27 (4 rec., 1 TD) 115, Benjamin, SD vs. JAX 09/18 (6 rec., 2 TD) 114, B. Marshall, NYJ at PIT 10/09 (8 rec., 1 TD) 114, Matthews, PHI vs. CLE 09/11 (7 rec., 1 TD) 114, Bennett, NE vs. MIA 09/18 (5 rec., 1 TD) 114, Hogan, NE at CLE 10/09 (4 rec., 0 TD) 114, Matthews, TEN vs. HOU 01/01 (9 rec., 1 TD) 114, D. Jackson, WAS at CHI 12/24 (5 rec., 0 TD) 113, Lee, JAX vs. MIN 12/11 (5 rec., 0 TD) 113, J. Jones, ATL vs. KC 12/04 (7 rec., 0 TD) 113, Adams, GB at PHI 11/28 (5 rec., 2 TD)  $\,$ 113, Graham, SEA at NYJ 10/02 (6 rec., 0 TD) 113, Hopkins, HOU vs. KC 09/18 (7 rec., 1 TD) 113, Meredith, CHI vs. JAX 10/16 (11 rec., 0 TD) 113, Bryant, DAL vs. PHI 10/30 (ot) (4 rec., 1 TD) 112, Goodwin, BUF vs. NYJ 09/15 (2 rec., 1 TD) 112, Ertz, PHI vs. WAS 12/11 (10 rec., 0 TD) 111, A. Robinson, ATL vs. SF 12/18 (4 rec., 0 TD) 111, J. Jones, ATL at TB 11/03 (8 rec., 1 TD) 111, D. Jackson, WAS vs. CAR 12/19 (7 rec., 0 TD) 111, D. Jackson, WAS vs. CAR 12/19 (7 rec., 0 TD) 111, S. Smith, BAL vs. OAK 10/02 (8 rec., 1 TD) 111, Royal, CHI vs. DET 10/02 (7 rec., 1 TD) 110, Green, PIT vs. NYG 12/04 (6 rec., 1 TD) 110, Crabtree, OAK vs. CAR 11/27 (8 rec., 0 TD) 110, Thompson, CHI vs. GB 12/18 (8 rec., 0 TD 109, Britt, LA at NYJ 11/13 (7 rec., 0 TD) 109, Fleener, NO vs. ATL 09/26 (7 rec., 1 TD) 0 TD) 109, R. Gronkowski, NE at CLE 10/09 (5 rec., 0 TD) 109, R. Gronkowski, NE at BUF 10/30 (5 rec. 1 TD) 109, Bennett, NE vs. BUF 10/02 (5 rec., 0 TD) 109, Enunwa, NYJ vs. NE 11/27 (5 rec., 1 TD) 108, Benjamin, CAR vs. SF 09/18 (7 rec., 2 TD) 108, Thomas, NO vs. LA 11/27 (9 rec., 2 TD) 108, Crabtree, OAK at TB 10/30 (ot) (8 rec., 0 TD) 108, Crowder, WAS at DET 10/23 (7 rec., 0 TD) 108, Kelce, KC vs. TB 11/20 (7 rec., 0 TD) 108, Cobb, GB vs. NYG 10/09 (9 rec., 0 TD) 108, Landry, MIA at NYJ 12/17 (3 rec., 1 TD) 107, Lee, JAX vs. OAK 10/23 (7 rec., 0 TD) 107, A. Robinson, JAX vs. HOU 11/13 (9 rec., 1 TD) 107, Fuller, HOU vs. CHI 09/11 (5 rec., 1 TD) 107, Crowder, WAS at CIN 10/30 (ot) (9 rec., 1 TD) 106, Brown, PIT vs. NE 10/23 (7 rec., 0 TD) 106, Parker, MIA at NE 09/18 (8 rec., 0 TD)  $\,$ 106, Patton, SF vs. NO 11/06 (6 rec., 0 TD) 106, J. Jones, ATL at OAK 09/18 (5 rec., 1 TD) 105, Cook, GB at WAS 11/20 (6 rec., 1 TD) 105, Jeffery, CHI at HOU 09/11 (4 rec., 0 TD) 105, Evans, TB at KC 11/20 (6 rec., 0 TD) 105, Hilton, IND at OAK 12/24 (4 rec., 0 TD) 105, Matthews, TEN at KC 12/18 (4 rec., 0 TD) 104, Fuller, HOU vs. KC 09/18 (4 rec., 0 TD) 104, Adams, GB vs. SEA 12/11 (4 rec., 0 ID) 104, Adams, GB vs. SEA 12/11 (4 rec., 1 TD) 104, Evans, TB vs. SEA 11/27 (8 rec., 2 TD) 104, C. Coleman, CLE vs. BAL 09/18 (5 rec., 2 TD) 104, Baldwin, SEA vs. PHI 11/20 (4 rec., 0 TD) 104, Meredith, CHI vs. GB 12/18 (9 rec., 0 TD) 103, Graham, SEA vs. BUF 11/07 (8 rec., 2 TD) 103, Parker, MIA at SD 11/13 (5 rec., 0 TD) 103, Landry, MIA vs. ARI 12/11 (4 rec., 0 TD) 103, Diggs, MIN at TEN 09/11 (7 rec., 0 TD) 103, D. Johnson, ARI at ATL 11/27 (8 rec., 1 TD) 103, Rogers, PIT at BAL 11/06 (6 rec., 0 TD) 102, Pitta, BAL at CLE 09/18 (9 rec., 0 TD) 102, Bennett, NE vs. SEA 11/13 (7 rec., 0 TD) 102, D. Jackson, WAS vs. PIT 09/12 (6 rec., 0 TD) 102, Crowder, WAS vs. GB 11/20 (3 rec., 1 TD) 102, Kerley, SF vs. ARI 10/06 (8 rec., 1 TD) 102, Crabtree, OAK at TEN 09/25 (8 rec., 0 TD) 102, D. Jackson, WAS at PHI 12/11 (3 rec., 1 TD) 102, Eifert, CIN vs. WAS 10/30 (ot) (9 rec., 1 TD) 102, Bryant, DAL at WAS 09/18 (7 rec., 0 TD) 101, Thielen, MIN at JAX 12/11 (4 rec., 0 TD) 101, Kelce, KC vs. OAK 12/08 (5 rec., 0 TD) 101, Kelce, KC at IND 10/30 (7 rec., 1 TD) 101, Kelce, KC at DEN 11/27 (ot) (8 rec., 0 TD) 101, Edelman, NE vs. LA 12/04 (8 rec., 0 TD) 101, Pryor, CLE vs. NYJ 10/30 (6 rec., 0 TD) 101, Floyd, ARI vs. SF 11/13 (5 rec., 0 TD) 101, Nelson, GB vs. DET 09/25 (6 rec., 2 TD) 0 TD) 101, B. Marshall, NYJ at BUF 09/15 (6 rec., 100, Thomas, DEN at CIN 09/25 (6 rec., 1 TD) 100, Humphries, TB vs. LA 09/25 (9 rec., 0 TD) 100, Beckham, NYG at PIT 12/04 (10 rec., 0 TD) 100, Stills, MIA vs. BUF 10/23 (5 rec., 1 TD) 100, Graham, SEA vs. SF 09/25 (6 rec., 1 TD) 100, Sanders, DEN at TEN 12/11 (11 rec., 1 TD) 100, Bernard, CIN at PIT 09/18 (9 rec., 1 TD)

#### 100-Yard Rushing Games

236, Bell, PIT at BUF 12/11 (38 att., 3 TD) 214, Ajayi, MIA vs. BUF 10/23 (28 att., 1 TD) 206, Ajayi, MIA at BUF 12/24 (ot) (32 att., 1 TD) 204, Ajayi, MIA vs. PIT 10/16 (25 att., 2 TD) 196, Gordon, SD vs. TEN 11/06 (32 att., 1 TD) 193, Hyde, SF vs. NYJ 12/11 (ot) (17 att., 0 TD) 168, Hill, CIN vs. CLE 10/23 (9 att., 1 TD) 162, Montgomery, GB at CHI 12/18 (16 att., 2 TD) 159, Elliott, DAL vs. TB 12/18 (23 att., 1 TD) 158, Ingram, NO at SF 11/06 (15 att., 1 TD) 157, Elliott, DAL at GB 10/16 (28 att., 0 TD) 157, D. Johnson, ARI at SF 10/06 (27 att., 2 TD) 154, Rodgers, TB at SF 10/23 (26 att., 0 TD) 153, Howard, CHI vs. MIN 10/31 (26 att., 1 TD) 153, McCoy, BUF vs. CLE 12/18 (19 att., 2 TD) 152, Crowell, CLE at PIT 01/01 (ot) (19 att., 0 TD) 152, Freeman, ATL at NO 09/26 (14 att., 0 TD) 150, McCoy, BUF at LA 10/09 (18 att., 0 TD) 149, L. Miller, HOU vs. IND 10/16 (ot) (24 att., 1 TD) 146, Bell, PIT at CLE 11/20 (28 att., 1 TD) 146, Ingram, NO vs. LA 11/27 (14 att., 1 TD) 145, Powell, NYJ at SF 12/11 (ot) (29 att., 2 TD) 144, Bell, PIT vs. KC 10/02 (18 att., 0 TD) 143, D. Williams, PIT at WAS 09/12 (26 att., 2 TD) 140, Elliott, DAL vs. CHI 09/25 (30 att., 0 TD) 140, McCoy, BUF vs. SF 10/16 (19 att., 3 TD) 139, Freeman, ATL vs. SF 12/18 (20 att., 3 TD) 138, Elliott, DAL at SF 10/02 (23 att., 1 TD) 137, Kelley, WAS vs. GB 11/20 (24 att., 3 TD) 135, Jones, WAS vs. PHI 10/16 (16 att., 1 TD) 135, Howard, CHI at MIN 01/01 (23 att., 0 TD) 134, Elliott, DAL vs. CIN 10/09 (15 att., 2 TD) 133, Crowell, CLE vs. BAL 09/18 (18 att., 1 TD) 132, Stewart, CAR at WAS 12/19 (25 att., 0 TD) 131, Ware, KC at OAK 10/16 (24 att., 1 TD) 130, McCoy, BUF at OAK 12/04 (17 att., 0 TD) 128, Mathews, PHI at BAL 12/18 (20 att., 1 TD) 128, McCoy, BUF vs. MIA 12/24 (ot) (24 att., 1 TD) 127, Blount, NE at PIT 10/23 (24 att., 2 TD) 124, Blount, NE at SF 11/20 (19 att., 0 TD) 123, Murray, TEN vs. GB 11/13 (17 att., 1 TD) 123, Blount, NE vs. MIA 09/18 (29 att., 1 TD) 123, Murray, TEN vs. JAX 10/27 (21 att., 1 TD) 122, Bell, PIT vs. BAL 12/25 (20 att., 1 TD) 122, C. Grant, JAX at IND 01/01 (18 att., 1 TD) 122, Powell, NYJ vs. BUF 01/01 (22 att., 0 TD)

121, Murray, TEN at MIA 10/09 (27 att., 0 TD) 120, Crowell, CLE at WAS 10/02 (16 att., 1 TD) 120, Bell, PIT at IND 11/24 (23 att., 1 TD) 119, Howard, CHI vs. WAS 12/24 (18 att., 0 TD) 119, Burkhead, CIN vs. BAL 01/01 (27 att., 2 TD) 118, Howard, CHI at IND 10/09 (16 att., 0 TD) 118, Bell, PIT vs. NYG 12/04 (29 att., 0 TD) 117, Jones, WAS vs. CLE 10/02 (22 att., 1 TD) 117, Howard, CHI vs. SF 12/04 (32 att., 3 TD) 114, Elliott, DAL at PIT 11/13 (21 att., 2 TD) 114, Murray, OAK vs. DEN 11/06 (20 att., 3 TD) 114, Murray, TEN vs. OAK 09/25 (16 att., 1 TD) 113, D. Johnson, ARI vs. SEA 10/23 (ot)(33 att., 0 TD) 113, Crowell, CLE vs. CIN 12/11 (10 att., 0 TD) 113, Kaepernick, SF at MIA 11/27 (10 att., 0 TD) 113, West, BAL vs. OAK 10/02 (21 att., 1 TD) 111, Howard, CHI vs. DET 10/02 (23 att., 0 TD) 111, Gordon, SD at DEN 10/30 (23 att., 0 TD) 111, Hill, CIN at CLE 12/11 (25 att., 1 TD) 111, Ajayi, MIA vs. NYJ 11/06 (24 att., 1 TD) 111, D. Johnson, ARI vs. NYJ 10/17 (22 att., 3 TD) 110, McCoy, BUF vs. ARI 09/25 (17 att., 2 TD) 109, Mathews, PHI vs. ATL 11/13 (19 att., 2 TD) 107, L. Miller, HOU at IND 12/11 (21 att., 1 TD) 107, C. Anderson, DEN vs. HOU 10/24 (16 att., 1 TD) 107, Ivory, JAX at KC 11/06 (18 att., 0 TD) 107, Murray, TEN vs. IND 10/23 (25 att., 1 TD) 107, Elliott, DAL at NYG 12/11 (24 att., 0 TD) 106, Rawls, SEA vs. CAR 12/04 (15 att., 2 TD) 106, Michael, SEA vs. SF 09/25 (20 att., 2 TD) 106, L. Miller, HOU vs. CHI 09/11 (28 att., 0 TD) 106, Gore, IND at HOU 10/16 (ot) (22 att., 0 TD) 105, Blount, NE vs. HOU 09/22 (24 att., 2 TD) 104, L. Miller, HOU at OAK 11/21 (24 att., 1 TD) 104, Hogan, CLE at CIN 10/23 (7 att., 1 TD) 103, McCoy, BUF vs. JAX 11/27 (19 att., 2 TD) 103, Ingram, NO at ATL 01/01 (20 att., 1 TD) 103, D. Johnson, ARI at MIN 11/20 (22 att., 1 TD) 103, Murray, OAK at KC 12/08 (22 att., 1 TD) 103, Lacy, GB vs. DET 09/25 (17 att., 0 TD) 103, Hyde, SF at SEA 09/25 (21 att., 2 TD) 102, Gordon, SD vs. JAX 09/18 (24 att., 1 TD) 102, Perkins, NYG at WAS 01/01 (21 att., 0 TD) 102, Hightower, NO vs. SEA 10/30 (26 att., 0 TD) 101, Rodgers, TB at CAR 10/10 (30 att., 0 TD) 101, Gore, IND at MIN 12/18 (26 att., 0 TD) 100, Forte, NYJ vs. BAL 10/23 (30 att., 1 TD) 100, Forte, NYJ at BUF 09/15 (30 att., 3 TD) 100, Whittaker, CAR vs. SF 09/18 (16 att., 0 TD) 100, Howard, CHI at TB 11/13 (15 att., 0 TD)

NFL / LEADING PASSERS

<u>, /</u>			Pct		7~	Dat		Dat	Rating
Distor Toom	7++	Comp	Comp	Yds	Avg Gain TI	Pct	Tnt		Points
Player, Team	534	-	69.9		9.26 38	-			
Ryan, Atl.	534 432								117.1
Brady, N.E.			67.4		8.23 28				112.2
*Prescott, Dal.	459		67.8		7.99 23				104.9
A. Rodgers, G.B.	610		65.7		7.26 40				104.2
Brees, N.O.	673		70.0		7.74 37				101.7
Bradford, Min.	552		71.6		7.02 20			0.9	99.3
Cousins, Was.	606		67.0		8.11 25			2.0	97.2
Carr, Oak.	560		63.7		7.03 28			1.1	
Luck, Ind.	545		63.5		7.78 31			2.4	
Mariota, Ten.	451		61.2		7.60 26		9	2.0	95.6
Roethlisberger, Pit.	509		64.4		7.50 29			2.6	95.4
Tannehill, Mia.	389		67.1		7.70 19			3.1	93.5
Stafford, Det.	594		65.3		7.28 24			1.7	
Wilson, Sea.	546		64.7		7.73 21		11	2.0	92.6
Dalton, Cin.	563		64.7		7.47 18			1.4	
A. Smith, K.C.	489		67.1		7.16 15	3.1 80t	. 8	1.6	91.2
Kaepernick, S.F.	331	196	59.2	2241	6.77 16			1.2	90.7
Taylor, Buf.	436	269	61.7	3023	6.93 17	3.9 84t	6	1.4	89.7
Rivers, S.D.	578	349	60.4	4386	7.59 33	5.7 59	21	3.6	87.9
Palmer, Ariz	597	364	61.0	4233	7.09 26	4.4 80t	. 14	2.3	87.2
Winston, T.B.	567	345	60.8	4090	7.21 28	4.9 45t	. 18	3.2	86.1
Manning, NY-G	598	377	63.0	4027	6.73 26	4.3 75t	. 16	2.7	86.0
Siemian, Den.	486	289	59.5	3401	7.00 18	3.7 76t	. 10	2.1	84.6
Flacco, Bal.	672	436	64.9	4317	6.42 20	3.0 95t	15	2.2	83.5
*Wentz, Phi.	607	379	62.4	3782	6.23 16	2.6 73t	: 14	2.3	79.3
Bortles, Jac.	625	368	58.9	3905	6.25 23	3.7 51t	16	2.6	78.8
Keenum, L.A.	322	196	60.9	2201	6.84 9	2.8 65t	. 11	3.4	76.4
Newton, Car.	510	270	52.9	3509	6.88 19	3.7 88t	14	2.7	75.8
Osweiler, Hou.	510	301	59.0	2957	5.80 15	2.9 53	16	3.1	72.2
Fitzpatrick, NY-J	403	228	56.6	2710	6.72 12	3.0 57	17	4.2	69.6
NEL / LEADING DAGGEDG	DANK								

#### NFL / LEADING PASSERS, RANKS

NFL / LEADING PASSERS,	RANKS								
			Pct		Avg	Pct		Pct	Rating
Player, Team	Att	Comp	Comp	Yds	Gain TD	TD Lon	g Int	Int	Points
Ryan, Atl.	17	9	3	2	1 2	1	7t	7	1
Brady, N.E.	26	22	5	20	2 7t	3	1	1	2
*Prescott, Dal.	23	20	4	19	4 15t	9	2t	2	3
A. Rodgers, G.B.	4	4	9	4	14 1	2	7t	5	4
Brees, N.O.	1	1	2	1	63	8	23t	16	5
Bradford, Min.	14	5	1	16	19 18t	23	4	3	6
Cousins, Was.	6	3	8	3	3 13	16	16t	12	7
Carr, Oak.	13	13	15	14	18 7t	10	5t	4	8
Luck, Ind.	16	16	16	8	55	7	18t	20	9
Mariota, Ten.	24	24	20	23	9 10t	4	11	13	10
Roethlisberger, Pit.	20	18t	14	17	11 6	6	18t	21	11
Tannehill, Mia.	28	27	6	26	8 20t	12	16t	25	12
Stafford, Det.	9	б	10	6	13 14	17	12t	11	13
Wilson, Sea.	15	14	13	10	7 17	19	14t	14	14
Dalton, Cin.	12	11t	12	11	12 22t	24	9t	9	15
A. Smith, K.C.	21	18t	7	22	16 27t	25	9t	10	16
Kaepernick, S.F.	29	29t	26	29	24 25t	13	2t	6	17
Taylor, Buf.	25	26	19	25	21 24	18	5t	8	18
Rivers, S.D.	10	15	24	5	10 4	5	30	29	19
Palmer, Ariz	8	11t	21	9	17 10t	14	20t	19	20
Winston, T.B.	11	17	23	12	15 7t	11	29	27	21
Manning, NY-G	7	8	17	13	25 10t	15	25t	23	22
Siemian, Den.	22	23	25	24	20 22t	21	12t	15	23
Flacco, Bal.	2	2	11	7	27 18t	27	23t	17	24
*Wentz, Phi.	5	7	18	18	29 25t	30	20t	18	25
Bortles, Jac.	3	10	28	15	28 15t	22	25t	22	26
Keenum, L.A.	30	29t	22	30	23 30	29	14t	28	27
Newton, Car.	18t	25	30	21	22 20t	20	20t	24	28
Osweiler, Hou.	18t	21	27	27	30 27t	28	25t	26	29
Fitzpatrick, NY-J	27	28	29	28	26 29	26	28	30	30

### NFL / FOURTH-QUARTER PASSING LEADERS

NFL	/ FOURTH-QUARTER PASS	ING LEA	ADERS								
Rank	: Player, Team	Att	Comp	Comp%	Yards	YPA	TD	TD%	Int	Int%	Rating
1)	A. Rodgers, G.B.	135	88	65.2	1118	8.28	12	8.9	2	1.5	114.4
2)	Roethlisberger, Pit.	138	96	69.6	1182	8.57	10	7.2	2	1.4	113.9
3)	Brady, N.E.	84	56	66.7	799	9.51	4	4.8	0	0.0	113.1
4)	Carr, Oak.	130	78	60.0	1083	8.33	10	7.7	1	0.8	109.2
5)	Luck, Ind.	159	102	64.2	1300	8.18	11	6.9	2	1.3	107.4
б)	*Prescott, Dal.	111	74	66.7	819	7.38	6	5.4	0	0.0	106.4
7)	Bradford, Min.	169	129	76.3	1125	6.66	7	4.1	2	1.2	102.3
8)	Siemian, Den.	128	76	59.4	1114	8.70	9	7.0	3	2.3	101.5
9)	Wilson, Sea.	156	101	64.7	1238	7.94	9	5.8	3	1.9	100.3
10)	Hoyer, Chi.	70	48	68.6	509	7.27	2	2.9	0	0.0	99.0
11)	Brees, N.O.	209	145	69.4	1550	7.42	14	6.7	8	3.8	97.2
12)	Ryan, Atl.	99	58	58.6	835	8.43	7	7.1	3	3.0	97.0
13)	Cousins, Was.	160	104	65.0	1286	8.04	8	5.0	5	3.1	93.4
14)	A. Smith, K.C.	125	86	68.8	810	6.48	5	4.0	2	1.6	93.1
15)	Tannehill, Mia.	102	65	63.7	749	7.34	7	6.9	4	3.9	92.3
16)	Palmer, Ariz	175	110	62.9	1227	7.01	11	6.3	7	4.0	88.0
17)	Mariota, Ten.	132	79	59.8	855	6.48	7	5.3	3	2.3	87.2
18)	Taylor, Buf.	103	59	57.3	733	7.12	6	5.8	3	2.9	86.8
19)	Stafford, Det.	160	101	63.1	1245	7.78	7	4.4	б	3.8	86.1
20)	Osweiler, Hou.	145	89	61.4	839	5.79	5	3.4	2	1.4	83.1
21)	Bortles, Jac.	202	117	57.9	1280	6.34	10	5.0	5	2.5	82.9
22)	Kaepernick, S.F.	116	64	55.2	624	5.38	4	3.4	0	0.0	82.0
23)	*Goff, L.A.	52	31	59.6	290	5.58	2	3.8	1	1.9	79.8
24)	Dalton, Cin.	147	90	61.2	984	6.69	4	2.7	4	2.7	78.7
25)	Winston, T.B.	151	86	57.0	953	6.31	7	4.6	5	3.3	77.5
26)	Flacco, Bal.	169	103	60.9	1060	6.27	4	2.4	4	2.4	77.0
27)	Newton, Car.	123	68	55.3	886	7.20	4	3.3	4	3.3	75.5
28)	*Kessler, Cle.	52	30	57.7	331	6.37	1	1.9	1	1.9	75.1
29)	Barkley, Chi.	102	60	58.8	629	6.17	4	3.9	4	3.9	73.5
30)	Manning, NY-G	166	100	60.2	1153	6.95	7	4.2	9	5.4	72.7
31)	*Wentz, Phi.	185	109	58.9	1023	5.53	1	0.5	3	1.6	69.3
32)	McCown, Cle.	75	41	54.7	457	6.09	3	4.0	4	5.3	64.1
33)	Rivers, S.D.	162	90	55.6	1079	6.66	5	3.1	9	5.6	63.3
34)	Keenum, L.A.	107	57	53.3	579	5.41	4	3.7	5	4.7	62.0
35)	Petty, NY-J	43	23	53.5	241	5.60	1	2.3	2	4.7	58.4
36)	Gabbert, S.F.	57	30	52.6	351	6.16	2	3.5	4	7.0	54.1
37)	Fitzpatrick, NY-J	109	56	51.4	705	6.47	2	1.8	10	9.2	39.7

### NFL / THIRD-DOWN PASSING LEADERS

Rank	Player, Team	Att	Comp	Comp%	Yards	YPA	TD	TD%	Int	Int%	Rating
1)	Brady, N.E.	123	82	66.7	1289	10.48	11	8.9	1	0.8	127.7
2)	A. Rodgers, G.B.	153	101	66.0	1391	9.09	16	10.5	5	3.3	116.2
3)	Ryan, Atl.	125	89	71.2	965	7.72	7	5.6	0	0.0	112.3
4)	Roethlisberger, Pit.	133	78	58.6	1141	8.58	11	8.3	2	1.5	108.0
5)	Brees, N.O.	163	110	67.5	1321	8.10	14	8.6	5	3.1	107.9
б)	Mariota, Ten.	142	87	61.3	1218	8.58	11	7.7	3	2.1	105.9
7)	Cousins, Was.	154	94	61.0	1309	8.50	9	5.8	4	2.6	97.0
8)	*Prescott, Dal.	126	82	65.1	979	7.77	6	4.8	3	2.4	94.6
9)	Siemian, Den.	132	76	57.6	993	7.52	9	б.8	4	3.0	91.5
10)	Carr, Oak.	155	88	56.8	1075	6.94	7	4.5	1	0.6	90.7
11)	Dalton, Cin.	158	93	58.9	1126	7.13	7	4.4	2	1.3	90.3
12)	Flacco, Bal.	180	111	61.7	1272	7.07	6	3.3	2	1.1	89.4
13)	Keenum, L.A.	92	54	58.7	625	6.79	5	5.4	2	2.2	88.4
14)	Taylor, Buf.	118	66	55.9	828	7.02	6	5.1	2	1.7	87.8
15)	Tannehill, Mia.	118	69	58.5	883	7.48	7	5.9	4	3.4	87.6
16)	Bradford, Min.	152	102	67.1	892	5.87	6	3.9	3	2.0	87.4
17)	Kaepernick, S.F.	90	47	52.2	573	6.37	4	4.4	0	0.0	86.9
18)	Wilson, Sea.	148	83	56.1	1092	7.38	6	4.1	3	2.0	84.6
19)	Palmer, Ariz	155	95	61.3	1005	6.48	9	5.8	6	3.9	83.4
20)	Winston, T.B.	161	96	59.6	1210	7.52	7	4.3	6	3.7	82.1
21)	Rivers, S.D.	152	92	60.5	973	6.40	7	4.6	5	3.3	80.8
22)	Stafford, Det.	151	94	62.3	1237	8.19	4	2.6	6	4.0	80.4
23)	Luck, Ind.	126	72	57.1	829	6.58	6	4.8	4	3.2	79.8
24)	Newton, Car.	150	74	49.3	1102	7.35	7	4.7	4	2.7	78.3
25)	Manning, NY-G	168	91	54.2	1022	6.08	8	4.8	6	3.6	73.6
26)	Osweiler, Hou.	142	86	60.6	866	6.10	3	2.1	4	2.8	73.3
27)	A. Smith, K.C.	130	78	60.0	777	5.98	2	1.5	3	2.3	72.5
28)	*Wentz, Phi.	156	87	55.8	951	6.10	3	1.9	5	3.2	67.0
29)	Bortles, Jac.	176	96	54.5	939	5.34	б	3.4	10	5.7	57.5
30)	Fitzpatrick, NY-J	111	57	51.4	614	5.53	1	0.9	4	3.6	55.9

NFL	/ LEADING RUSHERS					
Rank	Player, Team	Att	Yards	Avg	Long	TD
1)	*Elliott, Dal.	322	1631	5.1	60t	15
2)	*Howard, Chi.	252	1313	5.2	69	б
3)	Murray, Ten.	293	1287	4.4	75t	9
4)	Ajayi, Mia.	260	1272	4.9	62t	8
5)	Bell, Pit.	261	1268	4.9	44	7
6)	McCoy, Buf.	234	1267	5.4	75t	13
7)	D. Johnson, Ariz	293			58t	16
8)	Blount, N.E.	299		3.9	44	18
9)	Freeman, Atl.	227			75t	
10)	L. Miller, Hou.	268	1073		45	5
11)	Ingram, N.O.	205	1043		75t	6
12)	Gore, Ind.	263	1025	3.9	22	4
13)	Gordon, S.D.	254	997	3.9	48	10
14)	Hyde, S.F.	217	988		47	6
15)	Crowell, Cle.	198	952		85t	7
16)	Ware, K.C.	214	921		46	3
17)	Gurley, L.A.	278	885		24t	6
18)	Hill, Cin.	222	839		74t	9
19)	Stewart, Car.	218	824		47	9
20)	Forte, NY-J	218	813		32	7
21)	Murray, Oak.	195	788		42	12
22)	West, Bal.	193	774		41	5
23)	Powell, NY-J	131	722		35t	3
24)	*Kelley, Was.	168		4.2	66	6
25)	Mathews, Phi.	155	66T	4.3	30	8
<b>25)</b> 26)	*Booker, Den.	174	661 612			<b>8</b> 4
•				3.5		
26)	*Booker, Den.	174	612	3.5 3.3	18 25	4
26) 27)	*Booker, Den. Jennings, NY-G	174 181	612 593	3.5 3.3 3.9	18 25	4 3
26) 27) 28)	*Booker, Den. Jennings, NY-G Michael, SeaG.B.	174 181 148	612 593 583	3.5 3.3 3.9 6.1	18 25 42t	4 3 7
26) 27) 28) 29)	*Booker, Den. Jennings, NY-G Michael, SeaG.B. Taylor, Buf. (QB) Gillislee, Buf.	174 181 148 95	612 593 583 580	3.5 3.3 3.9 6.1 5.7	18 25 42t 49	4 3 7 6
26) 27) 28) 29) 30) 31)	*Booker, Den. Jennings, NY-G Michael, SeaG.B. Taylor, Buf. (QB)	174 181 148 95 101	612 593 583 580 577 560	3.5 3.3 3.9 6.1 5.7	18 25 42t 49 44t	4 3 7 6 8
26) 27) 28) 29) 30)	*Booker, Den. Jennings, NY-G Michael, SeaG.B. Taylor, Buf. (QB) Gillislee, Buf. Rodgers, T.B. Hightower, N.O.	174 181 148 95 101 129	612 593 583 580 577 560	3.5 3.3 3.9 6.1 5.7 4.3 4.1	18 25 42t 49 44t 45 30	4 3 7 6 8 2
26) 27) 28) 29) 30) 31) 32)	*Booker, Den. Jennings, NY-G Michael, SeaG.B. Taylor, Buf. (QB) Gillislee, Buf. Rodgers, T.B. Hightower, N.O. McKinnon, Min.	174 181 148 95 101 129 133	612 593 583 580 577 560 548	3.5 3.3 3.9 6.1 5.7 4.3 4.1 3.4	18 25 42t 49 44t 45 30	4 3 7 6 8 2 4
26) 27) 28) 29) 30) 31) 32) 33)	*Booker, Den. Jennings, NY-G Michael, SeaG.B. Taylor, Buf. (QB) Gillislee, Buf. Rodgers, T.B. Hightower, N.O. McKinnon, Min. Coleman, Atl.	174 181 148 95 101 129 133 159 118	612 593 583 580 577 560 548 539	3.5 3.3 3.9 6.1 5.7 4.3 4.1 3.4 4.4	18 25 42t 49 44t 45 30 36 55t	4 3 7 6 8 2 4 2
26) 27) 28) 29) 30) 31) 32) 32) 33) 34) 35)	*Booker, Den. Jennings, NY-G Michael, SeaG.B. Taylor, Buf. (QB) Gillislee, Buf. Rodgers, T.B. Hightower, N.O. McKinnon, Min. Coleman, Atl. *Richard, Oak.	174 181 148 95 101 129 133 159	612 593 583 580 577 560 548 539 520 491	3.5 3.3 3.9 6.1 5.7 4.3 4.1 3.4 4.4 5.9	18 25 42t 49 44t 45 30 36	4 3 7 6 8 2 4 2 8 1
26) 27) 28) 29) 30) 31) 32) 33) 34) 35) 36)	*Booker, Den. Jennings, NY-G Michael, SeaG.B. Taylor, Buf. (QB) Gillislee, Buf. Rodgers, T.B. Hightower, N.O. McKinnon, Min. Coleman, Atl. *Richard, Oak. *Henry, Ten.	174 181 148 95 101 129 133 159 118 83 110	612 593 583 580 577 560 548 539 520 491 490	3.5 3.3 3.9 6.1 5.7 4.3 4.1 3.4 4.4 5.9 4.5	18 25 42t 49 44t 45 30 36 55t 75t 22	4 3 7 6 8 2 4 2 8 1 5
26) 27) 28) 29) 30) 31) 32) 33) 34) 35) 36) 37)	*Booker, Den. Jennings, NY-G Michael, SeaG.B. Taylor, Buf. (QB) Gillislee, Buf. Rodgers, T.B. Hightower, N.O. McKinnon, Min. Coleman, Atl. *Richard, Oak. *Henry, Ten. Kaepernick, S.F. (QB)	174 181 148 95 101 129 133 159 118 83 110 69	612 593 583 580 577 560 548 539 520 491 490 468	3.5 3.3 3.9 6.1 5.7 4.3 4.1 3.4 4.4 5.9 4.5 6.8	18 25 42t 49 44t 45 30 36 55t 75t 22 30	4 3 7 6 8 2 4 2 8 1 5 2
26) 27) 28) 29) 30) 31) 32) 33) 34) 35) 36) 37) 38)	*Booker, Den. Jennings, NY-G Michael, SeaG.B. Taylor, Buf. (QB) Gillislee, Buf. Rodgers, T.B. Hightower, N.O. McKinnon, Min. Coleman, Atl. *Richard, Oak. *Henry, Ten. Kaepernick, S.F. (QB) *Washington, Oak.	174 181 148 95 101 129 133 159 118 83 110 69 87	612 593 583 580 577 560 548 539 520 491 490 468 467	$\begin{array}{c} 3.5\\ 3.3\\ 3.9\\ 6.1\\ 5.7\\ 4.3\\ 4.1\\ 3.4\\ 4.4\\ 5.9\\ 4.5\\ 6.8\\ 5.4 \end{array}$	18 25 42t 49 44t 45 30 36 55t 75t 22 30 30	4 3 7 6 8 2 4 2 8 1 5 2 2
26) 27) 28) 29) 30) 31) 32) 33) 34) 35) 36) 37) 38) 39)	*Booker, Den. Jennings, NY-G Michael, SeaG.B. Taylor, Buf. (QB) Gillislee, Buf. Rodgers, T.B. Hightower, N.O. McKinnon, Min. Coleman, Atl. *Richard, Oak. *Henry, Ten. Kaepernick, S.F. (QB) *Washington, Oak. Yeldon, Jac.	174 181 148 95 101 129 133 159 118 8 3 110 69 87 130	612 593 583 580 577 560 548 539 520 491 490 468 467 465	$\begin{array}{c} 3.5\\ 3.3\\ 3.9\\ 6.1\\ 5.7\\ 4.3\\ 4.1\\ 3.4\\ 4.4\\ 5.9\\ 4.5\\ 6.8\\ 5.4\\ 3.6\end{array}$	18 25 42t 49 44t 45 30 36 55t 75t 22 30 30 16	4 3 7 6 8 2 4 2 8 1 5 2 2 1
26) 27) 28) 29) 30) 31) 32) 33) 34) 35) 36) 37) 38) 39) 40)	*Booker, Den. Jennings, NY-G Michael, SeaG.B. Taylor, Buf. (QB) Gillislee, Buf. Rodgers, T.B. Hightower, N.O. McKinnon, Min. Coleman, Atl. *Richard, Oak. *Henry, Ten. Kaepernick, S.F. (QB) *Washington, Oak. Yeldon, Jac. Jones, Was.	174 181 148 95 101 129 133 159 118 83 110 69 87 130 99	612 593 583 580 577 560 548 539 520 491 490 468 467 465 460	$\begin{array}{c} 3.5\\ 3.3\\ 3.9\\ 6.1\\ 5.7\\ 4.3\\ 4.1\\ 3.4\\ 4.4\\ 5.9\\ 4.5\\ 6.8\\ 5.4\\ 3.6\\ 4.6\\ \end{array}$	18 25 42t 49 44t 45 30 36 55t 75t 22 30 30 16 57	4 3 7 6 8 2 4 2 8 1 5 2 2 1 3
26) 27) 28) 29) 30) 31) 32) 33) 34) 35) 36) 37) 38) 39) 40) 41)	*Booker, Den. Jennings, NY-G Michael, SeaG.B. Taylor, Buf. (QB) Gillislee, Buf. Rodgers, T.B. Hightower, N.O. McKinnon, Min. Coleman, Atl. *Richard, Oak. *Henry, Ten. Kaepernick, S.F. (QB) *Washington, Oak. Yeldon, Jac. Jones, Was. Montgomery, G.B.	174 181 148 95 101 129 133 159 118 83 110 69 87 130 99 77	612 593 583 580 577 560 548 539 520 491 490 468 467 465 460 457	$\begin{array}{c} 3.5\\ 3.3\\ 3.9\\ 6.1\\ 5.7\\ 4.3\\ 4.1\\ 3.4\\ 4.4\\ 5.9\\ 4.5\\ 6.8\\ 5.4\\ 3.6\\ 4.6\\ 5.9\end{array}$	18 25 42t 49 44t 45 30 36 55t 75t 22 30 30 16 57 61	4 3 7 6 8 2 4 2 8 1 5 2 2 1 3 3
26) 27) 28) 29) 30) 31) 32) 33) 34) 35) 36) 37) 38) 39) 40) 41) 42)	*Booker, Den. Jennings, NY-G Michael, SeaG.B. Taylor, Buf. (QB) Gillislee, Buf. Rodgers, T.B. Hightower, N.O. McKinnon, Min. Coleman, Atl. *Richard, Oak. *Henry, Ten. Kaepernick, S.F. (QB) *Washington, Oak. Yeldon, Jac. Jones, Was. Montgomery, G.B. *Perkins, NY-G	174 181 148 95 101 129 133 159 118 83 110 69 87 130 99 77 112	612 593 583 580 577 560 548 539 520 491 490 468 467 465 460 457 456	$\begin{array}{c} 3.5\\ 3.3\\ 3.9\\ 6.1\\ 5.7\\ 4.3\\ 4.1\\ 3.4\\ 4.4\\ 5.9\\ 4.5\\ 6.8\\ 5.4\\ 3.6\\ 4.6\\ 5.9\\ 4.1 \end{array}$	18 25 42t 49 44t 45 30 36 55t 75t 22 30 30 16 57 61 22	4 3 7 6 8 2 4 2 8 1 5 2 2 1 3 3 0
26) 27) 28) 29) 30) 31) 32) 33) 34) 35) 36) 37) 38) 39) 40) 41) 42) 43)	*Booker, Den. Jennings, NY-G Michael, SeaG.B. Taylor, Buf. (QB) Gillislee, Buf. Rodgers, T.B. Hightower, N.O. McKinnon, Min. Coleman, Atl. *Richard, Oak. *Henry, Ten. Kaepernick, S.F. (QB) *Washington, Oak. Yeldon, Jac. Jones, Was. Montgomery, G.B. *Perkins, NY-G Ivory, Jac.	174 181 148 95 101 129 133 159 118 83 110 69 87 130 99 977 7112 117	612 593 583 580 577 560 548 539 520 491 490 468 467 465 460 457 456 439	$\begin{array}{c} 3.5\\ 3.3\\ 3.9\\ 6.1\\ 5.7\\ 4.3\\ 4.1\\ 3.4\\ 4.4\\ 5.9\\ 4.5\\ 6.8\\ 5.4\\ 3.6\\ 4.6\\ 5.9\\ 4.1\\ 3.8 \end{array}$	18 25 42t 49 44t 45 30 36 55t 22 30 30 16 57 61 22 42	4 3 7 6 8 2 4 2 8 1 5 2 2 1 3 3 0 3
26) 27) 28) 29) 30) 31) 32) 33) 34) 35) 36) 37) 38) 39) 40) 41) 42)	*Booker, Den. Jennings, NY-G Michael, SeaG.B. Taylor, Buf. (QB) Gillislee, Buf. Rodgers, T.B. Hightower, N.O. McKinnon, Min. Coleman, Atl. *Richard, Oak. *Henry, Ten. Kaepernick, S.F. (QB) *Washington, Oak. Yeldon, Jac. Jones, Was. Montgomery, G.B. *Perkins, NY-G Ivory, Jac. <b>Sproles, Phi.</b>	174 181 148 95 101 129 133 159 118 83 110 69 87 130 99 77 112	612 593 583 580 577 560 548 539 520 491 490 468 467 465 465 465 465 456 439 <b>438</b>	$\begin{array}{c} 3.5\\ 3.3\\ 3.9\\ 6.1\\ 5.7\\ 4.3\\ 4.1\\ 3.4\\ 4.4\\ 5.9\\ 4.5\\ 6.8\\ 5.4\\ 3.6\\ 4.6\\ 5.9\\ 4.1\\ 3.8 \end{array}$	18 25 42t 49 44t 45 30 36 55t 75t 22 30 30 16 57 61 22	4 3 7 6 8 2 4 2 8 1 5 2 2 1 3 3 0 3
26) 27) 28) 29) 30) 31) 32) 33) 34) 35) 36) 37) 38) 39) 40) 41) 42) 43)	*Booker, Den. Jennings, NY-G Michael, SeaG.B. Taylor, Buf. (QB) Gillislee, Buf. Rodgers, T.B. Hightower, N.O. McKinnon, Min. Coleman, Atl. *Richard, Oak. *Henry, Ten. Kaepernick, S.F. (QB) *Washington, Oak. Yeldon, Jac. Jones, Was. Montgomery, G.B. *Perkins, NY-G Ivory, Jac.	174 181 148 95 101 129 133 159 118 83 110 69 87 130 99 977 132 117 <b>94</b>	612 593 583 580 577 560 548 539 520 491 490 468 467 465 465 465 465 456 439 <b>438</b>	3.5 3.3 3.9 6.1 5.7 4.3 4.1 3.4 5.9 4.5 6.8 5.4 3.6 4.6 5.9 4.1 3.8 <b>4.7</b> 4.0	18 25 42t 49 44t 45 30 36 55t 75t 22 30 30 16 57 61 22 42 <b>25t</b>	4 3 7 6 8 2 4 2 8 1 5 2 2 1 3 3 0 3 2
26) 27) 28) 29) 30) 31) 32) 32) 32) 32) 34) 35) 36) 37) 38) 39) 40) 41) 42) 43) 45) 45)	*Booker, Den. Jennings, NY-G Michael, SeaG.B. Taylor, Buf. (QB) Gillislee, Buf. Rodgers, T.B. Hightower, N.O. McKinnon, Min. Coleman, Atl. *Richard, Oak. *Henry, Ten. Kaepernick, S.F. (QB) *Washington, Oak. Yeldon, Jac. Jones, Was. Montgomery, G.B. *Perkins, NY-G Ivory, Jac. <b>Sproles, Phi.</b> C. Anderson, Den. Martin, T.B.	174 181 148 95 101 129 133 159 118 83 110 69 87 130 99 77 112 117 <b>94</b>	612 593 583 580 577 560 548 539 520 491 490 468 467 465 460 457 456 439 <b>438</b>	3.5 3.3 3.9 6.1 5.7 4.3 4.1 3.4 4.5 6.8 5.4 3.6 4.6 5.9 4.1 3.8 <b>4.7</b> 4.0 2.9	18 25 42t 49 44t 45 30 36 55t 22 30 30 16 57 61 22 42 28 17	4 3 7 6 8 2 4 2 8 1 5 2 2 1 3 3 0 3 2 4 3 3
26) 27) 28) 29) 30) 31) 32) 33) 34) 35) 36) 37) 38) 39) 40) 41) 42) 42) 43)	*Booker, Den. Jennings, NY-G Michael, SeaG.B. Taylor, Buf. (QB) Gillislee, Buf. Rodgers, T.B. Hightower, N.O. McKinnon, Min. Coleman, Atl. *Richard, Oak. *Henry, Ten. Kaepernick, S.F. (QB) *Washington, Oak. Yeldon, Jac. Jones, Was. Montgomery, G.B. *Perkins, NY-G Ivory, Jac. <b>Sproles, Phi.</b> C. Anderson, Den.	174 181 148 95 101 129 133 159 118 83 110 69 87 130 99 77 130 99 77 112 117 <b>94</b>	612 593 583 580 577 560 548 539 520 491 490 468 467 465 460 457 456 439 <b>438</b> 437 421	$\begin{array}{c} 3.5\\ 3.3\\ 3.9\\ 6.1\\ 5.7\\ 4.3\\ 4.1\\ 3.4\\ 4.5\\ 5.4\\ 3.6\\ 4.5\\ 6.8\\ 5.4\\ 3.6\\ 4.6\\ 5.9\\ 4.1\\ 3.8\\ 4.6\\ 5.9\\ 4.1\\ 3.8\\ 4.0\\ 2.9\\ 4.2\\ \end{array}$	18 25 42t 49 44t 45 30 36 55t 22 30 30 16 57 61 22 42 28 17	4 3 7 6 8 2 4 2 8 1 5 2 2 1 3 3 0 3 2 4
26) 27) 28) 29) 30) 31) 32) 32) 32) 32) 33) 34) 35) 36) 37) 38) 37) 38) 39) 40) 41) 42) 42) 42) 45) 46) 47)	*Booker, Den. Jennings, NY-G Michael, SeaG.B. Taylor, Buf. (QB) Gillislee, Buf. Rodgers, T.B. Hightower, N.O. McKinnon, Min. Coleman, Atl. *Richard, Oak. *Henry, Ten. Kaepernick, S.F. (QB) *Washington, Oak. Yeldon, Jac. Jones, Was. Montgomery, G.B. *Perkins, NY-G Ivory, Jac. <b>Sproles, Phi.</b> C. Anderson, Den. Martin, T.B. Blue, Hou.	174 181 148 95 101 129 133 159 118 83 110 69 87 130 99 77 112 117 112 117 94 110 144	612 593 583 580 577 560 548 539 520 491 490 468 467 465 460 457 456 439 <b>438</b> 437 421 420	3.5 3.3 3.9 6.1 5.7 4.3 4.1 3.4 4.5 6.8 5.4 3.6 4.5 6.8 5.4 3.6 4.6 5.9 4.1 3.8 <b>4.1</b> 3.4 4.5 6.8 5.4 3.6 4.6 5.9 4.1 3.3	18 25 42t 49 44t 45 30 36 55t 22 30 30 16 57 61 22 42 25 28 17 25	4 3 7 6 8 2 4 2 8 1 5 2 2 1 3 3 0 3 2 4 3 1
26) 27) 28) 29) 30) 31) 32) 32) 32) 32) 32) 33) 34) 35) 36) 37) 38) 39) 40) 41) 42) 42) 42) 45) 44) 45) 45) 48)	*Booker, Den. Jennings, NY-G Michael, SeaG.B. Taylor, Buf. (QB) Gillislee, Buf. Rodgers, T.B. Hightower, N.O. McKinnon, Min. Coleman, Atl. *Richard, Oak. *Henry, Ten. Kaepernick, S.F. (QB) *Washington, Oak. Yeldon, Jac. Jones, Was. Montgomery, G.B. *Perkins, NY-G Ivory, Jac. <b>Sproles, Phi.</b> C. Anderson, Den. Martin, T.B. Blue, Hou. Asiata, Min.	174 181 148 95 101 129 133 159 118 83 110 69 87 130 99 77 112 117 94 110 144 100 121	612 593 583 580 577 560 548 539 520 491 490 468 467 465 460 457 456 439 438 437 421 420 402	3.5 3.3 3.9 6.1 5.7 4.3 4.4 5.9 4.5 6.8 5.4 3.6 5.9 4.1 3.8 <b>4.7</b> 4.0 2.9 4.2 3.3 4.3	18 25 42t 49 44t 45 30 36 55t 22 30 30 16 57 61 22 42 25 28 17 25 29	4 3 7 6 8 2 4 2 8 1 5 2 2 1 3 3 0 3 2 4 4 3 1 6

NFL ,	/ THIRD-AND-ONE RUSHING	LEADERS		
Rank	Player, Team	Att	FD	Pct
1t)	Burkhead, Cin.	б	б	100.0
1t)	Jones, Was.	б	6	100.0
1t)	Stewart, Car.	б	6	100.0
1t)	Turbin, Ind.	5	5	100.0
1t)	Freeman, Atl.	4	4	100.0
1t)	Hyde, S.F.	4	4	100.0
1t)	*Perkins, NY-G	4	4	100.0
8)	Gillislee, Buf.	12		91.7
9)	Newton, Car.	10		90.0
10)	Kuhn, N.O.	8	7	
11t)	Forte, NY-J	7	6	85.7
11t)	Powell, NY-J	7	6	85.7
13t)	D. Johnson, Ariz	12	10	83.3
13t)	Felton, Buf.	6	5	83.3
13t)	Jennings, NY-G	б	5	83.3
13t)	*Kelley, Was.	б	5	83.3
13t)	Luck, Ind.	б	5	83.3
18)	Gurley, L.A.	11	9	81.8
19t)	Cousins, Was.	5	4	80.0
19t)	*Howard, Chi.	5	4	80.0
19t)	Rodgers, T.B.	5	4	80.0
22)	Bell, Pit.	9	7	77.8
23t)	*Elliott, Dal.	12	9	75.0
23t)	Ware, K.C.	12	9	75.0
25)	Murray, Ten.	15	11	73.3
26t)	Blount, N.E.	11	8	72.7
26t)	Gordon, S.D.	11	8	72.7
28)	Ingram, N.O.	10	7	70.0
29t)	Murray, Oak.	12	8	66.7
29t)	Draughn, S.F.	б	4	66.7
29t)	A. Rodgers, G.B.	б	4	66.7
32t)	*Henry, Ten.	7	4	57.1
32t)	West, Bal.	7	4	57.1
34)	Hill, Cin.	9	5	55.6
35)	Asiata, Min.	11	б	54.5

### NFL / LEADERS IN RECEPTIONS

NFL .	/ LEADERS IN RECEPTIONS					
Rank	Player, Team	Rec	Yards	Avg	Long	TD
1)	Fitzgerald, Ariz	107	1023	9.6	32	б
2)	Brown, Pit.	106	1284	12.1	51	12
3)	Beckham, NY-G	101	1367	13.5	75t	10
4)	Edelman, N.E.	98	1106	11.3	77t	3
5)	Nelson, G.B.	97	1257	13.0	60	14
6)	Evans, T.B.	96	1321	13.8	45t	12
7t)	Landry, Mia.	94	1136	12.1	71	4
7t)	Baldwin, Sea.	94	1128	12.0	59	7
9)	*Thomas, N.O.	92	1137	12.4	46	9
10t)	Hilton, Ind.	91	1448	15.9	63t	б
	Tate, Det.	91	1077	11.8	67	4
12)		90		12.0	55t	5
13)		89		11.3	56	8
14)		86		8.5	30	2
15)		85		13.2	80t	4
	Diggs, Min.	84		10.8	46	3
	J. Jones, Atl.	83		17.0		6
,	Cooper, Oak.	83		13.9		5
	Rudolph, Min. (TE)	83		10.1	44	7
	Olsen, Car. (TE)	80		13.4		3
	D. Johnson, Ariz (RB)	80		11.0	58	4
	Garcon, Was.	79		13.2	70t	3
	Sanders, Den.	79		13.1	64	5
	Cooks, N.O.	79				8
24L)	COOKS, N.U.	/8	11/3	15.0	98t	
24-1	Themled man Them	70	0 - 1	10 0	Γ1	4
	Hopkins, Hou.	78		12.2	51	4
24t)	Ertz, Phi. (TE)	78	816	10.5	30	4
<b>24t)</b> 27)	Ertz, Phi. (TE) Pryor, Cle.	<b>78</b> 77	<b>816</b> 1007	<b>10.5</b> 13.1	<b>30</b> 54	<b>4</b> 4
<b>24t)</b> 27) 28t)	Ertz, Phi. (TE) Pryor, Cle. Adams, G.B.	<b>78</b> 77 75	<b>816</b> 1007 997	<b>10.5</b> 13.1 13.3	<b>30</b> 54 66t	<b>4</b> 12
<b>24t)</b> 27) 28t) 28t)	Ertz, Phi. (TE) Pryor, Cle. Adams, G.B. Beasley, Dal.	<b>78</b> 77 75 75	<b>816</b> 1007 997 833	<b>10.5</b> 13.1 13.3 11.1	<b>30</b> 54 66t 47	<b>4</b> 12 5
<b>24t)</b> 27) 28t) 28t) 28t)	Ertz, Phi. (TE) Pryor, Cle. Adams, G.B. Beasley, Dal. Bell, Pit. (RB)	<b>78</b> 77 75 75 75	<b>816</b> 1007 997 833 616	<b>10.5</b> 13.1 13.3 11.1 8.2	30 54 66t 47 32	<b>4</b> 12 5 2
24t) 27) 28t) 28t) 28t) 31t)	Ertz, Phi. (TE) Pryor, Cle. Adams, G.B. Beasley, Dal. Bell, Pit. (RB) A. Robinson, Jac.	78 77 75 75 75 73	<b>816</b> 1007 997 833 616 883	<b>10.5</b> 13.1 13.3 11.1 8.2 12.1	30 54 66t 47 32 42	<b>4</b> 12 5 2 6
24t) 27) 28t) 28t) 28t) 31t) <b>31t)</b>	Ertz, Phi. (TE) Pryor, Cle. Adams, G.B. Beasley, Dal. Bell, Pit. (RB) A. Robinson, Jac. Matthews, Phi.	78 77 75 75 75 73 73 73	816 1007 997 833 616 883 804	<b>10.5</b> 13.1 13.3 11.1 8.2 12.1 <b>11.0</b>	30 54 66t 47 32 42 54	4 12 5 2 6 <b>3</b>
24t) 27) 28t) 28t) 28t) 31t) <b>31t)</b> 33t)	Ertz, Phi. (TE) Pryor, Cle. Adams, G.B. Beasley, Dal. Bell, Pit. (RB) A. Robinson, Jac. Matthews, Phi. Wallace, Bal.	78 77 75 75 75 73 73 73 72	816 1007 997 833 616 883 804 1017	<b>10.5</b> 13.1 13.3 11.1 8.2 12.1 <b>11.0</b> 14.1	30 54 66t 47 32 42 54 95t	4 12 5 2 6 <b>3</b> 4
24t) 27) 28t) 28t) 28t) 31t) 31t) 33t) 33t)	Ertz, Phi. (TE) Pryor, Cle. Adams, G.B. Beasley, Dal. Bell, Pit. (RB) A. Robinson, Jac. Matthews, Phi. Wallace, Bal. Snead, N.O.	78 77 75 75 75 73 73 73 72 72	816 1007 997 833 616 883 804 1017 895	<b>10.5</b> 13.1 13.3 11.1 8.2 12.1 <b>11.0</b> 14.1 12.4	30 54 66t 47 32 42 54 95t 49	4 12 5 2 6 <b>3</b> 4
24t) 27) 28t) 28t) 28t) 31t) 31t) 33t) 33t) 33t) 35)	Ertz, Phi. (TE) Pryor, Cle. Adams, G.B. Beasley, Dal. Bell, Pit. (RB) A. Robinson, Jac. Matthews, Phi. Wallace, Bal. Snead, N.O. S. Smith, Bal.	78 77 75 75 73 73 73 72 72 72 70	816 1007 997 833 616 883 804 1017 895 799	<b>10.5</b> 13.1 13.3 11.1 8.2 12.1 <b>11.0</b> 14.1 12.4 11.4	30 54 66t 47 32 42 54 95t 49 52t	4 12 5 2 6 <b>3</b> 4 4 5
24t) 27) 28t) 28t) 28t) 31t) 33t) 33t) 33t) 35) 36t)	Ertz, Phi. (TE) Pryor, Cle. Adams, G.B. Beasley, Dal. Bell, Pit. (RB) A. Robinson, Jac. Matthews, Phi. Wallace, Bal. Snead, N.O. S. Smith, Bal. Ty. Williams, S.D.	78 77 75 75 73 73 72 72 70 69	816 1007 997 833 616 883 804 1017 895 799 1059	<b>10.5</b> 13.1 13.3 11.1 8.2 12.1 <b>11.0</b> 14.1 12.4 11.4 15.3	30 54 66t 47 32 42 54 95t 49 52t 51t	4 12 5 2 6 3 4 4 5 7
24t) 27) 28t) 28t) 28t) 31t) 33t) 33t) 33t) 35) 36t)	Ertz, Phi. (TE) Pryor, Cle. Adams, G.B. Beasley, Dal. Bell, Pit. (RB) A. Robinson, Jac. Matthews, Phi. Wallace, Bal. Snead, N.O. S. Smith, Bal.	78 77 75 75 73 73 73 72 72 72 70	816 1007 997 833 616 883 804 1017 895 799 1059	<b>10.5</b> 13.1 13.3 11.1 8.2 12.1 <b>11.0</b> 14.1 12.4 11.4	30 54 66t 47 32 42 54 95t 49 52t	4 12 5 2 6 <b>3</b> 4 4 5 7 5
24t) 27) 28t) 28t) 28t) 31t) 31t) 33t) 33t) 35) 36t) 36t)	Ertz, Phi. (TE) Pryor, Cle. Adams, G.B. Beasley, Dal. Bell, Pit. (RB) A. Robinson, Jac. Matthews, Phi. Wallace, Bal. Snead, N.O. S. Smith, Bal. Ty. Williams, S.D.	78 77 75 75 73 73 72 72 70 69	816 1007 997 833 616 883 804 1017 895 799 1059 967 673	<b>10.5</b> 13.1 13.3 11.1 8.2 12.1 <b>11.0</b> 14.1 12.4 11.4 15.3 14.0 9.8	30 54 66t 47 32 42 54 95t 49 52t 51t 71t 35	4 12 5 2 6 <b>3</b> 4 4 5 7 5 3
24t) 27) 28t) 28t) 31t) 31t) 33t) 33t) 35) 36t) 36t) 36t) 39)	Ertz, Phi. (TE) Pryor, Cle. Adams, G.B. Beasley, Dal. Bell, Pit. (RB) A. Robinson, Jac. Matthews, Phi. Wallace, Bal. Snead, N.O. S. Smith, Bal. Ty. Williams, S.D. Thielen, Min. Witten, Dal. (TE) Britt, L.A.	78 77 75 75 75 73 73 72 72 70 69 69 69	816 1007 997 833 616 883 804 1017 895 799 1059 967 673 1002	<b>10.5</b> 13.1 13.3 11.1 8.2 12.1 <b>11.0</b> 14.1 12.4 11.4 15.3 14.0 9.8 14.7	30 54 66t 47 32 42 54 95t 49 52t 51t 71t 35 66	4 12 5 2 6 <b>3</b> 4 4 5 7 5 3 5
24t) 27) 28t) 28t) 31t) 31t) 33t) 33t) 35) 36t) 36t) 36t) 39)	Ertz, Phi. (TE) Pryor, Cle. Adams, G.B. Beasley, Dal. Bell, Pit. (RB) A. Robinson, Jac. Mathews, Phi. Wallace, Bal. Snead, N.O. S. Smith, Bal. Ty. Williams, S.D. Thielen, Min. Witten, Dal. (TE)	78 77 75 75 73 73 72 72 70 69 69 69	816 1007 997 833 616 883 804 1017 895 799 1059 967 673 1002	<b>10.5</b> 13.1 13.3 11.1 8.2 12.1 <b>11.0</b> 14.1 12.4 11.4 15.3 14.0 9.8	30 54 66t 47 32 42 54 95t 49 52t 51t 71t 35	4 12 5 2 6 <b>3</b> 4 4 5 7 5 3
24t) 27) 28t) 28t) 31t) 31t) 33t) 33t) 35) 36t) 36t) 36t) 36t) 39) 40t)	Ertz, Phi. (TE) Pryor, Cle. Adams, G.B. Beasley, Dal. Bell, Pit. (RB) A. Robinson, Jac. Matthews, Phi. Wallace, Bal. Snead, N.O. S. Smith, Bal. Ty. Williams, S.D. Thielen, Min. Witten, Dal. (TE) Britt, L.A.	78 77 75 75 75 73 73 72 72 70 69 69 69	816 1007 997 833 616 883 804 1017 895 799 1059 967 673 1002	<b>10.5</b> 13.1 13.3 11.1 8.2 12.1 <b>11.0</b> 14.1 12.4 11.4 15.3 14.0 9.8 14.7 12.6	30 54 66t 47 32 42 54 95t 52t 51t 71t 35 66 55t	4 12 5 2 6 <b>3</b> 4 4 5 7 5 3 5
24t) 27) 28t) 28t) 28t) 31t) 31t) 33t) 33t) 36t) 36t) 36t) 36t) 36t) 30t) 40t)	Ertz, Phi. (TE) Pryor, Cle. Adams, G.B. Beasley, Dal. Bell, Pit. (RB) A. Robinson, Jac. Matthews, Phi. Wallace, Bal. Snead, N.O. S. Smith, Bal. Ty. Williams, S.D. Thielen, Min. Witten, Dal. (TE) Britt, L.A. Crowder, Was.	78 77 75 75 75 73 72 72 70 69 69 69 69 68 67	816 1007 997 833 616 883 804 1017 895 799 1059 967 673 1002 847 584	<b>10.5</b> 13.1 13.3 11.1 8.2 12.1 <b>11.0</b> 14.1 12.4 11.4 15.3 14.0 9.8 14.7 12.6	30 54 66t 47 32 42 54 95t 52t 51t 71t 35 66 55t	4 12 5 2 6 3 4 4 5 7 5 3 5 7
24t) 27) 28t) 28t) 28t) 31t) 31t) 33t) 35) 36t) 36t) 36t) 39) 40t) 40t) 42t)	Ertz, Phi. (TE) Pryor, Cle. Adams, G.B. Beasley, Dal. Bell, Pit. (RB) A. Robinson, Jac. Matthews, Phi. Wallace, Bal. Snead, N.O. S. Smith, Bal. Ty. Williams, S.D. Thielen, Min. Witten, Dal. (TE) Britt, L.A. Crowder, Was. Boldin, Det.	<b>78</b> 77 75 75 75 73 <b>73</b> 72 72 70 69 69 69 69 68 67 67	816 1007 997 833 616 883 804 1017 895 799 1059 967 673 1002 847 584 964	<b>10.5</b> 13.1 13.3 11.1 8.2 12.1 <b>11.0</b> 14.1 12.4 11.4 15.3 14.0 9.8 14.7 12.6 8.7	30 54 66t 47 32 42 95t 49 52t 51t 71t 35 66 55t 35t	4 12 5 2 6 3 4 4 5 7 5 3 5 7 8
24t) 27) 28t) 28t) 28t) 31t) 31t) 33t) 35) 36t) 36t) 36t) 39) 40t) 40t) 42t)	Ertz, Phi. (TE) Pryor, Cle. Adams, G.B. Beasley, Dal. Bell, Pit. (RB) A. Robinson, Jac. Matthews, Phi. Wallace, Bal. Snead, N.O. S. Smith, Bal. Ty. Williams, S.D. Thielen, Min. Witten, Dal. (TE) Britt, L.A. Crowder, Was. Boldin, Det. Green, Cin.	78 77 75 75 75 73 73 72 72 70 69 69 69 69 69 69 69 67 67	816 1007 997 833 616 883 804 1017 895 799 1059 967 673 1002 847 584 964 888	<b>10.5</b> 13.1 13.3 11.1 8.2 12.1 <b>11.0</b> 14.1 12.4 15.3 14.0 9.8 14.7 12.6 8.7 14.6	30 54 66t 47 32 42 54 95t 49 52t 51t 35 66 55t 35t 54t	<b>4</b> 12 5 2 6 <b>3</b> 4 4 5 7 5 3 5 7 8 4
24t) 27) 28t) 28t) 28t) 31t) 31t) 33t) 33t) 36t) 36t) 36t) 36t) 40t) 40t) 42t) 42t)	Ertz, Phi. (TE) Pryor, Cle. Adams, G.B. Beasley, Dal. Bell, Pit. (RB) A. Robinson, Jac. Matthews, Phi. Wallace, Bal. Snead, N.O. S. Smith, Bal. Ty. Williams, S.D. Thielen, Min. Witten, Dal. (TE) Britt, L.A. Crowder, Was. Boldin, Det. Green, Cin. Meredith, Chi.	78 77 75 75 73 73 72 72 70 69 69 69 69 69 69 69 67 67 66 66	816 1007 997 833 616 883 804 1017 895 799 1059 967 673 1002 847 584 888 686	<b>10.5</b> 13.1 13.3 11.1 8.2 12.1 <b>11.0</b> 14.1 12.4 11.4 15.3 14.0 9.8 14.7 12.6 8.7 14.6 13.5	30 54 66t 47 32 42 54 95t 51t 71t 35 66 55t 35t 54t 50t	4 12 5 2 6 3 4 4 5 7 5 3 5 7 8 4 4 4
24t) 27) 28t) 28t) 28t) 31t) 33t) 33t) 36t) 36t) 36t) 36t) 36t) 40t) 42t) 42t) 42t) 42t)	Ertz, Phi. (TE) Pryor, Cle. Adams, G.B. Beasley, Dal. Bell, Pit. (RB) A. Robinson, Jac. Matthews, Phi. Wallace, Bal. Snead, N.O. S. Smith, Bal. Ty. Williams, S.D. Thielen, Min. Witten, Dal. (TE) Britt, L.A. Crowder, Was. Boldin, Det. Green, Cin. Meredith, Chi. Reed, Was. (TE) Matthews, Ten.	<b>78</b> 77 75 75 75 73 <b>73</b> 72 72 70 69 69 69 69 69 68 67 66 66 66	816 1007 997 833 616 883 804 1017 895 799 1059 967 673 1002 847 584 964 888 868 945	<b>10.5</b> 13.1 13.3 11.1 8.2 12.1 <b>11.0</b> 14.1 12.4 11.4 15.3 14.0 9.8 14.7 12.6 8.7 14.6 13.5 10.4	30 54 66t 47 32 42 54 95t 51t 71t 35 66 55t 35t 50t 33 60	<b>4</b> 12 5 2 6 <b>3</b> 4 4 5 7 5 3 5 7 8 4 4 6
24t) 27) 28t) 28t) 28t) 31t) 31t) 33t) 36t) 36t) 36t) 36t) 36t) 40t) 42t) 42t) 42t) 42t) 45t)	Ertz, Phi. (TE) Pryor, Cle. Adams, G.B. Beasley, Dal. Bell, Pit. (RB) A. Robinson, Jac. Matthews, Phi. Wallace, Bal. Snead, N.O. S. Smith, Bal. Ty. Williams, S.D. Thielen, Min. Witten, Dal. (TE) Britt, L.A. Crowder, Was. Boldin, Det. Green, Cin. Meredith, Chi. Reed, Was. (TE) Matthews, Ten. Graham, Sea. (TE)	<b>78</b> 77 75 75 75 73 <b>73</b> 72 72 72 70 69 69 69 69 69 69 69 68 67 67 66 66 66 65	816 1007 997 833 616 883 804 1017 895 799 1059 967 673 1002 847 584 964 888 886 945 923	<b>10.5</b> 13.1 13.3 11.1 8.2 12.1 <b>11.0</b> 14.1 12.4 15.3 14.0 9.8 14.7 12.6 8.7 14.6 13.5 10.4 14.5 14.5 14.2	30 54 66t 47 32 42 54 95t 51t 71t 35 66 55t 35t 54t 54t 33 60 42	4 4 12 5 2 6 3 4 4 5 7 5 3 5 7 8 4 4 6 9
24t) 27) 28t) 28t) 28t) 31t) 31t) 33t) 35) 36t) 36t) 36t) 36t) 36t) 40t) 42t) 42t) 42t) 45t) 45t)	Ertz, Phi. (TE) Pryor, Cle. Adams, G.B. Beasley, Dal. Bell, Pit. (RB) A. Robinson, Jac. Matthews, Phi. Wallace, Bal. Snead, N.O. S. Smith, Bal. Ty. Williams, S.D. Thielen, Min. Witten, Dal. (TE) Britt, L.A. Crowder, Was. Boldin, Det. Green, Cin. Meredith, Chi. Reed, Was. (TE) Matthews, Ten. Graham, Sea. (TE) Walker, Ten. (TE)	<b>78</b> 77 75 75 75 73 <b>73</b> 72 70 69 69 69 69 69 69 69 69 69 69 65 65 65	816 1007 997 833 616 883 804 1017 895 799 1059 967 673 1002 847 584 964 888 686 945 923 800	<b>10.5</b> 13.1 13.3 11.1 8.2 12.1 <b>11.0</b> 14.1 12.4 15.3 14.0 9.8 14.7 12.6 8.7 14.6 13.5 13.5 14.5 14.5 14.5 14.2 12.3	30 54 66t 47 32 42 54 95t 51t 71t 35 66 55t 35t 54t 33 60 42 47	<b>4</b> 12 5 2 6 <b>3</b> 4 4 5 7 5 3 5 7 8 4 4 6 9 6 7 7 8 4 4 5 7 8 4 4 5 7 7 8 4 4 5 7 7 8 8 7 8 7 8 8 7 8 8 8 7 8 8 7 8 8 8 8 7 8 8 8 7 8 8 8 7 8 8 8 7 8 8 8 8 8 8 8 7 8 8 8 8 8 8 8 8 8 8 8 8 8
24t) 27) 28t) 28t) 28t) 28t) 31t) 31t) 33t) 36t) 36t) 36t) 36t) 36t) 36t) 40t) 42t) 42t) 42t) 45t) 45t) 45t)	Ertz, Phi. (TE) Pryor, Cle. Adams, G.B. Beasley, Dal. Bell, Pit. (RB) A. Robinson, Jac. Matthews, Phi. Wallace, Bal. Snead, N.O. S. Smith, Bal. Ty. Williams, S.D. Thielen, Min. Witten, Dal. (TE) Britt, L.A. Crowder, Was. Boldin, Det. Green, Cin. Meredith, Chi. Reed, Was. (TE) Matthews, Ten. Graham, Sea. (TE) Walker, Ten. (TE) *Shepard, NY-G	<b>78</b> 77 75 75 75 73 <b>73</b> 72 70 69 69 69 69 69 69 69 69 69 65 65 65 65	816 1007 997 833 616 883 804 1017 895 799 1059 967 673 1002 847 584 964 888 684 888 684 945 923 800 683	$\begin{array}{c} \textbf{10.5} \\ \textbf{13.1} \\ \textbf{13.3} \\ \textbf{11.1} \\ \textbf{8.2} \\ \textbf{12.1} \\ \textbf{11.0} \\ \textbf{14.4} \\ \textbf{12.4} \\ \textbf{11.4} \\ \textbf{15.3} \\ \textbf{14.0} \\ \textbf{9.8} \\ \textbf{14.7} \\ \textbf{12.6} \\ \textbf{8.7} \\ \textbf{14.6} \\ \textbf{13.54} \\ \textbf{10.5} \\ \textbf{14.2} \\ \textbf{12.3} \\ \textbf{10.5} \end{array}$	30 54 66t 47 32 42 54 95t 51t 71t 35 66 55t 35t 54t 50t 360 42 47 32t	<b>4</b> 4 12 5 2 6 <b>3</b> 4 4 5 7 5 3 5 7 8 4 4 6 9 6 7 8
24t) 27) 28t) 28t) 28t) 31t) 33t) 33t) 36t) 36t) 36t) 36t) 36t) 40t) 42t) 42t) 42t) 42t) 45t) 45t) 45t) 49t)	Ertz, Phi. (TE) Pryor, Cle. Adams, G.B. Beasley, Dal. Bell, Pit. (RB) A. Robinson, Jac. Matthews, Phi. Wallace, Bal. Snead, N.O. S. Smith, Bal. Ty. Williams, S.D. Thielen, Min. Witten, Dal. (TE) Britt, L.A. Crowder, Was. Boldin, Det. Green, Cin. Meredith, Chi. Reed, Was. (TE) Matthews, Ten. Graham, Sea. (TE) Walker, Ten. (TE)	<b>78</b> 77 75 75 75 73 <b>73</b> 72 70 69 69 69 69 69 69 69 69 69 69 65 65 65	816 1007 997 833 616 883 804 1017 895 799 1059 967 673 1002 847 584 964 888 686 945 923 800 683 862	<b>10.5</b> 13.1 13.3 11.1 8.2 12.1 <b>11.0</b> 14.1 12.4 15.3 14.0 9.8 14.7 12.6 8.7 14.6 13.5 13.5 14.5 14.5 14.5 14.2 12.3	30 54 66t 47 32 42 54 95t 51t 71t 35 66 55t 35t 54t 50t 33 60 42 47 32t 86t	<b>4</b> 12 5 2 6 <b>3</b> 4 4 5 7 5 3 5 7 8 4 4 6 9 6 7 7 8 4 4 5 7 8 4 4 5 7 7 8 4 4 5 7 7 8 8 7 8 7 8 8 7 8 8 8 7 8 8 7 8 8 8 8 7 8 8 8 7 8 8 8 7 8 8 8 7 8 8 8 8 8 8 8 7 8 8 8 8 8 8 8 8 8 8 8 8 8

### NFL / RECEIVING YARDAGE LEADERS

	RECEIVING IARDAGE LEADERS					
	Player, Team	Yards				
	Hilton, Ind.			15.9	63t	6
2)	J. Jones, Atl.			17.0	75t	6
3)	Beckham, NY-G			13.5		
4)	Evans, T.B.	1321	96	13.8	45t	12
5)	Brown, Pit.	1284	106	12.1	51	12
6)	Nelson, G.B.	1257	97	13.0	60	14
7)	Cooks, N.O.	1173	78	15.0	98t	8
8)	Cooper, Oak.			13.9	64t	
9)	*Thomas, N.O.	1137	92	12.4	46	9
10)	Landry, Mia.	1136	94	12.1	71	4
11)	Baldwin, Sea.	1128	94	12.0	59	7
12)	Kelce, K.C. (TE)	1125	85	13.2	80t	4
13)	Edelman, N.E.	1106	98	11.3	77t	3
14)	Thomas, Den.	1083	90	12.0	55t	5
15)	Tate, Det.	1077	91	11.8	67	4
16)	Olsen, Car. (TE)	1073	80	13.4	78t	3
17)	Ty. Williams, S.D.			15.3	51t	7
18)	Garcon, Was.	1041	79	13.2	70t	3
19)	Sanders, Den.	1032	79	13.1	64	5
20)	Fitzgerald, Ariz	1023	107	9.6	32	б
21)	Wallace, Bal.	1017	72	14.1	95t	4
22)	Pryor, Cle.	1007	77	13.1	54	4
23)	D. Jackson, Was.	1005	56	17.9	80t	4
24)	Crabtree, Oak.	1003	89	11.3	56	8
25)	Britt, L.A.	1002	68	14.7	66	5
26)	Adams, G.B.	997	75	13.3	66t	12
27)	Thielen, Min.	967	69	14.0	71t	5
28)	Green, Cin.	964	66	14.6	54t	4
29)	Hopkins, Hou.	954	78	12.2	51	4
30)	Matthews, Ten.	945	65	14.5	60	9
31)	Benjamin, Car.	941	63	14.9	50	7
32)	M. Jones, Det.	930	55	16.9	73t	4
33)	Graham, Sea. (TE)	923	65	14.2	42	6
34)	Diggs, Min.	903	84	10.8	46	3
35)	Snead, N.O.	895	72	12.4	49	4
36)	Meredith, Chi.	888	66	13.5	50t	4
37)	A. Robinson, Jac.	883	73	12.1	42	6
38)	D. Johnson, Ariz (RB)	879	80	11.0	58	4
39)	LaFell, Cin.	862	64	13.5	86t	б
40)	Enunwa, NY-J	857	58	14.8	69t	4
41)	Lee, Jac.	851	63	13.5	51	3
42)	Crowder, Was.	847	67	12.6	55t	7
43)	Rudolph, Min. (TE)	840	83	10.1	44	7
44)	Beasley, Dal.	833	75	11.1	47	5
45)		821	52	15.8	54	
46)	Ertz, Phi. (TE)			10.5	30	4
	Inman, S.D.			14.0		4
	Matthews, Phi.	804	73	11.0	54	3
	Walker, Ten. (TE)	800	65	12.3	47	7
50)	S. Smith, Bal.	799	70	11.4	52t	5

### NFL / THIRD-DOWN RECEIVING LEADERS

NFL	/ THIRD-DOWN RECEIVING	LEADERS				
Rank	Player, Team	Rec	Yards	Avg L	ong T	D
1)	Pitta, Bal. (TE)	29	275	9.5	30	1
2t)	Edelman, N.E.	28	431	15.4	77t	2
2t)	Evans, T.B.	28	392	14.0	39	3
2t)	Hopkins, Hou.	28	300	10.7	24	0
2t)	Rudolph, Min. (TE)	28	213	7.6	22	3
6)	D. Johnson, Ariz (RB)	27	265	9.8	24	2
7t)	Landry, Mia.	26	335	12.9	71	0
7t)	Britt, L.A.	26	260	10.0	34	1
	Thomas, Den.	25	347	13.9	55t	4
	Beasley, Dal.	25	295	11.8	33	2
9t)		25	292	11.7	29	0
	Beckham, NY-G	25	279		27	2
	Crabtree, Oak.	24	356	14.8	56	3
	Walker, Ten. (TE)	24	333		47	3
	Hilton, Ind.	24	308		31	1
	Fitzgerald, Ariz	24	202			1
	Cooper, Oak.	23	364			1
	Tate, Det.	23	341	14.8		2
	Ty. Williams, S.D.	23	280		44t	2
	A. Robinson, Jac.	23	224	9.7	19	1
	Boldin, Det.	23	211	9.2	29	1
	Crowder, Was.	22	351	16.0	55t	4
	Baldwin, Sea.	22	301	13.7	59	3
	Reed, Was. (TE)	22	300		33	1
	Cobb, G.B.	22	280			1
	Kelce, K.C. (TE)	22	258	11.7	28	0
	D. Johnson, Cle. (RB)	22	228		28	0
	*Boyd, Cin.	22	228	9.8	20	1
		22	160	9.8 7.3	22	1
	Powell, NY-J (RB)	22	251	12.0	32	
	*Shepard, NY-G	21	291	14.6	32 29	3 2
	Thielen, Min.	20				2
	Gates, S.D. (TE)	19	218		23 60	1 5
	Nelson, G.B.	19 19				
	Matthews, Phi. Brate, T.B. (TE)	19	<b>248</b> 224		22	<b>1</b> 1
	Olsen, Car. (TE)	19	224		22 34	2
	Diggs, Min.	19	190	10.0	33	2
	Wallace, Bal.	19	290		55 66t	1
		18	290		32	3
	Brown, Pit.	18	195	14.9	32 25	2
	S. Smith, Bal.			10.8		
	J. White, N.E. (RB)	18	192	10.7	61	1
	Barnidge, Cle. (TE)	18	183	10.2	17	1
	Witten, Dal. (TE)	18	152	8.4		0
	Benjamin, Car.	17	293	17.2	44t	1
	Garcon, Was.	17	289	17.0	49	0
	Matthews, Ten.	17	289		50	4
	Pryor, Cle.	17	234		36	1
	*Thomas, N.O.	17	224		35	1
	B. Marshall, NY-J	17	214		41	0
	Sanu, Atl.	17	187	11.0	22	0
	Murray, Ten. (RB)	17	176			1
44t)	Austin, L.A.	17	167	9.8	43t	3

### NFL / LEADING SCORERS, NONKICKERS

NFL,	/ LEADING SCORERS, NONKICKER	5					
	Player, Team		Rush	Rec	Ret	X2	Pts
1)	D. Johnson, Ariz (RB)	20	16	4	0	1	122
2)	Blount, N.E. (RB)	18	18	0	0	0	108
3)	*Elliott, Dal. (RB)	16	15	1	0	0	96
4)	McCoy, Buf. (RB)	14	13	1	0	1	86
5)	Nelson, G.B. (WR)	14	0	14	0	0	84
6)	Freeman, Atl. (RB)	13	11	2	0	0	78
7)	Evans, T.B. (WR)	12	0	12	0	2	76
8)	Adams, G.B. (WR)	12	0	12	0	1	74
9t)	Brown, Pit. (WR)	12	0	12	0	0	72
9t)	Gordon, S.D. (RB)	12	10	2	0	0	72
9t)	*Hill, K.C. (WR)	12	3	6	3	0	72
9t)	Murray, Ten. (RB)	12	9	3	0	0	72
9t)	Murray, Oak. (RB)	12	12	0	0	0	72
14)	Coleman, Atl. (RB)	11	8	3	0	0	66
15)	Ingram, N.O. (RB)	10	6	4	0	2	64
16)	Beckham, NY-G (WR)	10	0	10	0	0	60
<b>17)</b>	Mathews, Phi. (RB) Bell, Pit. (RB)	<b>9</b> 9	<b>8</b> 7	<b>1</b> 2	<b>0</b>	<b>2</b> 1	<b>58</b> 56
	Hyde, S.F. (RB)	9	6	∠ 3	0	1	50 56
	-	9	8	1	0	0	50 54
	Gillislee, Buf. (RB) Hill, Cin. (RB)	9	o 9	1 0	0	0	54 54
	Matthews, Ten. (WR)	9	0	9	0	0	54
	Stewart, Car. (RB)	9	9	0	0	0	54
		9	9	9	0	0	54 54
	Stills, Mia. (WR) *Thomas, N.O. (WR)	9	0	9	0	0	54 54
26)	Crabtree, Oak. (WR)	8	0	8	0	1	50
	Ajayi, Mia. (RB)	8	8	0	0	0	48
	Boldin, Det. (WR)	8	0	8	0	0	48
	Brate, T.B. (TE)	8	0	8	0	0	48
	Bryant, Dal. (WR)	8	0	8	0	0	48
	Cooks, N.O. (WR)	8	0	8	0	0	48
	Crowder, Was. (WR)	8	0	7	1	0	48
	Forte, NY-J (RB)	8	7	1	0	0	48
	Gore, Ind. (RB)	8	4	4	0	0	48
	*Henry, S.D. (TE)	8	0	8	0	0	48
	Michael, SeaG.B. (RB)	8	7	1	0	0	48
	*Shepard, NY-G (WR)	8	0	8	0	0	48
	Turbin, Ind. (RB)	8	7	1	0	0	48
	Baldwin, Sea. (WR)	7	0	7	0	0	42
	Benjamin, Car. (WR)	7	0	7	0	0	42
	Bennett, N.E. (TE)	7	0	7	0	0	42
	Crowell, Cle. (RB)	7	7	0	0	0	42
	Gabriel, Atl. (WR)	7	1	6	0	0	42
	Gates, S.D. (TE)	7	0	7	0	0	42
	*Howard, Chi. (RB)	7	б	1	0	0	42
	*Kelley, Was. (RB)	7	6	1	0	0	42
	Moncrief, Ind. (WR)	7	0	7	0	0	42
	Nelson, Ariz (WR)	7	1	б	0	0	42
	Rudolph, Min. (TE)	7	0	7	0	0	42
	Walker, Ten. (TE)	7	0	7	0	0	42
	Ty. Williams, S.D. (WR)	7	0	7	0	0	42

WEEK	17	1	THROUGH	SUNDAY,	JANUARY	1,	2017

NFT.	/ LEADING SCORERS, KICKERS		<u> </u>			
	Player, Team	PAT	FG	Pct	Long	Pts
1)			34/37		-	
,	Tucker, Bal.		38/39			
	Hopkins, Was.		34/42			138
4)			35/41			135
	*Lutz, N.O.		28/34			133
6)	Santos, K.C.		31/35			129
	Hauschka, Sea.		33/37	.892	53	128
	Bailey, Dal.		27/32		56	127
	Gostkowski, N.E.		27/32	.844	53	127
8t)	Novak, Hou.	22/25	35/41	.854	53	127
11)	Vinatieri, Ind.	44/44	27/31	.871	54	125
12t)	Janikowski, Oak.	37/39	29/35	.829	56	124
12t)	Prater, Det.	31/33	31/36	.861	58	124
14)	Crosby, G.B.	44/47	26/30	.867	53	122
15)	Gano, Car.		30/38			121
16)	Lambo, S.D.	42/46	26/32	.813	47	120
17)	McManus, Den.	32/33	29/34	.853	55	119
18)	Myers, Jac.	29/32	27/34	.794	56	110
19)	Catanzaro, Ariz	43/47	21/28	.750	60	106
20t)	Folk, NY-J	24/26	27/31	.871	51	105
20t)	Succop, Ten.	39/41	22/24	.917	53	105
22)	Boswell, Pit.	36/36	21/25	.840	49	99
23)	*Aguayo, T.B.	32/34	22/31	.710	43	98
24)	Carpenter, Buf.		19/25	.760	54	97
25)	Nugent, Cin.	23/29	23/29	.793	4/	92
26)	Franks, Mia.	41/42	16/21	.762	55	89
,	Dawson, S.F.	33/34	18/21	.857	53	87
28)	Barth, Chi.	31/32	18/23	.783	54	85
29t)	Parkey, Cle.		20/25			
29t)	Zuerlein, L.A.	23/23	19/22	.864	54	80
31)	Forbath, Min.	11/14	15/15	1.000	51	56
32)	Walsh, Min.	15/19	12/16	.750	50	51
33)	Gould, NY-G	20/23	10/10	1.000	47	50
,	J. Brown, NY-G		11/12			
	Bullock, NY-G-PitCin.		8/9			
36)	Murray, Cle.	3/4	1/ 2	.500	35	6

### NFL / TOUCHBACKS ON KICKOFFS

	Player, Team	ΤB
	Lambo, S.D.	67
2t)	Bosher, Atl.	65
2t)	Hopkins, Was.	65
4)	Gano, Car.	63
	Myers, Jac.	60
	Succop, Ten.	58
7)	Bailey, Dal.	57
8)	Hauschka, Sea.	54
9t)	*Aguayo, T.B.	52
	Catanzaro, Ariz	52
9t)	Gostkowski, N.E. Martin, Det.	52
		52
9t)	Tucker, Bal.	52
14)	McManus, Den.	51
	Boswell, Pit.	49
	*Lutz, N.O.	49
	McAfee, Ind.	49
18)	Santos, K.C.	48
19t)	Crosby, G.B.	46
	Sturgis, Phi.	46
	Franks, Mia.	43
21t)	Janikowski, Oak.	43
,	Folk, NY-J	39
	Zuerlein, L.A.	36
25)	Parkey, Cle.	34
26t)	Carpenter, Buf.	28
	Nugent, Cin.	28
	Barth, Chi.	26
	Novak, Hou.	23
30)	Pinion, S.F.	20
	Forbath, Min.	19
,	Gould, NY-G	19
	Walsh, Min.	19
	J. Brown, NY-G	15
35)	Bullock, NY-G-PitCin.	14
	Gay, Buf.	7
	*Wile, AtlAriz	7
	Dawson, S.F.	4
	Murray, Cle.	4
	Prater, Det.	1
10)	italei, Det.	т

### NFL / MOST YARDS FROM SCRIMMAGE

NEL /	FL / MOSI IARDS FROM SCRIMMAGE		Total		Rushing		Receiving			
Rank	Player, Team	Vards	Att+Rec	Ava		-			-	vq
1)	D. Johnson, Ariz (RB)	2118	373	-	1239		4.2	879	80 11	-
2)	*Elliott, Dal. (RB)	1994	354		1631		5.1	363	32 11	
3)	Bell, Pit. (RB)	1884		5.6	1268		4.9	616		.2
4)	Murray, Ten. (RB)	1664			1287		4.4	377		.1
5)	McCoy, Buf. (RB)	1623			1267		5.4	356		.1
6)	*Howard, Chi. (RB)	1611	281	5.7	1313		5.2	298	29 10	
7)	Freeman, Atl. (RB)	1541	281		1079		4.8	462		.6
8)	Hilton, Ind. (WR)	1448		15.9	0	0		1448	91 15	
9)	Ajayi, Mia. (RB)	1423	287	5.0	1272	-	4.9	151		.6
10)	Gordon, S.D. (RB)	1416	295	4.8		254	3.9	419	41 10	
11)	J. Jones, Atl. (WR)	1409		17.0	0	0		1409	83 17	
12)	Beckham, NY-G (WR)	1376		13.5	9	1	9.0		101 13	
13)	Ware, K.C. (RB)	1368	247	5.5		214	4.3	447	33 13	
14)	Ingram, N.O. (RB)	1362	251	5.4	1043		5.1	319		.9
15)	Evans, T.B. (WR)	1321		13.8	0	0		1321	96 13	
16)	Gore, Ind. (RB)	1302	301	4.3	1025		3.9	277		.3
17)	Brown, Pit. (WR)	1293		11.9	9	3	3.0		106 12	
18)	Crowell, Cle. (RB)	1271	238	5.3		198	4.8	319		.0
19)	L. Miller, Hou. (RB)	1261	299		1073		4.0	188		.1
20)	Nelson, G.B. (WR)	1257		13.0	0	200		1257	97 13	
21)	Gurley, L.A. (RB)	1212	321	3.8		278	3.2	327	43 7	
22)	Cooks, N.O. (WR)	1203		14.3	30	6	5.0	1173	78 15	
23)	Blount, N.E. (RB)	1199		3.9	1161		3.9	38		.4
24)	Edelman, N.E. (WR)	1163		10.6	57		4.8	1106	98 11	
,	Cooper, Oak. (WR)	1153		13.7	0	1	0.0	1153	83 13	
	Landry, Mia. (WR)	1153		11.6	17	5	3.4		94 12	
27)	Hyde, S.F. (RB)	1151	244	4.7		217	4.6	163		.0
28)	*Thomas, N.O. (WR)	1137		12.4	0	0		1137	92 12	
29)	Baldwin, Sea. (WR)	1130		11.6	2	3	0.7	1128	94 12	
30)	Kelce, K.C. (TE)	1120		13.0	-5		-5.0	1125	85 13	
31)	Powell, NY-J (RB)	1110	189	5.9		131	5.5	388		.7
32)	Thomas, Den. (WR)	1083		12.0	0	0		1083	90 12	
33)	Tate, Det. (WR)	1081		10.7	4	10	0.4	1077	91 11	
34)	Forte, NY-J (RB)	1076	248	4.3		218	3.7	263		.8
35)	Olsen, Car. (TE)	1073		13.4	0	0		1073	80 13	
36)	Ty. Williams, S.D. (WR)	1059		15.3	0	0		1059	69 15	
37)	Murray, Oak. (RB)	1052	228	4.6		195	4.0	264		.0
38)	Wallace, Bal. (WR)	1048		13.6	31	5	6.2	1017	72 14	
39)	Garcon, Was. (WR)	1041		13.2	0	0		1041	79 13	
40)	Sanders, Den. (WR)	1036		13.0	4	1	4.0	1032	79 13	
,	Fitzgerald, Ariz (WR)	1028	109	9.4	5	2	2.5	1023		.6
	Pryor, Cle. (WR)	1028		12.1	21	8	2.6	1007	77 13	
43)	Hill, Cin. (RB)	1013	243	4.2		222	3.8	174		.3
44)	West, Bal. (RB)	1010	227			193	4.0	236		.9
45)	D. Jackson, Was. (WR)	1005		17.9	0	0		1005	56 17	
46)	Crabtree, Oak. (WR)	1003		11.3	0	0			89 11	
47)	Britt, L.A. (WR)	1002		14.7	0	0		1002	68 14	
48)	Adams, G.B. (WR)	997		13.3	0	0		997	75 13	
49)	Thielen, Min. (WR)	982		13.8	15	2	7.5	967	69 14	
50)	Green, Cin. (WR)	964		14.6	0	0		964	66 14	
33,		201	00		0	0		201	~~ <u>-</u> 1	

NFL /	LEADERS IN FIRST DOWNS			
	Player, Team	Rush	Rec	Tot
1)	D. Johnson, Ariz (RB)	72	42	114
2)	*Elliott, Dal. (RB)	91		102
3)	Bell, Pit. (RB)	69		
	Murray, Ten. (RB)	64	20	84
5)	Freeman, Atl. (RB)	61		83
6t)	Gordon, S.D. (RB) *Howard, Chi. (RB)	61		82
		70		82
,	Evans, T.B. (WR)	0		81
	McCoy, Buf. (RB)	55	18	73
	Ajayi, Mia. (RB)	60		68
	Blount, N.E. (RB)	67	1	68
	Ingram, N.O. (RB)	49		67
	Powell, NY-J (RB)	45		67
	Hilton, Ind. (WR)	0	66	66
	Beckham, NY-G (WR)	0		65
	Brown, Pit. (WR)	1		65
	Gore, Ind. (RB)	50		
	J. Jones, Atl. (WR)	0		
	Ware, K.C. (RB)	47		64
	Gurley, L.A. (RB)	48		63
	Murray, Oak. (RB)	52		63
	Nelson, G.B. (WR)	0		62
	*Thomas, N.O. (WR)	0		
	L. Miller, Hou. (RB)	52		61
	Crowell, Cle. (RB)	45		
	Fitzgerald, Ariz (WR)	0	59	59
	Edelman, N.E. (WR)	3		58
	Crabtree, Oak. (WR)	0 0		56 56
	Hopkins, Hou. (WR)			
	Hyde, S.F. (RB)	48 0		55 55
	Kelce, K.C. (TE)	0		55 54
	Olsen, Car. (TE) Landry, Mia. (WR)	1		
	Baldwin, Sea. (WR)	1 0		
	Garcon, Was. (WR)	0		
	Beasley, Dal. (WR)	0	51	51
	A. Robinson, Jac. (WR)	0	51	51
	Snead, N.O. (WR)	0	51	51
	Benjamin, Car. (WR)	0	50	50
	Pryor, Cle. (WR)	2		50
	Rudolph, Min. (TE)	0	50	50
39t)		0	50	50
,	Thomas, Den. (WR)	0	50	50
	Diggs, Min. (WR)	1		48
	Hill, Cin. (RB)	42		48
	Stewart, Car. (RB)	47	1	48
	Ty. Williams, S.D. (WR)	0		48
	Britt, L.A. (WR)	0		47
	Cooper, Oak. (WR)	0		47
	Tate, Det. (WR)	1		47

### NFL / LEADING PUNTERS

										Opp	Ret	In	Net
Rank	Player, Team	No	Yards	Lg	Avg	ΤВ	Blk	Dwn	OB	Ret	Yds	20	Avg
1)	McAfee, Ind.	55	2711	74	49.3	9	1	5	7	17	139	19	42.7
2)	King, Oak.	81	3937	72	48.6	9	0	13	11	33	405	34	41.4
3)	Martin, Det.	62	3010	63	48.5	3	0	7	3	35	210	23	44.2
4)	Morstead, N.O.	57	2751	66	48.3	5	0	8	8	29	237	22	42.4
5)	Hekker, L.A.	98	4680	78	47.8	1	0	11	11	35	152	51	46.0
б)	Lechler, Hou.	72	3423	62	47.5	3	0	3	5	48	477	30	40.1
7)	Bosher, Atl.	44	2060	68	46.8	1	0	5	1	21	209	21	41.6
8)	Nortman, Jac.	77	3589	78	46.6	8	0	14	5	31	389	27	39.5
9)	Huber, Cin.	78	3613	72	46.3	8	0	8	4	38	369	23	39.5
10)	*Kaser, S.D.	59	2731	69	46.3	5	0	6	5	33	282	18	39.8
11)	Wing, NY-G	93	4297	63	46.2	8	0	20	12	37	330	28	40.9
12)	Anger, T.B.	70	3215	59	45.9	5	0	9	3	24	128	37	42.7
13)	C. Jones, Dal.	58	2661	66	45.9	4	1	5	10	22	192	25	40.5
14)	D. Jones, Phi.	63	2888	72	45.8	6	0	11	6	25	202	21	40.7
15)	Koch, Bal.	80	3665	68	45.8	5	0	10	18	33	375	37	39.9
16)	*Dixon, Den.	89	4068	68	45.7	6	0	12	6	40	271	28	41.3
17)	Berry, Pit.	68	3100	64	45.6	3	1	9	11	28	269		40.2
18)	Colquitt, Cle.	83	3761	65	45.3	2	0	9	4	45	376	22	40.3
19)	Colquitt, K.C.	76	3427	64	45.1	9	0	б	4	30	157	38	40.7
20)	Way, Was.	49	2209	61	45.1	4	0	4	7	27	222	15	38.9
21)	Allen, N.E.	72	3217	57	44.7	5	0	14	7	27	134	23	41.4
22)	Darr, Mia.	90	3991	66	44.3	5	0	15	7	37	300	32	39.9
23)	Kern, Ten.	77	3402	71	44.2	4	0	б	4	36	347	32	38.6
24)	O'Donnell, Chi.	68	2994	67	44.0	5	0	5	5	22	282	24	38.4
25)	Ryan, Sea.	71	3126	64	44.0	3	1	11	7	28	236	26	39.3
26)	Pinion, S.F.	100	4402	65	44.0	4	0	11	4	40	345	28	39.8
27)	Schum, G.B.	56	2420	65	43.2	4	0	7	11	16	151	19	39.1
28)	*Edwards, NY-J	75	3236	59	43.1	4	1	8	6	35	319	24	37.3
29)	Locke, Min.	74	3155	72	42.6	3	0	14	3	26	209	34	39.0
30)	Schmidt, Buf.	75	3183	58	42.4	3	0	7	18	39	262	20	38.1

NFL	/ LEADING PUNTERS, NET	AVER	AGE										
										Opp	Ret	In	Net
Rank	Player, Team	No	Yards	Lg	Avg	ΤВ	Blk	Dwn	OB	Ret	Yds	20	Avg
1)	Hekker, L.A.	98	4680	78	47.8	1	0	11	11	35	152	51	46.0
2)	Martin, Det.	62	3010	63	48.5	3	0	7	3	35	210	23	44.2
3)	McAfee, Ind.	55	2711	74	49.3	9	1	5	7	17	139	19	42.7
4)	Anger, T.B.	70	3215	59	45.9	5	0	9	3	24	128	37	42.7
5)	Morstead, N.O.	57	2751	66	48.3	5	0	8	8	29	237	22	42.4
6)	Bosher, Atl.	44	2060	68	46.8	1	0	5	1	21	209	21	41.6
7)	Allen, N.E.	72	3217	57	44.7	5	0	14	7	27	134	23	41.4
8)	King, Oak.	81	3937	72	48.6	9	0	13	11	33	405	34	41.4
9)	*Dixon, Den.	89	4068	68	45.7	б	0	12	б	40	271	28	41.3
10)	Wing, NY-G	93	4297	63	46.2	8	0	20	12	37	330	28	40.9
11)	D. Jones, Phi.	63	2888	72	45.8	6	0	11	6	25	202	21	40.7
12)	Colquitt, K.C.	76	3427	64	45.1	9	0	б	4	30	157	38	40.7
13)	C. Jones, Dal.	58	2661	66	45.9	4	1	5	10	22	192	25	40.5
14)	Colquitt, Cle.	83	3761	65	45.3	2	0	9	4	45	376	22	40.3
15)	Berry, Pit.	68	3100	64	45.6	3	1	9	11	28	269	25	40.2
16)	Lechler, Hou.	72	3423	62	47.5	3	0	3	5	48	477	30	40.1
17)	Darr, Mia.	90	3991	66	44.3	5	0	15	7	37	300	32	39.9
18)	Koch, Bal.	80	3665	68	45.8	5	0	10	18	33	375	37	39.9
19)	*Kaser, S.D.	59	2731	69	46.3	5	0	6	5	33	282	18	39.8
20)	Pinion, S.F.	100	4402	65	44.0	4	0	11	4	40	345	28	39.8
21)	Huber, Cin.	78	3613	72	46.3	8	0	8	4	38	369	23	39.5
22)	Nortman, Jac.	77	3589	78	46.6	8	0	14	5	31	389	27	39.5
23)	Ryan, Sea.	71	3126	64	44.0	3	1	11	7	28	236	26	39.3
24)	Schum, G.B.	56	2420	65	43.2	4	0	7	11	16	151	19	39.1
25)	Locke, Min.	74	3155	72	42.6	3	0	14	3	26	209	34	39.0
26)	Way, Was.	49	2209	61	45.1	4	0	4	7	27	222	15	38.9
27)	Kern, Ten.	77	3402	71	44.2	4	0	б	4	36	347	32	38.6
28)	O'Donnell, Chi.	68	2994	67	44.0	5	0	5	5	22	282	24	38.4
29)	Schmidt, Buf.	75	3183	58	42.4	3	0	7	18	39	262	20	38.1
30)	*Edwards, NY-J	75	3236	59	43.1	4	1	8	6	35	319	24	37.3

NFL	/ PUNT RETURN LEADERS						
Rank	Player, Team	Ret	FC	Yards	Avg	Long	TD
1)	*Hill, K.C.	39	8	592	15.2	95t	2
2)	Sherels, Min.	21	17	292	13.9	79t	2
3)	Roberts, Det.	20	16	246	12.3	85t	2
4)	Crowder, Was.	27	15	328	12.1	85t	1
5)	Tate, Buf.	26	14	301	11.6	43	0
6)	Weems, Atl.	24	21	273	11.4	73	0
7)	Humphries, T.B.	24	22	237	9.9	25	0
8)	*Ervin, Hou.	27	23	261	9.7	57	0
9)	*Richard, Oak.	34	5	306	9.0	47	0
10)	Lockett, Sea.	29	22	243	8.4	62	0
11)	Austin, L.A.	44	16	364	8.3	47	0
12)	*Grant, Mia.	20	3	165	8.3	74t	1
13)	Norwood, Den.	25	15	204	8.2	17	0
14)	Mariani, Ten.	29	22	235	8.1	18	0
15)	Whitehead, Dal.	25	б	195	7.8	39	0
16)	Kerley, S.F.	21	36	158	7.5	26	0
17)	Hester, Bal.	25	15	180	7.2	28	0
18)	Ginn, Car.	29	24	202	7.0	19	0
19)	*Erickson, Cin.	28	19	195	7.0	24	0
20)	Greene, Jac.	21	5	131	6.2	42	0
21)	Harris, NY-G	29	10	170	5.9	17	0

## NFL / KICKOFF RETURN LEADERS

NEL	/ KICKOFF REIURN LEADERS						
Rank	Player, Team	Ret	Yards	Avg	Long	TD	
1)	Patterson, Min.	25	792	31.7	104t	1	
2)	*Erickson, Cin.	29	810	27.9	84	0	
3)	Cunningham, L.A.	22	599	27.2	61	0	
4)	Lockett, Sea.	23	606	26.3	46	0	
5)	Harris, NY-G	22	533	24.2	46	0	
6)	Thompson, Chi.	35	804	23.0	64	0	
7)	Tate, Buf.	29	662	22.8	45	0	
8)	Roberts, Det.	33	747	22.6	42	0	
9)	Shepherd, PhiS.F.	21	456	21.7	41	0	
10)	Mariani, Ten.	26	560	21.5	37	0	

### NFL / LEADERS IN INTERCEPTIONS

MPD /	BEADERS IN INTERCEPTIONS					
Rank	Player, Team	Int	Yards	Avg	Long	TD
1)	Hayward, S.D.	7	102	14.6	31	1
2t)	Peters, K.C.	6	63	10.5		0
2t)	Demps, Hou.	6	54			0
			04	9.0	19	
2t)	Rodgers-Cromartie, NY-G	б		4.7		0
5t)	Gilmore, Buf.	5	135	27.0	49	0
5t)	Rhodes, Min.	5	133	26.6	100t	1
5t)	Clinton-Dix, G.B.	5	75	15.0	27	0
5t)	Nelson, Oak.	5	74	14.8	40	0
	Collins, NY-G	5		14.4		1
,	Hicks, Phi.	5		8.2		0
	Berry, K.C.	4		24.5		2
	Cooper, Ariz	4		23.8		1
11t)	Weddle, Bal.	4		23.0	53	0
11t)	Coleman, Car.	4	57	14.3	37	1
11t)	Mosley, Bal.	4	40	10.0	28	0
	Grimes, T.B.	4	37	9.3	31t	1
	Sherman, Sea.	4	37			0
	Butler, N.E.	4	28		21	0
	Tandy, T.B.	4	28		28	0
11t)	Lippett, Mia.	4	0	0.0	0	0
21t)	*D. Jones, Atl.	3	165	55.0	90t	2
21t)	Jenkins, Phi.	3	98	32.7	64t	2
	*Boddy-Calhoun, Cle.	3		31.3		1
	Randall, G.B.	3		30.3		0
	Talib, Den.	3		28.7		1
	Sorensen, K.C.	3		16.0		1
21t)	Taylor, Cle.	3	43	14.3	29	0
21t)	Norman, Was.	3	38	12.7	35	0
21t)	Stewart, Den.	3	36	12.0	25	0
	Davis, Car.	3		11.7		0
	Breeland, Was.	3		10.7		0
	Peterson, Ariz	3	27		25	0
		3				
	Jenkins, NY-G		26			0
	Orr, Bal.	3	23			0
21t)	Iloka, Cin.	3	21	7.0	21	0
21t)	Kirkpatrick, Cin.	3	21	7.0	21	0
21t)	Butler, Ind.	3	19	6.3	19	0
	S. Williams, Cin.	3	14			0
	*Burns, Pit.	3	13		9	0
	Swearinger, Ariz	3	13			0
21t)	Hyde, G.B.	3	11	3.7	11	0
21t)	Haden, Cle.	3	9		9	0
21t)	McLeod, Phi.	3	5	1.7	5	0
	Waynes, Min.	3	4	1.3	4	0
	Cox, Ten.	3	3		3	0
	Shazier, Pit.	3	0		0	0
ப்பட்)	DIGALCE, FIC.	5	0	0.0	U	0

NFL	/ LEADERS IN SACKS	
Rank	Player, Team	Sacks
1)	Beasley, Atl. (LB)	15.5
2)	Miller, Den. (LB)	13.5
3t)	Alexander, Buf. (LB)	12.5
3t)	M. Golden, Ariz (LB)	12.5
3t)	Hunter, Min. (DE)	12.5
6t)	Avril, Sea. (DE)	11.5
6t)	Wake, Mia. (DE)	11.5
8t)	Jones, Ariz (LB)	11.0
8t)	Kerrigan, Was. (LB)	11.0
8t)	Mack, Oak. (DE)	11.0
8t)	Perry, G.B. (LB)	11.0
8t)	Walden, Ind. (LB)	11.0
	*Bosa, S.D. (DE)	10.5
12+)	Orakpo, Ten. (LB)	10.5
15t)	Clark, Sea. (DE)	10.0
15t)		10.0
	Ford, K.C. (LB)	9.5
17)	Addison, Car. (DE)	9.5
18t)	Atkins, Cin. (DT)	
18t)	Morgan, Ten. (LB)	9.0
	Murphy, Was. (DE)	9.0
21)	Vernon, NY-G (DE)	8.5
	Campbell, Ariz (DE)	8.0
	Donald, L.A. (DT)	8.0
	Dunlap, Cin. (DE)	8.0
	Griffen, Min. (DE)	8.0
	Hyder, Det. (DE)	8.0
	Ingram, S.D. (LB)	8.0
- /	*Ngakoue, Jac. (DE)	8.0
	Ray, Den. (LB)	8.0
	Suggs, Bal. (LB)	8.0
/	Jordan, N.O. (DE)	7.5
	Mercilus, Hou. (LB)	7.5
	Peppers, G.B. (LB)	7.5
31t)	Robison, Min. (DE)	7.5
31t)	Young, Chi. (LB)	7.5
36t)	Flowers, N.E. (DE)	7.0
	*Floyd, Chi. (LB)	7.0
36t)	Hicks, Chi. (DE)	7.0
36t)	Irvin, Oak. (LB)	7.0
36t)	McCoy, T.B. (DT)	7.0
36t)	Pierre-Paul, NY-G (DE)	7.0
	L. Williams, NY-J (DT)	7.0
	Ayers, T.B. (DE)	6.5
43t)	Cox, Phi. (DT)	6.5
	Fairley, N.O. (DT)	6.5
	Jackson, Jac. (DT)	6.5
47t)	Brooks, S.F. (LB)	6.0
	*Buckner, S.F. (DE)	6.0
47t)	Clowney, Hou. (DE)	6.0
47t)	Hughes, Buf. (LB) Mayowa, Dal. (DE)	6.0
		6.0
47t)	Short, Car. (DT)	6.0

NFL	/ FUMBLE RECOVERIES			
Rank	Player, Team	TotRec	OffRec	DefRec
1)	*Wentz, Phi.	7	7	0
2)	Palmer, Ariz	6	б	0
3)	Cousins, Was.	5	5	0
4t)	Alonso, Mia.	4	0	4
4t)	Brady, N.E.	4	4	0
4t)	Fitzpatrick, NY-J	4	4	0
4t)	*Howard, Chi.	4	4	0
4t)	Mercilus, Hou.	4	0	4
4t)	Roethlisberger, Pit.	4	4	0
4t)	Wilson, Sea.	4	4	0
11t)	Bradford, Min.	3	3	0
	Campbell, Ariz	3	0	3
	*Elliott, Dal.	3	3	0
,	*Erickson, Cin.	3	3	0
11t)	*Garnett, S.F.	3	3	0
11t)	*Grant, Mia.	3	3	0
11t)	Griffen, Min.	3	0	3
11t)	Hester, Bal.	3	3	0
11t)	Ivory, Jac.	3	3	0
11t)	Kaepernick, S.F.	3	3	0
	Keenum, L.A.	3	3	0
	Keo, DenN.O.	3	1	2
	Luck, Ind.	3	3	0
11t)	Mack, Oak.	3	0	3
11t)	Peters, K.C.	3	0	3
11t)	*Prescott, Dal.	3	3	0
11t)	Rivers, S.D.	3	3	0
11t)	Sorensen, K.C.	3	0	3
11t)	Sproles, Phi.	3	3	0
,	Tannehill, Mia.	3	3	0
11t)	Taylor, Buf.	3	3	0
11t)	*Thomas, N.O.	3	3	0
11t)	Watford, Ariz	3	3	0
11t)	Winston, T.B.	3	3	0

### NFL / OFFENSIVE FUMBLE RECOVERIES

	Player, Team		Yards	5	Long	
1)	*Wentz, Phi.	7	0	0.0	0	0
2)	Palmer, Ariz	6	0	0.0	0	0
3)	Cousins, Was.	5	0	0.0	0	0
4t)	Brady, N.E.	4	0	0.0	0	0
4t)	Fitzpatrick, NY-J	4	0	0.0	0	0
4t)	*Howard, Chi.	4	0	0.0	0	0
4t)	Roethlisberger, Pit.	4	0	0.0	0	0
4t)	Wilson, Sea.	4	0	0.0	0	0
9t)	*Thomas, N.O.	3	10	3.3	10	0
9t)	Bradford, Min.	3	0	0.0	0	0
9t)	*Elliott, Dal.	3	0	0.0	0	0
9t)	*Erickson, Cin.	3	0	0.0	0	0
9t)	*Garnett, S.F.	3	0	0.0	0	0
9t)	*Grant, Mia.	3	0	0.0	0	0
9t)	Hester, Bal.	3	0	0.0	0	0
9t)	Ivory, Jac.	3	0	0.0	0	0
9t)	Kaepernick, S.F.	3	0	0.0	0	0
9t)	Keenum, L.A.	3	0	0.0	0	0
9t)	*Prescott, Dal.	3	0	0.0	0	0
9t)	Rivers, S.D.	3	0	0.0	0	0
9t)	Sproles, Phi.	3	0	0.0	0	0
9t)	Tannehill, Mia.	3	0	0.0	0	0
9t)	Watford, Ariz	3	0	0.0	0	0
9t)	Winston, T.B.	3	0	0.0	0	0
9t)	Luck, Ind.	3	-1	-0.3	0	0
9t)	Taylor, Buf.	3	- 3	-1.0	0	0

### NFL / DEFENSIVE FUMBLE RECOVERIES

Rank	Player, Team	Ret	Yards	Avg	Long	TD
1t)	Mercilus, Hou.	4	7	1.8	5	0
1t)	Alonso, Mia.	4	2	0.5	2	0
3t)	Sorensen, K.C.	3	56	18.7	55	0
3t)	Campbell, Ariz	3	53	17.7	53t	1
3t)	Peters, K.C.	3	31	10.3	21	0
3t)	Griffen, Min.	3	20	6.7	20t	1
3t)	Mack, Oak.	3		0.3	1	0
	David, T.B.	2	53	26.5	53	0
8t)	Davis, Car.	2	46	23.0	46t	1
8t)	Ray, Den.	2	18	9.0	15t	1
8t)	Mathis, Ind.	2	14	7.0	14t	1
8t)	*Poole, Atl.	2	10	5.0	10	0
8t)	Thompson, Car.	2	9		9t	1
8t)	Robertson, N.O.	2	5		5	0
8t)	Sendejo, Min.	2	5	2.5	3	0
8t)	Horton, Car.	2	4	2.0	4	0
8t)	Butler, N.E.	2	2	1.0	2	0
8t)	*Clark, G.B.	2	2	1.0	2	0
8t)	Kruger, N.O.	2	1	0.5	1	0
8t)	Adams, Ind.	2	0	0.0	0	0
8t)	Autry, Oak.	2	0		0	0
8t)	P. Brown, Buf.	2	0	0.0	0	0
8t)	*Buckner, S.F.	2	0	0.0	0	0
8t)	Compton, Was.	2	0		0	0
8t)	T. Crawford, Dal.	2	0	0.0	0	0
,	D. Jackson, Ind.	2	0	0.0	0	0
8t)	Jefferson, Ariz	2	0	0.0	0	0
	Jones, Ariz	2	0	0.0	0	0
8t)	Keo, DenN.O.	2	0	0.0	0	0
8t)	McCoy, T.B.	2	0	0.0	0	0
8t)	*Moore, Bal.	2	0	0.0	0t	1
8t)	Nelson, Oak.	2	0		0	0
8t)	Nelson, K.C.	2	0	0.0	0	0
	Orr, Bal.	2	0	0.0	0	0
8t)	Richardson, NY-J	2	0		0	0
8t)	*Sims, Ten.	2	0	0.0	0	0
8t)	Stupar, N.O.	2	0	0.0	0	0
8t)	Ward, Den.	2	0	0.0	0	0
	Wilber, Dal.	2	0		0	0
	R. Wilson, K.C.	2	0	0.0	0	0
	Worrilow, Atl.	2	0		0	0
8t)	Flowers, N.E.	2	-3	-1.5	0	0

BAI	BUF	CIN	CLE	DEN	HOU	IND	JAX	KC	MIA	NE	NYJ	OAK	PIT	SD	TEN		ARI	ATL	CAR	CHI	DAL	DET	GB	LA	MIN	NO	NYG	PHI	SF	SEA	TΒ	WAS
17	16	13	30	27	29	10	23	20	24	4	26	б	7	14	11	TYds/G	9	2	19	15	5	21	8	32	28	1	25	22	31	12	18	3
24	15	18	27	26	31	14	25	16	7	6	20	10	8	13	11	TYds/P	19	1	21	5	4	17	9	32	28	3	23	29	30	12	22	2
28	1	13	19	27	8	23	22	15	9	7	12	6	14	26	3	RYds/G	18	5	10	17	2	30	20	31	32	16	29	11	4	25	24	21
21	1	23	2	28	19	22	17	16	8	25	14	10	15	26	4	RshAvg	12	5	20	б	3	27	7	31	32	13	30	18	11	24	29	9
12	30	15	28	21t	29	5t	20	19	26	4	27	13	5t	8	25	PsYd/G	9	3	21t	14	23	11	7	31	18	1	17	24	32	10	16	2
26	25	14	31	22	30	11	27	16	б	3	24	13	8	7	12	PasAvg	23	1	20	10	5	15	17	32	21	4	19	28	29	9	18	2
18	9	7	19	11	25	22	21	8	27	1	32	3	20	30	15	%HdInt	23	6	28	29	4	10	5	31	2	16	24	17	13	14	26	12
7	31	26	32	25	11	28	10	15	19	6	21	1	2	17	12	Sac/PP	20	24	22	8	14	18	13	29	23	5	3	9	30	27	16	4
21	16	9	26	28	23t	5t	19	23t	31	5t	27	13	12	10t	18	1D/Gm	3	2	20	17	4	15	7	32	25	1	29	14	30	22	10t	8
24	13	15	26	31	22	7	29	18t	25	4	27	17	12	9	3	3D Eff	14	11	23	21	10	8	2	32	18t	1	28	20	30	16	б	5
24t	11	3	4	12	28	20t	23	5	32	7	24t	19	10	14t	29t	4D Eff	14t	9	8	31	1	б	26	27	20t	2	18	17	13	29t	20t	14t
21	б	28	26	15	7	18	32	1	13	25	31	11	16	27	20	PR Avg	30	5	24	19	23	3	14	22	8	9	29	2	10	17	12	4
12	19	3	28	11	29	4	8	9	5	27	15	22	17	30	26	KR Avg	16	21	14	18	23	13	24	б	1	31	7	2	25	10	32	20
14	31	9	17	16	6	3	8	19	23	22	30	1	21	10	24	GPntAv	32	7	15	25	18	2	28	5	29	4	11	13	26	27	12	20
18	30	21	14	9	16	3	22	12	17	7	31	8	15	19	28	NPntAv	32	6	27	29	13	2	24	1	25	5	10	11	20	23	4	26
21	10t	24	31	22	28t	8	25	13	17	3	30	7	10t	9	14	Pts/Gm	6	1	15	28t	5	20	4	32	23	2	26	16	27	18t	18t	12
1	30	24	28	17	15t	7t	25	б	29	18t	7t	20	13t	22	4	FG%	31	3	26	27	18t	12	10	11	7t	21	2	15t	13t	5	32	23

#### Opponent/Defense Rank (Within League)

BA	BU	JF CIN	I CLE	DEN	HOU	IND	) JAX	KC	MIA	NE	NYJ	OAK	PIT	SD	TEN		ARI	ATL	CAR	CHI	DAL	DET	GB	LA	MIN	NO	NYG	PHI	SF	SEA	TΒ	WAS
7	19	) 17	31	4	1	30	6	24	29	8	11	26	12	16	20	TYds/G	2	25	21	15	14	18	22	9	3	27	10	13	32	5	23	28
8	22	2 11	26	1	б	31	3	17	23	10	14	32	16	12	18	TYds/P	2	21	19	15	13	27	28	9	5	30	7	20	29	4	25	24
5	29	9 21	31	28	12	25	19	26	30	3t	11	23	13	10	2	RYds/G	9	17	б	27	1	18	8	16	20	14	3t	15	32	7	22	24
5	28	3 23	29	18	13	30	б	24	31	8	4	25	19	7	12	RshAvg	3	26	9	21	11	20	14	10	17	15	2	16	32	1	22	27
9	e	5 11	21	1	2	27	5	18	15	12	17	24	16	20	30	PsYd/G	4	28	29	7	26	19	31	10	3	32	23	13	14	8	22	25
10	21	. 8	29	1	4	25	5	16	13	6	24	32	11	19	18	PasAvg	3	12	20	17	14	27	30	9	2	31	7	22	28	15	26	23
1	15	5 8	23	14	19	31	32	4	10	18	29	б	17	2	22	%HdInt	12	24	9	28	30	25	5	26	13	27	11	7	21	20	3	16
24	4	ł 22	29	5	17	20	16	31	21	18	28	32	11	15	13	Sac/PP	1	26	3	8	19	30	7	25	б	27	23	14	12	2	9	10
31	24	18	31	9	1	27t	8	25	26	3t	12t	12t	11	21t	15	1D/Gm	2	29t	19t	14	21t	23	19t	16	7	27t	5	6	29t	10	17	32
2	19	)t 17	30	5	11	25	8	27	4	7	19t	16	23	18	б	3D Eff	13	26	10	22	15	31	24	9	14	28	3	19t	29	12	1	32
25	5 5	5 15	30	7t	3	7t	13	16t	20t	10	1	4	18	25t	19	4D Eff	14	29	27	28	23	7t	24	32	2	11	16t	12	22	б	31	20t
29	e	5 27	14	7	28	12	31	3	10	2	20	30	24	16	26	PR Avg	21	25	23	32	18	5	22	1	8	11	19	9	17	15	4	13
10	17	/ 19	13	7	27	12	11	29	8	3	24	б	30	28	18	KR Avg	25	22	1	16	21	15	32	4	31	20	23	2	5	9	26	14
13	4	14	29	32	21	30	22	11	1	16	9	20	5	25	26	GPntAv	15	31	28	17	б	8	2	12	18	27	23	24	7	3	10	19
16	2	2 19	26	31	14	27	30	1	3	21	28	9	7	23	18	NPntAv	25	29	32	22	10	4	б	12	13	17	24	20	11	5	15	8
9	16	5t 8	30	4	11	22	25	7	18	1	28	20	10	29	16t	Pts/Gm	14	27	26	24	5	13	21	23	6	31	2	12	32	3	15	19
4	31	. 21t	. 1t	24	19	16t	29	10	5	3	21t	13t	11	20	12	FG%	26	18	8	32	7	13t	30	25	23	28	16t	15	27	1t	6	9

# EAGLES IN THE COMMUNITY

As proud Philadelphians who take their responsibility to the community seriously, the Eagles believe there is no offseason to good citizenship. Between the team's year-round community efforts and Eagles Charitable Foundation, the Eagles work with a number of organizations in the Philadelphia region to strengthen and support a high quality of life for generations of fans because they believe that strong non-profits build strong communities.

The Eagles host a variety of events and campaigns that aim to inspire, motivate and educate. As a professional football team, the Eagles have a unique platform to reach the community and have long-lasting effects.

The team takes great pride in serving the fans, local non-profits and the region at large, because to the Eagles, making the Delaware Valley proud is just as important off the field as it is on it.



## SOARING TO NEW HEIGHTS IN THE DELAWARE VALLEY



This family-fun day at Lincoln Financial Field sets out to educate, raise awareness and fundraise for CHOP's Center for Autism Research, all while creating a carnival-like atmosphere for families living with autism.





Season-long strategic partnerships are cultivated each year with five local nonprofits as a way to strengthen their core work, while jointly increasing the positive impact that both the Eagles and each partner has on the community.

### NFL Play 60

### Playground Build



The entire Eagles organization teams up with a local elementary school and helps revitalize its playground. What was once a barren school yard transforms into a beautiful new space for play and recreation through this initiative.

### Tackling Breast Cancer (TBC)



Through awareness and fundraising efforts over the years, the team's TBC initiative has raised more than \$1.4 million for breast cancer research. All proceeds support the Sidney Kimmel Cancer Center at Jefferson University.

### Sacking the Hunger Epidemic



With one in four Philadelphians suffering from food insecurity, the Eagles' healthy online food drive and Kick Hunger Campaign set out to create a world where every family and child has the proper food sources at their disposal.



Eagles players use their day off during the season to positively impact the region by visiting local children's hospitals, elementary schools, retirement and environmental centers, food pantries and more.

### Youth Football



Serves as a presence to all youth football constituencies, promotes sportsmanship and participation, stems the tide of youth football players abandoning the game and grows the team's connection to the community.



The Eagles support the NFL's Play 60 program by encouraging healthy eating, fitness and 60 minutes of physical activity a day. In partnership with the American Heart Association, the Eagles aim to keep kids happy and healthy.

Chess Tournament



Due to the critical and strategic thinking skills that the game of chess develops, the Eagles and After-School Activities Partnership collaborate annually on a day-long chess tournament for children at Lincoln Financial Field.



### SUMMER SEARCH PHILADELPHIA OFFICE MAKEOVER **MONDAY, SEPTEMBER 12, 2016**

### Location:

Summer Search Philadelphia

**Eagles Participation:** DT Beau Allen, DE Connor Barwin, P Donnie Jones

effectively achieve their lifelong goals, maximize their full potential and serve as leaders in the community.

With the school year and NFL season officially kicking off, the As one of five Eagles Care partners in 2016, Summer Search Eagles paid a visit to Summer Search's home office on Monday. Beau Allen, Connor Barwin and Donnie Jones rolled up their sleeves, alongside students, volunteers and staff, and laid down a fresh coat of paint on the walls of Summer Search's mentor meeting rooms and office hallways.

Summer Search Philadelphia partners with students from low- The mission of Summer Search Philadelphia is to help low-income income families to help them build key skills so that they can teenagers transform what they believe is possible for themselves and develop the skills they need to become college educated leaders who give back to their families and communities.

> Philadelphia works closely with the Eagles in an effort to jointly increase their positive impact on the community.

> For more information on Summer Search Philadelphia, please visit www.SummerSearch.org.





# **EAGLES CARE COMMUNITY TUESDAY**



## **"ROCK THE BLOCK" POPS PLAYGROUND CLEANUP TUESDAY, SEPTEMBER 20, 2016**

### Location:

POPS Playground (Kensington)

**Eagles Participation:** DT Bennie Logan, S Rodney McLeod, CB Jalen Mills

Philadelphia's underserved youth, Rock to the Future's (RTTF) MusiCore program has led to a 100% college attendance rate and a 35% increased grade average among RTTF students.

Following the team's Monday Night Football matchup in Chicago, the Eagles returned home to partner with RTTF students on a neighborhood cleanup on Tuesday. Bennie Logan, Rodney McLeod and Jalen Mills used their day off to trim hedges at POPS Playground alongside RTTF students, volunteers and staff. To ensure that youth in the surrounding area have a safe place for

Through the power of music education and an investment in fun and recreation, POPS Playground will undergo a complete transformation, courtesy of the Philadelphia Water Department and Philadelphia Parks & Recreation. The park cleanup with the Eagles served as a "kick-off" for the renovation project.

> RTTF is a 501(c)(3) organization that provides music education for Philadelphia's underserved youth at no cost to them or their families. As one of five Eagles Care partners in 2016, RTTF works closely with the Eagles in an effort to jointly increase their positive impact on the community. For more information, please visit www. RockToTheFuturePhilly.org.





# **EAGLES CARE COMMUNITY TUESDAY**



## **"WALKING TALL" WITH LBBC AT LINCOLN FINANCIAL FIELD TUESDAY, OCTOBER 4, 2016**

### Location:

Lincoln Financial Field

**Eagles Participation:** DT Beau Allen, DE Bryan Braman, K Caleb Sturgis

breast cancer at some point in their lives. This year, more than such as the Eagles locker room and press box, and even got the 246,000 new cases of breast cancer are expected to be diagnosed in U.S. women.

To kick off Breast Cancer Awareness Month and promote the LBBC connects people with trusted breast cancer information and health and overall well-being of breast cancer patients, the Eagles hosted Living Beyond Breast Cancer's (LBBC) monthly "Walking Tall Together" event at Lincoln Financial Field on Tuesday. Beau Allen, Bryan Braman and Caleb Sturgis joined advocates, survivors and women currently battling breast cancer on a private

Research indicates that one in eight women will be diagnosed with tour of the stadium. Guests were treated to exclusive locations full experience of the Eagles tunnel as they made their way out onto the field at the conclusion of the tour.

> a community of support through local and national programming. As one of five Eagles Care partners in 2016, LBBC works closely with the Eagles in an effort to jointly increase their positive impact on the community. Please visit www.LBBC.org for more information.







## **EAGLES & UNITED WAY LAUNCH CHARACTER PLAYBOOK** MONDAY, OCTOBER 10, 2016

## Location:

William Dick Public School (North Philadelphia)

**Eagles Participation:** WR Jordan Matthews, S Rodney McLeod

important part of character education for children who are in the process of maturing during their middle school years.

In partnership with United Way of Greater Philadelphia and Southern New Jersey, the Eagles launched a brand new education initiative powered by EverFi, Character Playbook, at the William Dick School on Monday. Jordan Matthews paid a visit to the school's computer lab and interacted with students as they took part in the new digital platform that is currently being implemented in all 32 NFL markets. Following the classrooom session, Matthews was

Cultivating strong values and healthy relationships are an joined by teammate Rodney McLeod in the auditorium for a special assembly where they answered questions from students about character values, effective communication and perseverance.

> Character Playbook is the first online program of its kind that helps students develop the skills and strategies necessary to navigate complex decisions and relationships. It covers topics such as character education, communicating effectively, understanding and managing emotions, and resolving conflicts. For more information, please visit www.CharacterPlaybook.com.





# **EAGLES CARE COMMUNITY TUESDAY**



## YOGA CLINIC WITH LIVING BEYOND BREAST CANCER **TUESDAY, OCTOBER 18, 2016**

### Location:

NovaCare Complex

TE Trey Burton, TE Zach Ertz, K Caleb Sturgis **Eagles Participation:** 

annual campaign that generates funds for breast cancer research and reminds women about the importance of having a regular mammogram.

To continue their mission of creating awareness during National Breast Cancer Awareness Month, the Eagles hosted a private yoga class for members of Living Beyond Breast Cancer (LBBC) at the NovaCare Complex on Tuesday. Trey Burton, Zach Ertz, Caleb Sturgis, team employees and friends from LBBC participated

Since 2009, the NFL and its 32 clubs have collectively raised \$15 in an hour of yoga as a way to promote an active and healthy million for the American Cancer Society's A Crucial Catch, an lifestyle for those affected by breast cancer. In addition, the Eagles presented LBBC with a \$5,000 check to go towards their mission of supporting individuals diagnosed with breast cancer.

> LBBC connects people with trusted breast cancer information and a community of support through local and national programming. As one of five Eagles Care partners in 2016, LBBC works closely with the Eagles in an effort to jointly increase their positive impact on the community. Please visit www.LBBC.org for more information.





## **EAGLES CARE COMMUNITY TUESDAY**





## FALL STUDENT REFLECTIONS WITH SUMMER SEARCH PHILADELPHIA TUESDAY, OCTOBER 18, 2016

### Location:

Mariana Bracetti Academy Charter School (Northeast Philadelphia)

Eagles Participation: WR Jordan Matthews

needed to become college educated leaders, Summer Search's school seniors and has guided 89% of students to college.

On Tuesday, Summer Search's high school students shared their summer experiences with one another, Summer Search staff, volunteers and Jordan Matthews at the Fall Student Reflections event at Mariana Bracetti Academy Charter School. During the event's first segment, students visited with Jordan and Summer Search supporters at eight different "Meaningful Mingle" stations,

With a mission of helping low-income students cultivate the skills where they were able to connect with each other in fun ways and share their summer experiences. Following the "Meaningful inspirational leadership nationwide has graduated 98% of high Mingle" session, Jordan addressed the crowd about overcoming obstacles and the many experiences that defined his life as a youth.

> The evening was designed to bring the Summer Search community together; to celebrate what students have accomplished over the summer at their wilderness, academic and international community service programs; and to learn how their summer experiences will shape their futures.







## HOMETOWN HUDDLE: KICKING OFF CHESS AND SCRABBLE SEASON MONDAY, OCTOBER 24, 2016

### Location:

**Eagles Participation:** 

The School District of Philadelphia P Donnie Jones, K Caleb Sturgis

Research indicates that the hours between 3-6 pm is the most dangerous time for children as nearly 40,000 youth are left unsupervised. This period of time is highly critical for young people to develop and cultivate hobbies through a variety of organized after-school activities. However, too many families in the region simply cannot afford quality after-school programs on their own.

In conjunction with the NFL's 18th annual Hometown Huddle, the Eagles and United Way of Greater Philadelphia and Southern New Jersey joined ASAP/After School Activities Partnership in a kickoff to celebrate its chess and Scrabble season.

On Monday, children from ASAP's enrichment program convened at the School District of Philadelphia for friendly competitions of chess and Scrabble. Donnie Jones and Caleb Sturgis were also on hand to provide welcoming remarks and to challenge students in games of chess and Scrabble throughout the afternoon.

ASAP's mission is to develop high quality after-school activities and resources to empower youth and strengthen communities in Philadelphia. ASAP facilitates weekly after-school clubs in schools, libraries, and community and recreation centers throughout Philadelphia. For more info, please visit www.PhillyASAP.org.









## SURPRISE HALLOWEEN PARTY AT CHOP MONDAY, OCTOBER 31, 2016

Location:

The Children's Hospital of Philadelphia

**Eagles Participation:** WR Jordan Matthews, DE Marcus Smith, K Caleb Sturgis

Hospital of Philadelphia (CHOP) provides advanced care for they passed out treats to all in attendance. children through innovative technology, world-class physicians and groundbreaking research. CHOP, which opens its doors to children faced with pediatric illnesses, fosters a welcoming and nurturing atmosphere for all that pass through.

Knowing that some patients were unable to leave the hospital for Halloween, the Eagles used their day off on Monday to bring the magical holiday to CHOP. Jordan Matthews, Marcus Smith and Caleb Sturgis dressed up in their favorite Halloween costumes and

As one of the nation's top pediatric institutions, The Children's spent the afternoon with patients in the hospital's cafeteria where

CHOP was founded in 1855 as the nation's first pediatric hospital. Through its long-standing commitment to providing exceptional patient care, training new generations of pediatric healthcare professionals and pioneering major research initiatives, Children's Hospital has fostered many discoveries that have benefited children worldwide. Its pediatric research program is among the largest in the country. Please visit www.CHOP.edu for more information.







## PREPARING MEALS AT MANNA WITH MILITARY PERSONNEL **MONDAY, NOVEMBER 7, 2016**

### Location:

MANNA headquarters (Philadelphia)

**Eagles Participation:** WR Jordan Matthews

Throughout the greater Philadelphia and southern New Jersey regions, many of our community residents are faced with lifethreatening illnesses that inhibit them from getting the strong, MANNA serves in Philadelphia and South Jersey. The cooking nutritional value they require from their diets. While some are in session also coincided with the NFL's Salute to Service campaign, need of nourishing meals, others seek access to and nutritional which has raised nearly \$10 million for the military community advice from a dietitian to help them get on track.

To ensure that folks are enjoying a high quality of life through healthy and nutritional food sources, Jordan Matthews and a military vet put their culinary skills to the test on Monday as they teamed up to prepare wholesome meals for those in need.

Prepared in the kitchen at the Metropolitan Area Neighborhood Nutrition Alliance (MANNA), the meals will benefit clients that since 2011.

As one of five Eagles Care partners in 2016, MANNA works closely with the Eagles in an effort to jointly increase their positive impact on the community. Please visit www.mannapa.org for more information.







## FUEL UP TO PLAY 60 PEP RALLY AT THE FELL SCHOOL **MONDAY, NOVEMBER 14, 2016**

### Location:

D. Newlin Fell School (South Philadelphia)

**Eagles Participation:** WR Jordan Matthews, S Rodney McLeod, CB Jalen Mills

childhood obesity rates have more than doubled in children and Mills, Eagles Cheerleaders, SWOOP and students participated quadrupled in adolescents in the past 30 years. In fact, more than in activities that encouraged healthy eating and living an active one third of children and young adults struggle with their weight lifestyle. At the conclusion of the pep rally, the Fell School was on a regular basis, ultimately leading to immediate and long-term presented with a \$10,000 Hometown Grant, which will go towards health risks.

students and faculty at the Fell School were surprised with a special Fuel Up to Play 60 pep rally on Monday, thanks in part to the American Dairy Association North East and the American

According to the Centers for Disease Control and Prevention, Heart Association. Jordan Matthews, Rodney McLeod, Jalen programs that educate students on how to live healthier lives.

To inspire and motivate children to adopt a healthy way of life, Fuel Up to Play 60 is an in-school nutrition and physical activity program launched by the National Dairy Council, the NFL and the U.S. Department of Agriculture to help encourage today's youth to lead healthier lives.







## EAGLES, MANNA DELIVER 185 THANKSGIVING PIES TO LOCAL SCHOOL MONDAY, NOVEMBER 21, 2016

### Location:

**Eagles Participation:** 

Mastery Charter School, Thomas Elementary (South Philadelphia) WR Jordan Matthews, S Rodney McLeod, K Caleb Sturgis

The U.S. Department of Agriculture states that food insecurity used their day off last Monday to help hand out 185 Thanksgiving has become a big problem in Philadelphia. One third of the city's population currently depends on food stamps, while children in the region make up 40 percent of individuals in the Supplemental Nutrition Assistance Program. Federal and state research claims that these rates are only getting worse.

As we near the holiday season, the Eagles and the Metropolitan Area Neighborhood Nutrition Alliance (MANNA) took the opportunity to help put food on the table for underserved families in the region. Jordan Matthews, Rodney McLeod and Caleb Sturgis

pies to students at Mastery Charter School. The pies were donated by Mel Shaw and his wife, two very generous MANNA supporters. The Eagles and MANNA set out to ensure that no family or child in Philadelphia went hungry on Thanksgiving.

MANNA prepares and delivers delicious, nourishing meals and counsel, empowering individuals - especially for people at acute nutritional risk due to life-threatening ailments - to battle illness and improve their quality of life. For more information, please visit www.mannapa.org.







## **MUSICAL PERFORMANCE WITH ROCK TO THE FUTURE MONDAY, DECEMBER 5, 2016**

### Location:

**Eagles Participation:** 

Rock to the Future program site (Kensington) DE Connor Barwin, S Rodney McLeod

education to Philadelphia's underserved youth at no cost to them or their families. The institution works to inspire and empower young adults to invest themselves in the art of music, as it boosts academic achievement and provides a stepping stone to higher education.

On Monday, Connor Barwin and Rodney McLeod used their day off to join students at RTTF's program site in Kensington for an evening of musical education. Students instructed Connor and Rodney on how to properly play a collection of instruments, such

Rock to the Future (RTTF) provides free contemporary music as the piano and drums. Towards the end of the evening, both players and the full RTTF ensemble performed a song together on the stage.

> As one of five Eagles Care partners in 2016, RTTF works closely with the Eagles in an effort to jointly increase their positive impact on the community. RTTF, a 501(c)(3) organization, uses music to ignite passion and creativity, support academic achievement and improve self-esteem. Visit www.RockToTheFuturePhilly.org for more information.







## ASAP DEBATE TOURNAMENT AT MASTERMAN HIGH SCHOOL MONDAY, DECEMBER 12, 2016

### Location:

Julia R. Masterman High School (North Philadelphia)

Eagles Participation: DT Aziz Shittu

By participating in debate competitions, adolescents and young adults have the ability to enhance their critical learning skills, leading to both academic success and interpersonal development. The concepts of debating strengthen a child's public speaking and listening traits, self-esteem, concentration, confidence and their passion for general topics and current events. In fact, studies show that high school students who are actively engaged in debate have scored 6-19% higher in all subjects on their SATs.

To get youth involved and excited about debate, After School increase their positive impact on the com Activities Partnership (ASAP) hosted a middle school debate information, please visit www.PhillyASAP.org.

By participating in debate competitions, adolescents and young adults have the ability to enhance their critical learning skills, leading to both academic success and interpersonal development. The concepts of debating strengthen a child's public speaking and

> ASAP empowers children to achieve academic and post-secondary success through a variety of after school activities such as chess, debate, Scrabble and drama. As one of five Eagles Care partners in 2016, ASAP works closely with the Eagles in an effort to jointly increase their positive impact on the community. For more information, please visit www.PhillyASAP.org.





# EAGLES CARE COMMUNITY TUESDAY



### BINGO AT THE CHILDREN'S HOSPITAL OF PHILADELPHIA TUESDAY, DECEMBER 27, 2016

### Location:

The Children's Hospital of Philadelphia

Eagles Participation: LB Najee Goode, LB Jordan Hicks, WR Jordan Matthews, S Rodney McLeod

In the spirit of the giving season, the Eagles made a special CHOP was founded in 1855 as the nation's first pediatric hospital. surprise visit to The Children's Hospital of Philadelphia (CHOP) and spent a holiday-filled afternoon with children in the Atrium on Tuesday. CHOP was founded in 1855 as the nation's first pediatric hospital. Through its long-standing commitment to providing exceptional patient care, training new generations of pediatric healthcare professionals and pioneering major research initiatives, Children's

Najee Goode, Jordan Hicks, Jordan Matthews, Rodney McLeod, CHOP patients and their families enjoyed interactive games of BINGO, arts & crafts and prizes throughout the afternoon. Knowing that most of the hospital's patients were unable to enjoy a traditional holiday at home, the Eagles took it upon themselves to bring the magic of the season to them.

CHOP was founded in 1855 as the nation's first pediatric hospital. Through its long-standing commitment to providing exceptional patient care, training new generations of pediatric healthcare professionals and pioneering major research initiatives, Children's Hospital has fostered many discoveries that have benefited children worldwide. Its pediatric research program is among the largest in the country. In addition, its unique family-centered care and public service programs have brought the 535-bed hospital recognition as a leading advocate for children and adolescents. For more information, please visit www.CHOP.edu.






# **EAGLES CHARITABLE FOUNDATION**









# CHARITABLE FOUNDATION

Founded in 1995, Eagles Charitable Foundation (ECF) is a 501(c)(3) public charity that serves thousands of low-income children in the Greater Philadelphia region every year with a focus on improving their health and overall quality of life.

Formally known as Eagles Youth Partnership, ECF leverages the star power of the Philadelphia Eagles and uses its unique platform to focus on two specific areas of need in the community:

- Access to vision care for children who need it most
- Investing in autism research and services

In order to accomplish the great work that ECF is achieving each and every day, public and individual donors are called upon to lend a helping hand. The Eagles, corporations, foundations and kindhearted individuals have all played a vital role in supporting the more than one million children in the tri-state region that ECF has assisted since its inception.

ECF will continue to maximize every possible resource in its power so that children in the Delaware Valley have the ability to reach their full potential.

## EAGLES EYE MOBILE

Travels to a different school each day to make free comprehensive vision care accessible to under-insured and uninsured children in the region.



care









# FAN EXPERIENCES

Whether it is in-season or out, the Eagles are always searching for unique ways to create lifelong memories and once-in-a-lifetime experiences for generations of Eagles fans.

The organization works diligently to engage with people of all ages. From adults to the youngest fan, the Eagles offer exclusive events and opportunities on a year-round basis that set out to leave a lasting smile on the face of every single person.

Annual events like Junior Pro Day, Junior Cheer Clinic, Football Festival for Women, Training Camp open practices and the Draft Party, among others, have allowed fans to connect with their favorite team, players and franchise legends like never before. Many of these programs have even developed into family traditions for some, bringing together loved ones from all over the country.

The Eagles will continue to use its unique platform as a professional sports team in a way that caters to every fan in the City of Philadelphia and beyond.





Junior Cheer Clinic

## **GO GREEN! PROGRAM**







The Eagles believe the path to sustainability is a journey, not a With the help of partners and fans, the Eagles have been able to destination, which is why they developed their Go Green! program develop a multi-year curriculum and action plan that incorporates in 2003 with the opening of Lincoln Financial Field.

What started with a blue recycling bin under each employee's desk has grown into a company-wide sustainability initiative that aims The Eagles, who wear the color "green" with pride, view it as their to reduce the organization's overall impact on the environment in responsibility to be leaders both on and off the football field. a financially-responsible manner.

green energy production, recycling, composting, energy efficiency and reforestation, among other ventures.

SOLAR & WIND ENERGY									
In March 2012, the Eagles and NRG announced a sustainable energy partnership, which made the organization's vision		X X .							
of clean power at Lincoln Financial Field a reality. When	• 14 total	nro*							
the project became fully operational in February 2013, i allowed the Eagles' home in Philadelphia to be among the	• Height: 15 feet	III 9-							
greenest major sports facilities in the world.	• Width: 9.8 feet								
SOLAR & WIND STATISTICS	• Weight: 1,016 pounds								
Largest solar power system in the NFL		SOLUTIONS							
<ul> <li>Produces around four megawatts of energy annually</li> </ul>	SOLAR PANEL FACTS								
<ul> <li>Four megawatts equates to roughly 30% of the team's</li> </ul>	• 11,108 total								
annual energy usage and is about six times the amount	• 274,848 total square feet	aramark							
of power needed for all of the team's 10 home games	North Parking Lot: 8,096 panels								
each season	• Roof: 1,452 panels								
• Through the purchase of renewable energy credits, 100%	• Solar Wing: 1,380 panels								

SUSTAINABILITY & ENVIRONMENTAL EFFORTS

Lincoln Financial Field's annual electricity usage has been cut by more than 50% since 2003

of the team's operations are powered by the sun and wind • 11th Street Pavilion: 180 panels

- Through the team's energy-from-waste program, the Eagles are able to divert more than 99% of their waste from landfills
- The removal of all waste and recycling products is managed by Waste Masters Solutions, a leading environmental provider
- Cooking oils are converted into bio-diesel fuel which powers the team's field maintenance vehicles
- With the help of The Conservation Fund, the Eagles offset 100% of all team travel through the "Go Zero" program
- Cups and flatware are created from bio-plastics which biodegrade in just 45 days
- The team supports reforestation projects by planting trees in various cities, including the "Eagles Forest" in Bensalem, PA
- To conserve energy, lower-wattage light bulbs and automatic sensors/timers have been installed in team buildings
- Corporate offices are stocked with paper made from 100% chlorine-free post-consumer fibers

# LINCOLN FINANCIAL FIELD



Home to the Philadelphia Eagles, Lincoln Financial Field is a prime destination for world-class entertainment, providing the highest-quality sports and entertainment experience for fans in a safe, clean and friendly environment.

In addition to 10 Eagles home games each season, Lincoln Financial Field continues to showcase high-profile sporting events and unique experiences year-round.

Since opening in August 2003, Lincoln Financial Field has hosted 25 sold-out concerts, has welcomed some of the world's most distinguished soccer clubs and serves as the home to Temple University football and the historic Army-Navy game. Additionally, the stadium has hosted multiple NCAA Lacrosse Championships, as well as Monster Jam and many other marquee events.

A state-of-the-art facility located in the heart of Philadelphia, Lincoln Financial Field will continue to provide an electrifying atmosphere for the public in its effort to become one of the world's most admired stadiums for sports and entertainment.

BY THE NUMBERS									
Broke Ground	May 7, 2001								
Opened	August 3, 2003								
Revitalized	Feb. '12 - Aug. '14								
Capacity	69,596								
Executive Suites	172								
Concessions	62								
HD Televisions	1,185								
Wi-Fi Connections	45,000								
North End Zone HD Video Board	5,184 square feet								
South End Zone HD Video Board	4,320 square feet								
Concerts	25								
Soccer Matches	18								
Home Record (Regular Season + Playoffs)	62-49 (.559)								
Twitter	<b>@LFFStadium</b>								



### **STAYING AHEAD OF THE GAME**

The Eagles are always striving for new ways to dramatically enhance the gameday experience for its fans. In August 2014, the organization completed a \$125 million revitalization project to ensure that guests of Lincoln Financial Field are enjoying their in-stadium experience through enhanced convenience, comfort and connectivity.

### NEW ELEMENTS INTRODUCED TO LINCOLN FINANCIAL FIELD

- Two HD video boards (9,504 total square feet)
- $\bullet$  LED ribbon-board installation for 360° of video and animation
- 1,626 added seats in lower, middle and upper level bowls
- Two bridges for easier access around stadium
- 1,185 HD TVs installed in clubs, suites and on concourse
- Integrated Wi-Fi system
- Touchdown Club and suite level enhancements
- Upgraded team imagery around stadium

## LINCOLN FINANCIAL FIELD

## HOME TO THE PHILADELPHIA EAGLES







### **WORLD TOURS & CONCERTS**



- July 14, 2016:
- June 25, 2016:
- June 5, 2016:
- September 1, 2015:
- August 30, 2015:
- July 11, 2015:
- June 13, 2015:
- June 12, 2015:
- August 15, 2014:
- August 14, 2014:
- August 13, 2014:
- July 20, 2013:
- July 19, 2013:
- June 8, 2013:
- June 16, 2012:
- August 6, 2011:
- July 14, 2011:
- June 18, 2011:
- June 27, 2009:
- July 19, 2008:
- June 23, 2007:
- August 11, 2003:
- August 9, 2003:
- August 8, 2003:

Kenny Chesney Beyoncé **One Direction Kevin Hart** Kenny Chesney **Taylor Swift Taylor Swift** Luke Bryan **One Direction One Direction Taylor Swift Taylor Swift** Kenny Chesney Kenny Chesney **Taylor Swift** U2 Kenny Chesney Kenny Chesney Kenny Chesney Kenny Chesney **Bruce Springsteen** Bruce Springsteen **Bruce Springsteen** 

Coldplay

Guns N' Roses





Kenny Cheeney






### THE ARMY-NAVY GAME

**PMV-NAVV HISTORY (I EE)** 

December 12, 2015:	Navy, 21-17
December 14, 2013:	Navy, 34-7
December 8, 2012:	Navy, 17-13
December 11, 2010:	Navy, 31-17
December 12, 2009:	Navy, 17-3
December 6, 2008:	Navy, 34-0
December 2, 2006:	Navy, 26-14
December 3, 2005:	Navy, 42-23
December 4, 2004:	Navy, 42-13
December 6, 2003:	Navy, 34-6



# LINCOLN FINANCIAL FIELD

## NATIONAL & INTERNATIONAL SOCCER MATCHES



- June 14, 2016:
  June 11, 2016:
- June 9, 2016:
- July 26, 2015:
- August 2, 2014:
- August 11, 2012:
- August 10, 2011:
- July 23, 2011:
- May 29, 2010:
- May 15, 2010:
- April 10, 2010:
- September 13, 2008:
- November 6, 2004:
- August 2, 2004:
- July 28, 2004:
- September 25, 2003:
- September 20, 2003:
- August 3, 2003:



Chile vs. Panama (Copa America) USA vs. Paraguay (Copa America) Uruguay vs. Venezuela (Copa America) **CONCACAF Gold Cup Final** Mexico vs. Jamaica A.S. Roma vs. Inter Milan Real Madrid vs. Celtic USA vs. Mexico (men) Philadelphia Union vs. Real Madrid USA vs. Turkey (men) Philadelphia Union vs. FC Dallas Philadelphia Union vs. DC United USA vs. Ireland (women) USA vs. Denmark (women) A.C. Milan vs. Chelsea Manchester United vs. Glasgow Celtic Women's World Cup Women's World Cup Manchester United vs. FC Barcelona



### **STADIUM ENTERTAINMENT & FAN ENGAGEMENT**

USA 2016









### **PAVING THE ROAD TO VICTORY!**

In May 2016, the "Eagles FanWalk" was constructed outside of the Northeast entrance gate at Lincoln Financial Field. This honorary walkway, which showcases the passion that fans have for the Eagles and their families, features more than 3,800 personally engraved pavers that line the way for guests entering the stadium. The "Eagles FanWalk" ensures that each member engraved across the pathway will have a special place in Eagles history.

