

PHILADELPHIA EAGLES

2020 SEASON IN REVIEW

# **2020 SEASON IN REVIEW**



# REGULAR SEASON SCHEDULE



1:00 PM FEDEXFIELD

L. 17-27

**WEEK 10** 

SUN · NOV 15

1:00 PM

METLIFE STADIUM

L. 17-27



SUN • SEP 20 1:00 PM LINCOLN FINANCIAL FIELD

L. 19-37

WEEK 11

# **WEEK 12**



SUN . NOV 22 1:00 PM FIRSTENERGY STADIUM

L. 17-22

# WEEK 3



1:00 PM LINCOLN FINANCIAL FIELD

T. 23-23

# 8:20 PM

LEVI'S STADIUM

WEEK 13

SUN - DEC 6

4.25 PM

LAMBEAU FIELD

L. 16-30

WEEK 4

# W. 25-20

# WEEK 5



SUN · OCT 11 1:00 PM

L. 29-38



# WEEK 14



SUN • DEC 13 4:25 PM LINCOLN FINANCIAL FIELD

W. 24-21



1:00 PM LINCOLN FINANCIAL FIELD

L. 28-30

# WEEK 15



SUN • DEC 20 4:05 PM STATE FARM STADIUM

L. 26-33

# WEEK 16



THU • OCT 22

8:20 PM

LINCOLN FINANCIAL FIELD

W. 22-21

4:25 PM AT&T STADIUM

L. 17-37

# WEEK 8



SUN · NOV 8:20 PM LINCOLN FINANCIAL FIELD

W. 23-9

# **WEEK 17**





8:20 PM LINCOLN FINANCIAL FIELD

L. 14-20

**AWAY** 

WILD CARD JAN 9-10

8:15 PM

LINCOLN FINANCIAL FIELD

L. 17-23

**DIVISIONAL JAN 16-17** 

**CHAMPIONSHIP JAN 24** 

PRO BOWL JAN 31

# **KEY TEAM NOTES**

- Philadelphia recorded the 3rd-most sacks (49.0) in the NFL this season, trailing only Pittsburgh (56.0) and L.A. Rams (53.0). The Eagles' 49.0 QB takedowns were their most in a single season since 2014 (also 49.0). Four players finished with 5.0+ sacks.
- Philadelphia ranked 4th in the NFL in opponent three-and-out percentage (21.4%), behind L.A. Rams (27.9%), Pittsburgh (27.7%) and San Francisco (22.2%). The Eagles also posted the league's 7th-best third-down defense (37.9%) in 2020.
- Only three NFL teams averaged more than 5.0 yards per rushing attempt this season: Baltimore (5.5), Tennessee (5.2) and Philadelphia (5.0). Overall, the Eagles' totaled 126.7 rushing yards per game in 2020, ranking 9th in the NFL. During Weeks 14-17, Philadelphia owned the league's 4th-best rushing attack (158.0).
- The Eagles rushed for 16 TDs this season, which tied their most rushing TDs in a single season since 2013 (19). 2020 marked just the 5th time since 2000 that Philadelphia rushed for 2,000+ yards and 16+ TDs (also 2003, 2010, 2011 and 2013).

# **KEY PLAYER NOTES**

- Brandon Graham earned his first career Pro Bowl after leading the Eagles in sacks (8.0) and TFLs (13). Graham finished as one of only three NFL players with 8.0+ sacks, 13+ TFLs and 2+ FFs in 2020, joining Aaron Donald, Haason Reddick and T.J. Watt.
- Jason Kelce, who owns the longest active streak among NFL centers with 105 consecutive starts, was selected to his fourth Pro **Bowl** - the most by any center in Eagles history and 2nd-most by any OL in team history, behind Jason Peters (seven).
- Fletcher Cox has been named to six consecutive Pro Bowls, tied with Pete Pihos (1951-56) for the 2nd-longest streak in Eagles history, behind Reggie White (seven, 1987-93). Cox's 6.5 sacks ranked T-4th among NFC defensive tackles this season.
- Miles Sanders finished 4th among NFL RBs with a 5.3 rushing average, trailing only Nick Chubb (5.6), Aaron Jones (5.5) and Derrick Henry (5.4) (min. 150 attempts). He is the first NFL RB to record 3 rushing plays of 70+ yards (including 2 TDs) in a season since Jamaal Charles, Chris Johnson and Adrian Peterson in 2012.





# 2020 EAGLES STATISTICS

2020 EAGLES STATISTICS

**PLAYER BIOS** 

**ROSTER BREAKDOWN** 

RECORD BOOK

**NFL STATISTICS** 

OFF THE FIELD



REGULAR SEASON RESULTS (4-11-1)										
DATE	OPPONENT	RESULT	SCORE	ATTENDANCE						
September 13	at Washington	L	17-27							
September 20	Los Angeles Rams	L	19-37							
September 27	Cincinnati Bengals	Т	23-23							
October 4	at San Francisco 49ers	W	25-20							
October 11	at Pittsburgh Steelers	L	29-38	4,708						
October 18	Baltimore Ravens	L	28-30							
October 22	New York Giants	W	22-21							
November 1	Dallas Cowboys	W	23-9							
November 15	at New York Giants	L	17-27							
November 22	at Cleveland Browns	L	17-22	11,133						
November 30	Seattle Seahawks	L	17-23							
December 6	at Green Bay Packers	L	16-30							
December 13	New Orleans Saints	W	24-21							
December 20	at Arizona Cardinals	L	26-33							
December 27	at Dallas Cowboys	L	17-37	30,131						
January 3	Washington	L	14-20							

т	EAM STATISTICS	
	EAGLES	OPPONENTS
TOTAL FIRST DOWNS	336	340
RUSHING	114	98
PASSING	177	209
PENALTY	45	33
3RD DOWN: MADE/ATTEMPTS	82/220	80/211
3RD DOWN PERCENTAGE	37.3%	37.9%
4TH DOWN: MADE/ATTEMPTS	15/35	7/18
4TH DOWN PERCENTAGE	42.9%	38.9%
POSSESSION AVERAGE	28:58	31:02
TOTAL NET YARDS	5354	5810
AVERAGE PER GAME	334.6	363.1
TOTAL PLAYS	1066	1060
AVERAGE PER PLAY	5.0	5.5
NET YARDS RUSHING	2027	2012
AVERAGE PER GAME	126.7	125.8
TOTAL RUSHES	403	481
NET YARDS PASSING	3327	3798
AVERAGE PER GAME	207.9	237.4
SACKED/YARDS LOST	65/401	49/324
GROSS YARDS	3728	4122
ATTEMPTS/COMPLETIONS	598/334	530/364
COMPLETION PERCENTAGE	55.9	68.7
HAD INTERCEPTED	20	8
PUNTS/AVERAGE	74/45.9	71/46.1
NET PUNTING AVERAGE	40.6	42
PENALTIES/YARDS	107/853	112/1036
FUMBLES/BALL LOST	31/9	21/11
TOUCHDOWNS	42	48
RUSHING	16	20
PASSING	22	27
RETURNS	4	1



	PASSING												
PLAYER	ATT	СМР	YDS	PCT	Y/A	TD	TD%	INT	INT%	LG	SACK	LOST	RATE
Carson Wentz	437	251	2620	57.4%	6.0	16	3.7%	15	3.4%	59	50	326	72.8
Jalen Hurts	148	77	1061	52.0%	7.2	6	4.1%	4	2.7%	81t	13	59	77.5
Nate Sudfeld	12	5	32	41.7%	2.7	0	0.0%	1	8.3%	10	2	16	14.6
Greg Ward	1	1	15	100.0%	15.0	0	0.0%	0	0.0%	15	0	0	118.8
EAGLES	598	334	3728	55.9%	6.2	22	3.7%	20	3.3%	81t	65	401	72.9
OPPONENTS	530	364	4122	68.7%	7.8	27	5.1%	8	1.5%	69	49	324	102.4

		RUSHII	NG		
PLAYER	ATT	YDS	AVG	LG	TD
Miles Sanders	164	867	5.3	82t	6
Boston Scott	80	374	4.7	56t	1
Jalen Hurts	63	354	5.6	24	3
Carson Wentz	52	276	5.3	40	5
Corey Clement	21	75	3.6	7	1
Jordan Howard	7	27	3.9	11	0
Jalen Reagor	4	26	6.5	19	0
Jason Huntley	5	19	3.8	10	0
Nate Sudfeld	2	12	6.0	12	0
DeSean Jackson	1	12	12.0	12	0
John Hightower	1	1	1.0	1	0
Zach Ertz	0	0	0.0	0	0
Greg Ward	2	-4	-2.0	2	0
Adrian Killins	1	-12	-12.0	-12	0
EAGLES	403	2027	5.0	82t	16
OPPONENTS	481	2012	4.2	80	20

		RECEIV	ING		
PLAYER	REC	YDS	AVG	LG	TD
Greg Ward	53	419	7.9	32t	6
Dallas Goedert	46	524	11.4	41	3
Travis Fulgham	38	539	14.2	42t	4
Zach Ertz	36	335	9.3	42	1
Jalen Reagor	31	396	12.8	55	1
Miles Sanders	28	197	7.0	28	0
Boston Scott	25	212	8.5	18t	1
Richard Rodgers	24	345	14.4	33t	2
DeSean Jackson	14	236	16.9	81t	1
John Hightower	10	167	16.7	59	0
Quez Watkins	7	106	15.1	43	1
Alshon Jeffery	6	115	19.2	39	1
Corey Clement	5	25	5.0	12	0
J.J. Arcega-Whiteside	4	85	21.3	37	0
Deontay Burnett	3	19	6.3	10	0
Jason Croom	1	3	3.0	3t	1
Jalen Hurts	1	3	3.0	3	0
Adrian Killins	1	2	2.0	2	0
Jason Huntley	1	0	0.0	0	0
Hakeem Butler	0	0	0.0	0	0
EAGLES	334	3728	11.2	81t	22
OPPONENTS	364	4122	11.3	69	27



FIELD GOALS									
PLAYER	1-19	20-29	30-39	40-49	50+	TOTAL			
Jake Elliott	0/0	1/3	6/6	5/5	2/5	14/19			
EAGLES	0/0	1/3	6/6	5/5	2/5	14/19			
OPPONENTS	0/0	4/4	7/7	14/17	2/4	27/32			

	PUNTING									
PLAYER	NO	YDS	AVG	NET	ТВ	IN 20	LG	BLK		
Cameron Johnston	71	3318	46.7	40.6	6	26	66	1		
Jake Elliott	2	77	38.5	38.5	0	1	42	0		
EAGLES	74	3395	45.9	40.6	6	27	66	1		
OPPONENTS	71	3271	46.1	42.0	3	28	71	0		

KICKOFF RETURNS									
PLAYER	NO	YDS	AVG	LG	TD				
Boston Scott	28	590	21.1	46	0				
Jason Huntley	2	36	18.0	20	0				
Corey Clement	1	22	22.0	22	0				
EAGLES	31	648	20.9	46	0				
OPPONENTS	26	581	22.3	37	0				

		PUI	NT RETURNS			
PLAYER	NO	FC	YDS	AVG	LG	TD
Greg Ward	21	22	134	6.4	22	0
Jalen Reagor	4	4	94	23.5	73t	1
DeSean Jackson	1	1	2	2.0	2	0
EAGLES	26	27	230	8.8	73t	1
OPPONENTS	43	13	274	6.4	20	0



				CORING					
PLAYER	TD	RUSH	REC	RET	PAT	FG	2 PT	SAF	PTS
Jake Elliott	0	0	0	0	24/26	14/19	0	0	66
Miles Sanders	6	6	0	0			2	1	40
Greg Ward	6	0	6	0			1	0	38
Carson Wentz	5	5	0	0			0	0	30
Travis Fulgham	4	0	4	0			0	0	24
Jalen Hurts	3	3	0	0			0	0	18
Dallas Goedert	3	0	3	0			0	0	18
Jalen Reagor	2	0	1	1			1	0	14
Boston Scott	2	1	1	0			0	0	12
Richard Rodgers	2	0	2	0			0	0	12
Zach Ertz	1	0	1	0			1	0	8
J.J. Arcega-Whiteside	1	0	0	1			1	0	8
Quez Watkins	1	0	1	0			0	0	6
Jason Croom	1	0	1	0			0	0	6
Corey Clement	1	1	0	0			0	0	6
Alex Singleton	1	0	0	1			0	0	6
DeSean Jackson	1	0	1	0			0	0	6
Rodney McLeod	1	0	0	1			0	0	6
Alshon Jeffery	1	0	1	0			0	0	6
John Hightower	0	0	0	0			1	0	2
EAGLES	42	16	22	4	24/26	14/19	7	1	334
OPPONENTS	48	20	27	1	45/47	27/32	0	2	418



				DEFEN	ISE					
PLAYER	TOTAL	SOLO	ASST	TFL	SACKS	QPH	INT	PD	FF	FR
Alex Singleton	119	87	32	5	2.0	6	1	1	0	2
Jalen Mills	105	74	31	8	1.5	6	1	3	1	0
Rodney McLeod	94	59	35	4	0.0	1	1	9	0	2
Darius Slay	77	66	11	1	0.0	1	1	10	0	0
T. J. Edwards	65	44	21	5	2.0	2	1	1	1	0
Brandon Graham	53	37	16	15	8.0	31	0	0	2	1
Nathan Gerry	50	34	16	3	1.0	1	0	2	0	0
Avonte Maddox	50	41	9	1	0.0	0	0	7	0	0
Marcus Epps	49	37	12	0	0.0	0	2	6	0	0
Nickell Robey-Coleman	49	39	10	1	0.0	0	0	2	1	1
Fletcher Cox	48	32	16	8	6.5	20	0	0	2	0
Duke Riley	45	34	11	2	0.5	0	1	1	1	0
Josh Sweat	45	27	18	7	6.0	19	0	2	2	0
Malik Jackson	42	24	18	7	2.5	28	0	2	0	1
Derek Barnett	40	28	12	9	5.5	26	0	0	0	0
Javon Hargrave	38	24	14	5	4.5	18	0	0	0	1
Cre'Von LeBlanc	25	19	6	1	1.0	1	0	3	1	1
Vinny Curry	23	13	10	3	3.0	21	0	0	0	1
K'Von Wallace	22	15	7	0	0.0	1	0	0	0	0
Michael Jacquet	18	15	3	0	1.0	0	0	3	1	0
Genard Avery	14	10	4	4	1.5	7	0	1	0	0
Will Parks	11	11	0	2	0.0	0	0	0	0	0
Hassan Ridgeway	11	8	3	1	1.0	2	0	0	0	0
Grayland Arnold	10	6	4	1	0.0	0	0	1	0	0
T.Y. McGill	9	4	5	3	0.5	3	0	0	0	0
Kevon Seymour	7	5	2	0	0.0	0	0	0	0	0
Shaun Bradley	6	4	2	1	0.0	0	0	0	0	0
Davion Taylor	5	4	1	0	0.0	0	0	0	0	0
Raequan Williams	5	4	1	1	1.0	2	0	0	0	0
Blake Countess	4	3	1	0	0.0	0	0	0	0	0
Rudy Ford	4	3	1	1	0.0	0	0	0	0	0
Trevor Williams	4	4	0	0	0.0	0	0	1	0	0
Rashad Smith	3	3	0	0	0.0	0	0	0	0	0
Joe Bachie	2	2	0	0	0.0	0	0	0	0	0
Jameson Houston	1	1	0	0	0.0	0	0	0	0	0
Joe Ostman	1	1	0	0	0.0	0	0	0	0	0
TOTALS	1,154	822	332	99	49.0	196	8	55	12	10

		INTERCEP	TIONS		
PLAYER	NO	YDS	AVG	LG	TD
Marcus Epps	2	0	0.0	0	0
Alex Singleton	1	30	30.0	30t	1
Darius Slay	1	25	25.0	25	0
Rodney McLeod	1	21	21.0	21	0
T.J. Edwards	1	13	13.0	13	0
Duke Riley	1	7	7.0	7	0
Jalen Mills	1	5	5.0	5	0
EAGLES	8	101	12.6	30t	1
OPPONENTS	20	132	6.6	50t	1



DEFENSIVE LEADERS	
SACKS	
Brandon Graham	8.0
Fletcher Cox	6.5
Josh Sweat	6.0
Derek Barnett	5.5
Javon Hargrave	4.5
TACKLES FOR LOSS	
Brandon Graham	15
Derek Barnett	9
Fletcher Cox	8
Jalen Mills	8
Two players tied	7
QB PRESSURES & HITS	
Brandon Graham	31
Malik Jackson	28
Derek Barnett	26
Vinny Curry	21
Fletcher Cox	20
PASSES DEFENSED	
Darius Slay	10
Rodney Mcleod	9
Avonte Maddox	7
Marcus Epps	6
Several players tied	3
FORCED FUMBLES	
Fletcher Cox	2
Brandon Graham	2
Josh Sweat	2
Several players tied	1
FUMBLE RECOVERIES	
Rodney McLeod	2
Alex Singleton	2
Several players tied	1
FUMBLE RECOVERIES (SPECIAL TEAMS)	

SPECIAL TEAMS TACKLES	
PLAYER	МО
Rudy Ford	13
Shaun Bradley	12
Marcus Epps	11
Duke Riley	11
Corey Clement	10
Alex Singleton	9
T.J. Edwards	8
Rick Lovato	8
Davion Taylor	8
K'Von Wallace	6
Grayland Arnold	3
Richard Rodgers	3
Genard Avery	2
Nathan Gerry	2
Michael Jacquet	2
Craig James	2
Will Parks	2
Josh Sweat	2
Hakeem Butler	1
Jake Elliott	1
Rodney McLeod	1
Joe Ostman	1
Elijah Riley	1
Kevon Seymour	1
TOTALS	120



		WEEKLY	NFL RANKINGS	;		
		OFFENSE			DEFENSE	
WEEK	Rush	Pass	Total	Rush	Pass	Total
Week 1	30	T-21	29	5	3	1
Week 2	29	23	28	22	5	9
Week 3	17	24	24	9	7	5
Week 4	18	27	28	12	17	1 Ot
Week 5	18	26	28	17	10	13
Week 6	12	26	27	21t	12	16
Week 7	15	24	25	24	7	12
Week 8	13	27	27	24	4	10
Week 9	13	27	27	24	4	10
Week 10	10	27	27	26	6	11
Week 11	12	28	26	25	6	10
Week 12	13	27	28	23t	8	9
Week 13	14	28	29	25	6	13
Week 14	9	28	26	24	9	14
Week 15	10	27	22	23t	16	20
Week 16	9	27	22	24	20t	21
Week 17	9	28	24t	23	15	19

	RED ZONE DRIVES														
	TOTAL	TD	FG	MFG	DOWN	FUM	INT	CLOCK	PTS	TD%	SCORE%				
EAGLES	46	28	6	2	1	2	4	1	209	60.9	73.9				
OPPONENTS	51	33	9	0	3	2	2	2	257	64.7	82.3				

	GOAL-TO-GO DRIVES													
	TOTAL	TD	FG	MFG	DOWN	FUM	INT	CLOCK	PTS	TD%	SCORE%			
EAGLES	29	23	1	1	2	1	1	0	159	79.3	82.8			
OPPONENTS	38	28	4	0	3	2	1	0	207	73.7	84.2			

	LONGEST DRIVES	
	EAGLES	OPPONENTS
MOST PLAYS	16 (twice) at SF (10/4/20)	16 vs LAR (9/20/20)
	16-62 (7:31), FG	16-68 (5:49), FG
MOST YARDS	96 vs NO (12/13/20)	99 at GB (12/6/20)
	4-96 (0:38), TD	7-99(4:21), TD
MOST TIME	8:11 vs NO (12/13/20)	8:13 vs WAS (1/3/21)
	13-39 (8:11), Downs	15-91 (8:13), TD

	LONGEST TOUCHDOWN DRIVES	
	EAGLES	OPPONENTS
MOST PLAYS	15 vs Sea (11/30/20)	Twice; last: 15 vs WAS (1/3/21)
	15-75 (5:15)	15-91 (8:13)
MOST YARDS	96 vs NO (12/13/20)	99 at GB (12/6/20)
	4-96 (0:38)	7-99 (4:21)
MOST TIME	6:59 vs Cin. (9/27/20)	8:13 vs WAS (1/3/21)
	16-82 (6:59)	15-91 (8:13)

REPLAY CHALLENGES - EAGLES (4 CHALLENGES, 2 OVERTURNED), OPPONENTS (1 CHALLENGE, 1 OVERTURNED)



	GAME-BY-GAME OFFENSE																			
			sco	ORE			1ST D	OWN		3RD I	OOWN	4TH [	OOWN	N	ET YARD	os				
GAME		PTS	OPP PTS	DIFF	ο	TOTAL	RUSH	PASS	PEN	CONV	АТТ	CONV	ATT	TOTAL	RUSH	PASS	Ф	PEN	PEN YDS	4OF
Sep 13	at Was	17	27	-10		19	3	13	3	5	14	0	2	265	57	208	3	3	20	30:39
Sep 20	LAR	19	37	-18		25	11	13	1	7	12	0	1	363	121	242	3	5	30	28:47
Sep 27	Cin	23	23	0	0	27	12	11	4	10	21	0	0	381	175	206	2	11	93	37:44
Oct 4	at SF	25	20	5		18	6	9	3	4	13	2	2	267	93	174	1	3	25	29:29
Oct 11	at Pit	29	38	-9		20	4	14	2	10	14	0	1	336	94	242	2	9	84	25:17
Oct 18	Bal	28	30	-2		19	6	10	3	3	12	1	3	364	134	170	1	3	20	23:30
Oct 22	NYG	22	21	1		27	8	16	3	4	13	1	2	442	96	346	1	7	75	32:38
Nov 1	Dal	23	9	14		18	6	8	4	3	8	0	3	222	119	103	4	4	28	27:10
Nov 15	at NYG	17	27	-10		22	9	11	2	0	9	1	3	346	156	190	0	11	74	28:17
Nov 22	at Cle	17	22	-5		19	6	11	2	2	12	2	2	315	106	209	3	5	33	28:16
Nov 30	Sea	17	23	-6		18	4	11	3	8	17	0	3	250	70	221	1	9	79	27:03
Dec 6	at GB	16	30	-14		17	7	8	2	4	13	1	1	278	117	161	1	4	40	28:21
Dec 13	NO	24	21	3		21	11	7	3	4	13	2	4	413	246	167	1	6	27	30:16
Dec 20	at Ari	26	33	-7		26	5	18	3	6	18	3	4	422	117	305	0	9	69	32:13
Dec 27	at Dal	17	37	-20		24	9	12	3	7	17	1	2	477	151	326	3	12	115	29:22
Jan 3	Was	14	20	-6		16	7	5	4	5	14	1	2	216	118	98	3	6	41	29:12
TOTALS		334	418	-84	0	336	114	177	45	82	220	15	35	5354	2027	3327	29	107	853	28:58

GAME-BY-GAME DEFENSE																				
			sco	ORE			1ST [	OOWN		3RD [	OOWN	4TH I	OOWN	N	ET YARD	s				'
GAME		PTS	OPP PTS	DIFF	ТО	TOTAL	RUSH	PASS	PEN	CONV	АТТ	CONV	АТТ	TOTAL	RUSH	PASS	5	PEN	PEN YDS	TOP
Sep 13	at Was	27	17	10		18	5	11	2	5	18	1	2	239	80	159	0	7	55	29:21
Sep 20	LAR	37	19	18		30	11	17	2	7	12	1	1	449	191	258	1	4	24	31:13
Sep 27	Cin	23	23	0	0	24	2	19	3	3	13	0	0	304	48	256	0	9	73	32:16
Oct 4	at SF	20	25	-5		25	4	20	1	5	11	0	1	417	116	301	3	6	42	30:31
Oct 11	at Pit	38	29	9		25	7	13	5	11	15	0	0	367	136	231	1	8	86	34:43
Oct 18	Bal	20	28	2		17	7	10	0	6	16	0	0	355	182	173	0	12	132	36:30
Oct 22	NYG	21	22	-1		17	6	8	3	3	10	0	0	325	160	165	3	9	62	27:22
Nov 1	Dal	9	23	-14		21	10	10	1	4	16	2	4	265	133	132	2	7	68	32:50
Nov 15	at NYG	27	17	10		22	7	12	3	5	14	1	2	382	151	231	0	7	64	31:43
Nov 22	at Cle	22	17	5		17	7	9	1	4	14	0	2	324	137	187	1	3	53	31:44
Nov 30	Sea	23	17	6		20	4	11	5	2	10	0	2	301	76	225	0	8	83	32:57
Dec 6	at GB	30	16	14		20	6	14	0	5	12	1	1	437	149	288	0	5	30	31:39
Dec 13	NO	21	24	-3		20	5	15	0	5	12	0	1	358	96	262	2	8	52	29:44
Dec 20	at Ari	33	26	7		26	4	19	3	3	10	1	2	526	103	423	3	9	83	27:47
Dec 27	at Dal	37	17	20		22	7	13	2	6	13	0	0	513	151	362	1	5	73	30:38
Jan 3	Was	20	14	6		16	6	8	2	6	15	0	0	248	103	145	2	5	56	30:48
TOTALS		418	334	84	0	340	98	209	33	80	211	7	18	5810	2012	3798	19	112	1036	58:10



			EAG	LES GAME-B	Y-GAME LEADER	es		
GAME		PASS YARDS	RUSH YARDS	RECEPTIONS	REC YARDS	TOUCHDOWNS	TACKLES	SACKS
Sep 13	at Was	C. Wentz - 270	B. Scott - 35	D. Goedert - 8	D. Goedert - 101	Two players - 1	A. Maddox - 9	J. Sweat - 1.0
Sep 20	LAR	C. Wentz - 242	M. Sanders - 95	D. Jackson - 6	D. Jackson - 64	Two players - 1	J. Mills - 14	B. Graham - 1.0
Sep 27	Cin	C. Wentz - 225	M. Sanders - 95	G. Ward - 11	G. Ward - 72	Two players - 1	R. McLeod - 10	Two players - 2.0
Oct 4	at SF	C. Wentz - 193	M. Sanders - 46	Two players - 4	T. Fulgham - 57	Three players - 1	R. McLeod - 13	Several players-1.0
Oct 11	at Pit	C. Wentz - 258	M. Sanders - 80	T. Fulgham - 10	T. Fulgham - 152	Miles Sanders - 2	D. Riley - 11	Two players - 0.5
Oct 18	Bal	C. Wentz - 213	M. Sanders - 118	T. Fulgham - 6	T. Fulgham - 75	C. Wentz - 2	A. Singleton - 9	B. Graham - 2.0
Oct 22	NYG	C. Wentz - 359	B. Scott - 46	R. Rodgers - 6	R. Rodgers - 85	Three players - 1	N. Gerry - 7	Several players-1.0
Nov 1	Dal	C. Wentz - 123	B. Scott - 70	T. Fulgham - 6	T. Fulgham - 78	Two players - 1	T.J. Edwards - 9	Several players-1.0
Nov 15	at NYG	C Wentz - 208	M. Sanders - 85	G. Ward - 5	R. Rodgers - 60	Two players - 1	A. Singleton - 12	Two players - 1.0
Nov 22	at Cle	C. Wentz - 235	M. Sanders - 66	D. Goedert - 5	D. Goedert - 77	Two players - 1	A. Singleton - 9	Three players - 1.0
Nov 30	Sea	C. Wentz - 215	C. Wentz - 42	D. Goedert - 7	D. Goedert - 75	Two players - 1	D. Slay - 9	Two players - 1.0
Dec 6	at GB	J. Hurts - 109	M. Sanders - 31	D. Goedert - 5	D. Goedert - 66	Two players - 1	A. Singleton - 12	Two players - 1.0
Dec 13	NO	J. Hurts - 167	M. Sanders - 115	Two players - 4	J. Reagor - 46	M. Sanders - 2	A. Singleton - 11	Two players - 2.0
Dec 20	at Ari	J. Hurts - 338	M. Sanders - 64	J. Reagor - 5	T. Ertz - 69	G. Ward - 2	A. Singleton - 11	Two players - 0.5
Dec 27	at Dal	J. Hurts - 342	J. Hurts - 69	M. Sanders - 4	D. Jackson - 81	Two players - 1	A. Singleton - 8	Two players - 1.0
Jan 3	Was	J. Hurts - 72	B. Scott - 65	Z. Ertz - 3	Arcega-Whiteside - 40	J. Hurts - 2	A. Singleton - 14	Three players - 1.0

			ОРР	ONENT GAME-	BY-GAME LEAD	ERS		
GAME		PASS YARDS	RUSH YARDS	RECEPTIONS	REC YARDS	TOUCHDOWNS	TACKLES	SACKS
Sep 13	at Was	D. Haskins - 178	A. Gibson - 36	T. McLaurin - 5	T. McLaurin - 61	P. Barber - 2	Two players - 8	R. Kerrigan - 2.0
Sep 20	LAR	J. Goff - 267	D. Henderson - 81	Two players - 5	C. Kupp - 81	T. Higbee - 3	M. Kiser - 16	
Sep 27	Cin	J. Burrow - 312	J. Mixon - 49	T. Boyd - 10	T. Boyd - 125	T. Higgins - 2	C. Dunlap - 9	C. Lawson - 2.0
Oct 4	at SF	N. Mullens - 200	J. McKinnon - 54	G. Kittle - 15	G. Kittle - 183	Four players - 1	K. Alexander - 9	Two players - 1.0
Oct 11	at Pit	B. Roethlisberger-239	R. McCloud - 63	C. Claypool - 7	C. Claypool - 110	C. Claypool - 3	M. Hilton - 8	S. Tuitt - 1.5
Oct 18	Bal	L. Jackson - 186	L. Jackson - 108	M. Brown - 4	M. Brown - 57	Three players - 1	M. Humphrey - 8	C. Campbell - 3.0
Oct 22	NYG	D. Jones - 187	D. Jones - 92	Two players - 6	S. Shepard - 59	Three players - 1	B. Martinez - 9	Three players - 1.0
Nov 1	Dal	B. DiNucci - 180	E. Elliott - 63	M. Gallup - 7	M. Gallup - 61		Two players - 7	Four players - 1.0
Nov 15	at NYG	D. Jones - 244	D. Jones - 64	S. Shepard - 6	D. Slayton - 93	W. Gallman - 2	J. Peppers - 7	Two players - 1.0
Nov 22	at Cle	B. Mayfield - 204	N. Chubb - 114	Three players - 3	K. Hodge - 73	Two players - 1	A. Sendejo - 6	O. Vernon - 3.0
Nov 30	Sea	R. Wilson - 230	C. Carson - 41	D. Metcalf - 10	D. Metcalf - 177	Two players - 1	J. Adams - 9	Five players - 1.0
Dec 6	at GB	A. Rodgers - 295	A. Jones - 130	D. Adams - 10	D. Adams - 121	D. Adams -2	C. Kirksey - 7.0	K. Keke - 2.0
Dec 13	NO	T. Hill - 291	A. Kamara - 50	M. Thomas - 8	M. Thomas -84	Three players - 1	Two players - 7	
Dec 20	at Ari	K. Murray - 406	C. Edmonds - 47	D. Hopkins -9	D. Hopkins - 169	Four players - 1	Z. Allen - 11	D. Gardeck - 2.0
Dec 27	at Dal	A. Dalton - 377	E. Elliott - 105	M. Gallup - 6	Two players - 121	M. Gallup -2	J. Smith - 11	R. Gregory - 1.5
Jan 3	Was	A. Smith - 162	A. Gibson - 75	T. McLaurin -7	C. Sims - 43	Two players - 1	J. Bostic - 8	Three players - 1.0



EAGLES DRIVE EFFICIENCY															
							DRIV	ES ENDED	BY						
GAME		QUARTERBACK	DRIVES	TD	FG	MFG	PUNT	DOWN	INT	FUM	SAF	CLOCK	PTS	PTS/DR	DR %
Sep 13	at Was	C. Wentz	15	2	1	1	5	2	2	1	0	1	17	1.13	20.0
Sep 20	LAR	C. Wentz	10	2	2	0	2	1	2	1	0	0	19	1.9	40.0
Sep 27	Cin	C. Wentz	13	2	3	0	6	0	2	0	0	0	23	1.77	38.5
Oct 4	at SF	C. Wentz	10	2	1	0	6	0	1	0	0	0	17	1.7	30.0
Oct 11	at Pit	C. Wentz	10	4	0	1	2	0	2	0	0	1	29	2.9	40.0
Oct 18	Bal	C. Wentz	14	4	0	1	6	2	0	1	0	0	28	2.0	28.6
Oct 22	NYG	C. Wentz	13	3	1	1	5	1	1	0	0	1	22	1.69	30.8
Nov 1	Dal	C. Wentz	11	2	0	0	2	2	2	2	0	1	13	1.18	18.2
Nov 15	at NYG	C. Wentz	10	2	1	0	5	2	0	0	0	0	17	1.7	30.0
Nov 22	at Cle	C. Wentz	13	2	1	0	6	0	2	1	1	0	17	1.31	23.1
Nov 30	Sea	C. Wentz	11	2	1	0	5	2	1	0	0	0	17	1.5	27.3
Dec 6	at GB	C. Wentz	5	0	1	0	3	0	0	0	0	1	3	0.6	20.0
		J. Hurts	4	1	0	0	2	0	1	0	0	0	7	1.75	25.0
		TOTAL	9	1	1	0	5	0	1	0	0	1	10	1.1	22.2
Dec 13	NO	J. Hurts	12	3	1	1	3	2	0	1	0	1	24	2.0	33.3
Dec 20	at Ari	J. Hurts	13	4	0	0	5	1	0	0	1	1	26	2.0	30.8
Dec 27	at Dal	J. Hurts	13	2	1	0	5	1	2	1	0	1	17	1.3	23.1
Jan 3	Was	J. Hurts	9	2	0	0	4	1	1	0	0	1	14	1.5	22.2
		N. Sudfeld	4	0	0	0	1	0	1	1	0	1	0	0.0	0.0
		TOTAL	13	2	0	0	5	1	2	1	0	2	14	1.1	15.4
		C. Wentz	135	27	12	4	53	12	15	6	1	5	222	1.64	28.9
		J. Hurts	51	12	2	1	19	5	4	2	1	4	88	1.72	27.4
		N. Sudfeld	4	0	0	0	1	0	1	1	0	1	0	0.0	0.0
		TOTAL	190	39	14	5	73	17	20	9	2	10	310	1.63	27.9

					ОРРО	NENT [	ORIVE E	FFICIE	NCY						
							DRIV	ES ENDED	BY						
GAME		QUARTERBACK	DRIVES	TD	FG	MFG	PUNT	DOWN	INT	FUM	SAF	CLOCK	PTS	PTS/DR	DR %
Sep 13	at Was	D. Haskins	15	3	2	1	7	1	0	0	0	1	27	1.80	33.3
Sep 20	LAR	J. Goff	10	5	1	0	2	0	0	0	0	2	37	3.70	60.0
Sep 27	Cin	J. Burrow	15	2	3	0	7	0	0	0	0	3	23	1.53	33.3
Oct 4	at SF	N. Mullens	10	2	0	0	4	0	2	1	0	1	14	1.4	20.0
		C. Beathard	2	1	0	0	0	1	0	0	0	0	6	3.0	50.0
		TOTAL	12	2	0	0	4	1	2	1	0	1	20	1.7	25.0
Oct 11	at Pit	B. Roethlisberger	10	5	1	0	2	0	0	1	0	1	38	3.8	60.0
Oct 18	Bal	L. Jackson	14	3	3	0	7	0	0	0	0	1	30	2.14	42.9
Oct 22	NYG	D. Jones	13	3	0	0	6	0	1	2	0	1	21	1.61	23.1
Nov 1	Dal	B. DiNucci	12	0	3	1	3	1	0	3	1	1	9	0.75	25.0
Nov 15	at NYG	D. Jones	11	3	2	0	4	1	0	0	0	1	27	2.5	45.5
Nov 22	at Cle	B. Mayfield	13	1	2	1	5	2	0	1	0	1	13	1.0	23.1
Nov 30	Sea	R. Wilson	12	2	3	0	3	2	0	0	0	2	23	1.9	41.7
Dec 6	at GB	A. Rodgers	10	4	1	0	4	0	0	0	0	1	30	3.0	50.0
Dec 13	NO	T. Hill	11	3	0	2	4	0	1	1	0	0	21	1.9	27.3
Dec 20	at Ari	K. Murray	13	4	1	0	3	1	1	2	0	1	33	2.5	38.5
Dec 27	at Dal	A. Dalton	13	4	3	0	4	0	1	0	0	1	37	2.8	53.8
Jan 3	Was	A. Smith	12	2	2	0	6	0	2	0	0	0	20	1.7	33.3
		TOTAL	196	46	27	5	71	9	8	- 11	1	18	409	2.1	37.2



					EAGL	ES THIRE	DOWNS					
GAME		1	2	3	4	5	6	7	8	9	10+	TOTAL
Sep 13	at Was	0-0	2-2	0-1	0-1	0-1	0-0	1-2	1-1	0-0	1-6	5-14
Sep 20	LAR	0-0	2-3	2-2	1-1	0-1	1-2	0-0	0-1	0-0	1-2	7-12
Sep 27	Cin	2-2	0-0	3-5	1-1	0-0	1-1	0-3	1-2	1-2	1-5	10-21
Oct 4	at SF	2-2	1-1	1-1	0-0	0-0	0-2	0-0	0-4	0-2	0-1	4-13
Oct 11	at Pit	2-2	0-0	1-1	2-2	0-2	0-0	0-0	1-1	1-1	3-5	10-14
Oct 18	Bal	0-0	0-1	0-0	0-0	0-2	1-2	0-0	1-1	0-1	1-5	3-12
Oct 22	NYG	1-3	0-0	1-1	1-1	0-0	0-0	0-3	0-1	0-2	1-2	4-13
Nov 1	Dal	2-2	0-0	1-2	0-0	0-0	0-2	0-1	0-0	0-0	0-1	3-8
Nov 15	at NYG	0-2	0-0	0-1	0-0	0-0	0-0	0-0	0-0	0-0	0-6	0-9
Nov 22	at Cle	0-0	2-2	0-2	0-1	0-0	0-1	0-1	0-1	0-2	0-2	2-12
Nov 30	Sea	1-1	3-4	1-1	1-1	1-2	0-0	1-2	0-1	0-1	0-4	8-17
Dec 6	at GB	1-1	0-0	0-0	2-2	0-0	1-1	0-1	0-1	0-0	0-7	4-13
Dec 13	NO	0-0	1-1	0-1	2-4	0-1	0-0	1-1	0-1	0-1	0-3	4-13
Dec 20	at Ari	1-2	1-1	0-1	0-1	1-1	0-2	1-1	0-2	0-0	2-7	6-18
Dec 27	at Dal	2-3	1-2	1-2	1-3	1-2	0-0	0-0	0-0	1-1	0-4	7-17
Jan 3	Was	2-2	1-2	0-1	0-2	0-1	1-1	1-2	0-0	0-0	0-3	5-14
TOTALS		16-22	14-19	11-22	11-20	3-13	5-14	5-17	4-17	3-13	10-63	82-220
		(72.7%)	(73.7%)	(50.0%)	(55.0%)	(23.1%)	(35.7%)	(29.4%)	(23.5%)	(23.1%)	(15.9%)	(37.3%)

					OPPO	NENT THII	RD DOWN	IS				
GAME		1	2	3	4	5	6	7	8	9	10+	TOTAL
Sep 13	at Was	1-1	0-3	1-2	0-2	0-0	1-2	0-0	1-2	1-2	0-4	5-18
Sep 20	LAR	1-1	2-2	2-2	0-0	0-0	1-2	0-1	0-0	1-2	0-2	7-12
Sep 27	Cin	0-0	1-2	0-1	0-1	0-0	1-1	0-1	0-1	0-0	1-6	3-13
Oct 4	at SF	2-2	0-0	0-0	0-0	1-1	1-1	1-1	0-0	0-0	0-6	5-11
Oct 11	at Pit	1-1	1-1	0-0	4-4	1-1	2-2	0-0	1-1	0-0	1-5	11-15
Oct 18	Bal	1-1	0-1	1-1	0-1	1-1	0-0	0-1	0-0	0-2	3-8	6-16
Oct 22	NYG	0-0	1-1	0-0	0-0	1-1	0-0	0-2	0-0	1-1	0-5	3-10
Nov 1	Dal	2-3	0-0	0-0	1-2	0-1	0-1	1-2	0-0	0-0	0-7	4-16
Nov 15	at NYG	2-3	1-3	1-1	0-1	1-2	0-0	0-0	0-0	0-1	0-3	5-14
Nov 22	at Cle	1-1	0-1	0-0	1-2	0-3	0-0	1-2	0-1	0-1	1-3	4-14
Nov 30	Sea	0-0	0-0	0-1	0-1	1-1	0-0	0-1	0-0	0-1	1-5	2-10
Dec 6	at GB	0-1	0-0	2-2	2-2	1-1	0-1	0-1	0-0	0-0	0-4	5-12
Dec 13	NO	1-2	0-0	0-1	0-0	1-2	2-3	0-0	0-2	1-1	0-1	5-12
Dec 20	at Ari	0-1	1-2	0-0	0-1	0-1	0-0	1-1	1-1	0-0	0-3	3-10
Dec 27	at Dal	0-1	1-2	2-3	2-4	0-1	0-0	0-0	0-0	1-1	0-1	6-13
Jan 3	Was	2-2	0-0	0-1	0-2	1-3	1-2	0-1	1-1	0-0	1-3	6-15
TOTALS		14-20	8-18	9-15	10-23	9-19	9-15	4-14	4-9	5-12	8-66	80-211
		(70.0%)	(44.4%)	(60.0%)	(43.5%)	(47.4%)	(60.0%)	(28.6%)	(44.4%)	(41.7%)	(12.1%)	(37.9%)



		TAKEAWAYS				
GAME		TURNOVER	STARTING LOS	POINT OF TURNOVER	QUARTER	RESULT (POINTS)
Sep 13	at Was					
Sep 20	LAR					
Sep 27	Cin					
Oct 4	at SF	*R. McLeod INT (N. Mullens)	PHI 14	PHI 6	2	Punt (0)
		M. Jackson FR (C. LeBlanc FF of N. Mullens)	SF 45	SF 42	4	Touchdown (7)
		+ A. Singleton INT (N. Mullens)	SF 25	SF 30	4	Touchdown (7)
Oct 11	at Pit	C. LeBlanc FR (D. Riley FF of B. Roethlisberger)	PIT 49	PHI 39	4	Missed FG (0)
Oct 18	Bal					
Oct 22	NYG	J. Mills INT (D. Jones)	PHI 47	PHI 39	2	Interception (0)
		R. McLeod FR (J. Sweat FF of D. Lewis)	NYG 35	NYG 39	2	Missed FG (0)
		V. Curry FR (B. Graham FF of D. Jones)	NYG 23	NYG 17	4	End of Game (0)
Nov 1	Dal	*B. Graham FR (B. Graham FF of B. DiNucci)	PHI 7	PHI 17	1	Touchdown (7)
		+ R. McLeod FR (T. Edwards FF of B. DiNucci)	PHI 21	PHI 31	4	Touchdown (6)
Nov 15	at NYG					
Nov 22	at Cle	A. Singleton FR (F. Cox FF of B. Mayfield)	CLV 30	CLV 20	3	Touchdown (7)
Nov 30	Sea					
Dec 6	at GB					
Dec 13	NO	D. Riley INT (T. Hill)	NO 39	NO 39	2	Field Goal (3)
		J. Hargrave FR (J. Sweat FF of T. Hill)	PHI 42	PHI 48	4	Touchdown (7)
Dec 20	at Ari	*A. Singleton FR (M. Jacquet FF of D. Hopkins)	PHI 9	PHI 5	1	Safety (0)
		N. Robey-Coleman FR (N. Robey-Coleman FF of K. Murray)	AZ 30	AZ 19	2	Touchdown (7)
		*(TB) M. Epps INT (K. Murray)	PHI 7	PHI 0	3	Touchdown (6)
Dec 27	at Dal	D. Slay INT (A. Dalton)	DAL 27	PHI 47	3	Clock (0)
Jan 3	Was	M. Epps INT (A. Smith)	WAS 20	WAS 15	3	Downs (0)
		T. Edwards INT (A. Smith)	PHI 41	PHI 28	4	Fumble (0)
TOTALS:	17 takeaw	ays resulting in 57 points				
L.O.S. Lin	e of scrimr	nage * Red zone play + Touchdown return (ST) Special teams play	(TB) Touchback	(OFF) Offens	sive recovery	

2020 PHILADELPHIA EAGLES GAME NOTES



		G	IVEAWAYS				
GAME		TURNOVER	STARTING LOS	POINT OF TURNOVER	RESULTING LOS	QUARTER	RESULT (POINTS)
Sep 13	at Was	F. Moreau INT (C. Wentz)	PHI 28	PHI 45	PHI 45	2	Touchdown (7)
		J. Moreland INT (C. Wentz)	PHI 45	WAS 48	PHI 20	3	Touchdown (7)
		R. Kerrigan FR (D. Payne FF of C. Wentz)	PHI 25	PHI 22	PHI 16	4	Downs (0)
Sep 20	LAR	K.Young FR (M. Kiser FF of M. Sanders)	PHI 35	PHI 41	PHI 41	1	Touchdown (7)
		D. Williams INT (C. Wentz)	LA 21	LA -2	LA 20	3	Field Goal (3)
		T. Hill INT (C. Wentz)	PHI 36	PHI 42	PHI 42	4	End of Game (0)
Sep 27	Cin	L. Wilson INT (C. Wentz)	PHI 48	CIN 44	CIN 44	1	Punt (0)
		L. Sims INT (C. Wentz)	PHI 28	PHI 44	PHI 44	3	Field Goal (3)
Oct 4	at SF	A. Al-Shaair INT (C. Wentz)	SF 39	SF 35	SF 35	1	Punt (0)
Oct 11	at Pit	S. Nelson INT (C. Wentz)	PHI 15	PHI 26	PHI 23	3	Touchdown (7)
		S. Nelson INT (C. Wentz)	PHI 15	PIT 25	PIT 25	4	End of Game (0)
Oct 18	Bal	C. Clark FR (D. Elliott FF of C. Wentz)	PHI 30	PHI 35	PHI 33	1	Touchdown (7)
Oct 22	NYG	*J. Bradberry INT (C. Wentz)	NYG 20	NYG -4	NYG 20	2	Punt (0)
lov 1	Dal	D. Wilson FR (D. Wilson FF of C. Wentz)	PHI 35	PHI 25	PHI 25	1	Fumble (0)
		D. Armstrong FR (L. Vander Esch FF of C. Wentz)	DAL 44	PHI 48	PHI 46	2	Field Goal (3)
		(TB) T. Diggs INT (C. Wentz)	DAL 34	DAL -5	DAL 20	2	Punt (0)
		T. Diggs INT (C. Wentz)	PHI 49	DAL -2	DAL 31	3	Missed Field Goal (0)
Nov 15	at NYG						
Nov 22	at Cle	*K. Joseph FR (C. Malveaux FF of M. Sanders)	CLV 5	CLV 4	CLV 4	1	Downs (0)
		+S. Takitaki INT (C. Wentz)	CLV 46	CLV 50		2	Touchdown (7)
		*D. Ward INT (C. Wentz)	CLV 10	CLV 3	CLV 3	4	Punt (0)
Nov 30	Sea	Q. Diggs INT (C. Wentz)	SEA 15	SEA -1	SEA 20	4	Punt (0)
Dec 6	at GB	D. Savage INT (J.Hurts)	GB 33	GB 30	GB 34	4	End of Game (0)
Dec 13	NO	M. Jenkins FR (K. Alexander FF of J. Hurts)	PHI 48	NO 49	NO 49	4	Touchdown (7)
Dec 20	at Ari						
Dec 27	at Dal	*(TB) A. Brown INT (J. Hurts)	DAL 17	DAL 0	DAL 20	4	Punt (0)
		*J. Smith FR (R. Gregory FF of J. Hurts)	DAL 18	DAL 15	DAL 13	4	Touchdown (7)
		T. Diggs INT (J. Hurts)	DAL 41	DAL 21	DAL 31	4	End of Game (0)
an 3	Was	K. Curl INT (J. Hurts)	PHI 25	PHI 32	PHI 32	1	Field Goal (3)
		J. Reaves INT (N. Sudfeld)	PHI 16	WAS 45	WAS 45	4	Interception (0)
		C. Young FR (N. Sudfeld)	PHI 46	PHI 42	PHI 35	4	Field Goal (3)

TOTALS: 29 giveaways resulting in 71 points

L.O.S. Line of scrimmage \* Red zone play + Touchdown return (ST) Special teams play (TB) Touchback (OFF) Offensive recovery

# 20+ YARD PLAYS



# **EAGLES 20+ YARD PLAYS**

20

PASSING	(20+ YARDS)
81	Jalen Hurts to DeSean Jackson (12/27/20 at DAL)
59	Carson Wentz to John Hightower (10/22/20 vs NYG)
55	Carson Wentz to Jalen Reagor (9/13/20 at Was.)
50	Carson Wentz to John Hightower (10/18/20 vs. Bal)
43	Jalen Hurts to Quez Watkins (12/27/20 at DAL)
42	Jalen Hurts to Zach Ertz (12/20/20 at Ari)
42	Carson Wentz to Travis Fulgham (10/4/20 at SF)
41	Carson Wentz to Dallas Goedert (12/6/20 at GB)
40	Carson Wentz to Travis Fulgham (10/22/20 vs NYG)
39	Jalen Hurts to Alshon Jeffery (12/20/20 at Ari)
39	Jalen Hurts to Jalen Reagor (12/13/20 vs NO)
37	Carson Wentz to J.J Arcega-Whiteside (10/11/20 at Pit.)
34	Jalen Hurts to Jalen Reagor (12/6/20 at GB)
34	Carson Wentz to Dallas Goedert (9/13/20 at Was.)
33	Carson Wentz to Richard Rodgers (11/30/20 vs SEA)
32	Jalen Hurts to Quez Watkins (12/20/20 at Ari)
32	Jalen Hurts to Greg Ward (12/6/20 at GB)
32	Carson Wentz to Dallas Goedert (11/22/20 at Cle)
32	Carson Wentz to Travis Fulgham (11/2/20 vs. DAL)
31	Carson Wentz to Travis Fulgham (10/11/20 at Pit)
30	Jalen Hurts to J.J. Arcega-Whiteside (1/3/21 vs. WAS)
30	Carson Wentz to Richard Rodgers (10/22/20 vs NYG)
30	Carson Wentz to Zach Ertz (9/27/20 vs. Cin.)
29	Carson Wentz to Richard Rodgers (11/22/20 at Cle)
29	Carson Wentz to Greg Ward (9/27/20 vs. Cin.)
28	Carson Wentz to Miles Sanders (10/4/20 at SF)
27	Jalen Hurts to Zach Ertz (12/20/20 at Ari)
27	Carson Wentz to Dallas Goedert (11/30/20 vs SEA)
27	Carson Wentz to DeSean Jackson (9/13/20 at Was.)
26	Jalen Hurts to Mile Sanders (12/20/20 at Ari)
25	Carson Wentz to DeSean Jackson (9/20/20 vs LAR)
24	Jalen Hurts to Alshon Jeffery (12/20/20 at Ari)
24	Carson Wentz to Travis Fulgham (10/11/20) at Pit.)
23	Jalen Hurts to Dallas Goedert (12/27/20 at DAL)
23	Jalen Hurts to Jalen Reagor (12/20/20 at Ari)
23	Carson Wentz to Richard Rodgers (10/4/20 at SF)
23	Carson Wentz to Dallas Goedert (9/13/20 at Was.)
22	Jalen Hurts to Alshon Jeffery (12/27/20 at DAL)
22	Carson Wentz to Dallas Goedert (11/22/20 at Cle)
22	Carson Wentz to Richard Rodgers (11/15/20 at NYG)
22	Carson Wentz to Miles Sanders (9/20/20 vs LAR)
21	Carson Wentz to Richard Rodgers (11/15/20 at NYG)
20	Jalen Hurts to Zach Ertz (12/6/20 at GB)
20	Carson Wentz to Travis Fulgham (10/11/20 at Pit.)
20	Carson Wentz to Greg Ward (10/4/20 at SF)

RUSHING (20	)+ YARDS)
82	Miles Sanders (12/13/20 vs NO)
81	Miles Sanders (10/18/20 vs. Bal)
74	Miles Sanders (10/11/20 at Pit.)
56	Boston Scott (11/15/20)
40	Carson Wentz (10/18/20 vs. Bal)
29	Jalen Hurts (12/13/20 vs NO)
27	Carson Wentz (9/27/20 vs. Cin.)
26	Miles Sanders (10/18/20 vs. Bal)
24	Carson Wentz (9/27/20 vs. Cin.)
20	Boston Scott (1/3/21 vs. WAS)
20	Jalen Hurts (12/27/20 at DAL)
20	Carson Wentz (11/30/20 vs. SEA)

Jalen Hurts (10/18/20 vs. Bal)

# 20+ YARD PLAYS



# **OPPONENT 20+ YARD PLAYS**

PASSING	(20+ YARDS)
69	Andy Dalton to Amari Cooper (12/27/20 at DAL)
55	Andy Dalton to Michael Gallup (12/27/20 at DAL)
52	Andy Dalton to CeeDee Lamb (12/27/20 at DAL)
52	Russell Wilson to DK Metcalf (11/30/20 vs SEA)
45	Kyler Murray to DeAndre Hopkins (12/20/20 at Ari)
44	Kyler Murray to DeAndre Hopkins (12/20/20 at Ari)
43	Baker Mayfield to Rashard Higgins (11/22/20 at Cle)
42	Kyler Murray to Maxx Williams (12/20/20 at Ari)
42	Aaron Rodgers to Davante Adams (12/6/20 at GB)
42	Baker Mayfield to KhaDarel Hodge (11/22/20 at Cle)
42	Joe Burrow to Giovani Bernard (9/27/20 vs. Cin.)
40	Daniel Jones to Darius Slayton (11/15/20 at NYG)
39	Daniel Jones to Golden Tate (10/22/20 vs NYG)
38	Daniel Jones to Golden Tate (11/15/20 at NYG)
38	Nick Mullens to George Kittle (10/4/20 at SF)
37	Taysom Hill to Emmanuel Sanders (12/13/20 vs NO)
36	Aaron Rodgers to Marcedes Lewis (12/6/20 at GB)
35	Andy Dalton to Amari Cooper (12/27/20 at DAL)
35	Ben Roethlisberger to Chase Claypool (10/11/20 at Pit.)
32	Kyler Murray to KeeSean Johnson (12/20/20 at Ari)
32	Lamar Jackson to Willie Snead (10/18/20 vs. Bal)
32	Ben Roethlisberger to Chase Claypool (10/11/20 at Pit.)
31	Taysom Hill to Tre'Quan Smith (12/13/20 vs NO)
31	Aaron Rodgers to Allen Lazard (12/6/20 at GB)
31	Russell Wilson to DK Metcalf (11/30/20 vs SEA)
29	Daniel Jones to Sterling Shepard (10/22/20 vs NYG)
28	Nick Mullens to George Kittle (10/4/20 at SF)
28	Jared Goff to Tyler Higbee (9/20/20 vs LAR)
28	Jared Goff to Darrell Henderson (9/20/20 vs LAR)
27	Daniel Jones to Sterling Shepard (11/15/20 at NYG)
26	Andy Lee to Ezekiel Turner (12/20/20 at Ari)
25	Kyler Murray to Dan Arnold (12/20/20 at Ari)
25	Aaron Rodgers to Robert Tonyan (12/6/20 at GB)
25	Joe Burrow to Tyler Boyd (9/27/20 vs. Cin.)
24	Aaron Rodgers to Davante Adams (12/6/20 at GB)
24	Joe Burrow to Tyler Boyd (9/27/20 vs. Cin.)
24	Jared Goff to Cooper Kupp (9/20/20 vs LAR)
23	Kyler Murray to Dan Arnold (12/20/20 at Ari)
22	Taysom Hill to Michael Thomas (12/13/20 vs NO)
22	Daniel Jones to Darius Slayton (11/15/20 at NYG)
21	Andy Dalton to Michael Gallup (12/27/20 at DAL)
21	Kyler Murray to Dan Arnold (12/20/20 at Ari)
21	Baker Mayfield to Austin Hooper (11/22/20 at Cle)
21	Jared Goff to Van Jefferson (9/20/20 vs LAR)
21	Jared Goff to Cooper Kupp (9/20/20 vs LAR)
21	Dwayne Haskins to Terry McLaurin (9/13/20 at Was.)
20	Kyler Murray to DeAndre Hopkins (12/20/20 at Ari)
20	Taysom Hill to Tre'Quan Smith (12/13/20 vs NO)
20	Taysom Hill to Jared Cook (12/13/20 vs NO)
20	Lamar Jackson to Marquise Brown (10/18/20 vs Bal)

RUSHING (20	)+ YARDS)
80	Daniel Jones (10/22/20 vs NYG)
77	Aaron Jones (12/6/20 at GB)
58	Ray Ray McCloud (10/11/20 at Pit.)
54	Nick Chubb (11/22/20 at Cle)
40	Darrell Henderson (9/20/20 vs LAR)
38	Brandon Aiyuk (10/4/20 at SF)
37	Lamar Jackson (10/18/20 vs. Bal)
34	Daniel Jones (11/15/20 at NYG)
31	Ezekiel Elliott (12/27/20 at DAL)
25	James Conner (10/11/20 at Pit.)
24	Lamar Jackson (10/18/20 vs. Bal)
24	Dwayne Haskins (9/13/20 at Was.)
21	Lamar Jackson (10/18/20 vs. Bal)
20	Antonio Gibson (9/13/20 at Was.)

# 20+ YARD PLAYS



# **OPPONENT 20+ YARD PLAYS**

PASSING (20+ YARDS) RUSHING (20+ YARDS)

20 Nick Mullens to George Kittle (10/4/20 at SF)

20 C.J. Beathard to Kendrick Bourne (10/4/20 at SF)

20 Jared Goff to Josh Reynolds (9/20/20 vs LAR)



# PLAYER BIOS

**2020 EAGLES STATISTICS** 

**PLAYER BIOS** 

**ROSTER BREAKDOWN** 

RECORD BOOK

NFL STATISTICS

OFF THE FIELD



Philadelphia

Philadelphia

Philadelphia

2019

2020

2019

Totals

Totals

# J.J. ARCEGA-WHITESIDE 19 WR

OFF

No

492

141

---

TD

1



Height: 6-2 Weight: 225 DOB: Dec. 31, 1996 (Age 23) (pronounced are-THAY-guh) NFL Experience: 2nd Year (2nd with Eagles) Draft: D2b-19 (57th overall) by PHI College: Stanford Hometown (HS): Roebuck, SC (Dorman)

		20
S	NAPS	
	Pct	20
	42%	•
	13%	

### **PLAYOFFS** 1/0 0 0 17% 12 1/0 0 0 0

Lg

30

37 0

37

# **ADDITIONAL STATISTICS**

**CAREER STATISTICS** 

Vde

169

85

254

Rec

10

4

14

**RECEIVING** 

Avg

16.9

21.3

18.1

Fumble Recovery: 2 - 12/15/19 at Was. , 10/18/20 vs. Bal

GP/S

16/5

8/0

24/5

CA	CAREER HIGHS									
Receptions	2	3x; last: 12/22/19 vs Dal								
Receiving Yards	43	11/24/19 vs Sea								
Receiving Long	30	11/24/19 vs Sea								
Receiving TDs	1	12/01/19 at Mia								

	2020	GA	ME-B)	-GA	ME S	TATIS	TICS	(PH	II)		
				RECEIVING					SNAPS		
Date	Орр		GP/S	Rec	Yds	Avg	Lg	TD	No	Pct	
Sep 13	at Was	L	1/0	0	0			0	28	41%	
Sep 20	LAR	L	1/0	0	0			0	16	23%	
Sep 27	Cin	Т	1/0	0	0			0	18	20%	
Oct 4	at SF	W			INACTIVE (CALF)						
Oct 11	at Pit	L	1/0	- 1	37	37.0	37	0	8	14%	
Oct 18	Bal	L	1/0	0	0			0	12	17%	
Oct 22	NYG	W	1/0	- 1	8	8.0	8	0	13	16%	
Nov 1	Dal	W	1/0	0	0			0	5	8%	
Nov 15	at NYG	L				11	NACTIV	E			
Nov 22	at Cle	L			R	ESERVE	/COVIE	)-19 LI	ST		
Nov 30	Sea	L			R	ESERVE	/COVIE	)-19 LI	ST		
Dec 6	at GB	L				11	NACTIV	E			
Dec 13	NO	W				DID	NOT P	LAY			
Dec 20	at Ari	L				11	NACTIV	E			
Dec 27	at Dal	L		INACTIVE							
Jan 3	Was	L	1/0	2	40	20.0	30	0	41	60%	
Totals			8/0	4	85	21.3	37	0	141	13%	

# 20 SEASON - EAGLES

## 119 SEASON - EAGLES

- Finished his rookie season with 10 receptions for 169 yards (16.9 avg.) and 1 TD, including 4 catches for 20+ yards
- Caught his first career TD on a 15-yard pass from Carson Wentz that gave the Eagles a 21-14 lead with 6 seconds remaining in the first half at Mia. (12/1/19)

# **COLLEGE HIGHLIGHTS**

- Totaled 135 receptions for 2,219 yards (16.4 avg.) and 28 TDs in 33 career games. Finished with the 2nd-most receiving TDs in school history, behind Ken Margerum (30, 1977-80)
- Garnered All-Pac-12 honors after tying for the 3rd-most receiving TDs (14) among NCAA FBS players and producing the 3rd-most receiving yards (1,059) in the conference as a senior. Led his team with a career-high 63 receptions
- Earned All-Pac-12 honorable mention accolades following his sophomore season in 2017, when he posted a team-high 48 receptions for 781 yards (16.3 avg.) and 9 TDs
- Produced 24 receptions for 379 yards (15.8 avg.) and a teamleading 5 TDs in 12 games as a redshirt freshman in 2016

# **TRANSACTIONS**

2019 Drafted by PHI in 2nd round (57th overall)

Signed 4-year contract

11/19/20 Placed on Reserve/Covid-19 list





# GRAYLAND ARNOLD 37 | S



Height: 5-10 Weight: 187 DOB: Sept. 4, 1997 (Age 23)

NFL Experience: Rookie (1st with Eagles) Draft: UDFA-20 by PHI

College: Baylor Hometown (HS): Kountze, TX (Kountze)

AMY WAY AVAY AVA AMA AMA

	CAREER STATISTICS																	
					TACKLES	i				PASS D	EFENSE				FUMBLES	S	DEF S	NAPS
Year	Team	GP/S	Total	Solo	Asst	TFL	Sacks	Int	Yds	Lg	TD	PD	QPH	FF	FR	Yds	No	Pct
2020	Philadelphia	6/0	10	6	4	1	0.0	0	0		0	1	0	0	0	0	82	7%
Totals		6/0	10	6	4	1	0.0	0	0		0	1	0	0	0	0		

# **ADDITIONAL STATISTICS**

Special Teams Tackles: 3 - 2020 (3)

CA	REER HIG	нѕ
Tackles	5	2x, last 1/3/21 vs. Was
Sacks		
INTs		
PDs	1	1/3/21 vs. Was
FFs		
FRs		

	202	20 (	GAME	-BY	-GAN	JE S	TAT	ISTI	cs	(PH	I)	
Date	Орр		GP/S	Tot	Solo	Sk	Int	PD	FF	FR	Snaps	Pct
Sep 13	at Was	L				EAG	LES F	RACT	ICE S	QUAE	)	
Sep 20	LAR	L				EAG	LES F	RACT	ICE S	QUAE	)	
Sep 27	Cin	Т	1/0	0	0	0.0	0	0	0	0	0	0%
Oct 4	at SF	W	1/0	0	0	0.0	0	0	0	0	0	0%
Oct 11	at Pit	L	1/0	0	0	0.0	0	0	0	0	0	0%
Oct 18	Bal	L				EAG	LES F	RACT	ICE S	QUAE	)	
Oct 22	NYG	W				EAG	LES F	RACT	ICE S	QUAE	)	
Nov 1	Dal	W				EAG	LES F	RACT	ICE S	QUAE	)	
Nov 15	at NYG	L				EAG	LES F	RACT	ICE S	QUAE	)	
Nov 22	at Cle	L				EAG	LES F	RACT	ICE S	QUAE	)	
Nov 30	Sea	L				EAG	LES F	RACT	ICE S	QUAE	)	
Dec 6	at GB	L	1/0	0	0	0.0	0	0	0	0	0	0%
Dec 13	NO	W				,	I	NACTI	VE			
Dec 20	at Ari	L					I	NACTI	VE			
Dec 27	at Dal	L	1/0	5	3	0.0	0	0	0	0	42	60%
Jan 3	Was	L	1/1	5	2	0.0	0	1	0	0	40	63%
Totals			6/1	10	5	0.0	0	1	0	0	82	7%

# **2020 SEASON - EAGLES**

Set an career-high 5 tackles at Dal (12/27/20)

# **COLLEGE HIGHLIGHTS**

- Appeared in 37 games (26 starts) in four seasons (2016-19) with Baylor. Recorded 107 tackles (82 solo), 7.5 TFLs, 20 PDs, 7 INTs, 1.0 sack, 1 FF and 1 FR during his collegiate career. Also added 14 punt returns for 161 yards and 1 TD
- Earned second-team All-America honors by Sports Illustrated and second-team All-Big 12 honors by coaches and the Associated Press as a senior in 2019

# **TRANSACTIONS**

4/25/20 Signed by PHI as undrafted free agent

9/3/20 Waived by PHI

9/6/20 Signed by PHI to practice squad.

10/10/20 Signed by PHI from practice squad to active roster

**10/13/20** Waived by PHI

10/15/20 Signed by PHI to practice squad

12/1/20 Signed by PHI from practice squad to active roster





# GENARD AVERY 58 DE



Height: 6-0 Weight: 250 DOB: April 26, 1995 (Age 25) (pronounced juh-NARD)

NFL Experience: 3rd Year (2nd with Eagles) Draft: D5-18 (150th overall) by CLE Acquired: T-CLE-19

College: Memphis Hometown (HS): Grenada, MS (Grenada)

	_	_	

							CARE	ER ST	ATIST	ICS								
					TACKLES	;				PASS D	EFENSE				FUMBLE	S	DEF S	SNAPS
Year	Team	GP/S	Total	Solo	Asst	TFL	Sacks	Int	Yds	Lg	TD	PD	QPH	FF	FR	Yds	No	Pct
2018	Cleveland	16/5	39	29	10	5	4.5	0	0		0	4	14	1	1	5	684	58%
2019	Cleveland	2/0	- 1	- 1	0	0	0.0	0	0		0	0	0	0	0	0	5	1%
	Philadelphia	8/0	2	- 1	1	1	0.5	0	0		0	0	1	0	0	0	33	3%
	Totals	10/0	3	2	1	1	0.5	0	0		0	0	1	0	0	0		
2020	Philadelphia	11/0	14	10	4	4	1.5	0	0		0	1	7	0	0	0	126	11%
Totals		37/5	56	41	15	10	6.5	0	0		0	5	22	1	1	5		
							P	LAYO	FFS									
2019	Philadelphia	0/0	0	0	0	0	0.0	0	0		0	0	0	0	0	0	0	0%
Totals		0/0	0	0	0	0	0.0	0	0		0	0	0	0	0	0		

# **ADDITIONAL STATISTICS**

Special Teams Tackles: 6 - 2020 (2), 2019 (3), 2018 (1)

CA	REER HIG	нѕ
Tackles	4	5x, last: 12/23/18 vs. Cin.
Sacks	1.0	5x, last: 10/4/20 at SF
INTs		
PDs	1	5x, last: 10/18/20 vs. Bal.
FFs	1	9/9/18 vs. Pit.
FRs	1	10/21/18 at TB



## **2020 SEASON - EAGLES**



# 2019 SEASON - BROWNS & EAGLES

Played in 147 special teams snaps (32%) and totaled 3 special teams tackles with the Eagles. Saw action in 33 defensive snaps (3%) and recorded 3 tackles (2 solo), 1 TFL and 0.5 sacks

# **2018 SEASON - BROWNS**

- Finished with the 7th-most sacks (4.5, tied) by an NFL rookie. Also produced 39 tackles (29 solo), 5 TFLs, 4 PDs, 1 FF and 1 FR
- ▶ Recovered a fumble in his first career start at TB (10/21/18)
- With less than one minute remaining in overtime, strip-sacked Steelers QB Ben Roethlisberger in his NFL debut at Pit. (9/9/18). The fumble was recovered by Joe Schobert to preserve the tie

# **COLLEGE HIGHLIGHTS**

- Played in 50 career games (34 starts) at Memphis and finished with 232 tackles, 7 PDs, 4 FFs and 1 FR. Also returned 2 INTs for TDs
- Ranked 2nd in school history with 45.5 career TFLs as well as 3rd all-time with 21.5 career sacks
- As a senior in 2017, registered 7.0 sacks and established a Memphis single-season record with 22 TFLs. Posted 2 INT-TDs and led the team with 5.0 sacks as a junior in 2016

# **TRANSACTIONS**

**2018** Drafted by CLE in 5th round (150th overall)

Signed 4-year contract

10/28/19 Acquired by PHI from CLE in exchange for an


undisclosed draft choice in 2021

10/30/20 Placed on Reserve/Injured

# GENARD AVERY 58 DE (Continued)



	202	20 (	GAME	-BY	-GAN	AE S	TAT	ISTI	cs	(PH	I)	
Date	Орр		GP/S	Tot	Solo	Sk	Int	PD	FF	FR	Snaps	Pct
Sep 13	at Was	L	1/0	3	0	0.5	0	0	0	0	20	29%
Sep 20	LAR	L					II	NACTI	VE			
Sep 27	Cin	Т	1/0	- 1	1	0.0	0	0	0	0	11	15%
Oct 4	at SF	W	1/0	-1	1	1.0	0	0	0	0	16	22%
Oct 11	at Pit	L	1/0	-1	1	0.0	0	0	0	0	14	19%
Oct 18	Bal	L	1/0	0	0	0.0	0	1	0	0	7	10%
Oct 22	NYG	W	1/0	0	0	0.0	0	0	0	0	0	0%
Nov 1	Dal	W					RESEI	RVE/II	NJURE	D		
Nov 15	at NYG	L					RESEI	RVE/II	NJURE	D		
Nov 22	at Cle	L					RESEI	RVE/II	NJURE	D		
Nov 30	Sea	L	1/0	0	0	0.0	0	0	0	0	0	0%
Dec 6	at GB	L					II	NACTI	VE			
Dec 13	NO	W	1/0	0	0	0.0	0	0	0	0	0	0%
Dec 20	at Ari	L	1/0	2	2	0.0	0	0	0	0	12	18%
Dec 27	at Dal	L	1/0	5	5	0.0	0	0	0	0	24	34%
Jan 3	Was	L	1/0	1	0	0.0	0	0	0	0	22	35%
Totals			11/0	14	10	1.5	0	1	0	0	126	11%





# JOE BACHIE 59 | LB



Height: 6-2 Weight: 231 DOB: Feb. 26, 1998 (Age 22) (pronounced BOTCH-ee)
NFL Experience: Rookie (1st with Eagles) Draft: UDFA-20 by NO
College: Michigan State Hometown (HS): Brook Park, OH (Berea-Midpark)

							CAREE	ER STA	ATISTI	CS								
					TACKLES					PASS D	EFENSE				FUMBLE	3	DEF S	NAPS
Year	Team	GP/S	Total	Solo	Asst	TFL	Sacks	Int	Yds	Lg	TD	PD	QPH	FF	FR	Yds	No	Pct
2020	Philadelphia	4/0	2	2	0	0	0.0	0	0		0	0	0	0	0	0	18	2%
Totals		4/0	2	2	0	0	0.0	0	0		0	0	0	0	0	0		

CA	REER HIG	нѕ
Tackles	2	12/27/20 at Dal.
Sacks		
INTs		
PDs		
FFs		
FRs		

	202	20 (	GAME	-BY-	GAN	AE S	TAT	ISTI	cs	(PH	I)	
Date	Орр		GP/S	Tot	Solo	Sk	Int	PD	FF	FR	Snaps	Pct
Sep 13	ТВ	W				SAII	NTS P	RACTI	CE S	QUAD		
Sep 21	at LV	L				SAII	NTS P	RACTI	CE S	QUAD		
Sep 1	GB	L				SAII	NTS P	RACTI	CE S	QUAD		
Oct 4	at Det	W		SAINTS PRACTICE SQUAD								
Oct 12	LAC	W		SAINTS PRACTICE SQUAD								
Oct 25	Car	W				SAII	NTS P	RACTI	CE S	QUAD		
Nov 1	at Chi	W				SAII	NTS P	RACTI	CE S	QUAD		
Nov 8	at TB	W				SAII	NTS P	RACTI	CE S	QUAD		
Nov 15	SF	W				SAII	NTS P	RACTI	CE S	QUAD		
Nov 22	ATL	W				SAII	NTS P	RACTI	CE S	QUAD		
Nov 29	at Den	W				SAII	NTS P	RACTI	CE S	QUAD		
Dec 6	at Atl	W				SAII	NTS P	RACTI	CE S	QUAD		
	SIG	NED	BY PHI F	ROM S	SAINTS	PRAC	TICE S	QUAI	D (12,	/7/20	)	
Dec 13	NO	W	1/0	0	0	0.0	0	0	0	0	0	0%
Dec 20	at Ari	L	1/0	0	0	0.0	0	0	0	0	0	0%
Dec 27	at Dal	L	1/0	2 2 0.0 0 0 0 0 18 26%								
Jan 3	Was	L	1/0	0 0 0.0 0 0 0 0 0 0%								
Totals	•		4/0	2	2	0.0	0	0	0	0	18	2%

# **2020 SEASON - EAGLES**



# **COLLEGE HIGHLIGHTS**

- Named two-time team captain for the Spartans. Three-year starting middle linebacker played in 40 career games with 34 starts, recording 285 tackles, 27.5 tackles for loss, eight sacks, five interceptions, 11 passes defensed, five forced fumbles and two fumble recoveries.
- As a senior in 2019, he was a third-team All-Big Ten (media) selection, as he ranked fifth on the team with 71 tackles in eight games, all starts, adding 8.5 tackles for loss, 3.5 sacks, four passes defensed and one interception...Named semifinalist for Butkus Award and quarterfinalist for the Lott IMPACT Trophy.
- As a junior in 2018, Bachie earned first-team All-Big Ten honors from conference coaches and ESPN and was named his team's most outstanding defensive player as he started all 13 games and led the team with 102 tackles.
- In 2017, named second-team All-Big Ten by Pro Football Focus and Phil Steele. Started all 13 games, became the first Spartan sophomore to record 100 tackles in a single season since 2008. Led team in tackles (100) and forced fumbles (two), while ranking second on team in tackles for loss (8.5) and interceptions (three), as well as ranking fourth on team in sacks (3.5). Won the Michigan State Biggie Munn Award (most inspirational player: defense) and Up Front Award (most outstanding lineman: defense)
- ▶ In 2016 as a freshman, saw action in final six games of the season to earn first letter, recording 12 tackles and two stops for loss.

## **TRANSACTIONS**

2020 Signed by NO as undrafted free agent

9/5/20 Waived by NO

9/6/20 Signed by NO to practice squad

**12/7/20** Signed by PHI



# DEREK BARNETT 96 DE



Height: 6-3 Weight: 259 DOB: June 25, 1996 (Age 24)

NFL Experience: 4th Year (4th with Eagles) Draft: D1-17 (14th overall) by PHI

College: Tennessee Hometown (HS): Brentwood, TN (Brentwood Academy)

**Super Bowl Champion: LII** 



# **ADDITIONAL STATISTICS**

Fumble Recovery TD: 1 - 12/25/17 vs. Oak. Blocked FG: 2 - 11/22/20 at Cle (Browns K Cody Parker) & 10/29/17 vs. SF (49ers K Robbie Gould)

Blocked FG Recovery: 1 - 10/29/17 vs. SF Blocked PAT: 2 - 10/27/19 at Buf. (Bills K Stephen Hauschka) & 12/17/17 at NYG (Giants K Aldrick Rosas)

CA	REER HIG	нѕ
Tackles	6	2x, last: 12/1/19 at Mia.
Sacks	2.0	4x, last: 9/27/20 vs. Cin.
INTs		
PDs		
FFs	1	4x, last: 10/27/19 at Buf.
FRs	1	3x, last: 2/4/18 at NE (SB)



### **CAREER HIGHLIGHTS**

- Named to the **PFWA All-Rookie Team** in 2017 after producing the most sacks (5.0) by an Eagles rookie since **Fletcher Cox** (5.5) during the 2012 season
- Delivered on one of the most important plays in Eagles history when he recovered the fumble on Brandon Graham's fourth-quarter strip-sack of Patriots QB Tom Brady in Super Bowl LII. The takeaway set up a 46-yard FG by Jake Elliott that gave the Eagles a 41-33 lead with 1:05 remaining in the game

## **2020 SEASON - EAGLES**

- Sacked QB Russell Wilson vs. Sea (11/30/20) giving him a total of 5.5 sacks this season and is tied for 2nd with DT Fletcher Cox. Also finished the game with 3 tackles, 2 TFLs and 2 QPH.
- ▶ Blocked a 47-yard FG attempt by Browns kicker **Cody Parkey** at Cle (11/22/20). Has now recorded his 4th block kick of his career and first since a blocked PAT on 10/27/19 at Buffalo. He's now tied with Raiders LB **Cory Littleton** with the most blocked kicks in the NFL since he entered the league in 2017.
- Sacked QB **Daniel Jones** at NYG (11/15/20), on the first play of the game. He now has 4.5 sacks this season, which ranks 2nd on the team behind **Brandon Graham** 7.0 sacks.
- Recorded a career-high-tying 2.0 sacks vs. Cin. (9/27/20). Also finsihed with 4 tackles (2 TFLs) and 2 QB pressures and hits

# **2019 SEASON - EAGLES**

- Produced career highs in tackles (40), TFLs (11), sacks (6.5), QB pressures and hits (32, tied) and FFs (2)
- ▶ His 6.5 sacks and 11 TFLs ranked 2nd on the Eagles defense, trailing only **Brandon Graham** (8.5 sacks, 18 TFLs) in each category. Also ranked 4th on the team in QB pressures and hits, behind **Fletcher Cox** (34), **Vinny Curry** (34) and Graham (34)
- Brought down Giants QB Daniel Jones twice in the 34-17, division-clinching win at NYG (12/29/19)
- Combined with Fletcher Cox to sack and force a fumble against

# DEREK BARNETT 96 DE (Continued)



	202	20 (	GAME	-BY	GAN	AE S	TAT	ISTI	cs	(PH	I)	
Date	Орр		GP/S	Tot	Solo	Sk	Int	PD	FF	FR	Snaps	Pct
Sep 13	at Was	L	0/0			IN.	ACTIV	E (HA	MSTR	ING)		
Sep 20	LAR	L	1/0	4	3	0.0	0	0	0	0	33	48%
Sep 27	Cin	Т	1/0	4	4	2.0	0	0	0	0	38	53%
Oct 4	at SF	W	1/0	4	2	0.5	0	0	0	0	43	59%
Oct 11	at Pit	L	1/1	2	1	0.0	0	0	0	0	49	65%
Oct 18	Bal	L	1/1	3	1	0.0	0	0	0	0	40	55%
Oct 22	NYG	W	1/1	3	2	1.0	0	0	0	0	38	63%
Nov 1	Dal	W	1/1	-1	1	0.0	0	0	0	0	41	52%
Nov 15	at NYG	L	1/1	3	2	1.0	0	0	0	0	46	65%
Nov 22	at Cle	L	1/1	3	2	0.0	0	0	0	0	38	57%
Nov 30	Sea	L	1/1	4	2	1.0	0	0	0	0	40	60%
Dec 6	at GB	L	1/1	3	2	0.0	0	0	0	0	38	62%
Dec 13	NO	W	1/1	3	3	0.0	0	0	0	0	38	60%
Dec 20	at Ari	L	1/1	3	3	0.0	0	0	0	0	52	76%
Dec 27	at Dal	L					II	NACTI	VE			
Jan 3	Was	L					II	NACTI	VE			
Totals			13/10	40	28	5.5	0	0	0	0	534	49%

Bills QB **Josh Allen** in the 31-13 victory at Buf. (10/27/19). Also blocked a PAT attempt by Bills K **Stephen Hauschka** 

# **2018 SEASON - EAGLES**

- Totaled 19 tackles (13 solo), 4 TFLs, 2.5 sacks and 15 QB pressures and hits before being placed on Injured Reserve
- Registered 1.5 sacks against Colts QB Andrew Luck in the 20-16 win vs. Ind. (9/23/18)

# **2017 SEASON - EAGLES**

- Named to the **PFWA All-Rookie Team** after producing the most sacks (5.0) by an Eagles rookie since **Fletcher Cox** (5.5) in 2012
- Delivered on one of the most important plays in Eagles history when recovered the fumble on Brandon Graham's fourth-quarter strip-sack of Patriots QB Tom Brady in Super Bowl LII. The takeaway set up a 46-yard FG by Jake Elliott that gave the Eagles a 41-33 lead with 1:05 remaining in the game
- Strip-sacked QB Case Keenum (recovered by Chris Long) to halt a Vikings red zone drive in the NFC Championship win vs. Min. (1/21/18). Became the first Eagles rookie to record a strip-sack in a playoff game since Derrick Burgess on 1/27/02 at St. Louis (Rams QB Kurt Warner). The takeaway set up a 76-yard TD drive that gave the Eagles a 21-7 advantage
- Capped off the Eagles' 19-10 victory vs. Oak. (12/25/17) with a 23-yard fumble recovery TD as time expired. Became the first Eagles rookie to register a fumble recovery TD since Brian Rolle on 11/7/11 vs. Chicago (22-yard TD)
- ▶ Blocked a PAT attempt by Giants K **Aldrick Rosas** in the 34-29 win at NYG (12/17/17). According to Elias Sports, the Eagles became the first NFL team to block a punt, FG and PAT in the same game since the Buffalo Bills on 11/24/91 at New England (blocked 2 FGs, 1 PAT and 1 punt)



- Led the Eagles with a career-high-tying 2.0 sacks in the 37-9 victory at Dal. (11/19/17), including his first career strip-sack (Cowboys QB **Dak Prescott**) that resulted in a 37-yard fumble recovery TD by **Nigel Bradham**
- ▶ Blocked and recovered a 49ers K **Robbie Gould** FG attempt in the third quarter of the 33-10 win vs. SF (10/29/17)
- Posted a career-high 2.0 sacks vs. Was. (10/23/17)
- Recovered his first career fumble after Chris Long strip-sacked Chargers QB Philip Rivers at LAC (10/1/17)

# **COLLEGE HIGHLIGHTS**

- Played in 39 games (36 starts) during his three-year career at Tennessee, where he set a new school record with 33.0 career sacks. Surpassed the previous record of 32.0 set by Pro Football Hall of Famer and Eagles legend Reggie White (1980-83)
- Compiled 52 TFLs in his career, finishing 2nd all-time in school history behind Leonard Little (53 from 1995-97)
- Earned first-team All-America honors from the Associated Press as a junior in 2016 after registering a career-high 13.0 sacks with 56 total tackles, 19 TFLs, 16 hurries and 2 FFs
- Named second-team All-SEC by the *Associated Press* after leading the team with 10.0 sacks as a sophomore in 2015
- Named second-team All-SEC by the Associated Press as a freshman in 2014. Earned Freshman All-America honors and was selected to the Freshman All-SEC team. Set true-freshman school records with 10.0 sacks and 20.5 TFLs

# **TRANSACTIONS**

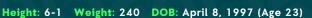
2017 Drafted by PHI in 1st round (14th overall)

Signed 4-year contract

10/25/18 Placed on Injured Reserve (shoulder)



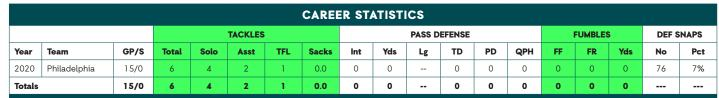
# SHAUN BRADLEY 54 LB



NFL Experience: Rookie (1st with Eagles) Draft: D6a-20 (196th overall) by PHI

College: Temple Hometown (HS): Mount Holly, NJ (Rancocas Valley)





# **ADDITIONAL STATISTICS**

Special Teams Tackles: 12 - 2020 (12)

CA	REER HIG	нѕ
Tackles	2	12/27/20 at Dal
Sacks		
INTs		
PDs		
FFs		
FRs		

	202	20 (	GAME	-BY	-GAN	AE S	TAT	ISTI	cs	(PH	I)	
Date	Орр		GP/S	Tot	Solo	Sk	Int	PD	FF	FR	Snaps	Pct
Sep 13	at Was	L	1/0	-1	1	0.0	0	0	0	0	8	11%
Sep 20	LAR	L	1/0	0	0	0.0	0	0	0	0	0	0%
Sep 27	Cin	Т	1/0	0	0	0.0	0	0	0	0	0	0%
Oct 4	at SF	W	1/0	0	0	0.0	0	0	0	0	2	3%
Oct 11	at Pit	L	1/0	-1	1	0.0	0	0	0	0	4	5%
Oct 18	Bal	L	1/0	-1	1	0.0	0	0	0	0	32	44%
Oct 22	NYG	W	1/0	0	0	0.0	0	0	0	0	1	2%
Nov 1	Dal	W	1/0	0	0	0.0	0	0	0	0	0	0%
Nov 15	at NYG	L	1/0	-1	0	0.0	0	0	0	0	5	7%
Nov 22	at Cle	L	1/0	0	0	0.0	0	0	0	0	0	0%
Nov 30	Sea	L	1/0	0	0	0.0	0	0	0	0	0	0%
Dec 6	at GB	L	1/0	0	0	0.0	0	0	0	0	3	5%
Dec 13	NO	W	1/0	0	0	0.0	0	0	0	0	10	16%
Dec 20	at Ari	L	1/0	0	0	0.0	0	0	0	0	0	0%
Dec 27	at Dal	L	1/0	2	1	0.0	0	0	0	0	11	16%
Jan 3	Was		RESERVE/INJURED									
Totals		15/0	6	4	0.0	0	0	0	0	76	7%	

# **2020 SEASON - EAGLES**

# **COLLEGE HIGHLIGHTS**

- Totaled 256 tackles, 22 TFLs, 8 PDs, 3 INTs, 3 FFs, 1.0 sack and 1 FR in 50 career games
- Named to the Chuck Bednarik Award and Bronko Nagurski Trophy watch lists in 2019. Recorded a team-leading, career-high 87 tackles with 8 TFLs, 3 PDs, 1 FF and 1 FR
- Finished his 2018 campaign with 78 tackles, 4 TFLs, 3 PDs, 2 INTs and 1.0 sack, earning All-AAC second-team recognition
- Collected ECAC All-East first-team honors in 2017 after leading the Owls in tackles (85). Also contributed 10 TFLs, 2 PDs, 1.0 sack, 1 INT and 1 FF

# **TRANSACTIONS**

2020 Drafted by PHI in 6th round (196th overall)

Signed 4-year contract

1/1/21 Placed on Reserve/Injured





# **BRANDON BROOKS** 79 G



Height: 6-5 Weight: 335 DOB: Aug. 19, 1989 (Age 31)

NFL Experience: 9th Year (5th with Eagles) Draft: D3b-12 (76th overall) by HOU Acquired: FA-HOU-16

College: Miami (Ohio) Hometown (HS): Milwaukee, WI (Riverside University)

Pro Bowl: 2018, '19, '20 Super Bowl Champion: LII

		CAREE	R STATI	STICS		
			STA	RTS	OFF S	NAPS
Year	Team	GP/S	LG	RG	No	Pct
2012	Houston	6/0	0	0	110	10%
2013	Houston	15/15	0	15	1,043	93%
2014	Houston	15/15	0	15	985	89%
2015	Houston	14/14	1	13	981	83%
2016	Philadelphia	14/14	0	14	991	87%
2017	Philadelphia	16/16	0	16	1,077	95%
2018	Philadelphia	16/16	0	16	1,087	99%
2019	Philadelphia	16/16	0	16	1,064	90%
2020	Philadelphia	0/0	0	0	0	0%
Totals		112/106	1	105		
		P	LAYOFFS	;		
2012	Houston	2/0	0	0	63	40%
2015	Houston	1/1	0	1	64	100%
2017	Philadelphia	3/3	0	3	207	100%
2018	Philadelphia	2/2	0	2	82	69%
2019	Philadelphia	0/0	INJUREI	RESERVE (S	SHOULDER) (	1/1/20)
Totals		8/6	0	6		



### **CAREER HIGHLIGHTS**

- In 2019, started all 16 regular-season games and earned his third-consecutive Pro Bowl nod
- Started all 16 regular-season games and both of the team's post-season contests in 2018. Capped the year with Pro Bowl honors for the second-consecutive season
- ▶ Earned his first career **Pro Bowl** nod after playing an integral role on the Eagles' **Super Bowl LII**-winning offensive line. In 2017, helped the team rank 3rd in the NFL in offensive points (414, tied) and rushing offense (132.2) and 7th in total offense (365.8)
- Started 14 games at right guard with the Eagles in 2016
- ▶ In 2015, started 14 games for Houston, opening 13 contests at right guard and 1 at left guard. Also started the Texans' Wild Card game vs. KC (1/9/16)
- Opened 15 games for the Texans at right guard in 2014 and paved the way for the Texans ground game to accumulate 2,161 yards, the 2nd-most rushing yards in a single season in franchise history and the 5th-highest total in the NFL that season. Was part of an offensive line that surrendered just 26 sacks, marking the 4th-best total in the NFL
- Became a full-time starter in 2013 and opened 15 contests for the Texans at right guard

# **COLLEGE HIGHLIGHTS**

- Started 41 of the 45 games he played for the Miami University (Ohio) RedHawks and was a three-time All-Mid-American Conference selection. Registered 287 knockdowns and 47 TD-resulting blocks, including 35 TD-resulting blocks on the RedHawks' 40 rushing TDs during his career
- Made the switch to right guard for his senior season (2011) and started all 12 games, earning an appearance in the East-West Shrine Game
- Missed the beginning of his junior season (2010) with an injury, but returned to start two games at left tackle and four games at left guard, helping the RedHawks go 6-0 in those contests. Despite the injury, earned All-MAC second-team honors for a second-consecutive season
- As a sophomore in 2009, earned second-team All-MAC honors after starting 12 games at left tackle and registering 12 touchdown-resulting blocks
- Was named the RedHawks Freshman of the Year as a redshirt freshman in 2008 after he started all 12 games at left guard and recorded 70 knockdowns

# **TRANSACTIONS**

2012	Drafted by HOU in 3rd round (76th overall)
	Signed 4-year contract
3/9/16	Agreed to terms with PHI on a 5-year contract
11/11/19	Signed by PHI to 4-year contract extension
1/1/20	Placed on Injured Reserve (shoulder)
8/4/20	Placed on Active/Physically Unable to Perform
9/5/20	Placed on Reserve/Physically Unable to Perform



# COREY CLEMENT 30 RB



Height: 5-10 Weight: 220 DOB: Nov. 2, 1994 (Age 25) (pronounced CLEM-int)
NFL Experience: 4th Year (4th with Eagles) Draft: UDFA-17 by PHI
College: Wisconsin Hometown (HS): Glassboro, NJ (Glassboro)

Super Bowl Champion: LII



### **ADDITIONAL STATISTICS**

Fumbles/Lost: 4/0 - 2018 (4/0) Kickoff Returns: 18-455 - 2019 (3-73), 2018 (13-333), 2017 (2-49) Punt Returns: 6-17 - 2018 (6-17) 2-Point Conversions: 1 - 2017 (1)

Special Teams Fumbles/Lost: 4/2 - 2019 (2/2), 2018 (2/0) Special Teams Tackles: 25 - 2020 (10), 2019 (1), 2018 (4), 2017 (10) Postseason ST Tackles: 1 - 2017 (1)

CA	REER HIG	нѕ
Rush Attempts	16	9/23/18 vs. Ind.
Rushing Yards	56	9/23/18 vs. Ind.
Rushing Long	32	11/25/18 vs. NYG
Rushing TDs	2	11/5/17 vs. Den.
Receptions	5	2x, last: 9/16/18 at TB
Receiving Yards	100	2/4/18 at NE (SB)
Receiving Long	55	2/4/18 at NE (SB)
Receiving TDs	1	3x, last: 2/4/18 at NE (SB)
Scrimmage Yards	108	2/4/18 at NE (SB)
Offensive TDs	3	11/5/17 vs. Den.
Kickoff Returns	4	2x, last: 11/18/18 at NO
Kickoff Return Yards	114	11/18/18 at NO
Kickoff Return Long	48	11/18/18 at NO
All-Purpose Yards	129	11/18/18 at NO



### **CAREER HIGHLIGHTS**

- Posted a career-high 100 receiving yards in **Super Bowl LII**, including a 22-yard TD reception. Became just the fourth rookie in NFL history with 100+ receiving yards in the Super Bowl, joining **Chris Matthews** (109 XLIX with Seattle), **Torry Holt** (109 XXXIV with St. Louis) and **Cris Collinsworth** (107 XVI with Cincinnati)
- Fielded the snap on one of the most memorable trick plays in NFL history in Super Bowl LII, known as the "Philly Special," when Nick Foles caught a TD from Trey Burton on fourth down
- Produced the 2nd-most all-purpose yards (1,367) by an undrafted Eagle in their first three seasons since the 1970 merger, trailing only **Derrick Witherspoon** (1,908, 1995-97)

# **2020 SEASON - EAGLES**

Posted his first rushing TD of the season after powering ahead 5 yards for a third-quarter score at NYG (11/15/20). Marked his first TD since 10/11/18 at NYG

# **2018 SEASON - EAGLES**

- Totaled career highs in receptions (22), receiving yards (192) and scrimmage yards (451). Also led the team in kickoff return yards (333) and kickoff return average (25.6)
- Registered a career-long 32-yard run in the second quarter of the 25-22 win vs. NYG (11/25/18). Marked the 2nd-longest play from scrimmage of his career (55-yard reception on 2/4/18 vs. New England in Super Bowl LII)
- Produced career highs in rush attempts (16) and rushing yards (56) in the 20-16 win vs. Ind. (9/23/18)

## **2017 SEASON - EAGLES**

Posted a career-high 100 receiving yards in Super Bowl LII, including a 22-yard TD reception. Became the fourth rookie in NFL history with 100+ receiving yards in the Super Bowl, joining Chris

# COREY CLEMENT 30 | RB (Continued)



					2020 (	GAME-B	Y-GAM	E STAT	ISTICS	(PHIILA	DELPH	IA)				
	RUSHING RECEIVING											SN	APS			
Date	Орр		GP/S	Att	Yds	Avg	Lg	TD	Rec	Yds	Avg	Lg	TD	TYS	No	Pct
Sep 13	at Was	L	1/0	6	19	3.2	7	0	2	2	1.0	8	0	21	25	37%
Sep 20	LAR	L	1/0	0	0			0	0	0			0	0	3	4%
Sep 27	Cin	Т	1/0	3	8	2.7	5	0	0	0			0	8	6	7%
Oct 4	at SF	W	1/0	2	3	1.5	2	0	0	0			0	3	4	6%
Oct 11	at Pit	L	1/0	0	0			0	0	0			0	0	3	5%
Oct 18	Bal	L	1/0	0	0	0	0	0	0	0	0	0	0	0	7	10%
Oct 22	NYG	W	1/0	2	9	4.5	7	0	1	12	12.0	12	0	21	18	22%
Nov 1	Dal	W	1/0	5	24	4.8	7	0	1	4	4.0	4	0	28	20	32%
Nov 15	at NYG	L	1/0	1	5	5.0	5t	1	0	0			0	5	1	1%
Nov 22	at Cle	L	0/0				•		RESER'	VE/COVID-	19 LIST					
Nov 30	Sea	L	1/0	1	6	6.0	6	0	0	0			0	6	4	6%
Dec 6	at GB	L	1/0	0	0			0	0	0			0	0	0	0%
Dec 13	NO	W	1/0	0	0			0	0	0			0	0	2	3%
Dec 20	at Ari	L	1/0	0	0			0	0	0			0	0	0	0%
Dec 27	at Dal	L	1/0	0	0			0	0	0			0	0	1	1%
Jan 3	Was	L	1/0	1	1	1.0	1	0	1	7	7.0	7	0	8	14	21%
Totals			15/0	21	75	3.6	7	1	5	25	5.0	12	0	100	108	10%

Matthews (109 - XLIX with Seattle), Torry Holt (109 - XXXIV with Seattle) and Cris Collinsworth (107 - XVI with Cincinnati)

- Registered a career-long 55-yard reception in Super Bowl LII (longest catch by a RB in the Super Bowl since Kenny King's 80yard TD vs. Philadelphia with Oakland in Super Bowl XV)
- ► Fielded the snap on one of the most memorable trick plays in NFL history in **Super Bowl LII**, known as the "Philly Special," when **Nick Foles** caught a TD from **Trey Burton**
- ► His 6 offensive TDs in the regular season tied for the 4th-most ever by an Eagles rookie RB, behind Mel Bleeker in 1944 (8), Don Johnson in 1953 (7) and Steve Van Buren in 1944 (7)
- Produced a career-high 3 TDs (2 rushing, 1 receiving) in the 51-23 win vs. Den. (11/5/17). Became the first Eagle with 2+ rushing TDs and 1+ receiving TD in a game since Brian Westbrook on 11/27/08 vs. Arizona and the first Eagles rookie since Don Johnson on 11/15/53 at Baltimore

# **COLLEGE HIGHLIGHTS**

- A member of the winningest senior class in Wisconsin history (41-13, .759). Rushed for 3,092 yards and 36 TDs on 576 attempts (5.4 avg.) while adding 29 catches for 279 yards and 2 TDs in 43 career games (15 starts)
- ► Earned first-team All-Big Ten honors after posting career highs with 314 carries for 1,375 yards (4.3 avg.) and 15 TDs in 13 games (all starts) as a senior in 2016
- ► Finished his senior season with eight 100+ yard rushing games. Rushed for a career-high 164 yards vs. Ohio State (10/15/16) and vs. Penn State (12/3/16)
- As a sophomore in 2014, rushing 147 times for 949 yards (6.5 avg.) and 9 TDs. Combined with **Melvin Gordon** (2,587) to set the single-season FBS record for rushing yards by teammates (3,536)



## **TRANSACTIONS**

2017 Signed by PHI as undrafted free agent
12/11/18 Placed on Injured Reserve (knee)
10/11/19 Placed on Injured Reserve (shoulder)
4/29/20 Agreed to terms with PHI on 1-year contract
11/19/20 Placed on Reserve/Covid-19 list



# FLETCHER COX 91 DT



Height: 6-4 Weight: 310 DOB: Dec. 13, 1990 (Age 29)

NFL Experience: 9th Year (9th with Eagles) Draft: D1-12 (12th overall) by PHI

College: Mississippi State Hometown (HS): Yazoo City, MS (Yazoo City)

All-Pro: 2014, '15, '17, '18 Pro Bowl: 2016, '17, '18, '19, '20, '21 Super Bowl Champion: LII

 	_	_

							CARE	ER ST	ATIST	cs								
					TACKLES					PASS D	EFENSE				FUMBLE	S	DEF SNAPS	
Year	Team	GP/S	Total	Solo	Asst	TFL	Sacks	Int	Yds	Lg	TD	PD	QPH	FF	FR	Yds	No	Pct
2012	Philadelphia	15/9	65	46	19	7	5.5	0	0		0	2	24	0	0	0	509	49%
2013	Philadelphia	16/16	66	44	22	1	3.0	0	0		0	3	21	0	1	3	882	73%
2014	Philadelphia	16/16	70	59	11	7	4.0	0	0		0	0	14	1	3	21	921	80%
2015	Philadelphia	16/16	104	80	24	16.5	9.5	0	0		0	0	32	3	2	0	983	81%
2016	Philadelphia	16/16	53	34	19	10	6.5	0	0		0	4	21	1	1	0	773	76%
2017	Philadelphia	14/14	35	23	12	4	5.5	0	0		0	3	34	1	2	20	608	59%
2018	Philadelphia	16/16	53	38	15	15	10.5	0	0		0	1	74	1	1	0	830	80%
2019	Philadelphia	16/16	50	31	19	11	3.5	0	0		0	1	34	3	1	0	814	79%
2020	Philadelphia	15/15	48	32	16	8	6.5	0	0		0	0	20	2	0	0	746	68%
Totals		140/134	544	387	157	81.5	54.5	0	0		0	14	273	12	11	44		
							P	LAYO	FFS									
2013	Philadelphia	1/1	3	3	0	0	0.0	0	0		0	0	0	0	0	0	61	85%
2017	Philadelphia	3/3	13	10	3	2	1.0	0	0		0	0	13	0	0	0	178	86%
2018	Philadelphia	2/2	7	4	3	1	0.0	0	0		0	0	5	0	0	0	96	68%
2019	Philadelphia	1/1	6	5	1	3	0.0	0	0		0	0	4	1	0	0	53	83%
Totals		6/6	23	17	6	3	1.0	0	0		0	0	18	0	0	0		
						ΔΙ	DDITIO	NAI :	STATI	STICS								

Fumble Recovery TDs: 2 - 9/10/17 at Washington (20 yards); 9/7/14 at Jacksonville (17 yards)

CA	REER HIG	нѕ
Tackles	13	12/7/14 vs. Sea.
Sacks	3.0	2x, last: 12/30/18 at Was.
INTs		
PDs	2	10/12/17 at Car.
FFs	2	10/11/15 vs. NO
FRs	1	11x, last: 12/29/19 at NYG



# **CAREER HIGHLIGHTS**

- Earned his sixth career Pro Bowl (2016-21), the most by any defensive tackle in Eagles all-time history. His six straight Pro Bowls tie Pete Pihos (1951-56) for the 2nd-longest streak in history, behind Reggie White (7, 1987-93)
- Named to the NFL 2010s All-Decade Team
- Earned first-team All-Pro honors from the Associated Press after producing a career-high 10.5 sacks in 2018. Also voted second-team All-Pro in 2014, 2015 and 2017

# **NOTES TO KNOW**

- Has registered the most career sacks (54.5) by an interior DL in franchise history
- Ranks tied for 5th overall on the Eagles' all-time sacks list, trailing only Reggie White (124.0, 1985-92), Trent Cole (85.5, 2005-14), Clyde Simmons (76.0, 1986-93), Brandon Graham (58.0, 2010-) Hugh Douglas (54.5, 1992-2002, '04),

# 2020 SEASON - EAGLES

- Recorded a sack against QB Russell Wilson vs. Sea (11/30/20), which marked his 4th straight game with a sack (longest streak of his career) and is tied with DE Derek Barnett for the 2nd most sacks on the team with 5.5.
- ▶ After sacking QB **Baker Mayfield** at Cle (11/22/20), he has now registered a sack in 3 straight games (third time he's accomplished this feat) and is tied with DE **Derek Barnett** for the 2nd most sacks on the team with 4.5. Also recorded 1 FF, 1 TFL and 1 QPH in this game.

# FLETCHER COX 91 DT (Continued)



	202	20 (	GAME	-BY	GAN	AE S	TAT	ISTI	cs	(PH	I)	
Date	Орр		GP/S	Tot	Solo	Sk	Int	PD	FF	FR	Snaps	Pct
Sep 13	at Was	L	1/1	3	2	0.0	0	0	0	0	57	81%
Sep 20	LAR	L	1/1	4	3	0.0	0	0	0	0	48	70%
Sep 27	Cin	Т	1/1	2	2	1.0	0	0	0	0	55	76%
Oct 4	at SF	W	1/1	1	0	0.0	0	0	0	0	50	68%
Oct 11	at Pit	L	1/1	2	0	0.5	0	0	0	0	54	72%
Oct 18	Bal	L	1/1	5	2	0.0	0	0	0	0	57	78%
Oct 22	NYG	W	1/1	4	4	0.0	0	0	0	0	52	87%
Nov 1	Dal	W	1/1	3	2	1.0	0	0	0	0	74	94%
Nov 15	at NYG	L	1/1	3	2	1.0	0	0	0	0	56	79%
Nov 22	at Cle	L	1/1	2	2	1.0	0	0	1	0	45	67%
Nov 30	Sea	L	1/1	6	4	1.0	0	0	0	0	47	70%
Dec 6	at GB	L	1/1	4	3	0.0	0	0	0	0	38	62%
Dec 13	NO	W	1/1	4	2	1.0	0	0	0	0	50	79%
Dec 20	at Ari	L	1/1	4	3	0.0	0	0	1	0	56	82%
Dec 27	at Dal	L	1/1	1	1	0.0	0	0	0	0	7	10%
Jan 3	Was		INACTIVE									
Totals		15/15	48	32	6.5	0	0	2	0	746	68%	

After sacking QB Ben NiCucci vs. Dal. (11/1/20), Cox had 50.5 career sacks. Which placed him tied for 6th all-time in franchise history with DE Greg Brown.

# 2019 SEASON - EAGLES

- Named to his fifth consecutive **Pro Bowl** after tallying 50 tackles (31 solo), 11 TFLs, 3.5 sacks, a career-high-tying 3 FFs and 1 FR. Also tied for the team lead with 34 QB pressures and hits
- Recovered a fumble by Giants QB Daniel Jones at the NYG 2 to set up a rushing TD by Boston Scott in the fourth quarter of the division-clinching, 34-17 victory at NYG (12/29/19)
- Produced 1.5 sacks and 1 FF in the 31-13 win at Buf. (10/27/19). Recorded his second consecutive game with a strip-sack (also 10/20/19 at Dallas - Cowboys QB Dak Prescott) when he brought down Bills QB Josh Allen in the first quarter

# **2018 SEASON - EAGLES**

- ▶ Earned first-team **All-Pro** honors from the *Associated Press* and was voted to the **Pro Bowl** for the fourth straight year after registering a career-high 10.5 sacks in the regular season. Also had 53 tackles (38 solo), 15 TFLs, 1 FF and 1 FR along with a career-high 74 QB pressures and hits
- Collected NFC Defensive Player of the Week accolades after leading the Eagles with a career-high-tying 3.0 sacks along with 4 solo tackles (4 TFLs), 1 FF and 6 QB pressures and hits in the 24-0 win at Was. (12/30/18)
- Totaled 7 QB pressures and hits and recorded 1.5 sacks against Cowboys QB Dak Prescott at Dal. (12/9/18)
- Sacked Falcons QB Matt Ryan 1.5 times and led the team with 7 QB pressures and hits in the 18-12 win vs. Atl. (9/6/18)



### **2017 SEASON - EAGLES**

- Named to his third consecutive Pro Bowl and also earned second-team All-Pro honors from the Associated Press. Finished the season with 35 tackles (23 solo), 5.5 sacks, 1 FF and 2 FRs
- Posted a team-high-tying 13 QB pressures and hits along with 1.0 sack and a team-leading 2 TFLs during the Eagles' Super Bowl LII-winning postseason run
- During the second quarter of the 28-23 win at Car. (10/12/17), bulled Panthers G **Trai Turner** into QB **Cam Newton** to force an errant pass that was intercepted by **Rasul Douglas** inside the CAR 20. The turnover led to an Eagles TD that tied the game, 10-10, and Philadelphia never trailed again following the score. Also recorded a half-sack of Newton at the end of the first half to push the Panthers out of FG range
- Sealed the victory for Philadelphia in the season opener at Was. (9/10/17) when he grabbed a fourth-quarter fumble and returned it 20 yards for his second career TD. Also strip-sacked QB Kirk Cousins in the first quarter

## **2016 SEASON - EAGLES**

- Voted to his second career Pro Bowl after tying for the 5th-most sacks (6.5) by an NFL DT in the regular season. Also tallied 53 tackles (34 solo), 10 TFLs, 4 PDs, 1 FF and 1 FR
- Had 1.5 sacks of QB Kirk Cousins vs. Was. (12/11/16)
- Named NFC Defensive Player of the Month after producing 3.0 sacks and 1 FF in the month of September
- Sacked Steelers QB Ben Roethlisberger twice and forced him to fumble once (recovered by Brandon Graham) as part of an 8-tackle effort vs. Pit. (9/25/16)

# FLETCHER COX 91 DT (Continued)



### **2015 SEASON - EAGLES**

- Produced career highs with 104 tackles (80 solo) and 3 FFs en route to his first career Pro Bowl nod. His 9.5 sacks were the most by an Eagles interior DL since Corey Simon (9.5) in 2000. Also named second-team All-Pro by the Associated Press
- Posted 2.0 sacks among 9 tackles vs. Was. (12/26/15)
- ▶ Earned his first career NFC Defensive Player of the Week award after recording 3.0 sacks, 2 FFs and 1 FR in the 39-17 win vs. NO (10/11/15). Became the first ever Eagle and first NFL player since 2007 to collect 3.0 sacks, 2 FFs and 1 FR in a single game. His 3.0 sacks were a career-high and his 2 FFs resulted in 9 points

# 2014 SEASON - EAGLES

- Earned second-team All-Pro honors from the Associated Press and All-NFC recognition from the PFWA. Totaled 70 tackles (59 solo), 7 TFLs, 4.0 sacks, 1 FF and a career-high 3 FRs
- Recorded a career-high 13 tackles (11 solo) vs. Sea. (12/7/14)
- Scored the first TD of his career on a 17-yard fumble return, sealing the 34-17 victory vs. Jax. (9/7/14)

# **2013 SEASON - EAGLES**

Finished the regular season with 66 tackles (44 solo), 3.0 sacks, 3 PDs and 1 FR. Also led the team with 21 hurries

# **2012 SEASON - EAGLES**

- Named to PFWA's All-Rookie team after tying for the team lead with 5.5 sacks, which also tied for the 3rd-most sacks ever by an Eagles rookie, behind Corey Simon (9.5 in 2000) and Derrick Burgess (6.0 in 2001). Added 65 tackles (46 solo) and 7 TFLs
- Combined for 4.5 sacks in his last 7 games, including 1.5 sacks of Bengals QB **Andy Dalton** vs. Cin. (12/13/12)
- ▶ Made the first start of his career vs. Atl. (10/28/12) and led the defensive line with 11 tackles (6 solo)
- Recorded a sack in his first NFL game when he took down Browns QB Brandon Weeden at Cle. (9/19/12)

### **COLLEGE HIGHLIGHTS**

- Finished with 114 tackles (53 solo), 24.5 TFLs and 8.5 sacks in 36 games (27 starts) during his three-year career at Mississippi State. Also blocked 5 FG attempts
- ► Earned first-team All-SEC honors as a junior in 2011. Set career-highs with 56 tackles (26 solo), 14.5 TFLs and 5.0 sacks
- Played in all 12 games (4 starts) during his true freshman season in 2009, earning Freshman All-SEC honors while racking up 29 tackles (17 solo) and 3.5 TFLs

## **TRANSACTIONS**

2012 Drafted by PHI in 1st round (12th overall)

Signed 4-year contract

**6/16/16** Signed by PHI to 6-year contract extension



# JASON CROOM 81 | TE



Height: 6-5 Weight: 246 DOB: Feb. 28, 1994 (Age 26)

NFL Experience: 3rd Year (1st with Eagles) Draft: UDFA-17 by BUF Acquired: FA-20

College: Tennessee Hometown (HS): Norcross, GA (Norcross)

	CAREER STATISTICS											
				RE	OFF SNAPS							
Year	Team	GP/S	Rec	Yds	Avg	Lg	TD	No	Pct			
2018	Buffalo	15/3	22	259	11.8	26T	1	387	37%			
2020	Philadelphia	4/0	1	3	3.0	3	1	13	1%			
Totals	Totals 19/		23	262	11.4	26	2					

CAREER HIGHS						
Receptions	4	12/23/18 at NE				
Receiving Yards	55	12/23/18 at NE				
Receiving Long	26	9/23/18 at Min				
Receiving TDs	1	2x, last 10/18/20 vs. Bal.				

2020 GAME-BY-GAME STATISTICS (PHI)										
				RECEIVING SNAPS			APS			
Date	Орр		GP/S	Rec	Yds	Avg	Lg	TD	No	Pct
Sep 13	vs. NYJ	W		BILLS PRACTICE SQUAD						
Sep 20	at Mia	W		BILLS PRACTICE SQUAD						
SIGNED BY EAGLES FROM BILLS PRACTICE SQUAD (9/29/20)										
Oct 4	at SF	W	0/0	EAGLES PRACTICE SQUAD						
Oct 11	at Pit	L	1/0	0	0			0	2	3%
Oct 18	Bal	L	1/0	1	3	3.0	3t	1	1	1%
Oct 22	NYG	W	1/0	0	0			0	9	11%
Nov 1	Dal	W	1/0	0	0			0	1	2%
Nov 15	at NYG	L		EAGLES PRACTICE SQUAD						
Nov 22	at Cle	L		- EAGLES PRACTICE SQUAD						
Nov 30	Sea	L		- EAGLES PRACTICE SQUAD						
Dec 6	at GB	L		EAGLES PRACTICE SQUAD						
Dec 13	NO	W		EAGLES PRACTICE SQUAD						
Dec 20	at Ari	L		EAGLES PRACTICE SQUAD						
Dec 27	at Dal	L		EAGLES PRACTICE SQUAD						
Jan 3	Was	L		DID NOT PLAY						
Totals			4/0	1 3 3.0 3t 1 13 1%				1%		

# **2020 SEASON - EAGLES**



# **2018 SEASON - BILLS**

Finished the regular season with 22 catches for 259 yards (13.4 avg.) and a touchdown.

# **COLLEGE HIGHLIGHTS**

Totaled 60 receptions for 816 yards (13.6 avg.) and 6 TDs in 26 career games at Tennessee

# **TRANSACTIONS**

5/12/17	Signed by BUF
8/25/17	Waived by BUF
11/1/17	Signed by BUF to practice squad
1/8/18	Signed by BUF to Reserve/Future
9/2/19	Placed on Resrve/Injured
9/22/20	Waived by BUF
9/29/20	Signed by PHI to practice squad
10/21/20	Signed by PHI to active roster
11/3/20	Waived by PHI
11/4/20	Signed by PHI to practice squad
1/1/21	Signbed by PHI to active roster





# VINNY CURRY 75 DE



Height: 6-3 Weight: 279 DOB: June 30, 1988 (Age 32)

NFL Experience: 9th Year (8th with Eagles) Draft: D2b-12 (59th overall) by PHI Acquired: FA-19

College: Marshall Hometown (HS): Neptune, NJ (Neptune)

Super Bowl Champion: LII



CAREER HIGHS						
Tackles	6	2x, last: 11/28/16 vs. GB				
Sacks	2.0	3x, last: 12/9/19 vs. NYG				
INTs						
PDs	2	12/1/13 vs. Ari.				
FFs	1	5x, last: 12/25/17 vs. Oak.				
FRs	1	2x, last 10/26/10 vs. NYG.				



# **2020 SEASON - EAGLES**

Registered his first full sack of the season which resulted in a 12-yard loss on QB Ben DiNucci vs. Dal. (11/1/20).

# **2019 SEASON - EAGLES**

- Sacked Cowboys QB Dak Prescott for a 4-yard loss in a win vs. Dal. (12/22/19)
- Produced a career-high-tying 2.0 sacks against Giants QB Eli Manning in a primetime MNF win vs. NYG (12/9/19). It marked his 3rd career game with 2.0+ sacks (first since 11/26/15 at Det.)
- Registered his 2nd sack of the season when he brought down Dolphins QB Ryan Fitzpatrick for a 3-yard loss in the second quarter vs. Mia. (12/1/19)
- Sacked Jets QB Luke Falk in the third quarter of the Eagles' 10.0-sack performance (tied for 2nd-most in franchise history) in the win vs. NYJ (10/6/19)

## **2018 SEASON - BUCCANEERS**

Posted 21 tackles (15 solo), 5 TFLs and 2.5 sacks in his only season with the Buccaneers

# **2017 SEASON - EAGLES**

- Finished the regular season with the most QB pressures and hits (41) on the Eagles defense. Also ranked 2nd on the team with a career-high 13 TFLs, behind **Brandon Graham** (16)
- Recorded 10 tackles (6 solo) and 9 QB pressures and hits during the Eagles' Super Bowl LII-winning playoff run

# **2016 SEASON - EAGLES**

Ranked 4th on the Eagles defense in TFLs (6). Also produced 27 tackles (19 solo), 2.5 sacks and 10 hurries

# VINNY CURRY 75 DE (Continued)



	202	20 (	GAME	-BY	GAN	AE S	TAT	ISTI	cs	(PH	I)	
Date	Орр		GP/S	Tot	Solo	Sk	Int	PD	FF	FR	Snaps	Pct
Sep 13	at Was	L	1/1	3	2	0.5	0	0	0	0	22	31%
Sep 20	LAR	L	0/0				INJUR	ED RI	ESERV	/E		
Sep 27	Cin	Т	0/0				INJUR	ED RI	ESERV	/E		
Oct 4	at SF	W	0/0				INJUR	ED RI	ESERV	/E		
Oct 11	at Pit	L	0/0				INJUR	ED RI	ESERV	/E		
Oct 18	Bal	L	1/0	3	1	0.0	0	0	0	0	19	26%
Oct 22	NYG	W	1/0	1 0 0.0 0 0 0 1 20 33%								
Nov 1	Dal	W	1/0	2	1	1.0	0	0	0	0	36	46%
Nov 15	at NYG	L	1/0	2	0	0.5	0	0	0	0	25	35%
Nov 22	at Cle	L	0/0			RES	SERVE	/COV	′ID-19	LIST		
Nov 30	Sea	L	1/0	0	0	0.0	0	0	0	0	23	34%
Dec 6	at GB	L	1/0	3	2	0.0	0	0	0	0	19	31%
Dec 13	NO	W	1/0	2	2	0.0	0	0	0	0	25	40%
Dec 20	at Ari	L:	1/0	2	2	0	27	40%				
Dec 27	at Dal	L	1/1	1 4 2 1.0 0 0 0 0 49 70%								70%
Jan 3	Was	L	1/1	1	1	0.0	0	0	0	0	45	71%
Totals			11/3	23	13	3.0	0	0	0	1	310	28%



# **2015 SEASON - EAGLES**

Logged 26 tackles (16 solo), 4.5 TFLs and 3.5 sacks, while ranking 2nd on the team with 21 hurries

#### **2014 SEASON - EAGLES**

- Registered a career-high 9.0 sacks, which ranked 2nd on the Eagles defense, trailing only Connor Barwin (14.5). His career-high 4 FFs tied for the 2nd-most in the NFL, behind Ryan Kerrigan (5) and Robert Quinn (5)
- Only six NFL players posted 9.0+ sacks and 4+ FFs in 2014: Curry (9.0-4), Justin Houston (22.0-4), J.J. Watt (20.5-4), Ryan Kerrigan (13.5-5), Paul Kruger (11.0-4) and Robert Quinn (10.5-5)

# **2013 SEASON - EAGLES**

Finished tied for the 3rd-most sacks (4.0) on the team, behind Trent Cole (8.0) and Connor Barwin (5.0)

### **COLLEGE HIGHLIGHTS**

- Totaled 26.0 sacks, 49 TFLs and 10 FFs during his career
- Named Conference USA Defensive Player of the Year in 2011 after posting 11.0 sacks, 22 TFLs and 7 FFs as as a senior
- ▶ Earned first-team All-Conference USA honors as a junior in 2010, leading all defensive linemen in the nation in tackles (94) and ranking 5th in sacks (12.0). Also earned honorable mention all-conference accolades in 2009

2012	Drafted by PHI in 2nd round (59th overall)
	Signed 4-year contract
2/3/16	Signed by PHI to 5-year contract
3/16/18	Released by PHI
3/17/18	Signed by TB to 3-year contract
2/12/19	Released by TB
3/21/19	Signed by PHI to 1-year contract
8/10/20	Signed by PHI to 1-year contract
9/15/20	Placed on Reserve/Injured
11/19/20	Placed on Reserve/Covid-19 list



# ANDRE DILLARD 77 T



Height: 6-5 Weight: 315 DOB: Oct. 3, 1995 (Age 25)

NFL Experience: 2nd Year (2nd with Eagles) Draft: D1-19 (22nd overall) by PHI

College: Washington State Hometown (HS): Woodinville, WA (Woodinville)

		CAREE	R STATI	STICS							
			STA	RTS	OFF S	NAPS					
Year	Team	GP/S	LT	RT	No	Pct					
2019	Philadelphia	16/4	3	1	346	29%					
2020	Philadelphia	0/0	0/0 INJURED RESERVE (9/3/20)								
Totals		16/4	3	1	1						
		P	LAYOFFS	5							
2019	Philadelphia	1/0	0	0	2	3%					
Totals		1/0	0	0							



#### **CAREER HIGHLIGHTS**

Saw action in all 16 games as a rookie and started 4 contests at LT (3) and RT (1). Made his first career start at Dal. (10/20/19)

### **COLLEGE HIGHLIGHTS**

- Appeared in 42 career games, starting the final 39 at left tackle for the Cougars. Was a two-time All-Pac-12 selection
- Started all 13 games at LT as a senior in 2018, allowing just 1.0 sack and 13 total pressures (1.8%) in 722 pass-blocking snaps (per Pro Football Focus). Earned All-America honors and first-team All-Pac-12 accolades
- Started all 13 games at LT as a junior in 2017 and was named All-Pac-12 honorable mention
- Received second-team All-Pac-12 recognition from Pro Football Focus after starting all 13 games at LT during his sophomore year in 2016

#### **TRANSACTIONS**

2019 Drafted by PHI in 1st round (22nd overall)

Signed 4-year contract

9/3/20 Placed on Injured Reserve



# JACK DRISCOLL 63 T



NFL Experience: Rookie (1st with Eagles) Draft: D4b-20 (145th overall) by PHI

College: Auburn Hometown (HS): Madison, CT (Daniel Hand)



		CAREE	R STATI	STICS										
	STARTS OFF SNAPS													
Year	Team	GP/S	LT	RT	No	Pct								
2020	Philadelphia	11/4	0	4	300	27%								
Totals		11/4	0	3										



#### **CAREER HIGHLIGHTS**

Made his first career start at right tackle in the season opener at Was. (9/13/20). Became the first Eagles rookie offensive lineman to start in a season opener since Lane Johnson in 2013

#### **COLLEGE HIGHLIGHTS**

- Played collegiately at Auburn (2018-19) and UMass (2015-17). Saw action in 46 career games, including starts in each of the last 45 contests, which marked the 10th-longest active streak by an FBS offensive lineman
- ▶ Started all 13 games in 2019 and was named to the preseason All-SEC second-team by *Pro Football Focus*. Also selected to the Reese's Senior Bowl watch list and was nominated for the William V. Campbell Trophy, which annually recognizes the top football scholar-athlete in the nation for his combined academic success, football performance and exemplary leadership. Member of the SEC academic honor roll
- In 2018, started all 12 games at Auburn after transferring from UMass. Named to the AD honor roll and SEC first-year academic honor roll
- Started all 12 games in his final season at UMass in 2017, earning Phil Steele All-Independent first-etam and All-ECAC second-team honors. Part of an offense that posted season averages of 30.6 points and 432.8 total yards per game
- > Spent time at LG and LT over 9 games (8 starts) in 2016

### **TRANSACTIONS**

2020 Drafted by PHI in 4th round (145th overall)

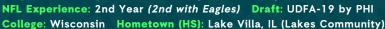
Signed 4-year contract

12/18/20 Placed on Reserve/Injured



# T.J. EDWARDS 57 LB

Height: 6-1 Weight: 242 DOB: Aug. 12, 1996 (Age 24)





	CAREER STATISTICS																	
TACKLES										PASS D	EFENSE				FUMBLES	DEF SNAPS		
Year Team GP/S Total Solo Asst TFL Sac							Sacks	int	Yds	Lg	TD	PD	QPH	FF	FR	Yds	No	Pct
2019	Philadelphia	16/4	19	11	8	0	0.0	0	0		0	0	0	0	0	0	115	11%
2020	Philadelphia	12/12	65	44	21	5	2.0	1	13	13	0	0	2	1	0	0	490	45%
Totals		28/16	84	55	29	5	2.0	1	13	13	0	0	2	1	0	0		
								PLAYO	FFS									
2019	Philadelphia	1/0	1	1	0	0	0.0	0	0		0	0	0	0	0	0	10	16%
Totals		1/0	1	1	0	0	0.0	0	0		00	0	0	0	0	0		

#### **ADDITIONAL STATISTICS**

Special Teams Tackles: 22 - 2020 (8), 2019 (14) Special Teams FF: 1 - 2020 (1) Postseason Special Teams Tackles: 1 - 2019 (1)

CA	REER HIG	нѕ
Tackles	11	11/15/20 at NYG
Sacks	1.0	2x, last 12/7/20 at GB
INTs	1	1/3/21 vs. Was
PDs		
FFs	1	11/1/20 vs. Dal
FRs		



#### **2020 SEASON - EAGLES**

- Compiled 7 tackles, 1 QPH and his first career INT against QB Alex
   Smith vs. Was (1/3/21).
- Recorded a career-high 11 total tackles at NYG (11/15/20).
- While making his first career sack on Cowboys QB Ben DiNucci vs. Dal. (11/1/20), forced a fumble that was picked up by Rodney McLeod and returned for a 53-yard TD. Finished the game with a career-high 9 total tackles.
- ► Forced a fumble of Rams WR Cooper Kupp on a punt return in the second quarter vs. LAR (9/20/20). The fumble was recovered by K'Von Wallace to set up the Eagles at the Rams' 11-yard line and resulted in a 2-play scoring drive that finished with a 5-yard rushing TD by Miles Sanders

# 2019 SEASON - EAGLES

Totaled 19 tackles (11 solo) on defense and a team-high 14 special teams tackles, which are the most by an Eagles rookie since **Moise Fokou** in 2009 (20). Also ranked 2nd on the team in special teams snaps (334, 74%), trailing only **Nathan Gerry** (335, 74%)

# **COLLEGE HIGHLIGHTS**

- His 52 starts during his four-year career at Wisconsin are the 2nd-most in school history and 5th-most by a Big Ten player. Made 367 tackles and led the Badgers in tackles three times (2015, 2016, 2018). Logged 37.5 TFLs, 8.0 sacks and 10 INTs (most ever by a Wisconsin LB)
- A member of a Badgers senior class that went 42-12 (.778), including a 27-8 (.771) mark in Big Ten play and an undefeated 4-0 record in bowl games
- In 2018, earned first-team All-Big Ten honors from the media and second-team All-Big Ten honors from the league's coaches
- Named first-team All-America in 2017 and was a consensus All-Big Ten honoree. Also selected as a Butkus Award finalist
- Earned All-Big Ten honorable mention and was voted Goodyear Cotton Bowl Classic Defensive MVP in 2016
- As a freshman in 2015, received Freshman All-America (FWAA) and Big Ten All-Freshman (ESPN) honors

### **TRANSACTIONS**

2019 Signed by PHI as undrafted free agent

10/8/20 Placed on Reserve/Injured

# T.J. EDWARDS 57 | LB (Continued)



	202	20 (	GAME	-BY-	GAN	AE S	TAT	ISTI	cs	(PH	I)			
Date	Орр		GP/S	Tot	Solo	Sk	Int	PD	FF	FR	Snaps	Pct		
Sep 13	at Was	L	1/1	3	1	0.0	0	0	0	0	20	29%		
Sep 20	LAR	L	1/1	5	4	0.0	0	0	0	0	29	42%		
Sep 27	Cin	Т	1/1	4	3	0.0	0	0	0	0	51	71%		
Oct 4	at SF	W	1/1	3 3 0.0 0 0 0 0 18 25%										
Oct 11	at Pit	L					INJUR	ED RI	ESERV	/E				
Oct 18	Bal	L					INJUR	ED RI	ESERV	/E				
Oct 22	NYG	W		INJURED RESERVE										
Nov 1	Dal	W	1/1	9	6	1.0	0	0	1	0	62	78%		
Nov 15	at NYG	L	1/1	11	6	0.0	0	0	0	0	53	75%		
Nov 22	at Cle	L	1/1	8	6	0.0	0	0	0	0	47	70%		
Nov 30	Sea	L	1/1	6	5	0.0	0	0	0	0	49	73%		
Dec 6	at GB	L	1/1	2	2	1.0	0	0	0	0	21	34%		
Dec 13	NO	W					II	NACTI	VE					
Dec 20	at Ari	L	1/1	2	1	0.0	0	0	0	0	20	29%		
Dec 27	at Dal	L	1/1	6	4	0.0	0	0	0	0	63	90%		
Jan 3	Was	L	1/1	7	3	0.0	1	0	0	0	57	90%		
Totals			12/12	65	44	2.0	1	0	1	0	490	45%		





# JAKE ELLIOTT 4 K



Height: 5-9 Weight: 167 DOB: Jan. 21, 1995 (Age 25)

NFL Experience: 4th Year (4th with Eagles) Draft: D5a-17 (153rd overall) by CIN Acquired: PS-CIN-17

College: Memphis Hometown (HS): La Grange, IL (Lyons Township)

**Super Bowl Champion: LII** 



	CAREER STATISTICS														
Year	Team	GP	FG-FGA	Pct	0-19	20-29	30-39	40-49	50+	Lg	XP-XPA	Pct	Pts	ко	ТВ
2017	Philadelphia	15	26-31	83.9	0-0	5-5	4-7	12-13	5-6	61	39-42	92.9	117	84	42
2018	Philadelphia	16	26-31	83.9	0-0	7-7	10-11	7-8	2-5	56	33-35	94.3	111	82	57
2019	Philadelphia	16	22-26	84.6	0-0	7-7	8-8	5-7	2-4	53	35-37	94.6	101	81	52
2020	Philadelphia	16	14-19	73.7	0-0	1-3	6-6	5-5	2-5	54	24-26	92.3	66	70	46
Totals		63	88-107	82.2	0-0	20-22	28-32	29-33	11-20	61	131-140	93.6	395	317	197
							PLAYO	FFS							
2017	Philadelphia	3	7-7	100.0	0-0	2-2	2-2	2-2	1-1	53	7-9	77.8	28	19	13
2018	Philadelphia	2	1-1	100.0	0-0	0-0	0-0	1-1	0-0	43	3-3	100.0	6	7	2
2019	Philadelphia	1	3-3	100.0	0-0	1-1	1-1	1-1	0-0	46	0-0		9	4	1
Totals		6	11-11	100.0	0-0	3-3	3-3	4-4	1-1	53	10-12	83.3	43	30	16

# **ADDITIONAL STATISTICS**

Successful Onside Kick: 9/17/17 at KC Punting: 2-77-42 2020 (2-77-42)

CA	REER HIG	нѕ
Points	14	10/1/17 at LAC
FGs	4	10/1/17 at LAC
FG Attempts	4	2x, last: 12/1/19 at Mia.
Longest FG	61	9/24/17 vs. NYG
Longest Attempt	61	9/24/17 vs. NYG
PATs	6	11/5/17 vs. Den.



#### **CAREER HIGHLIGHTS**

- Kicked a game-winning, 61-yard FG (franchise record and NFL rookie record) as time expired in the 27-24 win vs. NYG (9/24/17). The 61-yarder is tied for the 12th-longest FG in NFL history (also tied for the 4th-longest game-ending FG in league history)
- Connected on the longest playoff FG (53 yards) in Eagles history in the 15-10 win vs. Atl. (1/13/18) in the 2017 Divisional Round
- Recorded the two longest FGs (43 and 46 yards) ever by an NFL rookie in Super Bowl history during Philadelphia's 41-33 victory against New England in Super Bowl LII
- Finished his rookie campaign in 2017 with the most 50+ yard FGs (5) in single-season team history

# **NOTES TO KNOW**

Ranks 2nd in Eagles history with 12 career 50+ yard FGs (including playoffs), trailing only David Akers (16, 1999-2010)

### **2020 SEASON - EAGLES**



# **2019 SEASON - EAGLES**

- Finished the regular season with career highs in FG percentage (84.6%) and XP percentage (94.6%). Also recorded 100+ points (101) for the third consecutive season
- Registered a postseason career-high-tying 3 FGs (46, 26 and 38 yards) in the Wild Card round vs. Sea. (1/5/19)
- ► Kicked the game-winning FG in the division-clinching victory at NYG (12/29/19). Posted a 50-yard FG to break a 17-17 tie in the fourth quarter of the eventual 34-17 win
- Connected on a career-best 20 consecutive FGs from 12/23/18-12/1/19, which marked the 2nd-longest streak in Eagles history, trailing only Alex Henery in 2012 (22). Became the first kicker in team history to start a season with 16 straight FGs



				;	2020 (	AME-B	Y-GAM	E STAT	ISTICS	(PHIL	ADELPHI <i>A</i>	<b>(</b> )		
Date	Орр		FG-FGA	Pct	0-19	20-29	30-39	40-49	50+	Lg	XP-XPA	Pct	Pts	Kick by Kick
Sep 13	at Was	L	1-2	50.0	0-0	0-0	1-1	0-0	0-1	38	2-2	100.0	5	(38), 53SH
Sep 20	LAR	L	2-2	100.0	0-0	0-0	2-2	0-0	0-0	38	1-1	100.0	7	(38), (33)
Sep 27	Cin	Т	3-3	100.0	0-0	1-1	0-0	1-1	1-1	54	2-2	100.0	11	(27), (42), (54)
Oct 4	at SF	W	1-1	100.0	0-0	0-0	1-1	0-0	0-0	35	2-2	100.0	5	(35)
Oct 11	at Pit	L	0-1	0.0	0-0	0-0	0-0	0-0	0-1		3-3	100.0	3	57WR
Oct 18	Bal	L	0-1	0.0	0-0	0-0	0-0	0-0	0-1		0-0	0	0	52WR
Oct 22	NYG	W	1-2	50.0	0-0	0-1	1-1	0-0	0-0	31	1-1	100.0	4	(31), 29WL
Nov 1	Dal	W	0-0	0.0	0-0	0-0	0-0	0-0	0-0		1-1	100.0	1	
Nov 15	at NYG	L	1-1	100.0	0-0	0-0	0-0	1-1	0-0	40	0-0	0	3	(40)
Nov 22	at Cle	Ľ.	1-1	100.0	0-0	0-0	0-0	1-1	0-0	43	2-2	100.0	5	(43)
Nov 30	Sea	L	1-1	100.0	0-0	0-0	0-0	1-1	0-0	42	0-1	0	3	(42)
Dec 6	at GB	L	1-1	100.0	0-0	0-0	0-0	0-0	1-1	52	1-2	50.0	4	(52)
Dec 13	NO	W	1-2	50.0	0-0	0-1	0-0	1-1	0-0	44	3-3	100.0	6	(44) 22 LU
Dec 20	at Ari	L	0-0	0.0	0-0	0-0	0-0	0-0	0-0		2-2	100.0	2	
Dec 27	at Dal	L	1-1	100.0	0-0	0-0	1-1	0-0	0-0	38	2-2	100.0	5	(38)
Jan 3	Was	L	0-0	0.0	0-0	0-0	0-0	0-0	0-0		2-2	100.0	2	
Totals			14-19	73.7	0-0	1-3	6-6	5-5	2-5	54	24-26	92.3	66	

#### **2018 SEASON - EAGLES**

- Produced a career-high-tying 26 FGs (also 2017) and totaled his second straight season with at least 100 points (111)
- With 0:03 remaining and the Eagles trailing 29-30, kicked the game-winning, 35-yard FG as time expired to save the team's playoff hopes in a 32-30 victory vs. Hou. (12/23/18)
- Completed 2-of-2 FG attempts vs. Dal. (11/11/18), including a 56-yard FG that cut the Eagles' deficit to 6-3 in the second quarter. The 56-yarder was the 2nd-longest FG of his career (61 yards on 9/24/17 vs. NYG) and the 4th-longest in franchise history

# 2017 SEASON - EAGLES

- Posted career highs in FGs (26) and points (117). Also finished with the most 50+ yard FGs (5) in single-season team history and tied David Akers in 2004 for the most 40+ yard FGs (17)
- Recorded the two longest FGs (43 and 46 yards) ever by an NFL rookie in Super Bowl history during Philadelphia's 41-33 victory against New England in **Super Bowl LII**. His 46-yarder gave the Eagles their final score, 41-33, with 1:05 remaining
- Connected on the longest playoff FG (53 yards) in Eagles history in the 15-10 win vs. Atl. (1/13/18). Broke the previous mark of 51 yards by **David Akers** on 1/4/09 at Minnesota
- Named NFC Special Teams Player of the Week after kicking a game-winning, 61-yard FG (franchise record and NFL rookie record) as time expired in the 27-24 win vs. NYG (9/24/17). The 61-yarder is tied for the 12th-longest FG in NFL history (also tied for the 4th-longest game-ending FG in league history)



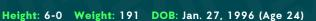
#### **COLLEGE HIGHLIGHTS**

- Four-time Lou Groza Award semifinalist (top collegiate placekicker), including finalist recognition in 2015
- Totaled a school-best 445 career points, topping **Stephen Gost-kowski** (369) and **DeAngelo Williams** (362)
- During his four seasons at Memphis, ranked 2nd among NCAA kickers in points (445), behind Zane Gonzalez (492)
- ► Holds the school record for longest FG (56 yards) and kicked 4 of the 5 longest FGs in program history (56, 54, 53, 53)

2017	Drafted by CIN in 5th round (153rd overall)
	Signed 4-year contract
9/2/17	Waived by CIN
9/3/17	Signed by CIN to practice squad
9/12/17	Signed by PHI from CIN practice squad
2/22/19	Signed by PHI to 1-year contract
11/27/19	Signed by PHI to 5-year contract extension

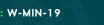


# MARCUS EPPS 22 | S





College: Wyoming Hometown (HS): Huntington Beach, CA (Edison)



	CAREER STATISTICS																	
					TACKLES					PASS D	EFENSE				FUMBLE	S	DEF S	NAPS
Year	Team	GP/S	Total	Total Solo Asst TFL Sacks					Yds	Lg	TD	PD	QPH	FF	FR	Yds	No	Pct
2019	Minnesota	8/0	1	1	0	0	0.0	0	0		0	0	0	0	0	0	12	2%
	Philadelphia	7/0	8	6	2	0	0.0	0	0		0	0	1	0	0	0	99	10%
	Totals	15/0	9	7	2	0	0.0	0	0		0	0	1	0	0	0		
2020	Philadelphia	14/5	49	37	12	0	0.0	2	0	0	0	6	0	0	0	0	363	33%
Totals		29/5	58	44	14	0	0.0	2	0	0	0	6	1	0	0	0		
							P	LAYO	FFS									
2019	Philadelphia	1/0	0	0	0	0	0.0	0	0		0	0	0	0	0	0	13	20%
Totals		1/0	0	0	0	0	0.0	0	0		0	0	0	0	0	0		

# **ADDITIONAL STATISTICS**

**Special Teams Tackles:** 12 - 2020 (11), 2019 (1)

CA	CAREER HIGHS											
Tackles	11	12/27/20 at Dal										
Sacks												
INTs	1	2x, last 1/3/21 vs. Was										
PDs	3	12/20/20 at Ari.										
FFs												
FRs												

	2020 GAME-BY-GAME STATISTICS (PHI)												
Date	Орр		GP/S	Tot Solo Sk Int PD FF FR Snaps Po								Pct	
Sep 13	at Was	L	1/0	1	1	0.0	0	0	0	0	3	4%	
Sep 20	LAR	L	1/1	4	4	0.0	0	0	0	0	16	23%	
Sep 27	Cin	Т	1/0	0	0	0.0	0	1	0	0	8	11%	
Oct 4	at SF	W	1/0	8	7	0.0	0	0	0	0	44	60%	
Oct 11	at Pit	L	1/1	6	3	0.0	0	1	0	0	54	72%	
Oct 18	Bal	L					II	NACTI	VE				
Oct 22	NYG	W	1/0	0	0	0.0	0	0	0	0	0	0%	
Nov 1	Dal	W	1/0	3	2	0.0	0	0	0	0	16	20%	
Nov 15	at NYG	L				RES	SERVE	/COV	'ID-19	LIST			
Nov 22	at Cle	L	1/0	0	0	0.0	0	0	0	0	2	3%	
Nov 30	Sea	L	1/0	1	1	0.0	0	0	0	0	3	4%	
Dec 6	at GB	L	1/0	2	2	0.0	0	0	0	0	11	18%	
Dec 13	NO	W	1/0	2	2	0.0	0	0	0	0	35	55%	
Dec 20	at Ari	L	1/1	7	6	0.0	1	3	0	0	68	100%	
Dec 27	at Dal	L	1/1	11	7	0.0	0	0	0	0	40	57%	
Jan 3	Was	L	1/1	4	2	0.0	1	1	0	0	63	100%	
Totals			14/5	49	37	0.0	2	6	0	0	363	33%	

#### **2020 SEASON - EAGLES**

- Produced his 2nd career INT against QB Alex Smith vs. Was (1/3/21). Has now recorded both of his INTs in the last 3 games.
- Registered a career-high 11 tackles (7 solo) at Dal (12/27/20).
- Registered his first career INT at Ari. (12/20/20) against QB Kyler Murray in the end zone. Finished the game with 7 total tackles, 1 INT and career-high 3 PDs

### 2019 SEASON - VIKINGS & EAGLES

- Played in 15 games between the Vikings and the Eagles as a rookie, finishing with 9 tackles (7 solo). Recorded 8 tackles (6 solo) in 99 defensive snaps (10%) with Philadelphia, along with 1 special teams tackle
- ► Totaled a career-high 6 tackles in the 34-17, division-clinching win at NYG (12/29/19)

# **COLLEGE HIGHLIGHTS**

Walked on at the University of Wyoming and went on to start all 50 games during his four-year collegiate career. Voted a team captain during the 2016-18 seasons. Concluded his career with 325 tackles, 31 PDs and 9 INTs

# **TRANSACTIONS**

**2019** Drafted by MIN in 6th round (191st overall)

Signed 4-year contract

11/6/19 Waived by MIN

11/7/19 Claimed by PHI off waivers from MIN 11/5/20 Placed on Reserve/Covid-19 list



# ZACH ERTZ 86 | TE



Height: 6-5 Weight: 250 DOB: Nov. 10, 1990 (Age 29)

NFL Experience: 8th Year (8th with Eagles) Draft: D2-13 (35th overall) by PHI

College: Stanford Hometown (HS): Danville, CA (Monte Vista)

Pro Bowl: 2018, '19, '20 Super Bowl Champion: LII

	CAREER STATISTICS												
				RE	OFF SNAPS								
Year	Team	GP/S	Rec	Yds	Avg	Lg	TD	No	Pct				
2013	Philadelphia	16/3	36	469	13.0	38	4	450	41%				
2014	Philadelphia	16/5	58	702	12.1	35t	3	587	50%				
2015	Philadelphia	15/7	75	853	11.4	60	2	790	68%				
2016	Philadelphia	14/12	78	816	10.5	30	4	851	75%				
2017	Philadelphia	14/13	74	824	11.1	53	8	778	69%				
2018	Philadelphia	16/16	116	1,163	10.0	34	8	1,000	92%				
2019	Philadelphia	15/15	88	916	10.4	30	6	952	80%				
2020	Philadelphia	11/11	36	335	9.3	42	1	634	56%				
Totals		117/82	561	6,078	10.8	60	36						
			PLA	OFFS	;								
2013	Philadelphia	1/0	3	22	7.3	15	1	23	40%				
2017	Philadelphia	3/2	18	192	10.7	36	1	176	85%				
2018	Philadelphia	2/2	10	102	10.2	17	0	107	90%				
2019	Philadelphia	1/1	2	44	22.0	32	0	61	88%				
Totals		7/5	33	360	10.9	36	2						

#### **ADDITIONAL STATISTICS**

Fumbles/Lost: 5/4 - 2019 (1/1), 2018 (1/0), 2017 (1/1), 2015 (1/1), 2014 (1/1)

Forced Fumble: 1 - 11/25/15 vs. TB

CA	CAREER HIGHS										
Receptions	15	12/20/14 at Was.									
Receiving Yards	152	1/3/16 at NYG									
Receiving Long	60	1/3/16 at NYG									
Receiving TDs	2	6x, last: 12/9/19 vs. NYG									



#### **CAREER HIGHLIGHTS**

- ls a three-time **Pro Bowl** honoree (2018, 2019, 2020)
- Set the NFL single-season record for receptions by a TE (116, most by any player in Eagles history) in 2018, surpassing Jason Witten in 2012 (110). His career-high 116 receptions ranked 2nd overall in the NFL, trailing only Michael Thomas (125)
- Caught the game-winning TD in Super Bowl LII at NE (2/4/18) on an 11-yard pass from Nick Foles that gave the Eagles a 38-33 lead with 2:21 remaining in regulation
- Established a franchise single-game record with 15 receptions on 12/20/14 at Washington

#### **NOTES TO KNOW**

- Ranks 2nd on the Eagles' all-time receptions list (544), behind Pro Football Hall of Famer Harold Carmichael (589, 1971-83)
- Is one of five players in team history to record 800+ receiving yards and 6+ receiving TDs in 3 consecutive seasons (2017-19), joining Mike Quick (4, 1983-86), Harold Carmichael (4, 1978-81), Tommy McDonald (4, 1959-62) and Pete Pihos (3, 1953-55)
- ► Has totaled 11 career games with 10+ receptions, which is tied for the 2nd-most by a TE in NFL history, behind Pro Football Hall of Famer **Tony Gonzalez** (15, 1997-2013). Also ranks T-3rd in NFL history in 13+ catch performances (4), trailing only **Antonio Brown** (5, 2010-19) and **Wes Welker** (5, 2004-15)

### **2020 SEASON - EAGLES**

Finished the game with 2 receptions and team-high 69 receiving yards at Ari. (12/20/20). Became the 5th player in Eagles history to reach 6,000+ receiving yards joining Harold Carmichael (8,978, 1971-83), Pete Retzlaff (7,412, 1956 – 66), Mike Quick (6,464, 1982-90) and DeSean Jackson (6,431, 2008-13, '19-20).

#### **2019 SEASON - EAGLES**

- Selected to the **Pro Bowl** for the third time in his career after ranking 3rd among NFL TEs in receptions (88), 4th in receiving yards (916) and T-4th in receiving TDs (6). His 88 catches tied for the 3rd-most in Eagles single-season history, trailing only himself in 2018 (116) and **Brian Westbrook** in 2007 (90)
- Registered a team-high 9 receptions for 91 yards and 2 TDs (caught game-tying and game-winning TD passes from Carson Wentz) in the 23-17 overtime win vs. NYG (12/9/19). Became the first TE in NFL history to catch a TD pass in both the fourth quarter and overtime in the same game
- Totaled 12 receptions for 91 yards and 1 TD vs. Sea. (11/24/19). Became the second player in team history to reach 500 career catches, joining Pro Football Hall of Famer **Harold Carmichael** (589, 1971-83). Also became the 2nd-fastest TE in NFL history to reach 500 receptions (102 games), behind Pro Football Hall of Famer **Kellen Winslow Sr.** (101, 1979-87)

#### **2018 SEASON - EAGLES**

Voted to his second career Pro Bowl after setting the NFL single-season record for receptions by a TE (116, most by any player in Eagles history), surpassing Jason Witten in 2012 (110)



	2020	GA	ME-BY	/-GA	ME S	TATIS	TICS	(PH	II)		
				RECEIVING						SNAPS	
Date	Орр		GP/S	Rec	Yds	Avg	Lg	TD	No	Pct	
Sep 13	at Was	L	1/1	3	18	6.0	7	1	58	85%	
Sep 20	LAR	L	1/1	5	42	8.4	12	0	67	94%	
Sep 27	Cin	Т	1/1	7	70	10.0	30	0	84	92%	
Oct 4	at SF	W	1/1	4 9 2.3 8 0 59						95%	
Oct 11	at Pit	L	1/1	1 6 6.0 6 0 56							
Oct 18	Bal	L	1/1	4	33	8.3	11	0	48	67%	
Oct 22	NYG	W				INJUR	ED RES	ERVE	,		
Nov 1	Dal	W				INJUR	ED RES	ERVE			
Nov 15	at NYG	L				INJUR	ED RES	ERVE			
Nov 22	at Cle	L				INJUR	ED RES	ERVE			
Nov 30	Sea	L				INJUR	ED RES	ERVE			
Dec 6	at GB	L	1/1	2	31	15.5	20	0	27	44%	
Dec 13	NO	W	1/1	2	8	4.0	6	0	50	72%	
Dec 20	at Ari	L	1/1	2 69 34.5 42 0 62					75%		
Dec 27	at Dal	L	1/1	3	33	11.0	17	0	62	85%	
Jan 3	Was	L	1/1	3	16	5.3	7	0	61	90%	
Totals			11/11	36	335	9.3	42	1	634	56%	

- Finished the regular season with the 2nd-most receptions in the NFL, trailing only **Michael Thomas** (125) in that category
- Ranked 3rd among NFL TEs in receiving yards (1,163), behind George Kittle (1,377) and Travis Kelce (1,336). Also joined Eric Ebron (13) and Kelce (10) as the only TEs with 8+ receiving TDs
- ▶ Broke Jason Witten's single-season record for receptions by a TE (110 in 2012) following a team-high 12-catch, 110-yard performance in the 32-30 win vs. Hou. (12/23/18)
- Surpassed Brian Westbrook in 2007 (90) for the most catches in single-season franchise history after recording a team-high 9 receptions for 83 yards in the 28-13 win vs. Was. (12/3/18)
- ▶ Recorded 10+ receptions and 100+ receiving yards in back-to-back games on 9/30/18-10/7/18. Became the first Eagle to accomplish the feat since Pete Pihos from 12/4/55-12/11/55 and the first NFL TE since Tony Gonzalez from 12/25/04-1/2/05

#### 2017 SEASON - EAGLES

- ► Earned his first career **Pro Bowl** nod after tying for 2nd among NFL TEs in receiving TDs (8) and ranking 3rd in both receptions (72) and receiving yards (824) during the regular season
- Caught the game-winning TD in Super Bowl LII at NE (2/4/18) on an 11-yard pass from Nick Foles that gave the Eagles a 38-33 lead with 2:21 remaining in regulation
- Registered a team-high 93 yards on 8 receptions in the 38-7 win vs. Min. (1/21/18) in the NFC Championship
- Posted receiving TDs in 4 consecutive games from 10/8/17-10/29/17, becoming the first Eagles TE to do so since Charle Young from 12/1/74-9/21/75 (also 4)

# 2016 SEASON - EAGLES

Led the Eagles with 78 receptions for 816 yards and 4 TDs. His 78 catches ranked 5th among NFL TEs, behind **Dennis Pitta** (86), **Travis Kelce** (85), **Kyle Rudolph** (83) and **Greg Olsen** (80). Also ranked 1st among TEs in receptions per game (5.6)



#### **2015 SEASON - EAGLES**

- Finished with the 2nd-most receptions (75) and receiving yards (853) on the Eagles offense. Produced 30 catches over the last 3 games of the regular season, setting an Eagles record for the most receptions over a 3-game span
- ► Totaled 450 receiving yards in the final 4 games of the season, which ranked 1st among NFL TEs during that stretch

### **2014 SEASON - EAGLES**

- ► Totaled 58 receptions for 702 yards and 3 TDs
- Set a franchise single-game record with 15 receptions while also posting his first 100+ yard game (115) at Was. (12/20/14). Only three NFL TEs have produced 15+ catches in a single game: Ertz, Jason Witten (18 on 10/28/12 vs. NYG; 15 on 12/9/07 at Det.) and Kellen Winslow Sr. (15 on 10/7/84 at GB)

#### **2013 SEASON - EAGLES**

- Recorded 36 catches for 469 yards and 4 TDs as a rookie
- ► Hauled in a 3-yard TD pass from **Nick Foles** to give the Eagles a 24-23 advantage in the fourth quarter of the NFC Wild Card playoff game vs. NO (1/4/14)

#### **COLLEGE HIGHLIGHTS**

- Appeared in 38 games at Stanford and recorded 112 receptions for 1,434 yards and 15 TDs in three seasons
- As a junior, was a unanimous first-team All-American after leading Stanford and all FBS TEs in receiving yards (898) and receptions (69), both school records at the position. Also named first-team All-Pac-12 and Pac-12 All-Academic honorable mention

### **TRANSACTIONS**

2013 Drafted by PHI in 2nd round (35th overall)

Signed 4-year contract

1/25/16 Signed by PHI to 5-year contract extension

10/22/20 Placed on Reserve/Injured



# RUDY FORD 36 S





College: Auburn Hometown (HS): New Hope, AL (New Hope)



							CARE	R ST	ATISTI	CS								
					TACKLES					PASS D	EFENSE			FUMBLES			DEF SNAPS	
Year	Team	GP/S	Total	Solo	Asst	TFL	Sacks	Int	Yds	Lg	TD	PD	QPH	FF	FR	Yds	No	Pct
2017	Arizona	10/0	0	0	0	0	0.0	0	0		0	0	0	0	0	0	0	0%
2018	Arizona	13/1	4	2	2	0	0.0	0	0		0	0	0	0	0	0	62	6%
2019	Philadelphia	10/0	3	1	2	0	0.0	0	0		0	0	0	0	0	0	16	2%
2020	Philadelphia	8/1	4	3	1	1	0.0	0	0		0	0	0	0	0	0	46	4%
Totals		41/2	11	6	5	1	0.0	0	0		0	0	0	0	0	0		
							P	LAYO	FFS									
2019	Philadelphia	0/0		INJURED RESERVE (ABDOMEN) (11/23/19)														
Totals		0/0	0	0	0	0	0.0	0	0		0	0	0	0	0	0		
	ADDITIONAL STATISTICS																	

Special Teams Tackles: 31 - 2	020 (13), 2019 (5), 2018 (8), 2017 (5)

CAREER HIGHS										
Tackles	3	2x, last: 1/3/21 vs. Was								
Sacks										
INTs										
PDs										
FFs										
FRs										

	2020 GAME-BY-GAME STATISTICS (PHI)													
Date	Орр		GP/S	Tot Solo Sk Int PD FF FR Snaps F							Pct			
Sep 13	at Was	L	1/0	0	0	0.0	0	0	0	0	0	0%		
Sep 20	LAR	L	1/0	0	0	0.0	0	0	0	0	0	0%		
Sep 27	Cin	Т					INAC	TIVE (	GROII	۷)				
Oct 4	at SF	W	1/0	0	0	0.0	0	0	0	0	0	0%		
Oct 11	at Pit	L		INJURED RESERVE										
Oct 18	Bal	L		INJURED RESERVE										
Oct 22	NYG	W					INJUR	ED RI	ESERV	/E				
Nov 1	Dal	W	1/0	0	0	0.0	0	0	0	0	0	0%		
Nov 15	at NYG	L	1/0	0	0	0.0	0	0	0	0	0	0%		
Nov 22	at Cle	L					II	NACTI	VE					
Nov 30	Sea	L					II	NACTI	VE					
Dec 6	at GB	L					II	NACTI	VE					
Dec 13	NO	W					II	NACTI	VE					
Dec 20	at Ari	L	1/0	0	0	0.0	0	0	0	0	0	0%		
Dec 27	at Dal	L	1/0	1	1	0.0	0	0	0	0	5	7%		
Jan 3	Was	L	1/1	3	2	0.0	0	0	0	0	41	65%		
Totals			8/1	4	3	0.0	0	0	0	0	46	4%		



#### **2020 SEASON - EAGLES**

Led the Eagles special teams units with a career-high 4 special teams tackles in the season opener at Was. (9/13/20)

#### **2019 SEASON - EAGLES**

- Finished the season with the 6th-most special teams snaps (213, 47%) and special teams tackles (5, tied) on the Eagles roster
- Totaled a career-high-tying 3 tackles (1 solo) vs. NE (11/17/19)

#### **2018 SEASON - CARDINALS**

- Produced the 3rd-most tackles (career-high 8) on the Cardinals' special teams units. Also added 4 tackles (2 solo) on defense
- Made his first career start and registered a career-high 3 tackles along with 1 special teams tackle vs. Den. (10/18/18)

# 2017 SEASON - CARDINALS

Recorded 5 special teams tackles as a rookie, which tied for the 5th-most on the Cardinals roster

# **COLLEGE HIGHLIGHTS**

- A three-year starter in the secondary at Auburn. Appeared in 52 career games (34 starts) and totaled 275 tackles, 1.5 sacks, 11.5 TFLs, 5 INTs (including 1 TD), 3 FFs and 1 FR
- As a senior in 2016, started in 10 of 12 games and totaled 59 tackles and a career-high 7 PDs. Named to the Bednarik, Paul Hornung Award and Senior Bowl watch lists in the preseason
- Led the Tigers with a career-high 118 tackles in 11 starts as a junior in 2015. Marked the most tackles by an Auburn player since 2001. Added 1.0 sack and 2 INTs (including a 48-yard INT-TD)
- Ranked 1st on the team with 93 tackles and 3rd with a career-high 3 INTs during his sophomore campaign in 2014 (13 starts)

2017	Drafted by ARI in 6th round (208th overall)
	Signed 4-year contract
12/7/17	Placed on Injured Reserve (knee)
8/22/19	Acquired by PHI from ARI in exchange for
	DT Bruce Hector
11/23/19	Placed on Injured Reserve (abdomen)
10/8/20	Placed on Reserve/Injured



# TRAVIS FULGHAM 13 WR



Height: 6-2 Weight: 215 DOB: Sept. 13, 1995 (Age 25) (pronounced FULL-gum)

NFL Experience: 2nd Year (1st with Eagles) Draft: D6-19 (184th overall) by DET Acquired: W-GB-20

College: Old Dominion Hometown (HS): Ashburn, VA (Broad Run)

	CAREER STATISTICS												
				RE		OFF SNAPS							
Year	Team	GP/S	Rec	Yds	Avg	Lg	TD	No	Pct				
2019	Detroit	3/0	0	0			0	63	6%				
2020	Philadelphia	13/8	38	539	14.2	42t	4	552	49%				
Totals		38	539	14.2	42t	4							

CA	REER HIG	нѕ
Receptions	10	10/11/20 at Pit.
Receiving Yards	152	10/11/20 at Pit.
Receiving Long	42t	10/4/20 at SF
Receiving TDs	1	4x, last: 11/1/20 vs Dal.

	2020	GA	ME-BY	/-GA	ME S	TATIS	TICS	(PH	II)			
					RECEIVING							
Date	Орр		GP/S	Rec	Yds	Avg	Lg	TD	No	Pct		
Sep 13	at Was	L			EA	AGLES P	RACTIC	E SQU	AD			
Sep 20	LAR	L		EAGLES PRACTICE SQUAD								
Sep 27	Cin	Т			EAGLES PRACTICE SQUAD							
Oct 4	at SF	W	1/1	2	57	28.5	42t	1	37	60%		
Oct 11	at Pit	L	1/1	10	152	46	78%					
Oct 18	Bal	L	1/1	6	6 75 12.5 19		19	1	58	81%		
Oct 22	NYG	W	1/1	5	73	14.6	40	0	78	96%		
Nov 1	Dal	W	1/1	6	78	13.0	32	1	59	94%		
Nov 15	at NYG	L	1/1	- 1	8	8.0	8	0	59	88%		
Nov 22	at Cle	L	1/1	1	8	65	96%					
Nov 30	Sea	L	1/0	2	16	8.0	11	0	37	52%		
Dec 6	at GB	L	1/0	0	0			0	25	40%		
Dec 13	NO	W	1/0	0	0			0	11	16%		
Dec 20	at Ari	L	1/	2	30	15.0	18	0	26	31%		
Dec 27	at Dal	L	1/0	2	27	13.5	19	0	22	30%		
Jan 3	Was	L	1/1	- 1	15	15.0	15	0	29	43%		
Totals			13/8	38	539	14.2	42t	4	552	49%		

#### **NOTES TO KNOW**

#### **2020 SEASON - EAGLES**

- ▶ Led the team with six catches for 78 yards vs. Dal. (11/1/20), making him the first Eagles WR since **Terrell Owens** in 2005 to have 4 straight games with at least 5 catches and 75 receiving yards. Fulgham now has recorded a touchdown in 4 of 5 games since being called up from the practice squad on 10/3/20.
- After scoring a touchdown vs. Bal (10/18/20) for the third straight game, he became the first Eagle with a touchdown in his first three games with the team since **Terrell Owens** in 2004.
- Led the Eagles with 10 receptions for 152 yards (15.2 avg.) and 1 TD at Pit. (10/11/20). Became the first Eagle with 10+ catches, 150+ yards and 1 TD in a game since **Jeremy Maclin** on 10/26/14. Recorded the most receiving yards (209) by any Eagle in their first 2 games with the team since **Terrell Owens** in 2004
- ➤ Caught the game-winning score a 42-yard TD pass from QB Carson Wentz in the fourth quarter of the 25-20 victory at SF (10/4/20) on Sunday Night Football. Finished his Eagles debut with 2 receptions for 57 yards (28.5 avg.) and 1 TD

#### **2019 SEASON - LIONS**

Saw action in 63 offensive snaps and 26 special teams snaps over 3 games as a rookie

#### **COLLEGE HIGHLIGHTS**

- Had a successful career at Old Dominion, recording 122 receptions for 2,044 yards and 18 TDs. Became the first offensive player in school history to be selected in the NFL Draft
- Earned second-team All-Conference USA recognition in 2018. Ranked 2nd in the league in receiving yards (1,083) and receiving TDs (9) while totaling 63 receptions. Held the longest streak of games with a TD reception (9) in the FBS
- Played in 12 games (7 starts) in 2017, posting 30 catches for 394 yards and 1 TD. Started all 13 games in 2016 and registered 29 receptions for 478 yards and 8 TDs. Began his collegiate career as a walk-on that earned a scholarship in 2014

2019	Drafted by DET in 6th round (184th overall)
	Signed 4-year contract
9/26/19	Waived by DET
9/28/19	Signed by DET to practice squad
12/12/19	Signed by DET to active roster
8/9/20	Waived by DET
8/10/20	Claimed off waivers by GB
8/19/20	Waived by GB
8/20/20	Claimed off waivers by PHI
9/3/20	Waived by PHI
9/6/20	Signed by PHI to practice squad
10/3/20	Signed by PHI from practice squad to active roster



# NATHAN GERRY 47 LB



Height: 6-2 Weight: 230 DOB: Feb. 23, 1995 (Age 25) (pronounced GARY)
NFL Experience: 4th Year (4th with Eagles) Draft: D5b-17 (184th overall) by PHI
College: Nebraska Hometown (HS): Sioux Falls, SD (Washington)

Super Bowl Champion: LII

							CARE	ER ST	ATIST	ICS								
					TACKLES					PASS D	EFENSE				FUMBLES	3	DEF S	NAPS
Year	Team	GP/S	Total	Solo	Asst	TFL	Sacks	int	Yds	Lg	TD	PD	QPH	FF	FR	Yds	No	Pct
2017	Philadelphia	10/1	1	1	0	0	0.0	0	0		0	1	0	0	0	0	20	2%
2018	Philadelphia	13/2	18	13	5	0	0.0	1	8	8	0	1	0	0	0	0	134	13%
2019	Philadelphia	16/12	67	50	17	1	2.5	2	0		1	2	1	0	1	0	630	61%
2020	Philadelphia	7/7	50	34	16	3	1.0	0	0		0	2	1	0	0	0	478	43%
Totals		45/22	136	98	38	4	3.5	3	8	8	1	6	2	0	1	0		
							P	LAYO	FFS									
2017	Philadelphia	3/0	0	0	0	0	0.0	0	0		0	0	0	0	0	0	1	1%
2018	Philadelphia	2/0	0	0	0	0	0.0	0	0		0	0	0	0	0	0	5	4%
2019	Philadelphia	1/1	6	4	2	0	0.0	0	0		0	0	1	0	0	0	52	81%
Totals		6/1	6	4	2	0	0.0	0	0		0	0	1	0	0	0		

### **ADDITIONAL STATISTICS**

INT-TDs: 1 - 10/6/19 vs. NYJ (Jets QB Luke Falk) Special Teams Tackles: 19 - 2020 (1) 2019 (8), 2018 (4), 2017 (6) Postseason Special Teams Tackles: 2 - 2019 (1), 2018 (1)

CA	REER HIG	нѕ
Tackles	8	4x, last: 10/18/20 vs. Bal.
Sacks	1.0	2x, last: 10/22/20 vs. NYG
INTs	1	3x, last: 10/6/19 vs. NYJ
PDs	1	6x, last: 10/18/20 vs. Bal.
FFs		
FRs	1	11/24/19 vs. Sea



#### **2020 SEASON - EAGLES**



#### **2019 SEASON - EAGLES**

- ➤ Tied for the team lead with 2 INTs and ranked 3rd in tackles (career-high 67), behind **Malcolm Jenkins** (118) and **Rodney McLeod** (108). Also led the Eagles in special teams snaps (335, 74%) and finished with a career-high 8 special teams tackles
- In the first quarter of the 31-6 win vs. NYJ (10/6/19), intercepted Jets QB Luke Falk on fourth-and-1 and returned it 51 yards for a TD. Marked the Eagles' first INT-TD since Patrick Robinson's 50-yard return in the 2017 NFC Championship Game on 1/21/18 vs. Minnesota. Became the first Eagles LB to return an INT for a TD since Jordan Hicks' 67-yard return on 11/8/15 at Dallas

### **2018 SEASON - EAGLES**

- Finished the regular season with 18 tackles (5 solo) and 1 INT while registering 4 special teams tackles. Ranked 3rd on the Eagles special teams units with 257 snaps (59%), trailing only LaRoy Reynolds (359, 83%) and Kamu Grugier-Hill (344, 79%)
- Produced his first career INT when he picked off QB Mark Sanchez in the 28-13 win vs. Was. (12/3/18)

#### **2017 SEASON - EAGLES**

- In his debut season, tied for the 6th-most special teams snaps (181, 40%) on the team and ranked 2nd among Eagles rookies in special teams tackles (6), behind **Corey Clement** (10)
- Played key special teams roles in all 3 playoff games during the Eagles' Super Bowl LII-winning postseason run

# NATHAN GERRY 47 LB (Continued)



	202	20 (	GAME	-BY	-GAN	AE S	TAT	ISTI	cs	(PH	I)	
Date	Орр		GP/S	Tot	Solo	Sk	Int	PD	FF	FR	Snaps	Pct
Sep 13	at Was	L	1/1	7	4	0.0	0	0	0	0	69	99%
Sep 20	LAR	L	1/1	7	4	0.0	0	0	0	0	69	100%
Sep 27	Cin	Т	1/1	8	5	0.0	0	1	0	0	70	97%
Oct 4	at SF	W	1/1	7	6	0.0	0	0	0	0	72	99%
Oct 11	at Pit	L	1/1	6	4	0.0	0	0	0	0	75	100%
Oct 18	Bal	L	1/1	8	7	0.0	0	1	0	0	68	93%
Oct 22	NYG	W	1/1	7	4	1.0	0	0	0	0	55	92%
Nov 1	Dal	W					RESEI	RVE/II	NJURE	D		
Nov 15	at NYG	L		RESERVE/INJURED								
Nov 22	at Cle	L		RESERVE/INJURED								
Nov 30	Sea	L					RESEI	RVE/II	NJURE	D		
Dec 6	at GB	l					RESEI	RVE/II	NJURE	D		
Dec 13 NO W RESERVE/INJURED												
Dec 20	at Ari	L					RESEI	RVE/II	NJURE	D		
Dec 27	at Dal	L					RESEI	RVE/II	NJURE	D		
Jan 3	Was	L					RESEI	RVE/II	NJURE	D		
Totals			7/7	50	34	1.0	0	2	0	0	478	43%

### **COLLEGE HIGHLIGHTS**

- Named a Bednarik Award semi-finalist, earned All-America and first-team All-Big Ten honors as a senior in 2016
- Played in 11 games (all starts) and finished 2nd on the team with 74 tackles. Added 4 INTs for the third consecutive season
- Voted third-team All-Big Ten by the media as a junior in 2015 after leading the Huskers with 79 tackles and 4 INTs
- ➤ Earned Honorable Mention All-Big Ten accolades as a sophomore in 2014. Started every game and led Nebraska with a career-high 5 INTs, all in conference games. Totaled a career-high 15 tackles and an INT at Iowa (11/28/14) to earn Big Ten Defensive Player of the Week honors

2017	Drafted by PHI in 5th round (184th overall)
	Signed 4-year contract
9/2/17	Waived by PHI
9/4/17	Signed by PHI to practice squad
10/19/17	Signed by PHI from practice squad to active roster
7/29/20	Placed on Reserve/COVID-19
8/9/20	Activated from Reserve/COVID-19
10/30/20	Placed on Reserve/Injured



# DALLAS GOEDERT 88 | TE



Height: 6-5 Weight: 256 DOB: Jan. 3, 1995 (Age 25) (pronounced GOD-ert)
NFL Experience: 3rd Year (3rd with Eagles) Draft: D2-18 (49th overall) by PHI
College: South Dakota State Hometown (HS): Britton, SD (Britton-Hecla)

		CARI	EER S	ITAT	STICS	5					
				RE	CEIVIN	G		OFF S	NAPS		
Year	Team	GP/S	Rec	Yds	Avg	Lg	TD	No	Pct		
2018	Philadelphia	16/8	33	334	10.1	32t	4	525	48%		
2019	Philadelphia	15/9	58	607	10.5	28t	5	781	66%		
2020	Philadelphia	11/9	46	524	11.4	41	3	602	53%		
Totals		42/26	137	1,465	10.7	41	12				
	PLAYOFFS										
2018	Philadelphia	2/0	2	20	10.0	10t	1	50	42%		
2019	Philadelphia	1/1	7	73	10.4	17	0	67	97%		
Totals		3/1	9	93	10.3	17	1				

A	u	u	N	А	L ST	ΙАΙ	

Fumbles/Lost: 2/2 - 2019 (2/2) Fumbles Recoveries: 1 - 2018 (1)

Special Teams Tackles: 5 - 2019 (2), 2018 (3)

Postseason Special Teams Tackles: 1 - 2018 (1)

CA	REER HIG	нѕ
Receptions	9	12/22/19 vs. Dal.
Receiving Yards	101	9/13/20 at Was.
Receiving Long	41	12/6/20 at GB.
Receiving TDs	1	12x, last: 11/22/20 at CLV.



#### **2020 SEASON - EAGLES**

- Produced a team-high 7 receptions for 75 yards and 1 TD vs. Sea (11/30/20). Now has back-to-back games with a receiving touchdown (third time in his career).
- Led the Eagles offense with a team-high 8 receptions for a career-best 101 yards and 1 TD in the season opener at Was. (9/13/20). His 34-yard TD catch in the second quarter marked the longest reception of his NFL career

#### **2019 SEASON - EAGLES**

- Posted Top 10 finishes among NFL TEs in receptions (9th, 58), receiving yards (607, 10th) and receiving TDs (T-7th, 5). Also ranked 6th among TEs with 331 yards after the catch
- Led the Eagles' passing attack with postseason career highs in receptions (7) and receiving yards (73) vs. Sea. (1/5/20) in the Wild Card Round. Became just the fourth TE in team history to record 7+ catches and 70+ yards in a playoff game, joining Brent Celek (10-83 on 1/18/09 at Ari.), Zach Ertz (8-93 on 1/21/18 vs. Min.) and Keith Jackson (7-142 on 12/31/88 at Chi.)
- Registered career highs in receptions (9) and receiving yards (91) while adding a 6-yard TD in the 17-9 win vs. Dal. (12/22/19)

#### **2018 SEASON - EAGLES**

- Led all NFL rookie Tes with 4 receiving TDs (ranked 6th overall among rookies) in the regular season. Also tied for the 3rd-most receiving TDs ever by a rookie TE in Eagles history, trailing only **Keith Jackson** in 1988 (6) and **Charle Young** in 1973 (6)
- ▶ Hauled in a 10-yard TD reception from **Nick Foles** in the third quarter of the Eagles' Wild Card Playoff victory at Chi. (1/6/19). Became the first NFL rookie TE to catch a go-ahead TD in a post-season game since **Richard Rodgers** with Green Bay on 1/11/15 vs. Dallas (13-yard TD from **Aaron Rodgers** that gave the Packers a 26-21 advantage in the fourth quarter)
- Produced a team-high 7 receptions for 73 yards and 1 TD in the 20-16 win vs. Ind. (9/23/18). Caught his first career TD on a 13yard pass from Carson Wentz on the opening drive

#### **COLLEGE HIGHLIGHTS**

- A two-time FCS All-America First Team selection (2016-17) and two-time FCS Walter Payton Award finalist (2016-17) at South Dakota State, where he finished with the 3rd-most receptions (198), 4th-most receiving yards (2,988) and 5th-most receiving TDs (21) in school history
- Over his last two seasons at South Dakota State (2016-17), led all FCS TEs in receptions (164) and receiving yards (2,404) and ranked 2nd among that group in receiving TDs (18)
- As a senior in 2017, earned first-team All-MVFC honors after leading the nationally-ranked Jackrabbits with 72 receptions and 1,111 receiving yards
- Also ranked 2nd on the team with 7 receiving TDs as a senior. Caught TDs in FCS playoff games against Northern Iowa (12/2/17) and at James Madison (12/16/17)
- Earned all-conference honors as a junior in 2016 after setting a South Dakota State single-season record with 92 receptions. His

# DALLAS GOEDERT 88 | TE (Continued)



	2020	GA	ME-BY	-GA	ME S	TATIS	TICS	(PH	II)				
					RE	CEIVIN	G		SN	SNAPS			
Date	Орр		GP/S	Rec	Yds	Avg	Lg	TD	No	Pct			
Sep 13	at Was	L	1/1	8	101	12.6	34t	1	54	79%			
Sep 20	LAR	L	1/0	4	30	63	89%						
Sep 27	Cin	Т	1/0	- 1	7	7.0	7	0	6	7%			
Oct 4	at SF	W			INJURED RESERVE								
Oct 11	at Pit	L			INJURED RESERVE								
Oct 18	Bal	L		INJURED RESERVE									
Oct 22	NYG	W				INJUR	ED RES	ERVE					
Nov 1	Dal	W	1/1	1	1 15 15.0 15 0								
Nov 15	at NYG	L	1/1	4	33	62	93%						
Nov 22	at Cle	L	1/1	5	5 77 15.4 32 1								
Nov 30	Sea	L	1/1	7	7 75 10.7 27 1								
Dec 6	at GB	L	1/1	5	66	52	84%						
Dec 13	NO	W	1/1	4	43	0	59	86%					
Dec 20	at Ari	L	1/1	4	39	9.8	16	0	73	88%			
Dec 27	at Dal	L	1/1	3	38	12.7	23	0	41	56%			
Jan 3	Was	L		INACTIVE									
Totals			11/9	46	524	11.4	41	3	602	53%			



1,293 receiving yards were the 5th-most in a season by a Jack-rabbit and the most by a TE. Caught 8 passes for 204 yards and tied a school record with 4 TDs in the home win over Western Illinois (10/1/16)

Named first-team All-MVFC following his sophomore year in 2015. Recorded 2 receptions for 43 yards, including a 30-yard TD, in the FCS playoff game at Montana (11/28/15)

# **TRANSACTIONS**

2018 Drafted by PHI in 2nd round (49th overall)

Signed 4-year contract

9/29/20 Placed on Reserve/Injured



# BRANDON GRAHAM 55 DE



Height: 6-2 Weight: 265 DOB: April 3, 1988 (Age 32)

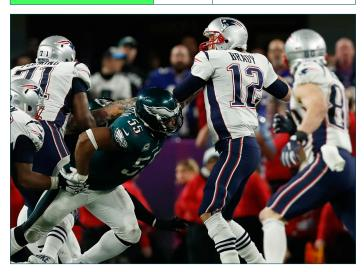
NFL Experience: 11th Year (11th with Eagles) Draft: D1-10 (13th overall) by PHI

College: Michigan Hometown (HS): Detroit, MI (Crockett Vocational Technical)

All-Pro: 2016 Super Bowl Champion: LII Pro Bowl: 2021

2010   Philadelphia   13/6   19   12   7   1   3.0   0   0     0   0   0   13   2   0   0   N/A   N								CARE	R ST	ATIST	CS								
2010   Philadelphia   13/6   19   12   7   1   3.0   0   0     0   0   13   2   0   0   N/A   N						TACKLES					PASS D	EFENSE				FUMBLES	5	DEF S	NAPS
2011 Philadelphia 3/0 4 2 2 1 1 0.0 0 0 0 1 0 0 0 N/A N 2012 Philadelphia 16/6 50 34 16 7 5.5 0 0 0 1 27 2 1 0 420 40 2013 Philadelphia 16/0 21 14 7 2 3.0 0 0 0 0 7 1 0 0 323 22 2014 Philadelphia 16/1 43 29 14 13.5 5.5 0 0 0 0 18 4 0 0 499 43 2015 Philadelphia 16/10 63 44 19 12.5 6.5 0 0 0 1 7 3 0 0 0 858 71 2016 Philadelphia 16/16 64 50 14 14 5.5 0 0 0 1 30 2 1 4 764 75 2017 Philadelphia 15/15 51 43 8 16 9.5 0 0 0 1 27 2 1 0 666 67 2018 Philadelphia 16/16 46 37 9 12 4.0 0 0 0 1 27 2 1 0 666 67 2019 Philadelphia 16/16 61 59 12 18 8.5 0 0 0 1 34 1 2 0 791 76 2020 Philadelphia 16/16 53 37 16 15 8.0 0 0 0 1 34 1 2 0 791 76 2020 Philadelphia 16/16 53 37 16 15 8.0 0 0 0 7 235 20 7 4	Year	Team	GP/S	Total	Solo	Asst	TFL	Sacks	int	Yds	Lg	TD	PD	QPH	FF	FR	Yds	No	Pct
2012   Philadelphia   16/6   50   34   16   7   5.5   0   0     0   1   27   2   1   0   420   40   40   40   40   40   40	2010	Philadelphia	13/6	19	12	7	- 1	3.0	0	0		0	0	13	2	0	0	N/A	N/A
2013 Philadelphia 16/0 21 14 7 2 3.0 0 0 0 0 7 1 0 0 0 323 27 2014 Philadelphia 16/1 43 29 14 13.5 5.5 0 0 0 1 7 3 0 0 499 43 2015 Philadelphia 16/1 63 44 19 12.5 6.5 0 0 0 1 7 3 0 0 858 71 2016 Philadelphia 16/1 64 50 14 14 5.5 0 0 0 1 30 2 1 4 764 75 2017 Philadelphia 15/1 55 1 43 8 16 9.5 0 0 0 1 30 2 1 4 764 75 2018 Philadelphia 16/1 64 37 9 12 4.0 0 0 0 1 27 2 1 0 666 65 2018 Philadelphia 16/1 65 3 37 16 15 8.0 0 0 0 1 34 1 2 0 791 76 2020 Philadelphia 16/1 65 3 37 16 15 8.0 0 0 0 1 34 1 2 0 791 76 2020 Philadelphia 16/1 53 37 16 15 8.0 0 0 0 7 235 20 7 4	2011	Philadelphia	3/0	4	2	2	- 1	0.0	0	0		0	0	1	0	0	0	N/A	N/A
2014   Philadelphia   16/1   43   29   14   13.5   5.5   0   0     0   0   18   4   0   0   499   43   43   44   19   12.5   6.5   0   0     0   0   1   7   3   0   0   858   71   2016   Philadelphia   16/16   64   50   14   14   5.5   0   0     0   1   30   2   1   4   764   73   2017   Philadelphia   15/15   51   43   8   16   9.5   0   0     0   1   27   2   1   0   666   65   65   65   65   65   65	2012	Philadelphia	16/6	50	34	16	7	5.5	0	0		0	1	27	2	1	0	420	40%
2015 Philadelphia 16/10 63 44 19 12.5 6.5 0 0 0 1 7 3 0 0 858 71 2016 Philadelphia 16/16 64 50 14 14 5.5 0 0 0 0 1 30 2 1 4 764 75 2017 Philadelphia 15/15 51 43 8 16 9.5 0 0 0 1 27 2 1 0 666 65 2018 Philadelphia 16/16 46 37 9 12 4.0 0 0 0 2 40 1 1 0 0 753 72 2019 Philadelphia 16/16 61 59 12 18 8.5 0 0 0 1 34 1 2 0 791 76 2020 Philadelphia 16/16 53 37 16 15 8.0 0 0 0 1 34 1 2 0 791 76 2020 Philadelphia 16/16 53 37 16 15 8.0 0 0 0 0 31 2 1 0 757 65 2020 Philadelphia 16/16 53 351 124 112 59.0 0 0 0 7 235 20 7 4	2013	Philadelphia	16/0	21	14	7	2	3.0	0	0		0	0	7	1	0	0	323	27%
2016 Philadelphia 16/16 64 50 14 14 5.5 0 0 0 0 1 30 2 1 4 764 75 2017 Philadelphia 15/15 51 43 8 16 9.5 0 0 0 1 27 2 1 0 666 65 2018 Philadelphia 16/16 46 37 9 12 4.0 0 0 0 1 34 1 2 0 753 72 2019 Philadelphia 16/16 61 59 12 18 8.5 0 0 0 1 34 1 2 0 791 76 2020 Philadelphia 16/16 53 37 16 15 8.0 0 0 0 1 34 1 2 0 757 65  Totals 159/102 475 351 124 112 59.0 0 0 0 7 235 20 7 4  PLAYOFFS  2010 Philadelphia 0/0  INJURED RESERVE (KNEE) (12/14/10) 2013 Philadelphia 1/0 2 1 1 0 0 1.0 0 0 0 0 1 1 0 0 0 22 31 2017 Philadelphia 3/3 5 4 1 0 1.0 0 0 0 0 0 1 1 0 0 0 123 87 2018 Philadelphia 2/2 5 4 1 1 1 1.5 0 0 0 0 0 4 1 0 0 0 123 87 2019 Philadelphia 1/1 0 0 0 0 0 0 0 0 0 0 0 0 0 0 0 0 0 0	2014	Philadelphia	16/1	43	29	14	13.5	5.5	0	0		0	0	18	4	0	0	499	43%
2017   Philadelphia   15/15   51   43   8   16   9.5   0   0     0   1   27   2   1   0   666   65   65   65   65   65   65	2015	Philadelphia	16/10	63	44	19	12.5	6.5	0	0		0	1	7	3	0	0	858	71%
2018   Philadelphia   16/16   46   37   9   12   4.0   0   0     0   2   40   1   1   0   753   72	2016	Philadelphia	16/16	64	50	14	14	5.5	0	0		0	1	30	2	1	4	764	75%
2019   Philadelphia   16/16   61   59   12   18   8.5   0   0     0   1   34   1   2   0   791   76	2017	Philadelphia	15/15	51	43	8	16	9.5	0	0		0	1	27	2	1	0	666	65%
2020   Philadelphia   16/16   53   37   16   15   8.0   0   0     0   0   31   2   1   0   757   69	2018	Philadelphia	16/16	46	37	9	12	4.0	0	0		0	2	40	1	1	0	753	72%
Totals 159/102 475 351 124 112 59.0 0 0 0 7 235 20 7 4	2019	Philadelphia	16/16	61	59	12	18	8.5	0	0		0	1	34	1	2	0	791	76%
PLAYOFFS  2010   Philadelphia   0/0   INJURED RESERVE (KNEE) (12/14/10)  2013   Philadelphia   1/0   2   1   1   0   1.0   0   0   0   1   0   0   0   0   22   31    2017   Philadelphia   3/3   5   4   1   0   1.0   0   0   0     0   0   13   1   0   0   162   79    2018   Philadelphia   2/2   5   4   1   1   1.5   0   0   0   0   0   0   0   0   0	2020	Philadelphia	16/16	53	37	16	15	8.0	0	0		0	0	31	2	1	0	757	69%
2010   Philadelphia   0/0	Totals		159/102	475	351	124	112	59.0	0	0		0	7	235	20	7	4		
2013       Philadelphia       1/0       2       1       1       0       1.0       0       0        0       0       1       0       0       0       0       22       31         2017       Philadelphia       3/3       5       4       1       0       1.0       0       0        0       0       13       1       0       0       162       79         2018       Philadelphia       2/2       5       4       1       1       1.5       0       0        0       0       4       1       0       0       123       83         2019       Philadelphia       1/1       0								P	LAYO	FFS									
2017 Philadelphia 3/3 5 4 1 0 1.0 0 0 0 0 13 1 0 0 162 79 2018 Philadelphia 2/2 5 4 1 1 1.5 0 0 0 0 4 1 0 0 123 87 2019 Philadelphia 1/1 0 0 0 0 0 0 0 0 0 0 0 0 0 0 0 38 59	2010	Philadelphia	0/0						IN	JURED RI	ESERVE (	KNEE) (1	2/14/10)						
2018 Philadelphia 2/2 5 4 1 1 1.5 0 0 0 0 4 1 0 0 123 87 2019 Philadelphia 1/1 0 0 0 0 0 0 0 0 0 0 0 0 0 0 38 59	2013	Philadelphia	1/0	2	1	1	0	1.0	0	0		0	0	1	0	0	0	22	31%
2019 Philadelphia 1/1 0 0 0 0 0 0 0 0 0 0 0 0 0 0 38 59	2017	Philadelphia	3/3	5	4	1	0	1.0	0	0		0	0	13	1	0	0	162	79%
	2018	Philadelphia	2/2	5	4	1	1	1.5	0	0		0	0	4	1	0	0	123	87%
Totals 7/6 12 9 3 1 3.5 0 0 0 0 18 2 0 0	2019	Philadelphia	1/1	0	0	0	0	0.0	0	0		0	0	0	0	0	0	38	59%
	Totals		7/6	12	9	3	1	3.5	0	0		0	0	18	2	0	0		

CA	REER HIG	нѕ
Tackles	10	12/13/12 vs. Cin.
Sacks	3.0	10/6/19 vs. NYJ
INTs		
PDs	1	6x, last: 12/30/18 at Was.
FFs	2	11/8/15 at Dal.
FRs	1	6x, last: 11/1/20 vs. Dal



#### **CAREER HIGHLIGHTS**

- Recorded one of the top defensive plays in franchise history when he strip-sacked Patriots QB Tom Brady in the fourth quarter of Super Bowl LII (recovered by Derek Barnett). The takeaway set up a 46-yard FG by Jake Elliott that gave the Eagles a 41-33 lead with 1:05 remaining in the game
- Voted second-team All-Pro and named a Pro Bowl first alternate after the 2016 season, when he ranked 1st in the NFL with 78 combined sacks, hurries and QB knockdowns

#### **NOTES TO KNOW**

- Earned his first career **Pro Bowl** selection, one of only three NFL players have produced 8.0+ sacks, 13+ TFLs and 2+ FFs: Graham, **Haason Reddick** (12.5 sacks, 14 TFLs, 6 FFs), and **T.J. Watt** (15.0 sacks, 23 TFLs, 2 FFs).
- Has played in 158 career regular-season games, which are the most ever by an Eagles defensive lineman.

#### **2020 SEASON - EAGLES**

- Graham recorded a strip sack fumble recovery on QB Ben DiNucci vs. Dal. (11/1/20) in the first quarter. Graham has 7.0 sacks in eight games this season, becoming the first Eagles player to do so since LB Connor Barwin in 2014.
- Following his game-winning strip sack on QB **Daniel Jones** vs. NYG (10/22/20), Graham had the 3rd most sacks (6.0) in the NFL, behind **Aaron Donald** (7.5) and **Myles Garrett** (7.0).

# BRANDON GRAHAM 55 DE (Continued)



	202	20 (	GAME	-BY	GAN	AE S	TAT	ISTI	cs	(PH	I)	
Date	Орр		GP/S	Tot	Solo	Sk	Int	PD	FF	FR	Snaps	Pct
Sep 13	at Was	L	1/1	3	3	0.0	0	0	0	0	38	54%
Sep 20	LAR	L	1/1	1	1	1.0	0	0	0	0	44	64%
Sep 27	Cin	Т	1/1	6	6	2.0	0	0	0	0	58	81%
Oct 4	at SF	W	1/1	1	0	0.0	0	0	0	0	56	77%
Oct 11	at Pit	L	1/1	4	3	0.0	0	0	0	0	57	76%
Oct 18	Bal	L	1/1	6	5	2.0	0	0	0	0	44	60%
Oct 22	NYG	W	1/1	4	2	1.0	0	0	1	0	43	72%
Nov 1	Dal	W	1/1	4	2	1.0	0	0	1	1	43	54%
Nov 15	at NYG	L	1/1	5	4	0.0	0	0	0	0	46	65%
Nov 22	at Cle	L	1/1	5	3	0.0	0	0	0	0	53	79%
Nov 30	Sea	L	1/1	5	2	0.0	0	0	0	0	44	66%
Dec 6	at GB	L	1/1	2	1	0.0	0	0	0	0	41	67%
Dec 13	NO	W	1/1	1	1	0.0	0	0	0	0	42	67%
Dec 20	at Ari	L	1/1	2	2	0.0	0	0	0	0	41	60%
Dec 27	at Dal	L	1/1	3	2	1.0	0	0	0	0	58	83%
Jan 3	Was	L	1/1	1	0	0.0	0	0	0	0	49	78%
Totals			16/16	53	37	8.0	0	0	2	1	757	69%



Led the Eagles DL with 6 tackles, including 3 TFLs, along with 2.0 sacks and 4 QB pressures and hits vs. Cin. (9/27/20)

# 2019 SEASON - EAGLES

- ► Finished the regular season with a team-leading 8.5 sacks, which are the 2nd-most of his career (9.5 in 2017). Also led the Eagles defense with 18 TFLs and 34 QB pressures and hits (tied)
- Sacked Giants QB Daniel Jones in the division-clinching, 34-17 victory at NYG (12/29/19). The takedown moved him into sole possession of 5th place on the Eagles' all-time sacks list
- ➤ Totaled 1.5 sacks of Seahawks QB **Russell Wilson** while also adding 3 tackles (2 solo) vs. Sea. (11/24/19)
- Led the Eagles' 10.0-sack performance (tied for 2nd-most in franchise history) with a career-high 3.0 sacks in the 31-6 win vs. NYJ (10/6/19). Became the first Eagle to register 3.0 sacks in a game since **Fletcher Cox** on 12/30/18 at Washington

## **2018 SEASON - EAGLES**

- Ranked 3rd on the Eagles defense in TFLs (12) and QB pressures and hits (career-high 40) and 4th in sacks (4.0). Also recorded 46 tackles (37 solo), 2 PDs, 1 FF and 1 FR
- Notched his second career postseason strip-sack (also Patriots QB Tom Brady in Super Bowl LII) when he brought down Saints QB Drew Brees in the Divisional Round at NO (1/13/19)
- ► Had 1.5 sacks of Cowboys QB **Dak Prescott** vs. Dal. (11/11/18)

#### **2017 SEASON - EAGLES**

Recorded one of the top defensive plays in franchise history when he strip-sacked Patriots QB Tom Brady in the fourth quarter of Super Bowl LII (recovered by Derek Barnett). The takeaway set up a 46-yard FG by Jake Elliott that gave the Eagles a 41-33 lead with 1:05 remaining in the game



- Named a Pro Bowl first alternate in 2017 after leading the team with a career-high 9.5 sacks. Added 51 tackles (43 solo), 16 TFLs, 1 PD, 27 QB pressures and hits, 2 FFs and 1 FR
- Sealed the victory with a 16-yard fumble recovery TD forced by **Nigel Bradham** in the 43-35 win at LAR (12/10/17)
- Produced 5 tackles (4 solo) along with 1.5 sacks of Seahawks QB Russell Wilson at Sea. (12/3/19)
- Sacked QB Kirk Cousins twice in the season-opening, 30-17 victory at Was. (9/10/17). Included a strip-sack that led to a 20-yard fumble recovery TD by Fletcher Cox

#### **2016 SEASON - EAGLES**

- Voted second-team All-Pro and named a Pro Bowl first alternate after ranking 1st in the NFL with 78 combined sacks, hurries and QB knockdowns. Led the Eagles with 14 TFLs
- Proved to be a disruptive force throughout the 21-10 win vs. Min. (10/23/16), recording 3 tackles (2 solo), 6 hurries and a strip-sack of Vikings QB Sam Bradford
- Registered sacks in 3 consecutive games to open the regular season, becoming the first Eagle to accomplish the feat since **Jason Babin, Trent Cole** and **Cullen Jenkins** each did so in 2011

#### 2015 SEASON - EAGLES

- Finished the regular season tied for the team lead with 3 FFs and ranked 3rd on the defense with 6.5 sacks
- Posted his sixth-career multi-sack game after taking down Patriots
   QB Tom Brady twice at NE (12/6/15)
  - Recorded 2.0 sacks against Cowboys QB Matt Cassel at Dal. (11/8/15), jarring the ball loose on both takedowns. Became just the fifth Eagle since 1994 to post 2.0 sacks and 2 FFs in the same game, joining Fletcher Cox (10/11/15 vs. NO), Jevon Kearse (11/20/05 at NYG), Bobby Taylor (9/15/97 at Dal.) and William Fuller (10/29/95 vs. StL)

# BRANDON GRAHAM 55 DE (Continued)



#### 2014 SEASON - EAGLES

- Ranked 3rd in the NFL with a career-high 4 FFs, trailing only Ryan Kerrigan (5) and Robert Quinn (5). Also produced the 2nd-most TFLs (13.5) on the team
- ► Tallied 1.5 sacks vs. Car. (11/10/14), including a strip-sack of Panthers QB **Cam Newton**

### **2013 SEASON - EAGLES**

- Sacked Saints QB Drew Brees in his first career playoff game in the NFC Wild Card game vs. NO (1/4/14)
- ► In just 13 defensive snaps, notched 2.0 sacks of Cardinals QB Carson Palmer vs. Ari. (12/1/13)

#### 2012 SEASON - EAGLES

- ➤ Tied with Jason Babin and Fletcher Cox for the team lead with 5.5 sacks (4.0 in the final 6 games of the season)
- Collared a career-high and Eagles season-high 2.5 sacks of QB Andy Dalton vs. Cin. (12/13/12), including a strip-sack in the second quarter. Also tallied a career-best 10 tackles (7 solo) and added 3 hurries
- Recorded the first multi-sack game of his career at Dal. (12/2/12), producing 1.5 sacks of Cowboys QB Tony Romo

#### **2010 SEASON - EAGLES**

- Posted the first sack of his career in his hometown at Det. (9/19/10), bringing down Lions QB Shaun Hill
- Joined S Nate Allen as the first pair of defensive rookies to start on opening day for the Eagles since S Wes Hopkins and LB Jody Schulz in 1983

#### **COLLEGE HIGHLIGHTS**

- Played in 46 games (28 starts) at Michigan, recording 138 tackles (85 solo), 29.5 sacks, 56 TFLs, 8 FFs and 3 FRs.
- Finished his college career ranked 2nd in school history in sacks (29.5), FFs (8) and TFLs (56)
- Also blocked 2 punts and returned a teammate's blocked punt 2 yards for a TD vs. Delaware State (10/17/09)
- Selected as Michigan's Bo Schembechler MVP twice (2008-09) in his career, becoming the first defensive player in school history to accomplish the feat
- The previous two-time MVPs were RB **Mike Hart** (2006-07), WR **Anthony Carter** (1980, 1982), RB **Ron Johnson** (1968-69), RB **Tom Harmon** (1939-40) and G **Ralph Heikkinen** (1937-38)
- Was a second-team All-America selection and first-team All-Big Ten Conference pick as a senior in 2009. Also finished as a finalist for the Ted Hendricks Award, which is given annually to the nation's top college defensive end. Recorded a career-best 64 tackles (42 solo) and team-high 10.5 sacks, while leading the NCAA with 26 TFLs (2nd-best single-season total in Michigan history)
- ► Earned second-team all-conference honors as a junior in 2008 after notching 46 tackles (29 solo), 20 TFLs (ranked 2nd in the nation) and 10.0 sacks (ranked 2nd in the conference)

2010	Drafted by PHI in 1st round (13th overall)
	Signed 5-year contract
12/14/10	Placed on Injured Reserve (knee)
9/3/11	Placed on Reserve/PUP List (knee)
11/5/11	Activated from Reserve/PUP List (knee)
3/9/15	Re-signed by PHI to 4-year contract
7/26/18	Placed on Active/PUP List (ankle)
8/20/18	Activated from PUP List (ankle)
3/1/19	Agreed to terms with PHI on 3-year contract



# JAVON HARGRAVE 93 DT



Height: 6-2 Weight: 305 DOB: Feb. 7, 1993 (Age 27) (pronounced JAY-von)

NFL Experience: 5th Year (1st with Eagles) Draft: D3-16 (89th overall) by PIT Acquired: FA-PIT-20

College: South Carolina State Hometown (HS): Salisbury, NC (North Roan)

							CARE	ER ST	ATISTI	cs									
					TACKLES					PASS D	EFENSE				FUMBLES	5	DEF S	DEF SNAPS	
Year	Team	GP/S	Total	Solo	Asst	TFL	Sacks	Int	Yds	Lg	TD	PD	QPH	FF	FR	Yds	No	Pct	
2016	Pittsburgh	15/13	27	18	9	5	2.0	0	0		0	0	11	0	1	0	492	47%	
2017	Pittsburgh	16/12	32	21	11	4	2.0	0	0		0	1	18	1	0	0	455	46%	
2018	Pittsburgh	16/14	49	32	17	6	6.5	0	0		0	1	18	0	0	0	455	44%	
2019	Pittsburgh	16/13	60	35	25	7	4.0	0	0		0	0	22	1	0	0	680	63%	
2020	Philadelphia	15/11	38	24	14	5	4.5	0	0		0	0	18	0	1	0	600	54%	
Totals		78/63	206	130	76	27	19.0	0	0		0	2	66	2	2	0			
							P	LAYO	FFS										
2016	Pittsburgh	3/3	8	4	4	3	1.0	0	0		0	0	3	0	0	0	153	77%	
2017	Pittsburgh	1/1	1	1	0	0	0.0	0	0		0	0	0	0	0	0	23	38%	
Totals		4/4	9	5	4	3	1.0	0	0		0	0	3	0	0	0			

	. STATISTI	

Fumble Recovery TD: 1 - 11/20/16 at Cle. (recovered in end zone)

CA	CAREER HIGHS												
Tackles	10	10/8/17 vs. Jax.											
Sacks	2.0	2x, last 12/13/20 vs. NO.											
INTs													
PDs	1	2x, last: 11/18/18 at Jax.											
FFs	1	2x, last: 11/10/19 vs. LAR											
FRs	1	2x, last 12/13/20 vs. NO.											



### **2020 SEASON - EAGLES**

Tied a career-high 2.0 sacks on QB Taysom Hill vs. NO (12/13/20), while also recording 2 TFLs, 3 QPH and 1 FR.

#### **2019 SEASON - STEELERS**

- Posted career highs in total tackles (60), TFLs (7) and defensive snaps (680, 63%) while also adding the 4th-most sacks (4.0) on the Steelers defense
- Recorded a strip-sack of Rams QB Jared Goff that was recovered by Steelers S Minkah Fitzpatrick and returned 43 yards for a TD in the win vs. LAR (11/10/19)

#### **2018 SEASON - STEELERS**

- Registered the 3rd-most sacks on the Steelers defense (career-high 6.5) along with 49 tackles (32 solo) and 6 TFLs
- Contributed to sacks in 3 straight games (11/18/18-12/2/18), including a career-high 2.0 sacks against Jaguars QB Blake Bortles in the 20-16 win at Jax. (11/18/18)

### **2017 SEASON - STEELERS**

- Finished the regular season with 32 tackles (21 solo), 4 TFLs and 2.0 sacks. Also added 1 solo tackle in the postseason during the AFC Divisional Round vs. Jax. (1/4/18)
- ▶ Tallied a career-high 10 tackles (4 solo) vs. Jax (10/8/17)

#### **2016 SEASON - STEELERS**

- Produced 27 tackles (18 solo), 5 TFLs and 2.0 sacks during the regular season of his rookie campaign. Also combined for 8 tackles (4 solo), 3 TFLs and 1.0 sack in 3 playoff contests
- Logged 5 tackles (2 solo) and sacked Patriots QB Tom Brady in the AFC Championship Game at NE (1/22/17)
- Recovered a fumble by Browns QB Josh McCown (forced by Steelers LB Ryan Shazier) in the end zone for his first career TD in the 24-9 win at Cle. (11/20/16)

# JAVON HARGRAVE 93 DT (Continued)



	202	20 (	GAME	-BY-	GAN	VE S.	TAT	ISTI	cs	(PH	I)	
Date	Орр		GP/S	Tot	Solo	Sk	Int	PD	FF	FR	Snaps	Pct
Sep 13	at Was	L			IN	NACTIV	E (PEC	CTORA	AL, HA	MSTF	RING)	
Sep 20	LAR	L	1/0	0	0	0.0	0	0	0	0	25	36%
Sep 27	Cin	Т	1/0	0	0	0.0	0	0	0	0	32	44%
Oct 4	at SF	W	1/0	0	0	0.5	0	0	0	0	42	58%
Oct 11	at Pit	L	1/1	4	2	0.5	0	0	0	0	49	65%
Oct 18	Bal	L	1/0	0	0	0.0	0	0	0	0	42	58%
Oct 22	NYG	W	1/1	2	1	0.0	0	0	0	0	42	70%
Nov 1	Dal	W	1/1	3	2	0.0	0	0	0	0	48	61%
Nov 15	at NYG	L	1/1	3	2	0.5	0	0	0	0	35	49%
Nov 22	at Cle	L	1/1	7	4	0.0	0	0	0	0	49	73%
Nov 30	Sea	L	1/1	3	2	0.0	0	0	0	0	37	55%
Dec 6	at GB	L	1/1	2	1	1.0	0	0	0	0	29	48%
Dec 13	NO	W	1/1	4	2	2.0	0	0	0	1	42	67%
Dec 20	at Ari	L	1/1	2	2	0.0	0	0	0	0	39	57%
Dec 27	at Dal	L	1/1	5	4	0.0	0	0	0	0	51	73%
Jan 3	Was	L	1/1	3	2	0.0	0	0	0	0	38	60%
Totals			15/11	38	24	4.5	0	0	0	1	600	54%



# **COLLEGE HIGHLIGHTS**

- Started all 47 games played at South Carolina State (2012-15). Totaled 200 tackles, 62 TFLs, 37.0 sacks, 5 FFs and 2 FRs
- ➤ Selected a two-time SBN Sports Mel Blount Defensive Player of the Year and Defensive Player of the Year in the Mid-Eastern Athletic Conference (2014-15)
- ▶ In 2015, ranked 5th in the FCS with 22 TFLs. Also led the MEAC and finished 3rd in the FCS with 16.0 sacks in 2014
- Earned second-team All-MEAC second-team honors in 2013

# **TRANSACTIONS**

2016 Drafted by PIT in 3rd round (89th overall)

Signed 4-year contract

**3/18/20** Agreed to terms with PHI on 3-year contract



# NATE HERBIG 67 C/G



Height: 6-4 Weight: 334 DOB: July 10, 1998 (Age 22)

NFL Experience: 2nd Year (2nd with Eagles) Draft: UDFA-19 by PHI

College: Stanford Hometown (HS): Honolulu, HI (Saint Louis School)

		CAREE	R STA	TISTI	CS			
				STARTS		OFF SNAPS		
Year	Team	RG	No	Pct				
2019	Philadelphia	2/0	0	0	0	3	1%	
2020	Philadelphia	15/12	5	0	7	891	79%	
Totals		17/12	5	0	7			
		P	LAYO	FFS				
2019	Philadelphia	1/0	0	0	0	0	0%	
Totals		1/0	0	0	0			

#### **CAREER HIGHLIGHTS**

- Made his first career start at right guard in the season opener at Was. (9/13/20). Saw action in all 68 offensive snaps
- ▶ Appeared in 2 regular-season games and 1 postseason game as a rookie in 2019

#### **COLLEGE HIGHLIGHTS**

- As a junior in 2018, played in 7 games (all starts), opening 6 contests at RG and 1 at RT. Earned second-team All-Pac-12 honors and was named preseason first team All-America by the Associated Press. Was also named to the Outland Trophy watch list
- Played in 13 games as a sophomore in 2017 and earned firstteam All-Pac-12 honors
- ► In 2016, became the first true freshman to start on the OL since 2012, and just the second true freshman to do so since 2000

### **TRANSACTIONS**

2019 Signed by PHI as undrafted free agent





# JOHN HIGHTOWER 82 | WR



Height: 6-2 Weight: 190 DOB: May 31, 1996 (Age 24)

NFL Experience: Rookie (1st with Eagles) Draft: D5-20 (168th overall) by PHI

College: Boise State Hometown (HS): Upper Marlboro, MD (Riverdale Baptist)



	CAREER STATISTICS												
				RE	OFF SNAPS								
Year	Team	GP/S	Rec	Yds	No	Pct							
2020 Philadelphia		13/4	10	167	16.7	59	0	346	31%				
Totals		13/4	10	167	16.7	59	0						

# **ADDITIONAL STATISTICS**

Rushing - 1-1, 2020 (1-1)

CA	CAREER HIGHS												
Receptions	Receptions 2												
Receiving Yards	59	10/22/20 vs NYG											
Receiving Long	59	10/22/20 vs NYG											
Receiving TDs													

	2020	GA	ME-B	-GA	ME S	TATIS	TICS	(PH	II)			
					RE	CEIVIN	G		SN	APS		
Date	Орр		GP/S	Rec	Yds	Avg	Lg	TD	No	Pct		
Sep 13	at Was	L	1/0	- 1	-2	-2.0	-2	0	27	40%		
Sep 20	LAR	L	1/0	0	0			0	7	10%		
Sep 27	Cin	Т	1/1	2	19	9.5	11	0	78	86%		
Oct 4	at SF	W	1/1	2	22	11.0	13	0	50	81%		
Oct 11	at Pit	L	1/1	2	18	9.0	9	0	48	81%		
Oct 18	Bal	L	1/1/	- 1	50	50.0	50	0	43	60%		
Oct 22	NYG	W	1/0	- 1	59	59.0	59	0	30	37%		
Nov 1	Dal	W	1/0	0	0			0	10	16%		
Nov 15	at NYG	L	1/0	0	0			0	3	4%		
Nov 22	at Cle	L	1/0	0	0			0	1	1%		
Nov 30	Sea	L	1/0	- 1	- 1	1.0	1	0	19	27%		
Dec 6	at GB	L	1/0	0	0			0	18	29%		
Dec 13	NO	W				11	NACTIVI	E				
Dec 20	at Ari	L				11	NACTIVI	E				
Dec 27	at Dal	L		INACTIVE								
Jan 3	Was	L	1/0	0	0			0	12	18%		
Totals			12/4	10	167	16.7	59	0	346	31%		

#### **2020 SEASON - EAGLES**

During the fourth quarter vs. NYG (10/22/20) QB Carson Wentz completed a 59-yard pass to Hightower. With that reception he became the first Eagles rookie with 50+ yard receptions in back-to-back games since Mel Bleeker in 1944, According to Elias Sports.

#### **COLLEGE HIGHLIGHTS**

- In 2019, earned All-Mountain West honors as a WR and KR after producing a career-high 1,736 all-purpose yards. Ranked 1st in the conference with an 18.5 receiving average (min. 50 receptions) and led the team in receiving yards (943) and receiving TDs (8)
- ► Tied for 2nd on the team with 8 total TDs and ranked 3rd in all-purpose yards (870) in 2018
- ► Totaled 31 receptions for 509 yards and 7 TDs at Hinds Community College (2016-17)

### **TRANSACTIONS**

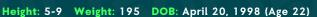
2020

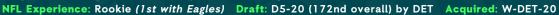
Drafted by PHI in 5th round (168th overall) Signed 4-year contract





# JASON HUNTLEY 32 RB





College: New Mexico State Hometown (HS): Arlington, TX (Martin)



	CAREER STATISTICS														
RUSHING RECEIVING												OFF S	NAPS		
Year	Team	GP/S	Att	Yds	Avg	Lg	TD	Rec	Yds	Avg	Lg	TD	TYS	No	Pct
2020	Philadelphia	5/0	5	19	3.8	10	0	0	0			0	19	31	3%
Totals 5/0		5	19	3.8	10	0	0	0			0	14			

**ADDITIONAL STATISTICS** 

Kickoffs Return: 2-36 - 2020 (2-36)

CA	REER HIG	нѕ
Rush Attempts	2	10/22/20 vs. NYG.
Rushing Yards	13	10/22/20 vs. NYG.
Rushing Long	10	10/22/20 vs. NYG.
Rushing TDs		
Receptions	1	1/3/21 vs. WAS
Receiving Yards		
Receiving Long		
Receiving TDs		
Scrimmage Yards	13	10/22/20 vs. NYG.
Offensive TDs		



### **2020 SEASON - EAGLES**

COLLEGE HIGHLIGHTS

- Combined for 2,197 yards and 18 TDs on 374 carries (5.9 avg.) in 46 career games at New Mexico State. Added 134 receptions for 1,119 yards and 7 TDs (8.4 avg.), while also returning 59 kickoffs for 1,521 yards (25.8 avg.) and 5 TDs. Finished his collegiate career with the 9th-most receptions in school history. Was the only 2020 draft-eligible RB with 1,000+ career receiving yards
- Registered 154 rushes for 1,090 yards (7.1 avg.) and 9 TDs in 2019. His 7.1 rushing average ranked 4th among FBS players
- ▶ Led the NCAA with 3 kickoff return TDs in 2018. Logged 373 all-purpose yards against Louisiana in 2018, which marked the highest single-game total by an NCAA player that season

#### **TRANSACTIONS**

**2020** Drafted by DET in 5th round (172nd overall)

Signed 4-year contract

9/5/20 Waived by DET

9/6/20 Claimed off waivers by PHI

					2020	SAME-E	Y-GAM	E STATI	STICS	(PHIILA	DELPH	IA)					
						RUSHING					RECEIVING	<del>)</del>			SN	APS	
Date	Орр		GP/S	Att	Yds	Avg	Lg	TD	Rec	Yds	Avg	Lg	TD	TYS	No	Pct	
Sep 13	at Was	L	1/0	1	1	1.0	1	0	0	0			0	1	1	1%	
Sep 20	LAR	L								INACTIVE					_		
Sep 27	Cin	Т			INACTIVE												
Oct 4	at SF	W			DID NOT PLAY												
Oct 11	at Pit	L				INACTIVE											
Oct 18	Bal	L	1/0	0	0 0 0 0 0 0 0 0											0%	
Oct 22	NYG	W	1/0	2	13	6.5	10	0	0	0	0	0	0	13	8	10%	
Nov 1	Dal	W	1/0	0	0			0	0	0			0	0	2	3%	
Nov 15	at NYG	L								INACTIVE							
Nov 22	at Cle	L								INACTIVE							
Nov 30	Sea	L								INACTIVE							
Dec 6	at GB	L								INACTIVE							
Dec 13	NO	W								INACTIVE							
Dec 20	at Ari	L								INACTIVE							
Dec 27	at Dal	L								INACTIVE							
Jan 3	Was	L	1/0	2	5	2.5	5	0	1	0	0.0	0	0	5	20	29%	
Totals			5/0	5	19	3.8	10	0	1	0	0.0	0	0	19	31	3%	



# JALEN HURTS 2 | QB



Height: 6-1 Weight: 223 DOB: Aug. 7, 1998 (Age 22)

NFL Experience: Rookie (1st with Eagles) Draft: D2-20 (53rd overall) by PHI

College: Oklahoma Hometown (HS): Channelview, TX (Channelview)

CAREER STATISTICS																			
	PASSING RUSHING O											OFF S	SNAPS						
Year	Team	GP/S	Att	Cmp	Pct	Yds	Y/A	TD	Int	Lg	Sk/Yds	Rate	Att	Yds	Avg	Lg	TD	No	Pct
2020	Philadelphia	15/4	148	77	52.0	1,061	7.2	6	4	81t	13/59	77.6	63	354	5.6	24	3	334	30%
Totals		15/4	148	77	52.0	1,061	7.2	6	4	81t	13/59	77.6	63	354	5.6	24	3		

**ADDITIONAL STATISTICS** 

Fumbles/Lost: 9/2 - 2020 (9/2)

CA	REER HIG	нѕ
Pass Attempts	44	12/20/20 at. Ari
Completions	24	12/20/20 at. Ari
Passing Yards	342	12/27/20 at. Dal
Yards/Attempt	18.0	10/11/20 at Pit.
Passing Long	81	12/27/20 at. Dal
Passing TDs	3	12/20/20 at. Ari
Completion %	100.0	3x, last 11/30/20 vs. Sea.
Passer Rating	118.8	10/11/20 at Pit.
Rush Attempts	18	12/13/20 vs. NO
Rushing Yards	106	12/13/20 vs. NO
Rushing Long	24	12/13/20 vs. NO
Rushing TDs	2	1/3/21 vs. Was



#### **CAREER HIGHLIGHTS**

Tied the Eagles' rookie record for single-game passing TDs (3) at Arizona on 12/20/20, joining **Donovan McNabb** (1/2/00 vs. St. Louis) and **Sonny Jurgensen** (11/24/57 vs. Washington))

#### **2020 SEASON - EAGLES**

- During the second quarter vs. Was (1/3/21), he recorded his second rushing TD of the game to give the Eagles a 14-10 lead. Became the first Eagles QB with 2 rushing TDs since Michael Vick in 2010, against Washington.
- Threw for a career-high 342 yards and 1 TD, while completing 21-of-39 attempts and rushed for 69 yards. Became for the first Eagles rookie QB to rush for 60+ yards in three straight games. After throwing an 81-yard TD pass to **DeSean Jackson**, that was the longest TD pass thrown by an Eagles rookie since **Davey O'Brien's** 85-yarder to **Red Ramsey** against the Bears at Wrigley Field in 1939.
- ▶ Became the first QB in NFL history with 500+ passing yards and 150+ rushing yards in their first 2 career starts (Week 14 – 167 passing, 106 rushing; Week 15 – 338 passing, 63 rushing)
- Completed 24-of-44 attempts for 338 yards, 3 TDs, 0 INT and a 102.3 passer rating and rushed for 63 yards and 1 TD at Ari. (12/20/20). Tied the Eagles' rookie record for passing TDs and produced the 4th-most passing yards in team rookie history. Is the first NFL rookie QB to record 3+ passing TDs and 1+ rushing TDs in their first career road start. Also became the first Eagles QB with 300+ passing yards, 3+ passing TDs and 1+ rushing TD in a single game since Michael Vick on 11/15/10 at Washington
- Threw for 167 yards, 1 TD and 0 INTs on 17-of-30 passing and rushed for 106 yards in his first career start vs. NO (12/13/20), leading the Eagles to a 24-21 victory over the 10-2 Saints. Joined Ron Jaworski (12/20/75 vs. Pittsburgh with L.A. Rams snapped Steelers' 11-game streak) as the only QBs in NFL history to beat a team on a 9+ game winning streak in their first career start. Also became the first NFL QB since at least 1950 to throw a TD pass and rush for 100+ yards in their first career start. Teamed up with Miles Sanders (115) as the first Eagles QB-RB duo to each rush for 100+ yards in the same game since Donovan McNabb (107) and Duce Staley (126) on 10/28/02 vs. N.Y. Giants
- Threw his first career TD pass to WR **Greg Ward** for 32-yards at GB (12/6/20), while also accomplishing career-high in completions (5), passing yards (109), rushing attempts (5) and rushing yards (29).
- Completed his first career NFL pass at Pit. (10/11/20) when he connected with **Richard Rodgers** for an 18-yard gain on a drive that resulted in an Eagles TD

# JALEN HURTS 2 | QB (Continued)



					20	20 GA	мЕ-ВҮ	-GAN	1E ST	ATIS	TICS	(PHIILA	DELPH	HA)						
								PASS	SING						R	RUSHING	G		SN	APS
Date	Орр		GP/S	Att	Cmp	Pct	Yds	Y/A	TD	Int	Lg	Sk/Yds	Rat	Att	Yds	Avg	Lg	TD	No	Pct
Sep 13	at Was	L				-						INACTIVE		•	•		,			,
Sep 20	LAR	L	1/0	0	0		0		0	0		0/0		0	0			0	3	4%
Sep 27	Cin	Т	1/0	0	0		0		0	0		0/0		2	8	4.0	8	0	3	3%
Oct 4	at SF	W	1/0	0	0		0		0	0		0/0		3	18	6.0	14	0	4	6%
Oct 11	at Pit	L	1/0	- 1	1	100.0	18	18.0	0	0	18	0/0	118.8	0	0			0	2	3%
Oct 18	Bal	L	1/0	0	0		0		0	0		0/0		2	23	11.5	20	0	7	10%
Oct 22	NYG	W	1/0	0	0	0	0	0	0	0		0/0		2	2	1.0	2	0	5	6%
Nov 1	Dal	W	1/0	- 1	-1	100.0	9	9.0	0	0	9	0/0	104.2	0	0			0	3	5%
Nov 15	at NYG	L	1/0	0	0		0		0	0		0/0		2	-1	-0.5	0	0	3	4%
Nov 22	at Cle	L	1/0	0	0		0		0	0		0/0		1	6	6.0	6	0	1	1%
Nov 30	Sea	L	1/0	- 1	1	100.0	6	6.0	0	0	6	0/0	91.7	0	0			0	2	3%
Dec 6	at GB	L	1/0	12	5	41.7	109	9.0	- 1	-1	34	3/5	67.7	5	29	5.8	13	0	26	42%
Dec 13	NO	W	1/1	30	17	56.7	167	5.6	1	0	39	0/0	83.6	18	106	5.9	24	0	69	100%
Dec 20	at Ari	L	1/1	44	24	54.5	338	7.7	3	0	42	6/33	102.3	11	63	5.7	17	1	83	100%
Dec 27	at Dal	L	1/1	39	21	53.8	342	8.8	1	2	81t	3/16	70.7	9	69	7.7	20	0	73	100%
Jan 3	Was	L	1/1	20	7	35.0	72	3.6	0	1	30	1/5	25.4	8	34	4.3	9	2	50	74%
Totals	otals 15/				77	52.0	1,061	7.2	6	4	81t	13/59	77.6	63	354	5.6	24	3	334	30%

- Took snaps under center for the first time in his career vs. Cin. (9/27/20). Rushed twice for 8 yards and 1 first down
- Saw his first career NFL action in 3 offensive snaps as a receiver and running back vs. LAR (9/20/20)

### **COLLEGE HIGHLIGHTS**

- ➤ Started 42 of 56 career games between Oklahoma (2019) and Alabama (2016-18) ... Posted a 38-4 record as a starter ... Completed 682-of-1,047 (65.1%) attempts for 9,477 yards and 80 TDs, while registering 3,274 yards and 43 TDs on 614 rushing attempts
- Finished as the runner-up for the Heisman Trophy and earned All-America and first-team All-Big 12 honors with the Sooners in 2019 ... Also named the Big 12 Conference Male Athlete of the Year ... Amassed 5,149 yards of total offense (3,851 passing, 1,298 rushing) ... Ranked 2nd among NCAA FBS QBs in offensive TDs (53) and passer efficiency rating (191.2), trailing only **Joe Burrow** (65-202.0) in both categories ... Became just the second NCAA FBS QB since 2000 to record 3,500+ passing yards (3,851), 1,000+ rushing yards (1,298) and 50+ offensive TDs (53) in a single season, joining **Kyler Murray** (4,361-1,001-54) in 2018
- Rallied the Crimson Tide to a SEC championship victory after he replaced injured starter Tua Tagovailoa in 2018
- Threw for 2,081 yards and 17 TDs against 1 INT on 154-of-255 (60.4%) passing and rushed for 855 yards and 8 TDs in 14 starts in 2017 ... Ranked 3rd in the SEC in total offense (2,936 yards)
- Named SEC Freshman of the Year, SEC Newcomer of the Year, SEC Offensive Player of the Year, first-team All-SEC and a freshman All-American in 2016 ... Completed 240-of-382 (62.8%) attempts for 2,780 yards, 23 TDs and 9 INTs and ran for a school QB-record 954 yards and 13 TDs ... His 36 offensive TDs set an Alabama single-season record and his 3,734 yards of total offense were the 2nd-most in program history

#### **TRANSACTIONS**

2020 Drafted by PHI in 2nd round (53rd overall)
Signed 4-year contract





# DESEAN JACKSON 10 WR



Height: 5-10 Weight: 175 DOB: Dec. 1, 1986 (Age 33)

NFL Experience: 13th Year (8th with Eagles) Draft: D2b-08 (49th overall) by PHI Acquired: T-TB-19

College: California Hometown (HS): Long Beach, CA (Long Beach Polytechnic)

All-Pro: 2009 Pro Bowl: 2010, '11, '14

		CARE	ER S	STATIS					
				RE	CEIVIN	G		OFF S	NAPS
Year	Team	GP/S	Rec	Yds	Avg	Lg	TD	No	Pct
2008	Philadelphia	16/15	62	912	14.7	60	2	N/A	N/A
2009	Philadelphia	15/15	62	1,156	18.6	71t	9	N/A	N/A
2010	Philadelphia	14/14	47	1,056	22.5	91t	6	N/A	N/A
2011	Philadelphia	15/15	58	961	16.6	62t	4	N/A	N/A
2012	Philadelphia	11/11	45	700	15.6	77t	2	700	62%
2013	Philadelphia	16/16	82	1,332	16.2	61t	9	987	89%
2014	Washington	15/13	56	1,169	20.9	81t	6	755	72%
2015	Washington	9/9	30	528	17.6	77t	4	359	34%
2016	Washington	15/15	56	1,005	17.9	80t	4	706	67%
2017	Tampa Bay	14/13	50	668	13.4	41	3	609	56%
2018	Tampa Bay	12/10	41	774	18.9	75t	4	452	41%
2019	Philadelphia	3/3	9	159	17.7	53t	2	66	6%
2020	Philadelphia	5/5	14	236	16.9	81t	1	179	16%
Totals		160/154	612	10,656	17.4	91t	56		
			PLA	OFFS					
2008	Philadelphia	3/3	11	207	18.8	62t	1	N/A	N/A
2009	Philadelphia	1/1	3	14	4.7	6	1	N/A	N/A
2010	Philadelphia	1/1	2	47	23.5	28	0	N/A	N/A
2013	Philadelphia	1/1	3	53	17.7	40	0	49	84%
2015	Washington	1/1	2	17	8.5	14	0	52	72%

# **ADDITIONAL STATISTICS**

INJURED RESERVE (ABDOMEN) (11/5/19)

21 338 16.1 62t 2

Fumbles/Lost: 15/6 - 2015 (1/1), 2013 (1/0), 2012 (1/0), 2011 (1/1), 2010 (4/1), 2009 (3/1), 2008 (4/12) Postseason Fumbles/Lost: 1/1 - 2008 (1/1)

0/0

7/7

**Rushing:** 70-447-4 - 2018 (6-29-1), 2017 (3-38), 2014 (4-7), 2013 (3-2), 2012 (3-(-7)), 2011 (7-41), 2010 (16-104-1), 2009 (11-137-1), 2008 (17-96-1)

Postseason Rushing: 1-2 - 2008 (1-2)

Philadelphia

2019

**Totals** 

**Kickoff Returns:** 5-37 - 2015 (1-8), 2013 (1-10), 2011 (1-7), 2009 (1-0), 2008 (1-12)

**Punt Returns:** 140-1,315-4 - 2020 (1-2) 2018 (5-24), 2015 (2-(-5)), 2014 (1-0), 2013 (14-17), 2012 (1-(-3)), 2011 (17-114), 2010 (20-231-1), 2009 (29-441-2), 2008 (50-440-1) **Postseason Punt Returns:** 11-174 - 2013 (1-29), 2010 (1-14), 2009 (2-9), 2008 (7-122)



CA	REER HIG	нѕ
Receptions	10	12/15/13 at Min.
Receiving Yards	210	12/12/10 at Dal.
Receiving Long	91t	12/12/10 at Dal.
Receiving TDs	2	3x, last: 9/8/19 vs. Was.
Rush Attempts	3	3x, last: 11/7/10 vs. Ind.
Rushing Yards	67	10/26/09 at Was.
Rushing Long	67t	10/26/09 at Was.
Rushing TDs	1	4x, last: 10/21/18 vs. Cle.
Scrimmage Yards	216	12/12/10 at Dal.
Punt Returns	8	9/7/08 vs. StL
Punt Return Yards	109	1/4/09 at Min. (WC)
Punt Return Long	85t	9/13/09 at Car.
Punt Return TDs	1	4x, last: 12/19/10 at NYG
All-Purpose Yards	261	12/13/09 at NYG

#### **CAREER HIGHLIGHTS**

- Is a three-time **Pro Bowl** selection (2010, 2011, 2014) and 2009 Associated Press **All-Pro** honoree. In 2009, became the first player in NFL history to earn a **Pro Bowl** berth at two different positions (WR and RS) in the same season
- Has led the NFL in yards per reception four times in his career: 2018 (18.9), 2016 (17.9), 2014 (20.9) and 2010 (22.5)
- Joins Mike Quick (1982-90) and Harold Carmichael (1971-83) as the only players in Eagles history to register at least three seasons with 1,000+ receiving yards
- Posted a career-high 1,332 receiving yards in 2013, which marks the 2nd-highest single-season total in franchise history, trailing only Mike Quick in 1983 (1,409)
- Recorded one of the greatest plays in Eagles history, known as the "Miracle at the New Meadowlands" – a game-winning, 65-yard punt return TD as time expired on 12/19/10 at N.Y. Giants

### **NOTES TO KNOW**

- Ranks 1st in NFL history in 60+ yard TDs (25) and 2nd in 50+ yard TDs (32), trailing only Jerry Rice (36, 1985-2004)
- Tied for the 6th-highest career receiving average (17.4) in NFL history (min. 500 receptions). Also ranks 5th in career receiving yards (10,656) among active NFL players
- Has produced the 3rd-most receiving yards (6,512) in Eagles all-time history, behind Harold Carmichael (8,978, 1971-83) and Pete Retzlaff (7,412, 1956-66).

### **2020 SEASON - EAGLES**

Caught an 81-yard TD pass from Jalen Hurts against the Cowboys (12/27/20), his 5 career TDs receptions of 80 yards or more is tied for the most in NFL history with Jerry Rice, Bob Hayes, Lance Alworth and Derrick Alexander.

# DESEAN JACKSON 10 WR (Continued)



	2020	GA	ME-B\	/-GAI	ME S	TATIS	TICS	(PH	II)	
					RE	CEIVIN	G		SN	APS
Date	Орр		GP/S	Rec	Yds	Avg	Lg	TD	No	Pct
Sep 13	at Was	L	1/1	2	46	23.0	27	0	37	54%
Sep 20	LAR	L	1/1	6	64	10.7	25	0	55	77%
Sep 27	Cin	Т	1/1	2	11	5.5	9	0	28	31%
Oct 4	at SF	W			- 1	NACTIV	E (HAM	STRING	3)	
Oct 11	at Pit	L			ı	NACTIV	E (HAM	STRING	3)	
Oct 18	Bal	L			ı	NACTIV	E (HAM	STRING	<del>3</del> )	
Oct 22	NYG	W	1/1	3	34	11.3	15	0	39	48%
Nov 1	Dal	W			RE	SERVE/	INJUREI	D (ANK	(LE)	
Nov 15	at NYG	L			RE	SERVE/	INJUREI	D (ANK	(LE)	
Nov 22	at Cle	L			RE	SERVE/	INJUREI	D (ANK	(LE)	
Nov 30	Sea	L			RE	SERVE/	INJUREI	D (ANK	(LE)	
Dec 6	at GB	L			RE	SERVE/	INJUREI	D (ANK	(LE)	
Dec 13	NO	W			RE	SERVE/	INJUREI	D (ANK	(LE)	
Dec 20	at Ari	L			RE	SERVE/	INJUREI	D (ANK	(LE)	
Dec 27	at Dal	L	1/1	- 1	81	81.0	81t	1	20	27%
Jan 3	Was	L				11	NACTIVI	E		
Totals 5/5 14 236 16.9 81t 1 179 16%										16%

#### **2019 SEASON - EAGLES**

Led the offense with 8 receptions for 154 yards (19.3 avg.) and 2 TDs (51 and 53 yards) in the win vs. Was. (9/8/19). At 32 years, 281 days old, became the 3rd-oldest player in NFL history to record multiple 50+ yard receiving TDs in a single game, trailing only Don Maynard (34 years, 268 days - 10/20/69 vs. Houston) and Jim Doran (33 years, 44 days - 9/24/60 vs. Pittsburgh)

# **2018 SEASON - BUCCANEERS**

Led the NFL in yards per reception (18.9) for the fourth time in his career after producing 41 catches for 774 yards and 4 TDs. Marked his highest receiving average since 2014 (20.4)

#### **2017 SEASON - BUCCANEERS**

Totaled 50 receptions for 668 yards (13.4 avg.) and 3 TDs in his debut season with the Buccaneers

# 2016 SEASON - WASHINGTON

Ranked 1st in NFL in yards per reception (17.9) for the third time in his career. Also led the team in receiving yards per game (67.0) and produced his fifth 1,000+ yard season (1,005)

#### **2015 SEASON - WASHINGTON**

Despite missing 7 games due to injury, ended the season with 30 catches for 528 yards (17.6 avg.) and 4 TDs

# 2014 SEASON - WASHINGTON

Finished his first year with Washington as the NFL leader in yards per reception (20.9). Also produced his fourth 1,000+ yard season after leading the team with 1,169 receiving yards

#### **2013 SEASON - EAGLES**

▶ Earned **Pro Bowl** honors for the third time in his career after logging career highs in receptions (82), receiving yards (1,332) and receiving TDs (9). Marked his third 1,000+ yard campaign, which is tied with **Harold Carmichael** (1971-83) and **Mike Quick** (1982-90) for the most such seasons in Eagles history



Named NFC Offensive Player of the Week after posting 7 catches for 132 yards and 1 TD at N.Y. Giants (10/6/13)

### 2012 SEASON - EAGLES

Led the Eagles in receiving average (15.6) and receiving yards per game (63.6) after catching 45 passes for 700 yards and 2 TDs

#### **2011 SEASON - EAGLES**

Registered a team-high 961 receiving yards and joined Jeremy Maclin and Brent Celek in becoming the first trio in Eagles history to each post 800+ receiving yards in the same season

# **2010 SEASON - EAGLES**

- Received his second career Pro Bowl honor after ranking 1st in the NFL with a career-high 22.5 yards per reception and also led the Eagles with 1,056 receiving yards
- Recorded one of the greatest plays in Eagles history, known as the "Miracle at the New Meadowlands" – a game-winning, 65-yard punt return TD as time expired on 12/19/10 at N.Y. Giants
- Scored on a 31-yard rush and a 34-yard catch vs. Atl. (10/17/10). Became the first WR to post a rushing and receiving TD in each of their first three NFL seasons since Jerry Rice (1985-87)

### 2009 SEASON - EAGLES

- Named second-team All-Pro by the Associated Press and garnered his first career Pro Bowl accolades
- Garnered five NFC honors: NFC Special Teams Player of the Week at Car. (9/13/09) and at NYG (12/13/09), NFC Offensive Player of the Week at Was. (10/26/09) and NFC Special Teams Player of the Month in September and December
- Finished 2nd in the NFL in yards per reception (18.6) and amassed 1,156 receiving yards. Became the third player under **Andy Reid** to surpass the 1,000+ yard mark, joining **Kevin Curtis** in 2007 and **Terrell Owens** in 2004. Also posted 2 punt return TDs and led the NFL with a 15.2 punt return average

# DESEAN JACKSON 10 | WR (Continued)



#### **2008 SEASON - EAGLES**

- Paced the team and finished 2nd among all NFL rookie WRs in receptions (62) and receiving yards (912). Scored TDs via rushing, receiving and punt returning, becoming the first Eagle to do so in a season since Brian Westbrook in 2003
- Started in his NFL debut vs. StL (9/7/08) and posted 106 receiving yards – the 2nd-most ever by an Eagles rookie, behind **Don Looney** on 9/15/40 at Green Bay (115 yards)

#### **COLLEGE HIGHLIGHTS**

- As a junior in 2007, caught 65 passes for 762 yards (11.7 avg.) and 6 TDs en route to All-American first-team honors. Added All-Pac-10 second-team honors as a receiver and punt returner
- In 2006, captured the Randy Moss Award as the top return man in the nation, leading the NCAA with an 18.2-yard average and a school and league-record 4 punt return TDs
- Also finished his sophomore season with first-team All-Pac 10 accolades as a receiver and punt returner, hauling in 59 passes for a career-high 1,060 yards (18.0 avg.) and 9 TDs

2008	Drafted by PHI in 2nd round (49th overall)
	Signed 4-year contract
3/1/12	Designated as franchise player
3/14/12	Re-signed by PHI to 5-year contract
11/27/12	Placed on Injured Reserve (Designated for Return) (ribs
3/28/14	Released by PHI
4/2/14	Signed by WAS to 3-year contract
3/9/17	Signed by TB to 3-year contract
3/13/19	Traded with 2020 7th-round draft choice from TB to
	PHI for 2019 6th-round draft choice
3/14/19	Signed by PHI to 3-year contract
11/5/19	Placed on Injured Reserve (abdomen)
10/26/20	Placed on Injured Reserve (ankle)



# MALIK JACKSON 97 DT



Height: 6-5 Weight: 290 DOB: Jan. 11, 1990 (Age 30) (pronounced muh-LEEK) NFL Experience: 9th Year (2nd with Eagles) Draft: D5-12 (137th overall) by DEN Acquired: FA-19 College: Tennessee Hometown (HS): Van Nuys, CA (Birmingham)

Pro Bowl: 2018 Super Bowl Champion: 50 (with Denver)



							CAREE	ER ST	ATIST	ICS								
					TACKLES					PASS D	EFENSE				FUMBLES	5	DEF S	SNAPS
Year	Team	GP/S	Total	Solo	Asst	TFL	Sacks	Int	Yds	Lg	TD	PD	QPH	FF	FR	Yds	No	Pct
2012	Denver	14/0	5	3	2	0	0.0	0	0		0	0	4	0	0	0	113	11%
2013	Denver	16/5	42	30	12	11	6.0	0	0		0	4	43	1	0	0	591	52%
2014	Denver	16/3	42	33	9	8	3.0	0	0		0	4	41	1	0	0	565	52%
2015	Denver	16/16	45	34	11	8	5.0	0	0		0	7	51	0	2	-2	824	75%
2016	Jacksonville	16/16	33	28	5	11	6.5	0	0		0	4	33	0	1	0	717	67%
2017 Jacksonville 16/16 40 31 9 10 8.0 0 0 0 3 31 4 0 0													756	73%				
2018	Jacksonville	16/10	32	25	7	7	3.5	0	0		0	1	21	0	0	0	628	61%
2019	Philadelphia	1/1	1	0	1	0	0.0	0	0		0	0	0	0	0	0	32	3%
2020	Philadelphia	15/6	42	24	18	7	2.5	0	0		0	2	28	0	1	0	537	49%
Totals	•	126/73	282	208	74	62	34.5	0	0		0	25	252	6	4	-2		
							Р	LAYO	FFS									
2012	Denver	1/0	0	0	0	0	0.0	0	0		0	0	0	0	0	0	3	4%
2013	Denver	3/3	8	7	1	1	1.0	0	0		0	2	3	0	0	0	123	72%
2014	Denver	1/1	4	1	3	0	0.0	0	0		0	0	5	0	0	0	45	60%
2015	Denver	3/3	9	8	1	1	0.0	0	0		0	0	13	0	1	0	174	77%
2017	Jacksonville	3/3	8	6	2	3	1.0	0	0		0	1	15	0	0	0	166	76%
2019	Philadelphia	0/0						- IN	JURED R	ESERVE	(FOOT) (9	9/10/19)						
Totals	1	11/10	29	22	7	5	2.0	0	0		0	3	36	0	1	0		
						Al	DDITIO	NAL :	STATIS	STICS			,					

Postseason Fumble Recovery TD: 2/7/16 vs. Carolina (Super Bowl 50) (Cam Newton fumble forced by Von Miller)

CA	REER HIG	нѕ
Tackles	7	10/13/13 vs. Jax.
Sacks	2.0	3x, last: 1/1/17 at Ind.
INTs		
PDs	2	6x, last: 12/13/15 vs. Oak.
FFs	1	6x, last: 12/17/17 vs. Hou.
FRs	1	5x, last: 10/4/20 at SF



#### **CAREER HIGHLIGHTS**

- Named to his first career Pro Bowl after ranking 5th among NFL DTs with a career-high 8.0 sacks in 2017
- Played a key role on the Broncos' Super Bowl 50-winning defense in 2015. Recovered a fumble by Panthers QB Cam Newton and returned it for a TD in the first quarter of Super Bowl 50

# **2020 SEASON - EAGLES**



# 2018 SEASON - JAGUARS

Registered 32 tackles (25 solo), 7 TFLs, 3.5 sacks and 1 PD for a Jaguars defense that ranked 5th in the NFL in total yards allowed per game (311.4)

#### 2017 SEASON - JAGUARS

- Earned his first career Pro Bowl honor after ranking 5th among NFL DTs with a career-high 8.0 sacks
- His 8.0 sacks trailed only Cameron Heyward (12.0), Aaron Donald (11.0), Geno Atkins (9.0) and Akiem Hicks (8.5). Also ranked 2nd among NFL DTs with a career-high 4 FFs, behind Donald (5)

# 2016 SEASON - JAGUARS

Tied for the 5th-most sacks (6.5, 2nd-most on the team) by an NFL DT, behind Geno Atkins (9.0), Aaron Donald (8.0), Akiem Hicks (7.0) and Gerald McCoy (7.0)

# MALIK JACKSON 97 DT (Continued)



	202	20 (	GAME	-BY	GAN	AE S	TAT	ISTI	cs	(PH	I)				
Date	Орр		GP/S	Tot	Solo	Sk	Int	PD	FF	FR	Snaps	Pct			
Sep 13	at Was	L	1/1	5	3	0.0	0	0	0	0	55	79%			
Sep 20	LAR	L	1/1	4	3	0.0	0	0	0	0	41	59%			
Sep 27	Cin	Т	1/1	2	0	0.5	0	0	0	0	42	58%			
Oct 4	at SF	W	1/1	3	2	0.0	0	0	0	1	41	56%			
Oct 11	at Pit	L	1/0	1	0	0.0	0	0	0	0	37	49%			
Oct 18	Bal	L	1/1	5	3	1.0	0	0	0	0	32	44%			
Oct 22	NYG	W		INACTIVE											
Nov 1	Dal	W	1/0	-1	0	0.0	0	0	0	0	17	22%			
Nov 15	at NYG	L	1/0	0	0	0.0	0	0	0	0	36	51%			
Nov 22	at Cle	L	1/0	3	1	0.0	0	0	0	0	32	48%			
Nov 30	Sea	L	1/0	2	2	0.0	0	0	0	0	34	51%			
Dec 6	at GB	L	1/0	2	2	0.0	0	0	0	0	33	54%			
Dec 13	NO	W	1/0	2	1	0.0	0	0	0	0	25	40%			
Dec 20	at Ari	L	1/0	3	3	0.0	0	1	0	0	30	44%			
Dec 27	at Dal	L	1/0	4	1	0.0	0	1	0	0	42	60%			
Jan 3	Was	L	1/1	5	2	1.0	0	0	0	0	40	63%			
Totals			15/6	42	24	2.5	0	2	0	1	537	49%			

Also ranked T-5th among NFL DTs with a career-high-tying 11 TFLs, trailing only Aaron Donald (17), Geno Atkins (13), Sheldon Richardson (13) and Kawann Short (12)

### **2015 SEASON - BRONCOS**

- Played a key role on the Broncos' Super Bowl 50-winning defense. Finished the season with career highs in tackles (45), PDs (7) and FRs (2). Logged 9 tackles (8 solo) and 1 FR in the playoffs
- Recovered a fumble by Panthers QB Cam Newton (forced by Von Miller) and returned it for his first career TD in Super Bowl 50 vs. Carolina (2/7/16)

### 2014 SEASON - BRONCOS

Posted 42 tackles (33 solo), 8 TFLs, 3.0 sacks, 4 PDs and 1 FF for a Broncos unit that ranked 2nd in the NFL in rushing defense (79.8 ypg) and 3rd in total defense (305.2 ypg)

#### **2013 SEASON - BRONCOS**

- Finished with 42 tackles (30 solo), including a career-high 11 TFLs, along with 6.0 sacks, 4 PDs and 1 FF in the regular season
- Added 8 tackles (7 solo), 1.0 sack and 2 PDs in 3 playoff games, including Super Bowl XLVIII



#### 2012 SEASON - BRONCOS

 Played in a combined 15 regular-season and postseason games as a rookie, totaling 5 tackles (3 solo)

#### **COLLEGE HIGHLIGHTS**

Saw action in 46 games (24 starts) between USC (2008-09) and Tennessee (2010-11), totaling 136 tackles (67 solo), 13.0 sacks, 4 FFs and 1 FR. Named All-SEC following his junior and senior seasons with the Volunteers

2012	Drafted by DEN in 5th round (137th overall)
	Signed 4-year contract
3/10/16	Signed by JAX to 6-year contract
3/8/19	Released by JAX
3/13/19	Signed by PHI to 3-year contract
9/10/19	Placed on Injured Reserve (foot)



# MICHAEL JACQUET 38 CB



Height: 6-1 Weight: 203 DOB: Jan 29, 1997 (Age 23) (pronounced juh-KWET)
NFL Experience: Rookie (1st with Eagles) Draft: UDFA-20 by PHI
College: Louisiana Hometown (HS): Beaumont, TX (Beaumont Central)

	CAREER STATISTICS																	
					TACKLES	i				PASS D	EFENSE				FUMBLES	3	DEF S	NAPS
Year	Team	GP/S	Total	Solo	Asst	TFL	Sacks	Int	Yds	Lg	TD	PD	QPH	FF	FR	Yds	No	Pct
2020	Philadelphia	7/2	18	15	3	0	1.0	0	0		0	3	0	1	0	0	159	14%
Totals		7/2	18	15	3	0	1.0	0	0		0	3	0	1	0	0		

**ADDITIONAL STATS** 

Special Teams Tackles: 2- 2020 (2)

CAREER HIGHS										
Tackles	7	12/20/20 at Ari.								
Sacks	1.0	12/20/20 at Ari.								
INTs										
PDs	2	12/20/20 at Ari.								
FFs	1	12/20/20 at Ari								
FRs										

	202	20 (	GAME	-BY-	GAN	AE S	TAT	ISTI	cs	(PH	I)		
Date	Орр		GP/S	Tot	Solo	Sk	Int	PD	FF	FR	Snaps	Pct	
				NOT	ON N	FL ROS	STER						
	NOT ON NFL ROSTER												
	NOT ON NFL ROSTER												
Oct 4	Oct 4 at SF W EAGLES PRACTICE SQUAD												
Oct 11	Oct 11 at Pit L EAGLES PRACTICE SQUAD												
Oct 18	Oct 18 Bal L EAGLES PRACTICE SQUAD												
Oct 22	NYG	W		EAGLES PRACTICE SQUAD									
Nov 1	Dal	W	1/0	4	4	0.0	0	1	0	0	30	38%	
Nov 15	at NYG	L	1/0	0	0	0.0	0	0	0	0	0	0%	
Nov 22	at Cle	L	1/0	0	0	0.0	0	0	0	0	0	0%	
Nov 30	Sea	L	1/0	0	0	0.0	0	0	0	0	0	0%	
Dec 6	at GB	L	1/0	2	2	0.0	0	0	0	0	21	34%	
Dec 13	NO	W					II	NACTI	VE				
Dec 20	at Ari	L	1/1	7 5 1.0 0 2 1 0 68 100%									
Dec 27	at Dal	L	1/1	5	4	0.0	0	0	0	0	40	57%	
Jan 3	Was	L					II	NACTI	VE				
Totals			7/2	18	15	1.0	0	3	1	0	159	14%	

#### **2020 SEASON - EAGLES**

- During the first quarter at Ari (12/20/20) he forced a fumble on Cardinals WR DeAndre Hopkins, which was recovered by LB Alex Singleton. He is the first Eagles rookie CB to force a fumble since Avonte Maddox on 10/28/18 at Jax (London) (Jaguars WR Keelan Cole). Finished the game with a career-high 7 total tackles, 1.0 sack, 2 PDs, 1 FF.
- Making his NFL debut vs. Dal (11/1/20), finished the game with 4 tackles and a pass defended.

#### **COLLEGE HIGHLIGHTS**

- Played wide reciever for two seasons at Louisiana before making the switch to defensive back his junior year.
- Played n seven games as a freshman wide reciever in 2016 and recorded 15 receptions for 206 yards and 1 TD (averaged 13.7 yards per reception).
- Played in 11 games (eight starts) and tallied 31 receptions for 288 yards and 2 TDs as a sophomore.
- Ranked fourth on the team in receptions and receiving yards and tied for second on the team in receiving touchdowns that year.
- During his first season as a defensive back, he recorded 48 tackles (37 solo), 2 INTs and 9 PDs in 14 games played.
- Earned second-team All-Sun Belt honors as a senior after recording 45 tackles (31 solo), 1 sack, 1 FF, 2 INTs and 5 PDs in 13 games (12 starts).

#### **TRANSACTIONS**

4/25/20 Signed by PHI as undrafted free agent

9/4/20 Waived by PHI

9/29/20 Signed by PHI to practice squad.

11/17/20 Signed by PHI from practice squad to active roster



Totals

# CRAIG JAMES 39 CB



Height: 5-10 Weight: 195 DOB: April 29, 1996 (Age 24)

NFL Experience: 2nd Year (2nd with Eagles) Draft: UDFA-18 by MIN Acquired: FA-19

College: Southern Illinois Hometown (HS): Edwardsville, IL (Edwardsville)

							CARE	ER ST	ATIST	cs										
					TACKLES	;				PASS D	EFENSE				FUMBLE	S	DEF S	DEF SNAPS		
Year	Team	GP/S	Total	Solo	Asst	TFL	Sacks	int	Yds	Lg	TD	PD	QPH	FF	FR	Yds	No	Pct		
2018	Minnesota	3/0	0	0	0	0	0.0	0	0		0	0	0	0	0	0	0	0%		
2019	Philadelphia	14/1	6	5	1	0	0.0	0	0		0	2	0	0	0	0	69	7%		
2020	Philadelphia	4/0	0	0	0	0	0.0	0	0		0	0	0	0	0	0	14	1%		
Totals		21/1	6	5	1	0	0.0	0	0		0	2	0	0	0	0				
	PLAYOFFS																			
2019	Philadelphia	1/0	0	0	0	0	0.0	0	0		0	0	0	0	0	0	0	0%		

#### **ADDITIONAL STATISTICS**

0.0

CAREER HIGHS										
Tackles	3	10/6/19 vs. NYJ								
Sacks										
INTs										
PDs	1	2x, last: 10/6/19 vs. NYJ								
FFs										
FRs										

1/0

	202	20 (	GAME	-BY	GAN	AE S	TAT	ISTI	cs	(PH	I)	
Date	Орр		GP/S	Tot	Solo	Sk	Int	PD	FF	FR	Snaps	Pct
Sep 13	at Was	L	1/0	0	0	0.0	0	0	0	0	0	0%
Sep 20	LAR	L			INJURED RESERVE							
Sep 27	Cin	Т					INJUR	ED RI	ESERV	/E	-	
Oct 4	at SF	W					INJUR	ED R	ESERV	/E		
Oct 11	at Pit	L	1/0	0	0	0.0	0	0	0	0	13	17%
Oct 18	Bal	L	1/0	0	0	0.0	0	0	0	0	1	1%
Oct 22	NYG	W	1/0	0	0 0 0 0 0 0 0 0 0 0%							0%
Nov 1	Dal	W					II	NACTI	VE			
Nov 15	at NYG	L					II	NACTI	VE			
Nov 22	at Cle	L					INJUR	ED RI	ESERV	/E		
Nov 30	Sea	L					INJUR	ED RI	ESERV	/E		
Dec 6	at GB	L					INJUR	ED RI	ESERV	/E	-	
Dec 13	NO	W					INJUR	ED RI	ESERV	/E		
Dec 20	at Ari	L		INJURED RESERVE								
Dec 27	at Dal	L		INJURED RESERVE								
Jan 3	Was	L		INJURED RESERVE								
Totals			4/0	0	0	0.0	0	0	0	0	14	1%

#### **2020 SEASON - EAGLES**

#### **2019 SEASON - EAGLES**

- Ranked 2nd on the Eagles with a career-high 12 special teams tackles while also playing the 5th-most special teams snaps (237, 52%). Added 6 tackles (5 solo) and 2 PDs in 69 defensive snaps
- With the Eagles holding a 34-27 lead with 0:28 remaining at GB (9/26/19) and the Packers facing a second-and-goal at the PHI 3, deflected an **Aaron Rodgers** pass intended for WR **Marquez Valdes-Scantling** that resulted in a game-clinching INT by **Nigel Bradham**. His game-saving played happened on just the 3rd defensive snap of his career

### **COLLEGE HIGHLIGHTS**

- ▶ Played at Southern Illinois as a junior (2016) and senior (2017) after beginning his collegiate career at the University of Minnesota
- Named to the Missouri Valley Football Conference All-Newcomer Team in 2016 after finishing the season ranked second in the conference in PDs per game

2016	Signed by MIN as undrafted free agent
9/1/18	Waived/injured by MIN
10/16/18	Signed by MIN to practice squad
11/27/18	Signed by MIN from practice squad to active roster
8/31/19	Waived by MIN
9/3/19	Signed by PHI to practice squad
9/11/19	Signed by PHI from practice squad to active roster
9/17/19	Waived by PHI
9/18/19	Signed by PHI to practice squad
9/24/19	Signed by PHI from practice squad to active roster
9/15/20	Placed on Reserve/Injured
10/10/20	Activated from Reserve/Injured
11/16/20	Placed on Reserve/Injured



# **ALSHON JEFFERY 17 WR**



Height: 6-3 Weight: 218 DOB: Feb. 14, 1990 (Age 30)

NFL Experience: 9th Year (4th with Eagles) Draft: D2-12 (45th overall) by CHI Acquired: FA-CHI-17

College: South Carolina Hometown (HS): St. Matthews, SC (Calhoun County)

Pro Bowl: 2014 Super Bowl Champion: LII

		_	_	
_	_		_	_

	CAREER STATISTICS											
	RECEIVING OFF SNAPS											
Year	Team	GP/S	Rec	Yds	Avg	Lg	TD	No	Pct			
2012	Chicago	10/6	24	367	15.3	55	3	431	41%			
2013	Chicago	16/14	89	1,421	16.0	80t	7	963	91%			
2014	Chicago	16/16	85	1,133	13.3	74	10	957	90%			
2015	Chicago	9/8	54	807	14.9	50	4	502	46%			
2016	Chicago	12/12	52	821	15.8	54	2	692	69%			
2017	Philadelphia	16/16	57	789	13.8	53t	9	927	82%			
2018	Philadelphia	13/13	65	843	13.0	52	6	770	71%			
2019	Philadelphia	10/10	43	490	11.4	38	4	503	43%			
2020	Philadelphia	7/2	6	115	19.2	39	1	202	18%			
Totals		109/97	475	6,786	14.3	80t	46					
			PLAY	OFFS	;							
2017	Philadelphia	3/3	12	219	18.3	53t	3	184	89%			
2018	Philadelphia	2/2	11	145	13.2	30	0	111	93%			
2019	Philadelphia	0/0		INJURED	RESER	VE (FO	OT) (12	2/12/19	)			
Totals		5/5	23	364	15.8	53t	3					
		DDITI	ONAI	CTA.	TIETI	Ce						

ADDIT	ONLAIL	CTATI	CTICC
ADDITI	UNAL	ЭІАП	311C3

Fumbles/Lost: 6/1 - 2018 (1/0), 2015 (1/0), 2014 (1/0), 2013 (3/1)

**Rushing:** 23-140-1 - 2019 (1-2-1), 2014 (6-33), 2013 (16-105)

2-Point Conversions: 4 (all receiving) - 2017 (3), 2013 (1)

**Pass Defensed:** 1 - 10/29/17 vs. SF

CAREER HIGHS										
Receptions	12	12/1/13 at Min.								
Receiving Yards	249	12/1/13 at Min.								
Receiving Long	80t	12/1/13 at Min.								
Receiving TDs	2	4x, last: 1/21/18 vs. Min. (Conf.)								



#### CAREER HIGHLIGHTS

- Led the Eagles with team postseason records in receiving yards (219) and receiving TDs (3) during their **Super Bowl LII**-winning playoff run in 2017. Caught the first TD of **Super Bowl LII** (2/4/18 at NE), a 34-yard pass from QB **Nick Foles** that gave Philadelphia a 9-3 lead in the first quarter
- Earned his first Pro Bowl honor and was named PFWA's Most Improved Player after producing career highs in receptions (89) and receiving yards (1,421) with Chicago in 2013

#### **2020 SEASON - EAGLES**

#### **2019 SEASON - EAGLES**

- Finished the season leading all Eagles WRs in receptions (43), receiving yards (490) and receiving TDs (4)
- Posted 5 receptions for 49 yards and 1 TD and added his first career rushing TD in the 32-27 win vs. Was. (9/18/19). Became the first Eagles WR to record a receiving TD and rushing TD in the same game since **DeSean Jackson** on 10/17/10 at Atlanta

#### **2018 SEASON - EAGLES**

- Led all Eagles WRs in receptions (65), receiving yards (843) and receiving TDs (6) and produced a career-high catch rate (70.7%), despite missing the first 3 games of the season
- Recorded 8 catches for a season-high 160 yards (20.0 avg.) in the 30-23 win at LAR (12/16/18). His 160 receiving yards are his most as an Eagle and the 3rd-most of his career overall

### 2017 SEASON - EAGLES

- Set team postseason records in receiving yards (219) and receiving TDs (3) during the Eagles' Super Bowl LII-winning playoff run
- ➤ Caught the first TD of **Super Bowl LII** (2/4/18 at NE), a 34-yard pass from QB **Nick Foles** that gave Philadelphia a 9-3 lead in the first quarter. Became the first Eagle with multiple 30+ yard TD catches in the same postseason since **Fred Barnett** in 1992
- Totaled 85 receiving yards and 2 TDs in the NFC Championship vs. Min. (1/21/18). Became just the fifth player in franchise history to record 2+ receiving TDs in a playoff game, joining **Brent Celek** (1/18/09 at Ari.), **Chad Lewis** (1/23/05 vs. Atl.), **Fred Barnett** (1/3/93 at NO) and **Harold Carmichael** (12/23/79 vs. Chi.)
- ▶ Produced a team-leading 9 receiving TDs in the regular season. Also ranked 2nd on the Eagles' offense in receiving yards (789), trailing only **Zach Ertz** (824)

### 2016 SEASON - BEARS

Led the Bears in yards per reception (15.8) and receiving yards per game (68.4) (min. 40 receptions)

#### 2015 SEASON - BEARS

- ▶ Tallied 54 catches for a team-high 807 yards and 4 TDs
- Registered 4 games with 100+ receiving yards: 107 yards on 12/13/15 vs. Washington, 151 yards on 11/9/15 at San Diego, 116 yards on 11/1/15 vs. Minnesota, 147 yards on 10/18/15 at Detroit. His 3 consecutive games with 100+ receiving yards tied for the longest streak in Bears history

# ALSHON JEFFERY 17 | WR (Continued)



2020 GAME-BY-GAME STATISTICS (PHI)										
				RECEIVING				SNAPS		
Date	Орр		GP/S	Rec	Yds	Avg	Lg	TD	No	Pct
Sep 13	at Was	L		INACTIVE (FOOT)						
Sep 20	LAR	L		INACTIVE (FOOT)						
Sep 27	Cin	Т		INACTIVE (FOOT)						
Oct 4	at SF	W		INACTIVE (FOOT)						
Oct 11	at Pit	L		INACTIVE (ILLNESS, FOOT)						
Oct 18	Bal	L		INACTIVE (FOOT)						
Oct 22	NYG	W		INACTIVE (CALF)						
Nov 1	Dal	W		INACTIVE (CALF)						
Nov 15	at NYG	L	1/0	0	0			0	18	27%
Nov 22	at Cle	L	1/0	0	0			0	5	7%
Nov 30	Sea	L	1/1	2	15	7.5	9	0	35	49%
Dec 6	at GB	L	1/1	0	0			0	35	56%
Dec 13	NO	W	1/0	- 1	15	15	15t	1	31	45%
Dec 20	at Ari	L	1/0	2	63	31.5	39	0	52	63%
Dec 27	at Dal	L	1/0	1	22	22.0	22	0	26	36%
Jan 3	Was	L		INACTIVE (CALF)						
Totals 7			7/2	6	115	19.2	39	1	202	18%



#### 2014 SEASON - BEARS

- Recorded his second consecutive season with 1,000+ receiving yards after leading the Bears with 1,133 yards and a career-high 10 TDs on 85 receptions (13.3 avg.)
- Caught TDs in 6 straight games from 11/16/14-12/14/14. Is one of three players in Chicago history to accomplish the feat

#### 2013 SEASON - BEARS

- ► Earned his first **Pro Bowl** honor and was named PFWA's Most Improved Player after producing career highs in receptions (89) and receiving yards (1,421) with Chicago
- ▶ Became just the eighth player in NFL history to record multiple games with 200+ receiving yards (249 yards on 12/1/13 at Minnesota, 218 yards on 10/6/13 vs. New Orleans)

#### **2012 SEASON - BEARS**

Posted 24 receptions for 367 yards and 3 TDs as a rookie

#### **COLLEGE HIGHLIGHTS**

- Played in 39 career games at South Carolina (2009-11), finishing with 183 receptions (2nd in school history) for 3,042 yards (1st in school history and 2nd in SEC history) and 23 TDs (tied for 1st in school history)
- Named second-team All-SEC as a junior in 2011. Selected as a Biletnikoff Award finalist and unanimous first-team All-SEC honoree as a sophomore in 2010. Earned Freshman All-America and first-team SEC All-Freshman honors in 2009

IKANSAC	IION3				
2012	Drafted by CHI in 2nd round (45th overall)				
	Signed 4-year contract				
12/30/15	Placed on Injured Reserve (hamstring)				
2/29/16	Designated franchise player by CHI				
3/8/16	Re-signed by CHI to 1-year franchise tender				
11/14/16	Suspended by NFL for 4 games				
12/12/16	Activated from Reserve/Suspended List				
3/10/17	Signed by PHI to 1-year contract				
12/2/17	Signed by PHI to 4-year contract extension				
7/26/18	Placed on Active/PUP List (shoulder)				
9/1/18	Activated from PUP List (shoulder)				
9/7/19	Agreed to terms with PHI on restructured contract				
12/12/19	Placed on Injured Reserve (foot)				
7/28/20	Placed on Active/PUP List				



# LANE JOHNSON 65 T



Height: 6-6 Weight: 317 DOB: May 8, 1990 (Age 30)

NFL Experience: 8th Year (8th with Eagles) Draft: D1-13 (4th overall) by PHI

College: Oklahoma Hometown (HS): Groveton, TX (Groveton)

All-Pro: 2017 Pro Bowl: 2018, '19, '20 Super Bowl Champion: LII

CAREER STATISTICS							
			STA	RTS	OFF SNAPS		
Year	Team	GP/S	LT	RT	No	Pct	
2013	Philadelphia	16/16	0	16	1,102	100%	
2014	Philadelphia	12/12	0	12	889	76%	
2015	Philadelphia	16/16	2	14	1,156	100%	
2016	Philadelphia	6/6	0	6	407	36%	
2017	Philadelphia	15/15	0	15	964	85%	
2018	Philadelphia	15/15	0	15	962	88%	
2019	Philadelphia	12/12	0	12	773	65%	
2020	Philadelphia	7/7	0	7	404	36%	
Totals	,	100/100	2	97			
PLAYOFFS							
2013	Philadelphia	1/1	0	1	58	100%	
2017	Philadelphia	3/3	0	3	207	100%	
2018	Philadelphia	2/2	0	2	119	100%	
2019	Philadelphia	0/0	0	0	0	0%	
Totals 6/6			0	6			



#### **CAREER HIGHLIGHTS**

- Is a three-time **Pro Bowl** (2018, 2019 and 2020) selection and was also named first-team **All-Pro** following the 2017 season, when he played a vital role on the Eagles' **Super Bowl Lil**-winning offensive line
- ▶ In 2017, helped the Eagles rank 3rd in the NFL in points (414, tied) and rushing offense (132.2) and 7th in total offense (365.8)
- Started all 16 games in 2015, opening 14 contests at RT and his first 2 career starts at LT at Dal. (11/8/15) and vs. Mia. (11/15/15)
- Opened 12 contests at RT in 2014, helping pave the way for the NFL's 3rd-leading rusher, LeSean McCoy (1,319 yards). Allowed just 1.0 sack
- In 2013, helped the Eagles set then-team records in points (442) and total yards (6,676). Was part of an OL that blocked for the NFL's leading rusher, **LeSean McCoy** (team-record 1,607 yards)
- Made his NFL debut at Was. (9/9/13). Became the first Eagles rookie to start at tackle on opening day since John Welbourn

#### **COLLEGE HIGHLIGHTS**

- As a senior in 2012, started 11 games at LT and garnered thirdteam All-America accolades from *CBSSports.com* and second-team All-Big 12 honors from the league's coaches
- Anchored a Sooner offense that ranked 12th in the nation with 497.9 total yards per game and posted a team-best 123 knockdowns. Led the Big 12 with 19 TD-resulting blocks
- Started 12 games at RT as a junior in 2011 as the Sooners ranked 10th in the nation in scoring (39.5 ppg), 5th in offense (512.3 ypg) and 5th in passing (349.4 ypg), while allowing the 7th-fewest sacks in the nation (11)
- Began his sophomore season in 2010 as a TE before converting to the defensive line
- ▶ Was a two-time Academic All-Big 12 first-team honoree
- Redshirted in 2009 after transferring from Kilgore (TX)
- Appeared in 9 games as a reserve QB at Kilgore, completing 32 of 61 passes for 510 yards, 3 TDs and 7 INTs, while adding 24 yards and 1 TD on 17 carries

2013	Drafted by PHI in 1st round (4th overall)
	Signed 4-year contract
7/23/14	Suspended by NFL for 4 games
9/29/14	Activated from reserve/suspended list
1/29/16	Signed 6-year contract through 2021
10/11/16	Suspended by NFL for 10 games
12/20/16	Activated from reserve/suspended list
11/29/19	Signed by PHI to 4-year contract extension
7/29/20	Placed on Reserve/COVID-19 List
8/11/20	Activated from Reserve/COVID-19 List
12/2/20	Placed on Reserve/Injured



# CAMERON JOHNSTON 1 | P



NFL Experience: 3rd Year (3rd with Eagles) Draft: UDFA-17 by PHI

College: Ohio State Hometown (HS): Geelong, Australia (St. Joseph's College)



	CAREER STATISTICS													
Year	Team	GP	No	Yds	Avg	Opp Ret	Yds	ТВ	Net Yds	Net Avg	In20	Lg	Blk	ST
2018	Philadelphia	16	61	2,937	48.1	31	194	7	2,603	42.7	24	68	0	1
2019	Philadelphia	16	71	3,292	46.4	32	207	4	3,005	42.3	28	61	0	2
2020	Philadelphia	16	71	3,318	46.7	41	274	6	2,924	40.6	26	66	1	0
Totals		48	203	9,547	47.0	104	675	17	8,532	41.8	78	68	1	3
						PL	.AYOFFS							
2018	Philadelphia	2	10	467	46.7	3	8	0	459	45.9	4	54	0	0
2019	Philadelphia	1	3	136	45.3	1	5	0	131	43.7	1	46	0	0
Totals		3	13	603	46.4	4	13	0	590	45.4	5	54	0	0

CAREER HIGHS						
Punts	8	2x, last: 12/9/19 vs. NYG				
Punt Yards	387	2x, last: 12/9/19 vs. NYG				
Punt Long	68	9/30/18 at Ten.				
Inside 20	5	12/9/19 vs. NYG				
Gross Average	56.0	9/16/18 at TB				
Net Average	52.3	12/16/18 at LAR				

	2020 GAME-BY-GAME STATISTICS (PHI)									
Date	Орр		No	Yds	Avg	Net	ТВ	ln20	Lg	Blk
Sep 13	at Was	L	5	268	53.6	50.2	0	3	62	0
Sep 20	LAR	L	2	121	60.5	46.5	1	1	62	0
Sep 27	Cin	Т	6	284	47.3	41.2	0	3	56	0
Oct 4	at SF	W	6	307	51.2	46.8	- 1	3	61	0
Oct 11	at Pit	L	2	100	50.0	44.0	0	0	51	0
Oct 18	Bal	L	6	295	50.9	42.0	0	1	66	0
Oct 22	NYG	W	5	255	51.0	47.2	0	1	57	0
Nov 1	Dal	W	2	83	41.5	29.5	- 1	0	43	0
Nov 15	at NYG	L	5	236	47.2	37.8	0	2	56	0
Nov 22	at Cle	L	6	249	41.5	34.5	- 1	1	52	0
Nov 30	Sea	L	5	245	49.0	43.6	0	1	63	0
Dec 6	at GB	L	5	211	42.2	42.2	0	3	53	0
Dec 13	NO	W	3	140	46.7	44.7	0	1	54	0
Dec 20	at Ari	L	3	115	38.3	23.8	1	1	42	1
Dec 27	at Dal	L	5	183	36.6	35.4	0	3	51	0
Jan 3	Was	L	5	226	45.2	37.2	1	2	49	0
Totals			71	3,318	46.7	40.6	6	26	66	1



### **CAREER HIGHLIGHTS**

In his debut season in 2018, established Eagles single-season records in both gross (48.1) and net (42.7) punting average

#### **NOTES TO KNOW**

Ranks 1st in Eagles history in gross (47.0) and net (41.8) average

### **2020 SEASON - EAGLES**

#### **2019 SEASON - EAGLES**

- Ranked among the Top 10 in the NFL in gross (46.4, 9th) and net (42.3, 8th) punting average
- Landed a career-high 5 punts inside the 20 vs. NYG (12/9/19). Also tied career highs in punts (8) and punt yards (387)

### **2018 SEASON - EAGLES**

- Set single-season team records in gross punting average (48.1) and net punting average (42.7). Placed 3rd and 4th, respectively, in the NFL in those categories
- Ranked T-5th in the NFL in 60+ yard punts (5), behind Michael Dickson (11), Lac Edwards (8), Matt Haack (8) and Andy Lee (8). Also finished T-8th in 50+ yard punts (28)

#### **COLLEGE HIGHLIGHTS**

- Finished 2nd all-time in Ohio State history with a 44.9 punting average, trailing only Andy Groom (45.0). Also landed 109 punts inside the 20-yard line, shattering the previous Ohio State record
- ► In 2016, was named Big Ten Eddleman-Fields Punter of the Year, earned first-team All-Big Ten honors and was a second-team All-America selection
- Named second-team All-Big Ten and was a semifinalist for the Ray Guy Award after ranking 2nd in the Big Ten in punting average (43.9) in 2015
- Earned honorable mention All-Big Ten recognition and was a semifinalist for the Ray Guy Award after leading the Big Ten in punting average (45.1) in 2014

#### **TRANSACTIONS**

2017 Signed by PHI as undrafted free agent

9/2/17 Waived by PHI

1/3/18 Signed by PHI to reserve/future contract 3/13/20 Tendered by PHI (exclusive rights free agent)



# LUKE JURIGA 74 C



Height: 6-4 Weight: 301 DOB: June 7, 1997 (Age 23) (pronounced jur-EE-guh)
NFL Experience: Rookie (1st with Eagles) Draft: UDFA-20 by PHI
College: Western Michigan Hometown (HS): Aurora, IL (Marmion Academy)

	CAREER STATISTICS						
			STARTS	OFF S	NAPS		
Year	Team	GP/S	С	No	Pct		
2020	Philadelphia	13/0	0	13	1%		
Totals		13/0	0				



### **CAREER HIGHLIGHTS**

Made his NFL debut on special teams in the 25-20 win at SF (10/4/20) on Sunday Night Football

# **COLLEGE HIGHLIGHTS**

- Started all 52 career games he played in for the Broncos, totaling 890+ snaps in each of his last three seasons. Was a part of the 3rd-winningest senior class in program history
- Played right guard his first htree seasons before shifting to center in the spring of 2019
- ▶ Was an All-America selection in 2019 (*Phil Steele*) as well as a three-time All-Mid-American Conference choice (second team in 2017 and first team in 2018 and 2019). Additionally named a four-time Academic All-MAC honoree (2016-19) and three-time MAC Distinguished Scholar Athlete (2017-19)

#### **TRANSACTIONS**

2020

Signed by PHI as undrafted free agent



# JASON KELCE 62 C



Height: 6-3 Weight: 295 DOB: Nov. 5, 1987 (Age 32) (pronounced KELL-see) NFL Experience: 10th Year (10th with Eagles) Draft: D6a-11 (191st overall) by PHI College: Cincinnati Hometown (HS): Cleveland, OH (Cleveland Heights)

All-Pro: 2017, '18, 19 Pro Bowl: 2015, '17, '20, '21 Super Bowl Champion: LII

		CAREER	STATISTIC	s	
			STARTS	OFF S	NAPS
Year	Team	GP/S	С	No	Pct
2011	Philadelphia	16/16	16	N/A	N/A
2012	Philadelphia	2/2	2	136	12%
2013	Philadelphia	16/16	16	1,095	99%
2014	Philadelphia	12/12	12	828	70%
2015	Philadelphia	16/16	16	1,156	100%
2016	Philadelphia	16/16	16	1,133	100%
2017	Philadelphia	16/16	16	1,079	95%
2018	Philadelphia	16/16	16	1,037	95%
2019	Philadelphia	16/16	16	1,183	100%
2020	Philadelphia	16/16	16	1,124	99%
Totals		142/142	142		
		PLA	YOFFS		
2013	Philadelphia	1/1	1	58	100%
2017	Philadelphia	3/3	3	207	100%
2018	Philadelphia	2/2	2	119	100%
2019	Philadelphia	1/1	1	69	100%
Totals		7/7	7		

## **CAREER HIGHLIGHTS**

- In 2020, earned his fourth **Pro Bowl** selection. Which is the most Pro Bowl nods for any center in Eagles history as well as the 2ndmost by any offensive lineman in franschise history trailing only Jason Peters (7).
- In 2019, was named first team All-Pro by the Associated Press for the third-consecutive season and earned a Pro Bowl nod for the third time in his career (2015, 2017, 2020)
- In 2018, named first-team All-Pro by the Associated Press for a second straight season after allowing only 1.0 sack in 16 games started. He was integral in helping block for a unit that ranked 3rd in the NFL in offensive points per game (27.0) from Weeks 12-18, when the Eagles finished the season 5-1 en route to their second consecutive playoff berth
- Earned first-team All-Pro honors from the Associated Press after playing an integral role on the Eagles' Super Bowl LII-winning offensive line in 2017. Helped the team rank 3rd in the NFL in offensive points (414, tied) and rushing offense (132.2) as well as 7th in total offense (365.8)
- In 2016, earned his second Pro Bowl nod in three seasons after seeing action in all 1,133 of the Eagles' offensive snaps
- Voted to the Pro Bowl for the first time in 2014, becoming the first Eagles center to gain such recognition since Jim Ringo was named to his 10th Pro Bowl following the 1967 campaign
- Was the recipient of the team's Ed Block Courage Award in 2013. The award honors those NFL players who exemplify commitment to the principles of sportsmanship and courage and is given by a vote of the team for efforts as well as individual performance
- In 2013, helped the Eagles set a team record with 6,676 total yards and a then-team record 442 points

Became the first Eagles rookie offensive lineman to start all 16 games since Doug Brzezineski did so in 1999 and the first rookie in team history to start every game at center

### **COLLEGE HIGHLIGHTS**

- Started his final 38 games at Cincinnati during a 47-game career - 26 at left guard and 12 at center
- Started 12 games at center in 2010, and was an All-American honorable mention and All-Big East Conference first-team selection by The NFL Draft Report
- As a junior in 2009, earned All-Big East Conference second-team honors while starting all 13 games at left guard
- In 2008, earned Sophomore All-American third-team and All-Big East Conference second-team honors from The NFL Draft Report in his first season as a starter
- In 2007, the former walk-on linebacker added more than 40 pounds to his frame during the offseason, shifting to the offensive line, where he competed in nine games as a reserve at center and both offensive guard positions
- Joined the team as a walk-on in 2006, earning Scout Team Defensive Player of the Year honors as a 240-pound LB

### **TRANSACTIONS**

2011 Drafted by PHI in 6th round (191st overall)

Signed 4-year contract

9/8/12 Placed on Injured Reserve (knee)

2/27/14 Signed by PHI to 7-year contract extension 3/2/19

Agreed to terms with PHI on 1-year contract

extension





# CRE'VON LEBLANC 34 CB



Height: 5-10 Weight: 190 DOB: July 25, 1994 (Age 26) (pronounced CRAY-von luh-BLAHNK)

NFL Experience: 5th Year (3rd with Eagles) Draft: UDFA-16 by NE Acquired: W-DET-18

College: Florida Atlantic Hometown (HS): Belle Glade, FL (Glades Central)

							CARE	ER ST	ATIST	ıcs								
					TACKLES					PASS D	EFENSE				FUMBLE	S	DEF S	SNAPS
Year	Team	GP/S	Total	Solo	Asst	TFL	Sacks	Int	Yds	Lg	TD	PD	QPH	FF	FR	Yds	No	Pct
2016	Chicago	13/9	46	36	10	0	0.0	2	24	24t	1	10	0	0	0	0	695	65%
2017	Chicago	15/1	15	12	3	0	1.0	0	0		0	3	0	1	0	0	212	20%
2018	Detroit	3/0	2	2	0	0	0.0	0	0		0	0	0	0	0	0	29	6%
	Philadelphia	8/4	32	26	6	1	0.0	0	0		0	5	0	0	0	0	351	34%
	Totals	11/4	34	28	6	1	0.0	0	0		0	5	0	0	0	0		
2019	Philadelphia	4/1	8	6	2	0	0.0	0	0		0	2	0	0	0	0	82	8%
2020	Philadelphia	9/1	25	19	6	1	1.0	0	0		0	3	1	1	1	0	217	20%
Totals		51/17	128	101	27	2	2.0	2	24	24t	1	23	1	2	1	0		
							F	LAYO	FFS									
2018	Philadelphia	2/1	-11	8	3	0	0.0	1	0	0	0	3	0	0	0	0	108	77%
2019	Philadelphia	1/1	4	3	1	0	0.0	0	0		0	2	1	0	0	0	54	84%
Totals		3/2	15	11	4	0	0.0	1	0	0	0	5	1	0	0	0		
						Al	DDITIO	NAL :	STATI	STICS								

INT-TD: 1	- 12/11/16 at Detroit (Lions QB Matthew Stafford)	<b>Punt Returns:</b> 5-43 - 2016 (5-43)	<b>Special Teams Tackles:</b> 3 - 2018 (1), 2017 (2)

Postseason Special Teams Tackles: 1 - 2018 (1)

CAREER HIGHS						
Tackles	8	2x; last: 10/4/20 at SF				
Sacks	1.0	2x, last: 10/4/20 at SF				
INTs	1	3x, last: 1/13/19 at NO (Div.)				
PDs	3	2x, last: 12/11/16				
FFs	1	2x, last: 10/4/20 at SF				
FRs	1	10/11/20 at Pit.				



### **2020 SEASON - EAGLES**

Strip-sacked 49ers QB **Nick Mullens** on third down in the fourth quarter of the 25-20 win at SF (10/4/20) on *Sunday Night Football*. The takeaway set up the game-winning TD drive orchestrated by QB **Carson Wentz** (42-yard pass to WR **Travis Fulgham**)

### **2019 SEASON - EAGLES**

- Activated from Injured Reserve before Week 13 and finished the regular season with 8 tackles (6 solo) and 2 PDs
- Registered a team-high 2 PDs in the Wild Card game vs. Sea. (1/5/20)

### 2018 SEASON - LIONS & EAGLES

- Produced 32 tackles (26 solo) and 5 PDs in 8 games (4 starts) with the Eagles (acquired before Week 10). Also logged 11 tackles (8 solo), 3 PDs and 1 INT in the postseason
- Intercepted Saints QB **Drew Brees** on the first play from scrimmage in the Divisional Playoff at NO (1/13/19). Became the first NFL player to record an INT on an opponent's first play from scrimmage in a playoff game since **Domonique Rodgers-Cromartie** on 1/10/10 vs. Green Bay with Arizona
- Logged a career-high 8 tackles (7 solo) in the 30-23 win at LAR (12/16/18)

### **2017 SEASON - BEARS**

Saw action in a career-high 15 games (1 start) and finished with 15 tackles (12 solo), 3 PDs, 1.0 sack and 1 FF

### 2016 SEASON - BEARS

- Finished his rookie season with 46 tackles (36 solo), 10 PDs, 2 INTs and 1 TD. Also returned 5 punts for 43 yards (8.6 avg.)
- Logged the second pick of his career when he intercepted Vikings

  QB Sam Bradford in the end zone at Min. (1/1/17)

# CRE'VON LEBLANC 34 CB (Continued)



	202	20 (	GAME	-BY-	GAN	IE S	TAT	ISTI	cs	(PH	I)	
Date	Орр		GP/S	Tot	Solo	Sk	Int	PD	FF	FR	Snaps	Pct
Sep 13	at Was	L	1/1	0	0	0.0	0	2	0	0	10	14%
Sep 20	LAR	L	1/0	0	0	0.0	0	0	0	0	3	4%
Sep 27	Cin	Т	1/0	7	7	0.0	0	0	0	0	59	82%
Oct 4	at SF	W	1/0	8	3	1.0	0	0	1	0	31	42%
Oct 11	at Pit	L	1/0	2	2	0.0	0	0	0	1	30	40%
Oct 18	Bal	L	1/0	3	2	0.0	0	0	0	0	23	32%
Oct 22	NYG	W	1/0	- 1	1	0.0	0	1	0	0	32	53%
Nov 1	Dal	W					II	NACTI	VE			
Nov 15	at NYG	L	1/0	-1	1	0.0	0	0	0	0	16	23%
Nov 22	at Cle	L	1/0	3	3	0.0	0	0	0	0	13	19%
Nov 30	Sea	L					RESEI	RVE/II	NJURE	D		
Dec 6	at GB	L					RESEI	RVE/II	NJURE	D		
Dec 13	NO	W					RESEI	RVE/II	NJURE	D		
Dec 20	at Ari	L					RESEI	RVE/II	NJURE	D		
Dec 27	at Dal	L		RESERVE/INJURED								
Jan 3	Was	L		RESERVE/INJURED								
Totals 9/1				25	19	1.0	0	3	1	1	217	20%

Returned his first career INT for a TD when he picked off Lions QB Matthew Stafford at Det. (12/11/16). The 24-yard INT-TD gave Chicago a 17-13 lead in the fourth quarter

# **COLLEGE HIGHLIGHTS**

- ► Earned All-Conference USA honors and was named the Owls' defensive MVP after notching 4 INTs as a senior in 2015
- Logged the first 2 INTs of his career as a junior in 2014. Posted a 76-yard INT-TD against the University of Texas at San Antonio

IIIAIIOAO	i i o i i o
2016	Signed by NE as undrafted free agent
9/3/16	Waived by NE
9/4/16	Claimed by CHI off waivers from NE
9/1/18	Waived by CHI
9/3/18	Signed by DET to practice squad
10/6/18	Signed by DET from practice squad to active roster
11/3/18	Waived by DET
11/5/18	Claimed by PHI off waivers from DET
9/2/19	Signed by PHI to 1-year contract extension
	Placed on Injured Reserve
11/30/19	Activated from Injured Reserve
9/6/20	Released by PHI
9/7/20	Signed by PHI
11/24/20	Placed on Reserve/Injured



# RICK LOVATO 45 LS



Height: 6-2 Weight: 249 DOB: Sep. 9, 1992 (Age 28) (pronounced luh-VAH-toe)
NFL Experience: 4th Year (4th with Eagles) Draft: UDFA-15 by CHI Acquired: FA-16
College: Old Dominion Hometown (HS): Middletown, NJ (Middletown South)

Pro Bowl: 2020 Super Bowl Champion: LII

	CAREER STAT	TISTICS	
			ST
Year	Team	GP	т
2015	Green Bay	2	0
2016	Washington	2	0
	Philadelphia	3	0
	Totals	5	0
2017	Philadelphia	16	4
2018	Philadelphia	16	3
2019	Philadelphia	16	5
2020	Philadelphia	16	8
Totals		71	20
	PLAYOF	FS	
2015	Green Bay	2	0
2017	Philadelphia	3	0
2018	Philadelphia	2	0
2019	Philadelphia	1	0
Totals	0		



#### **CAREER HIGHLIGHTS**

- Named to his first career Pro Bowl following the 2019 season. Became the first Eagles LS to be voted to the all-star game since Jon Dorenbos in 2014
- In 2019, helped **Jake Elliott** become the first kicker in team history to start a season with 16 straight FGs. Elliott's streak of 20 consecutive FGs (12/23/18-12/1/19) marked the 2nd-longest ever by an Eagle, trailing only **Alex Henery** in 2012 (22)
- In 2018, snapped for first-year punter **Cameron Johnston**, who established single-season team records in gross (48.1) and net punting average (42.7)
- Served as the Eagles' long snapper during their Super Bowl LII-winning season in 2017, his first full year with the team. Helped Jake Elliott kick the most 50+ yard FGs (5) in team history, including the longest FG ever by an Eagle (61 yards)

### **COLLEGE HIGHLIGHTS**

Long snapped for Old Dominion in all 50 games during his fouryear collegiate career. Named FCS All-America in 2012

2015	Signed by CHI as undrafted free agent
8/31/15	Waived by CHI
12/22/15	Signed by GB
9/3/16	Waived by GB
11/19/16	Signed by WAS
11/29/16	Waived by WAS
12/12/16	Signed by PHI
11/19/19	Signed by PHI to 4-year contract extension



Special Teams Tackles: 5 - 2018 (5)

# **AVONTE MADDOX 29 CB**



Height: 5-9 Weight: 184 DOB: March 31, 1996 (Age 24) (pronounced uh-VON-tay)
NFL Experience: 3rd Year (3rd with Eagles) Draft: D4a-18 (125th overall) by PHI
College: Pittsburgh Hometown (HS): Detroit, MI (Martin Luther King)

	CAREER STATISTICS																	
	TACKLES PASS DEFENSE FUMBLES												DEF S	DEF SNAPS				
Year	Team	GP/S	Total	Solo	Asst	TFL	Sacks	int	Yds	Lg	TD	PD	QPH	FF	FR	Yds	No	Pct
2018	Philadelphia	13/9	50	43	7	2	0.5	2	23	23	0	7	1	1	0	0	540	52%
2019	Philadelphia	12/6	64	53	11	2	1.0	0	0		0	13	2	- 1	0	0	525	51%
2020	Philadelphia	10/8	50	41	9	- 1	0.0	0	0		0	6	0	0	0	0	508	46%
Totals		35/23	164	137	27	5	1.5	2	23	23	0	27	3	2	0	0		
							P	LAYO	FFS									
2018	Philadelphia	2/2	17	13	4	0	0.0	0	0		0	4	0	0	0	0	135	96%
2019	Philadelphia	1/1	4	3	1	1	0.0	0	0		0	0	0	0	0	0	60	94%
Totals		3/3	21	16	5	1	0.0	0	0		0	4	0	0	0	0		

**ADDITIONAL STATISTICS** 

CAREER HIGHS           Tackles         13         9/26/19 at GB           Sacks         1         12/15/19 at Was.           INTs         1         2x, last: 12/16/18 at LAR           PDs         3         2x, last: 12/22/19 vs. Dal.           FFs         1         2x, last: 12/15/19 at Was.							
Tackles	13	9/26/19 at GB					
Sacks	1	12/15/19 at Was.					
INTs	1	2x, last: 12/16/18 at LAR					
PDs	3	2x, last: 12/22/19 vs. Dal.					
FFs	1	2x, last: 12/15/19 at Was.					
FDe							



### **2020 SEASON - EAGLES**

### **2019 SEASON - EAGLES**

- ➤ Tied with Rasul Douglas for the team lead in PDs (13) and totaled the 4th-most tackles (64) on the defense, behind Malcolm Jenkins (118), Rodney McLeod (108) and Nathan Gerry (67). Added 2 TFLs, 1.0 sack and 1 FF
- Recorded a strip-sack of QB Dwayne Haskins to seal the victory on the final play of the season-saving, 37-27 win at Was. (12/15/19). The fumble was recovered by Nigel Bradham and returned 48 yards for a TD
- Produced a career-high 13 tackles (12 solo) and 2 PDs in the 34-27 win at GB (9/26/19) on Thursday Night Football. Marked the most single-game tackles by an Eagle during the 2019 season

### **2018 SEASON - EAGLES**

- As a rookie, ranked 2nd on the Eagles' defense with a career-high 2 INTs - trailing only Rasul Douglas (3) - and 5th in PDs (7). Also combined for 50 tackles (43 solo), 2 TFLs, 0.5 sacks and 1 FF
- Forced a fumble of Jaguars WR Keelan Cole (recovered by Malcolm Jenkins) in the 24-18 win at Jax. (London) (10/28/18). The turnover set up a go-ahead TD drive that gave the Eagles a lead that they did not surrender the rest of the game. Became the first Eagles rookie DB to force a fumble since Brandon Boykin on 12/23/12 vs. Washington (QB Robert Griffin III)

### **COLLEGE HIGHLIGHTS**

- One of the top defensive backs in the ACC during his time at Pitt. In 46 career games, produced 183 tackles (136 solo), 42 PDs, 8 INTs (including 2 TDs), 7.0 sacks, 3 FFs and 1 FR
- From 2015-17, his 8 career INTs led the Panthers and tied for 5th overall in the ACC
- As a senior in 2017, posted a team-high 11 PDs and 2 INTs. Also ranked 2nd in the ACC with a team-leading 3 FFs and led all ACC defensive backs with a career-high 4.0 sacks
- Following his senior season, earned All-ACC honors from the league's coaches and Associated Press. Also named the Eastern College Athletic Conference (ECAC) Defensive Player of the Year

# AVONTE MADDOX 29 | CB (Continued)



	202	20 (	GAME	-BY	-GAN	AE S	TAT	ISTI	cs	(PH	I)		
Date	Орр		GP/S	Tot	Solo	Sk	Int	PD	FF	FR	Snaps	Pct	
Sep 13	at Was	L	1/1	9	5	0.0	0	1	0	0	61	87%	
Sep 20	LAR	L	1/1	8	7	0.0	0	0	0	0	69	100%	
Sep 27	Cin	Т	1/1	6	6	0.0	0	1	0	0	39	54%	
Oct 4	at SF	W		INACTIVE (ANKLE)									
Oct 11	at Pit	L					INAC	TIVE (	ANKL	E)			
Oct 18	Bal	L					INAC	TIVE (	ANKL	E)			
Oct 22	NYG	W	1/0	0 2 2 0.0 0 0 0 3								5%	
Nov 1	Dal	W	1/1	6	6	0.0	0	2	0	0	79	100%	
Nov 15	at NYG	L	1/1	6	5	0.0	0	0	0	0	64	90%	
Nov 22	at Cle	L	1/0	4	4	0.0	0	0	0	0	44	66%	
Nov 30	Sea	L	1/1	1	0	0.0	0	0	0	0	67	100%	
Dec 6	at GB	L	1/1	7	6	0.0	LO	2	0	0	61	100%	
Dec 13	NO	W	1/1	1	0	0.0	0	0	0	0	21	33%	
Dec 20	at Ari	L					RESEI	RVE/II	NJURE	D			
Dec 27	at Dal	L		RESERVE/INJURED									
Jan 3	Was	L					RESE	RVE/II	NJURE	D			
Totals			10/8	50	41	0.0	0	6	0	0	508	46%	



- ▶ Led the Panthers with 3 INTs and 11 PDs (tied) for the second straight season as a junior in 2016. Closed out the Panthers' win over Marshall with a 33-yard INT-TD (10/1/16)
- PDs as a sophomore in 2015. Blocked an extra-point attempt in the Military Bowl (12/28/15). Had a career-high 4 PDs and 30-yard INT-TD vs. Louisville (11/21/15). Returned a kickoff 89 yards for a TD vs. Youngstown State (9/5/15)

### **TRANSACTIONS**

2018 Drafted by PHI in 4th round (125th overall)

Signed 4-year contract

12/18/20 Placed on Reserve/Injured



# JORDAN MAILATA 68 T



Height: 6-8 Weight: 346 DOB: March 31, 1997 (Age 23) (pronounced my-LOT-uh)
NFL Experience: 3rd Year (3rd with Eagles) Draft: D7-18 (233rd overall) by PHI
College: N/A Hometown (HS): Sydney, Australia (Condell Park)

		CAREE	R STATI	STICS					
			STA	RTS	OFF S	NAPS			
Year	Team	GP/S	LT	RT	No	Pct			
2018	Philadelphia	0/0	0	0	0	0%			
2019	Philadelphia	0/0	0	0	0	0%			
2020	Philadelphia	15/10	9	1	731	65%			
Totals		15/10	9	1					
		P	LAYOFFS	;					
2018	Philadelphia	0/0	INJUR	ED RESERVE	(BACK) (12/	14/18)			
2019	Philadelphia	0/0	INJUR	RED RESERVE	(BACK) (9/21/19)				
Totals		0/0	0	0					

# **CAREER HIGHLIGHTS**

- Made his first career start in place of an injured Jason Peters in the 25-20 win at SF (10/4/20) on Sunday Night Football
- ➤ Saw action for the first time in his career when he relieved an injured **Jack Driscoll** at right tackle for 18 offensive snaps in the season opener at Was. (9/13/20)

2019	Drafted by PHI in 7th round (233rd overall)
	Signed 4-year contract
12/14/18	Placed on Injured Reserve (back)
9/21/19	Placed on Injured Reserve (back)
7/29/20	Placed on Reserve/COVID-19
8/13/20	Activated from Reserve/COVID-19





# T.Y. MCGILL 76 DT



Height: 6-0 Weight: 299 DOB: Nov. 23, 1992 (Age 28)

NFL Experience: 6th year (1st with Eagles) Draft: UDFA-15 by SEA Acquired: FA-20

College: North Carolina State Hometown (HS): Jesup, GA (Wayne County)

							CARE	ER ST	ATIST	ıcs								
					TACKLES	;				PASS D	EFENSE				FUMBLE	S	DEF S	SNAPS
Year	Team	GP/S	Total	Solo	Asst	TFL	Sacks	int	Yds	Lg	TD	PD	QPH	FF	FR	Yds	No	Pct
2015	Indianapolis	12/0	12	8	4	4	3.0	0	0		0	1	6	0	0	0	222	20%
2016	Indianaplois	13/0	6	4	2	2	2.0	0	0		0	1	9	1	0	0	299	28%
2017	Cleveland	3/0	1	1	0	0	0.0	0	0		0	0	1	0	0	0	41	4%
2018	Philadelphia	2/0	3	2	1	1	0.0	0	0		0	0	1	0	0	0	46	4%
	L.A. Charges	4/0	2	0	2	0	0.0	0	0		0	0	0	0	0	0	49	5%
	Total	6/0	5	2	3	1	0.0	0	0		0	0	0	0	0	0		
	L.A. Charges	3/0	2	0	2	0	0.0	0	0		0	0	0	0	0	0	20	2%
2020	Philadelphia	7/0	10	5	5	3	0.5	0	0		0	0	3	0	0	0	127	12%
Totals		44/0	36	20	16	11	5.5	0	0		0	2	20	1	0	0		
							P	LAYO	FFS									
2018	L.A. Charges	1/0	1	1	0	1	0.0	0	0		0	0	0	0	0	0	15	25%
Totals	•	1/0	1	1	0	1	0.0	0	0		0	0	0	0	0	0		

CA	REER HIG	нѕ
Tackles	3	2x, last 12/27/20 at Dal
Sacks	2.0	12/17/15 at Mia
INTs		
PDs	1	2x, last 10/30/16 vs. KC
FFs	1	10/23/16 at TEN
FRs		

2020 GAME-BY-GAME STATISTICS (PHI)															
Date	Орр		GP/S	Tot	Solo	Sk	Int	PD	FF	FR	Snaps	Pct			
Sep 13	at Was	L	1/0	1	0	0.5	0	0	0	0	16	23%			
Sep 20	LAR	L		EAGLES PRACTICE SQUAD											
Sep 27	Cin	Т			EAGLES PRACTICE SQUAD										
Oct 4	at SF	W			EAGLES PRACTICE SQUAD										
Oct 11	at Pit	L				EAG	LES F	RACT	ICE S	QUAE	)				
Oct 18	Bal	L				EAG	LES P	RACT	ICE S	QUAE	)				
Oct 22	NYG	W	1/0	0 0 0.0 0 0 0 0 15 25%											
Nov 1	Dal	W				EAG	LES F	RACT	ICE S	QUAE	)				
Nov 15	at NYG	L	1/0	2	1	0.0	0	0	0	0	16	23%			
Nov 22	at Cle	L	1/0	2	0	0.0	0	0	0	0	14	21%			
Nov 30	Sea	L	1/0	0	0	0.0	0	0	0	0	16	24%%			
Dec 6	at GB	L				EAG	LES F	RACT	ICE S	QUAE	)				
Dec 13	NO	W				EAG	LES F	RACT	ICE S	QUAE	)				
Dec 20	at Ari	L				EAG	LES F	RACT	ICE S	QUAE	)				
Dec 27	at Dal	L	1/0	3	2	0.0	0	0	0	0	23	33%			
Jan 3	Was	L	1/0	2	2	0.0	0	0	0	0	27	43%			
Totals			7/0	10	5	0.5	0	0	0	0	127	12%			

# **2020 SEASON - EAGLES**



# 2019 SEASON - CHARGES

Competed in 3 games, making 2 tackles.

### 2018 SEASON - EAGLES & CHARGES

- Played in 6 games total (2 with Eagles, 4 with Charges) and finished with 5 tackles (2 solo) and 1 TFL.
- ▶ Posted 1 tackle in his first career playoff game vs. Bal (1/6/19).

### **2017 SEASON - BROWNS**

Appeared in 3 games, making 1 tackle.

# **2016 SEASON - COLTS**

Totaled 6 tackles (4 solo), 2 TFLs, 2.0 sacks, 1 FF and 9 QB pressures and hits.

### **2015 SEASON - COLTS**

Played in 12 games as a rookie and totaled 12 tackles (8 solo), 3.0 sacks, 4.0 TFLs and 6 QB pressures and hits.



# T.Y. MCGILL 76 | DT (Continued)



### **COLLEGE HIGHLIGHTS**

- Appeared in 49 career games (21 starts) at North Carolina State and collected 131 tackles (78 solo), 10.0 sacks and 24.5 TFLs.
- In 2014, finished with 37 tackles (22 solo), 8.0 TFLs and 3.0 sacks in 11 games.
- in 2013, played in 12 games and tallied 25 tackles, 2.0 sackles and 5.0 TFLs
- ▶ In 2012, started 10 games and finished with 39 tackles, 5.0 sacks and 10.5 TFLs



IKANOAOTI	2110
2015	Signed by SEA as undrafted free agent
9/5/15	Waived by SEA
9/6/15	Signed by IND
9/2/17	Waived by IND
9/3/17	Signed by CLE
12/13/17	Waived by CLE
12/15/17	Signed by CLE to practice squad
1/15/18	Signed by KC
9/1/18	Waived by KC
9/2/18	Signed by LAC
10/6/18	Waived by LAC
11/6/18	Signed by PHI
11/20/18	Waived by PHI
11/21/18	Signed by LAC
8/31/19	Waived by LAC
9/10/19	Signed by WAS
9/24/19	Waived by WAS
10/17/19	Signed by LAC
11/30/19	Waived by LAC
12/11/19	Signed by NO
12/16/19	Waived by NO
8/26/20	Signed by PHI
9/4/20	Waived by PHI
9/9/20	Signed by PHI to practice squad
12/26/20	Signed by PHI to active roster
1/4/21	Signed 1-year contract extention



# RODNEY MCLEOD 23 | S



Height: 5-10 Weight: 195 DOB: June 23, 1990 (Age 30) (pronounced muh-CLOUD)

NFL Experience: 9th Year (5th with Eagles) Draft: UDFA-12 by STL Acquired: FA-LAR-16

College: Virginia Hometown (HS): Hyattsville, MD (DeMatha Catholic)

Super Bowl Champion: LII

							CAREE	R ST	ATIST	cs								
					TACKLES					PASS D	EFENSE				FUMBLES	S	DEF S	NAPS
Year	Team	GP/S	Total	Solo	Asst	TFL	Sacks	Int	Yds	Lg	TD	PD	QPH	FF	FR	Yds	No	Pct
2012	St. Louis	16/0	0	0	0	0	0.0	0	0		0	0	0	0	0	0	4	1%
2013	St. Louis	16/16	87	68	19	2	0.0	2	2	2	0	6	0	2	2	7	1,060	99%
2014	St. Louis	16/16	96	64	32	3	0.0	2	1	1	0	5	0	2	2	9	1,025	99%
2015	St. Louis	16/16	106	73	33	2	0.0	1	4	4	0	5	0	3	1	20	1,153	99%
2016	Philadelphia	16/16	117	78	39	3	1.0	3	5	5	0	10	1	1	0	0	1,014	99%
2017	Philadelphia	14/14	78	52	26	2	0.0	3	54	50	0	11	2	1	1	0	846	82%
2018	Philadelphia	3/3	16	9	7	0	0.0	0	0		0	5	0	0	0	0	162	16%
2019	Philadelphia	16/16	108	71	37	2	1.0	2	30	23	0	10	3	2	0	0	1,032	99%
2020	Philadelphia	13/13	94	59	35	4	0.0	1	0		0	9	1	0	2	57	872	79%
Totals		125/109	702	474	228	18	2.0	14	96	50	0	61	7	11	8	93		
							Р	LAYO	FFS									
2017	Philadelphia	3/3	18	16	2	1	1.0	0	0		0	3	1	0	0	0	206	100%
2018	Philadelphia	0/0						II.	JURED R	ESERVE	(KNEE) (9	7/29/18)			•			
2019	Philadelphia	1/1	4	2	2	0	0.0	0	0		0	0	0	0	0	0	64	100%
Totals	otals 4/4 2			18	4	1	1.0	0	0		0	3	1	0	0	0		
	ADDITIONAL STATISTICS																	
Fumble	e Recovery TD: 2	2 - 11/1/20 v	/s. Dal (5	7 yards), 1	0/25/15	vs. Cle. (2	20 yards)	Special	Teams T	ackles:	32 - 2019	9 (3), 201	7 (4), 20	16 (5), 20	014 (1), 2	013 (3),	2012 (16)	

CA	REER HIG	нѕ
Tackles	17	10/16/16 at Was.
Sacks	1.0	2x, last: 1/13/18 vs. Atl. (Div.)
INTs	1	16x, last: 10/4/20 at SF
PDs	3	3x, last: 9/13/20 at Was.
FFs	1	11x, last: 12/29/19 at NYG
FRs	1	8x, last: 11/1/20 vs. Dal



### **NOTES TO KNOW**

- Is one of two NFL safeties with 10+ INTs (14) and 10+ FFs (11) since 2013, joining **Malcolm Jenkins** (14 INTs, 14 FFs)
- ► Has produced three career seasons with 100+ tackles along with three seasons with 10+ PDs

### **2020 SEASON - EAGLES**

During the 4th quarter vs. Dal. (11/1/20), Rodney McLeod's 53-yard fumble recovery TD (forced by T.J. Edwards) was the longest fumble recovery TD by an Eagle since Walter Thurmond on 1/13/16 at NYG (83 yards).

### **2019 SEASON - EAGLES**

- Ranked 2nd on the Eagles defense with 108 tackles (71 solo), marking his third career 100+ tackle season. Also registered 10 PDs, 2 INTs, 2 FFs and 1.0 sack
- Produced a team-high-tying 8 tackles (6 solo), 1.0 sack, 1 INT, 1 PD and 1 FF vs. Sea. (11/24/19)

# **2018 SEASON - EAGLES**

Led the Eagles with 10 tackles and tied a career high with 3 PDs in the season-opening win vs. Atl. (9/6/18)

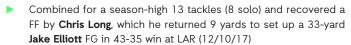
### **2017 SEASON - EAGLES**

- ► Tallied the 4th-most tackles (78) on the Eagles defense and recorded 11 PDs, 3 INTs, 2 FRs and 1 FF in the regular season
- Sacked Falcons QB Matt Ryan for a 10-yard loss in the third quarter of the 15-10 win vs. Atl. (1/13/18) in the Divisional Round. Became the first Eagles safety to record a sack in a playoff game since Brian Dawkins on 1/4/09 at Minnesota

# RODNEY MCLEOD 23 | S (Continued)



	202	20 (	GAME	-BY	GAN	AE S	TAT	ISTI	cs	(PH	I)	
Date	Орр		GP/S	Tot	Solo	Sk	Int	PD	FF	FR	Snaps	Pct
Sep 13	at Was	L	1/1	8	6	0.0	0	3	0	0	70	100%
Sep 20	LAR	L	1/1	5	4	0.0	0	0	0	0	69	100%
Sep 27	Cin	Т	1/1	10	8	0.0	0	0	0	0	72	100%
Oct 4	at SF	W	1/1	13	9	0.0	1	1	0	0	73	100%
Oct 11	at Pit	L	1/1	7	5	0.0	0	1	0	0	75	100%
Oct 18	Bal	L	1/1	8	5	0.0	0	0	0	0	73	100%
Oct 22	NYG	W	1/1	9	4	0.0	0	0	0	1	60	100%
Nov 1	Dal	W	1/1	3	1	0.0	0	2	0	1	79	100%
Nov 15	at NYG	L	1/1	7	4	0.0	0	0	0	0	71	100%
Nov 22	at Cle	L	1/1	8	5	0.0	0	-1	0	0	67	100%
Nov 30	Sea	L	1/1	8	2	0.0	0	0	0	0	67	100%
Dec 6	at GB	L	1/1	6	5	0.0	0	0	0	0	61	100%
Dec 13	NO	W	1/1	2	1	0.0	0	-1	0	0	35	55%
Dec 20	at Ari	L					RESEI	RVE/II	NJURE	D		
Dec 27	at Dal	at Dal L RESERVE/INJURED										
Jan 3 Was L RESERVE/INJURED												
Totals			13/13	94	59	0.0	1	9	0	2	872	79%



- Picked off Cowboys QB Dak Prescott in the 37-9 win at Dal. (11/19/17). Became the first Eagle to post an INT in 3+ straight games since Malcolm Jenkins from 9/15/14-9/28/14 (also 3)
- Intercepted Broncos QB **Brock Osweiler** in the third quarter and returned it a career-long 50 yards to set up an Eagles TD drive in the 51-23 win vs. Den. (11/5/17)

# 2016 SEASON - EAGLES

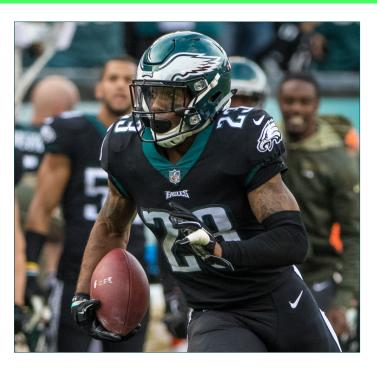
- Led the team with a career-high 117 tackles and also totaled 10 PDs, a career-high 3 PDs, 1.0 sack and 1 FF
- Made a game-changing INT in the first quarter when he picked off Vikings QB Sam Bradford in the end zone in the win vs. Min. (10/23/16). Also recorded a strip-sack of Bradford
- Set a single-game career high when he collected 17 tackles (12 solo) at Was. (10/16/16)

#### 2015 SEASON - RAMS

- Posted his first-career 100+ tackle campaign (106). Added a career-high 3 FFs and a fumble recovery TD with 5 PDs and 1 INT
- ➤ Totaled 12 tackles (6 solo) at Bal. (11/22/15). Forced a fumble in the first quarter when he stripped Ravens WR **Jeremy Butler** on third down and picked off QB **Joe Flacco** in the second quarter
- Scored the first TD of his career when he picked up a loose ball vs. Cle. (10/25/15) and returned it 20 yards for a score

### 2014 SEASON - RAMS

- Registered 5 PDs, 2 INTs, 2 FFs and 2 FRs
- Picked off QB Colt McCoy in the first quarter of a 24-0 win at Was. (12/7/14) and forced a fumble of RB Silas Redd in the fourth quarter



### 2013 SEASON - RAMS

- Voted a special teams captain by his teammates and earned the starting job at free safety
- Notched the first INT of his career when he picked off Titans QB

  Jake Locker late in the fourth guarter vs. Ten. (11/3/13)
- Forced a fumble on a kickoff return at Hou. (10/13/13) that was recovered and returned for a TD by Rams LB Darren Bates

### 2012 SEASON - RAMS

- Made the opening-day roster as an undrafted rookie. Produced a career-high and team-leading 16 special teams tackles
- Caught a 21-yard pass from Rams P Johnny Hekker on a fake punt in the second quarter at SF (11/11/12)

### **COLLEGE HIGHLIGHTS**

- Appeared in 43 games (31 starts) during his four-year career at Virginia and totaled 190 tackles (116 solo), including 10 TFL, 11 PDs, 6 INTs, 3 FFs and 1 FR
- ► Earned honorable mention All-ACC honors as a senior in 2011 after setting career highs with 7 PDs and 4 INTs. Tied a single-game school record with 3 INTs in a win at Maryland (11/5/11)
- Earned a starting job as a sophomore in 2009, opening all 11 games that he played while finishing 4th on the defense with a career-high 62 tackles (42 solo), 2 PDs, 2 FF and 1 FR

### **TRANSACTIONS**

2012 Signed by StL as undrafted free agent
4/20/15 Re-signed by StL
3/9/16 Agreed to terms with PHI on 5-year contract
9/29/18 Placed on Injured Reserve (knee)
1/31/19 Agreed to terms with PHI on re-worked contract
3/17/20 Agreed to terms with PHI on 2-year contract
12/16/20 Placed on Injured Reserve



# JALEN MILLS 21 | S



Height: 6-0 Weight: 191 DOB: April 6, 1994 (Age 26)

NFL Experience: 5th Year (5th with Eagles) Draft: D7a-16 (233rd overall) by PHI

College: LSU Hometown (HS): DeSoto, TX (DeSoto)

Super Bowl Champion: LII



CAREER HIGHS								
Tackles	14	9/20/20 vs. LAR						
Sacks	1.5	9/27/20 vs. Cin.						
INTs	1	5x, last: 10/22/20 vs. NYG.						
PDs	4	9/23/18 vs. Ind.						
FFs	1	10/18/20 vs. Bal						
FRs								



#### **2020 SEASON - EAGLES**

- Posted 1.5 sacks of Bengals QB Joe Burrow vs. Cin. (9/27/20), marking his first career QB takedowns. Also finished the game with 5 solo tackles, 2 TFLs and 3 QB pressures and hits
- Produced a career-high 14 tackles vs. LAR (9/20/20)

### 2019 SEASON - EAGLES

- ▶ Returned from the Reserve/PUP List (foot) and recorded 50 tackles (39 solo), 10 PDs and 1 INT in 9 regular-season games
- Intercepted Cowboys QB Dak Prescott in his season debut at Dal. (10/20/19)

### **2018 SEASON - EAGLES**

- Totaled 50 tackles (40 solo) and 14 PDs before being placed on Injured Reserve (foot). Despite missing 8 games, finished with the 2nd-most PDs on the Eagles defense
- Recorded 5 solo tackles and a career-high 4 PDs in the 20-16 win vs. Ind. (9/23/18)

### **2017 SEASON - EAGLES**

- Finished the regular season tied for the team lead with 22 PDs, ranked 2nd with 86 tackles (68 solo) and tied for 2nd with 3 INTs all career highs
- As Philadelphia held a 15-10 lead with just over a minute remaining in the Divisional Playoff vs. Atl. (1/13/18), blanketed Falcons WR Julio Jones on fourth-and-goal and forced an incompletion in the corner of the end zone to seal the 15-10 victory
- Named NFC Defensive Player of the Week after posting a 37yard INT-TD against 49ers QB C.J. Beathard in the 33-10 win vs. SF (10/29/17). Marked his first career TD. Became the first Eagle to win the award since 2007
- ▶ Recorded his first career INT in the season-opening, 30-17 win at Was. (9/10/17). With the Eagles clinging to a 2-point lead and Washington threatening to score in the fourth quarter, picked off a **Kirk Cousins** pass on the goal line



	2020 GAME-BY-GAME STATISTICS (PHI)											
Date	Орр		GP/S	Tot	Solo	Sk	Int	PD	FF	FR	Snaps	Pct
Sep 13	at Was	L	1/1	8	4	0.0	0	0	0	0	64	91%
Sep 20	LAR	L	1/1	14	9	0.0	0	0	0	0	69	100%
Sep 27	Cin	Т	1/1	5	5	1.5	0	0	0	0	71	99%
Oct 4	at SF	W	1/1	9	5	0.0	0	0	0	0	73	100%
Oct 11	at Pit	L	1/1	10	7	0.0	0	0	0	0	73	97%
Oct 18	Bal	L	1/1	5	3	0.0	0	0	1	0	62	85%
Oct 22	NYG	W	1/1	5	4	0.0	-1	-1	0	0	59	98%
Nov 1	Dal	W	1/1	7	4	0.0	0	0	0	0	79	100%
Nov 15	at NYG	L	1/1	6	5	0.0	0	0	0	0	69	97%
Nov 22	at Cle	L	1/1	6	6	0.0	0	0	0	0	64	96%
Nov 30	Sea	L	1/1	8	7	0.0	0	0	0	0	67	100%
Dec 6	at GB	L	1/1	6	4	0.0	0	0	0	0	61	100%
Dec 13	NO	W	1/1	3	2	0.0	0	0	0	0	63	100%
Dec 20	at Ari	L	1/1	6	4	0.0	0	1	0	0	68	100%
Dec 27	at Dal	L	1/1	7	5	0.0	0	0	0	0	70	100%
Jan 3	Was	L		RESERVE/COVID-19								
Totals			15/15	105	74	1.5	1	2	1	0	1,012	92%



### **2016 SEASON - EAGLES**

Finished his rookie campaign tied for 4th on the Eagles defense with 10 PDs and ranked 5th with 67 tackles (55 solo)

# **COLLEGE HIGHLIGHTS**

- Played in 7 games as a senior in 2015 after breaking his ankle in the preseason. Was a first-team All-America selection by CBS Sports after finishing with 30 tackles, 1.0 sack and 3 PDs
- As a junior in 2014, started 12 games at safety and one at nickel-back and tallied 62 tackles, 1 INT and 5 PDs
- Picked up 67 tackles, 3.0 sacks and 3 INTs (tied for the team lead) over 13 starts as a sophomore in 2013
- ▶ Earned 2012 Freshman First-Team All-America honors after starting all 13 games at CB and finishing 4th on the team with 57 total tackles, while adding 2 INTs and 5 PDs

2016	Drafted by PHI in 7th round (233rd overall)
	Signed 4-year contract
12/8/18	Placed on Injured Reserve (foot)
7/25/19	Placed on Active/PUP List (foot)
8/31/19	Placed on Reserve/PUP List (foot)
10/15/19	Activated to a 21-day practice window
10/19/19	Activated from Reserve/PUP to Perform List
3/17/20	Agreed to terms with PHI on 1-year contract
12/31/20	Placed on Reserve/Covid-19 list



# SUA OPETA 78 G



Height: 6-4 Weight: 305 DOB: Aug. 15, 1996 (Age 24) (pronounced SUE-uh OH-pet-uh)
NFL Experience: 1st Year (1st with Eagles) Draft: UDFA-19 by PHI
College: Weber State Hometown (HS): Stansbury Park, UT (Stansbury)

CAREER STATISTICS									
	STARTS OFF SNAPS								
Year	Team	GP/S	LG	RG	No	Pct			
2019	Philadelphia	0/0	0	0	0	0%			
2020	Philadelphia	8/2	2	0	170	15%			
Totals		8/2	2	0					
	PLAYOFFS								
2019	Philadelphia	0/0	0	0	0	0%			
Totals 0/0 0 0				0					



### **COLLEGE HIGHLIGHTS**

- Finished his career at Weber State playing in 50 games over four years, including every contest in each of his final three seasons on the offensive line. A two-time All-America and two-time first-team All-Big Sky honoree
- As a senior in 2018, was voted a consensus All-American as well as first-team All-Big Sky after starting all 13 games and serving as a team captain. Part of a Wildcat team that won 10 games and a league title and earned a No. 2 playoff seed
- Started all 14 games as a junior in 2017 as part of Weber State's historic season that included a Big Sky title, a school-record 11 wins and 2 wins in the FCS playoffs. Earned All-America and All-Big Sky accolades
- As a sophomore in 2016, started all 12 games on the offensive line after moving from the defnsive side of the ball in spring practice. Named honorable mention all-conference

2019	Signed by PHI as undrafted free agent
8/31/19	Waived by PHI
9/1/19	Signed by PHI to practice squad
12/3/19	Signed by PHI from practice squad to active roster
9/5/20	Waived by PHI
9/6/20	Signed by PHI to practice squad
9/12/20	Elevated by PHI from practice squad to active roster
	for Week 1 at Washington
9/15/20	Signed by PHI from practice squad to active roster
11/28/20	Placed on Reserve/Injured



Team

Atlanta

Philadelphia

Philadelphia

Philadelphia

Atlanta

Philadelphia

Philadelphia

Receptions

**Receiving Yards** 

**Receiving Long** 

**Receiving TDs** 

2016

2018

2019

2020

Totals

2016

2018

2019

Totals

# JOSHUA PERKINS 81 | TE

TD

72

95

132

11

17

Lg

26t

30 0

24

INJURED RESERVE (8/26/20)

30 2

--- | -- | 0

INJURED RESERVE (KNEE) (11/16/18)

**CAREER STATISTICS** 

Vde

42

67

87

196

0

0

**ADDITIONAL STATISTICS** 

**CAREER HIGHS** 

5

57

30

1

**PLAYOFFS** 

Rec

3

5

0

GP/S

8/1

9/1

5/0

0/0

22/2

3/0

0/0

1/0

4/0

Special Teams Tackles: 5 - 2018 (3), 2016 (2)

RECEIVING

Avg

14.0

13.4

97

11.5



Height: 6-3 Weight: 223 DOB: Aug. 5, 1993 (Age 27) NFL Experience: 3rd Year (2nd with Eagles) Draft: UDFA-16 by ATL Acquired: FA-18 College: Washington Hometown (HS): Cerritos, CA (Gahr)

2020	SEASON	- EAGLES

# **OFF SNAPS** Pct 7% 9%

11%

---

6%

25%

---

#### **2019 SEASON - EAGLES**

- Played a career-high 132 offensive snaps (11%) and totaled 9 catches for 87 yards (9.7 avg.) and 1 TD
- Caught a 24-yard TD from Carson Wentz in the division-clinching win at NYG (12/29/19)

### **2018 SEASON - EAGLES**

- Finished the regular season with 5 catches for 67 yards (13.4 avg.)
- Caught 4 passes for a career-high 57 yards at TB (9/16/18), including a career-long 30-yard catch from Nick Foles in the fourth quarter

### 2016 SEASON - FALCONS

- Totaled 3 catches for 42 yards (14.0 avg.) and 1 TD in the regular season. Also saw action in each of the Falcons' 3 playoff games, including Super Bowl LI vs. NE (2/5/17)
- Caught his first career TD on a 26-yard pass from Falcons QB Matt **Ryan** at Car. (12/24/16)

#### **COLLEGE HIGHLIGHTS**

- Totaled 66 receptions for 911 yards (13.8 avg.) and 9 TDs in 27 career games at Washington
- Played in all 13 games (8 starts) as a senior in 2015, earning honorable mention All-Pac-12 accolades

# 2020 GAME-BY-GAME STATISTICS (PHI)

12/9/19 vs NYG

9/16/18 at TB

9/16/18 at TB

12/24/16 at Car.

	2020 GAME-DI-GAME STATISTICS (PHI)											
					RE	CEIVIN	G		SN	APS		
Date	Орр		GP/S	Rec	Yds	Avg	Lg	TD	No	Pct		
Sep 13	at Was	L				INJUR	ED RES	ERVE				
Sep 20	LAR	L				INJUR	ED RES	ERVE				
Sep 27	Cin	Т				INJUR	ED RES	ERVE				
Oct 4	at SF	W				INJUR	ED RES	ERVE				
Oct 11	at Pit	L				INJUR	ED RES	ERVE				
Oct 18	Bal	L				INJUR	ED RES	ERVE				
Oct 22	NYG	W				INJUR	ED RES	ERVE				
Nov 1	Dal	W				INJUR	ED RES	ERVE				
Nov 15	at NYG	L				INJUR	ED RES	ERVE				
Nov 22	at Cle	L				INJUR	ED RES	ERVE				
Nov 30	Sea	L				INJUR	ED RES	ERVE				
Dec 6	at GB	L				INJUR	ED RES	ERVE				
Dec 13	NO	W				INJUR	ED RES	ERVE				
Dec 20	at Ari	L			INJURED RESERVE							
Dec 27	at Dal	L			INJURED RESERVE							
Jan 3	Was	L				INJUR	ED RES	ERVE				
Totals			0/0	0	0			0	0	0%		

IKANSAC	IONS
2016	Signed by ATL as undrafted free agent
9/2/17	Waived by ATL
9/3/17	Signed by ATL to practice squad
10/11/17	Released by ATL from practice squad
1/15/18	Signed by PHI to reserve/future contract
11/16/18	Placed on Injured Reserve (knee)
8/31/19	Waived by PHI
9/1/19	Signed by PHI to practice squad
11/30/19	Signed by PHI from practice squad to active roster
8/26/20	Placed on Injured Reserve





# JASON PETERS 71 G/T



Height: 6-4 Weight: 328 DOB: Jan. 22, 1982 (Age 38)

NFL Experience: 17th Year (12th with Eagles) Draft: UDFA-04 by BUF Acquired: T-BUF-09

College: Arkansas Hometown (HS): Queen City, TX (Queen City)

All-Pro: 6 (2007-08, '10-11, '13-14) Pro Bowl: 9 (2008-12, '14-17) Super Bowl Champion: LII

_

		CARE	ER ST	ATIST	rics			
				STA	RTS		OFF S	SNAPS
Year	Team	GP/S	LT	RG	RT	TE	No	Pct
2004	Buffalo	5/1	0	0	0	1	N/A	N/A
2005	Buffalo	16/10	0	0	9	1	N/A	N/A
2006	Buffalo	16/16	9	0	7	0	N/A	N/A
2007	Buffalo	15/15	15	0	0	0	N/A	N/A
2008	Buffalo	13/13	13	0	0	0	N/A	N/A
2009	Philadelphia	15/15	15	0	0	0	N/A	N/A
2010	Philadelphia	13/13	13	0	0	0	N/A	N/A
2011	Philadelphia	14/14	14	0	0	0	N/A	N/A
2012	Philadelphia	0/0	F	PLACED (	ON IR (AC	CHILLES)	(8/27/12	2)
2013	Philadelphia	16/16	16	0	0	0	1018	92%
2014	Philadelphia	16/16	16	0	0	0	1146	97%
2015	Philadelphia	14/14	14	0	0	0	760	66%
2016	Philadelphia	16/16	16	0	0	0	1100	97%
2017	Philadelphia	7/7	7	0	0	0	422	37%
2018	Philadelphia	16/16	16	0	0	0	868	79%
2019	Philadelphia	13/13	13	0	0	0	884	75%
2020	Philadelphia	8/8	6	2	0	0	507	45%
Totals		213/203	183	2	16	2		
		i	PLAY	OFFS				
2009	Philadelphia	1/1	1	0	0	0	N/A	N/A
2010	Philadelphia	1/1	1	0	0	0	N/A	N/A
2013	Philadelphia	1/1	1	0	0	0	58	100%
2018	Philadelphia	2/2	2	0	0	0	105	88%
2019	Philadelphia	1/1	1	0	0	0	69	100%
Totals	ı	6/6	6	0	0	0		



#### **CAREER HIGHLIGHTS**

- With his 9th Pro Bowl selection and 7th as an Eagle in 2016, Peters has garnered the second-most Pro Bowl nods in team history behind Chuck Bednarik (eight)
- ► Earned Associated Press All-Pro honors following the 2007, '08, '10, '11, '13 and '14 campaigns. Was named to the first team in 2011 and 2013
- ▶ Joined Frank "Bucko" Kilroy (1953-55) as the only two offensive linemen in franchise history to earn a Pro Bowl berth in three consecutive years
- ► Since Peters' first **Pro Bowl** selection in 2007, only **Joe Thomas** (10) has been selected to as many Pro Bowls as an OL
- ► Has 2 career TDs: blocked a punt and recovered it in the end zone (12/19/04 at Cin.) and caught J.P. Losman's first career TD pass (9/11/05 vs. Hou.)
- In 2014, was named a second-team AP All-Pro and garnered All-NFC honors from the Pro Football Writers of America
- ▶ Was part of an Eagles offensive line in 2013 that blocked for the NFL's leading rusher, **LeSean McCoy**, who finished with a franchise-best 1,607 rushing yards. Also helped the Eagles set a team record with 6,676 total yards and record the second-most points in franchise history (442)

### **COLLEGE HIGHLIGHTS**

- Left Arkansas after his junior season. Played in 36 games and caught 28 passes for 300 yards and 4 TDs as a tight end
- ▶ In 2003, earned All-SEC second team honors after starting every game at TE and ranking third on the team with 21 receptions for 218 yards and four TDs
- Played in 13 games (12 starts) as a tight end in 2002
- ▶ In 2001, played in 10 games (three starts). He began the season as a reserve defensive end and tackle, moving to tight end for the Auburn contest
- Redshirted in 2000, spending the season as a scout team defensive lineman

2004	Signed by BUF as undrafted free agent
9/1/04	Waived by BUF
9/7/04	Signed by BUF to practice squad
11/13/04	Signed by BUF from practice squad to active roster
7/14/06	Signed by BUF to 5-year contract extension
4/17/09	Traded from BUF to PHI for a 1st-round draft pick
	in 2009, a 4th-round pick in 2009 and a 6th-round
	pick in 2010 Signed by PHI to 6-year contract
8/27/12	Placed on Reserve/Non-Football Injury List (Achilles)
2/26/14	Signed by PHI to a 5-year contract
6/14/17	Signed by PHI to 1-year contract extension
10/25/17	Placed on Injured Reserve (knee)
3/11/19	Signed by PHI to 1-year contract extension
7/14/20	Agreed to terms with PHI on 1-year contract
9/10/20	Signed by PHI to restructured contract for 2020 season
10/3/20	Placed on Reserve/Injured
12/12/20	Placed on Reserve/Injured



# ROSS PIERSCHBACHER 66 OL



Height: 6-4 Weight: 315 DOB: June 5, 1995 (Age 25) (pronounced PEERSH-baker)

NFL Experience: 2nd Year (1st with Eagles) Draft: D5-19 (153rd overall) by WAS Acquired: PS-WAS-20 College: Alabama Hometown (HS): Cedar Falls, IA, (Cedar Falls)



CAREER STATISTICS								
STARTS OFF SNAPS								
Year	Team	GP/S	С	No	Pct			
2019	Washington	5/0	0	0	0%			
2020	Philadelphia	3/0	0	0	0%			
Totals		8/0	0					



### **CAREER HIGHLIGHTS**



### **COLLEGE HIGHLIGHTS**

- Played collegiately at Alabama from 2015-18, started a total of 57 career games at left guard and center and holds the Alabama record for most career starts by a position player. A member of two national championship teams during his college career (8 starts).
- During his senior season in 2018, he earned second team All-American honors by the Associated Press, All-SEC first team by the Associated Press and was named a finalist for the Rimington Trophy, award given annually to the nation's top center.
- During his junior campaign, started all 13 games in which he played as a guard. Helped to anchor an offensive line that ranked second in the SEC and 13th nationally in rushing with 250.6 yards per game while also ranking second in the SEC and 15th nationally in scoring offense (37.1 ppg). Awarded first team All-SEC honors by the Associated Press in 2017.
- Started in all 15 games as a sophomore in 2016, earning a second team All-SEC selection by the Associated Press.
- Started in all 15 games at left guard as a redshirt freshman in 2015, earning a selection to the SEC All-Freshman team.

### **TRANSACTIONS**

**2019** Drafted by WAS in 5th round (153rd overall)

Signed 4-year contract

9/5/20 Waived by WAS

9/6/20 Signed by WAS to practice squad12/14/20 Signed by PHI from WAS practice squad



# MATT PRYOR 69 G/T



Height: 6-7 Weight: 332 DOB: Dec. 16, 1994 (Age 25)

NFL Experience: 3rd Year (3rd with Eagles) Draft: D6-18 (206th overall) by PHI

College: TCU Hometown (HS): Lakewood, CA (Lakewood)

		CARE	ER ST	TATIST	ıcs			
				STA	RTS		OFF S	NAPS
Year	Team	GP/S	LT	LG	RG	RT	No	Pct
2018	Philadelphia	0/0	0	0	0	0	0	0%
2019	Philadelphia	12/0	0	0	0	0	79	7%
2020	Philadelphia	15/10	- 1	0	6	3	773	69%
Totals		27/10	- 1	0	6	3		
			PLAYO	OFFS				
2018	Philadelphia	0/0	0	0	0	0	0	0%
2019	Philadelphia	1/1	0	0	1	0	69	100%
Totals		1/1	0	0	1	0		

### **CAREER HIGHLIGHTS**

Played in 12 regular-season games in 2019 and made his first career start at RG in place of an injured Brandon Brooks during the Wild Card game vs. Sea. (1/5/19)

### **COLLEGE HIGHLIGHTS**

- Started in 31 games (23 at guard) during his time with the Horned Frogs, including an Alamo Bowl victory over Stanford
- ► Earned second-team All-Big 12 accolades at guard as a senior, when he helped TCU rank 17th in the nation in total TDs (62)
- Blocked for QB Kenny Hill, who threw for 3,152 yards and rushed for 325 yards in 2017. Helped Hill achieve the 2nd-best completion percentage in the Big 12

### **TRANSACTIONS**

2018 Drafted by PHI in 6th round (206th overall)

Signed 4-year contract

10/16/20 Placed on the Reserve/COVID-19 list 10/22/20 Activated from Reserve/COVID-19 list





# JALEN REAGOR 18 WR



Height: 5-11 Weight: 197 DOB: Jan. 2, 1999 (Age 21) (pronounced RAY-gur)
NFL Experience: Rookie (1st with Eagles) Draft: D1-20 (21st overall) by PHI
College: TCU Hometown (HS): Waxahachie, TX (Waxahachie)

		CARE	ER S	TATI	STICS	5			
				RE	CEIVIN	G		OFF S	NAPS
Year	Team	GP/S	GP/S Rec Yds			Lg	TD	No	Pct
2020	2020 Philadelphia		31	396	12.8	55	1	510	45%
Totals		11/11	31	396	12.8	55	1		

### **ADDITIONAL STATISTICS**

**Fumbles/Lost:** 2/0 - 2020 (2/0) **Punt Returns:** 4-94 -1- 2020 (4-94-1)

Rushing: 4-26 - 2020 (4-26)

CA	REER HIG	нѕ											
Receptions	Receptions         5         12/20/20 at. Ari												
Receiving Yards	55	9/13/20 at Was.											
Receiving Long	55	9/13/20 at Was.											
Receiving TDs	1	11/1/20 vs. Dal											

	2020	GA	ME-B\	-GA	ME S	TATIS	TICS	(PH	II)					
					RE	CEIVIN	G		SN	APS				
Date	Орр		GP/S	Rec	Yds	Avg	Lg	TD	No	Pct				
Sep 13	at Was	L	1/1	- 1	55	55.0	55	0	40	59%				
Sep 20	LAR	L	1/1	4	41	10.3	16	0	60	85%				
Sep 27	Cin	Т				INACT	IVE (TH	IUMB)						
Oct 4	at SF	W				INJUR	ED RES	ERVE						
Oct 11	at Pit	L		INJURED RESERVE										
Oct 18	Bal	L				INJUR	ED RES	ERVE						
Oct 22	NYG	W				INJUR	ED RES	ERVE						
Nov 1	Dal	W	1/1	3	16	5.3	8	1	46	73%				
Nov 15	at NYG	L	1/1	4	47	11.8	16	0	59	88%				
Nov 22	at Cle	L	1/1	4	52	13.0	18	0	63	93%				
Nov 30	Sea	L	1/1	3	11	3.7	8	0	43	61%				
Dec 6	at GB	L	1/1	- 1	34	34.0	34	0	44	71%				
Dec 13	NO	W	1/1	2	46	23.0	39	0	47	68%				
Dec 20	at Ari	L	1/1	5	49	9.8	23	0	46	55%				
Dec 27	at Dal	L	1/1	3	30	10.0	15	0	43	59%				
Jan 3	Was	L	1/1	- 1	15	15.0	15	0	19	29%				
Totals			11/11	31	396	12.8	55	1	510	45%				

#### **2020 SEASON - EAGLES**

- Scored his first career punt return TD for 73-yards at GB (12/6/20), which now ranks as the 3rd highest punt return TD by an Eagles' rookie behind Damaris Johnson 98-yard return (12/2/12 at Dal.) and Ernie Steele (10/25/42 at Chi.)
- Caught his first career TD (2-yard) pass from QB Carson Wentz, after DE Brandon Graham forced a strip sack on Cowboys QB Ben DiNucci vs. Dal. (11/1/20).
- Caught a 55-yard pass from QB Carson Wentz to erase a thirdand-22 in the first quarter of the season opener at Was. (9/13/20). Marked the longest reception by an Eagles rookie since WR Mack Hollins hauled in a 64-yard TD on 10/23/17 vs. Washington

#### **COLLEGE HIGHLIGHTS**

- A standout WR and PR at TCU (2017-19) who recorded 148 catches for 2,248 yards (15.2 avg.) and 22 TDs while returning 23 punts for 409 yards (17.8 avg.) and 2 TDs in 39 games
- Finished his career with the 2nd-most receiving TDs, 6th-most receiving yards and 7th-most receptions in school history. Is the Horned Frogs' all-time leader in punt return average
- Named a Sports Illustrated All-American as an all-purpose player and earned All-Big 12 honors as a junior in 2019. Led TCU in receptions (43), yards (611) and TDs (5) and finsihed as one of two FBS players with multiple punt return TDs. Ranked 2nd in the nation with a school-record 20.8 punt return average
- ▶ Received All-Big 12 recognition following his sophomore year in 2018, when he led the team and ranked 2nd in TCU single-season history with career highs in receptions (72), receiving yards (1,061) and receiving TDs (9 5th-most in program history). Led the Big 12 in percentage of his team's receptions at 30.1% (72 of 239), which was the highest mark by a Horned Frog in 18 seasons. Also set a TCU record with TD receptions in 7 straight games

### **TRANSACTIONS**

2020 Drafted by PHI in 1st round (21st overall)

Signed 4-year contract

9/30/20 Placed on Reserve/Injured





# HASSAN RIDGEWAY 98 DT



Height: 6-3 Weight: 305 DOB: Nov. 2, 1994 (Age 25)

NFL Experience: 5th Year (2nd with Eagles) Draft: D4-16 (116th overall) by IND Acquired: T-IND-19

College: Texas Hometown (HS): Mansfield, TX (Mansfield)



						(	CAREE	R ST	ATIS1	ics									
					TACKLES					PASS D	EFENSE				FUMBLES	5	DEF S	DEF SNAPS	
Year	Team	GP/S	Total	Solo	Asst	TFL	Sacks	Int	Yds	Lg	TD	PD	QPH	FF	FR	Yds	No	Pct	
2016	Indianapolis	16/5	21	8	13	2	1.5	0	0		0	1	13	0	0	0	442	41%	
2017	Indianapolis	13/1	14	5	9	3	3.0	0	0		0	0	9	0	0	0	177	16%	
2018	Indianapolis	5/0	6	5	1	1	0.0	0	0		0	0	0	0	0	0	65	6%	
2019	Philadelphia	7/5	10	7	3	6	2.0	0	0		0	0	9	0	0	0	252	24%	
2020	Philadelphia	7/0	11	8	3	1	1.0	0	0		0	0	2	0	0	0	137	12%	
Totals		48/11	62	33	29	13	7.5	0	0		0	1	33	0	0	0			
							P	LAYC	FFS										
2018	Indianapolis	2/0	3	1	2	1	0.5	0	0		0	0	3	0	0	0	39	25%	
2019	Philadelphia	0/0						INJ	IURED RE	SERVE (A	ANKLE) (1	0/23/19	))						
Totals		2/0	3	1	2	1	0.5	0	0		0	0	3	0	0	0			
						AD	DITIO	NAL	STAT	ETIC	e								

#### **ADDITIONAL STATISTICS**

Blocked PAT: 2 - 9/20/20 vs. LAR (Rams K Samuel Sloman), 12/24/16 at Oak. (Raiders K Sebastian Janikowski)

CA	REER HIG	нѕ
Tackles	5	12/11/16 vs. Hou.
Sacks	1.0	7x, last: 10/4/20 at SF
INTs		
PDs	1	10/2/16 at Jax.
FFs		
FRs		



### **2020 SEASON - EAGLES**

Blocked a PAT attempt by Rams K **Samuel Sloman** in the fourth quarter vs. LAR (9/20/20) (second career blocked PAT)

#### **2019 SEASON - EAGLES**

- Posted 10 tackles (7 solo), 6 TFLs and 2.0 sacks in 252 defensive snaps (24%) before being placed on Injured Reserve (ankle)
- Sacked Cowboys QB Dak Prescott in the third quarter at Dal. (10/20/19)
- Recorded his first sack as an Eagle when he brought down Jets QB Luke Falk in the fourth quarter of the team's 10.0-sack performance (tied for 2nd-most in franchise history) in the 31-6 win vs. NYJ (10/6/19)

# **2018 SEASON - COLTS**

- Saw action in 5 regular-season games and 2 postseason games and totaled a combined 9 tackles (6 solo) with 0.5 sacks
- ▶ In his first career playoff game, registered 2 tackles and 0.5 sacks in the AFC Wild Card contest at Hou. (1/5/19)

### **2017 SEASON - COLTS**

➤ Totaled 14 tackles (5 solo), including 3 TFLs, and a career-high 3.0 sacks in his second season with the Colts

### **2016 SEASON - COLTS**

Competed in all 16 games (5 starts) during his rookie year and posted a career-high 23 tackles (9 solo) with 2 TFLs, 1.5 sacks, 1 PD and 1 blocked extra-point attempt

# HASSAN RIDGEWAY 98 DT (Continued)



	202	20 (	GAME	-BY	-GAN	AE S	TAT	ISTI	cs	(PH	I)	
Date	Орр		GP/S	Tot	Solo	Sk	Int	PD	FF	FR	Snaps	Pct
Sep 13	at Was	L	1/0	4	3	0.0	0	0	0	0	30	43%
Sep 20	LAR	L	1/0	2	2	0.0	0	0	0	0	23	33%
Sep 27	Cin	Т	1/0	0	0	0.0	0	0	0	0	15	21%
Oct 4	at SF	W	1/0	1	0	1.0	0	0	0	0	23	32%
Oct 11	at Pit	L	1/0	2	1	0.0	0	0	0	0	24	32%
Oct 18	Bal	L	1/0	1	1	0.0	0	0	0	0	15	21%
Oct 22	NYG	W	1/0	1	1	0.0	0	0	0	0	7	12%
Nov 1	Dal	W					RESEI	RVE/II	NJURE	D		
Nov 15	at NYG	L					RESEI	RVE/II	NJURE	D		
Nov 22	at Cle	L					RESEI	RVE/II	NJURE	D		
Nov 30	Sea	L					RESEI	RVE/II	NJURE	D		
Dec 6	at GB	L					RESEI	RVE/II	NJURE	D		
Dec 13	NO	W					RESEI	RVE/II	NJURE	D		
Dec 20	at Ari	L		RESERVE/INJURED								
Dec 27	at Dal	L					RESEI	RVE/II	NJURE	D		
Jan 3	Was	L		RESERVE/INJURED								
Totals			7/0	11	8	1.0	0	0	0	0	137	12%

### **COLLEGE HIGHLIGHTS**

- A two-year starter at the University of Texas who played in 36 career games (18 starts). Recorded 92 tackles (58 solo), 9.5 sacks, 2 FRs (1 returned for a TD) and 1 PD
- Named All-Big 12 honorable mention and First Team All-Big 12 by ESPN.com as a senior in 2015. Appeared in 11 games (8 starts) and posted 36 tackles (24 solo), 6.5 TFLs, 3.5 sacks and 2 FRs
- As a junior in 2014, played in 13 games (10 starts) and totaled 43 tackles (27 solo) and ranked 2nd on the Longhorns defense in sacks (6.0) and 4th in TFLs (11)
- Saw action in 12 contests as a sophomore reserve in 2013, notching 13 tackles (7 solo) and 1 PD

2016	Drafted by IND in 4th round (116th overall)
	Signed 4-year contract
4/26/19	Acquired by PHI from IND in exchange for a 2019 7th-
	round draft choice
10/23/19	Placed on Injured Reserve (ankle)
3/16/20	Agreed to terms with PHI on 1-year contract
10/26/20	Placed on Injured Reserve (biceps)



# DUKE RILEY 50 LB



Height: 6-1 Weight: 224 DOB: Aug. 9, 1994 (Age 26)

NFL Experience: 4th Year (2nd with Eagles) Draft: D3-17 (75th overall) by ATL Acquired: T-ATL-19

College: LSU Hometown (HS): River Ridge, LA (John Curtis Christian)

							CARE	ER ST.	ATIST	ICS								
					TACKLES					PASS D	EFENSE				FUMBLE	S	DEF S	SNAPS
Year	Team	GP/S	Total	Solo	Asst	TFL	Sacks	Int	Yds	Lg	TD	PD	QPH	FF	FR	Yds	No	Pct
2017	Atlanta	12/6	24	12	12	0	0.0	0	0		0	0	0	0	0	0	224	21%
2018	Atlanta	16/10	57	36	21	2	0.0	0	0		0	2	1	0	0	0	407	37%
2019	Atlanta	4/0	0	0	0	0	0.0	0	0		0	0	0	0	0	0	1	1%
	Philadelphia	12/0	5	4	1	0	0.0	0	0		0	0	0	0	0	0	29	3%
	Totals	16/0	5	4	1	0	0.0	0	0		0	0	0	0	0	0		
2020	Philadelphia	13/8	45	33	12	2	0.5	1	7	7	0	1	0	1	0	0	568	52%
Totals		57/24	129	85	46	4	0.5	1	7	7	0	3	1	1	0	0		
							P	LAYC	FFS									
2017	Atlanta	2/0	2	2	0	0	0.0	0	0		0	0	0	0	0	0	22	16%
2019	Philadelphia	1/0	0	0	0	0	0.0	0	0		0	0	0	0	0	0	6	9%
Totals	•	3/0	2	2	0	0	0.0	0	0		0	0	0	0	0	0		
						A	DDITIO	NAL	STATIS	STICS								

Special Teams Tackles: 30 - 2020 (11), 2019 (10), 2018 (3), 2017 (6) Postseason Special Teams Tackles: 2 - 2019 (1), 2017 (1) Special Teams FRs: 1 - 11/3/19 vs. Chi.

CA	REER HIG	нѕ
Tackles	13	9/23/18 vs. NO
Sacks	0.5	9/13/20 at Was.
INTs	1	12/13/20 vs. NO
PDs	1	3x, last: 12/13/20 vs. NO
FFs	1	10/11/20 at Pit.
FRs		



#### **2020 SEASON - EAGLES**

Recorded his first career INT against QB Taysom Hill vs NO (12/13/20), which led to a 44-yard field goal by Jake Elliott to give the Eagles a 10-0 in the second quarter.

### 2019 SEASON - FALCONS & EAGLES

- Played the 4th-most snaps (254, 56%) on the Eagles' special teams units, trailing only Nathan Gerry (335, 74%) and T.J. Edwards (334, 74%)
- Ranked 3rd on Philadelphia's roster with a career-high 10 special teams tackles, behind T.J. Edwards (14) and Craig James (12)
- Registered his first career FR when Bears TE Adam Shaheen muffed the kickoff following Jake Elliott's 38-yard FG in the fourth quarter of the 22-14 win vs. Chi. (11/3/19)

### **2018 SEASON - FALCONS**

- Finished the season with a career-high 57 tackles (36 solo) along with 2 TFLs and 2 PDs. Also added 3 special teams tackles
- Notched a career-high 13 tackles (9 solo) vs. NO (9/23/18)

### **2017 SEASON - FALCONS**

Totaled 24 tackles (12 solo) on defense and 6 tackles on special teams as a rookie

### **COLLEGE HIGHLIGHTS**

- ▶ Played in 50 games during his four-year career at LSU and finished with 144 tackles, 10 TFLs, 1.5 sacks, 1 INT and 2 FRs
- ▶ Voted LSU's Most Valuable Player as a senior in 2016. Finished the season with a team-high 93 tackles, 9 TFLs and 1.5 sacks
- Was a standout on special teams as a junior in 2015 and also produced 24 tackles on defense

# DUKE RILEY 50 LB (Continued)



	202	20 (	GAME	-BY-	GAN	AE S	TAT	ISTI	cs	(PH	I)	
Date	Орр		GP/S	Tot	Solo	Sk	Int	PD	FF	FR	Snaps	Pct
Sep 13	at Was	L	1/0	4	4	0.5	0	0	0	0	57	81%
Sep 20	LAR	L	1/0	0	0	0.0	0	0	0	0	49	71%
Sep 27	Cin	Т	1/1	0	0	0.0	0	0	0	0	7	10%
Oct 4	at SF	W	1/1	6	3	0.0	0	0	0	0	47	64%
Oct 11	at Pit	L	1/1	11	7	0.0	0	0	1	0	56	75%
Oct 18	Bal	L					II	NACTI	VE			
Oct 22	NYG	W	1/0	2	1	0.0	0	0	0	0	34	57%
Nov 1	Dal	W	1/1	5	3	0.0	0	0	0	0	55	70%
Nov 15	at NYG	L	1/1	3	3	0.0	0	0	0	0	51	72%
Nov 22	at Cle	L	1/1	1	0	0.0	0	0	0	0	46	69%
Nov 30	Sea	L	1/1	5	5	0.0	0	0	0	0	31	46%
Dec 6	at GB	L	1/0	1	1	0.0	0	0	0	0	31	51%
Dec 13	NO	W	1/1	6	6	0.0	1	1	0	0	57	90%
Dec 20	at Ari	L	1/0	1	0	0.0	0	0	0	0	47	69%
Dec 27	at Dal	L					II	NACTI	VE			
Jan 3	Was	L					RESEI	RVE/II	NJURE	D		
Totals			13/8	45	33	0.5	1	1	1	0	568	52%



# **TRANSACTIONS**

2017 Drafted by ATL in 3rd round (75th overall)

Signed 4-year contract

9/30/19 Acquired by PHI from ATL along with a 2020 6th-round

draft choice in exchange for S Johnathan Cyprien and

a 2020 7th-round draft choice



# ELIJAH RILEY 48 DB



Height: 5-11 Weight: 214 DOB: June. 12, 1998 (Age 22)

NFL Experience: Rookie (1st with Eagles) Draft: UDFA-20 by PHI

College: Army Hometown (HS): Selden, NY (Newfield)

	CAREER STATISTICS																	
			PASS DEFENSE							FUMBLES	DEF S	SNAPS						
Year	Team	GP/S	Total	Solo	Asst	TFL	Sacks	Int	Yds	Lg	TD	PD	QPH	FF	FR	Yds	No	Pct
2020	Philadelphia	4/0	0	0	0	0	0.0	0	0		0	0	0	0	0	0	4	1%
Totals		4/0	0	0	0	0	0.0	0	0		0	0	0	0	0	0		

CA	CAREER HIGHS									
Tackles										
Sacks										
INTs										
PDs										
FFs										
FRs										

	202	20 (	GAME	-BY	-GAN	AE S	TAT	ISTI	cs	(PH	I)	
Date	Орр		GP/S	Tot	Solo	Sk	Int	PD	FF	FR	Snaps	Pct
Sep 13	at Was	L				EAG	LES P	RACT	ICE S	QUAE	)	
Sep 20	LAR	L			EAGLES PRACTICE SQUAD							
Sep 27	Cin	Т		EAGLES PRACTICE SQUAD								
Oct 4	at SF	W		EAGLES PRACTICE SQUAD								
Oct 11	at Pit	L	1/0	0	0	0.0	0	0	0	0	0	0%
Oct 18	Bal	L	1/0	0	0	0.0	0	0	0	0	2	3%
Oct 22	NYG	W				EAG	LES F	RACT	ICE S	QUAD	)	
Nov 1	Dal	W				EAG	LES F	RACT	ICE S	QUAD	)	
Nov 15	at NYG	L				EAG	LES F	RACT	ICE S	QUAD	)	
Nov 22	at Cle	L				EAG	LES F	RACT	ICE S	QUAD	)	
Nov 30	Sea	L				EAG	LES F	RACT	ICE S	QUAD	)	
Dec 6	at GB	L				EAG	LES F	RACT	ICE S	QUAD	)	
Dec 13	NO	W				EAG	LES P	RACT	ICE S	QUAD	)	
Dec 20	at Ari	L	1/0	0	0	0.0	0	0	0	0	2	3%
Dec 27	at Dal	L	1/0	0	0	0.0	0	0	0	0	0	0%
Jan 3	Was											
Totals	Totals 4/				0	0.0	0	0	0	0	4	1%

### **2020 SEASON - EAGLES**



# **COLLEGE HIGHLIGHTS**

- Appeared in 44 games during his four-year career at Army West Point and recorded 201 tackles (142 solo), 17.5 TFLs, 6.5 sacks, 7 INTs, 28 PDs, 3 FFs, 2 FRs and 2 TDs
- ► His 79 tackles as a senior ranked third on the team and his 8 TFLs and 4.0 sacks were team bests.
- ► Earned All-Independent first team (Phil Steele) honors as a senior and All-Independent second-team honors (Phil Steele) as a hunior in 2018

### **TRANSACTIONS**

2020 Signed by PHI as undrafted free agent

9/3/20 Waived by PHI

9/6/20 Signed by PHI to practice squad12/16/20 Signed by PHI to active roster



# NICKELL ROBEY-COLEMAN 31 CB



Height: 5-8 Weight: 180 DOB: Jan. 17, 1992 (Age 28) (pronounced nick-ELL)

NFL Experience: 8th Year (1st with Eagles) Draft: UDFA-13 by BUF Acquired: FA-LAR-20

College: USC Hometown (HS): Frostproof, FL (Frostproof)

							CARE	ER ST	ATIST	ıcs								
					TACKLES					PASS D	EFENSE				FUMBLE	S	DEF S	SNAPS
Year	Team	GP/S	Total	Solo	Asst	TFL	Sacks	Int	Yds	Lg	TD	PD	QPH	FF	FR	Yds	No	Pct
2013	Buffalo	16/2	39	30	9	8	3.0	1	19	19t	1	10	22	- 1	1	0	609	53%
2014	Buffalo	16/7	48	38	10	3	1.0	0	0		0	7	7	0	2	2	641	59%
2015	Buffalo	16/3	46	39	7	0	1.0	0	0		0	4	6	0	0	0	672	62%
2016	Buffalo	16/3	35	32	3	2	0.0	2	44	41t	1	7	0	1	1	36t	572	53%
2017	L.A. Rams	15/4	49	39	10	3	0.0	2	56	31	0	9	0	1	1	0	656	61%
2018	L.A. Rams	16/1	37	25	12	3	0.0	1	0	0	0	4	0	0	0	0	556	55%
2019	L.A. Rams	16/3	35	31	4	3	0.0	0	0		0	7	0	2	0	12	708	64%
2020	Philadelphia	15/6	49	39	10	1	0.0	0	0		0	2	0	1	1	0	612	56%
Totals		126/29	338	273	65	23	5.0	6	119	41	2	50	35	6	6	36t		
							P	LAYO	FFS									
2017	L.A. Rams	1/0	3	3	0	0	0.0	0	0		0	1	0	0	0	0	22	30%
2018	L.A. Rams	3/1	5	4	1	0	0.0	0	0		0	3	0	0	0	0	118	60%
Totals		4/1	8	7	1	0	0.0	0	0		0	4	0	0	0	0		

ADDITIONAL STATISTICS

INT-TDs: 2 - 10/9/16 at LAR (41 yards - QB Case Keenum); 10/23/13 at Mia. (19 yards - QB Ryan Tannehill) Fumble Recovery TDs: 1 - 9/15/16 vs. NYJ (36 yards)

Special Teams Tackles: 15 - 2018 (2), 2017 (3), 2016 (5), 2015 (2), 2014 (3)

CAREER HIGHS										
Tackles	10	12/20/20 at Ari.								
Sacks	2	12/22/13 vs. Mia.								
INTs	2	10/9/16 at LAR								
PDs	3	2x, last: 12/10/17 vs. Phi								
FFs	1	5x, last: 12/20/20 at Ari								
FRs	1	5x, last: 12/20/20 at Ari								



### **2020 SEASON - EAGLES**

During the first half at Ari. (12/20/20), he forced a fumble on Cardinals QB Kyler Murray setting up an Eagles scoring drive. Finished the game with a career-high 10 total tackles, 1 FF and 1 FR.

### 2019 SEASON - RAMS

- Finished the regular season with 35 tackles (31 solo), 7 PDs and 2 FFs after seeing action in a career-high 708 defensive snaps (64%)
- ► His 7 PDs ranked 4th on the Rams defense, behind Cory Littleton (9), Taylor Rapp (8) and Troy Hill (8)

### 2018 SEASON - RAMS

- Registered 37 tackles (25 solo) with 4 PDs and 1 INT
- Recorded 2 tackles and 1 PD vs. NE (2/3/19) in Super Bowl LIII
- Earned his first career playoff start in the NFC Championship win at NO (1/20/19), tallying 2 PDs

### 2017 SEASON - RAMS

- Posted a career-high 49 tackles, 9 PDs, 2 INTs, 1 FF and 1 FR
- Tied a career high with 7 solo tackles and 3 PDs vs. Phi. (12/10/17)

### 2016 SEASON - BILLS

- Totaled 35 tackles (32 solo), 7 PDs, 2 INTs, 1 FF and 1 FR (returned for TD) in his final year with the Bills
- Named AFC Defensive Player of the Week after recording a career-high 2 INTs, including a 41-yard INT-TD, in the win vs. LAR (10/9/16)
- ▶ Recovered a fumble for a 36-yard TD vs. NYJ (9/15/16)

### 2015 SEASON - BILLS

Posted 46 tackles (39 solo), 4 PDs and 1.0 sack

# NICKELL ROBEY-COLEMAN 31 | CB (Continued)



	202	20 (	GAME	-BY	GAN	AE S	TAT	ISTI	cs	(PH	I)	
Date	Орр		GP/S	Tot	Solo	Sk	Int	PD	FF	FR	Snaps	Pct
Sep 13	at Was	L	1/0	2	2	0.0	0	0	0	0	41	59%
Sep 20	LAR	L	1/0	3	2	0.0	0	0	0	0	41	59%
Sep 27	Cin	Т	1/0	1	1	0.0	0	1	0	0	26	36%
Oct 4	at SF	W	1/0	3	2	0.0	0	0	0	0	30	41%
Oct 11	at Pit	L	1/1	4	3	0.0	0	0	0	0	32	43%
Oct 18	Bal	L	1/0	3	2	0.0	0	0	0	0	62	85%
Oct 22	NYG	W	1/1	2	2	0.0	0	0	0	0	59	98%
Nov 1	Dal	W	1/0	5	4	0.0	0	0	0	0	35	44%
Nov 15	at NYG	L	1/0	2	2	0.0	0	1	0	0	17	24%
Nov 22	at Cle	L	1/0	1	0	0.0	0	0	0	0	25	37%
Nov 30	Sea	L	1/0	3	3	0.0	0	0	0	0	41	61%
Dec 6	at GB	L	1/1	3	2	0.0	0	0	0	0	40	66%
Dec 13	NO	W	1/1	5	4	0.0	0	0	0	0	55	87%
Dec 20	at Ari	L	1/1	10	8	0.0	0	0	1	1	67	99%
Dec 27	at Dal	L	1/1	2	2	0.0	0	0	0	0	69	99%
Jan 3	Was	L			RESERVE/COVID-19							
Totals		15/6	49	39	0.0	0	2	1	1	612	56%	



- Tallied 48 tackles (38 solo), 7 PDs, 2 FRs and 1.0 sack
- Led the Bills defense with a career-high 7 tackles in a win at NYJ (10/26/14)

### 2013 SEASON - BILLS

- Played in all 16 games as a rookie, recording 39 tackles (30 solo), a career-high 10 PDs and 3.0 sacks
- Picked off Dolphins QB Ryan Tannehill for his first career INT in the win at Mia. (10/20/13), returning it 19 yards for a TD. Also recorded a career-high 3 PDs
- Made his first career sack after taking down Jaguars QB Chad Henne in his first career start at Jax. (12/15/13)



#### **COLLEGE HIGHLIGHTS**

- Finished his career at USC with 163 tackles, 7 INTs and 2 TDs
- Started all 13 games as a junior in 2012 and tallied 52 tackles (36 solo), 1 INT and 1 blocked kick
- Named first-team All-Pac-12 as a sophomore in 2011 after producing 5.5 TFLs, 2.0 sacks and 2 INTs, including 1 TD
- As a freshman in 2010, notched 48 tackles, a team-high 4 INTs, including 1 TD, and 1 FF in 13 games (all starts)

2013	Signed by BUF as an undrafted free agent
3/6/17	Released by BUF
4/7/17	Signed by LAR
3/15/18	Re-signed by LAR to a 3-year contract
3/25/20	Agreed to terms with PHI on 1-year contract
1/3/21	Placed on Reserve/Covid-19 list



# RICHARD RODGERS 85 | TE



Height: 6-4 Weight: 257 DOB: Jan. 22, 1992 (Age 28)

NFL Experience: 6th Year (2nd with Eagles) Draft: D3-14 (98th overall) by GB Acquired: FA-20

College: California Hometown (HS): Shrewsbury, MA (St. John's)


		CARE	ER S	TATI	STICS	5			
				RE	OFF SNAPS				
Year	Team	GP/S	Rec	Yds	Avg	Lg	TD	No	Pct
2014	Green Bay	16/5	20	225	11.3	43	2	480	46%
2015	Green Bay	16/12	58	510	8.8	61t	8	799	70%
2016	Green Bay	16/6	30	271	9.0	22	2	604	56%
2017	Green Bay	15/1	12	160	13.3	36	1	305	29%
2018	Philadelphia	7/0	1	7	7.0	7	0	42	4%
2019	Philadelphia	1/0	0	0			0	5	1%
2020	Philadelphia	13/4	24	345	14.4	33t	2	273	24%
Totals		84/28	145	1,518	10.5	61t	15		
			PLAY	OFFS	;				
2014	Green Bay	2/0	5	48	9.6	13t	1	50	36%
2015	Green Bay	2/2	7	56	8.0	15	0	124	84%
2016	Green Bay	3/0	1	34	34.0	34t	1	67	33%
2018	Philadelphia	2/0	0	0			0	3	3%
2019	Philadelphia	1/0	0	0			0	3	4%
Totals		13	138	10.6	34t	2			

### **ADDITIONAL STATISTICS**

**Rushing:** 1 for 11 yards on 9/13/15 at Chicago **ST Tackles:** 3 - 2020 (3)

FRs: 2 - 2015 (1), 2014 (1) Miscallenous FRs: 2 - 2015 (1), 2014 (1)

CAREER HIGHS									
Receptions	8	12/3/15 at Det.							
Receiving Yards	146	12/3/15 at Det.							
Receiving Long	61t	12/3/15 at Det.							
Receiving TDs	2	11/8/15 at Car.							



#### **CAREER HIGHLIGHTS**

- In 2015, ranked 5th among NFL TEs with a career-high 8 TDs (tied for 5th-most by a TE in Packers history)
- Set a single-game, regular-season record for receiving yards by a Packers TE (146) at Det. (12/3/15), highlighted by his game-winning 61-yard TD on a Hail Mary pass from **Aaron Rodgers** on the final play. The Hail Mary was the 2nd-longest come-from-behind, game-ending TD from scrimmage in the fourth quarter in NFL history, behind Lions QB **Earl Morrall**'s 65-yard TD pass to TE **Jim Gibbons** on 12/4/60

#### **2020 SEASON - EAGLES**

Caught a 19-yard TD pass from QB Carson Wentz against Cle (11/22/20) in the 3rd quarter to tie the game at 7-7. His first receiving TD since week 15 in 2017 with the Packers.

### **2018 SEASON - EAGLES**

Saw action in 7 games primarily on special teams after missing the first 9 games of the regular season due to a knee injury

### **2017 SEASON - PACKERS**

- Caught 12 passes for 160 yards (13.3 avg.) and 1 TD
- Posted a season-high 4 receptions for a season-best 77 yards (19.3 avg.) and 1 TD at Car. (12/17/17). His 19.3 yards per reception were a career high. Became the first Green Bay TE with 75+ yards in a game on 4-or-fewer receptions since **Jermichael Finley** on 10/13/13 at Baltimore

### 2016 SEASON - PACKERS

Produced 30 catches for 271 yards and 2 TDs in the regular season and added a 34-yard receiving TD in the playoffs

### **2015 SEASON - PACKERS**

- Ranked 5th among NFL TEs with a career-high 8 TDs (tied for 5th-most by a TE in Packers history), trailing only Tyler Eifert (13), Rob Gronkowski (11), Jordan Reed (11) and Gary Barnidge (9)
- Became just the fourth TE in team history to record 55+ receptions (58) in a single season, joining Paul Coffman, Jermichael Finley and Jackie Harris
- Was one of only four NFL TEs in 2015 with 55+ receptions (58), 500+ receiving yards (510) and 8+ receiving TDs (8), joining Rob Gronkowski, Jordan Reed and Gary Barnidge
- Registered postseason career highs in receptions (7) and receiving yards (56) during the Packers' playoff run
- Set a single-game, regular-season record for receiving yards by a Packers TE (146) at Det. (12/3/15), highlighted by his game-winning 61-yard TD on a Hail Mary pass from **Aaron Rodgers** on the final play. The Hail Mary was the 2nd-longest come-from-behind, game-ending TD from scrimmage in the fourth quarter in NFL history, behind Lions QB **Earl Morrall**'s 65-yard TD pass to TE **Jim Gibbons** on 12/4/60

#### 2014 SEASON - PACKERS

- Played in all 16 games as a rookie and totaled 20 catches for 225 yards and 2 TDs. Became the first Packers rookie TE to play in all 16 games since **Bubba Franks** in 2000
- Posted 5 receptions for 48 yards and 1 TD in the playoffs

# RICHARD RODGERS 85 | TE (Continued)



	2020	GA	ME-B\	/-GA	ME S	TATIS	TICS	(PH	II)	
					RE	SNAPS				
Date	Орр		GP/S	Rec	Yds	Avg	Lg	TD	No	Pct
Sep 13	at Was	L	1/0	0	0			0	2	3%
Sep 20	LAR	L	1/0	0	0			0	0	0%
Sep 27	Cin	Т	1/0	2	15	7.5	12	0	33	36%
Oct 4	at SF	W	1/1	3	35	11.7	23	0	22	35%
Oct 11	at Pit	L	1/0	- 1	18	18.0	18	0	19	32%
Oct 18	Bal	L	1/0	3	31	10.3	16	0	43	60%
Oct 22	NYG	W	1/1	6	85	14.2	30	0	69	85%
Nov 1	Dal	W	1/0	0	0			0	16	25%
Nov 15	at NYG	L	1/0	4	60	15.0	22	0	21	31%
Nov 22	at Cle	L	1/1	2	48	24.0	29	1	22	32%
Nov 30	Sea	L	1/1	3	53	17.7	33t	1	22	31%
Dec 6	at GB	L	1/0	0	0			0	3	5%
Dec 13	NO	W	1/0	0	0			0	1	1%
Dec 20	at Ari	L	1/0	0	0			0	0	0%
Dec 27	at Dal	L				11	NACTIV	E		
Jan 3	Was	L				11	NACTIV	E		
Totals		14/4	24	345	14.4	33t	2	273	24%	


### **COLLEGE HIGHLIGHTS**

Appeared in 35 games (11 starts) during his three seasons at California and finished with 59 receptions for 896 yards (15.2 avg.) and 2 TDs. Played tight end for his first two seasons before moving to inside receiver as a junior in 2013

2014	Drafted by GB in 3rd round (98th overall)
	Signed 4-year contract
4/4/18	Agreed to terms with PHI on 1-year contract
9/4/18	Placed on Injured Reserve (knee)
11/16/18	Activated from Injured Reserve (knee)
3/28/19	Signed by PHI to 2-year contract
8/30/19	Placed on Injured Reserve
8/30/19	Placed on Injured Reserve
9/11/19	Released off Injured Reserve with injury settlement
12/24/19	Signed by PHI
3/30/20	Signed by WAS
9/5/20	Released by WAS
9/8/20	Signed by PHI



# MILES SANDERS 26 RB



NFL Experience: 2nd Year (2nd with Eagles) Draft: D2a-19 (53rd overall) by PHI

College: Penn State Hometown (HS): Pittsburgh, PA (Woodland Hills)



						CARE	ER STA	TISTIC	S						
					RUSHING					RECEIVING	;			OFF S	SNAPS
Year	Team	GP/S	Att	Yds	Avg	Lg	TD	Rec	Yds	Avg	Lg	TD	TYS	No	Pct
2019	Philadelphia	16/11	179	818	4.6	65t	3	50	509	10.2	45	3	1327	626	53%
2020	Philadelphia	12/11	164	867	5.3	82t	6	28	197	7.0	28	0	1,064	602	53%
Totals		28/22	343	1,685	4.9	82t	9	78	706	9.1	45	3	2,391		
							PLAYO	FFS							
2019	Philadelphia	1/1	14	69	4.9	18	0	3	8	2.7	7	0	77	49	71%
Totals 1/1			14	69	4.9	18	0	3	8	2.7	7	0	77		

### **ADDITIONAL STATISTICS**

Fumbles/Lost: 3/2 - 2020 (1/1), 2019 (2/1) Kickoff Returns: 14-314 - 2019 (14-314)

CA	REER HIG	нѕ
Rush Attempts	20	2x, last: 9/20/20 vs. LAR
Rushing Yards	122	12/15/19 at Was.
Rushing Long	82t	12/13/20 vs. NO
Rushing TDs	2	2x, last 12/13/20 vs. NO.
Receptions	6	12/15/19 at Was.
Receiving Yards	86	10/13/19 at Min.
Receiving Long	45	10/13/19 at Min.
Receiving TDs	1	3x, last: 12/15/19 at Was
Scrimmage Yards	172	12/15/19 at Was.
Offensive TDs	2	2x, last: 12/13/20 vs. NO.
Kickoff Returns	3	9/22/19 vs. Det.
Kickoff Return Yards	77	9/26/19 at GB
Kickoff Return Long	67	9/26/19 at GB
All-Purpose Yards	180	9/22/19 vs. Det.



#### **CAREER HIGHLIGHTS**

- Named to the 2019 PFWA **All-Rookie** Team after leading his class with franchise rookie records in all-purpose yards (1,641) and scrimmage yards (1,327). Surpassed **LeSean McCoy** in 2009 (637) for the most rushing yards (818) in Eagles rookie history
- In 2020, became the first player in Eagles history to record multiple 70+ yard rushing TDs in a single season (82 yards on 12/13/20 vs. New Orleans; 74 yards on 10/11/20 at Pittsburgh). Also became the first NFL RB with 3 rushing plays of 70+ yards in the same season since 2012, when Jamaal Charles, Chris Johnson and Adrian Peterson each accomplished the feat

### **NOTES TO KNOW**

- Ranked 3rd among RBs in the NFL with 5.3 rushing yards per attempt, behind Aaron Jones (5.6) and Nick Chubb (5.4). (min. 150 attempts)
- His 5.5 scrimmage yards per touch ranks 4th-most among NFL players, behind Alvin Kamara (6.3), Aaron Jones (5.9) and Nick Chubb (5.8). (min 150 touches)

### **2020 SEASON - EAGLES**

- Totaled 115 yards and a career-high-tying 2 TDs on 14 carries (8.2 avg.) in the win vs. NO (12/13/20). Logged a career-long 82-yard rushing TD, marking the 4th-longest rushing play in Eagles history (longest since **Brian Mitchell's** 85-yard TD on 10/1/00 vs. Atlanta). Teamed up with **Jalen Hurts** (106) as the first Eagles QB-RB duo to each rush for 100+ yards in the same game since **Donovan McNabb** (107) and **Duce Staley** (126) on 10/28/02 vs. N.Y. Giants
- ▶ Before leaving the game with an injury vs. Bal (10/18/20), Sanders rushed for his 2nd career 100-yard game which included a 74-yard run. With Sanders recording back to back games with 70+yard runs, he becomes just the third Eagles player since 1994 to have a 70-yard rush in a game joining Brian Mitchell (2000) and Hershel Walker (1994).
- Rushed for a career-high 2 TDs at Pit. (10/11/20). Tied the game, 7-7, in the first quarter with a career-long 74-yard rushing score, which tied for the 7th-longest rushing play in Eagles history and was the longest since **Brian Mitchell**'s 85-yard TD on 10/1/00 vs. Atlanta. Also knotted the score at 14-14 in the second quarter with a 1-yard TD, becoming the first Eagle with 2 rushing TDs in the first half of a game since **Bryce Brown** on 12/2/12 at Dallas

# MILES SANDERS 26 | RB (Continued)



					2020 (	SAME-B	Y-GAM	E STAT	STICS	(PHIILA	DELPH	IA)				
						RUSHING					RECEIVING		SN	APS		
Date	Орр		GP/S	Att	Yds	Avg	Lg	TD	Rec	Yds	Avg	Lg	TD	TYS	No	Pct
Sep 13	at Was	L							INACT	IVE (HAMS	TRING)					
Sep 20	LAR	L	1/1	20	95	4.8	15	1	3	36	12.0	22	0	131	55	77%
Sep 27	Cin	Т	1/1	18	95	5.3	19	0	4	12	3.0	7	0	107	71	78%
Oct 4	at SF	W	1/1	13	46	3.5	9	0	2	30	15.0	28	0	76	48	77%
Oct 11	at Pit	L	1/1	11	80	7.3	74t	2	2	19	9.5	11	0	99	50	85%
Oct 18	Bal	L	1/1	9	118	13.1	74	0	1	-6	-6.0	-6.0	0	112	29	40%
Oct 22	NYG	W			INACTIVE (KNEE)											
Nov 1	Dal	W							INA	ACTIVE (KN	EE)					
Nov 15	at NYG	L	1/1	15	85	5.7	14	0	2	10	5.0	9	0	95	48	72%
Nov 22	at Cle	L	1/1	16	66	4.1	11	0	3	15	5.0	9	0	81	41	60%
Nov 30	Sea	L	1/1	6	15	2.5	8	0	2	7	3.5	5	0	22	43	61%
Dec 6	at GB	L	1/1	10	31	3.1	8	0	0	0			0	31	35	56%
Dec 13	NO	W	1/1	14	115	8.2	82t	2	4	21	5.3	9	0	136	56	81%
Dec 20	at Ari	L	1/1	17	64	3.8	10	0	1	26	26.0	26	0	90	69	83%
Dec 27	at Dal	L	1/0	15	57	3.8	7	1	4	27	6.8	9	0	84	57	78%
Jan 3	Was	L			INACTIVE											
Totals			12/11	164	867	5.3	82t	6	28	197	7.0	28	0	1,064	602	53%

#### **2019 SEASON - EAGLES**

- Named to the PFWA **All-Rookie** Team after leading his class with franchise rookie records in all-purpose yards (1,641) and scrimmage yards (1,327). Surpassed **LeSean McCoy** in 2009 (637) for the most rushing yards (818) in Eagles rookie history
- Became the seventh rookie in NFL history to record 800+ rushing yards and 500+ receiving yards, joining Saquon Barkley (2018), Edgerrin James (1999), Marshall Faulk (1994), Billy Sims (1980), Gale Sayers (1965) and Abner Haynes (1960)
- Since 2007, only three NFL rookies have posted 1,300+ scrimmage yards and 300+ return yards: Sanders (2019), Alvin Kamara (2017) and Adrian Peterson (2007)
- Ranked 3rd among NFL RBs in scrimmage yards per touch (5.8), trailing only Austin Ekeler (6.9) and Christian McCaffrey (5.9) in that category (min. 200 touches). Also tied Ekeler and McCaffrey for the 4th-most plays of 20+ yards (13) among NFL RBs, behind Nick Chubb (15), Saquon Barkley (14) and Dalvin Cook (14)
- Only six NFL RBs produced 650+ scrimmage yards and 4+ TDs from Weeks 11-17: Saquon Barkley, Ezekiel Elliott, Derrick Henry, Christian McCaffrey, Joe Mixon and Sanders
- Registered 150+ scrimmage yards in back-to-back games on 12/15/19 at Washington (172) and 12/22/19 vs. Dallas (156). His 172 scrimmage yards against Washington marked the highest single-game total of his career, which included a career-high 122 rushing yards along with 1 rushing TD and 1 receiving TD

### **COLLEGE HIGHLIGHTS**

- Rushed 276 times for 1,649 yards (6.0 avg.) and 12 TDs in 38 career games at Penn State. Added 32 catches for 192 yards and 1 TD. Finished as the 45th player in program history to rush for 1,000+ yards and ranked 25th all-time with 1,649 rushing yards
- Earned All-Big Ten honors as a junior in 2018 after ranking 2nd in the conference with a career-high 1,274 rushing yards, which are the 5th-most by a Penn State RB since 2000 (11th overall). Rushed for 9 TDs and posted 24 receptions for 139 yards
- Appeared in 12 games (1 start) as a sophomore in 2017, making his first career start vs. Rutgers (11/11/17)

# **TRANSACTIONS**

2019 Drafted by PHI in 2nd round (53rd overall)
Signed 4-year contract





# BOSTON SCOTT 35 RB



Height: 5-6 Weight: 203 DOB: April 27, 1995 (Age 25)

NFL Experience: 2nd Year (2nd with Eagles) Draft: D6b-18 (201st overall) by NO Acquired: PS-NO-18

College: Louisiana Tech Hometown (HS): Zachary, LA (Zachary)



						CARE	ER STA	TISTIC	s						
RUSHING RECEIVING													OFF S	NAPS	
Year	Team	GP/S	Att	Yds	Avg	Lg	TD	Rec	Yds	Avg	Lg	TD	TYS	No	Pct
2018	Philadelphia	2/0	0	0			0	0	0			0	0	0	0%
2019	Philadelphia	11/2	61	245	4.0	25	5	24	204	8.5	39	0	449	187	16%
2020	Philadelphia	16/4	80	374	4.7	56t	1	25	212	8.5	18t	1	586	483	43%
Totals		29/6	141	619	4.4	56t	6	49	416	8.5	39	1	1,035		
							PLAYO	FFS							
2018	Philadelphia	2/0	0	0			0	0	0			0	0	3	3%
2019	Philadelphia	1/0	6	25	4.2	15	0	3	23	7.7	21	0	48	21	30%
Totals		3/0	6	25	4.2	15	0	3	23	7.7	21	0	48		

### **ADDITIONAL STATISTICS**

Fumbles/Lost: 4/1 -2020 (2/0) 2019 (2/1) Special Teams Fumbles/Lost: 2/0 - 2019 (2/0)

Kickoff Returns: 42-915 - 2020 (28-590), 2019 (10-229), 2018 (4-96) Postseason Kickoff Returns: 4-78 - 2019 (1-24), 2018 (3-54) Punt Returns: 6-43 - 2019 (6-43)

CA	CAREER HIGHS									
Rush Attempts	19	12/29/19 at NYG								
Rushing Yards	70	11/1/20 vs. Dal								
Rushing Long	56	11/15/20 at NYG								
Rushing TDs	3	12/29/19 at NYG								
Receptions	7	12/15/19 at Was.								
Receiving Yards	84	12/29/19 at NYG								
Receiving Long	39	12/29/19 at NYG								
Receiving TDs										
Scrimmage Yards	138	12/29/19 at NYG								
Offensive TDs	3	12/29/19 vs. NYG								
Kickoff Returns	5	12/20/20 at. Ari								
Kickoff Return Yards	116	12/6/20 at GB								
Kickoff Return Long	46	12/6/20 at GB								
Punt Returns	2	2x, last: 11/17/19 vs. NE								
Punt Return Yards	16	10/13/19 at Min.								
Punt Return Long	13	10/13/19 at Min.								
All-Purpose Yards	156	12/9/19 vs. NYG								



### **CAREER HIGHLIGHTS**

Earned NFC Offensive Player of the Week honors after posting 138 scrimmage yards and a career-high 3 rushing TDs in the division-clinching win at NYG (12/29/19)

### **2020 SEASON - EAGLES**

- Totaled 63 rushing yards and 1 TD at NYG (11/15/20). Rushed for a 56-yard TD in the third quarter, which marked the longest play from scrimmage of his career. Has recorded 6 TDs (5 rushing, 1 receiving) in 4 career games against the Giants
- Finished the game vs. Dal. (11/1/20) with 70 rushing yards (63 in the first half) on 15 attempts (4.7 avg) which surpassed his previous career high of 59 rushing yards.
- Caught the go-ahead 18-yard touchdown from QB **Carson Wentz** against NYG (10/22/20), to give the Eagles a 22-21 lead with 40 seconds remaining in the game. He finished with a season-high 92 scrimmage yards.

### **2019 SEASON - EAGLES**

- Ranked 2nd on the team in rushing TDs (5), trailing only Jordan Howard (6). Also finished 3rd in all-purpose yards (721), behind Miles Sanders (1,641) and Zach Ertz (916)
- ► Earned NFC Offensive Player of the Week honors after posting career highs in scrimmage yards (138) and rushing TDs (3) in the division-clinching win at NYG (12/29/19)
- Is one of seven players in franchise history to rush for 3 TDs in a single game, joining LeSean McCoy (2010, '11), Charlie Garner (1995), Wilbert Montgomery (1978, '79, '82), Tom Sullivan (1974), Clarence Peaks (1958) and Steve Van Buren (1945, '47, '48)

### **2018 SEASON - EAGLES**

- Saw action primarily as a kick returner in both playoff games.

  Totaled 54 yards on 3 kickoff returns (18.0 avg.)
- Made his NFL debut in the win vs. Hou. (12/23/18). Returned 4 kickoffs for 96 yards (24.0 avg.), including a 35-yard return

# BOSTON SCOTT 35 | RB (Continued)



					2020 (	SAME-B	Y-GAM	E STAT	ISTICS	(PHIILA	DELPH	IA)				
						RUSHING					RECEIVING	;			SN	APS
Date	Орр		GP/S	Att	Yds	Avg	Lg	TD	Rec	Yds	Avg	Lg	TD	TYS	No	Pct
Sep 13	at Was	L	1/1	9	35	3.9	13	0	2	19	9.5	12	0	54	38	56%
Sep 20	LAR	L	1/0	4	19	4.8	9	0	3	24	8.0	12	0	43	13	18%
Sep 27	Cin	Т	1/0	3	5	1.7	4	0	0	0			0	5	13	14%
Oct 4	at SF	W	1/0	2	1	0.5	1	0	0	0			0	1	9	15%
Oct 11	at Pit	L	1/0	1	3	3.0	3	0	0	0			0	3	7	12%
Oct 18	Bal	L	1/0	2	4	2.0	5	0	2	5	2.5	4	0	9	35	49%
Oct 22	NYG	W	1/1	12	46	3.8	12	0	3	46	15.3	18t	1	92	56	69%
Nov 1	Dal	W	1/1	15	70	4.7	19	0	2	9	4.5	6	0	79	41	65%
Nov 15	at NYG	L	1/0	3	63	21.0	56t	1	1	11	11.0	11	0	74	18	27%
Nov 22	at Cle	L	1/0	5	24	4.8	9	0	3	26	8.7	14	0	50	27	40%
Nov 30	Sea	L	1/0	2	7	3.5	5	0	5	40	8.0	17	0	47	26	37%
Dec 6	at GB	L	1/0	2	9	4.5	6	0	0	0			0	9	16	26%
Dec 13	NO	W	1/0	3	6	2.0	3	0	1	11	11.0	11	0	17	15	22%
Dec 20	at Ari	L	1/0	0	0			0	1	7	7.0	7	0	7	15	18%
Dec 27	at Dal	L	1/0	2	17	8.5	12	0	0	0			0	17	8	11%
Jan 3	Was	L	1/1	15	65	4.3	20	0	2	14	7.0	9	0	79	46	68%
Totals			16/4	80	374	4.7	56t	1	25	212	8.5	18t	1	586	483	43%



### **COLLEGE HIGHLIGHTS**

- ► Earned All-Conference USA Honorable Mention accolades after rushing for 1,047 yards and 8 TDs and producing 20 receptions for 181 yards and 1 TD as a senior in 2017
- As a junior in 2016, played in all 14 games for the Bulldogs and recorded 70 carries for 515 yards and 6 TDs while adding 11 receptions for 125 yards. Posted a career day in the win over Rice with career highs in rush attempts (15), yards (137) and TDs (3)
- Rushed 34 times for 275 yards while returning 9 kickoffs for 251 yards during his sophomore season in 2015
- Originally joined the team as a walk-on in 2013

### **TRANSACTIONS**

2018 Drafted by NO in 6th round (201st overall)

Signed 4-year contract

**9/5/18** Waived by NO

9/7/18 Signed by NO to practice squad

12/11/18 Signed by PHI from NO practice squad to active roster

8/31/19 Waived by PHI

9/1/19 Signed by PHI to practice squad10/11/19 Signed by PHI to active roster



# ISAAC SEUMALO 73 OL



Height: 6-4 Weight: 303 DOB: Oct. 29, 1993 (Age 26) (pronounced say-uh-MAH-low)
NFL Experience: 5th Year (5th with Eagles) Draft: D3-16 (79th overall) by PHI
College: Oregon State Hometown (HS): Corvallis, OR (Corvallis)

Super Bowl Champion: LII

	CAREER STATISTICS												
	STARTS OFF SNAPS												
Year	Team	GP/S	LG	RG	RT	No	Pct						
2016	Philadelphia	9/4	1	2	1	335	30%						
2017	Philadelphia	14/2	2	0	0	284	25%						
2018	Philadelphia	13/9	9	0	0	548	50%						
2019	Philadelphia	16/16	16	0	0	1,181	99%						
2020	Philadelphia	9/9	9	0	0	587	52%						
Totals		61/40	37	2	1								
			PLAYO	FFS									
2017	Philadelphia	3/0	0	0	0	23	11%						
2018	Philadelphia	2/2	2	0	0	119	100%						
2019	Philadelphia	1/1	1	0	0	69	100%						
Totals		6/3	3	0	0								



#### **CAREER HIGHLIGHTS**

- In 2019, started every game for the first time in his career
- Made 9 starts (all at LG) in 2018 and also started both of the team's playoff contests
- Proved to be a key reserve on the offensive line as a rookie in 2016, seeing action in 9 games and starting 4 contests at three different positions (2 at RG, 1 at LG, 1 at RT)
- Made the first start of his career when he opened at RG vs. GB (11/28/16)

#### COLLEGE HIGHLIGHTS

- Made 37 career starts at Oregon State, opening contests at every position on the offensive line except for left guard
- In 2015, went on to start all 12 games for the Beavers (9 at RG, 3 at LT). Named to the Outland Trophy and Rotary Lombardi Award watch lists and finished the year with All-Pac-12 Honorable Mention and Pac-12 All-Academic First Team honors
- Started 10 games at center and 2 games at RT in 2013, earning Pac-12 All-Conference Second Team honors. Also named to the Capital One Academic All-District team and the Pac-12 All-Academic First Team
- ▶ In 2012, became the first freshman starting center for Oregon State since Roger Levasa in 1978. Was just one of two true freshmen in the country to start their team's season opener at center. Earned All-Pac-12 honorable mention and was named Freshman All-America by Phil Steele and CBSSports.com

## **TRANSACTIONS**

**2016** Drafted by PHI in 3rd round (79th overall)

Signed 4-year contract

**3/4/19** Agreed to terms with PHI on 3-year contract

9/22/20 Placed on Reserve/Injured



# KEVON SEYMOUR 41 | CB



Height: 6-0 Weight: 185 DOB: Nov. 30, 1993 (Age 27) (pronounced KEE-von)

NFL Experience: 4th Year (1st with Eagles) Draft: D6-16 (218th overall) by BUF Acquired: FA-20

College: USC Hometown (HS): Pasadena, CA (John Muir)



							CAREE	R ST	ATISTI	cs								
TACKLES								PASS DEFENSE							FUMBLES	DEF SNAPS		
Year	Team	GP/S	Total	Solo	Asst	TFL	Sacks	Int	Yds	Lg	TD	PD	QPH	FF	FR	Yds	No	Pct
2016	Buffalo	15/3	14	12	2	0	0.0	0	0		0	3	0	0	0	0	284	27%
2017	Carolina	16/2	19	16	3	0	0.0	0	0		0	4	1	0	0	0	318	32%
2020	Philadelphia	2/0	7	5	2	0	0.0	0	0		0	0	0	0	0	0	82	7%
Totals		33/5	40	33	7	0	0.0	0	0		0	7	1	0	0	0		

# **ADDITIONAL STATISTICS**

Special Teams Tackles: 13 - 2020 (1) 2017 (4), 2016 (8)

CAREER HIGHS									
Tackles	5	12/13/20 vs. NO							
Sacks									
INTs									
PDs	1	7x, last 12/17/17 vs. GB							
FFs									
FRs									

	20	20 (	GAME	-BY	GAN	AE S'	TAT	ISTI	cs	(PH	I)	
Date	Орр		GP/S	Tot	Solo	Sk	Int	PD	FF	FR	Snaps	Pct
				NOT	ON N	FL ROS	TER					
NOT ON NFL ROSTER												
	NOT ON NFL ROSTER											
				NOT	ON N	FL ROS	TER					
				NOT	ON N	FL ROS	TER					
				NOT	ON N	FL ROS	TER					
				NOT	ON N	FL ROS	TER					
	NOT ON NFL ROSTER											
				NOT	ON N	FL ROS	TER					
				NOT	ON N	FL ROS	TER					
				NOT	ON N	FL ROS	TER					
Dec 6	at GB	L				EAG	LES P	RACT	ICE S	QUAE	)	
Dec 13	NO	W	1/0	5	4	0.0	0	0	0	0	35	55%
Dec 20	at Ari	L	1/0	2	1	0.0	0	0	0	0	47	69%
Dec 27	at Dal	L					RESE	RVE/II	NJURE	D		
Jan 3	Was	L					RESE	RVE/II	NJURE	D		
Totals			2/0	7	5	0.0	0	0	0	0	82	7%

### **2020 SEASON - EAGLES**

▶ Made his season debut recording 5 total tackles vs. NO (12/13/20)

# **2017 SEASON - PANTHERS**

Registered 19 tackles, 4 pass deflections and 4 special teams tackles in 16 games (2 starts).

### **2016 SEASON - BILLS**

► Tallied 14 defensive tackles with 3 pass deflections and 8 special teams tackles in 15 games (3 starts).

### **COLLEGE HIGHLIGHTS**

Recorded 127 tackles, 3 interceptions, 1 FR, 5 TFLs, 1.0 sack and returned seven kicks in his sophomore season, averaging 13.1 yards per return in 4 seasons at Southern California.

Drafted by BUF in 6th round (218th overall)
Signed 4-year contract
Acquired by CAR from BUF in exchange for an
7th round pick and Kaelin Clay
Placed on Resrve/Injured
Waived by CAR
Signed by PHI to practice squad
Signed by PHI to active roster
Placed on Reserve/Injured



### **ALEX SINGLETON 49 LB**



Height: 6-2 Weight: 240 DOB: Dec. 7, 1993 (Age 26)

NFL Experience: 2nd Year (2nd with Eagles) Draft: UDFA-15 by SEA Acquired: FA-19

College: Montana State Hometown (HS): Thousand Oaks, CA (Thousand Oaks)

							CARE	ER ST	ATIST	cs								
TACKLES							PASS DEFENSE							FUMBLE	DEF SNAPS			
Year Team		GP/S	Total	Solo	Asst	TFL	Sacks	Int	Yds	Lg	TD	PD	QPH	FF	FR	Yds	No	Pct
2019	Philadelphia	10/0	0	0	0	0	0.0	0	0		0	0	0	0	0	0	0	0%
2020	Philadelphia	16/11	119	87	32	5	2.0	1	30	30t	1	1	6	0	2	0	748	68%
Totals		26/11	119	87	32	5	2.0	1	30	30t	1	1	6	0	2	0		
							P	LAYO	FFS									
2019	Philadelphia	1/0	0	0	0	0	0.0	0	0		0	0	0	0	0	0	0	0%
Totals 1/0			0	0	0	0	0.0	0	0		0	0	0	0	0	0		

#### **ADDITIONAL STATISTICS**

Special Teams Tackles: 17 - 2020 (9), 2019 (8)

CA	REER HIG	нѕ
Tackles	14	1/3/21 vs. Was
Sacks	1.0	2x, last 1/3/21vs. Was
INTs	1	10/4/20 at SF
PDs	1	10/4/20 at SF
FFs		
FRs	1	2x, last 12/20/20 at Ari



#### **2020 SEASON - EAGLES**

- Recorded a career-high 14 tackles vs. Was (1/3/21) and finished with 1 TFL and 1.0 sack.
- Recovered a fumble that CB Michael Jacquet forced on Cardinals WR DeAndre Hopkins at Ari. (12/20/20). He is the first Eagles LB with 2+ fumble recoveries in a season since Jordan Hicks in 2015 (3).
- Produced his first career sack against Browns QB Baker Mayfield at Cle (11/20/20). He also recovered his first career fumble that was forced by DT Fletcher Cox that led to QB Carson Wentz throwing a 19-yard TD pass to TE Richard Rodgers in the third quarter. He finished the game with 9 tackles, 2 QPH and 1 TFL.
- Tied a career-high 12 total tackles at NYG (11/15/20), while also recording a QPH and his first career TFL.
- ▶ Intercepted 49ers QB **Nick Mullens** and returned it 30 yards for a TD in the fourth quarter of the 25-20 win at SF (10/4/20) on *Sunday Night Football*. The INT-TD marked his first career pick and gave the Eagles a two-possession lead in the final frame

#### **2019 SEASON - EAGLES**

Appeared in 198 special teams snaps (44%) and tied for the 4thmost special teams tackles (8) on the Eagles' roster. Led Philadelphia with 0.8 special teams tackles per game

#### **CFL HIGHLIGHTS**

- Played three seasons (2016-18) with the CFL's Calgary Stampeders and amassed 311 tackles, 4.0 sacks, 1 INT and 6 FFs in 54 career games. Also logged 17 special teams tackles
- ▶ Selected by Calgary with the 6th-overall pick of the 2016 CFL Draft

#### **COLLEGE HIGHLIGHTS**

- ▶ A three-year starter at linebacker for Montana State. Finished his collegiate career with 246 tackles, including 31.5 TFLs, and 4 INTs
- ► Entered the 2014 season on the CFPA National Watch List as one of the top players in the FCS at his position

## ALEX SINGLETON 49 LB (Continued)



	202	20 (	GAME	-BY	GAN	AE S	TAT	ISTI	cs	(PH	I)	
Date	Орр		GP/S	Tot	Solo	Sk	Int	PD	FF	FR	Snaps	Pct
Sep 13	at Was	L	1/0	0	0	0.0	0	0	0	0	10	14%
Sep 20	LAR	L	1/0	0	0	0.0	0	0	0	0	0	0%
Sep 27	Cin	Т	1/0	1	0	0.0	0	0	0	0	1	1%
Oct 4	at SF	W	1/0	2	2	0.0	1	1	0	0	15	21%
Oct 11	at Pit	L	1/0	3	2	0.0	0	0	0	0	28	37%
Oct 18	Bal	L	1/1	12	5	0.0	0	0	0	0	65	89%
Oct 22	NYG	W	1/1	5	4	0.0	0	0	0	0	40	67%
Nov 1	Dal	W	1/1	8	4	0.0	0	0	0	0	62	78%
Nov 15	at NYG	L	1/1	12	9	0.0	0	0	0	0	71	100%
Nov 22	at Cle	L	1/1	9	8	1.0	0	0	0	1	67	100%
Nov 30	Sea	L	1/1	7	5	0.0	0	0	0	0	67	100%
Dec 6	at GB	L	1/1	12	8	0.0	0	0	0	0	61	100%
Dec 13	NO	W	1/1	12	12	0.0	0	0	0	0	63	100%
Dec 20	at Ari	L	1/1	11	8	0.0	0	0	0	1	66	97%
Dec 27	at Dal	L	1/1	11	9	0.0	0	0	0	0	70	100%
Jan 3	Was	L	1/1	14	11	1.0	0	0	0	0	62	99%
Totals			16/11	119	87	2.0	1	1	0	2	748	68%

#### **TRANSACTIONS**

2015	Signed by SEA as undrafted free agent
8/5/15	Waived by SEA
8/14/15	Signed by SEA
9/5/15	Waived by SEA
9/9/15	Signed by NE to practice squad
9/16/15	Released by NE from practice squad
11/26/15	Signed by SEA to practice squad
12/15/15	Released by SEA from practice squad
12/22/15	Signed by MIN to practice squad
1/11/16	Signed by MIN to reserve/future contract
4/13/16	Waived by MIN
1/8/19	Signed by PHI to reserve/future contract
8/31/19	Waived by PHI
9/1/19	Signed by PHI to practice squad
10/16/19	Signed by PHI from practice squad to active roster



### DARIUS SLAY 24 CB



Height: 6-0 Weight: 190 DOB: Jan. 1, 1991 (Age 29)

NFL Experience: 8th Year (1st with Eagles) Draft: D2-13 (36th overall) by DET Acquired: T-DET-20

College: Mississippi State Hometown (HS): Brunswick, GA (Brunswick)

All-Pro: 2017 Pro Bowl: 2018, '19, '20



							CARE	ER ST	ATISTI	cs								
					TACKLES					PASS D	EFENSE				FUMBLE	DEF S	DEF SNAPS	
Year	Team	GP/S	Total	Solo	Asst	TFL	Sacks	int	Yds	Lg	TD	PD	QPH	FF	FR	Yds	No	Pct
2013	Detroit	13/4	31	25	6	0	0.0	0	0	0	0	5	0	0	0	0	338	33%
2014	Detroit	16/16	60	47	13	1	0.0	2	42	40	0	17	0	0	0	0	1,012	97%
2015	Detroit	16/16	58	47	11	1	0.0	2	0	0	0	13	2	0	0	0	994	95%
2016	Detroit	13/13	44	43	1	1	1.0	2	24	13	0	13	2	1	0	0	731	71%
2017	Detroit	16/16	60	54	6	1	0.0	8	73	37	0	26	0	0	1	0	1,064	98%
2018	Detroit	15/15	43	40	3	1	0.0	3	107	67t	1	17	0	0	0	0	875	89%
2019	Detroit	14/14	46	36	10	0	0.0	2	19	19	0	13	1	0	1	38	858	75%
2020	Philadelphia	15/15	77	66	11	1	0.0	1	25	25	0	10	1	0	0	0	884	80%
Totals		118/109	419	358	61	7	1.0	20	290	67t	1	114	6	1	2	38		
							F	LAYO	FFS									
2014	Detroit	1/1	0	0	0	0	0.0	0	0		0	1	0	0	0	0	61	98%
2016	Detroit	1/1	2	1	1	0	0.0	0	0		0	0	0	0	0	0	70	96%
Totals		2/2	2	1	1	0	0.0	0	0		0	1	0	0	0	0		

#### ADDITIONAL STATISTICS

Special Teams Tackles: 5 - 2015 (1), 2014 (1), 2013 (3) INT-TDs: 1 - 12/9/18 at Ari. (67 yards)

CAREER HIGHS												
Tackles	9	2x, last 11/30/20 vs. Sea.										
Sacks	1.0	10/2/16 at Chi.										
INTs	2	2x, last: 12/16/17 vs. Chi.										
PDs	4	10/18/15 vs. Chi.										
FFs	1	10/9/16 vs. Phi.										
FRs	1	2x, last: 9/22/19 at Phi.										



#### **CAREER HIGHLIGHTS**

- ➤ Selected to the **Pro Bowl** (2018, 2019, 2020) in each of the last three seasons. Also received first-team **All-Pro** honors from the *Associated Press* in 2017
- ► Tied with Kevin Byard for the most INTs (career-high 8) in the NFL in 2017

#### 2020 SEASON - EAGLES

Recorded his first interception as an Eagle against QB Andy Dalton at Dal (12/27/20), finished the game with 3 tackles and 1 PD.

#### 2019 SEASON - LIONS

- Selected to the Pro Bowl for the third time in his career
- Posted a team-high-tying 13 PDs (Justin Coleman) and 2 INTs (Amani Oruwariye). Added 46 tackles (36 solo) and 1 FR
- Recovered a fumble by Eagles WR Nelson Agholor and returned it 38 yards to the PHI 22 in the second quarter of the 27-24 win at Phi. (9/22/19). The takeaway set up a 33-yard FG by Lions K Matt Prater that gave Detroit a 20-10 advantage

#### **2018 SEASON - LIONS**

- ► Earned his second consecutive **Pro Bowl** honor after ranking 4th in the NFL with a team-leading 17 PDs, trailing only **Kyle Fuller** (21), **Stephon Gilmore** (20) and **Kareem Jackson** (18)
- ➤ Tied with Quandre Diggs for the most INTs (3) on the Lions defense, which included his first career TD
- Named NFC Defensive Player of the Week after recording a 67yard INT-TD against Cardinals QB Josh Rosen in the 17-3 victory at Ari. (12/9/18). Became the first Lions defender in team history to collect three Player of the Week accolades



	202	20 (	GAME	-BY	GAN	AE S	TAT	ISTI	cs	(PH	I)	
Date	Орр		GP/S	Tot	Solo	Sk	Int	PD	FF	FR	Snaps	Pct
Sep 13	at Was	L	1/1	4	3	0.0	0	1	0	0	64	91%
Sep 20	LAR	L	1/1	7	6	0.0	0	0	0	0	67	97%
Sep 27	Cin	Т	1/1	6	6	0.0	0	2	0	0	66	92%
Oct 4	at SF	W	1/1	6	5	0.0	0	2	0	0	73	100%
Oct 11	at Pit	L	1/1	9	8	0.0	0	2	0	0	60	80%
Oct 18	Bal	L	1/1	8	6	0.0	0	0	0	0	73	100%
Oct 22	NYG	W	1/1	4	3	0.0	0	0	0	0	59	98%
Nov 1	Dal	W	1/1	3	2	0.0	0	0	0	0	28	35%
Nov 15	at NYG	L	1/1	5	4	0.0	0	1	0	0	69	97%
Nov 22	at Cle	L	1/1	1	1	0.0	0	1	0	0	51	76%
Nov 30	Sea	L	1/1	9	9	0.0	0	0	0	0	67	100%
Dec 6	at GB	L	1/1	2	2	0.0	0	0	0	0	40	66%
Dec 13	NO	W	1/1	7	6	0.0	0	0	0	0	35	55%
Dec 20	at Ari	L	L INACTIVE									
Dec 27	at Dal	L	1/1	3	3	0.0	1	1	0	0	69	99%
Jan 3	Was	L	1/1	3	2	0.0	0	0	0	0	63	100%
Totals			15/15	77	66	0.0	1	10	0	0	884	80%



- Named to his first career **Pro Bowl** and was selected first-team **All-Pro** by the *Associated Press*. Became the first Lions CB to receive All-Pro recognition since **Lem Barney** in 1969
- Led the NFL with a career-high 26 PDs and tied **Kevin Byard** for the most INTs (career-high 8). Became the first Lions player to snag 8+ INTs in a single season since **Willie Clay** in 1995 and the first CB in team history to do so since **Dick LeBeau** in 1970
- Voted NFC Defensive Player of the Week for the second time in his career after producing a career-high-tying 2 INTs off of Bears QB Mitchell Trubisky in the 20-10 win vs. Chi. (12/16/17)
- Registered his first career fumble recovery (forced by Lions CB Quandre Diggs) when he grabbed the ball on a Buccaneers TE O.J. Howard fumble in the 24-21 victory at TB (12/10/17)
- Picked off Falcons QB Matt Ryan twice vs. Atl. (9/24/17)
- Logged a career-high-tying 8 tackles (6 solo) with 2 PDs in the 24-10 win at NYG (9/18/17)

#### **2016 SEASON - LIONS**

- Led the Lions defense with 13 PDs and produced a team-hightying 2 INTs. Added 44 tackles (43 solo), 1.0 sack and 1 FF
- Posted a career-high-tying 8 tackles vs. GB (1/1/17)
- Received NFC Defensive Player of the Week recognition after totaling 3 solo tackles, 2 PDs, 1 INT and 1 FF in the 24-23 win vs. Phi. (10/9/16). Forced a fumble by Eagles RB Ryan Mathews to keep Detroit's hopes alive in the fourth quarter and picked off Eagles QB Carson Wentz to seal the victory on the next drive
- Notched his first career sack against Bears QB **Brian Hoyer** and tallied 4 solo tackles with 3 PDs at Chi. (10/2/16)



#### 2015 SEASON - LIONS

- Produced a team-high 13 PDs with 58 tackles (47 solo)
- Logged a career-high 4 PDs in the 37-34 win vs. Chi. (10/18/15)

#### **2014 SEASON - LIONS**

- Tied for 6th in the NFL with 17 PDs, behind Bradley Fletcher (22), Joe Haden (20), Vontae Davis (18), Buster Skrine (18) and Xavier Rhodes (18), Posted a career-high 60 tackles (47 solo)
- Totaled a career-high 8 tackles in the win vs. Chi. (11/27/14)

#### **2013 SEASON - LIONS**


▶ Recorded 31 tackles (25 solo) and 5 PDs as a rookie

#### **COLLEGE HIGHLIGHTS**

- Played collegiately at Itawamba Community College (Fulton, MS) (2009-10) and Mississippi State (2011-12)
- ➤ Earned second-team All-SEC honors as a senior at Mississippi State in 2012, when he recorded 40 tackles (26 solo) with a career-high 5 INTs, including 1 TD. Totaled 24 tackles (16 solo) and 1 INT returned for a TD as a junior in 2011
- Named MACJC First Team All-State following his sophomore year at Itawamba in 2010, registering 32 tackles, 1 FF and 1 FR. Also posted 3 receptions and 1 TD on offense
- As a freshman in 2009, produced 41 tackles, 2 FFs and 1.0 sack en route to MACJC First Team All-State recognition

#### **TRANSACTIONS**

2013	Drafted by DET in 2nd round (36th overall)
	Signed 4-year contract
7/29/16	Signed by DET to 4-year contract extension
7/25/19	Placed on Reserve/Non-Football Injury List
8/2/19	Activated from Reserve/Non-Football Injury List
3/19/20	Acquired by PHI from DET in exchange for 2020 3rd-
	round and 5th-round draft choices Agreed to terms
	with PHI on 3-year contract extension



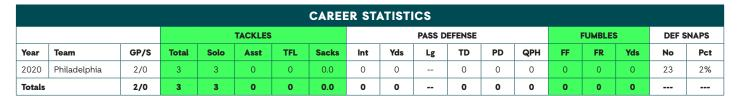
### RASHAD SMITH 53 | LB



Height: 6-1 Weight: 220 DOB: Apr. 20, 1997 (Age 23)

NFL Experience: Rookie (1st with Eagles) Draft: UDFA-20 by Chi... Acquired: FA-20

College: Florida Atlantic Hometown (HS): Florida City, FL (Homestead)



CA	CAREER HIGHS												
Tackles	3	1/3/21 vs. Was											
Sacks													
INTs													
PDs													
FFs													
FRs													

	202	20 (	GAME	-BY	-GAN	VE 2	TAT	ISTI	cs	(PH	I)				
Date	Орр		GP/S	Tot	Solo	Sk	Int	PD	FF	FR	Snaps	Pct			
Sep 13	at Det	W		BEARS PRACTICE SQUAD											
	SIG	NED	BY DAL	FROM	BEARS	PRAC	TICE S	SQUA	D (9/1	5/20	)				
Sep 20	Atl	W					II	NACT	IVE						
Sep 27	at Sea	L					II	NACT	IVE						
Oct 4	Cle	L	II	NACT	IVE										
Oct 11	NYG	W					II	NACT	IVE						
Oct 19	Ari	L					II	NACT	IVE						
Oct 25	at Was	L					II	NACT	IVE						
WA	IVED BY I	DAL (	10/26/2	0) SI	GNED I	BY PHI	TO P	RACTI	CE SC	QUAD	(11/2/2	20)			
Nov 15	at NYG	W				EAG	LES F	RACT	ICE S	QUAE	)				
Nov 22	at CLE	W				EAG	LES F	RACT	ICE S	QUAE	)				
Nov 30	Sea	W				EAG	LES F	RACT	ICE S	QUAE	)				
Dec 6	at GB	W				EAG	LES P	RACT	ICE S	QUAE	)				
Dec 13	NO	W	1/0	0	0	0.0	0	0	0	0	0	0%			
Dec 20	at Ari	L				EAG	LES F	RACT	ICE S	QUAE	)				
Dec 27	at Dal	L				EAG	LES P	RACT	ICE S	QUAE	)				
Jan 3	Was	L	1/0	3	3	0.0	0	0	0	0	23	37%			
Totals	•		2/0	3	3	0.0	0	0	0	0	23	2%			

#### **2020 SEASON - EAGLES**



#### **COLLEGE HIGHLIGHTS**

- Played in 51 games over four season, registering 316 tackles, 31.0 TFLs. 11.5 sacks and 7 INTs
- As a senior in 2019, set career-highs with 109 tackles and 11.5 TFLs. Led the nation with 5 FRs and also compiled 3.5 sacks and 3 INTs.
- ▶ In 2018, appeared in 12 games logging 86 tackles (36 solo), 1.0 sacks, 4 INTs and 1 FR.
- In 2017, played in 14 games and totaled 99 tackles (49 solo), 12 TFLs, 6.0 sacks and 1 FF.

#### **TRANSACTIONS**

2020 Signed by CHI as undrafted free agent

9/5/20 Waived by CHI

9/6/20 Signed by CHI to practice squad9/15/20 Signed by DAL to active roster

10/26/20 Waived by DAL

11/2/20 Signed by PHI to practice squad 1/1/21 Signed by PHI to active roster



### NATE SUDFELD 7 QB

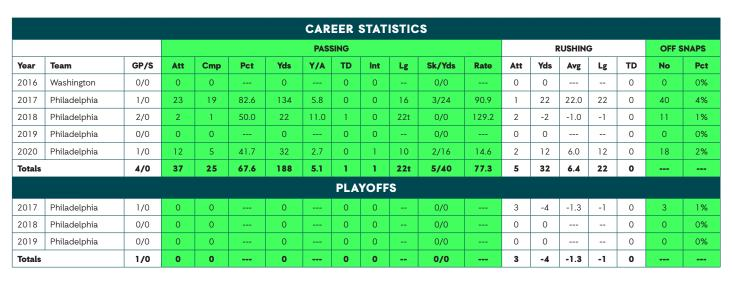


Height: 6-6 Weight: 227 DOB: Oct. 7, 1993 (Age 27)

NFL Experience: 5th Year (4th with Eagles) Draft: D6-16 (187th overall) by WAS Acquired: FA-17

College: Indiana Hometown (HS): Modesto, CA (Modesto Christian)

Super Bowl Champion: LII



CA	REER HIG	нѕ
Pass Attempts	23	12/31/17 vs. Dal.
Completions	19	12/31/17 vs. Dal.
Passing Yards	134	12/31/17 vs. Dal.
Yards/Attempt	5.8	12/31/17 vs. Dal.
Passing Long	22t	12/30/18 at Was.
Passing TDs	1	12/30/18 at Was.
Completion %	82.6	12/31/17 vs. Dal.
Passer Rating	90.9	12/31/17 vs. Dal.
Rush Attempts	3	1/21/18 vs. Min. (Conf.)
Rushing Yards	22	12/31/17 vs. Dal.
Rushing Long	22	12/31/17 vs. Dal.
Rushing TDs		



#### **CAREER HIGHLIGHTS**

- Served as the Eagles' backup QB in Super Bowl LII. Has been active in 5 of 6 playoff games since 2017
- Set a then-NFL record for highest completion percentage (82.6%) in an NFL debut on 12/31/17 vs. Dallas (min. 20 attempts). Tied for the 4th-highest completion percentage in Eagles history

#### **2020 SEASON - EAGLES**



#### **2018 SEASON - EAGLES**

 Recorded his first career TD pass (22 yards to Nelson Agholor) in the 24-0 win at Was. (12/30/18)

#### **2017 SEASON - EAGLES**

- Served as the Eagles' backup QB in Super Bowl LII
- Appeared in his first career playoff game in the 38-7 victory vs. Min. (1/21/18) in the NFC Championship
- Set a then-NFL record for highest completion percentage (82.6%, 19-of-23 for 134 yards) in an NFL debut when he relieved Nick Foles in the regular-season finale vs. Dal. (12/31/17) (min. 20 attempts). Tied for the 4th-highest completion percentage in Eagles single-game history

#### **COLLEGE HIGHLIGHTS**

- Played collegiately at the University of Indiana (2012-15), where he appeared in 37 career games (26 starts). Finished as the Hoosiers' all-time leader in passing yards (7,879) and passing TDs (61). Also ranked 2nd in school history in completions (593) and completion percentage (60.3%) and 3rd in total offense (8,011)
- ► Earned All-Big Ten honors as a senior after leading the conference in passing yards (3,573), TDs (27) and passing efficiency (151.0)

## NATE SUDFELD 7 | QB (Continued)



					20	20 GA	ME-BY	-GAN	IE ST	TATIS	TICS	(PHIILA	DELPI	HIA)						
								PAS	SING						F		SN	APS		
Date	Орр		GP/S	Att	Стр	Pct	Yds	Y/A	TD	Int	Lg	Sk/Yds	Rat	Att	Yds	Avg	Lg	TD	No	Pct
Sep 13	at Was	L									С	ID NOT PLA	Y							
Sep 20	LAR	L			INACTIVE															
Sep 27	Cin	Т			INACTIVE															
Oct 4	at SF	W			INACTIVE															
Oct 11	at Pit	L										INACTIVE								
Oct 18	Bal	L			INACTIVE															
Oct 22	NYG	W										INACTIVE								
Nov 1	Dal	W										INACTIVE								
Nov 15	at NYG	L										INACTIVE								
Nov 22	at Cle	L										INACTIVE								
Nov 30	Sea	L										INACTIVE								
Dec 6	at GB	L										INACTIVE								
Dec 13	NO	W										INACTIVE								
Dec 20	at Ari	L										INACTIVE								
Dec 27	at Dal	L			INACTIVE															
Jan 3	Was	L	1/0	12	5	41.7	32	2.7	0	1	10	2/16	14.6	2	12	6.0	12	0	18	26
Totals			1/0	12	5	41.7	32	2.7	0	1	10	2/16	14.6	2	12	6.0	12	0	18	2%



#### **TRANSACTIONS**

2016	Drafted by WAS in 6th round (187th overall)
	Signed 4-year contract
9/2/17	Waived by WAS
9/3/17	Signed by PHI to practice squad
11/1/17	Signed by PHI from practice squad to active roster
4/15/19	Signed RFA tender with PHI
3/17/20	Agreed to terms with PHI on 1-year contract



### JOSH SWEAT 94 DE



Height: 6-5 Weight: 251 DOB: March 29, 1997 (Age 23)

NFL Experience: 3rd Year (3rd with Eagles) Draft: D4b-18 (130th overall) by PHI

College: Florida State Hometown (HS): Chesapeake, VA (Oscar Smith)

							CARE	ER ST	ATIST	ıcs								
					TACKLES			PASS DEFENSE							FUMBLE	S	DEF SNAPS	
Year	Team	GP/S	Total	Solo	Asst	TFL	Sacks	int	Yds	Lg	TD	PD	QPH	FF	FR	Yds	No	Pct
2018	Philadelphia	9/0	4	1	3	0	0.0	0	0		0	0	2	0	0	0	68	7%
2019	Philadelphia	16/0	25	18	7	8	4.0	0	0		0	1	29	0	0	0	355	34%
2020	Philadelphia	14/3	45	27	18	7	6.0	0	0		0	2	19	2	0	0	421	38%
Totals		39/3	74	46	28	15	10.0	0	0		0	3	50	2	0	0		
							P	LAYO	FFS									
2018	Philadelphia	0/0						INJ	URED RE	SERVE (A	ANKLE) (1	2/11/18	3)					
2019	Philadelphia	1/0	0	0	0	0	0.0	0	0		0	0	0	0	0	0	20	31%
Totals		1/0	0	0	0	0	0.0	0	0		0	0	0	0	0	0		
	'	* * *				0		0			_	_			_			

**ADDITIONAL STATISTICS** 

Special Teams Tackles: 4 - 2019 (4)

CA	REER HIG	нѕ
Tackles	7	9/13/20 at Was.
Sacks	2.0	12/13/20 vs. NO.
INTs		
PDs	1	3x, last: 10/22/20 vs. NYG.
FFs	1	2x, last 12/13/20 vs. NO
FRs		

	202	20 (	GAME	-BY	-GAN	AE S	TAT	ISTI	cs	(PH	I)	
Date	Орр		GP/S	Tot	Solo	Sk	Int	PD	FF	FR	Snaps	Pct
Sep 13	at Was	L	1/0	6	3	1.0	0	0	1	0	49	70%
Sep 20	LAR	L	1/1	3	2	0.0	0	0	0	0	39	57%
Sep 27	Cin	Т	1/1	2	1	1.0	0	0	0	0	38	53%
Oct 4	at SF	W	1/1	2	2	1.0	0	0	0	0	27	37%
Oct 11	at Pit	L	1/0	2	0	0.0	0	0	0	0	28	37%
Oct 18	Bal	L	1/0	6	4	0.0	0	1	0	0	36	49%
Oct 22	NYG	W	1/0	1	0	0.0	0	1	0	0	24	40%
Nov 1	Dal	W	1/0	6	5	0.0	0	0	0	0	41	52%
Nov 15	at NYG	L	1/0	1	0	0.0	0	0	0	0	25	35%
Nov 22	at Cle	L	1/0	6	4	1.0	0	0	0	0	34	51%
Nov 30	Sea	L	1/0	2	0	0.0	0	0	0	0	27	40%
Dec 6	at GB	L	1/0	3	2	0.0	0	0	0	0	24	39%
Dec 13	NO	W	1/0	5	4	2.0	0	0	1	0	25	40%
Dec 20	at Ari	L	1/0	0	0	0.0	0	0	0	0	4	6%
Dec 27	at Dal	L					RESE	RVE/II	NJURE	D		
Jan 3	Was	L					RESE	RVE/II	NJURE	D		
Totals		13/3	45	27	6.0	0	2	2	0	421	38%	

#### **TRANSACTIONS**

2018 Drafted by PHI in 4th round (130th overall)

Signed 4-year contract

12/11/18 Placed on Injured Reserve (ankle)
12/26/20 Placed on Injured Reserve

#### **2020 SEASON - EAGLES**

- Produced a career-high 2.0 sacks and 1 FF in the win vs. NO (12/13/20). Registered a key defensive play when he strip-sacked Saints QB Taysom Hill in the fourth quarter, setting up an Eagles TD drive on the next possession to make it a 24-14 score late in the game
- Recorded a forced fumble for the first time in his career when he strip-sacked QB **Dwayne Haskins** in the season opener at Was. (9/13/20). Added a career-high 6 tackles (3 solo)

#### **2019 SEASON - EAGLES**

- Finished the regular season with the 4th-most sacks (4.0) on the Eagles defense, behind **Brandon Graham** (8.5), **Derek Barnett** (6.5) and **Vinny Curry** (5.0). Also produced the 4th-most TFLs (8, tied) and ranked 5th in QB pressures and hits (29)
- Notched his first career sack during the Eagles' 10.0-sack performance (tied for 2nd-most in franchise history) in the 31-6 win vs. NYJ (10/6/19). Brought down Jets QB **Luke Falk** for a 4-yard loss on third-and-13 in the fourth quarter

#### **COLLEGE HIGHLIGHTS**

- In 37 career games at Florida State, compiled 138 tackles (77 solo), 29 TFLs, 14.5 sacks, 1 FF and 3 FRs
- As a junior in 2017, was named to the Bronko Nagurski Award watch list and led Florida State with 5.5 sacks. Also notched a career-high 56 tackles (3rd-highest total on the team)
- ► In 2016, was part of a defense that ranked No. 1 in the nation in sacks per game (3.92) and 2nd in total sacks (51.0). Posted a career-high 7.0 sacks
- Despite suffering a significant knee injury as a high school senior, played all 13 games as a true freshman in 2015 and earned Freshman All-America Honorable Mention accolades from CampusInsiders.com. Finished his first season with 41 tackles, 2.0 sacks, 1 INT and 3 FRs (tied for the most in the ACC)



### DAVION TAYLOR 52 LB



Height: 6-1 Weight: 230 DOB: Aug. 5, 1998 (Age 22) (pronounced DAY-vee-on)
NFL Experience: Rookie (1st with Eagles) Draft: D3-20 (103rd overall) by PHI
College: Colorado Hometown (HS): Magnolia, MS (South Pike)

CAREER STATISTICS																		
			TACKLES						PASS DEFENSE						FUMBLES	DEF SNAPS		
Year	Team	GP/S	Total	Solo	Asst	TFL	Sacks	Int	Yds	Lg	TD	PD	QPH	FF	FR	Yds	No	Pct
2020	2020 Philadelphia 12/1		5	4	1	0	0.0	0	0		0	0	0	0	0	0	32	3%
Totals	Totals 12/1		5	4	1	0	0.0	0	0		0	0	0	0	0	0		

#### **ADDITIONAL STATISTICS**

Special Teams Tackles: 7 - 2020 (7)

CA	REER HIG	HS
Tackles	3	11/22/20 at Cle
Sacks		
INTs		
PDs		
FFs		
FRs		

	202	20 (	GAME	-BY	-GAN	AE S	TAT	ISTI	cs	(PH	I)	
Date	Орр		GP/S	Tot	Solo	Sk	Int	PD	FF	FR	Snaps	Pct
Sep 13	at Was	L	1/0	0	0	0.0	0	0	0	0	0	0%
Sep 20	LAR	L	1/0	0	0	0.0	0	0	0	0	0	0%
Sep 27	Cin	Т	1/0	0	0	0.0	0	0	0	0	0	0%
Oct 4	at SF	W	1/0	0	0	0.0	0	0	0	0	0	0%
Oct 11	at Pit	L	1/0	0	0	0.0	0	0	0	0	0	0%
Oct 18	Bal	L	1/0	2	2	0.0	0	0	0	0	-11	15%
Oct 22	NYG	W	1/0	0	0	0.0	0	0	0	0	0	0%
Nov 1	Dal	W	1/0	0	0	0.0	0	0	0	0	0	0%
Nov 15	at NYG	L	1/0	0	0	0.0	0	0	0	0	3	4%
Nov 22	at Cle	L	1/1	3	2	0.0	0	0	0	0	18	27%
Nov 30	Sea	L	1/0	0	0	0.0	0	0	0	0	0	0%
Dec 6	at GB	L	1/0	0	0	0.0	0	0	0	0	0	0%
Dec 13	NO	W					RESE	RVE/II	NJURE	D		
Dec 20	at Ari	L					RESE	RVE/II	NJURE	D		
Dec 27	at Dal	L					RESE	RVE/II	NJURE	D		
Jan 3	Was	L					RESE	RVE/II	NJURE	D		
Totals			12/1	5	4	0.0	0	0	0	0	32	3%

#### **2020 SEASON - EAGLES**

▶ Made his first NFL start at Cle (11/22/20) and recorded 3 tackles.

#### **COLLEGE HIGHLIGHTS**

- Named a team captain in 2019 and played in all 12 games (10 starts) for Colorado, earning All-Pac-12 honorable mention. Registered 69 tackles, 9 TFLs, 7 PDs, 1.5 sacks and 1 FR
- As a junior with the Buffaloes in 2018, saw action in 12 games (10 starts) and totaled 75 tackles, 12 TFLs, 2 PDs, 2 FRs and 1.0 sack
- Recorded 87 tackles, 3 TFLs, 3 PDs and 1 INT in his final season at Coahoma Community College
- Walked on as a freshman at Coahama Community College and amassed 26 tackles, 2 TFLs, 1.0 sack, 1 FR and 1 PD

#### **TRANSACTIONS**

**2020** Drafted by PHI in 3rd round (103rd overall) Signed 4-year contract





### BRETT TOTH T



Height: 6-6 Weight: 304 DOB: Sept. 1, 1996 (Age 24) (pronounced TOETH)

NFL Experience: 2nd Year (1st with Eagles) Draft: UDFA-19 by PHI Acquired: W-Ari-20

College: Army Hometown (HS): Charleston, SC (West Ashley)

		CAREE	R STATI	STICS		
			STA	RTS	OFF S	NAPS
Year	Team	GP/S	LT	RT	No	Pct
2019	Arizona	0/0	0	0	0	0%
2020	Philadelphia	6/1	0	1	94	8%
Totals		6/1	0	1		



#### **CAREER HIGHLIGHTS**

- ▶ Joined the Cardinals off waivers in Week 1 and was inactive for Games 1-6 before being placed on the non-football injury list
- Entered the NFL as an undrafted free agent when he was signed by the Eagles in 2019 after being awarded a waiver from the Department of Defense to pursue his NFL career

#### **COLLEGE HIGHLIGHTS**

- Two-year starter at tackle for the Black Knights and appeared in 31 games (28 starts) before finishing his collegiate career in 2017. Started all 26 games over his final two seasons at Army, including 25 starts at right tackle and 1 as a sixth lineman/TE
- Pro Football Focus ranked him as the 5th-best run-blocking tackle in the nation in 2017. Invited to participate in the Senior Bowl following the 2017 season, becoming the first Army football player to earn that honor. Helped the Black Knights to the top rushing offense in the nation during his senior season (4,710 yards)

#### **TRANSACTIONS**

2019 Signed by PHI as undrafted free agent

**8/31/19** Waived by PHI

9/1/19 Claimed off waivers by ARI
9/4/20 Waived/injured by ARI
10/7/20 Claimed off waivers by PHI



### K'VON WALLACE 42 CB



Height: 5-11 Weight: 205 DOB: July 25, 1997 (Age 23) (pronounced KAY-von)
NFL Experience: Rookie (1st with Eagles) Draft: D4a-20 (127th overall) by PHI
College: Clemson Hometown (HS): Highland Springs, VA (Highland Springs)



CAREER STATISTICS																		
					TACKLES	i				PASS D	EFENSE				FUMBLES	3	DEF S	SNAPS
Year	Team	GP/S	Total	Solo	Asst	TFL	Sacks	Int	Yds	Lg	TD	PD	QPH	FF	FR	Yds	No	Pct
2020	Philadelphia	15/3	22	15	7	0	0.0	0	0		0	0	1	0	0	0	202	18%
Totals 15/3		22	15	7	0	0.0	0	0		0	0	1	0	0	0			

**ADDITIONAL STATISTICS** 

Special Teams Tackles: 6 - 2020 (6) Special Teams FR: 1 - 2020 (1)

CA	REER HIG	нѕ
Tackles	6	1/3/21 vs. Was
Sacks		
INTs		
PDs		
FFs		
FRs		

	202	20 (	GAME	-BY	GAN	AE S	TAT	ISTI	cs	(PH	I)	
Date	Орр		GP/S	Tot	Solo	Sk	Int	PD	FF	FR	Snaps	Pct
Sep 13	at Was	L	1/0	1	0	0.0	0	0	0	0	6	9%
Sep 20	LAR	L	1/0	0	0	0.0	0	0	0	0	0	0%
Sep 27	Cin	Т	1/0	1	0	0.0	0	0	0	0	- 1	1%
Oct 4	at SF	W	1/1	2	2	0.0	0	0	0	0	27	37%
Oct 11	at Pit	L	1/0	4	3	0.0	0	0	0	0	13	17%
Oct 18	Bal	L	1/0	0	0	0	0	0	0	0	0	0%
Oct 22	NYG	W					11	NACTI	VE			
Nov 1	Dal	W	1/0	0	0	0.0	0	0	0	0	0	0%
Nov 15	at NYG	L	1/0	0	0	0.0	0	0	0	0	- 1	1%
Nov 22	at Cle	L	1/0	0	0	0.0	0	0	0	0	5	7%
Nov 30	Sea	L	1/0	0	0	0.0	0	0	0	0	0	0%
Dec 6	at GB	L	1/0	1	1	0.0	0	0	0	0	16	26%
Dec 13	NO	W	1/0	2	1	0.0	0	0	0	0	28	44%
Dec 20	at Ari	L	1/1	2	1	0.0	0	0	0	0	23	34%
Dec 27	at Dal	L	1/0	3	2	0.0	0	0	0	0	19	27%
Jan 3	Was	L	1/1	6	5	0.0	0	0	0	0	63	100%
Totals			15/3	22	15	0.0	0	0	0	0	202	18%

#### **2020 SEASON - EAGLES**

Recovered the fumble forced by **T.J. Edwards** against Rams WR **Cooper Kupp** on a punt return with 46 seconds remaining in the second quarter vs. LAR (9/20/20). His first career FR set up the Eagles at the Rams 11-yard line and resulted in a 2-play scoring drive that finished with a 5-yard rushing TD by **Miles Sanders** 

#### **COLLEGE HIGHLIGHTS**

- A key contributor on two National Championship teams, two-time All-ACC selection and team captain at Clemson
- Recorded 178 tackles, 21 PDs, 5 INTs, 2.0 sacks and 2 FFs in 59 career games (36 starts) with the Tigers. His 59 games are tied for the most games played in program history
- Started in all 15 contents as a senior in 2019, posting a career-high 81 tackles and tying for the team lead with a career-high 10 PDs en route to All-ACC recognition for a second straight year

#### **TRANSACTIONS**

2020

Drafted by PHI in 4th round (127th overall) Signed 4-year contract





### GREG WARD 84 | WR



Height: 5-11 Weight: 190 DOB: July 12, 1995 (Age 25)
NFL Experience: 2nd Year (2nd with Eagles) Draft: UDFA-17 by PHI Acquired: FA-19

College: Houston Hometown (HS): Tyler, TX (John Tyler)

Super Bowl Champion: LII

	CAREER STATISTICS											
				RECEIVING								
Year	Team	GP/S	Rec	Yds	Avg	Lg	TD	No	Pct			
2019	Philadelphia	7/3	28	254	9.1	38	1	310	26%			
2020	Philadelphia	16/10	53	419	7.9	32t	6	791	70%			
Totals		23/13	81	673	8.3	38	7					
			PLAY	OFF	;							
2019	Philadelphia	1/1	3	24	8.0	16	0	50	72%			
Totals		1/1	3	24	8.0	16	0					
		ADDITI	ONAI	L STA	TIST	ICS						

Punt Returns: 28-158 - 2020 (21-134), 2019 (7-24)

С	AREER HIG	HS
Receptions	8	9/27/20 vs. Cin.
Receiving Yards	72	9/27/20 vs. Cin.
Receiving Long	38	12/22/19 vs. Dal.
Receiving TDs	2	12/20/20 at Ari
Punt Returns	3	12/9/19 vs. NYG
Punt Return Yards	23	12/9/19 vs. NYG
Punt Return Long	16	12/9/19 vs. NYG

Special Teams Tackles: 1 - 2019 (1) Rushing: 3-1 - 2020 (2 - -4) 2019 (1-5)

	2020	GA	ME-BY	-GA	ME ST	TATIS	TICS	(PH	II)	
					RE	CEIVIN	G		SN	APS
Date	Орр		GP/S	Rec	Yds	Avg	Lg	TD	No	Pct
Sep 13	at Was	L	1/0	5	31	6.2	11	0	30	44%
Sep 20	LAR	L	1/1	1	5	5.0	5	0	13	18%
Sep 27	Cin	Т	1/1	8	72	9.0	29t	1	76	84%
Oct 4	at SF	W	1/0	4	38	9.5	20	0	48	77%
Oct 11	at Pit	L	1/1	4	26	6.5	11	1	41	69%
Oct 18	Bal	L	1/1	2	19	9.5	13	0	58	81%
Oct 22	NYG	W	1/1	5	42	8.4	14	1	77	95%
Nov 1	Dal	W	1/1	3	10	3.3	6	0	59	94%
Nov 15	at NYG	L	1/1	5	39	7.8	16	0	42	63%
Nov 22	at Cle	L	1/0	3	9	3.0	4	0	46	68%
Nov 30	Sea	L	1/0	1	3	3.0	3	0	48	68%
Dec 6	at GB	L	1/0	3	57	19.0	32t	1	44	71%
Dec 13	NO	W	1/1	2	20	10.0	14	0	51	74%
Dec 20	at Ari	L	1/1	4	15	3.8	12	2	44	53%
Dec 27	at Dal	L	1/0	2	27	13.5	17	0	66	90%
Jan 3	Was	L	1/1	1	6	6.0	6	0	48	71%
Totals			16/10	53	419	7.9	32t	6	791	70%

#### **2020 SEASON - EAGLES**

- Posted his first career game with 2 receiving TDs at Ari. (12/20/20). Became the first undrafted Eagles WR with 2 TDs in a game since Greg Lewis against the Packers in 2006.
- Caught QB Jalen Hurts first career TD pass for 32-yards at GB (12/6/20). Finished the game with 3 receptions for 57 yards.
- Led the offense with career highs in receptions (8) and yards (72) with 1 TD vs. Cin. (9/27/20).

#### 2019 SEASON - EAGLES

- Totaled 28 receptions for 254 yards and 1 TD. Promoted from the practice squad to the active roster in Week 12 and led all Eagles WRs in both receptions and yards over the last 6 games of the regular season. Also added 18 receiving first downs
- With 0:26 remaining in regulation, hauled in the game-winning, 4-yard TD pass from Carson Wentz in the 37-27 win at Was. (12/15/19). Finished the game with a career-high 7 receptions for 61 yards. Became the first Eagle to record a game-winning score in the fourth quarter/OT as their first career TD since Freddie Solomon caught a 2-yard TD pass from Ty Detmer with 1:56 remaining on 9/7/97 vs. Green Bay (W, 10-9)

#### **AAF HIGHLIGHTS**

Posted 22 receptions for 214 yards and added 1 punt return TD with the AAF's San Antonio Commanders in 2019

#### **COLLEGE HIGHLIGHTS**

- Produced the most rushing yards (2,375) by a QB in Houston history and tied for the most rushing TDs (39). Also finished 3rd in school history in total yards (11,080), 4th in passing yards (8,705) and 5th in passing TDs (52)
- From 2015-16, only two NCAA FBS QBs totaled 6,000+ passing yards and 1,500+ rushing yards: Ward and **Deshaun Watson**
- Threw for 3,557 yards, 22 TDs and a 141.7 passer rating en route to second-team All-AAC honors as a senior in 2016
- Earned second-team All-ACC accolades as a junior in 2015. Became the first Houston QB to post 1,000+ rushing yards (1,108) in a season. Ranked 5th nationally with 21 rushing TDs, which are the most in school single-season history

#### TRANSACTIONS

TRANSAC	TIONS
2017	Signed by PHI as undrafted free agent
9/2/17	Waived by PHI
9/3/17	Signed by PHI to practice squad
9/12/17	Released by PHI from practice squad
9/18/17	Signed by PHI to practice squad
2/7/18	Signed by PHI to reserve/future contract
9/1/18	Waived by PHI
9/2/18	Signed by PHI to practice squad
9/7/18	Released by PHI from practice squad
4/9/19	Signed by PHI
8/31/19	Waived by PHI
9/1/19	Signed by PHI to practice squad
9/21/19	Signed by PHI from practice squad to active roster
9/24/19	Waived by PHI
9/26/19	Signed by PHI to practice squad
11/23/19	Signed by PHI from practice squad to active roster



### QUEZ WATKINS 80 | WR



Height: 6-0 Weight: 193 DOB: June 9, 1999 (Age 21)

NFL Experience: Rookie (1st with Eagles) Draft: D6b-20 (200th overall) by PHI

College: Southern Mississippi Hometown (HS): Athens, AL (Athens)

	CAREER STATISTICS														
	RECEIVING OFF SNAPS														
Year	Team	GP/S	Rec	Yds	Avg	Lg	TD	No	Pct						
2020	Philadelphia	6/0	7	106	15.1	43	1	119	11%						
Totals		6/0	7	106	15.1	43	1								

CA	REER HIG	нѕ												
Receptions														
Receiving Yards	57	12/27/20 at Dal												
Receiving Long	43	12/27/20 at Dal												
Receiving TDs	1	12/20/20 at Ari												

	2020	GA	ME-B	/-GA	ME S.	TATIS	TICS	(PH	I)	
					RE	CEIVIN	G		SN	APS
Date	Орр		GP/S	Rec	Yds	Avg	Lg	TD	No	Pct
Sep 13	at Was	L				INJUR	ED RES	ERVE		
Sep 20	LAR	L				INJUR	ED RES	ERVE		
Sep 27	Cin	Т				INJUR	ED RES	ERVE		
Oct 4	at SF	W				INJUR	ED RES	ERVE		
Oct 11	at Pit	L	1/0	0	0			0	5	8%
Oct 18	Bal	L	1/0	0	0			0	15	21%
Oct 22	NYG	W				II	NACTIV	E		
Nov 1	Dal	W				DID	NOT P	LAY		
Nov 15	at NYG	L				II	VACTIV	E		
Nov 22	at Cle	L				II	NACTIV	E		
Nov 30	Sea	L				II	NACTIV	E		
Dec 6	at GB	L				II	NACTIV	E		
Dec 13	NO	W	1/0	- 1	3	3.0	3	0	22	32%
Dec 20	at Ari	L	1/0	3	40	13.3	32t	1	28	34%
Dec 27	at Dal	L	1/0	2	57	28.5	43	0	12	16%
Jan 3	Was	L	1/0	- 1	6	6.0	6	0	37	54%
Totals			6/0	7	106	15.1	43	1	119	11%

#### **2020 SEASON - EAGLES**

Caught his first TD pass for 32 yards from QB Jalen Hurts at Ari. (12/20/20). This TD connection was the first for the Eagles from a QB to a WR who are both 22 or younger in 81 years. In 1939, 22-year-old Davey O'Brien threw a 22-yard TD to 22-year-old Chuck Newton against the Packers at Municipal Stadium (JFK).

#### **COLLEGE HIGHLIGHTS**

- Played collegiately at Southern Mississippi, where he produced 2,404 yards and 17 TDs on 159 receptions in 35 career games. His 159 catches are the 2nd-most in school history. A two-time first-team All-Conference USA selection (2018 and 2019)
- Finished his senior season in 2019 with the most receiving yards (1,178) in the conference as well as the 2nd-highest receiving average (18.5) (min. 50 receptions)
- Led the team in catches (72), yards (889) and TDs (9) in 2018

#### **TRANSACTIONS**

2020 Drafted by PHI in 6th round (200th overall)

Signed 4-year contract
Placed on Reserve/Injured

9/6/20 Placed on Reserve/Injured10/10/20 Activated from Reserve/Injured





### CARSON WENTZ 11 QB



Height: 6-5 Weight: 237 DOB: Dec. 30, 1992 (Age 27)
NFL Experience: 5th Year (5th with Eagles) Draft: D1-16 (2nd overall) by PHI
College: North Dakota State Hometown (HS): Bismarck, ND (Century)

All-Pro: 2017 Pro Bowl: 2018 Super Bowl Champion: LII

							CAP	FED '	TATS	ISTIC	· c								
							PASS		JIAI					F	USHIN	G		OFF S	SNAPS
Year	Team	GP/S	Att	Стр	Pct	Yds	Y/A	TD	Int	Lg	Sk/Yds	Rate	Att	Yds	Avg	Lg	TD	No	Pct
2016	Philadelphia	16/16	607	379	62.4	3,782	6.2	16	14	73t	33/213	79.3	46	150	3.3	17	2	1,127	99%
2017	Philadelphia	13/13	440	265	60.2	3,296	7.5	33	7	72t	28/162	101.9	64	299	4.7	24	0	879	78%
2018	Philadelphia	11/11	401	279	69.6	3,074	7.7	21	7	58	31/202	102.2	34	93	2.7	13	0	724	66%
2019	Philadelphia	16/16	607	388	63.9	4,039	6.7	27	7	53t	37/230	93.1	62	243	3.9	19	1	1,168	99%
2020	Philadelphia	12/12	437	251	57.4	2,620	6.0	16	15	59	50/326	72.8	52	276	5.3	40	5	808	72%

Totals		68/68	2492	1562	62.7	16,811	6.7	113	50	73t	179/1,133	89.2	258	1,061	4.1	40	8		
								PLA	YOFF	S									
2017	Philadelphia	0/0							INJUF	RED RES	ERVE (KNEE	(12/12/	17)						
2018	Philadelphia	0/0	0	0		0		0	0		0/0		0	0			0	0	0%
2019	Philadelphia	1/1	4	1	25.0	3	0.8	0	0	3	1/1	39.6	0	0			0	9	13%
Totals		1/1	4	1	25.0	3	0.8	0	0	3	1/1	39.6	0	0			0		

#### **ADDITIONAL STATISTICS**

Fumbles/Lost: 58/23 - 2020 (10/4), 2019 (16/7), 2018 (9/6), 2017 (9/3), 2016 (14/3)

Receptions: 2 (both on own pass) - 10/28/18 at Jax. (London) (4 yards), 12/4/16 at Cin. (7 yards)

CA	REER HIG	нѕ
Pass Attempts	60	12/4/16 at Cin.
Completions	36	12/4/16 at Cin.
Passing Yards	364	11/6/16 at NYG
Yards/Attempt	10.7	10/23/17 vs. Was.
Passing Long	73t	9/25/16 vs. Pit.
Passing TDs	4	4x, last: 12/10/17 at LAR
Completion %	81.1	10/21/18 vs. Car.
Passer Rating	128.3	10/8/17 vs. Ari.
Rush Attempts	9	9/27/20 vs. Cin.
Rushing Yards	65	9/27/20 vs. Cin.
Rushing Long	40	10/18/20 vs. Bal
Rushing TDs	1	8x, last: 10/22/20 vs. NYG



#### **CAREER HIGHLIGHTS**

- In 2019, led the Eagles to a postseason berth and NFC East division title after producing single-season franchise records in completions (388) and passing yards (4,039)
- Registered the highest completion percentage (69.6%) in Eagles single-season history in 2018 (min. 250 attempts)
- Named second-team **All-Pro** by the *Associated Press* and earned his first career **Pro Bowl** nod following the 2017 season. Finished 3rd in MVP voting, behind **Tom Brady** and **Todd Gurley**
- Led the **Super Bowl Lil**-winning Eagles to an 11-2 record in games that he started in 2017. Established a single-season team record with 33 passing TDs, breaking the previous mark of 32 set by Pro Football Hall of Famer **Sonny Jurgensen** in 1961
- Owns the NFL rookie record for completions (379 in 2016)

#### **2020 SEASON - EAGLES**

- Wentz's 5 rushing TDs are the most by an Eagles QB since Michael Vick in 2010 (9 rushing TDs).
- ▶ Trailing by 11 vs. NYG (10/22/20) in the fourth quarter with 6:17 left in the game. He conducted his first 4th quarter comeback while trailing by double digits in his career. Including a touchdown pass to RB **Boston Scot**t with 40 seconds left in the game to give the Eagles a 22-21 lead over the Giants.
- Led the Eagles to a fourth-quarter comeback in the 25-20 win at SF (10/4/20) on *Sunday Night Football*. Connected with WR **Travis Fulgham** on a 42-yard, go-ahead TD pass. Also ran for his career-high 3rd rushing TD of the season, becoming the first Eagles QB to rush for a score in 3 consecutive games since **Michael Vick** (4 games, 12/2/10-12/28/10)
- Posted a career-best 191 consecutive attempts without an INT from 12/9/19-9/13/20, which is the longest streak by an Eagle since **Nick Foles** from 12/23/12-12/8/13 (237 attempts)

### CARSON WENTZ 11 | QB (Continued)



					20	20 GA	ME-BY	-GAN	IE ST	ATIS	TICS	(PHIILA	DELPI	HA)						
								PASS	SING						F	RUSHIN	G		SN	APS
Date	Орр		GP/S	Att	Cmp	Pct	Yds	Y/A	TD	Int	Lg	Sk/Yds	Rat	Att	Yds	Avg	Lg	TD	No	Pct
Sep 13	at Was	L	1/1	42	24	57.1	270	6.4	2	2	55	8/62	72.5	1	2	2.0	2	0	68	100%
Sep 20	LAR	L	1/1	43	26	60.5	242	5.6	0	2	25	0/0	56.5	2	7	3.5	6	1	71	100%
Sep 27	Cin	Т	1/1	47	29	61.7	225	4.8	1	2	30	3/19	62.8	9	65	7.2	24	1	91	100%
Oct 4	at SF	W	1/1	28	18	64.3	193	6.9	1	- 1	42t	3/19	81.4	7	37	5.3	11t	1	62	100%
Oct 11	at Pit	L	1/1	35	20	57.1	258	7.4	2	2	37	5/34	75.7	4	11	2.8	4	0	59	100%
Oct 18	Bal	L	1/1	40	21	52.5	213	5.3	2	0	50	6/43	84.7	5	49	9.8	40	1	72	100%
Oct 22	NYG	W	1/1	43	25	58.1	359	8.3	2	1	59	3/13	91.1	7	14	2.0	5	1	81	100%
Nov 1	Dal	W	1/1	27	15	55.6	123	4.6	2	2	32	4/29	61.2	4	17	4.3	9	0	63	100%
Nov 15	at NYG	L	1/1	37	21	56.8	208	5.6	0	0	22	3/18	72.8	2	4	2.0	3	0	67	100%
Nov 22	at Cle	L	1/1	35	21	60.0	235	6.7	2	2	32	5/26	75.3	3	10	3.3	7	0	68	100%
Nov 30	Sea	L	1/1	45	25	55.6	215	4.8	2	1	33t	6/41	73.8	5	42	8.4	20	0	70	99%
Dec 6	at GB	L	1/1	15	6	40.0	79	5.3	0	0	41	4/22	57.4	3	18	6.0	12	0	36	58%
Dec 13	NO	W									D	ID NOT PLA	Y							
Dec 20	at Ari	L			DID NOT PLAY															
Dec 27	at Dal	L			DID NOT PLAY															
Jan 3	Was	L										INACTIVE								
Totals	12/12 437 251 57.4 2,620 6.0 16 15 59 50/326 72.0 52 276										276	5.3	40	5	808	72%				

#### 2019 SEASON - EAGLES

- Led the Eagles to a postseason berth and NFC East division title after producing single-season franchise records in completions (388) breaking his own record set in 2016 (379) and passing yards (4,039), surpassing **Donovan McNabb** in 2008 (3,916)
- ► Finished the regular season T-4th in the NFL in completions, T-5th in passing TDs (27) and 9th in passing yards
- Only three NFL QBs posted 20+ offensive TDs with 0 giveaways in the red zone: Josh Allen (12 pass, 9 rush), Lamar Jackson (24 pass, 5 rush) and Wentz (19 pass, 1 rush)
- Totaled 3 game-winning drives, including 2 fourth-quarter/OT comebacks, during the Eagles' division-clinching, 4-game winning streak from Weeks 14-17. Completed 117-of-173 (67.6%) attempts for 1,199 yards (299.8 ypg), 7 TDs, 0 INTs and a 100.8 passer rating, including 439 yards, 4 TDs and a 127.0 rating on 37-of-50 (74.0%) passing in the fourth quarter/OT
- Became the first QB in NFL history to record 30+ completions with 0 INTs in 3 consecutive games (12/9/19-12/22/19)

#### **2018 SEASON - EAGLES**

- Registered the highest completion percentage (69.6%) in Eagles single-season history, which ranked 3rd in the NFL, behind Drew Brees (74.4%) and Kirk Cousins (70.1%). Also ranked 7th with a career-high 102.2 passer rating (min. 250 attempts)
- Became the second QB in NFL history to record 30+ attempts and a 115.0+ passer rating in 4 consecutive games (11/7/18-10/28/18). The only other QBs to do so are **Drew Brees** (12/8/ 19-12/29/19) and **Peyton Manning** (9/30/12-10/28/12)
- Threw 180 passes without an INT from 9/23/18-10/28/18



#### **2017 SEASON - EAGLES**

- Named second-team **All-Pro** by the *Associated Press* and earned his first career **Pro Bowl** nod after leading the **Super Bowl Lil**-winning Eagles to an 11-2 record in games that he started. Finished 3rd in MVP voting, behind **Tom Brady** and **Todd Gurley**
- ▶ Established a single-season team record with 33 passing TDs, breaking the previous mark of 32 set by Pro Football Hall of Famer Sonny Jurgensen in 1961. Ranked 2nd in the NFL in passing TDs, trailing only Russell Wilson (34), while leading the league in both passing TDs per game (2.5) and passing TD percentage (7.5%)
- Is one of only three NFL QBs to throw 33+ TDs and no more than 7 INTs through 13 games, joining **Tom Brady** in 2015 (33-6) and 2007 (45-5) and **Aaron Rodgers** in 2014 (35-3) and 2011 (39-6)
- Ranked 4th in the NFL with a 101.9 passer rating, behind **Alex Smith** (104.7), **Drew Brees** (103.9) and **Tom Brady** (102.8). Owned the best third-down rating (123.7) and red zone rating (116.0)

### CARSON WENTZ 11 | QB (Continued)



- Posted a career-high-tying 4 TDs in the 43-35, division-clinching win at LAR (12/10/17). Connected with Alshon Jeffery on a 2-yard TD on fourth down to give the Eagles a 31-28 advantage in the third quarter. The score marked Wentz's franchise-record-breaking 33rd passing TD of the season
- ➤ Selected as NFC Offensive Player of the Month after throwing for 1,247 yards, 14 TDs, 3 INTs and a 110.4 passer rating while leading the Eagles to a 5-0 record in October. Became the first Eagle to win the award since LeSean McCoy in December 2013
- Named NFC Offensive Player of the Week after throwing a career-high-tying 4 TDs, registering a 126.3 rating and rushing for a career-high 63 yards in the 34-24 win vs. Was. (10/23/17)

#### **2016 SEASON - EAGLES**

- Set an NFL rookie record for completions (379) while also producing the 4th-most passing yards (3,782) in NFL rookie history, trailing only Andrew Luck in 2012 (4,374), Cam Newton in 2011 (4,051) and Jameis Winston in 2015 (4,042)
- Attempted 134 consecutive passes without an INT from 9/11/16-10/9/16, which marked the 3rd-longest streak to begin a career in NFL history, behind Dak Prescott (176, 9/11/16-10/16/16) and Tom Brady (162, 11/23/00-10/28/01)
- Named NFL Offensive Rookie of the Month for September after completing 66-of-102 (64.7%) attempts for 769 yards, 5 TDs, 0 INTs and a 103.8 passer rating
- Selected as NFC Offensive Player of the Week after going 23-of-31 (72.4%) for 301 yards, 2 TDs and a franchise-rookie-record 125.9 passer rating in the 34-3 win vs. Pit. (9/25/16)
- Became the first Eagles rookie QB to start in a season opener since Davey O'Brien in 1939 and the first to play on opening day since Randall Cunningham in 1985. Named the Eagles' starting QB just eight days before the season opener after the team traded QB Sam Bradford to the Vikings

#### **COLLEGE HIGHLIGHTS**

- A member of five straight NCAA Division I FCS national championship teams (2011-15) at North Dakota State, including two as a starter during the 2014 and 2015 seasons
- Captained the Bison to a 20-3 record (.870 winning percentage) in games that he started. Finished 3rd in school history in passing yards (5,115), passing TDs (45), completions (392), completion percentage (64.1%) and passer efficiency rating (153.9)
- ➤ Started the first 6 games of his senior year in 2015, but sustained a wrist injury and missed the following 8 contests. Returned for the national championship game and led North Dakota State to a 37-10 victory over Jacksonville State
- Earned the starting job as a junior in 2014 and opened all 16 games under center for the Bison. Led North Dakota State to a 15-1 season that culminated with a 29-27 win against Illinois State in the national championship game
- Posted a career year in 2014, setting single-season school records in passing yards (3,111), pass attempts (358) and completions (228), while throwing 25 TDs against 10 INTs

#### **TRANSACTIONS**

IIIAIIOAO	110110
2016	Drafted by PHI in 1st round (2nd overall)
	Signed 4-year contract
12/12/17	Placed on Injured Reserve (knee)
4/29/19	5th-year option exercised by PHI
6/6/19	Agreed to terms with PHI on 4-year contract extension



## **RAEQUAN WILLIAMS 61 DT**



Height: 6-4 Weight: 305 DOB: Feb. 14, 1997 (Age 23)

NFL Experience: Rookie (1st with Eagles) Draft: UDFA-20 by PHI

College: Michigan State Hometown (HS): Chicago, IL (DePaul College Prep)

							CAREE	R ST	ATIST	ıcs								
TACKLES         PASS DEFENSE         FUMBLES         DEF SNAPS															SNAPS			
Year	Team	GP/S	Total	Solo	Asst	TFL	Sacks	Int	Yds	Lg	TD	PD	QPH	FF	FR	Yds	No	Pct
2020	Philadelphia	6/0	5	3	2	1	1.0	0	0		0	0	2	0	0	0	98	9%
Totals		6/0	5	3	2	1	1.0	0	0		0	0	2	0	0	0		

CA	REER HIG	нѕ
Tackles	3	12/6/20 at GB
Sacks	1.0	1/3/21 vs. Was
INTs		
PDs		
FFs		
FRs		

	2020 GAME-BY-GAME STATISTICS (PHI)												
Date	Орр		GP/S	Tot	Solo	Sk	Int	PD	FF	FR	Snaps	Pct	
Sep 13	at Was	L		EAGLES PRACTICE SQUAD									
Sep 20	LAR	L			EAGLES PRACTICE SQUAD								
Sep 27	Cin	Т			EAGLES PRACTICE SQUAD								
Oct 4	at SF	W			EAGLES PRACTICE SQUAD								
Oct 11	at Pit	L		EAGLES PRACTICE SQUAD									
Oct 18	Bal	L		EAGLES PRACTICE SQUAD									
Oct 22	NYG	W				EAG	LES P	RACT	ICE S	QUAD	)		
Nov 1	Dal	W	1/0	0	0	0.0	0	0	0	0	16	20%	
Nov 15	at NYG	L				EAG	LES P	RACT	ICE S	QUAD	)		
Nov 22	at Cle	L				EAG	LES P	RACT	ICE S	QUAD	)		
Nov 30	Sea	L				EAG	LES P	RACT	ICE S	QUAD	)		
Dec 6	at GB	L	1/0	3	2	0.0	0	0	0	0	22	36%	
Dec 13	NO	W	1/0	0	0	0.0	0	0	0	0	9	14%	
Dec 20	at Ari	L	1/0	0	0	0.0	0	0	0	0	-11	16%	
Dec 27	at Dal	L	1/0	-1	0	0.0	0	0	0	0	19	27%	
Jan 3	Was	L	1/0	1	1	1.0	0	0	0	0	21	33%	
Totals			6/0	5	3	1.0	0	0	0	0	98	9%	

#### **2020 SEASON - EAGLES**



#### **COLLEGE HIGHLIGHTS**

- Appeared in 50 career games (42 starts) over four years at Michigan State. Totaled 160 tackles, including 29 TFLs, 8 PDs, 3 FFs and 11.5 sacks.
- Ended his collegiate career with 42 consecutive starts, making the longest streak by a positional player in the Mark Dantonio era.
- Two-time Associated Press All-Big Ten first-team selection (2018, 2019). Only second player in MSU history to win the team's Iron Man Award for strength and conditioning three consecutive seasons (2017, 2018, 2019)

#### **TRANSACTIONS**

2020 Signed by PHI as undrafted free agent

**9/5/2020** Waived by PHI

9/6/2020 Signed by PHI to practice squad12/9/2020 Signed by PHI to active roster





### CALEB WILSON 83 | TE



Height: 6-4 Weight: 240 DOB: Jul. 15, 1996 (Age 24)

NFL Experience: 1st Year (1st with Eagles) Draft: D7-19 (254 overall) by Ari Acquired: FA-20

College: UCLA Hometown (HS): Dallas, TX (Serra)

	2020	SE
	<b>•</b>	
APS		

		CARE	ER S	TATI	STICS	5			
				RE		OFF SNAPS			
Year	Team	GP/S	Rec	Yds	Avg	Lg	TD	No	Pct
2020	Philadelphia	5/0	0	0			0	9	1%
Totals		5/0	0	0			0		

CA	CAREER HIGHS									
Receptions										
Receiving Yards										
Receiving Long										
Receiving TDs										

	2020	GA	ME-B	r-GAI	ME S1	TATIS	TICS	(PH	I)		
					RE	CEIVIN	G		SN	APS	
Date	Орр		GP/S	Rec	Yds	Avg	Lg	TD	No	Pct	
Sep 13	at. Was	L			EA	GLES P	RACTIC	E SQU	AD		
Sep 20	LAR	L			EA	GLES P	RACTIC	E SQU	AD		
Sep 27	Cin	Т			EA	GLES P	RACTIC	E SQU	AD		
Oct 4	at SF	W	EAGLES PRACTICE SQUAD								
Oct 11	at Pit	L	EAGLES PRACTICE SQUAD								
Oct 18	Bal	L	EAGLES PRACTICE SQUAD								
Oct 22	NYG	W			EA	GLES P	RACTIC	E SQU	AD		
Nov 1	Dal	W			EA	GLES P	RACTIC	E SQU	AD		
Nov 15	at NYG	L	1/0	0	0			0	0	0%	
Nov 22	at Cle	L	1/0	0	0			0	0	0%	
Nov 30	Sea	L	1/0	0	0			0	5	7%	
Dec 6	at GB	L			EA	GLES P	RACTIC	E SQU	AD		
Dec 13	NO	W			EA	GLES P	RACTIC	E SQU	AD		
Dec 20	at Ari	L			EA	GLES P	RACTIC	E SQU	AD		
Dec 27	at Dal	L	1/0	0	0			0	0	0%	
Jan 3	Was	L	1/0	0	0			0	4	6%	

5/0

Totals

#### **2020 SEASON - EAGLES**

#### **COLLEGE HIGHLIGHTS**

- Appeared in 29 games (17 starts) and totaled 114 receptions for 1,675 yards and 5 TDs.
- In 2018, started all 12 games and led the team with 60 receptions and 965 receiving yards, which were the highest totals ever by a TE in school history. Named first-team All-Pac-12 by league coaches and Associated Press.
- ▶ In 2017, started 5 games and totaled 38 catches for 490 yards before having a season-ending injury.
- 2016, saw action in 12 games, finished with 16 receptions for 220 yards.

#### **TRANSACTIONS**

2019	Drafted by ARI in 7th round (254th overall)
	Signed 4-year contract
8/31/19	Waived by ARI
9/1/19	Signed by ARI to practice squad
12/13/19	Signed by WAS
8/3/20	Waived by WAS
8/4/20	Claimed by PHI
9/4/20	Waived by PHI
9/6/20	Signed by PHI to practice squad
12/26/20	Signed by PHI to active roster





# ROSTER BREAKDOWN

**2020 EAGLES STATISTICS** 

**PLAYER BIOS** 

**ROSTER BREAKDOWN** 

**RECORD BOOK** 

NFL STATISTICS

OFF THE FIELD

## **ALPHABETICAL ROSTER**



#	NAME	POS	нт	WT	DOB	AGE	EXP	COLLEGE	HOMETOWN	HOW ACQ
19	Arcega-Whiteside, J.J.	WR	6-2	225	12/31/96	24	2	Stanford	Roebuck, SC	D2b-19
37	Arnold, Grayland	S	5-10	187	9/4/97	23	R	Baylor	Kountze, TX	UDFA-20
58 59	Avery, Genard Bachie, Joe	DE LB	6-0 6-2	250 231	4/26/95 2/26/98	25 22	3 R	Memphis Michigan State	Grenada, MS Brook Park, OH	T-Cle-19 PS-NO-20
96	Barnett, Derek	DE	6-3	259	6/25/96	24	4	Tennessee	Brentwood, TN	D1-17
30	Clement, Corey	RB	5-10	220	11/2/94	26	4	Wisconsin	Glassboro, NJ	UDFA-17
91	Cox, Fletcher	DT	6-4	310	12/13/90	30	9	Mississippi State	Yazoo City, MS	D1-12
81 75	Croom, Jason Curry, Vinny	TE DE	6-5 6-3	246 279	2/28/94 6/30/88	26 32	3 9	Tennessee Marshall	Norcross, GA Neptune, NJ	FA-20 FA-19
57	Edwards, T.J.	LB	6-1	242	8/12/96	24	2	Wisconsin	Lake Villa, IL	UDFA-19
4	Elliott, Jake	K	5-9	167	1/21/95	25	4 2	Memphis	La Grange, IL	PS-Cin-17
22	Epps, Marcus	S	6-0	191	1/27/96	24	2	Wyoming	Huntington Beach, CA	W-Min-19
86 36	Ertz, Zach Ford, Rudy	TE S	6-5 6-0	250 204	11/10/90 11/1/94	30 26	8	Stanford Auburn	Danville, CA New Hope, AL	D2-13 T-Ari-19
13	Fulgham, Travis	WR	6-2	215	9/13/95	25	4	Old Dominion	Ashburn, VA	W-GB-20
88	Goedert, Dallas	TE	6-5	256	1/3/95	26	3	South Dakota State	Britton, SD	D2-18
55	Graham, Brandon	DE DT	6-2	265	4/3/88	32	11	Michigan	Detroit, MI	D1-10
93 67	Hargrave, Javon Herbig, Nate	C/G	6-2 6-4	305 334	2/7/93 7/10/98	27 22	5 2	South Carolina State Stanford	Salisbury, NC Honolulu, HI	FA-Pit-20 UDFA-19
82	Hightower, John	WR	6-2	190	5/31/96	24	R	Boise State	Upper Marlboro, MD	D5-20
32	Huntley, Jason	RB	5-9	195	4/20/98	22	R	New Mexico State	Arlington, TX	W-Det-20
2 10	Hurts, Jalen Jackson, DeSean	QB WR	6-1 5-10	223 175	8/7/98 12/1/86	22 34	R 13	Oklahoma California	Channelview, TX Long Beach, CA	D2-20 T-TB-19
97	Jackson, Malik	DT	6-5	290	1/11/90	31	9	Tennessee	Van Nuys, CA	FA-19
38	Jacquet, Michael	CB	6-1	203	1/29/97	23	R	Louisiana	Beaumont, TX	UDFA-20
17	Jeffery, Alshon	WR	6-3	218	2/14/90	30	9	South Carolina	St. Matthews, SC	FA-Chi-17
1 74	Johnston, Cameron	P C	5-11 6-4	194 301	2/24/92 6/7/97	28 23	3 R	Ohio State	Geelong, Australia	FA-18
/4 62	Juriga, Luke Kelce, Jason	C	6-4 6-3	295	6/7/97 11/5/87	23 33	10	Western Michigan Cincinnati	Aurora, IL Cleveland, OH	UDFA-20 D6a-11
45	Lovato, Rick	ĹŠ	6-2	249	9/9/92	28	4	Old Dominion	Middletown, NJ	FA-16
68	Mailata, Jordan	Т	6-8	346	3/31/97	23	3		Sydney, Australia	D7-18
76	McGill, T.Y.	DT	6-0	299 315	11/23/92	28 25	6 2	North Carolina State	Jesup, GA	FA-20
66 69	Pierschbacher, Ross Pryor, Matt	OL G/T	6-4 6-7	315	6/5/95 12/16/94	25	3	Alabama TCU	Cedar Falls, IA Lakewood, CA	PS-Was-20 D6-18
18	Reagor, Jalen	WR	5-11	197	1/2/99	22	R	TCU	Waxahachie, TX	D1-20
48	Riley, Elijah	DB	5-11	214	6/12/98	22	R	Army	Selden, NY	UDFA-20
85	Rodgers, Richard	TE	6-4	257	1/22/92	28	6	California	Shrewsbury, MA	FA-20
26 35	Sanders, Miles Scott, Boston	RB RB	5-11 5-6	211 203	5/1/97 4/27/95	23 25	2	Penn State Louisiana Tech	Pittsburgh, PA	D2a-19 PS-NO-18
73	Seumalo, Isaac	OL	6-4	303	10/29/93	27	2 5	Oregon State	Zachary, LA Corvallis, OR	D3-16
49	Singleton, Alex	LB	6-2	240	12/7/93	27	2	Montana State	Thousand Oaks, CA	FA-19
24	Slay, Darius	CB	6-0	190	1/1/91	30	8	Mississippi State	Brunswick, GA	T-Det-20
53	Smith, Rashad	LB	6-1	220	4/20/97	23	R	Florida Atlantic	Florida City, FL	FA-20
7 64	Sudfeld, Nate Toth, Brett	QB T	6-6 6-6	227 304	10/7/93 9/1/96	27 24	5 2	Indiana Army	Modesto, CA Charleston, SC	FA-17 W-Ari-20
42	Wallace, K'Von	Ś	5-11	205	7/25/97	23	Ŕ	Clemson	Highland Springs, VA	D4a-20
84	Ward, Greg	WR	5-11	190	7/12/95	25	2	Houston	Tyler, TX	FA-19
80	Watkins, Quez	WR	6-0	193	6/9/99	21	R	Southern Mississippi	Athens, AL	D6b-20
11 61	Wentz, Carson Williams, Raequan	QB DT	6-5 6-4	237 305	12/30/92 2/14/97	28 23	5 R	North Dakota State Michigan State	Bismarck, ND Chicago, IL	D1-16 UDFA-20
83	Wilson, Caleb	TE	6-4	235	7/15/96	24	ï	UCLA	Warner Robins, GA	W-Was-20
					DEC	ERVE/IN	ILIBED			
54	Bradley, Shaun	LB	6-1	240	4/8/97	23	R	Temple	Mount Holly, NJ	D6a-20
77	Dillard, Andre	Т	6-5	315	10/3/95	25	2	Washington State	Woodinville, WA	D1-19
63	Driscoll, Jack	T	6-5	312	4/1/97	23	R	Auburn	Madison, CT	D4b-20
47 39	Gerry, Nathan James, Craig	LB CB	6-2 5-10	230 195	2/23/95 4/29/96	25 24	2	Nebraska Southern Illinois	Sioux Falls, SD Edwardsville, IL	D5b-17 FA-19
65	Johnson, Lane	T	6-6	317	5/8/90	30	8	Oklahoma	Groveton, TX	D1-13
34	LeBlanc, Cre'Von	CB	5-10	190	7/25/94	26	5	Florida Atlantic	Belle Glade, FL	W-Det-18
29	Maddox, Avonte	CB	5-9	184	3/31/96	24	3	Pittsburgh	Detroit, MI	D4a-18
23	McLeod, Rodney Opeta Sua	S G	5-10 6-4	195 305	6/23/90	30 24	9	Virginia Weber State	Hyattsville, MD Stansbury Park, UT	FA-LAR-16
78	Perkins, Joshua	TE	6-3	241	8/15/96 8/5/93	27	3	Washington	Cerritos, CA	UDFA-19 FA-18
71	Peters, Jason	G/T	6-4	328	1/22/82	38	17	Arkansas	Queen City, TX	T-Buf-09
98	Ridgeway, Hassan	DT	6-3	305	11/2/94	26	5	Texas	Mansfield, TX	T-Ind-19
50	Riley, Duke	LB	6-1	224	8/9/94	26	4	LSU	River Ridge, LA	T-Atl-19
41 94	Seymour, Kevon Sweat, Josh	CB DE	6-0 6-5	185 251	11/30/93 3/29/97	27 23	4 3	USC Florida State	Pasadena, CA Chesapeake, VA	FA-20 D4b-18
52	Taylor, Davion	LB	6-1	230	8/5/98	22	R	Colorado	Magnolia, MS	D3-20
	,,									
				DEC						
					SERVE/PHYSIC					
79	Brooks, Brandon	G	6-5	335	8/19/89	31	NABLE T 9	O PERFORM Miami (OH)	Milwaukee, WI	FA-Hou-16
79	Brooks, Brandon	G	6-5		8/19/89		9		Milwaukee, WI	FA-Hou-16
79 21	Brooks, Brandon Mills, Jalen	G S	6-0	335 191	8/19/89	31 ERVE/CC 26	9 VID-19 5	Miami (OH)	Milwaukee, WI DeSoto, TX	FA-Hou-16 D7a-16
				335	8/19/89 RESE	31 ERVE/CC	9 VID-19	Miami (OH)		
21	Mills, Jalen	S	6-0	335 191	8/19/89 RESE 4/6/94 1/17/92	31 ERVE/CC 26 28	9 VID-19 5 8	Miami (OH)	DeSoto, TX	D7a-16
21	Mills, Jalen	S	6-0	335 191	8/19/89 RESE 4/6/94 1/17/92	31 ERVE/CC 26	9 VID-19 5 8	Miami (OH)	DeSoto, TX	D7a-16
21 31 16 89	Mills, Jalen Robey-Coleman, Nickell Burnett, Deontay Butler, Hakeem	S CB WR TE	6-0 5-8 6-0 6-5	335 191 180	8/19/89  RESE 4/6/94 1/17/92  PRA 10/4/97 5/16/96	31 ERVE/CO 26 28 ACTICE S 23 24	9 VID-19 5 8 SQUAD 2 1	Miami (OH)  LSU USC  USC lowa State	DeSoto, TX Frostproof, FL Gardena, CA Fort Bend, TX	D7a-16 FA-LAR-20 FA-19 PS-Car-20
21 31 16 89 33d	Mills, Jalen Robey-Coleman, Nickell Burnett, Deontay Butler, Hakeem Countess, Blake	S CB WR TE S	6-0 5-8 6-0 6-5 5-10	191 180 186 227 191	8/19/89  RESE 4/6/94 1/17/92  PRA 10/4/97 5/16/96 8/8/93	31 ERVE/CO 26 28 ACTICE S 23 24 27	9 5 8 8 9 9 9 9 9 9 9 9 1 5 1 5	Miami (OH)  LSU USC  USC  lowa State Auburn	DeSoto, TX Frostproof, FL Gardena, CA Fort Bend, TX Olney, MD	D7a-16 FA-LAR-20 FA-19 PS-Car-20 FA-20
21 31 16 89 33d 90	Mills, Jalen Robey-Coleman, Nickell Burnett, Deontay Butler, Hakeem Countess, Blake Hester, Treyvon	S CB WR TE S DT	6-0 5-8 6-0 6-5 5-10 6-2	191 180 186 227 191 304	RESE 4/6/94 1/17/92 PRA 10/4/97 5/16/96 8/8/93 9/21/92	31 ERVE/CO 26 28 ACTICE S 23 24 27 28	9 VID-19 5 8 SQUAD 2 1 5	USC USC USC USC USC USC Lowa State Auburn Toledo	DeSoto, TX Frostproof, FL Gardena, CA Fort Bend, TX Olney, MD Pittsburgh, PA	D7a-16 FA-LAR-20 FA-19 PS-Car-20 FA-20
21 31 16 89 33d 90 47	Mills, Jalen Robey-Coleman, Nickell Burnett, Deontay Butler, Hakeem Countess, Blake Hester, Treyvon Hill, Lavert	S CB WR TE S DT CB RB	6-0 5-8 6-0 6-5 5-10 6-2 5-10	191 180 186 227 191 304 190	RESE 4/6/94 1/17/92 PR/ 10/4/97 5/16/96 8/8/93 9/21/92 10/3/98	31 ERVE/CO 26 28 ACTICE S 23 24 27 28 22	9 5 8 8 8 9 9 9 9 9 9 9 9 1 1 5 4 R	Miami (OH)  LSU USC  USC lowa State Auburn Toledo Michigan	DeSoto, TX Frostproof, FL Gardena, CA Fort Bend, TX Olney, MD Pittsburgh, PA Detroit, MI	D7a-16 FA-LAR-20 FA-19 PS-Car-20 FA-20 FA-20
21 31 16 89 33d 90 47 33o	Mills, Jalen Robey-Coleman, Nickell Burnett, Deontay Butler, Hakeem Countess, Blake Hester, Treyvon Hill, Lavert Holyfield, Elijah	S CB WR TE S DT	6-0 5-8 6-0 6-5 5-10 6-2	191 180 186 227 191 304 190 215	RESE 4/6/94 1/17/92 PRA 10/4/97 5/16/96 8/8/93 9/21/92 10/3/98 11/30/97	31 ERVE/CO 26 28 ACTICE S 23 24 27 28 22	9 5 8 8 9 9 9 9 9 9 9 9 9 1 5 4 8	USC Iowa State Auburn Toledo Michigan Georgia	DeSoto, TX Frostproof, FL Gardena, CA Fort Bend, TX Olney, MD Pittsburgh, PA Detroit, MI College Park, GA	D7a-16 FA-LAR-20 FA-19 PS-Car-20 FA-20 FA-20 PS-Car-19
21 31 16 89 33d 90 47 33o 46d 28	Mills, Jalen Robey-Coleman, Nickell Burnett, Deontay Butler, Hakeem Countess, Blake Hester, Treyvon Hill, Lavert Holyfield, Elijah Houston, Jameson Howard, Jordan	S CB WR TE S DT CB RB CB RB	6-0 5-8 6-0 6-5 5-10 6-2 5-10 5-11 6-0	191 180 186 227 191 304 190 215 198 224	RESE 4/6/94 1/17/92  PRA 10/4/97 5/16/96 8/8/93 9/21/92 10/3/98 11/30/97 6/30/96 11/2/94	31 26 28 ACTICE S 23 24 27 28 22 23 24 26	9 5 8 8 8 8 9 9 1 5 4 R 1 R 5	Miami (OH)  LSU USC  lowa State Auburn Toledo Michigan Georgia Baylor Indiana	DeSoto, TX Frostproof, FL  Gardena, CA Fort Bend, TX Olney, MD Pittsburgh, PA Detroit, MI College Park, GA Austin, TX Gardendale, AL	D7a-16 FA-LAR-20 FA-19 PS-Car-20 FA-20 FA-20 PS-Car-19 FA-20 FA-20
21 31 16 89 33d 90 47 33o 46d 28 95	Mills, Jalen Robey-Coleman, Nickell Burnett, Deontay Butler, Hakeem Countess, Blake Hester, Treyvon Hill, Lavert Holyfield, Elijah Houston, Jameson Howard, Jordan Ostman, Joe	S CB WR TE S DT CB RB CB RB	6-0 5-8 6-0 6-5 5-10 6-2 5-10 5-10 5-11 6-0 6-3	186 227 191 304 190 215 198 224 259	RESE 4/6/94 1/17/92 PRA 10/4/97 5/16/96 8/8/93 9/21/92 10/3/98 11/30/97 6/30/96 11/2/94 7/12/95	31 26 28 ACTICE S 23 24 27 28 22 23 24 22 23 24 25	9 5 8 6 QUAD 2 1 5 4 R 1 R 5 5 2	USC USC USC USC Iowa State Auburn Toledo Michigan Georgia Baylor Indiana Central Michigan	DeSoto, TX Frostproof, FL  Gardena, CA Fort Bend, TX Olney, MD Pittsburgh, PA Detroit, MI College Park, GA Austin, TX Gardendale, AL St. Ignace, MI	D7a-16 FA-LAR-20 FA-19 PS-Car-20 FA-20 FA-20 PS-Car-19 FA-20 FA-20 UDFA-18
21 31 16 89 33d 90 47 33o 46d 28 95 76	Mills, Jalen Robey-Coleman, Nickell  Burnett, Deontay Butler, Hakeem Countess, Blake Hester, Treyvon Hill, Lavert Holyfield, Elijah Houston, Jameson Howard, Jordan Ostman, Joe Tucker, Casey	S CB WR TE S DT CB RB CB RB DE T	6-0 5-8 6-0 6-5 5-10 6-2 5-10 5-11 6-0 6-3 6-6	186 227 191 304 190 215 198 224 259 315	RESE 4/6/94 1/17/92 PRA 10/4/97 5/16/96 8/8/93 9/21/92 10/3/98 11/30/97 6/30/96 11/2/94 7/12/95 9/26/95	26 28 ACTICE S 23 24 27 28 22 23 24 26 25 25	9 5 8 8 QUAD 2 1 5 4 R 1 R 5 2	USC USC USC lowa State Auburn Toledo Michigan Georgia Baylor Indiana Central Michigan Arizona State	DeSoto, TX Frostproof, FL  Gardena, CA Fort Bend, TX Olney, MD Pittsburgh, PA Detroit, MI College Park, GA Austin, TX Gardendale, AL St. Ignace, MI Chandler, AZ	D7a-16 FA-LAR-20 FA-19 PS-Car-20 FA-20 FA-20 PS-Car-19 FA-20 UDFA-18 W-Det-20
21 31 16 89 33d 90 47 33o 46d 28 95	Mills, Jalen Robey-Coleman, Nickell Burnett, Deontay Butler, Hakeem Countess, Blake Hester, Treyvon Hill, Lavert Holyfield, Elijah Houston, Jameson Howard, Jordan Ostman, Joe	S CB WR TE S DT CB RB CB RB	6-0 5-8 6-0 6-5 5-10 6-2 5-10 5-10 5-11 6-0 6-3	186 227 191 304 190 215 198 224 259	RESE 4/6/94 1/17/92 PRA 10/4/97 5/16/96 8/8/93 9/21/92 10/3/98 11/30/97 6/30/96 11/2/94 7/12/95	31 26 28 ACTICE S 23 24 27 28 22 23 24 22 23 24 25	9 5 8 6 QUAD 2 1 5 4 R 1 R 5 5 2	USC USC USC USC Iowa State Auburn Toledo Michigan Georgia Baylor Indiana Central Michigan	DeSoto, TX Frostproof, FL  Gardena, CA Fort Bend, TX Olney, MD Pittsburgh, PA Detroit, MI College Park, GA Austin, TX Gardendale, AL St. Ignace, MI	D7a-16 FA-LAR-20 FA-19 PS-Car-20 FA-20 FA-20 PS-Car-19 FA-20 UDFA-18
21 31 16 89 33d 90 47 33o 46d 28 95 76	Mills, Jalen Robey-Coleman, Nickell  Burnett, Deontay Butler, Hakeem Countess, Blake Hester, Treyvon Hill, Lavert Holyfield, Elijah Houston, Jameson Howard, Jordan Ostman, Joe Tucker, Casey	S CB WR TE S DT CB RB CB RB DE T	6-0 5-8 6-0 6-5 5-10 6-2 5-10 5-11 6-0 6-3 6-6	186 227 191 304 190 215 198 224 259 315	RESE 4/6/94 1/17/92 PRA 10/4/97 5/16/96 8/8/93 9/21/92 10/3/98 11/30/97 6/30/96 11/2/94 7/12/95 9/26/95	31 ERVE/CC 28 ACTICE S 23 24 27 28 22 22 23 24 25 25 25 23	9 5 8 8 6 QUAD 2 1 5 4 R 1 R 5 2 1 R	USC Iowa State Auburn Toledo Michigan Georgia Baylor Indiana Central Michigan Arizona State Auburn	DeSoto, TX Frostproof, FL  Gardena, CA Fort Bend, TX Olney, MD Pittsburgh, PA Detroit, MI College Park, GA Austin, TX Gardendale, AL St. Ignace, MI Chandler, AZ	D7a-16 FA-LAR-20 FA-19 PS-Car-20 FA-20 FA-20 PS-Car-19 FA-20 UDFA-18 W-Det-20
21 31 16 89 33d 90 47 33o 46d 28 95 76	Mills, Jalen Robey-Coleman, Nickell  Burnett, Deontay Butler, Hakeem Countess, Blake Hester, Treyvon Hill, Lavert Holyfield, Elijah Houston, Jameson Howard, Jordan Ostman, Joe Tucker, Casey	S CB WR TE S DT CB RB CB RB DE T	6-0 5-8 6-0 6-5 5-10 6-2 5-10 5-11 6-0 6-3 6-6	186 227 191 304 190 215 198 224 259 315	RESE 4/6/94 1/17/92 PR.4 10/4/97 5/16/96 8/8/93 9/21/92 10/3/98 11/30/97 6/30/96 11/2/94 7/12/95 9/26/95	31 ERVE/CC 28 ACTICE S 23 24 27 28 22 22 23 24 25 25 25 23	9 5 8 8 6 QUAD 2 1 5 4 R 1 R 5 2 1 R	USC Iowa State Auburn Toledo Michigan Georgia Baylor Indiana Central Michigan Arizona State Auburn	DeSoto, TX Frostproof, FL  Gardena, CA Fort Bend, TX Olney, MD Pittsburgh, PA Detroit, MI College Park, GA Austin, TX Gardendale, AL St. Ignace, MI Chandler, AZ	D7a-16 FA-LAR-20 FA-19 PS-Car-20 FA-20 FA-20 PS-Car-19 FA-20 UDFA-18 W-Det-20
21 31 16 89 33d 90 47 33o 46d 28 95 76	Mills, Jalen Robey-Coleman, Nickell Burnett, Deontay Butler, Hakeem Countess, Blake Hester, Treyvon Hill, Lavert Holyfield, Elijah Houston, Jameson Howard, Jordan Ostman, Joe Tucker, Casey Wanogho, Prince Tega	S CB WR TE S DT CB RB CB RB DE T	6-0 5-8 6-5 5-10 6-2 5-10 5-11 6-0 6-3 6-6 6-5	186 227 191 304 190 215 198 224 259 315 309	8/19/89  RESE 4/6/94 1/17/92  PR/ 10/4/97 5/16/96 8/8/93 9/21/92 10/3/98 11/30/97 6/30/96 11/2/94 7/12/95 9/26/95 11/22/97  IPP PRACTION S/8/92	31 ERVE/CC 26 28 ACTICE S 23 24 27 28 22 23 24 26 25 23 CCE SQUA	9  VID-19  5  8  QUAD  2  1  5  4  R  1  R  5  2  1  R	LSU USC USC lowa State Auburn Toledo Michigan Georgia Baylor Indiana Central Michigan Arizona State Auburn IPTION lowa State	DeSoto, TX Frostproof, FL  Gardena, CA Fort Bend, TX Olney, MD Pittsburgh, PA Detroit, MI College Park, GA Austin, TX Gardendale, AL St. Ignace, MI Chandler, AZ Elmore, AL	D7a-16 FA-LAR-20 FA-19 PS-Car-20 FA-20 FA-20 PS-Car-19 FA-20 FA-20 UDFA-18 W-Det-20 D6c-20
21 31 16 89 33d 90 47 33o 46d 28 95 76	Mills, Jalen Robey-Coleman, Nickell Burnett, Deontay Butler, Hakeem Countess, Blake Hester, Treyvon Hill, Lavert Holyfield, Elijah Houston, Jameson Howard, Jordan Ostman, Joe Tucker, Casey Wanogho, Prince Tega	S CB WR TE S DT CB RB CB RB DE T	6-0 5-8 6-5 5-10 6-2 5-10 5-11 6-0 6-3 6-6 6-5	186 227 191 304 190 215 198 224 259 315 309	RESE 4/6/94 1/17/92 PR/ 10/4/97 5/16/96 8/8/93 9/21/92 10/3/98 11/30/97 6/30/96 11/2/94 7/12/95 9/26/95 11/22/97	31 ERVE/CC 26 28 ACTICE S 23 24 27 28 22 23 24 26 25 23 CCE SQUA	9  VID-19  5  8  QUAD  2  1  5  4  R  1  R  5  2  1  R	LSU USC USC lowa State Auburn Toledo Michigan Georgia Baylor Indiana Central Michigan Arizona State Auburn IPTION lowa State	DeSoto, TX Frostproof, FL  Gardena, CA Fort Bend, TX Olney, MD Pittsburgh, PA Detroit, MI College Park, GA Austin, TX Gardendale, AL St. Ignace, MI Chandler, AZ Elmore, AL	D7a-16 FA-LAR-20 FA-19 PS-Car-20 FA-20 FA-20 PS-Car-19 FA-20 UDFA-18 W-Det-20 D6c-20

## NUMERICAL ROSTER



#	NAME Compress Johnston	POS	HT	WT	DOB	AGE	EXP	COLLEGE Ohio State	HOMETOWN	HOW ACQ
1 2	Cameron Johnston Jalen Hurts	P QB	5-11 6-1	194 223	2/24/92 8/7/98	28 22	3 R	Ohio State Oklahoma	Geelong, Australia Channelview, TX	FA-18 D2-20
4	Jake Elliott	K	5-9	167	1/21/95	25	4	Memphis	La Grange, IL	PS-Cin-17
7 10	Nate Sudfeld DeSean Jackson	QB WR	6-6 5-10	227 175	10/7/93 12/1/86	27 34	5 13	Indiana California	Modesto, CA Long Beach, CA	FA-1 <i>7</i> T-TB-19
11	Carson Wentz	QB	6-5	237	12/30/92	28	5	North Dakota State	Bismarck, ND	D1-16
13 17	Travis Fulgham	WR WR	6-2 6-3	215 218	9/13/95	25 30	2 9	Old Dominion South Carolina	Ashburn, VA	W-GB-20
18	Alshon Jeffery Jalen Reagor	WR	5-11	197	2/14/90 1/2/99	22	R	TCU	St. Matthews, SC Waxahachie, TX	FA-Chi-17 D1-20
19	J.J. Arcega-Whiteside	WR	6-2	225	12/31/96	24	2	Stanford	Roebuck, SC	D2b-19
22 24	Marcus Epps Darius Slay	S CB	6-0 6-0	191 190	1/27/96 1/1/91	24 30	2 8	Wyoming Mississippi State	Huntington Beach, CA Brunswick, GA	W-Min-19 T-Det-20
26	Miles Sanders	RB	5-11	211	5/1/97	23	2	Penn State	Pittsburgh, PA	D2a-19
30	Corey Clement	RB	5-10	220	11/2/94	26	4 R	Wisconsin	Glassboro, NJ	UDFA-17
32 35	Jason Huntley Boston Scott	RB RB	5-9 5-6	195 203	4/20/98 4/27/95	22 25	2 2	New Mexico State Louisiana Tech	Arlington, TX Zachary, LA	W-Det-20 PS-NO-18
36	Rudy Ford	S	6-0	204	11/1/94	26	4	Auburn	New Hope, AL	T-Ari-19
37 38	Grayland Arnold Michael Jacquet	S CB	5-10 6-1	187 203	9/4/97 1/29/97	23 23	R R	Baylor Louisiana	Kountze, TX Beaumont, TX	UDFA-20 UDFA-20
42	K'Von Wallace	S	5-11	205	7/25/97	23	R	Clemson	Highland Springs, VA	D4a-20
45	Rick Lovato	LS	6-2	249	9/9/92	28	4	Old Dominion	Middletown, NJ	FA-16
48 49	Elijah Riley Alex Singleton	DB LB	5-11 6-2	214 240	6/12/98 12/7/93	22 27	R 2	Army Montana State	Selden, NY Thousand Oaks, CA	UDFA-20 FA-19
53	Rashad Smith	LB	6-1	220	4/20/97	23	Ŕ	Florida Atlantic	Florida City, FL	FA-20
55	Brandon Graham	DE	6-2	265	4/3/88	32	11	Michigan	Detroit, MI	D1-10
57 58	T.J. Edwards Genard Avery	LB DE	6-1 6-0	242 250	8/12/96 4/26/95	24 25	2	Wisconsin Memphis	Lake Villa, IL Grenada, MS	UDFA-19 T-Cle-19
59	Joe Bachie	LB	6-2	231	2/26/98	22	R	Michigan State	Brook Park, OH	PS-NO-20
61 62	Raequan Williams Jason Kelce	DT C	6-4 6-3	305 295	2/14/97 11/5/87	23 33	R 10	Michigan State Cincinnati	Chicago, IL Cleveland, OH	UDFA-20 D6a-11
64	Brett Toth	Т	6-6	304	9/1/96	24	2	Army	Charleston, SC	W-Ari-20
66	Ross Pierschbacher	OL C/C	6-4	315	6/5/95	25	2	Alabama	Cedar Falls, IA	PS-Was-20
67 68	Nate Herbig Jordan Mailata	C/G T	6-4 6-8	334 346	7/10/98 3/31/97	22 23	2	Stanford 	Honolulu, HI Sydney, Australia	UDFA-19 D7-18
69	Matt Pryor	G/T	6-7	332	12/16/94	26	3	TCU	Lakewood, CA	D6-18
73	Isaac Seumalo	OL	6-4 6-4	303	10/29/93	27 23	5 R	Oregon State	Corvallis, OR	D3-16
74 75	Luke Juriga Vinny Curry	C DE	6-4 6-3	301 279	6/7/97 6/30/88	32	Я 9	Western Michigan Marshall	Aurora, IL Neptune, NJ	UDFA-20 FA-19
76	T.Y. McGill	DT	6-0	299	11/23/92	28	6	North Carolina State	Jesup, GA	FA-20
80 81	Quez Watkins Jason Croom	WR TE	6-0 6-5	193 246	6/9/99 2/28/94	21 26	R 3	Southern Mississippi Tennessee	Athens, AL Norcross, GA	D6b-20 FA-20
82	John Hightower	WR	6-2	190	5/31/96	24	R	Boise State	Upper Marlboro, MD	D5-20
83	Caleb Wilson	TE	6-4	235	7/15/96	24	1	UCLA	Warner Robins, GA	W-Was-20
84 85	Greg Ward Richard Rodgers	WR TE	5-11 6-4	190 257	7/12/95 1/22/92	25 28	2 6	Houston California	Tyler, TX Shrewsbury, MA	FA-19 FA-20
86	Zach Ertz	TE	6-5	250	11/10/90	30	8	Stanford	Danville, CA	D2-13
88 91	Dallas Goedert	TE DT	6-5 6-4	256 310	1/3/95 12/13/90	26 30	3 9	South Dakota State	Britton, SD	D2-18 D1-12
93	Fletcher Cox Javon Hargrave	DT	6-2	305	2/7/93	27	5	Mississippi State South Carolina State	Yazoo City, MS Salisbury, NC	FA-Pit-20
96	Derek Barnett	DE	6-3	259	6/25/96	24	4	Tennessee	Brentwood, TN	D1-17
97	Malik Jackson	DT	6-5	290	1/11/90	31	9	Tennessee	Van Nuys, CA	FA-19
					RES	ERVE/IN				
23	Rodney McLeod	S	5-10	195	6/23/90	30	9	Virginia	Hyattsville, MD	FA-LAR-16
29 34	Avonte Maddox Cre'Von LeBlanc	CB CB	5-9 5-10	184 190	3/31/96 7/25/94	24 26	3 5	Pittsburgh Florida Atlantic	Detroit, MI Belle Glade, FL	D4a-18 W-Det-18
39	Craig James	CB	5-10	195	4/29/96	24	2	Southern Illinois	Edwardsville, IL	FA-19
41 47	Kevon Seymour Nathan Gerry	CB LB	6-0 6-2	185 230	11/30/93 2/23/95	27 25	4	USC Nebraska	Pasadena, CA Sioux Falls, SD	FA-20 D5b-17
50	Duke Riley	LB	6-1	224	8/9/94	26	4	LSU	River Ridge, LA	T-Atl-19
52	Davion Taylor	LB	6-1	230	8/5/98	22	R	Colorado	Magnolia, MS	D3-20
54 63	Shaun Bradley Jack Driscoll	LB T	6-1 6-5	240 312	4/8/97 4/1/97	23 23	R R	Temple Auburn	Mount Holly, NJ Madison, CT	D6a-20 D4b-20
65	Lane Johnson	T	6-6	317	5/8/90	30	8	Oklahoma	Groveton, TX	D1-13
71 77	Jason Peters Andre Dillard	G/T T	6-4 6-5	328 315	1/22/82 10/3/95	38 25	17 2	Arkansas Washington State	Queen City, TX Woodinville, WA	T-Buf-09 D1-19
78	Sua Opeta	G	6-5 6-4	305	8/15/96	25	1	Washington State Weber State	Stansbury Park, UT	UDFA-19
94	Josh Sweat	DE	6-5	251	3/29/97	23	3	Florida State	Chesapeake, VA	D4b-18
98	Hassan Ridgeway Joshua Perkins	DT TE	6-3 6-3	305 241	11/2/94 8/5/93	26 27	5 3	Texas Washington	Mansfield, TX Cerritos, CA	T-Ind-19 FA-18
					SERVE/PHYSIC					
79	Brandon Brooks	G	6-5	335	8/19/89	31	9	Miami (OH)	Milwaukee, WI	FA-Hou-16
					RESI	ERVE/CO	VID <u>-19</u>			
21	Jalen Mills	S	6-0	191	4/6/94	26	5	LSU	DeSoto, TX	D7a-16
31	Nickell Robey-Coleman	СВ	5-8	180	1/17/92	28	8	USC	Frostproof, FL	FA-LAR-20
					PR/	ACTICE S	GUAD			
16	Deontay Burnett	WR	6-0	186	10/4/97	23	2	USC	Gardena, CA	FA-19
28	Jordan Howard	RB	6-0	224	11/2/94	26	5	Indiana	Gardendale, AL	FA-20
33d 33o	Blake Countess Elijah Holyfield	S RB	5-10 5-10	191 215	8/8/93 11/30/97	27 23	5 1	Auburn Georgia	Olney, MD College Park, GA	FA-20 PS-Car-19
46d	Jameson Houston	CB	5-11	198	6/30/96	24	R	Baylor	Austin, TX	FA-20
47	Lavert Hill	CB	5-10	190	10/3/98	22	R	Mićhigan	Detroit, MI	FA-20
72 76	Prince Tega Wanogho Casey Tucker	T T	6-5 6-6	309 315	11/22/97 9/26/95	23 25	R 1	Auburn Arizona State	Elmore, AL Chandler, AZ	D6c-20 W-Det-20
89	Hakeem Butler	TE	6-5	227	5/16/96	24	1	lowa State	Fort Bend, TX	PS-Car-20
90 95	Treyvon Hester Joe Ostman	DT DE	6-2 6-3	304 259	9/21/92 7/12/95	28 25	4	Toledo Central Michigan	Pittsburgh, PA St. Ignace, MI	FA-20 UDFA-18
73	Joe Ostman	DE	U-3	237	1/12/73	23		Sonia Michigan	OL ISHACE, MI	ODIA-10
					IPP PRACTI					
-	Matt Leo	DE	6-7	280	5/8/92	28	R	lowa State	Adelaide, Australia	FA-20
					PRACTIC	E SQUA	D COVID	)-19		
460	Adrian Killins	RB	5-8	177	1/2/98	23	R	Central Florida	Daytona Beach, FL	UDFA-20

## **POSITIONAL ROSTER**



ı	#	NAME	POS	нт	WT	DOB	AGE	EXP	COLLEGE	HOMETOWN	HOW ACQ
	2	Jalen Hurts	QB	6-1	223	8/7/98	22	R	Oklahoma	Channelview, TX	D2-20
ag.	7	Nate Sudfeld	QB	6-6	227	10/7/93	27	5	Indiana	Modesto, CA	FA-17
	11	Carson Wentz	QB	6-5	237	12/30/92	28	5	North Dakota State	Bismarck, ND	D1-16
	26	Miles Sanders	RB	5-11	211	5/1/97	23	2	Penn State	Pittsburgh, PA	D2a-19
	30	Corey Clement	RB	5-10	220	11/2/94	26	4	Wisconsin	Glassboro, NJ	UDFA-17
8	32	Jason Huntley	RB	5-9	195	4/20/98	22	R	New Mexico State	Arlington, TX	W-Det-20
	35	Boston Scott	RB	5-6	203	4/27/95	25	2	Louisiana Tech	Zachary, LA	PS-NO-18
	10	DeSean Jackson	WR	5-10	175	12/1/86	34	13	California	Long Beach, CA	T-TB-19
	13	Travis Fulgham	WR	6-2	215	9/13/95	25	2	Old Dominion	Ashburn, VA	W-GB-20
	17	Alshon Jeffery	WR	6-3	218	2/14/90	30	9	South Carolina	St. Matthews, SC	FA-Chi-17
×	19	J.J. Arcega-Whiteside	WR	6-2	225	12/31/96	24	2	Stanford	Roebuck, SC	D2b-19
≥	18	Jalen Reagor	WR	5-11	197	1/2/99	22	R	TCU	Waxahachie, TX	D1-20
	80	Quez Watkins	WR	6-0	193	6/9/99	21	R	Southern Mississippi	Athens, AL	D6b-20
	82	John Hightower	WR	6-2	190	5/31/96	24	R	Boise State	Upper Marlboro, MD	D5-20
	84	Greg Ward	WR	5-11	190	7/12/95	25	2	Houston	Tyler, TX	FA-19
	81	Jason Croom	TE	6-5	246	2/28/94	26	3	Tennessee	Norcross, GA	FA-20
	83	Caleb Wilson	TE	6-4	235	7/15/96	24	1	UCLA	Warner Robins, GA	W-Was-20
벁	85	Richard Rodgers	TE	6-4	257	1/22/92	28	6	California	Shrewsbury, MA	FA-20
	86	Zach Ertz	TE	6-5	250	11/10/90	30	8	Stanford	Danville, CA	D2-13
	88	Dallas Goedert	TE	6-5	256	1/3/95	26	3	South Dakota State	Britton, SD	D2-18
	62	Jason Kelce	С	6-3	295	11/5/87	33	10	Cincinnati	Cleveland, OH	D6a-11
ш	64	Brett Toth	Т	6-6	304	9/1/96	24	2	Army	Charleston, SC	W-Ari-20
	66	Ross Pierschbacher	OL	6-4	315	6/5/95	25	2	Alabama	Cedar Falls, IA	PS-Was-20
Ž	67	Nate Herbig	C/G	6-4	334	7/10/98	22	2	Stanford	Honolulu, HI	UDFA-19
SK.	68	Jordan Mailata	T	6-8	346	3/31/97	23	3		Sydney, Australia	D7-18
OFFENSIVE LINE	69	Matt Pryor	G/T	6-7	332	12/16/94	26	3	TCU	Lakewood, CA	D6-18
°	73	Isaac Seumalo	OL	6-4	303	10/29/93	27	5	Oregon State	Corvallis, OR	D3-16
	74	Luke Juriga	С	6-4	301	6/7/97	23	R	Western Michigan	Aurora, IL	UDFA-20
	55	Brandon Graham	DE	6-2	265	4/3/88	32	11	Michigan	Detroit, MI	D1-10
	58	Genard Avery	DE	6-0	250	4/26/95	25	3	Memphis	Grenada, MS	T-Cle-19
ENSIVE LINE	61	Raequan Williams	DT	6-4	305	2/14/97	23	R	Michigan State	Chicago, IL	UDFA-20
Æ	75	Vinny Curry	DE	6-3	279	6/30/88	32	9	Marshall	Neptune, NJ	FA-19
\S	76	T.Y. McGill	DT	6-0	299	11/23/92	28	6	North Carolina State	Jesup, GA	FA-20
	91	Fletcher Cox	DT	6-4	310	12/13/90	30	9	Mississippi State	Yazoo City, MS	D1-12
DEFI	93	Javon Hargrave	DT	6-2	305	2/7/93	27	5	South Carolina State	Salisbury, NC	FA-Pit-20
	96	Derek Barnett	DE	6-3	259	6/25/96	24	4	Tennessee	Brentwood, TN	D1-17
	97	Malik Jackson	DT	6-5	290	1/11/90	31	9	Tennessee	Van Nuys, CA	FA-19
	49	Alex Singleton	LB	6-2	240	12/7/93	27	2	Montana State	Thousand Oaks, CA	FA-19
멸	53	Rashad Smith	LB	6-1	220	4/20/97	23	R	Florida Atlantic	Florida City, FL	FA-20
	57	T.J. Edwards	LB	6-1	242	8/12/96	24	2	Wisconsin	Lake Villa, IL	UDFA-19
	59	Joe Bachie	LB	6-2	231	2/26/98	22	R	Michigan State	Brook Park, OH	PS-NO-20
KS	22	Marcus Epps	S	6-0	191	1/27/96	24	2	Wyoming	Huntington Beach, CA	W-Min-19
AC	24	Darius Slay	СВ	6-0	190	1/1/91	30	8	Mississippi State	Brunswick, GA	T-Det-20
DEFENSIVE BACKS	36	Rudy Ford	s	6-0	204	11/1/94	26	4	Auburn	New Hope, AL	T-Ari-19
SI V	37	Grayland Arnold	S	5-10	187	9/4/97	23	R	Baylor	Kountze, TX	UDFA-20
M N	38	Michael Jacquet	СВ	6-1	203	1/29/97	23	R	Louisiana	Beaumont, TX	UDFA-20
DE	42	K'Von Wallace	S	5-11	205	7/25/97	23	R	Clemson	Highland Springs, VA	D4a-20
	48	Elijah Riley	DB	5-11	214	6/12/98	22	R	Army	Selden, NY	UDFA-20
ь	1	Cameron Johnston	P	5-11	194	2/24/92	28	3	Ohio State	Geelong, Australia	FA-18
ST	4	Jake Elliott	K	5-9	167	1/21/95	25	4	Memphis	La Grange, IL	PS-Cin-17
	45	Rick Lovato	LS	6-2	249	9/9/92	28	4	Old Dominion	Middletown, NJ	FA-16

## **ROSTER BREAKDOWN**



	HOW ACQUIRED	
<b>Year</b> 2009	Player Jason Peters (IR)	Acq T-Buf
2010	Brandon Graham	D1
2011	Jason Kelce	D6a
2012	Fletcher Cox	D1
2013	Lane Johnson (IR)	D1
2016	Zach Ertz Carson Wentz	D2 D1
2010	Isaac Seumalo	D3
	Jalen Mills (CV)	D7a
	Brandon Brooks (PUP)	FA-Hou
	Rodney McLeod (IR) Rick Lovato	FA-LAR FA
2017	Derek Barnett	D1
	Nathan Gerry (IR)	D5b
	Alshon Jeffery	FA-Chi
	Nate Sudfeld	FA UDFA
	Corey Clement Jake Elliott	PS-Cin
2018	Dallas Goedert	D2
	Avonte Maddox (IR)	D4a
	Josh Sweat (IR)	D4b
	Matt Pryor Jordan Mailata	D6 D7
	Cameron Johnston	FA
	Joshua Perkins (IR)	FA
	Cre'Von LeBlanc (IR)	W-Det
2019	Boston Scott Andre Dillard (IR)	PS-NO D1
2017	Miles Sanders	D2a
	J.J. Arcega-Whiteside	D2b
	Vinny Curry	FA
	Malik Jackson Craig James (IR)	FA FA
	Alex Singleton	FA
	Greg Ward	FA
	T.J. Edwards	UDFA
	Nate Herbig Sua Opeta (IR)	UDFA UDFA
	Genard Avery	T-Cle
	Rudy Ford	T-Ari
	DeSean Jackson	T-TB
	Hassan Ridgeway (IR) Duke Riley (IR)	T-Ind T-Atl
	Marcus Epps	W-Min
2020	Jalen Reagor	D1
	Jalen Hurts	D2
	Davion Taylor (IR) K'Von Wallace	D3 D4a
	Jack Driscoll (IR)	D4b
	John Hightower	D5
	Shaun Bradley (IR)	D6a
	Quez Watkins Javon Hargrave	D6b FA-Pit
	Nickell Robey-Coleman (CV)	FA-LAR
	Jason Croom	FA
	T.Y. McGill	FA
	Richard Rodgers Kevon Seymour (IR)	FA FA
	Rashad Smith	FA
	Grayland Arnold	UDFA
	Michael Jacquet	UDFA
	Luke Juriga Elijah Riley	UDFA UDFA
	Raequan Williams	UDFA
	Darius Slay	T-Det
	Travis Fulgham	W-GB
	Jason Huntley	W-Det
	Brett Toth Caleb Wilson	W-Ari W-Was
	Joe Bachie	PS-NO

	BY DRAFT ROU	ND	
Rd	Player	Team	Year
1 st	Brandon Graham	Phi	2010
	Fletcher Cox	Phi	2012
	Lane Johnson (IR)	Phi	2013
	Carson Wentz	Phi	2016
	Derek Barnett	Phi	2017
	Andre Dillard (IR)	Phi	2019
2nd	Jalen Reagor DeSean Jackson	Phi Phi	2020
Zna	Vinny Curry	Phi	2008
	Alshon Jeffery	Chi	2012
	Zach Ertz	Phi	2013
	Darius Slay	Det	2013
	Dallas Goedert	Phi	2018
	J.J. Arcega-Whiteside	Phi	2019
	Miles Sanders	Phi	2019
	Jalen Hurts	Phi	2020
3rd	Brandon Brooks (PUP)	Hou	2012
	Richard Rodgers Javon Hargrave	GB Pit	201 <i>4</i> 2016
	Isaac Seumalo	Phi	2016
	Duke Riley (IR)	Atl	2017
	Davion Taylor (IR)	Phi	2020
4th	Hassan Ridgeway (IR)	Ind	2016
	Avonte Maddox (IR)	Phi	2018
	Josh Sweat (IR)	Phi	2018
	Jack Driscoll (IR)	Phi	2020
	K'Von Wallace	Phi	2020
5th	Malik Jackson	Den Cin	2012 2017
	Jake Elliott Nathan Gerry (IR)	Phi	2017
	Genard Avery	Cle	2017
	Ross Pierschbacher	Was	2019
	John Hightower	Phi	2020
	Jason Huntley	Det	2020
6th	Jason Kelce	Phi	2011
	Kevon Seymour (IR)	Buf	2016
	Nate Sudfeld	Was	2016
	Rudy Ford	Ari	2017
	Matt Pryor	Phi NO	2018 2018
	Boston Scott Marcus Epps	Min	2018
	Travis Fulgham	Det	2019
	Shaun Bradley (IR)	Phi	2020
	Quez Watkins	Phi	2020
7th	Jalen Mills (CV)	Phi	2016
	Jordan Mailata	Phi	2018
	Caleb Wilson	Ari	2019
FA	Jason Peters (IR)	Buf	2004
	Rodney McLeod (IR)	StL	2012
	N. Robey-Coleman (CV) Rick Lovato	Buf Chi	2013 2015
	T.Y. McGill	Sea	2015
	Alex Singleton	Sea	2015
	Cre'Von LeBlanc (IR)	NE	2016
	Joshua Perkins (IR)	Atl	2016
	Corey Clement	Phi	2017
	Jason Croom	Buf	2017
	Cameron Johnston	Phi	2017
	Greg Ward	Phi	2017
	Craig James (IR) T.J. Edwards	Min	2018
	I.J. Edwards Nate Herbig	Phi Phi	2019 2019
	Sua Opeta (IR)	Phi	2019
	Brett Toth	Phi	2019
	Grayland Arnold	Phi	2020
	Joe Bachie	NO	2020
	Michael Jacquet	Phi	2020
	-	D	
	Luke Juriga	Phi	2020
	Luke Juriga Elijah Riley	Phi Phi	2020 2020
	-		

BY EX	PERI	ENCE	
Player	Ехр	G/S	w/Phi
Jason Peters (IR)	17	213/203	148/14
DeSean Jackson	13	160/154	95/94
Brandon Graham	11	159/102	
Jason Kelce	10 9	142/142	(2//2
Brandon Brooks (PUP) Fletcher Cox	9	112/106 140/134	62/62
Vinny Curry	9	123/28	111/21
Malik Jackson	9	126/73	16/7
Alshon Jeffery	9	109/96	46/41
Rodney McLeod (IR)	9	126/110	62/62
Zach Ertz	8	117/82	
Lane Johnson (IR)	8	100/100	
N. Robey-Coleman (CV)	8	126/30	15/7
Darius Slay	8	118/108	15/14
T.Y. McGill	6 6	44/0 85/28	9/0 22/4
Richard Rodgers Javon Hargrave	5	78/63	15/11
Cre'Von LeBlanc (IR)	5	52/16	21/6
Jalen Mills (CV)	5	63/49	2.,0
Hassan Ridgeway (IR)	5	48/11	14/5
Isaac Seumalo	5	61/40	
Nate Sudfeld	5	4/0	
Carson Wentz	5	68/68	
Derek Barnett	4	48/30	
Corey Clement	4	46/0	
Jake Elliott	4	63/0	
Rudy Ford	4	41/2	18/1
Nathan Gerry (IR)	4	46/22	(7.0
Rick Lovato	4	71/0	67/0
Duke Riley (IR) Kevon Seymour (IR)	4	57/24 33/5	25/8 2/0
Genard Avery	3	37/5	19/0
Jason Croom	3	19/3	4/0
Dallas Goedert	3	42/26	-, -
Cameron Johnston	3	48/0	
Avonte Maddox (IR)	3	35/23	
Jordan Mailata	3	15/10	
Joshua Perkins (IR)	3	22/2	14/1
Matt Pryor	3	27/10	
Josh Sweat (IR)	3	39/3	
J.J. Arcega-Whiteside	2	24/5	
Andre Dillard (IR) T.J. Edwards	2	16/4	
Marcus Epps	2	28/16 29/5	21/5
::	2	16/8	
Travis Fulgham Nate Herbig	2	17/12	13/8
Craig James (IR)	2	21/1	18/1
Ross Pierschbacher	2	8/0	3/0
Miles Sanders	2	28/22	
Boston Scott	2	29/6	
Alex Singleton	2	26/11	
Brett Toth	2	6/1	
Greg Ward	2	23/13	
Sua Opeta (IR)	1	8/2	
Caleb Wilson	1	5/0	
Grayland Arnold	R	6/1	
Joe Bachie	R	4/0	
Shaun Bradley (IR)	R	15/0	
Jack Driscoll (IR) John Hightower	R R	11/4 13/4	
Jason Huntley	R	5/0	
Jalen Hunts	R	15/4	
Michael Jacquet	R	7/2	
Luke Juriga	R	13/0	
Jalen Reagor	R	11/11	
Elijah Riley	R	5/0	
Rashad Smith	R	2/0	
Davion Taylor (IR)	R	12/1	
K'Von Wallace	R	15/3	
Quez Watkins	R R	6/0 6/0	

## PERSONNEL MOVES



- January 6: Signed the following players to reserve/future contracts: WR River Cracraft, TE Alex Ellis, WR Marcus Green, DT Albert Huggins, QB Kyle Lauletta, WR Marken Michel, C Keegan Render, CB Tremon Smith
- January 10: Signed CB Trevor Williams to reserve/future contract
- February 6: Made the following changes to the coaching staff: Hired Rich Scangarello as senior offensive assistant ... Named Press Taylor passing game coordinator/quarterbacks coach ... Named Matt Burke run game coordinator/defensive line coach ... Hired Marquand Manuel as defensive backs coach ... Hired Aaron Moorehead as wide receivers coach ... Hired Andrew Breiner as pass game analyst ... Named T.J. Paganetti assistant run game coordinator/assistant running backs coach ... Named Dino Vasso assistant coordinator/defense
- February 19: Released LB Nigel Bradham
- ▶ March 5: Hired Marty Mornhinweg as senior offensive consultant
- ▶ March 13: Tendered exclusive rights FA P Cameron Johnston
- March 16: Agreed to terms with DT Hassan Ridgeway on 1-year contract
- March 17: Agreed to terms with S Rodney McLeod on 2-year contract ... Agreed to terms with DB Jalen Mills on 1-year contract ... Agreed to terms with QB Nate Sudfeld on 1-year contract
- March 18: Agreed to terms with DT Javon Hargrave on 3-year contract
- March 19: Agreed to terms on a trade with Detroit to acquire CB Darius Slay in exchange for 2020 third-round draft choice (85th overall) and 2020 fifth-round draft choice (166th overall) ... Agreed to terms with Darius Slay on 3-year contract extension
- March 21: Agreed to terms with LB Jatavis Brown on 1-year contract ... Agreed to terms with S Will Parks on 1-year contract
- March 25: Agreed to terms with CB Nickell Robey-Coleman on 1-year contract
- April 23: Selected WR Jalen Reagor (Texas Christian) in 1st round (21st overall)
- April 24: Selected QB Jalen Hurts (Oklahoma) in 2nd round (53rd overal) ... Selected LB Davion Taylor (Colorado) in 3rd round (103rd overall)
- April 25: Selected S K'Von Wallace (Clemson) in 4th round (127th overall) ... Selected T Jack Driscoll (Auburn) in 4th round (145th overall) ... Traded pick No. 146 to Dallas in exchange for pick No. 164 and 2021 5th-round draft choice ... Traded pick No. 164 to Miami in exchange for picks No. 173 and No. 227 ... Selected WR John Hightower (Boise State) in 5th round (168th overall) ... Traded picks No. 173 and No. 227 to Chicago in exchange for picks No. 196, No. 200 and No. 233 ... Acquired WR Marquise Goodwin and pick No. 2010 from San Francisco in exchange for pick No. 190 ... Selected LB **Shaun Bradley** (Temple) in 6th round (196th overall) ... Selcted WR Quez Watkins (Southern Mississippi) in 6th round (200th overall) ... Selected T Prince Tega Wanogho (Auburn) in 6th round (210th overall) ... Selected DE Casey Toohill (Stanford) in 7th round (233rd overall) ... Agreed to terms with the following UDFAs: DB Grayland Arnold, WR Manasseh Bailey, G Julian Good-Jones, DB Michael Jacquet, C Luke Juriga, RB Adrian Killins, LB Dante Olson, DB Elijah Riley, DB Prince Smith, TE Noah Togiai, RB Michael Warren and DT Raequan Williams
- April 26: Agreed to terms with UDFA WR Khalil Tate
- ▶ **April 27**: Acquired DE **Matt Leo** as part of the International Player Pathway Program

- April 28: Exercised DE Derek Barnett's 5th-year option ... Claimed T Casey Tucker off waivers from Detroit
- ▶ **April 29**: Agreed to terms on 1-year contract with RB **Corey Clement**
- April 30: Waived WR River Cracraft and WR Marken Michel
- May 19: Signed T Prince Tega Wanogho
- July 8: Signed WR Quez Watkins
- July 14: Agreed to terms with G Jason Peters on 1-year contract
- July 17: Signed G Jason Peters ... Waived TE Alex Ellis
- July 20: Agreed to terms with the following draft selections: WR Jalen Reagor, QB Jalen Hurts, LB Davion Taylor, S K'Von Wallace, T Jack Driscoll, WR John Hightower, LB Shaun Bradley, DE Casey Toohill ... Waived WR Khalil Tate
- July 21: Waived C Keegan Render ... Released CB Trevor Williams
- July 26: Waived WR Shelton Gibson, WR Marcus Green, DE Daeshon Hall, DT Albert Huggins and CB Tremon Smith
- July 28: Placed WR Alshon Jeffery on Active/PUP
- July 29: Placed LB Nathan Gerry, T Lane Johnson and T Jordan Mailata on Reserve/COVID-19
- August 4: Claimed TE Caleb Wilson off waivers ... Placed G Brandon Brooks on Active/Physically Unable to Perform
- ▶ August 7: Waived DT Bruce Hector and DB Prince Smith
- August 9: Activated LB Nathan Gerry from Reserve/COVID-19 ... Placed LB Jatavis Brown on Reserve/Retired
- ▶ August 10: Signed DE Vinny Curry to 1-year contract
- ▶ August 11: Activated T Lane Johnson from Reserve/COVID-19
- August 13: Activated T Jordan Mailata from Reserve/COVID-19
- ▶ August 17: Signed WR Marcus Green ... Waived QB Kyle Lauletta
- ▶ August 20: Claimed WR Travis Fulgham off waivers
- August 23: Activated WR Travis Fulgham ... Waived T Casey Tucker
- August 25: Signed TE Tyrone Swoopes ... Waived/injured WR Robert Davis
- August 26: Signed DT T.Y. McGill and CB Trevor Williams ... Placed TE Joshua Perkins on Reserve/Injured ... Waived LB Dante Olson
- September 3: Placed T Andre Dillard on Reserve/Injured ... Waived the following: DB Grayland Arnold, WR Manasseh Bailey, WR Deontay Burnett, WR Travis Fulgham, G Julian Good-Jones, WR Marcus Green, RB Elijah Holyfield, C Luke Juriga, RB Adrian Killins, DB Elijah Riley, TE Tyrone Swoopes and RB Michael Warren
- September 4: Waived DB Michael Jacquet, DE Matt Leo and TE Caleb Wilson ... Released DT T.Y. McGill and CB Trevor Williams
- September 5: Placed G Brandon Brooks on Reserve/Physically Unable to Perform ... Waived the following: CB Rasul Douglas, CB Sidney Jones, DE Shareef Miller, G Sua Opeta, DE Joe Ostman, DT Anthony Rush, T Prince Tega Wanogho, DT Raequan Williams
- September 6: Claimed RB Jason Huntley off waivers ... Signed the following practice squad players: DB Grayland Arnold, WR Deontay Burnett, WR Travis Fulgham, RB Elijah Holyfield, C Luke Juriga, DE Matt Leo, RB Adrian Killins, QB Josh McCown, G Sua Opeta, DE Joe Ostman, DB Elijah Riley, T Prince Tega Wanogho, RB Michael Warren, DT Raequan Williams, CB Trevor Williams, and TE Caleb Wilson ... Released CB Cre'Von LeBlanc
- September 7: Signed CB Cre'Von LeBlanc
- September 8: Signed TE Richard Rodgers ... Protected the following practice squad players: WR Deontay Burnett, G Sua Opeta, DE Joe Ostman and CB Trevor Williams

## PERSONNEL MOVES



- **September 9:** Signed DT **T.Y. McGill** to practice squad
- September 10: Signed T Jason Peters to restructured contract for 2020 season
- September 12: Elevated DT T.Y. McGill and G Sua Opeta from practice squad to active roster for Week 1 at Washington
- September 15: Signed G Sua Opeta from practice squad to active roster ... Signed TE Jordan Franks to practice squad ... Placed DE Vinny Curry and CB Craig James on Reserve/Injured ... Agreed to sign G Jamon Brown from Chicago's practice squad ... Protected the following practice squad players: WR Deontay Burnett, DT T.Y. McGill, DE Joe Ostman and CB Trevor Williams
- September 19: Elevated CB Trevor Williams from practice squad to active roster for Week 2 vs. L.A. Rams
- September 22: Placed G Isaac Seumalo on Reserve/Injured ... Protected the following practice squad players: DB Grayland Arnold, WR Deontay Burnett, C Luke Juriga and DT T.Y. McGill
- September 24: Promoted CB Trevor Williams from practice squad to active roster ... Signed WR Marcus Green to practice squad
- September 26: Elevated DB Grayland Arnold and WR Deontay Burnett from practice squad to active roster for Week 3 vs. Cincinnati
- ▶ September 29: Agreed to sign TE Hakeem Butler to active roster from Carolina's practice squad ... Placed TE Dallas Goedert on Reserve/Injured ... Activated a 21-day practice window for WR Quez Watkins ... Signed TE Jason Croom and CB Michael Jacquet to practice squad ... Released TE Jordan Franks and RB Michael Warren from practice squad
- **September 30:** Placed WR **Jalen Reagor** on Reserve/Injured
- October 3: Signed WR Travis Fulgham and RB Adrian Killins from practice squad to active roster ... Placed CB Trevor Williams on Reserve/Injured ... Elevated WR Deontay Burnett and C Luke Juriga from practice squad to active roster for Week 4 at San Francisco
- October 5: Waived RB Adrian Killins
- October 6: Protected the following practice squad players: DB Grayland Arnold, TE Jason Croom, DT T.Y. McGill and DB Elijah Riley
- October 7: Claimed T Brett Toth off waivers from Arizona ... Signed RB Adrian Killins to practice squad ... Activated 21-day practice window for DE Vinny Curry and CB Craig James
- October 8: Signed LB Dante Olson to practice squad ... Placed LB
   T.J. Edwards and S Rudy Ford on Reserve/Injured
- October 10: Signed DB Grayland Arnold to active roster ... Activated WR Quez Watkins and CB Craig James from Reserve/Injured ... Elevated TE Jason Croom and DB Elijah Riley from practice squad to active roster for Week 5 at Pittsburgh
- October 13: Waived DB Grayland Arnold and DE Casey Toohill ... Activated a 21-day practice window for S Will Parks ... Protected the following practice squad players: TE Jason Croom and DB Elijah Riley
- October 15: Signed DB Grayland Arnold to practice squad
- October 16: Placed G/T Matt Pryor on Reserve/COVID-19
- October 17: Activated DE Vinny Curry and S Will Parks from Reserve/Injured ... Elevated TE Jason Croom and DB Elijah Riley from practice squad to active roster for Week 6 vs. Baltimore
- **October 19:** Signed DE **Shareef Miller** to practice squad
- October 20: Released CB Trevor Williams from Reserve/Injured ... Protected the following practice squad players: T Prince Tega Wanogho and DT T.Y. McGill

- October 21: Released G Jamon Brown ... Signed TE Jason Croom from practice squad to active roster
- October 22: Activated G/T Matt Pryor from Reserve/COVID-19 list ... Placed TE Zach Ertz on Reserve/Injured ... Signed G Jamon Brown to practice squad and elevated Brown and DT T.Y. McGill from practice squad to active roster for Week 7 vs. N.Y. Giants
- October 26: Activated 21-day practice windows for LB T.J. Edwards, S Rudy Ford, T Jason Peters and WR Jalen Reagor ... Placed WR DeSean Jackson and DT Hassan Ridgeway on Reserve/Injured
- October 27: Protected the following practice squad players: DB Grayland Arnold, G Jamon Brown, DT T.Y. McGill and DT Raequan Williams
- October 28: Activated 21-day practice window for TE Dallas Goedert
- October 30: Placed DE Genard Avery and LB Nathan Gerry on Reserve/Injured
- October 31: Activated LB T.J. Edwards, S Rudy Ford, TE Dallas Goedert, T Jason Peters and WR Jalen Reagor from Reserve/Injured ... Waived TE Hakeem Butler ... Elevated CB Michael Jacquet and DT Raequan Williams from the practice squad to the active roster for Week 8 vs. Dallas
- November 2: Signed TE Hakeem Butler and LB Rashad Smith to practice squad ... Released WR Marcus Green and LB Dante Olson from practice squad
- November 3: Waived TE Jason Croom
- November 4: Signed TE Jason Croom to practice squad
- November 5: Placed S Marcus Epps on Reserve/COVID-19
- November 9: Activated 21-day practice window for G Isaac Seumalo ... Signed DT Treyvon Hester to practice squad ... Released RB Adrian Killins from practice squad
- November 10: Protected the following practice squad players: G Jamon Brown, TE Jason Croom, CB Michael Jacquet and DT T.Y. McGill
- November 14: Elevated CB Michael Jacquet and TE Caleb Wilson from practice squad to active roster for Week 10 at N.Y. Giants ... Elevated DT T.Y. McGill from practice squad as COVID-19 replacement for Week 10 at N.Y. Giants
- November 16: Activated a 21-day practice window for TE Zach Ertz ... Placed CB Craig James on Reserve/Injured
- November 17: Signed CB Michael Jacquet from practice squad to active roster ... Signed RB Adrian Killins to practice squad ... Protected the following practice squad players: DB Grayland Arnold, DT Raequan Williams and TE Caleb Wilson
- November 19: Placed WR J.J. Arcega-Whiteside, RB Corey Clement and DE Vinny Curry on the Reserve/COVID-19 list and WR Deontay Burnett on the Practice Squad COVID-19 list
- November 20: Activated G Isaac Seumalo to 53-man roster
- November 21: Elevated RB Elijah Holyfield from practice squad for Week 11 at Cleveland ... Elevated DT T.Y. McGill, DE Joe Ostman and TE Caleb Wilson from practice squad as COVID-19 replacements for Week 11 at Cleveland
- November 23: Signed RB Jordan Howard to practice squad
- November 24: Activated 21-day practice window for DE Genard Avery ... Placed CB Cre'Von LeBlanc on Reserve/Injured ... Protected the following practice squad players: RB Jordan Howard, DT T.Y. McGill, DE Joe Ostman and TE Caleb Wilson ... Released RB Adrian Killins from practice squad
- November 25: Signed CB Jameson Houston to practice squad

## PERSONNEL MOVES



- November 27: Activated RB Corey Clement and DE Vinny Curry from Reserve/COVID-19 list
- November 28: Placed G Sua Opeta on Reserve/Injured
- November 30: Activated DE Genard Avery from Reserve/Injured ... Elevated TE Caleb Wilson from practice squad for Week 12 vs. Seattle ... Elevated DT T.Y. McGill from practice squad as COVID-19 replacement for Week 12 vs. Seattle
- <u>December 1:</u> Promoted S Grayland Arnold from practice squad to active roster ... Waived S Will Parks ... Released DE Shareef Miller from practice squad
- December 2: Activated TE Zach Ertz from Reserve/Injured and WR J.J. Arcega-Whiteside from Reserve/COVID-19 list ... Placed T Lane Johnson on Reserve/Injured ... Signed CB Kevon Seymour to practice squad ... Protected the following practice squad players: G Jamon Brown, RB Jordan Howard, LB Rashad Smith and DT Raequan Williams
- December 3: Activated WR Deontay Burnett from the Practice Squad COVID-19 list
- December 5: Elevated RB Jordan Howard and DT Raequan Williams from practice squad for Week 13 at Green Bay
- December 7: Signed LB Joe Bachie from Saints' practice squad ... Released G Jamon Brown from practice squad
- December 8: Signed CB Lavert Hill to practice squad ... Protected the following practice squad players: RB Jordan Howard, DB Elijah Riley, CB Kevon Seymour and LB Rashad Smith
- December 9: Promoted DT Raequan Williams from practice squad to active roster ... Placed LB Davion Taylor on Reserve/Injured
- **December 11:** Signed RB Adrian Killins to practice squad
- December 12: Promoted CB Kevon Seymour to active roster ... Placed G Jason Peters on Reserve/Injured ... Elevated CB Jameson Houston and LB Rashad Smith from practice squad for Week 14 vs. New Orleans
- December 14: Agreed to sign OL Ross Pierschbacher from Washington's practice squad
- December 15: Protected the following practice squad players: CB Jameson Houston, RB Jordan Howard, LB Rashad Smith and T Prince Tega Wanogho
- December 16: Promoted DB Elijah Riley from practice squad to active roster ... Placed S Rodney McLeod on Reserve/Injured ... Signed S Blake Countess to practice squad
- December 18: Placed T Jack Driscoll and CB Avonte Maddox on Reserve/Injured
- December 19: Elevated S Blake Countess and CB Jameson Houston from practice squad for Week 15 at Arizona
- <u>December 21</u>: Activated 21-day practice window for WR DeSean Jackson ... Signed T Casey Tucker to practice squad
- December 22: Protected the following practice squad players: RB Jordan Howard, T Prince Tega Wanogho, LB Rashad Smith and TE Caleb Wilson
- December 26: Placed DE Josh Sweat and CB Kevon Seymour on Reserve/Injured ... Signed DT T.Y. McGill and TE Caleb Wilson to active roster ... Activated WR DeSean Jackson from Reserve/ Injured ... Elevated RB Jordan Howard and DE Joe Ostman from practice squad for Week 16 at Dallas
- December 29: Protected the following practice squad players: TE Hakeem Butler, DE Joe Ostman, LB Rashad Smith and T Prince Tega Wanogho

- December 30: Activated 21-day practice windows for G Brandon Brooks and LB Davion Taylor
- **December 31:** Placed S Jalen Mills on Reserve/COVID-19
- ▶ <u>January 1</u>: Placed LB **Shaun Bradley** and LB **Duke Riley** on Reserve/Injured ... Signed TE **Jason Croom** and LB **Rashad Smith** from practice squad to active roster
- ▶ January 2: Elevated DE Joe Ostman and T Prince Tega Wanogho from practice squad for Week 17 vs. Washington ... Elevated S Blake Countess from practice squad as COVID-19 replacement
- January 3: Placed CB Nickell Robey-Coleman on Reserve/COVID-19 and RB Adrian Killins on Practice Squad COVID-19 list ... Elevated CB Jameson Houston from practice squad as COVID-19 replacement

## **GAME-BY-GAME STARTERS**



	OFFENSE												
	QB	RB	WR	WR	WR	TE	TE	LT	LG	С	RG	RT	
@Was	Wentz	Scott	Jackson	Reagor		Ertz	Goedert	Peters	Seumalo	Kelce	Herbig	Driscoll	
LAR	Wentz	Sanders	Jackson	Reagor	Ward	Ertz		Peters	Seumalo	Kelce	Herbig	Johnson	
Cin	Wentz	Sanders	Jackson	Ward	Hightower	Ertz		Peters	Herbig	Kelce	Pryor	Johnson	
@SF	Wentz	Sanders	Fulgham	Hightower		Ertz	Rodgers	Mailata	Herbig	Kelce	Pryor	Johnson	
@Pit	Wentz	Sanders	Fulgham	Hightower	Ward	Ertz		Mailata	Herbig	Kelce	Pryor	Johnson	
Bal	Wentz	Sanders	Fulgham	Hightower	Ward	Ertz		Mailata	Herbig	Kelce	Brown	Driscoll	
NYG	Wentz	Scott	Jackson	Fulgham	Ward	Rodgers		Mailata	Opeta	Kelce	Herbig	Johnson	
Dal	Wentz	Scott	Fulgham	Reagor	Ward	Goedert		Peters	Herbig	Kelce	Pryor	Mailata	
@NYG	Wentz	Sanders	Fulgham	Reagor	Ward	Goedert		Peters	Opeta	Kelce	Pryor	Johnson	
@Cle	Wentz	Sanders	Fulgham	Reagor		Goedert	Rodgers	Peters	Seumalo	Kelce	Pryor	Johnson	
Sea	Wentz	Sanders	Jeffery	Reagor		Goedert	Rodgers	Mailata	Seumalo	Kelce	Peters	Pryor	
@GB	Wentz	Sanders	Jeffery	Reagor		Ertz	Goedert	Mailata	Seumalo	Kelce	Peters	Driscoll	
NO	Hurts	Sanders	Reagor	Ward		Ertz	Goedert	Mailata	Seumalo	Kelce	Herbig	Driscoll	
@Ari	Hurts	Sanders	Reagor	Ward		Ertz	Goedert	Mailata	Seumalo	Kelce	Herbig	Pryor	
@Dal	Hurts	Howard	Jackson	Reagor		Ertz	Goedert	Mailata	Seumalo	Kelce	Herbig	Pryor	
Was	Hurts	Scott	Fulgham	Reagor	Ward	Ertz		Pryor	Seumalo	Kelce	Herbig	Toth	

	DEFENSE												
	DE	DT	DT	DE	OLB	MLB	OLB	СВ	СВ	CB/S/LB	S	S	
@Was	Graham	Cox	Jackson	Curry	Gerry	Edwards		Slay	Maddox	LeBlanc	McLeod	Mills	
LAR	Graham	Cox	Jackson	Sweat	Gerry	Edwards		Slay	Maddox	Epps	McLeod	Mills	
Cin	Graham	Сох	Jackson	Sweat	Gerry	Edwards	Riley	Slay	Maddox		McLeod	Mills	
@SF	Graham	Cox	Jackson	Sweat	Gerry	Edwards	Riley	Slay	Mills		McLeod	Wallace	
@Pit	Graham	Сох	Hargrave	Barnett	Gerry	Riley		Slay	Mills	Robey- Coleman	McLeod	Epps	
Bal	Graham	Сох	Jackson	Barnett	Gerry	Singleton		Slay	Robey- Coleman	Parks	McLeod	Mills	
NYG	Graham	Сох	Hargrave	Barnett	Gerry	Singleton		Slay	Robey- Coleman	Parks	McLeod	Mills	
Dal	Graham	Cox	Hargrave	Barnett	Singleton	Edwards	Riley	Slay	Maddox		McLeod	Mills	
@NYG	Graham	Сох	Hargrave	Barnett	Singleton	Edwards	Riley	Slay	Maddox		McLeod	Mills	
@Cle	Graham	Сох	Hargrave	Barnett	Singleton	Edwards	Riley	Parks		Taylor	McLeod	Mills	
Sea	Graham	Сох	Hargrave	Barnett	Singleton	Edwards	Riley	Slay	Maddox		McLeod	Mills	
@GB	Graham	Сох	Hargrave	Barnett	Singleton	Edwards		Slay	Maddox	Robey- Coleman	McLeod	Mills	
МО	Graham	Сох	Hargrave	Barnett	Singleton	Riley		Slay	Maddox	Robey- Coleman	McLeod	Mills	
@Ari	Graham	Сох	Hargrave	Barnett	Singleton	Edwards		Jacquet	Robey- Coleman	Wallace	Epps	Mills	
@Dal	Graham	Сох	Hargrave	Curry	Singleton	Edwards		Slay	Jacquet	Robey- Coleman	Epps	Mills	
Was	Graham	Jackson	Hargrave	Curry	Singleton	Edwards		Slay	Ford	Arnold	Epps	Wallace	

## **PARTICIPATION CHART**



DI AVED	- ***			- 07	- 51:		\UV.0		- 111/0	- 01							0.10		DVD
PLAYER	@Was	LAR	Cin	@SF	@Pit	Bal	NYG	Dal	@NYG	@Cle	Sea	@GB	NO	@Ari	@Dal	Was	G/S	IA -	DNP
Arcega-Whiteside, J.J.	P	P	P	IA -	P	P	P	P	IA	CV	CV	IA -	DNP	IA	IA -	Р	8/0	5	1
Arnold, Grayland	PS	PS	P	P	P	PS	PS	PS	PS	PS	PS	P	IA -	IA -	P	S	6/0	2	
Avery, Genard	Р	IA	Р	Р	Р	Р	Р	IR	IR	IR	Р	IA	Р	Р	Р	Р	11/0	2	
Bachie, Joe	Х	X	X	Х	X	Х	Х	Х	Х	Х	Х	Х	Р	Р	Р	Р	4/0		
Barnett, Derek	IA	Р	Р	Р	DE	DE	DE	DE	DE	DE	DE	DE	DE	DE	IA	IA	13/10	3	
Bradley, Shaun	Р	Р	Р	Р	Р	Р	Р	Р	Р	Р	Р	Р	Р	Р	Р	IR	15/0		
Brooks, Brandon	PUP	PUP	PUP	PUP	PUP	PUP	PUP	PUP	PUP	PUP	PUP	PUP	PUP	PUP	PUP	PUP	0/0		
Brown, Jamon	Х	IA	IA	DNP	DNP	RG	Р	PS	PS	PS	PS	PS	Х	Х	Х	Χ	2/1	2	2
Burnett, Deontay	PS	PS	Р	Р	PS	PS	PS	PS	PS	CV	CV	PS	PS	PS	PS	PS	2/0		
Butler, Hakeem	Х	Х	Х	IA	IA	Р	Р	X	PS	PS	PS	PS	PS	PS	PS	PS	2/0	2	
Clement, Corey	Р	Р	Р	Р	Р	Р	Р	Р	Р	CV	Р	Р	Р	Р	Р	Р	15/0		
Countess, Blake	Х	X	Х	Х	Χ	Х	Х	Χ	Х	Х	Χ	Х	Х	Р	PS	Р	2/0		
Cox, Fletcher	DT	DT	DT	DT	DT	DT	DT	DT	DT	DT	DT	DT	DT	DT	DT	IA	15/15	1	
Croom, Jason	Х	Х	Х	PS	Р	Р	Р	Р	PS	PS	PS	PS	PS	PS	PS	DNP	4/0		1
Curry, Vinny	DE	IR	IR	IR	IR	Р	Р	Р	Р	CV	Р	Р	Р	Р	DE	DE	11/3		
Dillard, Andre	IR	IR	IR	IR	IR	IR	IR	IR	IR	IR	IR	IR	IR	IR	IR	IR	0/0		
Driscoll, Jack	RT	Р	Р	Р	Р	RT	IA	IA	Р	Р	Р	RT	RT	IR	IR	IR	11/4	2	
Edwards, T.J.	MLB	MLB	MLB	MLB	IR	IR	IR	MLB	MLB	MLB	MLB	MLB	IA	MLB	MLB	MLB	12/12	1	
Elliott, Jake	Р	Р	Р	Р	Р	Р	Р	Р	Р	Р	Р	Р	Р	Р	Р	Р	16/0		
Epps, Marcus	Р	S	Р	Р	S	IA	Р	Р	CV	Р	Р	Р	Р	S	S	S	14/5	1	
Ertz, Zach	TE	TE	TE	TE	TE	TE	IR	IR	IR	IR	IR	TE	TE	TE	TE	TE	11/11		
Ford, Rudy	Р	Р	IA	Р	IR	IR	IR	Р	Р	IA	IA	IA	IA	Р	Р	СВ	8/1	5	
Fulgham, Travis	PS	PS	PS	WR	WR	WR	WR	WR	WR	WR	Р	Р	Р	Р	Р	WR	13/8		
Gerry, Nathan	OLB	OLB	OLB	OLB	OLB	MLB	MLB	IR	IR	IR	IR	IR	IR	IR	IR	IR	7/7		
Goedert, Dallas	TE	Р	Р	IR	IR	IR	IR	TE	TE	TE	TE	TE	TE	TE	TE	IA	11/9	1	
Graham, Brandon	DE	DE	DE	DE	DE	DE	DE	DE	DE	DE	DE	DE	DE	DE	DE	DE	16/16		
Hall, Daeshon	PUP	PUP	PUP	PUP	PUP	PUP	PUP	X	X	X	X	X	X	X	X	X	0/0		
Hargrave, Javon	IA	Р	Р	P	DT	Р	DT	DT	DT	DT	DT	DT	DT	DT	DT	DT	15/11	1	
Herbig, Nate	RG	RG	LG	RG	LG	LG	RG	LG	P	IA	P	P	RG	RG	RG	RG	15/12	1	
Hightower, John	Р	Р	WR	WR	WR	WR	Р	P	P	P	P	P	IA	IA	IA	Р	13/4	3	
Holyfield, Elijah	PS	PS	PS	PS	PS	PS	PS	PS	PS	P	PS	PS	PS	PS	PS	PS	1/0		
Houston, Jameson	X	X	X	Х	Х	Х	Х	X	X	X	PS	PS	Р	Р	PS	Р	3/0		
Howard, Jordan	X	X	X	X	X	X	X	X	X	X	PS	Р	PS	PS	RB	PS	2/1		
-	P	IA	IA	DNP	IA	P	P	P	IA	IA	IA	IA	IA	IA	IA	P	5/0	10	1
Huntley, Jason Hurts, Jalen	IA	P	P	P	P	P	P	P	P	P	P	P	QB	QB	QB		15/4	1	
Jackson, DeSean	WR	WR	WR	IA	IA	IA	WR	IR	IR	IR	IR	IR	IR	IR	WR	QB IA	5/5	4	
		DT			P			P	P P	P	P	P	P	P	P				
Jackson, Malik	DT		DT	DT		DT	IA	P	P	P	P	P				DT	15/6	1	
Jacquet, Michael	X	X	X	PS	PS	PS	PS						IA	CB	CB	IA	7/2	2	
James, Craig	P	IR	IR	IR	P	Р	P	IA	IA D	IR D	IR WD	IR WD	IR D	IR D	IR D	IR	4/0	2	
Jeffery, Alshon	IA	IA	IA	IA DT	IA	IA	IA	IA	Р	Р	WR	WR	P	P	Р	IA	7/2	9	
Johnson, Lane	IA	RT	RT	RT	RT	IA	RT	IA	RT	RT	IA	IR D	IR D	IR	IR	IR	7/7	4	
Johnston, Cameron	Р	Р	Р	Р	Р	Р	Р	Р	Р	Р	Р	Р	Р	Р	Р	Р	16/0		
Juriga, Luke	PS	PS	PS	Р	Р	Р	Р	Р	Р	Р	Р	Р	P	Р	Р	Р	13/0		
Kelce, Jason	С	С	С	C	С	С	С	С	С	С	С	С	С	С	С	С	16/16		
Killins, Adrian	PS	PS	PS	Р	PS	PS	PS	PS	X	PS	X	Х	PS	PS	PS	CV	1/0		
LeBlanc, Cre'Von	СВ	Р	Р	Р	Р	Р	Р	IA	Р	Р	IR	IR	IR	IR	IR	IR	9/1	1	
Lovato, Rick	Р	Р	Р	Р	Р	Р	Р	Р	Р	Р	Р	Р	Р	Р	Р	Р	16/0		
Maddox, Avonte	СВ	СВ	СВ	IA	IA	IA	Р	СВ	СВ	Р	СВ	СВ	СВ	IR	IR	IR	10/8	3	
Mailata, Jordan	Р	Р	Р	LT	LT	LT	LT	RT	Р	Р	LT	LT	LT	LT	LT	IA	15/10	1	
McGill, T.Y.	Р	PS	PS	PS	PS	PS	Р	PS	Р	Р	Р	PS	PS	PS	Р	Р	7/0		
McLeod, Rodney	S	S	S	S	S	S	S	S	S	S	S	S	S	IR	IR	IR	13/13		
Mills, Jalen	S	S	S	СВ	СВ	S	S	S	S	S	S	S	S	S	S	CV	15/15		
Opeta, Sua	DNP	IA	Р	Р	Р	Р	LG	Р	LG	Р	IR	IR	IR	IR	IR	IR	8/2	1	1
Ostman, Joe	PS	PS	PS	PS	PS	PS	PS	PS	PS	Р	PS	PS	PS	PS	Р	Р	3/0		

## PARTICIPATION CHART



PLAYER	@Was	LAR	Cin	@SF	@Pit	Bal	NYG	Dal	@NYG	@Cle	Sea	@GB	NO	@Ari	@Dal	Was	G/S	IA	DNP
Parks, Will	IR	IR	IR	IR	IR	S	S	Р	Р	S	Р	Х	Х	Х	Х	Χ	6/3		
Perkins, Joshua	IR	IR	IR	IR	IR	IR	IR	IR	IR	IR	IR	IR	IR	IR	IR	IR	0/0		
Peters, Jason	LT	LT	LT	IR	IR	IR	IR	LT	LT	LT	RG	RG	IR	IR	IR	IR	8/8		
Pierschbacher, Ross	Х	Х	Х	Х	Х	Х	Х	Х	Х	Χ	Х	Х	Х	Р	Р	Р	3/0		
Pryor, Matt	Р	Р	RG	LG	RG	CV	Р	RG	RG	RG	RT	Р	Р	RT	RT	LT	15/10		
Reagor, Jalen	WR	WR	IA	IR	IR	IR	IR	WR	WR	WR	WR	WR	WR	WR	WR	WR	11/11	1	
Ridgeway, Hassan	Р	Р	Р	Р	Р	Р	Р	IR	IR	IR	IR	IR	IR	IR	IR	IR	7/0		
Riley, Duke	Р	Р	OLB	OLB	OLB	IA	Р	OLB	OLB	OLB	OLB	Р	OLB	Р	IA	IR	13/8	2	
Riley, Elijah	PS	PS	PS	PS	Р	Р	PS	PS	PS	PS	PS	PS	PS	Р	Р	Р	5/0		
Robey-Coleman, N.	Р	Р	Р	Р	СВ	СВ	СВ	Р	Р	Р	Р	СВ	СВ	СВ	СВ	CV	15/7		
Rodgers, Richard	Р	Р	Р	TE	Р	Р	TE	Р	Р	TE	TE	Р	Р	Р	IA	IA	14/4	2	
Sanders, Miles	IA	RB	RB	RB	RB	RB	IA	IA	RB	RB	RB	RB	RB	RB	Р	IA	12/11	4	
Scott, Boston	RB	Р	Р	Р	Р	Р	RB	RB	Р	Р	Р	Р	Р	Р	Р	RB	16/4		
Seumalo, Isaac	LG	LG	IR	IR	IR	IR	IR	IR	IR	LG	LG	LG	LG	LG	LG	LG	9/9		
Seymour, Kevon	Х	Х	Х	Х	Χ	Х	Х	Х	Х	Χ	Х	PS	Р	Р	IR	IR	2/0		
Singleton, Alex	Р	Р	Р	Р	Р	OLB	OLB	OLB	OLB	OLB	OLB	OLB	OLB	OLB	OLB	OLB	16/11		
Slay, Darius	СВ	СВ	СВ	СВ	СВ	СВ	СВ	СВ	СВ	Р	СВ	СВ	СВ	IA	СВ	СВ	15/14	1	
Smith, Rashad	X	Х	Х	Х	Х	Х	Х	Х	PS	PS	PS	PS	Р	PS	PS	Р	2/0		
Sudfeld, Nate	DNP	IA	IA	IA	IA	IA	IA	IA	IA	IA	IA	IA	IA	IA	IA	Р	1/0	14	1
Sweat, Josh	Р	DE	DE	DE	Р	Р	Р	Р	Р	Р	Р	Р	Р	Р	IR	IR	14/3		
Taylor, Davion	Р	Р	Р	Р	Р	Р	Р	Р	Р	LB	Р	Р	IR	IR	IR	IR	12/1		
Toohill, Casey	IA	Р	IA	IA	IA	Х	Х	Х	Х	Χ	Х	Х	Х	Х	Х	Х	1/0	4	
Toth, Brett	Х	Х	Х	Х	EX	Р	Р	Р	IA	IA	DNP	DNP	DNP	Р	Р	RT	6/0	2	3
Wallace, K'Von	Р	Р	Р	S	Р	Р	IA	Р	Р	Р	Р	Р	Р	S	Р	S	15/3	1	
Wanogho, Prince Tega	PS	PS	PS	PS	PS	PS	PS	PS	PS	PS	PS	PS	PS	PS	PS	Р	1/0		
Ward, Greg	Р	WR	WR	Р	WR	WR	WR	WR	WR	Р	Р	Р	WR	WR	Р	WR	16/10		
Watkins, Quez	IR	IR	IR	IR	Р	Р	IA	DNP	IA	IA	IA	IA	Р	Р	Р	Р	6/0	5	1
Wentz, Carson	QB	QB	QB	QB	QB	QB	QB	QB	QB	QB	QB	QB	DNP	DNP	DNP	IA	12/12	1	3
Williams, Raequan	PS	PS	PS	PS	PS	PS	PS	Р	PS	PS	PS	Р	Р	Р	Р	Р	6/0		
Williams, Trevor	PS	Р	Р	IR	IR	IR	Х	Х	Х	Χ	Х	Х	Х	Х	Х	Х	2/0		
Wilson, Caleb	PS	PS	PS	PS	PS	PS	PS	PS	Р	Р	Р	PS	PS	PS	Р	Р	5/0		

POSITION - start P - played (did not start) IA - inactive IR - Injured Reserve DNP - dressed but did not play PS - practice squad member PUP - Reserve/Physically Unable to Perform NFI - Reserve/Non-Football Injury SUSP - Reserve/Commissioner Exempt X - not with team EX - roster exemption CV - Reserve/COVID-19

## SNAP COUNTS OFFENSE



	OFFENSE	@Was	LAR	Cin	@SF	@Pit	Bal	NYG	Dal	@NYG	@Cle	Sea	@GB	МО	@Ari	@Dal	Was	Snaps	Pct
	TOTAL PLAYS	68	71	91	62	59	72	81	63	67	68	71	62	69	83	73	68	1,128	
	Carson Wentz	68	71	91	62	59	72	81	63	67	68	70	36	DNP	DNP	DNP	IA	808	72%
B.	Jalen Hurts	IA	3	3	4	2	7	5	3	3	1	2	26	69	83	73	50	334	30%
	Nate Sudfeld	DNP	IA	IA	IA	IA	IA	IA	IA	IA	IA	IA	IA	IA	IA	IA	18	18	2%
	Miles Sanders	IA	55	71	48	50	29	IA	IA	48	41	43	35	56	69	57	IA	602	53%
	Boston Scott	38	13	13	9	7	35	56	41	18	27	26	16	15	15	8	46	483	43%
	Corey Clement	25	3	6	4	3	7	18	20	1	CV	4	0	2	0	1	14	108	10%
88	Jason Huntley	1	IA	IA	DNP	IA	0	8	2	IA	IA	IA	IA	IA	IA	IA	20	31	3%
	Jordan Howard	Х	Х	Х	Х	Х	Х	Х	Х	Х	Х	PS	11	PS	PS	7	PS	18	2%
	Adrian Killins	PS	PS	PS	8	PS	PS	PS	PS	Х	PS	Х	Х	PS	PS	PS	CV	8	1%
	Elijah Holyfield	PS	PS	PS	PS	PS	PS	PS	PS	PS	0	PS	PS	PS	PS	PS	PS	0	0%
	Greg Ward	30	13	76	48	41	58	77	59	42	46	48	44	51	44	66	48	791	70%
	Travis Fulgham	PS	PS	PS	37	46	58	78	59	59	65	37	25	11	26	22	29	552	49%
	Jalen Reagor	40	60	IA	IR	IR	IR	IR	46	59	63	43	44	47	46	43	19	510	45%
	John Hightower	27	7	78	50	48	43	30	10	3	1	19	18	IA	IA	IA	12	346	31%
×	Alshon Jeffery	IA	IA	IA	IA	IA	IA	IA	IA	18	5	35	35	31	52	26	IA	202	18%
	DeSean Jackson	37	55	28	IA	IA	IA	39	IR	IR	IR	IR	IR	IR	IR	20	IA	179	16%
	J.J. Arcega-Whiteside	28	16	18	IA	8	12	13	5	IA	CV	CV	IA	DNP	IA	IA	41	141	13%
	Quez Watkins	IR	IR	IR	IR	5	15	IA	DNP	IA	IA	IA	IA	22	28	12	37	119	11%
	Deontay Burnett	PS	PS	39	19	PS	PS	PS	PS	PS	CV	CV	PS	PS	PS	PS	PS	58	5%
	Zach Ertz	58	67	84	59	56	48	IR	IR	IR	IR	IR	27	50	62	62	61	634	56%
	Dallas Goedert	54	63	6	IR	IR	IR	IR	53	62	68	71	52	59	73	41	IA	602	53%
	Richard Rodgers	2	0	33	22	19	43	69	16	21	22	22	3	1	0	IA	IA	273	24%
2	Jason Croom	X	X	Х	PS	2	1	9	1	PS	PS	PS	PS	PS	PS	PS	DNP	13	1%
	Caleb Wilson	PS	PS	PS	PS	PS	PS	PS	PS	0	0	5	PS	PS	PS	0	4	9	1%
	Hakeem Butler	X	X	Х	IA	IA	0	1	Х	PS	PS	PS	PS	PS	PS	PS	PS	1	1%
	Joshua Perkins	IR	IR	IR	IR	IR	IR	IR	IR	IR	IR	IR	IR	IR	IR	IR	IR	0	0%
	Jason Kelce	68	71	91	62	59	72	81	63	67	64	71	62	69	83	73	68	1,124	99%
	Nate Herbig	68	71	91	62	59	72	81	63	0	IA	5	26	69	83	73	68	891	79%
	Matt Pryor	0	46	91	62	59	CV	22	63	67	68	71	0	0	83	73	68	773	69%
	Jordan Mailata	18	0	2	62	59	72	81	63	0	26	71	62	69	83	63	IA	731	65%
	Isaac Seumalo	68	25	IR	IR ID	IR	IR	IR	IR	IR	68	71	62	69	83	73	68	587	52%
LINE	Jason Peters	68	71	89	IR	IR 20	IR	IR	63	67	47	66	36	IR	IR	IR	IR	507	45%
	Lane Johnson Jack Driscoll	IA	69	91	37	39	IA	60	IA	67	41	IA 1	IR	IR 40	IR ID	IR ID	IR	404	36%
SIVE		50 DNP	2		27	27	55	1A 81	IA O	17	6 17	IR	62 IR	69 IR	IR	IR	IR	300 170	27% 15%
OFFENS	Sua Opeta Brett Toth		IA V	0	0 X	1	1.7	1	0	67					IR 0	IR 10	IR 40	94	
P		X	X	X		EX	17			IA DC	IA DC	DNP	DNP	DNP		10	68		8%
	Jamon Brown Luke Juriga	X PS	IA PS	IA PS	DNP 0	DNP 0	72 0	0	PS 0	PS 0	PS 4	PS 0	PS 0	X 0	X 0	X 0	X 9	72 13	6% 1%
	Brandon Brooks	PUP	PUP	PUP	PUP	PUP	PUP	PUP	PUP	PUP	PUP	PUP	PUP	PUP	PUP	PUP	PUP	0	0%
	Andre Dillard	IR	IR	IR	IR	IR	IR	IR	IR	IR	IR	IR	IR	IR	IR	IR	IR	0	0%
	Ross Pierschbacher	X	X	X	X	X	X	X	X	X	X	X	X	X	0	0	0	0	0%
	Prince Tega Wanogho	PS	PS	PS	PS	PS	PS	PS	PS	PS	PS	PS	PS	PS	PS	PS	0	0	0%
	rince lega wanogno	P3	F5	F3	F5	F5	F3	F5	F3	F3	F5	F3	F3	F5	F3	F5	U	U	0%

## SNAP COUNTS DEFENSE



	DEFENSE	@Was	LAR	Cin	@SF	@Pit	Bal	NYG	Dal	@NYG	@Cle	Sea	@GB	МО	@Ari	@Dal	Was	Snaps	Pct
	TOTAL PLAYS	70	69	72	73	75	73	60	79	71	67	67	61	63	68	70	63	1,101	
	Brandon Graham	38	44	58	56	57	44	43	43	46	53	44	41	42	41	58	49	757	69%
	Fletcher Cox	57	48	55	50	54	57	52	74	56	45	47	38	50	56	7	IA	746	68%
	Javon Hargrave	IA	25	32	42	49	42	42	48	35	49	37	29	42	39	51	38	600	54%
	Malik Jackson	55	41	42	41	37	32	IA	17	36	32	34	33	25	30	42	40	537	49%
ш	Derek Barnett	IA	33	38	43	49	40	38	41	46	38	40	38	38	52	IA	IA	534	49%
LINE	Josh Sweat	49	39	38	27	28	36	24	41	25	34	27	24	25	4	IR	IR	421	38%
≥	Vinny Curry	22	IR	IR	IR	IR	19	20	36	25	CV	23	19	25	27	49	45	310	28%
N N	Hassan Ridgeway	30	23	15	23	24	15	7	IR	IR	IR	IR	IR	IR	IR	IR	IR	137	12%
DEFENSIVE	T.Y. McGill	16	PS	PS	PS	PS	PS	15	PS	16	14	16	PS	PS	PS	23	27	127	12%
_	Genard Avery	20	IA	11	16	14	7	0	IR	IR	IR	0	IA	0	12	24	22	126	11%
	Raequan Williams	PS	PS	PS	PS	PS	PS	PS	16	PS	PS	PS	22	9	11	19	21	98	9%
	Joe Ostman	PS	PS	PS	PS	PS	PS	PS	PS	PS	9	PS	PS	PS	PS	9	11	29	3%
	Casey Toohill	IA	22	IA	IA	IA	Х	Х	Χ	Х	Χ	Χ	Х	Χ	Х	Х	Χ	22	2%
	Daeshon Hall	PUP	PUP	PUP	PUP	PUP	PUP	PUP	Χ	Х	Χ	Χ	Х	Χ	Х	X	Χ	0	0%
	Alex Singleton	10	0	1	15	28	65	40	62	71	67	67	61	63	66	70	62	748	68%
	Duke Riley	57	49	7	47	56	IA	34	55	51	46	31	31	57	47	IA	IR	568	52%
	T.J. Edwards	20	29	51	18	IR	IR	IR	62	53	47	49	21	IA	20	63	57	490	45%
E B	Nathan Gerry	69	69	70	72	75	68	55	IR	IR	IR	IR	IR	IR	IR	IR	IR	478	43%
_	Shaun Bradley	8	0	0	2	4	32	1	0	5	0	0	3	10	0	11	IR	76	7%
	Davion Taylor	0	0	0	0	0	11	0	0	3	18	0	0	IR	IR	IR	IR	32	3%
	Rashad Smith	Х	Х	Х	Х	Х	Х	Х	Χ	PS	PS	PS	PS	0	PS	PS	23	23	2%
	Joe Bachie	Х	Х	Х	Х	Χ	Х	X	Χ	Х	Χ	Χ	X	0	0	18	0	18	2%
	Jalen Mills	64	69	71	73	73	62	59	79	69	64	67	61	63	68	70	CV	1,012	92%
	Darius Slay	64	67	66	73	60	73	59	28	69	51	67	40	35	IA	69	63	884	80%
	Rodney McLeod	70	69	72	73	75	73	60	79	71	67	67	61	35	IR	IR	IR	872	79%
	Nickell Robey-Coleman	41	41	26	30	32	62	59	35	17	25	41	40	55	67	41	CV	612	56%
	Avonte Maddox	61	69	39	IA	IA	IA	3	79	64	44	67	61	21	IR	IR	IR	508	46%
	Marcus Epps	3	16	8	44	54	IA	0	16	CV	2	3	11	35	68	40	63	363	33%
KS	Cre'Von LeBlanc	10	3	59	31	30	23	32	IA	16	13	IR	IR	IR	IR	IR	IR	217	20%
BACKS	K'Von Wallace	6	0	1	27	13	0	IA	0	1	5	0	16	28	23	19	63	202	18%
	Michael Jacquet	Х	Х	Х	PS	PS	PS	PS	30	0	0	0	21	IA	68	40	IA	159	14%
EFENSIVE	Will Parks	IR	IR	IR	IR	IR	39	17	28	6	14	10	Х	Х	Х	Х	Х	114	10%
H	Grayland Arnold	PS	PS	0	0	0	PS	PS	PS	PS	PS	PS	0	IA	IA	42	40	82	7%
Δ	Kevon Seymour	Х	Х	Х	Х	Х	Х	Х	X	Х	X	Х	PS	35	47	IR	IR	82	7%
	Rudy Ford	0	0	IA	0	IR	IR	IR	0	0	IA	IA	IA	IA	0	5	41	46	4%
	Trevor Williams	PS	2	32	IR	IR	IR	Х	Х	Х	Х	Х	Х	Х	Х	Х	Х	34	3%
	Jameson Houston	Х	Х	Х	Х	Х	Х	Х	Х	Х	Х	PS	PS	0	0	PS	22	22	2%
	Craig James	0	IR	IR	IR	13	1	0	IA	IA	IR	IR	IR	IR	IR	IR	IR	14	1%
	Blake Countess	Х	Х	Х	Х	Х	Х	Х	Х	Х	Х	Х	Х	Х	0	PS	6	6	1%
	Elijah Riley	PS	PS	PS	PS	0	2	PS	PS	PS	PS	PS	PS	PS	2	0	0	4	1%

## SNAP COUNTS SPECIAL TEAMS



SPECIAL TEAMS	@Was	LAR	Cin	@SF	@Pit	Bal	NYG	Dal	@NYG	@Cle	Sea	@GB	NO	@Ari	@Dal	Was	Snaps	Pct
TOTAL PLAYS	33	21	36	24	17	29	26	20	25	29	25	27	26	31	31	25	425	
Singleton, Alex	23	15	25	19	16	25	20	19	24	26	5	21	10	13	20	15	296	70%
Bradley, Shaun	25	15	25	19	16	23	20	15	16	21	18	22	19	20	8	IR	282	66%
Clement, Corey	9	15	25	19	16	23	20	15	16	CV	18	19	15	20	18	18	266	63%
Edwards, T.J.	27	21	30	10	IR	IR	IR	19	21	26	19	12	IA	25	27	18	255	60%
Riley, Duke	24	16	26	20	15	IA	22	15	19	21	18	19	16	22	IA	IR	253	60%
Epps, Marcus	28	21	25	12	10	IA	20	11	CV	21	18	19	19	13	13	13	243	57%
Wallace, K'Von	15	15	25	11	2	4	IA	14	16	21	18	19	15	19	20	5	219	52%
Taylor, Davion	14	8	12	11	9	29	19	14	16	21	18	6	IR	IR	IR	IR	177	42%
Rodgers, Richard	15	12	17	13	13	14	3	6	7	8	8	14	12	2	IA	IA	144	34%
Ford, Rudy Elliott, Jake	23	21	1A 12	9	IR 9	IR 6	IR 8	14 5	14	IA 7	IA 6	IA 7	1A 10	20	18 7	19 5	138 122	32% 29%
Lovato, Rick	9	5	11	9	6	7	8	3	6	10	7	8	8	10	8	7	122	29%
Johnston, Cameron	9	5	11	9	6	7	8	3	6	10	7	8	8	8	8	7	120	28%
McLeod, Rodney	10	12	13	8	6	14	8	9	13	5	5	5	6	IR	IR	IR	114	27%
Robey-Coleman, Nickell	10	11	8	6	6	13	8	0	4	5	4	5	10	7	4	CV	101	24%
Graham, Brandon	4	8	6	2	6	8	4	4	8	5	5	5	6	7	10	4	92	22%
Avery, Genard	8	0	13	6	12	6	5	IR	IR	IR	4	IA	11	0	11	9	85	20%
Mills, Jalen	0	1	6	4	5	10	3	5	8	5	5	5	8	7	10	CV	82	19%
James, Craig	25	IR	IR	IR	17	23	15	IA	IA	IR	IR	IR	IR	IR	IR –	IR	80	19%
Arnold, Grayland	PS	PS	12	15	16	PS	PS	PS	PS	PS	PS	17	IA	IA	7	8	75	18%
Scott, Boston	6	7	6	3	7	5 8	0	0	6 8	5	6 5	6 5	3	6 7	8	0 IA	74	17%
Barnett, Derek	0	6	6	2	6	2	4	4	7	5	5	5	6 5	7	IA 1	1A 1	72 66	16%
Hargrave, Javon Ward, Greg	2	1	6	6	2	7	5	5	5	4	3	1	5	3	3	6	64	15%
Parks, Will	IR	IR	IR	IR	IR	19	10	0	5	11	18	X	X	X	X	X	63	15%
Gerry, Nathan	6	7	6	6	8	19	10	IR	IR	IR	IR	IR	IR	IR	IR	IR	62	15%
Slay, Darius	0	1	5	1	5	8	3	2	7	5	5	3	2	IA	10	5	62	15%
Jacquet, Michael	Х	Χ	Х	PS	PS	PS	PS	5	1	16	12	12	IA	7	8	IA	61	14%
Bachie, Joe	X	Х	X	Х	X	Χ	Х	Χ	Х	Х	X	Х	6	14	18	18	56	13%
Ridgeway, Hassan	10	9	10	5	10	7	4	IR	IR	IR	IR	IR	IR	IR	IR	IR	55	13%
Curry, Vinny	3	IR	IR	IR	IR	6	3	4	5	CV	5	5	5	5	8	5	54	13%
Jackson, Malik	5	7	6	2	6	6	IA	0	1	5	0	0	1	0	9	3	51	12%
Riley, Elijah	PS PS	PS PS	PS PS	PS PS	P PS	16 PS	PS PS	PS PS	PS 7	PS 5	PS 6	PS PS	PS PS	9 PS	13	13 17	51 48	12%
Wilson, Caleb Mailata, Jordan	4	3	5	3	4	1	3	1	1	3	2	3	5	4	3	IA	45	11%
Herbig, Nate	4	3	5	3	4	1	3	1	1	IA	2	3	5	4	3	2	44	10%
Goedert, Dallas	4	3	0	IR	IR	IR	IR	0	0	3	2	5	8	14	3	IA	42	10%
Maddox, Avonte	0	1	2	IA	IA	IA	2	5	8	7	8	8	1	IR	IR	IR	42	10%
Ostman, Joe	PS	PS	PS	PS	PS	PS	PS	PS	PS	5	PS	PS	PS	PS	18	19	42	10%
Pryor, Matt	0	3	5	3	4	CV	3	1	1	3	2	3	5	4	3	2	42	10%
Juriga, Luke	PS	PS	PS	3	4	1	3	1	1	3	2	3	5	4	3	2	35	8%
Driscoll, Jack	4	3	5	3	4	1	IA	IA	1	3	2	3	5	IR -	IR	IR -	34	8%
Williams, Raequan	PS	PS	PS	PS	PS	PS	PS	4	PS	PS	PS	5	5	5	8	5	32	8%
Butler, Hakeem Seumalo, Isaac	X 4	X 1	X IR	IA IR	IA IR	15 IR	14 IR	X IR	PS IR	PS 3	PS 2	PS 3	PS 5	PS 4	PS 3	PS 2	29	7%
Fulgham, Travis	PS	PS	PS	7 7	0	0	0	1	0	0	0	3	1	0	8	5	25	6% 6%
LeBlanc, Cre'Von	4	1	1	1	5	5	5	IA	0	3	IR	IR	IR	IR	IR	IR	25	6%
McGill, T.Y.	4	PS	PS	PS	PS	PS	2	PS	5	5	5	PS	PS	PS	2	1	24	6%
Seymour, Kevon	Х	Х	Х	X	Χ	Χ	Х	X	X	Х	Х	PS	15	9	IR	IR	24	6%
Croom, Jason	Х	Х	Х	PS	7	7	4	5	PS	PS	PS	PS	PS	PS	PS	DNP	23	5%
Sweat, Josh	7	0	0	0	0	0	0	0	0	1	0	7	8	0	IR	IR	23	5%
Houston, Jameson	X	X	X	X	X	X	X	X	X	X	PS	PS	4	11	PS	7	22	5%
Countess, Blake	X	X	X	X	X	X	X	X	X	X	X	X	X	8	PS	13	21	5%
Opeta, Sua	DNP	IA	5	3	4	1	3	1	1	3	IR IA	IR IA	IR	IR IA	IR IA	IR	21	5%
Huntley, Jason Reagor, Jalen	P 6	IA 1	IA IA	DNP IR	IA IR	2 IR	4 IR	0	IA 1	IA 1	IA O	IA 3	IA 0	IA 1	IA 1	5	15	4% 3%
Smith, Rashad	X	X	X	X	X	X	X	X	PS	PS	PS	PS PS	7	PS	PS	5	12	3%
Cox, Fletcher	0	1	0	0	0	2	1	0	3	0	0	0	1	2	0	IA	10	2%
Ertz, Zach	0	0	5	1	0	0	IR	IR	IR	IR	IR	0	0	4	0	0	10	2%
Pierschbacher, Ross	X	X	X	X	X	X	X	X	X	X	X	X	X	4	3	2	9	2%
Williams, Trevor	PS	0	9	IR	IR	IR	Х	Х	Х	Х	Х	Х	Х	Х	Х	Х	9	2%
Toth, Brett	Х	Х	Х	Х	EX	0	0	1	IA	IA	DNP	DNP	DNP	1	3	2	7	2%
Arcega-Whiteside, J.J.	0	0	0	IA	0	0	1	0	IA	CV	CV	IA	DNP	IA	IA	5	6	1%
Holyfield, Elijah	PS	PS	PS	PS	PS	PS	PS	PS	PS	5	PS	PS	PS	PS	PS	PS	5	1%
Brown, Jamon	X	IA	IA	DNP	DNP	1	3	PS	PS	PS	PS	PS	X	X	X	X	4	1%
Jackson, DeSean	0	0	1	IA	IA	IA	1	IR	IR	IR	IR	IR	IR	IR	0	IA	2	1%
Wanogho, Prince Tega	PS	PS	PS	PS	PS	PS	PS	PS	PS	PS	PS	PS	PS	PS	PS	PS	2	1%
Johnson, Lane	0	1	0	0	0	IA	0	IA	0	0	IA	IR	IR	IR	IR	IR	1	1%



# RECORD BOOK

**2020 EAGLES STATISTICS** 

**PLAYER BIOS** 

ROSTER BREAKDOWN

RECORD BOOK

NFL STATISTICS

OFF THE FIELD

## SERVICE RECORDS




#### **MOST SEASONS PLAYED**

Rk	<u>Player</u>	<u>Seasons</u>
1.	Chuck Bednarik (C/LB) (1949-62)	14
2t.	Brian Dawkins (S) (1996-2008)	13
	Harold Carmichael (WR) (1971-83)	13
	Frank "Bucko" Kilroy (OL/DL) (1943-55)	13
	Vic Sears (DT) (1941-53)	13
6t.	David Akers (K) (1999-2010)	12
	Jason Peters (T) (2009-)	12
	Jerry Sisemore (T) (1973-84)	12
	Bobby Walston (K/WR) (1951-62)	12

#### MOST GAMES PLAYED

Rk	Player	Games
1.	David Akers (K) (1999-2010)	188
2.	Brian Dawkins (S) (1996-2008)	183
3.	Harold Carmichael (WR) (1971-83)	180
4.	Brent Celek (TE) (2007-17)	175
5.	Chuck Bednarik (C/LB) (1949-62)	169
6.	Tra Thomas (T) (1998-2008)	166
7.	Jon Dorenbos (LS) (2006-16)	162
8t.	Brandon Graham (DE) (2010-)	159
	Randy Logan (S) (1973-83)	159
10.	Guy Morriss (C) (1973-83)	158
11.	Jerry Sisemore (T) (1973-84)	156
12.	Trent Cole (DE/LB) (2005-14)	155
13t.	Ken Clarke (DT) (1978-87)	148
	Donovan McNabb (QB) (1999-2009)	148
	Jason Peters (T) (2009-)	148
	Bobby Walston (K/WR) (1951-62)	
17.	Jon Runyan (T) (2000-08)	144
18.	Ron Jaworski (QB) (1977-86)	142
19.	Fletcher Cox (DT) (2012-)	141
20.	William Thomas (LB) (1991-99)	140
21t.	Andre Waters (S) (1984-93)	137
	Wes Hopkins (S) (1983-93)	137



#### MOST CONSECUTIVE GAMES PLAYED

Rk	<u>Player</u>	Games
1 t.	Jon Dorenbos (LS) (2006-16)	162
	Harold Carmichael (WR) (1971-83)	162
3.	Randy Logan (S) (1973-83)	159
4.	Bobby Walston (K/WR) (1951-62)	148
5.	Jon Runyan (T) (2000-08)	144
6.	Ken Clarke (DT) (1977-87)	139
7.	Herman Edwards (DB) (1977-85)	135
8.	Frank LeMaster (LB) (1974-82)	129
9.	Sheldon Brown (CB) (2002-09)	128
10.	Jerry Sisemore (T) (1974-82)	127

#### MOST GAMES PLAYED BY POSITION

#### QUARTERBACK

Rk	<u>Player</u>	Games
1.	Donovan McNabb (1999-2009)	148
2.	Ron Jaworski (1977-86)	142
3.	Randall Cunningham (1985-95)	122
4.	Norm Snead (1964-70)	85
5.	Sonny Jurgensen (1957-63)	83

#### **RUNNING BACK**

Rk	<u>Player</u>	Games
1.	Tom Woodeshick (1963-71)	111
2.	Brian Westbrook (2002-09)	107
3.	Keith Byars (1986-92)	105
4.	Wilbert Montgomery (1977-84)	100
5.	Duce Staley (1997-2003)	98

#### WIDE RECEIVER/TIGHT END

Rk	<u>Player</u>	Games
1.	Harold Carmichael (1971-83)	180
2.	Brent Celek (2007-17)	175
3.	Bobby Walston (1951-62)	148
4.	Pete Retzlaff (1956-66)	132
5.	Charles Smith (1974-81)	118

#### OFFENSIVE LINE

Rk	<u>Player</u>	<u>Games</u>
1.	Chuck Bednarik (1949-62)	169
2.	Tra Thomas (1998-2008)	166
3.	Guy Morriss (1973-83)	158
4.	Jerry Sisemore (1973-84)	156
5.	Jason Peters (2009-)	148

#### **DEFENSIVE LINE**

	Player	Games
1.	Brandon Graham (2010-)	159
2.	Trent Cole (2005-14)	155
3.	Ken Clarke (1978-87)	148
4.	Fletcher Cox (2012-)	141
5.	Vic Sears (1941-53)	131

#### LINEBACKER

Rk	<u>Player</u>	Games
1.	Chuck Bednarik (1949-62)	169
2.	William Thomas (1991-99)	140
3.	John Bunting (1972-82)	132
4.	Frank LeMaster (1974-82)	129
5.	Seth Joyner (1986-93)	120

#### **SECONDARY**

Rk	<u>Player</u>	<u>Games</u>
1.	Brian Dawkins (1996-2008)	183
2.	Randy Logan (1973-83)	159
3t.	Andre Waters (1984-93)	137
	Wes Hopkins (1983-93)	137
5.	Herman Edwards (1977-85)	135

#### KICKER

Rk	<u>Player</u>	Games
1.	David Akers (1999-2010)	188
2.	Bobby Walston (1951-62)	148
3.	Sam Baker (1964-69)	82
4.	Tony Franklin (1979-83)	73
5.	Jake Elliott (2017-)	63

#### **PUNTER**

Rk	<u>Player</u>	Games
1.	Donnie Jones (2013-17)	80
2.	Max Runager (1979-83, '89)	72
3.	Sean Landeta (1999-2002, '05)	65
4t.	Sav Rocca (2007-10)	64
	Jeff Feagles (1990-93)	64
	Tom Hutton (1995-98)	64

## SCORING RECORDS CAREER



#### **MOST POINTS**

Rk	Player	G	TD	XPM	XPA	FGM	FGA	2PT	Pts
1.	David Akers (1999-2010)	188	0	441	447	294	357	0	1,323
2.	Bobby Walston (WR/K) (1951-62)	148	46	365	383	80	157	0	881
3.	Sam Baker (1964-69)	82	0	205	213	90	153	0	475
4.	Harold Carmichael (WR) (1971-83)	180	79	0	0	0	0	0	474
5.	Steve Van Buren (B) (1944-51)	83	77	2	2	0	0	0	464
6.	Tony Franklin (1979-83)	73	0	172	182	80	128	0	412
7.	Brian Westbrook (RB) (2002-09)	107	68	0	0	0	0	1	410
8.	Tommy McDonald (FL) (1957-63)	88	67	0	0	0	0	0	402
9.	Jake Elliott (2017-)	63	0	131	140	88	106	0	395
10.	Paul McFadden (1984-87)	60	0	117	119	91	124	0	390
11.	Roger Ruzek (1989-93)	58	0	139	151	81	108	0	382
12.	Pete Pihos (E) (1947-55)	107	63	0	0	0	0	0	378
13.	Timmy Brown (B) (1960-67)	96	62	0	0	0	0	0	372
14.	Mike Quick (WR) (1982-90)	101	61	0	0	0	0	0	366
15.	Wilbert Montgomery (RB) (1977-84)	100	58	0	0	0	0	0	348
16.	Alex Henery (2011-13)	48	0	116	117	74	86	0	338
17.	LeSean McCoy (RB) (2009-14)	90	54	0	0	0	0	1	326
18t.	Tom Dempsey (1971-74)	47	0	84	90	66	108	0	282
	Pete Retzlaff (E) (1956-66)	132	47	0	0	0	0	0	282
20.	DeSean Jackson (WR) (2008-13, '19-)	95	42	0	0	0	0	0	252

T	OU	CH	DO	W	NS

Rk	<u>Player</u> <u>T</u>	D
1.	Harold Carmichael (WR) (1971-83)7	9
2.	Steve Van Buren (B) (1944-51)7	7
3.	Brian Westbrook (RB) (2002-09)6	8
4.	Tommy McDonald (FL) (1957-63)6	7
5.	Pete Pihos (E) (1947-55)6	3
6.	Timmy Brown (B) (1960-67)6	2
7.	Mike Quick (WR) (1982-90)6	1
8.	Wilbert Montgomery (RB) (1977-84)5	8
9.	LeSean McCoy (RB) (2009-14)5	4
10.	Pete Retzlaff (E) (1956-66)4	7

#### FGS MADE

Rk	<u>Player</u>	FGN
1.	David Akers (1999-2010)	294
2.	Paul McFadden (1984-87)	9
3.	Sam Baker (1964-69)	90
4.	Jake Elliott (2017-)	8
5.	Roger Ruzek (1989-93)	8
6t.	Tony Franklin (1979-83)	80
	Bobby Walston (WR/K) (1951-62)	80
8.	Alex Henery (2011-13)	74
9.	Tom Dempsey (1971-74)	6
10.	Caleb Sturgis (2015-17)	5

#### FG ATTEMPTS

Rk	<u>Player</u>	FG/
1.	David Akers (1999-2010)	357
2.	Bobby Walston (WR/K) (1951-62)	157
3.	Sam Baker (1964-69)	153
4.	Tony Franklin (1979-83)	128
5.	Paul McFadden (1984-87)	124
6t.	Roger Ruzek (1989-93)	108
	Tom Dempsey (1971-74)	108
8.	Jake Elliott (2017-)	106
9.	Alex Henery (2011-13)	8
10.	Caleb Sturgis (2015-17)	6

## PATS MADE



Rk	<u>Player</u>	<b>XPM</b>
1.	David Akers (1999-2010)	441
2.	Bobby Walston (WR/K) (1951-62)	365
3.	Sam Baker (1964-69)	205
4.	Tony Franklin (1979-83)	172
5.	Cliff Patton (1946-50)	160
6.	Roger Ruzek (1989-93)	139
7.	Jake Elliott (2017-)	131

	. 8
7.	Jake Elliott (2017-)131
8.	Paul McFadden (1984-87)117
9.	Alex Henery (2011-13)116
10.	Roy Zimmerman (1943-46)89

#### PAT ATTEMPTS

Rk	<u>Player</u>	XPA
1.	David Akers (1999-2010)	447
2.	Bobby Walston (WR/K) (1951-62)	383
3.	Sam Baker (1964-69)	213
4.	Tony Franklin (1979-83)	182
5.	Cliff Patton (1946-50)	166
6.	Roger Ruzek (1989-93)	151
7.	Jake Elliott (2017-)	140
8.	Paul McFadden (1984-87)	119
9.	Alex Henery (2011-13)	117
10.	Roy Zimmerman (1943-46)	98

#### ALL-TIME SCORING

TDs by rushing	1,067
TDs by reception	1,684
TDs by INT return	101
TDs by kickoff return	29

TDs by punt return	33
TDs by fumble return	
TDs by blocked punt	
FGs made	

## SCORING RECORDS SEASON



#### **MOST POINTS**

Rk	Player	TD	XPM	XPA	FGM	FGA	2PT	Pts
1.	Cody Parkey (2014)	0	54	54	<u>32</u>	36	0	<u>150</u>
2.	David Akers (2008)	0	45	45	33	40	0	<u>144</u>
3.	David Akers (2010)	0	<u>47</u>	<u>47</u>	32	38	0	143
4.	David Akers (2009)	0	43	45	32	<i>37</i>	0	<u>139</u>
5.	Caleb Sturgis (2016)	0	30	31	35	41	0	135
6.	David Akers (2002)	0	43	43	30	34	0	133
7.	David Akers (2004)	0	41	42	<u>27</u>	<u>32</u>	0	<u>122</u>
8.	David Akers (2000)	0	34	36	29	33	0	121
9.	LeSean McCoy (RB) (2011)	20	0	0	0	0	0	120
10.	Alex Henery (2011)	0	46	46	24	27	0	118

Led NFL Led Conference

#### **TOUCHDOWNS**

<u>Rk</u>	<u>Player</u>	TD
1.	LeSean McCoy (2011)	20
2.	Steve Van Buren (1945)	18
3t.	Brian Westbrook (2008)	14
	Terrell Owens (2004)	14
	Wilbert Montgomery (1979)	14
	Steve Van Buren (1947)	14

#### FGS MADE

Rk	<u>Player</u>	<u>FGM</u>
1.	Caleb Sturgis (2016)	35
2.	David Akers (2008)	33
3t.	Cody Parkey (2014)	32
	David Akers (2010)	32
	David Akers (2009)	32

#### FG ATTEMPTS

Rk	<u>Player</u>	FGA
1.	Caleb Sturgis (2016)	41
2t.	David Akers (2008)	40
	Tom Dempsey (1973)	40
4.	David Akers (2010)	38
5t.	David Akers (2009)	37
	Paul McFadden (1984)	37

#### **PATS MADE**

<u>Rk</u>	<u>Player</u>	<u>XPM</u>
1.	Cody Parkey (2014)	54
2.	Cliff Patton (1948)	50
3t.	4x, last: David Akers (2006)	48

#### PAT ATTEMPTS

Rk	<u>Player</u>	<u>XPA</u>
1.	Cody Parkey (2014)	54
2.	Cliff Patton (1948)	50
3t.	David Akers (2006)	48
	Tony Franklin (1980)	48
5.	David Akers (2010)	47

#### MOST CONSECUTIVE GAMES WITH A TD

<u>Rk</u>	<u>Player</u> <u>TD</u>
1.	LeSean McCoy (2011)9
2.	Steve Van Buren (1947)8
3t.	5x, last: Ricky Watters (1995)6

#### MOST CONSECUTIVE FIELD GOALS MADE

Rk	Player	FG
1.	Alex Henery (2012)	22
2.	Jake Elliott (2018-19) (4 in 2018, 16 in 2019)	20
3.	Caleb Sturgis (2016)	18
4t.	Cody Parkey (2014)	17
	Alex Henery (2011-12) (16 in 2011, 1 in 2012)	
	David Akers (2009)	17
	David Akers (2001)	17
8t.	David Akers (2008)	15
	David Akers (2004)	15
	Jake Elliott (2018)	13
	David Akers (2003)	13
	David Akers (1999-2000) (1 in 1999, 12 in 2000)	13

#### MOST CONSECUTIVE PATS MADE


<u>Rk</u>	<u>Player</u> X	<u>PM</u>
1.	David Akers (2004-2009)	173
2.	David Akers (2001-04)	153
3.	Cliff Patton (1947-49)	.84



# SCORING RECORDS GAME



LONGEST FIELD GOALS				
Rk	<u>Player</u>	<u>Lg</u>		
1.	Jake Elliott (9/24/17 vs. Giants)	61		
2.	Tony Franklin (11/12/79 at Cowboys)	59		
3.	David Akers (9/14/03 vs. Patriots)	57		
4.	Jake Elliott (11/11/18 vs. Cowboys)	56		
5.	Caleb Sturgis (10/30/16 at Cowboys)	55		
6t.	Cody Parkey (10/26/14 at Cardinals)	54		
	Tom Dempsey (12/12/71 vs. StL Cardinals)	54		
8t.	Jake Elliott (10/13/19 at Vikings)	53		
	Jake Elliott (10/1/17 at L.A. Chargers)	53		
	Caleb Sturgis (9/19/16 at Bears)	53		
	Caleb Sturgis (11/8/15 at Cowboys)	53		
	David Akers (9/30/07 at Giants)	53		
	David Akers (10/24/99 at Dolphins)	53		
	Roger Ruzek (12/9/90 at Dolphins)	53		



# **MOST POINTS**

Rk	<u>Player</u>	Pts
1.	Bobby Walston (WR/K) (10/17/54 at Washington)	2
2t.	Brian Westbrook (RB) (11/27/08 vs. Cardinals)	24
	Irving Fryar (WR) (10/20/96 vs. Dolphins)	24
	Wilbert Montgomery (RB) (10/7/79 vs. Washington)	24
	Wilbert Montgomery (RB) (9/10/78 at Washington)	24
	Ben Hawkins (FL) (9/28/69 vs. Steelers)	24
	Tommy McDonald (FL) (10/4/59 vs. Giants)	24
	Clarence Peaks (B) (11/16/58 vs. Chi. Cardinals)	2
мо	OST TOUCHDOWNS	
Rk		тг

<u>Rk</u>	<u>Player</u>	<u>TD</u>
1t.	Brian Westbrook (RB) (11/27/08 vs. Cardinals)	4
	Irving Fryar (WR) (10/20/96 vs. Dolphins)	4
	Wilbert Montgomery (RB) (10/7/79 vs. Washington)	4
	Wilbert Montgomery (RB) (9/10/78 at Washington)	4
	Ben Hawkins (FL) (9/28/69 vs. Steelers)	4
	Tommy McDonald (FL) (10/4/59 vs. Giants)	4
	Clarence Peaks (11/16/58 vs. Chi. Cardinals)	

# MOST FIELD GOALS MADE

Rk	<u>Player</u>	<b>FGM</b>
1.	Tom Dempsey (11/12/72 at Houston Oilers)	6
2t.	Cody Parkey (11/23/14 vs. Titans)	5
	Alex Henery (10/6/13 at Giants)	5
	David Akers (11/18/01 at Cowboys)	5
	Gary Anderson (12/22/96 vs. Cardinals)	5
	Gary Anderson (10/1/95 at Saints)	5

# **MOST FIELD GOAL ATTEMPTS**

<u>Rk</u>	<u>Player</u>	FGA
1t.	Tom Dempsey (11/12/72 at Houston Oilers)	7
	Sam Baker (12/5/65 vs. Cowboys)	7
3t.	Cody Parkey (11/23/14 vs. Titans)	6
	David Akers (10/3/04 at Bears)	6
	Tom Dempsey (10/7/73 at Bills)	6

# PASSING RECORDS CAREER



# **MOST PASSING YARDS**

Rk	Player	G	Att	Cmp	Pct	Yds	Y/A	TD	INT	Lg	Rate
1.	Donovan McNabb (1999-2009)	148	4,746	2,801	59.0	32,873	6.9	216	100	91t	86.5
2.	Ron Jaworski (1977-86)	142	3,918	2,088	53.3	26,963	6.9	175	151	99t	74.0
3.	Randall Cunningham (1985-95)	122	3,362	1,874	55.7	22,877	6.8	150	105	95t	78.7
4.	Carson Wentz (2016-)	68	2,492	1,562	62.7	16,811	6.7	113	50	73t	89.2
5.	Norm Snead (1964-70)	85	2,236	1,154	51.6	15,672	7.0	111	124	87t	67.7
6.	Tommy Thompson (1941-50)	88	1,396	723	51.8	10,240	7.3	90	100	75t	67.4
7.	Michael Vick (2009-13)	54	1,300	773	59.5	9,984	7.7	57	33	91t	87.7
8.	Sonny Jurgensen (1957-63)	83	1,107	602	54.4	9,639	8.7	76	73	84	79.1
9.	Nick Foles (2012-14, '17-18)	40	1,189	748	62.9	8,703	7.3	58	23	83t	93.2
10.	Bobby Thomason (1952-57)	68	1,113	556	50.0	8,124	7.3	57	80	67t	61.2
11.	Norm Van Brocklin (1958-60)	36	998	542	54.3	7,497	7.5	55	51	91t	75.7
12.	Roman Gabriel (1973-77)	53	1,185	661	55.8	7,221	6.1	47	37	80t	74.2
13.	Adrian Burk (1951-56)	70	960	457	47.6	6,203	6.5	55	77	84t	54.4
14.	Rodney Peete (1995-98)	30	756	434	57.4	4,945	6.5	17	27	62	69.8
15.	Ty Detmer (1996-97)	21	645	372	57.7	4,478	6.9	22	19	57	78.2
16.	King Hill (1961-68)	71	635	325	51.2	4,308	6.8	29	51	92t	54.8
17.	Sam Bradford (2015)	14	532	346	65.0	3,725	7.0	19	14	78t	86.4
18.	Roy Zimmerman (1943-46)	41	435	190	43.7	3,219	7.4	30	43	75t	52.7
19.	Mark Sanchez (2014-15)	13	400	257	64.3	3,034	7.6	18	15	72	86.6
20.	Pete Liske (1971-72)	28	407	214	52.6	2,930	7.2	14	22	69t	64.8

# **ATTEMPTS**

Rk	Player At	t
1.	Donovan McNabb (1999-2009)4,74	6
2.	Ron Jaworski (1977-86)3,918	8
3.	Randall Cunningham (1985-95) 3,365	2
4.	Carson Wentz (2016-)2,492	2
5.	Norm Snead (1964-70)2,236	6
6.	Tommy Thompson (1941-50) 1,396	6
7.	Michael Vick (2009-13)1,300	C
8.	Nick Foles (2012-14, '17-18)1,189	9
9.	Roman Gabriel (1973-77)	5
10.	Bobby Thomason (1952-57)1,113	3

# COMPLETIONS

Rk	<u>Player</u>	Cmp
1.	Donovan McNabb (1999-2009)	2,801
2.	Ron Jaworski (1977-86)	2,088
3.	Randall Cunningham (1985-95)	1,874
4.	Carson Wentz (2016-)	1,562
5.	Norm Snead (1964-70)	1,154
6.	Michael Vick (2009-13)	773
7.	Nick Foles (2012-14, '17-18)	748
8.	Tommy Thompson (1941-50)	723
9.	Roman Gabriel (1973-77)	661
10.	Sonny Jurgensen (1957-63)	602

# **COMPLETION %**

Rk	Player	Pct
1.	Sam Bradford (2015)	65.0
2.	Nick Foles (2012-14, '17-18)	62.9
3.	Carson Wentz (2016-)	62.7
4.	Michael Vick (2009-13)	59.5
5.	Donovan McNabb (1999-2009)	59.0
6.	Ty Detmer (1996-97)	57.7
7.	Rodney Peete (1995-98)	57.4
8.	Roman Gabriel (1973-77)	55.8
9.	Randall Cunningham (1985-95)	55.7
10	Sonny Jurgonson (1957-63)	511

# YARDS/ATTEMPT

Rk	<u>Player</u>	Y//
1.	Sonny Jurgensen (1957-63)	8
2.	Michael Vick (2009-13)	7.
3.	Norm Van Brocklin (1958-60)	7.
4t.	Tommy Thompson (1941-50)	7.
	Nick Foles (2012-14, '17-18)	7.
	Bobby Thomason (1952-57)	
7t.	Norm Snead (1964-70)	7.
	Sam Bradford (2015)	7.
9t.		
	Donovan McNabb (1999-2009)	

# **TOUCHDOWNS**

Rk	<u>Player</u>	TE
1.	Donovan McNabb (1999-2009)	216
2.	Ron Jaworski (1977-86)	175
3.	Randall Cunningham (1985-95)	150
4.	Carson Wentz (2016-)	113
5.	Norm Snead (1964-70)	111
6.	Tommy Thompson (1941-50)	90
7.	Sonny Jurgensen (1957-63)	76
8.	Nick Foles (2012-14, '17-18)	58
9t.	Michael Vick (2009-13)	57
	Bobby Thomason (1952-57)	57

# TOUCHDOWN %

Rk	<u>Player</u>	TD%
1.	Sonny Jurgensen (1957-63)	6.9
2.	Tommy Thompson (1941-50)	6.4
3.	Adrian Burk (1951-56)	5.7
4.	Norm Van Brocklin (1958-60)	5.5
5.	Bobby Thomason (1952-57)	5.1
6.	Norm Snead (1964-70)	5.0
7.	Nick Foles (2012-14, '17-18)	4.9
8t.	Donovan McNabb (1999-2009)	4.6
	King Hill (1961-68)	4.6
10.	Carson Wentz (2016-)	4.5

# **INTERCEPTIONS**

Rk	<u>Player</u>	INT
1.	Ron Jaworski (1977-86)	151
2.	Norm Snead (1964-70)	124
3.	Randall Cunningham (1985-95)	105
4t.	Donovan McNabb (1999-2009)	100
	Tommy Thompson (1941-50)	100
6.	Bobby Thomason (1952-57)	80
7.	Adrian Burk (1951-56)	77
8.	Sonny Jurgensen (1957-63)	73
9t.	King Hill (1961-68)	51
	Norm Van Brocklin (1958-60)	51

# INTERCEPTION %

<u>Rk</u>	<u>Player</u>	INT%
1.	Nick Foles (2012-14, '17-18)	1.9
2.	Carson Wentz (2016-)	2.0
3.	Donovan McNabb (1999-2009)	2.1
4.	Michael Vick (2009-13)	2.5
5.	Sam Bradford (2015)	2.6
6.	Ty Detmer (1996-97)	3.0
7.	Roman Gabriel (1973-77)	3.1
8.	Randall Cunningham (1985-95)	3.1
9.	Rodney Peete (1995-98)	3.6
10.	Ron Jaworski (1977-86)	3.9

# PASSER RATING

<u>Rk</u>	<u>Player</u>	Rate
1.	Nick Foles (2012-14, '17-18)	93.2
2.	Carson Wentz (2016-)	89.2
3.	Michael Vick (2009-13)	87.7
4.	Donovan McNabb (1999-2009)	86.5
5.	Sam Bradford (2015)	86.4
6.	Sonny Jurgensen (1957-63)	79.1
7.	Randall Cunningham (1985-95)	78.7
8.	Ty Detmer (1996-97)	78.2
9.	Norm Van Brocklin (1958-60)	75.7
10.	Roman Gabriel (1973-77)	74.2

# PASSING RECORDS SEASON



# **MOST PASSING YARDS**

Rk	Player	Att	Cmp	Pct	Yds	Y/A	TD	INT	Lg	Rate
1.	Carson Wentz (2019)	607	388	63.9	4,039	6.7	27	7	53t	93.1
2.	Donovan McNabb (2008)	571	345	60.4	3,916	6.9	23	11	90t	86.4
3.	Donovan McNabb (2004)	<u>469</u>	300	64.0	3,875	8.3	31	8	80	104.7
4.	Randall Cunningham (1988)	560	301	53.8	3,808	6.8	24	16	80t	77.6
5.	Carson Wentz (2016) *rookie*	607	379	62.4	3,782	6.2	16	14	73t	79.3
6.	Sam Bradford (2015)	532	346	65.0	3,725	7.0	19	14	78t	86.4
7.	Sonny Jurgensen (1961)	<u>416</u>	235	56.5	3,723	9.0	32	24	69	88.1
8.	Donovan McNabb (2009)	443	267	60.3	3,553	8.0	22	10	60t	92.9
9.	Ron Jaworski (1980)	451	257	57.0	3,529	7.8	27	12	56t	91.0
10.	Randall Cunningham (1990)	465	271	58.3	3,466	7.5	<u>30</u>	13	95t	91.6

Led NFL Led Conference

# **ATTEMPTS**

	Player Carson Wentz (2019) Carson Wentz (2016)	
3.	Donovan McNabb (2008)	571
4.	Donovan McNabb (2000)	569
5.	Randall Cunningham (1988)	560

# COMPLETIONS

	Player Carson Wentz (2019)	<u>Cmp</u> 388
2.	Carson Wentz (2016)	379
3.	Sam Bradford (2015)	346
4.	Donovan McNabb (2008)	345
5.	Donovan McNabb (2000)	330

# **COMPLETION %**

<u>Rk</u>	Player	<u>Pct</u>
1.	Carson Wentz (2018)	69.6
2.	Sam Bradford (2015)	65.0
3.	Mark Sanchez (2014)	64.1
4.	Nick Foles (2013)	64.0
5.	Donovan McNabb (2004)	64.0

# YARDS/ATTEMPT

Rk	<u>Player</u>	<u>Y/A</u>
1.	Nick Foles (2013)	9.1
2.	Sonny Jurgensen (1961)	9.0
3.	Sonny Jurgensen (1962)	8.9
4.	Norm Van Brocklin (1960)	8.7
5.	Donovan McNabb (2006)	8.4

# TOUCHDOWNS

	Player Carson Wentz (2017)	<u>TD</u> 33
2.	Sonny Jurgensen (1961)	32
3.	Donovan McNabb (2004)	31
4.	Randall Cunningham (1990)	30
5.	Norm Snead (1967)	29

# TOUCHDOWN %

Rk	<u>Player</u>	TD%
1.	Nick Foles (2013)	8.5
2.	Norm Van Brocklin (1960)	8.5
3.	Sonny Jurgensen (1961)	7.7
4.	Carson Wentz (2017)	7.5
5	Robby Thomason (1953)	6.9

# FEWEST INTERCEPTIONS

Rk	<u>Player</u>	INT
1.	Nick Foles (2013)	2
2t.	Nick Foles (2012)	5
	Bubby Brister (1993)	5
4t.	Michael Vick (2010)	6
	Donovan McNabb (2006)	6
	Donovan McNabb (2002)	6

# **LONGEST PASSING PLAYS**

Rk	<u>Player</u>	Yds
1.	Ron Jaworski to Mike Quick (11/10/1985 vs. Falcons)	99t
2.	Randall Cunningham to Fred Barnett (12/2/1990 at Bills)	95t
3.	Randall Cunningham to Herschel Walker (9/4/1994 at Giants)	93
4.	King Hill to Ben Hawkins (9/22/1968 vs. Giants)	92t
5t.	Michael Vick to DeSean Jackson (12/12/2010 at Cowboys)	91t
	Donovan McNabb to Terrell Owens (10/30/2005 at Broncos)	91t
	Norm Van Brocklin to T. McDonald (10/5/1958 vs. Giants)	91t
8t.	Donovan McNabb to Hank Baskett (9/7/2008 vs. Rams)	90t
	Ron Jaworski to Mike Quick (10/28/1984 vs. StL Cardinals)	90t
10.	A.J. Feeley to Hank Baskett (12/31/2006 vs. Falcons)	89t
	NFL Record (tied with 12	others)

# INTERCEPTION %

Rk	<u>Player</u>	INT%
1.	Nick Foles (2013)	0.6
2.	Carson Wentz (2019)	1.2
3.	Donovan McNabb (2007)	1.5
4.	Carson Wentz (2017)	1.6
5.	Michael Vick (2010)	1.6

# PASSER RATING

<u>Rk</u>	<u>Player</u>	Rate
1.	Nick Foles (2013)	119.2
2.	Donovan McNabb (2004)	104.7
3.	Carson Wentz (2018)	102.2
4.	Carson Wentz (2017)	101.9
5.	Michael Vick (2010)	100.2

# MOST CONSECUTIVE COMPLETIONS

<u>Rk</u>	Player Nick Foles (12/30/18 at Washington)	<u>Cmp</u>
2.	Donovan McNabb (Last 10: 11/28/04 at Giants, First 14: 12/5/04 vs. Packers)	
3.	Donovan McNabb (9/23/07 vs. Lions)	18
4t.	Carson Wentz (12/15/19 at Washington)	15
	Carson Wentz (10/21/18 vs. Panthers)	15
	Donovan McNabb (9/21/08 vs. Steelers)	<u>15</u>
	NFL Record (tied with two others) Most consecutive completions to star	t a game

# PASSING RECORDS GAME



	Nick Foles (12/23/18 vs. Texans)	464 450 447 437
	Donovan McNabb (11/15/09 at Chargers)	450 447 437
	Randall Cunningham (9/17/89 at Washington)	447 437 436
	Bobby Thomason (11/8/53 vs. Giants)	437 436
	Sonny Jurgensen (10/29/61 at Washington)	436
	Nick Foles (12/15/13 at Vikings)	
	Michael Vick (9/15/13 vs. Chargers)	420
		128
	Sonny Jurgensen (12/16/62 at Rams)	
	Michael Vick (10/2/11 vs. 49ers)	
	Nick Foles (10/26/14 at Cardinals)	
	Nick Foles (11/3/13 at Raiders)	
	Sonny Jurgensen (12/17/61 at Lions)	403
	Randall Cunningham (10/2/89 at Bears)	401
	Vince Young (11/27/11 vs. Patriots)	400
) \$	ST ATTEMPTS	
	Player Nick Foles (10/26/14 at Cardinals)	Att
	Randall Cunningham (10/2/89 at Bears)	
	Carson Wentz (12/4/16 at Bengals)	
	Donovan McNabb (11/16/08 at Bengals)	
	Sonny Jurgensen (9/23/62 vs. Giants)	
,	ST COMPLETIONS  Player	Cmp
	Sam Bradford (12/26/15 vs. Washington)	-
	Mark Sanchez (12/20/14 at Washington)	
	Carson Wentz (12/4/16 at Bengals)	
	Sam Bradford (9/14/15 at Falcons)	
	Nick Foles (10/26/14 at Cardinals)	36
)	MPLETION PERCENTAGE	
	Player	Pct
	Nick Foles (12/30/18 at Washington)	84.9
	Nick Foles (12/22/13 vs. Bears)	
	Rodney Peete (9/15/96 vs. Lions)	83.3
	Nate Sudfeld (12/31/17 vs. Cowboys)	82.6
	Jeff Garcia (11/26/06 at Colts)	82.6
R	DS PER ATTEMPT	
•	<u>Player</u>	Y/A
	Sonny Jurgensen (11/25/62 vs. Cowboys)	
	Sonny Jurgensen (11/26/61 vs. Cowboys)	
	Donovan McNabb (9/23/07 vs. Lions)	
	Nick Foles (11/3/13 at Raiders)	
	Randall Cunningham (10/24/94 vs. Texans)	12.9
	ST INTERCEPTIONS	
) \$		
) \$	<u>Player</u>	<u>INT</u>
)\$		6
	Player Pete Liske (9/26/71 vs. Cowboys) Bobby Thomason (10/21/56 vs. Chi. Cardinals)	6
s	Player Pete Liske (9/26/71 vs. Cowboys) Bobby Thomason (10/21/56 vs. Chi. Cardinals)	6 6
ıs	Player Pete Liske (9/26/71 vs. Cowboys) Bobby Thomason (10/21/56 vs. Chi. Cardinals) SSER RATING Player	6 6 <u>Rate</u>
	Player Pete Liske (9/26/71 vs. Cowboys) Bobby Thomason (10/21/56 vs. Chi. Cardinals)	6 6 <u>Rate</u> 158.3
	Player Pete Liske (9/26/71 vs. Cowboys) Bobby Thomason (10/21/56 vs. Chi. Cardinals)  SSER RATING Player Nick Foles (11/3/13 at Raiders)	<b>Rate</b> 158.3

5. Donovan McNabb (9/18/05 vs. 49ers)......155.4

# **MOST TOUCHDOWNS**

Rk	<u>Player</u>	TD
1t.	Nick Foles (11/3/13 at Raiders)	<b>7</b>
	Adrian Burk (10/17/54 at Washington)	<b>7</b>
3t.	Donovan McNabb (9/18/05 vs. 49ers)	5
	Donovan McNabb (12/5/04 vs. Packers)	5
	Randall Cunningham (9/17/89 at Washington)	5
	Norm Snead (9/28/69 vs. Steelers)	5
	Sonny Jurgensen (12/16/62 at StL Cardinals)	5
	Sonny Jurgensen (11/26/61 vs. Cowboys)	5
	Adrian Burk (11/28/54 vs. Washington)	5

NFL Record (tied with seven others)

#### 400+ PASSING YARDS

	400T FASSING TARDS					
40	400+ YARD PASSING GAMES, Career					
Rk	<u>Player</u> <u>Total</u>					
1.	Nick Foles (2012-14, '17-18)					
2t.	Michael Vick (2009-13)3					
	Randall Cunningham (1985-95)					
	Sonny Jurgensen (1957-63)					
5.	Donovan McNabb (1999-2009)2					
	*Includes playoff games*					
40	D+ YARD PASSING GAMES, Season					
Rk	<u>Player</u> <u>Total</u>					
1.	Nick Foles (2013)2					
	Randall Cunningham (1989)2					
	Sonny Jurgensen (1961)2					
	*Regular season only*					

# 300+ PASSING YARDS

300	0+ YARD PASSING GAMES, Career
<u>Rk</u>	<u>Player</u> <u>Total</u>
1.	Donovan McNabb (1999-2009)30
2.	Carson Wentz (2016-)19
3.	Randall Cunningham (1985-95)13
4t.	Nick Foles (2012-14, '17-18)12
	Ron Jaworski (1977-86)12
	*Includes playoff games*
300	O+ YARD PASSING GAMES, Season
<u>Rk</u>	<u>Player</u> <u>Total</u>
1 t.	Carson Wentz (2019)5
	Carson Wentz (2018)5
	Sam Bradford (2015)5
	Donovan McNabb (2004)5
	Sonny Jurgensen (1961)5
	*Regular season only*
СО	NSECUTIVE 300+ YARD PASSING GAMES
<u>Rk</u>	<u>Player</u> <u>Total</u>
1t.	Sam Bradford (2015)3
	Mark Sanchez (2014)3
	Nick Foles (2014)3
	Michael Vick (2011-12)3

Donovan McNabb (2005).......3

\*Regular season only\*

# RUSHING RECORDS CAREER



# **MOST RUSHING YARDS**

Rk	Player	G	Att	Yds	Avg	Lg	TD
1.	LeSean McCoy (2009-14)	90	1,461	6,792	4.6	66t	44
2.	Wilbert Montgomery (1977-84)	100	1,465	6,538	4.5	90t	45
3.	Brian Westbrook (2002-09)	107	1,308	5,995	4.6	71t	37
4.	Steve Van Buren (1944-51)	83	1,320	5,860	4.4	70t	69
5.	Duce Staley (1997-2003)	98	1,200	4,807	4.0	64t	22
6.	Randall Cunningham (QB) (1985-95)	122	677	4,482	6.6	52t	32
7.	Ricky Watters (1995-97)	48	975	3,794	3.9	57	31
8.	Timmy Brown (1960-67)	96	850	3,703	4.4	61t	29
9.	Tom Woodeshick (1963-71)	111	831	3,563	4.3	57t	21
10.	Donovan McNabb (QB) (1999-2009)	148	573	3,249	5.7	54	28
11.	Tom Sullivan (1972-77)	80	871	3,135	3.6	37	17
12.	Clarence Peaks (1957-63)	83	786	2,927	3.7	57	19
13.	Keith Byars (1986-92)	105	750	2,672	3.6	52	17
14.	Billy Barnes (1957-61)	60	689	2,391	3.5	70t	20
15.	Herschel Walker (1992-94)	48	554	2,344	4.2	91t	14
16.	Anthony Toney (FB) (1986-90)	67	639	2,294	3.6	44	14
17.	Charlie Garner (1994-98)	66	495	2,261	4.6	55t	17
18.	Correll Buckhalter (2001-08)	74	476	2,155	4.5	64t	18
19.	Heath Sherman (1989-93)	76	537	2,130	4.0	37	10
20.	Michael Vick (QB) (2009-13)	54	298	1,998	6.7	61	15

# **ATTEMPTS**

Rk	<u>Player</u>	Att
1.	Wilbert Montgomery (1977-84)	. 1,465
2.	LeSean McCoy (2009-14)	. 1,461
3.	Steve Van Buren (1944-51)	. 1,320
4.	Brian Westbrook (2002-09)	. 1,308
5.	Duce Staley (1997-2003)	. 1,200
6.	Ricky Watters (1995-97)	975
7.	Tom Sullivan (1972-77)	871
8.	Timmy Brown (1960-67)	850
9.	Tom Woodeshick (1963-71)	831
10.	Clarence Peaks (1957-63)	786

# RUSHING AVERAGE

Rk	<u>Player</u>	Av
1.	Randall Cunningham (QB) (1985-95)	6.6
2.	Donovan McNabb (QB) (1999-2009)	5.7
3.	LeSean McCoy (2009-14)	4.7
4.	Brian Westbrook (2002-09)	4.6
5.	Charlie Garner (1994-98)	4.6
6.	Correll Buckhalter (2001-08)	4.5
7.	Wilbert Montgomery (1977-84)	4.5
8.	Steve Van Buren (1944-51)	4.4
9.	Timmy Brown (1960-67)	4.4
10.	Tom Woodeshick (1963-71)	4.3

# TOUCHDOWNS

<u>Rk</u>	<u>Player</u>	TD
1.	Steve Van Buren (1944-51)	69
2.	Wilbert Montgomery (1977-84)	45
3.	LeSean McCoy (2009-14)	44
4.	Brian Westbrook (2002-09)	37
5.	Randall Cunningham (QB) (1985-95)	32
6.	Ricky Watters (1995-97)	31
7.	Timmy Brown (1960-67)	29
8.	Donovan McNabb (QB) (1999-2009)	28
9.	Duce Staley (1997-2003)	22
10.	Tom Woodeshick (1963-71)	21





# RUSHING RECORDS SEASON



# MOST RUSHING YARDS

Rk	Player	Att	Yds	Avg	Lg	TD
1.	LeSean McCoy (2013)	314	1,607	5.1	57t	9
2.	Wilbert Montgomery (1979)	338	1,512	4.5	62t	9
3.	Ricky Watters (1996)	353	1,411	4.0	56t	13
4.	Wilbert Montgomery (1981)	286	1,402	<u>4.9</u>	41	8
5.	Brian Westbrook (2007)	278	1,333	4.8	36	7
6.	LeSean McCoy (2014)	312	1,319	4.2	53	5
7.	LeSean McCoy (2011)	273	1,309	4.8	60	1 <i>7</i>
8t.	Duce Staley (1999)	325	1,273	3.9	29	4
	Ricky Watters (1995)	337	1,273	3.8	57	11
10.	Wilbert Montgomery (1978)	259	1,220	<u>4.7</u>	47	9
11.	Brian Westbrook (2006)	240	1,217	5.1	71t	7
12.	Steve Van Buren (1949)	263	1,146	4.4	41	11
13.	Ricky Watters (1997)	285	1,110	3.9	28	7
14.	LeSean McCoy (2010)	207	1,080	<u>5.2</u>	62	7
15.	Herschel Walker (1992)	267	1,070	4.0	38	8
16.	Duce Staley (1998)	258	1,065	4.1	64t	5
17.	Duce Staley (2002)	269	1,029	3.8	57	5
18.	Earnest Jackson (1985)	282	1,028	3.6	59	5
19.	Steve Van Buren (1947)	217	1,008	4.6	45	13

Led NFL Led Conference

# **ATTEMPTS**

<u>Rk</u>	<u>Player</u>	<u>Att</u>
1.	Ricky Watters (1996)	353
2.	Wilbert Montgomery (1979).	338
3.	Ricky Watters (1995)	337
4.	Duce Staley (1999)	325
5.	LeSean McCoy (2013)	314

# **TOUCHDOWNS**

Rk	<u>Player</u>	TD
1.	LeSean McCoy (2011)	17
2.	Steve Van Buren (1945)	15
3t.	Ricky Watters (1996)	13
	Steve Van Buren (1947)	13
5t.	Ricky Watters (1995)	11
	Tom Sullivan (1974)	11
	Steve Van Buren (1949)	11
8.	Steve Van Buren (1948)	10



# LONGEST RUSHING PLAYS

<u>Rk</u>	<u>Player</u>	<u>Yds</u>
1.	Herschel Walker (11/27/94 at Falcons)	91t
2.	Wilbert Montgomery (12/19/82 vs. Oilers)	90t
3.	Brian Mitchell (10/1/00 vs. Falcons)	85t
4.	Miles Sanders (12/13/20 vs. Saints)	82t
5.	Swede Hanson (9/16/34 at Packers)	81t
6.	Leroy Harris (11/25/79 at Packers)	80
7.	Bosh Pritchard (10/23/49 vs. Washington)	77t
8t.	Miles Sanders (10/18/20 vs. Ravens)	74
	Miles Sanders (10/11/20 at Steelers)	74t
	Herman Hunter (11/24/85 at Cowboys)	74t

# MOST CONSECUTIVE GAMES WITH RUSHING TD

<u>Rk</u>	Player	Games
1.	Steve Van Buren (1947)	8
2.	Ricky Watters (1995)	6
	Steve Van Buren (1948)	
	LeSean McCoy (2011)	5
5.	Many times, last: Michael Vick (2010)	4



# RUSHING RECORDS GAME



# MOST RUSHING YARDS

Rk	<u>Player</u>	<u>Yds</u>
1.	LeSean McCoy (12/8/13 vs. Lions)	217
2.	Steve Van Buren (11/27/49 vs. Steelers)	205
3.	Duce Staley (9/3/00 at Cowboys)	201
4.	Wilbert Montgomery (11/4/79 vs. Browns)	197
5.	Steve Van Buren (12/18/49 at Rams)	196
6.	Wilbert Montgomery (1/11/81 vs. Cowboys)	194
7.	Swede Hanson (11/6/34 vs. Cin. Reds)	190
8.	Timmy Brown (11/7/65 at Browns)	186
9.	LeSean McCoy (10/30/11 vs. Cowboys)	185
10.	LeSean McCoy (9/9/13 at Washington)	184

# **MOST ATTEMPTS**

Player	Att
Heath Sherman (10/6/91 at Buccaneers)	35
Heath Sherman (11/12/90 vs. Washington)	35
Steve Van Buren (11/20/49 vs. N.Y. Bulldogs)	35
Earnest Jackson (11/17/85 at StL Cardinals)	34
Brian Westbrook (12/7/08 at Giants)	33
Ricky Watters (12/10/95 vs. Cowboys)	33
Steve Van Buren (10/3/49 at Lions)	33
	Heath Sherman (10/6/91 at Buccaneers)





# **MOST TOUCHDOWNS**

Rk	Player	<u>TD</u>
1 t.	Boston Scott (12/29/19 at Giants)	3
	LeSean McCoy (12/18/11 vs. Jets)	3
	LeSean McCoy (9/19/10 at Lions)	3
	Charlie Garner (10/8/95 vs. Washington)	3
	Wilbert Montgomery (12/19/82 vs. Houston Oilers)	3
	Wilbert Montgomery (10/7/79 vs. Washington)	3
	Wilbert Montgomery (9/10/78 at Washington)	3
	Tom Sullivan (10/13/74 vs. Giants)	3
	Clarence Peaks (11/16/58 vs. Chi. Cardinals)	3
	Steve Van Buren (10/17/48 at Washington)	3
	Steve Van Buren (12/14/47 vs. Packers)	3
	Steve Van Buren (12/9/45 vs. Boston Yanks)	3

# 

# 100+ RUSHING YARDS

100	0+ YARD RUSHING GAMES, Career	
Rk	<u>Player</u> <u>T</u>	otal
1.	Wilbert Montgomery (1977-84)	26
2.	LeSean McCoy (2009-14)	23
3.	Brian Westbrook (2002-09)	20
4.	Steve Van Buren (1944-51)	19
5.	Duce Staley (1997-2003)	13
	*Includes playoff games*	
100	0+ YARD RUSHING GAMES, Season	
<u>Rk</u>	<u>Player</u> <u>T</u>	otal
1.	Wilbert Montgomery (1981)	8
2t.	LeSean McCoy (2013)	7
	Wilbert Montgomery (1979)	7
4t.	LeSean McCoy (2011)	
	Brian Westbrook (2007)	
	Brian Westbrook (2006)	
	Ricky Watters (1996)	
	Wilbert Montgomery (1978)	6
	*Regular season only*	
СО	INSECUTIVE 100+ YARD RUSHING GAMES	
<u>Rk</u>	<u>Player</u> <u>T</u>	<u>otal</u>
1.	Steve Van Buren (1948)	4
2t.	Brian Westbrook (2006)	3
	Wilbert Montgomery (1981)	
	Wilbert Montgomery (1979)	
	Wilbert Montgomery (1978)	3
	*Regular season only*	

# RECEIVING RECORDS CAREER



# **MOST RECEPTIONS**

Rk	Player	G	Rec	Yds	Avg	Lg	TD
1.	Harold Carmichael (1971-83)	180	589	8,978	15.2	85t	79
2.	Zach Ertz (TE) (2013-)	117	561	6,078	10.8	60	36
3.	Pete Retzlaff (TE) (1956-66)	132	452	7,412	16.4	84	47
4.	Brian Westbrook (RB) (2002-09)	107	426	3,790	8.9	62	29
5.	Brent Celek (TE) (2007-17)	175	398	4,998	12.6	73	31
6t.	DeSean Jackson (2008-13, '19-)	95	379	6,512	17.2	91t	35
	Pete Pihos (E) (1947-55)	107	373	5,619	15.1	66t	61
8.	Keith Byars (RB) (1986-92)	105	371	3,532	9.5	60	13
9.	Mike Quick (1982-90)	101	363	6,464	17.8	99t	61
10.	Jeremy Maclin (2009-14)	75	343	4,771	13.9	83t	36
11.	Bobby Walston (WR/K) (1951-62)	148	311	5,363	17.2	75t	46
12.	Fred Barnett (1990-95)	81	308	4,634	15.0	95t	28
13.	LeSean McCoy (RB) (2009-14)	90	300	2,282	7.6	70	10
14.	Jason Avant (2006-13)	116	297	3,646	12.3	58	12
15.	Calvin Williams (1990-96)	93	295	3,840	13.0	80t	34
16.	Tommy McDonald (FL) (1957-63)	88	287	5,499	19.2	91t	66
17.	Duce Staley (RB) (1997-2003)	98	275	2,498	9.1	52t	10
18.	Wilbert Montgomery (RB) (1977-84)	100	266	2,447	9.2	53t	12
19.	Ben Hawkins (FL) (1966-73)	102	261	4,764	18.3	92t	32
20.	Jordan Matthews (WR) (2014-16, '18, '19)	62	249	3,006	12.1	78t	21

# **RECEIVING YARDS**

<u>Rk</u>	<u>Player</u> <u>Yds</u>
1.	Harold Carmichael (1971-83)8,978
2.	Pete Retzlaff (E) (1956-66)
3.	DeSean Jackson (2008-13, '19-)6,512
4.	Mike Quick (1982-90)6,464
5.	Zach Ertz (TE) (2013-)6,078
6.	Pete Pihos (E) (1947-55)5,619
7.	Tommy McDonald (FL) (1957-63) 5,499
8.	Bobby Walston (WR/K) (1951-62) 5,363
9.	Brent Celek (TE) (2007-17)4,998
10.	Jeremy Maclin (2009-14)4,771
11.	Ben Hawkins (FL) (1966-73)4,764
12.	Fred Barnett (1990-95)
13.	Calvin Williams (1990-96)3,840
14.	Brian Westbrook (RB) (2002-09) 3,790
15.	Jason Avant (2006-13)3,646
16.	Keith Byars (RB) (1986-92)
17.	Harold Jackson (1969-72)3,493
18.	Charlie Smith (1974-81)3,349
19.	Timmy Brown (B) (1960-67)3,346
20.	Irving Fryar (1996-98)3,067

# RECEIVING AVERAGE


Rk	<u>Player</u> Av	vg
1.	Tommy McDonald (FL) (1957-63)19	.2
2.	Ben Hawkins (FL) (1966-73)18	.3
3.	Mike Quick (1982-90)17	8.
4t.	DeSean Jackson (2008-13, '19-) 17	.2
	Bobby Walston (WR/K) (1951-62)17	.2
6.	Pete Retzlaff (E) (1956-66)16	.4
7.	Harold Jackson (1969-72)16	.3
8.	Charlie Smith (1974-81)15	.4
9.	Harold Carmichael (1971-83)15	.2
10.	Pete Pihos (E) (1947-55)15	.1

# TOUCHDOWNS

Rk	Player	TD
1.	Harold Carmichael (1971-83)	79
2.	Tommy McDonald (FL) (1957-63)	66
3t.	Mike Quick (1982-90)	61
	Pete Pihos (E) (1947-55)	61
5.	Pete Retzlaff (E) (1956-66)	47
6.	Bobby Walston (WR/K) (1951-62)	46
7t.	Zach Ertz (TE) (2013-)	36
	Jeremy Maclin (2009-14)	36
9.	DeSean Jackson (2008-13, '19-)	35
10.	Calvin Williams (1990-96)	34

# MOST CONSECUTIVE GAMES WITH RECEIVING TD

<u>Rk</u>	<u>Player</u>	Games
۱t.	Mike Quick (1985)	6
	Pete Pihos (1947-48)	6
3t.	5x, last: DeSean Jackson (2009)	5





# RECEIVING RECORDS SEASON



# **MOST RECEPTIONS**

Rk	Player	Rec	Yds	Avg	Lg	TD
1.	Zach Ertz (TE) (2018)	116	1,163	10.0	34	8
2.	Brian Westbrook (RB) (2007)	90	771	8.6	57t	5
3t.	Zach Ertz (TE) (2019)	88	916	10.4	30	6
	Irving Fryar (1996)	88	1,195	13.6	42	<u>11</u>
5.	Irving Fryar (1997)	86	1,316	15.3	72t	6
6t.	Jordan Matthews (2015)	85	997	11.7	78t	8
	Jeremy Maclin (2014)	85	1,318	15.5	72	10
8.	DeSean Jackson (2013)	82	1,332	16.2	61t	9
9t.	Keith Byars (RB) (1990)	81	819	10.1	54	3
	Keith Jackson (TE) (1988)	81	869	10.7	41	6

Led Conference



# RECEIVING YARDS

<u>Rk</u>	<u>Player</u> <u>Yds</u>
1.	Mike Quick (1983)1,409
2.	DeSean Jackson (2013)1,332
3.	Jeremy Maclin (2014)1,318
4.	Irving Fryar (1997)1,316
5.	Ben Hawkins (FL) (1967) 1,265
6.	Mike Quick (1985)1,247
7.	Terrell Owens (2004)1,200
8.	Irving Fryar (1996)1,195
9.	Pete Retzlaff (TE) (1965)1,190
10.	Zach Ertz (TE) (2018)1,163
11.	DeSean Jackson (2009)1,156
12.	Tommy McDonald (FL) (1962)1,146
13.	Tommy McDonald (FL) (1961)1,144
14.	Fred Barnett (1994) 1,127
15t.	Harold Carmichael (1973) 1,116
	Harold Jackson (1969)1,116
17.	Kevin Curtis (2007)1,110
18.	Fred Barnett (1992)1,083
19.	Harold Carmichael (1978) 1,072
20.	DeSean Jackson (2010)1,056
21.	Mike Quick (1984)1,052
22.	Pete Pihos (E) (1953)1,049
23.	Harold Jackson (1972)1,048
24.	Harold Carmichael (1981)1,028

# **TOUCHDOWNS**

<u>Rk</u>	<u>Player</u> <u>Ti</u>	D
1.	Terrell Owens (2004)1	4
2t.	Mike Quick (1983)1	3
	Tommy McDonald (FL) (1961)1	3
	Tommy McDonald (FL) (1960)1	
5t.	Irving Fryar (1996)1	
	Cris Carter (1989)1	1
	Mike Quick (1987)1	
	Mike Quick (1985)1	1
	Harold Carmichael (1979)1	1
	Bobby Walston (WR/K) (1954)1	
	Pete Pihos (E) (1948)1	1
12t.	Jeremy Maclin (2014)1	0
	Jeremy Maclin (2010)1	
	Calvin Williams (1993)1	0
	Ben Hawkins (FL) (1967)1	0
	Pete Retzlaff (TE) (1965)1	0
	Tommy McDonald (FL) (1962)1	
	Tommy McDonald (FL) (1959)1	
	Pete Pihos (E) (1954)1	0
	Pete Pihos (E) (1953)1	0

# 300-100-100 PERFORMANCES IN SAME GAME

Date 300+ Yard Passer (Yds)		100+ Yard Rusher (Yds)	100+ Yard Receiver (Yds)
9/23/07 vs. Det.	Donovan McNabb (381)	Brian Westbrook (110)	Kevin Curtis (221)
			Brian Westbrook (111)
10/22/06 at TB	Donovan McNabb (302)	Brian Westbrook (101)	Brian Westbrook (113)
10/1/00 vs. Atl.	Donovan McNabb (311)	Brian Mitchell (105)	Torrance Small (122)
12/13/92 at Sea.	Randall Cunningham (365)	Herschel Walker (111)	Fred Barnett (161)
11/29/87 at NE	Randall Cunningham (314)	Anthony Toney (123)	Mike Quick (121)
11/7/65 at Cle.	Norm Snead (362)	Timmy Brown (186)	Pete Retzlaff (151)
11/25/62 vs. Dal.	Sonny Jurgensen (342)	Timmy Brown (107)	Pete Retzlaff (113)
			Tommy McDonald (108)
11/15/53 vs. Bal.	Bobby Thomason (329)	Don Johnson (100)	Pete Pihos (118)
			Bobby Walston (110)

# RECEIVING RECORDS GAME



MO	OST RECEPTIONS	
Rk	<u>Player</u>	Rec
1.	Zach Ertz (TE) (12/20/14 at Washington)	15
2t.	Zach Ertz (TE) (11/11/18 vs. Cowboys)	14
	Brian Westbrook (RB) (11/4/07 vs. Cowboys)	14
	Don Looney (E) (12/1/40 at Washington)	14
5t.	Zach Ertz (TE) (1/1/17 vs. Cowboys)	13
	Zach Ertz (TE) (12/26/15 vs. Washington)	13
	Jeremy Maclin (9/18/11 at Falcons)	13
8t.	Zach Ertz (TE) (12/24/19 vs. Seahawks)	12
	Zach Ertz (TE) (12/23/18 vs. Texans)	12
	Jeremy Maclin (10/26/14 at Cardinals)	12
	LeSean McCoy (RB) (10/3/10 vs. Washington)	12
	Brian Westbrook (RB) (11/19/06 vs. Titans)	12
	Keith Byars (RB) (9/30/90 vs. Colts)	12
	Keith Jackson (TE) (11/19/89 vs. Vikings)	12
	Keith Jackson (TE) (9/17/89 at Washington)	12
	John Spagnola (TE) (10/6/85 at Saints)	12
	Harold Carmichael (10/14/73 at StL Cardinals)	12

# MOST RECEIVING YARDS

Rk	<u>Player</u>	<u>Yds</u>
1.	Tommy McDonald (FL) (12/10/61 vs. Giants)	237
2.	Kevin Curtis (9/23/07 vs. Lions)	221
3.	DeSean Jackson (12/12/10 at Cowboys)	210
4.	Pete Retzlaff (TE) (11/14/65 vs. Washington)	204
5.	Bud Grant (E) (12/7/52 vs. Dallas Texans)	203
6.	Timmy Brown (B) (12/16/62 at StL Cardinals)	199
7.	Ben Hawkins (FL) (10/22/67 at StL Cardinals)	197
8.	DeSean Jackson (12/15/13 at Vikings)	195
9.	Harold Jackson (10/11/70 at Giants)	194
10t.	DeSean Jackson (9/15/13 vs. Chargers)	193
	Fred Barnett (9/13/92 at Phoenix Cardinals)	193

# MOST TOUCHDOWNS

<u>Rk</u>	<u>Player</u>	TD
1 t.	Irving Fryar (10/20/96 vs. Dolphins)	4
	Ben Hawkins (FL) (9/28/69 vs. Steelers)	4
3t.	23x, last: Riley Cooper (11/3/13 at Raiders)	3



# 

Bud Grant (E) (1951-52)......1

150+ RECEIVING YARDS					
150	150+ YARD RECEIVING GAMES, Career				
Rk	<u>Player</u> <u>Total</u>				
1.	DeSean Jackson (2008-13, '19-)8				
2t.	Jeremy Maclin (2009-14)5				
	Tommy McDonald (FL) (1957-63)5				
4t.	Ben Hawkins (FL) (1966-73)				
	Fred Barnett (1990-95)4				

AAA DEGENANA WADDA						
	100+ RECEIVING YARDS					
100	100+ YARD RECEIVING GAMES, Career					
<u>Rk</u>	<u>Player</u> <u>Total</u>					
1.	Pete Retzlaff (TE) (1956-66)23					
2t.	DeSean Jackson (2008-13, '19-)21					
	Harold Carmichael (1971-83)21					
	Mike Quick (1982-90)21					
5.	Tommy McDonald (FL) (1957-63)17					
6.	Fred Barnett (1990-95)					
7t.	Jeremy Maclin (2009-14)14					
_	Pete Pihos (E) (1947-55)					
9t.	Ben Hawkins (FL) (1966-73)					
	Harold Jackson (1969-72)13					
	*Includes playoff games*					
100	D+ YARD RECEIVING GAMES, Season					
Rk	<u>Player</u> <u>Total</u>					
1.	Terrell Owens (2004)7					
2t.	Irving Fryar (1997)6					
	Mike Quick (1983)6					
4t.	10x, last: <b>Zach Ertz (2018)5</b>					
	*Regular season only*					
СО	NSECUTIVE 100+ YARD RECEIVING GAMES					
Rk	<u>Player</u> <u>Total</u>					
1 t.	Terrell Owens (2004)5					
	Harold Jackson (Last 2: 1971, First 3: 1972)5					
3.	Mike Quick (1983)4					
4t.	7x, last: Irving Fryar (1996)3					
	*Regular season only*					

# SCRIMMAGE YARDS RECORDS



# **MOST SCRIMMAGE YARDS**, Career

Rk	Player	G	Touches	Yds	Avg	Yds/G	TD
1.	Brian Westbrook (RB) (2002-09)	107	1,734	9,785	5.6	91.4	66
2.	LeSean McCoy (RB) (2009-14)	90	1,761	9,074	5.2	100.8	54
3.	Harold Carmichael (WR) (1971-83)	180	598	9,042	15.1	50.2	79
4.	Wilbert Montgomery (RB) (1977-84)	100	1,731	8,985	5.2	89.9	57
5.	Pete Retzlaff (TE) (1956-66)	132	458	7,408	16.2	56.1	47
6.	Duce Staley (RB) (1997-2003)	98	1,475	7,305	5.0	74.5	32
7.	Timmy Brown (B) (1960-67)	96	1,081	7,049	6.5	73.4	55
8.	DeSean Jackson (WR) (2008-13, '19-)	95	437	6,897	15.8	72.6	38
9.	Mike Quick (WR) (1982-90)	101	364	6,459	17.7	64.0	61
10.	Steve Van Buren (B) (1944-51)	83	1,365	6,383	4.7	76.9	72
11.	Keith Byars (RB) (1986-92)	105	1,121	6,204	5.5	59.1	30
12.	Zach Ertz (TE) (2013-)	117	554	6,008	10.8	51.4	36
13.	Pete Pihos (E) (1947-55)	107	382	5,615	14.7	52.5	61
14.	Tommy McDonald (FL) (1957-63)	88	304	5,521	18.2	62.7	66
15.	Bobby Walston (WR/K) (1951-62)	148	315	5,375	17.1	36.3	46
16.	Ricky Watters (RB) (1995-97)	48	1,136	5,112	4.5	106.5	32
17.	Brent Celek (TE) (2007-17)	175	398	4,998	12.6	28.6	31
18.	Jeremy Maclin (WR) (2009-14)	75	349	4,801	13.8	64.0	36
19.	Ben Hawkins (FL) (1966-73)	102	271	4,772	17.6	46.8	32
20.	Tom Woodeshick (B) (1963-71)	111	956	4,736	5.0	42.7	27

TOUCHES					
Rk	<u>Player</u>	Touches			
1.	LeSean McCoy (2009-14)	1,761			
2.	Brian Westbrook (2002-09)	1,734			
3.	Wilbert Montgomery (1977-84)	1,731			
4.	Duce Staley (1997-2003)	1,475			
5.	Steve Van Buren (B) (1944-51)	1,365			

YARDS/TOUCH				
Rk	<u>Player</u>	Avg		
1.	Timmy Brown (B) (1960-67)	6.5		
2.	Brian Westbrook (2002-09)	5.6		
3.	Keith Byars (1986-92)	5.5		
4.	Wilbert Montgomery (1977-84)	5.2		
5.	LeSean McCov (2009-14)	5.2		

# **MOST SCRIMMAGE YARDS**, Season

Rk	Player	Touches	Yds	Avg	Yds/G	TD
1.	LeSean McCoy (2013)	366	2,146	5.9	134.1	11
2.	Brian Westbrook (2007)	368	2,104	5.7	140.3	12
3.	Wilbert Montgomery (1979)	379	2,006	5.3	125.4	14
4.	Wilbert Montgomery (1981)	335	1,923	5.7	128.2	10
5.	Brian Westbrook (2006)	317	1,916	6.0	127.7	11
6.	Ricky Watters (1996)	404	1,855	4.6	115.9	13
7.	Ricky Watters (1995)	399	1,707	4.3	106.7	12
8.	LeSean McCoy (2010)	285	1,672	5.9	111.5	9
9.	LeSean McCoy (2011)	321	1,624	5.1	108.3	20
10.	Duce Staley (2002)	320	1,570	4.9	98.1	8

	TOUCHES			
Rk	<u>Player</u>	Touches		
1.	Ricky Watters (1996)	404		
2.	Ricky Watters (1995)	399		
3.	Wilbert Montgomery (1979)	379		
4.	Brian Westbrook (2007)	368		
5t.	LeSean McCoy (2013)	366		
	Duce Staley (1999)	366		

	TARDO/ TOOCH	
Rk	<u>Player</u>	Avg
1.	Timmy Brown (1965)	7.4
2.	Timmy Brown (1962)	7.4
3.	Herschel Walker (1994)	6.3
4.	Steve Van Buren (1945)	6.2
5.	Brian Westbrook (2003)	6.1

# MOST SCRIMMAGE YARDS, Game

<u>Player</u>	Yds
Duce Staley (9/3/00 at Cowboys)	262
Timmy Brown (12/16/62 at StL Cardinals)	249
Wilbert Montgomery (11/4/79 vs. Browns)	237
Tommy McDonald (12/10/61 vs. Giants)	237
Duce Staley (11/11/01 vs. Vikings)	231
	Duce Staley (9/3/00 at Cowboys)

# **MOST TOUCHES**, Game

Rk	<u>Player</u>	Touches
1t.	Brian Westbrook (12/7/08 at Giants)	39
	Ricky Watters (12/10/95 vs. Cowboys)	39
	Heath Sherman (11/12/90 vs. Washington)	39
4.	Heath Sherman (10/6/91 at Buccaneers)	37
5.	Ricky Watters (10/8/95 vs. Washington) (OT)	36

# **SACK RECORDS**



МО	ST SACKS, Career	
<u>Rk</u>	<u>Player</u>	<u>Sacks</u>
1.	Reggie White (DE) (1985-92)	124.0
2.	Trent Cole (DE/LB) (2005-14)	85.5
3.	Clyde Simmons (DE) (1986-93)	76.0
4.	Brandon Graham (DE/LB) (2010-)	59.0
5t.	Fletcher Cox (DT) (2012-)	54.5
	Hugh Douglas (DE) (1998-2002, '04)	54.5
7.	Greg Brown (DE) (1982-86)	50.5
8.	Andy Harmon (DT) (1991-97)	39.5
9.	Seth Joyner (LB) (1986-93)	37.0
10.	William Fuller (DE) (1994-96)	35.5
11.	Dennis Harrison (DE) (1978-84)	34.0
12.	William Thomas (LB) (1991-99)	33.0
13.	Ken Clarke (DT) (1982-87)	32.5
14.	Corey Simon (DT) (2000-04)	32.0
15t.	Connor Barwin (DE/LB) (2013-16)	
	Juqua Parker (DE) (2005-11)	31.5
	Mike Mamula (DE) (1995-2000)	31.5
18.	Jerome Brown (DT) (1987-91	29.5
19.	Vinny Curry (DE) (2012-17, '19-)	29.0
20.	Darwin Walker (DT) (2000-06)	27.5


Note: Only includes figures since 1982 (when sacks became an official NFL statistic)

# MOST SACKS, Season

<u>Rk</u>	Player	Sacks
1.	Reggie White (DE) (1987)	21.0
2.	Clyde Simmons (DE) (1992)	19.0
Зt.	Jason Babin (DE) (2011)	18.0
	Reggie White (DE) (1988)	18.0
	Reggie White (DE) (1986)	18.0
6.	Greg Brown (DE) (1984)	16.0
7.	Clyde Simmons (DE) (1989)	15.5
8t.	Hugh Douglas (DE) (2000)	15.0
	Reggie White (DE) (1991)	15.0
10.	Connor Barwin (LB) (2014)	14.5

# MOST SACKS, Game

Rk	<u>Player</u>	Sacks
۱t.	Hugh Douglas (DE) (10/18/98 at Chargers)	4.5
	Clyde Simmons (DE) (9/15/91 at Cowboys)	4.5
3t.	Reggie White (DE) (9/25/88 at Vikings)	4.0
	Reggie White (DE) (11/30/86 at L.A. Raiders)	4.0
	Reggie White (DE) (11/2/86 at StL Cardinals)	4.0
	Garry Cobb (LB) (10/5/86 at Falcons)	4.0
	Greg Brown (DE) (12/16/84 at Falcons)	



# **GAMES WITH 3.0 SACKS**

МО	MOST 3.0-SACK GAMES, Career				
<u>Rk</u>	<u>Player</u>	<u>Total</u>			
1.	Reggie White (1985-92)	9			
2.	Clyde Simmons (1986-93)	4			
3t.	Trent Cole (2005-14)	3			
	Jason Babin (2009, '11-12)	3			
5t.	Fletcher Cox (2012-), five other players tied	2			
	*Includes playoff games*				
МО	ST 3.0-SACK GAMES, Season				
<u>Rk</u>	<u>Player</u>	<u>Total</u>			
1t.	Jason Babin (2011)	3			
	Reggie White (1986)	3			
3t.	Connor Barwin (2014)	2			
	Dennis Harrison (1983)	2			
	Clyde Simmons (1992)	2			
	*Regular season only*				

# **GAMES WITH MULTIPLE SACKS**

# MOST MULTI-SACK GAMES, Career

<u>Rk</u>	<u>Player</u>	<u>Total</u>
1.	Reggie White (1985-92)	38
2.	Clyde Simmons (1986-93)	22
3.	Trent Cole (2005-14)	20
4t.	Brandon Graham (2010-)	13
	Hugh Douglas (1998-2002, '04)	13
6.	Dennis Harrison (1978-84)	11

# \*Includes playoff games\*

# MOST MULTI-SACK GAMES, Season

Rk	<u>Player</u>	<u>Total</u>
1.	Reggie White (1987)	9
2.	Clyde Simmons (1992)	7
3t.	Jason Babin (2011)	6
	Reggie White (1988)	6
5t.	Hugh Douglas (2000)	5
	Clyde Simmons (1991)	5

#### \*Regular season only\*

# **CONSECUTIVE MULTI-SACK GAMES, Season**

<u>Rk</u>	<u>Player</u>	<u>Total</u>
1.	Reggie White (1987)	4
2t.	Jason Babin (2011)	3
	William Fuller (1995)	3
	Andy Harmon (1995)	3
	Dennis Harrison (1982)	
	Reggie White (1986)	

# **CONSECUTIVE GAMES WITH A SACK**

<u>Rk</u>	<u>Player</u> <u>Tota</u>	ıl
1 t.	Reggie White (Last 4: 1986, First 4: 1987)	В
	Reggie White (Last 7: 1987, First 1: 1988)	В
3t.	William Fuller (1994)	7
	Dennis Harrison (1982)	7
5.	Clyde Simmons (1992)	6

# INTERCEPTION RECORDS



# **MOST INTERCEPTIONS, Career**

Rk	Player	INTs	Yds	Avg	Lg	TD
۱t.	Brian Dawkins (1996-2008)	34	515	15.1	67t	2
	Eric Allen (1988-94)	34	482	14.2	94t	5
	Bill Bradley (1969-76)	34	536	15.8	56t	1
4.	Herman Edwards (1977-85)	33	98	3.0	25	1
5.	Wes Hopkins (1983-93)	30	241	8.0	33	1
6.	Don Burroughs (1960-64)	29	351	12.1	46	0
7.	Troy Vincent (1996-2003)	28	341	12.2	90t	1
8t.	Joe Scarpati (1964-69)	24	402	16.8	67t	3
	Ernie Steele (1942-48)	24	404	16.8	62	0
10t.	Asante Samuel (2008-11)	23	304	13.2	50t	2
	Roynell Young (1980-88)	23	106	4.6	33	0

# INTERCEPTION RETURN YARDS

<u>Rk</u>	Player	<u>Yds</u>
1.	Bill Bradley (1969-76)	536
2.	Brian Dawkins (1996-2008)	515
3.	Eric Allen (1988-94)	482
4.	Lito Sheppard (2002-08)	460
5.	Ernie Steele (1942-48)	404

# **INTERCEPTIONS RETURNED FOR TDS**

Rk	<u>Player</u>	TD
1.	Eric Allen (1988-94)	5
2.	Malcolm Jenkins (2014-19)	4
3t.	Sheldon Brown (2002-09)	3
	Lito Sheppard (2002-08)	3
	loo Scarpati (1964-69)	3

# **MOST INTERCEPTIONS**, Season

Rk	Player	INTs	Yds	Avg	Lg	TD
1.	Bill Bradley (1971)	11	248	22.5	51	0
2t.	Asante Samuel (2009)	9	117	13.0	37	0
	Bill Bradley (1972)	9	73	8.1	21	0
	Don Burroughs (1960)	9	124	13.8	46	0
	Ed "Bibbles" Bawel (1955)	9	168	18.7	42t	2
6t.	Eric Allen (1989)	8	38	4.8	18	0
	Terry Hoage (1988)	8	116	14.5	38	0
	Joe Scarpati (1966)	8	182	22.8	32	0
	Bob Hudson (1954)	8	89	11.1	32	0
	Tom Brookshier (1953)	8	41	5.1	22	0
	Ed "Bibbles" Bawel (1952)	8	121	15.1	35	0

# INTERCEPTION RETURN YARDS


<u>Player</u>	<u>Yds</u>
Bill Bradley (1971)	248
Eric Allen (1993)	201
Joe Scarpati (1966)	182
Lito Sheppard (2004)	172
Ed "Bibbles" Bawel (1955)	168
	Bill Bradley (1971) Eric Allen (1993) Joe Scarpati (1966) Lito Sheppard (2004)

# INTERCEPTIONS RETURNED FOR TDS

<u>Rk</u>	<u>Player</u>	TD
1.	Eric Allen (1993)	<b>4</b>
	Malcolm Jenkins (2016)	
	Lito Sheppard (2004)	2
	Seth Joyner (1992)	2
	Ed "Bibbles" Bawel (1955)	2

NFL Record





# INTERCEPTION RECORDS



Total

#### **MOST INTERCEPTIONS, Game**

Rk	<u>Player</u>	INT
1.	Russ Craft (9/24/50 at Chi. Cardinals)	4
2t.	Kurt Coleman (10/16/11 at Washington)	3
	Joe Scarpati (10/23/66 at Giants)	3
	Jim Nettles (12/12/65 at Steelers)	3
	Nate Ramsey (11/28/65 at StL Cardinals)	3
	Don Burroughs (12/3/61 at Steelers)	3
	Chuck Weber (9/30/60 at Cowboys)	3
	Joe Sutton (9/24/50 at Chi. Cardinals)	3
	Gil Steinke (11/10/46 at Giants)	3
	Roy Zimmerman (12/9/45 vs. Boston Yanks)	3
	Roy Zimmerman (12/10/44 vs. Cleveland Rams)	3

# **GAMES WITH 3 INTERCEPTIONS**

# **MOST 3-INT GAMES**, Career

<u>Rk</u>	<u>Player</u> <u>Total</u>
1 t.	Kurt Coleman (2010-13)1
	Nate Ramsey (1963-72)1
	Joe Scarpati (1964-69)1
	Jim Nettles (1965-68)1
	Don Burroughs (1960-64)1
	Chuck Weber (1959-61)1
	*Includes playoff games*


NFL Record

# MOST INTERCEPTION YARDS, Game

Rk	<u>Player</u>	Yds
1.	Frank LeMaster (12/21/75 at Washington)	114
2.	Lito Sheppard (10/8/06 vs. Cowboys)	102
3.	Lito Sheppard (11/15/04 at Cowboys)	101
4t.	Malcolm Jenkins (12/6/15 at Patriots)	99
	Jerry Norton (10/5/57 vs. Giants)	99

# **INTERCEPTIONS RETURNED FOR TD, Game**

Rk	<u>Player</u>	TD
1.	Eric Allen (12/26/93 vs. Saints)	2



# **GAMES WITH MULTIPLE INTERCEPTIONS**

#### **MOST MULTI-INT GAMES**, Career

Rk Player

	<del>, v.</del>	
1.	Bill Bradley (1969-76)	7
2t.	Herman Edwards (1977-85)	5
	Don Burroughs (1960-64)	5
4t.	Asante Samuel (2008-11)	4
	Eric Allen (1988-94)	4
	Wes Hopkins (1983-93)	4
	Joe Scarpati (1964-69)	

\*Includes playoff games\*

# **MOST MULTI-INT GAMES, Season**

<u>Rk</u>	<u>Player</u>	Total
1.	Bill Bradley (1971)	4
2t.	8x, last: Asante Samuel (2010)	2

\*Regular season only\*

# **CONSECUTIVE MULTI-INT GAMES**

<u>Rk</u>	<u>Player</u>	Total
1.	Bill Bradley (1971)	2

# **CONSECUTIVE GAMES WITH INT-TD**

<u>Rk</u>	<u>Player</u> <u>To</u>	<u>otal</u>
1.	Eric Allen (1993)	2

# LONGEST INTERCEPTION RETURNS

<u>Rk</u>	<u>Player</u>	Yds
1.	James Willis intercepted pass 4 yards deep in the end zone and returned it 14 yards before lateraling to Troy Vincent, who	
	ran 90 yards for a TD (11/3/96 at Cowboys - QB Troy Aikman)	. 104t
2.	Lito Sheppard (10/8/06 vs. Cowboys - QB Drew Bledsoe)	. 102t
3.	Lito Sheppard (11/15/04 at Cowboys - QB Vinny Testaverde)	.101t
4t.	Malcolm Jenkins (12/6/15 at Patriots - QB Tom Brady)	99t
	Jerry Norton (10/5/57 vs. Giants - QB Charlie Conerly, deflected off goal post)	99t
6t.	Eric Allen (10/3/93 at Jets - QB Boomer Esiason)	94t
	Irv Cross (10/25/64 at Steelers - QB Terry Nofsinger)	94t
8.	Jack Hinkle (10/9/43 vs. Giants - QB Tuffy Leemans)	91

# **PUNTING RECORDS**



LICHEST	CDOCC	AVERAGE.	Caraar
HIGHEST	GKUSS	AVERAGE.	Career

Rk	Player	Punts	Yds	Gross	Net	ln20	Lg	Blk
1.	Cameron Johnston (2018-)	203	9,547	47.0	41.8	78	68	0
2.	Donnie Jones (2013-17)	374	16,971	45.4	40.5	138	72	4
3.	Joe Muha (1946-50)	179	7,688	43.0			82	2
4.	Sav Rocca (2007-10)	299	12,817	42.9	37.6	102	65	1
5.	Sean Landeta (1999-2002, '05)	376	16,092	42.8	35.9	96	64	1

# **HIGHEST NET AVERAGE**, Career

Rk	Player	Punts	Yds	Gross	Net	ln20	Lg	Blk
1.	Cameron Johnston (2018-)	203	9,547	47.0	41.8	78	68	0
2.	Donnie Jones (2013-17)	374	16,971	45.4	40.5	138	72	4
3.	Sav Rocca (2007-10)	299	12,817	42.9	37.6	102	65	1
4.	Dirk Johnson (2003-06)	268	11,180	41.7	36.0	79	62	0
5.	Sean Landeta (1999-2002, '05)	376	16,092	42.8	35.9	96	64	1

	PUNTS				
Rk	Player	Punts			
1.	Adrian Burk (1951-56)	393			
2.	Sean Landeta (1999-2002, '05)	376			
3.	Tom Hutton (1995-98)	349			
4.	John Teltschik (1986-89)	345			
5.	Max Runager (1979-83, '89)	332			
	-				

	PUNTS INSIDE 20					
Rk	Player	<u>In20</u>				
1.	Donnie Jones (2013-17)	138				
2.	Jeff Feagles (1990-93)	106				
3.	Sav Rocca (2007-10)	102				
4.	Sean Landeta (1999-2002, '05)	96				
5.	Dirk Johnson (2003-06)	79				

# **HIGHEST GROSS AVERAGE**, Season

Rk	Player	Punts	Yds	Gross	Net	In20	Lg	Blk
1.	Cameron Johnston (2018)	61	2,937	48.2	42.7	24	68	0
2.	Joe Muha (1948)	57	2,694	47.3			82	0
3.	Donnie Jones (2015)	86	4,038	47.0	41.6	29	64	2
4.	Cameron Johnston (2020)	71	3,318	46.7	40.6	26	66	0
5.	Mat McBriar (2012)	55	2,560	46.6	36.5	13	66	1

# HIGHEST NET AVERAGE, Season

Rk	Player	Punts	Yds	Gross	Net	In20	Lg	Blk
1.	Cameron Johnston (2018)	61	2,937	48.2	42.7	24	68	0
2.	Cameron Johnston (2019)	71	3,292	46.4	42.3	28	61	0
3.	Donnie Jones (2015)	86	4,038	47.0	41.6	29	64	2
4.	Donnie Jones (2016)	63	2,888	45.8	40.7	21	72	0
5.	Cameron Johnston (2020)	71	3,318	46.7	40.6	26	66	0

**Led NFL** Note: Net average and inside-the-20 became official NFL statistics in 1976

# Rk Player Punts 1. John Teltschik (1986)... 108 2. Sean Landeta (1999)... 107 3. Tom Hutton (1998)... 104 4. John Teltschik (1988)... 98 5. Sean Landeta (2001)... 97

	PUNTS INSIDE 20		
Rk	Player	<u>In20</u>	
1.	Donnie Jones (2014)	34	
2.	Donnie Jones (2013)	33	
3.	Jeff Feagles (1993)	31	
4t.	Donnie Jones (2015)	29	
	Jeff Feagles (1991)	29	

# HIGHEST GROSS AVERAGE, Game

<u>Rk</u>	<u>Player</u>	Avg
1.	Mat McBriar (10/14/12 vs. Lions)	56.6
2.	Cameron Johnston (9/16/18 at Buccaneers)	56.0
3.	Chas Henry (9/9/12 at Browns)	55.0

# HIGHEST NET AVERAGE, Game

Rk	<u>Player</u>	<u>Avg</u>
1.	Donnie Jones (11/17/13 vs. Washington)	50.7
2.	Cameron Johnston (9/13/20 at Washington)	50.2
3.	Donnie Jones (10/19/15 vs. Giants)	49.0

	LONGEST PUNTS	
Rk	<u>Player</u>	<u>Yds</u>
1.	Randall Cunningham (12/3/89 at Giants)	91
2.	Joe Muha (10/10/48 vs. Giants)	82
3t.	Randall Cunningham (10/16/94 at Cowboys)	80
	King Hill (11/11/62 vs. Packers)	80
5.	Jeff Feagles (9/15/91 at Cowboys)	77

# **KICKOFF RETURN RECORDS**



#### HIGHEST KICKOFF RETURN AVERAGE, Career

Rk	Player	KOR	Yds	Avg	Lg	TD
1.	Josh Huff (2014-16)	42	1,165	27.7	107t	2
2.	Steve Van Buren (1944-51)	76	2,030	26.7	98t	3
3.	Irv Cross (1961-69)	28	745	26.6	74	0
4.	Timmy Brown (1960-67)	169	4,483	26.5	105t	5
5.	Al Nelson (1965-73)	101	2,625	26.0	78	0
6.	Wilbert Montgomery (1977-84)	32	814	25.4	99t	1
7.	Quintin Demps (2008-09)	58	1,469	25.3	100t	1
8.	Brian Mitchell (2000-02)	131	3,311	25.3	94t	2
9.	Allen Rossum (1998-99)	98	2,427	24.8	89t	1
10.	Billy Walik (1970-72)	67	1,640	24.5	82	0

# **KICKOFF RETURNS**

Rk	Player	KOR
1.	Timmy Brown (1960-67)	169
2.	Brian Mitchell (2000-02)	131
3.	Al Nelson (1965-73)	101
4.	Allen Rossum (1998-99)	98
5.	Larry Marshall (1974-77)	88

# KICKOFF RETURN YARDS

<u>Rk</u>	<u>Player</u>	<u>Yds</u>
1.	Timmy Brown (1960-67)	4,483
2.	Brian Mitchell (2000-02)	3,311
3.	Al Nelson (1965-73)	2,625
4.	Allen Rossum (1998-99)	2,427
5.	Larry Marshall (1974-77)	2,075

# KICKOFF RETURN TDS

<u>Rk</u>	<u>Player</u>	<u>TD</u>
1.	Timmy Brown (1960-67)	5
2t.	Derrick Witherspoon (1995-97)	3
	Steve Van Buren (1944-51)	3
4t.	Josh Huff (2014-16)	2
	Brian Mitchell (2000-02)	2

# **HIGHEST KICKOFF RETURN AVERAGE**, Season

Rk	Player	KOR	Yds	Avg	Lg	TD
1.	Al Nelson (1972)	25	728	29.1	78	0
2.	Steve Van Buren (1945)	13	373	28.7	98t	1
3.	Timmy Brown (1963)	<u>33</u>	<u>945</u>	28.6	100t	1
4.	Timmy Brown (1966)	20	562	28.1	93t	2
5.	Timmy Brown (1961)	29	811	28.0	105t	1
6.	Timmy Brown (1962)	30	831	27.7	99t	1
7.	Herschel Walker (1994)	21	581	27.7	94t	1
8.	Don Stevens (1952)	16	433	27.1	51	0
9.	Brian Mitchell (2002)	43	1,162	27.0	57	0
10.	Wilbert Montgomery (1977)	23	619	<u>26.9</u>	<u>99t</u>	<u>1</u>

Led NFL Led Conference

# KICKOFF RETURNS

<u>Rk</u>	<u>Player</u>	KOR
1.	Allen Rossum (1999)	54
2.	Derrick Witherspoon (1996)	53
3.	Quintin Demps (2008)	52
4.	Herman Hunter (1985)	48
5t.	Brian Mitchell (2000)	47
	Duce Staley (1997)	47

# LONGEST KICKOFF RETURNS

<u>Rk</u>	Player	<u>Yds</u>
1.	Josh Huff (11/23/2014 vs. Titans)	107t
2.	Timmy Brown (9/17/1961 vs. Browns)	105t
3.	Russ Craft (10/7/1950 vs. LA Rams)	103t
4.	Chris Polk (9/21/2014 vs. Washington)	102t
	Quintin Demps (11/23/2008 at Ravens)	
	Timmy Brown (9/22/1963 vs. StL. Cardinals)	100t
	Dayo Smulder (11/12/1929 at Proaklyn Dodgers)	1.00+

# **KICKOFF RETURN YARDS**

Player	Yds
Allen Rossum (1999)	. 1,347
Quintin Demps (2008)	. 1,314
Derrick Witherspoon (1996)	. 1,271
Brian Mitchell (2002)	. 1,162
Duce Staley (1997)	. 1,139
	Allen Rossum (1999)

# MOST KICKOFF RETURNS, Game

Rk	<u>Player</u>	KOR
1t.	Quintin Demps (11/9/08 vs. Giants)	8
	Allen Rossum (11/21/99 vs. Colts)	8
	Derrick Witherspoon (11/24/96 at Cardinals)	8

# KICKOFF RETURN TDS

Rk	<u>Player</u>	TD
1.	Derrick Witherspoon (1996)	2
	Timmy Brown (1966)	2

# MOST KICKOFF RETURN YARDS, Game

<u>Rk</u>	<u>Player</u>	<u>Yds</u>
1.	Derrick Witherspoon (11/24/96 at Cardinals)	253
	Timmy Brown (11/6/66 vs. Cowboys)	
3.	Allen Rossum (11/14/99 vs. Washington)	222

# MOST KICKOFF RETURN TOUCHDOWNS, Game

	Rk	<u>Rk</u> <u>Player</u>	
,	1.	Timmy Brown (11/6/66 vs. Cowbovs)	

NFL Record

# **PUNT RETURN RECORDS**



# **HIGHEST PUNT RETURN AVERAGE, Career**

Rk	Player	PR	FC	Yds	Avg	Lg	TD
1.	Ernie Steele (1942-48)	44		737	16.8	80t	1
2.	Steve Van Buren (1944-51)	34		473	13.9	55t	2
3.	Pat McHugh (1947-51)	31		402	13.0	69t	1
4.	Brian Westbrook (2002-09)	39	21	498	12.8	84t	2
5.	Brian Mitchell (2000-02)	117	66	1,369	11.7	76t	2
6.	Darren Sproles (2014-19)	116	68	1,355	11.7	89t	4
7.	Frank Reagan (1949-51)	27		304	11.3	42	1
8.	Bosh Pritchard (1942, '47-51)	91		975	10.7	55t	1
9.	Vai Sikahema (1992-93)	73	30	778	10.7	87t	1
10.	Larry Marshall (1974-77)	104	16	1,086	10.4	48	0

PUNT RETURNS					
<u>Rk</u>	<u>Player</u> <u>PR</u>				
1.	Wally Henry (1977-82)148				
2.	DeSean Jackson (2008-13, '19-) 132				
3t.	Brian Mitchell (2000-02)117				
	John Sciarra (1978-83)117				
5.	Darren Sproles (2014-19)116				

	TONI RETORN TARBO	
<u>Rk</u>	Player	<u>Yds</u>
1.	Brian Mitchell (2000-02)	1,369
2.	Darren Sproles (2014-19)	1,355
3.	DeSean Jackson (2008-13, '19-)	1,296
4.	Wally Henry (1977-82)	1,231
5.	Larry Marshall (1974-77)	1,086

PUNT RETURN YARDS

FORT RETORN 1D3			
Rk 1t.	<u>Player</u> DeSean Jackson (2008-13, '19-)	<u>TD</u>	
	Darren Sproles (2014-19)		
3t.	Brian Westbrook (2002-09)		
	Brian Mitchell (2000-02)	2	
	Steve Van Buren (1944-51)	2	

# HIGHEST PUNT RETURN AVERAGE, Season

Rk	Player	PR	FC	Yds	Avg	Lg	TD
1.	Steve Van Buren (1944)	15		230	15.3	55	1
2.	Brian Westbrook (2003)	20	16	306	<u>15.3</u>	84t	2
3.	DeSean Jackson (2009)	29	15	441	15.2	85t	2
4.	Alvin Haymond (1968)	15	6	201	13.4	54t	1
5.	Darren Sproles (2016)	17	13	224	13.2	66	0
6.	Darren Sproles (2014)	<i>39</i>	16	506	13.0	82t	2
7.	Reno Mahe (2005)	21	9	269	12.8	44	0
8.	Frank Reagan (1949)	21		266	12.7	42	1
9.	Kelvin Martin (1995)	17	10	214	12.6	38	0
10.	Vai Sikahema (1992)	40	10	503	12.6	<u>87t</u>	1

Led NFL Led Conference

# **PUNT RETURNS**

<u>Rk</u>	<u>Player</u>	<u>PR</u>
1.	Wally Henry (1981)	54
2.	Rod Harris (1991)	53
3.	DeSean Jackson (2008)	50
4t.	Brian Mitchell (2002)	46

# **PUNT RETURN YARDS**

Rk	<u>Player</u>	Yds
1.	Brian Mitchell (2002)	567
2.	Darren Sproles (2014)	506
3.	Vai Sikahema (1992)	503
4.	Larry Marshall (1977)	489
5.	Brian Mitchell (2001)	467

# **PUNT RETURN TDS**

<u>Rk</u>	<u>Player</u>	<u>TD</u>
۱t.	Darren Sproles (2015)	2
	Darren Sproles (2014)	2
	DeSean Jackson (2009)	2
	Brian Westbrook (2003)	2

# LONGEST PUNT RETURNS

<u>Rk</u>	<u>Player</u>	<u>Yds</u>
1.	Damaris Johnson (12/2/2012 at Cowboys)	98t
2.	Darren Sproles (9/27/2015 at Jets)	89t
3.	Vai Sikahema (11/22/1992 at Giants)	87t
4.	DeSean Jackson (9/13/2009 at Panthers)	85t
5.	Brian Westbrook (10/19/2003 at Giants)	84t
6.	Darren Sproles (12/6/2015 at Patriots)	83t
7.	Darren Sproles (9/28/2014 at 49ers)	82t
8t.	Brian Westbrook (12/21/2003 vs. 49ers)	81t
	Tommy McDonald (10/4/1959 vs. Giants)	81t
10.	Ernie Steele (10/25/1942 at Bears) (lateral)	80t

### **MOST PUNT RETURNS, Game**

Rk	<u>Player</u>	PR
1.	Larry Marshall (9/18/77 vs. Buccaneers)	9
2t.	DeSean Jackson (9/7/08 vs. Rams)	8
	Evan Cooper (10/26/86 vs. Chargers)	8
	Vai Sikahema (12/13/92 at Seahawks)	8

# **MOST PUNT RETURN YARDS**, Game

Rk	<u>Player</u>	Yds
1.	Alvin Haymond (10/6/68 at Washington)	.140
2.	Darren Sproles (12/6/15 at Patriots)	.115
3.	Vai Sikahema (11/22/92 at Giants)	.111

# STARTING QB RECORDS



#### STARTING QUARTERBACK RECORDS (SINCE 1956) Carson Wentz 2020 1998 3-7 3-8-1 1976 Mike Boryla **Bobby Hoying** Jalen Hurts 1-3 1-4 Roman Gabriel 1-3 Koy Detmer 2019 **Carson Wentz** 9-7 1975 Rodney Peete 1-3 Roman Gabriel 2-7 2018 **Carson Wentz** 5-6 1997 Ty Detmer 2-5 Mike Boryla 2-3 Nick Foles 4-1 **Bobby Hoying** 2-3-1 1974 Roman Gabriel 4-7 2017 Carson Wentz 11-2 Rodney Peete 2-1 Mike Boryla 3-0 Nick Foles 2-1 1996 Ty Detmer 7-4 1973 Roman Gabriel 5-8-1 2016 Carson Wentz 7-9 Rodney Peete 3-2 1972 John Reaves 0-7 1995 2015 Sam Bradford 7-7 Rodney Peete 9-3 Pete Liske 2-4-1 Randall Cunningham Mark Sanchez 0-2 1-3 1971 Pete Liske 5-5 2014 1994 Randall Cunningham Nick Foles 6-2 7-7 Rick Arrington 1-2-1 **Bubby Brister** 1970 Mark Sanchez 4-4 0-2 Norm Snead 3-9-1 2013 Michael Vick 2-4 1993 **Bubby Brister** 4-4 Rick Arrington 0-1 Nick Foles 8-2 Randall Cunningham 4-0 1969 Norm Snead 4-8-1 2012 Michael Vick 3-7 Ken O'Brien 0-4 George Mira 0-1 Nick Foles 1-5 1992 Randall Cunningham 10-5 1968 Norm Snead 2-9 2011 Michael Vick 7-6 Jim McMahon 1-0 King Hill 0-2 Vince Young 1-2 1991 Jim McMahon 8-3 John Huarte 0-1 1-0 2010 Randall Cunningham 1967 Norm Snead Michael Vick 8-3 6-7-1 1-1 2-3 Jeff Kemp Kevin Kolb 1966 Norm Snead 5-5 2009 Donovan McNabb 10-4 Brad Goebel King Hill 0-2 2-0 1990 Kevin Kolb 1-1 Randall Cunningham 10-6 Jack Concannon 2-0 2008 Donovan McNabb 9-6-1 1989 Randall Cunningham 11-5 1965 Norm Snead 4-5 2007 Donovan McNabb 1988 10-6 8-6 Randall Cunningham King Hill 1-4 A.J. Feeley 0-2 1987 Randall Cunningham 7-5 1964 Norm Snead 4-6 2006 Donovan McNabb 5-5 Scott Tinsley 0-3 King Hill 1-1 Jeff Garcia 5-1 1986 Ron Jaworski 3-6 Jack Concannon 1-1 Randall Cunningham 2005 Donovan McNabb 4-5 1-3-1 1963 Sonny Jurgensen 2-6-1 Mike McMahon 2-5 Matt Cavanaugh 1-1 King Hill 0-4-1 2004 Donovan McNabb 13-2 1985 Ron Jaworski 6-6 1962 Sonny Jurgensen 3-9-1 Koy Detmer 0-1 Randall Cunningham 1-3 King Hill 0-1 2003 Donovan McNabb 12-4 1984 Ron Jaworski 5-7-1 1961 Sonny Jurgensen 10-4 2002 Donovan McNabb 7-3 Joe Pisarcik 1-2 1960 Norm Van Brocklin 10-2 A.J. Feeley 4-1 1983 Ron Jaworski 5-11 1959 Norm Van Brocklin 7-5 Koy Detmer 1-0 1982 Ron Jaworski 3-6 1958 Norm Van Brocklin 2-9-1 2001 Donovan McNabb 11-5 1981 Ron Jaworski 10-6 1957 **Bobby Thomason** 2-5 2000 11-5 1980 2-3 Donovan McNabb Ron Jaworski 12-4 Sonny Jurgensen 1999 2-7 1979 11-5 1956 **Bobby Thomason** Doug Pederson Ron Jaworski 3-5-1 1978 Ron Jaworski 9-7 Donovan McNabb 2-4 Adrian Burk 0 - 35-9 Koy Detmer 1-0 1977 Ron Jaworski







# **RETURN TOUCHDOWNS**



# INTERCEPTIONS RETURNED FOR TOUCHDOWNS

<u>Date</u>	Player	<u>Yds</u>
10/4/20	Alex Singleton at SF (W)	30
10/6/19	Nathan Gerry vs. Jets (W)	51
1/21/18	Patrick Robinson vs. Vikings (W)	50
10/29/17	Jalen Mills vs. 49ers (W)	37
12/22/16	Malcolm Jenkins vs. Giants (W)	34
12/11/16	Leodis McKelvin vs. Washington (L)	29
10/16/16	Malcolm Jenkins at Washington (L)	64
12/6/15	Malcolm Jenkins at Patriots (W)	99
11/8/15	Jordan Hicks* at Cowboys (W)	67
10/19/15	Nolan Carroll vs. Giants (W)	17
11/10/14 9/28/14	Bradley Fletcher vs. Panthers (W) Malcolm Jenkins at 49ers (L)	34 53
12/22/13	Brandon Boykin vs. Bears (W)	54
11/13/11	Asante Samuel vs. Cardinals (L)	20
11/15/10	Dimitri Patterson at Washington (W)	40
12/6/09	Sheldon Brown at Falcons (W)	83
10/26/09	Will Witherspoon at Washington (W)	9
1/4/09	Asante Samuel at Vikings (W)	44
12/15/08	Asante Samuel vs. Browns (W)	50
10/12/08	Juqua Parker at 49ers (W)	55
12/17/06	Trent Cole at Giants (W)	19
12/10/06	Michael Lewis at Washington (W)	84
11/12/06	Sheldon Brown vs. Washington (W)	70
10/8/06	Lito Sheppard vs. Cowboys (W)	102
10/2/05	Sheldon Brown at Chiefs (W)	40
11/15/04 10/17/04	Lito Sheppard at Cowboys (W) Lito Sheppard vs. Panthers (W)	101 64
10/1//04	ND Kalu vs. Washington (W)	15
1/11/03	Bobby Taylor vs. Falcons (W)	39
12/21/02	Shawn Barber at Cowboys (W)	80
12/1/02	Bobby Taylor vs Rams (W)	23
1/12/02	Damon Moore vs. Buccaneers (W)	59
11/18/01	Jeremiah Trotter at Cowboys (W)	50
11/18/01	William Hampton at Cowboys (W)	33
11/19/00	Mike Caldwell vs. Cardinals (W)	26
9/3/00	Jeremiah Trotter at Cowboys (W)	27
1/2/00	Mike Mamula vs. Rams (W)	41
1/2/00 11/21/99	Al Harris vs. Rams (W) Brandon Whiting vs. Colts (L)	17 22
10/24/99	Brian Dawkins at Dolphins (L)	67
10/3/99	Bobby Taylor at Giants (L)	18
12/7/97	Brian Dawkins vs. Giants (L)	64
11/3/96	Troy Vincent at Cowboys (W) (lateral)	90
12/30/95	William Thomas vs. Lions (W)	30
12/30/95	Barry Wilburn vs. Lions (W)	24
9/10/95	William Thomas at Cardinals (W)	37
12/24/94	Mike Zordich at Bengals (L)	18
10/30/94	Greg Jackson at Washington (W)	55
12/26/93	Eric Allen vs. Saints (W)	33
12/26/93	Eric Allen vs. Saints (W)	25
10/3/93	Eric Allen at Jets (W) Eric Allen vs. Washington (W)	94 29
9/19/93 1/3/93	Eric Allen at Saints (W)	18
12/6/92	Seth Joyner vs. Vikings (W)	24
11/22/92	Seth Joyner at Giants (W)	43
12/22/91	Otis Smith vs. Washington (W)	74
12/23/90	Eric Allen vs. Cowboys (W)	35
11/25/90	Byron Evans vs. Giants (W)	23
11/12/90	William Frizzell vs. Washington (W)	30
12/3/89	Clyde Simmons at Giants (W)	60
9/10/89	Eric Everett vs. Seahawks (W)	30
10/27/85	Wes Hopkins vs. Bills (W)	24
9/29/85	Herman Edwards vs. Giants (L)	3

<u>Yds</u>	12/19/82	Richard Blackmore vs. Oilers (W)	20
30	12/17/78	Frank LeMaster vs. Giants (W)	9
51	10/15/78	John Sanders vs. Washington (W)	19
50	12/21/75	Frank LeMaster at Washington (W)	89
37	12/21/75	Joe Lavender at Washington (W)	36
34	9/29/74	Joe Lavender vs. Baltimore Colts (W)	37
29	12/9/73	John Outlaw vs. Jets (W)	45
64	12/19/71	Al Nelson at Giants (W)	19
99	10/19/69	Bill Bradley* at Cowboys (L)	56
67	10/13/69	Nate Ramsey at Baltimore Colts (L)	26
17	9/21/69	Joe Scarpati vs. Browns (L)	34
34	12/10/67	Joe Scarpati at Cowboys (L)	67
53	10/8/67	Don Hultz at Falcons (W)	16
54	11/20/66	Jim Nettles at 49ers (W)	34
20	12/12/65	Jim Nettles* at Steelers (W)	56
40	12/12/65	George Tarasovic at Steelers (W)	40
83	12/12/65	Maxie Baughan at Steelers (W)	33
9	12/6/64	Joe Scarpati* vs. Cowboys (W)	24
44	10/25/64	Irv Cross at Steelers (W)	94
50	11/10/63	Lee Roy Caffey* at Giants (L)	87
55	10/13/57	Jimmy Harris* at Browns (L)	65
19	10/5/57	Jerry Norton vs. Giants (L)	99
84	10/14/56	Eddie Bell at Steelers (W)	28
70	11/13/55	Bibbles Bawel vs. Browns (W)	40
102	10/15/55	Bibbles Bawel at Steelers (L)	42
40	12/12/54	Jerry Norton* vs. Giants (W)	69
101	11/15/53	Chuck Bednarik vs. Baltimore Colts (W)	26
64	12/14/52	Mike Jarmoluk at Washington (L)	45
15	12/7/52	Vic Sears vs. Dallas Texans (W)	9
39	11/2/52	Russ Craft at Packers (L)	32
80	10/29/50	Joe Muha vs. Washington (W)	19
23	10/22/50	Norm Willey* at Steelers (W)	41
59	9/24/50	Frank Reagan at Chicago Cardinals (W) (lateral)	
50	12/4/49	Joe Muha at Giants (W)	28
33	11/20/49	Pat McHugh vs. NY Bulldogs (W)	21
26	11/10/46	Gil Steinke at Giants (L)	52
27	12/3/44	Vic Lindskog* vs. Brooklyn Tigers (W)	65
41	11/26/44	Tom Miller vs. Bears (L)	35
17	11/19/44	Jack Hinkle at Washington (W)	50
22	11/7/43	Larry Cabrelli vs. Washington (T)	24
67	10/31/43	Ben Kish vs. Chicago Cardinals (W)	86
18	9/16/38	Jay Arnold at Pittsburgh Pirates (W)	22
64	10/10/37	Maurice Harper* at Washington (W)	20
90	11/6/34	Swede Hanson vs. Cincinnati Reds (W)	
30 24	11/26/33	Lee Woodruff vs. Cincinnati Reds (W)	55
24		* Rookie <u>P</u>	layoff Game

\* Rookie <u>Playoff Game</u>



# **RETURN TOUCHDOWNS**



# **FUMBLES RETURNED FOR TOUCHDOWNS**

	FUMBLES R	EIUKNEL
Date	Player	Yds
11/1/20	Rodney McLeod vs. Dal. (W)	53
10/18/20	J.J. Arcega-Whiteside vs. Ravens (L)	0
12/15/19	Nigel Bradham at Washington (W)	48
10/6/19	Orlando Scandrick vs. Jets (W)	44
12/25/17	Derek Barnett* vs. Raiders (W)	23
12/10/17	Brandon Graham at Rams (W)	16
11/26/17	Nelson Agholor vs. Bears (W)	0
11/19/17	Nigel Bradham at Cowboys (W)	37
9/10/17	Fletcher Cox at Washington (W)	20
1/3/16	Walter Thurmond at Giants (W)	83
10/5/14	Cedric Thornton vs. Rams (W)	0
9/7/14	Fletcher Cox vs. Jaguars (W)	17
10/27/13	Najee Goode vs. Giants (L)	2
12/18/11	Juqua Parker vs. Jets (W)	47
11/7/11	Brian Rolle vs. Bears (L)	22
9/11/11	Juqua Parker at Rams (W)	56
10/10/10	Quintin Mikell at 49ers (W)	52
12/13/09	Sheldon Brown at Giants (W)	60
9/13/09	Victor Abiamiri at Panthers (W)	2
	Joselio Hanson vs. Cowboys (W)	96
12/28/08	Chris Clemons vs. Cowboys (W)	73
12/28/08	Chris Gocong at Cowboys (L)	0
9/15/08	Kevin Curtis vs. Bills (W)	0
12/30/07 12/23/07	Kevin Curtis vs. Bills (W)  Kevin Curtis at Saints (W)	0
	Mike Patterson at 49ers (W)	98
9/24/06	Sheldon Brown at Cowboys (L)	80
10/9/05	Freddie Mitchell vs. Vikings (W)	0
1/16/05	Carlos Emmons vs. Washington (W)	44
12/15/02 12/9/01	Brian Dawkins vs. Chargers (W)	49
9/30/01	Damon Moore vs. Cowboys (W)	10
	William Thomas at Cowboys (L)	37
9/15/97 12/22/96	Mike Mamula vs. Cardinals (W)	4
	William Thomas at Giants (W)	23
10/13/96	Rhett Hall vs. Cowboys (L)	32
9/30/96 12/24/95	Jerome Henderson at Bears (L)	0
10/29/95	Kevin Johnson vs. St. Louis Rams (W)	37
10/15/95	Mike Zordich at Giants (W)	58
9/24/95	Greg Jackson at Raiders (L)	45
1/3/94	Byron Evans at 49ers (W)	30
9/13/92	Reggie White at Phoenix Cardinals (W)	37
11/24/91	Seth Joyner at Phoenix Cardinals (W)	34
11/24/71	Clyde Simmons at Phoenix Cardinals (W)	0
10/6/91	Seth Joyner at Buccaneers (L)	0
11/12/90	Clyde Simmons vs. Washington (W)	18
12/3/89	Andre Waters at Giants (W)	3
11/20/88	Cris Carter at Giants (W)	0
9/20/87	Seth Joyner vs. Saints (W)	18
9/13/87	Reggie White at Washington (L)	70
12/15/85	Dave Little at Chargers (L)	0
12/26/82	Greg Brown at Cowboys (W)	0
10/11/81	Frank LeMaster at Saints (W)	47
9/27/81	Greg Brown* vs. Washington (W)	7
11/16/80	Jerry Robinson at Washington (W)	59
11/19/78	Herman Edwards at Giants (W)	26
12/1/74	Will Wynn vs. Packers (W)	87
10/6/74	Bill Dunstan at Chargers (W)	46
9/23/74	Joe Lavender vs. Cowboys (W)	96
11/4/73	Will Wynn* vs. Patriots (W)	24
11/21/71	Steve Smith at St. Louis Cardinals (W)	5
11/21/71	Ben Hawkins at St. Louis Cardinals (W)	5
11/15/70	Steve Preece vs. Falcons (T)	21
12/18/66	Harold Wells at Washington (W)	60
•	<b>3</b> , ,	

4ED	FOR TOUC	HDOWN3	
'ds	10/10/65	George Tarasovic at Cowboys (W)	62
53	11/22/64	Mike Morgan* vs. St. Louis Cardinals (L)	0
0	11/27/60	J.D. Smith vs. Giants (W)	0
48	11/20/60	Jimmy Carr at Giants (W)	38
44	12/13/59	Don Owens vs. Browns (L)	3
23	11/22/59	Jerry Huth vs. Los Angeles Rams (W)	0
16	10/4/59	Chuck Weber vs. Giants (W)	0
0	12/12/54	Norm Willey vs. Giants (W)	0
37	10/25/53	Tom Scott* at Chicago Cardinals (W)	0
20	12/7/52	Ebert Van Buren vs. Dallas Texans (W)	0
83	11/16/52	Pete Pihos vs. Chicago Cardinals (W)	12
0	11/9/52	Mike Jarmoluk vs. Washington (W)	16
17	11/4/51	Gerry Cowhig at Steelers (W)	25
2	10/29/50	John Green vs. Washington (W)	2
47	11/6/49	Russ Craft vs. Los Angeles Rams (W)	21
22	10/31/48	Bosh Pritchard at Steelers (W)	18
56	10/5/47	Joe Muha vs. Giants (W)	2
52	10/8/44	Jack Banta vs. Washington (T)	0
60	10/31/43	Jack Hinkle vs. Chicago Cardinals (W)	0
2	10/24/43	Al Wukits* at Giants (L)	2
96	11/1/42	Rupert Pate at Washington (L)	53
73	9/20/42	Vic Sears at Cleveland Rams (L)	25
0	9/15/40	Don Looney* at Packers (L)	44
0	10/15/39	Theodore Schmitt at Giants (L)	63
0	9/25/38	Bob Pylman* vs. Giants (W)	88
98	9/25/38	Joe Carter vs. Giants (W)	92
80	9/16/38	Jay Arnold at Pittsburgh Pirates (W)	18
0	10/31/37	Joe Pilconis at Pittsburgh Pirates (L)	22
44		* Paalia	Playoff Game
40		ROOKIE	<u>i iayon Game</u>

\* Rookie <u>Playoff Game</u>

# LONGEST FUMBLE RETURN FOR TD

Rk	Player	<u>Yds</u>
1.	Mike Patterson (9/24/06 at 49ers)	98t
2t.	Joselio Hanson (12/28/08 vs. Cowboys)	96t
	Joe Lavender (9/23/74 vs. Cowboys)	96t
4.	Joe Carter (9/25/38 vs. Giants)	92t
5.	Boby Pylman (9/25/38 vs. Giants)	88t
6.	Will Wynn (12/1/74 vs. Packers)	87t
7.	Walter Thurmond (1/3/16 at Giants)	83t
8.	Sheldon Brown (10/9/05 at Cowboys)	80t
9.	Chris Clemons (12/28/08 vs. Cowboys)	73t
10.	Reggie White (9/13/87 at Washington)	70t

# **MOST FUMBLE RECOVERY TDS, Career**

Rk	<u>Player</u>	FR-TD
1.	Seth Joyner (1986-93)	3
2t.	Fletcher Cox (2012-)	2
	Nigel Bradham (2016-19)	2
	Juqua Parker (2005-11)	2
	Kevin Curtis (2007-09)	2
	Sheldon Brown (2002-09)	2
	William Thomas (1991-97)	2
	Reggie White (1985-92)	2
	Clyde Simmons (1986-90)	2
	Greg Brown (1981-84)	2
	Will Wynn (1973-76)	2

# MOST FUMBLE RECOVERY TDS, Season

<u>Rk</u>	Player	FR-TD
۱t.	Juqua Parker (2011)	2
	Kevin Curtis (2007)	2
	Soth Joyner (1991)	2

# **RETURN TOUCHDOWNS**



# KICKOFFS RETURNED FOR TDS

<u>Date</u>	<u>Player</u>	<u>Yds</u>
11/23/14	Josh Huff* vs. Titans (W)	107
9/17/61	Timmy Brown vs. Browns (W)	105
10/7/50	Russ Craft vs. Los Angeles Rams (W)	103
9/21/14	Chris Polk vs. Washington (W)	102
11/13/38	Dave Smukler at Brooklyn Dodgers (L)	100
11/23/08	Quintin Demps* at Ravens (L)	100
9/22/63	Timmy Brown vs. Cardinals (L)	100
12/2/62	Timmy Brown at Washington (W)	99
12/11/77	Wilbert Montgomery* vs. Giants (W)	99
10/23/16	Josh Huff vs. Vikings (W)	98
9/22/68	Alvin Haymond vs. Giants (L)	98
12/2/45	Steve Van Buren at Giants (L)	98
11/1/42	Bosh Pritchard* at Washington (L)	97
9/22/96	Derrick Witherspoon at Falcons (W)	97
11/12/44	Steve Van Buren* vs. Giants (T)	97
9/24/55	Jerry Norton vs. Giants (W)	96
11/24/96	Derrick Witherspoon at Cardinals (L)	95
9/28/47	Steve Van Buren vs. Washington (W)	95
11/4/01	Brian Mitchell at Cardinals (W)	94
12/24/94	Herschel Walker at Bengals (L)	94
11/6/66	Timmy Brown vs. Cowboys (W)	93
12/2/79	Billy Campfield vs. Lions (W)	92
11/6/66	Timmy Brown vs. Cowboys (W)	90
11/14/99	Allen Rossum vs. Washington (W)	89
11/18/84	Andre Waters* vs. Washington (W)	89
10/1/00	Brian Mitchell vs. Falcons (W)	89
10/16/16	Wendell Smallwood* at Washington (L)	86
12/17/95	Derrick Witherspoon vs. Cardinals (W)	86
11/2/97	Willie Clark at Cardinals (L)	39

<sup>\*</sup> Rookie Playoff Game

# **BLOCKED PUNTS RETURNED FOR TDS**

<u>Date</u>	<u>Player</u>	<u>Yds</u>
12/6/15	Najee Goode at Patriots (W)	24
12/28/14	Trey Burton* at Giants (W)	27
10/5/14	Chris Maragos vs. Rams (W)	10
9/28/14	Brad Smith at 49ers (L)	0
11/22/92	Ken Rose at Giants (W)	3
9/2/84	Rich Kraynak at Giants (L)	8
10/31/71	Bill Hobbs vs. Broncos (W)	0
12/20/70	Mike Dirks vs. Steelers (W)	0
11/12/67	Jim Nettles at Los Angeles Rams (L)	0
12/18/49	Leo Skladany* at Los Angeles Rams (W)	2
11/3/46	Augie Lio vs. Giants (W)	0

<sup>\*</sup> Rookie Playoff Game

# MISSED FIELD GOALS RETURNED FOR TDS

Date	<u>Player</u>	<u>Yds</u>
9/26/71	Al Nelson vs. Cowboys (L)	101
12/11/66	Al Nelson vs. Browns (W)	100
9/16/62	Timmy Brown vs. St. Louis Cardinals (L)	99

# **BLOCKED FIELD GOALS RETURNED FOR TDS**

<u>Date</u>	<u>Player</u>	<u>Yds</u>
10/23/05	Matt Ware vs. Chargers (W)	65
11/20/88	Clyde Simmons at Giants (W)	15

# **PUNTS RETURNED FOR TDS**

<u>Date</u>	<u>Player</u>	<u>Yds</u>
12/6/20	Jalen Reagor at Packers (L)	73
12/2/12	Damaris Johnson* at Cowboys (L)	98
9/27/15	Darren Sproles at Jets (W)	89
11/22/92	Vai Sikahema at Giants (W)	87
9/13/09	DeSean Jackson at Panthers (W)	85
10/19/03	Brian Westbrook at Giants (W)	84
12/6/15	Darren Sproles at Patriots (W)	83
9/28/14	Darren Sproles at 49ers (L)	82
12/21/03	Brian Westbrook vs. 49ers (L)	81
10/4/59	Tommy McDonald vs. Giants (W)	81
10/25/42	Ernie Steele* at Bears (L) (lateral)	80
12/21/47	Bosh Pritchard at Steelers (W)	79
11/25/02	Brian Mitchell at 49ers (W)	76
11/30/86	Greg Garrity at Los Angeles Raiders (W)	76
12/13/09	DeSean Jackson at Giants (W)	72
9/24/00	Brian Mitchell at Saints (W)	72
10/30/49	Clyde Scott* at Steelers (W)	70
11/23/47	Pat McHugh* at Boston Yanks (L)	69
10/5/08	DeSean Jackson* vs. Washington (L)	68
11/6/66	Aaron Martin vs. Cowboys (W)	67
12/3/61	Timmy Brown at Steelers (W)	66
11/10/14	Darren Sproles vs. Panthers (W)	65
12/19/10	DeSean Jackson at Giants (W)	65
12/19/65	Bob Shann* vs. Lions (L)	63
10/11/59	Art Powell* vs. Steelers (W)	58
9/3/78	Wally Henry vs. Los Angeles Rams (L)	57
11/9/52	Don Stevens* vs. Washington (W)	56
10/31/48	Bosh Pritchard at Steelers (W)	55
10/22/44	Steve Van Buren* vs. Boston Yanks (W)	55
10/6/68	Alvin Haymond at Washington (L)	54
10/26/52	Bibbles Bawel* at Giants (W)	52
12/8/46	Steve Van Buren at Boston Yanks (W)	50
12/4/49	Frank Reagan at Giants (W)	41
11/2/47	Pete Pihos* at Washington (W)	26
10/18/36	Stumpy Thomason at Boston (L)	15

\* Rookie <u>Playoff Game</u>



# ROOKIE RECORDS SEASON



PASSING		
моя	ST ATTEMPTS	
1.	Carson Wentz (2016)607	
2.	Nick Foles (2012)265	
3.	John Reaves (1972)224	
4.	Donovan McNabb (1999)216	
5.	Davey O'Brien (1939)201	
6.	Jalen Hurts (2020)148	
7.	Mike Boryla (1974)102	
8.	Foster Watkins (1940)85	
9.	Randall Cunningham (1985)81	
10t.	Rick Arrington (1970)73	
	Red Kirkman (1933)73	
моя	ST COMPLETIONS	
1.	Carson Wentz (2016)379	
2.	Nick Foles (2012)161	
3.	John Reaves (1972)108	
4.	Donovan McNabb (1999)106	
5.	Davey O'Brien (1939)99	
6.	Jalen Hurts (2020)77	
7.	Mike Boryla (1974)60	
8.	Rick Arrington (1970)37	
9.	Randall Cunningham (1985)34	
10.	Sonny Jurgensen (1957)33	
моя	ST PASSING YARDS	
1.	Carson Wentz (2016)3,782	
2.	Nick Foles (2012)1,699	
3.	John Reaves (1972)1,508	
4.	Davey O'Brien (1939)1,324	
5.	Jalen Hurts (2020)1,061	
6.	Donovan McNabb (1999)948	
7.	Mike Boryla (1974)580	
8.	Foster Watkins (1940)565	
9.	Randall Cunningham (1985)548	
10.	Sonny Jurgensen (1957)470	
моз	ST TOUCHDOWNS	
1.	Carson Wentz (2016)16	
2.	Donovan McNabb (1999)8	
3.	John Reaves (1972)7	
4t.	Jalen Hurts (2020)6	
	Nick Foles (2012)6	
	Davey O'Brien (1939)6	
7t.	Mike Boryla (1974)5	
	Sonny Jurgensen (1957)5	
	HEST COMPLETION PERCENTAGE	
1.	Carson Wentz (2016)62.4	
2.	Nick Foles (2012)60.8	
3.	Mike Boryla (1974)58.8	
4.	Jalen Hurts (2020)	
5.	Davey O'Brien (1939)49.3	
	(min. 75 attempts)	
	HEST PASSER RATING	
1.	Carson Wentz (2016)79.3	
2.	Nick Foles (2012)79.1	
3. <b>4</b> .	Mike Boryla (1974)78.9	
<b>4.</b> 5.	<b>Jalen Hurts (2020)77.6</b> Donovan McNabb (1999)60.1	
J.	DULIUVALI IVIUINADD (1777)0U.I	

	RUSHING	
s		

# 

# MOST RUSHING YARDS

1.	Miles Sanders (2019)	818
2.	LeSean McCoy (2009)	637
3.	Correll Buckhalter (2001)	586
4.	Keith Byars (FB) (1986)	577
5.	Po James (FB) (1972)	565
6.	Bryce Brown (2012)	564
7.	Mike Hogan (FB) (1976)	561
8.	Billy Barnes (1957)	529
9.	Josh Adams (2018)	511
10.	Clarence Peaks (1957)	495

#### MOST TOUCHDOWNS

MU	31 TOUCHDOWNS	
1 t.	Steve Van Buren (1944)	5
	Don Johnson (1953)	5
3t.	Corey Clement (2017)	4
	Bryce Brown (2012)	4
	LeSean McCoy (2009)	4
	Ken Keller (1956)	4
	Mel Bleeker (1944)	4
	Jim Castiglia (FB) (1941)	4

# RECEIVING

# MOST RECEPTIONS

1.	Keith Jackson (TE) (1988)	81
2.	Jordan Matthews (2014)	67
3.	DeSean Jackson (2008)	62
4.	Don Looney (E) (1940)	58
5.	Jeremy Maclin (2009)	56
6.	Charle Young (TE) (1973)	55
7t.	Miles Sanders (RB) (2019)	50
7t.	Miles Sanders (RB) (2019) Lee Bouggess (RB) (1970)	
<b>7t.</b> 9.		50
9.	Lee Bouggess (RB) (1970)	50 43
9.	Lee Bouggess (RB) (1970) Reggie Brown (2005)	50 43

# MOST RECEIVING YARDS

14100	TI RECEIVING TARDO	
1.	DeSean Jackson (2008)	912
2.	Jordan Matthews (2014)	872
3.	Keith Jackson (TE) (1988)	869
4.	Charle Young (TE) (1973)	854
5.	Jeremy Maclin (2009)	773
6.	Fred Barnett (1990)	72
7.	Don Looney (E) (1940)	70
8.	Calvin Williams (1990)	602
9.	Reggie Brown (2005)	57
10.	Victor Bailey (1993)	54

#### MOST TOUCHDOWNS

1.	Calvin Williams (1990)	9
2t.	Jordan Matthews (2014)	8
	Fred Barnett (1990)	8
	Bobby Walston (E) (1951)	8
5.	Pete Pihos (E) (1947)	7
6t.	Keith Jackson (TE) (1988)	6
	Charle Young (TE) (1973)	6
8.	Hal Giancanelli (B) (1953)	

# **TOTAL OFFENSE**

# MOST SCRIMMAGE YARDS

1.	Miles Sanders (RB) (2019)	1,327
2.	DeSean Jackson (WR) (2008)	1,008
3.	LeSean McCoy (RB) (2009)	945
4.	Charle Young (TE) (1973)	878
5.	Jordan Matthews (WR) (2014)	872
6.	Keith Jackson (TE) (1988)	869
7.	Lee Bouggess (RB) (1970)	802
8.	Jeremy Maclin (WR) (2009)	766
9.	Billy Barnes (RB) (1957)	741
10.	Fred Barnett (WR) (1990)	734

#### MOST TOUCHDOWNS

1.	Calvin Williams (WR) (1990)	9
2t.	Jordan Matthews (WR) (2014)	8
	Fred Barnett (WR) (1990)	8
	Bobby Walston (E) (1951)	8
	Pete Pihos (E) (1947)	8
	Mel Bleeker (RB) (1944)	8
7t.	Charle Young (TE) (1973)	7
	Don Johnson (RB) (1953)	7
	Steve Van Buren (RB) (1944)	7
10t.	Miles Sanders (RB) (2019)	6
	Corey Clement (RB) (2017)	6
	Keith Jackson (TE) (1988)	6
	Hal Giancanelli (B) (1953)	6



# ROOKIE RECORDS SEASON



	SACKS	
MOS	ST SACKS (SINCE 1982)	
1.	Corey Simon (DT) (2000)9.5	
2.	Derrick Burgess (DE) (2001)6.0	
3t.	Fletcher Cox (DT) (2012)5.5	
	Mike Mamula (DE) (1995)5.5	
5t.	Derek Barnett (DE) (2017)5.0	
	Trent Cole (DE) (2005)5.0	
7.	Jerome Brown (DT) (1987)4.0	
8.	Mike Patterson (DT) (2005)3.5	
9.	Brandon Graham (DE) (2010)3.0	
	INTERCEPTIONS	
моз	ST INTERCEPTIONS (SINCE 1940)	
1 t.	Tom Brookshier (DB) (1953)8	
	Ed "Bibbles" Bawel (B) (1952)8	
3.	Herman Edwards (DB) (1977)6	
4t.	Eric Allen (DB) (1988)5	
	Randy Logan (S) (1973)5	
	Jerry Norton (DB) (1954)5	
	Steve Van Buren (B) (1944)5	
8t.	Roynell Young (CB) (1980)4	١.
	Brenard Wilson (S) (1979)4	
		<u>'</u> ا
	KICKING	
моз	ST POINTS	
1.	Cody Parkey (2014)150	l
2.	Alex Henery (2011)118	l
3.	Paul McFadden (1984)116	l
4.	Jake Elliott (2017)110	l

мо	ST POINTS
1.	Cody Parkey (2014)150
2.	Alex Henery (2011)118
3.	Paul McFadden (1984)116
4.	Jake Elliott (2017)110
5.	Tony Franklin (1979)105
мо	ST FIELD GOALS
1.	Cody Parkey (2014)32
2.	Paul McFadden (1984)30
3.	Jake Elliott (2017)26
4.	Alex Henery (2011)24
5.	Tony Franklin (1979)23
мо	ST FIELD GOAL ATTEMPTS
1.	Paul McFadden (1984)37
2.	Cody Parkey (2014)36
3t.	Jake Elliott (2017)31
	Tony Franklin (1979)31
5.	Alex Henery (2011)27
HIG	HEST FIELD GOAL PERCENTAGE
1 t.	Cody Parkey (2014)88.9
	Alex Henery (2011)88.9
3.	Jake Elliott (2017) 83.7
4.	Paul McFadden (1984)81.1
5.	Tony Franklin (1979)74.2
	(min. 16 FG attempts)

	PUNTING	l
4O:	ST PUNTS	l
1.	John Teltschik (1986)108	l
2.		l
3.	Merritt Kersey (1974)82	l
4t.		l
	Bill Bradley (1969)74	l
		l
MO:	ST PUNTING YARDS	l
1.	John Teltschik (1986)4,493	l
2.	Tom Hutton (1995)3,682	l
3.	Sav Rocca (2007)3,066	l
4.	Merritt Kersey (1974)2,959	l
5.	Bill Bradley (1969)2,942	l
אור	HEST GROSS AVERAGE	l
		l
1.	Tom Hutton (1995)43.32]	l
2.	Chas Henry (2011)42.88	l
3.	Sav Rocca (2007)42.00	I
4.	John Teltschik (1986)41.60	I
5.	Bill Bradley (1969)39.76	l

# **KICKOFF RETURNS**

(min. 2.5 punts/game)

MOST KICKOFF RETURNS		
1.	Quintin Demps (2008)	52
2.	Herman Hunter (1985)	48
3.	Duce Staley (1997)	47
4.	Brandon Boykin (2012)	45
5.	Allen Rossum (1998)	44
6.	J.R. Reed (2004)	33
7t.	Jorrick Calvin (2010)	32
	Billy Walik (1970)	32
9.	Dion Lewis (2011)	31
10t.	Ted Dean (1960)	26
	Al Nelson (1965)	26
	T WOWEF BETURN WARRE	

MOST RICKOFF RETURN TARDS		
1.	Quintin Demps (2008)	1,314
2.	Duce Staley (1997)	1,139
3.	Allen Rossum (1998)	1,080
4.	Herman Hunter (1985)	1,047
5.	Brandon Boykin (2012)	1,037
6.	Billy Walik (1970)	805
7.	J.R. Reed (2004)	761
8.	Jorrick Calvin (2010)	692
9.	Al Nelson (1965)	683
10.	Dion Lewis (2011)	669

# **KICKOFF RETURN AVERAGE (SINCE 1941)**

		- · · · · ,
1.	Josh Huff (2014)	29.6
2.	Tommy McDonald (1957)	27.6
3.	Israel Lang (1964)	27.1
4.	Art Powell (1959)	27.1
5.	Don Stevens (1952)	27.1
6.	Wilbert Montgomery (1977)	26.9
7.	Al Nelson (1965)	26.3
8.	Quintin Demps (2008)	25.3
9.	Billy Walik (1970)	25.2
10.	Allen Rossum (1998)	24.6
	(min_10 roturns)	

# **PUNT RETURNS**

мо	MOST PUNT RETURNS		
1.	DeSean Jackson (2008)	50	
2.	Evan Cooper (1984)	40	
3.	Ed "Bibbles" Bawel (1952)	34	
4.	Bill Bradley (1969)	28	
5t.	Damaris Johnson (2012)	26	
	Tommy McDonald (1957)	26	
7.	Allen Rossum (1998)	22	
8.	Jerry Norton (1954)	21	
9t.	Bobby Morse (1987)	20	
	Billy Walik (1970)	20	

# MOST PUNT RETURN YARDS

DeSean Jackson (2008)	440
Damaris Johnson (2012)	291
Ed "Bibbles" Bawel (1952)	261
Evan Cooper (1984)	250
Steve Van Buren (1944)	230
Dexter Wynn (2004)	194
Allen Rossum (1998)	187
Ernie Steele (1942)	184
Bill Bradley (1969)	181
Don Stevens (1952)	172
	Damaris Johnson (2012)

# **PUNT RETURN AVERAGE (SINCE 1941)**

1.	Pat McHugh (1947)	15.7
2.	Steve Van Buren (1944)	15.3
3.	Damaris Johnson (2012)	11.2
4.	Dexter Wynn (2004)	10.8
5.	Don Stevens (1952)	10.8
6.	Jorrick Calvin (2010)	10.4
7t.	Ken Keller (1956)	9.7
	Bosh Pritchard (1942)	9.7
9.	DeSean Jackson (2008)	8.8
10.	Allen Rossum (1998)	8.5

(min. 10 returns)



# ROOKIE RECORDS GAME



МО	ST PASSING YARDS	
Rk	Player	Yds
1.	Nick Foles (12/9/2012 at Buccaneers)	381
2.	Carson Wentz (11/6/2016 at Giants)	364
3.	Nick Foles (12/23/2012 vs. Washington)	345
4.	Jalen Hurts (12/27/2020 at Dallas)	342
5.	Jalen Hurts (12/20/2020 at Arizona)	338
6.	Carson Wentz (12/11/2016 vs. Washington)	314
7.	Carson Wentz (12/4/2016 at Bengals)	308
8.	Carson Wentz (9/25/2016 vs. Steelers)	301
МО	ST COMPLETIONS	
Rk	Player	Cmp
1.	Carson Wentz (12/4/2016 at Bengals)	-
2t.	Carson Wentz (12/11/2016 vs. Washington)	
	Carson Wentz (10/30/2016 at Cowboys)	
	Nick Foles (12/23/2012 vs. Washington)	
	Nick Foles (12/9/2012 at Buccaneers)	32
МО	ST PASSING TOUCHDOWNS	
Rk	Player	TD
1 t.	Jalen Hurts (12/20/2020 at Arizona)	3
	Donovan McNabb (1/2/2000 vs. StL Rams)	
	Sonny Jurgensen (11/24/1957 vs. Washington)	3
МО	ST RUSHING YARDS	
		Vala
<u>Rk</u> 1.	Player Bryce Brown (11/26/12 vs. Panthers)	<u>Yds</u>
1. 2.	Bryce Brown (12/2/12 at Cowboys)	
2. 3.	Correll Buckhalter (10/7/01 vs. Cardinals)	
3. 4.	Steve Van Buren (11/5/44 at Brooklyn Tigers)	
4. 5.	Keith Byars (12/7/86 vs. StL Cardinals)	
٥. <b>6t</b> .	Miles Sanders (12/15/19 at Washington)	
OL.	Charlie Garner (10/9/94 vs. Washington)	
8.	Don Johnson (11/29/53 at Giants)	
9.		
	Ryan Moats (12/11/05 vs. Giants)	4

 1.
 Don Looney (12/1/40 at Washington)
 180

 2.
 Hank Baskett (12/31/06 vs. Falcons)
 177

 3.
 Jeremy Maclin (1/9/10 at Cowboys) (NFC WC)
 146

 4t.
 Jeremy Maclin (10/11/09 vs. Buccaneers)
 142

 Keith Jackson (12/31/88 at Bears) (NFC D)
 142

 6.
 Jordan Matthews (11/10/14 vs. Panthers)
 138

 7.
 Don Looney (9/22/40 at Cleveland Rams)
 129

 8.
 Clyde Scott (11/13/49 at Washington)
 127

 9.
 Herman Hunter (10/13/85 vs. L.A. Rams)
 120

 10.
 Fred Meyer (11/1/42 at Washington)
 119

 11.
 Bobby Walston (10/21/51 at Giants)
 118

 12.
 Don Looney (9/15/40 at Packers)
 115

**MOST RECEIVING YARDS** 

Rk Player

	LONGEST RUSHING TD	
Rk	Player	Yds
1.	Herman Hunter (11/24/1985 at Cowboys)	
2.	John Brewer (10/4/1952 vs. Giants)	71t
3t.	Steve Van Buren (11/5/1944 at Brooklyn Tigers)	70t
	John Kusko (11/22/1936 vs. Bears)	70t
5t.	LeSean McCoy (11/1/2009 vs. Giants)	66t
	Don Johnson (11/15/1953 vs. Baltimore Colts)	66t
7t.	Miles Sanders (10/27/19 at Bills)	65t
	Bryce Brown (12/26/2012 vs. Panthers)	65t
9.	Don Johnson (11/29/1953 at Giants)	63t
10.	Ryan Moats (12/18/2005 at Rams)	59t

	LONGEST RECEIVING TD
Rk	<u>Player</u> <u>Yds</u>
1.	Fred Barnett (12/2/1990 at Bills)95t
2.	Hank Baskett (12/31/2006 vs. Falcons)89t
3.	Hank Baskett (10/8/2006 vs. Cowboys)87t
4.	Kenny Jackson (10/21/1984 vs. Giants)83t
5.	Charle Young (11/18/1973 at Cowboys)80t
6.	Mel Bleeker (10/22/1944 vs. Boston Yanks)75t
7.	Glen Young (11/6/1983 vs. Cowboys)71t
8.	Clyde Scott (11/13/1949 at Washington)70t

LONGEST KICKOFF RETURNS			
Rk	<u>Player</u> <u>Yds</u>		
1.	Josh Huff (11/23/14 vs. Titans)107t		
2.	Quintin Demps (11/23/08 at Ravens)100t		
3.	Wilbert Montgomery (12/11/77 vs. Giants)99t		
4t.	Steve Van Buren (11/12/44 vs. Giants)97t		
	Bosh Pritchard (11/1/42 at Washington)97t		
6.	Art Powell (10/4/59 vs. Giants)95		
7.	Andre Waters (11/18/84 vs. Washington)89t		
8.	Wendell Smallwood (10/16/16 at Washington)86t		
9.	Billy Walik (10/25/70 at Packers)82		
10.	Jim Castiglia (10/19/41 vs. Washington)72		

LONGEST PUNT RETURNS			
<u>Rk</u>	<u>Player</u>	<u>Yds</u>	
1.	Damaris Johnson (12/2/12 at Cowboys)	98t	
2.	Jalen Reagor (12/6/20 at Packers)	73t	
3.	Clyde Scott (10/30/49 at Steelers)	70t	
4.	Pat McHugh (11/23/47 at Boston Yanks)	69t	
5.	DeSean Jackson (10/5/08 vs. Washington)	68t	
6.	Bob Shann (12/19/65 vs. Lions)	63t	
7.	Ernie Steele (10/11/42 at Giants)	62	
8.	DeSean Jackson (9/7/08 vs. Rams)	60	
9.	Art Powell (10/11/59 vs. Steelers)	58t	
10.	Don Stevens (11/9/52 vs. Washington)	56t	

# **MISCELLANEOUS RECORDS**



# 100+ RUSHING YARDS (1933-49)

Date	<u>Player</u>	Att-Yds-Lg-TD
12/18/49	Steve Van Buren at Rams (W)	31-196-49-0
11/27/49	Steve Van Buren vs. Steelers (W)	27-205-41-0
11/20/49	Steve Van Buren vs. NY Bulldogs (W)	35-174-38-2
10/30/49	Steve Van Buren at Steelers (W)	17-103-31-2
10/23/49	Bosh Pritchard vs. Washington (W)	11-128-77-1
10/3/49	Steve Van Buren at Lions (W)	33-135-12-2
11/21/48	Steve Van Buren vs. Washington (W)	29-171-21-1
11/14/48	Steve Van Buren vs. Boston Yanks (W)	16-137-28-0
11/7/48	Steve Van Buren at Giants (W)	25-143-20-2
10/31/48	Steve Van Buren at Steelers (W)	22-109-21-1
11/2/47	Steve Van Buren at Washington (W)	17-138-37-2
10/19/47	Steve Van Buren at Steelers (L)	21-133-45-0
10/5/47	Steve Van Buren vs. Giants (W)	16-105-28-0
11/24/46	Steve Van Buren vs. Washington (L)	25-130-58-0
12/9/45	Steve Van Buren vs. Boston Yanks (W)	22-100-29-3
12/2/45	Steve Van Buren at Giants (L)	19-100-32-2
11/18/45	Steve Van Buren vs. Steelers (W)	19-107-24-2
11/11/45	Steve Van Buren vs. Giants (W)	19-129-28-2
11/5/44	Steve Van Buren* at Tigers (W)	12-129-70-2
11/28/43	Jack Hinkle at Washington (W)	26-117-14-1
11/21/43	Jack Hinkle vs. Lions (W)	13-132-56-1
11/15/42	Bosh Pritchard* at Dodgers (W)	14-104-26-0
9/13/36	Swede Hanson vs. Giants (W)	15-107-NA-0
11/11/34	Swede Hanson vs. Dodgers (L)	17-118-NA-0
11/6/34	Swede Hanson vs. Reds (W)	18-190-NA-2
9/16/34	Swede Hanson at Packers (L)	13-116-NA-1

<sup>\*</sup> Rookie Playoff Game

# 100+ RECEIVING YARDS (1933-49)

<u>Date</u>	<u>Player</u>	Yds (Rec, TD)
11/13/49	Clyde Scott* (RB) at Washington (W)	127 (4, 1)
12/12/48	Jack Ferrante vs. Lions (W)	184 (7, 3)
11/28/48	Pete Pihos vs. Steelers (W)	112 (7, 1)
11/7/48	Pete Pihos at Giants (W)	128 (5, 2)
12/14/47	Pete Pihos* vs. Packers (W)	108 (4, 1)
11/11/45	Jack Ferrante vs. Giants (W)	135 (5, 2)
10/28/45	Jack Ferrante vs. Browns (W)	101 (5,1)

<sup>\*</sup> Rookie

#### **NFL RECORDS HELD BY EAGLES**

#### **MOST TOUCHDOWN PASSES, Game**

7 Nick Foles (11/3/13 at Raiders) and Adrian Burk (10/17/54 at Washington); tied with Drew Brees, Saints (2015), Peyton Manning, Broncos (2013), Joe Kapp, Vikings (1969), Y.A. Tittle, Giants (1962), George Blanda, Houson Oilers (1961) and Sid Luckman, Bears (1943)

#### MOST CONSECUTIVE COMPLETIONS

25 Nick Foles (12/30/18 at Washington); tied with Philip Rivers, Chargers (25 vs. Cardinals, 2018) and Ryan Tannehill, Dolphins (7 at Texans, 2015)

#### **LONGEST TOUCHDOWN PASS**

99t Ron Jaworski to Mike Quick (11/10/85 vs. Falcons) (OT); tied with many others

#### **MOST INTERCEPTIONS RETURNED FOR TD, Season**

4 Eric Allen, 1993; tied with Jim Kearney, Chiefs (1972) and Ken Houston, Houston Oilers (1971)

#### **MOST INTERCEPTIONS, Game**

4 Russ Craft (9/24/50 at Chi. Cardinals); tied with 17 others

#### **MOST KICKOFF RETURN TOUCHDOWNS. Game**

Timmy Brown (11/6/66 vs. Cowboys), 93 and 90 yards; tied with Josh Cribbs, Browns (2009), Andre Davis, Texans (2007), Devin Hester, Bears (2006), Chad Morton, Jets (2002), Tyrone Hughes, Saints (1994), Ron Brown, Rams (1985) and Travis Williams, Packers (1967)

# MOST 50+ YARD TOUCHDOWNS, Season

**B** DeSean Jackson (2009); tied with Devin Hester, Bears (2007) and Elroy "Crazy Legs" Hirsch, Rams (1951)

# BEST PERFORMANCES OPPONENTS



# SCORING

#### MOST TOUCHDOWNS

- 5 James Stewart, Jaguars (10/12/97 at Jax.) (all rushing)
- 4 8x, last: Chase Claypool, Steelers (10/11/20 at Pit.)

#### MOST FIELD GOALS

5 7x, last: Josh Brown, Giants (10/27/13 at Phi., 5 att)

#### LONGEST FIELD GOAL

- 63 Brett Maher, Cowboys (10/20/19) at Dal.)
- 62 Brett Maher, Cowboys (12/9/18 at Dal.)
- 62 Matt Bryant, Buccaneers (10/22/06 at TB)
- 59 Greg Zuerlein, Cowboys (11/1/20) vs. Dal.
- Justin Tucker, Ravens (9/16/12 at Phi.)
- 56 Mason Crosby, Packers (9/12/10 at Phi.)

# **PASSING**

#### **MOST ATTEMPTS**

- 63 Eli Manning, Giants (12/22/16 at Phi.)
- 58 Ryan Fitzpatrick, Jets (9/27/15 at NYJ)
- 57 Eli Manning, Giants (12/17/17 at NYG))
- 56 Tom Brady, Patriots (12/6/15 at NE)
- 56 Fran Tarkenton, Vikings (12/3/78 at Min.)

#### MOST COMPLETIONS

- 42 Dak Prescott, Cowboys (12/9/18 at Dal.)
- 38 Eli Manning, Giants (12/22/16 at Phi.)
- 37 Eli Manning, Giants (12/17/17 at NYG)
- 37 Daunte Culpepper, Vikings (9/20/04 at Phi.)
- Philip Rivers, Chargers (9/15/13 at Phi.)

# MOST PASSING YARDS

- 455 Dak Prescott (12/9/18 at Dal.)
- 446 Jon Kitna, Lions (9/23/07 at Phi.)
- 434 Eli Manning, Giants (12/17/17 at NYG)
- 429 Eli Manning, Giants (9/28/14 at NYG)
- 428 Joe Montana, 49ers (9/24/89 at Phi.)

# MOST TOUCHDOWNS

5 10x, last: Matthew Stafford, Lions (11/26/15 at Det.)

# LONGEST PASSING PLAY

- 96 Bill Kilmer to Walter Roberts, Saints (11/19/67 at Phi.)
- 93t Neil Lomax to Ernie Jones, Cardinals (12/10/88 at Pho.)
- 91t Jon Kitna to Roy Williams, Lions (9/23/07 at Phi.)
- 90t Seneca Wallace to Koren Robinson (11/2/08 at Sea.)
- 90t Virgil Carter to Speedy Thomas, Bengals (9/19/71 at Cin.)

#### **RUSHING**

# MOST ATTEMPTS

43 Butch Woolfolk, Giants (11/20/83 at Phi.)

#### MOST RUSHING YARDS

- 237 Emmitt Smith, Cowboys (10/31/93 at Phi.) 30 att.
- 237 Jim Brown, Browns (11/19/61 at Cle.) 34 att.
- 235 Doug Martin, Buccaneers (11/22/15 vs. TB) 27 att.
- 223 Jim Brown, Browns (11/3/63 at Phi.) 28 att.
- 221 Gerald Riggs, Washington (9/17/89 at Was.) 29 att.

### MOST TOUCHDOWNS

- 5 James Stewart, Jaguars (10/12/97 at Jax.)
- 4 3x, last: Joseph Addai, Colts (11/26/06 at Ind.)

#### LONGEST RUN FROM SCRIMMAGE

- 90t Adrian Peterson, Washington (12/3/18 at Phi.)
- 87t John Henry Johnson, Steelers (12/11/60 at Pit.)
- 85t Reggie Brooks, Washington (9/19/93 at Phi.)
- 84t Herschel Walker, Cowboys (12/14/86 at Dal.)
- 84 Doug Martin, Buccaneers (11/22/15 at Phi.)

#### **RECEIVING**

#### MOST RECEPTIONS

- 15 George Kittle, 49ers (10/4/20 at SF)
- 13 Wes Welker, Patriots (11/25/07 at NE)
- 13 Terrell Owens, 49ers (11/25/02 at SF)

#### MOST RECEIVING YARDS

- 225 Kenny Britt, Titans (10/24/10 at Ten.) 7 rec.
- 217 Amari Cooper, Cowboys (12/9/18 at Dal.) 10 rec.
- 213 Tony Hill, Cowboys (11/12/79 at Dal.) 7 rec.
- 212 Hugh Taylor, Washington (9/28/47 at Phi.) 8 rec.
- 204 Roy Williams, Lions (9/23/07 at Phi.) 9 rec.

#### MOST TOUCHDOWNS

3 21x, last: Chase Claypool, Steelers (10/11/20 at Pit.)

#### **INTERCEPTIONS**

#### MOST INTERCEPTIONS

3 14x, last: Lofa Tatupu, Seahawks (12/2/07 at Phi.)

#### LONGEST INTERCEPTION RETURN

- 107t Ed Reed, Ravens (11/23/08 at Bal.)
- 100t Mike Gaechter, Cowboys (10/14/62 at Dal.)
- 99t Patrick Robinson, Saints (11/5/12 at NO)
- 98 Brandon McDonald (12/15/08 vs. Cle.)
- 97t Darren Sharper, Saints (9/20/09 at Phi.)

# **MISCELLANEOUS**

#### MOST PUNTS

14 Sammy Baugh, Washington (11/5/39 at Was.)

#### LONGEST PUNT

85 Sammy Baugh, Washington (12/1/40 at Was.)

# LONGEST KICKOFF RETURN

- 105t Trindon Holliday, Broncos (9/29/13 at Den.)
- 104t Buddy Young, Colts (11/15/53 at Phi.)
- 103t George Hoey, Cardinals (11/21/71 at StL)
- 102t Larry Jones, Washington (11/24/74 at Was.)
- 101t Wallace Francis, Bills (10/7/73 at Buf.)
- 101t Amos March, Cowboys (10/14/62 at Dal.)

#### LONGEST PUNT RETURN

- 90t Adam Jones, Titans (11/19/06 at Phi.)
- 90t Jacquez Green, Washington (9/16/02 at Was.)
- 88t Andre Coleman, Chargers (9/17/95 at Phi.)
- 88t George Grosvenor, Cardinals (11/8/36 at Chi.)
- 87t Ted Ginn Jr., Dolphins (11/18/07 at Phi.)

#### LONGEST FUMBLE RETURN

- 93t James Sanders, Cardinals (9/23/12 at Arz.)
- 74t Bull Karcis, Giants (10/16/38 at NYG)
- 69t DeMarcus Ware, Cowboys (10/8/06 at Phi.)
- 65t Willie Teal, Vikings (12/1/85 at Phi.)
- 64t Linval Joseph, Vikings (10/7/18 at Phi.)

# LONGEST RETURN WITH INTERCEPTED LATERAL

93t Dick Poillon, Washington (11/21/48 at Phi.)

# TEAM RECORDS SEASON



#### **SCORING**

439

#### MOST POINTS SCORED

474	(2014, 16 games)
457	(2017, 16 games)
442	(2013, 16 games)

(2010, 16 games) 429 (2009, 16 games)

#### **FEWEST SCORED**

51	(1936, 12 games)
60	(1935, 11 games)
77	(1933, 9 games)

#### MOST ALLOWED

444	(2012,	16 games)
430	(2015,	16 games
418	(2020,	16 games)

(1967, 14 games) 400 (2014, 16 games)

#### **FEWEST ALLOWED**

85	(1934, 11 games)
131	(1944, 10 games)
133	(1945, 10 games)

#### **TOUCHDOWNS**

#### MOST SCORED

54	(2014, 16 games)
53	(2017, 16 games)
53	(2013 16 games)

50 (1948, 12 games)

#### **FEWEST SCORED**

(1936, 12 games)

#### MOST ALLOWED

52	(2012, 16 games
52	(1967, 14 games
50	(2015, 16 games

48 (2020, 16 games)

#### 48 (2014, 16 games)

# FEWEST ALLOWED

(1934, 11 games) 10 17 (1950, 12 games)

17 (1949, 12 games)

18 (1945, 10 games)

# MOST BY RUSHING

25 (1949, 12 games) (1945, 10 games)

23 (2003, 16 games)

# MOST BY PASSING

38 (2017, 16 games) 34 (1990, 16 games)

34 (1961, 14 games)

33 (1954, 12 games)

#### **KICKING**

#### MOST FIELD GOALS MADE

35 (2016, 16 games)

33 (2008, 16 games)

32 (2014, 16 games)

32 (2010, 16 games)

32 (2009, 16 games)

# MOST PATS MADE

54 (2014, 16 games) 50 (1948, 12 games)

48 (2006, 16 games)

48 (1980, 16 games)

#### **TOTAL NET YARDS**

#### MOST GAINED

6,676 (2013, 16 games) 6,386 (2011, 16 games) 6,348 (2014, 16 games) 6,230 (2010, 16 games) 6,103 (2006, 16 games)

#### **PASSING**

#### MOST ATTEMPTS

623 (2015, 16 games) 621 (2014, 16 games) 620 (2005, 16 games) 618 (2012, 16 games) 613 (2019, 16 games)

#### MOST COMPLETIONS

422 (2018, 16 games) 405 (2015, 16 games) 391 (2019, 16 games) 384 (2014, 16 games) 380 (2016, 16 games)

# MOST YARDS GAINED (GROSS)

4,581 (2014, 16 games) 4,524 (2018, 16 games) 4,406 (2013, 16 games) (2009, 16 games) 4,341 (2015, 16 games)

#### **RUSHING**

#### MOST ATTEMPTS

632 (1949, 12 games) (1978, 16 games) 581 (1950, 12 games)

#### MOST YARDS GAINED

2,607 (1949, 12 games) 2,566 (2013, 16 games) 2,556 (1990, 16 games) 2,509 (1981, 16 games) 2,456 (1978, 16 games)

# **FIRST DOWNS**

#### MOST FIRST DOWNS

356 (2014, 16 games) 356 (2011, 16 games) 355 (2013, 16 games) 346 (2018, 16 games) 339 (2015, 16 games)

#### MOST BY RUSHING

157 (1981, 16 games) (1978, 16 games) 143 (1949, 12 games) 142 (1950, 12 games) 138 (1992, 16 games)

# MOST BY PASSING

221 (2018, 16 games) 218 (2014, 16 games) 215 (2019, 16 games) 204 (2008, 16 games)

# MOST BY PENALTY

203

45

34

41 (2003, 16 games) 37 (2017, 16 games) 36 (2015, 16 games) 35 (2019, 16 games)

(1997, 16 games)

(2020, 16 games)

(1988, 16 games)

#### **SACKS**

### MOST SACKS MADE

(1989, 16 games) 60 (1984, 16 games) 57 (1987, 15 games) 56 (2002, 16 games) 55 (1992, 16 games) 55 (1991, 16 games)

# MOST SACKS ALLOWED

104 (1986, 16 games) (1987, 15 games) 65 (2020, 16 games) (1997, 16 games) (1992, 16 games) 64

# **FEWEST SACKS ALLOWED**

(1981, 16 games) 22 23 (2008, 16 games) 23 (1970, 14 games) 26 (1971, 14 games) 26 (1968, 14 games)

# **INTERCEPTIONS**

# MOST THROWN

36 (1936, 12 games) (1933, 9 games) 34 31 (1963, 14 games) 31 (1962, 14 games) 31 (1953, 12 games)

# MOST INTERCEPTED

(1944, 10 games) 33 32 (1988, 16 games) 31 (1950, 12 games) (1960, 12 games) 30 (1989, 16 games)

# **FUMBLES**

# OPP. FUMBLES RECOVERED

27 (1987, 15 games) (1989, 16 games) 26 25 (1971, 14 games) 22 (1991, 16 games) (2002, 16 games) 22 22 (1954, 12 games)

# **PENALTIES**

# MOST PENALTIES

(1994, 16 games) 138 134 (2005, 16 games) 129 (2010, 16 games) 124 (2004, 16 games) 120 (1990, 16 games)

# MOST YARDS PENALIZED

(2005, 16 games) (1994, 16 games) 1.101 (2010, 16 games) 995 (2014, 16 games) 983 (2006, 16 games)

# Best Season, Win Percentage

1949 Won 11, Lost 1 (.917)

#### Best Season, Win Total

2017 13 wins, 3 losses 2004 13 wins, 3 losses

#### **Worst Season**

1936 Won 1, Lost 11 (.083)

#### Longest Winning Streak

(9/24/17 - 11/26/17)

(10/19/03 - 12/15/03)

(9/30/60 - 12/4/60)

#### Longest Home Winning Streak

(12/14/47 - 12/11/49) 13

# Longest Home Losing Streak

(10/14/12 - 10/27/13)

Longest Road Winning Streak (10/19/03 - 10/24/04)

(11/12/00 - 12/16/01)

# Longest Road Losing Streak

(12/14/97 - 10/3/99)

(10/15/39 - 12/1/40)

#### **Longest Losing Streak**

14 (9/20/36 - 9/21/37)

#### Consecutive Wins - Start of Season

in 2004

# Consecutive Wins - End of Season

in 1949 (Reg. Season)

#### Consecutive Losses - Start of Season

in 1968

#### Consecutive Losses - End of Season

11 in 1936

# **Total Shutouts by Eagles**

last at Was., 12/30/18

# Most Shutouts in a Season

in 1934 and 1948

# **Consecutive Games Scored Points**

120 (11/18/62 - 10/3/71)

### **Consecutive Games Scored TD**

(10/2/77 - 10/16/83)

# **Largest Comeback Victory**

28-24 vs. Chicago Cardinals at Metropolitan Stadium, October 25, 1959 (came back from 24-0 deficit in 3rd atr.)

28-24 vs. Washington at Griffith Stadium, October 27, 1946 (came back from 24-0 deficit at halftime)

# Largest Comeback vs. Eagles

23-28 vs. Minnesota Vikings at Veterans Stadium, December 1, 1985 (came back from 23-0 deficit in 4th qtr.)



#### **SCORING**

#### MOST SCORED

- 64 vs. Cincinnati Reds, 11/6/34
- 59 at Washington, 11/15/10
- 56 vs. Detroit Lions, 9/23/07
- 56 at Chicago Cardinals, 10/25/53
- 56 vs. Los Angeles Rams, 10/7/50

#### MOST ALLOWED

- 62 at Giants, 11/26/72
- 56 at Cowboys, 10/9/66
- 56 at Giants, 10/15/33

#### MOST, BOTH TEAMS

- 87 Eagles 59, Washington 28, (at Was.) 11/15/10
- 87 Eagles 45, Washington 42, (at Phil.) 9/28/47
- 86 Eagles, 44, Bengals 42, (at Phil.) 11/30/97

#### FEWEST, BOTH TEAMS

0 Eagles 0, Brooklyn Dodgers 0, (at Phil.), 10/1/39

#### MOST, BOTH TEAMS - ONE QUARTER

47 Eagles 20, Cardinals 27, (at StL), 12/13/64

#### MOST SCORED IN 1ST QUARTER

- 28 at Washington, 11/15/10
- 27 at Steelers, 12/12/65
- 26 vs. Cincinnati Reds, 11/6/34
- 24 at Falcons, 10/8/67

#### MOST ALLOWED IN 1ST QUARTER

- 28 at Broncos, 10/4/98
- 28 at Cowboys, 10/19/69
- 24 at Bills, 12/2/90
- 21 8x, last: at Broncos, 9/29/13

# MOST SCORED BOTH TEAMS IN 1ST QUARTER

- 35 at Saints, 12/23/07, (E-21, NO-14)
- 35 at Cowboys, 10/19/69, (E-7, C-28)
- 28 4x, last: at Washington, 11/15/10 (E-28, R-0)

# MOST SCORED IN 2ND QUARTER

- 31 vs. Lions, 12/30/95
- 28 vs. Panthers, 9/13/09
- 28 vs. Packers, 12/5/04
- 28 at Cowboys, 11/15/04
- 28 vs. Saints, 11/19/67

# MOST ALLOWED IN 2ND QUARTER

- 28 vs. Bears, 10/4/87
- 28 vs. St. Louis Cardinals, 10/18/70
- 28 vs. Packers, 11/11/62
  - 8 at Bears, 10/17/43

### MOST SCORED BOTH TEAMS IN 2ND QUARTER

- 47 at St. Louis Cardinals, 12/13/64, (E-20, C-27)
- 42 at Cowboys, 11/15/04, (E-28, D-14)
- 42 at Washington, 11/27/83, (E-21, W-21)
- 38 at St.Louis Cardinals, 12/16/62, (E-21, C-17)

# MOST SCORED IN 1ST HALF

- 45 at Washington, 11/15/10
- 42 vs. Lions, 9/23/07
- 38 vs. Lions, 12/30/95
- 35 3x, last: vs. Packers, 12/5/04

#### MOST ALLOWED IN 1ST HALF

- 42 at Cowboys, 10/19/69
- 38 at Giants, 11/26/72
- 35 6x, last: at Giants, 12/30/12

#### MOST SCORED BOTH TEAMS IN 1ST HALF

- 63 vs. Lions, 9/23/07, (E-42, D-21)
- 59 at Washington, 11/15/10, (E-45, R-14)
- 59 at St. Louis Cardinals, 12/16/62, (E-28, C-31)
- 57 at St. Louis Cardinals, 12/13/64, (E-27, C-30)
- 54 at Cowboys, 9/15/08, (E-30, D-24)

# MOST SCORED IN 3RD QUARTER

- 21 vs. Steelers, 9/25/16
- 21 at Raiders, 11/3/13
- 21 at Falcons, 9/18/11
- 21 vs. Washington, 11/12/90
- 21 vs. Patriots, 11/4/73
- 21 at Washington, 12/3/67
- 21 vs. Chi. Cardinals (at Minneapolis), 10/25/59
- 21 vs. NY Giants, 10/4/59
- 21 vs. Washington, 11/28/54
- 21 vs. NY Bulldogs, 11/20/49

# MOST ALLOWED IN 3RD QUARTER

- 28 vs. Washington, 10/1/55
- 23 at Giants, 10/21/51

# MOST SCORED BOTH TEAMS IN 3RD QUARTER

- 42 vs. Washington, 10/1/55, (E-14, R-28)
- 35 at Washington, 12/3/67, (E-21, R-14)
- 34 at Washington, 11/1/42, (E-14, R-20)

#### MOST SCORED IN 4TH QUARTER

- 28 at NY Giants, 12/19/10
- 28 vs. Lions, 12/8/13
- 26 at Saints, 1/3/93
- 24 vs. Baltimore Colts, 11/15/53
- 23 at 49ers, 10/12/08

### MOST ALLOWED IN 4TH QUARTER

- 28 vs. 49ers, 9/24/89
- 28 vs. Vikings, 12/1/85
- 28 vs. Chicago Cardinals, 12/7/47
- 28 vs. Bears, 11/30/41

#### MOST SCORED BOTH TEAMS IN 4TH QUARTER

- 42 vs. Chicago Cardinals, 12/7/47, (E-14, C-28)
- 38 vs. 49ers, 9/24/89, (E-10, S-28)
- 37 vs. NY Giants, 9/27/17, (E-13, G-24)
- 37 at Arizona Cardinals, 11/24/96, (E-17, A-20)

#### MOST SCORED IN 2ND HALF

- 35 at NY Giants, 12/19/10
- 35 at St. Louis Cardinals, 11/8/81
- 34 vs. Jaguars, 9/7/14
- 34 vs. Lions, 12/8/13
- 32 3x, last: vs. Falcons, 10/1/00

#### MOST ALLOWED IN 2ND HALF

- 49 vs. Bears, 11/30/41
- 42 vs. Chicago Cardinals, 12/7/47
- 34 at Oakland Raiders, 10/17/71
- 31 7x, last: at Broncos 9/29/13

#### MOST SCORED BOTH TEAMS IN 2ND HALF

- 56 vs. Chicago Cardinals, 12/7/1947, (E-14, C-42)
- 52 at Vikings, 12/15/2013, (E-21, V-31)
- 52 vs. Washington, 10/1/1955, (E-21, R-31)
- 50 vs. Lions, 12/30/1995, (E-20, D-30)
- 49 vs. Bears, 11/30/1941, (E-0, B-49)
   49 vs. Washington, 9/28/47, (E-21, R-28)



#### MOST DECISIVE VICTORY

- 64 Eagles 64, Cincinnati Reds 0, 11/6/34
- 45 3x, last: vs. Boston Yanks (E-45, Y-0), 11/14/48

#### MOST DECISIVE LOSS

- 56 Giants 56, Eagles 0, 10/15/33
- 52 Giants 62, Eagles 10, 11/26/72

#### **TOUCHDOWNS**

#### MOST SCORED

- 10 vs. Cincinnati Reds, 11/6/34
- 8 at Washington, 11/15/10
- 8 vs. Lions, 9/23/07
- 8 at Cardinals, 10/25/53
- 8 vs. Rams, 10/7/50

#### MOST ALLOWED

8 3x, last: at Giants, 11/26/72

#### MOST SCORED BY RUSHING

- 5 at Cowboys, 10/22/61
- 5 vs. Washington, 10/23/49
- 5 at Washington, 10/17/48
  - vs. Boston Yanks, 12/9/45

#### MOST ALLOWED BY RUSHING

6 Packers, 11/11/62

#### MOST BY PASSING

- 7 at Raiders, 11/3/13
- 7 at Washington, 10/17/54

#### MOST ALLOWED BY PASSING

5 12x, last: at Lions, 11/26/15

#### **KICKING**

#### MOST FIELD GOALS MADE

- 6 at Oilers, 11/12/72
- 5 5x, last: vs. Titans, 11/23/14

#### MOST FIELD GOALS ALLOWED

5 7x, last: vs. Giants, 10/27/13

# **TOTAL YARDS**

#### MOST YARDS GAINED

- 592 at Washington, 11/15/10 (332 passing, 260 rushing)
- 583 vs. 49ers, 9/18/05 (443 passing, 140 rushing)
- 582 at Browns, 11/7/65 (352 passing, 230 rushing)
- 575 vs. Washington, 11/21/48 (199 passing, 376 rushing)
- 574 vs. Colts, 11/15/81 (339 passing, 235 rushing)

# **FEWEST YARDS GAINED**

- 23 at Lions, 9/20/35
- 54 vs. Packers, 11/11/62

# MOST YARDS ALLOWED

652 at Cowboys, 10/9/66 (440 passing, 212 rushing)

#### **FEWEST YARDS ALLOWED**

29 vs. Brooklyn Dodgers, 12/3/44

#### PASSING

#### MOST ATTEMPTS

- 62 at Cardinals, 10/26/14
- 62 at Bears, 10/2/89
- 61 vs. Titans, 11/19/06
- 60 at Bengals, 12/4/16
- 60 at Washington, 12/1/40

#### **FEWEST ATTEMPTS**

3 vs. Steelers, 12/1/46

#### MOST ATTEMPTS ALLOWED

- 63 vs. Giants, 12/22/16
- 63 at 49ers, 11/25/02
- 58 at Jets, 9/27/15
- 57 at Giants, 12/17/17
- 57 at Patriots, 12/6/15

#### **FEWEST ATTEMPTS ALLOWED**

- 0 at Browns, 12/3/50
- 1 at NY Bulldogs, 9/22/49; at Cardinals, 11/8/36

#### MOST COMPLETIONS

- 37 vs. Washington, 12/26/15
- 37 at Washington, 12/20/14
- 36 at Bengals, 12/4/16
- 36 at Falcons, 9/14/15
- 36 at Cardinals, 10/26/14

#### **FEWEST COMPLETIONS**

at Washington, 10/18/36

# MOST COMPLETIONS ALLOWED

- 42 at Cowboys, 12/9/18
- 38 vs. Giants, 12/22/16
- 37 at Giants, 12/17/17
- 37 vs. Vikings, 9/20/04
- 36 at 49ers, 11/25/02

#### **FEWEST COMPLETIONS ALLOWED**

- 0 at Browns, 12/3/50
- 0 vs. NY Bulldogs, 9/22/49
- 0 at Chicago Cardinals, 11/8/36
- 0 vs. Brooklyn Dodgers, 11/29/36
- 0 vs. Cincinnati Reds, 11/6/34

# MOST YARDS GAINED (GROSS)

- 493 at Cowboys 12/27/20
- 486 vs. Giants, 11/8/53

# **FEWEST YARDS GAINED (GROSS)**

0 at Boston, 10/18/36

# MOST YARDS ALLOWED (GROSS)

- 535 at Cardinals, 12/20/20
- 528 at Cowboys, 12/27/20
- 455 at Cowboys, 12/9/18
- 454 at 49ers, 10/4/20

# FEWEST YARDS ALLOWED (GROSS)

at Browns, 12/3/50, at NY Bulldogs, 9/22/49, at Cardinals, 11/8/36, and vs. Cincinnati Reds, 11/6/34

#### **RUSHING**

# MOST ATTEMPTS

- 64 at Washington, 12/2/51
- at Baltimore Colts, 10/15/50
- 64 vs. Los Angeles Rams, 11/6/49
- 64 at Washington, 11/28/43

#### MOST ATTEMPTS ALLOWED

67 at Lions, 9/20/35

# MOST YARDS GAINED

376 vs. Washington, 11/21/48

# FEWEST YARDS GAINED

- -36 at Bears, 11/19/39
- -23 vs. Lions, 11/17/40



#### MOST YARDS ALLOWED

370 at Lions, 9/20/35

#### **FEWEST YARDS ALLOWED**

- -33 vs. Brooklyn Dodgers, 10/2/43
- -26 at Boston Yanks, 12/8/46
- 6 vs. Chicago Bears, 11/26/17
- 10 vs. Boston Yanks, 10/22/44
- 13 vs. Brooklyn Tigers, 12/3/44

#### **FIRST DOWNS**

#### MOST FIRST DOWNS

- 34 vs. Saints 10/11/15
- 34 vs. Colts, 11/15/81
- 33 vs. Vikings, 11/11/01
- 32 vs. Cardinals, 11/27/08; at Washington, 9/17/89; at Chicago Cardinals, 10/25/53; and at Washington, 12/2/51

#### MOST FIRST DOWNS ALLOWED

37 vs. Packers, 11/11/62

#### FEWEST FIRST DOWNS ALLOWED

- 1 at NY Bulldogs, 9/22/49; vs. Brooklyn Dodgers, 10/1/39; at Browns, 12/3/50
- 2 vs. Brooklyn Dodgers, 11/11/34

#### MOST BY PASSING

- 24 at Washington, 9/17/89
- 22 at Washington, 12/20/14
- 22 at Chargers, 11/15/09
- 22 at Chiefs, 10/2/05

#### MOST ALLOWED BY PASSING

- 23 at Cowboys, 12/9/18
- 22 vs. Chargers, 9/15/13
- 22 at Cardinals, 12/13/64

#### FEWEST ALLOWED BY PASSING

0 8x, last: at Browns, 12/3/50

#### MOST BY RUSHING

25 at Washington, 12/2/51

# MOST ALLOWED BY RUSHING

21 vs. Packers, 11/11/62 and vs. Browns, 12/13/59

#### **FEWEST ALLOWED BY RUSHING**

0 8x, last: vs. Washington, 9/8/19

#### MOST BY PENALTY

- 8 at Bears, 11/3/02
- 8 vs. Lions, 12/2/79

#### MOST ALLOWED BY PENALTY

8 at Packers 9/26/19

# **PENALTIES**

#### MOST PENALTIES

- 19 vs. Oilers, 10/2/88
- 16 at Seahawks, 12/13/92
- 16 at Giants, 12/3/89

# FEWEST PENALTIES

0 Many times, last: vs. Cowboys, 11/11/18

#### MOST PENALTIES BY OPPONENT

22 vs. Bears, 11/26/44

#### **FEWEST PENALTIES BY OPPONENT**

0 Many times, last: at Jets, 10/14/07

#### **MOST YARDS PENALIZED**

- 191 at Seahawks, 12/13/92
- 171 vs. Saints, 11/23/03

#### **FEWEST YARDS PENALIZED**

0 Many times, last: vs. Cowboys, 11/11/18

#### MOST YARDS OPPONENT PENALIZED

170 vs. Bears, 11/26/44

#### FEWEST YARDS OPPONENT PENALIZED

0 Many times, last: at Jets, 10/14/07

#### MOST PENALTIES, BOTH TEAMS

- 31 Eagles 19, Houston Oilers 12 (at Phil.), 10/2/88
- 28 Eagles 13, St. Louis Rams 15 (at StL), 12/18/05

#### **FEWEST PENALTIES, BOTH TEAMS**

- Eagles 1, Brooklyn Dodgers 0 (at Phil.), 10/1/39
- Eagles 1, Chicago Cardinals 0 (at Chi.), 11/10/35
- Eagles 1, Brooklyn Dodgers 0 (at Phil.), 11/11/34

#### MOST YARDS PENALIZED, BOTH TEAMS

- 272 Eagles 171, Saints 101 (at Phil.), 11/23/03
- 262 Eagles 157, Chicago Cardinals 105 (at Chi.), 11/30/52

#### FEWEST YARDS PENALIZED, BOTH TEAMS

- 5 Eagles 5, Pittsburgh Steelers 0 (at Phil.), 10/24/65
- 5 Eagles 5, Brooklyn Dodgers 0 (at Phil.), 10/1/39
- 5 Eagles 5, Chicago Cardinals 0 (at Chi.), 11/10/35
- 5 Eagles 5, Brooklyn Dodgers 0 (at Phil.), 11/11/34

#### **FUMBLES**

#### MOST COMMITTED

10 vs. Giants, 10/9/43

#### MOST LOST

- 6 at Washington, 11/6/55
- 6 at Boston Yanks, 12/8/46
- 6 vs. Steelers, 10/7/34

#### MOST COMMITTED BY OPPONENT

- 8 Packers (at Phil.), 12/1/74
- 7 6x, last: by Giants (at NY), 12/28/02

# MOST FUMBLES LOST BY OPPONENT

- 6 Giants (at NY), 11/17/68
- 6 NY Bulldogs (at Phil.), 11/20/49
- 6x, last: last by Oilers (at Hou.), 12/2/91

# INTERCEPTIONS

#### MOST THROWN

- 7 vs. Cowboys, 9/26/71
- 7 at Boston, 11/3/35
- 6 6x, last: vs. Cardinals, 10/21/56

# MOST INTERCEPTED

- 9 at Steelers, 12/12/65
- 8 at Cardinals, 9/24/50
- 7 at Washington, 12/21/75

# TOTAL TURNOVERS

#### MOST COMMITTED

9 at Bears, 10/12/47

# MOST FORCED BY DEFENSE

- 12 at Steelers, 12/12/65 (9 INTs, 3 fumble rec.)
- 12 at Cardinals, 9/24/50 (8 INTs, 4 fumble rec.)



#### **PUNTS**

#### MOST PUNTS

15 at Giants, 12/6/87

12 vs. Giants, 12/12/54. at Packers, 11/2/52 vs. Washington, 10/4/42

#### **FEWEST PUNTS**

0 4x, last: vs. Colts, 11/15/81

#### **KICKOFF RETURNS**

#### MOST KICKOFF RETURNS

9 at Giants, 11/26/72

9 at Giants, 11/10/46

#### MOST KICKOFF RETURNS ALLOWED

9 6x, last: vs. Cardinals, 11/27/08

# MOST YARDS KICKOFF RETURNS

261 vs. Cowboys, 11/6/66

253 at Cardinals, 11/24/96

235 vs. Cardinals, 9/19/65

#### MOST YARDS KICKOFF RETURNS BY OPPONENT

256 at Browns, 11/7/65

#### **PUNT RETURNS**

#### **MOST PUNT RETURNS**

12 at Browns, 12/3/50

#### MOST PUNT RETURNS BY OPPONENT

9 5x, last: at Cardinals, 12/24/05

#### MOST YARDS PUNT RETURNS

148 at Boston Yanks, 12/8/46

#### MOST YARDS PUNT RETURNS ALLOWED

147 vs. Cardinals, 10/2/66

#### **SACKS**

#### MOST SACKS RECORDED

11 at Cowboys, 9/15/91

10 vs. Jets, 10/6/19

10 vs. Lions, 9/23/07

9 vs. Panthers, 11/10/14

9 at Dolphins, 12/11/11

9 vs. Steelers, 9/21/08

9 at Falcons, 12/16/84

#### MOST SACKS ALLOWED

12 at Giants, 9/30/07

11 vs. Bears, 10/4/87

11 at Raiders, 11/30/86

11 vs. Lions, 11/16/86

11 at Cardinals, 12/18/83

# **TEAM HIGHS & LOWS**



# **EAGLES HIGHS**

		-
64	vs. Cin.	11/6/34
10	vs. Cin.	11/6/34
5	(4x) last at Dal.	10/22/61
7	(2x) last at Oak.	11/3/13
7	(2x) last at Hou.	11/12/72
6	at Hou.	11/12/72
34	(2x ) last vs. NO	10/11/15
25	at Was.	12/2/51
24	at Was.	9/17/89
592	at Was.	11/15/10
64	(3x) last at Was.	12/2/51
376	vs. Was.	11/21/48
462	vs. Hou.	12/23/18
12	at NYG	9/30/07
486	vs. NYG	11/8/53
62	(2x) last at Ari.	10/26/14
37	last vs. Was.	12/26/15
7	(2x) last vs. Dal.	9/26/71
9	at Chi.	10/12/47
10	vs. NYG	10/9/43
6	(3x) last at Was.	11/6/55
15	at NYG	12/6/87
60.5	vs. LAR	9/20/20
19	vs. Hou.	10/2/88
191	at Sea.	12/13/92

#### **OPPONENTS HIGHS**

62	at NYG	11/26/72
8	(3x) last at NYG	11/26/72
6	vs. GB	11/11/62
5	(12x) last last at Det.	11/26/15
7	at NO	11/30/69
5	(7x) last vs. NYG	10/27/13
37	vs. GB	11/11/62
21	(2x) last vs. GB	11/11/62
23	at Dal	12/9/18
652	at Dal.	10/9/66
67	at Det.	9/20/35
370	at Det.	9/20/35
440	at Dal.	10/9/66
11	at Dal.	9/15/91
455	at Dal.	12/9/18
63	at SF	11/25/02
42	at Dal.	12/9/18
9	at Pit.	12/12/65
12	(2x) last at Pit.	12/12/65
8	vs. GB	12/1/74
6	(2x) last at NYG	11/17/68
15	at Was.	11/5/39
69.0	at Was.	12/27/03
22	vs. Chi.	11/26/44
170	vs. Chi.	11/26/44

# CATEGORY

<u> </u>
POINTS
TOUCHDOWNS
RUSHING TDS
PASSING TDS
FIELD GOALS ATTEMPTED
FIELD GOALS MADE
TOTAL FIRST DOWNS
<b>RUSHING FIRST DOWNS</b>
PASSING FIRST DOWNS
TOTAL NET YARDS
RUSHING ATTEMPTS
NET YARDS RUSHING
NET YARDS PASSING
QB SACKS ALLOWED
GROSS YARDS PASSING
PASS ATTEMPTS
PASS COMPLETIONS
INTERCEPTIONS THROWN
TOTAL TURNOVERS
FUMBLES BY
FUMBLES LOST
PUNTS
PUNTING AVERAGE
PENALTIES
YARDS PENALIZED

#### CATEGORY

**POINTS TOUCHDOWNS RUSHING TDS PASSING TDS** FIELD GOALS ATTEMPTED FIELD GOALS MADE **TOTAL FIRST DOWNS RUSHING FIRST DOWNS PASSING FIRST DOWNS TOTAL NET YARDS RUSHING ATTEMPTS NET YARDS RUSHING NET YARDS PASSING QB SACKS ALLOWED GROSS YARDS PASSING PASS ATTEMPTS PASS COMPLETIONS** INTERCEPTIONS THROWN **TOTAL TURNOVERS FUMBLES BY FUMBLES LOST PUNTS PUNTING AVERAGE** PENALTIES

YARDS PENALIZED

# **EAGLES LOWS**

0	last vs. Dal.	12/31/17
0	last vs. Dal.	12/31/17
0	last at GB	12/6/20
0	last vs. Was.	1/3/21
0	last vs. Was.	1/3/21
0	last vs. Was.	1/3/21
2	(5x) last vs. Was.	10/24/37
0	(7x) last at Dal.	10/9/05
0	(2x) last vs. NYG	10/5/57
23	at Det.	9/20/35
23 9	(4x) last at Dal.	
-	at Chi.	10/9/05
-36		11/19/39
-13	vs. NYG	12/11/77
0	last vs. NO	12/13/20
0	at Boston	10/18/36
3	vs. Pit.	12/1/46
0	at Bos.	10/18/36
0	last at Ari.	12/20/20
0	last at Ari.	12/20/20
0	last at NYG	11/15/20
0	last at Ari.	12/20/20
0	last vs. Bal.	11/15/81
0.0	last vs. Bal.	11/15/81
0	(17x) last vs. Dal.	11/11/18
0	(17x) last vs. Dal.	11/11/18
U	(17 A) last vs. Dal.	11/11/10

#### **OPPONENTS LOWS**

0	last at Was.	12/30/18
0	last vs. Dal.	11/1/20
0	last vs. Was.	1/3/21
0	last at Cle.	11/22/20
0	last vs. NYG	10/22/20
0	last vs. NO	12/13/20
1	(3x) last at Cle.	12/3/50
0	(7x) last vs. Was.	9/8/19
0	(8x) last at Cle.	12/3/50
29	vs. Brooklyn	12/3/44
10	(2x) last vs. Ari.	11/27/08
-33	vs. Brooklyn	10/2/43
0	last vs. Det.	9/22/19
0	(4x) last at Cle.	12/3/50
0	at Cle.	12/3/50
0	(5x) last at Cle.	12/3/50
0	last at GB	12/6/20
0	last at GB	12/6/20
0	last at Dal.	12/27/20
0	last vs. Was.	1/3/21
0	last at Pit.	11/7/04
0	(11x) last at NYJ	10/14/07
0	(11x) last at NYJ	10/14/07

# PLAYOFF RECORDS INDIVIDUAL



#### **MOST GAMES PLAYED**

Rk	<u>Player</u>	Games (Starts)
1.	David Akers (K) (1999-2010)	19 (0)
2.	Brian Dawkins (S) (1996-2008)	18 (18)
3t.	Jon Runyan (T) (2000-08)	17 (17)
	Tra Thomas (T) (1998-2008)	17 (17)
5.	Donovan McNabb (QB) (1999-2009)	16 (16)
6t.	Koy Detmer (QB) (1998-2006)	13 (0)
	Sheldon Brown (CB) (2002-09)	13 (10)
8t.	Quintin Mikell (S) (2003-10)	12 (5)
	Mike Bartrum (LS/TE) (2000-06)	12 (0)
	Todd Pinkston (WR) (2000-04)	12 (10)
	Corey Simon (DT) (2000-04)	12 (12)
	Bobby Taylor (CB) (1995-2003)	12 (12)
	Darwin Walker (DT) (2001-06)	12 (9)

#### **SCORING**

#### MOST POINTS. Career

- 134 David Akers (19 games)
- 43 Jake Elliott (6 games)
- 36 Brian Westbrook (11 games)
- 36 Harold Carmichael (7 games)
- 36 Tony Franklin (6 games)
- 36 Wilbert Montgomery (7 games)

#### MOST POINTS, Game

- 16 Gary Anderson (12/30/95 vs. Lions) NFC-WC
- 15 David Akers (1/19/02 at Bears) NFC-D
- 14 David Akers (1/4/09 at Vikings) NFC-WC
- 12 11x, last: Alshon Jeffery (1/21/18 vs. Vikings) NFC-C

# MOST TOUCHDOWNS, Career

- 6 Brian Westbrook (11 games)
- 6 Harold Carmichael (7 games)
- 6 Wilbert Montgomery (7 games)
- 5 Duce Staley (7 games)
- 4 Donovan McNabb (16 games)
- 3 Alshon Jeffery (5 games), LeGarrette Blount (3 games), Steve Van Buren (4 games), Fred Barnett (5 games), Brent Celek (9 games), Chad Lewis (11 games)

# MOST TOUCHDOWNS, Game

2 10x, last: Alshon Jeffery (1/21/18 vs. Vikings) NFC-C

#### MOST POINTS AFTER TOUCHDOWN, Career

- 41 David Akers (19 games)
- 15 Tony Franklin (6 games)

#### MOST POINTS AFTER TOUCHDOWN, Game

- 7 Gary Anderson (12/30/95 vs. Lions) NFC-WC
- 5 Jake Elliott (1/21/18 vs. Vikings) NFC-C
- 4 3x, last: David Akers (1/12/02 vs. Bucs) NFC-WC

#### MOST FIELD GOALS, Career

- 31 David Akers (19 games)
- 11 Jake Elliott (6 games)
- 7 Tony Franklin (6 games)
- 5 Roger Ruzek (4 games)

# MOST FIELD GOALS, Game

- 4 David Akers (1/4/09 at Vikings) NFC-WC
- 4 David Akers (1/19/02 at Bears) NFC-D
- 4 Luis Zendejas (12/31/88 at Bears) NFC-D
- 3 Jake Elliott (1/5/20 vs. Seahawks) NFC-WC
- 3 Jake Elliott (2/4/18 vs. Patriots) SB52
- 3 Jake Elliott (1/13/18 vs. Falcons) NFC-D
- 3 David Akers (1/11/09 at Giants) NFC-D
- David Akers (1/7/07 vs. Giants) NFC-WC
- 3 Gary Anderson (12/30/95 vs. Lions) NFC-WC

#### LONGEST FIELD GOALS

- 53 Jake Elliott (1/13/18 vs. Falcons) NFC-D
- 51 David Akers (1/4/09 at Vikings) NFC-WC
- 48 David Akers (1/7/07 vs. Giants) NFC-WC
- 46 Jake Elliott (1/5/20 vs. Seahawks) NFC-WC
- 46 Jake Elliott (2/4/18 vs. Patriots) SB52
- 46 David Akers (1/27/02 at Rams) NFC-C
- 46 David Akers (1/19/02 at Bears) NFC-D
- 45 David Akers (1/18/09 at Cardinals) NFC-C
- 45 David Akers (1/4/09 at Vikings) NFC-WC

#### **PASSING**

### MOST PASSES ATTEMPTED, Career

- 577 Donovan McNabb (16 games)
- 226 Ron Jaworski (7 games)
- 214 Randall Cunningham (7 games)
- 210 Nick Foles (6 games)

#### MOST PASSES ATTEMPTED, Game

- 54 Randall Cunningham (12/31/88 at Bears) NFC-D
- 51 Donovan McNabb (2/6/05 vs. Patriots) SB39
- 49 Donovan McNabb (1/19/03 vs. Buccaneers) NFC-C
- 47 Donovan McNabb (1/18/09 at Cardinals) NFC-C

# MOST PASSES COMPLETED, Career

- 341 Donovan McNabb (16 games)
- 143 Nick Foles (6 games)
- 113 Randall Cunningham (7 games)
- 103 Ron Jaworski (7 games)

# MOST PASSES COMPLETED, Game

- 30 Donovan McNabb (2/6/05 vs. Patriots) SB39
- 28 Nick Foles (2/4/18 vs. Patriots) SB52
- 28 Donovan McNabb (1/18/09 at Cardinals) NFC-CG
- 27 Randall Cunningham (12/31/88 at Bears) NFC-D
  - 7 Tommy Thompson (12/28/47 at Chicago Cardinals) NFL-CG

# MOST YARDS GAINED, Career

- 3,752 Donovan McNabb (16 games)
- 1,633 Nick Foles (6 games)
- 1,390 Randall Cunningham (7 games)
- 1,319 Ron Jaworski (7 games)

# MOST YARDS GAINED, Game

- 407 Randall Cunningham (12/31/88 at Bears) NFC-D
- 375 Donovan McNabb (1/18/09 at Cardinals) NFC-CG
- 373 Nick Foles (2/4/18 vs. Patriots) SB52
- 357 Donovan McNabb (2/6/05 vs. Patriots) SB39
- 352 Nick Foles (1/21/18 vs. Vikings) NFC-CG

# MOST TOUCHDOWN PASSES, Career

- 24 Donovan McNabb (16 games)
- 11 Nick Foles (6 games)
- 9 Ron Jaworski (7 games)
- 4 Tommy Thompson (4 games)

# PLAYOFF RECORDS INDIVIDUAL



# MOST TOUCHDOWN PASSES, Game

- 3 Nick Foles (2/4/18 vs. Patriots) SB52
- 3 Nick Foles (1/21/18 vs. Vikings) NFC-CG
- 3 Donovan McNabb (1/18/09 at Cardinals) NFC-CG
- 3 Donovan McNabb (2/6/05 vs. Patriots) SB39
- 3 Rodney Peete (12/30/95 vs. Lions) NFC-WC
- Ron Jaworski (12/23/79 vs. Bears) NFC-WC

#### LONGEST PASS PLAY

- 76t Michael Vick to Jeremy Maclin (1/9/10 at Cowboys) NFC-WC
- 75t Jeff Garcia to Donté Stallworth (1/13/07 at Saints) NFC-D
- 71t Donovan McNabb to Brian Westbrook (1/4/09 at Vikings) NFC-WC
- 66 Randall Cunningham to Keith Jackson (1/5/91 vs. Washington) NFC-WC
- 65 Randall Cunningham to Keith Jackson (12/31/88 at Bears) NFC-D

#### **RUSHING**

#### MOST ATTEMPTS, Career

- 141 Wilbert Montgomery (7 games)
- 129 Brian Westbrook (11 games)
- 93 Duce Staley (7 games)
- 93 Steve Van Buren (4 games)
- 72 Donovan McNabb (16 games)

#### MOST ATTEMPTS, Game

- 31 Steve Van Buren (12/18/49 at LA Rams) NFL-CG
- 26 4x, last: Montgomery (1/11/81 vs. Cowboys) NFC-CG
- 22 Chris Warren (12/31/00 vs. Buccaneers) NFC-WC

#### LONGEST RUN FROM SCRIMMAGE

- 62t Brian Westbrook (1/13/07 at Saints) NFC-D
- 55 Wilbert Montgomery (1/11/81 vs. Cowboys) NFC-CG
- 49t Brian Westbrook (1/7/07 vs. Giants) NFC-WC
- 49 Steve Van Buren (12/18/49 at LA Rams) NFL-CG
- 42 Wilbert Montgomery (1/11/81 vs. Cowboys) NFC-CG

#### MOST YARDS GAINED, Career

- 591 Brian Westbrook (11 games)
- 518 Wilbert Montgomery (7 games)
- 422 Donovan McNabb (16 games)
- 384 Duce Staley (7 games)
- 365 Steve Van Buren (4 games)

# MOST YARDS GAINED, Game (includes all 100-yard performances)

- 196 Steve Van Buren (12/18/49 at LA Rams) NFL-CG
- 194 Wilbert Montgomery (1/11/81 vs. Cowboys) NFC-CG
- 141 Brian Westbrook (1/7/07 vs. Giants) NFC-WC
- 116 Brian Westbrook (1/13/07 at Saints) NFC-D
- 107 Donovan McNabb (1/11/04 vs. Packers) NFC-D
- 105 Heath Sherman (1/3/93 at Saints) NFC-WC

#### MOST TOUCHDOWNS RUSHING, Career

- 6 Wilbert Montgomery (7 games)
- 4 Donovan McNabb (16 games)
- 3 LeGarrette Blount (3 games)
- 3 Brian Westbrook (11 games)
- 2 Steve Van Buren (4 games)
- 2 Duce Staley (7 games)

# MOST TOUCHDOWNS, Game

- 2 Brian Westbrook (1/13/07 at Saints) NFC-D
- 2 Wilbert Montgomery (12/27/81 vs. Giants) NFC WC
- 2 Wilbert Montgomery (1/3/81 vs. Vikings) NFC-D

#### **RECEIVING**

#### **MOST RECEPTIONS, Career**

- 38 Chad Lewis (11 games)
- 35 Duce Staley (7 games)
- 33 Zach Ertz (7 games)
- 33 Brian Westbrook (11 games)
- 32 Todd Pinkston (12 games)

#### MOST RECEPTIONS, Game

- 10 Brent Celek (1/18/09 at Cardinals) NFC-CG
- 9 Nelson Agholor (2/4/18 vs. Patriots) SB52
- 7 Terrell Owens (2/6/05 vs. Patriots) SB39
- 9 Keith Byars (12/31/89 vs. LA Rams) NFC-WC and (12/31/88 at Bears) NFC-D

#### 8 Zach Ertz (1/21/18 vs. Vikings) NFC-CG

- 8 Duce Staley (1/27/02 at Rams) NFC-CG
- 8 Fred Barnett (12/30/95 vs. Lions) NFC-WC
- 8 Jack Ferrante (12/28/47 at Chicago Cardinals) NFL-CG

#### MOST YARDS GAINED, Career

- 465 Harold Carmichael (7 games)
- 433 Todd Pinkston (12 games)
- 409 Chad Lewis (11 games)
- 364 Alshon Jeffery (5 games)
- 360 Zach Ertz (7 games)
- 334 Brian Westbrook (11 games)

# MOST YARDS GAINED, Game (includes all 100-yard performances)

- 146 Jeremy Maclin (1/9/10 at Cowboys) NFC WC
- 142 Keith Jackson (12/31/88 at Bears) NFC-D
- 122 Kevin Curtis (1/18/09 at Cardinals) NFC-C
- 122 Terrell Owens (2/6/05 vs. Patriots) SB39
- 116 Keith Jackson (1/5/91 vs. Washington) NFC-WC
- 111 Harold Carmichael (12/23/79 vs. Bears) NFC-WC
- 100 Corey Clement (2/4/18 vs. Patriots) SB52

#### MOST TOUCHDOWNS, Career

- 6 Harold Carmichael (7 games)
- 3 Alshon Jeffery (5 games)
- 3 Brent Celek (9 games)
- 3 Brian Westbrook (11 games)
- 3 Fred Barnett (5 games)
- 3 Chad Lewis (11 games)
- 3 Duce Staley (7 games)

# MOST TOUCHDOWNS, Game

- 2 Alshon Jeffery (1/21/18 vs. Vikings) NFC-CG
- 2 Brent Celek (1/18/09 at Cardinals) NFC-CG
- 2 Chad Lewis (1/23/05 vs. Falcons) NFC-C
- 2 Fred Barnett (1/3/93 at Saints) NFC-WC
- Harold Carmichael (12/23/79 vs. Bears) NFC-WC

#### **INTERCEPTIONS**

# MOST INTERCEPTIONS, Career

- 5 Herman Edwards (7 games)
- 4 Brian Dawkins (18 games)
- Damon Moore (5 games), Eric Allen (5 games), Seth Joyner (5 games), Roynell Young (5 games)

### MOST INTERCEPTIONS, Game

- 2 Damon Moore (1/12/02 vs. Buccaneers) NFC-WC
- 2 Eric Allen (1/3/93 at Saints) NFC-WC
- 2 Herman Edwards (1/3/81 vs. Vikings) NFC-D
- 2 Roynell Young (1/3/81 vs. Vikings) NFC-D

# PLAYOFF RECORDS INDIVIDUAL



#### LONGEST INTERCEPTION RETURN

- 59t Damon Moore (1/12/02 vs. Buccaneers) NFC-WC
- 50t Patrick Robinson (1/21/18 vs. Vikings) NFC-CG
- 44t Asante Samuel (1/4/09 at Vikings) NFC-WC
- 39t Bobby Taylor (1/11/03 vs. Falcons) NFC-D
- 37 Jerry Robinson (12/29/79 at Buccaneers) NFC-D

#### MOST INTERCEPTION RETURN YARDS, Career

- 77 Damon Moore (5 games)
- 75 Brian Dawkins (18 games)
- 69 Asante Samuel (5 games)

#### MOST INTERCEPTION RETURN YARDS, Game

- 59 Damon Moore (1/12/02 vs. Buccaneers) NFC-WC
- 50 Patrick Robinson (1/21/18 vs. Vikings) NFC-CG
- 44 Asante Samuel (1/4/09 at Vikings) NFC-WC
- 39 Bobby Taylor (1/11/03 vs. Falcons) NFC-D

#### SACKS

#### MOST SACKS, Career

- 4.0 Derrick Burgess (6 games)
- 4.0 Hugh Douglas (10 games)
- 4.0 Reggie White (5 games)
- 3.5 Brandon Graham (6 games)

#### MOST SACKS, Game

- 2.0 Darwin Walker (1/13/07 at Saints) NFC-D
- 2.0 Derrick Burgess (1/23/05 vs. Falcons) NFC-C
- 2.0 Hugh Douglas (12/31/00 vs. Buccaneers) NFC-WC

#### KICKOFF RETURNS

#### MOST KICKOFF RETURNS, Career

- 22 Brian Mitchell (7 games)
- 11 Billy Campfield (7 games)

# MOST KICKOFF RETURNS, Game

- 6 Brian Mitchell (1/27/02 at StL Rams) NFC-CG
- 5 7x, last: Brad Smith (1/4/14 vs. Saints) NFC-WC

# MOST YARDS, Career

- 522 Brian Mitchell (7 games)
- 201 Billy Campfield (7 games)

#### MOST YARDS, Game

- 128 Brian Mitchell (1/27/02 at StL Rams) NFC-CG
- 125 3x, last: James Thrash (1/11/04 vs. Packers) NFC-D

#### LONGEST KICKOFF RETURN

- 70 Brian Mitchell (1/19/03 vs. Buccaneers) NFC-CG
- 58 Ted Dean (12/26/60 vs. Packers) NFL-CG

#### **PUNT RETURNS**

#### MOST PUNT RETURNS, Career

- 16 Brian Mitchell (7 games)
- 13 John Sciarra (7 games)

# MOST PUNT RETURNS, Game

- 6 John Sciarra (1/11/81 vs. Cowboys) NFC-CG
- 5 DeSean Jackson (1/4/09 at Vikings) NFC-WC
- 4 7x, last: Reno Mahe (1/11/04 vs. Packers) NFC-D

#### MOST YARDS ON PUNT RETURNS, Career

- 174 DeSean Jackson (6 games)
- 135 Brian Mitchell (7 games)
- 130 John Sciarra (7 games)

#### MOST YARDS ON PUNT RETURNS, Game

- 109 DeSean Jackson (1/4/09 at Vikings) NFC-WC
- 101 Bosh Pritchard (12/21/47 at Steelers) NFL-D
- 69 John Sciarra (1/11/81 vs. Cowboys) NFC-CG

#### LONGEST PUNT RETURN

- 79t Bosh Pritchard (12/21/47 at Steelers) NFL-D
- 62 DeSean Jackson (1/4/09 at Vikings) NFC-WC
- 34 Wally Henry (12/23/79 vs. Bears) NFC-WC

# PLAYOFF RECORDS TEAM



#### **SCORING**

#### MOST POINTS, Game

- 58 vs. Lions (12/30/95) NFC-WC
- 41 vs. Patriots (2/4/18) SB52
- 38 vs. Vikings (1/21/18) NFC-CG
- 36 at Saints (1/3/93) NFC-WC

#### MOST POINTS, BOTH TEAMS, Game

- 95 vs. Lions (12/30/95) NFC-WC; Eagles 58, Lions 37
- 74 vs. Patriots (2/4/18) SB52; Eagles 41, Patriots 33
- at Cardinals (1/18/09) NFC-CG; Eagles 25, Cardinals 32
- 56 at Saints (1/3/93) NFC-WC; Eagles 36, Saints 20

#### FEWEST POINTS, BOTH TEAMS, Game

- 7 vs. Chicago Cardinals (12/19/48) NFL-CG; Eagles 7, Cardinals 0
- 14 at 49ers (12/29/96) NFC-WC; 49ers 14, Eagles 0
- 14 at LA Rams (12/18/49) NFL-CG; Eagles 14, Rams 0

#### LARGEST MARGIN OF VICTORY, Game

- 31 vs. Vikings (1/21/18) NFC-CG; Eagles 38, Vikings 7
- vs. Buccaneers (1/12/02) NFC-WC; Eagles 31, Buccaneers 9
- 21 2x: vs. Lions (12/30/95) NFC-WC; Eagles 58, Lions 37 & at Steelers (12/21/47) NFL-D; Eagles 21, Steelers 0

#### **TOUCHDOWNS**

#### MOST TOUCHDOWNS, Game

- 7 vs. Lions (12/30/95) NFC-WC
- 5 vs. Patriots (2/4/18) SB52
- 5 vs. Vikings (1/21/18) NFC-CG
- 4 3x, last: vs. Bucs (1/12/02) NFC-WC

# MOST TOUCHDOWNS, BOTH TEAMS, Game

- 12 vs. Lions (12/30/95) NFC-WC; Eagles 7, Lions 5
- 9 vs. Patriots (2/4/18) SB52; Eagles 5, Patriots 4
- 7 3x, last: at Cardinals (1/18/09) NFC-C; Cardinals 4, Eagles 3

#### FEWEST TOUCHDOWNS, BOTH TEAMS, Game

- 1 vs. Chicago Cardinals (12/19/48) NFL-CG; Eagles 1, Cardinals 0
- 2 9x, last: vs. Seahawks (1/5/20) NFC-WC; Eagles 0, Seahawks 2

# **FIELD GOALS**

#### MOST FIELD GOALS, Game

- 4 at Vikings (1/4/09) NFC-WC
- 4 at Bears (1/19/02) NFC-D
- 4 at Bears (12/31/88) NFC-D

# MOST FIELD GOALS, BOTH TEAMS, Game

- 6 at Giants (1/11/09) NFC-D
- 6 at Bears (12/31/88) NFC-D; Eagles 4, Bears 2
- 5 vs. Patriots (2/4/18) SB52; Eagles 3, Patriots 2
- 5 vs. Saints (1/4/14) NFC-WC; Eagles 1, Saints 4
- 5 vs. Giants (1/7/07) NFC-WC; Eagles 3, Giants 2
- at Bears (1/19/02) NFC-D; Eagles 4, Bears 1

# MOST FIELD GOALS ATTEMPTED, Game

- 5 at Bears (12/31/88) NFC-D
- 4 at Vikings (1/4/09) NFC-WC
- 4 at Bears (1/19/02) NFC-D
- 4 vs. Lions (12/30/95) NFC-WC

#### MOST FGS ATTEMPTED, BOTH TEAMS, Game

- 9 at Bears (12/31/88) NFC-D; Eagles 5, Bears 4
- 8 at Giants (1/11/09) NFC-D; Eagles 3, Giants 5
- 6 vs. Patriots (2/4/18) SB52; Eagles 3, Patriots 3
- 6 vs. Saints (1/4/14) NFC-WC; Eagles 2, Saints 4
- 6 vs. Falcons (1/11/03) NFC-D; Eagles 3, Falcons 3

#### **TOTAL NET YARDS**

#### MOST YARDS GAINED, Game

- 538 vs. Patriots (2/4/18) SB52
- 456 vs. Vikings (1/21/18) NFC-CG
- 454 at Cardinals (1/18/09) NFC-CG
- 452 vs. Lions (12/30/95) NFC-WC
- 430 at Bears (12/31/88) NFC-D

#### FEWEST YARDS GAINED, Game

- 178 at Cowboys (1/10/93) NFC-D
- 186 at Giants (1/7/01) NFC-D

#### **PASSING**

#### MOST ATTEMPTS. Game

- 55 at Bears (12/31/88) NFC-D
- vs. Patriots (2/6/05) SB39

#### **FEWEST ATTEMPTS. Game**

- 9 at LA Rams (12/18/49) NFL-CG
- 12 vs. Chicago Cardinals (12/19/48) NFL-CG

#### MOST COMPLETIONS, Game

- 30 vs. Patriots (2/6/05) SB39
- 29 vs. Patriots (2/4/18) SB52
- 28 at Cardinals (1/18/09) NFC-CG
- 27 at Bears (12/31/88) NFC-CG
- 27 at Chicago Cardinals (12/28/47) NFL-CG

# FEWEST COMPLETIONS, Game

- vs. Chicago Cardinals (12/19/48) NFL-CG
- 5 at LA Rams (12/18/49) NFL-CG

# MOST YARDS GAINED, Game

- 378 at Bears (12/31/88) NFC-D
- 374 vs. Patriots (2/4/18) SB52
- 357 at Cardinals (1/18/09) NFC-CG

#### FEWEST YARDS GAINED, Game

- 7 vs. Chicago Cardinals (12/19/48) NFL-CG
- 68 at LA Rams (12/18/49) NFL-CG

#### MOST TIMES SACKED, Game

- 8 vs. Packers (1/11/04) NFC-D
- 7 vs. Seahawks (1/5/20) NFC-WC

#### MOST TOUCHDOWNS, Game

- 4 vs. Patriots (2/4/18) SB52
- 3 vs. Vikings (1/21/18) NFC-CG
- at Cardinals (1/18/09) NFC-CG
- 3 vs. Patriots (2/6/05) SB39
- 3 vs. Lions (12/30/95) NFC-WC
- 3 vs. Bears (12/23/79) NFC-WC

# RUSHING

#### MOST ATTEMPTS, Game

- 61 at LA Rams (12/18/49) NFL-CG
- 57 vs. Chicago Cardinals (12/19/48) NFL-CG
- 52 at Steelers (12/21/47) NFL-D

# PLAYOFF RECORDS TEAM



# FEWEST ATTEMPTS, Game

- 13 at Cowboys (1/9/10) NFC-WC
- 14 at Giants (1/7/01) NFC-D
- 16 at Bears (12/31/88) NFC-D
- 16 at Saints (1/13/19) NFC-D

### MOST YARDS GAINED. Game

- 274 at LA Rams (12/18/49) NFL-CG
- 263 vs. Cowboys (1/11/81) NFC-CG
- 225 vs. Chicago Cardinals (12/19/48) NFL-CG

# FEWEST YARDS GAINED, Game

- 42 at Bears (1/6/19) NFC-WC
- 45 vs. Patriots (2/6/05) SB39

# MOST TOUCHDOWNS, Game

- 3 vs. Vikings (1/3/81) NFC-D
- 6x, last: at Saints (1/13/07) NFC-D

### **FIRST DOWNS**

### MOST FIRST DOWNS, Game

- 27 vs. Vikings (1/21/18) NFC-CG
- 25 vs. Patriots (2/4/18) SB52
- 24 vs. Patriots (2/6/05) SB39
- 24 vs. Vikings (1/3/81) NFL-D
- 23 vs. Vikings (1/16/05) NFC-D

### **FEWEST FIRST DOWNS. Game**

- 11 at Giants (1/7/01) NFC-D
- 12 at Cowboys (1/10/93) NFC-D

# MOST FIRST DOWNS, BOTH TEAMS, Game

- 54 vs. Patriots (2/4/18) SB52; Patriots 29, Eagles 25
- 49 vs. Vikings (1/21/18) NFC-CG; Eagles 27, Vikings 22
- 48 vs. Lions (12/30/95) NFC-WC; Lions 26, Eagles 22
- 45 vs. Patriots (2/6/05) SB39; Eagles 24, Patriots 21

# FEWEST FIRST DOWNS, BOTH TEAMS, Game

24 3x, last: at LA Rams (12/18/49) NFL-CG; Eagles 17, Rams 7

### MOST FIRST DOWNS, RUSHING, Game

- 16 vs. Chicago Cardinals (12/19/48) NFL-CG
- 13 vs. Cowboys (1/11/81) NFC-CG

# FEWEST FIRST DOWNS, RUSHING, Game

- 0 at Cowboys (1/9/10) NFC-WC
- 1 at Bears (12/31/88) NFC-D
- 2 3x, last: at Saints (1/13/19) NFC-D

# MOST FIRST DOWNS, PASSING, Game

- 21 at Bears (12/31/88) NFC-D
- 19 vs. Patriots (2/4/18) SB52
- 19 vs. Vikings (1/21/18) NFC-CG
- 18 vs. Patriots (2/6/05) SB39

# FEWEST FIRST DOWNS, PASSING, Game

- 0 vs. Chicgao Cardinals (12/19/48) NFL-CG
- 4 at LA Rams (12/18/49) NFL-CG

### **PENALTIES**

# MOST PENALTIES, Game

- 9 at Cowboys (1/9/10) NFC-WC
- 8 at Giants (1/11/09) NFC-D
- 8 vs. Lions (12/30/95) NFC-WC
- 8 at Buccaneers (12/29/79) NFC-D

# **FEWEST PENALTIES, Game**

- 0 vs. Packers (12/26/60) NFL-CG
- 2 at StL Rams (1/27/02) NFC-CG
- 2 vs. Buccaneers (12/31/00) NFC-WC

### MOST YARDS PENALIZED. Game

- 116 at Cowboys (1/9/10) NFC-WC
- 80 vs. Lions (12/30/95) NFC-WC
- 77 vs. Giants (1/7/07) NFC-WC
- 76 at Cowboys (1/10/93) NFC-D

# FEWEST YARDS PENALIZED, Game

- 0 vs. Packers (12/26/60) NFL-CG
- 5 at StL Rams (1/27/02) NFC-CG

# **INTERCEPTIONS**

### MOST INTERCEPTIONS BY, Game

- 6 vs. Lions (12/30/95) NFC-WC
- 5 vs. Vikings (1/3/81) NFC-D
- 4 vs. Buccaneers (1/12/02) NFC-WC

### **FUMBLES**

### MOST FUMBLES. Game

- 6 vs. LA Rams (12/31/89) NFC-WC
- 5 vs. Giants (12/27/81) NFC-WC

# MOST FUMBLES LOST, Game

- 3 at Cowboys (1/9/10) NFC-WC
- 2 12x, last: vs. Falcons (1/13/18) NFC-D

### MOST FUMBLES COMMITTED BY OPPONENT, Game

- 5 vs. Cowboys (1/11/81) NFC-CG
- 4 vs. Packers (1/9/11) NFC-WC
- 3 5x, last: at Giants (1/7/01) NFC-D

### MOST FUMBLES LOST BY OPPONENT

3 4x, last: at Giants (1/7/01) NFC-D

# **TURNOVERS**

### MOST TURNOVERS, Game

4 (four times) last at Dallas (1/9/10) NFC-WC

### FEWEST TURNOVERS, Game

0 6x, last: vs. Seahawks (1/5/20) NFC-WC

# **PUNTING**

# MOST PUNTS, Game

- 9 vs. LA Rams (12/31/89) NFC-WC
- 9 at Falcons (12/24/78) NFC-WC

# **FEWEST PUNTS, Game**

- 1 vs. Patriots (2/4/18) SB52
- 1 at Cardinals (1/18/09) NFC-CG
- 3 (four times) last vs. Seahawks (1/5/20) NFC-WC

# HIGHEST AVERAGE, PUNTING, Game

- 58.0 at Cardinals (1/18/09) NFC-CG
- 51.2 at Saints (1/3/93) NFC-WC
- 50.6 at Cowboys (1/9/10) NFC-WC
- 48.8 vs. Saints (1/4/14) NFC-WC

# 48.2 at Saints (1/13/19) NFC-D

LOWEST AVERAGE, PUNTING, Game 32.5 at Bears (12/31/88) NFC-D



# NFL STATISTICS

**2020 EAGLES STATISTICS** 

**PLAYER BIOS** 

ROSTER BREAKDOWN

RECORD BOOK

**NFL STATISTICS** 

**OFF THE FIELD** 

WEEK 17 / THROUGH SUNDAY, JANUARY 3, 2021

OFFENSE	K.C.	G.B.	Ind.	Buff.	LA-R	Sea.	T.B.	Wash.
GAMES (Won-Lost)	14-2	13-3	11-5	13-3	10-6	12-4	11-5	7-9
FIRST DOWNS	397	358	364	397	352	356	364	322
Rushing	110 255	114 216	129	119	123 206	111	82	108
Passing Penalty	32	216	201 34	240 38	206	216 29	238 44	184 30
YDS GAINED (tot)	6653	6224	6049	6343	6032	5912	6145	5076
Avg per Game	415.8	389.0	378.1	396.4	377.0	369.5	384.1	317.3
RUSHING (net)	1799 112.4	2118 132.4	1996 124.8	1723 107.7	2018 126.1	1971 123.2	1519 94.9	1611 100.7
Avg per Game Rushes	403	443	459	411	473	411	369	400.7
Yards per Rush	4.5	4.8	4.3	4.2	4.3	4.8	4.1	4.0
PASSING (net)	4854	4106	4053	4620	4014	3941	4626	3465
Avg per Game Passes Att.	303.4 630	256.6 526	253.3 552	288.8 596	250.9 590	246.3 563	289.1 626	216.6 601
Completed	420	372	371	410	390	388	410	389
Pct Completed	66.7	70.7	67.2	68.8	66.4	68.9	65.5	64.7
Yards Gained	5005	4299	4186	4786	4183	4245	4776	3796
Sacked Yards Lost	24 151	21 193	21 133	27 166	25 169	48 304	22 150	50 331
Had intercepted	7	5	11	11	14	13	12	16
Yards Opp Ret	135	73	109	139	125	199	254	181
Opp TDs on Int	0	1	1	0	1	1	2	0
PUNTS Avg Yards	52 45.0	47 44.5	49 45.2	41 50.8	69 44.9	61 49.6	55 45.2	73 48.0
PUNT RETURNS	28	11	31	31	34	22	30	31
Avg Return	5.8	4.8	10.1	11.9	6.9	8.6	5.9	5.7
Returned for TD	1	0	0	1	0	0	0	0
KICKOFF RETURNS Avg Return	25 25.8	33 18.9	43 25.8	36 27.6	25 20.6	28 22.5	25 21.8	31 20.8
Returned for TD	1	0	1	0	0	0	0	0
PENALTIES	105	84	94	102	71	84	84	87
Yards Penalized	919	684	899	941	655	662	715	697
FUMBLES BY Fumbles Lost	19 9	11 6	8 4	18 11	19 11	14 5	12 5	24 11
Opp Fumbles	16	15	19	22	16	18	20	21
Opp Fum Lost	6	7	10	11	8	8	10	7
POSS. TIME (avg)		32:29	31:01	31:45	32:01	29:49	28:54	29:55
TOUCHDOWNS Rushing	57 13	66 16	50 20	60 16	43 19	55 15	59 16	37 18
Passing	40	48	24	40	20	40	42	16
Returns	4	2	6	4	4	0	1	3
EXTRA-PT KICKS 2-PT CONVERSIONS	48/54 3/3	59/63 2/3	43/45 3/5	57/59 0/1	38/42 1/1	49/53 1/2	52/57 0/2	30/32 0/5
FIELD GOALS/FGA	25/27	16/16	32/37	28/34	24/30	24/24	28/31	27/34
POINTS SCORED	473	509	451	501	372	459	492	335
DEFENSE	ĸ.c.	G.B.	Ind.	Buff.	LA-R	Sea.	T.B.	Wash.
POINTS ALLOWED	362	369	362	375	296	371	355	329
OPP FIRST DOWNS	353	332	329	351	280	376	319	289
Rushing Passing	113 202	119 184	94 203	125 199	91 170	97 253	78 215	100 161
Penalty	38	29	32	27	19	26	26	28
OPP YARDS GAINED	5733	5344	5314	5640	4511	6089	5234	4873
Avg per Game	358.3	334.0	332.1	352.5	281.9	380.6	327.1	304.6
OPP RUSHING(net) Avg per Game	1954 122.1	1805 112.8	1448 90.5	1914 119.6	1460 91.3	1529 95.6	1289 80.6	1805 112.8
Rushes	433	397	390	414	388	392	358	428
Yards per Rush	4.5	4.5	3.7	4.6	3.8	3.9	3.6	4.2
OPP PASSING(net) Avg per Game	3779 236.2	3539 221.2	3866 241.6	3726 232.9	3051 190.7	4560 285.0	3945 246.6	3068 191.8
Passes Att.	557	536	562	573	548	674	617	529
Completed	349	346	369	369	347	450	426	330
Pct Completed	62.7	64.6	65.7	64.4	63.3	66.8	69.0	62.4
Sacked Yards Lost	32 189	41 254	40 261	38 220	53 350	46 251	48 366	47 325
INTERCEPTED BY	16	11	15	15	14	14	15	16
Yards Returned	259	98	266	184	266	106	171	136
Returned for TD	2	1	4	2	3	0	1	2
OPP PUNT RETURNS Avg return	15 7.9	17 17.1	23 7.7	16 8.6	23 12.9	28 7.1	23 10.3	36 5.8
OPP KICKOFF RET	23	45	51	30	26	38	14	9
Avg return	23.9	24.2	21.3	17.9	28.3	21.4	33.6	26.1
OPP TOUCHDOWNS Rushing	44 14	42 16	43 16	44 21	33 12	42 18	42 10	37 14
Rusning Passing	14 29	23	24	23	12 17	18 23	29	21
Returns	1	3	3	0	4	1	3	2
Necuriis	_							

WEEK 17 / THROUGH SUNDAY, JANUARY 3, 2021

OFFENSE	Balt.	Tenn.	Chi.	N.O.	Clev.	Pitt.	Cin.	Denv.
GAMES (Won-Lost)	11-5	11-5	8-8	12-4	11-5	12-4	4-11-1	5-11
FIRST DOWNS	327	381	335	367	355	322	318	308
Rushing Passing	166 142	142 203	93 218	147 199	133 195	81 206	92 201	94 176
Penalty	19	36	24	21	27	35	25	38
YDS GAINED (tot)	5810	6343	5302	6023	5913	5354	5116	5369
Avg per Game	363.1	396.4	331.4	376.4	369.6	334.6	319.8	335.6
RUSHING (net) Avg per Game	3071 191.9	2690 168.1	1647 102.9	2265 141.6	2374 148.4	1351 84.4	1668 104.3	1918 119.9
Rushes	555	521	393	494	495	373	411	442
Yards per Rush	5.5	5.2	4.2	4.6	4.8	3.6	4.1	4.3
PASSING (net) Avg per Game	2739 171.2	3653 228.3	3655 228.4	3758 234.9	3539 221.2	4003 250.2	3448 215.5	3451 215.7
Passes Att.	406	485	614	522	501	656	581	556
Completed	257	316	402	370	315	428	372	317
Pct Completed	63.3	65.2	65.5	70.9	62.9	65.2	64.0	57.0
Yards Gained Sacked	2919 32	3826 25	3925 36	3945 29	3701 26	4129 14	3793 48	3673 32
Yards Lost	180	173	270	187	162	126	345	222
Had intercepted	11	7	16	8	8	11	11	23
Yards Opp Ret	58	81	119	96	127	221	23	336
Opp TDs on Int PUNTS	2 53	0 50	0 64	0 62	1 51	1 77	0 71	2 66
Avg Yards	44.7	45.1	45.7	43.1	44.0	45.1	47.2	46.1
PUNT RETURNS	27	23	25	39	24	37	23	20
Avg Return	9.0	9.0	7.6 0	10.2	4.8	9.6 0	10.1	13.4
Returned for TD KICKOFF RETURNS	0 23	0 38	47	0 30	0 36	29	0 31	1 27
Avg Return	26.7	20.2	24.4	25.4	22.1	23.1	24.6	20.6
Returned for TD	1	1	1	0	0	0	1	0
PENALTIES Yards Penalized	104 961	86 783	88 777	98 1005	100 870	81 691	83 675	81 670
FUMBLES BY	25	15	20	27	23	22	20	23
Fumbles Lost	7	5	6	9	8	7	13	9
Opp Fumbles	33	21	16	17	23	18	14	16
Opp Fum Lost POSS. TIME (avg)	12	8 28:28	8 30:12	8 31:43	10 30:54	9 30:49	6 30:50	6 28:59
TOUCHDOWNS	55	62	40	59	50	50	33	35
Rushing	24	26	12	30	21	12	13	13
Passing	27	33	26	28	27	35	19	21
Returns EXTRA-PT KICKS	4 52/53	3 51/53	2 36/37	1 57/58	2 43/48	3 41/45	1 32/33	1 25/30
2-PT CONVERSIONS	2/2	4/7	2/3	0/1	2/2	2/5	0/0	2/5
FIELD GOALS/FGA	26/29	20/28	30/32	23/28	19/24	23/24	27/34	28/35
POINTS SCORED	468	491	372	482	408	416	311	323
DEFENSE	Balt.	Tenn.	Chi.	N.O.	Clev.	Pitt.	Cin.	Denv.
POINTS ALLOWED OPP FIRST DOWNS	303	439	370	337	419	312	424	446
Rushing	347 96	391 113	331 104	320 85	352 116	281 94	343 126	333 106
Passing	213	247	190	185	214	163	192	201
Penalty	38	31	37	50	22	24	25	26
OPP YARDS GAINED Avg per Game	5276 329.8	6372 398.3	5519 344.9	4974 310.9	5735 358.4	4893 305.8	6227 389.2	5887 367.9
OPP RUSHING(net)	1740	1933	1814	1502	1773	1783	2368	2080
Avg per Game	108.8	120.8	113.4	93.9	110.8	111.4	148.0	130.0
Rushes	382	427	438	390	412	414	463	434
Yards per Rush OPP PASSING(net)	4.6 3536	4.5 4439	4.1 3705	3.9 3472	4.3 3962	4.3 3110	5.1 3859	4.8 3807
Avg per Game	221.0	277.4	231.6	217.0	247.6	194.4	241.2	237.9
Passes Att.	596	630	547	557	585	526	541	567
Completed	380	423 67.1	350	333	371 63.4	298 56.7	340	374
Pct Completed Sacked	63.8 39	19	64.0 35	59.8 45	38	56	62.8 17	66.0 42
Yards Lost	272	154	234	287	262	384	83	282
INTERCEPTED BY	10	15	10	18	11	18	11	10
Yards Returned Returned for TD	78 0	189 0	81 0	196 1	214 2	169 3	84 0	130 0
OPP PUNT RETURNS	19	20	25	20	25	32	29	28
Avg return	5.7	8.6	11.8	2.3	9.2	10.0	5.9	8.1
OPP KICKOFF RET	30	37	41	22	38	41	18	21
Avg return OPP TOUCHDOWNS	21.1 37	22.2 55	20.4 41	17.2 39	26.3 50	22.1 36	23.1 47	29.9 47
Rushing	12	18	11	11	16	13	13	22
Passing	22	36	28	28	31	22	32	21
Returns	3	1	2	0	3	1	2	4

WEEK 17 / THROUGH SUNDAY, JANUARY 3, 2021

OFFENSE	Hou.	Jax	L.V.	LA-C	Miami	N.E.	NY-J	Ariz.
GAMES (Won-Lost)	4-12	1-15	8-8	7-9	10-6	7-9	2-14	8-8
FIRST DOWNS	326	310	359	373	345	332	269	381
Rushing	83	80	121	111	100	143	94	136
Passing Penalty	222 21	205 25	206 32	226 36	207 38	157 32	146 29	211 34
YDS GAINED (tot)	6004	5218	6133	6113	5424	5236	4479	6153
Avg per Game	375.3	326.1	383.3	382.1	339.0	327.3	279.9	384.6
RUSHING (net)	1466	1519	1916	1784	1688	2346	1683	2237
Avg per Game	91.6	94.9	119.8	111.5	105.5	146.6	105.2	139.8
Rushes Yards per Rush	344 4.3	337 4.5	457 4.2	466 3.8	428 3.9	502 4.7	406 4.1	479 4.7
PASSING (net)	4538	3699	4217	4329	3736	2890	2796	3916
Avg per Game	283.6	231.2	263.6	270.6	233.5	180.6	174.8	244.8
Passes Att.	546	616	551	627	559	440	499	575
Completed Pct Completed	383 70.1	387 62.8	369 67.0	413 65.9	370 66.2	283 64.3	292 58.5	387 67.3
Yards Gained	4843	3955	4383	4548	3937	3124	3115	4102
Sacked	50	44	28	34	34	37	43	29
Yards Lost	305	256	166	219	201	234	319	186
Had intercepted		16	10	10	13	14	14	13
Yards Opp Ret Opp TDs on Int	106 0	144 0	266 2	146 0	115 1	256 2	121 3	229 2
PUNTS	55	65	44	60	68	55	82	58
Avg Yards	46.0	46.9	44.1	44.5	44.7	48.7	43.9	44.8
PUNT RETURNS	20	18	23	18	32	23	10	25
Avg Return	7.9	11.4	11.5	5.6	11.1	15.5	8.6	5.4
Returned for TD KICKOFF RETURNS	0 36	1 30	0 22	0 42	1 12	1 31	0 41	0 24
Avg Return	20.1	20.5	19.0	22.0	17.9	23.1	19.8	21.9
Returned for TD	0	0	0	0	0	0	0	0
PENALTIES	80	107	98	85	74	62	101	113
Yards Penalized FUMBLES BY	619 21	1071 16	856 24	710 16	635 17	534 19	952 8	868 22
Fumbles Lost	11	9	16	6	7	5	5	8
Opp Fumbles	11	17	10	15	20	11	22	19
Opp Fum Lost	6	5	5	7	11	4	9	10
POSS. TIME (avg)		27:37	30:48	31:14	31:17	28:58	27:54	28:46
TOUCHDOWNS Rushing	44 10	37 9	48 20	45 12	42 15	36 20	26 9	49 22
Passing	33	25	28	31	24	12	16	27
Returns	1	3	0	2	3	4	1	0
EXTRA-PT KICKS	37/40	24/28	45/47	36/39	36/36	30/33	20/24	45/46
2-PT CONVERSIONS FIELD GOALS/FGA	1/4 27/31	3/9 18/25	1/1 33/35	2/5 24/33	4/6 36/39	1/3 26/28	1/2 21/28	0/3 23/30
POINTS SCORED	384	306	434	384	404	326	243	410
DEFENCE	***	T	7 17		M::	N 15	NN/ T	3
DEFENSE POINTS ALLOWED	<b>Hou.</b> 464	<b>Jax</b> 492	L.V. 478	<b>LA-C</b> 426	<b>Miami</b> 338	<b>N.E.</b> 353	<b>NY-J</b> 457	<b>Ariz.</b> 367
OPP FIRST DOWNS	390	394	381	324	336	339	381	363
Rushing	145	140	114	112	113	131	100	118
Passing	222	210	223	186	193	187	235	207
Penalty OPP YARDS GAINED	23				2.0	0.1		
Avg per Game	6669	44 6693	44	26 5495	30 5006	21 5660	46 6201	38 5631
OPP RUSHING(net)	6668 416.8	6683	6225 389.1	5495	5886	5660	6201	5631
	6668 416.8 2564		6225					
Avg per Game	416.8 2564 160.3	6683 417.7 2452 153.3	6225 389.1 2013 125.8	5495 343.4 1917 119.8	5886 367.9 1862 116.4	5660 353.8 2103 131.4	6201 387.6 1792 112.0	5631 351.9 2008 125.5
Rushes	416.8 2564 160.3 493	6683 417.7 2452 153.3 517	6225 389.1 2013 125.8 438	5495 343.4 1917 119.8 427	5886 367.9 1862 116.4 412	5660 353.8 2103 131.4 464	6201 387.6 1792 112.0 445	5631 351.9 2008 125.5 436
Rushes Yards per Rush	416.8 2564 160.3 493 5.2	6683 417.7 2452 153.3 517 4.7	6225 389.1 2013 125.8 438 4.6	5495 343.4 1917 119.8 427 4.5	5886 367.9 1862 116.4 412 4.5	5660 353.8 2103 131.4 464 4.5	6201 387.6 1792 112.0 445 4.0	5631 351.9 2008 125.5 436 4.6
Rushes	416.8 2564 160.3 493	6683 417.7 2452 153.3 517	6225 389.1 2013 125.8 438	5495 343.4 1917 119.8 427	5886 367.9 1862 116.4 412	5660 353.8 2103 131.4 464	6201 387.6 1792 112.0 445	5631 351.9 2008 125.5 436
Rushes Yards per Rush OPP PASSING(net)	416.8 2564 160.3 493 5.2 4104	6683 417.7 2452 153.3 517 4.7 4231 264.4 533	6225 389.1 2013 125.8 438 4.6 4212 263.3 580	5495 343.4 1917 119.8 427 4.5 3578	5886 367.9 1862 116.4 412 4.5 4024 251.5 545	5660 353.8 2103 131.4 464 4.5 3557 222.3 494	6201 387.6 1792 112.0 445 4.0	5631 351.9 2008 125.5 436 4.6 3623
Rushes Yards per Rush OPP PASSING(net) Avg per Game Passes Att. Completed	416.8 2564 160.3 493 5.2 4104 256.5 541 377	6683 417.7 2452 153.3 517 4.7 4231 264.4 533 370	6225 389.1 2013 125.8 438 4.6 4212 263.3 580 370	5495 343.4 1917 119.8 427 4.5 3578 223.6 543 340	5886 367.9 1862 116.4 412 4.5 4024 251.5 545 343	5660 353.8 2103 131.4 464 4.5 3557 222.3 494 333	6201 387.6 1792 112.0 445 4.0 4409 275.6 605 418	5631 351.9 2008 125.5 436 4.6 3623 226.4 570 365
Rushes Yards per Rush OPP PASSING(net) Avg per Game Passes Att. Completed Pct Completed	416.8 2564 160.3 493 5.2 4104 256.5 541 377 69.7	6683 417.7 2452 153.3 517 4.7 4231 264.4 533 370 69.4	6225 389.1 2013 125.8 438 4.6 4212 263.3 580 370 63.8	5495 343.4 1917 119.8 427 4.5 3578 223.6 543 340 62.6	5886 367.9 1862 116.4 412 4.5 4024 251.5 545 343 62.9	5660 353.8 2103 131.4 464 4.5 3557 222.3 494 333 67.4	6201 387.6 1792 112.0 445 4.0 4409 275.6 605 418 69.1	5631 351.9 2008 125.5 436 4.6 3623 226.4 570 365 64.0
Rushes Yards per Rush OPP PASSING(net) Avg per Game Passes Att. Completed Pct Completed Sacked	416.8 2564 160.3 493 5.2 4104 256.5 541 377	6683 417.7 2452 153.3 517 4.7 4231 264.4 533 370 69.4 18	6225 389.1 2013 125.8 438 4.6 4212 263.3 580 370 63.8 21	5495 343.4 1917 119.8 427 4.5 3578 223.6 543 340 62.6 27	5886 367.9 1862 116.4 412 4.5 4024 251.5 545 343 62.9 41	5660 353.8 2103 131.4 464 4.5 3557 222.3 494 333 67.4 24	6201 387.6 1792 112.0 445 4.0 4409 275.6 605 418 69.1 31	5631 351.9 2008 125.5 436 4.6 3623 226.4 570 365 64.0 48
Rushes Yards per Rush OPP PASSING(net) Avg per Game Passes Att. Completed Pct Completed	416.8 2564 160.3 493 5.2 4104 256.5 541 377 69.7 34	6683 417.7 2452 153.3 517 4.7 4231 264.4 533 370 69.4	6225 389.1 2013 125.8 438 4.6 4212 263.3 580 370 63.8	5495 343.4 1917 119.8 427 4.5 3578 223.6 543 340 62.6	5886 367.9 1862 116.4 412 4.5 4024 251.5 545 343 62.9	5660 353.8 2103 131.4 464 4.5 3557 222.3 494 333 67.4	6201 387.6 1792 112.0 445 4.0 4409 275.6 605 418 69.1	5631 351.9 2008 125.5 436 4.6 3623 226.4 570 365 64.0
Rushes Yards per Rush OPP PASSING(net) Avg per Game Passes Att. Completed Pct Completed Sacked Yards Lost INTERCEPTED BY Yards Returned	416.8 2564 160.3 493 5.2 4104 256.5 541 377 69.7 34 221 3	6683 417.7 2452 153.3 517 4.7 4231 264.4 533 370 69.4 18 91 12 200	6225 389.1 2013 125.8 438 4.6 4212 263.3 580 370 63.8 21 129 10 156	5495 343.4 1917 119.8 427 4.5 3578 223.6 543 340 62.6 27 137 12 217	5886 367.9 1862 116.4 412 4.5 4024 251.5 545 343 62.9 41 349 18 146	5660 353.8 2103 131.4 464 4.5 3557 222.3 494 333 67.4 24 165 18 162	6201 387.6 1792 112.0 445 4.0 4409 275.6 605 418 69.1 31 186 10 134	5631 351.9 2008 125.5 436 4.6 3623 226.4 570 365 64.0 48 326 11 129
Rushes Yards per Rush OPP PASSING(net) Avg per Game Passes Att. Completed Pct Completed Sacked Yards Lost INTERCEPTED BY Yards Returned Returned for TD	416.8 2564 160.3 493 5.2 4104 256.5 541 377 69.7 34 221 3	6683 417.7 2452 153.3 517 4.7 4231 264.4 533 370 69.4 18 91 12 200 1	6225 389.1 2013 125.8 438 4.6 4212 263.3 580 370 63.8 21 129 10 156 0	5495 343.4 1917 119.8 427 4.5 3578 223.6 543 340 62.6 27 137 12 217 2	5886 367.9 1862 116.4 412 4.5 4024 251.5 545 343 62.9 41 349 18 146 0	5660 353.8 2103 131.4 464 4.5 3557 222.3 494 333 67.4 24 165 18 162	6201 387.6 1792 112.0 445 4.0 4409 275.6 605 418 69.1 31 186 10 134 1	5631 351.9 2008 125.5 436 4.6 3623 226.4 570 365 64.0 48 326 11 129 0
Rushes Yards per Rush OPP PASSING(net) Avg per Game Passes Att. Completed Pct Completed Sacked Yards Lost INTERCEPTED BY Yards Returned	416.8 2564 160.3 493 5.2 4104 256.5 541 377 69.7 34 221 3	6683 417.7 2452 153.3 517 4.7 4231 264.4 533 370 69.4 18 91 12 200	6225 389.1 2013 125.8 438 4.6 4212 263.3 580 370 63.8 21 129 10 156	5495 343.4 1917 119.8 427 4.5 3578 223.6 543 340 62.6 27 137 12 217	5886 367.9 1862 116.4 412 4.5 4024 251.5 545 343 62.9 41 349 18 146	5660 353.8 2103 131.4 464 4.5 3557 222.3 494 333 67.4 24 165 18 162 1	6201 387.6 1792 112.0 445 4.0 4409 275.6 605 418 69.1 31 186 10 134	5631 351.9 2008 125.5 436 4.6 3623 226.4 570 365 64.0 48 326 11 129
Rushes Yards per Rush OPP PASSING(net) Avg per Game Passes Att. Completed Pct Completed Sacked Yards Lost INTERCEPTED BY Yards Returned Returned for TD OPP PUNT RETURNS	416.8 2564 160.3 493 5.2 4104 256.5 541 377 69.7 34 221 3 19 1	6683 417.7 2452 153.3 517 4.7 4231 264.4 533 370 69.4 18 91 12 200 1 26	6225 389.1 2013 125.8 438 4.6 4212 263.3 580 370 63.8 21 129 10 156 0 14	5495 343.4 1917 119.8 427 4.5 3578 223.6 543 340 62.6 27 137 12 217 2	5886 367.9 1862 116.4 412 4.5 4024 251.5 545 343 62.9 41 349 18 146 0 24	5660 353.8 2103 131.4 464 4.5 3557 222.3 494 333 67.4 24 165 18 162	6201 387.6 1792 112.0 445 4.0 4409 275.6 605 418 69.1 31 186 10 134 1 38	5631 351.9 2008 125.5 436 4.6 3623 226.4 570 365 64.0 48 326 11 129 0 22
Rushes Yards per Rush OPP PASSING(net) Avg per Game Passes Att. Completed Pct Completed Sacked Yards Lost INTERCEPTED BY Yards Returned Returned for TD OPP PUNT RETURNS Avg return OPP KICKOFF RET Avg return	416.8 2564 160.3 493 5.2 4104 256.5 541 377 69.7 34 221 3 19 1 19 6.7 34 20.7	6683 417.7 2452 153.3 517 4.7 4231 264.4 533 370 69.4 18 91 12 200 1 26 7.5 25 18.8	6225 389.1 2013 125.8 438 4.6 4212 263.3 580 370 63.8 21 129 10 156 0 14 9.5 32 23.4	5495 343.4 1917 119.8 427 4.5 3578 223.6 543 340 62.6 27 137 12 217 2 37 15.2 34 26.9	5886 367.9 1862 116.4 412 4.5 4024 251.5 545 343 62.9 41 349 18 146 0 24 12.4 24 15.7	5660 353.8 2103 131.4 464 4.5 3557 222.3 494 333 67.4 24 165 18 162 1 12 5.9 32 21.3	6201 387.6 1792 112.0 445 4.0 4409 275.6 605 418 69.1 31 186 10 134 1 38 11.7 27 24.8	5631 351.9 2008 125.5 436 4.6 3623 226.4 570 365 64.0 48 326 11 129 0 22 9.1 46 19.5
Rushes Yards per Rush OPP PASSING(net) Avg per Game Passes Att. Completed Pct Completed Sacked Yards Lost INTERCEPTED BY Yards Returned Returned for TD OPP PUNT RETURNS Avg return OPP KICKOFF RET Avg return OPP TOUCHDOWNS	416.8 2564 160.3 493 5.2 4104 256.5 541 377 69.7 34 221 3 19 1 19 6.7 34 20.7 55	6683 417.7 2452 153.3 517 4.7 4231 264.4 533 370 69.4 18 91 12 200 1 26 7.5 25 18.8 57	6225 389.1 2013 125.8 438 4.6 4212 263.3 580 370 63.8 21 129 10 156 0 14 9.5 32 23.4 55	5495 343.4 1917 119.8 427 4.5 3578 223.6 543 340 62.6 27 137 12 217 2 37 15.2 34 26.9 49	5886 367.9 1862 116.4 412 4.5 4024 251.5 545 343 62.9 41 349 18 146 0 24 12.4 24 15.7 41	5660 353.8 2103 131.4 464 4.5 3557 222.3 494 333 67.4 24 165 18 162 1 12 5.9 32 21.3 41	6201 387.6 1792 112.0 445 4.0 4409 275.6 605 418 69.1 31 186 10 134 1 27 24.8 53	5631 351.9 2008 125.5 436 4.6 3623 226.4 570 365 64.0 48 326 11 129 0 22 9.1 46 19.5 42
Rushes Yards per Rush OPP PASSING(net) Avg per Game Passes Att. Completed Pct Completed Sacked Yards Lost INTERCEPTED BY Yards Returned Returned for TD OPP PUNT RETURNS Avg return OPP KICKOFF RET Avg return OPP TOUCHDOWNS Rushing	416.8 2564 160.3 493 5.2 4104 256.5 541 377 69.7 34 221 3 19 6.7 34 20.7 55 24	6683 417.7 2452 153.3 517 4.7 4231 264.4 533 370 69.4 18 91 12 200 1 26 7.5 18.8 57 23	6225 389.1 2013 125.8 438 4.6 4212 263.3 580 370 63.8 21 129 10 156 0 14 9.5 32 23.4 55 24	5495 343.4 1917 119.8 427 4.5 3578 223.6 543 340 62.6 27 137 12 217 2 37 15.2 34 26.9 49 17	5886 367.9 1862 116.4 412 4.5 4024 251.5 545 343 62.9 41 349 18 146 0 24 12.4 25.7 41 17	5660 353.8 2103 131.4 464 4.5 3557 222.3 494 333 67.4 24 165 18 162 1 12 5.9 32 21.3 41 17	6201 387.6 1792 112.0 445 4.0 4409 275.6 605 418 69.1 31 186 10 134 1 38 11.7 24.8 53 16	5631 351.9 2008 125.5 436 4.6 3623 226.4 570 365 64.0 48 326 11 129 0 22 9.1 46 19.5 42 13
Rushes Yards per Rush OPP PASSING(net) Avg per Game Passes Att. Completed Pct Completed Sacked Yards Lost INTERCEPTED BY Yards Returned Returned for TD OPP PUNT RETURNS Avg return OPP KICKOFF RET Avg return OPP TOUCHDOWNS	416.8 2564 160.3 493 5.2 4104 256.5 541 377 69.7 34 221 3 19 1 19 6.7 34 20.7 55	6683 417.7 2452 153.3 517 4.7 4231 264.4 533 370 69.4 18 91 12 200 1 26 7.5 25 18.8 57	6225 389.1 2013 125.8 438 4.6 4212 263.3 580 370 63.8 21 129 10 156 0 14 9.5 32 23.4 55	5495 343.4 1917 119.8 427 4.5 3578 223.6 543 340 62.6 27 137 12 217 2 37 15.2 34 26.9 49	5886 367.9 1862 116.4 412 4.5 4024 251.5 545 343 62.9 41 349 18 146 0 24 12.4 24 15.7 41	5660 353.8 2103 131.4 464 4.5 3557 222.3 494 333 67.4 24 165 18 162 1 12 5.9 32 21.3 41	6201 387.6 1792 112.0 445 4.0 4409 275.6 605 418 69.1 31 186 10 134 1 27 24.8 53	5631 351.9 2008 125.5 436 4.6 3623 226.4 570 365 64.0 48 326 11 129 0 22 9.1 46 19.5 42

WEEK 17 / THROUGH SUNDAY, JANUARY 3, 2021

OFFENSE	Atl.	Car.	Dal.	Det.	Minn.	NY-G	Phil.	S.F.
GAMES (Won-Lost)	4-12	5-11	6-10	5-11	7-9	6-10	4-11-1	6-10
FIRST DOWNS	366	335	371	350	383	297	336	350
Rushing	86	110	115	93	139	91	114	101
Passing	243	192	231	220	212	178	177	217
Penalty YDS GAINED (tot)	37 5895	33 5592	25 5949	37 5603	32 6292	28 4794	45 5354	32 5922
Avg per Game	368.4	349.5	371.8	350.2	393.3	299.6	334.6	370.1
RUSHING (net)	1532	1704	1788	1499	2283	1768	2027	1889
Avg per Game	95.8	106.5	111.8	93.7	142.7	110.5	126.7	118.1
Rushes	409	407	430	367	468	399	403	437
Yards per Rush PASSING (net)	3.7 4363	4.2 3888	4.2 4161	4.1 4104	4.9 4009	4.4 3026	5.0 3327	4.3
Avg per Game	272.7	243.0	260.1	256.5	250.6	189.1	207.9	252.1
Passes Att.	628	550	639	582	516	517	598	570
Completed	408	373	413	374	349	321	334	371
Pct Completed	65.0	67.8	64.6	64.3		62.1	55.9	65.1
Yards Gained Sacked	4620 41	4129 36	4510 44	4397 42	4265 39	3336 50	3728 65	4320 39
Yards Lost	257	241	349	293	256	310	401	287
Had intercepted	11	16	13	13	13	11	2.0	17
Yards Opp Ret	40	116	97	96	177	52	132	293
Opp TDs on Int	0	0	2	3	1	0	1	2
PUNTS Avg Yards	56 42.5	45 46.3	50 45.0	59 49.1	56 43.5	66 44.1	74 45.9	67 46.2
PUNT RETURNS	17	20	29	17	16	20	26	25
Avg Return	8.9	5.9	9.1	12.8	4.3	11.4	8.8	9.0
Returned for TD	0	0	0	1	0	0	1	0
KICKOFF RETURNS	20	29	37	34	33	36	31	27
Avg Return	20.5	25.3	26.1	24.9	21.9	21.9	20.9	19.3
Returned for TD PENALTIES	0 83	0 95	1 96	0 95	0 82	0 81	0 107	0 85
Yards Penalized	736	752	849	860	650	634	853	731
FUMBLES BY	16	13	19	13	22	20	31	20
Fumbles Lost	7	5	13	8	10	11	9	14
Opp Fumbles	21	22	21	17	17	26	21	22
Opp Fum Lost POSS. TIME (avg)	9 30·42	15 30:59	13 28:22	5 27 <b>:</b> 54	7 29:47	11 28:42	11 28:58	8 31:23
TOUCHDOWNS	41	38	42	45	55	27	42	45
Rushing	13	19	14	17	20	13	16	19
Passing	27	16	25	27	35	12	22	25
Returns	1	3	3	1 38/41	0	2 21/23	4	1 38/40
EXTRA-PT KICKS 2-PT CONVERSIONS	34/38 1/3	33/36 1/2	33/36 4/6	2/4	37/43 8/12	21/23	24/26 7/16	1/4
FIELD GOALS/FGA	38/40	29/36	34/41	21/28	15/22	31/32	14/19	22/26
POINTS SCORED	396	350	395	377	430	280	334	376
DEFENSE	Atl.	Car.	Dal.	Det.	Minn.	NY-G	Phil.	S.F.
POINTS ALLOWED	414	402	473	519	475	357	418	390
OPP FIRST DOWNS	367	360	359	415	366	353	340	311
Rushing	97	114	142	127	136	115	98	102
Passing Penalty	239 31	211 35	180 37	253 35	208 22	215 23	209 33	176 33
OPP YARDS GAINED	6374	5761	6183	6716	6292	5589	5810	5030
Avg per Game	398.4	360.1	386.4	419.8	393.3	349.3	363.1	314.4
OPP RUSHING(net)	1677	1936	2541	2158	2151	1782	2012	1703
Avg per Game	104.8	121.0	158.8	134.9	134.4	111.4	125.8	106.4
Rushes Yards per Rush	380 4.4	408 4.7	510 5.0	487 4.4	472 4.6	432 4.1	481 4.2	430
OPP PASSING(net)	4697	3825	3642	4558	4141	3807	3798	3327
Avg per Game	293.6		227.6	284.9	258.8	237.9	237.4	207.9
Passes Att.	625	585	513	557	541	574	530	537
Completed	425	398	328	383	358	388	364	341
Pct Completed Sacked	68.0 29	68.0 29	63.9 31	68.8 24	66.2 23	67.6 40	68.7 49	63.5 30
Yards Lost	221	199	178	195	126	322	324	199
INTERCEPTED BY	12	7	10	7	15	11	8	12
Yards Returned	204	110	103	65	65	101	101	123
Returned for TD	1	0	0	0	0	1	1	1
OPP PUNT RETURNS Avg return	26 5.5	18 10.2	15 8.8	21 5.5	33 9.7	25 9.3	43 6.4	23 8.0
OPP KICKOFF RET	43	7	29	49	27	41	26	32
Avg return	23.5		20.9	21.4	24.8	22.2	22.3	24.8
OPP TOUCHDOWNS	49	46	57	68	53	38	48	42
Rushing	15	17	20	27	19	14	20	12
Passing Returns	34 0	28 1	34 3	38 3	30 4	22 2	27 1	25 5
I/CCULIIO	J	Τ.	J	J	7	4	Τ.	J

WEEK 17 / THROUGH	SUNDAI, C
	/-
OFFENSE	NFL/Avg
GAMES (Won-Lost)	
FIRST DOWNS	347.1
Rushing	111.3
Passing	204.6
-	
Penalty	31.2
YDS GAINED (tot)	5744.5
Avg per Game	359.0
RUSHING (net)	1902.1
Avg per Game	118.9
Rushes	431.0
Yards per Rush	4.4
PASSING (net)	3842.4
Avg per Game	240.2
Passes Att.	563.1
Completed	367.4
Pct Completed	65.2
Yards Gained	4078.1
Sacked	35.5
Yards Lost	235.7
Had intercepted	12.3
Yards Opp Ret	145.7
Opp TDs on Int	1.0
PUNTS	59.4
Avg Yards	45.6
Avg Yards PUNT RETURNS	24.2
Avg Return	8.8
Avg Return	
Returned for TD	0.3
KICKOFF RETURNS	31.0
Avg Return	22.5
Returned for TD	0.2
PENALTIES	89.9
Yards Penalized	778.6
FUMBLES BY	18.7
Fumbles Lost	8.4
Opp Fumbles	18.7
Opp Fum Lost	8.4
POSS. TIME (avg)	30:00
_	
TOUCHDOWNS	46.0
Rushing	16.6
Passing	27.2
Returns	2.2
EXTRA POINTS(tot)	
	48%
Kicks Made/2Pt	
FIELD GOALS/FGA	25/30
POINTS SCORED	396.6
DEFENSE	NFL/Avg
POINTS ALLOWED	396.6
OPP FIRST DOWNS	347.1
Rushing	111.3
Passing	204.6
Penalty	31.2
OPP YARDS GAINED	5744.5
Avg per Game	359.0
OPP RUSHING(net)	1902.1
Avg per Game	118.9
Rushes	431.0
Yards per Rush	4.4
OPP PASSING(net)	3842.4
	240.2
Avg per Game	
Passes Att.	563.1
Completed	367.4
Pct Completed	65.2
Sacked	35.5
	235.7
Yards Lost	
INTERCEPTED BY	12.3
Yards Returned	145.7
Returned for TD	1.0
OPP PUNT RETURNS	24.2
Avg return	8.8
	31.0
OPP KICKOFF RET	
Avg return	22.5
OPP TOUCHDOWNS	46.0
Rushing	16.6
Passing	27.2
Returns	2.2

WEEK 17 / THROUGH SUNDAY, JANUARY 3, 2021

TEAM RANKINGS

American	American Football				
Offe	De:	fense			
Total I	Ruch	Dace	Total	Duch	

	Total	Rush	Pass	Total	Rush	Pass
Balt.	9	*1	16	2	2	2
Buff.	2T	10	2	5	7	5
Cin.	15	13	13	13	14	8
Cleve.	. 8	3	11	8	3	10
Denver	11	6	12	10	12	7
Hou.	7	15	3	15	16	12
Ind.	6	5	6	3	1	9
Jax	14	14	9	16	15	14
K.C.	*1	8	*1	7	10	6
L.V.	4	7	5	12	11	13
L.A0	5	9	4	4	8	4
Miami	10	11	8	9	6	11
N.E.	13	4	14	6	13	3
Jets	16	12	15	11	5	15
Pitt.	12	16	7	1	4	1
Tenn.	2T	2	10	14	9	16

National Football Conference

	Off	fense		Defense				
	Total	Rush	Pass	Total	Rush	Pass		
Ariz.	3	3	10	9	12	6		
Atl.	10	14	2	15	5	16		
Car.	12	11	11	10	11	11		
Chi.	14	12	13	7	10	8		
Dallas	7	9	3	13	16	7		
Det.	11	16	5	16	15	14		
G.B.	2	4	4	6	8T	5		
Rams	5	6	7	*1	2	*1		
Minn.	1	1	8	14	14	13		
N.O.	6	2	12	3	3	4		
Giants	16	10	16	8	7	10		
Phil.	13	5	15	11	13	9		
S.F.	8	8	6	4	6	3		
Sea.	9	7	9	12	4	15		
T.B.	4	15	1	5	*1	12		
Wash.	15	13	14	2	8T	2		

National Football League
Offense Defense

	Total	Rush	Pass	Total	Rush	Pass
Ariz.	6	7	17	13	22	10
Atl.	18	27	5	29	6	32
Balt.	19	*1	32	7	8	6
Buff.	2T	20	3	14	17	13
Car.	21	21	18	18	20	18
Chi.	26	25	22	11	15	12
Cin.	29	24	27	26	29	19
Cleve.	16	3	24	17	9	22
Dallas	14	17	8	23	31	11
Denver	23	13	26	21	25	16T
Det.	20	30	10	32	28	30
G.B.	5	8	9	9	13T	7
Hou.	13	31	4	30	32	24
Ind.	10	11	11	8	2	20
Jax	28	28T	21	31	30	27
K.C.	*1	16	*1	16	21	14
L.V.	8	14	7	25	24	26
L.AC	9	18	6	10	18	9
Rams	11	10	13	*1	3	*1
Miami	22	22	20	20	16	23
Minn.	4	5	14	27	27	25
N.E.	27	4	30	15	26	8
N.O.	12	6	19	4	4	5
Giants	31	19	29	12	10	16T
Jets	32	23	31	24	12	28
Phil.	24T	9	28	19	23	15
Pitt.	24T	32	15	3	11	3
S.F.	15	15	12	5	7	4
Sea.	17	12	16	22	5	31
T.B.	7	28T	2	6	*1	21
Tenn.	2T	2	23	28	19	29
Wash.	30	26	25	2	13T	2

T = Tied for position

<sup>\* =</sup> League Leader

### NFL / TEAM/OFFENSE RANK

(D) (E) (F) (G) (H) (I) (J) (K) (L) (M) (N) (O) (P) (Q) Tm (A) (B) (C) BAL 19 10 32 21 24 24 8 16 BUF 2t 6 1t 1t 4 CIN 29 30 2.8 4 10 22t CLE 16 11 2.8 2.8 2.4 DEN 23 20t 2.5 18t 21 2.7 HOU 13 1.3 18t. 13 IND 10 10t 22 11 11 24 28t 11 29 18 JAC 28 KC 1t 18t 26 8 14 LV LAC 9 20 18 6 15 18t 29 MIA 22 23 22 1t 8 NE 27 3.0 NYJ 32 32 23 31 31 29 32 32 29 19 26t PIT 24t 26 32 15 24 26t 14 23 12 TEN 2t 4 4t 6 14 4t 21 ART 2.1 2.1 2.5 ATL 18 19 27 5 17 2.5 CAR 21 21t 25 2.7 2.5 21t 31 CHI 26 2.6 2.4 22t. DAL 14 22 17 7 19 DET 20 16 30 10 14 22 17t 15 26t GB 1t LAR 11 18 10 22t 20t MIN 4 3 16 NO 12 NYG 31 29 19 31 31 32 20 28 27 18 PHI 24t 28 12 13 2.9 19 17t 24 28 15 SF 15 15 15 2.1 15t 20 SEA 17 1t TB 7 7 28t 25 2. 8 13 2 10t 11 15t 24 19 15 WAS 30 31 26 28 25 30 25 26 26t 23 13 27 21 4 25 22t

# Team/Offense Rank

- (A) Total Yards per Game
- (B) Yards per Play
- (C) Rushing Yards per Game
- (D) Rushing Yards per Attempt
- (E) Passing Net Yards per Game
- (F) Passing Net Yards per Play
- (G) Passing, Percent Had Intercepted
- (H) Sacks per Pass Play
- (I) First Downs per Game
- (J) Third Down Efficiency
- (K) Fourth Down Efficiency
- (L) Punt Return Average
- (M) Kickoff Return Average
- (N) Gross Punting Average
- (O) Net Punting Average
- (P) Points per Game
- (Q) Field Goal Percentage

### NFL / OPPONENT/DEFENSE RANK

Tm (A) (B) (C) (D) (E) (F) (G) (H) (I) (J) (K) (L) (M) (N) (O) (P) (Q) (R) (S) 15 16 4 10 BAL 4 27 BUF 14 15 17 CIN 26 2.8 2.0 2.4 2.1 2.2 2.8 CLE 17 22 16 16 18 2.0 2.1 DEN 21 16t 13 2.6 HOU 30 24 28 20 19 5t 12 10t 10 IND 8 31 30 27+ 11 JAC 31 27 31 KC 19t 25t 13 10t LV 25 26 24 26 27 27t 30 32 22 20 15 LAC 10 16 18 9 14 27t 31 MIA 20 10 29 22 26 11 19 8 19 NE 15 NYJ 24 21 12 22 27t 24 4 27 24t 2 26 11t 32 PTT 3 3 11 1 24 15 16 2.0 14t 7 TEN 28 27t 19 14t 13 ART 13 8 22 1.0 2.0 2.3 ATL 29 29 32 29 2.6 7t 2 21 17 20 18 CAR 18 19 20 21 25 20 28 11t. 15 CHI 11 2.0 DAL 23 23 31 19 21 11 18 9 14 23t 25 DET 32 32 28 1.5 30 32 22t 3 5 30 GB 13t 21 10t 19 23t 3 3 5t 30 30 31 17t 10 LAR 1 10t 30 23 27 27 MIN 27 3.0 24t 18 28 28 22 NO 17t NYG 12 9 10 16t 11 22t 21 23t 24 19t 25 PHI 19 13 23 10 3 14 16 27 25t. 14 27 17 SF 2.1 2.6 SEA 22 7t 10 11t тв 6 14 15 26 32 2.2 8 11 WAS 2 2 13t 11 2. 2. 5 27 23 30 4 23t 14

# Opponent/Defense Rank

- (A) Total Yards per Game
- (B) Yards per Play
- (C) Rushing Yards per Game
- (D) Rushing Yards per Attempt
- (E) Passing Net Yards per Game
- (F) Passing Net Yards per Play
- (G) Passing, Percent Had Intercepted
- (H) Sacks per Pass Play
- (I) First Downs per Game
- (J) Third Down Efficiency
- (K) Fourth Down Efficiency
- (L) Punt Return Average
- (M) Kickoff Return Average
- (N) Gross Punting Average
- (O) Net Punting Average
- (P) Points per Game
- (Q) Field Goal Percentage
- Combined Offense/Defense Rank
- (R) Points per Game Differential
- (S) Net Yards per Game Differential

# NFL / TOTAL OFFENSE

_ ,	_		_ ,,			_ , , ,	
	Team		_	Passing		Rushing	
1)	Kansas City	6653	1799	4854	415.8	112.4	303.4
2t)	Buffalo	6343	1723	4620	396.4	107.7	288.8
2t)	Tennessee	6343	2690	3653	396.4	168.1	228.3
4)	Minnesota	6292	2283	4009	393.3	142.7	250.6
5)	Green Bay	6224	2118	4106	389.0	132.4	256.6
6)	Arizona	6153	2237	3916	384.6	139.8	244.8
7)	Tampa Bay	6145	1519	4626	384.1	94.9	289.1
8)	Las Vegas	6133	1916	4217	383.3	119.8	263.6
9)	L.A. Chargers	6113	1784	4329	382.1	111.5	270.6
10)	Indianapolis	6049	1996	4053	378.1	124.8	253.3
11)	L.A. Rams	6032	2018	4014	377.0	126.1	250.9
12)	New Orleans	6023	2265	3758	376.4	141.6	234.9
13)	Houston	6004	1466	4538	375.3	91.6	283.6
14)	Dallas	5949	1788	4161	371.8	111.8	260.1
15)	San Francisco	5922	1889	4033	370.1	118.1	252.1
16)	Cleveland	5913	2374	3539	369.6	148.4	221.2
17)	Seattle	5912	1971	3941	369.5	123.2	246.3
18)	Atlanta	5895	1532	4363	368.4	95.8	272.7
19)	Baltimore	5810	3071	2739	363.1	191.9	171.2
20)	Detroit	5603	1499	4104	350.2	93.7	256.5
21)	Carolina	5592	1704	3888	349.5	106.5	243.0
22)	Miami	5424	1688	3736	339.0	105.5	233.5
23)	Denver	5369	1918	3451	335.6	119.9	215.7
24t)	Pittsburgh	5354	1351	4003	334.6	84.4	250.2
24t)	Philadelphia	5354	2027	3327	334.6	126.7	207.9
26)	Chicago	5302	1647	3655	331.4	102.9	228.4
27)	New England	5236	2346	2890	327.3	146.6	180.6
28)	Jacksonville	5218	1519	3699	326.1	94.9	231.2
29)	Cincinnati	5116	1668	3448	319.8	104.3	215.5
30)	Washington	5076	1611	3465	317.3	100.7	216.6
31)	N.Y. Giants	4794	1768	3026	299.6	110.5	189.1
32)	N.Y. Jets	4479	1683	2796	279.9	105.2	174.8
/			1000	_,,,,	_ : 5 • 5		

# NFL / TOTAL DEFENSE

	Team		_	Passing		Rushing	_
1)	L.A. Rams	4511	1460	3051	281.9	91.3	190.7
2)	Washington	4873	1805	3068	304.6	112.8	191.8
3)	Pittsburgh	4893	1783	3110	305.8	111.4	194.4
4)	New Orleans	4974	1502	3472	310.9	93.9	217.0
5)	San Francisco	5030	1703	3327	314.4	106.4	207.9
6)	Tampa Bay	5234	1289	3945	327.1	80.6	246.6
7)	Baltimore	5276	1740	3536	329.8	108.8	221.0
8)	Indianapolis	5314	1448	3866	332.1	90.5	241.6
9)	Green Bay	5344	1805	3539	334.0	112.8	221.2
10)	L.A. Chargers	5495	1917	3578	343.4	119.8	223.6
11)	Chicago	5519	1814	3705	344.9	113.4	231.6
12)	N.Y. Giants	5589	1782	3807	349.3	111.4	237.9
13)	Arizona	5631	2008	3623	351.9	125.5	226.4
14)	Buffalo	5640	1914	3726	352.5	119.6	232.9
15)	New England	5660	2103	3557	353.8	131.4	222.3
16)	Kansas City	5733	1954	3779	358.3	122.1	236.2
17)	Cleveland	5735	1773	3962	358.4	110.8	247.6
18)	Carolina	5761	1936	3825	360.1	121.0	239.1
19)	Philadelphia	5810	2012	3798	363.1	125.8	237.4
20)	Miami	5886	1862	4024	367.9	116.4	251.5
21)	Denver	5887	2080	3807	367.9	130.0	237.9
22)	Seattle	6089	1529	4560	380.6	95.6	285.0
23)	Dallas	6183	2541	3642	386.4	158.8	227.6
24)	N.Y. Jets	6201	1792	4409	387.6	112.0	275.6
25)	Las Vegas	6225	2013	4212	389.1	125.8	263.3
26)	Cincinnati	6227	2368	3859	389.2	148.0	241.2
27)	Minnesota	6292	2151	4141	393.3	134.4	258.8
28)	Tennessee	6372	1933	4439	398.3	120.8	277.4
29)	Atlanta	6374	1677	4697	398.4	104.8	293.6
30)	Houston	6668	2564	4104	416.8	160.3	256.5
31)	Jacksonville	6683	2452	4231	417.7	153.3	264.4
32)	Detroit	6716	2158	4558	419.8	134.9	284.9

AFC /	/ TAKEAWAYS, GIVEAWA	AYS							
		TAI	KEAW.	AYS	G	<b>IVEAV</b>	WAYS	1	let
Rank	Team	Int 1	Fum	Total	Int	Fum	Total	Ι	oiff
1)	Tennessee	15	8	23	7	5	12	=	+11
2)	Indianapolis	15	10	25	11	4	15	=	+10
3t)	Miami	18	11	29	13	7	20	=	+9
3t)	Pittsburgh	18	9	27	11	7	18	=	+9
5)	Kansas City	16	6	22	7	9	16	=	+6
6)	Cleveland	11	10	21	8	8	16	=	+5
7t)	Baltimore	10	12	22	11	7	18	=	+4
7t)	Buffalo	15	11	26	11	11	22	=	+4
9t)	L.A. Chargers	12	7	19	10	6	16	=	+3
9t)	New England	18	4	22	14	5	19	=	+3
11)	N.Y. Jets	10	9	19	14	5	19	=	0
12)	Cincinnati	11	6	17	11	13	24	=	-7
13)	Jacksonville	12	5	17	16	9	25	=	-8
14)	Houston	3	6	9	7	11	18	=	-9
15)	Las Vegas	10	5	15	10	16	26	=	-11
16)	Denver	10	6	16	23	9	32	=	-16
	Totals	204	125	329	184	132	316	=	+13

# NFC / TAKEAWAYS, GIVEAWAYS

	-, -	TAI	KEAW.	AYS	G]	<b>VEAV</b>	Net	
Rank	Team	Int 1	Fum '	Total	Int	${\tt Fum}$	Total	Diff
1)	New Orleans	18	8	26	8	9	17	= +9
2)	Tampa Bay	15	10	25	12	5	17	= +8
3)	Green Bay	11	7	18	5	6	11	= +7
4)	Seattle	14	8	22	13	5	18	= +4
5)	Atlanta	12	9	21	11	7	18	= +3
6)	Carolina	7	15	22	16	5	21	= +1
7t)	Arizona	11	10	21	13	8	21	= 0
7t)	N.Y. Giants	11	11	22	11	11	22	= 0
9)	Minnesota	15	7	22	13	10	23	= -1
10t)	Dallas	10	13	23	13	13	26	= -3
10t)	L.A. Rams	14	8	22	14	11	25	= -3
12t)	Chicago	10	8	18	16	6	22	= -4
12t)	Washington	16	7	23	16	11	27	= -4
14)	Detroit	7	5	12	13	8	21	= -9
15)	Philadelphia	8	11	19	20	9	29	= -10
16)	San Francisco	12	8	20	17	14	31	= -11
	Totals	191	145	336	211	138	349	= -13

		TAI	KEAW	AYS	G	<b>LVEA</b>	WAYS	N	īet
Rank	Team	Int 1	'um '	<b>r</b> otal	Int	Fum	Total	Ι	ìfí
1)	Tennessee	15	8	23	7	5	12	=	+11
2)	Indianapolis	15	10	25	11	4	15	=	+1
3t)	Miami	18	11	29	13	7	20	=	+
3t)	Pittsburgh	18	9	27	11	7	18	-	+
3t)	New Orleans	18	8	26	8	9	17	-	+
5)	Tampa Bay	15	10	25	12	5	17	-	+
7)	Green Bay	11	7	18	5	6	11	-	+
3)	Kansas City	16	6	22	7	9	16	-	+
9)	Cleveland	11	10	21	8	8	16	-	+
LOt)	Baltimore	10	12	22	11	7	18	-	+
LOt)	Buffalo	15	11	26	11	11	22	=	+
LOt)	Seattle	14	8	22	13	5	18	=	+
L3t)	L.A. Chargers	12	7	19	10	6	16	=	+
L3t)	New England	18	4	22	14	5	19	=	+
13t)	Atlanta	12	9	21	11	7	18	-	+
L6)	Carolina	7	15	22	16	5	21	=	+
L7t)	N.Y. Jets	10	9	19	14	5	19	=	
L7t)	Arizona	11	10	21	13	8	21	=	
L7t)	N.Y. Giants	11	11	22	11	11	22	=	
20)	Minnesota	15	7	22	13	10	23	-	-
21t)	Dallas	10	13	23	13	13	26	-	-
21t)	L.A. Rams	14	8	22	14	11	25	-	-
23t)	Chicago	10	8	18	16	6	22	=	-
23t)	Washington	16	7	23	16	11	27	=	-
25)	Cincinnati	11	6	17	11	13	24	=	-
26)	Jacksonville	12	5	17	16	9	25	=	-
27t)	Houston	3	6	9	7	11	18	=	-
27t)	Detroit	7	5	12	13	8	21	=	-
29)	Philadelphia	8	11	19	20	9	29	=	-1
30t)	Las Vegas	10	5	15	10	16	26	=	-1
30t)	San Francisco	12	8	20	17	14	31	=	-1
32)	Denver	10	6	16	23	9	32	=	-1
	Totals	395	270	665	395	270	665	=	

# NFL / TEAM/OFFENSE INSIDE THE 20

Rank	Team	Poss	Pts	TD	TD%	FG	Score	Score%
1)	Green Bay	60	355	48	80.0	7	55	91.7
2)	Tennessee	64	355	48	75.0	7	55	85.9
3)	Cleveland	53	296	39	73.6	9	48	90.6
4)	Seattle	56	310	41	73.2	9	50	89.3
5)	New Orleans	68	384	49	72.1	14	63	92.6
6)	Minnesota	59	318	42	71.2	9	51	86.4
7)	Tampa Bay	61	338	42	68.9	16	58	95.1
8)	San Francisco	55	285	37	67.3	10	47	85.5
9)	Detroit	53	276	35	66.0	11	46	86.8
10)	Arizona	58	300	38	65.5	12	50	86.2
11)	Pittsburgh	52	264	33	63.5	12	45	86.5
12)	Baltimore	60	305	38	63.3	13	51	85.0
13)	Buffalo	68	343	42	61.8	17	59	86.8
14)	Kansas City	59	303	36	61.0	18	54	91.5
15)	Philadelphia	46	211	28	60.9	6	34	73.9
16)	Jacksonville	45	212	27	60.0	10	37	82.2
17t)	Indianapolis	60	301	35	58.3	19	54	90.0
17t)	Miami	60	301	35	58.3	18	53	88.3
19)	L.A. Rams	57	279	33	57.9	17	50	87.7
20)	Washington	47	221	27	57.4	12	39	83.0
21)	L.A. Chargers	56	268	32	57.1	16	48	85.7
22)	Chicago	55	271	31	56.4	18	49	89.1
23)	Las Vegas	59	296	32	54.2	24	56	94.9
24)	New England	48	217	26	54.2	13	39	81.3
25)	Houston	50	240	27	54.0	18	45	90.0
26)	Atlanta	58	275	31	53.4	21	52	89.7
27)	Denver	45	199	24	53.3	12	36	80.0
28)	Carolina	57	254	29	50.9	18	47	82.5
29t)	Cincinnati	48	212	24	50.0	15	39	81.3
29t)	Dallas	54	242	27	50.0	18	45	83.3
31)	N.Y. Giants	41	177	19	46.3	15	34	82.9
32)	N.Y. Jets	38	148	16	42.1	13	29	76.3

# NFL / OPPONENTS/DEFENSE INSIDE THE 20

Rank	Team	Poss	Pts	TD	TD%	FG	Score	Score%
1)	Denver	61	281	29	47.5	27	56	91.8
2)	N.Y. Giants	59	266	30	50.8	21	51	86.4
3)	Arizona	56	246	29	51.8	16	45	80.4
4)	Washington	43	199	23	53.5	13	36	83.7
5)	Chicago	53	256	29	54.7	19	48	90.6
6)	Pittsburgh	45	211	25	55.6	12	37	82.2
7)	Miami	47	218	27	57.4	10	37	78.7
8)	Green Bay	52	267	30	57.7	18	48	92.3
9)	San Francisco	45	228	26	57.8	16	42	93.3
10)	L.A. Chargers	55	270	32	58.2	17	49	89.1
11)	Minnesota	58	282	34	58.6	16	50	86.2
12)	L.A. Rams	46	218	27	58.7	10	37	80.4
13)	N.Y. Jets	60	283	36	60.0	11	47	78.3
14)	Cleveland	61	301	37	60.7	15	52	85.2
15)	Indianapolis	52	256	32	61.5	10	42	80.8
16)	Dallas	55	276	34	61.8	13	47	85.5
17)	Las Vegas	68	356	42	61.8	22	64	94.1
18)	Baltimore	45	228	28	62.2	11	39	86.7
19)	Seattle	56	269	35	62.5	11	46	82.1
20)	Tampa Bay	51	258	32	62.7	12	44	86.3
21)	Carolina	57	303	36	63.2	18	54	94.7
22t)	Houston	63	327	40	63.5	16	56	88.9
22t)	Jacksonville	63	325	40	63.5	16	56	88.9
24)	Cincinnati	58	310	37	63.8	18	55	94.8
25)	Atlanta	56	280	36	64.3	10	46	82.1
26)	Philadelphia	51	255	33	64.7	9	42	82.4
27)	New England	49	260	32	65.3	12	44	89.8
28)	Buffalo	58	303	38	65.5	13	51	87.9
29)	New Orleans	50	260	34	68.0	8	42	84.0
30)	Tennessee	65	346	45	69.2	13	58	89.2
31)	Detroit	65	351	47	72.3	8	55	84.6
32)	Kansas City	47	267	36	76.6	6	42	89.4

NFL / OFFENSE/TEAMS: FIRST DOWNS, THIRD DOWNS, FOURTH DOWNS

		FIRST DOWNS				TH	IRD DO	WNS	FOURTH DOWNS			
Rank	Team	Total	Rush	Pass	Pen	Made	Att	Pct	Made	Att	Pct	
1t)	Buffalo	397	119	240	38	93	187	49.7	8	10	80.0	
1t)	Kansas City	397	110	255	32	95	194	49.0	9	16	56.3	
3)	Minnesota	383	139	212	32	74	181	40.9	13	23	56.5	
4t)	Tennessee	381	142	203	36	84	182	46.2	10	16	62.5	
4t)	Arizona	381	136	211	34	80	202	39.6	17	25	68.0	
6)	L.A. Chargers	373	111	226	36	99	224	44.2	12	25	48.0	
7)	Dallas	371	115	231	25	87	215	40.5	17	31	54.8	
8)	New Orleans	367	147	199	21	93	208	44.7	11	16	68.8	
9)	Atlanta	366	86	243	37	97	221	43.9	15	26	57.7	
10t)	Indianapolis	364	129	201	34	78	197	39.6	16	26	61.5	
10t)	Tampa Bay	364	82	238	44	83	191	43.5	8	14	57.1	
12)	Las Vegas	359	121	206	32	91	198	46.0	16	21	76.2	
13)	Green Bay	358	114	216	28	89	180	49.4	13	21	61.9	
14)	Seattle	356	111	216	29	76	189	40.2	8	14	57.1	
15)	Cleveland	355	133	195	27	88	196	44.9	8	24	33.3	
16)	L.A. Rams	352	123	206	23	98	226	43.4	8	17	47.1	
17t)	Detroit	350	93	220	37	79	192	41.1	10	20	50.0	
17t)	San Francisco	350	101	217	32	77	197	39.1	6	15	40.0	
19)	Miami	345	100	207	38	78	202	38.6	8	10	80.0	
20)	Philadelphia	336	114	177	45	82	220	37.3	15	35	42.9	
21t)	Carolina	335	110	192	33	76	195	39.0	15	27	55.6	
	Chicago	335	93	218	24	71	205	34.6	17	28	60.7	
23)	New England	332	143	157	32	76	186	40.9	9	17	52.9	
24)	Baltimore	327	166	142	19	101	207	48.8	12	19	63.2	
25)	Houston	326	83	222	21	83	193	43.0	9	16	56.3	
26t)	2	322	81	206	35	97	230	42.2	10	19	52.6	
26t)	Washington	322	108	184	30	88	225	39.1	11	19	57.9	
28)	Cincinnati	318	92	201	25	77	213	36.2	19	27	70.4	
29)	Jacksonville	310	80	205	25	84	207	40.6	7	26	26.9	
30)	Denver	308	94	176	38	82	212	38.7	4	15	26.7	
31)	N.Y. Giants	297	91	178	28	72	198	36.4	14	22	63.6	
32)	N.Y. Jets	269	94	146	29	70	206	34.0	7	18	38.9	
	Totals	11106	3561	6546	999	2698	6479	41.6	362	658	55.0	

NFL / DEFENSE/OPPONENTS: FIRST DOWNS, THIRD DOWNS, FOURTH DOWNS

		F	FIRST DOWNS			TH	WNS	FOURTH DOWNS			
Rank	Team	Total	Rush	Pass	Pen	Made	Att	Pct	Made	Att	Pct
1)	L.A. Rams	280	91	170	19	74	209	35.4	9	21	42.9
2)	Pittsburgh	281	94	163	24	83	222	37.4	5	20	25.0
3)	Washington	289	100	161	28	81	216	37.5	9	24	37.5
4)	San Francisco	311	102	176	33	71	200	35.5	13	20	65.0
5)	Tampa Bay	319	78	215	26	82	205	40.0	14	25	56.0
6)	New Orleans	320	85	185	50	79	207	38.2	16	30	53.3
7)	L.A. Chargers	324	112	186	26	89	204	43.6	10	15	66.7
8)	Indianapolis	329	94	203	32	86	203	42.4	6	14	42.9
9)	Chicago	331	104	190	37	80	210	38.1	13	22	59.1
10)	Green Bay	332	119	184	29	73	185	39.5	14	24	58.3
11)	Denver	333	106	201	26	88	219	40.2	7	14	50.0
12)	Miami	336	113	193	30	58	186	31.2	12	26	46.2
13)	New England	339	131	187	21	76	186	40.9	9	16	56.3
14)	Philadelphia	340	98	209	33	80	211	37.9	7	18	38.9
15)	Cincinnati	343	126	192	25	91	210	43.3	10	16	62.5
16)	Baltimore	347	96	213	38	65	191	34.0	16	35	45.7
17)	Buffalo	351	125	199	27	76	191	39.8	11	19	57.9
18)	Cleveland	352	116	214	22	90	205	43.9	22	27	81.5
19t)	Kansas City	353	113	202	38	77	188	41.0	13	20	65.0
19t)	N.Y. Giants	353	115	215	23	91	204	44.6	11	18	61.1
21)	Dallas	359	142	180	37	98	209	46.9	10	21	47.6
22)	Carolina	360	114	211	35	98	199	49.2	6	10	60.0
23)	Arizona	363	118	207	38	80	202	39.6	14	21	66.7
24)	Minnesota	366	136	208	22	73	185	39.5	17	24	70.8
25)	Atlanta	367	97	239	31	80	195	41.0	10	23	43.5
26)	Seattle	376	97	253	26	105	223	47.1	10	23	43.5
27t)	Las Vegas	381	114	223	44	100	205	48.8	14	17	82.4
27t)	N.Y. Jets	381	100	235	46	90	202	44.6	5	12	41.7
29)	Houston	390	145	222	23	96	202	47.5	11	21	52.4
30)	Tennessee	391	113	247	31	111	214	51.9	15	26	57.7
31)	Jacksonville	394	140	210	44	86	198	43.4	12	18	66.7
32)	Detroit	415	127	253	35	91	193	47.2	11	18	61.1
	Totals	11106	3561	6546	999	2698	6479	41.6	362	658	55.0

# NFL / FIRST-DOWN PLAYS BY TEAMS

Rank	Team	Yds/Play	Plays	Yards
1)	Minnesota	6.92	487	3368
2)	Houston	6.78	432	2929
3)	Buffalo	6.59	496	3269
4)	Tennessee	6.25	480	2999
5)	New Orleans	6.19	477	2951
6)	Cleveland	6.13	467	2864
7)	Detroit	6.07	457	2772
8)	Atlanta	6.00	485	2911
9)	Seattle	5.96	472	2811
10)	Kansas City	5.90	492	2903
11)	Green Bay	5.90	449	2648
12)	Miami	5.85	471	2754
13)	Arizona	5.84	503	2938
14)	L.A. Rams	5.84	490	2862
15)	San Francisco	5.66	477	2701
16)	Indianapolis	5.63	473	2664
17)	Las Vegas	5.61	474	2659
18)	Jacksonville	5.60	442	2477
19)	Tampa Bay	5.60	466	2608
20)	Baltimore	5.59	437	2443
21)	Dallas	5.55	503	2790
,	Carolina	5.49	445	2443
,	Chicago	5.34	460	2456
24)	N.Y. Giants	5.19	427	2217
25)	N.Y. Jets	5.10	413	2105
26)	New England	5.06	440	2226
27)	Philadelphia	5.05	465	2348
28)	Pittsburgh	5.00	451	2254
29)	L.A. Chargers	4.87	491	2390
30)	Washington	4.79	462	2211
31)	Denver	4.77	453	2159
32)	Cincinnati	4.72	455	2146
	TOTAL	5.66	14892	84276

# NFL / FIRST-DOWN PLAYS BY OPPONENTS

Rank	Team	Yds/Play	Plays	Yards
1)	Pittsburgh	4.73	429	2031
2)	L.A. Rams	4.99	430	2146
3)	San Francisco	5.08	448	2277
4)	New Orleans	5.09	434	2210
5)	N.Y. Giants	5.14	470	2415
6)	Las Vegas	5.14	473	2432
7)	Baltimore	5.21	458	2387
8)	Kansas City	5.22	463	2417
9)	L.A. Chargers	5.23	444	2322
10)	Seattle	5.29	504	2666
11)	Tampa Bay	5.29	454	2403
12)	Chicago	5.33	455	2426
13)	Indianapolis	5.34	446	2383
14)	Washington	5.38	431	2319
15)	Carolina	5.38	466	2508
16)	Arizona	5.39	485	2616
17)	Cleveland	5.40	460	2486
18)	Green Bay	5.54	437	2421
19)	Atlanta	5.77	476	2748
20)	Denver	5.80	471	2733
21)	N.Y. Jets	5.88	495	2913
22)	New England	5.93	449	2661
23)	Philadelphia	5.93	476	2825
24)	Cincinnati	5.99	467	2796
25)	Buffalo	6.01	469	2818
26)	Dallas	6.05	477	2884
27)	Minnesota	6.24	474	2956
28)	Tennessee	6.33	486	3078
29)	Jacksonville	6.41	501	3210
30)	Houston	6.48	497	3223
31)	Miami	6.70	461	3088
32)	Detroit	6.87	506	3478
	TOTAL	5.66	14892	84276

# NFL / KICKOFFS (Receiving Team)

Rank	Team	TotKO	AdjKO	тв	ТВ%	ΕZ	EZ%	ов	120	Avg.Start
1)	Baltimore	68	65	42	64.6	49	72.1	0	4	27.3
2)	Buffalo	82	69	37	53.6	57	69.5	0	6	27.0
3)	Chicago	86	85	37	43.5	62	72.1	2	10	26.9
4)	Dallas	94	93	57	61.3	75	79.8	0	9	26.6
5)	Indianapolis	80	77	35	45.5	60	75.0	0	5	26.4
6)	Cincinnati	95	94	62	66.0	75	78.9	1	7	26.4
7)	Cleveland	90	84	47	56.0	57	63.3	1	6	26.0
8)	New Orleans	78	75	45	60.0	59	75.6	1	4	25.9
9)	Kansas City	79	74	52	70.3	62	78.5	0	5	25.8
10)	Green Bay	82	74	43	58.1	49	59.8	3	2	25.7
11)	Seattle	87	80	53	66.3	63	72.4	0	6	25.6
12)	Detroit	100	98	65	66.3	88	88.0	0	6	25.6
13)	Tennessee	91	89	51	57.3	58	63.7	0	9	25.5
14)	Carolina	88	83	56	67.5	73	83.0	1	9	25.4
15)	Minnesota	105	104	71	68.3	82	78.1	1	3	25.3
16)	Tampa Bay	79	76	52	68.4	63	79.7	0	5	25.2
17)	N.Y. Giants	83	80	45	56.3	59	71.1	1	6	25.1
18)	Las Vegas	101	97	77	79.4	84	83.2	1	6	25.0
19)	L.A. Rams	68	66	40	60.6	48	70.6	1	6	25.0
20)	L.A. Chargers	90	90	47	52.2	63	70.0	1	16	25.0
21)	Arizona	79	79	55	69.6	66	83.5	0	6	24.8
22)	Jacksonville	100	97	70	72.2	81	81.0	0	6	24.8
23)	Washington	77	77	46	59.7	53	68.8	0	9	24.6
24)	Pittsburgh	72	69	40	58.0	54	75.0	0	8	24.6
25)	Miami	73	71	60	84.5	64	87.7	0	3	24.6
26)	N.Y. Jets	95	93	53	57.0	68	71.6	1	15	24.5
27)	New England	79	78	46	59.0	65	82.3	1	11	24.4
28)	Houston	92	90	53	58.9	65	70.7	2	8	24.4
29)	Philadelphia	92	89	57	64.0	66	71.7	1	10	24.3
30)	San Francisco	88	87	61	70.1	69	78.4	0	8	24.2
31)	Atlanta	84	79	59	74.7	69	82.1	0	8	24.2
32)	Denver	100	100	73	73.0	88	88.0	0	12	23.6
	Totals	2757	26621	687	63.42	094	78.7	19	234	25.3

Note: Average opponent drive start DOES NOT include onside kicks or kickoffs at the end of a half unless either kickoff is returned for a touchdown. All other kickoffs (returned kickoffs, fair catches, touchback and kickoffs out of bounds) are included. Kickoffs resulting in the kicking team retaining possession are not included.

ADJ KO: Adjusted kickoffs are used to compute the Avg. Team Drive Start. I20: The number of drives that start inside (not including) the 20 yd line.

# NFL / KICKOFFS (Kicking Team)

Rank	Team	TotKO	AdiKO	тв	ТВ%	ΕZ	EZ%	ов	120	Avg.Start
1)	Arizona	87	82	39	47.6	57	65.5	1	17	23.3
2)	Buffalo	101	101	71	70.3	78	77.2	0	13	23.7
3)	New Orleans	95	89	71	79.8	83	87.4	1	11	23.8
4)	Miami	92	86	64	74.4	75	81.5	1	10	24.0
5)	New England	75	74	42	56.8	54	72.0	0	8	24.1
6)	Baltimore	95	95	65	68.4	75	78.9	0	12	24.2
7)	Houston	87	85	52	61.2	64	73.6	0	8	24.2
8)	Seattle	93	88	52	59.1	66	71.0	0	14	24.3
9)	Carolina	81	78	71	91.0	75	92.6	0	2	24.6
10)	Las Vegas	95	93	61	65.6	77	81.1	0	9	24.8
11)	Indianapolis	97	95	46	48.4	65	67.0	0	11	24.8
12)	Chicago	86	81	42	51.9	55	64.0	0	8	24.9
13)	Pittsburgh	88	87	45	51.7	62	70.5	1	11	25.0
14)	N.Y. Jets	63	62	34	54.8	48	76.2	1	7	25.1
15)	Detroit	78	76	26	34.2	44	56.4	2	13	25.2
16)	Atlanta	92	88	46	52.3	71	77.2	1	8	25.2
16t)	Dallas	92	88	60	68.2	71	77.2	0	2	25.2
18)	Cincinnati	76	75	56	74.7	62	81.6	1	4	25.5
19)	Philadelphia	75	72	46	63.9	58	77.3	0	2	25.6
20)	Tennessee	94	90	53	58.9	66	70.2	2	8	25.6
21)	Jacksonville	73	69	42	60.9	50	68.5	2	5	25.8
22)	Washington	78	73	65	89.0	68	87.2	0	2	25.8
23)	Tampa Bay	101	100	85	85.0	96	95.0	1	2	26.1
24)	Green Bay	98	96	52	54.2	74	75.5	1	6	26.1
25)	L.A. Chargers	84	80	49	61.3	66	78.6	0	5	26.2
26)	Kansas City	97	96	72	75.0	80	82.5	2	4	26.2
27)	L.A. Rams	81	81	54	66.7	67	82.7	1	5	26.4
28)	San Francisco	81	75	44	58.7	61	75.3	0	6	26.7
29)	N.Y. Giants	74	71	30	42.3	41	55.4	0	7	26.7
30)	Denver	79	73	54	74.0	64	81.0	0	6	26.9
31)	Cleveland	84	84	45	53.6	60	71.4	1	4	26.9
32)	Minnesota	85	79	53	67.1	61	71.8	0	4	27.2
	Totals	2757	26621	687	63.42	094	78.7	19	234	25.3

Note: Average team drive start DOES NOT include onside kicks or kickoffs at the end of a half unless either kickoff is returned for a touchdown. All other kickoffs (returned kickoffs, fair catches, touchback and kickoffs out of bounds) are included. Kickoffs resulting in the kicking team retaining possession are not included.

ADJ KO: Adjusted kickoffs are used to compute the Avg. Team Drive Start. I20: The number of drives that start inside (not including) the 20 yd line.

### NFL / SINGLE-GAME HIGHS / PLAYERS

```
Most Points-- 36, Kamara, N.O. vs. Minn., 12/25, (6 td, 0 fg, 0 xp, 0 2pt)
Passing Yards-- 502, Prescott, Dal. vs. Clev., 10/4, (41-58, 502, 4 td, 1 int) Longest Pass-- 92, Lock, Denv. vs. L.V., 1/3, (to Jeudy, Jerry, td)
Passing Touchdowns-- 5, (5 times in Non-Overtime Games)
Rushing Yards-- 253, Taylor, Ind. vs. Jax , 1/3, (30-253, 2 td)
Rushing Attempts-- 34, Henry, Tenn. at Hou., 1/3, (34-250, 2 td)
Longest Rush-- 98, Jones, T.B. at Car., 11/15, td
Receptions -- 16, Allen, LA-C vs. NY-J, 11/22, (16-145, 1 td)
Receiving Yards-- 269, T. Hill, K.C. at T.B., 11/29, (13-269, 3 td)
Kickoff Return Yards-- 212, Rodgers, Ind. at Clev., 10/11, (5-212, 1 td)
Kickoff Returns-- 7, Shepherd, G.B. at Ind., 11/22 (OT), (7-138, 0 td)
Kickoff Returns-- 6, (3 times in Non-Overtime Games)
Longest Kickoff Return-- 104, Patterson, Chi. vs. Minn., 11/16, td
Punt Return Yards-- 145, Olszewski, N.E. at LA-C, 12/6, (3-145, 1 fc, 1 td)
Punt Returns-- 6, Callaway, N.O. vs. LA-C, 10/12 (OT), (6-69, 1 fc, 0 td)
Punt Returns-- 6, (3 times in Non-Overtime Games)
Longest Punt Return-- 91, Cole, Jax at G.B., 11/15, td
Interceptions-- 2, (16 times in Non-Overtime Games)
Longest Interception Return-- 90, Baker, Ariz. vs. Sea., 10/25 (OT)
Longest Interception Return-- 84, Hill, LA-R vs. Ariz., 1/3, td
Sacks-- 5.0, Reddick, Ariz. at NY-G, 12/13
Scrimmage Yards-- 269, T. Hill, K.C. at T.B., 11/29, (Rush 0-0, Rec 13-269)
Longest Punt-- 72, Bojorquez, Buff. vs. LA-R, 9/27
Longest Punt-- 72, Huber, Cin. vs. Balt., 1/3
Punts-- 10, Way, Wash. vs. LA-R, 10/11, (10-511, 51.1)
Punts-- 10, Mann, NY-J at Miami, 10/18, (10-462, 46.2)
Field Goals Made-- 6, (3 times in Non-Overtime Games)
Longest Field Goal-- 61, Myers, Sea. at LA-R, 11/15
```

### 300-Yard Passing Games

```
340, Stafford, DET at ATL 10/25 (25-36, 1 TD) 339, Minshew, JAX at TEN 09/20 (20 15
 502, Prescott, DAL vs. CLE 10/04 (41-58, 4 TD)
 472, Prescott, DAL at SEA 09/27 (37-57, 3 TD)
                                                                                                                                  339, Minshew, JAX at TEN 09/20 (30-45, 3 TD) 339, Lock, DEN vs. LV 01/03 (25-41, 2 TD)
 462, Mahomes, KC at TB 11/29 (37-49, 3 TD)
                                                                                                                      338, Hurts, PHI at ARI 12/20 (24-44, 3 TD)
 450, Prescott, DAL vs. ATL 09/20 (34-47, 1 TD)
                                                                                                                                  338, Ryan, ATL vs. DET 10/25 (31-42, 1 TD)
 450, Ryan, ATL vs. SEA 09/13 (37-54, 2 TD)
                                                                                                                                   336, Carr, LV vs. MIA 12/26 (21-34, 1 TD)
336, Stafford, DET vs. IND 11/01 (24-42, 3 TD)
 416, Mahomes, KC vs. NYJ 11/01 (31-42, 5 TD)
 415, Allen, BUF at MIA 09/20 (24-35, 4 TD)
 415, Allen, BUF vs. SEA 11/08 (31-38, 3 TD)
                                                                                                                                    335, Foles, CHI at TEN 11/08 (36-52, 2 TD)
 406, Burrow, CIN vs. CLE 10/25 (35-47, 3 TD)

406, K. Murray, ARI vs. PHI 12/20 (27-36, 3 TD)

405, Cousins, MIN at DET 01/03 (28-40, 3 TD)

337, Watson, HOU at TEN 10/18 (ot) (28-37, 4 TD)

338, Watson, HOU at TEN 10/18 (ot) (28-37, 4 TD)

339, Watson, HOU at TEN 10/18 (ot) (28-37, 4 TD)

331, Watson, HOU at TEN 10/18 (ot) (28-37, 4 TD)

332, Watson, HOU at TEN 10/18 (ot) (28-37, 4 TD)

333, Watson, HOU at TEN 10/18 (ot) (28-37, 4 TD)
 405, Cousins, MIN at DET 01/03 (28-40, 3 TD)
402, Stafford, DET at CHI 12/06 (27-42, 3 TD)
                                                                                                                                   330, Herbert, LAC vs. CAR 09/27 (35-49, 1 TD)
 399, Brady, TB vs. ATL 01/03 (26-41, 4 TD)
                                                                                                                                     328, Fitzpatrick, MIA vs. BUF 09/20 (31-47, 2 TD)
                                                                                                                                   327, Rodgers, GB vs. ATL 10/05 (27-33, 4 TD)
397, Newton, NE at SEA 09/20 (3U-44, 1 TD)
393, Mahomes, KC at MIA 12/13 (24-34, 2 TD)
390, Wilson, SEA at BUF 11/08 (28-41, 2 TD)
390, Smith, WAS at DET 11/15 (38-55, 0 TD)
390, Brady, TB at ATL 12/20 (31-45, 2 TD)
389, Tannehill, TEN vs. CLE 12/06 (29-45, 3 TD)
388, Wilson, SEA at ARI 10/25 (ot) (33-50, 3 TD)
388, Wilson, SEA at ARI 10/25 (ot) (33-50, 3 TD)
389, Tannehill, TEN vs. CLE 12/06 (29-45, 3 TD)
390, Brady, TB at ARI 10/25 (ot) (33-50, 3 TD)
391, Tannehill, TEN at MIN 09/27 (23-37, 0 TD)
3921, Tannehill, TEN at MIN 09/27 (23-37, 0 TD)
3931, Tannehill, TEN at BUF 09/27 (23-32, 2 TD)
 397, Newton, NE at SEA 09/20 (30-44, 1 TD)
                                                                                                                                   325, Brees, NO vs. LAC 10/12 (ot) (33-47, 1 TD) 325, Smith, WAS vs. NYG 11/08 (24-32, 1 TD)
381, Carr, LV at NYJ 12/06 (28-47, 3 TD)

380, K. Murray, ARI at NYJ 10/11 (27-37, 1 TD)

377, Dalton, DAL vs. PHI 12/27 (22-30, 3 TD)

380, K. Murray, ARI at TB 11/23 (39-51, 3 TD)

381, Mahomes, KC vs. DEN 12/06 (25-40, 1 TD)

383, Watson, HOU at DET 11/26 (17-25, 4 TD)
                                                                                                                                   316, Carr, LV vs. IND 12/13 (31-45, 2 TD)
 375, Allen, BUF at SF 12/07 (32-40, 4 TD)
 375, Allen, BUF at SF 12/07 (32-40, 4 TD)
373, Watson, HOU at IND 12/20 (33-41, 2 TD)
372, Mahomes, KC vs. CAR 11/08 (30-45, 4 TD)
371, Bra. Allen, CIN at HOU 12/27 (29-37, 2 TD)
371, Rvan, ATL at MIN 10/18 (30-40, 4 TD)
371, Rvan, ATL at MIN 10/18 (30-40, 4 TD)
372, Mahomes, KC vs. CAR 11/08 (30-40, 4 TD)
373, Rvan, ATL at MIN 10/18 (30-40, 4 TD)
374, Rvan, ATL at MIN 10/18 (30-40, 4 TD)
375, Carr, LV vs. IND 12/13 (31-45, 2 TD)
376, Tagovailoa, MIA vs. KC 12/13 (28-48, 2 TD)
377, Rvan, ATL at MIN 10/18 (30-40, 4 TD)
378, Watson, HOU at IND 12/13 (31-45, 2 TD)
379, Tagovailoa, MIA vs. KC 12/13 (28-48, 2 TD)
3716, Herbert, LAC at BUF 11/29 (31-52, 1 TD)
                                                                                                                                  316, Tagovailoa, MIA vs. KC 12/13 (28-48, 2 TD) 316, Mullens, SF vs. BUF 12/07 (26-39, 3 TD)
 371, Ryan, ATL at MIN 10/18 (30-40, 4 TD)
371, Rivers, IND vs. CIN 10/18 (29-44, 3 TD)
                                                                                                                                   316, Herbert, LAC at BUF 11/29 (31-52, 1 TD)
315, Fitzpatrick, MIA vs. SEA 10/04 (29-45, 0 TD)
315, Wilson, SEA vs. DAL 09/27 (27-40, 5 TD)
 371, Carr, LV at DEN 01/03 (24-38, 2 TD)
 369, Brady, TB at LV 10/25 (33-45, 4 TD)
                                                                                                                                    315, Rudolph, PIT at CLE 01/03 (22-39, 2 TD)
                                                                                                                             314, Herbert, LAC at LV 12/17 (ot) (22-32, 2 TD) 314, Cousins, MIN vs. DAL 11/22 (22-30, 3 TD) 314, Haskins, WAS vs. BAL 10/04 (32-45, 0 TD)
 369, Brady, TB vs. LAC 10/04 (30-46, 5 TD)
 366, Tannehill, TEN vs. HOU 10/18 (ot) (30-41, 4 TD)
                                                                                                                                   313, Lock, DEN at ATL 11/08 (25-48, 2 TD)
313, Burrow, CIN at IND 10/18 (25-39, 0 TD)
 366, Herbert, LAC vs. NYJ 11/22 (37-49, 3 TD)
 365, Newton, NE at HOU 11/22 (26-40, 1 TD)
                                                                                                                                    313, Bridgewater, CAR at ATL 10/11 (27-36, 2 TD)
 365, Watson, HOU vs. TEN 01/03 (28-39, 3 TD)
 364, Rodgers, GB at MIN 09/13 (32-44, 4 TD)
                                                                                                                                    312, Allen, BUF vs. NYJ 09/13 (33-46, 2 TD)
                                                                                                                                 312, Brees, NO at LV 09/21 (26-38, 1 TD)
312, Burrow, CIN at PHI 09/27 (ot) (31-44, 2 TD)
311, Rodgers, GB at IND 11/22 (ot) (27-38, 3 TD)
 363, Rivers, IND at JAX 09/13 (36-46, 1 TD)
 361, Tagovailoa, MIA at BUF 01/03 (35-58, 1 TD)
 360, K. Murray, ARI vs. SEA 10/25 (ot) (34-48, 3 TD)
 360, Wilson, SEA at MIA 10/04 (24-34, 2 TD)
                                                                                                                                    311, Roethlisberger, PIT vs. DEN 09/20 (29-41, 2 TD)
 359, Wentz, PHI vs. NYG 10/22 (25-43, 2 TD)
                                                                                                                                      311, Herbert, LAC vs. KC 09/20 (ot) (22-33, 1 TD)
 359, Allen, BUF at DEN 12/19 (28-40, 2 TD)
                                                                                                                                    311, Allen, BUF vs. LAR 09/27 (24-33, 4 TD)
 359, Watson, HOU vs. JAX 10/11 (25-35, 3 TD)
                                                                                                                                    311, Carr, LV vs. BUF 10/04 (32-44, 2 TD)
 359, Watson, noo vs. tha 10,12 (34-49, 3 TD)
                                                                                                                                    311, Brees, NO vs. MIN 12/25 (19-26, 0 TD)
310, Bridgewater, CAR at KC 11/08 (36-49, 2 TD)
 355, Goff, LAR at MIA 11/01 (35-61, 1 TD)
 351, Minshew, JAX at CIN 10/04 (27-40, 2 TD)
351, Goff, LAR at ARI 12/06 (37-47, 1 TD)
                                                                                                                                   309, Goff, LAR at WAS 10/11 (21-30, 2 TD)
 351, Goff, LAR at ARI 12/06 (37-47, 1 TD) 309, Watson, HOU vs. GB 10/25 (29-39, 2 TD) 309, Fitzpatrick, MIA at SF 10/11 (22-28, 3 TD) 308, Rivers, IND at TEN 11/12 (29-39, 1 TD) 348, Brady, TB at DET 12/26 (22-27 4 TD)
                                                                                                                                  307, Cousins, MIN vs. CAR 11/29 (34-45, 3 TD)
 348, Brady, TB at DET 12/26 (22-27, 4 TD)
348, Mahomes, KC at LV 11/22 (34-45, 2 TD)
                                                                                                                                   307, Allen, BUF at NYJ 10/25 (30-43, 0 TD)
347, Herbert, LAC vs. JAX 10/25 (27-43, 3 TD)
347, Carr, LV at KC 10/11 (22-31, 3 TD)
345, Brady, TB vs. KC 11/29 (27-41, 3 TD)
                                                                                                                                   306, Roethlisberger, PIT at DAL 11/08 (29-42, 3 TD) 305, Cousins, MIN vs. JAX 12/06 (ot) (28-43, 3 TD)
                                                                                                                                  305, Rodgers, GB at SF 11/05 (25-31, 4 TD)
345, Brady, TB vs. KC 11/29 (27-41, 3 TD)

344, Watson, HOU vs. NE 11/22 (28-37, 2 TD)

343, Mullens, SF at NYG 09/27 (25-36, 1 TD)

344, Watson, MIN vs. ATL 10/18 (24-36, 3 TD)

345, Roethlisberger, PIT vs. WAS 12/07 (33-53, 2 TD)

346, Luton, JAX vs. HOU 11/08 (26-38, 1 TD)

347, Mayfield, CLE vs. BAL 12/14 (28-47, 2 TD)

348, Hurts, PHI at DAL 12/27 (21-39, 1 TD)

349, Watson, HOU vs. IND 12/06 (26-38, 0 TD)

341, Watson, HOU vs. IND 12/06 (26-38, 0 TD)

341, Brady, TB at CAR 11/15 (28-39, 3 TD)

341, Roethlisberger, PIT vs. IND 12/27 (34-49, 3 TD)

342, Mahomes, KC vs. LV 10/11 (22-43, 2 TD)

343, Roethlisberger, PIT vs. MAS 12/07 (32-31, 4 TD)

344, Luton, JAX vs. HOU 11/08 (26-38, 1 TD)

350, Mahomes, KC at LAC 09/20 (ot) (27-47, 2 TD)

360, Mahomes, KC at LAC 09/20 (ot) (27-47, 2 TD)

361, Minshew, JAX at HOU 10/11 (31-49, 2 TD)

362, Mahomes, KC at LAC 09/20 (ot) (27-47, 2 TD)

363, Mahomes, KC at LAC 09/20 (ot) (27-47, 2 TD)

364, Luton, JAX vs. HOU 11/08 (26-38, 1 TD)

365, Roethlisberger, PIT vs. WAS 12/07 (33-53, 2 TD)

366, LaR vs. SEA 11/15 (27-37, 0 TD)

367, Mahomes, KC at LAC 09/20 (ot) (27-47, 2 TD)

368, Mahomes, KC at LAC 09/20 (ot) (27-47, 2 TD)

369, Mahomes, KC at LAC 09/20 (ot) (27-47, 2 TD)

360, Mahomes, KC at LAC 09/20 (ot) (27-47, 2 TD)

360, Mahomes, KC at LAC 09/20 (ot) (27-47, 2 TD)

360, Mahomes, KC at LAC 09/20 (ot) (27-47, 2 TD)

360, Mahomes, KC at LAC 09/20 (ot) (27-47, 2 TD)

360, Mahomes, KC at LAC 09/20 (ot) (27-47, 2 TD)

360, Mahomes, KC at LAC 09/20 (ot) (27-47, 2 TD)

360, Mahomes, KC at LAC 09/20 (ot) (27-47, 2 TD)

360, Mahomes, KC at LAC 09/20 (ot) (27-47, 2 TD)

360, Mahomes, KC at LAC 09/20 (ot) (27-47, 2 TD)

361, Mahomes, KC at LAC 09/20 (ot) (27-47, 2 TD)

362, Mahomes, KC at LAC 09/20 (ot) (27-47, 2 TD)

363, Mahomes, KC at LAC 09/20 (ot) (27-47, 2 TD)

364, Luton, JAX vs. HOU 11/08 (26-38, 1 TD)

365, Roethlisberger, PIT vs. WAS 12/07 (34-49, 3 TD)

367, Mahomes, KC at LAC 09/20 (ot) (27-47, 2 TD)

369, Mahomes, KC at LAC 09/20 (ot) (27-47, 2 TD)

360, Mahome
```

### 100-Yard Receiving Games

```
147, Diggs, BUF at DEN 12/19 (11 rec., 0 TD)
                                                                                                                                                                                                          115, Higgins, CIN at PIT 11/15 (7 rec., 1 TD)
   146, Chark, JAX vs. HOU 11/08 (7 rec., 1 TD)
                                                                                                                                                                                                            115, Aiyuk, SF at NE 10/25 (6 rec., 0 TD)
  146, Lazard, GB at NO 09/27 (6 rec., 1 TD)
145, Diggs, BUF at NE 12/28 (9 rec., 3 TD)
145, Kupp, LAR at TB 11/23 (11 rec., 0 TD)
                                                                                                                                                                                                          115, Crowder, NYJ at BUF 09/13 (7 rec., 1 TD)
                                                                                                                                                                                                        115, McLaurin, WAS vs. NYG 11/08 (7 rec., 1 TD)
113, MCLBaurin, Was Vs. NYG 11/08 (/ rec., 1 TD)
145, Kupp, LAR at TB 11/23 (11 rec., 0 TD)
145, Allen, LAC vs. NYJ 11/22 (16 rec., 1 TD)
143, Landry, CLE at JAX 11/29 (8 rec., 1 TD)
143, Cole, JAX vs. DET 10/18 (6 rec., 0 TD)
144, Cole, JAX vs. DET 10/18 (6 rec., 0 TD)
142, D. Adams, GB vs. TEN 12/27 (11 rec., 3 TD)
141, Coutee, HOU vs. IND 12/06 (8 rec., 0 TD)
141, Cooks, HOU vs. CIN 12/27 (7 rec., 1 TD)
140, Jeudy, DEN vs. LV 01/03 (5 rec., 1 TD)
131, Firkser, TEN vs. HOU 10/18 (01 rec., 1 TD)
132, Kamara, NO vs. GB 09/27 (13 rec., 2 TD)
133, Gallup, DAL at SEA 09/27 (6 rec., 1 TD)
134, Jones, ATL at MIN 10/18 (8 rec., 2 TD)
137, J. Jones, ATL at CAR 10/29 (7 rec., 0 TD)
138, Ridley, ATL vs. CAR 10/11 (8 rec., 0 TD)
139, Kelce, KC vs. DEN 12/06 (8 rec., 1 TD)
130, Kelce, KC vs. DEN 12/06 (8 rec., 1 TD)
131, Ridley, BUF at NYJ 10/25 (11 rec., 0 TD)
132, Beasley, BUF at NYJ 10/25 (11 rec., 0 TD)
133, Kelce, KC at MIA 12/13 (8 rec., 1 TD)
134, Kelce, KC at MIA 12/13 (8 rec., 1 TD)
135, Ridley, BUF at NYJ 10/25 (11 rec., 0 TD)
136, Kelce, KC at MIA 12/13 (8 rec., 1 TD)
137, Lones, ATL at MIN 12/13 (8 rec., 1 TD)
138, Kelce, KC at MIA 12/13 (8 rec., 1 TD)
139, Kelce, KC at MIA 12/13 (8 rec., 1 TD)
140, Manderson, CAR vs. NYG Vs. NYG Vs. DAL 0/101 (8 rec., 0 TD)
150, Kelce, KC at MIA 12/13 (8 rec., 1 TD)
151, Anderson, CAR at ATL 10/11 (8 rec., 0 TD)
152, Anderson, CAR at ATL 10/11 (8 rec., 0 TD)
1536, Kelce, KC at MIA 12/13 (8 rec., 1 TD)
1540, Manderson, CAR at ATL 10/11 (8 rec., 0 TD)
1550, Kelce, KC at MIA 12/13 (8 rec., 1 TD)
1571, Anderson, CAR at NYJ 10/25 (11 rec., 0 TD)
1582, Kelce, KC at MIA 12/13 (8 rec., 1 TD)
1594, Kelce, KC at MIA 12/13 (8 rec., 1 TD)
1505, Kelce, KC at MIA 12/13 (8 rec., 1 TD)
                                                                                                                                                                                                         114, Anderson, CAR vs. LV 09/13 (6 rec., 1 TD) 114, Gage, ATL vs. SEA 09/13 (9 rec., 0 TD)
                                                                                                                                                                                                       114, Golladay, DET at ATL 10/25 (6 rec., 0 TD)
                                                                                                                                                                                                      113, Firkser, TEN vs. HOU 10/18 (ot) (8 rec., 1 TD) 113, C. Davis, TEN at BAL 11/22 (ot) (5 rec., 0 TD)
                                                                                                                                                                                                       112, M. Jones, DET at TEN 12/20 (10 rec., 1 TD)
                                                                                                                                                                                                       112, Shepard, NYG vs. DAL 01/03 (8 rec., 1 TD) 112, Waller, LV vs. MIA 12/26 (5 rec., 0 TD)
                                                                                                                                                                                                        112, Anderson, CAR at ATL 10/11 (8 rec., 0 TD)
112, A. Brown, TEN at JAX 12/13 (7 rec., 1 TD)
 112, Beasley, BUF at NYJ 10/25 (11 rec., 0 TD)

136, Hopkins, ARI at NYG 12/13 (9 rec., 0 TD)

137, Jefferson, MIN at CHI 11/16 (8 rec., 0 TD)

138, Cooper, DAL vs. CLE 10/04 (12 rec., 1 TD)

139, Godwin, TB vs. ATL 01/03 (5 rec., 2 TD)

130, Samuel, SF at LAR 11/29 (11 rec., 0 TD)

131, More, CAR at GB 12/19 (6 rec., 1 TD)

132, Byrd, NE at HOU 11/22 (6 rec., 1 TD)

133, Moore, CAR at GB 12/19 (6 rec., 0 TD)

111, Beasley, BUF at NYJ 10/25 (11 rec., 0 TD)

111, Meyers, NE at MIA 12/20 (7 rec., 0 TD)

111, D. Johnson, PIT at JAX 11/22 (12 rec., 0 TD)

111, Alie-Cox, IND vs. MIN 09/20 (5 rec., 0 TD)

110, Kupp, LAR at MIA 11/01 (11 rec., 0 TD)

110, Thielen, MIN vs. GB 09/13 (6 rec., 2 TD)

111, Claypool, PIT vs. PHI 10/11 (7 rec., 3 TD)

112, Beasley, BUF at NYJ 10/25 (11 rec., 0 TD)

111, Meyers, NE at MIA 12/20 (7 rec., 0 TD)

111, Alie-Cox, IND vs. MIN 09/20 (5 rec., 0 TD)

110, Kupp, LAR at MIA 11/01 (11 rec., 0 TD)

110, Claypool, PIT vs. PHI 10/11 (7 rec., 3 TD)

111, Parker, MIA vs. SEA 10/04 (10 rec., 0 TD)
   131, Moore, CAR at GB 12/19 (6 rec., 0 TD)
                                                                                                                                                                                                            110, M. Evans, TB at ATL 12/20 (6 rec., 0 TD)
                                                                                                                                                                                                          110, Hilton, IND at HOU 12/06 (8 rec., 1 TD)
   131, Hopkins, ARI at NYJ 10/11 (6 rec., 1 TD)
                                                                                                                                                                                                        110, C. Sims, WAS vs. NYG 11/08 (3 rec., 0 TD)
   130, Woods, LAR at TB 11/23 (12 rec., 1 TD)
110, Ridley, ATL vs. CHI 09/27 (5 rec., 0 TD)

130, Beasley, BUF at SF 12/07 (9 rec., 1 TD)

130, Ridley, ATL vs. SEA 09/13 (9 rec., 2 TD)

130, Diggs, BUF vs. PIT 12/13 (10 rec., 1 TD)

129, Engram, NYG at CIN 11/29 (6 rec., 0 TD)

129, D. Slayton, NYG at DAL 10/11 (8 rec., 1 TD)

128, C. Davis, TEN at CIN 11/01 (8 rec., 1 TD)

127, Hopkins, ARI vs. BUF 11/15 (7 rec., 1 TD)

127, Moore, CAR vs. DET 11/22 (7 rec., 0 TD)

128, C. Javis, Ten at CIN 11/29 (6 rec., 1 TD)

129, D. Slayton, NYG at DAL 10/11 (8 rec., 1 TD)

120, Beasley, BUF at ARI 11/15 (11 rec., 1 TD)

121, Moore, CAR vs. DET 11/22 (7 rec., 1 TD)

122, Kelce, KC at LV 11/22 (8 rec., 1 TD)

123, Jeudy, DEN at ATL 11/08 (7 rec., 1 TD)

124, Higgins, CIN at IND 10/18 (6 rec., 0 TD)

125, Higgins, CIN at IND 10/18 (6 rec., 0 TD)

108, Fuller, HOU vs. MIN 10/04 (6 rec., 1 TD)
                                                                                                                                                                                                       110, Ridley, ATL vs. CHI 09/27 (5 rec., 0 TD)
   130, Gesicki, MIA vs. BUF 09/20 (8 rec., 1 TD)
                                                                                                                                                                                                       110, C. Davis, TEN vs. DET 12/20 (4 rec., 1 TD) 110, Higgins, CLE at CIN 10/25 (6 rec., 0 TD)
                                                                                                                                                                                                      109, Williams, LAC at NO 10/12 (ot) (5 rec., 2 TD) 109, S. Miller, TB at LV 10/25 (6 rec., 1 TD) 109, Anderson, CAR at TB 09/20 (9 rec., 0 TD)
```

```
108, Ridley, ATL vs. NO 12/06 (5 rec., 0 TD)
108, Metcalf, SEA at BUF 11/08 (7 rec., 1 TD)
108, Kelce, KC vs. LV 10/11 (8 rec., 1 TD)
108, Williams, LAC at KC 01/03 (6 rec., 1 TD)
107, Kupp, LAR at BUF 09/27 (9 rec., 1 TD)
107, C. Wilson, DAL at SEA 09/27 (5 rec., 2 TD)
107, Davis, BUF vs. MIA 01/03 (2 rec., 1 TD)
107, Agholor, LV vs. TB 10/25 (5 rec., 1 TD)
106, Metcalf, SEA at MIA 10/04 (4 rec., 0 TD)
106, Diggs, BUF at TEN 10/13 (10 rec., 0 TD)
106, D. Adams, GB at IND 11/22 (ot) (7 rec., 1 TD)
106, Gronkowski, TB vs. KC 11/29 (6 rec., 0 TD)
106, Lamb, DAL vs. ATL 09/20 (6 rec., 0 TD)
106, Da. Johnson, HOU at IND 12/20 (11 rec.,
106, Samuel, CAR at WAS 12/27 (5 rec., 0 TD)
106, Williams, MIA at SF 10/11 (4 rec., 1 TD)
106, Snead, BAL vs. PIT 11/01 (5 rec., 0 TD)
105, Waller, LV vs. NO 09/21 (12 rec., 1 TD)
105, Samuel, CAR at KC 11/08 (9 rec., 1 TD)
105, Thomas, NO at ATL 12/06 (9 rec., 0 TD)
105, Golladay, DET at JAX 10/18 (4 rec., 0 TD)
105, Woods, LAR vs. DAL 09/13 (6 rec., 0 TD)
104, Crowder, NYJ vs. DEN 10/01 (7 rec., 0 TD)
104, M. Evans, TB vs. CAR 09/20 (7 rec., 1 TD)
104, Thomas, NO vs. ATL 11/22 (9 rec., 0 TD)
104, Jefferson, MIN vs. CHI 12/20 (8 rec., 0 TD)
103, Robinson, CHI at JAX 12/27 (10 rec., 0 TD)
103, Zaccheaus, ATL vs. DEN 11/08 (4 rec., 1 TD)
103, Jefferson, MIN at HOU 10/04 (4 rec., 0 TD)
103, Allen, LAC vs. LV 11/08 (9 rec., 1 TD)
103, Hopkins, ARI vs. SEA 10/25 (ot) (10 rec., 1 TD)
102, T. Hill, KC at LV 11/22 (11 rec., 1 TD)
102, D. Slayton, NYG vs. PIT 09/14 (6 rec., 2 TD)
101, Robinson, CHI vs. IND 10/04 (7 rec., 1 TD)
101, Goedert, PHI at WAS 09/13 (8 rec., 1 TD)
101, Moore, CAR vs. NO 01/03 (5 rec., 0 TD)
101, A. Brown, TEN vs. CHI 11/08 (4 rec., 1 TD)
101, Boyd, CIN vs. CLE 10/25 (11 rec., 1 TD)
101, M. Brown, BAL vs. CLE 09/13 (5 rec., 0 TD)
101, Claypool, PIT at CLE 01/03 (5 rec., 1 TD)
101, L. Thomas, WAS vs. SEA 12/20 (13 rec., 0 TD)
101, Hansen, HOU vs. IND 12/06 (5 rec., 0 TD)
101, Pittman, IND at TEN 11/12 (7 rec., 0 TD)
101, Perriman, NYJ vs. NE 11/09 (5 rec., 2 TD)
101, C. Davis, TEN at DEN 09/14 (7 rec., 0 TD)
101, Patrick, DEN at NE 10/18 (4 rec., 0 TD)
100, Fuller, HOU at JAX 11/08 (5 rec., 1 TD)
100, Lockett, SEA vs. DAL 09/27 (9 rec., 3 TD)
100, Agholor, LV vs. IND 12/13 (5 rec., 1 TD)
```

100, Cooper, DAL vs. ATL 09/20 (6 rec., 0 TD) 100, Beasley, BUF vs. LAR 09/27 (6 rec., 0 TD)

### 100-Yard Rushing Games

```
253, Taylor, IND vs. JAX 01/03 (30 att., 2 TD) 117, Michel, NE vs. LV 09/27 (9 att., 0 TD)
                                                                       116, Swift, DET at JAX 10/18 (14 att., 2 TD) 116, Henry, TEN at DEN 09/14 (31 att., 0 TD)
250, Henry, TEN at HOU 01/03 (34 att., 2 TD)
215, Henry, TEN at JAX 12/13 (26 att., 2 TD)
                                                                   115, A. Gibson, WAS at DAL 11/26 (20 att., 3 TD)
212, Henry, TEN vs. HOU 10/18 (ot) (22 att., 2 TD)
                                                                       115, Cook, MIN vs. DAL 11/22 (27 att., 1 TD)
206, Cook, MIN vs. DET 11/08 (22 att., 2 TD)
                                                                       115, Sanders, PHI vs. NO 12/13 (14 att., 2 TD) 114, Henderson, LAR at BUF 09/27 (20 att., 1 TD)
192, Jones, TB at CAR 11/15 (23 att., 1 TD)
183, Wilson, SF at ARI 12/26 (22 att., 0 TD)
181, Cook, MIN vs. TEN 09/27 (22 att., 1 TD)
                                                                       114, Chubb, CLE vs. PHI 11/22 (20 att., 0 TD)
178, Henry, TEN at IND 11/29 (27 att., 3 TD)
                                                                        113, Dobbins, BAL vs. PIT 11/01 (15 att., 0 TD) 113, Jones, TB vs. GB 10/18 (23 att., 2 TD)
171, Akers, LAR vs. NE 12/10 (29 att., 0 TD)
                                                                       113, Snell, PIT at NYG 09/14 (19 att., 0 TD)
168, Jones, GB vs. DET 09/20 (18 att., 2 TD)
                                                                        113, Montgomery, CHI vs. HOU 12/13 (11 att., 1 TD)
164, Drake, ARI at DAL 10/19 (20 att., 2 TD)
                                                                      112, Henry, TEN at CIN 11/01 (18 att., 1 TD)
112, Wilson, SF at NE 10/25 (17 att., 3 TD)
163, Cook, MIN at GB 11/01 (30 att., 3 TD)
161, Edwards-Helaire, KC at BUF 10/19 (26 att., 0 TD)
160, Dobbins, BAL at CIN 01/03 (13 att., 2 TD)
                                                                       112, Jacobs, LV vs. DEN 11/15 (21 att., 2 TD)
155, Kamara, NO vs. MIN 12/25 (22 att., 6 TD)
                                                                       112, Mattison, MIN at SEA 10/11 (20 att., 0 TD) 111, Jones, TB vs. LAC 10/04 (20 att., 0 TD)
151, Mixon, CIN vs. JAX 10/04 (25 att., 2 TD)
150, Taylor, IND at LV 12/13 (20 att., 2 TD)
                                                                       109, Conner, PIT vs. HOU 09/27 (18 att., 1 TD)
147, Henry, TEN vs. DET 12/20 (24 att., 1 TD)
                                                                       109, J. Robinson, JAX at GB 11/15 (23 att., 0 TD)
                                                                      108, Jackson, BAL at PHI 10/18 (9 att., 1 TD) 108, Chubb, CLE vs. PIT 01/03 (14 att., 1 TD)
146, Montgomery, CHI at MIN 12/20 (32 att., 2 TD)
145, Jones, GB vs. CAR 12/19 (20 att., 1 TD)
                                                                    108, Chubb, CLE vs. WAS 09/27 (19 att., 2 TD)
107, Gordon, DEN at NYJ 10/01 (23 att., 2 TD)
106, K. Murray, ARI vs. MIA 11/08 (11 att., 1 TD)
144, Chubb, CLE at JAX 11/29 (19 att., 1 TD)
138, Edwards-Helaire, KC vs. HOU 09/10 (25 att., 1 TD)
133, Henry, TEN at BAL 11/22 (ot) (28 att., 1 TD)
135, Gallman, NYG at SEA 12/06 (16 att., 0 TD)
                                                                       106, Jones, TB at CHI 10/08 (17 att., 0 TD)
132, Cook, MIN vs. CHI 12/20 (24 att., 1 TD)
                                                                       106, Hurts, PHI vs. NO 12/13 (18 att., 0 TD)
131, Gordon, DEN at KC 12/06 (15 att., 0 TD)
                                                                        106, Conner, PIT vs. DEN 09/20 (16 att., 1 TD)
                                                                        105, Elliott, DAL vs. PHI 12/27 (19 att., 0 TD)
130, Cook, MIN at HOU 10/04 (27 att., 2 TD)
130, Jones, GB vs. PHI 12/06 (15 att., 1 TD)
                                                                       105, Montgomery, NO at CAR 01/03 (18 att., 0 TD)
                                                                        104, Hunt, CLE vs. HOU 11/15 (19 att., 0 TD)
129, Jacobs, LV at CLE 11/01 (31 att., 0 TD)
128, J. Robinson, JAX vs. CLE 11/29 (22 att., 1 TD)
                                                                        104, Johnson, NYJ vs. LV 12/06 (22 att., 1 TD)
                                                                       103, Fournette, TB vs. CAR 09/20 (12 att., 2 TD)
128, Da. Johnson, HOU vs. CIN 12/27 (12 att., 1 TD)
128, A. Gibson, WAS vs. DAL 10/25 (20 att., 1 TD)
                                                                       103, Henry, TEN vs. IND 11/12 (19 att., 0 TD)
                                                                       103, Montgomery, CHI at GB 11/29 (11 att., 0 TD) 103, Elliott, DAL at MIN 11/22 (21 att., 0 TD)
126, Chubb, CLE vs. HOU 11/15 (19 att., 1 TD)
124, Jackson, BAL at CLE 12/14 (9 att., 2 TD)
124, Dillon, GB vs. TEN 12/27 (21 att., 2 TD)
                                                                       102, Harris, NE at BUF 11/01 (16 att., 1 TD)
                                                                      102, Cook, MIN at TB 12/13 (22 att., 1 TD)
102, J. Robinson, JAX at TEN 09/20 (16 att., 1
101, Lindsay, DEN at NE 10/18 (23 att., 0 TD)
124, Chubb, CLE vs. CIN 09/17 (22 att., 2 TD)
124, Murray, NO at DEN 11/29 (19 att., 2 TD)
                                                                101, Lindsay, DEN at NE 10/18 (23 att., U TD)

101, Taylor, IND vs. MIN 09/20 (26 att., 1 TD)

101, Edwards, BAL vs. DAL 12/08 (7 att., 0 TD)

101, Conner, PIT vs. CLE 10/18 (20 att., 1 TD)

100, Harris, NE at KC 10/05 (17 att., 0 TD)

100, Drake, ARI vs. BUF 11/15 (16 att., 0 TD)
122, Ahmed, MIA vs. NE 12/20 (23 att., 1 TD)
121, Gurley, ATL vs. CAR 10/11 (14 att., 1 TD)
121, Harris, NE vs. BAL 11/15 (22 att., 0 TD)
120, Cook, MIN vs. JAX 12/06 (ot) (32 att., 0 TD)
119, Henry, TEN at MIN 09/27 (26 att., 2 TD)
119, J. Robinson, JAX at LAC 10/25 (22 att., 1 TD)
118, Sanders, PHI vs. BAL 10/18 (9 att., 0 TD)
```

NFL /	LEADING	PASSERS
-------	---------	---------

			Pct		Ava	Pct		Pct	Rating
Player, Team	Att	Comp		Yds	Gain TD	TD Long	Int		Points
Rodgers, G.B.	526	-	70.7	4299	8.17 48	_	5	1.0	121.5
Watson, Hou.	544	382	70.2	4823	8.87 33	6.1 77t	7	1.3	112.4
Mahomes, K.C.	588	390	66.3	4740	8.06 38	6.5 75t	6	1.0	108.2
Allen, Buf.	572	396	69.2	4544	7.94 37	6.5 55	10	1.7	107.2
Tannehill, Ten.	481	315	65.5	3819	7.94 33	6.9 75t	7	1.5	106.5
Brees, N.O.	390	275	70.5	2942	7.54 24	6.2 52t	6	1.5	106.4
Wilson, Sea.	558	384	68.8	4212	7.55 40	7.2 62	13	2.3	105.1
Cousins, Min.	516	349	67.6	4265	8.27 35	6.8 71t	13	2.5	105.0
Brady, T.B.	610	401	65.7	4633	7.60 40	6.6 50	12	2.0	102.2
Carr, L.V.	517	348	67.3	4103	7.94 27	5.2 85t	9	1.7	101.4
Jackson, Bal.	376	242	64.4	2757	7.33 26	6.9 47	9	2.4	99.3
*Herbert, LA-C	595	396	66.6	4336	7.29 31	5.2 72t	10	1.7	98.3
Rivers, Ind.	543	369	68.0	4169	7.68 24	4.4 55	11	2.0	97.0
Stafford, Det.	528	339	64.2	4084	7.73 26	4.9 73	10	1.9	96.3
Mayfield, Cle.	486	305	62.8	3563	7.33 26	5.3 75t	8	1.6	95.9
Minshew, Jac.	327	216	66.1	2259	6.91 16	4.9 51	5	1.5	95.9
Fitzpatrick, Mia.	267	183	68.5	2091	7.83 13	4.9 70	8	3.0	95.6
K. Murray, Ariz	558	375	67.2	3971	7.12 26	4.7 80t	12	2.2	94.3
Roethlisberger, Pit.	608	399	65.6	3803	6.25 33	5.4 84t	10	1.6	94.1
Trubisky, Chi.	297	199	67.0	2055	6.92 16	5.4 53	8	2.7	93.5
Ryan, Atl.	626	407	65.0	4581	7.32 26	4.2 63	11	1.8	93.3
Bridgewater, Car.	492	340	69.1	3733	7.59 15	3.0 75t	11	2.2	92.1
Goff, LA-R	552	370	67.0	3952	7.16 20	3.6 56t	13	2.4	90.0
*Burrow, Cin.	404	264	65.3	2688	6.65 13	3.2 67	5	1.2	89.8
Dalton, Dal.	333	216	64.9	2169	6.51 14	4.2 69	8	2.4	87.3
*Tagovailoa, Mia.	290	186	64.1	1814	6.26 11	3.8 35	5	1.7	87.1
Mullens, S.F.	326	211	64.7	2437	7.48 12	3.7 49	12	3.7	84.1
Newton, N.E.	368	242	65.8	2657	7.22 8	2.2 50	10	2.7	82.9
Foles, Chi.	312	202	64.7	1852	5.94 10	3.2 50	8	2.6	80.8
Jones, NY-G	448	280	62.5	2943	6.57 11	2.5 53	10	2.2	80.4
Smith, Was.	252	168	66.7	1582	6.28 6	2.4 68t	8	3.2	78.5
Lock, Den.	443	254	57.3	2933	6.62 16	3.6 92t	15	3.4	75.4
Haskins, Was.	241	148	61.4	1439	5.97 5	2.1 50	7	2.9	73.0
Wentz, Phi.	437		57.4		6.00 16	3.7 59	15	3.4	72.8
Darnold, NY-J	364	217	59.6	2208	6.07 9	2.5 69t	11	3.0	72.7

# NFL / LEADING PASSERS, RANKS

NFL / LEADING PASSERS,	RANKS								
·			Pct		Avg	Pct		Pct	Rating
Player, Team	Att	Comp	Comp	Yds	Gain TD	TD Lon	g Int	Int	Points
Rodgers, G.B.	13	10	1	7	3 1	1	1t	1	1
Watson, Hou.	10	8	3	1	1 7t	10	7t	4	2
Mahomes, K.C.	5	6	16	2	4 4	8	5t	2	3
Allen, Buf.	6	4t	4	5	5 5	7	18t	13	4
Tannehill, Ten.	18	17	21	15	6 7t	4	7t	5	5
Brees, N.O.	23	20	2	20	14 17t	9	5t	7	6
Wilson, Sea.	7t	7	6	9	13 2t	2	31t	21	7
Cousins, Min.	15	13	9	8	2 6	5	31t	25	8
Brady, T.B.	2	2	19	3	11 2t	6	28t	16	9
Carr, L.V.	14	14	10	11	7 11	14	16t	12	10
Jackson, Bal.	24	24t	27	22	16 12t	3	16t	23	11
*Herbert, LA-C	4	4t	15	6	19 10	15	18t	10	12
Rivers, Ind.	11	12	8	10	10 17t	20	24t	17	13
Stafford, Det.	12	16	28	12	9 12t	16	18t	15	14
Mayfield, Cle.	17	18	30	18	17 12t	13	10t	9	15
Minshew, Jac.	28	27t	17	27	24 20t	17	1t	6	16
Fitzpatrick, Mia.	33	33	7	30	8 26t	18	10t	30	17
K. Murray, Ariz	7t	9	11	13	22 12t	19	28t	18	18
Roethlisberger, Pit.	3	3	20	16	31 7t	11	18t	8	19
Trubisky, Chi.	31	31	13	31	23 20t	12	10t	27	20
Ryan, Atl.	1	1	23	4	18 12t	22	24t	14	21
Bridgewater, Car.	16	15	5	17	12 24	30	24t	20	22
Goff, LA-R	9	11	12	14	21 19	26	31t	22	23
*Burrow, Cin.	22	21	22	23	25 26t	28	1t	3	24
Dalton, Dal.	27	27t	24	29	28 25	21	10t	24	25
*Tagovailoa, Mia.	32	32	29	34	30 29t	23	1t	11	26
Mullens, S.F.	29	29	26	26	15 28	24	28t	35	27
Newton, N.E.	25	24t	18	24	20 34	34	18t	28	28
Foles, Chi.	30	30	25	33	35 31	29	10t	26	29
Jones, NY-G	19	19	31	19	27 29t	32	18t	19	30
Smith, Was.	34	34	14	35	29 37t	33	10t	32	31
Lock, Den.	20	22	35	21	26 20t	27	34t	33	32
Haskins, Was.	35	36	32	36	34 41t	35	7t	29	33
Wentz, Phi.	21	23	34	25	33 20t	25	34t	34	34
Darnold, NY-J	26	26	33	28	32 32t	31	24t	31	35

	/ FOURTH-QUARTER PASSII				_		_		_	
	Player, Team		_	Comp%		YPA :		Int 0		Rating
1) 2)	Brees, N.O. Watson, Hou.	87 149	67 106	77.0 71.1	744 1415	8.55 9.50	7 8.0 13 8.7			128.7 124.4
3)	Brady, T.B.	134	92	68.7		8.43				121.2
4)	Jackson, Bal.	66	45	68.2	532	8.06	5 7.6			117.7
5)	Cousins, Min.	142	97	68.3		8.07				117.3
6)	Mahomes, K.C.	124	85	68.5						116.2
7)	Allen, Buf.	114	80	70.2		9.48	8 7.0			112.5
8)	*Tagovailoa, Mia.	65	50	76.9	478	7.35	4 6.2			110.9
9)	Roethlisberger, Pit.	147	109	74.1	959	6.52	12 8.2	3	2.0	109.8
10)	Rodgers, G.B.	111	79	71.2	876	7.89	6 5.4	1	0.9	108.5
11)	Beathard, S.F.	52	34	65.4	387	7.44	3 5.8	0	0.0	106.8
12)	Goff, LA-R	115	75	65.2	857	7.45	7 6.1	. 1	0.9	104.1
13)	Tannehill, Ten.	136	90	66.2	892	6.56				102.9
14)	*Burrow, Cin.	106	74	69.8	738	6.96	6 5.7			100.3
15)	Newton, N.E.	97	65	67.0	748	7.71	3 3.1		1.0	
16)	Wilson, Sea.	147	92	62.6		7.52			4.1	93.5
17)	Mayfield, Cle.	90	51	56.7	639	7.10	6 6.7		2.2	
18)	Prescott, Dal.	88	57	64.8	631	7.17	4 4.5		2.3	
19)	Carr, L.V.	125	82	65.6	870	6.96	7 5.6		3.2	
20) 21)	Mullens, S.F.	132 75	89 48	67.4 64.0	1055 450	7.99 6.00	6 4.5		3.8 4.0	90.9 90.4
22)	Trubisky, Chi. Minshew, Jac.	125	75	60.0	789	6.31	7 5.6		1.6	90.4
23)	Bridgewater, Car.	133	94	70.7	1129	8.49	1 0.8		2.3	
24)	Foles, Chi.	124	77	62.1	697	5.62	7 5.6		1.6	89.3
25)	Haskins, Was.	63	40	63.5	435	6.90	2 3.2		1.6	87.7
26)	K. Murray, Ariz	130	80	61.5	888		7 5.4		3.1	87.0
27)	Stafford, Det.	158	98	62.0		6.95	5 3.2		1.9	
28)	Ryan, Atl.	176	108	61.4		7.14	7 4.0		3.4	
29)	Rivers, Ind.	143	93	65.0	947	6.62	4 2.8		2.8	81.5
30)	Glennon, Jac.	50	28	56.0	309	6.18	1 2.0		0.0	81.2
31)	*Herbert, LA-C	151	99	65.6	962	6.37	4 2.6	4	2.6	81.1
32)	Fitzpatrick, Mia.	78	51	65.4	578	7.41	3 3.8	4	5.1	78.9
33)	Dalton, Dal.	92	58	63.0	500	5.43	4 4.3	3	3.3	78.2
34)	Wentz, Phi.	130	70	53.8	725	5.58	8 6.2	4	3.1	77.9
35)	Jones, NY-G	143	82	57.3	809	5.66	4 2.8	2	1.4	76.9
36)	Lock, Den.	134	75	56.0	1007	7.51	8 6.0	8	6.0	75.1
37)	Smith, Was.	71	41	57.7	433	6.10	2 2.8		4.2	67.4
38)	Flacco, NY-J	48	22	45.8	230	4.79	1 2.1		2.1	
39)	Darnold, NY-J	90	49	54.4		4.20	1 1.1		3.3	
40)	*Hurts, Phi.	51	24	47.1	315	6.18	1 2.0	3	5.9	49.1
	/ THIRD-DOWN PASSING LI		_	_	1					
	Player, Team		-	-	Yards	YPA :		Int		Rating
1)	Mahomes, K.C.	128	80	62.5	1139					116.6
2)	Rodgers, G.B.	135	86	63.7		9.84				113.4
3)	Brady, T.B.	152			1072 1251					110.4 106.6
4) 5)	Carr, L.V. Allen, Buf.	136 112	87	64.0	$\perp \angle \cup \perp$	9.20	9 6.6		۷.۷	
	AIIEII, DUI.		-7 5	67 0	020	7 40	7 6 3	2	1 0	102 1
61			75 98	67.0 62.8	829 1164	7.40	7 6.3 14 9.0			102.1
6) 7)	*Herbert, LA-C	156	98	62.8	1164	7.46	14 9.0	6	3.8	99.4
7)	*Herbert, LA-C Cousins, Min.	156 117	98 75	62.8 64.1	1164 884	7.46 1 7.56	14 9.0 8 6.8	6	3.8 2.6	99.4 99.1
7) 8)	*Herbert, LA-C Cousins, Min. Ryan, Atl.	156 117 148	98 75 93	62.8 64.1 62.8	1164 884 1013	7.46 7.56 6.84	14 9.0 8 6.8 8 5.4	6 3 2	3.8 2.6 1.4	99.4 99.1 95.4
7) 8) 9)	*Herbert, LA-C Cousins, Min. Ryan, Atl. Jackson, Bal.	156 117 148 94	98 75 93 57	62.8 64.1 62.8 60.6	1164 884 1013 676	7.46 7.56 6.84 7.19	14 9.0 8 6.8 8 5.4 8 8.5	6 3 2 4	3.8 2.6 1.4 4.3	99.4 99.1 95.4 93.2
7) 8) 9) 10)	*Herbert, LA-C Cousins, Min. Ryan, Atl. Jackson, Bal. Goff, LA-R	156 117 148 94 147	98 75 93 57 96	62.8 64.1 62.8 60.6 65.3	1164 884 1013 676 1155	7.46 7.56 6.84 7.19 7.86	14 9.0 8 6.8 8 5.4 8 8.5 6 4.1	6 3 2 4 4	3.8 2.6 1.4 4.3 2.7	99.4 99.1 95.4 93.2 91.5
7) 8) 9) 10) 11)	*Herbert, LA-C Cousins, Min. Ryan, Atl. Jackson, Bal. Goff, LA-R Brees, N.O.	156 117 148 94 147 97	98 75 93 57 96 64	62.8 64.1 62.8 60.6 65.3 66.0	1164 884 1013 676	7.46 7.56 6.84 7.19	14 9.0 8 6.8 8 5.4 8 8.5 6 4.1 5 5.2	6 3 2 4 4 4 3	3.8 2.6 1.4 4.3 2.7 3.1	99.4 99.1 95.4 93.2 91.5 91.0
7) 8) 9) 10) 11) 12)	*Herbert, LA-C Cousins, Min. Ryan, Atl. Jackson, Bal. Goff, LA-R Brees, N.O. Jones, NY-G	156 117 148 94 147 97 121	98 75 93 57 96 64 80	62.8 64.1 62.8 60.6 65.3 66.0 66.1	1164 884 1013 676 1155 689 860	7.46 7.56 6.84 7.19 7.86 7.10 7.11	14 9.0 8 6.8 8 5.4 8 8.5 6 4.1 5 5.2 4 3.3	6 3 2 4 4 3 2 2	3.8 2.6 1.4 4.3 2.7 3.1 1.7	99.4 99.1 95.4 93.2 91.5 91.0
7) 8) 9) 10) 11)	*Herbert, LA-C Cousins, Min. Ryan, Atl. Jackson, Bal. Goff, LA-R Brees, N.O.	156 117 148 94 147 97	98 75 93 57 96 64	62.8 64.1 62.8 60.6 65.3 66.0	1164 884 1013 676 1155 689	7.46 7.56 6.84 7.19 7.86 7.10	14 9.0 8 6.8 8 5.4 8 8.5 6 4.1 5 5.2	6 3 2 4 4 4 3 2 4 4 4 4 4 4 4 4 4 4 4 4 4	3.8 2.6 1.4 4.3 2.7 3.1	99.4 99.1 95.4 93.2 91.5 91.0 90.9 89.8
7) 8) 9) 10) 11) 12) 13)	*Herbert, LA-C Cousins, Min. Ryan, Atl. Jackson, Bal. Goff, LA-R Brees, N.O. Jones, NY-G Stafford, Det.	156 117 148 94 147 97 121 130	98 75 93 57 96 64 80 81	62.8 64.1 62.8 60.6 65.3 66.0 66.1 62.3	1164 884 1013 676 1155 689 860 1117	7.46 1 7.56 6.84 7.19 7.86 7.10 7.11 8.59	14 9.0 8 6.8 8 5.4 8 8.5 6 4.1 5 5.2 4 3.3 5 3.8	6 3 2 4 4 3 2 4 5 4 5	3.8 2.6 1.4 4.3 2.7 3.1 1.7 3.1	99.4 99.1 95.4 93.2 91.5 91.0
7) 8) 9) 10) 11) 12) 13) 14)	*Herbert, LA-C Cousins, Min. Ryan, Atl. Jackson, Bal. Goff, LA-R Brees, N.O. Jones, NY-G Stafford, Det. Rivers, Ind.	156 117 148 94 147 97 121 130 135	98 75 93 57 96 64 80 81 86	62.8 64.1 62.8 60.6 65.3 66.0 66.1 62.3 63.7	1164 884 1013 676 1155 689 860 1117 1029	7.46 7.56 6.84 7.19 7.86 7.10 7.11 8.59 7.62	14 9.0 8 6.8 8 5.4 8 8.5 6 4.1 5 5.2 4 3.3 5 3.8 7 5.2	6 3 2 4 4 3 2 4 5 3 3	3.8 2.6 1.4 4.3 2.7 3.1 1.7 3.1 3.7	99.4 99.1 95.4 93.2 91.5 91.0 90.9 89.8 88.8
7) 8) 9) 10) 11) 12) 13) 14) 15)	*Herbert, LA-C Cousins, Min. Ryan, Atl. Jackson, Bal. Goff, LA-R Brees, N.O. Jones, NY-G Stafford, Det. Rivers, Ind. Watson, Hou.	156 117 148 94 147 97 121 130 135 128	98 75 93 57 96 64 80 81 86 75	62.8 64.1 62.8 60.6 65.3 66.0 66.1 62.3 63.7 58.6	1164 884 1013 676 1155 689 860 1117 1029 1063	7.46 7.56 6.84 7.19 7.86 7.10 7.11 8.59 7.62 8.30	14 9.0 8 6.8 8 5.4 8 8.5 6 4.1 5 5.2 4 3.3 5 3.8 7 5.2 5 3.9	6 3 2 4 4 4 5 5 3 3 3	3.8 2.6 1.4 4.3 2.7 3.1 1.7 3.1 3.7 2.3	99.4 99.1 95.4 93.2 91.5 91.0 90.9 89.8 88.8 88.8
7) 8) 9) 10) 11) 12) 13) 14) 15)	*Herbert, LA-C Cousins, Min. Ryan, Atl. Jackson, Bal. Goff, LA-R Brees, N.O. Jones, NY-G Stafford, Det. Rivers, Ind. Watson, Hou. Bridgewater, Car.	156 117 148 94 147 97 121 130 135 128 121	98 75 93 57 96 64 80 81 86 75	62.8 64.1 62.8 60.6 65.3 66.0 66.1 62.3 63.7 58.6 66.9	1164 884 1013 676 1155 689 860 1117 1029 1063 944	7.46 7.56 6.84 7.19 7.86 7.10 7.11 8.59 7.62 8.30 7.80	14 9.0 8 6.8 8 5.4 8 8.5 6 4.1 5 5.2 4 3.3 5 3.8 7 5.2 3 2.5	6 3 2 4 4 4 5 3 3 3 3 3 3 3 2 4 2 4 2 4 2 4 2 4 3 3 3 3	3.8 2.6 1.4 4.3 2.7 3.1 1.7 3.1 3.7 2.3 2.5	99.4 99.1 95.4 93.2 91.5 91.0 90.9 89.8 88.8 88.8 88.3
7) 8) 9) 10) 11) 12) 13) 14) 15) 16) 17)	*Herbert, LA-C Cousins, Min. Ryan, Atl. Jackson, Bal. Goff, LA-R Brees, N.O. Jones, NY-G Stafford, Det. Rivers, Ind. Watson, Hou. Bridgewater, Car. Tannehill, Ten.	156 117 148 94 147 97 121 130 135 128 121 128	98 75 93 57 96 64 80 81 86 75 81	62.8 64.1 62.8 60.6 65.3 66.0 66.1 62.3 63.7 58.6 66.9 57.8	1164 884 1013 676 1155 689 860 1117 1029 1063 944 743	7.46 7.56 6.84 7.19 7.86 7.10 7.11 8.59 7.62 8.30 7.80 5.80	14 9.0 8 6.8 8 5.4 8 8.5 6 4.1 5 5.2 4 3.3 5 3.8 7 5.2 3 2.5 7 5.5	6 3 2 4 4 4 3 3 5 3 3 3 3 4 4 4 4 4 4 4 5 5 3 3 3 4 5 5 6 6 6 6 6 6 6 6 6 6 6 6 6 6 6 6 6	3.8 2.6 1.4 4.3 2.7 3.1 1.7 3.1 3.7 2.3 2.5 1.6	99.4 99.1 95.4 93.2 91.5 91.0 90.9 89.8 88.8 88.8 88.3 86.2 84.6 81.7
7) 8) 9) 10) 11) 12) 13) 14) 15) 16) 17) 18)	*Herbert, LA-C Cousins, Min. Ryan, Atl. Jackson, Bal. Goff, LA-R Brees, N.O. Jones, NY-G Stafford, Det. Rivers, Ind. Watson, Hou. Bridgewater, Car. Tannehill, Ten. Roethlisberger, Pit. Wilson, Sea. Wentz, Phi.	156 117 148 94 147 97 121 130 135 128 121 128 166	98 75 93 57 96 64 80 81 86 75 81 74	62.8 64.1 62.8 60.6 65.3 66.0 66.1 62.3 63.7 58.6 66.9 57.8	1164 884 1013 676 1155 689 860 1117 1029 1063 944 743 1048	7.46 7.56 6.84 7.19 7.86 7.10 7.11 8.59 7.62 8.30 7.80 5.80 6.31	14 9.0 8 6.8 8 5.4 8 8.5 6 4.1 5 5.2 4 3.3 5 3.8 7 5.2 7 5.5 7 4.2	6 3 2 4 4 4 3 3 2 4 5 5 3 3 3 2 4 5 5	3.8 2.6 1.4 4.3 2.7 3.1 1.7 3.1 3.7 2.3 2.5 1.6 2.4	99.4 99.1 95.4 93.2 91.5 91.0 90.9 89.8 88.8 88.8 88.3 86.2 84.6
7) 8) 9) 10) 11) 12) 13) 14) 15) 16) 17) 18) 19) 20) 21)	*Herbert, LA-C Cousins, Min. Ryan, Atl. Jackson, Bal. Goff, LA-R Brees, N.O. Jones, NY-G Stafford, Det. Rivers, Ind. Watson, Hou. Bridgewater, Car. Tannehill, Ten. Roethlisberger, Pit. Wilson, Sea. Wentz, Phi. Mayfield, Cle.	156 117 148 94 147 97 121 130 135 128 121 128 166 122 98 125	98 75 93 57 96 64 80 81 86 75 81 74 104 74 54	62.8 64.1 62.8 60.6 65.3 66.0 66.1 62.3 63.7 58.6 66.9 57.8 62.7 60.7 55.1	1164 884 1013 676 1155 689 860 1117 1029 1063 944 743 1048 791 628 751	7.46 7.56 6.84 7.19 7.86 7.10 7.11 8.59 7.62 8.30 7.80 6.31 6.48 6.41 6.01	14 9.0 8 6.8 8 5.4 8 8.5 6 4.1 5 5.2 4 3.3 7 5.2 5 3.8 7 5.2 7 5.2 7 5.3 7 5.3 7 5.3 7 4.2 7 3.3 6 4.8	6 3 2 4 4 4 5 5 3 3 5 2 4 5 5 2 4 4 5 5 2 4 4	3.8 2.6 1.4 4.3 2.7 3.1 1.7 3.1 3.7 2.3 2.5 1.6 2.4 4.1 2.0 3.2	99.4 99.1 95.4 93.2 91.5 91.0 90.9 89.8 88.8 88.3 86.2 84.6 81.7 76.4 75.8
7) 8) 9) 10) 11) 12) 13) 14) 15) 16) 17) 18) 19) 20) 21) 22)	*Herbert, LA-C Cousins, Min. Ryan, Atl. Jackson, Bal. Goff, LA-R Brees, N.O. Jones, NY-G Stafford, Det. Rivers, Ind. Watson, Hou. Bridgewater, Car. Tannehill, Ten. Roethlisberger, Pit. Wilson, Sea. Wentz, Phi. Mayfield, Cle. *Burrow, Cin.	156 117 148 94 147 97 121 130 135 128 121 128 125 98	98 75 93 57 96 64 80 81 86 75 81 74 104 74 54	62.8 64.1 62.8 60.6 65.3 66.0 66.1 62.3 63.7 58.6 66.9 57.8 62.7 60.7 55.1 55.2	1164 884 1013 676 1155 689 860 1117 1029 1063 944 743 1048 791 628 751 639	7.46 7.56 6.84 7.19 7.86 7.10 7.11 8.59 7.62 8.30 7.80 5.80 6.31 6.48 6.41 6.01 7.02	14 9.0 8 6.8 8 5.4 8 8.5 6 4.1 5 5.2 5 3.3 7 5.2 7 4.2 7 5.5 7 4.2 7 3 3.3 6 4.1	6 3 2 4 4 4 3 3 3 3 3 3 2 4 4 5 5 2 4 4 3 3 3 3 3 3 3 3 3 3 3 3 3 3 3 3 3	3.8 2.6 1.4 4.3 2.7 3.1 1.7 2.3 2.5 1.6 2.4 4.1 2.0 3.2 3.3	99.4 99.1 95.4 93.2 91.5 91.0 90.9 89.8 88.8 88.3 86.2 84.6 71.7 76.4 75.8 75.3
7) 8) 9) 10) 11) 12) 13) 14) 15) 16) 17) 18) 19) 20) 21) 22) 23)	*Herbert, LA-C Cousins, Min. Ryan, Atl. Jackson, Bal. Goff, LA-R Brees, N.O. Jones, NY-G Stafford, Det. Rivers, Ind. Watson, Hou. Bridgewater, Car. Tannehill, Ten. Roethlisberger, Pit. Wilson, Sea. Wentz, Phi. Mayfield, Cle. *Burrow, Cin. Newton, N.E.	156 117 148 94 147 97 121 130 135 128 121 128 166 122 98 91 85	98 75 93 57 96 64 81 86 75 81 74 104 74 55 55	62.8 64.1 62.8 60.6 65.3 66.0 66.1 62.3 63.7 58.6 66.9 57.8 62.7 60.7 55.1 60.4 64.7	1164 884 1013 676 1155 689 860 1117 1029 1063 944 743 1048 791 628 751 639 520	7.46 7.56 6.84 7.19 7.86 7.10 7.11 8.59 7.62 8.30 7.80 5.80 6.31 6.48 6.41 6.01 7.02 6.12	14 9.0 8 6.8 8 5.4 8 8.5 6 4.1 5 5.2 4 3.3 7 5.2 7 7 4.2 7 7 5.7 7 4.2 7 3 3.1 8 4.2 2 2.2	6 3 2 4 4 3 3 3 3 3 3 3 3 3 3 3 3 3 3 3 3	3.8 2.6 1.4 4.3 2.7 3.1 1.7 2.3 2.5 1.6 2.4 4.1 2.0 3.2 3.3 3.3	99.4 99.1 95.4 93.2 91.5 91.0 90.9 89.8 88.8 88.3 86.2 84.6 75.8 75.3 74.6
7) 8) 9) 10) 11) 12) 13) 14) 15) 16) 17) 18) 19) 20) 21) 22) 23) 24)	*Herbert, LA-C Cousins, Min. Ryan, Atl. Jackson, Bal. Goff, LA-R Brees, N.O. Jones, NY-G Stafford, Det. Rivers, Ind. Watson, Hou. Bridgewater, Car. Tannehill, Ten. Roethlisberger, Pit. Wilson, Sea. Wentz, Phi. Mayfield, Cle. *Burrow, Cin. Newton, N.E. K. Murray, Ariz	156 117 148 94 147 97 121 135 128 121 128 166 122 98 125 91 85	98 75 93 57 96 64 80 81 74 74 54 65 55 75	62.8 64.1 62.8 60.6 65.3 66.0 66.1 62.3 63.7 58.6 66.9 57.8 62.7 60.7 55.1 55.2 60.4 64.7 55.6	1164 884 1013 676 1155 689 860 1117 1029 1063 944 743 1048 791 628 751 639 520 816	7.46 7.56 6.84 7.19 7.86 7.10 7.11 8.59 7.62 8.30 7.80 5.80 6.31 6.48 6.41 6.01 7.02 6.12 6.04	14 9.0 8 6.8 8 5.4 8 8.5 6 4.1 5 5.2 4 3.3 7 5.2 7 7 4.2 7 7 5.7 7 3 3.1 6 4.8 2 2 2.4 7 5.2	6 3 2 4 4 4 5 3 3 2 4 5 5 2 4 4 5 5 2 4 4 5 5 2 4 6 6 6 6 6 6 6 6 6 6 6 6 6 6 6 6 6 6	3.8 2.6 1.4 4.3 2.7 3.1 1.7 2.3 2.5 1.6 2.4 4.1 2.0 3.3 3.3 3.5	99.4 99.1 95.4 93.2 91.5 91.0 90.9 88.8 88.8 88.3 86.2 84.6 75.8 75.3 74.6 72.3
7) 8) 9) 10) 11) 12) 13) 14) 15) 16) 17) 18) 20) 21) 22) 23) 24) 25)	*Herbert, LA-C Cousins, Min. Ryan, Atl. Jackson, Bal. Goff, LA-R Brees, N.O. Jones, NY-G Stafford, Det. Rivers, Ind. Watson, Hou. Bridgewater, Car. Tannehill, Ten. Roethlisberger, Pit. Wilson, Sea. Wentz, Phi. Mayfield, Cle. *Burrow, Cin. Newton, N.E. K. Murray, Ariz Mullens, S.F.	156 117 148 94 147 97 121 130 135 128 121 128 166 122 98 125 91 85 135 80	98 75 93 57 96 64 80 81 74 104 74 54 55 55 75	62.8 64.1 62.8 60.6 65.3 66.0 66.1 62.3 758.6 66.9 57.8 62.7 60.7 55.1 55.2 60.4 64.7 55.6 57.5	1164 884 1013 676 1155 689 860 1117 1029 1063 944 743 1048 791 628 751 639 520 816 513	7.46 7.56 6.84 7.19 7.86 7.10 7.11 8.59 7.62 8.30 7.80 5.80 6.31 6.48 6.41 6.01 7.02 6.12 6.04 6.41	14 9.0 8 6.8 8 5.4 8 8.5 6 4.1 5 5.2 4 3.3 7 5.3 3 2.5 7 7 4.2 7 5.7 7 5.7 3 3.1 6 4.8 2 2.2 7 5.2 7 5.2	6 3 2 4 4 4 3 2 4 4 5 3 3 3 6 5 5	3.8 2.6 1.4 4.3 2.7 3.1 1.7 3.1 3.7 2.3 2.5 1.6 2.4 4.1 2.0 3.2 3.3 3.5 4.4 6.3	99.4 99.1 95.4 93.2 91.5 91.0 90.9 89.8 88.8 88.3 86.2 84.6 81.7 76.4 75.3 74.6 72.3 71.5
7) 8) 9) 10) 11) 12) 13) 14) 15) 16) 17) 18) 20) 21) 22) 23) 24) 25) 26)	*Herbert, LA-C Cousins, Min. Ryan, Atl. Jackson, Bal. Goff, LA-R Brees, N.O. Jones, NY-G Stafford, Det. Rivers, Ind. Watson, Hou. Bridgewater, Car. Tannehill, Ten. Roethlisberger, Pit. Wilson, Sea. Wentz, Phi. Mayfield, Cle. *Burrow, Cin. Newton, N.E. K. Murray, Ariz Mullens, S.F. Lock, Den.	156 117 148 94 147 97 121 130 128 121 128 166 122 98 125 91 85 135	98 75 93 57 96 64 80 81 74 104 74 54 69 55 75 46	62.8 64.1 62.8 60.6 65.3 66.0 66.1 62.3 758.6 66.9 57.8 62.7 55.1 55.2 60.4 64.7 55.6 57.5 56.6	1164 884 1013 676 1155 689 860 1117 1029 1063 944 743 1048 791 628 751 639 520 816 513 866	7.46 7.56 6.84 7.19 7.86 7.10 7.11 8.59 7.62 8.30 7.80 5.80 6.31 6.48 6.41 7.02 6.04 6.41 7.10	14 9.0 8 6.8 8 5.4 8 8.5 6 4.1 5 5.2 4 3.3 7 5.2 3 2.5 7 7 4.2 7 7 5.7 3 3.1 6 4.8 2 2.2 7 5.3 3 2.5 3 3.1 6 4.8 2 2.2 7 5.3	6 3 2 4 4 3 3 2 4 5 3 3 3 6 5 5 5	3.8 2.6 1.4 4.3 2.7 3.1 1.7 3.7 2.3 2.5 1.6 2.4 4.1 2.0 3.2 3.3 3.5 4.4 6.3	99.4 99.1 95.4 93.2 91.5 90.9 89.8 88.8 88.3 86.2 84.6 81.7 76.4 75.8 75.8 75.3 74.6 72.3 71.5 69.9
7) 8) 9) 10) 11) 12) 13) 14) 15) 16) 17) 18) 19) 20) 21) 22) 23) 24) 25) 26) 27)	*Herbert, LA-C Cousins, Min. Ryan, Atl. Jackson, Bal. Goff, LA-R Brees, N.O. Jones, NY-G Stafford, Det. Rivers, Ind. Watson, Hou. Bridgewater, Car. Tannehill, Ten. Roethlisberger, Pit. Wilson, Sea. Wentz, Phi. Mayfield, Cle. *Burrow, Cin. Newton, N.E. K. Murray, Ariz Mullens, S.F. Lock, Den. Darnold, NY-J	156 117 148 94 147 97 121 130 135 128 121 128 166 122 98 125 91 85 135 80 122 112	98 75 93 57 96 64 80 81 74 104 74 55 55 55 75 46 69 59	62.8 64.1 62.8 60.6 65.3 66.0 66.1 62.3 758.6 66.9 57.8 62.7 55.1 55.2 60.4 64.7 55.6 57.5 56.6	1164 884 1013 676 1155 689 860 1117 1029 1063 944 743 1048 791 628 751 639 520 816 513 866 663	7.46 7.56 6.84 7.19 7.86 7.10 7.11 8.59 7.80 5.80 6.31 6.48 6.41 7.02 6.04 6.41 7.10 5.92	14 9.0 8 6.8 8 8.5 6 4.1 5 5.2 4 3.3 5 7 5.2 5 3 2.5 7 7 4.2 7 7 3 3.1 6 2 2.2 7 5 6.3 6 3.3 6 3.3 7 5.5 7 5.5 7 7 5.7 7 7 8 8 8 8 8 8 8 8 8 8 8 8 8 8 8 8 8	6 3 2 4 4 3 3 2 4 5 3 3 3 6 5 5 5 5 5 5 5 5 5 5 5 5 5 5 5	3.8 2.6 1.4 4.3 2.7 3.1 1.7 3.1 2.3 2.5 1.6 2.4 4.1 2.0 3.2 3.3 3.5 4.4 6.3 4.1	99.4 99.1 95.4 93.2 91.5 91.0 90.9 89.8 88.8 88.3 86.2 84.6 81.7 76.4 75.8 75.3 74.6 72.3 71.5 69.9 69.9
7) 8) 9) 10) 11) 12) 13) 14) 15) 16) 17) 18) 19) 20) 21) 22) 23) 24) 25)	*Herbert, LA-C Cousins, Min. Ryan, Atl. Jackson, Bal. Goff, LA-R Brees, N.O. Jones, NY-G Stafford, Det. Rivers, Ind. Watson, Hou. Bridgewater, Car. Tannehill, Ten. Roethlisberger, Pit. Wilson, Sea. Wentz, Phi. Mayfield, Cle. *Burrow, Cin. Newton, N.E. K. Murray, Ariz Mullens, S.F. Lock, Den.	156 117 148 94 147 97 121 130 128 121 128 166 122 98 125 91 85 135	98 75 93 57 96 64 80 81 74 104 74 54 69 55 75 46	62.8 64.1 62.8 60.6 65.3 66.0 66.1 62.3 758.6 66.9 57.8 62.7 55.1 55.2 60.4 64.7 55.6 57.5 56.6	1164 884 1013 676 1155 689 860 1117 1029 1063 944 743 1048 791 628 751 639 520 816 513 866	7.46 7.56 6.84 7.19 7.86 7.10 7.11 8.59 7.62 8.30 7.80 5.80 6.31 6.48 6.41 7.02 6.04 6.41 7.10	14 9.0 8 6.8 8 5.4 8 8.5 6 4.1 5 5.2 4 3.3 7 5.2 3 2.5 7 7 4.2 7 7 5.7 3 3.1 6 4.8 2 2.2 7 5.3 3 2.5 3 3.1 6 4.8 2 2.2 7 5.3	6 3 2 4 4 3 3 2 4 5 3 3 3 6 5 5 5 5 5 5 5 5 5 5 5 5 5 5 5	3.8 2.6 1.4 4.3 2.7 3.1 1.7 3.7 2.3 2.5 1.6 2.4 4.1 2.0 3.2 3.3 3.5 4.4 6.3	99.4 99.1 95.4 93.2 91.5 90.9 89.8 88.8 88.3 86.2 84.6 81.7 76.4 75.8 75.8 75.3 74.6 72.3 71.5 69.9

NFL .	/ LEADING RUSHERS				
Rank	Player, Team	Att	Yards		Long TD
1)	Henry, Ten.	378			
2)	Cook, Min.	312		5.0	70t 16
3)	*Taylor, Ind.		1169		
4)	Jones, G.B.	201	1104	5.5	77t 9
5t)	Montgomery, Chi.	247	1070	4.3	80t 8
5t)	*J. Robinson, Jac.	240	1070	4.5	47 7
7)	Chubb, Cle.	190	1067		
8)	Jacobs, L.V.	273	1065	3.9	28t 12
9)	Jackson, Bal. (QB)	159	1005	6.3	50t 7
	Gordon, Den.	215	986	4.6	65 9
11)	Elliott, Dal.	244	979	4.0	31 6
	Jones, T.B.	192	978	5.1	98t 7
13)	Drake, Ariz	239	955		
14)	Kamara, N.O.	187	932	5.0	49 16
15)	Sanders, Phi.	164	867		
16)	Hunt, Cle.	198	841	4.2	33 6
	K. Murray, Ariz (QB)	133	819		
	*Dobbins, Bal.	134	805	6.0	72t 9
19)	*Edwards-Helaire, K.C.	181	803	4.4	31 4
	*A. Gibson, Was.	170	795	4.7	40 11
	Edwards, Bal.	144		5.0	
	Conner, Pit.	169		4.3	
	Harris, N.E.	137	691	5.0	41 2
	Da. Johnson, Hou.	147	691		
	Singletary, Buf.	156	687		
	Gallman, NY-G	147	682		
	Carson, Sea.	141	681		
	Gurley, Atl.	195			
29)	Murray, N.O.	146			
	Gore, NY-J	187	653		
,	Davis, Car.	165	642		
	*Akers, LA-R	145	625		
	Henderson, LA-R	138	624		
	Peterson, Det.	156			
	Wilson, S.F.	126		4.8	
	Newton, N.E. (QB)	137		4.3	
	Gaskin, Mia.	142	584		
	Ekeler, LA-C	116		4.6	
	Mostert, S.F.	104	521	5.0	
	*Swift, Det.	114		4.6	
	Wilson, Sea. (QB)	83		6.2	
42)	J. Williams, G.B.	119	505		
,	Lindsay, Den.	118		4.3	55t 1
- /	*Moss, Buf.	112	481		31 4
,	Hill, Atl.	100	465		
	T. Hill, N.O. (QB)	87	457		43 8
	Michel, N.E.	79	449		
	Edmonds, Ariz	97	449		
	Watson, Hou. (QB)	90		4.9	
	Pollard, Dal.		435		
50)	ioiiaiu, Dai.	101	400	4.3	42L 4

Player, Team Barber, Was. Jones, T.B. Chubb, Cle. Murray, N.O. Brissett, Ind. Lock, Den. McKissic, Was. Bra. Allen, Cin. Armah, Car. *Burrow, Cin. Kamara, N.O.	Att 9 7 6 5 5 5 4 4	9 7 6 5 5 5 4	Pct 100.0 100.0 100.0 100.0 100.0 100.0 100.0
Jones, T.B. Chubb, Cle. Murray, N.O. Brissett, Ind. Lock, Den. McKissic, Was. Bra. Allen, Cin. Armah, Car. *Burrow, Cin.	7 6 6 5 5 5 4 4	7 6 5 5 4	100.0 100.0 100.0 100.0 100.0
Chubb, Cle. Murray, N.O. Brissett, Ind. Lock, Den. McKissic, Was. Bra. Allen, Cin. Armah, Car. *Burrow, Cin.	6 5 5 5 4 4	6 5 5 4	100.0 100.0 100.0 100.0
Murray, N.O. Brissett, Ind. Lock, Den. McKissic, Was. Bra. Allen, Cin. Armah, Car. *Burrow, Cin.	6 5 5 4 4	6 5 5 5 4	100.0 100.0 100.0 100.0
Brissett, Ind. Lock, Den. McKissic, Was. Bra. Allen, Cin. Armah, Car. *Burrow, Cin.	5 5 4 4	5 5 5 4	100.0 100.0 100.0
Lock, Den. McKissic, Was. Bra. Allen, Cin. Armah, Car. *Burrow, Cin.	5 5 4 4	5 5 4	100.0
Lock, Den. McKissic, Was. Bra. Allen, Cin. Armah, Car. *Burrow, Cin.	5 4 4	5 4	100.0
Bra. Allen, Cin. Armah, Car. *Burrow, Cin.	4 4	4	
Armah, Car. *Burrow, Cin.	4		100.0
Armah, Car. *Burrow, Cin.		Δ	
		- 1	100.0
	4	4	100.0
	4	4	100.0
	4	4	100.0
Edwards, Bal.	16	15	93.8
Newton, N.E.	13	12	92.3
J. Williams, G.B.	9	8	88.9
	8		87.5
	7	6	85.7
	7	6	
	7	6	
	6	5	83.3
	11		
	5	4	80.0
	5	4	80.0
Tannehill, Ten.	5	4	80.0
Watson, Hou.	5	4	80.0
	14		
	14	11	
	9	7	
•	10	7	
The state of the s			
<u> </u>			64.3
•			62.5
			60.0
Allen, Buf.			
Jacobs, I.V.			
	Yeldon, Buf. Edwards, Bal. Newton, N.E. J. Williams, G.B. Gurley, Atl. Brown, LA-R Hunt, Cle. Wentz, Phi. Carson, Sea. Drake, Ariz Bernard, Cin. *Tagovailoa, Mia.	Yeldon, Buf. 4 Edwards, Bal. 16 Newton, N.E. 13 J. Williams, G.B. 9 Gurley, Atl. 8 Brown, LA-R 7 Hunt, Cle. 7 Wentz, Phi. 7 Carson, Sea. 6 Drake, Ariz 11 Bernard, Cin. 5 *Tagovailoa, Mia. 5 Fannehill, Ten. 5 Watson, Hou. 5 Elliott, Dal. 14 Henry, Ten. 14 F. Hill, N.O. 9 Montgomery, Chi. 9 Montgomery, Chi. 7 Da. Johnson, Hou. 10 Snell, Pit. 7 Da. Johnson, Jac. 9 Gordon, Den. 10 Juszczyk, S.F. 6 Cook, Min. 14 Ballage, NY-J-LA-C 8 *Kelley, LA-C 10 Allen, Buf. 10	Yeldon, Buf.       4       4         Edwards, Bal.       16       15         Newton, N.E.       13       12         J. Williams, G.B.       9       8         Gurley, Atl.       8       7         Brown, LA-R       7       6         Hunt, Cle.       7       6         Wentz, Phi.       7       6         Carson, Sea.       6       5         Drake, Ariz       11       9         Bernard, Cin.       5       4         *Tagovailoa, Mia.       5       4         Fannehill, Ten.       5       4         Watson, Hou.       5       4         Elliott, Dal.       14       11         Henry, Ten.       14       11         In Hill, N.O.       9       7         Montgomery, Chi.       9       7         Montgomery, Chi.       9       7         Da. Johnson, Hou.       10       7         Snell, Pit.       12       8         *J. Robinson, Jac.       9       6         Gordon, Den.       6       4         Juszczyk, S.F.       6       4         Cook, Min.       8 </td

# NFL / LEADERS IN RECEPTIONS

NFL / LEADERS IN RECEPTIONS					
Rank Player, Team	Rec	Yards			TD
<ol> <li>Diggs, Buf.</li> </ol>	127	1535	12.1		8
2t) Hopkins, Ariz 2t) D. Adams, G.B.	115	1407	12.2	60	6
2t) D. Adams, G.B.		1374			18
4) Waller, L.V. (TE)	107	1196	11.2	38t	9
5) Kelce, K.C. (TE)	105	1416	13.5	45	11
6) Robinson, Chi.		1250			6
5) Kelce, K.C. (TE) 6) Robinson, Chi. 7t) Lockett, Sea.	100	1054	10.5	47t	10
7t) Allen, LA-C	100	992	9.9	28	8
<ol> <li>Smith-Schuster, Pit.</li> <li>Anderson, Car.</li> </ol>	97		8.6		9
10) Anderson, Car.	95	1096	11.5	75t	3
11t) Cooper, Dal.	92	1114	12.1	69	5
11t) Kupp, LA-R	92	974	10.6	55t	3
13t) Ridley, Atl.	90	1374	15.3	63	9
13t) Woods, LA-R	90	936	10.4	56t	6
15t) *Jefferson, Min.	88	1400	15.9	71t	7
15t) D. Johnson, Pit.	88	923	10.5	47	7
17t) T. Hill, K.C.	87		14.7		15
17t) McLaurin, Was.	87	1118	12.9	68t	4
19t) Metcalf, Sea.	83	1303	15.7	62	10
19t) Kamara, N.O. (RB)	83	756	9.1	52t	5
21) Beasley, Buf.	82	967	11.8	35	4
22) Cooks, Hou.	81	1150	14.2	57t	6
23) McKissic, Was. (RB)	80		7.4		2
24) Boyd, Cin.	79	841	10.6	72t	4
25) Samuel, Car.	77	851	11.1	44	3
26) M. Jones, Det.	76		12.9		
27t) *Lamb, Dal.	74		12.6		
27t) Thielen, Min.	74		12.5		
29t) Landry, Cle.	72		11.7		3
29t) Gage, Atl.	72		10.9		4
29t) L. Thomas, Was. (TE)	72		9.3		6
32t) A. Brown, Ten.		1075			
32t) M. Evans, T.B.	70		14.4		13
34t) *Higgins, Cin.	67		13.6		6
34t) Hockenson, Det. (TE)	67		10.8		
36t) Moore, Car.	66		18.1		
36t) Shepard, NY-G	66		9.9		3
38t) C. Davis, Ten.	65	984	15.1 12.9	75t	
38t) Godwin, T.B.	65				7
40t) Parker, Mia.	63		12.6		4
40t) Engram, NY-G (TE)	63		10.4		1
40t) Schultz, Dal. (TE)	63		9.8		
40t) Hines, Ind. (RB)	63		7.7		
44t) *Claypool, Pit.	62		14.1		
44t) Fant, Den. (TE)	62		10.9	37	3
46t) Sanders, N.O.	61		11.9	51	5
46t) *Mooney, Chi.	61		10.3		4
48t) *Aiyuk, S.F.	60		12.5	49	J
48t) Henry, LA-C (TE)	60		10.2		4
50t) Gallup, Dal.	59		14.3		5
50t) Meyers, N.E.	59 50		12.4		
50t) Crowder, NY-J 50t) Davis, Car. (RB)	59 50	373	11.8	69t 23	
JUL, DAVIS, Cal. (KD)	59	3/3	0.3	23	2

# NFL / RECEIVING YARDAGE LEADERS

NFL .	/ RECEIVING YARDAGE LEADE	ERS					
Rank	Player, Team		Yards	Rec	Avg	Long	TD
1)	Diggs, Buf.		1535	127	12.1	55	8
2)	Kelce, K.C. (TE)		1416	105	13.5	45	11
3)	Hopkins, Ariz		1407	115	12.2	60	6
4)	*Jefferson, Min.		1400	88	15.9	71t	7
5t)					11.9		
5t)	•		1374		15.3		9
7)	Metcalf, Sea.				15.7		10
8)	T. Hill, K.C.				14.7		
9)	Robinson, Chi.		1250	102	12.3	42	
	Waller, L.V. (TE)		1196	107	11.2	38t	9
	Moore, Car.		1193	66	18.1	74t	
	Cooks, Hou.		1150		14.2		
	McLaurin, Was.				12.9		
	Cooper, Dal.		1114		12.1		
	Anderson, Car.				11.5		3
	A. Brown, Ten.		1075		15.4		
	Lockett, Sea.				10.5		
	M. Evans, T.B.		1006		14.4		13
					9.9		8
	Allen, LA-C C. Davis, Ten.		984		15.1		5
	The state of the s		978		12.9		
	M. Jones, Det.						
	Kupp, LA-R		974		10.6		
	Beasley, Buf.		967		11.8		
	Woods, LA-R		936		10.4		6
	*Lamb, Dal.		935		12.6		
	Thielen, Min.		925		12.5		14
	D. Johnson, Pit.		923		10.5		7
	*Higgins, Cin.		908			67	
29)	Agholor, L.V.		896		18.7		8
30)	Fuller, Hou.		879		16.6		
	*Claypool, Pit.		873		14.1		9
32)	*Jeudy, Den.		856		16.5		
33)			851		11.1		3
	Gallup, Dal.		843		14.3		5
35)	2 ,		841		10.6		
	Godwin, T.B.		840		12.9		7
	Landry, Cle.		840		11.7		3
38)	•		831		8.6		9
39)	Parker, Mia.		793		12.6		4
40)	· · · · · · · · · · · · · · · · · · ·		786		10.9		4
	J. Jones, Atl.		771		15.1		3
42)	M. Brown, Bal.		769	58	13.3	70t	
43)	Hilton, Ind.		762	56	13.6	50	5
44t)	Kamara, N.O. (RB)		756		9.1		
	Williams, LA-C		756		15.8		
46)	D. Slayton, NY-G		751	50	15.0	41t	3
47)	*Aiyuk, S.F.		748	60	12.5	49	5
48)	Patrick, Den.		742	51	14.5	61	6
49)	Meyers, N.E.		729	59	12.4	35	0
50)	Sanders, N.O.		726	61	11.9		5

# NFL / THIRD-DOWN RECEIVING LEADERS

NFL	/ THIRD-DOWN RECEIVING	LEADERS				
	Player, Team		Yards	Avg L	ong I	'D
	Allen, LA-C	33	353		28	6
2)	Smith-Schuster, Pit.	32			26	4
3)	D. Adams, G.B.	29		14.0		4
4t)		28	355	12.7		4
,	Waller, L.V. (TE)	28		12.6		1
4t)		28				1
4t)	Diggs, Buf.	28				1
8)	Gage, Atl.	27	303			1
	*Lamb, Dal.	26	379			2
,	Kupp, LA-R	26		14.2		1
	Kelce, K.C. (TE)	25				2
		23	262	11.4	53	0
	Engram, NY-G (TE)					
	*Claypool, Pit.	22		17.0		2
	Ridley, Atl.	22				4
	D. Johnson, Pit.	22		9.4		1
	*Jefferson, Min.	20				1
	Metcalf, Sea.	20				1
	McKissic, Was. (RB)	20				0
	T. Hill, K.C.	19				
	Crowder, NY-J	19				4
19t)	Boyd, Cin.	19	264	13.9	72t	3
19t)	M. Jones, Det.	19	251	13.2	27t	3
19t)	McLaurin, Was.	19	248	13.1	33	1
19t)	Woods, LA-R	19	208	10.9		3
19t)	Robinson, Chi.	19	206	10.8	24	0
19t)	Firkser, Ten. (TE)	19	157	8.3	20	0
	*Jeudy, Den.	18	342	19.0		2
27t)	A. Brown, Ten.	18	240	13.3	40t	3
27t)	Tate, NY-G	18	219	12.2	39	0
	Hockenson, Det. (TE)	18	199			0
	Henry, LA-C (TE)	18		9.6		2
	Williams, LA-C	17	324	19.1		2
	Godwin, T.B.	17	254			2
	Renfrow, L.V.	17	253			1
	*Shenault, Jac.	17	184			1
	Beasley, Buf.	17	183	10.8		1
	Anderson, Car.	17	177			2
	Ward, Phi.	17	164			2
	Meyers, N.E.	17	155	9.1		0
		17	133	7.8		2
	L. Thomas, Was. (TE)					
	Kamara, N.O. (RB)	17	113			1
	Moore, Car.	16	267	16.7	57t	1
	Andrews, Bal. (TE)	16				3
	Patrick, Den.	16	249			2
	Hilton, Ind.	16	195	12.2		3
	Bourne, S.F.	16				0
	M. Evans, T.B.	16				4
	Fant, Den. (TE)	16		10.3		0
42t)	Ebron, Pit. (TE)	16				1
42t)	Lockett, Sea.	16	150	9.4	21	1
42t)	Shepard, NY-G	16	135	8.4	24	1
42t)	White, N.E. (RB)	16	113	7.1	21	0

NFL / LEADING SCORERS, NONKICKERS									
Rank	Player, Team	TD	Rush	Rec	Ret	X2	Pts		
1)	Kamara, N.O. (RB)	21	16	5	0	0	126		
2t)	D. Adams, G.B. (WR)	18	0	18	0	0	108		
2t)	Cook, Min. (RB)	17	16	1	0	3	108		
4)	Henry, Ten. (RB)	17	17	0	0	1	104		
5)	T. Hill, K.C. (WR)	17	2	15	0	0	102		
6)	Thielen, Min. (WR)	14	0	14	0	1	86		
7t)	M. Evans, T.B. (WR)	13	0	13	0	0	78		
7t)	Newton, N.E. (QB)	13	12	1	0	0	78		
9t)	A. Brown, Ten. (WR)	12	0	11	1	0	72		
9t)	Chubb, Cle. (RB)	12	12	0	0	0	72		
9t)	Jacobs, L.V. (RB)	12	12	0	0	0	72		
9t)	*Taylor, Ind. (RB)	12	11	1	0	0	72		
13)	Kelce, K.C. (TE)	11	0	11	0	1	68		
14t)	*Claypool, Pit. (WR)	11	2	9	0	0	66		
	*A. Gibson, Was. (RB)	11	11	0	0	0	66		
	Hunt, Cle. (RB)	11	6	5	0	0	66		
	Jones, G.B. (RB)	11	9	2	0	0	66		
	K. Murray, Ariz (QB)	11	11	0	0	0	66		
	Tonyan, G.B. (TE)	11	0	11	0	0	66		
	Montgomery, Chi. (RB)	10	8	2	0	1	62		
	*J. Robinson, Jac. (RB)	10	7	3	0	1	62		
	Drake, Ariz (RB)	10	10	0	0	0	60		
	Gordon, Den. (RB)	10	9	1	0	0	60		
	Lockett, Sea. (WR)	10	0	10	0	0	60		
	Metcalf, Sea. (WR)	10	0	10	0	0	60		
	*Swift, Det. (RB)	10	8	2	0	0	60		
	Wilson, S.F. (RB)	10	7	3	0	0	60		
28)	*Dobbins, Bal. (RB)	9	9	0	0	2	58		
,	Ridley, Atl. (WR)	9	0	9	0	1	56		
	Smith-Schuster, Pit. (WR)	9	0	9	0	1	56		
	Waller, L.V. (TE)	9	0	9	0	1	56		
	Allen, Buf. (QB)	9	8	1	0	0	54		
	Carson, Sea. (RB)	9	5	4	0	0	54		
	Gurley, Atl. (RB)	9	9	0	0	0	54		
	T. Hill, N.O. (QB)	9	8	1	0	0	54		
	M. Jones, Det. (WR)	9	0	9	0	0	54		
	J. Smith, Ten. (TE)	9	1	8	0	0	54		
	Allen, LA-C (WR)	8	0	8	0	1	50		
	Elliott, Dal. (RB)	8	6	2	0	1	50		
	Agholor, L.V. (WR)	8	0	8	0	0	48		
	M. Brown, Bal. (WR)	8	0	8	0	0	48		
	Davis, Car. (RB)	8	6	2	0	0	48		
	Diggs, Buf. (WR)	8	0	8	0	0	48		
	Fuller, Hou. (WR)	8	0	8	0	0	48		
		8	0	8	0	0	48		
	Graham, Chi. (TE)	8	6	2	0	0	48		
	Da. Johnson, Hou. (RB)	8	7	1	0	0	48		
	Jones, T.B. (RB)	8	2	6	0	0	48		
	Woods, LA-R (WR)	7	0	6 7		2			
	*Jefferson, Min. (WR)	7	7	0	0	2	46 46		
496)	Tannehill, Ten. (QB)	/	/	U	U	2	40		

	/ LEADING SCORERS, KICKERS					
	Player, Team	PAT		Pct		
	Carlson, L.V.		33/35	.943		
1t)	Koo, Atl.		37/39			144
	Sanders, Mia.		36/39			
4)	*Bass, Buf.		28/34			
5)	*Blankenship, Ind.		32/37			139
6)	Succop, T.B.		28/31			136
7)	Zuerlein, Dal.		34/41			135
8)	Tucker, Bal.	52/53	26/29	.897	55	130
9t)	Lutz, N.O.	57/58	23/28	.821	53	126
9t)	Santos, Chi.	36/37	30/32	.938	55	126
11)	Butker, K.C.	48/54	25/27	.926	58	123
12)	Myers, Sea.	49/53	24/24	1.000	61	121
13)	Slye, Car.	33/36	29/36	.806	56	120
14)	Fairbairn, Hou.	37/40	27/31	.871	54	118
15)	Gano, NY-G		31/32			114
16)	Hopkins, Was.	30/32	27/34	.794	51	111
17t)	Badgley, LA-C		24/33			
	Folk, N.E.		26/28			
	McManus, Den.		28/34			
	Crosby, G.B.		16/16			
	Prater, Det.		21/28			
	Gostkowski, Ten.		18/26			100
,	Parkey, Cle.		19/22			100
	Gould, S.F.		19/23			93
	Boswell, Pit.		19/20			91
	Bullock, Cin.		21/26			87
	Gonzalez, Ariz		16/22			
	D. Bailey, Min.		15/22			
	Elliott, Phi.		14/19			
	Gay, IndLA-R		14/16			
	*Sloman, LA-R-Ten.		10/13			
	Ficken, NY-J		13/15			
			8/11			
33) 34)	Rosas, Jac. Castillo, NY-J					
			8/13			30
	Nugent, Ariz	7/7	, -	.875		
	Seibert, CleCin.		6/9			26
	Lambo, Jac.	8/10		1.000		23
	Wright, Pit.	7/7	,	1.000		
	McLaughlin, ALL totals	5/6		.800		
	Vizcaino, MinS.F.	2/ 2		1.000		
	Forbath, CarChiLA-R	4/5		.667		10
	Brown, Jac.	1/ 1		.500		
	Fry, Atl.	1/ 2		1.000		
44)	•	2/ 2		.000		_
,	Russolino, Den.	1/ 3		.000		1
45t)	*Wright, JacLA-R	1/ 2	0/0			1
,		0/0	0/1			

NFL ,	/ TOUCHBACKS ON KICKOFFS	
Rank	Player, Team	TB
1)	Pinion, T.B.	85
2)	Butker, K.C.	72
3t)	*Bass, Buf.	71
3t)	Lutz, N.O.	71
3t.)	Slve, Car.	71
6t)	Hopkins, Was.	65
6t)	Tucker, Bal.	65
8)	Sanders, Mia.	64
	Carlson, L.V.	61
10)	Zuerlein, Dal.	60
11)	McManus, Den.	54
12)	D. Bailey, Min.	53
13t)	Fairbairn, Hou.	52
13t)	Myers, Sea.	52
15)	Gostkowski, Ten.	51
16)	Long, LA-C	49
17)	Crosby, G.B. Elliott, Phi.	48
18)	Elliott, Phi.	46
19)	Parkey, Cle.	45
20)	Parkey, Cle. Boswell, Pit.	44
21)	Bullock, Cin.	43
22t)	Bailey, N.E.	42
22t)	Santos, Chi.	42
22t)	Wishnowsky, S.F.	42
	Gonzalez, Ariz	36
26)	Sanchez, Ind.	33
27)	Gano, NY-G	30
28t)	Gay, IndLA-R	28
28t)	Koo, Atl.	28
	Cooke, Jac.	25
31)	*Sloman, LA-R-Ten.	24
32)	Fox, Det.	19
33)	Ficken, NY-J	18
34t)	*Hofrichter, Atl.	16
34t)	*Mann, NY-J	16
36)	*Mann, NY-J Rosas, Jac.	15
37t)	*Blankenship, Ind.	13
37t)	Seibert, CleCin.	13
39)	Prater, Det.	7
40t)	Forbath, CarChiLA-R	4
40t)	J. Scott, G.B.	4
42)	Nugent, Ariz	3
43t)	Fry, Atl.	2
43t)	Lambo, Jac.	2
45t)	Gould, S.F.	1
45t)	Vizcaino, MinS.F.	1
	Wright, Pit.	1
	÷ .	

# NFL / MOST YARDS FROM SCRIMMAGE

NFL ,	/ MOST YARDS FROM SCRIMMAGE		Total		Rii	shin	r	Rece	eivi	าส
Rank	Player, Team	Yards	Att+Rec	Ava	Yards		_	Yards		_
1)	Henry, Ten. (RB)	2141	397	_	2027		_	114		6.0
2)	Cook, Min. (RB)	1918		5.4	1557		5.0	361	44	8.2
3)	Kamara, N.O. (RB)	1688				187	5.0	756	83	9.1
4)	Diggs, Buf. (WR)	1536		12.0	1	1	1.0			12.1
5)	Montgomery, Chi. (RB)	1508		5.0	1070		4.3	438	54	8.1
6)	*Taylor, Ind. (RB)	1468		5.5	1169		5.0	299	36	8.3
7)	Jones, G.B. (RB)	1459			1104		5.5	355	47	7.6
8)	Kelce, K.C. (TE)	1416		13.5	0	0				13.5
9)	*J. Robinson, Jac. (RB)	1414			1070	-	4.5	344	49	7.0
10)	Hopkins, Ariz (WR)	1408		12.1	1	1	1.0			12.2
11)	*Jefferson, Min. (WR)	1402		15.8	2	1	2.0	1400		15.9
12)	T. Hill, K.C. (WR)	1399		14.0	123	13	9.5	1276		14.7
13)	Ridley, Atl. (WR)	1375		14.5	1	5	0.2	1374		15.3
14)	D. Adams, G.B. (WR)	1374		11.9	0	0				11.9
15)	Elliott, Dal. (RB)	1317		4.4		244	4.0	338	52	6.5
16t)	Jacobs, L.V. (RB)	1303	306	4.3	1065	273	3.9	238	33	7.2
	Metcalf, Sea. (WR)	1303		15.7	0	0		1303		15.7
18)	Robinson, Chi. (WR)	1249	103	12.1	-1	1	-1.0	1250	102	12.3
19)	Chubb, Cle. (RB)	1217	206	5.9	1067	190	5.6	150	16	9.4
20)	Moore, Car. (WR)	1215	68	17.9	22	2	11.0	1193	66	18.1
21)	Waller, L.V. (TE)	1196	107	11.2	0	0		1196	107	11.2
22)	Cooks, Hou. (WR)	1150	81	14.2	0	0		1150	81	14.2
23)	McLaurin, Was. (WR)	1148	89	12.9	30	2	15.0	1118	87	12.9
24)	Hunt, Cle. (RB)	1145	236	4.9	841	198	4.2	304	38	8.0
25)	Gordon, Den. (RB)	1144	247	4.6	986	215	4.6	158	32	4.9
26)	Jones, T.B. (RB)	1143	220	5.2	978	192	5.1	165	28	5.9
27)	Cooper, Dal. (WR)	1128	98	11.5	14	6	2.3	1114	92	12.1
28)	Anderson, Car. (WR)	1111	99	11.2	15	4	3.8	1096	95	11.5
29)	*Edwards-Helaire, K.C. (RB)	1100	217	5.1	803	181	4.4	297	36	8.3
30)	Drake, Ariz (RB)	1092	264	4.1		239	4.0	137	25	5.5
31)	Woods, LA-R (WR)	1091	114	9.6	155	24	6.5	936		10.4
32)	A. Brown, Ten. (WR)	1075		15.4	0	0		1075		15.4
33)	Sanders, Phi. (RB)	1064	192	5.5		164	5.3	197	28	7.0
34)	Lockett, Sea. (WR)	1054		10.5	0	0				10.5
35)	Samuel, Car. (WR)	1051	118		200	41	4.9	851		11.1
36)	*A. Gibson, Was. (RB)	1042		5.1		170	4.7	247	36	6.9
37)	*Lamb, Dal. (WR)	1017		12.1	82	10	8.2	935		12.6
38)	Davis, Car. (RB)	1015		4.5		165	3.9	373	59	6.3
39)	Kupp, LA-R (WR)	1007		10.5	33	4	8.3	974		10.6
40)	M. Evans, T.B. (WR)	1006		14.4	0	0		1006		14.4
	Jackson, Bal. (QB)	1005		6.3	1005		6.3	0	0	
,	Da. Johnson, Hou. (RB)	1005				147	4.7	314	33	9.5
43)	Allen, LA-C (WR)	991		9.8	-1		-1.0		100	9.9
44)	C. Davis, Ten. (WR)	984		15.1	0	0		984		15.1
45)	M. Jones, Det. (WR)	978		12.9	0	0		978		12.9
46)	Gaskin, Mia. (RB)	972		5.3		142	4.1	388	41	9.5
47)	Carson, Sea. (RB)	968				141	4.8	287	37	7.8
48)	Beasley, Buf. (WR)	967		11.8	0	1		967		11.8
49)	Singletary, Buf. (RB)	956				156	4.4	269	38	7.1
50)	McKissic, Was. (RB)	954	165	5.8	365	85	4.3	589	80	7.4

NFL ,	/ LEADERS IN FIRST DOWNS			
Rank	Player, Team	Rush	Rec	Tot
	Cook, Min. (RB)	91	17	108
2)	Henry, Ten. (RB)	98	4	102
3)	Kamara, N.O. (RB)	58		93
4)	Montgomery, Chi. (RB)	59	25	84
5)	Elliott, Dal. (RB)	62	20	
6)	*Taylor, Ind. (RB)	69		
7)	Kelce, K.C. (TE)	0	79	79
	Hopkins, Ariz (WR)	0		75
9t)	D. Adams, G.B. (WR)	0		
9t)	Diggs, Buf. (WR)	0	73	73
	Jacobs, L.V. (RB)	61		
12t)	*J. Robinson, Jac. (RB)	54	15	69
	Waller, L.V. (TE)	0	69	69
14)	Robinson, Chi. (WR)	0		68
15)	Jones, G.B. (RB)	52		67
16)	Ridley, Atl. (WR) Drake, Ariz (RB)	1	65	66
17)	Drake, Ariz (RB)	59	5	64
18t)	Hunt, Cle. (RB)	44	19	63
18t)	Metcalf, Sea. (WR)	0	63	63
	T. Hill, K.C. (WR)	5	57	62
21t)	Allen, LA-C (WR)	0	61	61
21t)	Chubb, Cle. (RB)	55	6	61
23)	*Jefferson, Min. (WR)	0	58	58
24t)	Carson, Sea. (RB)	43		
	Lockett, Sea. (WR)	0		
	McKissic, Was. (RB)	25		57
	Newton, N.E. (QB)	55	2	
	Jackson, Bal. (QB)	56		
	A. Brown, Ten. (WR)	0		
	Cooper, Dal. (WR)	1		
	Davis, Car. (RB)	38		
	M. Evans, T.B. (WR)	0		
	Woods, LA-R (WR)	9		
	Da. Johnson, Hou. (RB)	38		54
	Moore, Car. (WR)	1		
	Beasley, Buf. (WR)	0		
	Gordon, Den. (RB)	46		
	*Higgins, Cin. (WR)	1	52	
	McLaurin, Was. (WR)	2	51	
	Conner, Pit. (RB)	42		
	Cooks, Hou. (WR)	0		52
	Gurley, Atl. (RB)	45		
	M. Jones, Det. (WR)	0		52
	K. Murray, Ariz (QB)	52		
	Thielen, Min. (WR)	0		
	*Edwards-Helaire, K.C. (RB)			
	Gage, Atl. (WR)	1		
	Anderson, Car. (WR)	1		
	Jones, T.B. (RB)	48		
48t)	*Lamb, Dal. (WR)	4	46	50

# NFL / LEADING PUNTERS

NF.T	/ LEADING PUNTERS												
											Ret		
	Player, Team		Yards										Avg
1)	Bojorquez, Buf.	41			50.8	7	0	4	8				44.0
2)	M. Dickson, Sea.	61			49.6	6	0	8	6				44.4
3)	Fox, Det.	59			49.1	7	0	11	4				44.8
4)	Bailey, N.E.	55			48.7	5	0	15	5	12			45.6
5)	Way, Was.	73			48.0	3	0	9	0				44.3
6)	Cooke, Jac.	56			47.7	5	0	13	6	21			43.2
7)	Huber, Cin.	71	3350	72	47.2	7	0	15	4	29	170	19	42.8
8)	Wishnowsky, S.F.	66	3093	60	46.9	6	1	5	4	23	183	25	41.6
9)	Long, LA-C	57	2669	63	46.8	3	3	4	5	37	564	12	34.1
10)	Martin, Den.	65	3040	69	46.8	4	1	4	16	28	226	19	41.4
11)	Johnston, Phi.	71	3318	66	46.7	6	1	5	6	41	274	26	40.6
12)	Anger, Hou.	54	2505	67	46.4	6	0	4	4	19	128	19	41.8
13)	*Charlton, Car.	45	2082	67	46.3	3	0	6	2	18	184	21	40.8
14)	Sanchez, Ind.	42	1940	60	46.2	4	1	6	3	19	141	18	40.0
15)	Berry, Pit.	57	2609	62	45.8	3	0	4	7	21	242	23	40.5
16)	O'Donnell, Chi.	64	2924	64	45.7	5	0	10	2	25	294	28	39.5
17)	Hekker, LA-R	68	3099	63	45.6	5	1	9	11	23	297	28	39.2
18)	J. Scott, G.B.	46	2092	62	45.5	3	1	7	9	17	291	15	37.0
19)	Pinion, T.B.	55	2486	62	45.2	2	0	6	9	23	236	19	40.2
20)	Colquitt, Min.	54	2435	59	45.1	3	2	6	1	33	321	11	36.7
21)	*T. Townsend, K.C.	52	2339	67	45.0	6	0	5	8	15	119	20	40.4
22)	Lee, Ariz	58	2600	61	44.8	5	0	9	2	22	201	21	39.6
23)	Dixon, NY-G	65	2911	71	44.8	6	1	14	2	25	232	28	38.8
24)	Haack, Mia.	68	3040	63	44.7	2	0	15	5	24	297	26	39.8
25)	Koch, Bal.	51	2268	59	44.5	1	0	5	8	17	82	22	42.5
26)	Cole, L.V.	44	1939	63	44.1	2	0	6	6	14	133	20	40.1
27)	Gillan, Cle.	51	2244	59	44.0	3	0	4	4	25	229	14	38.3
28)	*Mann, NY-J	82	3598	60	43.9	5	0	10	9	38	446	19	37.2
29)	Morstead, N.O.	62	2674	58	43.1	2	0	5	6	20	46	23	41.7
30)	*Hofrichter, Atl.	56	2381	57	42.5	2	0	5	4	26	142	17	39.3

# NFL / LEADING PUNTERS, NET AVERAGE

	,												Net
	Player, Team		Yards	_	_								Avg
1)	Bailey, N.E.	55			48.7	5	0	15	5	12			45.6
2)	Fox, Det.	59			49.1	7	0	11	4				44.8
3)	M. Dickson, Sea.	61			49.6	6	0	8	6				44.4
4)	Way, Was.	73	3504			3	0	9	0				44.3
5)	Bojorquez, Buf.	41			50.8	7	0	4	8				44.0
6)	Cooke, Jac.	56			47.7		0	13	6				43.2
7)	Huber, Cin.	71			47.2	7	0	15	4				42.8
8)	Koch, Bal.	51			44.5	1	0	5	8	17			42.5
9)	Anger, Hou.	54	2505	67	46.4	6	0	4	4	19	128	19	41.8
10)	Morstead, N.O.	62	2674	58	43.1	2	0	5	6	20	46	23	41.7
11)	Wishnowsky, S.F.	66	3093	60	46.9	6	1	5	4	23	183	25	41.6
12)	Martin, Den.	65	3040	69	46.8	4	1	4	16	28	226	19	41.4
13)	*Charlton, Car.	45	2082	67	46.3	3	0	6	2	18	184	21	40.8
14)	Johnston, Phi.	71	3318	66	46.7	6	1	5	6	41	274	26	40.6
15)	Berry, Pit.	57	2609	62	45.8	3	0	4	7	21	242	23	40.5
16)	*T. Townsend, K.C.	52	2339	67	45.0	6	0	5	8	15	119	20	40.4
17)	Pinion, T.B.	55	2486	62	45.2	2	0	6	9	23	236	19	40.2
18)	Cole, L.V.	44	1939	63	44.1	2	0	6	6	14	133	20	40.1
19)	Sanchez, Ind.	42	1940	60	46.2	4	1	6	3	19	141	18	40.0
20)	Haack, Mia.	68	3040	63	44.7	2	0	15	5	24	297	26	39.8
21)	Lee, Ariz	58	2600	61	44.8	5	0	9	2	22	201	21	39.6
22)	O'Donnell, Chi.	64	2924	64	45.7	5	0	10	2	25	294	28	39.5
23)	*Hofrichter, Atl.	56	2381	57	42.5	2	0	5	4	26	142	17	39.3
24)	Hekker, LA-R	68	3099	63	45.6	5	1	9	11	23	297	28	39.2
25)	Dixon, NY-G	65	2911	71	44.8	6	1	14	2	25	232	28	38.8
26)	Gillan, Cle.	51	2244	59	44.0	3	0	4	4	25	229	14	38.3
27)	*Mann, NY-J	82	3598	60	43.9	5	0	10	9	38	446	19	37.2
28)	J. Scott, G.B.	46	2092	62	45.5	3	1	7	9	17	291	15	37.0
29)	Colquitt, Min.	54			45.1	3	2	6	1				36.7
30)	Long, LA-C	57	2669	63	46.8	3	3	4	5	37	564	12	34.1
,	- ·												

NFL / PUNT RETURN LEADERS						
Rank Player, Team	Ret	FC	Yards	Avg	Long	
1) Olszewski, N.E.	20	11	346	17.3	70t	
2) Renfrow, L.V.	23	10	265	11.5	32	
3) Grant, Mia.	29	8	330	11.4	88t	
4) McCloud, Pit.	29	19	298	10.3	57	
5) Erickson, Cin.	23	20	232	10.1	29	
6) Hines, Ind.	30	14	300	10.0	26	
7) Roberts, Buf.	29	12	286	9.9	38	
0) 5	0.0		000	0 0	4.0	

7) Roberts, Buf. 29 12 286 9.9 38 0
8) Raymond, Ten. 23 11 208 9.0 40 0
9) \*Proche, Bal. 23 16 198 8.6 20 0
10) Webster, LA-R 25 17 185 7.4 34 0
11) \*Lamb, Dal. 24 9 172 7.2 27 0
12) Hardman, K.C. 25 13 176 7.0 67t 1
13) S. Sims, Was. 24 19 160 6.7 22 0
14) Ward, Phi. 21 22 134 6.4 22 0
15) Kirk, Ariz 22 10 132 6.0 24 0
16) Cooper, Car. 20 18 117 5.9 20 0

# NFL / KICKOFF RETURN LEADERS

	HIGHOIT IMIGIA BEIDEIN					
Rank	Player, Team	Ret	Yards	Avg	Long	TD
1)	Roberts, Buf.	32	961	30.0	60	0
2)	Patterson, Chi.	35	1017	29.1	104t	1
3)	*Rodgers, Ind.	24	692	28.8	101t	1
4)	Agnew, Det.	28	783	28.0	71	0
5)	*Duvernay, Bal.	21	578	27.5	93t	1
6)	B. Wilson, Cin.	24	629	26.2	103t	1
7)	Ballentine, NY-G-NY-J	21	505	24.0	66	0
8)	Pollard, Dal.	32	766	23.9	67	0
9)	McCloud, Pit.	28	646	23.1	49	0
10)	D. Lewis, NY-G	24	538	22.4	48	0
11)	D. Johnson, Was.	26	573	22.0	46	0
12)	Scott, Phi.	28	590	21.1	46	0
13)	*Reed, LA-C	21	435	20.7	46	0

#### NFL / LEADERS IN INTERCEPTIONS

10 9 6 5 5 5 4 4 4 4 4 4 4 4 4	80 70 90 57 33 111 77 45 42 21 17	7.7 8.9 11.7 18.0 11.4 6.6 27.8 19.3 11.3 10.5 5.3 4.3 3.3	29 30 25t 46 32 16 68 37 29t 34 19	0 0 1 0 0 0 0 0 1 1 0
9 6 5 5 5 5 4 4 4 4 4 4 4 4 4 4 4 4 4 4 4	80 70 90 57 33 111 77 45 42 21 17	8.9 11.7 18.0 11.4 6.6 27.8 19.3 11.3 10.5 5.3 4.3 3.3	30 25t 46 32 16 68 37 29t 34 19	0 1 0 0 0 0 0 1 1 0 0
6 5 5 5 4 4 4 4 4 4 4 4 4 4 4 4 4 4 4 4	70 90 57 33 111 77 45 42 21 17	11.7 18.0 11.4 6.6 27.8 19.3 11.3 10.5 5.3 4.3 3.3	25t 46 32 16 68 37 29t 34 19	1 0 0 0 0 1 1 0 0
5 5 5 4 4 4 4 4 4 4 4 4 4 4 4 4 4 4 4 4	90 57 33 111 77 45 42 21 17	18.0 11.4 6.6 27.8 19.3 11.3 10.5 5.3 4.3 3.3	46 32 16 68 37 29t 34 19	0 0 0 0 1 1 0 0
5 5 4 4 4 4 4 4 4 4 4 4 4 4 4 4 4 4 4 4	57 33 111 77 45 42 21 17	11.4 6.6 27.8 19.3 11.3 10.5 5.3 4.3 3.3	32 16 68 37 29t 34 19	0 0 0 1 1 0 0
5 4 4 4 4 4 4 4 4	33 111 77 45 42 21 17	6.6 27.8 19.3 11.3 10.5 5.3 4.3 3.3	16 68 37 29t 34 19	0 0 1 1 0 0
4 4 4 4 4 4 4	111 77 45 42 21 17 13	27.8 19.3 11.3 10.5 5.3 4.3 3.3	68 37 29t 34 19	0 1 1 0 0
4 4 4 4 4 4 4	77 45 42 21 17 13	19.3 11.3 10.5 5.3 4.3 3.3	37 29t 34 19 12	1 1 0 0
4 4 4 4 4 4	45 42 21 17 13	11.3 10.5 5.3 4.3 3.3	29t 34 19 12	1 0 0 0
4 4 4 4 4	42 21 17 13	10.5 5.3 4.3 3.3	34 19 12	0 0 0
4 4 4 4	21 17 13	5.3 4.3 3.3	19 12	0
4 4 4	17 13	4.3	12	0
4 4 4	13	3.3		
4 4			9	Ω
4				0
		2.8		0
	0	0.0	0	0
3	119	39.7	84t	2
3	110	36.7	66	0
3	89	29.7	47	0
3	88	29.3	76t	1
3	86	28.7	78t	1
3	67	22.3	50t	1
3	58	19.3	35t	1
3				0
3	53	17.7	25	0
				1
				0
	45	15.0	43t	1
				0
				0
				0
	28	9.3	28	0
				0
				0
				0
				0
				0
				0
				0
3				0
	3 3 3 3 3 3	4 0 3 119 3 110 3 89 3 88 3 86 3 67 3 58 3 53 3 53 3 45 3 45 3 42 3 37 3 28 3 26 3 23 3 19 3 13 3 12 3 7 3 5	4 11 2.8 4 0 0.0 3 119 39.7 3 110 36.7 3 89 29.3 3 86 28.7 3 67 22.3 3 58 19.3 3 58 19.3 3 53 17.7 3 45 15.0 3 45 15.0 3 45 15.0 3 47 12.3 3 28 9.3 3 26 8.7 3 20 6.7 3 19 6.3 3 12 4.0 3 7 2.3 5 1.7	4 11 2.8 6 4 0 0.0 0 3 119 39.7 84t 3 110 36.7 66 3 89 29.7 47 3 88 29.3 76t 3 67 22.3 50t 3 58 19.3 35t 3 58 19.3 35t 3 53 17.7 25 3 53 17.7 36t 3 45 15.0 37 3 45 15.0 43t 3 43 14.3 33 3 42 14.0 39 3 37 12.3 20 3 28 9.3 28 3 26 8.7 23 3 23 7.7 16 3 20 6.7 16 3 19 6.3 19 3 13 4.3 13 3 12 4.0 12 3 7 2.3 7 5 1.7 8

NFL	/ LEADERS IN SACKS	
Rank	Player, Team	Sacks
1)	T. Watt, Pit. (LB)	15.0
2t)	Donald, LA-R (DE)	13.5
2t)	Hendrickson, N.O. (DE)	13.5
4t)	Reddick, Ariz (LB)	12.5
4t)	Z. Smith, G.B. (LB)	12.5
6)	Garrett, Cle. (DE)	12.0
7)	L. Williams, NY-G (DE)	11.5
8)	Tuitt, Pit. (DE)	11.0
9)	T. Watt, Pit. (LB) Donald, LA-R (DE) Hendrickson, N.O. (DE) Reddick, Ariz (LB) Z. Smith, G.B. (LB) Garrett, Cle. (DE) L. Williams, NY-G (DE) Tuitt, Pit. (DE) Floyd, LA-R (LB) R. Okwara, Det. (DE) J. Adams. Sea. (DB)	10.5
10)	R. Okwara, Det. (DE)	10.0
11t.)	J. Adams, Sea. (DB)	9.5
11±)	Buckner, Ind. (DT)	9.5
11+)	Pierre-Paul, T.B. (LB)	
	Burns, Car. (DE)	9.0
	K. Mack, Chi. (LB)	9.0
	Ogbah, Mia. (DE)	9.0
	Sweat, Was. (DE)	9.0
1/+1	Vernon, Cle. (DE)	9.0
1/1+1	White, T.B. (LB)	9.0
		8.5
	Hyder, S.F. (DE) Barrett, T.B. (LB)	8.0
21+1	Dupree, Pit. (LB)	8.0
211)	Graham, Phi. (DE)	8.0
211)	Houston Ind (DE)	8.0
211)	Houston, Ind. (DE)	
	Ngakoue, MinBal. (DE)	8.0 8.0
27+1	Reed, Den. (LB)	7.5
271)	Autry, Ind. (DE) Bosa, LA-C (DE)	7.5
271)	BOSA, LA-C (DE)	
	Chubb, Den. (LB)	7.5
	Jones, K.C. (DT)	7.5
2/t)	Jordan, N.O. (DE)	7.5
2/t)	*Young, Was. (DE)	7.5
33t)	Baker, Mia. (LB)	7.0
33t)	Crosby, L.V. (DE)	7.0
	Gardeck, Ariz (LB)	7.0
	Williams, NY-J (DT)	7.0
37t)	Cox, Phi. (DT)	6.5
37t)	D. Jones, Den. (DE) Lawrence, Dal. (DE)	6.5
37t)	Lawrence, Dal. (DE)	6.5
	Onyemata, N.O. (DT)	6.5
37t)	J. Reed, Sea. (DT)	6.5
42t)	F. Clark, K.C. (DE)	6.0
	Dunlap, CinSea. (DE)	
	Fox, LA-R (DE)	6.0
42t)	Griffen, DalDet. (DE)	
	Judon, Bal. (LB)	6.0
	Mayowa, Sea. (DE)	6.0
42t)	Suh, T.B. (DE)	6.0
42t)	Sweat, Phi. (DE)	6.0
42t)	Van Noy, Mia. (LB)	6.0

NET / FOMBLE RECOVERIES	NFL /	FUMBLE	RECOVERIES
-------------------------	-------	--------	------------

Rank	Player, Team	TotRec	OffRec	DefRec
1t)	Hunt, Cle.	5	5	0
1t)	Lock, Den.	5	5	0
3t)	*Burrow, Cin.	4	4	0
3t)	Jackson, Bal.	4	4	0
3t)	Wentz, Phi.	4	4	0
6t)	Brady, T.B.	3	3	0
6t)	Clark, Bal.	3	1	2
6t)	*Herbert, LA-C	3	3	0
6t)	T. Hill, N.O.	3	3	0
6t)	*Hurts, Phi.	3	3	0
6t)	J. Jackson, N.E.	3	1	2
6t)	Jones, NY-G	3	3	0
6t)	Kamara, N.O.	3	3	0
6t)	Landry, Cle.	3	3	0
6t)	Newton, N.E.	3	3	0
6t)	Sherfield, Ariz	3	1	2
6t)	Simmons, Ten.	3	0	3
6t)	S. Sims, Was.	3	3	0
6t)	Tannehill, Ten.	3	3	0
6t)	Trubisky, Chi.	3	3	0
6t)	Tuioti-Mariner, Atl.	3	1	2
6t)	*Young, Was.	3	0	3

#### NFL / OFFENSIVE FUMBLE RECOVERIES

Rank	Player, Team	Ret	Yards	Avg	Long	TD
1t)	Lock, Den.	5	0	0.0	0	0
1t)	Hunt, Cle.	5	-2	-0.4	0	0
3t)	*Burrow, Cin.	4	0	0.0	0	0
3t)	Jackson, Bal.	4	0	0.0	0	0
3t)	Wentz, Phi.	4	0	0.0	0	0
6t)	Landry, Cle.	3	6	2.0	6	0
6t)	Brady, T.B.	3	0	0.0	0	0
6t)	*Herbert, LA-C	3	0	0.0	0	0
6t)	T. Hill, N.O.	3	0	0.0	0	0
6t)	*Hurts, Phi.	3	0	0.0	0	0
6t)	Jones, NY-G	3	0	0.0	0	0
6t)	Kamara, N.O.	3	0	0.0	0	0
6t)	Newton, N.E.	3	0	0.0	0	0
6t)	S. Sims, Was.	3	0	0.0	0	0
6t)	Tannehill, Ten.	3	0	0.0	0	0
6t)	Trubisky, Chi.	3	0	0.0	0	0

#### NFL / DEFENSIVE FUMBLE RECOVERIES

	DEFENSIVE FUMBLE RECOVER			_	_	
	Player, Team		Yards			
1t)	*Young, Was.	3		19.0		1
1t)	Simmons, Ten.	3		0.0	70.	0
3t)	A. Smith, Dal.	2		39.0		1
	Clark, Bal.	2		33.0		1
	Bell, Cin.	2		32.5	37	0
	Obada, Car.	2		27.0	54	0
	*Queen, Bal.	2		26.5	53t	1
	McLeod, Phi.			25.0		
	*Chinn, Car.	2		22.5		
3t)	Vigil, LA-C	2		22.0	44	
3t)	Van Noy, Mia.	2		14.0	28	
	Fort, Bal.	2		11.0	22t 14	
	Hilton, Pit.	2				
	Hughes, Buf.	2		10.5		
	J. Smith, Dal.	2		10.5	21	
3t)	Alexander, S.FN.O.	2		10.0		
	Hill, LA-R			10.0		
	Jack, Jac.	2		8.0	16	0
	Norman, Buf.	2	7		7	
	Wilson, Min.	2	7		4	
	Pierre-Paul, T.B.	2		3.0	6	
	Leonard, Ind.	2	3		3	0
	Murphy, Ariz	2	3 2		3 2	0
	Jackson, Den.	2	1		1	
3t)	Haynes, Car. Levine, Bal.	2	1		1	0
		2		0.5	1	
	Singleton, Phi.	2	1		1	
	Tuioti-Mariner, Atl.	2	0		0	
	Armstrong, Dal.	2	0		0	
	Boston, Car.	2	0		0	0
	*Callaway, N.O.	2	0		0	
	David, T.B.	2	0		0	
	Floyd, LA-R Franklin-Myers, NY-J	2	0		0	
	Garrett, Cle.	2	0		0	
	M. Harris, S.F.	2	0		0	
	*Hartsfield, Car.	2	0		0	
	Houston, Ind.	2	0		0	
	J. Jackson, N.E.	2	0		0	
3t)	Joseph, Cle.	2	0		0	
	K. Mack, Chi.	2	0		0	
	Niemann, K.C.	2	0		0	
3t)	Ryan, NY-G	2	0		0	
3t)	Sherfield, Ariz	2	0		0	
3t)	Z. Smith, G.B.	2	0		0	
	Warner, S.F.	2	0		0	
	P. Williams, N.O.	2	0		0	0
	Williams, Pit.	2	0		0	0
	D. Wilson, Dal.	2	0		0	
	Wright, Sea.	2		0.0	0	
	White, Buf.	2		-0.5	0	
3t)	Peters, Bal.	2		-1.5	0	0
/		_	Ü		Ū	-

# Team/Offense Rank (Within League)

WAS	30													Ω	4	25	22t
ΙB	7									1				15	$\vdash$	Μ	1
										20							14
SF	15	15	15	16	12	13	29	19	17t	24	28	15	29	თ	10	21	15
PHI	24t	28	ത	Μ	28	32	31	32	20	28	27	18	20	12	15	26	28
NYG	31	29	19	13	29	29	16	31	31	29	7	9	16	26	27	31	Μ
N <sub>O</sub>	12	13	9	10	19	10	Ŋ	13	∞	∞	Ŋ	ത	9	31	თ	Ŋ	18
MIN	4	Ŋ	Ŋ	4	14	9	22	23	m	16	17	32	17	30	31	11	32
LAR	11	18	10	17	13	16	21	9	16	12	26	23	22	20	56	22t	20t
В	Ŋ	m	∞	_	S	7	$\vdash$	Ω	13	7	10	30	31	24	30	$\vdash$	14
DET	20	16	30	26						15			∞	m	7	20	26t
DAL	14	22	17	23	∞	22	15	20	7	19	21	13	m	18	13	17	16
CHI	26	27	25	21	22	26	24	15	21t	31	12	22	10	13	24	22t	7
CAR	21	17	21	22	18	12	28	18	21t	25	20	25	7	∞	14	24	19
ATL	18	19	27	31	Ŋ	17	0	17	S	10	14	17	25	32	25	16	Ŋ
ARI	9	14	7	ത	17	18	18	∞	4t	21	9	29	18	21	21	13	25
	s/G	s/P	s/G	Avg	PsYd/G	Avg	%HdInt	/PP	뛾	Eff	Εff	Avg	Avg	£4∨	tAv	/Gm	96
		TYds/	RYd	Rsh	PsY	Pas						PR	쫎	GPn	NPnt	Pts	FG%
TEN					23 <b>PSY</b>		4	10	4t	Ŋ	0	14 PR	26 <b>KR</b>	16 <b>GPn</b>	19 <b>NPn</b>	4 Pts	31 FG
		4	7	7	23	7	4	10	4t		0		12 26 <b>KR</b>	17 16 <b>GPn</b>	22 19 <b>NPn</b>	12 4 <b>Pts</b>	4 31 <b>FG</b>
PIT	24t 2t	26 4	32 2	32 2	15 23	24 7	8 4	1 10	26t 4t	Ŋ	23 9	12 14	12 26	29 17 16 <b>GPn</b>	29 22 19 <b>NPn</b>	32 12 4 <b>Pts</b>	26t 4 31 FG
PIT	24t 2t	26 4	32 2	32 2	31 15 23	24 7	27 8 4	1 10	32 26t 4t	17 32 14 5	22 29 23 9	1 19 12 14	11 28 12 26	17 16	1 29 22 19 <b>NPn</b>	27 32 12 4 <b>Pts</b>	8 26t 4 31 <b>FG</b>
MIA NE NYJ PIT	22 27 32 24t 2t	23 21 32 26 4	22 4 23 32 2	29 8 24 32 2	20 30 31 15 23	20 23 31 24 7	20 30 27 8 4	16 27 29 1 10	19 23 32 26t 4t	27 17 32 14 5	1t 22 29 23 9	8 1 19 12 14	32 11 28 12 26 :	22 4 29 17 16	20 1 29 22 19	15 27 32 12 4 <b>Pts</b>	10 8 26t 4 31
MIA NE NYJ PIT	22 27 32 24t 2t	23 21 32 26 4	22 4 23 32 2	29 8 24 32 2	20 30 31 15 23	20 23 31 24 7	20 30 27 8 4	16 27 29 1 10	19 23 32 26t 4t	27 17 32 14 5	1t 22 29 23 9	8 1 19 12 14	32 11 28 12 26 :	22 4 29 17 16	20 1 29 22 19	18t 15 27 32 12 4 <b>Pts</b>	10 8 26t 4 31
LV LAC MIA NE NYJ PIT	8 9 22 27 32 24t 2t	8 20 23 21 32 26 4	14 18 22 4 23 32 2	19 30 29 8 24 32 2	7 6 20 30 31 15 23	5 15 20 23 31 24 7	10 6 20 30 27 8 4	9 12 16 27 29 1 10	12 6 19 23 32 26t 4t	6 9 27 17 32 14 5	3 25 1t 22 29 23 9	5 28 8 1 19 12 14	30 15 32 11 28 12 26 :	27 25 22 4 29 17 16	18 32 20 1 29 22 19	10	6 29 10 8 26t 4 31
LV LAC MIA NE NYJ PIT	8 9 22 27 32 24t 2t	8 20 23 21 32 26 4	14 18 22 4 23 32 2	19 30 29 8 24 32 2	7 6 20 30 31 15 23	5 15 20 23 31 24 7	10 6 20 30 27 8 4	9 12 16 27 29 1 10	12 6 19 23 32 26t 4t	6 9 27 17 32 14 5	3 25 1t 22 29 23 9	5 28 8 1 19 12 14	30 15 32 11 28 12 26 :	27 25 22 4 29 17 16	18 32 20 1 29 22 19		6 29 10 8 26t 4 31
KC LV LAC MIA NE NYJ PIT	1 8 9 22 27 32 24t 2t	2 8 20 23 21 32 26 4	16 14 18 22 4 23 32 2	12 19 30 29 8 24 32 2	1 7 6 20 30 31 15 23	3 5 15 20 23 31 24 7	2 10 6 20 30 27 8 4	4 9 12 16 27 29 1 10	1t 12 6 19 23 32 26t 4t	3 6 9 27 17 32 14 5	18t 3 25 1t 22 29 23 9	26 5 28 8 1 19 12 14	4 30 15 32 11 28 12 26 ;	19 27 25 22 4 29 17 16	16 18 32 20 1 29 22 19 3	10	9 6 29 10 8 26t 4 31
JAX KC LV LAC MIA NE NYJ PIT	28 1 8 9 22 27 32 24t 2t	24 2 8 20 23 21 32 26 4	28t 16 14 18 22 4 23 32 2	11 12 19 30 29 8 24 32 2	21 1 7 6 20 30 31 15 23	27 3 5 15 20 23 31 24 7	23 2 10 6 20 30 27 8 4	21 4 9 12 16 27 29 1 10	29 1t 12 6 19 23 32 26t 4t	18 3 6 9 27 17 32 14 5	31 18t 3 25 1t 22 29 23 9	7 26 5 28 8 1 19 12 14	24 4 30 15 32 11 28 12 26 ;	7 19 27 25 22 4 29 17 16	7 16 18 32 20 1 29 22 19	6 10	30 9 6 29 10 8 26t 4 31
IND JAX KC LV LAC MIA NE NYJ PIT	10 28 1 8 9 22 27 32 24t 2t	9 24 2 8 20 23 21 32 26 4	11 28t 16 14 18 22 4 23 32 2	14 11 12 19 30 29 8 24 32 2	11 21 1 7 6 20 30 31 15 23	9 27 3 5 15 20 23 31 24 7	14 23 2 10 6 20 30 27 8 4	3 21 4 9 12 16 27 29 1 10	10t 29 1t 12 6 19 23 32 26t 4t	22 18 3 6 9 27 17 32 14 5	11 31 18t 3 25 1t 22 29 23 9	11 7 26 5 28 8 1 19 12 14	5 24 4 30 15 32 11 28 12 26 ;	14 7 19 27 25 22 4 29 17 16	23 7 16 18 32 20 1 29 22 19 ;	30 6 10	14 30 9 6 29 10 8 26t 4 31
HOU IND JAX KC LV LAC MIA NE NYJ PIT	13 10 28 1 8 9 22 27 32 24t 2t	1 9 24 2 8 20 23 21 32 26 4	31 11 28t 16 14 18 22 4 23 32 2	18 14 11 12 19 30 29 8 24 32 2	4 11 21 1 7 6 20 30 31 15 23	1 9 27 3 5 15 20 23 31 24 7	3 14 23 2 10 6 20 30 27 8 4	30 3 21 4 9 12 16 27 29 1 10	25 10t 29 1t 12 6 19 23 32 26t 4t	13 22 18 3 6 9 27 17 32 14 5	18t 11 31 18t 3 25 1t 22 29 23 9	21 11 7 26 5 28 8 1 19 12 14	27 5 24 4 30 15 32 11 28 12 26 ;	11 14 7 19 27 25 22 4 29 17 16	11 23 7 16 18 32 20 1 29 22 19	9 30 6 10	13 14 30 9 6 29 10 8 26t 4 31
DEN HOU IND JAX KC LV LAC MIA NE NYJ PIT	23 13 10 28 1 8 9 22 27 32 24t 2t	25 1 9 24 2 8 20 23 21 32 26 4	13 31 11 28t 16 14 18 22 4 23 32 2	15 18 14 11 12 19 30 29 8 24 32 2	26 4 11 21 1 7 6 20 30 31 15 23	25 1 9 27 3 5 15 20 23 31 24 7	32 3 14 23 2 10 6 20 30 27 8 4	14 30 3 21 4 9 12 16 27 29 1 10	30 25 10t 29 1t 12 6 19 23 32 26t 4t	26 13 22 18 3 6 9 27 17 32 14 5	32 18t 11 31 18t 3 25 1t 22 29 23 9	2 21 11 7 26 5 28 8 1 19 12 14	23 27 5 24 4 30 15 32 11 28 12 26 ;	10 11 14 7 19 27 25 22 4 29 17 16	12 11 23 7 16 18 32 20 1 29 22 19 ;	28 18t 9 30 6 10	20t 13 14 30 9 6 29 10 8 26t 4 31
CLE DEN HOU IND JAX KC LV LAC MIA NE NYJ PIT	16 23 13 10 28 1 8 9 22 27 32 24t 2t	11 25 1 9 24 2 8 20 23 21 32 26 4	3 13 31 11 28t 16 14 18 22 4 23 32 2	5 15 18 14 11 12 19 30 29 8 24 32 2	24 26 4 11 21 1 7 6 20 30 31 15 23	11 25 1 9 27 3 5 15 20 23 31 24 7	7 32 3 14 23 2 10 6 20 30 27 8 4	11 14 30 3 21 4 9 12 16 27 29 1 10	15 30 25 10t 29 1t 12 6 19 23 32 26t 4t	7 26 13 22 18 3 6 9 27 17 32 14 5	30 32 18t 11 31 18t 3 25 1t 22 29 23 9	31 2 21 11 7 26 5 28 8 1 19 12 14	14 23 27 5 24 4 30 15 32 11 28 12 26 ;	28 10 11 14 7 19 27 25 22 4 29 17 16	28 12 11 23 7 16 18 32 20 1 29 22 19 ;	18t 9 30 6 10	24 20t 13 14 30 9 6 29 10 8 26t 4 31
CIN CLE DEN HOU IND JAX KC LV LAC MIA NE NYJ PIT !	29 16 23 13 10 28 1 8 9 22 27 32 24t 2t	30 11 25 1 9 24 2 8 20 23 21 32 26 4	24 3 13 31 11 28t 16 14 18 22 4 23 32 2	27 5 15 18 14 11 12 19 30 29 8 24 32 2	27 24 26 4 11 21 1 7 6 20 30 31 15 23	28 11 25 1 9 27 3 5 15 20 23 31 24 7	12 7 32 3 14 23 2 10 6 20 30 27 8 4	25 11 14 30 3 21 4 9 12 16 27 29 1 10	28 15 30 25 10t 29 1t 12 6 19 23 32 26t 4t	30 7 26 13 22 18 3 6 9 27 17 32 14 5	4 30 32 18t 11 31 18t 3 25 1t 22 29 23 9	10 31 2 21 11 7 26 5 28 8 1 19 12 14	9 14 23 27 5 24 4 30 15 32 11 28 12 26 ;	6 28 10 11 14 7 19 27 25 22 4 29 17 16	6 28 12 11 23 7 16 18 32 20 1 29 22 19 ;	29 14 28 18t 9 30 6 10	22t 24 20t 13 14 30 9 6 29 10 8 26t 4 31
BUF CIN CLE DEN HOU IND JAX KC LV LAC MIA NE NYJ PIT !	2t 29 16 23 13 10 28 1 8 9 22 27 32 24t 2t	6 30 11 25 1 9 24 2 8 20 23 21 32 26 4	20 24 3 13 31 11 28t 16 14 18 22 4 23 32 2	20 27 5 15 18 14 11 12 19 30 29 8 24 32 2	3 27 24 26 4 11 21 1 7 6 20 30 31 15 23	4 28 11 25 1 9 27 3 5 15 20 23 31 24 7	11 12 7 32 3 14 23 2 10 6 20 30 27 8 4	7 25 11 14 30 3 21 4 9 12 16 27 29 1 10	1t 28 15 30 25 10t 29 1t 12 6 19 23 32 26t 4t	1 30 7 26 13 22 18 3 6 9 27 17 32 14 5	1t 4 30 32 18t 11 31 18t 3 25 1t 22 29 23 9	4 10 31 2 21 11 7 26 5 28 8 1 19 12 14 ;	1 9 14 23 27 5 24 4 30 15 32 11 28 12 26 ;	1 6 28 10 11 14 7 19 27 25 22 4 29 17 16	5 6 28 12 11 23 7 16 18 32 20 1 29 22 19 ;	14 28 18t 9 30 6 10	17 22t 24 20t 13 14 30 9 6 29 10 8 26t 4 31

# Opponent/Defense Rank (Within League)

WAS	7	7	13t	11	7	7	Ŋ	4	Μ	9	7	Ŋ	27	23	30	4	23t
E	9	9	$\vdash$	$\vdash$	21	$\infty$	1	_	Ŋ	14	15	26	32	S	22	∞	_
										27							
										4							
PHI										7							
NYG	12	S	10	∞	16t	11	22	12	19t	25	22t	21	16	27	15	თ	23t
										თ							
_										10t							28
										Μ							17t
										10t							
DET										28							
DAL										26							
										∞							
_										31							
										18							20
ARI										12							14t
	s/G	s/P	š/G	γğ	ر ا	γg	'n	PP	Ę	£	£	γg	ρV	ΑV	ΑV	띭	
	ᅲ	ř	끆	2	S	Æ	묶	~	õ	Ħ	闰	A.	Æ	ŗ	ŗ	``	۲ħ
	TYG	TYG	RYds	Rsh	PsYd	PasA	%Hq1	Sac/	1D/G	3D E	4D E	PR A	KR A	GPnt	NPntAv	Pts/	₽G%
TEN		25 <b>TYd</b>								32 <b>3D E</b>				30 <b>GPnt</b>		24 Pts/	29 FG8
PIT	3 28	3 25	11 19	13 19	3 29	3 22	2 12	1 32	2 30	5 32	1 17	24 16	15 17	16 30		24	2 2 9
NYJ PIT	24 3 28	21 3 25	12 11 19	7 13 19	28 3 29	26 3 22	28 2 12	22 1 32	27t 2 30	24 5 32	4 1 17	27 24 16	24t 15 17	2 16 30	4 20 23	26 3 24	11t 14t 29
NE NYJ PIT	15 24 3 28	22 21 3 25	26 12 11 19	20 7 13 19	8 28 3 29	23 26 3 22	1 28 2 12	25 22 1 32	13 27t 2 30	16 24 5 32	16 4 1 17	7 27 24 16	11 24t 15 17	19 2 16 30	3 4 20 23	7 26 3 24	8 11t 14t 29
MIA NE NYJ PIT	20 15 24 3 28	24 22 21 3 25	16 26 12 11 19	18 20 7 13 19	23 8 28 3 29	24 23 26 3 22	3 1 28 2 12	9 25 22 1 32	12 13 27t 2 30	1 16 24 5 32	10 16 4 1 17	29 7 27 24 16	1 11 24t 15 17	21 19 2 16 30	6 3 4 20 23	6 7 26 3 24	3 8 11t 14t 29
LAC MIA NE NYJ PIT	10 20 15 24 3 28	16 24 22 21 3 25	18 16 26 12 11 19	16 18 20 7 13 19	9 23 8 28 3 29	14 24 23 26 3 22	15 3 1 28 2 12	23 9 25 22 1 32	7 12 13 27t 2 30	22 1 16 24 5 32	27t 10 16 4 1 17	31 29 7 27 24 16	29 1 11 24t 15 17	29 21 19 2 16 30	27 6 3 4 20 23	23 6 7 26 3 24	22 3 8 11t 14t 29
LV LAC MIA NE NYJ PIT	25 10 20 15 24 3 28	26 16 24 22 21 3 25	24 18 16 26 12 11 19	24 16 18 20 7 13 19	26 9 23 8 28 3 29	27 14 24 23 26 3 22	26 15 3 1 28 2 12	29 23 9 25 22 1 32	27t 7 12 13 27t 2 30	30 22 1 16 24 5 32	32 27t 10 16 4 1 17	22 31 29 7 27 24 16	20 29 1 11 24t 15 17	15 29 21 19 2 16 30	5 27 6 3 4 20 23	30 23 6 7 26 3 24	9 22 3 8 11t 14t 29
KC LV LAC MIA NE NYJ PIT	16 25 10 20 15 24 3 28	18 26 16 24 22 21 3 25	21 24 18 16 26 12 11 19	17 24 16 18 20 7 13 19	14 26 9 23 8 28 3 29	18 27 14 24 23 26 3 22	6 26 15 3 1 28 2 12	20 29 23 9 25 22 1 32	19t 27t 7 12 13 27t 2 30	17 30 22 1 16 24 5 32	25t 32 27t 10 16 4 1 17	13 22 31 29 7 27 24 16	22 20 29 1 11 24t 15 17	24 15 29 21 19 2 16 30	29 5 27 6 3 4 20 23	10t 30 23 6 7 26 3 24	2 9 22 3 8 11t 14t 29
JAX KC LV LAC MIA NE NYJ PIT	31 16 25 10 20 15 24 3 28	31 18 26 16 24 22 21 3 25	30 21 24 18 16 26 12 11 19	27 17 24 16 18 20 7 13 19	27 14 26 9 23 8 28 3 29	31 18 27 14 24 23 26 3 22	13 6 26 15 3 1 28 2 12	30 20 29 23 9 25 22 1 32	31 19t 27t 7 12 13 27t 2 30	21 17 30 22 1 16 24 5 32	27t 25t 32 27t 10 16 4 1 17	11 13 22 31 29 7 27 24 16	4 22 20 29 1 11 24t 15 17	3 24 15 29 21 19 2 16 30	1 29 5 27 6 3 4 20 23	31 10t 30 23 6 7 26 3 24	4 2 9 22 3 8 11t 14t 29
IND JAX KC LV LAC MIA NE NYJ PIT	8 31 16 25 10 20 15 24 3 28	10 31 18 26 16 24 22 21 3 25	2 30 21 24 18 16 26 12 11 19	2 27 17 24 16 18 20 7 13 19	20 27 14 26 9 23 8 28 3 29	19 31 18 27 14 24 23 26 3 22	8 13 6 26 15 3 1 28 2 12	11 30 20 29 23 9 25 22 1 32	8 31 19t 27t 7 12 13 27t 2 30	19 21 17 30 22 1 16 24 5 32	5t 27t 25t 32 27t 10 16 4 1 17	12 11 13 22 31 29 7 27 24 16	12 4 22 20 29 1 11 24t 15 17	6 3 24 15 29 21 19 2 16 30	7 1 29 5 27 6 3 4 20 23	10t 31 10t 30 23 6 7 26 3 24	10 4 2 9 22 3 8 11t 14t 29
HOU IND JAX KC LV LAC MIA NE NYJ PIT	30 8 31 16 25 10 20 15 24 3 28	30 10 31 18 26 16 24 22 21 3 25	32 2 30 21 24 18 16 26 12 11 19	32 2 27 17 24 16 18 20 7 13 19	24 20 27 14 26 9 23 8 28 3 29	28 19 31 18 27 14 24 23 26 3 22	32 8 13 6 26 15 3 1 28 2 12	18 11 30 20 29 23 9 25 22 1 32	29 8 31 19t 27t 7 12 13 27t 2 30	29 19 21 17 30 22 1 16 24 5 32	13 5t 27t 25t 32 27t 10 16 4 1 17	9 12 11 13 22 31 29 7 27 24 16	8 12 4 22 20 29 1 11 24t 15 17	10 6 3 24 15 29 21 19 2 16 30	14 7 1 29 5 27 6 3 4 20 23	27 10t 31 10t 30 23 6 7 26 3 24	6 10 4 2 9 22 3 8 11t 14t 29
DEN HOU IND JAX KC LV LAC MIA NE NYJ PIT	21 30 8 31 16 25 10 20 15 24 3 28	20 30 10 31 18 26 16 24 22 21 3 25	25 32 2 30 21 24 18 16 26 12 11 19	29 32 2 27 17 24 16 18 20 7 13 19	16t 24 20 27 14 26 9 23 8 28 3 29	13 28 19 31 18 27 14 24 23 26 3 22	25 32 8 13 6 26 15 3 1 28 2 12	10 18 11 30 20 29 23 9 25 22 1 32	11 29 8 31 19t 27t 7 12 13 27t 2 30	15 29 19 21 17 30 22 1 16 24 5 32	12 13 5t 27t 25t 32 27t 10 16 4 1 17	15 9 12 11 13 22 31 29 7 27 24 16	31 8 12 4 22 20 29 1 11 24t 15 17	11 10 6 3 24 15 29 21 19 2 16 30	9 14 7 1 29 5 27 6 3 4 20 23	25 27 10t 31 10t 30 23 6 7 26 3 24	31 6 10 4 2 9 22 3 8 11t 14t 29
CLE DEN HOU IND JAX KC LV LAC MIA NE NYJ PIT	17 21 30 8 31 16 25 10 20 15 24 3 28	17 20 30 10 31 18 26 16 24 22 21 3 25	9 25 32 2 30 21 24 18 16 26 12 11 19	12 29 32 2 27 17 24 16 18 20 7 13 19	22 16t 24 20 27 14 26 9 23 8 28 3 29	16 13 28 19 31 18 27 14 24 23 26 3 22	23 25 32 8 13 6 26 15 3 1 28 2 12	16 10 18 11 30 20 29 23 9 25 22 1 32	18 11 29 8 31 19t 27t 7 12 13 27t 2 30	23 15 29 19 21 17 30 22 1 16 24 5 32	31 12 13 5t 27t 25t 32 27t 10 16 4 1 17	20 15 9 12 11 13 22 31 29 7 27 24 16	28 31 8 12 4 22 20 29 1 11 24t 15 17	4 11 10 6 3 24 15 29 21 19 2 16 30	12 9 14 7 1 29 5 27 6 3 4 20 23	21 25 27 10t 31 10t 30 23 6 7 26 3 24	19 31 6 10 4 2 9 22 3 8 11t 14t 29
CIN CLE DEN HOU IND JAX KC LV LAC MIA NE NYJ PIT	26 17 21 30 8 31 16 25 10 20 15 24 3 28	28 17 20 30 10 31 18 26 16 24 22 21 3 25	29 9 25 32 2 30 21 24 18 16 26 12 11 19	31 12 29 32 2 27 17 24 16 18 20 7 13 19	19 22 16t 24 20 27 14 26 9 23 8 28 3 29	25 16 13 28 19 31 18 27 14 24 23 26 3 22	18 23 25 32 8 13 6 26 15 3 1 28 2 12	31 16 10 18 11 30 20 29 23 9 25 22 1 32	15 18 11 29 8 31 19t 27t 7 12 13 27t 2 30	20 23 15 29 19 21 17 30 22 1 16 24 5 32	24 31 12 13 5t 27t 25t 32 27t 10 16 4 1 17	6 20 15 9 12 11 13 22 31 29 7 27 24 16	19 28 31 8 12 4 22 20 29 1 11 24t 15 17	28 4 11 10 6 3 24 15 29 21 19 2 16 30	21 12 9 14 7 1 29 5 27 6 3 4 20 23	22 21 25 27 10t 31 10t 30 23 6 7 26 3 24	21 19 31 6 10 4 2 9 22 3 8 11t 14t 29
BUF CIN CLE DEN HOU IND JAX KC LV LAC MIA NE NYJ PIT	14 26 17 21 30 8 31 16 25 10 20 15 24 3 28	15 28 17 20 30 10 31 18 26 16 24 22 21 3 25	17 29 9 25 32 2 30 21 24 18 16 26 12 11 19	26 31 12 29 32 2 27 17 24 16 18 20 7 13 19	13 19 22 16t 24 20 27 14 26 9 23 8 28 3 29	9 25 16 13 28 19 31 18 27 14 24 23 26 3 22	9 18 23 25 32 8 13 6 26 15 3 1 28 2 12	14 31 16 10 18 11 30 20 29 23 9 25 22 1 32	17 15 18 11 29 8 31 19t 27t 7 12 13 27t 2 30	13 20 23 15 29 19 21 17 30 22 1 16 24 5 32	18 24 31 12 13 5t 27t 25t 32 27t 10 16 4 1 17	17 6 20 15 9 12 11 13 22 31 29 7 27 24 16	3 19 28 31 8 12 4 22 20 29 1 11 24t 15 17	20 28 4 11 10 6 3 24 15 29 21 19 2 16 30	10 21 12 9 14 7 1 29 5 27 6 3 4 20 23	16 22 21 25 27 10t 31 10t 30 23 6 7 26 3 24	30 21 19 31 6 10 4 2 9 22 3 8 11t 14t 29
BUF CIN CLE DEN HOU IND JAX KC LV LAC MIA NE NYJ PIT	14 26 17 21 30 8 31 16 25 10 20 15 24 3 28	15 28 17 20 30 10 31 18 26 16 24 22 21 3 25	17 29 9 25 32 2 30 21 24 18 16 26 12 11 19	26 31 12 29 32 2 27 17 24 16 18 20 7 13 19	13 19 22 16t 24 20 27 14 26 9 23 8 28 3 29	9 25 16 13 28 19 31 18 27 14 24 23 26 3 22	9 18 23 25 32 8 13 6 26 15 3 1 28 2 12	14 31 16 10 18 11 30 20 29 23 9 25 22 1 32	17 15 18 11 29 8 31 19t 27t 7 12 13 27t 2 30	20 23 15 29 19 21 17 30 22 1 16 24 5 32	18 24 31 12 13 5t 27t 25t 32 27t 10 16 4 1 17	17 6 20 15 9 12 11 13 22 31 29 7 27 24 16	3 19 28 31 8 12 4 22 20 29 1 11 24t 15 17	20 28 4 11 10 6 3 24 15 29 21 19 2 16 30	10 21 12 9 14 7 1 29 5 27 6 3 4 20 23	16 22 21 25 27 10t 31 10t 30 23 6 7 26 3 24	30 21 19 31 6 10 4 2 9 22 3 8 11t 14t 29



# OFF THE FIELD

**2020 EAGLES STATISTICS** 

PLAYER BIOS

ROSTER BREAKDOWN

**RECORD BOOK** 

**NFL STATISTICS** 

OFF THE FIELD

# EAGLES AUTISM FOUNDATION



# EAGLES AUTISM FOUNDATION

Established on September 8, 2019, the Eagles Autism Foundation was formed to centralize all of the team's autism activities into one organization, while strengthening its core mission of turning autism awareness into action. Led by Chairman and CEO Jeffrey Lurie, the team's commitment to raising funds for autism research and care has grown exponentially, raising more than \$9 million since launching the Eagles Autism Challenge in May 2018.

The Centers for Disease Control and Prevention estimates that one in 54 people living in the United States are on the autism spectrum. Autism is a complex neurological and developmental condition that expresses itself differently in each individual. While it has become one of the fastest-growing developmental disorders in the country, autism has historically been underfunded, misunderstood and under-researched.

By providing critical resources, supporting medical discoveries and helping to position Philadelphia as a base for scientific research, the Eagles Autism Foundation is transforming lives for individuals and families affected by autism.

# Eagles Autism Challenge pres. by Lincoln Financial Group







The Eagles Autism Challenge presented by Lincoln Financial Group is a one-day bike ride and family-friendly 5K run/walk that donates 100% of participant-raised funds to leading institutions conducting cutting-edge autism research and care.

In partnership with the founding beneficiaries - Children's Hospital of Philadelphia, Drexel University, and Thomas Jefferson University and Jefferson Health - along with local and national institutions specializing in autism research, the Eagles are bringing fresh ways of thinking to the field.

Thanks to the more than \$9 million raised, a total of 25 research projects and community grants have been funded for exploratory work in the field of autism.

For more information, visit EaglesAutismChallenge.org.



# EAGLES AUTISM FOUNDATION



# **Sensory Room**pres. by Children's Hospital of Philadelphia

On August 4, 2019, the Eagles became one of the first sports franchises to build a state-of-the-art sensory room in its home venue. Now certified by KultureCity as a sensory-inclusive stadium, the Lincoln Financial Field Sensory Room presented by Children's Hospital of Philadelphia promotes an accommodating and positive experience for all guests and fans with sensory challenges. The 500-square-foot, state-of-the-art sensory room has been carefully designed by top medical professionals to ensure a quieter and more secure environment. The certification process included the training of every Eagles employee and stadium staff member.



# **Popcorn for the People**



To help combat the unemployment rate in the autism community, the Eagles Autism Foundation and Aramark, the team's food and beverage partner at Lincoln Financial Field, have teamed up with Popcorn for the People, a non-profit organization dedicated to creating meaningful employment for those with autism and developmental disabilities. Popcorn for the People trains and hires adults with autism to create, cook, package and sell uniquely flavored gourmet popcorn. A portion of the proceeds from the popcorn sold at Lincoln Financial Field benefits the Eagles Autism Foundation. The Eagles are the first pro sports team to partner with Popcorn for the People.

# **Eagles Radiothon**pres. by Firstrust Bank & The Green Family Foundation

The Eagles Radiothon presented by Firstrust Bank and the Green Family Foundation is a multi-day auction held on SportsRadio 94WIP that offers fans the opportunity to bid on exclusive sports and entertainment experiences involving their favorite Eagles players and 94WIP radio personalities. The 2019 Eagles Radiothon raised \$363,746, the most ever in program history.



# **Eagles Huddle Up for Autism**



Eagles Huddle Up for Autism is a family-friendly event held annually at Lincoln Financial Field. Designed specifically for guests on the autism spectrum, Huddle Up features special appearances by Eagles players and cheerleaders, live entertainment, games and exclusive locker room tours. The 10th annual Huddle Up set record numbers in 2019 with more than 6,000 participants and \$140,000 raised for the Center for Autism Research at Children's Hospital of Philadelphia.

# **50/50 Raffle**

Through the Eagles Autism Foundation 50/50 Raffle, one lucky fan at every Eagles home game walks away a winner. Fans can purchase tickets for a 50/50 drawing at Lincoln Financial Field for a chance to win half of the jackpot. The other half supports the Eagles Autism Foundation. Raffle tickets can be purchased from kiosks and roving sellers located throughout the stadium.



# **Training Camp Practice**



Training camp practices at Lincoln Financial Field serve as a vehicle to drive critical funds for autism research and care, with proceeds benefiting the Eagles Autism Foundation. As part of the team's training camp practice on August 4, 2019, more than 45,000 fans came out to support the team, while raising over a half million dollars (\$506K) for the cause.

# **EAGLES IN THE COMMUNITY**



As proud Philadelphians who take their responsibility to the community seriously, the Eagles believe there is no offseason to good citizenship.

Since Jeffrey Lurie became Chairman and CEO in 1994, the Eagles have generously contributed more than \$25 million in charitable giving to organizations and neighborhoods throughout the Greater Philadelphia region. Under Lurie's direct leadership and guidance, the Eagles continue to strengthen and support local organizations through joint effort partnerships, all based on the belief that strong non-profits build strong communities.

The Eagles host a variety of events and campaigns that aim to inspire, motivate and educate. As a professional football team, the Eagles have a unique platform to reach the community and have long-lasting effects.

The team takes great pride in serving the fans, local non-profits and the region at large, because to the Eagles, making the Delaware Valley proud is just as important off the field as it is on it.







Through the Eagles Care program, the team cultivates and maintains seasonlong, strategic partnerships with local non-profits as a way to help strengthen each partner's core work and positive impact on the community.

At the end of the season, each non-profit becomes an extension of the Eagles Care family where they continue to work closely with the team on community outreach events, while utilizing their newfound strengths to assist future Eagles Care partners.

#### **EAGLES CARE FAMILY**

























































#### **PLAYGROUND BUILD**



# YOUTH FOOTBALL Through



Throughout the 2019-20 season, the Eagles impacted close to 75,000 local youth, ages 6-18, through equipment donations, grant assistance and general youth football programming, totaling more than \$2.7 million in value back to the Philadelphia youth and high school football community.

# **EAGLES IN THE COMMUNITY**



#### **SOCIAL JUSTICE FUND**

Established in 2018, the Eagles Social Justice Fund was formed to provide grants to organizations that work to reduce barriers to equal opportunity, with a specific focus on education, community and police relations, improving the criminal justice system and other initiatives targeting poverty, racial equality and workforce development in the Greater Philadelphia area.

Led by a panel of players and club executives, the Eagles Social Justice Leadership Council works to identify potential grant recipients and secures contributions to the Eagles Social Justice Fund. The Fund is built through one-to-one matching donations from players and the club.

In just two years, the program has provided area-based organizations with more than \$858,000 in funding.



# PHILADELPHIA

The Eagles Career Nest, a new Philadelphia OIC workforce space, serves as a career development hub for individuals to apply for jobs, participate in online training and utilize career resource tools.



The Haddington Police Athletic League of Philadelphia (PAL) Center is a safe haven for children that offers educational, athletic and recreational programs in a constructive environment.



MenzFit received a grant and donations from the Eagles Social Justice Fund to help enhance their efforts around providing professional interview clothing, career development and financial literacy services.



To help maintain a sufficient blood supply and to avoid a potential shortage during the COVID-19 pandemic, the Eagles and the American Red Cross, with the support of Budweiser, hosted blood drives at Lincoln Financial Field.

#### **COVID-19 RELIEF SUPPORT**

To help combat the impact of COVID-19, Chairman and CEO Jeffrey Lurie spearheaded frontline efforts that directly supported and provided critical assistance for the City of Philadelphia. In April 2020, Lurie and the Eagles contributed \$1 million in donations to promote the well-being of essential healthcare workers and their families, while supporting local businesses during the global pandemic.

"As we continue to navigate through this unprecedented time in history, we could not be more appreciative of the Eagles' continued care and concern for our community. Ensuring the health and safety of our frontline staff, and of our patients and their families, is very important to everyone at CHOP, and we thank the Eagles for their tremendous support and friendship." - Madeline Bell, President and CEO, Children's Hospital of Philadelphia

#### **RELIEF EFFORTS SUPPORTED BY LURIE & THE EAGLES**

TOTAL	\$1,000,000
Uplift Center for Grieving Children to support expansion of mental health services for essential medical workers and their families	\$35,000
Jewish Family and Children's Service of Greater Philadelphia to support expansion of Helping Healthcare Heroes Support Group services for essential medical workers and their families	\$35,000
Vision To Learn to support Eagles Eye Mobile program continuity	\$55,000
Jefferson's Better Together Fund	\$100,000
6,733 gift cards purchased from ACME, Chickie's & Pete's, Dunkin', McDonald's and Wawa to provide relief for essential workers in healthcare	\$225,000
Red Cross to support Convalescent Plasma Program	\$250,000
100,000 N-95 masks to Jefferson, CHOP and other local health systems	\$300,000

## FAN EXPERIENCES





The connection between the team and Eagles fans everywhere has always been a special bond. It's a relationship that has existed for generations and is one that continues to grow stronger as the years go on. The Eagles are inspired by the relentless passion and fan support they receive and have always made it a priority to engage the fanbase by offering unique experiences and memories to last a lifetime.

Annual events like Junior Pro Day, Football Festival for Women, Kids Club activities, Spotlight Forums and Training Camp public practices, among others, have enabled fans to connect with their favorite team, players and franchise legends on a deeper level. Many of these programs have even developed into family traditions for some, bringing together loved ones from all over the country.

The Eagles are proud to celebrate their fans in many special ways, both on and off the field.

















# **GO GREEN PROGRAM**











The Eagles believe the path to sustainability is a journey, not a With the help of partners and fans, the Eagles have been destination. With the opening of Lincoln Financial Field in 2003, the team's road to becoming an eco-friendly operation began.

What started with a blue recycling bin under each employee's desk has grown into a company-wide sustainability program that in a financially-responsible manner.

able to develop a multi-year curriculum and action plan that incorporates green energy production, recycling, composting, energy efficiency and reforestation, among other ventures.

The Eagles, who wear the color "green" with pride, are committed is reducing the organization's overall impact on the environment to serving as environmental stewards for a community that gives so much to them throughout the year.

#### "SUSTAINABLE" SUCCESS



In December 2018, Lincoln Financial Field was awarded LEED Gold certification by the U.S. Green Building Council (USGBC) for implementing practical and measurable strategies and solutions aimed at achieving high

performance in sustainable site development, water savings, energy efficiency, materials selection and indoor environmental quality.

The Eagles are the first professional sports team in the world to have received the prestigious ISO 20121 Event Sustainability Management System certification.

ISO 20121 is an international standard designed to help organizations involved in the events and hospitality industries integrate sustainability into management practices and processes.











### **DID YOU KNOW?**



Through the 2019 Field Goal Forest Program - in which PGW pledges to plant 10 trees for every field goal made - the Eagles will plant 290 trees in the Forest this year.

in the Eagles Forest this year.

complex to switch from plastic straws to an eco-friendly alternative made from 100% renewable resources.

#### SUSTAINABILITY & ENVIRONMENTAL BIRDSEED

- 10,456 solar panels have positioned Lincoln Financial Field as one of the greenest major sports facilities in the world
- · Through the team's energy-from-waste program, the Eagles divert more than 99% of their waste from landfills
- The installation of water filtration fountains at the team's facilities has saved more than 450,000 water bottles since 2015
- · With the help of The Conservation Fund, the Eagles offset 100% of all team travel through the "Go Zero" program
- The team supports reforestation efforts by planting trees in various cities, including the "Eagles Forest" in Bensalem, PA
- Bike Share program equips team employees with bicycles for convenient transportation from the practice facility to the stadium
- Cups and flatware are created from bio-plastics which biodegrade in just 45 days
- To conserve energy, lower-wattage light bulbs and automatic sensors/timers have been installed in team facilities
- Two onsite bio-digesters help decompose pre-consumer food waste to eliminate the need for landfill disposal

# LINCOLN FINANCIAL FIELD





Home to the Super Bowl LII Champion Philadelphia Eagles, Lincoln Financial Field is a prime destination for world-class entertainment that offers a high-quality experience to fans in a safe, clean and friendly environment.

In addition to 10 Eagles home games each season, Lincoln Financial Field has become famous for showcasing high-profile sporting events and unique experiences throughout the year.

Since opening in August 2003, Lincoln Financial Field has hosted 34 star-studded concerts, in addition to welcoming some of the world's most distinguished soccer clubs and serving as the home to Temple University football and the historic Army-Navy Game. The stadium has also hosted multiple NCAA Lacrosse Championships and many other marquee events.

A state-of-the-art facility located in the heart of Philadelphia, Lincoln Financial Field has become one of the world's most admired stadiums for sports and entertainment due to its commitment to the fan experience.

#### **BY THE NUMBERS**

Broke Ground	May 7, 2001
Opened	August 3, 2003
Revitalized	Feb. '12 - Aug. '14
Capacity	69,796
<b>Executive Suites</b>	174
Concessions	62
HD Televisions	1,185
Wi-Fi Connections	45,000
North End Zone HD Video Board	5,184 square feet
South End Zone HD Video Board	4,320 square feet
Concerts	34
Soccer Matches	26
Home Record (Regular Season + Playoffs)	87-59 (.596)
Twitter	@LFFStadium







## LINCOLN FINANCIAL FIELD



#### HOME TO THE SUPER BOWL LII CHAMPION PHILADELPHIA EAGLES







#### **WORLD TOURS & CONCERTS**

July 23, 2019 September 27, 2018
July 30, 2018
July 14, 2018
July 13, 2018
June 9, 2018
June 18, 2017
May 12, 2017
September 29, 2014

U2

September 29, 2016

August 6, 2016 July 14, 2016 June 25, 2016 June 5, 2016

September 1, 2015 August 30, 2015 July 11, 2015 June 13, 2015 June 12, 2015 August 15, 2014 August 14, 2014

August 14, 2014 August 14, 2014 August 13, 2014 July 20, 2013 July 19, 2013 June 8, 2013 June 16, 2012

June 16, 2012 August 6, 2011 July 14, 2011 June 18, 2011 June 27, 2009 July 19, 2008 June 23, 2007

August 11, 2003 August 9, 2003 August 8, 2003

The Rolling Stones Ed Sheeran Jay-Z & Beyoncé Taylor Swift Taylor Swift Kenny Chesney Metallica Beyoncé

Coldplay Guns N' Roses Kenny Chesney Beyoncé One Direction Kevin Hart Kenny Chesney Taylor Swift Taylor Swift Luke Bryan One Direction One Direction Taylor Swift Taylor Swift

Kenny Chesney Kenny Chesney Taylor Swift U2 Kenny Chesney

Kenny Chesney Kenny Chesney Kenny Chesney Bruce Springsteen


Bruce Springsteen Bruce Springsteen








#### THE ARMY-NAVY GAME



#### ARMY-NAVY HISTORY (LFF)

December 14, 2019	Navy, 31-7
December 8, 2018	Army, 17-10
December 9, 2017	Army, 14-13
December 12, 2015	Navy, 21-17
December 14, 2013	Navy, 34-7
December 8, 2012	Navy, 17-13
December 11, 2010	Navy, 31-17
December 12, 2009	Navy, 17-3
December 6, 2008	Navy, 34-0
December 2, 2006	Navy, 26-14
December 3, 2005	Navy, 42-23
December 4, 2004	Navy, 42-13
December 6, 2003	Navy, 34-6




## LINCOLN FINANCIAL FIELD



#### NATIONAL & INTERNATIONAL SOCCER MATCHES





- August 29, 2019 June 30, 2019
- July 25, 2018 July 19, 2017
- June 14, 2016 June 11, 2016 June 9, 2016
- July 26, 2015
- August 2, 2014
- August 11, 2012 August 10, 2011
- July 23, 2011

- May 29, 2010 May 15, 2010 April 10, 2010
- July 18, 2009
- September 13, 2008
- August 2, 2004
- July 28, 2004
- September 25, 2003
- September 20, 2003 August 3, 2003

November 6, 2004

USWNT vs. Denmark A.C. Milan vs. Chelsea Manchester United vs. Glasgow Celtic

USWNT vs. Ireland

Mexico vs. Jamaica A.S. Roma vs. Inter Milan

USMNT vs. Mexico

USMNT vs. Turkey

Real Madrid vs. Celtic

Women's World Cup

Women's World Cup

Manchester United vs. FC Barcelona

Victory Tour: USWNT vs. Portugal

Gold Cup: USMNT vs. El Salvador Gold Cup: Costa Rica vs. Panama Copa America: Chile vs. Panama

Copa America: USMNT vs. Paraguay Copa America: Uruguay vs. Venezuela CONCACAF Gold Cup Final:

Philadelphia Union vs. Real Madrid

Philadelphia Union vs. FC Dallas Philadelphia Union vs. DC United

Gold Cup: USMNT vs. Panama Gold Cup: Canada vs. Honduras

Gold Cup: USMNT vs. Curacao Gold Cup: Jamaica vs. Panama

Bayern Munich vs. Juventus





#### STADIUM ENTERTAINMENT & FAN ENGAGEMENT









#### **PAVING THE ROAD TO VICTORY!**

In May 2016, the "Eagles FanWalk" was constructed outside of the Northeast entrance gate at Lincoln Financial Field. This honorary walkway, which showcases the passion that fans have for the Eagles and their families, features more than 3,800 personally engraved pavers that line the way for guests entering the stadium. The "Eagles FanWalk" ensures that each member engraved across the pathway will have a special place in Eagles history.



## **EAGLES CHEER TEAM**





The Eagles Cheer Team, comprised of both women and men, serves as brand ambassadors for the organization, representing the team in the community, as well as nationally and internationally. Careers of current members include a doctor of optometry, New Jersey councilwoman, Air Force veteran, physical therapist, registered nurse, financial market analyst and editor-in-chief.

The 38 members of the squad are socially conscious individuals with inspiring life experiences, utilizing their platform to make a positive impact through global humanitarian work. Committed to supporting United States military, the Cheer Team also travels regularly to overseas bases on international goodwill tours. Additionally, they are passionately involved in engaging today's youth and in furthering the philanthropic work of the Eagles Autism Foundation.

In addition to performing at Eagles home games, the Eagles Cheer Team performs with top musical artists and appears at some of the most prestigious events in the world.









